

PHILADELPHIA EAGLES 2019 MEDIA GUIDE

PHILADELPHIA EAGLES MEDIA GUIDE



WEEK 4

PRESEASON ·····

PRESEASON 1



7:30 PM LINCOLN FINANCIAL FIELD







SUN · OCT 6 1:00 PM LINCOLN FINANCIAL FIELD

©CBS





MON · DEC 9 8:15 PM LINCOLN FINANCIAL FIELD



PRESEASON 2



THU · AUG 15 7:00 PM TIAA RANK FIFI N



WEEK 6



SUN · OCT 13 1:00 PM U.S. BANK STADIUM

FOX

WEEK 15



SUN · DEC 15 1:00 PM **FEDEXFIELD**

FOX

PRESEASON 3



THU · AUG 22 7:30 PM LINCOLN FINANCIAL FIELD

±10

WEEK 7

SUN · OCT 20 8:20 PM AT&T STADIUM

WEEK 16



SIIN · DFC 22 4:25 PM LINCOLN FINANCIAL FIELD

FOX



THU · AUG 29 7:00 PM METLIFE STADIUM <u>*10</u>

WEEK 8



SUN · OCT 27 1:00 PM **NEW ERA FIELD**

FOX

WEEK 17



METLIFE STADIUM FOX

REGULAR SEASON ······

WEEK 1



SUN · SEP 8 1:00 PM LINCOLN FINANCIAL FIELD

FOX





SUN · NOV 3 1:00 PM LINCOLN FINANCIAL FIELD

FOX



SUN · SEP 15 8:20 PM MERCENES-REN7 STANIUM



WEEK 11



SUN · NOV 17 4:25 PM LINCOLN FINANCIAL FIELD

©CBS

WEEK 3



SUN·SEP 22 1:00 PM LINCOLN FINANCIAL FIFLD



SUN·NOV 24

8:20 PM

THU · SEP 26 8:20 PM I AMRFAII FIFI D



FOX METWORK

WEEK 12 WEEK 13



SUN · DEC 1 1:00 PM HARD ROCK STADIUM

LINCOLN FINANCIAL FIELD **FOX**







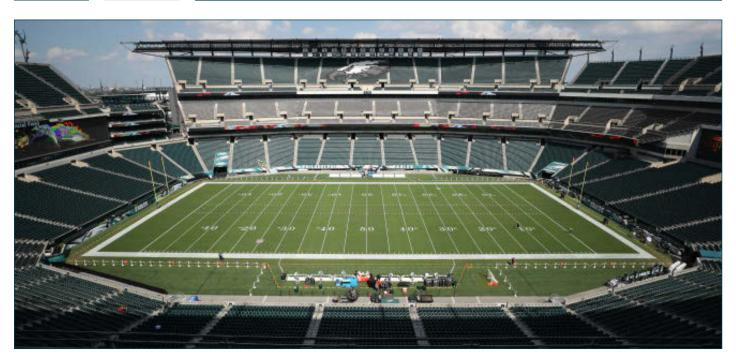
www.philadelphiaeagles.com

🔲 Lincoln Financial Field

HOME

AWAY

WILD CARD JAN 4-5 DIVISIONAL JAN 11-12 CHAMPIONSHIP JAN 19 PRO BOWL JAN 26 SUPER BOWL LIV FEB 2



EAGLES PUBLIC RELATIONS STAFF

Brandon Boone, Senior Vice President of Communications and Community Affairs (bboone@eagles.nfl.com) Brett Strohsacker, Director of Public Relations (bstrohsacker@eagles.nfl.com) • Anthony Bonagura, Public Relations Manager (abonagura@eagles.nfl.com) • Zach Groen, Public Relations Manager (zgroen@eagles.nfl.com) • John Gonoude, Public Relations Coordinator (jgonoude@eagles.nfl.com) • Alli Waddington, Public Relations Coordinator (awaddington@eagles.nfl.com) • Dan Horowitz, Public Relations Intern (dhorowitz@eagles.nfl.com)

ALPHABETICAL ROSTER



NO	NAME	POS	НТ	WT	DOB	AGE	EXP	COLLEGE	HOMETOWN	HOW ACQ
33	Adams, Josh	RB	6-2	225	10/29/96	22	2	Notre Dame	Warrington, PA	UDFA-18
13 14	Agholor, Nelson Agudosi, Carlton	WR WR	6-0 6-6	198 220	5/24/93 2/1/94	26 25	5 1	USC Rutgers	Tampa, FL Somerset, NJ	D1-15 FA-19
50d	Alfieri, Joey	LB	6-3	239	3/6/96	23	Ŕ	Stanford	Portland, OR	UDFA-19
19	Arcega-Whiteside, J.J.	WR	6-2	225	12/31/96	22	R	Stanford	Roebuck, SC	D2b-19
96 740	Barnett, Derek Bates, Ryan	DE T	6-3 6-4	259 302	6/25/96 2/14/97	23 22	3 R	Tennessee Penn State	Brentwood, TN Warrington, PA	D1-17 UDFA-19
53	Bradham, Nigel	LB	6-2	241	9/4/89	29	8	Florida State	Crawfordville, FL	FA-Buf-16
79 51	Brooks, Brandon	G LB	6-5 6-1	335 250	8/19/89	29 29	8 8	Miami (OH)	Milwaukee, WI	FA-Hou-16
30	Brown, Zach Clement, Corey	RB	5-10	220	10/23/89 11/2/94	24	3	North Carolina Wisconsin	Columbia, MD Glassboro, NJ	FA-Was-19 UDFA-17
39	Countess, Blake	S	5-10	191	8/8/93	25	4	Auburn	Olney, MD´	W-LAR-19
91 75	Cox, Fletcher Curry, Vinny	DT De	6-4 6-3	310 279	12/13/90 6/30/88	28 31	8 8	Mississippi State Marshall	Yazoo City, MS Neptune. NJ	D1-12 FA-19
21	Darby, Ronald	CB	5-11	193	1/2/94	25	5	Florida State	Oxon Hill, MD	T-Buf-17
77	Dillard, Andre	T	6-5	315	10/3/95	23	R	Washington State	Woodinville, WA	D1-19
32 57	Douglas, Rasul Edwards, T.J.	CB LB	6-2 6-1	209 242	8/29/95 8/12/96	23 22	3 R	West Virginia Wisconsin	East Orange, NJ Lake Villa, IL	D3-17 UDFA-19
4	Elliott, Jake	K	5-9	167	1/21/95	24	3	Memphis	La Grange, IL	PS-Cin-17
35d	Elston, Trae	S	6-0	203	2/16/94	25	2	Mississippi	Anniston, AL	FA-19
86 63	Ertz, Zach Fabiano, Anthony	TE C	6-5 6-4	250 303	11/10/90 7/13/93	28 26	7 1	Stanford Harvard	Danville, CA Medford, MA	D2-13 FA-18
58	Fort, L.J.	LB	6-0	232	1/3/90	29	5	Northern Iowa	Waynesville, IL	FA-Pit-19
47	Gerry, Nathan	LB	6-2	230	2/23/95	24	3	Nebraska	Sioux Falls, SD	D5b-17
18 88	Gibson, Shelton Goedert. Dallas	WR TE	5-11 6-5	191 256	3/20/95 1/3/95	24 24	3	West Virginia South Dakota State	Cleveland, OH Britton, SD	D5a-17 D2-18
55	Graham, Brandon	ĎĒ	6-2	265	4/3/88	31	10	Michigan	Detroit, MI	D1-10
54	Grugier-Hill, Kamu	LB	6-2	230	5/16/94	25	4	Eastern Illinois	Honolulu, HI	W-NE-16
74d 36	Hall, Daeshon Hall, Deiondre'	DE S	6-5 6-2	265 206	6/14/95 5/31/94	24 25	3 4	Texas A&M Northern Iowa	Lancaster, TX Blue Springs, MO	PS-Hou-18 T-Chi-18
48	Hawkins, Josh	CB	5-10	190	1/23/93	26	4	East Carolina	Kennersville, NC	FA-18
98	Hector, Bruce	DT	6-2	296	10/7/94	24	2	South Florida	Tampa, FL	UDFA-18
67 90	Herbig, Nate Hester, Treyvon	G DT	6-4 6-2	334 304	10/7/94 9/21/92	24 26	R 3	Stanford Toledo	Kalaheo, HI Penn Hills, PA	UDFA-19 FA-18
16	Hollins, Mack	WR	6-4	221	9/16/93	25	3	North Carolina	Rockville, MD	D4a-17
24	Howard, Jordan	RB	6-0	224	11/2/94	24	4	Indiana	Gardendale, AL	T-Chi-19
41 10	Igwebuike, Godwin Jackson, DeSean	S WR	6-0 5-10	212 175	9/10/94 12/1/86	24 32	2 12	Northwestern California	Pickerington, OH Long Beach, CA	W-SF-19 T-TB-19
97	Jackson, Malik	DT	6-5	290	1/11/90	29	8	Tennessee	Van Nuys, CA	FA-19
17	Jeffery, Alshon	WR	6-3	218	2/14/90	29	8	South Carolina	St. Matthews, SC	FA-Chi-17
27 93	Jenkins, Malcolm Jernigan, Tim	S DT	6-0 6-2	204 295	12/20/87 9/24/92	31 26	11 6	Ohio State Florida Staet	Piscataway, NJ Lake City, FL	FA-N0-14 T-Bal-17
84	Johnson, Charles	WR	6-2	215	2/27/89	30	5	Grand Valley State	Erlanger, KY	FA-19
65	Johnson, Lane	Ţ	6-6	317	5/8/90	29	7	Oklahoma	Groveton, TX	D1-13
1 22	Johnston, Cameron Jones, Sidney	P CB	5-11 6-0	194 181	2/24/92 5/21/96	27 23	2	Ohio State Washington	Geelong, Australia Diamond Bar, CA	FA-18 D2-17
62	Kelce, Jason	C	6-3	295	11/5/87	31	9	Cincinnati	Cleveland, OH	D6a-11
2	Kessler, Cody	QB	6-1	215	5/11/93	26	4	USC	Bakersfield, CA	FA-19
34 46	LeBlanc, Cre'Von Liggins, Jay	CB CB	5-10 6-2	190 200	7/25/94 4/26/96	25 23	4 R	Florida Atlantic Dickinson State	Belle Glade, FL Bismarck, ND	W-Det-18 UDFA-19
45	Lovato, Rick	LS	6-2	249	9/9/92	26	3	Old Dominion	Middletown, NJ	FA-16
29	Maddox, Avonte	СB	5-9	184	3/31/96	23	2	Pittsburgh	Detroit, MI	D4a-18
68 38	Mailata, Jordan McKinnon, Jeremiah	T CB	6-8 5-11	346 192	3/31/97 6/29/93	22 26	2 1	Florida International	Sydney, Australia Miami, FL	D7-18 FA-18
23	McLeod, Rodney	S	5-10	195	6/23/90	29	8	Virginia	Hyattsville, MD	FA-LAR-16
80	Michel, Marken	WR	5-11	190	7/6/93	26 26	1	Massachusetts	Plantation, FL	FA-19
89 76d	Miller, Braxton Miller, Shareef	WR DE	6-2 6-4	215 254	11/30/92 3/14/97	26 22	R	Ohio State Penn State	Huber Heights, OH Philadelphia, PA	FA-18 D4-19
31	Mills, Jalen	CB	6-0	191	4/6/94	25	4	LSU	DeSoto, TX	D7a-16
78o 95	Opeta, Sua	G DE	6-4 6-3	305 259	8/15/96 7/12/95	22	R 1	Weber State	Stansbury Park, UT	UDFA-19
83	Ostman, Joe Perkins, Joshua	TE	6-3 6-3	223	8/5/93	24 25	3	Central Michigan Washington	St. Ignace, MI Cerritos, CA	UDFA-18 FA-18
71	Peters, Jason	T	6-4	328	1/22/82	37	16	Arkansas	Queen City, TX	T-Buf-09
69 35o	Pryor, Matt	G/T RB	6-7 5-9	332 176	12/16/94 12/6/94	24 24	2 2	TCU San Diego State	Lakewood, CA	D6-18 FA-18
640	Pumphrey, Donnel Render, Keegan	С	6-4	307	11/23/95	23	R	lowa	Las Vegas, NV Indianola, IA	UDFA-19
64d	Ridgeway, Hassan	DT	6-3	305	11/2/94	24	4	Texas	Mansfield, TX	T-Ind-19
82 66	Rodgers, Richard	TE DT	6-4 6-5	257 350	1/22/92 9/1/96	27 22	6 R	California UAB	Shrewsbury, MA	FA-GB-18 UDFA-19
26	Rush, Anthony Sanders, Miles	RB	ง-จ 5-11	211	5/1/97	22	R	Penn State	Cary, NC Pittsburgh, PA	D2a-19
49o	Scott, Boston	RB	5-6	203	4/27/95	24	1	Louisiana Tech	Zachary, LA	PS-N0-18
42 73	Sendejo, Andrew Seumalo. Isaac	S OL	6-1 6-4	210 303	9/9/87 10/29/93	31 25	9 4	Rice Orogon State	San Antonio, TX	FA-Min-19 D3-16
73 49d	Singleton, Alex	LB	6-4 6-2	240	12/7/93	25 25	1	Oregon State Montana State	Corvallis, OR Thousand Oaks, CA	FA-19
28	Smallwood, Wendell	RB	5-10	208	1/20/94	25	4	West Virginia	Elkton, MD	D5a-16
43 7	Sproles, Darren Sudfeld, Nate	RB QB	5-6 6-6	190 227	6/20/83 10/7/93	36 25	15 4	Kansas State Indiana	Olathe, KS Modesto, CA	T-N0-14 FA-17
37	Sullivan, Tre	S	6-0	200	11/1/93	25	2	Shepherd	Brandywine, MD	UDFA-17
94	Sweat, Josh	DE	6-5	251	3/29/97	22	2	Florida State	Chesapeake, VA	D4b-18
81 8	Thompkins, DeAndre Thorson, Clayton	WR QB	5-11 6-4	188 222	10/1/95 6/15/95	23 24	R R	Penn State Northwestern	Swansboro, NC Wheaton, IL	UDFA-19 D5-19
76o	Tucker, Casey	T	6-4 6-6	315	9/26/95	23	R	Arizona State	Gilbert, AZ	UDFA-19
85	Tye, Will	TE	6-2	260	11/4/91	27	3	Stony Brook	Salisbury, CT	FA-18
72 6	Vaitai, Halapoulivaati Ward, Greg	T WR	6-6 5-11	320 190	6/16/93 7/12/95	26 24	4 1	TCU Houston	Haltom, TX Tyler, TX	D5b-16 FA-19
11	Wentz, Carson	QB	6-5	237	12/30/92	26	4	North Dakota State	Bismarck, ND	D1-16
78d	Wilkins, Kevin	DT	6-2	304	4/10/95	24	R	Rutgers	Montvale, NJ	UDFA-19
61 52	Wisniewski, Stefen Worrilow, Paul	G/C LB	6-3 6-0	305 230	3/22/89 5/1/90	30 29	9 7	Penn State Delaware	Pittsburgh, PA Wilmington, DE	FA-Jax-16 FA-Det-18
JZ	TOTTION, Faut	LD	0-0	230	3/1/70	21	,	Detamal E	Trumington, DE	1 Y-Der-10

NUMERICAL ROSTER



NO.	NAME	D00		14/ T	DOD	105	EVA	0011505	HOMETOWN	HOW LOO
NO	NAME	POS	HT	WT	DOB	AGE	EXP	COLLEGE	HOMETOWN	HOW ACQ
1 2	Cameron Johnston Cody Kessler	P QB	5-11 6-1	194 215	2/24/92 5/11/93	27 26	2 4	Ohio State USC	Geelong, Australia Bakersfield, CA	FA-18 FA-19
4	Jaké Elliott	K	5-9	167	1/21/95	24	3	Memphis	La Grange, IL	PS-Cin-17
6	Greg Ward	WR	5-11	190	7/12/95	24	1	Houston	Tyler, TX	FA-19
7 8	Nate Sudfeld Clayton Thorson	QB QB	6-6 6-4	227 222	10/7/93 6/15/95	25 24	4 R	Indiana Northwestern	Modesto, CA Wheaton, IL	FA-17 D5-19
10	DeŚean Jackson	WR	5-10	175	12/1/86	32	12	California	Long Beach, CA	T-TB-19
11 13	Carson Wentz	QB WR	6-5 6-0	237 198	12/30/92 5/24/93	26 26	4 5	North Dakota State USC	Bismarck, ND	D1-16 D1-15
14	Nelson Agholor Carlton Agudosi	WR	6-6	220	2/1/94	25 25	1	Rutgers	Tampa, FL Somerset, NJ	FA-19
16	Mack Hollins	WR	6-4	221	9/16/93	25	3	North Carolina	Rockville, MD	D4a-17
17 18	Alshon Jeffery Shelton Gibson	WR WR	6-3 5-11	218 191	2/14/90 3/20/95	29 24	8 3	South Carolina West Virginia	St. Matthews, SC Cleveland, OH	FA-Chi-17 D5a-17
19	J.J. Arcega-Whiteside	WR	6-2	225	12/31/96	22	Ř	Stanford	Roebuck, SC	D2b-19
21	Ronald Darby	CB	5-11	193	1/2/94	25	5	Florida State	Oxon Hill, MD	T-Buf-17
22 23	Sidney Jones Rodney McLeod	CB S	6-0 5-10	181 195	5/21/96 6/23/90	23 29	2 8	Washington Virginia	Diamond Bar, CA Hyattsville, MD	D2-17 FA-LAR-16
24	Jordan Howard	RB	6-0	224	11/2/94	24	4	Indiana	Gardendale, AL	T-Chi-19
26	Miles Sanders	RB	5-11	211	5/1/97	22	R	Penn State	Pittsburgh, PA	D2a-19
27 28	Malcolm Jenkins Wendell Smallwood	S RB	6-0 5-10	204 208	12/20/87 1/20/94	31 25	11 4	Ohio State West Virginia	Piscataway, NJ Elkton, MD	FA-NO-14 D5a-16
29	Avonte Maddox	CB	5-9	184	3/31/96	23	2	Pittsburgh	Detroit, MI	D4a-18
30 31	Corey Clement Jalen Mills	RB CB	5-10 6-0	220 191	11/2/94 4/6/94	24 25	3 4	Wisconsin LSU	Glassboro, NJ DeSoto, TX	UDFA-17 D7a-16
32	Rasul Douglas	CB	6-2	209	8/29/95	23	3	West Virginia	East Orange, NJ	D74-16 D3-17
33	Josh Adams	RB	6-2	225	10/29/96	22	2	Notre Dame	Warrington, PA	UDFA-18
34 35d	Cre'Von LeBlanc Trae Elston	CB S	5-10 6-0	190 203	7/25/94 2/16/94	25 25	4 2	Florida Atlantic Mississippi	Belle Glade, FL Anniston, AL	W-Det-18 FA-19
35o	Donnel Pumphrey	RB	5-9	176	12/6/94	24	2	San Diego State	Las Vegas, NV	FA-18
36	Deiondre' Hall	S	6-2	206	5/31/94	25	4	Northern Iowa	Blue Springs, MO	T-Chi-18
37 38	Tre Sullivan Jeremiah McKinnon	S CB	6-0 5-11	200 192	11/1/93 6/29/93	25 26	2 1	Shepherd Florida International	Brandywine, MD Miami, FL	UDFA-17 FA-18
39	Blake Countess	S	5-10	191	8/8/93	25	4	Auburn	Olney, MD	W-LAR-19
41	Godwin Igwebuike	S S	6-0 6-1	212 210	9/10/94 9/9/87	24 31	2 9	Northwestern Rice	Pickerington, OH	W-SF-19
42 43	Andrew Sendejo Darren Sproles	RB	5-6	190	6/20/83	36	15	Kansas State	San Antonio, TX Olathe. KS	FA-Min-19 T-NO-14
45	Rick Lovato	LS	6-2	249	9/9/92	26	3	Old Dominion	Middletown, NJ	FA-16
46 47	Jay Liggins Nathan Gerry	CB LB	6-2 6-2	200 230	4/26/96 2/23/95	23 24	R 3	Dickinson State Nebraska	Bismarck, ND Sioux Falls, SD	UDFA-19 D5b-17
48	Josh Hawkins	CB	5-10	190	1/23/93	26	4	East Carolina	Kennersville, NC	FA-18
490	Boston Scott	RB	5-6	203	4/27/95	24	1	Louisiana Tech	Zachary, LA	PS-N0-18
49d 50	Alex Singleton Joey Alfieri	LB LB	6-2 6-3	240 239	12/7/93 3/6/96	25 23	1 R	Montana State Stanford	Thousand Oaks, CA Portland, OR	FA-19 UDFA-19
51	Zach Brown	LB	6-1	250	10/23/89	29	8	North Carolina	Columbia, MD	FA-Was-19
52	Paul Worrilow	LB	6-0	230	5/1/90	29	7	Delaware	Wilmington, DE	FA-Det-18
53 54	Nigel Bradham Kamu Grugier-Hill	LB LB	6-2 6-2	241 230	9/4/89 5/16/94	29 25	8 4	Florida State Eastern Illinois	Crawfordville, FL Honolulu, HI	FA-Buf-16 W-NE-16
55	Brandon Graham	DE	6-2	265	4/3/88	31	10	Michigan	Detroit, MI	D1-10
57 58	T.J. Edwards L.J. Fort	LB LB	6-1 6-0	242 232	8/12/96 1/3/90	22 29	R 5	Wisconsin Northern Iowa	Lake Villa, IL	UDFA-19 FA-Pit-19
61	Stefen Wisniewski	G/C	6-3	305	3/22/89	30	9	Penn State	Granite City, IL Pittsburgh, PA	FA-Jax-16
62	Jason Kelce	Ċ	6-3	295	11/5/87	31	9	Cincinnati	Cleveland, OH	D6a-11
63 640	Anthony Fabiano Keegan Render	C C	6-4 6-4	303 307	7/13/93 11/23/95	26 23	1 R	Harvard Iowa	Medford, MA Indianola, IA	FA-18 UDFA-19
64d	Hassan Ridgeway	ĎŤ	6-3	305	11/2/94	24	4	Texas	Mansfield, TX	T-Ind-19
65	Lane Johnson	T	6-6	317	5/8/90	29	7 R	Oklahoma	Groveton, TX	D1-13
66 67	Anthony Rush Nate Herbig	DT G	6-5 6-4	350 334	9/1/96 10/7/94	22 24	R	UAB Stanford	Cary, NC Kalaheo, HI	UDFA-19 UDFA-19
68	Jordan Mailata	Т	6-8	346	3/31/97	22	2		Sydney, Australia	D7-18
69	Matt Pryor	G/T	6-7	332	12/16/94	24	2 16	TCU	Lakewood, CA	D6-18 T-Buf-09
71 72	Jason Peters Halapoulivaati Vaitai	T T	6-4 6-6	328 320	1/22/82 6/16/93	37 26	4	Arkansas TCU	Queen City, TX Haltom, TX	D5b-16
73	Isaac Seumalo	0L	6-4	303	10/29/93	25	4	Oregon State	Corvallis, OR	D3-16
74o 74d	Ryan Bates Daeshon Hall	T DE	6-4 6-5	302 265	2/14/97 6/14/95	22 24	R 3	Penn State Texas A&M	Warrington, PA Lancaster, TX	UDFA-19 PS-Hou-18
75	Vinny Curry	DE	6-3	279	6/30/88	31	8	Marshall	Neptune, ŃJ	FA-19
76d	Shareef Miller	DΈ	6-4	254	3/14/97	22	R	Penn State	Philadelphia, PA	D4-19
76o 77	Casey Tucker Andre Dillard	T T	6-6 6-5	315 315	9/26/95 10/3/95	23 23	R R	Arizona State Washington State	Gilbert, AZ Woodinville, WA	UDFA-19 D1-19
78o	Sua Opeta	G	6-4	305	8/15/96	22	R	Weber Štate	Stansbury Park, UT	UDFA-19
78d	Kevin Wilkins	DT	6-2	304	4/10/95	24	R	Rutgers	Montvale, NJ	UDFA-19
79 80	Brandon Brooks Marken Michel	G WR	6-5 5-11	335 190	8/19/89 7/6/93	29 26	8 1	Miami (OH) Massachusetts	Milwaukee, WI Plantation, FL	FA-Hou-16 FA-19
81	DeAndre Thompkins	WR	5-11	188	10/1/95	23	R	Penn State	Swansboro, NC	UDFA-19
82	Richard Rodgers	TE	6-4	257	1/22/92 8/5/93	27 25	6	California Washington	Shrewsbury, MA	FA-GB-18
83 84	Joshua Perkins Charles Johnson	TE WR	6-3 6-2	223 215	8/5/93 2/27/89	25 30	3 5	Washington Grand Valley State	Cerritos, CA Erlanger, KY	FA-18 FA-19
85	Will Tye	TE	6-2	260	11/4/91	27	3	Stony Brook	Salisbury, CT	FA-18
86 88	Zach Ertz Dallas Goedert	TE TE	6-5 6-5	250 256	11/10/90 1/3/95	28 24	7 2	Stanford South Dakota State	Danville, CA Britton, SD	D2-13 D2-18
89	Braxton Miller	WR	6-2	215	11/30/92	26	3	Ohio State	Huber Heights, OH	FA-18
90	Treyvon Hester	DT	6-2	304	9/21/92	26	3	Toledo	Penn Hills, PA	FA-18
91 93	Fletcher Cox Tim Jernigan	DT DT	6-4 6-2	310 295	12/13/90 9/24/92	28 26	8 6	Mississippi State Florida State	Yazoo City, MS Lake City, FL	D1-12 T-Bal-17
94	Josh Sweat	DE	6-5	251	3/29/97	22	2	Florida State	Chesapeake, VA	D4b-18
95	Joe Ostman	DE	6-3	259	7/12/95	24	1	Central Michigan	St. Ignace, MI	UDFA-18
96 97	Derek Barnett Malik Jackson	DE DT	6-3 6-5	259 290	6/25/96 1/11/90	23 29	3 8	Tennessee Tennessee	Brentwood, TN Van Nuys, CA	D1-17 FA-19
98	Bruce Hector	ĎŤ	6-2	296	10/7/94	24	2	South Florida	Tampa, FL	UDFA-18

POSITIONAL ROSTER



	NO	NAME	POS	HT	WT	DOB	AGE	EXP	COLLEGE	HOMETOWN	HOW ACQ
	2	Cody Kessler Nate Sudfeld	QB QB	6-1 6-6	215 227	5/11/93 10/7/93	26 25	4	USC	Bakersfield, CA	FA-19 FA-17
.	8	Clayton Thorson	QB	6-6 6-4	227	6/15/95	25 24	Ŕ	Indiana Northwestern	Modesto, CA Wheaton, IL	D5-19
	11	Carson Wentz	QB	6-5	237	12/30/92	26	4	North Dakota State	Bismarck, ND	D1-16
	24 26	Jordan Howard Miles Sanders	RB RB	6-0 5-11	224 211	11/2/94 5/1/97	24 22	4 R	Indiana Penn State	Gardendale, AL Pittsburgh, PA	T-Chi-19 D2a-19
	28	Wendell Smallwood	RB	5-10	208	1/20/94	25	4	West Virginia	Elkton, MD	D5a-16
	30	Corey Clement	RB	5-10	220	11/2/94	24	3	Wisconsin	Glassboro, NJ	UDFA-17
	33 35	Josh Adams Donnel Pumphrey	RB RB	6-2 5-9	225 176	10/29/96 12/6/94	22 24	2	Notre Dame San Diego State	Warrington, PA Las Vegas, NV	UDFA-18 FA-18
	43	Darren Sproles	RB	5-6	190	6/20/83	36	15	Kansas State	Olathe, KS	T-N0-14
	49 6	Boston Scott Greg Ward	RB WR	5-6 5-11	203 190	4/27/95 7/12/95	24 24	1	Louisiana Tech Houston	Zachary, LA Tyler, TX	PS-NO-18 FA-19
	10	DeSean Jackson	WR	5-10	175	12/1/86	32	12	California	Long Beach, CA	T-TB-19
	13	Nelson Agholor	WR	6-0	198	5/24/93	26	5	USC	Tampa, FL	D1-15
	14 16	Carlton Agudosi Mack Hollins	WR WR	6-6 6-4	220 221	2/1/94 9/16/93	25 25	1 3	Rutgers North Carolina	Somerset, NJ Rockville, MD	FA-19 D4a-17
Œ	17	Alshon Jeffery	WR	6-3	218	2/14/90	29	8	South Carolina	St. Matthews, SC	FA-Chi-17
	18 19	Shelton Gibson J.J. Arcega-Whiteside	WR WR	5-11 6-2	191 225	3/20/95 12/31/96	24 22	3 R	West Virginia Stanford	Cleveland, OH Roebuck, SC	D5a-17 D2b-19
	80	Marken Michel	WR	5-11	190	7/6/93	26	1	Massachusetts	Plantation, FL	FA-19
	81	DeAndre Thompkins	WR	5-11	188	10/1/95	23	R	Penn State	Swansboro, NC	UDFA-19
	84 89	Charles Johnson Braxton Miller	WR WR	6-2 6-2	215 215	2/27/89 11/30/92	30 26	5 3	Grand Valley State Ohio State	Erlanger, KY Huber Heights, OH	FA-19 FA-18
	82	Richard Rodgers	TE	6-4	257	1/22/92	27	6	California	Shrewsbury, MA	FA-GB-18
	83	Joshua Perkins	TE	6-3	223	8/5/93	25	3	Washington	Cerritos, CA	FA-18
	85 86	Will Tye Zach Ertz	TE TE	6-2 6-5	260 250	11/4/91 11/10/90	27 28	3 7	Stony Brook Stanford	Salisbury, CT Danville. CA	FA-18 D2-13
	88	Dallas Goedert	TE	6-5	256	1/3/95	24	2	South Dakota State	Britton, SD	D2-18
	61 62	Stefen Wisniewski Jason Kelce	G/C C	6-3 6-3	305 295	3/22/89 11/5/87	30 31	9 9	Penn State Cincinnati	Pittsburgh, PA Cleveland. OH	FA-Jax-16 D6a-11
	63	Anthony Fabiano	č	6-4	303	7/13/93	26	1	Harvard	Medford, MA	FA-18
	64	Keegan Render	С	6-4	307	11/23/95	23	R	lowa	Indianolá, IA	UDFA-19
ž 📗	65 67	Lane Johnson Nate Herbig	T G	6-6 6-4	317 334	5/8/90 10/7/94	29 24	7 R	Oklahoma Stanford	Groveton, TX Kalaheo, HI	D1-13 UDFA-19
	68	Jordan Mailata	T	6-8	346	3/31/97	22	2		Sydney, Australia	D7-18
	69	Matt Pryor	G/T	6-7	332	12/16/94	24	2	TCU	Lakewood, CA	D6-18
2	71 72	Jason Peters Halapoulivaati Vaitai	T T	6-4 6-6	328 320	1/22/82 6/16/93	37 26	16 4	Arkansas TCU	Queen City, TX Haltom, TX	T-Buf-09 D5b-16
:	73	Isaac Seumalo	0L	6-4	303	10/29/93	25	4	Oregon State	Corvallis, OR	D3-16
	74 76	Ryan Bates Casey Tucker	T T	6-4 6-6	302 315	2/14/97 9/26/95	22 23	R R	Penn State Arizona State	Warrington, PA	UDFA-19 UDFA-19
	77	Andre Dillard	τ̈́	6-5	315	10/3/95	23	R	Washington State	Gilbert, AZ Woodinville, WA	D1-19
	78	Sua Opeta	G	6-4	305	8/15/96	22	R	Weber Štate	Stansbury Park, UT	UDFA-19
	79 55	Brandon Brooks Brandon Graham	G DE	6-5 6-2	335 265	8/19/89 4/3/88	29 31	8 10	Miami (OH) Michigan	Milwaukee, WI Detroit, MI	FA-Hou-16 D1-10
	64	Hassan Ridgeway	DT	6-3	305	11/2/94	24	4	Texas	Mansfield, TX	T-Ind-19
	66	Anthony Rush	DT	6-5	350	9/1/96	22	R	UAB Tayaa ARM	Cary, NC	UDFA-19
#	74 75	Daeshon Hall Vinny Curry	DE DE	6-5 6-3	265 279	6/14/95 6/30/88	24 31	3 8	Texas A&M Marshall	Lancaster, TX Neptune, NJ	PS-Hou-18 FA-19
3	76	Shareef Miller	DE	6-4	254	3/14/97	22	R	Penn State	Philadelphia, PA	D4-19
	78 90	Kevin Wilkins Trevvon Hester	DT DT	6-2 6-2	304 304	4/10/95 9/21/92	24 26	R 3	Rutgers Toledo	Montvale, NJ Penn Hills, PA	UDFA-19 FA-18
2	91	Fletcher Cox	ĎΤ	6-4	310	12/13/90	28	8	Mississippi State	Yazoo City, MS	D1-12
# 1	93	Tim Jernigan	DT	6-2	295	9/24/92	26	6	Florida State	Lake City, FL	T-Bal-17
5	94 95	Josh Sweat Joe Ostman	DE DE	6-5 6-3	251 259	3/29/97 7/12/95	22 24	2 1	Florida State Central Michigan	Chesapeake, VA St. Ignace, MI	D4b-18 UDFA-18
	96	Derek Barnett	DE	6-3	259	6/25/96	23	3	Tennessee	Brentwood, TN	D1-17
	97	Malik Jackson	DT	6-5	290	1/11/90	29	8	Tennessee	Van Nuys, CA	FA-19
	98 47	Bruce Hector Nathan Gerry	DT LB	6-2 6-2	296 230	10/7/94 2/23/95	24 24	2	South Florida Nebraska	Tampa, FL Sioux Falls, SD	UDFA-18 D5b-17
	49	Alex Singletón	LB	6-2	240	12/7/93	25	1	Montana State	Thousand Óaks, CA	FA-19
	50 51	Joey Alfieri Zach Brown	LB LB	6-3 6-1	239 250	3/6/96 10/23/89	23 29	R 8	Stanford North Carolina	Portland, OR Columbia, MD	UDFA-19 FA-Was-19
	51 52	Paul Worrilow	LB LB	6-1 6-0	250 230	5/1/90	29 29	8 7	North Carolina Delaware	Wilmington, DE	FA-Was-19 FA-Det-18
	53	Nigel Bradham	LB	6-2	241	9/4/89	29	8	Florida State	Crawfordville, FL	FA-Buf-16
	54 57	Kamu Grugier-Hill T.J. Edwards	LB LB	6-2 6-1	230 242	5/16/94 8/12/96	25 22	4 R	Eastern Illinois Wisconsin	Honolulu, HI Lake Villa, IL	W-NE-16 UDFA-19
	57 58	L.J. Fort	LB	6-0	232	1/3/90	29	5	Northern Iowa	Granite City, IL	FA-Pit-19
	21	Ronald Darby	CB	5-11	193	1/2/94	25	5	Florida State	Oxon Hill, MD	T-Buf-17
	22 23	Sidney Jones Rodney McLeod	CB S	6-0 5-10	181 195	5/21/96 6/23/90	23 29	2 8	Washington Virginia	Diamond Bar, CA Hvattsville, MD	D2-17 FA-LAR-16
	27	Malcolm Jenkins	S	6-0	204	12/20/87	31	11	Ohio State	Piscataway, NJ	FA-N0-14
2	29	Avonte Maddox	CB	5-9	184	3/31/96	23	2	Pittsburgh	Detroit, MÍ	D4a-18
A C	31 32	Jalen Mills Rasul Douglas	CB CB	6-0 6-2	191 209	4/6/94 8/29/95	25 23	4 3	LSU West Virginia	DeSoto, TX East Orange, NJ	D7a-16 D3-17
71 20	34	Cre'Von LeBlanc	CB	5-10	190	7/25/94	25	4	Florida Átlantic	Belle Glade, FL	W-Det-18
<u> </u>	35	Trae Elston	S	6-0	203	2/16/94	25 25	2	Mississippi	Anniston, AL	FA-19
	36 37	Deiondre' Hall Tre Sullivan	S S	6-2 6-0	206 200	5/31/94 11/1/93	25	4 2	Northern Iowa Shepherd	Blue Springs, MO Brandywine, MD	T-Chi-18 UDFA-17
5	38	Jeremiah McKinnon	CB	5-11	192	6/29/93	26	1	Florida International	Miami, FL	FA-18
	39 41	Blake Countess Godwin Igwebuike	S S	5-10 6-0	191 212	8/8/93 9/10/94	25 24	4 2	Auburn Northwestern	Olney, MD Pickerington, OH	W-LAR-19 W-SF-19
	41 42	Andrew Sendejo	S	6-0 6-1	212	9/10/94 9/9/87	24 31	9	Rice	San Antonio, TX	W-SF-19 FA-Min-19
	46	Jay Liggins	CB	6-2	200	4/26/96	23	R	Dickinson State	Bismarck, ND	UDFA-19
	48 1	Josh Hawkins Cameron Johnston	CB P	5-10 5-11	190 194	1/23/93 2/24/92	26 27	2	East Carolina Ohio State	Kennersville, NC Geelong, Australia	FA-18 FA-18
2	4	Jake Elliott	K	5-9	167	1/21/95	24	3	Memphis	La Grange, IL	PS-Cin-17
	45	Rick Lovato	LS	6-2	249	9/9/92	26	3	Old Dominion	Middletown, NJ	FA-16

ROSTER BREAKDOWN



	HOW ACQUIRED	
<u>Year</u> 2009	<u>Player</u> Jason Peters	<u>Acq</u> T-Buf
2010	Brandon Graham	D1
2011 2012	Jason Kelce Fletcher Cox	D6a D1
2013	Lane Johnson	D1
2014	Zach Ertz Malcolm Jenkins	D2 FA-NO
	Darren Sproles	T-N0
2015 2016	Nelson Agholor Carson Wentz	D1 D1
	Isaac Seumalo Wendell Smallwood Halapoulivaati Vaitai Jalen Mills Nigel Bradham Brandon Brooks Rodney McLeod Stefen Wisniewski Rick Lovato Kamu Grugier-Hill	D3 D5a D5b D7a FA-Buf FA-Hou FA-LAR FA-Jax FA W-NE
2017	Derek Barnett Sidney Jones Rasul Douglas Mack Hollins Shelton Gibson Nathan Gerry Alshon Jeffery Nate Sudfeld Corey Clement Tre Sullivan Ronald Darby Tim Jernigan Jake Elliott	D1 D2 D3 D4a D5a D5b FA-Chi FA UDFA UDFA T-Buf T-Bal PS-Cin
2018	Dallas Goedert Avonte Maddox Josh Sweat Matt Pryor Jordan Mailata Richard Rodgers Paul Worrilow Anthony Fabiano Josh Hawkins Treyvon Hester Cameron Johnston Jeremiah McKinnon Braxton Miller Joshua Perkins Donnel Pumphrey Will Tye Josh Adams Bruce Hector Joe Ostman Deiondre' Hall Cre'Von LeBlanc Daeshon Hall Boston Scott	D2 D4a D4b D6 D7 FA-GB FA-Det FA FA FA FA FA FA FA FA FA UDFA UDFA UD
2019	Andre Dillard Miles Sanders J.J. Arcega-Whiteside Shareef Miller Clayton Thorson Zach Brown L.J. Fort Andrew Sendejo Carlton Agudosi Vinny Curry Trae Elston Malik Jackson Cody Kessler Marken Michel Alex Singleton Greg Ward Joey Alfieri Ryan Bates T.J. Edwards Nate Herbig Jay Liggins Sua Opeta Keegan Render Anthony Rush DeAndre Thompkins Casey Tucker Kevin Wilkins Jordan Howard DeSean Jackson Hassan Ridgeway Blake Countess Godwin lgwebuike	D1 D2a D2b D4 D5 FA-Was FA-Pit FA-Min FA FA FA FA FA UDFA UDFA UDFA UDFA UDFA

		W
Player Malcolm Jenkins Brandon Graham Fletcher Cox Lane Johnson Nelson Agholor Carson Wentz Derek Barnett Andre Dillard	Team NO Phi Phi Phi Phi Phi	Year 2009 2010 2012 2013 2015 2016 2017 2019
Jesean Jackson Stefen Wisniewski Zach Brown Vinny Curry Alshon Jeffery Zach Ertz Tim Jernigan Ronald Darby Sidney Jones Dallas Goedert J.J. Arcega-Whiteside Miles Sanders	Pni Oak Ten Phi Chi Bal Buf Phi Phi Phi	2008 2011 2012 2012 2012 2013 2014 2015 2017 2018 2019 2019
Brandon Brooks Richard Rodgers Cody Kessler Braxton Miller Isaac Seumalo Rasul Douglas Daeshon Hall	Hou GB Cle Hou Phi Phi Car	2012 2014 2016 2016 2016 2017 2017
Nigel Bradham Deiondre' Hall Hassan Ridgeway Mack Hollins Donnel Pumphrey Avonte Maddox Josh Sweat Shareef Miller	SD Buf Chi Ind Phi Phi Phi Phi	2005 2012 2016 2016 2017 2017 2018 2018 2019
Jordan Howard Wendell Smallwood Halapoulivaati Vaitai Jake Elliott Nathan Gerry Shelton Gibson Clayton Thorson	Chi Phi Phi Cin Phi Phi Phi	2012 2016 2016 2016 2017 2017 2017 2019
Jason Kelce Blake Countess Kamu Grugier-Hill Nate Sudfeld Matt Pryor Boston Scott	Phi Phi NE Was Phi NO	2011 2016 2016 2016 2018 2018
Charles Johnson Jalen Mills Treyvon Hester Jordan Mailata	GB Phi Oak Phi	2013 2016 2017 2018
Jason Peters Andrew Sendejo L.J. Fort Rodney McLeod Paul Worrilow Rick Lovato Alex Singleton Will Tye Trae Elston Anthony Fabiano Josh Hawkins Cre'Von LeBlanc Jeremiah McKinnon Marken Michel Joshua Perkins Carlton Agudosi Corey Clement Cameron Johnston Tre Sullivan Greg Ward Josh Adams Bruce Hector Godwin Igwebuike Joe Ostman Joey Alfieri Ryan Bates T.J. Edwards Nate Herbig Jay Liggiins Sua Opeta Keegan Render Anthony Rush DeAndre Thompkins Casey Tucker	Buf Dale Stl Attl Sea NYO NB GB NB NB N	2004 2010 2012 2013 2015 2015 2016 2016 2016 2016 2016 2016 2017 2017 2017 2017 2017 2017 2018 2018 2018 2018 2019 2019 2019 2019 2019 2019 2019 2019
	Player Malcolm Jenkins Brandon Graham Fletcher Cox Lane Johnson Nelson Agholor Carson Wentz Derek Barnett Andre Dillard DeSean Jackson Stefen Wisniewski Zach Brown Vinny Curry Alshon Jeffery Zach Ertz Tim Jernigan Ronald Darby Sidney Jones Dallas Goedert J.J. Arcega-Whiteside Miles Sanders Brandon Brooks Richard Rodgers Cody Kessler Braxton Miller Isaac Seumalo Rasul Douglas Daeshon Hall Darren Sproles Nigel Bradham Deiondre' Hall Hassan Ridgeway Mack Hollins Donnel Pumphrey Avonte Maddox Josh Sweat Shareef Miller Malik Jackson Jordan Howard Wendell Smallwood Halapoulivaati Vaitai Jake Elliott Nathan Gerry Shelton Gibson Clayton Thorson Jason Kelce Blake Countess Kamu Grugier-Hill Nate Sudfeld Matt Pryor Boston Scott Charles Johnson Jalen Mills Treyvon Hester Jordan Mailata Jason Peters Andrew Sendejo L.J. Fort Rodney McLeod Paul Worrilow Rick Lovato Alex Singleton Will Tye Trae Elston Anthony Fabiano Josh Hawkins Cre'Von LeBlanc Jeremiah McKinnon Marken Michel Joshua Perkins Carlton Agudosi Corey Clement Cameron Johnston Tre Sullivan Greg Ward Josh Adams Bruce Hector Godwin Igwebuike Joe Ostman Joey Alfieri Ryan Bates T.J. Edwards Nat Lepgins Sua Opeta Kenthony Rush DeAndre Thompkins	Malcolm Jenkins Brandon Graham Phi Fletcher Cox Phi Lane Johnson Nelson Agholor Carson Wentz Derek Barnett Phi Derek Barnett Phi Desean Jackson Stefen Wisniewski Zach Brown Vinny Curry Phi Alshon Jeffery Chi Zach Ertz Tim Jernigan Ronald Darby Sidney Jones Phi Dallas Goedert J.J. Arcega-Whiteside Miles Sanders Brandon Brooks Richard Rodgers Cody Kessler Braxton Miller Hou Isaac Seumalo Rasul Douglas Deshon Hall Car Darren Sproles Nigel Bradham Buf Deiondre' Hall Hassan Ridgeway Ind Mack Hollins Donnel Pumphrey Avonte Maddox Josh Sweat Phi Shareef Miller Malik Jackson Den Jordan Howard Wendell Smallwood Phi Malik Jackson Den Jordan Howard Wendell Smallwood Phi Malik Jackson Den Jordan Howard Wendell Smallwood Phi Shareef Miller Malik Jackson Den Jordan Howard Wendell Smallwood Phi Shareef Miller Nathan Gerry Phi Shelton Gibson Phi Clayton Thorson Phi Jason Kelce Phi Blake Countess Ramu Grugier-Hill NE Nate Sudfeld Was Matt Pryor Phi Boston Scott No Charles Johnson GB Jalen Mills Phi Treyvon Hester Jordan Mailata Phi Jason Peters Buf Andrew Sendejo L.J. Fort Cle Rodney McLeod Paul Worrilow Att Rick Lovato Att Rick Lovato Att Rick Lovato Att Rick Lovato Chi Alex Singleton Was Matt Pryor Phi Boston Scott No Charles Johnson Bal Josh Hawkins GB Cre'Von LeBlanc Jeremiah McKinnon Bal Josh Hawkins GB Cre'Von LeBlanc Jeremiah McKinnon Bal Josh Hawkins GB Cre'Von LeBlanc Jeremiah McKinnon Phi Treyvon Hester Josh Adams Phi Bruce Herbig Phi Reagan Render Phi Reagon Rende

Player				
Jason Peters 16 192/182 127/127 Darren Sproles 15 177/30 55/11 DeSean Jackson 12 152/146 87/84 Malcolm Jenkins 11 151/143 80/80 Brandon Graham 10 127/70 Jason Kelce 9 110/110 Andrew Sendejo 9 95/58 0/0 Stefen Wisniewski 9 123/101 46/24 Nigel Bradham 8 103/84 46/46 Brandon Brooks 8 96/90 46/46 Zach Brown 8 103/84 46/46 Brandon Brooks 8 93/73 0/0 Fletcher Cox 8 109/103 Vinny Curry 8 96/23 84/16 Malik Jackson 8 110/66 0/0 Alshon Jeffery 8 92/85 29/29 Rodney McLeod 8 97/81 33/33 Zach Ertz 7 91/56 Lane Johnson 7 80/80 Paul Worrilow 7 72/52 0/0 Tim Jernigan 6 61/42 18/18 Richard Rodgers 6 70/24 7/0 Nelson Agholor 5 60/52 Ronald Darby 5 46/45 17/16 Charles Johnson 5 39/17 0/0 Blake Countess 4 37/4 Kamu Grugier-Hill 4 23/0 Josh Hawkins 4 32/3 1/0 Josh Hawkins 4 36/15 Wendell Smallwood 4 37/12 Wendell Smallwood 4 37/12 Rasul Douglas 3 30/12 Jalen Mills 4 39/15 Cere Von LeBlanc 4 36/15 Wendell Smallwood 5 39/17 Crey Clement 3 27/0 Rasul Douglas 3 30/12 Jale Elston 3 21/6 Corey Clement 3 27/0 Rasul Douglas 3 30/12 Jake Elliott 3 31/0 Nathan Gerry 3 23/3 Shelton Gibson 3 20/0 Daeshon Hall 3 4/0 3/0 Treyvon Hester 3 26/2 Mack Hollins 3 16/0 Dradan Howard 4 40/40 Dresh Barnett 2 40/40 Dresh Barnett 3 21/6 Corey Clement 3 27/0 Rasul Douglas 3 30/12 Jake Elliott 3 31/0 Nathan Gerry 3 23/3 Shelton Gibson 3 20/0 Daeshon Hall 3 4/0 3/0 Treyvon Hester 3 26/2 Mack Hollins 3 16/0 Dalas Goedert 2 16/8 Bruce Hector 6 8/0 Godwin Igwebuike 2 6/0 Cameron Johnston 5 10/0 Anthony Fabiano 1 9/2 0/0 Daren Barses R 0/0 Rasul Bates R 0/0 Ryan				
Malcolm Jenkins 11 151/143 80/80 Brandon Graham 10 127/70 Jason Kelce 9 110/110 Andrew Sendejo 9 95/58 0/0 Stefen Wisniewski 9 123/101 46/24 Nigel Bradham 8 103/84 46/46 Brandon Brooks 8 94/90 46/42 Ach Brown 8 109/103 700 Fletcher Cox 8 109/103 84/16 Malik Jackson 8 110/66 0/0 Alshon Jeffery 8 92/85 29/29 Rodney McLeod 8 97/81 33/33 Zach Ertz 7 91/56 29/29 Rodney McLeod 8 97/81 33/33 Zach Ertz 7 91/56 29/29 Rodney McLeod 8 97/81 33/33 Yach Edit 7 72/52 0/0 Rodney McLeod 8 79/81 33/33 Y	Jason Peters	16	192/182	127/127
Malcolm Jenkins 11 151/143 80/80 Brandon Graham 10 127/70 Jason Kelce 9 110/110 Andrew Sendejo 9 95/58 0/0 Stefen Wisniewski 9 123/101 46/24 Nigel Bradham 8 103/84 46/46 Brandon Brooks 8 94/90 46/42 Ach Brown 8 109/103 700 Fletcher Cox 8 109/103 84/16 Malik Jackson 8 110/66 0/0 Alshon Jeffery 8 92/85 29/29 Rodney McLeod 8 97/81 33/33 Zach Ertz 7 91/56 29/29 Rodney McLeod 8 97/81 33/33 Zach Ertz 7 91/56 29/29 Rodney McLeod 8 97/81 33/33 Yach Edit 7 72/52 0/0 Rodney McLeod 8 79/81 33/33 Y	Darren Sproles DeSean Jackson		177/30 152/146	55/11 87/86
Jason Kelce	Malcolm Jenkins	11	151/143	
Stefen Wisniewski 9 123/101 46/24 Nigel Bradham 8 103/84 46/46 Brandon Brooks 8 96/90 46/46 Zach Brown 8 93/73 0/0 Fletcher Cox 8 109/103 Vinny Curry 8 96/23 84/16 Malik Jackson 8 110/66 0/0 Alshon Jeffery 8 92/85 29/29 Rodney McLeod 8 97/81 33/33 Zach Ertz 7 91/56 Lane Johnson 7 80/80 Paul Worrilow 7 72/52 0/0 Tim Jernigan 6 61/42 18/18 Richard Rodgers 6 70/24 7/0 Nelson Agholor 5 60/52 Ronald Darby 5 61/3 0/0 Charles Johnson 5 39/17 0/0 Blake Countess 4 44/10 Deiondre' Hall 4 23/0 13/0 Josh Hawkins 4 32/3 1/0 Josh Hawkins 4 32/3 1/0 Josh Hawkins 4 33/23 1/0 Josh Hawkins 4 39/12 8/4 Jalen Mills 4 39/12 8/4 Jalen Mills 4 39/12 8/4 Jalen Mills 4 33/14 8/4 Jalen Mills 4 33/17 Vendell Smallwood 4 37/12 Nate Sudfeld 4 33/0 Halapoulivaati Vaitai 4 39/17 Carson Wentz 4 40/40 Derek Barnett 3 21/6 Corey Clement 3 27/0 Rasul Douglas 3 30/12 Jake Elliott 3 31/0 Nathan Gerry 3 23/3 Shelton Gibson 3 20/0 Daeshon Hall 3 4/0 3/0 Treyvon Hester 3 26/2 Mack Hollins 3 17/2 9/1 Mack Hollins 3 30/12 Josh Adams 2 14/5 Trae Elston 2 14/1 1/0 Dallas Goedert 2 16/8 Bruce Hector 2 8/0 Godwin Igwebuike 2 6/0 0/0 Anthony Fabiano 1 9/2 0/0 Josh Adams 1 0/0 Daren Bates R 0/0 Anthony Fabiano 1 0/0 Anthony Fabiano 1 0/0 Daren Bates R 0/0 Anthony Fabiano 1 0/0 Daren Bates R 0/0 Anthony Fabiano 1 0/0 Shareef Miller R 0/0 Anthony Rusher R 0/0 Nate Herbig R 0/0 Nate H	Jason Kelce	9	110/110	
Nigel Bradham 8			95/58 123/101	
Section	Nigel Bradham	8	103/84	46/46
Vinny Curry 8 96/23 84/16 Malik Jackson 8 110/66 0/0 Alshon Jeffery 8 92/85 29/29 Rodney McLeod 8 97/81 33/33 Zach Ertz 7 91/56 Lane Johnson 7 80/80 Paul Worrilow 7 72/52 0/0 Tim Jernigan 6 61/42 18/18 Richard Rodgers 6 70/24 7/0 Nelson Agholor 5 60/52 Ronald Darby 5 46/45 17/16 L.J. Fort 6 61/3 0/0 Charles Johnson 5 39/17 0/0 Blake Countess 4 37/4 0/0 Kamu Grugier-Hill 4 44/10 Deiondre' Hall 4 23/0 13/0 Josh Hawkins 4 32/3 1/0 Jordan Howard 4 47/44 0/0 Cody Kessler 4 17/12 0/0 Cre' Von LeBlanc 4 39/14 8/4 Jalen Mills 4 39/25 Hassan Ridgeway 4 34/6 0/0 Isaac Seumalo 4 36/15 Wendell Smallwood 4 37/12 Nate Sudfeld 4 3/0 Halapoulivaati Vaitai 4 39/17 Carson Wentz 4 40/40 Derek Barnett 3 21/6 Corey Clement 3 27/0 Rasul Douglas 3 30/12 Jake Elliott 3 31/0 Nathan Gerry 3 23/3 Shelton Gibson 3 20/0 Daeshon Hall 3 4/0 3/0 Treyvon Hester 3 26/2 12/1 Mack Hollins 3 16/0 Rick Lovato 3 39/0 35/0 Braxton Miller 3 21/9 0/0 Joshua Perkins 3 17/2 9/1 Will Tye 3 32/18 0/0 Josha Adams 1 14/5 Trae Elston 2 14/5 Trae Elston 2 14/5 Trae Elston 2 14/7 Dallas Goedert 2 16/8 Bruce Hector 2 8/0 Godwin Igwebuike 2 6/0 0/0 Careton Maidata 2 10/0 Josh Sweat 2 9/0 Greg Ward 1 0/0 Joren Mailata 2 0/0 Joren Marken Michel 1 0/0 Joe Ostman 1 0/0 Joe Ostman 1 0/0 Joe Ostman 1 0/0 Joe Ostman 1 0/0 Rareef Miller R 0/0 Nathony Fabiano 1 9/2 0/0 Fres Walferi R 0/0 Jay Liggins R 0/0 Nate Herbig R 0/0 Nate Herbig R 0/0 Nate Herbig R 0/0 Shareef Miller R 0/0 Shareef Miller R 0/0 Casey Tucker R 0/0 Casey Tucker R 0/0 Casey Tucker R 0/0				
Malik Jackson 8 110/66 0/0 Alshon Jeffery 8 92/85 29/29 Rodney McLeod 8 97/81 33/33 Zach Ertz 7 71/56 29/29 Lane Johnson 7 80/80 Paul Worrilow 7 72/52 0/0 Tim Jernigan 6 61/42 18/18 <td< td=""><td></td><td></td><td>109/103</td><td>87./14</td></td<>			109/103	87./14
Rodney McLeód	Malik Jackson	8	110/66	0/0
Zach Ertz	Alshon Jeffery Rodnev McLeod			
Paul Worrilow	Zach Ertz		91/56	
Richard Rödgers Nelson Agholor S 60/52 Ronald Darby 5 46/45 17/16 L.J. Fort 5 61/3 0/0 Charles Johnson 5 39/17 0/0 Blake Countess 4 37/4 0/0 Kamu Grugier-Hill 4 44/10 Deiondre' Hall 4 23/0 13/0 Josh Hawkins 4 32/3 1/0 Jordan Howard 4 47/44 0/0 Cody Kessler 4 17/12 0/0 Cre' Von LeBlanc 4 39/14 8/4 Jalen Mills 4 39/25 Hassan Ridgeway 4 34/6 0/0 Isaac Seumalo 4 36/15 Wendell Smallwood 4 37/12 Nate Sudfeld 4 3/0 Halapoulivaati Vaitai 4 39/17 Carson Wentz 4 40/40 Derek Barnett 3 21/6 Corey Clement 3 27/0 Rasul Douglas 3 30/12 Jake Elliott 3 21/6 Corey Clement 3 22/3 Shelton Gibson 3 20/0 Daeshon Hall 3 4/0 3/0 Treyvon Hester 3 26/2 12/1 Mack Hollins 3 16/0 Rick Lovato 3 39/0 35/0 Braxton Miller 3 21/9 0/0 Joshua Perkins 3 17/2 9/1 Will Tye 3 32/18 0/0 Josha Adams 1 14/5 Trae Elston 2 14/1 1/0 Dallas Goedert 2 16/8 Bruce Hector 2 8/0 Godwin Igwebuike 2 6/0 0/0 Cameron Johnston 2 16/0 Sidney Jones 2 10/4 Avonte Maddox 2 13/9 Jordan Mailata 2 0/0 Donnel Pumphrey 2 0/0 Matt Pryor 2 0/0 Tre Sullivan 2 12/1 Josh Sweat 2 9/0 Carlton Agudosi 1 0/0 Anthony Fabiano 1 9/2 0/0 Jeremiah McKinnon 1 1/0 0/0 Marken Michel 1 0/0 Joe Ostman 1 0/0 Boston Scott 1 2/0 Alex Singleton 7 0/0 Joey Alfieri R 0/0 J.J. Arcega-Whiteside R 0/0 Ryan Bates R 0/0 Nate Herbig R 0/0 Nate Her	Paul Worrilow	7	72/52	
Nelson Agholor				
Charles Johnson	Nelson Agholor	5	60/52	
Blake Countess	L.J. Fort	5	46/45 61/3	
Kamu Grugier-Hill	Charles Johnson			
Josh Hawkins Jordan Howard Cody Kessler Cre'Von LeBlanc Jalen Mills Jalen Mill	Kamu Grugier-Hill	4	44/10	
Jordan Howard				
Cre Von LeBlanc 4 39/14 8/4 Jalen Mills 4 39/25 8/4 Hassan Ridgeway 4 34/6 0/0 Isaac Seumalo 4 36/15 8/4 Wendell Smallwood 4 37/12 37/12 Nate Sudfeld 4 3/0 44 Halapoulivaati Vaitai 4 39/17 20 Carson Wentz 4 40/40 40/40 Derek Barnett 3 21/6 20 Corey Clement 3 27/0 30 31/0 Rasul Douglas 3 30/12 30 30 31/0 30	Jordan Howard	4	47/44	0/0
Hassan Ridgeway	Cre'Von LeBlanc	4	39/14	
Isaac Seumalo				n/n
Nate Sudfeld	Isaac Seumalo	4	36/15	0,0
Halapoulivaati Vaitai				
Derek Barnett	Halapoulivaati Vaitai		39/17	
Rasul Douglas 3 30/12 Jake Elliott 3 31/0 Nathan Gerry 3 23/3 Shelton Gibson 3 20/0 Daeshon Hall 3 4/0 3/0 Treyvon Hester 3 26/2 12/1 Mack Hollins 3 16/0 Rick Lovato 3 39/0 35/0 Braxton Miller 3 21/9 0/0<	Derek Barnett	3	21/6	
Daeshon Hall 3	Corey Clement Rasul Douglas	3		
Daeshon Hall 3	Jake Elliott	3	31/0	
Josh Adams		3	23/3 20/0	
Josh Adams		3		
Josh Adams	Mack Hollins	3	16/0	
Josh Adams		3	21/9	0/0
Josh Adams		3	17/2 32/18	9/1 n/n
Bruce Hector 2 8/0 Godwin Igwebuike 2 6/0 0/0 Cameron Johnston 2 16/0 Sidney Jones 2 10/4 Avonte Maddox 2 13/9 Jordan Mailata 2 0/0 Donnel Pumphrey 2 0/0 Matt Pryor 2 0/0 Tre Sullivan 2 12/1 Josh Sweat 2 9/0 Carlton Agudosi 1 0/0 Anthony Fabiano 1 9/2 0/0 Jeremiah McKinnon 1 1/0 0/0 Marken Michel 1 0/0 Joe Ostman 1 0/0 Boston Scott 1 2/0 Alex Singleton 1 0/0 Greg Ward 1 0/0 Joey Alfieri R 0/0 Joey Alfieri R 0/0 J.J. Arcega-Whiteside R 0/0 Ryan Bates R 0/0 Nate Herbig R 0/0 Shareef Miller R 0/0 Shareef Miller R 0/0 Shareef Miller R 0/0 Shareef Miller R 0/0 Keegan Render R 0/0 Miles Sanders R 0/0 Miles Sanders R 0/0 Casey Tucker R 0/0 Casey Tucker R 0/0 Casey Tucker	Josh Ádams	2	14/5	-
Bruce Hector		2	14/1 16/8	1/0
Cameron Johnston 2 16/0 Sidney Jones 2 10/4 Avonte Maddox 2 13/9 Jordan Mailata 2 0/0 Donnel Pumphrey 2 0/0 Matt Pryor 2 0/0 Tre Sullivan 2 12/1 Josh Sweat 2 9/0 Carlton Agudosi 1 0/0 Anthony Fabiano 1 9/2 0/0 Jeremiah McKinnon 1 1/0 0/0 Jeremiah McKinnon 1 1/0 0/0 Marken Michel 1 0/0 0 Joe Ostman 1 0/0 0 Boston Scott 1 2/0 0 Alex Singleton 1 0/0 0 Greg Ward 1 0/0 0 Joey Alfieri R 0/0 0 Joya Alex Singleton R 0/0 0 Ryan Bates R 0/0 0 <td< td=""><td></td><td></td><td>8/0</td><td>0/0</td></td<>			8/0	0/0
Avonté Maddox 2 13/9 Jordan Mailata 2 0/0 Donnel Pumphrey 2 0/0 Matt Pryor 2 0/0 Tre Sullivan 2 12/1 Josh Sweat 2 9/0 Carlton Agudosi 1 0/0 Anthony Fabiano 1 9/2 0/0 Jeremiah McKinnon 1 1/0 0/0 Marken Michel 1 0/0 Joe Ostman 1 0/0 Boston Scott 1 2/0 Alex Singleton 1 0/0 Greg Ward 1 0/0 Joey Alfieri R 0/0 Joy Alfieri R 0/0 J.J. Arcega-Whiteside R 0/0 Ryan Bates R 0/0 T.J. Edwards R 0/0 Nate Herbig R 0/0 Shareef Miller R 0/0 Shareef Miller R 0/0 Shareef Miller R 0/0 Keegan Render R 0/0 Miles Sanders R 0/0 Miles Sanders R 0/0 Casey Tucker R 0/0	Cameron Johnston	2	16/0	0/0
Jordan Mailata	Sidney Jones Avonte Maddox		10/4 13/9	
Josh Sweat 2 9/0 Carlton Agudosi 1 0/0 Anthony Fabiano 1 9/2 0/0 Jeremiah McKinnon 1 1/0 0/0 Marken Michel 1 0/0 Joe Ostman 1 0/0 Boston Scott 1 2/0 Alex Singleton 1 0/0 Greg Ward 1 0/0 Joey Alfieri R 0/0 J.J. Arcega-Whiteside R 0/0 Ryan Bates R 0/0 Andre Dillard R 0/0 T.J. Edwards R 0/0 Nate Herbig R 0/0 Jay Liggins R 0/0 Shareef Miller R 0/0 Sua Opeta R 0/0 Keegan Render R 0/0 Miles Sanders R 0/0 Miles Sanders R 0/0 Clayton Thorson R 0/0 Casey Tucker R 0/0 Casey Tucker R 0/0 Casey Tucker	Jordan Mailata	2	0/0	
Josh Sweat 2 9/0 Carlton Agudosi 1 0/0 Anthony Fabiano 1 9/2 0/0 Jeremiah McKinnon 1 1/0 0/0 Marken Michel 1 0/0 Joe Ostman 1 0/0 Boston Scott 1 2/0 Alex Singleton 1 0/0 Greg Ward 1 0/0 Joey Alfieri R 0/0 J.J. Arcega-Whiteside R 0/0 Ryan Bates R 0/0 Andre Dillard R 0/0 T.J. Edwards R 0/0 Nate Herbig R 0/0 Jay Liggins R 0/0 Shareef Miller R 0/0 Sua Opeta R 0/0 Keegan Render R 0/0 Miles Sanders R 0/0 Miles Sanders R 0/0 Clayton Thorson R 0/0 Casey Tucker R 0/0 Casey Tucker R 0/0 Casey Tucker	Matt Pryor	2	0/0	
Carlton Agudosi 1 0/0 Anthony Fabiano 1 9/2 0/0 Jeremiah McKinnon 1 1/0 0/0 Marken Michel 1 0/0 Joe Ostman 1 0/0 Boston Scott 1 2/0 Alex Singleton 1 0/0 Greg Ward 1 0/0 Joey Alfieri R 0/0 J.J. Arcega-Whiteside R 0/0 Andre Dillard R 0/0 T.J. Edwards R 0/0 Nate Herbig R 0/0 Nate Herbig R 0/0 Shareef Miller R 0/0 Shareef Miller R 0/0 Keegan Render R 0/0 Keegan Render R 0/0 Miles Sanders R 0/0 DeAndre Thompkins R 0/0 Casey Tucker R 0/0 Casey Tucker R 0/0 Coly 000000000000000000000000000000000000	Tre Sullivan Josh Sweat	2		
Jeremiah McKinnon	Carlton Agudosi	1	0/0	0/0
Joe Ostman	Jeremiah McKinnon	1	1/0	
Boston Scott				
Greg Ward 1 0/0 Joey Alfieri R 0/0 J.J. Arcega-Whiteside R 0/0 Ryan Bates R 0/0 Andre Dillard R 0/0 T.J. Edwards R 0/0 Nate Herbig R 0/0 Shareef Miller R 0/0 Sua Opeta R 0/0 Keegan Render R 0/0 Anthony Rush R 0/0 DeAndre Thompkins R 0/0 Clayton Thorson R 0/0 Casey Tucker R 0/0	Boston Scott	1	2/0	
Joey Alfieri R 0/0 J.J. Arcega-Whiteside R 0/0 Ryan Bates R 0/0 Andre Dillard R 0/0 T.J. Edwards R 0/0 Nate Herbig R 0/0 Jay Liggins R 0/0 Shareef Miller R 0/0 Sua Opeta R 0/0 Keegan Render R 0/0 Anthony Rush R 0/0 Miles Sanders R 0/0 DeAndre Thompkins R 0/0 Clayton Thorson R 0/0 Casey Tucker R 0/0				
Ryan Bates R 0/0 Andre Dillard R 0/0 T.J. Edwards R 0/0 Nate Herbig R 0/0 Jay Liggins R 0/0 Shareef Miller R 0/0 Sua Opeta R 0/0 Keegan Render R 0/0 Anthony Rush R 0/0 Miles Sanders R 0/0 DeAndre Thompkins R 0/0 Clayton Thorson R 0/0 Casey Tucker R 0/0	Joey Alfieri		0/0	
T.J. Edwards R 0/0 Nate Herbig R 0/0 Jay Liggins R 0/0 Shareef Miller R 0/0 Sua Opeta R 0/0 Keegan Render R 0/0 Anthony Rush R 0/0 Miles Sanders R 0/0 DeAndre Thompkins R 0/0 Clayton Thorson R 0/0 Casey Tucker R 0/0	Ryan Bates	R	0/0	
Nate Herbig R 0/0 Jay Liggins R 0/0 Shareef Miller R 0/0 Sua Opeta R 0/0 Keegan Render R 0/0 Anthony Rush R 0/0 Miles Sanders R 0/0 DeAndre Thompkins R 0/0 Clayton Thorson R 0/0 Casey Tucker R 0/0			0/0 0/0	
Shareef Miller R 0/0 Sua Opeta R 0/0 Keegan Render R 0/0 Anthony Rush R 0/0 Miles Sanders R 0/0 DeAndre Thompkins R 0/0 Clayton Thorson R 0/0 Casey Tucker R 0/0	Nate Herbig	R	0/0	
Keegan Render R 0/0 Anthony Rush R 0/0 Miles Sanders R 0/0 DeAndre Thompkins R 0/0 Clayton Thorson R 0/0 Casey Tucker R 0/0	Shareef Miller	R	0/0	
Anthony Rush R 0/0 Miles Sanders R 0/0 DeAndre Thompkins R 0/0 Clayton Thorson R 0/0 Casey Tucker R 0/0				
DeAndre Thompkins R 0/0 Clayton Thorson R 0/0 Casey Tucker R 0/0	Anthony Rush	R	0/0	
Clayton Thorson R 0/0 Casey Tucker R 0/0		R	0/0	
Kevin Wilkins R 0/0	Clayton Thorson			
	Kevin Wilkins			

2019 PERSONNEL MOVES



- January 7: Signed WR Carlton Agudosi to reserve/future contract
- January 8: Signed LB Alex Singleton to reserve/future contract
- January 9: Signed T Tyreek Burwell and DB Mercy Maston to reserve/ future contracts
- January 14: Signed the following players to reserve/future contracts: LB Asantay Brown, C Anthony Fabiano, G Kaleb Johnson, CB Jeremiah McKinnon, WR Braxton Miller, WR Dorren Miller, DE Joe Ostman, RB Donnel Pumphrey, CB Chandon Sullivan and TE Will Tye
- January 15: Signed WR Marken Michel and WR Johnny Holton to reserve/future contracts
- January 30: Signed LB Paul Worrilow to 1-year contract
- January 31: Agreed to a reworked contract with S Rodney McLeod through 2019
- February 21: Waived CB Elie Bouka
- February 22: Signed K Jake Elliott and LS Rick Lovato to 1-year contracts through 2019 ... Released S Chris Maragos
- February 25: Promoted Phillip Daniels to defensive line coach and Carson Walch to wide receivers coach ... Named Matthew Harper as assistant wide receivers coach and T.J. Paganetti as assistant running backs coach ... Hired Mike Bartrum as assistant tight ends coach, Matt Burke as defensive special assistant, Roy Istvan as assistant offensive line coach, G.J. Kinne as offensive special projects and Joe Pannunzio as director of team development
- **February 26:** Hired **Nathan Ollie** as assistant defensive line coach
- March 1: Agreed to terms on 3-year contract extension through 2021 with DE Brandon Graham
- March 2: Agreed to terms on 1-year contract extension through 2021 with C Jason Kelce
- March 4: Agreed to terms on 3-year contract extension through 2022 with OL Isaac Seumalo
- March 11: Signed T Jason Peters to 1-year contract for 2019 season
- March 13: Agreed to terms with DT Malik Jackson on 3-year contract ... Acquired WR DeSean Jackson and 2020 7th-round draft choice from Tampa Bay in exchange for 2019 6th-round draft choice
- March 14: Signed WR DeSean Jackson to 3-year contract through 2021 ... Acquired a 2020 5th-round draft choice from New England in exchange for DE Michael Bennett and a 2020 7th-round draft choice ... Signed LB L.J. Fort to 3-year contract through 2021
- March 15: Agreed to terms with CB Ronald Darby on 1-year contract
- March 18: Agreed to terms with S Andrew Sendejo on 1-year contract
- March 21: Signed DE Vinny Curry to 1-year contract
- March 28: Signed TE Richard Rodgers to 2-year contract ... Acquired RB Jordan Howard from Chicago in exchange for 2020 draft choice
- April 9: Signed the following players to 1-year contracts: WR Charles Johnson, QB Luis Perez and WR Greg Ward
- April 15: QB Nate Sudfeld signed his RFA tender
- April 25: Agreed to terms with DT Tim Jernigan on 1-year contract ... Acquired 22nd overall pick from Baltimore in exchange for 25th, 127th (4th round) and 197th (6th round) overall picks ... Selected T Andre Dillard (Washington State) in 1st round (22nd overal)
- April 26: Selected RB Miles Sanders (Penn State) in 2nd round (53rd overall) ... Selected WR J.J. Arcega-Whiteside (Stanford) in 2nd round (57th overall)
- April 27: Selected DE Shareef Miller (Penn State) in 4th round (138th overall) ... Acquired 167th (5th round) and 246th (7th round) overall picks from New England in exchange for 163rd (5th round) overall pick ... Selected QB Clayton Thorson (Northwestern) in 5th round (167th overall) ... Acquired DT Hassan Ridgeway from Indianapolis in exchange for 246th overall pick (7th round)
- **April 29:** Exercised 5th-year option on QB **Carson Wentz**'s contract
- April 30: Claimed S Godwin Igwebuike off waivers

- May 1: Waived LB Asantay Brown, G Kaleb Johnson and CB Chandon Sullivan
- May 3: Signed LB Zach Brown to 1-year contract ... Claimed S Blake Countess off waivers
- May 7: Waived DB Mercy Maston
- May 8: Waived WR Johnny Holton
- May 9: Signed T Andre Dillard, RB Miles Sanders, WR J.J. Arcega-Whiteside, DE Shareef Miller and QB Clayton Thorson to 4-year contracts ... Signed the following 10 UDFAs: LB Joey Alfieri, T Ryan bates, LB T.J. Edwards, RB Nico Evans, G Nate Herbig, G Sua Opeta, C Keegan Render, DT Anthony Rush, WR DeAndre Thompkins and DT Kevin Wilkins
- May 10: Signed CB Jay Liggins
- May 13: Signed G/C Stefen Wisniewski and QB Cody Kessler ... Waived RB Nico Evans and QB Luis Perez
- May 14: Signed G Johnny Gibson ... Waived WR Dorren Miller
- May 22: Signed T Casey Tucker
- May 28: Signed WR Devin Ross ... Waived G Johnny Gibson
- June 5: Signed S Trae Elston ... Waived LB B.J. Bello
- June 6: Agreed to terms with QB Carson Wentz on 4-year contract extension through 2024
- July 16: Waived WR Devin Ross
- July 19: Agreed to terms on 1-year contract with RB Darren Sproles

JEFFREY LURIE CHAIRMAN & CEO



In 1994, **Jeffrey Lurie** purchased the Philadelphia Eagles, launching the most successful run in franchise history.

During his time as Chairman and CEO, the Eagles have become a perennial contender, establishing a winning tradition by capturing eight NFC East titles, playing in six NFC Championships and making appearances in **Super Bowls XXXIX** and **LII**. In 2017, Philadelphia captured the first **Super Bowl** victory in franchise history by defeating the New



England Patriots, 41-33, in **Super Bowl LII**. This unprecedented run of success has led to a greater overall winning percentage, more playoff games (28), and more playoff victories (15) than under all previous ownership groups combined.

While Lurie's teams have thrived on the field, he has also built a successful business and community-oriented organization over the two decades that he has served as Chairman and CEO.

After purchasing the Eagles, Lurie recognized that the organization was in need of a total reconstruction, design, and relocation of its office headquarters, practice facility, and stadium. He immediately committed to providing the franchise with everything it needed to succeed and constructed two state-of-the-art facilities in South Philadelphia: the **NovaCare Complex** (2001) and **Lincoln Financial Field** (2003).

Although **Lincoln Financial Field** was erected specifically to house its primary tenant, the Philadelphia Eagles, Lurie also created a multidimensional event destination that could house a wide variety of events. Fittingly, the first ticketed event at the new stadium was a soccer match between Manchester United and FC Barcelona in August 2003.

Since then, **Lincoln Financial Field** has continued to evolve with an ever-changing entertainment landscape and underwent a two-year, \$125 million revitalization in 2013. Over the years, the venue has hosted high-profile events including sold-out concerts, national and international soccer matches, the NCAA Lacrosse Championships, the Army-Navy Game, Monster Jam, Temple University football games, and more.

A thoughtful and compassionate philanthropist with family ties to autism, Lurie is devoted to raising critical funds for the neurodevelopmental disorder, and has leveraged his resources as a professional sports owner to turn autism awareness into action.

In 2018, Lurie launched the inaugural **Eagles Autism Challenge** to help drive scientific breakthroughs and establish Philadelphia as a major center for autism research and care. The team's signature cycling and 5K run/walk event directs 100 percent of participant-raised funds to the groundbreaking research being conducted at leading Philadelphia institutions. Over the first two years, the Eagles Autism Challenge has raised more than \$6 million in new money, which has gone on to fund institutions conducting important work in the field of autism.

"Autism is one of the most under-funded conditions in the country and we need to turn awareness into action," Lurie has noted. "Those who have autism are wonderful people, usually highly intelligent, sweet, and caring. They are often unable to effectively communicate with others. We need to support as

	CONFERENCE CHAMPIONSHIP APPEARANCES (SINCE 1995)					
Rk	Team	Appearances				
1.	New England Patriots	14				
2.	Pittsburgh Steelers	8				
3.	Green Bay Packers	7				
4.	Philadelphia Eagles	6				
5t.	Denver Broncos	5				
	Indianapolis Colts	5				

	REGULAR-SEASON RECORDS & PLAYOFF APPEARANCES (SINCE 1995)					
Rk	Team	Record (Pct.)	Appearances			
1.	New England Patriots	269-115 (.701)	19			
2.	Pittsburgh Steelers	242-140-2 (.633)	15			
3.	Green Bay Packers	240-142-2 (.628)	17			
4.	Denver Broncos	228-156 (.594)	12			
5.	Indianapolis Colts	227-157 (.591)	17			
6.	Philadelphia Eagles	215-167-2 (.563)	14			
7.	Seattle Seahawks	211-172-1 (.551)	13			

LURIE'S LANDMARKS



- Is the winningest owner in Eagles history and has led the franchise longer than any owner in team history
- One of Lurie's philanthropic endeavors was the creation of the team's non-profit charitable wing in 1995. For 20 years, Eagles Youth Partnership (EYP) served more than 50,000 at-risk children in the Greater Philadelphia region annually with a focus on health and education programming
- In 2015, Lurie oversaw EYP's transition to the Eagles Charitable Foundation that now provides children in the local community with greater access to vision care and autism research and services. Its signature program the Eagles Eye Mobile travels to local schools to provide free eye exams and prescription eyeglasses to under- and uninsured students
- Under Lurie's direction, the Eagles launched the groundbreaking *Go Green* initiative aimed at reducing the organization's footprint on the environment and creating programs that improve the quality of life in the Philadelphia region. In December 2018, Lincoln Financial Field was awarded LEED Gold certification by the U.S. Green Building Council. Additionally, the Eagles are the first professional sports team in the world to have received the prestigious ISO 20121 Event Sustainability Management System certification
- Lurie's Screen Pass Pictures served as executive producers of *Inside Job*, the 2010 documentary film, which earned the Academy Award for Best Documentary Feature and *Inocente*, which earned an Academy Award for Best Short Documentary in 2013
- Lurie is a director of the NLM Family Foundation, which devotes resources to autism research and education, and he also established the Lurie Family Foundation

JEFFREY LURIE CHAIRMAN & CEO



much dynamic research as possible in order to create real breakthroughs."

Through his ongoing work to find cures for neurodevelopmental diseases and disorders, the American Brain Foundation presented Lurie with the Commitment to Cures Award on May 8, 2019.

A year earlier, during the 2018 offseason, Lurie was honored by the Fritz Pollard Alliance with the 2018 Paul "Tank" Younger Award. The award is granted annually to an NFL executive, coach or owner who promotes racial and gender diversity. Lurie's efforts to foster civic responsibility throughout the organization have also led to the Philadelphia Eagles being recognized by many for supporting social justice and human rights initiatives.

In 2011, in acknowledgment of the organization's commitment to the community, as well as their **Tackling Breast Cancer** and **Go Green** campaigns, the Eagles were presented with the coveted Sports Team of the Year Award by Beyond Sport.

Prior to entering business, Lurie served as an adjunct assistant professor of social policy at Boston University. He earned a B.A. from Clark University, a master's in psychology from Boston University, and a Ph.D. in social policy from Brandeis University.

Currently, he serves on numerous NFL committees, including the Finance Committee, Broadcast Committee, International Committee, and the Super Bowl Advisory Committee.

Born on September 8, 1951, Lurie has two children. He is married and resides in the Philadelphia area with his wife, Tina. In his free time, he enjoys traveling, golfing, tennis, movies, music, and discovering great restaurants.

BEHIND THE SCENES



Favorite Philadelphia restaurants: Barclay Prime, Nomad, Osteria, Radicchio Café, Tequilas, Tinto, Vernick and Vietnam

Favorite Philadelphia breakfast spot: Honey's Sit N Eat

Favorite music: Ranges from The Doors to Bob Marley to Shakira

First concert attended: Beach Boys
Favorite player growing up: Bobby Orr
Favorite TV shows of all-time: Hogan's
Heroes, The Fugitive, 24

Favorite books: When Breath Becomes Air, The Kite Runner

Favorite all-time movies: The Great Escape, The Godfather Part II, Silver Linings Playbook, Lion

Favorite dog breeds: Bernese Mountain Dog, Wheaten Terrier



DON SMOLENSKI PRESIDENT



Don Smolenski, now in his 21st season with the organization, was originally hired by the team in 1998 as chief financial officer. He was promoted to senior vice president/chief financial officer in 2001 and was named the team's chief operating officer in 2010. In 2012, he was named to his current role of team president.



As president, Smolenski directs the club's business and strategic efforts,

including sales, marketing, communications, and operations. He has played a key role in significant projects from the construction of **Lincoln Financial Field** to the club's internationally recognized environmental and philanthropic programs. During his tenure as president, Smolenski has infused energy and creativity throughout the organization with his engaging leadership style. In 2015, he was named to the Most Admired CEOs list by the *Philadelphia Business Journal* and the Philadelphia Eagles were twice named to Philly.com's Top Workplaces list in 2016 and 2018.

During his time as the team's president, Smolenski and the Eagles saw their first **Super Bowl** victory in franchise history after defeating the New England Patriots, 41-33, in **Super Bowl LII**.

In his first year as president, Smolenski spearheaded a two-year, \$125 million **Lincoln Financial Field** revitalization project that added 1,600 seats, HD video boards, and graphics paying tribute to the team's history. In 2019, Smolenski's leadership was instrumental to the Lincoln Financial Group naming-rights extension that ensures that the Eagles will play at **Lincoln Financial Field** through 2032. Over the years, **Lincoln Financial Field** has hosted high-profile events including sold-out concerts, national and international soccer matches, the NCAA Lacrosse Championships, the Army-Navy Game, Monster Jam, Temple University football, and more.

Smolenski plays an important role in the team's environmental initiatives. Because of their **Go Green** program, the Eagles have emerged as a leader in environmental stewardship in the sports industry. Those efforts include conservation efforts, recycling programs, and use of renewable energy including wind and solar. Under his leadership, **Lincoln Financial Field** has achieved LEED Gold status, and the organization became the first professional sports team to receive ISO 20121 certification. ISO 20121 certification is an international standard designed to help organizations integrate sustainability into management practices and processes.

Smolenski serves as the treasurer of the team's public charity, **Eagles Charitable Foundation**, which provides children in the Philadelphia region with greater access to vision care and provides funds to support autism research and services. In 2018, Smolenski helped launch the **Eagles Autism Challenge**, a one-day bike ride and family-friendly 5K run/walk dedicated to raising funds for innovative research and programs to help unlock the mystery of autism. In addition, Smolenski helped launch the **Eagles Care** initiative in 2013. The **Eagles Care** program forges annual, strategic partnerships with five local nonprofit organizations in order to deepen the impact of the team's community efforts.

The Eagles also host an annual **Huddle Up For Autism** event at **Lincoln Financial Field** in partnership with the Center for Autism Research at the Children's Hospital of Philadelphia.

In addition to his leadership roles within the Eagles organization, Smolenski is a member of the Greater Philadelphia Chamber of Commerce Board, the FM Global Advisory Board, the Philadelphia Sports Congress, the Panasonic Advisory Board, and the Children's Hospital of Philadelphia (CHOP) Foundation Board of Overseers. Smolenski is also the co-chair of the CHOP Corporate Council and is involved with Leadership Philadelphia, a nonprofit organization that promotes leadership and community involvement. In 2017, in partnership with the Philadelphia Sports Congress, Smolenski assisted in bringing the NFL Draft back to Philadelphia for the first time since 1961.

In 2019, Smolenski agreed to serve as chair of the PHL Sports' Advisory Board. PHL Sports is a business development division of the Philadelphia Convention and Visitors Bureau (PHLCVB), which brings together the area sports community to attract major events to Philadelphia.

Smolenski also oversees the team's public charity, **Eagles Charitable Foundation**, which provides children in the Philadelphia region with greater access to vision care and supports autism research.

Before joining the Eagles, Smolenski served as chief financial officer for the International Hockey League, where he oversaw all league financial matters and played an integral role in the expansion of the league. Through the development of expansion models and the analysis of league performance models, Smolenski saw the league grow from 12 to 19 teams.

Smolenski began his career as a public accountant with Arthur Andersen.

An outdoor enthusiast, Smolenski enjoys an active lifestyle and has completed the Detroit, Pittsburgh, and Boston Marathons. He earned his Bachelor of Arts degree in biology from Amherst College and holds a Master of Science degree in accounting. Don and his wife, Karen, have two sons, Jake and Shane.



HOWIE ROSEMAN EXECUTIVE VICE PRESIDENT/



Howie Roseman, Executive Vice President/General Manager, is in his 20th season with the Philadelphia Eagles. Roseman is an influential voice within the organization and provides valuable perspective pertaining to both football and business decisions that help shape the franchise.

In 2018, Roseman built a team that navigated several key injuries on the way to winning a Wild Card game against the Chicago Bears and advancing to the NFC Divisional round.



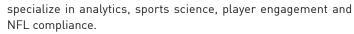
Roseman was named 2017 Executive of the Year by the Pro Football Writers of America for his integral role in constructing the team's Super Bowl LII-winning roster. In addition, Roseman was voted the 2017 Sporting News NFL Executive Of The Year by league executives. During the 2017 offseason, Roseman and the Eagles front office utilized free agency to add key veterans such as LeGarrette Blount, Nick Foles, Alshon Jeffery, Chris Long, Patrick Robinson and Torrey Smith, while also executing trades for veteran defenders Ronald Darby and Tim Jernigan. The team later traded for running back Jay Ajayi just before the NFL trade deadline in October. Additionally, Roseman infused the roster with talent and youth during April's NFL Draft, which was held in Philadelphia for the first time since 1961. Roseman's moves paid dividends when the Eagles captured the first Super Bowl title in franchise history with a 41-33 victory over the New England Patriots.

In addition to 2017's acquisitions, Roseman has overseen the reshaping of a roster that included two separate trades that allowed the Eagles to move up in the first round of the 2016 NFL draft to select North Dakota State QB Carson Wentz. Eight days prior to the start of the 2016 regular season, Roseman executed another trade that sent QB Sam Bradford to the Minnesota Vikings in exchange for a 2017 first-round pick, which the Eagles used to select Tennessee's Derek Barnett, and a 2018 fourth-round pick. Prior to the 2016 and 2017 seasons, Roseman continued to solidify the team's core by retaining key veterans while adding to the team through free agency and the draft.

Prior to being promoted to his current role, Roseman served as the team's general manager from 2010-14. At the time of his 2010 promotion to general manager, Roseman became the youngest NFL executive to be named to the post in three decades, at just 34 years old. In his first year as general manager, he oversaw a major overhaul of the roster, making it one of the youngest in the NFL. The revamped Eagles squad earned an NFC East division crown in 2010 and then again in 2013. In 2014, the Eagles won ten games with an NFC-high nine Pro Bowl players.

Since hiring Roseman in 2000, the Eagles have earned 12 playoff berths, eight division titles, six NFC Championship appearances, two NFC Championship crowns and trips to Super Bowl XXXIX and Super Bowl LII.

In addition to overseeing the team's roster moves, Roseman is also responsible for establishing the organization's scouting and personnel department, as well as overseeing the executives who



After relentlessly pursuing jobs in NFL front offices, Roseman finally got his foot in the door as an intern with the Eagles when the team was headquartered at Veterans Stadium.


Roseman was elevated to director of football administration in 2003 and then to vice president of football administration in 2006. In that role, he worked in the personnel department evaluating players around the NFL and for the draft. He also represented the team to the NFL on contract, salary cap and player personnel matters.

In 2007, Roseman was invited to participate in the NFL-Stanford Program for managers at the Stanford Graduate School of Business, a program developed by the NFL to promote development of leaders within the league.

From 2008-09, Roseman served as the team's vice president of player personnel. In that role, he managed the college scouting staff, organized and ran draft meetings, and scouted the top college prospects around the country.

Roseman is also active in the Philadelphia-area community, contributing to a variety of initiatives involving military and children. He was named Honorary Commander for the Joint Base McGuire-Dix-Lakehurst for his continued efforts with the military. His charitable endeavors have benefited the Alex's Lemonade Stand Foundation, the Boys & Girls Clubs of America, USA Football, Pop Warner and Cop Wheels. He is also a member of the Governing Body of the Global Sports Management Summit and YPO. In 2018, Roseman was the recipient of the Steinberg-DeNicola Humanitarian Award, an honor presented by the Maxwell Football Club to an NFL representative that has committed themselves to doing good in their community.

Born in Brooklyn, NY, Roseman earned his bachelor's degree from the University of Florida before earning a JD degree from Fordham Law School. Howie and his wife, Mindy, reside in suburban Philadelphia with their four children.



DOUG PEDERSON HEAD COACH



Doug Pederson was named head coach of the Philadelphia Eagles on January 18, 2016, rejoining the organization after a three-year run as the offensive coordinator of the Kansas City Chiefs from 2013-15.

In just his second season as a head coach in 2017, Pederson led the Eagles to a 13-3 regular-season record en route to the first Super Bowl title in franchise history, a 41-33 victory over the New England Patriots in **Super Bowl LII**.



Altogether, Pederson has engineered two playoff appearances and four postseason victories in his first three seasons. In 2018, he led the team to a 9-7 regular-season record and a victory over the Chicago Bears in the Wild Card round.

In 2017, the Eagles tied a franchise record with 13 regular season wins, earning an NFC East title and the No. 1 seed in the NFC playoffs. Pederson became the eighth head coach in NFL history to win the Super Bowl in his first two seasons and the seventh to win the Super Bowl in his first playoff appearance. Additionally, Pederson became just the fourth head coach in NFL history to lead his team to a Super Bowl title following a sub-.500 record the previous season, joining **Bill Walsh** (1981 49ers), **Dick Vermeil** (1999 Rams) and **Bill Belichick** (2001 Patriots).

As a first-year head coach with the Eagles in 2016, Pederson earned a 7-9 record while developing rookie quarterback **Carson Wentz**, the No. 2-overall pick in the NFL Draft. Under Pederson's direction, Wentz set a team and all-time NFL rookie record with 379 completions, while posting franchise rookie records in pass attempts (607), passing yards (3,782), passing touchdowns (16) and completion percentage (62.4%). Wentz also produced the 4thmost passing yards (3,782) in single-season team history and NFL rookie history. Wentz started all 16 games in his rookie season, becoming the first Eagles quarterback to start all 16 regular-season games since **Donovan McNabb** in 2008.

Prior to arriving in Philadelphia, Pederson served as the offensive coordinator in Kansas City from 2013-15 and helped guide the Chiefs to a 31-17 regular-season record.

In 2015, Pederson helped the Chiefs rebound from a 1-5 start to win a franchise-record 11 consecutive games, including Kansas City's first playoff victory in 22 years.

Kansas City acquired QB **Alex Smith** via trade in 2013 and the 10-year veteran experienced the most productive stretch of his career under Pederson's tutelage: a three-year span during which he set a Chiefs record for wins by a starting quarterback in his first three years as a starter (30). During his three years in Pederson's offense, Smith notched three consecutive 3,000-yard seasons, threw the second-fewest interceptions among quarterbacks with at least 1,000 attempts (20) and ranked fourth among all quarterbacks with 1,183 rushing yards. Smith's 20 interceptions from 2013-15 marked the lowest three-season total of his career in years that he played more than 10 games.

Before joining Kansas City, Pederson served as the quarterbacks coach in Philadelphia from 2011-12. In his first season as the Eagles quarterbacks coach, Pederson helped QB **Michael Vick** become the second quarterback in NFL history to top the 3,000-yard passing and 500-yard rushing plateaus in consecutive seasons. That year, under Pederson's direction, Vick

set career highs in completions (253) and passing yards (3,303) while throwing the third-most touchdowns of his career (18). Vick's yards through the air, combined with his 589 rushing yards, helped Philadelphia's offense record a then-franchise-record 6,386 net yards (now the second-highest total) and notch a team-record 356 first downs. Additionally, the 2011 Eagles offense ranked second in the league in plays of 10-plus yards (258) and tied for second in plays of 20-plus yards (84).

Pederson began his pro coaching career as an offensive quality control coach with the Eagles from 2009-10. During that span, the Eagles scored 868 points and set single-season franchise scoring records in back-to-back years (429 in 2009 and 439 in 2010).

In 2010, Pederson assisted an Eagles offense that recorded a then-franchise-record 6,230 net yards (now fourth), which ranked second in the NFL that season, and a then-franchise-record 439 points, which ranked third in the league.

During Pederson's first season as an NFL coach (2009), the Eagles offense recorded the fifth-most passing yards in team history (4,089), which at the time ranked second in club annals.

A 12-year NFL veteran, Pederson played quarterback for the Green Bay Packers, Miami Dolphins, Philadelphia Eagles and Cleveland Browns after originally being drafted by the Carolina Panthers in the 1995 expansion draft. Pederson was coached by three of the most successful coaches in NFL history: **Don Shula, Mike Holmgren** and **Andy Reid**. Additionally, Pederson played alongside Pro Bowl quarterbacks **Brett Favre, Dan Marino, Donovan McNabb** and **Jim McMahon**.

Pederson served as a backup quarterback for Green Bay from 1995-98 and 2001-04, and was part of Packer teams that won **Super Bowl XXXI**, two NFC Championships (1996 and 1997) and six division titles. Pederson made eight starts for the Browns in 2000 and logged 1,047 yards and two touchdowns on 117 completions. In 1999, Pederson made nine starts for the Eagles, completing 119 passes for 1,276 yards and seven touchdowns.

In a 1993 contest against the Eagles, Pederson was pressed into duty when Dolphins starter **Scott Mitchell** left the game with a shoulder injury. In the second half, he helped guide Miami to a 19-14 win that marked **Don Shula**'s 325th career victory.

Pederson attended Northeast Louisiana (now Louisiana Monroe) where he was a three-year starter at quarterback. He finished his college career with 6,445 yards and 33 TDs on 571-of-1,032 passing. As a senior, Pederson led the Southland Conference in passing when he completed 205 of 367 passes for 2,282 yards and 10 TDs. In 1989, he set a school record with 619 passing yards against Stephen F. Austin. Pederson graduated from Northeast Louisiana with a B.B.A. in business management.

The Bellingham, WA, native (born January 31, 1968) earned three letters each in football, baseball and basketball at Ferndale (WA) H.S., where he was an all-league selection at quarterback, safety and kicker and finished his high school career with 1,880 yards and 19 TDs on 106-of-250 passing.

Pederson and his wife, Jeannie, have three sons: Drew, Josh and Joel. Jeannie played basketball at Louisiana College.



MIKE GROH Offensive Coordinator

3rd year in Philadelphia



- Was promoted to offensive coordinator during the 2018 offseason. In his first season as offensive coordinator, Philadelphia registered the 7th-ranked passing offense (267.2) and 8th-ranked team passer rating (100.7) in the NFL. The Eagles also finished 9th in 10+ yard plays (235) and 10th in passing yards per play (6.7). Additionally, QB Carson Wentz ranked 3rd in the NFL with a team-record 69.6 completion percentage and TE Zach Ertz set the NFL record for receptions by a TE (116)
- Joined the Eagles in 2017 as wide receivers coach. In his first season in Philadelphia, coached a wide receiver unit that made significant improvements. The Eagles were the only team with two wide receivers that produced eight-or-more receiving TDs. Alshon Jeffery tied for 4th in the NFL with nine receiving TDs and Nelson Agholor enjoyed a breakout year as he recorded a career-high eight receiving TDs and ranked 1st in the NFL in third-down receiving average
- Coached receivers for the Chicago Bears from 2013-15 and oversaw a position group that featured Pro Bowlers Alshon Jeffery and Brandon Marshall
- Won national championships in 2011-12 as wide receivers coach and recruiting coordinator for the University of Alabama
- Coached at UVA from 2001-08 and served as the OC in his final three seasons. Also played QB for the Cavaliers and led the team to bowl victories in 1994 and 1995

JIM SCHWARTZ Defensive Coordinator

4th year in Philadelphia



- In 2018, Philadelphia ranked 1st in the NFL in red zone defense (44.6%) during the regular season. The Eagles also ranked 6th in third-down defense (35.3%) and 7th in opponent rushing yards per game (96.9)
- During Philadelphia's 2017 Super Bowl LII-winning campaign, led an Eagles defense that finished No. 1 in the NFL against the run (79.2 ypg), produced the fourth-most takeaways in the league (31) and ranked 3rd in third-down defense (32.2%). The Eagles gave up just seven rushing TDs on the year, which tied with the 2008 defense for the fewest rushing TDs surrendered by an Eagles defense since 2002. In total, Philadelphia's defense gave up 31 TDs on the season,

- which marks the fewest TDs surrendered by an Eagles defense since 2008 (26)
- In 2016, his first season with the Eagles, guided the team's transition from a 3-4 to a 4-3 defense and oversaw a unit that featured Pro Bowl DT Fletcher Cox and second-team All-Pro Brandon Graham. In addition to Cox and Graham's accolades, second-year linebacker Jordan Hicks led all NFL LBs with five INTs. The Eagles defense finished third in the NFL in red zone defense (45.1 pct.)
- In 2014, directed a Bills defense that allowed the second-fewest points in the NFL (16.9 ppg), notched a league-high 54 sacks, held opponents to a league-best 33.2 percent third-down conversion rate and allowed the second-lowest quarterback rating (74.5)
- Served as head coach of the Detroit Lions from 2009-2013. Guided the team to its first playoff berth since 1999 when he coached Detroit to a 10-6 record in 2011
- Spent 10 years with the Tennessee Titans, serving as defensive coordinator from 2001-08. Helped the Titans reach Super Bowl XXXIV and win three division titles

DAVE FIPP Special Teams Coordinator

7th year in Philadelphia



- Coached first-year punter Cameron Johnston in 2018. In his first NFL season, Johnston posted single-season team records in gross punting average (48.1) and net punting average (42.7), while placing 3rd and 4th, respectively, in the NFL in those categories
- In 2017, tutored rookie kicker Jake Elliott after the team lost veteran kicker Caleb Sturgis to injury in Week 1. Elliott enjoyed a historic rookie campaign, kicking the longest regular-season (61 yards vs. NYG in Week 3) and postseason FGs (53 yards in the Divisional Round vs. Atl.) in franchise and NFL rookie history. He also kicked the two longest FGs by a rookie in Super Bowl history (42 and 46 yards) in Philadelphia's 41-33 win vs. New England in Super Bowl LII
- In 2016, the Eagles ranked second in the NFL with a franchise record 27.314 kickoff return average, led the league with five kickoff returns of 50-plus yards, and were the only team to record multiple kickoff returns for TDs (two)
- In 2014, the Eagles ranked first in the annual Dallas Morning News special teams rankings compiled by Rick Gosselin. That year, special teams accounted for a franchise-best and NFL-high seven TDs

- Served as assistant special teams coach with the Miami Dolphins (2011-12) and the San Francisco 49ers (2008-10)
- Coached in college for 10 years at San Jose St., Nevada, Cal Poly, Holy Cross and his alma mater, Arizona
- Walked on at Arizona and played from 1994-97 as a safety and special teamer

DUCE STALEY Assistant Head Coach/ Running Backs 9th year in Philadelphia



- Originally a third-round pick of Eagles in 1997, enters his 9th year as a member of the Philadelphia coaching staff. Earned the added title of assistant head coach during the 2018 offseason
- Philadelphia ranks 5th in the NFL in rushing offense (122.9 ypg) during his tenure as running backs coach (2013-18)
- The Eagles ground game helped propel the team to its first Super Bowl title in 2017, ranking 3rd overall in rushing offense (132.2 yards per game) and 4th in rushing average (4.47 yards per attempt)
- In 2013, helped All-Pro RB LeSean McCoy become the first Eagle to lead the NFL in rushing and scrimmage yards since 1947
- Worked first two seasons in Philadelphia as an assistant special teams coach, while helping with the running backs
- Gained 5,785 yards during his 10-year NFL career with Philadelphia (1997-2003) and Pittsburgh (2004-06)
- Ranks 5th on team's all-time rushing list.
 Is one of three Eagles to top 200 yards rushing in a game (Steve Van Buren and McCov)
- Won a Super Bowl with Pittsburgh in 2005
- His Eagle teammates voted him offensive MVP three times (1998, 1999, and 2002)

PHILLIP DANIELS Defensive Line

4th year in Philadelphia



- Originally hired by the Eagles during the 2016 offseason as the team's defensive quality control/assistant defensive line coach and was promoted to defensive line coach during the 2019 offseason
- In 2018, coached a unit that produced more sacks (36.5) than any defensive line in the NFL. The unit was led by All-Pro DT Fletcher Cox, who notched a career-high 10.5 sacks and ranked second in the NFL in QB hits (34) (according to radar360)
- In 2017, the defensive line featured four players with 5-plus sacks, marking the first time since 2002 that four individual Eagles defensive linemen recorded 5-plus sacks in a single season



• Originally a fourth-round pick of the Seahawks in 1996, he played for Seattle (1996-99), Chicago (2000-03) and Washington (2004-10). Totaled 512 tackles, 62 sacks, 51 PDs, 15 forced fumbles and 12 fumble recoveries in his career

KEN FLAJOLE Linebackers

4th year in Philadelphia



- In 2017, helped the defense overcome the loss of starting MLB Jordan Hicks in Week 7 by preparing veteran LB Nigel Bradham to take over the radio and call the defense. Bradham led Eagles LBs with 85 tackles (67 solo) and had a career-high 8 PDs, adding 12 tackles (10 solo) and a sack during the team's Super Bowl LII-winning postseason run
- In 2016, Hicks led all NFL LBs with 5 INTs
- Has coached every defensive position in his 38-year coaching career
- · Served as the St. Louis Rams' defensive coordinator from 2009-2011 and coached the Carolina Panthers LBs from 2003-08
- Spent 21 years coaching in the college ranks prior to entering the NFL in 1998
- Played collegiately at Pacific Lutheran and Wenatchee Valley CC

TIM HAUCK Safeties

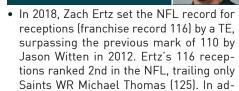
4th year in Philadelphia



- In 2017 and 2018, S Malcolm Jenkins earned back-to-back Pro Bowls after leading the Eagles in tackles both years. In 2016, Jenkins returned 2 INTs for TDs and Rodney McLeod set career highs in tackles (117), INTs (3) and PDs (10)
- · Served as the defensive coordinator and CBs coach for UNLV from 2013-14
- Enjoyed a 13-year NFL playing career and appeared in 183 regular-season games. Totaled 357 tackles, 16 PDs, six FFs, four FRs and 162 special teams tackles
- Played in 51 games for the Eagles (1999-2002) and logged 158 tackles on defense and 47 tackles on special teams. Started alongside Brian Dawkins in 1999 and finished second on the team with 122 tackles
- Was a two-time first-team All-American safety at Montana

JUSTIN PEELLE Tight Ends

7th year in Philadelphia



- dition to Ertz's 2018 success, rookie Dallas Goedert registered 33 catches for 334 yards and 4 touchdowns
- Eagles TEs excelled during the team's 2017 Super Bowl season. Philadelphia was one of just two teams in the NFL to boast two TEs with at least 5 receiving TDs (Ertz and Trey Burton). Ertz was named to his first career Pro Bowl after finishing 3rd among NFL tight ends with 824 receiving yards and logging a career-high 8 TDs
- Drafted by the Chargers in 4th round in 2002. Played TE for 10 seasons in NFL with San Diego, Miami, Atlanta and San Francisco. Caught 123 passes and 12 TDs

JEFF STOUTLAND Offensive Line/ Run Game Coordinator





- Originally joined the Eagles as the team's offensive line coach in 2013 and took on the added responsibility of run game coordinator during the 2018 offseason
- Following the 2018 season, T Lane Johnson and G Brandon Brooks were voted to the Pro Bowl, while C Jason Kelce was named first-team All-Pro by the Associated Press
- In 2017, coached one of the most dominant offensive lines in the NFL. Philadelphia's line paved the way for a ground attack that ranked 3rd in the NFL in rushing offense (132.2 yards per game) and 4th in rushing average (4.47 yards per carry). T Lane Johnson and G Brandon Brooks were voted to their first career Pro Bowls, while Johnson and C Jason Kelce earned AP All-Pro recognition. Helped the Eagles overcome a season-ending injury to All-Pro LT Jason Peters in Week 7 by preparing second-year T Halapoulivaati Vaitai to step into the starting lineup
- Coached one of the best lines in the nation at Alabama from 2011-12 and helped the team to a National Championship in 2012

PRESS TAYLOR Quarterbacks

7th year in Philadelphia



- Joined the Eagles as an offensive quality control coach in 2013, added the responsibility of assistant quarterbacks coach in 2016 and was promoted to quarterbacks coach during the 2018 offseason
- In Taylor's first season as quarterbacks coach (2018), Carson Wentz ranked 3rd in the NFL with a team-record 69.6 (279-of-401) completion percentage, trailing only Drew Brees (74.4%) and Kirk Cousins (70.1%) (min. 400 attempts). Wentz also

- ranked 7th in the NFL with a career-high 102.2 passer rating (min. 400 attempts)
- Philadelphia's QBs excelled during the 2017 season. Wentz received his first career Pro Bowl nod and was named Associated Press second-team All-Pro after leading the Eagles to an 11-2 record and ranking 2nd in the NFL with a franchise-record 33 passing TDs. Following a season-ending injury to Wentz, Nick Foles led Philadelphia to its first Super Bowl title, recording a 100-plus passer rating in all three playoff games and earning Super Bowl LII MVP honors
- In 2016, his first season with the added responsibilities of assistant QBs coach, worked with rookie Wentz and helped him set a team and all-time NFL rookie record with 379 completions
- Lettered two years as a QB at Marshall after transferring from Butler Community College, where he led the school to two JUCO championships (2007-08)

CORY UNDLIN Defensive Backs

5th year in Philadelphia



- During Philadelphia's 2017 Super Bowl LII-winning campaign, Undlin coaches an Eagles defense that produced the 4th-most takeaways in the league (31) and ranked 3rd in third-down defense (32.2%). On the year, Philadelphia gave up just 24 TD receptions, which marked the fewest TD catches surrendered by an Eagles defense since 2008 (19)
- Coached the safety tandem of Jenkins and Rodney McLeod in 2016 and helped McLeod set career highs in tackles (117), INTs (3) and PDs (10). In his first year coaching Eagles DBs (2015), Jenkins earned his first career trip to the Pro Bowl
- Spent three years with the Denver Broncos prior to arriving in Philadelphia and worked with three Pro Bowl DBs in 2014 -Agib Talib, Chris Harris Jr., and T.J. Ward

CARSON WALCH Wide Receivers

2nd year in Philadelphia



- Promoted to wide receivers coach during the 2019 offseason after originally joining the Eagles coaching staff in 2018 as the assistant wide receivers coach
- During his first season with the Eagles (2018). Walch worked with a unit that featured veteran wide receivers Alshon Jeffery and Nelson Agholor. Under Walch's direction, Jeffery recorded his highest receiving yardage (843) and reception totals (65) in a single season since 2014, despite missing the first three games of



- the regular season. Agholor recorded career highs in receptions (64) and yards after the catch (350)
- Came to Philadelphia after two seasons with the Edmonton Eskimos as offensive coordinator/receivers coach (2017) and receivers/passing game coordinator (2016)
- From 2013-14, served as an offensive quality control coach with the Chicago Bears, where he worked with Eagles offensive coordinator and former Bears wide receivers coach Mike Groh
- An All-American, all-region and all-conference running back, receiver and return specialist for Winona State from 1996-99. During his final season, was named a regional finalist for the Harlon Hill Award, which is earned by the top player in NCAA Division II football

MIKE BARTRUM Assistant Tight Ends





- Played for the Eagles from 2000-2006 as a tight end and long snapper and returned to Philadelphia in the 2019 offseason as the team's assistant tight ends coach. Most recently, served as the head coach at Meigs High School in Pomeroy, OH
- Signed with the Kansas City Chiefs in 1993 as a UDFA out of Marshall and went on to play 13 seasons in the NFL
- Predominately a long snapper during his NFL career, appeared in 188 career games (including playoffs) and added 11 catches for 65 yards and six touchdowns.
 Was a part of 10 playoffs teams, appeared in five Championship Games (one AFC and four NFC) and played in two Super Bowls.
 Also earned NFC Pro Bowl honors following the 2005 season
- Was a two-year starter and three-year letterman at Marshall. Totaled 109 career receptions for 1,187 yards and 10 TDs

MATTHEW HARPER Assistant Wide Receivers





- Enters his seventh year in Philadelphia and his first as assistant wide receivers coach
- Has spent the majority of his tenure with the Eagles as the assistant special teams coach (2013-14 and 2016-18). Also worked as assistant defensive backs coach in 2015
- During his time working with Philadelphia's special teams, the Eagles have fielded some of the top units and individual specialists in the NFL. In 2018, first-year punter Cameron Johnston set single-season franchise records in gross

(48.15) and net averages (42.7), while ranking third and fourth in the NFL, respectively, in both categories. In 2017, rookie kicker Jake Elliott enjoyed a historic rookie campaign, kicking the longest regular-season (61 yards vs. NYG in Week 3) and postseason FGs (53 yards in the Divisional Round vs. Atl.) in franchise and NFL rookie history

- In 2014, the Eagles ranked first in Rick Gosselin's annual Dallas Morning News special teams ranking
- Was as a coaching intern and G.A. at Oregon from 2009-12. Played two seasons as a safety at Oregon (2006-07) after transferring from City College of San Francisco

ROY ISTVAN Assistant Offensive Line

1st year in Philadelphia



- Joins the Eagles from Keiser University, where he served as the Seahawks assistant head coach, offensive coordinator and offensive line coach during the school's inaugural football season in 2018
- Prior to his year at Keiser, served as the offensive coordinator and offensive line coach at Cornell University from 2014-16
- Began his coaching career in 1990 as a GA at Southern Connecticut State University, where he worked alongside Eagles offensive line/run game coordinator Jeff Stoutland who served as the Owls offensive coordinator from 1988-92
- Played under Stoutland at SCSU and went on to coach at his alma mater for 11 years

NATHAN OLLIE Assistant Defensive Line

1st year in Philadelphia



- Joined the Eagles coaching staff during the 2019 offseason as assistant defensive line coach. Prior to coming to Philadelphia, spent the 2018 season as the defensive line coach at Eastern Kentucky
- Served as a GA at the University of Tennessee from 2015-17 where he worked with Eagles defensive end Derek Barnett
- Played defensive line at Ball State from 2010-13. Was a three-time All-Mid-American Conference selection, was a captain as a senior in 2013 and was also named the team's defensive MVP

RYAN PAGANETTI Assistant Linebackers

5th year in Philadelphia



 Originally joined the Eagles as an analyst in March 2015, was named a coaching assistant in 2017 and worked with the linebackers. Was elevated to defensive

- quality control and assistant linebackers coach during the 2018 offseason
- Played running back at Dartmouth

T.J. PAGANETTI Assistant Running Backs

4th year in Philadelphia



- Enters 4th season on Philadelphia's coaching staff and first as the team's assistant running backs coach
- Originally joined the organization in 2013 as an analyst working with the offense and quarterbacks. Re-joined the team in 2017 as the offensive quality control/ assistant offensive line coach
- Held numerous stints with the Oregon Ducks football program including undergraduate intern (2007-2008) and student assistant coach (2009-2012). After two seasons with the Eagles as an analyst (2013-14), returned to Oregon as a Graduate Assistant/Linebackers coach

SPENCER PHILLIPS Assistant Quarterbacks

4th year in Philadelphia



- Promoted to offensive quality control/ assistant quarterbacks during the 2018 offseason. Originally joined the Eagles as a coaching assistant/assistant to the head coach during the 2016 offseason
- In his first season working with the quarterbacks, Carson Wentz ranked 3rd in the NFL with a team-record 69.6 (279-of-401) completion percentage. Wentz also registeredcareer-high 102.2 passer rating (min. 400 attempts)
- Spent 2015 as the defensive quality control coach at Samford University
- Was an All-Conference quarterback at West Los Angeles Junior College before transferring to Murray State University

LUKE THOMPSON Assistant Special Teams

1st year in Philadelphia



- Joined the Eagles coaching staff during the 2019 offseason from Lafayette College where he served as the Leopards' defensive coordinator and linebackers coach from 2017-18
- Coached in the collegiate ranks for 20 years, including two stints at Georgetown University (2014-16, defensive coordinator/linebackers coach; 2006-12, special teams coordinator/linebackers coach). Also served as the special teams coordinator and linebackers coach for Army from 2012-13
- A graduate of Assumption College in Worcester, MA, began his coaching career in 1998 at Bowdoin College



DINO VASSO Assistant Secondary

4th year in Philadelphia



- During the 2017 Super Bowl campaign, the Eagles defense produced the 4thmost takeaways in the league (31). On the year, Philadelphia's secondary gave up 24 TD receptions, which marks the fewest TDs surrendered by an Eagles defense since 2008 (19)
- Served as a coaching assistant with the Kansas City Chiefs (2013-15). Worked primarily with the secondary in K.C.
- Was a four-year DB at New Hampshire
- A native of Crum Lynne, PA, lettered in football at Ridley H.S. in Folsom, PA

MATT BURKE Defensive Special Assistant



1st year in Philadelphia

- Joined the Eagles coaching staff during the 2019 offseason and brings 15 years of NFL coaching experience to Philadelphia. Most recently served as the defensivecoordinator of the Miami Dolphins from 2017-18
- In his first season as Miami's defensive coordinator (2017), the Dolphins defense improved from 29th overall in the NFL to 16th. Additionally, Miami's run defense improved from 30th in 2016 to 14th in 2017
- Coached linebackers for the Cincinnati Bengals from 2014-15 and the Detroit Lions from 2009-13
- While working in Detriot, coached under current Eagles defensive coordinator and former Lions head coach Jim Schwartz. Began NFL coaching career with the Tennessee Titans in 2004 and spent the next five years working under Schwartz, who served as the Titans defensive coordinator from 2001-08.
- A native of Hudson, MA, played safety at Dartmouth

G.J. KINNE Offensive Special Projects



1st year in Philadelphia

- Joined the Eagles coaching staff after spending the 2018 season as an offensive analyst/quarterbacks coach at the University of Arkansas. Began his coaching career in 2017 as a graduate assistant at SMU
- A former quarterback and wide receiver, spent time on the Philadelphia Eagles practice squad from 2013-15
- Originally entered the NFL in 2012 as an undrafted free agent quarterback with the New York Jets and finished NFL playing career as a member of the New York Gi-

- ants practice squad in 2015. Last played football as a member of the Saskatchewan Roughriders in 2016
- Played collegiately at Tulsa and finished his three-year career ranked 2nd in school history in passing yards (9,472), total offense (10,831) and passing touchdowns (81). Was also a three-time team captain for the Golden Hurricane

JOE PANNUNZIO Director of Team Development 3rd year in Philadelphia



- Re-joined the Eagles staff during the 2019 offseason after spending the 2017-18 seasons at the University of Alabama
- Originally joined the Eagles in 2015 as thedirector of personnel operations
- Before entering the NFL with the Eagles in 2015, spent four years as the University of Alabama's director of football operations

FRONT OFFICE DIRECTORY



EXECUTIVE ADMINISTRATION

Jeffrey Lurie	Chairman and Chief Executive Officer
Don Smolenski	President
Aileen Dagrosa	Senior Vice President, General Counsel
Brandon Boone	Senior Vice President of Communications and
	Community Affairs
Catherine Carlson	Senior Vice President, Revenue and Strategy
Frank Gumienny	. Senior Vice President, Chief Financial Officer
Jen Kavanagh	Senior Vice President, Media and Marketing
Jason Miller	Senior Vice President of Operations
Christina Weiss Lurie	President Eagles Charitable Foundation,
	Eagles Social Responsibility

EXECUTIVE ADMINISTRATION SUPPORT

Tina D'Orazio Vice Pres	sident, Office of the Chairman and CEO
Lee Ann Hartley Dir	rector, Office of the Chairman and CEO
Katy MorozAssistant to P	resident Eagles Charitable Foundation
Liz Reed	Executive Assistant to President
Gary Richardson	Driver/Office Assistant
Tara Sutphen Executive As	ssistant to the Chairman/CEO & Owner
Jessica Teson	Executive Assistant

FOOTBALL OPERATIONS

Howie Roseman	Executive Vice President/General Manager
Andrew Berry	Vice President of Football Operations
Greg Delimitros	Vice President of Equipment Operations
Dom DiSandro	Vice President of Team Security/
	Chief Security Officer
Patrick Dolan	Vice President of Football Technology
Jon Ferrari Vice Pre	esident of Football Operations and Compliance
Alec HalabyVice	President of Football Operations and Strategy
Jake Rosenberg	Vice President of Football Administration
-	Senior Director of Software Innovation
	Director of Player Engagement
	Director of Team Travel and Football Logistics
Kevin Dougherty	Director of Video Operations
Bryce Johnston	Director of Football Administration
Craig Blake	Assistant Equipment Manager
Nick Church	Lead Software Innovator
	Football Operations Director
	Quantitative Analyst
Peter Gould	Equipment Assistant
Jon Liu	Football Operations Analyst
Ryan Maddocks	Manager of Video Operations
	Video Projects Coordinator
	Football Operations Administrative Assistant
	Assistant Equipment Manager
	Quantitative Analyst
	Quantitative Analyst
	Assistant Director of Football Technology
Paige Schuck	Player Personnel Administrative Assistant

SCOUTING

Andy Weidl	Vice President of Player Personnel
Tom Donahoe	Senior Football Advisor
lan Cunningham	Assistant Director of Player Personnel
Anthony Patch	Senior Director of College Scouting

	Director of Pro Scouting
Jeremiah Washburn	Advanced Projects Coordinator
TJ McCreight	Player Personnel Executive
Alan Wolking	Assistant Director of College Scouting
Patrick Stewart	National Scout
Max Gruder	Assistant Director of Pro Scouting
Shawn Heinlen	Southwest Area Scout
Ryan Myers	West Coast Area Scout
Jim Ward	Northeast Area Scout
Matt Holland	Senior Pro Scout
Casey Weidl	Director of Scouting Operations
Phil Bhaya	NFS Scout
Ameena Soliman	Player Personnel Coordinator
Lee DiValerio	Scouting Assistant

SPORTS SCIENCE TEAM

	
Shaun Huls	Director of High Performance
Shireen Mansoori, DPT	, OCS Director of Rehabilitation
Jerome Reid	Head Athletic Trainer
Micah Gerhart	Assistant Athletic Trainer
Keith Gray	Assistant Strength Coach
James Hanisch	Director of Performance Science
Josh Hingst	Head Strength Coach
Steven Feldman	Assistant Athletic Trainer
Mark Lewis	Assistant Athletic Trainer
Patrick McDowell	Strength and Conditioning Assistant
Mike Minnis	Coordinator of Performance Nutrition/
	Assistant Strength Coach
Joseph O'Pella	Associate Head Athletic Trainer
Ben Wagner	Strength Assistant
Monte Wong	. Physical Therapist/Assistant Athletic Trainer
Stenhanie Connola	Performance Nutrition Assistant

ACCOUNTING

Greg McDonald	Vice President, Finance Operations
Tony Orazi	Vice President, Financial Reporting
Denise Bailey	Accounts Receivable Coordinator
Joy Gunn	Accounts Payable
Greg Krug	Accountant
Alison Neville	Accounting Coordinator
Kathleen Rosi	Payroll Manager
Andrea Sorli	Accounting Manager

HUMAN RESOURCES

Kristie Pappal	Vice President of Human Resources
Erik Rausch	Director of Human Resources
Michele Braughton	Front Office Receptionist
Colleen Scoles	Talent Acquisition Manager
Mary McCaffertyAdı	ministrative Coordinator, Human Resources
Kelly Whitt	HRIS Specialist

LEGAL

Marla Axelrod	. Director of Legal	l and Government Aff	airs
---------------	---------------------	----------------------	------

CONTENT AND CREATIVE

Eric Long	Vice President of Content & Production
Stacv Kelleher	Director of Production

FRONT OFFICE DIRECTORY



Tanmay Patol	Director of Digital Technology	CDECIAL EVENT CA	ure
	Director of Digital & Social	SPECIAL EVENT SA	
	Director of Digital & Social	Lynnette Camacho	Special Events Sales Director
	Content & Production Manager	SALES AND SERVIO	PE
	Senior Producer		
			Vice President of Corporate Partnerships
	Senior Editor		Vice President of Corporate Partner Activation
	Feature Producer		Director of Premium Development
	Digital Platforms Producer		Director of Premium Sales and Services
_	Digital Platforms Producer		Director of Premium Sales and ServicesDirector of Corporate Partner Activation
	Studio Producer		
	Audio Engineer		Senior Account Executive, Premium Sales
	Content Producer		
	Photographer & Motion Graphics Designer		Manager of Premium Sales
			Premium Services Suite Manager
Mike O'Connor	Editor		Corporate Partner Activation Coordinator
Kelly Rafferty	Live Event Manager	•	Corporate Partner Activation Coordinator
Nick Rotondi	Cinematographer & Feature Producer		Corporate Partner Activation Coordinator
Chris Rutledge	Junior Web Developer		Account Executive
Dave Spadaro	Eagles Insider		Senior Account Executive
Jennifer Terbosic	Media Assets Manager		Account Executive, Premium Sales
			Premium Services Coordinator
PUBLIC RELATIONS			Premium Services Coordinator
Brett Strohsacker	Director of Public Relations		Senior Account Executive
Anthony Bonagura	Public Relations Manager		Premium Services Coordinator
Zachary Groen	Public Relations Manager		Corporate Partner Activation Coordinator
John Gonoude	Public Relations Coordinator		Premium Services Suite Manager
Allison Waddington	Public Relations Coordinator		Director of Corporate Partnerships
	0 110		nior Coordinator, Corporate Partner Activation
COMMUNITY RELATI			
	Director of Community Relations	FACILITIES AND S	TADIUM OPERATIONS
		•	Director of Facilities
	nity Relations and Foundation Coordinator		Director of Facilities Security
•			Facility Operations Coordinator
Daniel Levy			Electrician
INFORMATION TECHI	NUI UGV		Lincoln Financial Field Facility Manager
			Facility Security Coordinator
	Vice President of Information Technology Senior Network Administrator		Carpenter
	Selliof Network Auffillistrator		•
	Assistant Notwork Administrator		Conversion Manager
Mika Gibbani		Edward Dean	Conversion Manager Facilities
	Systems Administrator	Edward Dean Chris DeBellis	Conversion ManagerFacilitiesNovaCare Facility Manager
Terrance Hopkins	Systems Administrator Technical Support Specialist	Edward Dean Chris DeBellis Fred DeVice	Conversion ManagerFacilitiesNovaCare Facility ManagerControls Technician
Terrance Hopkins Scott Jaudas	Systems Administrator Technical Support Specialist Telecommunications Administrator	Edward Dean	Conversion Manager Facilities NovaCare Facility Manager Controls Technician Carpenter
Terrance Hopkins Scott Jaudas	Systems Administrator Technical Support Specialist	Edward Dean	
Terrance Hopkins Scott Jaudas	Systems Administrator Technical Support Specialist Telecommunications Administrator	Edward Dean	
Terrance HopkinsScott JaudasSteve Jones	Systems Administrator Technical Support Specialist Telecommunications Administrator	Edward Dean	Conversion Manager Facilities NovaCare Facility Manager Controls Technician Carpenter Facility Project Assistant Steamfitter Carpenter/Foreman
Terrance Hopkins	Systems AdministratorTechnical Support SpecialistTelecommunications AdministratorTechnical Support Specialist	Edward Dean Chris DeBellis Fred DeVice Robert Ferrara Chris Fink Chris Golderer Lou Giorla Michael Hartman	Conversion Manager Facilities NovaCare Facility Manager Controls Technician Carpenter Facility Project Assistant Steamfitter Carpenter/Foreman Carpenter
Terrance Hopkins	Systems AdministratorTechnical Support SpecialistTelecommunications AdministratorTechnical Support SpecialistVice President of Marketing	Edward Dean Chris DeBellis Fred DeVice Robert Ferrara Chris Fink Chris Golderer Lou Giorla Michael Hartman Bob Hellmuth	Conversion Manager Facilities NovaCare Facility Manager Controls Technician Carpenter Facility Project Assistant Steamfitter Carpenter/Foreman Carpenter Steamfitter
Terrance Hopkins	Systems AdministratorTechnical Support SpecialistTelecommunications AdministratorTechnical Support SpecialistVice President of MarketingCreative Director	Edward Dean Chris DeBellis Fred DeVice Robert Ferrara Chris Fink Chris Golderer Lou Giorla Michael Hartman Bob Hellmuth Shawn James	Conversion Manager
Terrance Hopkins	Systems AdministratorTechnical Support SpecialistTelecommunications AdministratorTechnical Support SpecialistVice President of MarketingCreative DirectorDirector of Marketing	Edward Dean Chris DeBellis Fred DeVice Robert Ferrara Chris Fink Chris Golderer Lou Giorla Michael Hartman Bob Hellmuth Shawn James Herbert Keyser	Conversion Manager
Terrance Hopkins	Systems AdministratorTechnical Support SpecialistTelecommunications AdministratorTechnical Support SpecialistVice President of MarketingCreative DirectorDirector of Marketing	Edward Dean Chris DeBellis Fred DeVice Robert Ferrara Chris Fink Chris Golderer Lou Giorla Michael Hartman Bob Hellmuth Shawn James Herbert Keyser Jim McGurk	Conversion Manager
Terrance Hopkins	Systems AdministratorTechnical Support SpecialistTelecommunications AdministratorTechnical Support SpecialistVice President of MarketingCreative DirectorDirector of MarketingDirector of Entertainment GroupsGraphic Designer	Edward Dean Chris DeBellis Fred DeVice Robert Ferrara Chris Fink Chris Golderer Lou Giorla Michael Hartman Bob Hellmuth Shawn James Herbert Keyser Jim McGurk Ray Murphy	Conversion Manager Facilities NovaCare Facility Manager Controls Technician Carpenter Facility Project Assistant Steamfitter Carpenter/Foreman Carpenter Steamfitter Electrician/Foreman CMMS Administrator
Terrance Hopkins	Systems AdministratorTechnical Support SpecialistTelecommunications AdministratorTechnical Support SpecialistVice President of MarketingCreative DirectorDirector of MarketingDirector of Entertainment GroupsGraphic DesignerMarketing Coordinator	Edward Dean Chris DeBellis Fred DeVice Robert Ferrara Chris Fink Chris Golderer Lou Giorla Michael Hartman Bob Hellmuth Shawn James Herbert Keyser Jim McGurk Ray Murphy Jennifer Mastrangelo	Conversion Manager Facilities NovaCare Facility Manager Controls Technician Carpenter Facility Project Assistant Steamfitter Carpenter/Foreman Carpenter Steamfitter Carpenter Steamfitter Carpenter Carpenter Plumber/Foreman
Terrance Hopkins		Edward Dean Chris DeBellis Fred DeVice Robert Ferrara Chris Fink Chris Golderer Lou Giorla Michael Hartman Bob Hellmuth Shawn James Herbert Keyser Jim McGurk Ray Murphy Jennifer Mastrangelo Darien Moore	Conversion Manager Facilities NovaCare Facility Manager Controls Technician Carpenter Facility Project Assistant Steamfitter Carpenter/Foreman Carpenter Steamfitter Carpenter Carpenter Plumber/Foreman Operations Administration Manager
Terrance Hopkins		Edward Dean Chris DeBellis Fred DeVice Robert Ferrara Chris Fink Chris Golderer Lou Giorla Michael Hartman Bob Hellmuth Shawn James Herbert Keyser Jim McGurk Ray Murphy Jennifer Mastrangelo Darien Moore Greg Poda	Conversion Manager

Tom RileySteamfitter/Foreman

FRONT OFFICE DIRECTORY



Devild Cullings	A 0./ E
	A/V Engineer
	Plumber
	Facilities Project Manager
wayne Zarnowski	Electrician
TICKET AND FAN SI	
Laini DeLawter	Vice President of Ticket & Fan Services
	Director of Ticketing
	Director of Fan Experience
	Ticket Operations Manager
	Assistant Manager, Ticket Operations
	Fan Experience Manager
Jonathan Lehan Gam	e Day Staff Payroll & Scheduling Coordinator
Doug Lesser	Ticket Operations Finance Manager
Nicole Luff	Fan Experience Coordinator
Jim McCafferty	Ticket Manager, Special Events
Brandon Sochovka	Season Ticket Member Services Coordinator
Catherine Whitmore	Fan Services Manager
MERCHANDISE	
Emily McNichol	Merchandise Director
Annie Bobbe	Pro Shop Manager, Cherry Hill
Isaac Brubaker	Pro Shop Manager, Lancaster
Timothy Crouch	Merchandise Manager
Devan Scheib	Merchandise Coordinator, Rockvale
Vince Seaton	Pro Shop Coordinator
•	Director of Grounds
Brandon Bousema	Assistant Sports Field Manager
	Mechanic
Eddie Harbaugh	Sports Field Manager
Chris Weaver	Landscape Manager
	_
EVENT OPERATIONS	-
	Director of Event Operations
	Events Coordinator
	Events Coordinator
•	Operations Coordinator
Lauren Gress	Event Operations Manager
0011	
CRM	
Julia Fabiani	CRM Manager
	IALLENGE
EAGLES AUTISM CH	
-	Executive Director
	Development Manager
Dominique Pinto	Program Coordinator

RB JOSH ADAMS 33



6-2 | 225 # 2nd Year

DOB: Oct. 29, 1996 (Age 22)

Warrington, Pennsylvania

Central Bucks South High School



Notre Dame UDFA ('18) by Philadelphia

BIRDSEED

Adams prepped at Central Bucks South (PA) HS, where he was an all-state honoree at running back. In 2012, he rushed for 2,085 yards and 28 TDs and led C.B. South to a 10-2 record and the Pennsylvania District 1 Class AAA quarterfinals. He majored in psychology at Notre Dame.



@docteradams_from_uptown

THREE-STEP DROP

Nickname: Dr. Adams

Hobbies: Basketball and playing

video games

Bucket list: Skydiving

Hidden talent: "I can do flips. I can do a

bunch of different flips."

Favorite food: Sweet potatoes

Favorite TV show:

SpongeBob SquarePants

Favorite movie: Taken



MOST RUSHING YARDS

EAGLES ALL-TIME ROOKIE HISTORY

LeSean McCoy (2009)	637
Correll Buckhalter (2001)	586
Keith Byars (1986)	577
Po James (1972)	565
Bryce Brown (2012)	564
Mike Hogan (1976)	561
Billy Ray Barnes (1957)	529
Josh Adams* (2018)	511

* undrafted rookie

EAGLES PLAYERS IN 2018

Josh Adams	511
Wendell Smallwood	364
Corey Clement	259
Jay Ajayi	184
Darren Sproles	120

SEASON HIGHLIGHTS

2018 - PHILADELPHIA EAGLES (14/5, 1/0)

- Led the Eagles with 511 rushing yards, which are the most ever by an undrafted rookie in team history. Also marked the 8th-most rushing yards in franchise rookie history and most since **Bryce Brown** in 2012 (564)
- Helped the Eagles take a 13-10 lead with a 6-yard rushing TD in the second quarter of the 30-23 win at LAR (12/16/18)
- Ran for a career-high 85 yards in the 28-13 win vs. Was. (12/3/18). Marked the most rushing yards by an Eagles rookie since Bryce Brown on 12/2/12 at Dallas (169)



RB JOSH ADAMS 33



	CAREER STATISTICS														
RUSHING						RECEIVING					OFF S	NAPS			
Year	Team	GP/S	Att	Yds	Avg	Lg	TD	Rec	Yds	Avg	Lg	TD	TYS	No	Pct
2018	Philadelphia	14/5	120	511	4.3	29	3	7	58	8.3	13	0	569	252	23%
Totals		14/5	120	511	4.3	29	3	7	58	8.3	13	0	569		
	PLAYOFFS														
2018	Philadelphia	1/0	1	2	2.0	2	0	0	0			0	2	1	1%
Totals 1/0 1 2 2.0 2 0 0						0			0	2					

ADDITIONAL STATISTICS

Fumbles/Lost: 1/1 - 2018 (1/1) Special Teams Tackles: 1 - 2018 (1)

CAREER HIGHS							
Rush Attempts	ttempts 22 11/25/18 vs. N						
Rushing Yards	85	12/4/18 vs. Was.					
Rushing Long	29	11/11/18 vs. Dal.					
Rushing TDs	1	3x, last: 12/16/18 at LAR					
Receptions	3	2x, last: 12/30/18 at Was.					
Receiving Yards	33	12/30/18 at Was.					
Receiving Long	13	12/30/18 at Was.					
Receiving TDs							



SEASON HIGHLIGHTS (Continued)

- Totaled a career-high 22 rush attempts for 84 yards while adding his 2nd career rushing TD in the 25-22 win vs. NYG (11/25/18). His 22 attempts are the most by an Eagles rookie since **Bryce Brown** on 12/2/12 at Dallas (24)
- Registered his first career TD with a 28-yard score in the second quarter at NO (11/18/18). Marked the longest rushing TD by an Eagles rookie since **Bryce Brown** on 11/26/12 vs. Carolina (65) and the longest by an Eagles undrafted rookie since **Ted Wegert** on 10/30/55 vs. Pittsburgh (29)

COLLEGE HIGHLIGHTS

- Rushed 480 times for 3,201 yards (6.7 avg.) and 20 TDs and caught 41 passes for 336 yards and 2 TDs at Notre Dame
- Finished his Fighting Irish career with the highest rushing average in school history. From 2015-17, ranked 3rd in the NCAA in yards per carry, trailing only Bryce Love (7.8) and Rashaad Penny (7.5)
- His 3,201 rushing yards rank 5th in Notre Dame history. Was the fastest running back in school history to reach 1,000+ and 2,000+ rushing yards by carries
- As a junior in 2017, posted career highs in rushing yards (1,430) and TDs (9). Included on several award watch lists, including the Doak Walker Award, Maxwell Award and Heisman Trophy
- Set the Notre Dame record for rushing yards (838) by a freshman in 2015. Posted the longest rushing play (98-yard TD) in Fighting Irish history vs. Wake Forest (11/14/15)

TRANSACTIONS

2018 Signed by PHI as undrafted free agent

9/1/18 Waived by PHI

9/2/18 Signed by PHI to practice squad

9/18/18 Activated by PHI from practice squad to

53-man roster

RB JOSH ADAMS 33



					201	B GAME-	BY-GAN	ME STAT	ISTICS (PHILAD	ELPHIA)					
RUSHING									RECEIVING	;			SN	APS		
Date	Орр		GP/S	Att	Yds	Avg	Lg	TD	Rec	Yds	Avg	Lg	TD	TYS	No	Pct
Sep 6	Atl	W							EAGLES	PRACTICE	E SQUAD					
Sep 16	at TB	L							EAGLES	PRACTICE	E SQUAD					
Sep 23	Ind	W	1/0	6	30	5.0	16	0	0	0			0	30	8	10%
Sep 30	at Ten	L	1/0	0	0			0	0	0			0	0	1	1%
Oct 7	Min	L	1/0	1	-1	-1.0	-1	0	0	0			0	-1	1	2%
Oct 11	at NYG	W	1/0	0	0			0	0	0			0	0	0	0%
Oct 21	Car	L	1/0	4	17	4.3	9	0	0	0			0	17	8	12%
Oct 28	at Jax	W	1/0	9	61	6.8	21	0	1	6	6.0	6	0	67	18	29%
Nov 11	Dal	L	1/0	7	47	6.7	29	0	0	0			0	47	19	31%
Nov 18	at NO	L	1/1	7	53	7.6	28	1	3	19	6.3	10	0	72	28	55%
Nov 25	NYG	W	1/1	22	84	3.8	19	1	0	0			0	84	40	62%
Dec 3	Was	W	1/1	20	85	4.3	18	0	0	0			0	85	41	55%
Dec 9	at Dal	L	1/1	7	36	5.1	24	0	0	0			0	36	21	40%
Dec 16	at LAR	W	1/1	15	28	1.9	8	1	0	0			0	28	24	38%
Dec 23	Hou	W	1/0	11	21	1.9	6	0	0	0			0	21	25	30%
Dec 30	at Was	W	1/0	11	50	4.5	13	0	3	33	11.0	13	0	83	18	25%
Totals			14/5	120	511	4.3	29	3	7	58	8.3	13	0	569	252	23%
								PLAYOF	FS							
Jan 6	at Chi	W	1/0	1	2	2.0	2	0	0	0			0	2	1	1%
Jan 13	at NO	L	0/0		DID NOT PLAY											
Totals			1/0	1	2	2.0	2	0	0	0			0	2	1	1%



6-0 | 198 # 5th Year

DOB: May 24, 1993 (Age 26)

Tampa, Florida

Berkeley Prep





USC D1-15 (20th overall) by Philadelphia

MOST RECEPTIONS

EAGLES PLAYERS SINCE 2017

190	Zach Ertz
126	Nelson Agholor
122	Alshon Jeffery

THREE-STEP DROP

If he could be a superhero: The Flash

First job: Cashier at PDQ

Hobbies: Cooking. "My best meal is rice, pork chops and plantains."

Pregame ritual: Calls his mother on the phone to pray with her

Best player he has faced: "Patrick Peterson is a great competitor."

Favorite books: Things Fall Apart by Chinua Achebe & Oh, the Places You'll Go by Dr. Seuss

Three favorite throwback jerseys:
Michael Jordan, Emsley A.
Laney High School; Reggie
Bush, USC; Charlie Ward,
Florida State

Originally selected by Philadelphia with the 20th-overall pick in 2015, Nelson Agholor (pronounced AGG-uh-lore) produced career highs in receptions (64), catch rate (66.0%) and yards after the catch (350) during the 2018 season. Agholor, who had a careerhigh 9 receptions for 84 yards in Super Bowl LII, also totaled career highs in receiving yards (768) and receiving TDs (8) during his breakout season in 2017.

MOST RECEIVING YARDS

EAGLES PLAYERS SINCE 2017

Zach Ertz	1,987
Alshon Jeffery	1,632
Nelson Agholor	1,504

MOST RECEIVING TDS

EAGLES PLAYERS SINCE 2017

Zach Ertz	16
Alshon Jeffery	15
Nelson Agholor	12

CAREER HIGHLIGHTS

Recorded a career-high 9 catches for 84 yards in Super Bowl LII at NE (2/4/18). Tied for the 2nd-most receptions in Eagles playoff history, behind Brent Celek's 10 catches on 1/18/09 at Arizona

SEASON HIGHLIGHTS

2018 - PHILADELPHIA EAGLES (16/16, 2/2)

- Posted his first career multi-TD game in the 24-0 playoff-clinching victory at Was. (12/30/18)
- Led the Eagles with a season-high 116 yards in the 32-30 win vs. Hou. (12/23/18), marking the 2nd-highest single-game total of his career (141 yards on 12/3/17 at Seattle)



CAREER STATISTICS										
				RE	CEIVIN	G		OFF S	OFF SNAPS	
Year	Team	GP/S	Rec	Yds	Avg	Lg	TD	No	Pct	
2015	Philadelphia	13/12	23	283	12.3	53t	1	671	58%	
2016	Philadelphia	15/14	36	365	10.1	40t	2	883	78%	
2017	Philadelphia	16/10	62	768	12.4	72t	8	813	72%	
2018	Philadelphia	16/16	64	736	11.5	83t	4	985	90%	
Totals		60/52	185	2,152	11.6	83t	15			
PLAYOFFS										
2017	Philadelphia	3/3	15	167	11.1	42	0	154	74%	
2018	Philadelphia	2/2	4	38	9.5	13	0	107	90%	
Totals		5/5	19	205	10.8	42	0			
		ADDIT	IONAI	STAT	ISTIC	S				
Fumbl	.es/Lost: <u>3/1</u> - 20	18 (1/0), 2	2016 (1,	<i>(0)</i> , 2015	(1/1)					
Fumbl	e Recovery TD:	1 - 11/16/1	17 vs. C	hi.						
Rushing: <u>9-53</u> (5.9 avg.) - 2018 (3-32), 2017 (1-7), 2016 (5-14) Postseason: <u>5-41</u> (8.2 avg.) - 2018 (1-12), 2017 (4-29)										
Passir	ig: 1-of-1 for 15 y	yards - 9/6	5/18 vs.	Atl.						
Kickof	f Returns: 5-92	(18.4 avg.)	in 201	6						

CAREER HIGHS									
Receptions	9	2/4/18 at NE (SB)							
Receiving Yards	141	12/3/17 at Sea.							
Receiving Long	72t	10/8/17 vs. Ari.							
Receiving TDs	2	12/30/18 at Was.							

SEASON HIGHLIGHTS (Continued)

- In the third quarter of the Texans game, caught an 83yard TD pass from **Nick Foles** that gave the Eagles a 23-16 lead. The score was the longest receiving TD by an Eagle since **DeSean Jackson** caught a 91-yard TD from **Michael Vick** on 12/12/10 at Dallas
- With the score tied and just 2:39 remaining in the game, caught a crucial 4th-and-1 pass from Carson Wentz for a 12-yard gain to set up a game-winning 43-yard FG by Jake Elliott in the 25-22 win vs. NYG [11/25/18]
- Led the team with 91 yards on 3 catches in the 34-13 win at NYG (10/11/18), including a season-long 58-yard reception in the second quarter that set up a 10-yard TD pass from **Carson Wentz** to **Zach Ertz** on the next play
- Recorded a season-high-tying 8 receptions for 88 yards at TB (9/16/18). Became just the second player in Eagles history to post 8+ receptions in 3 straight games (including playoffs), joining Zach Ertz (12/20/15-1/3/16)

2017 - PHILADELPHIA EAGLES (16/10, 3/3)

- Enjoyed a breakout season, producing career highs in receptions (62), receiving yards (768) and receiving TDs (8)
- Tied for 8th in the NFL in receiving TDs (8), behind DeAndre Hopkins (13), Davante Adams (10), Jimmy Graham (10), Antonio Brown (9), Alshon Jeffery (9), Marvin Jones Jr. (9) and Jarvis Landry (9)

	201	8 GA	ME-B	Y-GAI	ME ST	ATIST	ics (PHI)		
					RE	SNAPS				
Date	Орр		GP/S	Rec	Yds	Avg	Lg	TD	No	Pct
Sep 6	Atl	W	1/1	8	33	4.1	10	0	68	94%
Sep 16	at TB	L	1/1	8	88	11.0	50	1	72	91%
Sep 23	Ind	W	1/1	4	24	6.0	10	0	80	98%
Sep 30	at Ten	L	1/1	5	22	4.4	10	0	72	92%
Oct 7	Min	L	1/1	4	45	11.3	20	0	52	88%
Oct 11	at NYG	W	1/1	3	91	30.3	58	0	64	90%
Oct 21	Car	L	1/1	6	20	3.3	13	0	59	88%
Oct 28	at Jax	W	1/1	3	49	16.3	39	0	57	92%
Nov 11	Dal	L	1/1	5	83	16.6	51	0	55	89%
Nov 18	at NO	L	1/1	0	0			0	44	86%
Nov 25	NYG	W	1/1	1	12	12.0	12	0	47	72%
Dec 3	Was	W	1/1	4	56	14.0	39	0	65	87%
Dec 9	at Dal	L	1/1	2	49	24.5	42	0	49	94%
Dec 16	at LAR	W	1/1	1	8	8.0	8	0	63	98%
Dec 23	Hou	W	1/1	5	116	23.2	83t	1	74	90%
Dec 30	at Was	W	1/1	5	40	8.0	22t	2	64	90%
Totals			16/16	64	736	11.5	83t	4	985	90%
				PLAY	OFFS					
Jan 6	at Chi	W	1/1	3	32	10.7	13	0	61	90%
Jan 13	at NO	L	1/1	1	6	6.0	6	0	46	90%
Totals 2/2				4	38	9.5	13	0	107	90%





	201	7 GA	ME-B	Y-GAI	ME ST	ATIST	ics (PHI)		
					RE		SNAPS			
Date	Орр		GP/S	Rec	Yds	Avg	Lg	TD	No	Pct
Sep 10	at Was	W	1/0	6	86	14.3	58t	1	42	62%
Sep 17	at KC	L	1/0	1	9	9.0	9	1	55	76%
Sep 24	NYG	W	1/0	2	20	10.0	11	0	45	59%
Oct 1	at LAC	W	1/1	3	58	19.3	36	0	61	77%
Oct 8	Ari	W	1/1	4	93	23.3	72t	1	47	70%
Oct 12	at Car	W	1/1	4	55	13.8	24t	1	48	77%
Oct 23	Was	W	1/1	4	45	11.3	14	1	47	72%
Oct 29	SF	W	1/1	3	26	8.7	17	0	36	51%
Nov 5	Den	W	1/0	2	36	18.0	35	0	40	58%
Nov 19	at Dal	W	1/0	1	-2	-2.0	-2	0	47	73%
Nov 26	Chi	W	1/1	3	32	10.7	15t	1	65	83%
Dec 3	at Sea	L	1/1	7	141	20.1	51	1	66	88%
Dec 10	at LAR	W	1/1	8	64	8.0	18	0	77	85%
Dec 17	at NYG	W	1/1	7	59	8.4	16	1	49	72%
Dec 25	Oak	W	1/1	4	35	8.8	12	0	58	85%
Dec 31	Dal	L	1/0	3	11	3.7	7	0	30	51%
Totals			16/10	62	768	12.4	72t	8	813	72%
				PLAY	OFFS					
Jan 13	Atl	W	1/1	3	24	8.0	10	0	51	76%
Jan 21	Min	W	1/1	3	59	19.7	42	0	46	71%
Feb 4	at NE	W	1/1	9	84	9.3	24	0	57	76%
Totals		3/3	15	167	11.1	42	0	154	74%	

SEASON HIGHLIGHTS (Continued)

- Led Philadelphia with nine 20+ yard receptions, including two 50+ yard receiving TDs, which are the most by an Eagle in a single season since Jeremy Maclin in 2014 (3)
- Ranked 1st in the NFL in third-down yards per reception (17.5) (min. 20 receptions)
- Posted a career-high 9 receptions for 84 yards in Super **Bowl LII** at NE (2/4/18). Tied for the 2nd-most receptions in Eagles playoff history, trailing only Brent Celek's 10 catches on 1/18/09 at Arizona
- Helped set up an Eagles TD drive (1-yard rushing TD by LeGarrette Blount) with a 21-yard gain on an endaround in the 15-10 win vs. Atl. (1/13/18) in the Divisional Round. Marked the longest rush ever by an Eagles WR in the playoffs and the longest overall by an Eagles WR since **DeSean Jackson** on 10/17/10 vs. Atlanta (31 yards)
- Paced the Eagles with 7 receptions for a career-high 141 receiving yards and 1 TD at Sea. (12/3/17). Became the first Eagle to produce 140+ receiving yards and 1+ TD in a single game since **Jordan Matthews** on 12/20/15 vs. Ari. (159-1)
- Recorded 2 TDs in the 31-3 win vs. Chi. (11/26/17). Caught a 15-yard TD in the second guarter and also registered his first career fumble recovery TD in the fourth quarter
- Posted 4 receptions for 45 yards and 1 TD in the 34-24 win vs. Was. (10/23/17). Marked his 3rd consecutive game with a receiving TD, the longest streak of his career



HIGH SCHOOL STANDOUT

Agholor attended Berkeley Prep (Tampa, FL), where he earned All-America honors as a senior running back, wide receiver, cornerback and safety. In his career, Agholor notched 4,732 rushing yards, 921 receiving yards, 12 INTs and 8 kickoff return TDs.

As a senior, Agholor totaled 212 carries for 1,983 yards and 28 TDs and 10 receptions for 117 yards and 2 TDs. He also racked up 35 tackles and 3 INTs on defense.

As a junior, Agholor had 1,440 yards on offense, 3 INTs on defense and 323 return yards.

As a sophomore, Agholor ran for 970 yards with 15 TDs and had 14 receptions for 239 yards with 3 TDs, while totaling 31 tackles and 4 INTs on defense.

Agholor also played basketball at Berkeley, where he averaged 12.8 points, 4.8 rebounds, 4.3 assists and 2.3 steals as a senior.

BIRDSEED

Agholor, who majored in communication at USC, was born in Nigeria and moved to the United States when he was 5 years old. Agholor is the son of Felix and Caroline and has four siblings. His father played high-level soccer in Nigeria.







	2016 GAME-BY-GAME STATISTICS (PHI)										
					RE	SNAPS					
Date	Орр		GP/S	Rec	Yds	Avg	Lg	TD	No	Pct	
Sep 11	Cle	W	1/1	4	57	14.3	35t	1	67	87%	
Sep 19	at Chi	W	1/1	4	42	10.5	18	0	56	78%	
Sep 25	Pit	W	1/1	3	21	7.0	11	0	52	82%	
Oct 9	at Det	L	1/1	2	27	13.5	18	0	48	79%	
Oct 16	at Was	L	1/0	3	34	11.3	18	0	42	81%	
Oct 23	Min	W	1/1	2	10	5.0	6	0	43	74%	
Oct 30	at Dal	L	1/1	3	25	8.3	11	0	71	91%	
Nov 6	at NYG	L	1/1	4	41	10.3	23	0	69	92%	
Nov 13	Atl	W	1/1	2	7	3.5	4	0	72	91%	
Nov 20	at Sea	L	1/1	0	0			0	70	88%	
Nov 28	GB	L	0/0			11	NACTIV	E	,		
Dec 4	at Cin	L	1/1	4	23	5.8	8	0	80	100%	
Dec 11	Was	L	1/1	2	22	11.0	13	0	68	87%	
Dec 18	at Bal	L	1/1	1	9	9.0	9	0	85	98%	
Dec 22	NYG	W	1/1	2	47	23.5	40t	1	54	96%	
Jan 1	Dal	W	1/1	0	0			0	6	8%	
Totals			15/14	36	365	10.1	40t	2	883	78%	

- Caught a 24-yard TD in the fourth quarter and finished with 55 yards on 4 receptions in the 28-23 win at Car. (10/12/17)
- Finished with 93 receiving yards in the 34-7 win vs. Ari. (10/8/17), including a career-long 72-yard TD
- Recorded a then-career-high 6 catches for 86 yards at Was. (9/10/17), including a 58-yard TD on the opening drive

2016 - PHILADELPHIA EAGLES (15/14)

- Registered a season-long 40-yard TD vs. NYG (12/22/16)
- Caught a 35-yard TD in the third quarter of the Eagles' 29-10 opening day victory vs. Cle. (9/11/16)

2015 - PHILADELPHIA EAGLES (13/12)

Recorded the first TD of his NFL career on a 53-yard reception that gave the Eagles a 14-7, second-quarter advantage in the 23-20 win vs. Buf. (12/13/15). His 53-yard TD was the longest TD reception by an Eagles rookie since Hank Baskett caught TDs of 89 and 87 yards in 2006

COLLEGE HIGHLIGHTS

- Compiled 3,572 all-purpose yards and 24 career TDs and became just the 12th Trojan to notch 2,000 receiving yards
- Totaled 540 yards on 37 punt returns (14.6 avg.) and set a school record with 4 punt return TDs

	2015 GAME-BY-GAME STATISTICS (PHI)										
					RE	SNAPS					
Date	Орр		GP/S	Rec	Yds	Avg	Lg	TD	No	Pct	
Sep 14	at Atl	L	1/1	1	5	5.0	5	0	59	80%	
Sep 20	Dal	L	1/1	3	31	10.3	12	0	47	76%	
Sep 27	at NYJ	W	1/1	0	0			0	68	93%	
Oct 4	at Was	L	1/1	3	64	21.3	45	0	54	96%	
Oct 11	N0	W	1/1	1	5	5.0	5	0	34	40%	
Oct 19	NYG	W	0/0	INACTIVE (ANKLE)							
Oct 25	at Car	L	0/0	INACTIVE (ANKLE)							
Nov 8	at Dal	W	0/0			INACT	IVE (AI	NKLE)			
Nov 15	Mia	L	1/0	3	32	10.7	21	0	53	55%	
Nov 22	ТВ	L	1/1	3	11	3.7	7	0	54	76%	
Nov 26	at Det	L	1/1	2	15	7.5	12	0	39	66%	
Dec 6	at NE	W	1/1	0	0			0	33	54%	
Dec 13	Buf	W	1/1	3	62	20.7	53t	1	59	77%	
Dec 20	Ari	L	1/1	0	0			0	57	89%	
Dec 26	Was	L	1/1	2	35	17.5	18	0	68	84%	
Jan 3	at NYG	W	1/1	2	23	11.5	16	0	46	70%	
Totals	23	283	12.3	53t	1	671	58%				

- Finished 8th on the USC career receptions list (179) and 7th on the career punt return yardage list (540), becoming the only Trojan to rank among the school's career Top-8 receivers and Top-7 punt returners
- Started all 13 games as a junior in 2014 and led the team with 104 receptions, 1,313 yards and 12 TDs, which were all career highs
- Earned Associated Press third-team All-America and first-team All-Pac-12 honors while finishing as one of 10 semifinalists for the Biletnikoff Award (nation's top wide receiver). Also won USC's Offensive Perimeter Player of the Year Award
- His 104 receptions in 2014 rank 3rd on USC's all-time singleseason list and 6th in Pac-12 Conference history
- As a sophomore in 2013, was named to the All-Pac-12 second team as a return specialist and was an honorablemention selection as a WR. Started all 14 games and racked up 56 receptions for 918 yards and 6 TDs
- His 19.1 punt return average in 2014 was a USC singleseason record and ranked 2nd nationally

TRANSACTIONS

2015 Drafted by PHI in 1st round (20th overall)

Signed 4-year contract

4/30/18 5th-year option exercised by PHI

2019 PHILADELPHIA EAGLES MEDIA GUIDE

WR J.J. ARCEGA-WHITESIDE 19



6-2 | 225 ® Rookie

DOB: Dec. 31, 1996 (Age 22)

Roebuck, South Carolina

Dorman High School



Stanford
D2b-19 (57th overall)
by Philadelphia

BIRDSEED

Arcega-Whiteside majored in international relations while at Stanford and interned at the office of Condoleezza Rice. He delivered mail, screened calls and responded to emails on behalf of Rice throughout his internship.

Arcega-Whiteside was born in Zaragoza, Spain, and moved to South Carolina at age 6. He learned English as a third language and has lived in several countries, including Spain, Portugal and Italy. He is also the son of Joaquin Arcega and Valorie Whiteside, who both played basketball professionally overseas.

Arcega-Whiteside prepped at Dorman (SC) High School, where he was the school's career leader in receptions (207), receiving yards (3,779) and TDs (38), while averaging 18.2 yards per catch as a three-year varsity starter. He also lettered in basketball and track and field.

Originally selected by the Eagles in the 2nd round (57th overall) of the 2019 NFL Draft, J.J. Arcega-Whiteside played collegiately at Stanford, where he produced the 2nd-most receiving TDs (28) in school history. As a junior in 2018, he garnered All-Pac-12 honors after leading the conference in receiving TDs (14) and ranking 3rd in receiving yards (1,059).

MOST RECEIVING TDS

NCAA FBS PLAYERS IN 2018

John Ursua (Hawaii)	16
David Sills (West Virginia)	15
Jerry Jeudy (Alabama)	14
J.J. Arcega-Whiteside* (Stan.)	14
P. Williams (Colorado St.)	14

* Led Pac-12 Conference

STANFORD ALL-TIME HISTORY

Ken Margerum (1	977-80) 30	
J.J. Arcega-Whites	ide (2015-18) 28	
Troy Walters (1996	5-99) 26	
Deronnie Pitts (19	97-2000) 24	
Justin Armour (19	92-94) 20	

MOST YARDS PER RECEPTION

NCAA FBS PLAYERS IN 2018

Hakeem Butler (Iowa State)	22.0
Jerry Jeudy (Alabama)	19.3
CeeDee Lamb (Oklahoma)	17.8
Marqise Brown (Oklahoma)	17.6
Tylan Wallace (Oklahoma State)	17.3
Travis Fulgham (Old Dominion)	17.2
J.J. Arcega-Whiteside (Stanford	16.8

COLLEGE HIGHLIGHTS

- Totaled 135 receptions for 2,219 yards (16.4 avg.) and 28 TDs in 33 games at Stanford. Finished with the 2nd-most receiving TDs in school history
- As a junior in 2018, garnered All-Pac-12 honors after leading the conference in receiving TDs (14) and ranking 3rd in receiving yards (1,059)

WR J.J. ARCEGA-WHITESIDE 19

5	
	3

	CAREER STATISTICS											
				RECEIVING								
Year	Team	GP	Rec	Yds	Avg	TD						
2015	Stanford											
2016	Stanford	10	24	379	15.8	5						
2017	Stanford	11	48	781	16.3	9						
2018	Stanford	12	63	1,059	16.8	14						
Totals		33	135	2,219	16.4	28						

COLLEGE HIGHLIGHTS (Continued)

- Led the team with 63 receptions and his 1,059 receiving yards ranked 5th in school single-season history. His 14 TDs also tied for 3rd-most in the nation
- Notched a team-high 48 receptions for 781 yards and 9 TDs in 2017, earning All-Pac-12 honorable mention
- Saw action in 12 games in 2016, recording 24 receptions for 379 yards and a team-high 5 TDs

TRANSACTIONS

2019 Drafted by PHI in 2nd round (57th overall) Signed 4-year contract





6-3 259 # 3rd Year

DOB: June 25, 1996 (Age 23)

Brentwood, Tennessee

Brentwood Academy



Tennessee D1-17 (14th overall) by Philadelphia

MOST TACKLES FOR LOSS

EAGLES PLAYERS IN 2017

16	Brandon Graham
13	Vinny Curry
11	Malcolm Jenkins
9	Derek Barnett
9	Tim Jernigan

THREE-STEP DROP

First job: Worked on a farm cutting grass and weeding

Bucket list: Travel to Africa

Prized possession: His old college and high school jerseys

Desired talent: Ability to sing

If he could play another sport: Baseball

Best player he ever lined up against: Jason Peters in practice

Player he models his game after: Patriots DE Michael Bennett

Favorite movie: Boyz n the Hood

Favorite meal: Crab legs

Originally selected by the Eagles with the 14th-overall pick in the 2017 NFL Draft, Derek Barnett was named to the PFWA All-Rookie Team after finishing his debut season with 5.0 sacks. He also recovered the Tom Brady fumble forced by Brandon Graham in the fourth quarter of Super Bowl LII, which is regarded as one of the most important plays in franchise history.

MOST SACKS

EAGLES PLAYERS IN 2017

Brandon Graham	9.5	
Fletcher Cox	5.5	
Derek Barnett	5.0	
Chris Long	5.0	
Vinny Curry	3.0	

EAGLES ROOKIE HISTORY (SINCE 1982)

Corey Simon (2000)	9.5
Derrick Burgess (2001)	6.0
Fletcher Cox (2012)	5.5
Mike Mamula (1995)	5.5
Derek Barnett (2017)	5.0
Trent Cole (2005)	5.0

At the University of Tennessee, Barnett set a school record with 33.0 career sacks, breaking the previous mark of 32.0 set by Pro Football Hall of Famer and Eagles legend Reggie White (1980-83).

CAREER HIGHLIGHTS

- Named to the PFWA All-Rookie
 Team in 2017 after producing the
 most sacks (5.0) by an Eagles rookie
 since Fletcher Cox (5.5) during the
 2012 season
- Delivered on the most important defensive play of **Super Bowl LII** when he recovered the fumble on **Brandon Graham**'s fourth-quarter strip-sack of Patriots QB **Tom Brady**. The takeaway set up a 46-yard FG by **Jake Elliott** that gave the Eagles a 41-33 lead with 1:05 remaining





MOTHER'S INSPIRATION

Barnett considers his mother, Christine, his best friend and inspiration. Christine, who works in a UPS warehouse and at times has held three jobs to support her three children, instilled a humble attitude in Barnett at an early age.

"She always told me, 'Stay humble and put your head down and just work.' I think I get that attitude from her. Even though she worked a lot, she was still always there and made sure I had everything I needed."

Barnett noted in his pre-draft *Players' Tribune* article that his mother deserves to be taken care of for all of her hard work, but she admirably prefers to live her life as usual.

"She's already told me that she's going to keep her same job at the UPS warehouse — on her feet, sweating, sorting packages on a tight deadline — even after I make it to the league."



NFL DRAFT COVER LETTER

Prior to the 2017 NFL Draft, Barnett penned a letter in *The Players' Tribune* to the league's general managers.

"I just thought it was a great way to express my feelings, and my mom thought it would be a good idea to get that letter out as well."

Barnett expressed his admiration for Reggie White, whose career sacks record he broke at the University of Tennessee, but assured readers that his work was not done yet.

"Right now, you might know me as the kid who broke Reggie White's sack record at Tennessee, but that's not the only thing I'm going to be remembered for by the time I leave this game. I promise you that."



REGGIE WHITE'S RECORD

As a junior at the University of Tennessee in 2016, Barnett set a new school record with 33.0 career sacks, surpassing the previous record of 32.0 set by Pro Football Hall of Famer and Eagles legend Reggie White (1980-83). After breaking the record, Barnett received a phone call from Sara White.

"She was just congratulating me on everything I've accomplished. Even though I broke the record, I told her Reggie is still Reggie. I don't think I'm better than Reggie. It meant a lot."

Barnett admires the games of several other NFL players, past and present. "I like watching [Patriots DE] Michael Bennett play. I like his demeanor. He uses his hands very well. When I was younger, [Pro Football Hall of Famer and former Giants DE] Michael Strahan was one of the best to do it. I look up to a lot of those guys."

MAKING AN IMPRESSION

Prior to the 2017 NFL Combine, Barnett caught the flu and his numbers were not as good as he originally anticipated. However, that did not keep him from making an impression on NFL teams, especially the Eagles.

"I caught the flu a few days before we ran, and I knew I probably wasn't going to test my best. But I knew it was an important job interview and I knew I had to go out there and grind it out. I told myself to just go out there and do my best and control what I can control, and I did so."

BIRDSEED

Barnett lettered at Brentwood Academy (Brentwood, TN), where he earned all-state honors as a defensive end. As a senior, Barnett recorded 60 tackles, 18 TFL, 5.5 sacks and 1 FF and helped lead his team to a state semifinal berth.

Barnett began playing football at an early age as both a guard and defensive end. He developed an immediate love for the game.

"The first time I picked it up, I started playing football in fifth grade, and I always used to play backyard football when I was younger. When I picked it up the first day of practice I had a blast, and I knew I was going to go a long way with it."

Barnett majored in communication studies at Tennessee.



	CAREER STATISTICS																	
	TACKLES PASS DEFENSE								FUMBLES			DEF SNAPS						
Year	Team	GP/S	Total	Solo	Asst	TFL	Sacks	Int	Yds	Lg	TD	PD	QPH	FF	FR	Yds	No	Pct
2017	Philadelphia	15/0	25	18	7	9	5.0	0	0		0	0	32	1	2	0	424	41%
2018	Philadelphia	6/6	19	13	6	4	2.5	0	0		0	0	15	0	0	0	235	23%
Totals	i	21/6	44	31	13	13	7.5	0	0		0	0	47	1	2	0		
								PLAYO	FFS									
2017	Philadelphia	3/0	3	3	0	1	1.0	0	0		0	0	8	1	1	-3	83	40%
2018	Philadelphia	0/0					PLAC	ED ON II	NJURED	RESER\	/E (SHO	JLDER)	ON 10/25	5/18				
Totals	1	3/0	3	3	0	1	1.0	0	0		0	0	8	1	1	-3		
	ADDITIONAL STATISTICS																	

Fumble Recovery TD: 12/25/17 vs. Oak. Blocked FG: 10/29/17 vs. SF Blocked PAT: 12/17/17 at NYG Blocked FG Recovery: 10/29/17 vs. SF

CAREER HIGHS										
Tackles	5	2x, last: 9/23/18 vs. Ind.								
Sacks	2.0	2x, last: 11/19/17 at Dal.								
INTs										
PDs										
FFs	1	2x, last: 1/21/18 vs. Min. (Conf.)								
FRs	1	3x, last: 2/4/18 at NE (SB)								

SEASON HIGHLIGHTS

2018 - PHILADELPHIA EAGLES (6/6, 0/0)

- Sacked Titans QB Marcus Mariota for a 7-yard loss in the second guarter at Ten. (9/30/18). Recorded 1.0+ sacks in back-to-back games for the first time in his career
- Produced his third-career multi-sack game after totaling 1.5 sacks against Colts QB **Andrew Luck** vs. Ind. [9/23/18]. Also registered a career-high-tying 5 tackles (3 solo)

2017 - PHILADELPHIA EAGLES (15/0, 3/0)

- Named to the PFWA All-Rookie Team after producing the most sacks (5.0) by an Eagles rookie since Fletcher Cox (5.5) during the 2012 season
- Delivered on the most important defensive play of Super Bowl LII when he recovered the fumble on Brandon Graham's fourth-quarter strip-sack of Patriots QB Tom Brady. The takeaway set up a 46-yard FG by Jake Elliott that gave the Eagles a 41-33 lead with 1:05 remaining
- Strip-sacked QB Case Keenum (recovered by Chris Long) to halt a Vikings red zone drive in the NFC Championship win vs. Min. (1/21/18). Became the first Eagles rookie to record a strip-sack in a playoff game since **Derrick Burgess** on 1/27/02 at St. Louis (Kurt Warner). The takeaway set up a 76-yard TD drive that gave the Eagles a 21-7 advantage
- Capped off the Eagles' 19-10 victory vs. Oak. (12/25/17) with a 23-yard fumble recovery TD as time expired. Became the first Eagles rookie to register a fumble recovery TD since Brian Rolle on 11/7/11 vs. Chicago (22-yard TD)

	2	018	GAMI	E-BY	-GAN	IE ST	ATIS	STIC	S (F	HI)		
Date	Opp	,	GP/S	Tot	Solo	Sk	Int	PD	FF	FR	Snaps	Pct
Sep 6	Atl	W	1/1	2	1	0.0	0	0	0	0	40	57%
Sep 16	at TB	L	1/1	5	3	0.0	0	0	0	0	35	60%
Sep 23	Ind	W	1/1	5	3	1.5	0	0	0	0	38	64%
Sep 30	at Ten	L	1/1	3	2	1.0	0	0	0	0	54	76%
Oct 7	Min	L	0/0			IN	ACTIV	E (SF	louli	DER)		
Oct 11	at NYG	W	1/1	2	2	0.0	0	0	0	0	31	48%
Oct 21	Car	L	1/1	2	2	0.0	0	0	0	0	37	63%
Oct 28	at Jax	W	0/0		11	NJURE	D RE	SERV	E (SH	OULI	DER)	
Nov 11	Dal	L	0/0		11	JURE	D RE	SERV	E (SH	OULI	DER)	
Nov 18	at NO	L	0/0		11	JURE	D RE	SERV	E (SH	OULI	DER)	
Nov 25	NYG	W	0/0		11	NJURE	D RE	SERV	E (SH	OULI	DER)	
Dec 3	Was	W	0/0		11	NJURE	D RE	SERV	E (SH	OULI	DER)	
Dec 9	at Dal	L	0/0		11	NJURE	D RE	SERV	E (SH	OULI	DER)	
Dec 16	at LAR	W	0/0		11	NJURE	D RE	SERV	E (SH	OULI	DER)	
Dec 23	Hou	W	0/0		11	JURE	D RE	SERV	E (SH	IOULI	DER)	
Dec 30	at Was	W	0/0		11	JURE	D RE	SERV	E (SH	IOULI	DER)	
Totals			6/6	19	13	2.5	0	0	0	0	235	23%
					PLAY	OFFS						
Jan 6	at Chi	W	0/0		11	NJURE	D RE	SERV	E (SH	OULI	DER)	
Jan 13	at NO	L	0/0	INJURED RESERVE (SHOULDER)								
Totals			0/0	0 0 0.0 0 0 0 0						0%		





	2	017	GAMI	-BY	-GAM	IE ST	ATIS	STIC	S (P	HI)		
Date	Opp	,	GP/S	Tot	Solo	Sk	Int	PD	FF	FR	Snaps	Pct
Sep 10	at Was	W	1/0	2	2	0.0	0	0	0	0	26	41%
Sep 17	at KC	L	1/0	1	1	0.0	0	0	0	0	21	40%
Sep 24	NYG	W	1/0	0	0	0.0	0	0	0	0	26	38%
Oct 1	at LAC	W	1/0	3	2	0.0	0	0	0	1	24	42%
Oct 8	Ari	W	1/0	0	0	0.0	0	0	0	0	26	43%
Oct 12	at Car	W	1/0	2	0	0.5	0	0	0	0	39	48%
Oct 23	Was	W	1/0	3	3	2.0	0	0	0	0	36	56%
Oct 29	SF	W	1/0	2	2	0.0	0	0	0	0	34	52%
Nov 5	Den	W	1/0	3	3	0.0	0	0	0	0	29	45%
Nov 19	at Dal	W	1/0	4	2	2.0	0	0	1	0	32	51%
Nov 26	Chi	W	1/0	0	0	0.0	0	0	0	0	26	47%
Dec 3	at Sea	L	1/0	1	0	0.5	0	0	0	0	26	42%
Dec 10	at LAR	W	1/0	0	0	0.0	0	0	0	0	17	35%
Dec 17	at NYG	W	1/0	2	2	0.0	0	0	0	0	42	48%
Dec 25	Oak	W	1/0	2	1	0.0	0	0	0	1	20	29%
Dec 31	Dal	L	0/0				11	NACT	IVE			
Totals			15/0	25	18	5.0	0	0	1	2	424	41%
					PLAY	OFFS						
Jan 13	Atl	W	1/0	0	0	0.0	0	0	0	0	16	25%
Jan 21	Min	W	1/0	2	2	1.0	0	0	1	0	33	49%
Feb 4	at NE	W	1/0	1	1	0.0	0	0	0	1	34	45%
Totals			3/0	3	3	1.0	0	0	1	1	83	40%



- Blocked a PAT attempt by Aldrick Rosas in the 34-29 win at NYG (12/17/17). According to Elias Sports, the Eagles became the first NFL team to block a punt, FG and PAT in the same game since the Buffalo Bills on 11/24/91 at New England (blocked 2 FGs, 1 PAT and 1 punt)
- Led the Eagles with a career-high-tying 2.0 sacks in the 37-9 win at Dal. (11/19/17), including his first career stripsack (Cowboys QB **Dak Prescott**) that resulted in a 37-yard fumble recovery TD by **Nigel Bradham**
- Blocked and recovered a Robbie Gould FG attempt in the third quarter vs. SF (10/30/17)
- Posted a career-high 2.0 sacks vs. Was. (10/23/17)
- Recovered his first career fumble after Chris Long stripsacked Chargers QB Philip Rivers at LAC (10/1/17)



COLLEGE HIGHLIGHTS

- Played in all 39 games (36 starts) during his three-year career at the University of Tennessee, where he set a new school record with 33.0 career sacks. Surpassed the previous record of 32.0 set by Pro Football Hall of Famer and Eagles legend Reggie White (1980-83)
- Compiled 52 TFL in his career, finishing 2nd all-time in school history behind **Leonard Little** (53 from 1995-97)
- Earned first-team All-America honors from the Associated Press as a junior in 2016 after registering a career-high 13.0 sacks with 56 total tackles, 19 TFL, 16 hurries and 2 FFs
- Named second-team All-SEC by the Associated Press after starting all 13 games and leading the team with 10.0 sacks as a sophomore in 2015. Also finished 3rd on the Volunteers defense with 69 total tackles
- Named second-team All-SEC by the Associated Press as a freshman in 2014. Earned Freshman All-America honors and was selected to the Freshman All-SEC team. Set truefreshman school records with 10.0 sacks and 20.5 TFL

TRANSACTIONS

2017 Drafted by PHI in 1st round (14th overall)

Signed 4-year contract

10/25/18 Placed on Injured Reserve (shoulder)



6-2 241 8th Year

DOB: Sept. 4, 1989 (Age 29)



Crawfordville, Florida

> Wakulla High School



Florida State
D4a-12 (105th overall)
by Buffalo
Acquired: FA-Buf-16

THREE-STEP DROP

First job: Stocked frozen foods in the dairy section at Winn-Dixie. "I quit after three days. It was too cold!"

"Welcome to the NFL" moment:
Having to hit former NFL fullback
Vonta Leach his rookie year. "I was
sore after that one."

Unique training methods: Yoga

NFL players he looked up to growing up: Derrick Brooks & Ray Lewis

If he could play another sport, what position: First or third base for the Miami Marlins

Three favorite throwback jerseys:
Deion Sanders, Atlanta Falcons;
Derrick Brooks, Tampa Bay
Buccaneers; Dick Butkus,
Chicago Bears

Nigel Bradham (pronounced BRAD-em) has produced more tackles (281), sacks (5.0), FFs (3) and PDs (15) than any Eagles LB since he joined the team in 2016. Bradham, who was signed by Philadelphia to a 5-year contract extension in the 2018 offseason, played a key role in the Eagles' Super Bowl LII-winning defense in 2017.

MOST TACKLES

EAGLES PLAYERS IN 2018

Malcolm Jenkins	136
Nigel Bradham*	97
Jordan Hicks*	89
Corey Graham	82
Rasul Douglas	60

EAGLES PLAYERS IN 2017

Malcolm Jenkins	119
Jalen Mills	86
Nigel Bradham*	85
Rodney McLeod	78
Mychal Kendricks*	72

EAGLES PLAYERS IN 2016

Rodney McLeod	117	
Malcolm Jenkins	114	
Nigel Bradham*	99	
Jordan Hicks*	95	
Jalen Mills	67	

* Eagles linebackers

SEASON HIGHLIGHTS

2018 - PHILADELPHIA EAGLES (15/15, 2/2)

- Registered 8 tackles (7 solo), 2 TFL, career-high-tying 2 PDs and 1 QB pressure and hit in the 16-15 win at Chi. (1/6/19) in the Wild Card round
- Sacked Giants QB Eli Manning and recorded 1 PD in the 34-13 win at NYG (10/11/8)
- Recovered a fumble by Vikings RB Roc Thomas in the fourth quarter vs. Min. (10/7/18). Has recovered a fumble in each of the last three seasons with the Eagles



							CARE	ER ST <i>i</i>	TISTI	CS								
					TACKLES	;				PASS D	EFENSE			FUMBLES			DEF SNAPS	
Year	Team	GP/S	Total	Solo	Asst	TFL	Sacks	Int	Yds	Lg	TD	PD	QPH	FF	FR	Yds	No	Pct
2012	Buffalo	16/11	47	27	20	2	0.0	0			0	1	0	0	1	0	395	36%
2013	Buffalo	16/2	38	21	17	1	0.0	0			0	0	0	0	0		285	25%
2014	Buffalo	14/14	102	65	37	6	2.5	1	0	0	0	7	7	2	0		805	74%
2015	Buffalo	11/11	57	42	15	4	1.0	0			0	4	3	0	0		728	67%
2016	Philadelphia	16/16	99	67	32	7	2.0	1	28	28	0	5	2	2	1	0	990	97%
2017	Philadelphia	15/15	85	67	18	5	1.0	0			0	8	2	1	1	37	923	90%
2018	Philadelphia	15/15	97	77	20	3	2.0	0	0		0	4	3	0	1	0	920	89%
Totals		103/84	519	362	157	28	8.5	2	28	28	0	29	17	5	4	37		
PLAYOFFS																		
2017	Philadelphia	3/3	12	10	2	1	1.0	0			0	1	1	0	0		206	100%
2018	Philadelphia	2/2	16	13	3	2	0.0	0			0	2	1	0	0		135	96%
Totals		5/5	28	23	5	3	1.0	0			0	3	2	0	0			

ADDITIONAL STATISTICS

Special Teams Tackles: 28 - 2016 (3), 2015 (1), 2014 (1), 2013 (13), 2012 (10) Fumble Recovery TD: 11/19/17 at Dallas (Dak Prescott fumble forced by Derek Barnett)

	CAREER	HIGHS
Tackles	14	12/22/16 vs. NYG
Sacks	1.5	9/28/14 at Hou.
INTs	1	2x, last: 9/19/16 at Chi.
PDs	2	6x, last: 1/6/19 at Chi. (WC)
FFs	1	5x, last: 12/10/17 at LAR
FRs	1	4x, last: 10/7/18 vs. Min.



BIRDSEED

Bradham was a consensus five-star prospect and earned *Parade* All-America honors after finishing his career at Wakulla High School with over 430 tackles and 20 sacks. As a senior in 2007, Bradham earned first-team 3A All-State honors and was named the *Tallahassee Democrat* All-Big Bend Defensive Player of the Year, compiling 145 tackles, 8 sacks and 4 INTs. He was a finalist for the 2008 U.S. Army Player of the Year award and earned a spot in the U.S. Army All-American Bowl.

Bradham graduated from Florida State in December 2011 with a degree in social science.



@NigelBradham_13



@5trey_

SEASON HIGHLIGHTS (Continued)

Posted 7 tackles (3 solo) and 1.0 sack of Buccaneers QB
 Ryan Fitzpatrick in his season debut at TB (9/16/18)

2017 - PHILADELPHIA EAGLES (15/15, 3/3)

- Led Eagles LBs with 85 tackles (67 solo) and had a career-high 8 PDs. Added 12 tackles (10 solo), 1.0 sack and 1 PD during the team's Super Bowl LII-winning postseason run
- Sacked Falcons QB Matt Ryan on third down in the third quarter of the NFC Divisional Playoff vs. Atl. (1/13/18).
 Helped set up a scoring drive that culminated with a gamewinning, 37-yard FG by Jake Elliott
- Forced a fumble of Rams WR **Tavon Austin** on a lateral play that was picked up by **Brandon Graham** and returned for the victory sealing TD in the 43-35 win at LAR (12/10/17)
- Recovered the fumble on a **Derek Barnett** strip-sack of Cowboys QB **Dak Prescott** and returned it 37 yards for his first career TD at Dal. (11/19/17)

2016 - PHILADELPHIA EAGLES (16/16)

- Led Eagles LBs with 99 tackles (67 solo) and a career-high
 7 TFL while tying for the team-lead with 2 FFs
- Totaled a career-high 14 tackles vs. NYG (12/22/16)
- Intercepted Bears QB **Jay Cutler** in the third quarter at Chi. (9/19/16). Returned it 28 yards to Chicago's 2-yard line to set up a **Carson Wentz**-to-**Trey Burton** TD

2015 - BUFFALO BILLS (11/11)

Registered 57 tackles (42 solo), 1.0 sack and 4 PDs

2014 - BUFFALO BILLS (14/14)

- Set career highs in tackles (102) and sacks (2.5)
- Recorded the first INT of his career when he picked off Texans QB Ryan Fitzpatrick at Hou. (9/28/14)



	2	018	GAMI	E-BY	-GAN	IE ST	ATIS	STIC	S (F	HI)		
Date	Орр	,	GP/S	Tot	Solo	Sk	Int	PD	FF	FR	Snaps	Pct
Sep 6	Atl	W	0/0			SI	USPE	NDE) BY I	NFL		
Sep 16	at TB	L	1/1	7	3	1.0	0	0	0	0	47	81%
Sep 23	Ind	W	1/1	2	2	0.0	0	0	0	0	41	69%
Sep 30	at Ten	L	1/1	6	4	0.0	0	0	0	0	57	80%
Oct 7	Min	L	1/1	8	6	0.0	0	0	0	1	59	95%
Oct 11	at NYG	W	1/1	6	6	1.0	0	1	0	0	64	98%
Oct 21	Car	L	1/1	7	5	0.0	0	0	0	0	59	100%
Oct 28	at Jax	W	1/1	7	6	0.0	0	1	0	0	62	97%
Nov 11	Dal	L	1/1	9	8	0.0	0	0	0	0	69	100%
Nov 18	at NO	L	1/1	5	3	0.0	0	0	0	0	70	100%
Nov 25	NYG	W	1/1	7	5	0.0	0	0	0	0	62	100%
Dec 3	Was	W	1/1	5	3	0.0	0	0	0	0	45	100%
Dec 9	at Dal	L	1/1	11	10	0.0	0	0	0	0	99	100%
Dec 16	at LAR	W	1/1	7	6	0.0	0	0	0	0	76	100%
Dec 23	Hou	W	1/1	6	6	0.0	0	0	0	0	65	100%
Dec 30	at Was	W	1/1	4	4	0.0	0	2	0	0	45	100%
Totals			15/15	97	77	2.0	0	4	0	1	920	89%
	PLAYOFFS											
Jan 6	at Chi	W	1/1	8	7	0.0	0	2	0	0	64	100%
Jan 13	at NO	L	1/1	8	6	0.0	0	0	0	0	71	92%
Totals			2/2	16	13	0.0	0	2	0	0	135	96%

	2	017	GAMI	E-BY	-GAN	IE ST	ATIS	STIC	S (P	HI)		
Date	Opp	,	GP/S	Tot	Solo	Sk	Int	PD	FF	FR	Snaps	Pct
Sep 10	at Was	W	1/1	4	3	0.0	0	1	0	0	63	100%
Sep 17	at KC	L	1/1	4	2	0.0	0	0	0	0	53	100%
Sep 24	NYG	W	1/1	7	6	0.0	0	0	0	0	69	100%
Oct 1	at LAC	W	1/1	5	5	0.0	0	0	0	0	57	100%
Oct 8	Ari	W	1/1	7	7	0.0	0	0	0	0	45	75%
Oct 12	at Car	W	1/1	10	7	0.0	0	2	0	0	78	95%
Oct 23	Was	W	1/1	3	3	0.0	0	0	0	0	64	100%
Oct 29	SF	W	1/1	3	2	0.0	0	1	0	0	66	100%
Nov 5	Den	W	1/1	5	4	1.0	0	0	0	0	54	84%
Nov 19	at Dal	W	1/1	6	5	0.0	0	0	0	1	63	100%
Nov 26	Chi	W	1/1	1	0	0.0	0	0	0	0	44	80%
Dec 3	at Sea	L	1/1	6	4	0.0	0	0	0	0	62	100%
Dec 10	at LAR	W	1/1	5	4	0.0	0	2	1	0	48	100%
Dec 17	at NYG	W	1/1	10	7	0.0	0	2	0	0	88	100%
Dec 25	0ak	W	1/1	9	8	0.0	0	0	0	0	69	100%
Dec 31	Dal	L	0/0				11	NACT	IVE			
Totals			15/15	85	67	1.0	0	8	1	1	923	90%
				ا	PLAY	OFFS	;					
Jan 13	Atl	W	1/1	3	2	1.0	0	1	0	0	63	100%
Jan 21	Min	W	1/1	3	3	0.0	0	0	0	0	67	100%
Feb 4	at NE	W	1/1	6	5	0.0	0	0	0	0	76	100%
Totals			3/3	12	10	1.0	0	1	0	0	206	100%



SEASON HIGHLIGHTS (Continued)

2013 - BUFFALO BILLS (16/2)

 Finished with 38 tackles (21 solo) and also posted a careerhigh 13 special teams tackles

2012 - BUFFALO BILLS (16/11)

 Started the final 11 contests of his rookie season and recorded 47 tackles (27 solo), 1 PD and 1 FR

COLLEGE HIGHLIGHTS

- Appeared in 53 games (39 starts) at Florida State. During his four-year career, recorded 306 tackles (189 solo), 21.5 TFL and 9.0 sacks. Led the Seminoles in tackles in three consecutive seasons (2009-11)
- Earned All-ACC honorable mention honors in 2011 and was named the Seminoles' MVP after totaling a team-high 86 tackles with 5 PDs, 2 sacks and 2 INTs
- In 2009, received honorable mention Sophomore All-American honors from *College Football News* after starting 12 games and leading the team with 93 tackles (61 solo)

TRANSACTIONS

2012	Drafted by BUF in 4th round (105th overall)
	Signed 4-year contract
7/30/14	Suspended by NFL for 1 game
9/8/14	Activated from reserve/suspended list
3/10/16	Agreed to terms with PHI on 2-year contract
3/14/18	Agreed to terms with PHI on 5-year contract
6/29/18	Suspended by NFL for 1 game
9/7/18	Activated from Reserve/Commissioner
	Exempt List



	2	016	GAMI	-BY	GAN	IE ST	ATIS	STIC	S (F	HI)		
Date	Opp)	GP/S	Tot	Solo	Sk	Int	PD	FF	FR	Snaps	Pct
Sep 11	Cle	W	1/1	5	4	0.0	0	0	0	0	51	100%
Sep 19	at Chi	W	1/1	1	1	0.0	1	1	0	0	50	96%
Sep 25	Pit	W	1/1	4	4	0.0	0	0	0	0	56	93%
Oct 9	at Det	L	1/1	6	5	0.0	0	0	0	1	48	79%
Oct 16	at Was	L	1/1	9	2	0.0	0	1	0	0	74	100%
Oct 23	Min	W	1/1	8	6	1.0	0	1	0	0	76	100%
Oct 30	at Dal	L	1/1	7	5	0.0	0	0	0	0	77	99%
Nov 6	at NYG	L	1/1	7	5	0.0	0	1	0	0	64	100%
Nov 13	Atl	W	1/1	4	3	0.0	0	1	0	0	47	94%
Nov 20	at Sea	L	1/1	7	6	0.0	0	0	0	0	66	99%
Nov 28	GB	L	1/1	11	7	0.0	0	0	0	0	71	100%
Dec 4	at Cin	L	1/1	5	4	0.0	0	0	1	0	61	95%
Dec 11	Was	L	1/1	3	2	0.0	0	0	0	0	47	98%
Dec 18	at Bal	L	1/1	4	3	1.0	0	0	1	0	57	98%
Dec 22	NYG	W	1/1	14	9	0.0	0	0	0	0	89	100%
Jan 1	Dal	W	1/1	4	1	0.0	0	0	0	0	56	100%
Totals			16/16	99	67	2.0	1	5	2	1	990	97%

	2015 GAME-BY-GAME STATISTICS (BUF)													
Date	Opp)	GP/S	Tot	Solo	Sk	Int	PD	FF	FR	Snaps	Pct		
Sep 13	Ind	W	1/1	8	7	1.0	0	0	0	0	75	100%		
Sep 20	NE	L	1/1	4	2	0.0	0	0	0	0	86	100%		
Sep 27	at Mia	W	1/1	4	4	0.0	0	0	0	0	76	100%		
Oct 4	NYG	L	1/1	8	7	0.0	0	1	0	0	71	100%		
Oct 11	at Ten	W	1/1	6	4	0.0	0	1	0	0	69	100%		
Oct 18	Cin	L	1/1	3	2	0.0	0	1	0	0	55	90%		
Oct 25	at Jax	L	1/1	1	1	0.0	0	1	0	0	67	100%		
Nov 8	Mia	W	1/1	7	4	0.0	0	0	0	0	69	100%		
Nov 12	at NYJ	W	1/1	7	4	0.0	0	0	0	0	56	95%		
Nov 23	at NE	L	1/1	5	3	0.0	0	0	0	0	67	100%		
Nov 29	at KC	L	1/1	4	4	0.0	0	0	0	0	37	60%		
Dec 6	Hou	W	0/0			I	NACT	TIVE (ANKL	.E)				
Dec 13	at Phi	L	0/0			ı	NACT	TIVE (ANKL	.E)				
Dec 20	at Was	L	0/0	INACTIVE (ANKLE)										
Dec 27	Dal	W	0/0	INACTIVE (ANKLE)										
Jan 3	at NYJ	W	0/0	INACTIVE (ANKLE)										
Totals			11/11	57	42	1.0	0	4	0	0	728	67%		

	2	D14	GAME	-BY	-GAM	IE ST	ATIS	STIC	S (B	UF)		
Date	Opp	,	GP/S	Tot	Solo	Sk	Int	PD	FF	FR	Snaps	Pct
Sep 7	at Chi	W	0/0			SI	USPE	NDE	1 YB	NFL		
Sep 14	Mia	W	1/1	7	2	0.0	0	1	0	0	66	84%
Sep 21	SD	L	1/1	13	4	0.0	0	0	0	0	60	91%
Sep 28	at Hou	L	1/1	3	2	1.5	1	1	0	0	27	40%
Oct 5	at Det	W	0/0				INAC	TIVE	[KNE	E)		
Oct 12	NE	L	1/1	11	7	0.0	0	0	0	0	57	80%
Oct 19	Min	W	1/1	7	6	0.0	0	0	0	0	55	87%
Oct 26	at NYJ	W	1/1	11	10	0.0	0	1	1	0	79	94%
Nov 9	KC	L	1/1	7	7	0.0	0	0	1	0	55	92%
Nov 13	at Mia	L	1/1	4	4	0.0	0	0	0	0	62	93%
Nov 24	NYJ	W	1/1	8	5	0.0	0	1	0	0	42	72%
Nov 30	Cle	W	1/1	12	9	1.0	0	1	0	0	64	93%
Dec 7	at Den	L	1/1	6	2	0.0	0	0	0	0	52	95%
Dec 14	GB	W	1/1	8	4	0.0	0	2	0	0	63	89%
Dec 21	at Oak	L	1/1	1	0	0.0	0	0	0	0	67	93%
Dec 28	at NE	W	1/1	4	3	0.0	0	0	0	0	56	84%
Totals			14/14	102	65	2.5	1	7	2	0	805	74%

	2	013	GAME	-BY	-GAM	IE ST	ATIS	STIC	S (B	UF)		
Date	Орј)	GP/S	Tot	Solo	Sk	Int	PD	FF	FR	Snaps	Pct
Sep 8	NE	L	1/0	1	1	0.0	0	0	0	0	19	21%
Sep 15	Car	W	1/0	1	1	0.0	0	0	0	0	1	1%
Sep 22	at NYJ	L	1/0	0	0	0.0	0	0	0	0	3	4%
Sep 29	Bal	W	1/0	1	0	0.0	0	0	0	0	7	11%
Oct 3	at Cle	L	1/0	0	0	0.0	0	0	0	0	8	12%
Oct 13	Cin	L	1/0	6	3	0.0	0	0	0	0	39	45%
Oct 20	at Mia	W	1/0	1	1	0.0	0	0	0	0	4	6%
Oct 27	at NO	L	1/0	1	0	0.0	0	0	0	0	20	29%
Nov 3	KC	L	1/0	2	2	0.0	0	0	0	0	15	26%
Nov 10	at Pit	L	1/0	4	3	0.0	0	0	0	0	24	35%
Nov 17	NYJ	W	1/0	0	0	0.0	0	0	0	0	0	0%
Dec 1	Atl	L	1/0	2	0	0.0	0	0	0	0	21	24%
Dec 8	at TB	L	1/1	6	4	0.0	0	0	0	0	47	71%
Dec 15	at Jax	W	1/0	1	1	0.0	0	0	0	0	14	19%
Dec 22	Mia	W	1/0	3	2	0.0	0	0	0	0	10	19%
Dec 29	at NE	L	1/1	9	3	0.0	0	0	0	0	53	71%
Totals			16/2	38	21	0.0	0	0	0	0	285	25%

LB NIGEL BRADHAM 53



	2012 GAME-BY-GAME STATISTICS (BUF)											
Date	Opp)	GP/S	Tot	Solo	Sk	Int	PD	FF	FR	Snaps	Pct
Sep 9	at NYJ	L	1/0	0	0	0.0	0	0	0	0	6	9%
Sep 16	KC	W	1/0	1	0	0.0	0	0	0	0	24	33%
Sep 23	at Cle	W	1/0	0	0	0.0	0	0	0	0	0	0%
Sep 30	NE	L	1/0	0	0	0.0	0	0	0	0	0	0%
Oct 7	at SF	L	1/0	6	6	0.0	0	0	0	0	39	58%
Oct 14	at Ari	W	1/1	3	2	0.0	0	0	0	0	31	42%
Oct 21	Ten	L	1/1	4	3	0.0	0	0	0	0	34	53%
Nov 4	at Hou	L	1/1	6	4	0.0	0	0	0	0	50	78%
Nov 11	at NE	L	1/1	0	0	0.0	0	0	0	0	10	14%
Nov 15	Mia	W	1/1	3	2	0.0	0	0	0	0	24	41%
Nov 25	at Ind	L	1/1	5	2	0.0	0	0	0	0	29	40%
Dec 2	Jax	W	1/1	2	1	0.0	0	0	0	0	21	29%
Dec 9	StL	L	1/1	2	0	0.0	0	0	0	0	26	38%
Dec 16	Sea	L	1/1	4	2	0.0	0	0	0	0	32	55%
Dec 23	at Mia	L	1/1	0	0	0.0	0	1	0	0	24	38%
Dec 30	NYJ	W	1/1	11	5	0.0	0	0	0	1	45	60%
Totals			16/11	47	27	0.0	0	1	0	1	395	36%



G BRANDON BROOKS 79





Milwaukee, Wisconsin

Riverside University High School





Miami (Ohio)
D3b-12 (76th overall)
by Houston
Acquired: FA-Hou-16

THREE-STEP DROP

First jersey: Ray Allen, Milwaukee Bucks

If he could be any superhero:

Deadpool, The Flash, or Wolverine

First job: Worked on the grounds crew in college at Miami. Landscaped and poured concrete

Best players he has faced: Geno Atkins and Ndamukong Suh

Hobbies: Golfing and reading

Favorite Halloween costume: The Black Ranger from *Power Rangers*

Three favorite throwback jerseys:
Reggie White, Philadelphia Eagles;
Satchel Paige; George Gervin

Favorite Philadelphia restaurant: Ralph's Italian Resturant

Favorite books: Zero to One by
Peter Thiel, Outliers by Malcolm
Gladwell, and The Road to
Character by David Brooks

One of the top offensive guards in the NFL, Brandon Brooks has been voted to the Pro Bowl following each of the last two seasons. Originally selected by the Texans in the 3rd round (76th overall) of the 2012 NFL Draft, Brooks signed a 5-year contract with the Eagles during the 2016 offseason.

CAREER HIGHLIGHTS

- Started all 16 regular-season games and both of the team's postseason contests in 2018.
 Earned **Pro Bowl** honors for the second-consecutive season
- Earned his first career Pro Bowl nod after playing an integral role on the Eagles' Super Bowl LIIwinning offensive line. In 2017, helped the team rank 3rd in the NFL in offensive points (414, tied) and rushing offense (132.2) and 7th in total offense (365.8)
- Started 14 games at right guard in his first season with the Eagles in 2016
- In 2015, started 14 games for Houston, opening 13 contests at right guard and 1 at left guard. Also started the Texans' Wild Card game vs. KC (1/9/16)
- Opened 15 games for the Texans at right guard in 2014 and paved the way for the Texans ground game to accumulate 2,161 yards, the 2nd-most rushing yards in a single season in franchise history and the 5th-highest total in the NFL that season. Was part of an offensive line that surrendered just 26 sacks, marking the 4thbest total in the NFL
- Became a full-time starter in 2013 and opened 15 contests for the Texans at right guard

COLLEGE HIGHLIGHTS

 Started 41 of the 45 games he played for the Miami University (Ohio) RedHawks and was a three-time All-Mid-American Conference selection



G BRANDON BROOKS 79





COMMENCEMENT SPEECH

In May 2018, Brooks returned to his alma mater at Miami (Ohio) to deliver a commencement speech to a graduating class of more than 4,000 students. His inspirational speech highlighted his battle with anxiety and also touched on the importance of having a positive outlook on life.

"I am proud of a number of accomplishments I achieved this year - Pro Bowl, Super Bowl - but I am especially proud of defeating the anxiety that has affected me in the past. Truth be told - today I'm feeling a little anxious, but I've learned through therapy to not worry or care about making a mistake. Why? Because the best thing about life is that it goes on."

AN EARLY INFLUENCE

Brooks cites his former neighbor, Jarrod Johnson, as the biggest influence on his football career. Johnson, a former offensive lineman, played with the San Diego Chargers, the Pittsburgh Steelers and the Sacramento Surge of the World League. The two still talk to this day.

BIRDSEED

Brooks took up football at the age of 12 when he played tight end and middle linebacker for the Riverside Tigers. He cites his former neighbor, Jarrod Johnson, as the biggest influence on his football career. Johnson, a former offensive lineman himself, played with the San Diego Chargers, the Pittsburgh Steelers and the Sacramento Surge of the World League. The two still talk to this day.



	CAREER STATISTICS										
			STA	RTS	OFF S	NAPS					
Year	Team	GP/S	LG	RG	No	Pct					
2012	Houston	6/0	0	0	110	10%					
2013	Houston	15/15	0	15	1043	93%					
2014	Houston	15/15	0	15	985	89%					
2015	Houston	14/14	1	13	981	83%					
2016	Philadelphia	14/14	0	14	991	87%					
2017	Philadelphia	16/16	0	16	1077	95%					
2018	Philadelphia	16/16	0	16	1087	99%					
Totals		96/90	1	89							
		P	LAYOFFS								
2012	Houston	2/0	0	0	63	40%					
2015	Houston	1/1	0	1	64	100%					
2017	Philadelphia	3/3	0	3	207	100%					
2018	Philadelphia	2/2	0	2	82	69%					
Totals	-	8/6	0	6							

COLLEGE HIGHLIGHTS (Continued)

- Registered 287 knockdowns and 47 touchdown-resulting blocks, including 35 touchdown-resulting blocks on the RedHawks' 40 rushing touchdowns during his career
- Made the switch to right guard for his senior season (2011) and started all 12 games, earning an appearance in the East-West Shrine Game
- Missed the beginning of his junior season (2010) with an injury, but returned to start two games at left tackle and four games at left guard, helping the RedHawks go 6-0 in those contests. Despite the injury, earned All-MAC second-team honors for a second-consecutive season
- As a sophomore in 2009, earned second-team All-MAC honors after starting 12 games at left tackle and registering 12 touchdown-resulting blocks
- Was named the RedHawks Freshman of the Year as a redshirt freshman in 2008 after he started all 12 games at left guard and recorded 70 knockdowns

TRANSACTIONS

2012 Drafted by HOU in 3rd round (76th overall)

Signed 4-year contract

3/9/16 Agreed to terms with PHI on a 5-year contract



6-1 | 250 # 8th Year

DOB: Oct. 23, 1989 (Age 29)

Columbia, Maryland

Wilde Lake High School



North Carolina D2-12 (52nd overall) by Tennessee Acquired: FA-Was-19

MOST TACKLES

REDSKINS PLAYERS (2017-18)

223	Zach Brown
161	Mason Foster
131	D.J. Swearinger

Originally selected by Tennessee in the 2nd round (52nd overall) of the 2012 NFL Draft, Zach Brown signed with the Eagles during the 2019 offseason. Brown spent the previous two seasons (2017-18) with Washington and posted a team-leading 223 tackles in that span. In 2016, he led Buffalo with an AFC-high 149 tackles and earned his first career Pro Bowl nod as well as second-team All-Pro honors from the Associated Press.

MOST TACKLES PER GAME

NFL LINEBACKERS SINCE 2016

	Bobby Wagner	9.32
	Luke Kuechly	8.71
	Kwon Alexander	8.41
	Sean Lee	8.36
	Christian Kirksey	8.31
	Zach Brown	8.27
м.		

(min. 30 games)

MOST TACKLES FOR LOSS

NFL LINEBACKERS SINCE 2016

Von Miller	44
Chandler Jones	43
Ryan Kerrigan	41
Lavonte David	38
Terrell Suggs	35
Zach Brown	33
Luke Kuechly	33

BIRDSEED

Brown attended Wilde Lake (MD) High School, where he was an All-Howard County selection after rushing for 1,537 yards and 20 TDs and collecting more than 90 tackles as a senior.

Brown also posted a 29-0 wrestling record, recording 17 pins and five technical falls, and captured the Maryland Class 3-A title in the 100-meter dash and 200-meter dash, becoming the first player in school history to win as tate title in track.

Brown is a native of Estill, SC and was born in Beaufort, SC. He attended Hargrave (Chatham, VA) Military Academy prior to enrolling at UNC.

CAREER HIGHLIGHTS

- In 2016, earned second-team All-Pro honors from the Associated Press and was named to his first career Pro Bowl. Finished with a careerhigh and AFC-leading 149 tackles
- As a rookie in 2012, tied an NFL single-game record vs. Jax. (12/30/12) with 2 INT-TDs, becoming just the 31st player in league history to accomplish the feat



	CAREER STATISTICS																	
					TACKLES	;				PASS D	EFENSE			FUMBLES			DEF SNAPS	
Year	Team	GP/S	Total	Solo	Asst	TFL	Sacks	Int	Yds	Lg	TD	PD	QPH	FF	FR	Yds	No	Pct
2012	Tennessee	16/14	92	68	24	11	5.5	3	156	79t	2	5	8	1	2	6	742	66%
2013	Tennessee	16/13	90	71	19	9	4.0	1	3	3	0	5	7	1	1	0	757	71%
2014	Tennessee	1/1	0	0	0	0	0.0	0	0		0	0	0	0	0	0	4	1%
2015	Tennessee	16/5	77	55	22	4	0.5	2	45	45	0	3	2	0	0	0	490	47%
2016	Buffalo	16/16	149	97	52	11	4.0	1	0	0	0	4	8	2	0	0	977	91%
2017	Washington	13/13	127	84	43	12	2.5	0	0		0	2	5	0	0	0	834	76%
2018	Washington	16/12	96	69	27	10	1.0	0	0		0	1	2	2	0	0	703	68%
Totals		94/74	631	444	187	57	17.5	7	204	79t	2	20	32	6	3	6		

ADDITIONAL STATISTICS

Special Teams Tackles: 1 - 2013 (1)

	CAREER HIGHS											
Tackles	17	10/2/16 at NE										
Sacks	2.0	2x, last: 9/8/13 at Pit.										
INTs	2	12/30/12 at Jax.										
PDs	3	12/30/12 at Jax.										
FFs	2	10/2/16 at NE										
FRs	1	3x, last: 12/29/13 vs. Hou.										

NOTES TO KNOW

- Ranks 6th among NFL LBs in tackles per game (8.27) since 2016, trailing only Bobby Wagner (9.32), Luke Kuechly (8.71), Kwon Alexander (8.41), Sean Lee (8.36) and Christian Kirksey (8.31) (min. 30 games)
- Is tied for the 6th-most TFLs (33) among NFL LBs since 2016, behind Von Miller (44), Chandler Jones (43), Ryan Kerrigan (41), Lavonte David (38) and Terrell Suggs (35)

SEASON HIGHLIGHTS

2018 - WASHINGTON REDSKINS (16/12)

Ranked 2nd on the Redskins defense with 96 tackles (3rd-most of his NFL career), behind Mason Foster (131)

2017 - WASHINGTON REDSKINS (13/13)

■ In his first season with Washington, led the team with 127 tackles and added 2.5 sacks. Despite missing the final 3 games of the season due to injury, tied for 9th in the NFL in tackles (led the league at the time of his injury)

2016 - BUFFALO BILLS (16/16)

- Earned second-team **All-Pro** honors from the *Associated Press* and was named to his first career **Pro Bowl**. Finished the season with a career-high and AFC-leading 149 tackles, while logging 4.0 sacks, 2 FFs and 1 INT
- Following a Week 4 win at NE (10/2/16), was named AFC
 Defensive Player of the Week after registering a careerhigh 17 tackles, 2 FFs and 1.0 sack

	20	18	GAME	-BY-	GAM	E ST	ATIS	TIC	S (N	(AS		
Date	Opp)	GP/S	Tot	Solo	Sk	Int	PD	FF	FR	Snaps	Pct
Sep 9	at Ari	W	1/1	5	5	0.0	0	0	0	0	36	68%
Sep 16	Ind	L	1/1	9	3	0.0	0	0	0	0	51	84%
Sep 23	GB	W	1/1	6	3	0.0	0	0	0	0	50	73%
Oct 8	at NO	L	1/1	6	4	0.0	0	0	0	0	58	88%
Oct 14	Car	W	1/1	6	5	0.0	0	0	0	0	46	77%
Oct 21	Dal	W	1/1	9	8	0.0	0	0	0	0	35	53%
Oct 28	at NYG	W	1/1	6	3	0.0	0	1	0	0	43	61%
Nov 4	Atl	L	1/1	3	3	0.0	0	0	0	0	53	78%
Nov 11	at TB	W	1/1	9	7	0.0	0	0	1	0	52	75%
Nov 18	Hou	L	1/1	6	3	0.0	0	0	0	0	55	87%
Nov 22	at Dal	L	1/1	4	3	0.0	0	0	0	0	48	69%
Dec 3	at Phi	L	1/1	9	8	0.0	0	0	1	0	68	91%
Dec 9	NYG	L	1/0	2	1	0.0	0	0	0	0	28	44%
Dec 16	at Jax	W	1/0	3	2	1.0	0	0	0	0	18	35%
Dec 22	at Ten	L	1/0	2	2	0.0	0	0	0	0	24	43%
Dec 30	Phi	L	1/0	11	9	0.0	0	0	0	0	38	54%
Totals			16/12	96	69	1.0	0	1	2	0	703	68%



	2017 GAME-BY-GAME STATISTICS (WAS)											
Date	Opp)	GP/S	Tot	Solo	Sk	Int	PD	FF	FR	Snaps	Pct
Sep 10	Phi	L	1/1	12	7	0.0	0	0	0	0	69	100%
Sep 17	at LAR	W	1/1	10	8	0.0	0	0	0	0	49	98%
Sep 24	0ak	W	1/1	11	5	0.0	0	0	0	0	51	100%
Oct 2	at KC	L	1/1	9	5	0.0	0	0	0	0	74	97%
Oct 15	SF	W	1/1	8	6	0.0	0	0	0	0	72	100%
Oct 23	at Phi	L	1/1	13	10	1.5	0	0	0	0	65	100%
Oct 29	Dal	L	1/1	12	8	0.0	0	0	0	0	68	100%
Nov 5	at Sea	W	1/1	11	8	1.0	0	0	0	0	82	99%
Nov 12	Min	L	1/1	10	5	0.0	0	0	0	0	61	100%
Nov 19	at NO	L	1/1	5	5	0.0	0	1	0	0	71	100%
Nov 23	NYG	W	1/1	9	6	0.0	0	1	0	0	55	97%
Nov 30	at Dal	L	1/1	7	6	0.0	0	0	0	0	61	91%
Dec 10	at LAC	L	1/1	10	5	0.0	0	0	0	0	56	78%
Dec 17	Ari	W	0/0	INACTIVE (ILLNESS)								
Dec 24	Den	W	0/0	INACTIVE (ACHILLES)								
Dec 31	at NYG	L	0/0	0/0 INACTIVE (ILLNESS)								
Totals			13/13	127	84	2.5	0	2	0	0	834	76%

	2016 GAME-BY-GAME STATISTICS (BUF)											
Date	Opp)	GP/S	Tot	Solo	Sk	Int	PD	FF	FR	Snaps	Pct
Sep 11	at Bal	L	1/1	8	4	0.0	0	0	0	0	60	88%
Sep 15	NYJ	L	1/1	14	8	0.0	0	0	0	0	74	100%
Sep 25	Ari	W	1/1	12	10	0.0	0	0	0	0	49	60%
Oct 2	at NE	W	1/1	17	12	1.0	0	0	2	0	56	100%
Oct 9	at LAR	W	1/1	9	6	0.0	0	0	0	0	66	100%
Oct 16	SF	W	1/1	8	5	1.0	0	0	0	0	52	85%
Oct 23	at Mia	L	1/1	8	7	0.0	0	0	0	0	67	92%
Oct 30	NE	L	1/1	11	7	1.0	0	0	0	0	63	93%
Nov 7	at Sea	L	1/1	2	0	0.0	0	0	0	0	38	81%
Nov 20	at Cin	W	1/1	12	8	0.0	0	0	0	0	70	96%
Nov 27	Jax	W	1/1	6	3	0.0	0	0	0	0	62	91%
Dec 4	at Oak	L	1/1	9	5	0.0	0	0	0	0	70	99%
Dec 11	Pit	L	1/1	7	7	0.0	1	1	0	0	70	93%
Dec 18	Cle	W	1/1	7	6	1.0	0	1	0	0	56	97%
Dec 24	Mia	L	1/1	8	5	0.0	0	1	0	0	62	90%
Jan 1	at NYJ	L	1/1	11	4	0.0	0	1	0	0	62	100%
Totals			16/16	149	97	4.0	1	4	2	0	977	91%



SEASON HIGHLIGHTS (Continued)

2015 - TENNESSEE TITANS (16/5)

 Ranked 4th on the Titans defense with 77 tackles and tied for the team lead with 2 INTs

2013 - TENNESSEE TITANS (16/13)

 Posted the 2nd-most tackles (90) on the team and tied for 3rd with 4.0 sacks. Also had 5 PDs, 1 INT, 1 FF and 1 FR

2012 - TENNESSEE TITANS (16/14)

 As a rookie, tied an NFL single-game record vs. Jax. (12/30/12) with 2 INT-TDs, becoming just the 31st player in league history to accomplish the feat

COLLEGE HIGHLIGHTS

Played collegiately at North Carolina, starting 23 of the 47 games in which he appeared for the Tar Heels. Opened 11 career games at weakside linebacker and 12 starts at the strongside spot. Recorded 230 career tackles (19 TFLs), 7 INTs, 5.5 sacks, 4 PDs, 3 FFs and 1 FR

TRANSACTIONS

2012 Drafted by	/ TEN in 2nd round ([52nd overall]
------------------------	----------------------	----------------

Signed 4-year contract

9/16/14 Placed on Injured Reserve (shoulder)

4/4/16 Signed by BUF **4/4/17** Signed by WAS **3/16/18** Re-signed by WAS **5/3/19** Signed by PHI



2015 GAME-BY-GAME STATISTICS (TEN)														
Date	Opp)	GP/S	Tot	Solo	Sk	Int	PD	FF	FR	Snaps	Pct		
Sep 13	at TB	W	1/1	7	6	0.0	0	0	0	0	50	71%		
Sep 20	at Cle	L	1/1	7	5	0.0	0	0	0	0	49	100%		
Sep 27	Ind	L	1/1	5	3	0.0	1	1	0	0	51	86%		
Oct 11	Buf	L	1/0	3	2	0.0	0	0	0	0	15	28%		
Oct 18	Mia	L	1/1	12	8	0.0	0	0	0	0	67	100%		
Oct 25	Atl	L	1/0	5	5	0.0	0	0	0	0	33	44%		
Nov 1	at Hou	L	1/0	7	1	0.5	0	1	0	0	33	52%		
Nov 8	at NO	W	1/0	6	5	0.0	0	0	0	0	26	34%		
Nov 15	Car	L	1/0	2	2	0.0	0	0	0	0	16	24%		
Nov 19	at Jax	L	1/0	2	2	0.0	1	1	0	0	14	23%		
Nov 29	Oak	L	1/0	1	1	0.0	0	0	0	0	10	14%		
Dec 6	Jax	W	1/0	1	0	0.0	0	0	0	0	17	28%		
Dec 13	at NYJ	L	1/0	5	3	0.0	0	0	0	0	34	47%		
Dec 20	at NE	L	1/0	2	1	0.0	0	0	0	0	14	21%		
Dec 27	Hou	L	1/0	4	4	0.0	0	0	0	0	27	38%		
Jan 3	at Ind	L	1/1	8	7	0.0	0	0	0	0	34	48%		
Totals			16/5	77	55	0.5	2	3	0	0	490	47%		

	20	D14	GAME	-BY	GAM	IE ST	ATIS	STIC	S (T	EN)					
Date	Opp	,	GP/S	Tot	Solo	Sk	Int	PD	FF	FR	Snaps	Pct			
Sep 7	at KC	W	1/1	0	0	0.0	0	0	0	0	4	7%			
Sep 14	Dal	L	0/0	INACTIVE (SHOULDER)											
Sep 21	at Cin	L	0/0		INJURED RESERVE (SHOULDER)										
Sep 28	at Ind	L	0/0		11	JURE	D RE	SERV	E (SH	IOULI	DER)				
Oct 5	Cle	L	0/0		11	JURE	D RE	SERV	E (SH	IOULI	DER)				
Oct 12	Jax	W	0/0		11	JURE	D RE	SERV	E (SH	IOULI	DER)				
Oct 19	at Was	L	0/0		11	JURE	D RE	SERV	E (SH	OUL	DER)				
Oct 26	Hou	L	0/0		11	JURE	D RE	SERV	E (SH	IOULI	DER)				
Nov 9	at Bal	L	0/0		11	JURE	D RE	SERV	E (SH	OUL	DER)				
Nov 17	Pit	L	0/0		11	JURE	D RE	SERV	E (SH	OUL	DER)				
Nov 23	at Phi	L	0/0		11	JURE	D RE	SERV	E (SH	IOULI	DER)				
Nov 30	at Hou	L	0/0		11	JURE	D RE	SERV	E (SH	OUL	DER)				
Dec 7	NYG	L	0/0		11	JURE	D RE	SERV	E (SH	IOULI	DER)				
Dec 14	NYJ	L	0/0	INJURED RESERVE (SHOULDER)											
Dec 18	at Jax	L	0/0	INJURED RESERVE (SHOULDER)											
Dec 28	Ind	L	0/0		11	JURE	D RE	SERV	E (SH	IOULI	DER)				
Totals 1/1 0 0 0.0 0 0 0 0 4 1%												1%			

	2	013	GAME	-BY	-GAM	IE ST	ATIS	STIC	S (T	EN)		
Date	Opp	,	GP/S	Tot	Solo	Sk	Int	PD	FF	FR	Snaps	Pct
Sep 8	at Pit	W	1/1	8	8	2.0	0	1	0	0	53	100%
Sep 15	at Hou	L	1/1	12	11	0.0	0	0	0	0	71	87%
Sep 22	SD	W	1/1	1	1	0.0	0	0	0	0	31	53%
Sep 29	NYJ	W	1/1	6	6	1.0	0	0	1	0	52	80%
Oct 6	KC	L	1/1	2	1	0.0	0	0	0	0	39	56%
Oct 13	at Sea	L	1/1	9	5	0.0	0	0	0	0	62	91%
Oct 20	SF	L	1/1	6	3	0.0	0	0	0	0	60	92%
Nov 3	at StL	W	1/1	4	3	0.0	0	0	0	0	68	97%
Nov 10	Jax	L	1/0	5	4	0.0	0	0	0	0	38	63%
Nov 14	Ind	L	1/1	3	2	0.0	0	0	0	0	46	65%
Nov 24	at Oak	W	1/1	8	5	0.0	1	2	0	0	48	84%
Dec 1	at Ind	L	1/1	8	7	1.0	0	1	0	0	64	99%
Dec 8	at Den	L	1/0	5	5	0.0	0	0	0	0	38	40%
Dec 15	Ari	L	1/1	2	2	0.0	0	0	0	0	6	9%
Dec 22	at Jax	W	1/0	4	4	0.0	0	0	0	0	33	57%
Dec 29	Hou	W	1/1	8	5	0.0	0	1	0	1	48	81%
Totals			16/13	90	71	4.0	1	5	1	1	757	71%

	2	D12	GAME	-BY	GAM	IE ST	ATIS	STIC	S (T	EN)		
Date	Орј)	GP/S	Tot	Solo	Sk	Int	PD	FF	FR	Snaps	Pct
Sep 9	NE	L	1/0	3	1	0.0	0	0	0	0	8	12%
Sep 16	at SD	L	1/1	10	6	1.0	0	0	1	0	54	67%
Sep 23	Det	W	1/1	4	3	0.0	0	0	0	0	6	6%
Sep 30	at Hou	L	1/1	6	3	0.0	0	0	0	0	45	75%
Oct 7	at Min	L	1/1	7	5	0.0	0	0	0	0	39	57%
Oct 11	Pit	W	1/1	4	3	0.0	0	1	0	0	27	42%
Oct 21	at Buf	W	1/0	3	2	0.0	0	0	0	0	7	12%
Oct 28	Ind	L	1/1	4	4	0.0	0	0	0	0	56	74%
Nov 4	Chi	L	1/1	10	7	0.0	0	0	0	1	67	97%
Nov 11	at Mia	W	1/1	4	4	0.0	1	1	0	0	51	85%
Nov 25	at Jax	L	1/1	10	8	1.5	0	0	0	0	57	89%
Dec 2	Hou	L	1/1	5	4	0.0	0	0	0	0	71	97%
Dec 9	at Ind	L	1/1	3	3	0.0	0	0	0	0	57	81%
Dec 17	NYJ	W	1/1	7	6	2.0	0	0	0	1	64	94%
Dec 23	at GB	L	1/1	9	8	0.0	0	0	0	0	72	92%
Dec 30	Jax	W	1/1	4	1	1.0	2	3	0	0	61	82%
Totals			16/14	92	68	5.5	3	5	1	2	742	66%



5-10 | 220 # 3rd Year

DOB: Nov. 2, 1994 (Age 24)

Glassboro, New Jersey

Glassboro High School



Wisconsin
UDFA ('17) by Philadelphia

MOST SUPER BOWL RECEIVING YARDS

NFL ROOKIE HISTORY

109	Chris Matthews (XLIX)
109	Torry Holt (XXXIV)
107	Cris Collinsworth (XVI)
100	Corey Clement (LII)

THREE-STEP DROP

Prized possession: His college degree

Desired talent: Ability to sing like Bruno Mars

Surprisingly good at: Making breakfast

If he could play another sport, what position: NBA point guard

Player he models his game after: Le'Veon Bell

Favorite athletes growing up: Marshall Faulk, Derek Fisher, Steve Nash, Barry Sanders

Favorite TV show: Friends

Signed by Philadelphia as an undrafted free agent in 2017, Corey Clement (pronounced CLEM-int) became the first undrafted Eagle to register 1,200+ all-purpose yards (1,294) in their first two NFL seasons since Derrick Witherspoon from 1995-96 (1,737). Clement caught a team-high 100 receiving yards in Super Bowl LII and fielded the snap on the "Philly Special," one of the most memorable trick plays in league history.

MOST OFFENSIVE TDS

EAGLES RUNNING BACKS SINCE 2017

Corey Clement	8	
Wendell Smallwood	6	
Jay Ajayi	5	
Several players tied	3	

MOST ALL-PURPOSE YARDS

UNDRAFTED EAGLES (FIRST TWO SEASONS)

D. Witherspoon (1995-96)	1,737
Bosh Pritchard (1942, '46)	1,325
Vaughn Hebron (1993-94)	1,319
Corey Clement (2017-18)	1,294
Hal Giancanelli (1953-54)	1,163

CAREER HIGHLIGHTS

- Posted a career-high 100 receiving yards in Super Bowl LII, including a 22-yard TD reception. Became just the fourth rookie in NFL history with 100+ receiving yards in the Super Bowl, joining Chris Matthews (109 XLIX with Seattle), Torry Holt (109 XXXIV with St. Louis) and Cris Collinsworth (107 XVI with Cincinnati)
- Fielded the snap on one of the most memorable trick plays in NFL history in Super Bowl LII, known as the "Philly Special," when Nick Foles caught a TD from Trey Burton on fourth down



	CAREER STATISTICS																			
	RUSHING RECEIVING OFF SNAPS KICK RETURNS																			
Year	Team	GP/S	Att	Yds	Avg	Lg	TD	Rec	Yds	Avg	Lg	TD	TYS	No	Pct	Ret	Yds	Avg	Lg	TD
2017	Philadelphia	16/0	74	321	4.3	28	4	10	123	12.3	28	2	444	256	23%	2	49	24.5	35	0
2018	Philadelphia	11/0	68	259	3.8	32	2	22	192	8.7	23	0	451	238	22%	13	333	25.6	48	0
Totals 27/0 142 580 4.1 32								32	315	9.8	28	2	895			15	382	25.5	48	0
									PLAYO	FFS										
2017	Philadelphia	3/0	6	33	5.5	14	0	10	139	13.9	55	1	172	61	29%	2	47	23.5	25	0
2018	Philadelphia	0/0		,				PLA	ACED O	N INJUR	ED RES	ERVE (KNEE) (N 12/1	1/18					
Totals	Totals 3/0 6 33 5.5 14 0 10 139 13.9 55 1 172 61 29% 2 47 23.5 25 0																			
	ADDITIONAL STATISTICS																			

Fumbles/Lost: 4/0 - 2018 (4/0) Special Teams Fumbles/Lost: 2/0 - 2018 (2/0) Punt Returns: 6-17 - 2018 (6-17) 2-Point Conversion: 1 rushing at Dallas (11/19/17)

CAREER HIGHS												
Rush Attempts	16	9/23/18 vs. Ind.										
Rushing Yards	56	9/23/18 vs. Ind.										
Rushing Long	32	11/25/18 vs. NYG										
Rushing TDs	2	11/5/17 vs. Den.										
Receptions	5	2x, last: 9/16/18 at TB										
Receiving Yards	100	2/4/18 at NE (SB)										
Receiving Long	55	2/4/18 at NE (SB)										
Receiving TDs	1	3x, last: 2/4/18 at NE (SB)										
Scrimmage Yards	108	2/4/18 at NE (SB)										
Offensive TDs	3	11/5/17 vs. Den.										
Kickoff Returns	4	2x, last: 11/18/18 at NO										
Kickoff Return Yards	114	11/18/18 at NO										
Kickoff Return Long	48	11/18/18 at NO										



SEASON HIGHLIGHTS

2018 - PHILADELPHIA EAGLES (11/0, 0/0)

- Totaled career highs in receptions (22), receiving yards (192) and scrimmage yards (451). Also led the team in kickoff return yards (333) and kickoff return average (25.6)
- Registered a career-long 32-yard run in the second quarter of the 25-22 win vs. NYG (11/25/18). Marked the 2nd-longest play from scrimmage of his career (55-yard reception on 2/4/18 vs. New England in Super Bowl LII)
- Recorded career highs in kickoff returns (4) and kickoff return yards (114) and registered the longest kickoff return (48 yards) of his career at NO (11/18/18)
- Produced career highs in rush attempts (16) and rushing yards (56) in the 20-16 win vs. Ind. (9/23/18)
- Rushed for a game-tying (7-7), 15-yard TD in the second quarter at TB (9/16/18). The score tied for the longest rushing TD of his career (also 9/24/17 vs. N.Y. Giants)

2017 - PHILADELPHIA EAGLES (16/0, 3/0)

Posted a career-high 100 receiving yards in Super Bowl LII, including a 22-yard TD reception. Became just the fourth rookie in NFL history with 100+ receiving yards in the Super Bowl, joining Chris Matthews (109 - XLIX with Seattle), Torry Holt (109 - XXXIV with Seattle) and Cris Collinsworth [107- XVI with Cincinnati]

BIRDSEED

Clement prepped at Glassboro HS (Glassboro, NJ), where he was coached by Mark Maccarone. He was selected to the Semper Fidelis All-American Bowl after finishing his high school career with an outstanding 6,245 rushing yards, 34 rushing TDs and 90 total TDs. Clement, who set the New Jersey state record with 479 yards against Gloucester City, earned firstteam all-state honors after rushing for 2,323 yards and 33 TDs while also recording 47 tackles and 8.0 sacks as a senior. He also ran for 2,510 yards and 36 total TDs as a junior and tallied 1,205 rushing yards and 15 TDs as a sophomore.

Clement is the son of Latanya and Steve Clement. He majored in life sciences communication at the University of Wisconsin and interned at Merrill Lynch during the summer of 2016.



@CoreyClement_6



@yeroc_



						2018	GAM	E-BY	-GAM	E STA	TISTIC	S (PH	IILAD	ELPHI	A)						
					R	USHIN	G			RI	ECEIVIN	G			SN	APS		KIC	K RETUI	RNS	
Date	Орр		GP/S	Att	Yds	Avg	Lg	TD	Rec	Yds	Avg	Lg	TD	TYS	No	Pct	Ret	Yds	Avg	Lg	TD
Sep 6	Atl	W	1/0	5	26	5.2	21	0	0	0			0	26	13	18%	0	0			0
Sep 16	at TB	L	1/0	6	30	5.0	15t	1	5	55	11.0	19	0	85	33	42%	0	0			0
Sep 23	Ind	W	1/0	16	56	3.5	16	0	3	19	6.3	8	0	75	45	55%	0	0			0
Sep 30	at Ten	L	0/0								INA	ACTIVE	(QUAD	RICEP)							
Oct 7	Min	L	0/0									DID N	OT PL	ΔΥ							
Oct 11	at NYG	W	1/0	11	43	3.9	14	1	3	26	8.7	20	0	69	26	37%	0	0			0
Oct 21	Car	L	1/0	8	6	0.8	4	0	2	16	8.0	11	0	22	25	37%	0	0			0
Oct 28	at Jax	W	1/0	4	6	1.5	5	0	1	-1	-1.0	-1	0	5	13	21%	1	17	17.0	17	0
Nov 11	Dal	L	1/0	5	13	2.6	11	0	1	-5	-5.0	-5	0	8	18	29%	4	93	23.3	26	0
Nov 18	at NO	L	1/0	2	11	5.5	8	0	2	4	2.0	4	0	15	14	27%	4	114	28.5	48	0
Nov 25	NYG	W	1/0	5	45	9.0	32	0	2	31	15.5	23	0	76	24	37%	2	51	25.5	26	0
Dec 3	Was	W	1/0	5	27	5.4	11	0	3	47	15.7	23	0	74	23	31%	1	22	22.0	22	0
Dec 9	at Dal	L	1/0	1	-4	-4.0	-4	0	0	0			0	-4	4	8%	1	36	36.0	36	0
Dec 16	at LAR	W	0/0								INJU	RED RE	SERVI	(KNEE)						
Dec 23	Hou	W	0/0								INJU	RED RE	SERVI	E (KNEE)						
Dec 30	at Was	W	0/0								INJU	RED RE	SERV	E (KNEE)						
Totals			11/0	68	259	3.8	32	2	22	192	8.7	23	0	451	238	22%	13	333	25.8	48	0
										PLAY	DFFS										
Jan 6	at Chi	W	0/0								INJU	RED RE	SERV	E (KNEE)						
Jan 13	at NO	L	0/0								INJU	RED RE	SERV	E (KNEE)						
Totals		•	0/0	0	0			0	0	0			0	0			0	0			0



SEASON HIGHLIGHTS (Continued)

- Registered a career-long 55-yard reception in Super Bowl LII. Marked the longest catch by a RB in the Super Bowl since Kenny King's 80-yard TD vs. Philadelphia with Oakland in Super Bowl XV
- Fielded the snap on one of the most memorable trick plays in NFL history in Super Bowl LII, known as the "Philly Special," when Nick Foles caught a TD from Trey Burton
- Totaled a career-high-tying 5 catches in the Divisional Playoff win vs. Atl. (1/13/18). Became the first Eagles rookie with 5+ catches in a playoff game since **Jeremy Maclin** (7) on 1/9/10 at Dallas
- His 6 TDs (team-high 4 rushing TDs) in the regular season tied for the 4th-most ever by an Eagles rookie RB, behind Mel Bleeker in 1944 (8), Don Johnson in 1953 (7) and Steve Van Buren in 1944 (7)
- Tacked on the first 2-point conversion of his career after scoring his 6th TD of the season (4th rushing TD) on the opening drive of the second half at Dal. (11/19/17)
- Produced a career-high 3 TDs (2 rushing, 1 receiving) in the 51-23 win vs. Den. (11/5/17). Became the first Eagle with 2+ rushing TDs and 1+ receiving TD in a game since **Brian Westbrook** on 11/27/08 vs. Arizona and the first Eagles rookie since **Don Johnson** on 11/15/53 at Baltimore
- Made an acrobatic catch for his first career receiving TD on a
 9-yard pass from Carson Wentz vs. Was. (10/23/17)



						2017	GAM	E-BY	-GAM	E STA	ristic	S (PI	IILAD	ELPHI	A)						
		RUSHING							RI	ECEIVIN	G			SN	APS		KIC	K RETUI	RNS		
Date	Орр		GP/S	Att	Yds	Avg	Lg	TD	Rec	Yds	Avg	Lg	TD	TYS	No	Pct	Ret	Yds	Avg	Lg	TD
Sep 10	at Was	W	1/0	0	0			0	0	0			0	0	0	0%	0	0			0
Sep 17	at KC	L	1/0	0	0			0	0	0			0	0	1	1%	0	0			0
Sep 24	NYG	W	1/0	6	22	3.7	15t	1	0	0			0	22	8	4%	1	35	35.0	35	0
Oct 1	at LAC	W	1/0	10	30	3.0	10	0	0	0			0	30	19	24%	0	0			0
Oct 8	Ari	W	1/0	7	17	2.4	6	0	1	22	22.0	22	0	39	23	34%	0	0			0
Oct 12	at Car	W	1/0	2	2	1.0	3	0	0	0			0	2	10	16%	0	0			0
Oct 23	Was	W	1/0	1	6	6.0	6	0	1	9	9.0	9t	1	15	12	18%	0	0			0
Oct 29	SF	W	1/0	10	54	5.4	22	0	0	0			0	54	19	27%	0	0			0
Nov 5	Den	W	1/0	12	51	4.3	28	2	1	15	15.0	15t	1	66	28	41%	0	0			0
Nov 19	at Dal	W	1/0	6	50	8.3	17	1	0	0			0	50	19	30%	0	0			0
Nov 26	Chi	W	1/0	4	27	6.8	9	0	1	12	12.0	12	0	39	15	19%	0	0			0
Dec 3	at Sea	L	1/0	3	7	2.3	8	0	3	30	10.0	23	0	37	28	37%	0	0			0
Dec 10	at LAR	W	1/0	6	24	4.0	11	0	1	28	28.0	28	0	52	27	30%	0	0			0
Dec 17	at NYG	W	1/0	4	17	4.3	10	0	1	1	1.0	1	0	18	10	15%	1	14	14.0	14	0
Dec 25	Oak	W	1/0	2	14	7.0	12	0	1	6	6.0	6	0	20	27	40%	0	0			0
Dec 31	Dal	L	1/0	1	0	0.0	0	0	0	0			0	0	11	19%	0	0			0
Totals			16/0	74	321	4.3	28	4	10	123	13.0	28	2	444	256	23%	2	49	24.5	35	0
										PLAY	DFFS										
Jan 13	Atl	W	1/0	1	5	5.0	5	0	5	31	6.2	11	0	36	16	24%	1	22	22.0	22	0
Jan 21	Min	W	1/0	2	20	10.0	14	0	1	8	8.0	8	0	28	21	32%	0	0			0
Feb 4	at NE	W	1/0	3	8	2.7	6	0	4	100	25.0	55	1	108	24	32%	1	25	25.0	25	0
Totals			3/0	6	33	5.5	14	0	10	139	13.9	55	1	172	61	29%	2	47	23.5	25	0



SEASON HIGHLIGHTS (Continued)

Registered his first career TD on a 15-yard run that tied the game, 21-21, in the win vs. NYG (9/24/17)

COLLEGE HIGHLIGHTS

- A member of the winningest senior class in Wisconsin history (41-13, .759). Rushed for 3,092 yards and 36 TDs on 576 attempts (5.4 avg.) while adding 29 catches for 279 yards and 2 TDs in 43 career games (15 starts)
- Earned first-team All-Big Ten honors after posting career highs with 314 carries for 1,375 yards (4.3 avg.) and 15 TDs in 13 games (all starts) as a senior in 2016
- Finished his senior season with eight 100+ yard rushing games, including five straight to end the year. Rushed for a career-high-tying 164 yards vs. Ohio State (10/15/16) and vs. Penn State (12/3/16)
- Played in all 14 games as a sophomore in 2014, rushing 147 times for 949 yards (6.5 avg.) and 9 TDs. Combined with **Melvin Gordon** (2,587) to set the single-season FBS record for rushing yards by teammates at 3,536 yards. Registered a career-high 164 yards vs. Illinois (11/11/14)

TRANSACTIONS

2017 Signed by PHI as undrafted free agent12/11/18 Placed on Injured Reserve (knee)

S BLAKE COUNTESS 39



5-10 | 191 # 4th Year

DOB: Aug. 8, 1993 (Age 25)

Olney, Maryland $_{\diamondsuit}$



Our Lady of Good Counsel High School



D6-16 (196th overall) by Philadelphia **Acquired: W-LAR-19**

BIRDSEED

Countess played DB and WR at Our Lady of Good Counsel (Olney, MD) High School, winning back-toback Washington Catholic Athletic Conference titles. He finished his high school career with 44 PDs and earned a spot in the U.S. Army All-American game.

Blake is the son of Wendell and Melody Countess and has a brother, Drew, and a sister, Marquise. He earned a bachelor's degree from Michigan in sport management and enrolled in a graduate program at Auburn to pursue his master's in adult education.



@TheeCount2



@blakeco.2

THREE-STEP DROP

Hobbies: Bowling (began with friends at Michigan in 2015 at an alley that offered two-dollar games on Thursday nights)

Bucket list: Bowl a perfect 300, skydive

Current/former players he admires: **Tyrann Mathieu and Deion Sanders**



SPECIAL TEAMS TACKLES

RAMS PLAYERS IN 2018

Blake Countess	5
Bryce Hager	4
Khadarel Hodge	4
Ramik Wilson	4
Justin Davis	3

RAMS PLAYERS IN 2017

Blake Countess	7	
Samson Ebukam	6	
Cory Littleton	4	
Several players tied	3	

In 2015, Countess started all 13 games and totaled a career-high 71 tackles, 2 INTs and 11 PDs at Auburn.

SEASON HIGHLIGHTS

2018 - LOS ANGELES RAMS (16/1, 3/0)

- Played a key role on a Rams special teams unit that reached Super Bowl LIII. Led the Rams in special teams tackles (5) for a second consecutive season and ranked 3rd on the team in special teams snaps (356, 75%)
- Intercepted a third-down attempt by 49ers QB Nick Mullens intended for TE George Kittle at the LAR 2 in the 48-32 win vs. SF (12/30/18)
- Recovered a blocked punt of Chargers P Drew Kaser by LB Cory Littleton in the end zone for a TD in the 35-23 victory vs. LAC (9/23/18). Marked his 2nd career TD and first since 12/10/17 vs. Philadelphia

S BLAKE COUNTESS 39



	CAREER STATISTICS																	
					TACKLES	;				PASS D	EFENSE			ı	FUMBLE	S	DEF S	NAPS
Year	Team	GP/S	Total	Solo	Asst	TFL	Sacks	Int	Yds	Lg	TD	PD	QPH	FF	FR	Yds	No	Pct
2016	L.A. Rams	5/2	19	11	8	0	1.0	0	0		0	0	3	0	0	0	141	13%
2017	L.A. Rams	16/1	16	12	4	1	0.0	1	0	19	0	1	0	0	0	0	164	15%
2018	L.A. Rams	16/1	4	2	2	0	0.0	1	0	0	0	2	0	0	0	0	58	6%
Totals		37/4	39	25	14	1	1.0	2	0	19	0	3	3	0	0	0		
								PLAYO	FFS									
2017	L.A. Rams	1/0	1	0	1	0	0.0	0	0		0	0	0	0	0	0	1	1%
2018	L.A. Rams	3/0	0	0	0	0	0.0	0	0		0	0	0	0	0	0	7	4%
Totals		4/0	1	0	1	0	0.0	0	0		0	0	0	0	0	0		
	ADDITIONAL STATISTICS																	

Special Teams Tackles: 13 - 2018 (5), 2017 (7), 2016 (1) Blocked Punt Return TDs: 2 - 9/23/18 vs. LAC, 12/10/17 vs. Phi. Kickoff Returns: 17-419 [24.6 avg.] in 2018

CAREER HIGHS									
Tackles	11	12/24/16 vs. SF							
Sacks	1.0	12/24/16 vs. SF							
INTs	1	2x, last: 12/30/18 vs. SF							
PDs	1	3x, last: 12/30/18 vs. SF							
FFs									
FRs									



SEASON HIGHLIGHTS (Continued)

2017 - LOS ANGELES RAMS (16/1, 1/0)

- Finished the regular season with a team-leading, careerhigh 7 special teams tackles. Ranked 2nd on the Rams in special teams snaps (325, 65%)
- Returned a blocked punt of Eagles P Donnie Jones by WR Mike Thomas 16 yards for a TD vs. Phi. (12/10/17). Marked the first score of his NFL career
- Notched his first career INT off of Texans QB Tom Savage and returned it 19 yards in the 33-7 win vs. Hou. (11/12/17)

2016 - LOS ANGELES RAMS (5/2)

- Finished his rookie season with a career-high 19 tackles
- Posted a career-high 11 tackles (8 solo) as well as his first career sack vs. SF (12/24/16)

COLLEGE HIGHLIGHTS

- As a graduate transfer at Auburn in 2015, opened all 13 contests for the Tigers and compiled a career-high 71 tackles, 2 INTs and 11 PDs
- Earned three letters for the Michigan Wolverines prior to transfering to Auburn. During his time in Ann Arbor, appeared in 38 games with 30 starts, garnering All-Big Ten honorable mention recognition from the coaches in 2014 and All-Big Ten first team honors from the media in 2013
- Made immediate contributions as a freshman in 2011 and was named to the Big Ten All-Freshman Team by ESPN.com and BTN.com. Played in 12 games (6 starts) and finished with 44 tackles (30 solo), 1 FF and 6 PDs

TRANSACTIONS

2016 Drafted by PHI in 6th round (196th overall)

Signed 4-year contract

9/3/16 Waived by PHI

9/5/16 Signed by LAR to practice squad

11/18/16 Activated by LAR from PS to active roster

5/2/19 Waived by LAR

5/3/19 Claimed by PHI off waivers from LAR

S BLAKE COUNTESS 39



	2	018	GAMI	-BY	-GAM	IE ST	ATIS	STIC	S (L	AR)		
Date	Орј)	GP/S	Tot	Solo	Sk	Int	PD	FF	FR	Snaps	Pct
Sep 10	at Oak	W	1/0	0	0	0.0	0	0	0	0	0	0%
Sep 16	Ari	W	1/0	0	0	0.0	0	0	0	0	10	22%
Sep 23	LAC	W	1/0	0	0	0.0	0	0	0	0	0	0%
Sep 27	Min	W	1/0	0	0	0.0	0	0	0	0	0	0%
Oct 7	at Sea	W	1/0	0	0	0.0	0	0	0	0	0	0%
Oct 14	at Den	W	1/0	0	0	0.0	0	0	0	0	0	0%
Oct 21	at SF	W	1/0	1	1	0.0	0	1	0	0	11	19%
Oct 28	GB	W	1/0	0	0	0.0	0	0	0	0	0	0%
Nov 4	at NO	L	1/0	0	0	0.0	0	0	0	0	0	0%
Nov 11	Sea	W	1/0	0	0	0.0	0	0	0	0	0	0%
Nov 19	KC	W	1/0	0	0	0.0	0	0	0	0	0	0%
Dec 2	at Det	W	1/0	0	0	0.0	0	0	0	0	0	0%
Dec 9	at Chi	L	1/0	0	0	0.0	0	0	0	0	2	3%
Dec 16	Phi	L	1/0	0	0	0.0	0	0	0	0	0	0%
Dec 23	at Ari	W	1/0	1	0	0.0	0	0	0	0	14	26%
Dec 30	SF	W	1/1	2	1	0.0	1	1	0	0	21	34%
Totals			16/1	4	2	0.0	1	2	0	0	58	6%
				ا	PLAY	OFFS						
Jan 12	Dak	W	1/0	0	0	0.0	0	0	0	0	2	3%
Jan 20	at NO	W	1/0	0	0	0.0	0	0	0	0	4	6%
Feb 3	NE	L	1/0	0	0	0.0	0	0	0	0	1	1%
Totals		3/0	0	0	0.0	0	0	0	0	7	4%	

	2	016	GAMI	E-BY	-GAN	IE ST	ATIS	STIC	S (L	AR)		
Date	Opp)	GP/S	Tot	Solo	Sk	Int	PD	FF	FR	Snaps	Pct
Sep 12	at SF	L				RAN	4S PF	RACTI	CE S	QUAD)	
Sep 18	Sea	W				RAN	4S PF	RACTI	CE S	QUAD)	
Sep 25	at TB	W				RAI	4S PF	RACTI	CE S	QUAD)	
Oct 2	at Ari	W				RAN	4S PF	RACTI	CE S	QUAD)	
Oct 9	Buf	L			RAMS PRACTICE SQUAD							
Oct 16	at Det	L		RAMS PRACTICE SQUAD								
Oct 23	NYG	L		RAMS PRACTICE SQUAD								
Nov 6	Car	L				RAN	4S PF	RACTI	CE S	QUAD)	
Nov 13	at NYJ	W				RAN	4S PF	RACTI	CE S	QUAD)	
Nov 20	Mia	L	0/0				11	NACT	IVE			
Nov 27	at NO	L	1/0	0	0	0.0	0	0	0	0	3	4%
Dec 4	at NE	L	1/0	0	0	0.0	0	0	0	0	0	0%
Dec 11	Atl	L	0/0				11	NACT	IVE			
Dec 15	at Sea	L	1/0	0 0 0.0 0 0 0 0 3 5%								
Dec 24	SF	L	1/1	11	8	1.0	0	0	0	0	74	99%
Jan 1	Ari	L	1/1	8 3 0.0 0 0 0 0 61 87%								
Totals 5/2				19	11	1.0	0	0	0	0	141	13%

	2	D17	GAME	-BY	GAM	IE ST	ATIS	STIC	S (L	AR)		
Date	Opp	,	GP/S	Tot	Solo	Sk	Int	PD	FF	FR	Snaps	Pct
Sep 10	Ind	W	1/0	2	2	0.0	0	0	0	0	14	28%
Sep 17	Was	L	1/0	1	1	0.0	0	0	0	0	9	13%
Sep 21	at SF	W	1/0	0	0	0.0	0	0	0	0	0	0%
Oct 1	at Dal	W	1/0	0	0	0.0	0	0	0	0	2	3%
Oct 8	Sea	L	1/0	1	1	0.0	0	0	0	0	5	7%
Oct 15	at Jax	W	1/0	0	0	0.0	0	0	0	0	0	0%
Oct 22	Ari	W	1/0	2	2	0.0	0	0	0	0	18	36%
Nov 5	at NYG	W	1/0	3	1	0.0	0	0	0	0	12	18%
Nov 12	Hou	W	1/0	0	0	0.0	1	1	0	0	10	14%
Nov 19	at Min	L	1/0	3	2	0.0	0	0	0	0	15	19%
Nov 26	N0	W	1/0	1	1	0.0	0	0	0	0	36	63%
Dec 3	at Ari	W	1/0	0	0	0.0	0	0	0	0	0	0%
Dec 10	Phi	L	1/0	0	0	0.0	0	0	0	0	1	1%
Dec 17	at Sea	W	1/0	0	0	0.0	0	0	0	0	9	16%
Dec 24	at Ten	W	1/0	0	0	0.0	0	0	0	0	0	0%
Dec 31	SF	L	1/1	3	2	0.0	0	0	0	0	33	52%
Totals			16/1	16	12	0.0	1	1	0	0	164	15%
					PLAY	OFFS						
Jan 6	Atl	L	1/0	1	0	0.0	0	0	0	0	1	1%
Totals			1/0	1	0	0.0	0	0	0	0	1	1%





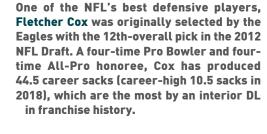
6-4 310 # 8th Year

DOB: Dec. 13, 1990 (Age 28)

Yazoo City, Mississippi



Yazoo City High School



ΑP	ΑP	ΑP	ΑP
2014	2015	2017	2018
PRO BOWL	PRO BOWL	PROBOWL	PROBOW



Mississippi State **D1-12 (12th overall)** by Philadelphia







FLETCHER COX

39.5





KEN CLARKE 32.5

32.0

MOST SACKS

EAGLES PLAYERS IN 2018

10.5	Fletcher Cox
9.0	Michael Bennett
6.5	Chris Long
4.0	Brandon Graham
3.0	Jordan Hicks

THREE-STEP DROP

Favorite meal: Mom's baked beans, mac and cheese, grilled chicken and pork chops

Best player he has ever faced: **Cowboys T Tyron Smith**

If he could play another sport, what position: First baseman, New York Yankees

First jersey owned: LaDanian Tomlinson, San Diego Chargers

Three favorite throwback jerseys: Michael Jordan, Chicago Bulls; Ronnie Lott, San Francisco 49ers; Ken Griffey Jr., Cincinnati Reds

CAREER HIGHLIGHTS

- Is a four-time **Pro Bowl** selection (2015-18), the most ever by an Eagles DT
- Earned first-team All-Pro honors from the Associated Press for the first time in his career after producing a career-high 10.5 sacks in 2018. Also voted second-team All-**Pro** in 2014, 2015 and 2017
- His 44.5 career sacks are the most by an interior defensive lineman in Eagles history. Ranks 6th overall in team history, behind **Reggie White** [124.0], **Trent Cole** [85.5], Clyde Simmons (76.0), Hugh Douglas (54.5) and Greg Brown (50.5)

SEASON HIGHLIGHTS

2018 - PHILADELPHIA EAGLES (16/16, 2/2)

Named to the Pro Bowl and voted firstteam All-Pro by the Associated Press after logging a career-high 10.5 sacks



						UAIILE	EN 318	TISTI	55								
				TACKLES	i		PASS DEFENSE			F	FUMBLES			SNAPS			
Team	GP/S	Total	Solo	Asst	TFL	Sacks	Int	Yds	Lg	TD	PD	QPH	FF	FR	Yds	No	Pct
Philadelphia	15/9	65	46	19	7	5.5	0	0		0	2	24	0	0	0	509	49%
Philadelphia	16/16	66	44	22	1	3.0	0	0		0	3	21	0	1	3	882	73%
Philadelphia	16/16	70	59	11	7	4.0	0	0		0	0	14	1	3	21	921	80%
Philadelphia	16/16	104	80	24	16.5	9.5	0	0		0	0	32	3	2	0	983	81%
Philadelphia	16/16	53	34	19	10	6.5	0	0		0	4	21	1	1	0	773	76%
Philadelphia	14/14	35	23	12	4	5.5	0	0		0	3	34	1	2	20	608	59%
Philadelphia	16/16	53	38	15	15	10.5	0	0		0	1	74	1	1	0	830	80%
	109/103	446	324	122	60.5	44.5	0	0		0	13	219	7	10	44		
							PLAYO	FFS									
Philadelphia	1/1	3	3	0	0	0.0	0	0		0	0	0	0	0	0	61	85%
Philadelphia	3/3	13	10	3	2	1.0	0	0		0	0	13	0	0	0	178	86%
Philadelphia	2/2	7	4	3	1	0.0	0	0		0	0	5	0	0	0	96	68%
	6/6	23	17	6	3	1.0	0	0		0	0	18	0	0	0		
	Philadelphia Philadelphia Philadelphia Philadelphia Philadelphia Philadelphia	Philadelphia 16/16 Philadelphia 16/16 Philadelphia 16/16 Philadelphia 16/16 Philadelphia 14/14 Philadelphia 16/16 109/103 Philadelphia 1/1 Philadelphia 3/3 Philadelphia 2/2	Philadelphia 16/16 66 Philadelphia 16/16 70 Philadelphia 16/16 104 Philadelphia 16/16 53 Philadelphia 14/14 35 Philadelphia 16/16 53 109/103 446 Philadelphia 1/1 3 Philadelphia 3/3 13 Philadelphia 2/2 7	Philadelphia 16/16 66 44 Philadelphia 16/16 70 59 Philadelphia 16/16 104 80 Philadelphia 16/16 53 34 Philadelphia 14/14 35 23 Philadelphia 16/16 53 38 109/103 446 324 Philadelphia 1/1 3 3 Philadelphia 3/3 13 10 Philadelphia 2/2 7 4	Philadelphia 16/16 66 44 22 Philadelphia 16/16 70 59 11 Philadelphia 16/16 104 80 24 Philadelphia 16/16 53 34 19 Philadelphia 14/14 35 23 12 Philadelphia 16/16 53 38 15 109/103 446 324 122 Philadelphia 1/1 3 3 0 Philadelphia 3/3 13 10 3 Philadelphia 2/2 7 4 3	Philadelphia 16/16 66 44 22 1 Philadelphia 16/16 70 59 11 7 Philadelphia 16/16 104 80 24 16.5 Philadelphia 16/16 53 34 19 10 Philadelphia 14/14 35 23 12 4 Philadelphia 16/16 53 38 15 15 109/103 446 324 122 60.5 Philadelphia 1/1 3 3 0 0 Philadelphia 3/3 13 10 3 2 Philadelphia 2/2 7 4 3 1 6/6 23 17 6 3	Philadelphia 16/16 66 44 22 1 3.0 Philadelphia 16/16 70 59 11 7 4.0 Philadelphia 16/16 104 80 24 16.5 9.5 Philadelphia 16/16 53 34 19 10 6.5 Philadelphia 14/14 35 23 12 4 5.5 Philadelphia 16/16 53 38 15 15 10.5 Philadelphia 16/16 3 38 15 15 10.5 Philadelphia 16/16 3 38 15 15 10.5 Philadelphia 1/1 3 3 0 0 0.0 Philadelphia 3/3 13 10 3 2 1.0 Philadelphia 2/2 7 4 3 1 0.0 Philadelphia 2/2 7 4 3 1 0.0	Philadelphia 16/16 66 44 22 1 3.0 0 Philadelphia 16/16 70 59 11 7 4.0 0 Philadelphia 16/16 104 80 24 16.5 9.5 0 Philadelphia 16/16 53 34 19 10 6.5 0 Philadelphia 14/14 35 23 12 4 5.5 0 Philadelphia 16/16 53 38 15 15 10.5 0 Philadelphia 16/16 53 38 15 0 0 0 0.0 0 Philadelphia 17/1 3 3 0 0 0 0.0 0 Philadelphia 3/3 13 10 3 2 1.0 0 Philadelphia 2/2 7 4 3 1 0.0 0	Philadelphia 16/16 66 44 22 1 3.0 0 0 Philadelphia 16/16 70 59 11 7 4.0 0 0 Philadelphia 16/16 104 80 24 16.5 9.5 0 0 Philadelphia 16/16 53 34 19 10 6.5 0 0 Philadelphia 14/14 35 23 12 4 5.5 0 0 Philadelphia 16/16 53 38 15 15 10.5 0 0 Philadelphia 16/16 53 38 15 15 10.5 0 0 Philadelphia 16/16 324 122 60.5 44.5 0 0 Philadelphia 1/1 3 3 0 0 0.0 0 0 Philadelphia 3/3 13 10 3 2 1.0 0 0 Philadelphia 2/2 7 4 3 1 0.0 0 0	Philadelphia 16/16 66 44 22 1 3.0 0 0 Philadelphia 16/16 70 59 11 7 4.0 0 0 Philadelphia 16/16 104 80 24 16.5 9.5 0 0 Philadelphia 16/16 53 34 19 10 6.5 0 0 Philadelphia 14/14 35 23 12 4 5.5 0 0 Philadelphia 16/16 53 38 15 15 10.5 0 0 Philadelphia 16/16 33 38 15 15 10.5 0 0 Philadelphia 16/16 33 38 15 15 10.5 0 0 Philadelphia 1/1 3 3 0 0 0 0.0 0 Philadelphia 1/1 3 3 0 0 0 0.0 0 0 Philadelphia 2/2 7 4 3 1 0.0 0 0	Philadelphia 16/16 66 44 22 1 3.0 0 0 0 Philadelphia 16/16 70 59 11 7 4.0 0 0 0 Philadelphia 16/16 104 80 24 16.5 9.5 0 0 0 Philadelphia 16/16 53 34 19 10 6.5 0 0 0 Philadelphia 14/14 35 23 12 4 5.5 0 0 0 Philadelphia 16/16 53 38 15 15 10.5 0 0 0 Philadelphia 16/16 53 38 15 15 10.5 0 0 0 Philadelphia 16/16 324 122 60.5 44.5 0 0 0 Philadelphia 1/1 3 3 0 0 0.0 0 0 0 Philadelphia 3/3 13 10 3 2 1.0 0 0 0 Philadelphia 2/2 7 4 3 1 0.0 0 0 0 Philadelphia 2/2 7 4 3 1 0.0 0 0 0	Philadelphia 16/16 66 44 22 1 3.0 0 0 0 3 Philadelphia 16/16 70 59 11 7 4.0 0 0 0 0 Philadelphia 16/16 104 80 24 16.5 9.5 0 0 0 0 Philadelphia 16/16 53 34 19 10 6.5 0 0 0 4 Philadelphia 14/14 35 23 12 4 5.5 0 0 0 3 Philadelphia 16/16 53 38 15 15 10.5 0 0 0 1 109/103 446 324 122 60.5 44.5 0 0 0 13 Philadelphia 1/1 3 3 0 0 0 0.0 0 0 0 0 Philadelphia 3/3 13 10 3 2 1.0 0 0 0 0 Philadelphia 2/2 7 4 3 1 0.0 0 0 0 0	Philadelphia 16/16 66 44 22 1 3.0 0 0 0 3 21 Philadelphia 16/16 70 59 11 7 4.0 0 0 0 0 14 Philadelphia 16/16 104 80 24 16.5 9.5 0 0 0 0 32 Philadelphia 16/16 53 34 19 10 6.5 0 0 0 4 21 Philadelphia 14/14 35 23 12 4 5.5 0 0 0 3 34 Philadelphia 16/16 53 38 15 15 10.5 0 0 0 1 74 109/103 446 324 122 60.5 44.5 0 0 0 13 219 Philadelphia 1/1 3 3 0 0 0 0.0 0 0 0 0 0 Philadelphia 3/3 13 10 3 2 1.0 0 0 0 0 13 Philadelphia 2/2 7 4 3 1 0.0 0 0 0 0 5 6/6 23 17 6 3 1.0 0 0 0 0 18	Philadelphia 16/16 66 44 22 1 3.0 0 0 0 3 21 0 Philadelphia 16/16 70 59 11 7 4.0 0 0 0 0 14 1 Philadelphia 16/16 104 80 24 16.5 9.5 0 0 0 0 32 3 Philadelphia 16/16 53 34 19 10 6.5 0 0 0 4 21 1 Philadelphia 14/14 35 23 12 4 5.5 0 0 0 3 34 1 Philadelphia 16/16 53 38 15 15 10.5 0 0 0 1 74 1 Philadelphia 16/16 53 38 15 15 10.5 0 0 0 13 219 7 Philadelphia 17/1 3 3 0 0 0 0.0 0 0 0 13 219 7 Philadelphia 3/3 13 10 3 2 1.0 0 0 0 0 13 0 Philadelphia 2/2 7 4 3 1 0.0 0 0 0 0 5 0	Philadelphia 16/16 66 44 22 1 3.0 0 0 0 3 21 0 1 Philadelphia 16/16 70 59 11 7 4.0 0 0 0 0 14 1 3 Philadelphia 16/16 104 80 24 16.5 9.5 0 0 0 0 32 3 2 Philadelphia 16/16 53 34 19 10 6.5 0 0 0 4 21 1 1 Philadelphia 14/14 35 23 12 4 5.5 0 0 0 3 34 1 2 Philadelphia 16/16 53 38 15 15 10.5 0 0 0 1 74 1 1 Philadelphia 16/16 53 38 15 15 10.5 0 0 0 13 219 7 10 Philadelphia 16/16 33 3 0 0 0 0.0 0 0 13 219 7 10 Philadelphia 1/1 3 3 0 0 0 0.0 0 0 0 0 13 0 0 Philadelphia 3/3 13 10 3 2 1.0 0 0 0 0 13 0 0 Philadelphia 2/2 7 4 3 1 0.0 0 0 0 0 5 0 0	Philadelphia 16/16 66 44 22 1 3.0 0 0 0 3 21 0 1 3 Philadelphia 16/16 70 59 11 7 4.0 0 0 0 0 14 1 3 21 Philadelphia 16/16 104 80 24 16.5 9.5 0 0 0 0 32 3 2 0 Philadelphia 16/16 53 34 19 10 6.5 0 0 0 4 21 1 1 0 Philadelphia 14/14 35 23 12 4 5.5 0 0 0 3 34 1 2 20 Philadelphia 16/16 53 38 15 15 10.5 0 0 0 1 74 1 1 0 Philadelphia 16/16 53 38 15 15 10.5 0 0 0 13 219 7 10 44 Philadelphia 1/1 3 3 0 0 0 0.0 0 0 13 219 7 10 44 Philadelphia 1/1 3 3 3 0 0 0 0.0 0 0 0 13 20 0 0 0 Philadelphia 3/3 13 10 3 2 1.0 0 0 0 0 13 0 0 0 0 Philadelphia 2/2 7 4 3 1 0.0 0 0 0 0 18 0 0 0	Philadelphia 16/16 66 44 22 1 3.0 0 0 0 3 21 0 1 3 882 Philadelphia 16/16 70 59 11 7 4.0 0 0 0 0 0 14 1 3 21 921 Philadelphia 16/16 104 80 24 16.5 9.5 0 0 0 0 32 3 2 0 983 Philadelphia 16/16 53 34 19 10 6.5 0 0 0 4 21 1 1 0 0 773 Philadelphia 14/14 35 23 12 4 5.5 0 0 0 3 34 1 2 20 608 Philadelphia 16/16 53 38 15 15 10.5 0 0 0 1 74 1 1 0 830 Philadelphia 16/16 33 3 0 0 0 0.0 0 0 13 219 7 10 44 Philadelphia 1/1 3 3 0 0 0 0.0 0 0 0 13 219 7 10 44 Philadelphia 3/3 13 10 3 2 1.0 0 0 0 0 13 0 0 0 0 0 0 178 Philadelphia 2/2 7 4 3 1 0.0 0 0 0 0 5 0 0 0 96 6/6 23 17 6 3 1.0 0 0 0 0 18 0 0 0 0 0

Fumble Recovery TDs: 2 - 9/10/17 at Washington (20 yards); 9/7/14 at Jacksonville (17 yards)

CAREER HIGHS									
Tackles	13	12/7/14 vs. Sea.							
Sacks	3.0	2x, last: 12/30/18 at Was.							
INTs									
PDs	2	10/12/17 at Car.							
FFs	2	10/11/15 vs. NO							
FRs	1	10x, last: 12/23/18 vs. Hou.							



THE MECHANIC

One of Cox's passions off the field is fixing up old cars. In fact, he believes he'd most likely work as a mechanic if he wasn't playing football. "I didn't have much of a choice. It runs in the family," said Cox, who now has his own drag racing team using a 1991 Ford Mustang drag radial, which is driven by Shawn Ayers. The team competes in professional events around the country.



@fcoxx_91



@fcoxx_91

SEASON HIGHLIGHTS (Continued)

- Earned NFC Defensive Player of the Week honors after leading the Eagles defense with a career-high-tying 3.0 sacks along with 4 solo tackles (4 TFL), 1 FF and 6 QB pressures and hits in the 24-0 win at Was. [12/30/18]
- Recovered a key fourth-quarter fumble following a stripsack of Texans QB Deshaun Watson by Chris Long in the 32-30 win vs. Hou. (12/23/18). His 10 career FRs are tied for the 4th-most in Eagles all-time history, behind Mike Jarmoluk (12, 1949-55), Reggie White (11, 1985-92) and Vic Sears (11, 1941-53).
- Totaled 7 QB pressures and hurries, including 1.5 sacks, and added 3 tackles (1 TFL) at Dal. (12/9/18)
- Sacked Buccaneers QB Ryan Fitzpatrick in the first quarter at TB (9/16/18). Also totaled a season-high 7 tackles (5 solo), 2 TFL and a team-high 7 QB pressures and hits
- Recorded 1.5 sacks and 1 TFL along with a team-leading 7 QB pressures and hits vs. Atl. (9/6/18)

2017 - PHILADELPHIA EAGLES (14/14, 3/3)

- Was named to his third consecutive Pro Bowl and earned second-team All-Pro honors from the Associated Press
- Posted a team-high-tying 13 QB pressures and hits along with 1.0 sack and a team-leading 2 TFL during the Eagles' Super Bowl LII-winning postseason run
- Totaled a team-high 8 QB pressures and hits in Super **Bowl LII** at NE (2/4/18)
- Recorded a season-high 7 tackles, including 2 TFL, and notched a sack of Falcons QB Matt Ryan in the team's Divisional Playoff win vs. Atl. (1/13/18)
- Recovered a forced fumble by Vinny Curry in the third quarter to set up a game-tying 35-yard FG by Jake Elliott in the 19-10 victory vs. Oak. (12/25/17)



	2	018	GAMI	E-BY	-GAN	IE ST	ATIS	STIC	S (F	HI)		
Date	Opp	,	GP/S	Tot	Solo	Sk	Int	PD	FF	FR	Snaps	Pct
Sep 6	Atl	W	1/1	2	2	1.5	0	0	0	0	65	93%
Sep 16	at TB	L	1/1	5	4	1.0	0	0	0	0	46	79%
Sep 23	Ind	W	1/1	5	3	0.5	0	0	0	0	52	88%
Sep 30	at Ten	L	1/1	2	2	0.0	0	0	0	0	60	85%
Oct 7	Min	L	1/1	3	1	0.0	0	0	0	0	53	85%
Oct 11	at NYG	W	1/1	6	3	1.0	0	0	0	0	45	69%
Oct 21	Car	L	1/1	2	2	0.0	0	0	0	0	45	76%
Oct 28	at Jax	W	1/1	2	2	0.0	0	1	0	0	53	83%
Nov 11	Dal	L	1/1	6	4	0.0	0	0	0	0	56	81%
Nov 18	at NO	L	1/1	2	2	0.0	0	0	0	0	49	70%
Nov 25	NYG	W	1/1	3	2	0.0	0	0	0	0	49	79%
Dec 3	Was	W	1/1	3	3	1.0	0	0	0	0	40	89%
Dec 9	at Dal	L	1/1	3	1	1.5	0	0	0	0	79	80%
Dec 16	at LAR	W	1/1	3	2	1.0	0	0	0	0	57	75%
Dec 23	Hou	W	1/1	2	1	0.0	0	0	0	1	49	75%
Dec 30	at Was	W	1/1	4	4	3.0	0	0	1	0	32	71%
Totals			16/16	53	38	10.5	0	1	1	1	830	80%
PLAYOFFS												
Jan 6	at Chi	W	1/1	4	2	0.0	0	0	0	0	54	84%
Jan 13	at NO	L	1/1	3	2	0.0	0	0	0	0	42	55%
Totals			2/2	7	4	0.0	0	0	0	0	96	68%

SEASON HIGHLIGHTS	(Continued)
--------------------------	-------------

- Made an impact play to preserve a 31-29 lead late in the third quarter at NYG (12/17/17) when he sacked Giants QB Eli Manning on a 2-point conversion attempt
- Provided a boost to the Eagles defense at Car. (10/12/17) after missing 2 games due to a calf injury. With Carolina leading, 10-3, in the second quarter, bulled Panthers G **Trai Turner** into QB **Cam Newton** to force an errant pass that was intercepted by **Rasul Douglas** inside the CAR 20. The turnover led to an Eagles TD that tied the game, 10-10. Philadelphia never trailed again following the score. Also recorded a half-sack of Newton at the end of the first half to push Carolina out of FG range
- Sealed the victory for Philadelphia in the season opener at Was. (9/10/17) when he grabbed a fourth-quarter fumble and returned it 20 yards for his second career TD. Also stripsacked Redskins QB Kirk Cousins in the first quarter

2016 - PHILADELPHIA EAGLES (16/16)

- Voted to the Pro Bowl for the second time in his career after tying for the 5th-most sacks (6.5) by an NFL DT, trailing only Geno Atkins (9.0), Aaron Donald (8.0), Gerald McCoy (7.0) and Leonard Williams (7.0)
- Posted 1.5 sacks of Redskins Cousins vs. Was. (12/11/16), marking his fifth-career multi-sack game
- Named NFC Defensive Player of the Month for September 2016 after totaling 3.0 sacks and 1 FF in three contests

	2	017	GAMI	-BY	GAN	IE ST	ATIS	STIC	S (F	HI)		
Date	Opp)	GP/S	Tot	Solo	Sk	Int	PD	FF	FR	Snaps	Pct
Sep 10	at Was	W	1/1	1	1	1.0	0	0	1	1	43	68%
Sep 17	at KC	L	1/1	3	2	1.0	0	0	0	0	44	83%
Sep 24	NYG	W	1/1	1	1	0.0	0	0	0	0	17	25%
Oct 1	at LAC	W	0/0				INAC	TIVE	(CALI	F)		
Oct 8	Ari	W	0/0				INAC	TIVE	(CALI	F)		
Oct 12	at Car	W	1/1	2	0	0.5	0	2	0	0	65	79%
Oct 23	Was	W	1/1	1	1	1.0	0	0	0	0	51	80%
Oct 29	SF	W	1/1	4	1	1.0	0	1	0	0	45	68%
Nov 5	Den	W	1/1	2	2	0.0	0	0	0	0	39	61%
Nov 19	at Dal	W	1/1	3	3	0.0	0	0	0	0	46	73%
Nov 26	Chi	W	1/1	3	3	1.0	0	0	0	0	35	64%
Dec 3	at Sea	L	1/1	4	2	0.0	0	0	0	0	51	82%
Dec 10	at LAR	W	1/1	5	3	0.0	0	0	0	0	37	77%
Dec 17	at NYG	W	1/1	2	1	0.0	0	0	0	0	70	80%
Dec 25	Oak	W	1/1	4	3	0.0	0	0	0	1	62	90%
Dec 31	Dal	L	1/1	0	0	0.0	0	0	0	0	3	4%
Totals			14/14	35	23	5.5	0	3	1	2	608	59%
PLAYOFFS												
Jan 13	Atl	W	1/1	7	6	1.0	0	0	0	0	57	90%
Jan 21	Min	W	1/1	4	3	0.0	0	0	0	0	53	79%
Feb 4	at NE	W	1/1	2	1	0.0	0	0	0	0	68	90%
Totals			3/3	13	10	1.0	0	0	0	0	178	86%



SMALL-TOWN ROOTS

Cox grew up in the small town of Yazoo, MS, which has a population of less than 30,000 people.

Cox's graduating class was just 100 students.

HIGH SCHOOL STANDOUT

Cox attended Yazoo City HS (Yazoo, MS), where he recorded 104 tackles, 10 sacks, 1 INT and 1 FR as a senior. Cox notched 103 tackles, 11 sacks and 2 INTs (one of which he returned for a TD) during his junior season. He also played basketball and participated in track in the second leg of the 4×100 meter team.



	2016 GAME-BY-GAME STATISTICS (PHI)												
Date	Opp	,	GP/S	Tot	Solo	Sk	Int	PD	FF	FR	Snaps	Pct	
Sep 11	Cle	W	1/1	4	4	1.0	0	0	0	0	38	73%	
Sep 19	at Chi	W	1/1	2	2	0.0	0	0	0	0	42	81%	
Sep 25	Pit	W	1/1	8	6	2.0	0	0	1	0	41	68%	
Oct 9	at Det	L	1/1	2	2	1.0	0	0	0	0	53	87%	
Oct 16	at Was	L	1/1	0	0	0.0	0	0	0	0	55	74%	
Oct 23	Min	W	1/1	5	2	0.0	0	0	0	0	54	71%	
Oct 30	at Dal	L	1/1	5	3	0.0	0	0	0	0	64	82%	
Nov 6	at NYG	L	1/1	5	3	0.0	0	1	0	0	50	78%	
Nov 13	Atl	W	1/1	1	0	0.0	0	0	0	0	41	82%	
Nov 20	at Sea	L	1/1	4	2	0.0	0	1	0	0	45	67%	
Nov 28	GB	L	1/1	2	0	0.0	0	0	0	0	57	80%	
Dec 4	at Cin	L	1/1	3	2	0.0	0	1	0	0	47	73%	
Dec 11	Was	L	1/1	4	3	1.5	0	0	0	0	34	71%	
Dec 18	at Bal	L	1/1	2	1	1.0	0	0	0	1	46	79%	
Dec 22	NYG	W	1/1	3	1	0.0	0	1	0	0	66	74%	
Jan 1	Dal	W	1/1	3	3	0.0	0	0	0	0	40	71%	
Totals			16/16	53	34	6.5	0	4	1	1	773	76%	



BIGGEST INFLUENCES

Cox claims the biggest influence on his life and career is his late older brother, Shaddrick, who passed away during the 2015 offseason. Said Cox, "He was my father figure. I always looked up to him, especially for decision making. He always taught me about doing the right things and being successful in life. I try to emulate him every day. He taught me my love for cars."

Cox also credits his high school guidance counselor, Christie Cater, and his late high school position coach, Kyle Wallace, for his success. "Coach Wallace picked me up every day for summer workouts. He pushed me to my limits."

BIRDSEED

Cox is the son of Melissa Cox, who works at a Nissan dealership. He has two sisters, Fantasia and Nakeia, and an older brother, Shaddrick, who passed away during the 2015 offseason. Cox owns two pitbulls named Debow and Nina.

2015 GAME-BY-GAME STATISTICS (PHI)												
Date	Opp	,	GP/S	Tot	Solo	Sk	Int	PD	FF	FR	Snaps	Pct
Sep 14	at Atl	L	1/1	4	3	1.0	0	0	0	0	69	90%
Sep 20	Dal	L	1/1	7	5	0.0	0	0	0	1	68	80%
Sep 27	at NYJ	W	1/1	5	2	0.0	0	0	0	0	62	78%
Oct 4	at Was	L	1/1	7	4	0.0	0	0	0	0	73	87%
Oct 11	N0	W	1/1	9	9	3.0	0	0	2	1	46	67%
Oct 19	NYG	W	1/1	6	4	1.0	0	0	1	0	56	82%
Oct 25	at Car	L	1/1	4	3	0.0	0	0	0	0	52	85%
Nov 8	at Dal	W	1/1	5	3	0.0	0	0	0	0	65	83%
Nov 15	Mia	L	1/1	7	4	0.5	0	0	0	0	59	88%
Nov 22	ТВ	L	1/1	8	5	0.0	0	0	0	0	59	76%
Nov 26	at Det	L	1/1	8	8	0.0	0	0	0	0	52	72%
Dec 6	at NE	W	1/1	2	2	0.0	0	0	0	0	66	74%
Dec 13	Buf	W	1/1	8	8	1.0	0	0	0	0	60	81%
Dec 20	Ari	L	1/1	7	6	1.0	0	0	0	0	59	78%
Dec 26	Was	L	1/1	9	8	2.0	0	0	0	0	64	85%
Jan 3	at NYG	W	1/1	8	6	0.0	0	0	0	0	73	87%
Totals			16/16	104	80	9.5	0	0	3	2	983	81%

SEASON HIGHLIGHTS (Continued)

- Sacked Steelers QB Ben Roethlisberger twice and forced him to fumble once (recovered by Brandon Graham) as part of an 8-tackle effort vs. Pit. (9/25/16)
- With a sack of Browns QB Robert Griffin III vs. Cle. (9/11/16), became the ninth player since 1982 to record a sack on opening day in at least four of his first five NFL seasons

2015 - PHILADELPHIA EAGLES (16/16)

- Produced career highs with 104 tackles (80 solo), 9.5 sacks and 3 FFs en route to his first-career **Pro Bowl** selection. His 9.5 sacks were the most by an Eagles interior defensive lineman since **Corey Simon** (9.5) in 2000. Also named **second-team All-Pro** by the *Associated Press* for a second straight season
- Posted 2.0 sacks among 9 tackles vs. Was. (12/26/15)
- Earned his first-career **NFC Defensive Player of the Week** honors vs. NO (10/11/15) as he became the first Eagle ever and first NFL player since 2007 to record 3.0 sacks, 2 FFs and 1 FR in a single game. His 3.0 sacks were a career high and his 2 FFs resulted in 9 points

2014- PHILADELPHIA EAGLES (16/16)

- Earned second-team **All-Pro** honors from the *Associated Press* and all-NFC honors from the PFWA
- Totaled a career-high 13 tackles (11 solo) vs. Sea. (12/7/14)
- Scored the first TD of his career on a 17-yard fumble return, sealing a victory vs. Jax. (9/7/14)

2013 - PHILADELPHIA EAGLES (16/16, 1/1)

 Finished the 2013 season with 66 tackles (44 solo) and led the team with 21 hurries



	2014 GAME-BY-GAME STATISTICS (PHI)											
Date	Opp)	GP/S	Tot	Solo	Sk	Int	PD	FF	FR	Snaps	Pct
Sep 7	Jax	W	1/1	5	5	0.0	0	0	0	1	52	71%
Sep 15	at Ind	W	1/1	4	4	0.0	0	0	1	0	61	85%
Sep 21	Was	W	1/1	4	3	0.0	0	0	0	0	65	83%
Sep 28	at SF	L	1/1	6	6	0.0	0	0	0	0	64	77%
Oct 5	StL	W	1/1	2	2	0.0	0	0	0	1	58	78%
Oct 12	NYG	W	1/1	6	5	0.0	0	0	0	0	41	64%
Oct 26	at Ari	L	1/1	1	1	0.0	0	0	0	0	62	89%
Nov 2	at Hou	W	1/1	2	1	0.0	0	0	0	0	50	83%
Nov 10	Car	W	1/1	6	3	1.0	0	0	0	0	52	63%
Nov 16	at GB	L	1/1	4	4	0.0	0	0	0	0	55	81%
Nov 23	Ten	W	1/1	1	1	1.0	0	0	0	0	42	62%
Nov 27	at Dal	W	1/1	3	3	1.0	0	0	0	0	45	74%
Dec 7	Sea	L	1/1	13	11	0.0	0	0	0	0	73	85%
Dec 14	Dal	L	1/1	4	2	0.0	0	0	0	1	77	94%
Dec 20	at Was	L	1/1	4	3	1.0	0	0	0	0	53	93%
Dec 28	at NYG	W	1/1	5	5	0.0	0	0	0	0	71	89%
Totals			16/16	70	59	4.0	0	0	1	3	921	80%

SEASON HIGHLIGHTS	(Continued)
--------------------------	-------------

2012 - PHILADELPHIA EAGLES (15/9)

- Named to PFWA's All-Rookie team after tying for the team lead with 5.5 sacks. Also tied for the 3rd-most sacks ever by an Eagles rookie, trailing only Corey Simon (9.5 in 2000) and Derrick Burgess (6.0 in 2001)
- Tallied 4.5 sacks in his last seven games, including 1.5 sacks of Bengals QB **Andy Dalton** vs. Cin. (12/13/12). Marked his first-career multi-sack performance
- Made the first start of his career vs. Atl. (10/28/12) and led the defensive line with 11 tackles (6 solo)
- Recorded a sack in his first NFL game when he took down Browns QB Brandon Weeden at Cle. (9/19/12)

COLLEGE HIGHLIGHTS

- Finished with 114 tackles (53 solo), 24.5 TFL and 8.5 sacks in 36 games (27 starts) during his three-year career at Mississippi State. Also blocked 5 FG attempts
- Earned first-team All-SEC honors following his junior campaign in 2011. Set career-highs with 56 tackles (26 solo), 14.5 TFL and 5.0 sacks
- Played in all 12 games (four starts) during his true freshman season in 2009, earning Freshman All-SEC honors while racking up 29 tackles (17 solo) and 3.5 TFL

TRANSACTIONS

2012 Drafted by PHI in 1st round (12th overall)

Signed 4-year contract

6/16/16 Signed 6-year contract extension with PHI

through 2022

	2	013	GAMI	E-BY	-GAN	IE ST	ATIS	STIC	S (F	HI)		
Date	Орј	p	GP/S	Tot	Solo	Sk	Int	PD	FF	FR	Snaps	Pct
Sep 9	at Was	W	1/1	5	3	1.0	0	0	0	0	54	72%
Sep 15	SD	L	1/1	5	2	0.0	0	0	0	0	64	77%
Sep 19	KC	L	1/1	5	4	1.0	0	0	0	0	61	74%
Sep 29	at Den	L	1/1	3	1	0.0	0	0	0	0	46	63%
Oct 6	at NYG	W	1/1	3	2	0.0	0	0	0	0	52	71%
Oct 13	at TB	W	1/1	3	2	0.0	0	1	0	0	53	74%
Oct 20	Dal	L	1/1	3	1	0.0	0	0	0	0	59	77%
Oct 27	NYG	L	1/1	6	5	1.0	0	0	0	0	63	85%
Nov 3	at Oak	W	1/1	3	2	0.0	0	0	0	0	55	58%
Nov 10	at GB	W	1/1	7	5	0.0	0	0	0	0	62	78%
Nov 17	Was	W	1/1	6	5	0.0	0	1	0	1	61	74%
Dec 1	Ari	W	1/1	3	1	0.0	0	0	0	0	57	80%
Dec 8	Det	W	1/1	4	2	0.0	0	1	0	0	44	76%
Dec 15	at Min	L	1/1	8	7	0.0	0	0	0	0	63	84%
Dec 22	Chi	W	1/1	1	1	0.0	0	0	0	0	37	57%
Dec 29	at Dal	W	1/1	1	1	0.0	0	0	0	0	51	77%
Totals			16/16	66	44	3.0	0	3	0	1	882	73%
				١	PLAY	OFFS	3					
Jan 4	N0	L	1/1	3	3	0.0	0	0	0	0	61	85%
Totals			1/1	3	3	0.0	0	0	0	0	61	85%



MULTI-SACK GAMES (8)										
Date	Date Opponent									
12/30/18	at Washington Redskins (W, 24-0)	3.0								
10/11/15	vs. New Orleans Saints (W, 39-17)	3.0								
9/25/16	vs. Pittsburgh Steelers (W, 34-3)	2.0								
12/26/15	vs. Washington Redskins (L, 24-38)	2.0								
12/9/18	at Dallas Cowboys (L, 23-29) (OT)	1.5								
9/6/18	vs. Atlanta Falcons (W, 18-12)	1.5								
12/11/16	vs. Washington Redskins (L, 22-27)	1.5								
12/13/12	vs. Cincinnati Bengals (L, 13-34)	1.5								



	2	012	GAMI	E-BY	GAN	IE ST	ATIS	STIC	S (F	HI)		
Date	Opp)	GP/S	Tot	Solo	Sk	Int	PD	FF	FR	Snaps	Pct
Sep 9	at Cle	W	1/0	5	4	1.0	0	0	0	0	28	46%
Sep 16	Bal	W	1/0	6	5	0.0	0	1	0	0	50	72%
Sep 23	at Ari	L	1/0	3	0	0.0	0	0	0	0	31	50%
Sep 30	NYG	W	1/0	4	3	0.0	0	0	0	0	43	63%
Oct 7	at Pit	L	1/0	4	3	0.0	0	0	0	0	45	62%
Oct 14	Det	L	1/0	1	0	0.0	0	0	0	0	31	40%
Oct 28	Atl	L	1/1	11	6	0.0	0	1	0	0	44	59%
Nov 5	at NO	L	1/1	4	3	0.0	0	0	0	0	25	45%
Nov 11	Dal	L	1/1	2	1	1.0	0	0	0	0	33	61%
Nov 18	at Was	L	1/1	10	8	1.0	0	0	0	0	30	57%
Nov 26	Car	L	1/1	1	1	0.0	0	0	0	0	5	7%
Dec 2	at Dal	L	1/1	0	0	0.0	0	0	0	0	20	31%
Dec 9	at TB	W	1/1	5	5	1.0	0	0	0	0	50	69%
Dec 13	Cin	L	1/1	6	5	1.5	0	0	0	0	49	63%
Dec 23	Was	L	1/1	3	2	0.0	0	0	0	0	25	47%
Dec 30	at NYG	L	0/0			INA	CTIVE	(00)	NCUS	SION)	
Totals			15/9	65	46	5.5	0	2	0	0	509	49%





6-3 279 ® 8th Year

DOB: June 30, 1988 (Age 31)

Neptune, New Jersey

Neptune High School



Marshall

D2b-12 (59th overall) by Philadelphia Acquired: FA-19

THREE-STEP DROP

First jobs: Stocking milk in a grocery store at 16 and washing dishes at a nursing home at 17

Hobbies: Fashion, bowling, watching movies

If he could play another sport, what team/ position: Point guard, N.Y. Knicks

Collects: Jordans (over 600 pairs)

Favorite Halloween costume:
The Ultimate Warrior

Favorite meal: Crab

Favorite movie: Friday

Favorite TV show: Martin

Three favorite throwback jerseys:
Jerome Brown, Philadelphia Eagles;
Allen Iverson, Philadelphia 76ers;
Michael Jordan, Chicago Bulls

Favorite quote: "To be the man, you gotta beat the man!" - Ric Flair 2017

Originally selected by the Eagles in the 2nd round (59th overall) of the 2012 NFL Draft, Vinny Curry returned to Philadelphia during the 2019 offseason following a one-year stint with Tampa Bay. In 2017, Curry started all 16 regular-season games and led the Eagles defense with 41 QB pressures and hits while ranking 2nd on the team with a career-high 13 TFLs, behind Brandon Graham (16).

QB PRESSURES & HITS

EAGLES PLAYERS IN 2017

Vinny Curry	41
Chris Long	38
Fletcher Cox	36
Derek Barnett	32
Brandon Graham	26

MOST TACKLES FOR LOSS

EAGLES PLAYERS IN 2017

Brandon Graham	16
Vinny Curry	13
Malcolm Jenkins	11
Derek Barnett	9
Tim Jernigan	9

SEASON HIGHLIGHTS

2018 - TAMPA BAY BUCCANEERS (12/7)

 Posted 21 tackles (15 solo), 5 TFLs and 2.5 sacks in his only season with the Buccaneers

2017 - PHILADELPHIA EAGLES (16/16, 3/3)

- Finished the regular season with the most QB pressures and hits (41) on the Eagles defense. Also ranked 2nd on the team with a career-high 13 TFLs, behind Brandon Graham (16)
- Recorded 10 tackles (6 solo) and 9 QB pressures and hits during the Eagles'
 Super Bowl LII-winning playoff run

2016 - PHILADELPHIA EAGLES (16/0)

 Ranked 4th on the Eagles defense in TFLs (6). Also produced 27 tackles (19 solo), 2.5 sacks and 10 hurries



							CARE	ER STA	TISTI	CS								
				TACKLES				PASS DEFENSE					FUMBLES			DEF SNAPS		
Year	Team	GP/S	Total	Solo	Asst	TFL	Sacks	Int	Yds	Lg	TD	PD	QPH	FF	FR	Yds	No	Pct
2012	Philadelphia	6/0	9	7	2	1	0.0	0	0		0	0	3	0	0	0	88	8%
2013	Philadelphia	14/0	21	17	4	1	4.0	0	0		0	5	29	0	0	0	317	26%
2014	Philadelphia	16/0	16	12	4	2	9.0	0	0		0	0	32	4	1	0	371	32%
2015	Philadelphia	16/0	26	16	10	4.5	3.5	0	0		0	0	40	0	0	0	427	35%
2016	Philadelphia	16/0	27	19	8	6	2.5	0	0		0	0	22	0	0	0	435	43%
2017	Philadelphia	16/16	48	32	16	13	3.0	0	0		0	1	41	1	0	0	578	56%
2018	Tampa Bay	12/7	21	15	6	5	2.5	0	0		0	0	12	0	0	0	445	43%
Totals	3	96/23	168	118	50	32.5	24.5	0	0		0	6	179	5	1	0		
								PLAYO	FFS									
2013	Philadelphia	1/0	3	1	2	0	0	0	0		0	0	0	0	0	0	14	19%
2017	Philadelphia	3/3	10	6	4	0	0	0	0		0	0	9	0	0	0	127	62%
Totals	·	4/3	13	7	6	0	0	0	0		0	0	9	0	0	0		

CAREER HIGHS											
Tackles	6	2x, last: 11/28/16 vs. GB									
Sacks	2.0	2x, last: 11/26/15 at Det.									
INTs											
PDs	2	12/1/13 vs. Ari.									
FFs	1	5x, last: 12/25/17 vs. 0ak.									
FRs	1	11/10/14 vs. Car.									



SEASON HIGHLIGHTS (Continued)

2015 - PHILADELPHIA EAGLES (16/0)

■ Logged 26 tackles (16 solo), 4.5 TFLs and 3.5 sacks, while ranking 2nd on the team with 21 hurries

2014 - PHILADELPHIA EAGLES (16/0)

- Registered a career-high 9.0 sacks, which ranked 2nd on the Eagles defense, trailing only **Connor Barwin** (14.5). His career-high 4 FFs tied for the 2nd-most in the NFL, behind **Ryan Kerrigan** (5) and **Robert Quinn** (5)
- Only six NFL players posted 9.0+ sacks and 4+ FFs during the 2014 season: Curry (9.0-4), Justin Houston (22.0-4), J.J. Watt (20.5-4), Ryan Kerrigan (13.5-5), Paul Kruger (11.0-4) and Robert Quinn (10.5-5)

2013 - PHILADELPHIA EAGLES (14/0, 1/0)

■ Finished tied for the 3rd-most sacks (4.0) on the team, behind **Trent Cole** (8.0) and **Connor Barwin** (5.0)

COLLEGE HIGHLIGHTS

- Totaled 26.0 sacks, 49 TFLs and 10 FFs during his career
- Named Conference USA Defensive Player of the Year in 2011 after posting 11.0 sacks, 22 TFLs and 7 FFs as as a senior
- Earned first-team All-Conference USA honors as a junior in 2010, leading all defensive linemen in the nation in tackles (94) and ranking 5th in sacks (12.0). Also earned honorable mention all-conference accolades in 2009

TRANSACTIONS

2012	Drafted by PHI in 2nd round (59th overall)
	Signed 4-year contract
2/3/16	Signed by PHI to 5-year contract
3/16/18	Released by PHI
3/17/18	Signed by TB to 3-year contract
2/12/19	Released by TB

3/21/19 Signed by PHI to 1-year contract



	2	018	GAM	E-BY	-GAN	ME ST	TATI	STIC	es (1	[B)		
Date	Opp)	GP/S	Tot	Solo	Sk	Int	PD	FF	FR	Snaps	Pct
Sep 9	at NO	W	1/1	1	1	1.0	0	0	0	0	48	75%
Sep 16	Phi	W	1/1	0	0	0.0	0	0	0	0	50	63%
Sep 24	Pit	L	1/1	3	1	0.5	0	0	0	0	55	83%
Sep 30	at Chi	L	1/1	3	2	0.0	0	0	0	0	44	72%
Oct 14	at Atl	L	1/1	3	3	0.0	0	0	0	0	47	70%
Oct 21	Cle	W	0/0	INACTIVE (ANKLE)								
Oct 28	at Cin	L	0/0			I	NAC1	TIVE (ANKL	.E)		
Nov 4	at Car	L	1/1	1	0	0.0	0	0	0	0	41	66%
Nov 11	Was	L	0/0			I	NAC1	IVE (ANKL	E)		
Nov 18	at NYG	L	0/0			I	NAC1	TIVE (ANKL	.E)		
Nov 25	SF	W	1/0	4	3	0.0	0	0	0	0	27	42%
Dec 2	Car	W	1/0	1	1	1.0	0	0	0	0	25	36%
Dec 9	N0	L	1/0	2	2	0.0	0	0	0	0	17	27%
Dec 16	at Bal	L	1/0	1	0	0.0	0	0	0	0	20	26%
Dec 23	at Dal	L	1/0	0	0	0.0	0	0	0	0	18	35%
Dec 30	Atl	L	1/1	2	2	0.0	0	0	0	0	53	69%
Totals	12/7	21	15	2.5	0	0	0	0	445	43%		



THE NATURE BOY

When Curry isn't on the field, he can be found watching his favorite pastime - professional wrestling. In fact, two items on his bucket list include becoming a WWE wrestler and competing at WrestleMania.

ALWAYS AN EAGLE

Curry grew up a huge Eagles fan. "It all started with Ricky Watters. I originally wanted to play running back and he was my favorite player. After that, I just loved rooting for them. I have pictures and jerseys all over my house. It was such a special moment for me to get drafted by the team I've rooted for all my life."

BIRDSEED

Curry is the son of Vincent Curry and Linda Jackson. His mother passed away during his senior year in college after a battle with liver cancer. Curry has five siblings -Shawnda Johnson, Thomas Jackson, Amanda Johnson, Jillisa Curry and Renea Unverzaght. He has one son, Noah, who was born during the 2017 offseason.



@MrGetFlee99



@mrgetflee

	2	017	GAME	-BY	-GAN	IE ST	ATIS	STIC	S (P	HI)		
Date	Opp	,	GP/S	Tot	Solo	Sk	Int	PD	FF	FR	Snaps	Pct
Sep 10	at Was	W	1/1	1	0	0.0	0	0	0	0	37	59%
Sep 17	at KC	L	1/1	4	4	0.0	0	0	0	0	33	62%
Sep 24	NYG	W	1/1	3	1	0.0	0	0	0	0	46	67%
Oct 1	at LAC	W	1/1	1	0	0.0	0	0	0	0	30	53%
Oct 8	Ari	W	1/1	4	4	1.0	0	0	0	0	34	57%
Oct 12	at Car	W	1/1	4	3	0.0	0	0	0	0	40	49%
Oct 23	Was	W	1/1	2	1	0.0	0	0	0	0	27	42%
Oct 29	SF	W	1/1	5	5	1.0	0	0	0	0	32	48%
Nov 5	Den	W	1/1	3	2	1.0	0	0	0	0	34	53%
Nov 19	at Dal	W	1/1	4	1	0.0	0	0	0	0	34	54%
Nov 26	Chi	W	1/1	3	2	0.0	0	0	0	0	26	47%
Dec 3	at Sea	L	1/1	1	1	0.0	0	0	0	0	35	56%
Dec 10	at LAR	W	1/1	1	0	0.0	0	0	0	0	30	62%
Dec 17	at NYG	W	1/1	4	2	0.0	0	0	0	0	46	52%
Dec 25	Oak	W	1/1	4	3	0.0	0	1	1	0	51	74%
Dec 31	Dal	L	1/1	4	3	0.0	0	0	0	0	43	63%
Totals			16/16	48	32	3.0	0	1	1	0	578	56%
					PLAY	OFFS	;					
Jan 13	Atl	W	1/1	3	2	0.0	0	0	0	0	47	75%
Jan 21	Min	W	1/1	2	1	0.0	0	0	0	0	36	54%
Feb 4	at NE	W	1/1	5	3	0.0	0	0	0	0	44	58%
Totals			3/3	10	6	0.0	0	0	0	0	127	62%

	2016 GAME-BY-GAME STATISTICS (PHI)												
Date	Opp)	GP/S	Tot	Solo	Sk	Int	PD	FF	FR	Snaps	Pct	
Sep 11	Cle	W	1/0	0	0	0.0	0	0	0	0	24	46%	
Sep 19	at Chi	W	1/0	2	2	0.0	0	0	0	0	24	46%	
Sep 25	Pit	W	1/0	0	0	0.0	0	0	0	0	26	43%	
Oct 9	at Det	L	1/0	4	2	1.0	0	0	0	0	16	26%	
Oct 16	at Was	L	1/0	2	1	0.0	0	0	0	0	31	42%	
Oct 23	Min	W	1/0	0	0	0.0	0	0	0	0	41	54%	
Oct 30	at Dal	L	1/0	0	0	0.0	0	0	0	0	32	41%	
Nov 6	at NYG	L	1/0	3	2	0.0	0	0	0	0	30	47%	
Nov 13	Atl	W	1/0	1	1	0.0	0	0	0	0	26	52%	
Nov 20	at Sea	L	1/0	2	1	0.5	0	0	0	0	26	39%	
Nov 28	GB	L	1/0	6	4	0.0	0	0	0	0	31	44%	
Dec 4	at Cin	L	1/0	1	0	0.0	0	0	0	0	26	41%	
Dec 11	Was	L	1/0	1	1	0.0	0	0	0	0	15	31%	
Dec 18	at Bal	L	1/0	2	2	0.0	0	0	0	0	28	48%	
Dec 22	NYG	W	1/0	1	1	0.0	0	0	0	0	34	38%	
Jan 1	Dal	W	1/0	2	2	1.0	0	0	0	0	25	45%	
Totals			16/0	27	19	2.5	0	0	0	0	435	43%	





	2015 GAME-BY-GAME STATISTICS (PHI)											
Date	Opp)	GP/S	Tot	Solo	Sk	Int	PD	FF	FR	Snaps	Pct
Sep 14	at Atl	L	1/0	2	0	0.0	0	0	0	0	21	27%
Sep 20	Dal	L	1/0	1	1	0.0	0	0	0	0	32	38%
Sep 27	at NYJ	W	1/0	2	2	0.0	0	0	0	0	29	37%
Oct 4	at Was	L	1/0	2	0	0.0	0	0	0	0	35	42%
Oct 11	N0	W	1/0	1	0	0.0	0	0	0	0	22	32%
Oct 19	NYG	W	1/0	3	3	1.0	0	0	0	0	19	28%
Oct 25	at Car	L	1/0	0	0	0.0	0	0	0	0	9	15%
Nov 8	at Dal	W	1/0	0	0	0.0	0	0	0	0	31	40%
Nov 15	Mia	L	1/0	3	1	0.5	0	0	0	0	19	28%
Nov 22	ТВ	L	1/0	0	0	0.0	0	0	0	0	15	19%
Nov 26	at Det	L	1/0	6	6	2.0	0	0	0	0	15	21%
Dec 6	at NE	W	1/0	2	1	0.0	0	0	0	0	55	62%
Dec 13	Buf	W	1/0	1	0	0.0	0	0	0	0	28	38%
Dec 20	Ari	L	1/0	1	1	0.0	0	0	0	0	22	29%
Dec 26	Was	L	1/0	0	0	0.0	0	0	0	0	31	41%
Jan 3	at NYG	W	1/0	2	1	0.0	0	0	0	0	44	52%
Totals			16/0	26	16	3.5	0	0	0	0	427	35%

	2014 GAME-BY-GAME STATISTICS (PHI)											
Date	Opp)	GP/S	Tot	Solo	Sk	Int	PD	FF	FR	Snaps	Pct
Sep 7	Jax	W	1/0	3	3	0.0	0	0	0	0	26	36%
Sep 15	at Ind	W	1/0	0	0	0.0	0	0	0	0	20	28%
Sep 21	Was	W	1/0	0	0	0.0	0	0	0	0	21	27%
Sep 28	at SF	L	1/0	1	0	1.0	0	0	0	0	21	25%
Oct 5	StL	W	1/0	3	2	1.0	0	0	1	0	26	35%
Oct 12	NYG	W	1/0	2	2	2.0	0	0	0	0	22	34%
Oct 26	at Ari	L	1/0	0	0	0.0	0	0	0	0	31	44%
Nov 2	at Hou	W	1/0	0	0	0.0	0	0	0	0	16	27%
Nov 10	Car	W	1/0	1	0	1.0	0	0	1	1	37	45%
Nov 16	at GB	L	1/0	1	1	1.0	0	0	1	0	23	34%
Nov 23	Ten	W	1/0	1	1	0.0	0	0	0	0	23	34%
Nov 27	at Dal	W	1/0	1	1	1.0	0	0	0	0	22	36%
Dec 7	Sea	L	1/0	2	1	1.0	0	0	0	0	23	27%
Dec 14	Dal	L	1/0	1	1	1.0	0	0	1	0	23	28%
Dec 20	at Was	L	1/0	0	0	0.0	0	0	0	0	11	19%
Dec 28	at NYG	W	1/0	0	0	0.0	0	0	0	0	26	33%
Totals			16/0	16	12	9.0	0	0	4	1	371	32%

	2	013	GAMI	E-BY	-GAN	IE ST	ATIS	STIC	S (P	HI)		
Date	Орр)	GP/S	Tot	Solo	Sk	Int	PD	FF	FR	Snaps	Pct
Sep 9	at Was	W	0/0				11	NACT	IVE			
Sep 15	SD	L	0/0				11	NACT	IVE			
Sep 19	KC	L	1/0	1	1	1.0	0	0	0	0	12	14%
Sep 29	at Den	L	1/0	2	2	0.0	0	0	0	0	13	18%
Oct 6	at NYG	W	1/0	0	0	0.0	0	0	0	0	14	19%
Oct 13	at TB	W	1/0	0	0	0.0	0	1	0	0	25	35%
Oct 20	Dal	L	1/0	1	1	1.0	0	0	0	0	26	34%
Oct 27	NYG	L	1/0	1	1	0.0	0	0	0	0	12	16%
Nov 3	at Oak	W	1/0	3	2	1.0	0	0	0	0	34	36%
Nov 10	at GB	W	1/0	4	4	1.0	0	1	0	0	28	35%
Nov 17	Was	W	1/0	2	1	0.0	0	0	0	0	30	37%
Dec 1	Ari	W	1/0	0	0	0.0	0	2	0	0	22	31%
Dec 8	Det	W	1/0	2	1	0.0	0	1	0	0	18	31%
Dec 15	at Min	L	1/0	2	2	0.0	0	0	0	0	22	29%
Dec 22	Chi	W	1/0	3	2	0.0	0	0	0	0	38	58%
Dec 29	at Dal	W	1/0	0	0	0.0	0	0	0	0	23	35%
Totals	Totals 1				17	4.0	0	5	0	0	317	26%
					PLAY	OFFS	3					
Jan 4	N0	L	1/0	3	1	0.0	0	0	0	0	14	19%
Totals			1/0	3	1	0.0	0	0	0	0	14	19%

	2	012	GAMI	E-BY	-GAN	IE ST	ATI	STIC	S (P	HI)			
Date	Opp)	GP/S	Tot	Solo	Sk	Int	PD	FF	FR	Snaps	Pct	
Sep 9	at Cle	W	0/0				11	NACT	IVE				
Sep 16	Bal	W	0/0				11	NACT	IVE				
Sep 23	at Ari	L	0/0				11	NACT	IVE				
Sep 30	NYG	W	0/0				11	NACT	IVE				
Oct 7	at Pit	L	0/0				11	NACT	IVE				
Oct 14	Det	L	0/0		INACTIVE								
Oct 28	Atl	L	0/0		INACTIVE								
Nov 5	at NO	L	0/0				11	NACT	IVE				
Nov 11	Dal	L	0/0				11	NACT	IVE				
Nov 18	at Was	L	0/0				11	NACT	IVE				
Nov 26	Car	L	1/0	5	4	0.0	0	0	0	0	21	31%	
Dec 2	at Dal	L	1/0	1	1	0.0	0	0	0	0	19	29%	
Dec 9	at TB	W	1/0	2	1	0.0	0	0	0	0	16	22%	
Dec 13	Cin	L	1/0	1	1	0.0	0	0	0	0	15	19%	
Dec 23	Was	L	1/0	0	0	0.0	0	0	0	0	11	21%	
Dec 30	at NYG	L	1/0	0	0	0.0	0	0	0	0	6	10%	
Totals			6/0	9	7	0.0	0	0	0	0	88	8%	



5-11 | 193 6 5th Year

DOB: Jan. 2, 1994 (Age 25)

Oxon Hill, Maryland



Potomac High School



Florida State D2-15 (50th overall) by Buffalo Acquired: T-Buf-17 Originally selected by Buffalo in the 2nd round (50th overall) of the 2015 NFL Draft, Ronald Darby was acquired by Philadelphia via trade in 2017. In his debut season in midnight green, Darby tied for 2nd on the defense with a career-high 3 INTs and also led the team with 7 PDs in the playoffs. In 2018, he paced the Eagles defense with 18 PDs (his most since 21 PDs in 2015).

MOST PASSES DEFENSED

EAGLES PLAYERS IN 2018

Rasul Douglas	18
Jalen Mills	14
Malcolm Jenkins	11
Corey Graham	9
Avonte Maddox	7

MOST INTERCEPTIONS

EAGLES PLAYERS IN 2017

Patrick Robinson	4	
Ronald Darby	3	
Rodney McLeod	3	
Jalen Mills	3	
Several plavers tied	2	

BIRDSEED

Darby has not only excelled on the gridiron during his athletic career, he was also a high school track star. Darby was a member of the USA medley relay team that brought home a gold medal from the 2011 World Youth Championships in France.

Darby is the son of Jarina and Ronald Darby Sr. He majored in social science at Florida State.



@realronalddarby



@realronalddarby

THREE-STEP DROP

First jersey: Darrell Green, Washington Redskins

Favorite movie: Black Hawk Down

Favorite TV show: Power

Favorite meal: Hibachi

CAREER HIGHLIGHTS

- Led the Eagles with 22 tackles and 7 PDs during their Super Bowl LIIwinning playoff run in 2017
- Named the NFL's Defensive Rookie of the Year by Pro Football Focus and voted to the PFWA All-Rookie Team after recording a career-high 21 PDs and 2 INTs in 2015

SEASON HIGHLIGHTS

2018 - PHILADELPHIA EAGLES (9/9, 0/0)

- Led the Eagles defense with 18 PDs, which are his most in a single season since posting 21 PDs as a rookie with the Bills in 2015
- Posted a career-high-tying 5 PDs along with 6 tackles (5 solo) vs. Car. (10/21/18)
- Totaled a team-high 4 PDs along with 2 solo tackles (1 TFL) in the 34-13 win at NYG (10/11/18)





							CARE	ER STA	ATISTI	CS								
					TACKLES	;		PASS DEFENSE						FUMBLES			DEF SNAPS	
Year	Team	GP/S	Total	Solo	Asst	TFL	Sacks	Int	Yds	Lg	TD	PD	QPH	FF	FR	Yds	No	Pct
2015	Buffalo	15/15	68	61	7	3	0.0	2	48	27	0	21	0	0	0	0	914	84%
2016	Buffalo	14/14	69	60	9	1	0.0	0	0		0	12	1	0	0	0	821	77%
2017	Philadelphia	8/7	39	35	4	1	0.0	3	42	37	0	11	0	0	0	0	382	37%
2018	Philadelphia	9/9	59	50	9	3	0.0	1	0		0	18	0	0	0	0	542	52%
Totals		46/45	235	206	29	8	0.0	6	90	37	0	59	1	0	0	0		
								PLAYO	FFS									
2017	Philadelphia	3/3	22	17	5	1	0.0	0	0		0	7	0	0	0	0	203	99%
2018	Philadelphia	0/0		PLACED ON INJURED RESERVE (KNEE) ON 11/17/18														
Totals	;	3/3	22	17	5	1	0.0	0	0		0	7	0	0	0	0		

	CAREER HIGHS										
Tackles	10	4x, last: 9/30/18 at Ten.									
Sacks											
INTs	1	6x, last: 9/16/18 at TB									
PDs	5	2x, last: 10/21/18 vs. Car.									
FFs											
FRs											



SEASON HIGHLIGHTS (Continued)

- Registered a career-high-tying 10 tackles at Ten. (9/30/18)
- Picked off Buccaneers QB **Ryan Fitz-patrick** on a ball tipped by **Rodney McLeod** in the first quarter at TB (9/16/18)
- Led the Eagles with a career-high 5 PDs and recorded 6 tackles (5 solo) in the win vs. Atl. (9/6/18)

2017 - PHILADELPHIA EAGLES (8/7, 3/3)

- Led the Eagles with 22 tackles (17 solo) and 7 PDs during their **Super Bowl LII**-winning playoff run
- Produced a career-high-tying 4 PDs in the NFC Championship vs. Min. (1/21/18). Also registered a career-high-tying 10 tackles (8 solo) in the Divisional Round vs. Atl. (1/13/18)
- Despite missing 8 games due to injury, ranked 2nd on the Eagles defense with a career-high 3 INTs
- Picked off Raiders QB Derek Carr with less than 1 minute remaining in regulation vs. Oak. (12/25/17). Set up an Eagles drive that resulted in a game-winning FG by Jake Elliott
- Sparked an Eagles comeback with an INT of Giants QB Eli
 Manning in the win at NYG (12/17/17)
- Intercepted Cowboys QB **Dak Prescott** in the second quarter and led the team with 8 solo tackles at Dal. (11/19/17)

2016 - BUFFALO BILLS (14/14)

- Recorded a career-high 69 tackles (60 solo) and 12 PDs
- After batting down a pass at Sea. (11/7/16), became the fastest Bills player to reach 30 career PDs
- Registered a career-high-tying 10 tackles vs. Pit. (12/11/16)

2015 - BUFFALO BILLS (15/15)

- Named the NFL's Defensive Rookie of the Year by Pro Football Focus and voted to the PFWA All-Rookie Team after recording a career-high 21 PDs and 2 INTs
- His rookie-franchise-record 21 PDs ranked 2nd in Bills single-season history, trailing only Nate Odomes (24) in 1991
- Led the team with a career-high 10 tackles vs. Mia. (11/8/15)
- Made his NFL debut vs. Ind. (9/13/15) and recorded 6 tackles (5 solo), 2 PDs and 1 INT. Became the first Bill to record an INT in his first career game since **Donte Whitner** in 2006



	2	018	GAMI	E-BY	-GAN	IE ST	ATIS	STIC	S (F	HI)		
Date	Opp	,	GP/S	Tot	Solo	Sk	Int	PD	FF	FR	Snaps	Pct
Sep 6	Atl	W	1/1	6	5	0.0	0	5	0	0	65	93%
Sep 16	at TB	L	1/1	9	8	0.0	1	1	0	0	54	93%
Sep 23	Ind	W	1/1	5	5 5		0	1	0	0	59	100%
Sep 30	at Ten	L	1/1	10	8	0.0	0	1	0	0	70	99%
Oct 7	Min	L	1/1	9	7	0.0	0	0	0	0	60	97%
Oct 11	at NYG	W	1/1	2	2	0.0	0	4	0	0	65	100%
Oct 21	Car	L	1/1	6	5	0.0	0	5	0	0	58	98%
Oct 28	at Jax	W	1/1	6	4	0.0	0	1	0	0	62	97%
Nov 11	Dal	L	1/1	6	6	0.0	0	0	0	0	49	71%
Nov 18	at NO	L	0/0			INJU	IRED	RESE	RVE (KNE	E)	
Nov 25	NYG	W	0/0			INJU	IRED	RESE	RVE (KNE	E)	
Dec 3	Was	W	0/0			INJU	IRED	RESE	RVE (KNE	E)	
Dec 9	at Dal	L	0/0			INJU	IRED	RESE	RVE (KNE	E)	
Dec 16	at LAR	W	0/0			INJU	IRED	RESE	RVE (KNE	E)	
Dec 23	Hou	W	0/0			INJU	IRED	RESE	RVE (KNE	E)	
Dec 30	at Was	W	0/0			INJU	IRED	RESE	RVE (KNE	E)	
Totals			9/9	59	50	0.0	1	18	0	0	542	52%
					PLAY	OFFS	;					
Jan 6	at Chi	W	0/0			INJU	IRED	RESE	RVE (KNE	E)	
Jan 13	at NO	L	0/0			INJU	IRED	RESE	RVE (KNE	E)	
Totals			0/0	0	0	0.0	0	0	0	0	0	0%

COLLEGE HIGHLIGHTS

- Was a three-year standout cornerback at Florida State who started from 2013-14 after capturing the ACC Defensive Rookie of the Year honors in 2012
- Allowed just 9 completions and 0 TDs on 27 targets during 2013 national championship season
- Finished his career with 79 tackles and 16 PDs over 42 career games (23 starts). Targeted once every 10.1 snaps, the fewest of any cornerback in the draft
- Started all 14 games at cornerback in 2014. Registered a career-high 43 tackles to go along with 4 PDs and 1 FF
- In 2013, made 9 starts and played in all 14 games as a key member of the nation's No. 1 pass defense (156.6 ypg)
- Appeared in all 14 games in 2012 and tied for the team lead with 8 PDs. Saw more action than any other freshman defensive player that season

TRANSACTIONS

2015	Drafted by BUF	in 2nd round l	(50th overall)
------	----------------	----------------	----------------

Signed 4-year contract

8/11/17 Acquired by PHI from BUF in exchange for WR

Jordan Matthews and 2018 3rd-round draft choice

11/17/18 Placed on Injured Reserve (knee)

3/15/19 Agreed to terms with PHI on 1-year contract

	2	017	GAMI	E-BY	GAN	IE ST	ATIS	STIC	S (P	HI)			
Date	Opp	,	GP/S	Tot	Solo	Sk	Int	PD	FF	FR	Snaps	Pct	
Sep 10	at Was	W	1/1	1	1	0.0	0	0	0	0	18	29%	
Sep 17	at KC	L	0/0		INACTIVE (ANKLE)								
Sep 24	NYG	W	0/0		INACTIVE (ANKLE)								
Oct 1	at LAC	W	0/0			- 1	NACT	ΓIVE (ANKL	.E)			
Oct 8	Ari	W	0/0			ı	NACT	TIVE (ANKL	.E)			
Oct 12	at Car	W	0/0				NACT	TIVE (ANKL	.E)			
Oct 23	Was	W	0/0			ı	NACT	TIVE (ANKL	.E)			
Oct 29	SF	W	0/0			ı	NACT	TIVE (ANKL	.E)			
Nov 5	Den	W	0/0				NACT	TIVE (ANKL	.E)			
Nov 19	at Dal	W	1/1	8	8	0.0	1	2	0	0	63	100%	
Nov 26	Chi	W	1/1	6	5	0.0	0	2	0	0	44	80%	
Dec 3	at Sea	L	1/1	3	2	0.0	0	3	0	0	56	90%	
Dec 10	at LAR	W	1/1	6	6	0.0	0	0	0	0	48	100%	
Dec 17	at NYG	W	1/1	7	7	0.0	1	2	0	0	84	96%	
Dec 25	Oak	W	1/1	8	6	0.0	1	1	0	0	63	91%	
Dec 31	Dal	L	1/0	0	0	0.0	0	1	0	0	6	9%	
Totals			8/7	39	35	0.0	3	11	0	0	382	37%	
					PLAY	OFFS							
Jan 13	Atl	W	1/1	10	8	0.0	0	1	0	0	61	97%	
Jan 21	Min	W	1/1	9	6	0.0	0	4	0	0	66	98%	
Feb 4	at NE	W	1/1	3	3	0.0	0	2	0	0	76	100%	
Totals			3/3	22	17	0.0	0	7	0	0	203	99%	





	21	D16	GAME	-BY	GAM	IE ST	ATIS	STIC	S (B	UF)		
Date	Opp)	GP/S	Tot	Solo	Sk	Int	PD	FF	FR	Snaps	Pct
Sep 11	at Bal	L	1/1	7	7	0.0	0	2	0	0	68	100%
Sep 15	NYJ	L	1/1	6	5	0.0	0	3	0	0	73	99%
Sep 25	Ari	W	0/0			INA	CTIV	E (HA	MSTF	RING)		
Oct 2	at NE	W	1/1	3	2	0.0	0	1	0	0	56	100%
Oct 9	at LAR	W	1/1	6	6	0.0	0	0	0	0	65	99%
Oct 16	at SF	W	1/1	3	3	0.0	0	1	0	0	61	100%
Oct 23	at Mia	L	1/1	8	8	0.0	0	0	0	0	71	97%
Oct 30	NE	L	1/1	3	3	0.0	0	1	0	0	67	99%
Nov 7	at Sea	L	1/1	2	1	0.0	0	1	0	0	19	40%
Nov 20	at Cin	W	1/1	4	2	0.0	0	1	0	0	68	93%
Nov 27	Jax	W	1/1	4	4	0.0	0	0	0	0	16	24%
Dec 4	at Oak	L	0/0			INA	CTIVE	(00)	NCUS	SION)	
Dec 11	Pit	L	1/1	10	7	0.0	0	1	0	0	71	95%
Dec 18	Cle	W	1/1	4	4	0.0	0	0	0	0	58	100%
Dec 24	Mia	L	1/1	5	4	0.0	0	1	0	0	68	99%
Jan 1	at NYJ	L	1/1	4	4	0.0	0	0	0	0	60	97%
Totals			14/14	69	60	0.0	0	12	0	0	821	77%

	20	D15	GAME	-BY	GAM	IE ST	ATIS	STIC	S (B	UF)		
Date	Opp)	GP/S	Tot	Solo	Sk	Int	PD	FF	FR	Snaps	Pct
Sep 13	Ind	W	1/1	6	5	0.0	1	2	0	0	45	60%
Sep 20	NE	L	1/1	4	4	0.0	0	2	0	0	74	86%
Sep 27	at Mia	W	1/1	5	4	0.0	1	4	0	0	73	96%
Oct 4	NYG	L	1/1	4	4	0.0	0	3	0	0	69	97%
Oct 11	at Ten	W	1/1	4	4	0.0	0	0	0	0	67	97%
Oct 18	Cin	L	1/1	6	6	0.0	0	0	0	0	55	90%
Oct 25	at Jax	L	1/1	5	3	0.0	0	3	0	0	59	88%
Nov 8	Mia	W	1/1	10	10	0.0	0	1	0	0	62	90%
Nov 12	at NYJ	W	1/1	3	3	0.0	0	3	0	0	59	100%
Nov 23	at NE	L	1/1	3	2	0.0	0	0	0	0	67	100%
Nov 29	at KC	L	1/1	4	3	0.0	0	1	0	0	55	89%
Dec 6	Hou	W	1/1	7	6	0.0	0	0	0	0	76	100%
Dec 13	at Phi	L	1/1	4	4	0.0	0	2	0	0	77	100%
Dec 20	at Was	L	1/1	4	4	0.0	0	0	0	0	56	98%
Dec 27	Dal	W	0/0	INACTIVE (GROIN)								
Jan 3	NYJ	W	1/1	0	0	0.0	0	0	0	0	20	35%
Totals			15/15	68	61	0.0	2	21	0	0	914	84%

T ANDRE DILLARD 77



6-5 | 315 ® Rookie

DOB: Oct. 3, 1995 (Age 23)



Woodinville, **Washington**

Woodinville. **High School**



Washington State D1-19 (22nd overall) by Philadelphia

BIRDSEED

Dillard prepped at Woodinville (WA) High School, where he was named All-KingCo First Team and KingCo 4A Credit Division Offensive Lineman of the Year as a senior.

Dillard's father Mitch was an offensive lineman for the Cougars in the late 1980's.

Dillard earned a bachelor's degree in social science.



@andredillard_

COLLEGE STATISTICS

Year	Team	GP/S
2015	Washington State	3/0
2016	Washington State	13/13
2017	Washington State	13/13
2018	Washington State	13/13
Totals		42/39



CAREER HIGHLIGHTS

- Appeared in 42 career games, starting the final 39 at left tackle for the Cougars. Was a two-time All-Pac-12 selection
- Started all 13 games at LT as a senior in 2018, allowing just 1.0 sack and 13 total pressures in 722 pass-blocking snaps (per Pro Football Focus). Earned All-America honors and firstteam All-Pac-12 accolades
- Started all 13 games at LT as a junior in 2017 and was named All-Pac-12 honorable mention
- Received second-team All-Pac-12 recognition from Pro Football Focus after starting all 13 games at LT during his sophomore year in 2016
- As a freshman in 2015, played in 3 games at LT

TRANSACTIONS

2019 Drafted by PHI in 1st round (22nd overall) Signed 5-year contract

According to Pro Football Focus, Dillard played 722 pass-blocking snaps (T-1st among FBS offensive linemen) in 2018, allowing only 1.0 sack and 13 total *pressures* (1.8%).

Dillard earned All-America and first-team All-Pac-12 honors following his senior season in 2018.

CB RASUL DOUGLAS 32



6-2 209 # 3rd Year

DOB: Aug. 29, 1995 (Age 23)

East Orange, New Jersey \triangle

East Orange High School



West Virginia D3-17 (99th overall) by Philadelphia

MOST PASSES DEFENSED

EAGLES PLAYERS IN 2017

22	Jalen Mills
22	Patrick Robinson
1,6	Pasul Douglas

THREE-STEP DROP

Hobbies: Bowling

If he could play another sport: Shortstop, baseball

Favorite athletes growing up: Brian Dawkins, Derek Jeter, Dirk Nowitzki, Ed Reed

Moment left star struck:
When he went to the Vince Carter
basketball camp

Favorite quote: "If you don't plan, you are planning to fail."

Favorite movie: Law Abiding Citizen

Favorite TV show: Power

Favorite meal: Chicken alfredo



MOST INTERCEPTIONS

EAGLES PLAYERS IN 2018

Rasul Douglas	3
Avonte Maddox	2
Several players tied	1

EAGLES PLAYERS IN 2018

Rasul Douglas (WVU)	8	
Tarvarus McFadden (FSU)	8	
Malik Hooker (Ohio State)	7	
Damontae Kazee (SDSU)	7	
Weston Steelhammer (AF)	7	
Tedric Thompson (Colorado)	7	

SEASON HIGHLIGHTS

2018 - PHILADELPHIA EAGLES (16/7, 2/2)

- Picked off Redskins QB Josh Johnson on the Redskins' first play from scrimmage in a 24-0 victory vs Was. (12/30/18). Became the first Eagle to record an INT on an opponent's first play from scrimmage since Eric Allen picked off Steve Young on a pass intended for Jerry Rice on 10/2/94 at San Francisco
- Picked off Cowboys QB Dak Prescott with a second quarter INT vs. Dal (12/9/18) on a 3rd-and-3 pass intended for WR Amari Cooper at the PHI 1 and returned the ball 17 yards to the PHI 18 for a career-high-tying 2 INTs this season
- Halted a Falcons red zone drive with a fourth-quarter INT of QB Matt Ryan at the PHI 4 vs Atl. (9/6/18)

2017 - PHILADELPHIA EAGLES (14/5. 3/0)

 Recorded the 3rd-most PDs (14) on the team, behind Jalen Mills (22) and Patrick Robinson (22). Also had 2 INTs

CB RASUL DOUGLAS 32



	CAREER STATISTICS																	
				TACKLES					PASS D	EFENSE			FUMBLES			DEF SNAPS		
Year	Team	GP/S	Total	Solo	Asst	TFL	Sacks	Int	Yds	Lg	TD	PD	QPH	FF	FR	Yds	No	Pct
2017	Philadelphia	14/5	39	32	7	0	0.0	2	7	7	0	14	0	0	0	0	420	41%
2018	Philadelphia	16/7	60	54	6	5	0.0	3	0	0	0	4	0	0	0	0	543	52%
Totals		30/12	99	86	13	5	0.0	5	7	7	0	18	0	0	0	0		
								PLAYO	FFS									
2017	Philadelphia	3/0	0	0	0	0	0.0	0	0		0	0	0	0	0	0	0	0%
2018	Philadelphia	2/2	10	9	1	0	0.0	0	0		0	2	0	0	0	0	118	84%
Totals		5/2	10	9	1	0	0.0	0	0		0	2	0	0	0	0		

ADDITIONAL STATISTICS

Special Teams Tackes: 3 - 2017 (2), 2018 (1)

	CAREER HIGHS										
Tackles	13	12/16/18 at LAR									
Sacks											
INTs	1	5x, last: 12/30/18 at Was									
PDs	3	2x, last: 11/26/17 vs. Chi									
FFs											
FRs											



BIRDSEED

Douglas is one of seven siblings and was raised by his grandmother in East Orange, NJ. He credits his little league baseball coach, Mike Davis, for helping turn his life around. Davis was also the P.A. announcer for East Orange HS and a mentor for at-risk youth. "He was the one who took me out of the streets. He made sure we did what we had to do."

Nassau Community College had no dorms, so Douglas lived in an apartment eight miles from campus and took the bus to and from school and practice each day. On his own financially, Douglas slept on the floor and battled hunger.

Douglas would wait until the end of the day to eat and often ordered off the dollar menu at McDonald's, eating half of the meal and saving the rest for later. "Every time I eat, I always think I'm making up a meal that I missed in junior college ... It definitely fuels me all the time, just thinking about what I went through."

SEASON HIGHLIGHTS (Continued)

- Notched his 2nd career INT in the 28-23 victory at Car. (10/12/17). With the Eagles down 10-3 in the second quarter, picked off Panthers QB Cam Newton at the CAR 19 and returned it to the 12. The pick set up a Carson Wentz TD pass that tied the game
- Made his first career start in the 27-24 win vs. NYG (9/24/17). Picked off Giants QB Eli Manning for his first career INT. Became the first Eagle to record an INT within his first 2 career games since Nate Allen in 2010

COLLEGE HIGHLIGHTS

- Collected first-team All-Big 12 honors as a senior in 2016, when he tied for the NCAA lead with 8 INTs (also Florida State's **Tarvarus McFadden**). Returned an interception 54 yards for a TD in a win vs. Brigham Young (9/24/16)
- Played in 11 games as a junior in 2015, adding depth at CB and seeing action on special teams. Recorded his 1st INT with the Mountaineers in a win at Kansas (11/21/15)
- Prior to transferring to WVU, played at Nassau Community College (Garden City, NY). Named NJCAA All-American First Team and was selected as a PrepStar JUCO All-American after leading his team to a 10-0 record, No. 6 national ranking and a victory in the Valley of the Sun Bowl in 2014

TRANSACTIONS

2017 Drafted by PHI in 3rd round (99th overall) Signed 4-year contract

CB RASUL DOUGLAS 32



	2	018	GAMI	E-BY	-GAN	IE ST	ATIS	STIC	S (F	HI)		
Date	Opp)	GP/S	Tot	Solo	Sk	Int	PD	FF	FR	Snaps	Pct
Sep 6	Atl	W	1/0	0	0	0.0	1	1	0	0	2	3%
Sep 16	at TB	L	1/0	0	0	0.0	0	0	0	0	1	2%
Sep 23	Ind	W	1/0	0	0	0.0	0	0	0	0	3	5%
Sep 30	at Ten	L	1/0	0	0	0.0	0	0	0	0	0	0%
Oct 7	Min	L	1/0	0	0	0.0	0	0	0	0	3	5%
Oct 11	at NYG	W	1/0	0	0	0.0	0	0	0	0	42	65%
Oct 21	Car	L	1/0	0	0	0.0	0	0	0	0	0	0%
Oct 28	at Jax	W	1/0	0	0	0.0	0	0	0	0	42	66%
Nov 11	Dal	L	1/1	8	7	0.0	0	0	0	0	67	97%
Nov 18	at NO	L	1/1	4	4	0.0	0	0	0	0	51	73%
Nov 25	NYG	W	1/0	0	0	0.0	0	0	0	0	2	3%
Dec 3	Was	W	1/1	8	7	0.0	0	0	0	0	45	100%
Dec 9	at Dal	L	1/1	11	10	0.0	1	1	0	0	99	100%
Dec 16	at LAR	W	1/1	13	11	0.0	0	0	0	0	76	100%
Dec 23	Hou	W	1/1	11	10	0.0	0	1	0	0	65	100%
Dec 30	at Was	W	1/1	5	5	0.0	1	1	0	0	45	100%
Totals			16/7	60	54	0.0	3	4	0	0	543	52%
					PLAY	OFFS	;					
Jan 6	at Chi	W	1/1	8	7	0.0	0	1	0	0	64	100%
Jan 13	at NO	L	1/1	2	2	0.0	0	1	0	0	54	70%
Totals			2/2	10	9	0.0	0	2	0	0	118	84%

	2	017	GAMI	E-BY	-GAN	IE ST	ATIS	STIC	S (F	HI)		
Date	Opp	,	GP/S	Tot	Solo	Sk	Int	PD	FF	FR	Snaps	Pct
Sep 10	at Was	W	0/0				11	NACT	IVE			
Sep 17	at KC	L	1/0	6	5	0.0	0	1	0	0	39	74%
Sep 24	NYG	W	1/1	6	5	0.0	1	1	0	0	69	100%
Oct 1	at LAC	W	1/1	3	2	0.0	0	1	0	0	57	100%
Oct 8	Ari	W	1/1	3	3	0.0	0	1	0	0	20	33%
Oct 12	at Car	W	1/1	5	4	0.0	1	3	0	0	56	68%
Oct 23	Was	W	1/0	1	1	0.0	0	0	0	0	28	44%
Oct 29	SF	W	1/0	2	1	0.0	0	2	0	0	30	46%
Nov 5	Den	W	1/0	4	3	0.0	0	2	0	0	37	58%
Nov 19	at Dal	W	1/0	0	0	0.0	0	0	0	0	0	0%
Nov 26	Chi	W	1/0	2	2	0.0	0	3	0	0	11	20%
Dec 3	at Sea	L	1/0	0	0	0.0	0	0	0	0	1	2%
Dec 10	at LAR	W	1/0	0	0	0.0	0	0	0	0	0	0%
Dec 17	at NYG	W	0/0				11	NACT	IVE			
Dec 25	Oak	W	1/0	0	0	0.0	0	0	0	0	4	6%
Dec 31	Dal	L	1/1	7	6	0.0	0	0	0	0	68	100%
Totals			14/5	39	32	0.0	2	14	0	0	420	41%
				ا	PLAY	OFFS	3					
Jan 13	Atl	W	1/0	0	0	0.0	0	0	0	0	0	0%
Jan 21	Min	W	1/0	0	0	0.0	0	0	0	0	0	0%
Feb 4	at NE	W	1/0	0	0	0.0	0	0	0	0	0	0%
Totals			3/0	0	0	0.0	0	0	0	0	0	0%



5-9 | 167 # 3rd Year

DOB: Jan. 21, 1995 (Age 24)

La Grange, Illinois

Lyons Township High School



Memphis D5a-17 (153rd overall) by Cincinnati Acquired: PS-Cin-17

THREE-STEP DROP

Hobbies: Golf

First job: Tennis instructor

Bucket list: Travel to Australia

If he could play another sport, what position/team: Shortstop, Chicago Cubs

Player he models his game after: Fellow Memphis alum Stephen Gostkowski

Favorite meal: Deep dish pizza

Favorite quote: "Success isn't owned. It's rented and rent is due every day."

MOST 40+ YARD FIELD GOALS

NFL PLAYERS SINCE 2017

32	Robbie Gould	
30	Wil Lutz	A
30	Justin Tucker	1919
28	Matt Bryant	
26	Jake Elliott*	

* Set single-season franchise record for 50+ yard FGs (5) in 2017

Jake Elliott was signed by the Eagles from the Bengals practice squad in Week 2 of 2017. In the last two seasons, Elliott has kicked both the longest regular-season (61 yards vs. NYG on 9/24/17) and playoff FGs (53 yards vs. Atl. on 1/13/18) in team history while adding the single-season franchise record for 50+ yard FGs (5 in 2017). He has also produced 6 career game-winning FGs and is tied for 5th in the NFL in 40+ yard FGs (26) since 2017.

LONGEST FIELD GOALS

EAGLES ALL-TIME HISTORY

Jake Elliott* (9/24/17 vs. NYG)	61
Tony Franklin (11/12/79 at Dal.)	59
David Akers (9/14/03 vs. NE)	57
Jake Elliott (11/11/18 vs. Dal.)	56
Caleb Sturgis (10/30/16 at Dal.)	55

* Tied for 10th-longest FG in NFL history, tied for 4th-longest game-ending FG in NFL history, NFL rookie record

EAGLES POSTSEASON HISTORY

Jake Elliott* (1/13/18 vs. Atl.)	53	
David Akers (1/4/09 at Min.)	51	
David Akers (1/7/07 vs. NYG)	48	
Jake Elliott^ (2/4/18 vs. NE - SB LII)	46	
Several players tied	46	

* NFL rookie record ^ Longest FG by rookie in SB history

CAREER HIGHLIGHTS

- Kicked a game-winning, franchise-record 61-yard FG as time expired in the 27-24 win vs. NYG (9/24/17). Tied for the 10thlongest FG in NFL history (also tied for the 4th-longest game-ending FG)
- Connected on the longest playoff FG (53 yards) in Eagles history in the 15-10 win vs. Atl. (1/13/18) in the Divisional Round
- Recorded the two longest FGs (43 and 46 yards) by a rookie in Super Bowl history in Philadelphia's 41-33 win vs. New England in Super Bowl LII
- Produced the most 50+ yard FGs (5) in single-season franchise history in 2017

NOTES TO KNOW

 His 26 FGs from 40+ yards are tied for the 5th-most in the NFL since 2017 (most in a two-year span in Eagles history)



						CARI	EER STA	TISTICS	;						
Year	Team	GP	FG-FGA	Pct	0-19	20-29	30-39	40-49	50+	Lg	XP-XPA	Pct	Pts	КО	ТВ
2017	Philadelphia	15	26-31	83.9	0-0	5-5	4-7	12-13	5-6	61	39-42	92.9	117	83	42
2018	Philadelphia	16	26-31	83.9	0-0	7-7	10-11	7-8	2-5	56	33-35	94.3	111	81	57
Totals		31	52-62	83.9	0-0	12-12	14-18	19-21	7-11	61	72-77	93.5	228	164	99
							PLAYO	FS							
2017	Philadelphia	3	7-7	100.0	0-0	2-2	2-2	2-2	1-1	53	7-9	77.8	28	19	13
2018	Philadelphia	2	1-1	100.0	0-0	0-0	0-0	1-1	0-0	43	3-3	100.0	6	7	2
Totals		5	8-8	100.0	0-0	2-2	2-2	3-3	1-1	53	10-12	83.3	34	26	1

ADDITIONAL STATISTICS

Successful Onside Kick: 9/17/17 at KC



	CAREER	HIGHS
Points	14	10/1/17 at LAC
FGs	4	10/1/17 at LAC
FG Attempts	4	10/1/17 at LAC
Longest FG	61	9/24/17 vs. NYG
Longest Attempt	61	9/24/17 vs. NYG
PATs	6	11/5/17 vs. Den.

	FIELD GOAL S	SPLITS	
	FG-FGA	Pct	Lg
vs. NFC	40-47	85.1	61
vs. AFC	18-21	85.7	53
Home	29-34	85.3	61
Away	26-31	83.9	53
Turf	9-11	81.8	46
Grass	49-57	86.0	61
Indoors	4-4	100.0	46
Outdoors	54-64	84.4	61
September	10-14	71.4	61
October	18-21	85.7	53
November	7-8	87.5	56
December	15-17	88.2	51
January	5-5	100.0	53
February	3-3	100.0	46
When Tied	11-13	84.6	61

SEASON HIGHLIGHTS

2018 - PHILADELPHIA EAGLES (16/0, 2/0)

- With 0:03 remaining and the Eagles trailing 29-30, kicked the game-winning, 35-yard FG as time expired to make the final score 32-30 in the win vs. Hou. (12/23/18)
- Nailed a game-winning FG with 0:22 left on the clock in the 25-22 win vs. NYG (11/25/18). Marked his 5th career gamewinning FG and 2nd against the Giants (franchise-record 61-yard FG on 9/24/17)
- Connected on 2-of-2 FGs vs. Dal. (11/11/18), including a 56-yard FG that cut the Eagles' deficit to 6-3 in the second quarter. The 56-yarder was the 2nd-longest of his career and the 4th-longest in franchise history
- Converted 3-of-3 FGs at Ten. (9/30/18), including a 37-yard FG in overtime to give the Eagles a 23-20 lead

2017 - PHILADELPHIA EAGLES (15/0, 3/0)

- Recorded the two longest FGs by a rookie in Super Bowl history (43 and 46 yards) in Super Bowl LII. His 46-yarder gave the Eagles a 41-33 lead with 1:05 remaining
- Kicked the longest FG (53 yards) in team and NFL rookie postseason history in the 15-10 win vs. Atl. (1/13/18) in the Divisional Round, breaking the previous mark of 51 yards by **David Akers** on 1/4/09 at Minnesota
- Produced the most 50+ yard FGs (5) in single-season franchise history. Also tied **David Akers** in 2004 for the most 40+ yard FGs (17) in Eagles single-season history

	50+ YARD FIELD GOALS (8)	
Date	Opponent	Yds
9/24/17	vs. New York Giants (W, 27-24)	61
11/11/18	vs. Dallas Cowboys (L, 20-27)	56
1/13/18	vs. Atlanta Falcons (Div.) (W, 15-10)	53
10/1/17	at Los Angeles Chargers (W, 26-24)	53
12/16/18	at Los Angeles Rams (W, 30-23)	51
10/29/17	vs. San Francisco 49ers (W, 33-10)	51
10/23/17	vs. Washington Redskins (W, 34-24)	50
10/12/17	at Carolina Panthers (W, 28-23)	50



					2018	GAME-	BY-GAN	IE STAT	ISTICS	(PHILAI	DELPHIA)			
Date	Орр		FG-FGA	Pct	0-19	20-29	30-39	40-49	50+	Lg	XP-XPA	Pct	Pts	Kick by Kick
Sep 6	Atl	W	1-1	100.0	0-0	1-1	0-0	0-0	0-0	26	1-1	100.0	4	(26)
Sep 16	at TB	L	0-1	0.0	0-0	0-0	0-0	0-1	0-0		3-3	100.0	3	42RU
Sep 23	Ind	W	2-3	66.7	0-0	1-1	1-1	0-0	0-1	33	2-2	100.0	8	55WL, (33), (24)
Sep 30	at Ten	L	3-3	100.0	0-0	1-1	2-2	0-0	0-0	37	2-2	100.0	11	(27), (30), (37)
Oct 7	Min	L	2-2	100.0	0-0	1-1	1-1	0-0	0-0	30	1-1	100.0	7	(30), (28)
Oct 11	at NYG	W	2-3	66.7	0-0	0-0	2-2	0-0	0-1	33	4-4	100.0	10	(33), 54WR, (30)
Oct 21	Car	L	1-2	50.0	0-0	0-0	0-1	1-1	0-0	46	2-2	100.0	5	36WR, [46]
Oct 28	at Jax	W	1-1	100.0	0-0	0-0	1-1	0-0	0-0	31	3-3	100.0	6	(31)
Nov 11	Dal	L	2-2	100.0	0-0	1-1	0-0	0-0	1-1	56	2-2	100.0	8	(56), (26)
Nov 18	at NO	L	0-0		0-0	0-0	0-0	0-0	0-0		1-1	100.0	1	
Nov 25	NYG	W	3-3	100.0	0-0	1-1	0-0	2-2	0-0	43	0-0		9	(42), (28), (43)
Dec 3	Was	W	2-2	100.0	0-0	0-0	0-0	2-2	0-0	46	2-2	100.0	8	(46), (44)
Dec 9	at Dal	L	1-1	100.0	0-0	1-1	0-0	0-0	0-0	26	2-3	66.7	5	(26)
Dec 16	at LAR	W	3-4	75.0	0-0	0-0	1-1	1-1	1-2	51	3-3	100.0	12	(51), (34), (40), 53WR
Dec 23	Hou	W	2-2	100.0	0-0	0-0	1-1	1-1	0-0	47	2-3	66.7	8	(47), (35)
Dec 30	at Was	W	1-1	100.0	0-0	0-0	1-1	0-0	0-0	33	3-3	100.0	6	(33)
Totals			26-31	83.9	0-0	7-7	10-11	7-8	2-5	56	33-35	94.3	111	
								PLAYO	FFS					
Jan 6	at Chi	W	1-1	100.0	0-0	0-0	0-0	1-1	0-0	43	1-1	100.0	4	[43]
Jan 13	at NO	L	0-0		0-0	0-0	0-0	0-0	0-0		2-2	100.0	2	
Totals	·		1-1	100.0	0-0	0-0	0-0	1-1	0-0	43	3-3	100.0	6	

	GAME-WINNING FIELD GOALS (6)												
Date	Opponent	Score	Time (Q)	Yds	Final								
12/23/18	vs. Hou.	29-30	0:03 (4)	35	32-30								
11/25/18	vs. NYG	22-22	0:22 (4)	43	25-22								
1/13/18	vs. Atl. (Div.)	9-10	0:15 (3)	37	15-10								
12/25/17	vs. Oak.	10-10	0:27 (4)	48	19-10								
12/10/17	at LAR	34-35	3:50 (4)	41	43-35								
9/24/17	vs. NYG	24-24	0:01 (4)	61	27-24								

BIRDSEED

Elliott prepped at Lyons Township High School (La Grange, IL), which is located outside of Chicago. Elliott connected on 15-of-21 FGs as a senior, as well as 43of-44 PATs, en route to being named All-Illinois First Team by the Chicago Tribune.

Elliott was named the 2016 American Athletic Conference Football Scholar-Athlete of the Year. He was also a seven-time Dean's List student and threetime AAC All-Academic Team member.



@jake_elliott22



@jelliott46

SEASON HIGHLIGHTS (Continued)

Named NFC Special Teams Player of the Week for Week 3 after kicking a game-winning, franchise-record 61-yard FG as time expired vs. NYG (9/24/17). Erased a 24-21 deficit with FGs from 46 and 61 yards in the last 0:51. The 61-yarder is tied for the 10th-longest FG in NFL history (also tied for the 4th-longest game-ending FG)

COLLEGE HIGHLIGHTS

- Four-time Lou Groza Award semifinalist (top collegiate placekicker), including finalist recognition in 2015
- Totaled school-best 445 career points, topping Stephen Gostkowski (369) and DeAngelo Williams (362)
- During his four seasons at Memphis, ranked 2nd among NCAA kickers in points (445), behind **Zane Gonzalez** (492)
- Holds school record for longest FG (56 yards) and kicked 4 of the 5 longest FGs in program history (56, 54, 53, 53)

TRANSACTIONS

2017 Drafted by CIN in 5th round (153rd overall)

Signed 4-year contract

9/2/17 Waived by CIN

9/3/17 Signed by CIN to practice squad 9/12/17 Signed by PHI from CIN practice squad 2/22/19 Signed by PHI to 1-year contract



					2017	GAME-	BY-GAN	ME STAT	ISTICS	(PHILAD	ELPHIA)			
Date	Орр		FG-FGA	Pct	0-19	20-29	30-39	40-49	50+	Lg	XP-XPA	Pct	Pts	Kick by Kick
					SIGN	IED BY EA	GLES FRO	M BENGAI	_S PRACT	ICE SQUA	D (9/12/17)			1
Sep 17	at KC	L	2-3	66.7	0-0	0-0	1-2	1-1	0-0	40	2-2	100.0	8	(34), 30WL, (40)
Sep 24	NYG	W	2-3	66.7	0-0	0-0	0-0	1-1	1-2	61	3-3	100.0	9	52WL, (46), (61)
Oct 1	at LAC	W	4-4	100.0	0-0	0-0	0-0	3-3	1-1	53	2-2	100.0	14	(45), (40), (53), (47)
Oct 8	Ari	W	2-2	100.0	0-0	1-1	1-1	0-0	0-0	36	4-4	100.0	10	(36), (28)
Oct 12	at Car	W	2-2	100.0	0-0	0-0	0-0	1-1	1-1	50	2-2	100.0	8	(50), (48)
Oct 23	Was	W	2-3	66.7	0-0	0-0	0-0	1-2	1-1	50	4-4	100.0	10	(50), (42), 45RU
Oct 29	SF	W	2-2	100.0	0-0	0-0	0-0	1-1	1-1	51	1-3	33.3	7	(40), (51)
Nov 5	Den	W	1-1	100.0	0-0	0-0	0-0	1-1	0-0	45	6-7	85.7	9	(45)
Nov 19	at Dal	W	0-1	0.0	0-0	0-0	0-1	0-0	0-0		1-1	100.0	1	34WR
Nov 26	Chi	W	1-1	100.0	0-0	0-0	0-0	1-1	0-0	45	4-4	100.0	7	(45)
Dec 3	at Sea	L	1-1	100.0	0-0	1-1	0-0	0-0	0-0	26	1-1	100.0	4	(26)
Dec 10	at LAR	W	3-3	100.0	0-0	1-1	1-1	1-1	0-0	41	4-4	100.0	13	(22), (41), (33)
Dec 17	at NYG	W	2-2	100.0	0-0	2-2	0-0	0-0	0-0	28	4-4	100.0	10	(28), (20)
Dec 25	0ak	W	2-3	66.7	0-0	0-0	1-2	1-1	0-0	48	1-1	100.0	7	33WR, (35), (48)
Dec 31	Dal	L	0-0		0-0	0-0	0-0	0-0	0-0		0-0		0	
Totals			26-31	83.9	0-0	5-5	4-7	12-13	5-6	61	39-42	92.9	117	
								PLAYOR	FS					
Jan 13	Atl	W	3-3	100.0	0-0	1-1	1-1	0-0	1-1	53	0-1	0.0	9	(53), (37), (21)
Jan 21	Min	W	1-1	100.0	0-0	0-0	1-1	0-0	0-0	38	5-5	100.0	8	(38)
Feb 4	at NE	W	3-3	100.0	0-0	1-1	0-0	2-2	0-0	46	2-3	66.7	11	(25), (42), (46)
Totals			7-7	100.0	0-0	2-2	2-2	2-2	1-1	53	7-9	77.8	28	

S TRAE ELSTON 35





DOB: Feb. 16, 1994 (Age 25)

Anniston. **Alahama**



Oxford **High School**



Mississippi **UDFA ('16)** by **New Orleans Acquired: FA-19**

BIRDSEED

Elston prepped at Oxford (AL) HS, where he was a two-way starter, earning first-team all-state honors his junior and senior season.

Elston majored in business with a minor in marketing at Ole Miss.



@Trip7ERA



@trip7era

Elston was a fouryear starter at Ole Miss who earned first-team All-American and first-team All-SEC accolodates as a senior.

Signed by Philadelphia as a free agent in 2019, Trae Elston returns to the Eagles after originally spending time with the team during the 2017 season. In 14 career games, he has totaled 15 tackles (8 solo) and 1 INT. A 4-vear starter at Ole Miss who earned firstteam All-American and first-team All-SEC accolodates as a senior, Elston rounded out his collegiate career with 252 tackles (153 solo), 34 PDs, 5 INTs, 2 FFs and 1 sack in 50 career games (44 starts).

CAREER HIGHLIGHTS

2017 - BUFFALO BILLS (13/1)

Recorded a career-high 11 tackles, to go along with 1 INT and 1 PD vs. Oak. (10/29)

COLLEGE HIGHLIGHTS

- A 4-year starter at Mississippi, Elston recorded 252 tackles (153 solo), 34 PDs, 5 INTs, 2 FFs and 1 sack in 50 career games (44 starts)
- Earned first-team All-American and first-team All-SEC honors as a senior in 2015, after starting in all 13 games and totaling 70 tackles (44 solo), 18 PDs (T-1st in SEC) and 4 INTs (T-4th in SEC), 2 of which were returned for TDs
- As a junior in 2014, played in 12 games (11 starts) and had 59 tackles (35 solo), 4 PDs, 1 INT and 1 FF
- As a sophomore in 2013, appeared in all 13 games (11 starts) and compiled 62 tackles (42 solo), 6 PDs and 1 FF
- Was voted to the SEC All-Freshman Team in 2012 after seeing action in 12 games (9 starts) and recording 61 tackles (32 solo), 6 PDs and 1 sack

Elston returns to the Eagles after originally spending time with the team during the 2017 season. In 14 career games, he has totaled 15 tackles (8 solo) and 1 INT.

S TRAE ELSTON 35



CAREER STATISTICS																		
			TACKLES				PASS DEFENSE				FUMBLES			DEF SNAPS				
Year	Team	GP/S	Total	Solo	Asst	TFL	Sacks	Int	Yds	Lg	TD	PD	QPH	FF	FR	Yds	No	Pct
2016	Cleveland	0/0	0	0	0	0	0.0	0	0		0	0	0	0	0	0		
2017	Buffalo	13/1	15	8	7	0	0.0	1	22	22	0	1	0	0	0	0		
	Philadelphia	1/0	0	0	0	0	0.0	0	0		0	0	0	0	0	0		
	Miami	0/0	0	0	0	0	0.0	0	0		0	0	0	0	0	0		
Totals	Totals 14/1		15	8	7	0	0.0	1	22	22	0	1	0	0	0	0		

ADDITIONAL STATISTICS

Special Teams Tackles: 4 - 2017 (4)

2	017 G <i>i</i>	AME	-BY-G	AME	STA	TIST	ICS	(BUI	F, PI	11 &	, MIA)	
Date	Opp)	GP/S	Tot	Solo	Sk	Int	PD	FF	FR	Snaps	Pct
Sep 10	NYJ	W	1/0	0	0	0.0	0	0	0	0	0	0%
Sep 17	at Car	L	1/0	0	0	0.0	0	0	0	0	0	0%
WAIVED BY BILLS (9/19/17)												
		CL	AIMED E	BY EAC	GLES (DFF W	AIVER	RS (9/:	20/17)		
Sept 24	NYG	W	1/0	0	0	0.0	0	0	0	0	0	0%
WAIVED BY EAGLES (9/30/17)												
		CI	AIMED	BY BI	LLS 0	FF WA	IVERS	5 (10/	3/17)			
Oct 8	at Cin	L	1/0	0	0	0.0	0	0	0	0	0	0%
Oct 22	ТВ	W	1/0	0	0	0.0	0	0	0	0	0	0%
Oct 29	0ak	W	1/1	11	8	0.0	1	1	0	0	64	98%
Nov 2	at NYJ	L	1/0	0	0	0.0	0	0	0	0	0	0%
Nov 12	N0	L	1/0	0	0	0.0	0	0	0	0	5	6%
Nov 19	at LAC	L	1/0	4	0	0.0	0	0	0	0	28	38%
Nov 26	at KC	W	1/0	0	0	0.0	0	0	0	0	0	0%
Dec 3	NE	L	1/0	0	0	0.0	0	0	0	0	0	0%
Dec 10	Ind	W	1/0	0	0	0.0	0	0	0	0	0	0%
Dec 17	Mia	W	1/0	0	0	0.0	0	0	0	0	0	0%
Dec 24	at NE	L	1/0	0	0	0.0	0	0	0	0	2	3%
			W	AIVED	BY BII	LLS (1:	2/28/	17)				
		CLAI	MED BY	DOLF	PHINS	OFF W	AIVE	RS (1:	2/29/	17)		
Dec 31	Buf	L	0/0	0	0	0.0	0	0	0	0	0	0%
Totals			14/1	15	8	0.0	1	1	0	0		

	2016 GAME-BY-GAME STATISTICS (CLE)													
Date	Opp)	GP/S	Tot	Solo	Sk	Int	PD	FF	FR	Snaps	Pct		
	CLAIMED BY BROWNS OFF WAIVERS (12/7/16)													
Dec 11	Cin	L	0/0	0	0	0.0	0	0	0	0				
Dec 18	at Buf	L	0/0	0	0	0.0	0	0	0	0				
	WAIVED BY BROWNS (12/21/16)													
Totals		0/0	0	0	0.0	0	0	0	0					

CAREER HIGHS									
Tackles	11	10/29/17 vs. Oak.							
Sacks									
INTs	1	10/29/17 vs. Oak.							
PDs	1	10/29/17 vs. Oak.							
FFs									
FRs									



TRANSACTIONS

2016	Signed by NO as UDFA
9/3/16	Waived by NO
10/17/16	Signed by TB to practice squad
11/15/16	Waived by TB
12/7/16	Claimed off waivers by CLE
12/21/16	Waived by CLE
12/23/16	Signed by CLE to practice squad
1/2/17	Signed by CLE
4/20/17	Waived by CLE
4/21/17	Claimed off waivers by BUF
9/19/17	Waived by BUF
9/20/17	Claimed off waivers by PHI
9/30/17	Waived by PHI
10/3/17	Claimed off waivers by BUF
12/28/17	Waived by BUF
12/29/17	Claimed off waivers by MIA
9/1/18	Waived by MIA
6/5/19	Signed by PHI



6-5 250 # 7th Year

DOB: Nov. 10, 1990 (Age 28)

Danville. California

Monte Vista High School



Stanford

D2-13 (35th overall) by Philadelphia

MOST RECEIVING YARDS

NFL TIGHT ENDS IN 2018

1,377	George Kittle (SF)
1,336	Travis Kelce (KC)
1,163	Zach Ertz (Phi.)
896	Jared Cook (Oak.)
750	Eric Ebron (Ind.)

THREE-STEP DROP

Bucket list: Skydiving

Talent he'd most like to have: The ability to read minds

'Welcome to the NFL' moment: Seeing Michael Vick in a meeting

Favorite musician: Jason Aldean

Favorite TV shows: Game of Thrones and Homeland

A two-time Pro Bowler who caught the game-winning TD in Super Bowl LII, Zach Ertz was selected by Philadelphia in the 2nd round (35th overall) of the 2013 NFL Draft. In 2018. Ertz set the NFL singleseason record for receptions (franchiserecord 116) by a TE, breaking the previous mark of 110 by Jason Witten in 2012. He also ranks 3rd in Eagles all-time history with 437 career receptions.

MOST RECEPTIONS

NFL PLAYERS IN 2018

Michael Thomas (NO)	125
Zach Ertz (Phi.)	116
DeAndre Hopkins (Hou.)	115
Julio Jones (Atl.)	113
Adam Thielen (Min.)	113

* Ranks 1st among NFL TEs

EAGLES SINGLE-SEASON HISTORY

Zach Ertz (2018)	116
Brian Westbrook (2007)	90
Irving Fryar (1996)	88
Irving Fryar (1997)	86
Jordan Matthews (2015)	85
Jeremy Maclin (2014)	85

EAGLES ALL-TIME HISTORY











CARMICHAEL RETZLAFF 589 (1971-83)

452

ZACH **ERTZ** 437 (2013-18)

WESTBROOK

MOST RECEPTIONS BY A TIGHT END

NFL SINGLE-SEASON HISTORY







116

WITTEN 110

KFICF 103



	CAREER STATISTICS												
				RE	OFF SNAPS								
Year	Team	GP/S	Rec	Yds	Avg	Lg	TD	No	Pct				
2013	Philadelphia	16/3	36	469	13.0	38	4	450	41%				
2014	Philadelphia	16/5	58	702	12.1	35t	3	587	50%				
2015	Philadelphia	15/7	75	853	11.4	60	2	790	68%				
2016	Philadelphia	14/12	78	816	10.5	30	4	851	75%				
2017	Philadelphia	14/13	74	824	11.1	53	8	778	69%				
2018	Philadelphia	16/16	116	1,163	10.0	34	8	1,000	92%				
Totals		91/56	437	4,827	11.0	60	29						
			PLAY	OFFS									
2013	Philadelphia	1/0	3	22	7.3	15	1	23	40%				
2017	Philadelphia	3/2	18	192	10.7	36	1	176	85%				
2018	Philadelphia	2/2	10	102	10.2	17	0	107	90%				
Totals		6/4	31	316	10.2	36	2						

ADDITIONAL STATISTICS
Fumbles/Lost: 4/3 - 2018 (1/0), 2017 (1/1), 2015 (1/1), 2014 (1/1)

Forced Fumbles: 11/22/15 vs. TB

CAREER HIGHS									
Receptions	15	12/20/14 at Was.							
Receiving Yards	152	1/3/16 at NYG							
Receiving Long	60	1/3/16 at NYG							
Receiving TDs	2	4x, last: 11/11/18 vs. Dal.							

CAREER HIGHLIGHTS

- In 2018, set the single-season record for receptions by a TE (116), surpassing **Jason Witten** in 2012 (110)
- In 2018, named to his second career Pro Bowl after ranking 2nd in the NFL with a career-high 116 receptions (franchise and NFL TE record), trailing only Michael Thomas (125)
- In 2017, earned his first career Pro Bowl nod after leading the Eagles in receptions (72) and receiving yards (824) and tying for the 2nd-most TDs (career-high 8) by an NFL TE
- Established an Eagles single-game record with a career-high 15 receptions on 12/20/14 at Washington
- Caught the game-winning TD in Super Bowl LII at NE (2/4/18) on an 11-yard pass from Nick Foles that gave the Eagles a 38-33 lead with 2:21 remaining

NOTES TO KNOW

- Ranks 3rd on the Eagles' all-time receptions list (437), trailing only Harold Carmichael (589, 1971-83) and Pete Retzlaff (452, 1956-66)
- Has recorded 437 career receptions, which are the most ever by an NFL TE in their first six seasons
- Has produced 4 career games with 13+ receptions, tied for the 2nd-most such performances in NFL history, trailing only Wes Welker (5, 2004-15). His 10 career games with 10+ catches are the 3rd-most ever by an NFL TE, behind Tony Gonzalez (15, 1997-2013) and Jason Witten (11, 2003-17)



ERTZ FAMILY FOUNDATION

Ertz and his wife, Julie, who is a star defender on the U.S. Women's National Soccer team, married during the 2017 offseason. In 2018, the couple launched the **Ertz Family Foundation**, which focuses on:

- Providing opportunities for youth to learn the value of exercise, nutrition, leadership, work ethic, accountability and team work
- Improving the quality of education through supporting teachers, students and schools
- Restoring hope and building communities for families that need it most

HIGH SCHOOL STANDOUT

Ertz graduated from Monte Vista HS (Danville, CA), where he was a first-team all-state selection as a senior after catching 56 passes for 756 yards and 14 TDs. He earned All-Northern California first-team honors from NorCalPreps.com, first-team All-Metro honors from the San Francisco Chronicle, All-East Bay honors from the Contra Costa Times and first-team All-East Bay Athletic League honors and was also named the 2008 Cal-Hi Sports North Coast Section Scholar Athlete of the Year.

Ertz also played high school basketball with Mark Appel, who was selected by the Houston Astros with the No. 1-overall pick in the 2013 MLB Draft and now plays in the Phillies organization. Their basketball team went 32-4 and lost in the NorCal finals. Ertz was a center and Appel was a small forward.

BIRDSEED

Ertz is the son of Lisa and Douglas, and has three younger brothers: Shane, Nic and Jackson. Lisa is an office manager and legal assistant, and Doug is a software salesman. Ertz also has a Bernese Mountain dog named Apollo. His father, Douglas, played football at Lehigh University from 1981-84 and his uncle, Davis, played baseball at Vermont from 1970-72.

Ertz earned his bachelor's degree in management science and engineering at Stanford.







	201	8 GA	ME-B	Y-GAI	ME ST	ATIST	ics (PHI)			
					RE	CEIVIN	G		SNAPS		
Date	Орр		GP/S	Rec	Yds	Avg	Lg	TD	No	Pct	
Sep 6	Atl	W	1/1	5	48	9.6	18	0	70	97%	
Sep 16	at TB	L	1/1	11	94	8.5	34	0	74	94%	
Sep 23	Ind	W	1/1	5	73	14.6	28	0	81	99%	
Sep 30	at Ten	L	1/1	10	112	11.2	24	0	76	97%	
Oct 7	Min	L	1/1	10	110	11.0	23	1	57	97%	
Oct 11	at NYG	W	1/1	7	43	6.1	15	1	71	100%	
Oct 21	Car	L	1/1	9	138	15.3	27	0	65	97%	
Oct 28	at Jax	W	1/1	4	26	6.5	15	1	57	92%	
Nov 11	Dal	L	1/1	14	145	10.4	23	2	62	100%	
Nov 18	at NO	L	1/1	2	15	7.5	8	0	47	92%	
Nov 25	NYG	W	1/1	7	91	13.0	24	1	52	80%	
Dec 3	Was	W	1/1	9	83	9.2	20	0	59	79%	
Dec 9	at Dal	L	1/1	5	38	7.6	12	0	44	85%	
Dec 16	at LAR	W	1/1	3	22	7.3	11	0	59	92%	
Dec 23	Hou	W	1/1	12	110	9.2	23t	2	73	89%	
Dec 30	at Was	W	1/1	3	15	5.0	7	0	53	75%	
Totals			16/16	116	1,163	10.0	34	8	1,000	92%	
				PLAY	OFFS						
Jan 6	at Chi	W	1/1	5	52	10.4	17	0	61	90%	
Jan 13	at NO	L	1/1	5	50	10.0	17	0	46	90%	
Totals			2/2	10	102	10.2	17	0	107	90%	

SFA	UN2	шш	CHI	IGHTS	
JEA	JUN		ипь	lunic	•

2018 - PHILADELPHIA EAGLES (16/16, 2/2)

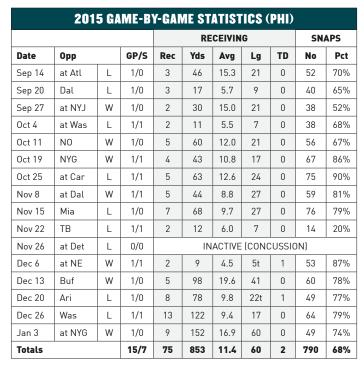
- Set the single-season record for receptions by an NFL TE (116), surpassing the previous mark of 110 by **Jason Witten** in 2012. His 116 catches are also a single-season team record, surpassing **Brian Westbrook** in 2007 (90)
- Finished the season ranked 2nd in the NFL in receptions (116), trailing only **Michael Thomas** (125)
- Ranked 3rd among NFL TEs in receiving yards (1,163), behind George Kittle (1,377) and Travis Kelce (1,336). Also ranked 3rd among NFL TEs in receiving TDs
- Posted a team-high 12 receptions for 110 yards in the 32-30 win vs. Hou. (12/23/18), breaking Jason Witten's (110 in 2012) single-season record for receptions by a TE
- Established a new franchise single-season record for receptions (93) in the 28-13 win vs. Was. (12/3/18). Led the Eagles with a team-high 9 receptions for 83 yards
- Posted his second consecutive game with 10+ catches (10) and 100+ receiving yards (110) vs. Min. (10/7/18). Became the first Eagle with 10+ receptions and 100+ receiving yards in back-to-back games since **Pete Pihos** from 12/4/55-12/11/55. Became the first NFL TE to do so since **Tony Gonzalez** with Kansas City from 12/25/04-1/2/05
- Tied for the team lead with 73 receiving yards vs. Ind. (9/23/18). Ertz and **Dallas Goedert** became the first pair of Eagles TEs with 70+ yards in the same game since **Ray Poage** (5-142) and **Pete Retzlaff** (6-118) on 12/5/65 vs. Dallas

	201	7 GA	ME-B	Y-GAI	ME ST	ATIST	ics (PHI)		
					RE	SNAPS				
Date	Орр		GP/S	Rec	Yds	Avg	Lg	TD	No	Pct
Sep 10	at Was	W	1/1	8	93	11.6	23	0	60	88%
Sep 17	at KC	L	1/1	5	97	19.4	53	0	60	83%
Sep 24	NYG	W	1/1	8	55	6.9	12	1	75	99%
Oct 1	at LAC	W	1/1	5	81	16.2	38	0	60	76%
Oct 8	Ari	W	1/1	6	61	10.2	14	1	57	85%
Oct 12	at Car	W	1/1	2	18	9.0	17t	2	49	79%
Oct 23	Was	W	1/0	5	89	17.8	46	1	53	82%
Oct 29	SF	W	1/1	4	34	8.5	14	1	64	91%
Nov 5	Den	W	0/0		11	NACTIVE	E (HAM	STRIN	IG)	
Nov 19	at Dal	W	1/1	2	8	4.0	6	0	60	94%
Nov 26	Chi	W	1/1	10	103	10.3	22	1	65	83%
Dec 3	at Sea	L	1/1	2	24	12.0	14	0	45	60%
Dec 10	at LAR	W	0/0		IN	ACTIVE	(CON	CUSSIC	N)	
Dec 17	at NYG	W	1/1	6	56	9.3	17	1	60	88%
Dec 25	Oak	W	1/1	9	81	9.0	25	0	56	82%
Dec 31	Dal	L	1/1	2	24	12.0	15	0	14	24%
Totals			14/13	74	824	11.1	53	8	778	69%
				PLAY	OFFS					
Jan 13	Atl	W	1/0	3	32	10.7	11	0	59	88%
Jan 21	Min	W	1/1	8	93	11.6	36	0	53	82%
Feb 4	at NE	W	1/1	7	67	9.6	19	1	64	85%
Totals	Totals 3/2					10.7	36	1	176	85%





2016 GAME-BY-GAME STATISTICS (PHI)										
					RE	SNAPS				
Date	Орр		GP/S	Rec	Yds	Avg	Lg	TD	No	Pct
Sep 11	Cle	W	1/1	6	58	9.7	15	0	60	78%
Sep 19	at Chi	W	0/0			INA	CTIVE (RIB)		
Sep 25	Pit	W	0/0			INA	CTIVE (RIB)		
Oct 9	at Det	L	1/1	3	37	12.3	21	0	52	85%
Oct 16	at Was	L	1/1	1	22	22.0	22	0	46	88%
Oct 23	Min	W	1/1	1	14	14.0	14	0	48	83%
Oct 30	at Dal	L	1/1	4	19	4.8	11	0	63	81%
Nov 6	at NYG	L	1/1	8	97	12.1	30	0	62	83%
Nov 13	Atl	W	1/1	6	55	9.2	18	0	59	75%
Nov 20	at Sea	L	1/1	6	35	5.8	11	1	70	88%
Nov 28	GB	L	1/1	3	36	12.0	16	0	55	93%
Dec 4	at Cin	L	1/0	9	79	8.8	20	1	70	88%
Dec 11	Was	L	1/1	10	112	11.2	29	0	67	86%
Dec 18	at Bal	L	1/1	6	80	13.3	24	0	81	93%
Dec 22	NYG	W	1/1	2	33	16.5	19	0	48	86%
Jan 1	Dal	W	1/0	13	139	10.7	20t	2	70	92%
Totals	Totals 14/12				816	10.5	30	4	851	75%





	100+ YARD RECEIVING GAMES (11)	
Date	Opponent	Yds
1/3/16	at New York Giants (W, 35-30)	152
11/11/18	vs. Dallas Cowboys (L, 20-27)	145
1/1/17	vs. Dallas Cowboys (W, 27-13)	139
10/21/18	vs. Carolina Panthers (L, 17-21)	138
12/26/15	vs. Washington Redskins (L, 24-38)	122
12/20/14	at Washington Redskins (L, 24-27)	115
9/30/18	at Tennessee Titans (L, 23-26) (OT)	112
12/11/16	vs. Washington Redskins (L, 22-27)	112
12/23/18	vs. Houston Texans (W, 32-30)	110
10/7/18	vs. Minnesota Vikings (L, 21-23)	110
11/26/17	vs. Chicago Bears (W, 31-3)	103

SEASON HIGHLIGHTS (Continued)

2017 - PHILADELPHIA EAGLES (14/13, 3/2)

- Voted to his first career Pro Bowl. Became the first Eagles TE named to the all-star game since Chad Lewis in 2003
- Tied for the 2nd-most TDs (8) by an NFL TE, trailing only **Jimmy Graham** (10). His 8 TDs also tied for the 2nd-most ever by an Eagles TE, behind **Pete Retzlaff** in 1965 (10)
- Ranked 3rd among NFL TEs in receptions (72), trailing only
 Travis Kelce (83) and Jack Doyle (80)
- Posted the 3rd-most receiving yards (824) by an NFL TE, behind Rob Gronkowski (1,084) and Travis Kelce (1,038)
- Caught the game-winning TD in **Super Bowl LII** at NE (2/4/18) on an 11-yard pass from **Nick Foles** that gave the Eagles a 38-33 lead with 2:21 remaining. Became the first Eagle with 7+ catches in back-to-back games of the same postseason since **Duce Staley** during the 2001 playoffs
- Registered a team-high 93 yards on 8 receptions in the 38-7 win vs. Min. (1/21/18) in the NFC Championship. His 93 receiving yards are the 3rd-most by a TE in Eagles postseason history, trailing only **Keith Jackson** on 1/5/91 vs. Washington (116) and 12/31/88 at Chicago (142)
- Caught a TD pass in 4 consecutive games from 10/8/17-10/29/17, becoming the first Eagles TE to accomplish that feat since Charle Young from 12/1/74-9/21/75 (also 4)

2016 - PHILADELPHIA EAGLES (14/12)

■ Led the Eagles with a career-high 78 receptions for 816 yards and 4 TDs. His 78 catches were the 2nd-most ever by an Eagles TE (**Keith Jackson** - 81 in 1988) and ranked 5th among NFL TEs that season, behind **Dennis Pitta** (86), **Travis Kelce** (85), **Kyle Rudolph** (83), and **Greg Olsen** (80)

5	

	201	4 GA	ME-B	Y-GAI	ME ST	ATIST	ics (PHI)		
					RE	SNAPS				
Date	Орр		GP/S	Rec	Yds	Avg	Lg	TD	No	Pct
Sep 7	Jax	W	1/1	3	77	25.7	26	1	52	60%
Sep 15	at Ind	W	1/0	4	86	21.5	27	0	52	76%
Sep 21	Was	W	1/0	2	14	7.0	10	0	38	52%
Sep 28	at SF	L	1/0	4	43	10.8	14	0	43	72%
Oct 5	StL	W	1/0	3	39	13.0	19	0	29	40%
Oct 12	NYG	W	1/0	3	47	15.7	23	1	30	42%
Oct 26	at Ari	L	1/1	5	48	9.6	15	0	47	51%
Nov 2	at Hou	W	1/0	1	4	4.0	4	0	24	29%
Nov 10	Car	W	1/0	1	17	17.0	17	0	31	50%
Nov 16	at GB	L	1/0	4	55	13.8	22	0	27	35%
Nov 23	Ten	W	1/1	4	30	7.5	10	0	26	30%
Nov 27	at Dal	W	1/0	0	0			0	20	26%
Dec 7	Sea	L	1/0	2	39	19.5	35t	1	25	54%
Dec 14	Dal	L	1/0	3	32	10.7	15	0	26	47%
Dec 20	at Was	L	1/1	15	115	7.7	16	0	70	78%
Dec 28	at NYG	W	1/1	4	56	14.0	19	0	47	64%
Totals			16/5	58	702	12.1	35t	3	587	50%

SEASON HIGHLIGHTS	(Continued)
--------------------------	-------------

- Ranked 1st among NFL TEs with 5.57 receptions per game, the 3rd-highest mark by any player in team history, trailing only **Brian Westbrook** in 2007 (6.00) and 2004 (5.62)
- Grabbed 13 receptions for 139 yards and tied a career high with 2 TDs from Carson Wentz vs. Dal. (1/1/17)

2015 - PHILADELPHIA EAGLES (15/7)

- Set a career high with 853 yards on 75 receptions, finishing
 2nd on the team in both categories
- Recorded 30 receptions over the last three games of the season, setting an Eagles record for the most catches over a three-game span
- Posted 450 receiving yards in the final four games of the 2015 season, joining **Jimmy Graham** as the only NFL TEs with at least 450 yards over a four-game span since 2013
- Became the first Eagles TE since Brent Celek in 2009 to register back-to-back 100+ yard games after tallying a career-high 152 yards at NYG (1/3/16)
- Caught 13 passes for 122 yards vs. Was. (12/26/15). Became just the fourth NFL TE since 1960 with multiple games with 13+ catches and 100+ yards, joining Jason Witten (4), Kellen Winslow Sr. (3) and Tony Gonzalez (3)

2014 - PHILADELPHIA EAGLES (16/5)

- Set a franchise record with 15 receptions and posted his first-career 100+ yard game (115) at Was. (12/20/14)
- Since 1950, only two NFL TEs have posted 15+ receptions in a single game: Ertz (15 12/20/14 at Was.) and Jason Witten (18 10/28/12 vs. NYG)

	201	3 GA	ME-B	Y-GAI	ME ST	ATIST	ICS (PHI)			
					RE	CEIVIN	G		SNAPS		
Date	Орр		GP/S	Rec	Yds	Avg	Lg	TD	No	Pct	
Sep 9	at Was	W	1/0	1	11	11.0	11	0	24	30%	
Sep 15	SD	L	1/0	2	58	29.0	31	0	12	20%	
Sep 19	KC	L	1/0	1	5	5.0	5	0	14	22%	
Sep 29	at Den	L	1/1	1	38	38.0	38	0	31	44%	
Oct 6	at NYG	W	1/0	2	38	19.0	24	0	33	41%	
Oct 13	at TB	W	1/0	3	13	4.3	6	0	42	62%	
Oct 20	Dal	L	1/0	3	33	11.0	21	0	23	29%	
Oct 27	NYG	L	1/0	1	5	5.0	5	0	27	44%	
Nov 3	at Oak	W	1/0	5	42	8.4	15t	1	35	59%	
Nov 10	at GB	W	1/0	0	0			0	33	54%	
Nov 17	Was	W	1/0	2	31	15.5	16	0	30	45%	
Dec 1	Ari	W	1/0	5	68	13.6	24t	2	38	49%	
Dec 8	Det	W	1/1	0	0			0	26	35%	
Dec 15	at Min	L	1/0	6	57	9.5	17	1	45	65%	
Dec 22	Chi	W	1/1	1	27	27.0	27	0	15	23%	
Dec 29	at Dal	W	1/0	3	43	14.3	17	0	22	33%	
Totals			16/3	36	469	13.0	38	4	450	41%	
				PLAY	OFFS						
Jan 4	N0	L	1/0	3	22	7.3	15	1	23	40%	
Totals			1/0	3	22	7.3	15	1	23	40%	

	MULTI-TOUCHDOWN GAMES (5)									
Date	TDs									
12/23/18	vs. Houston Texans (W, 32-30)	2								
11/11/18	vs. Dallas Cowboys (L, 20-27)	2								
10/12/17	at Carolina Panthers (W, 28-23)	2								
1/1/17	vs. Dallas Cowboys (W, 27-13)	2								
12/1/13	vs. Arizona Cardinals (W, 24-21)	2								





SEASON HIGHLIGHTS (Continued)

2013 - PHILADELPHIA EAGLES (16/3, 1/0)

- Hauled in a 3-yard TD pass from **Nick Foles** to put the team up, 24-23, in the fourth quarter of the NFC Wild Card playoff game vs. NO (1/4/14)
- Led the Eagles with 68 receiving yards while scoring a career-high-tying 2 TDs vs. Ari. (12/1/13). His performance marked the first multi-TD game by an Eagles TE in the regular season since **Chad Lewis** on 12/30/01 vs. NYG and the first by an Eagles rookie TE since **Keith Jackson** on 11/6/88 vs. L.A. Rams
- Recorded his first-career TD reception on a 15-yard throw from Nick Foles at Oak. (11/3/13)

COLLEGE HIGHLIGHTS

- Appeared in 38 games at Stanford and recorded 112 receptions for 1,434 yards and 15 TDs in three seasons
- As a junior, was a unanimous first-team All-American after leading all Stanford pass catchers and all FBS tight ends in receiving yards (898) and receptions (69), both school records at the position. Also named to the All-Pac-12 first team and Pac-12 All-Academic honorable mention team
- As a sophomore, appeared in 10 games (three starts) and hauled in 27 receptions for 343 yards and 4 TDs
- Caught 16 passes for 190 yards and 5 TDs in 13 games as a redshirt freshman. His 5 TDs ranked 3rd on the team, behind
 Doug Baldwin (9) and Coby Fleener (7)

TRANSACTIONS

2013 Drafted by PHI in 2nd round (35th overall)

Signed 4-year contract

1/25/16 Signed by PHI to 5-year extension through 2021



6-0 232 5th Year

DOB: Jan. 3, 1990 (Age 29)

Waynesville, Missouri

Waynesville **High School**



Northern Iowa UDFA ('12) by Cleveland **Acquired: FA-Pit-19**

A veteran linebacker and standout special teams player, L.J. Fort was signed by the Eagles during the 2019 offseason after spending three years (2016-18) with the Steelers. In 2018, Fort recorded career highs in defensive snaps (305, 29%) and special teams snaps (333, 73%). He played collegiately at Northern Iowa, where he was named FCS and Missouri Valley Conference Defensive Player of the Year as a senior in 2011.

MOST SPECIAL TEAMS SNAPS

STEELERS PLAYERS IN 2018

L.J. Fort	333 (73%)
Anthony Chickillo	327 (71%)
Tyler Matakevich	317 (69%)
Roosevelt Nix	316 (69%)
Jordan Dangerfield	315 (69%)

SEASON HIGHLIGHTS

2018 - PITTSBURGH STEELERS (15/2)

Played a career-high 305 defensive snaps (29%) and also led the team with a career-high 333 special teams snaps (73%). Finished with a career-high 43 tackles (34 solo), 3 TFLs, 1.0 sack, 1 FR and 4 special teams tackles

2017 - PITTSBURGH STEELERS (15/0, 1/0)

Ranked 4th on the team with 285 special teams snaps (65%) and posted the 2nd-most special teams tackles (7), trailing only Tyler Matakevich (11)

2016 - PITTSBURGH STEELERS (14/0, 2/0)

Appeared in the Steelers' 6th-most special teams snaps (208, 47%)

2012 - CLEVELAND BROWNS (16/1)

Played in a career-high 16 games as a rookie and produced 13 tackles (8 solo), 1.0 sack, 1 INT and 3 PDs

COLLEGE HIGHLIGHTS

Saw action in 50 games (34 starts) for Northern Iowa (2008-11) and finished his career with the 5thmost tackles (356) in school history

BIRDSEED

Fort, who is the son of Larry Fort Sr. and Amy Holloway, prepped at Waynesville (MO) High School. He was an all-state selection at tailback and first-team all-conference honoree as a LB and RB. Named the 2007 Missouri Class 5A Player of the Year, Fort totaled 2,152 rushing yards with 23 TDs and added 85 tackles, 8.0 sacks and 5 INTs (including 3 TDs) on defense as a senior.



@i_Serve24



@lifort

In 2018, Fort recorded career highs in defensive snaps (305, 29%) and special teams snaps (333, 73%).

Fort was named FCS and Missouri Valley Conference **Defensive Player of the** Year in 2011.

LB L.J. FORT 58



						CARE	ER ST <i>i</i>	\TISTI(CS								
			TACKLES						PASS D	EFENSE				FUMBLE	S	DEF SNAPS	
Team	GP/S	Total	Solo	Asst	TFL	Sacks	Int	Yds	Lg	TD	PD	QPH	FF	FR	Yds	No	Pct
Cleveland	16/1	13	8	5	1	1.0	1	10	10	0	3	3	0	0	0	97	8%
Seattle	1/0	0	0	0	0	0.0	0	0		0	0	0	0	0	0	0	0%
Pittsburgh	0/0	0	0	0	0	0.0	0	0		0	0	0	0	0	0	0	0%
Pittsburgh	14/0	2	2	0	0	0.0	0	0		0	0	1	0	0	0	42	4%
Pittsburgh	15/0	2	2	0	1	1.0	0	0		0	4	1	0	0	0	77	8%
Pittsburgh	15/2	43	34	9	3	1.0	0	0		0	0	5	0	1	0	305	29%
	61/3	60	46	14	5	3.0	1	10	10	0	7	10	0	1	0		
							PLAYO	FFS									
Pittsburgh	1/0	0	0	0	0	0.0	0	0		0	0	0	0	0	0	0	0%
Pittsburgh	2/0	0	0	0	0	0.0	0	0		0	0	0	0	0	0	0	0%
Pittsburgh	1/0	1	1	0	0	0.0	0	0		0	1	0	0	0	0	13	21%
1	4/0	1	1	0	0	0.0	0	0		0	1	0	0	0	0		
	Cleveland Seattle Pittsburgh Pittsburgh Pittsburgh Pittsburgh Pittsburgh Pittsburgh Pittsburgh Pittsburgh	Cleveland 16/1 Seattle 1/0 Pittsburgh 0/0 Pittsburgh 14/0 Pittsburgh 15/0 Pittsburgh 15/2 61/3 Pittsburgh 1/0 Pittsburgh 2/0 Pittsburgh 1/0	Cleveland 16/1 13 Seattle 1/0 0 Pittsburgh 0/0 0 Pittsburgh 14/0 2 Pittsburgh 15/0 2 Pittsburgh 15/2 43 61/3 60 Pittsburgh 1/0 0 Pittsburgh 1/0 1	Team GP/S Total Solo Cleveland 16/1 13 8 Seattle 1/0 0 0 Pittsburgh 0/0 0 0 Pittsburgh 14/0 2 2 Pittsburgh 15/0 2 2 Pittsburgh 15/2 43 34 61/3 60 46 Pittsburgh 1/0 0 0 Pittsburgh 2/0 0 0 Pittsburgh 1/0 1 1	Team GP/S Total Solo Asst Cleveland 16/1 13 8 5 Seattle 1/0 0 0 0 Pittsburgh 0/0 0 0 0 Pittsburgh 14/0 2 2 0 Pittsburgh 15/0 2 2 0 Pittsburgh 15/2 43 34 9 61/3 60 46 14 Pittsburgh 1/0 0 0 0 Pittsburgh 2/0 0 0 0 Pittsburgh 1/0 1 1 0	Team GP/S Total Solo Asst TFL Cleveland 16/1 13 8 5 1 Seattle 1/0 0 0 0 0 Pittsburgh 0/0 0 0 0 0 Pittsburgh 14/0 2 2 0 0 Pittsburgh 15/2 43 34 9 3 61/3 60 46 14 5 Pittsburgh 1/0 0 0 0 0 Pittsburgh 2/0 0 0 0 0 Pittsburgh 1/0 1 1 0 0	Team GP/S Total Solo Asst TFL Sacks Cleveland 16/1 13 8 5 1 1.0 Seattle 1/0 0 0 0 0 0.0 Pittsburgh 0/0 0 0 0 0 0.0 Pittsburgh 15/0 2 2 0 1 1.0 Pittsburgh 15/2 43 34 9 3 1.0 61/3 60 46 14 5 3.0 Pittsburgh 1/0 0 0 0 0.0 Pittsburgh 1/0 0 0 0 0.0 Pittsburgh 1/0 1 1 0 0 0.0	TACKLES Team GP/S Total Solo Asst TFL Sacks Int Cleveland 16/1 13 8 5 1 1.0 1 Seattle 1/0 0 0 0 0 0.0 0 Pittsburgh 0/0 0 0 0 0.0 0 Pittsburgh 15/0 2 2 0 0 0 0 Pittsburgh 15/2 43 34 9 3 1.0 0 Pittsburgh 1/0 6 46 14 5 3.0 1 PLAYO Pittsburgh 1/0 0 0 0 0.0 0 0 Pittsburgh 1/0 0 0 0 0.0 0 0 Pittsburgh 1/0 1 1 0 0 0.0 0	TACKLES Team GP/S Total Solo Asst TFL Sacks Int Yds Cleveland 16/1 13 8 5 1 1.0 1 10 Seattle 1/0 0 0 0 0 0.0 0 0 Pittsburgh 0/0 0 0 0 0.0 0 0 Pittsburgh 15/0 2 2 0 0 0 0 Pittsburgh 15/2 43 34 9 3 1.0 0 0 61/3 60 46 14 5 3.0 1 10 Pittsburgh 1/0 0 0 0 0.0 0 0 Pittsburgh 1/0 0 0 0 0.0 0 0 0 Pittsburgh 1/0 0 0 0 0 0 0 0 0	Team GP/S Total Solo Asst TFL Sacks Int Yds Lg Cleveland 16/1 13 8 5 1 1.0 1 10 10 Seattle 1/0 0 0 0 0.0 0	Team GP/S Total Solo Asst TFL Sacks Int Yds Lg TD Cleveland 16/1 13 8 5 1 1.0 1 10 10 0 Seattle 1/0 0 0 0 0.0 0 0 0 0 Pittsburgh 0/0 0 0 0 0.0 0 0 0 Pittsburgh 14/0 2 2 0 0 0.0 0 0 Pittsburgh 15/2 43 34 9 3 1.0 0 0 Pittsburgh 1/0 0 46 14 5 3.0 1 10 0 Pittsburgh 1/0 0 0 0 0.0 0 0 0 Pittsburgh 1/0 0 0 0 0.0 0 0 <t< td=""><td>Team GP/S Total Solo Asst TFL Sacks Int Yds Lg TD PD Cleveland 16/1 13 8 5 1 1.0 1 10 10 0 3 Seattle 1/0 0 0 0 0.0 0 0 0 0 0 Pittsburgh 0/0 0 0 0 0 0 0 0 0 Pittsburgh 14/0 2 2 0 0 0 0 0 0 Pittsburgh 15/0 2 2 0 1 1.0 0 0 4 Pittsburgh 15/2 43 34 9 3 1.0 0 0 0 61/3 60 46 14 5 3.0 1 10 10 0 7 Pittsburgh</td><td>Team GP/S Total Solo Asst TFL Sacks Int Yds Lg TD PD QPH Cleveland 16/1 13 8 5 1 1.0 1 10 10 0 3 3 Seattle 1/0 0 0 0 0.0 0 0 0 0 0 Pittsburgh 0/0 0 0 0.0 0.0 0 0 0 0 Pittsburgh 14/0 2 2 0 0 0 0 0 0 1 Pittsburgh 15/0 2 2 0 1 1.0 0 0 4 1 Pittsburgh 15/2 43 34 9 3 1.0 0 0 0 5 Pittsburgh 1/0 0 46 14 5 3.0 1</td><td>Team GP/S Total Solo Asst TFL Sacks Int Yds Lg TD PD QPH FF Cleveland 16/1 13 8 5 1 1.0 1 10 10 0 3 3 0 Seattle 1/0 0</td><td>Team GP/S Total Solo Asst TFL Sacks Int Yds Lg TD PD QPH FF FR Cleveland 16/1 13 8 5 1 1.0 1 10 10 0 3 3 0 0 Seattle 1/0 0</td><td>Team GP/S Total Solo Asst TFL Sacks Int Yds Lg TD PD QPH FF FR Yds Cleveland 16/1 13 8 5 1 1.0 1 10 0 0 3 3 0 0 0 Seattle 1/0 0</td><td>Team GP/S Total Solo Asst TFL Sacks Int Yds Lg TD PD QPH FF FR Yds No Cleveland 16/1 13 8 5 1 1.0 1 10 10 0 3 3 0 0 0 97 Seattle 1/0 0</td></t<>	Team GP/S Total Solo Asst TFL Sacks Int Yds Lg TD PD Cleveland 16/1 13 8 5 1 1.0 1 10 10 0 3 Seattle 1/0 0 0 0 0.0 0 0 0 0 0 Pittsburgh 0/0 0 0 0 0 0 0 0 0 Pittsburgh 14/0 2 2 0 0 0 0 0 0 Pittsburgh 15/0 2 2 0 1 1.0 0 0 4 Pittsburgh 15/2 43 34 9 3 1.0 0 0 0 61/3 60 46 14 5 3.0 1 10 10 0 7 Pittsburgh	Team GP/S Total Solo Asst TFL Sacks Int Yds Lg TD PD QPH Cleveland 16/1 13 8 5 1 1.0 1 10 10 0 3 3 Seattle 1/0 0 0 0 0.0 0 0 0 0 0 Pittsburgh 0/0 0 0 0.0 0.0 0 0 0 0 Pittsburgh 14/0 2 2 0 0 0 0 0 0 1 Pittsburgh 15/0 2 2 0 1 1.0 0 0 4 1 Pittsburgh 15/2 43 34 9 3 1.0 0 0 0 5 Pittsburgh 1/0 0 46 14 5 3.0 1	Team GP/S Total Solo Asst TFL Sacks Int Yds Lg TD PD QPH FF Cleveland 16/1 13 8 5 1 1.0 1 10 10 0 3 3 0 Seattle 1/0 0	Team GP/S Total Solo Asst TFL Sacks Int Yds Lg TD PD QPH FF FR Cleveland 16/1 13 8 5 1 1.0 1 10 10 0 3 3 0 0 Seattle 1/0 0	Team GP/S Total Solo Asst TFL Sacks Int Yds Lg TD PD QPH FF FR Yds Cleveland 16/1 13 8 5 1 1.0 1 10 0 0 3 3 0 0 0 Seattle 1/0 0	Team GP/S Total Solo Asst TFL Sacks Int Yds Lg TD PD QPH FF FR Yds No Cleveland 16/1 13 8 5 1 1.0 1 10 10 0 3 3 0 0 0 97 Seattle 1/0 0

 п	nı	71	\mathbf{n}	7.1	L ST			ЮG
ш	ш	ш	ШA	1:1	- 91	ALL	ЭЩ	6

Special Teams Tackles: <u>17</u> - 2018 (4), 2017 (7), 2016 (1), 2012 (5)

CAREER HIGHS									
Tackles	12	12/2/18 vs. LAC							
Sacks	1.0	3x, last: 10/7/18 vs. Atl.							
INTs	1	9/9/12 vs. Phi.							
PDs	2	9/9/12 vs. Phi.							
FFs									
FRs	1	10/7/18 vs. Atl.							



COLLEGE HIGHLIGHTS (Continued)

Named FCS and Missouri Valley Conference Defensive Player of the Year and earned first-team All-MVC honors after leading the FCS with 184 tackles as a senior in 2011. Earned second-team All-MVC honors as a junior in 2010

TRANSACTIONS

2012	Signed by CLE as undrafted free agent
9/1/13	Waived by CLE
1/1/14	Signed by DEN
8/30/14	Waived by DEN
10/21/14	Signed by SEA to practice squad
10/29/14	Activated by SEA from practice squad
	to 53-man roster
11/4/14	Waived by SEA
11/6/14	Signed by SEA to practice squad
11/11/14	Released by SEA from practice squad
11/26/14	Signed by CIN to practice squad
1/5/15	Signed by CIN
4/29/15	Waived by CIN
8/4/15	Signed by NE
8/18/15	Waived by NE
8/19/15	Acquired by PIT off waivers
9/5/15	Waived by PIT
9/6/15	Signed by PIT to practice squad
12/28/15	Activated by PIT from practice squad
	to 53-man roster
11/12/16	Waived by PIT
11/15/16	Signed by PIT
9/12/17	Waived by PIT
9/13/17	Signed by PIT to practice squad
9/23/17	Activated by PIT from practice squad
	to 53-man roster
3/14/19	Signed by PHI to 3-year contract

LB L.J. FORT 58



	2	018	GAMI	E-BY	-GAN	IE ST	ATI	STIC	S (F	PIT)						
Date	Opp)	GP/S	Tot	Solo	Sk	Int	PD	FF	FR	Snaps	Pct				
Sep 9	at Cle	Т	1/0	0	0	0.0	0	0	0	0	0	0%				
Sep 16	KC	L	1/0	0	0	0.0	0	0	0	0	0	0%				
Sep 24	at TB	W	1/0	0	0	0.0	0	0	0	0	0	0%				
Sep 30	Bal	L	1/0	3	3	0.0	0	0	0	0	11	15%				
Oct 7	Atl	W	1/0	6	6	1.0	0	0	0	1	27	38%				
Oct 14	at Cin	W	0/0			- 1	NACT	TIVE (٩NKL	.E)						
Oct 28	Cle	W	1/0	2	2	0.0	0	0	0	0	21	33%				
Nov 4	at Bal	W	1/0	0	0	0.0	0	0	0	0	27	44%				
Nov 8	Car	W	1/0	2	2	0.0	0	0	0	0	9	16%				
Nov 18	at Jax	W	1/0	1	1	0.0	0	0	0	0	14	20%				
Nov 25	at Den	L	1/0	4	3	0.0	0	0	0	0	17	30%				
Dec 2	LAC	L	1/0	12	9	0.0	0	0	0	0	52	83%				
Dec 9	at Oak	L	1/1	4	3	0.0	0	0	0	0	52	78%				
Dec 16	NE	W	1/0	0	0	0.0	0	0	0	0	3	5%				
Dec 23	at NO	L	1/0	1	1	0.0	0	0	0	0	23	35%				
Dec 30	Cin	W	1/1	8	4	0.0	0	0	0	0	49	100%				
Totals			15/2	43	34	1.0	0	0	0	1	305	29%				

	2017 GAME-BY-GAME STATISTICS (PIT)												
Date	Opp	,	GP/S	Tot	Solo	Sk	Int	PD	FF	FR	Snaps	Pct	
Sep 10	at Cle	W	1/0	0	0	0.0	0	0	0	0	1	2%	
Sep 17	Min	W				STEEL	ERS	PRAC	TICE	SQU	AD		
Sep 24	at Chi	L	1/0	0	0	0.0	0	0	0	0	1	2%	
Oct 1	at Bal	W	1/0	0	0	0.0	0	0	0	0	0	0%	
Oct 8	Jax	L	1/0	0	0	0.0	0	0	0	0	1	2%	
Oct 15	at KC	W	1/0	0	0	0.0	0	0	0	0	0	0%	
Oct 22	Cin	W	1/0										
Oct 29	at Det	W	1/0	0	0	0.0	0	0	0	0	1	1%	
Nov 12	at Ind	W	1/0	0	0	0.0	0	0	0	0	0	0%	
Nov 16	Ten	W	1/0	0	0	0.0	0	0	0	0	0	0%	
Nov 26	GB	W	1/0	0	0	0.0	0	0	0	0	0	0%	
Dec 4	at Cin	W	1/0	1	1	0.0	0	1	0	0	17	27%	
Dec 10	Bal	W	1/0	0	0	0.0	0	1	0	0	8	13%	
Dec 17	NE	L	1/0	0	0	0.0	0	0	0	0	15	25%	
Dec 25	at Hou	W	1/0	0	0	0.0	0	1	0	0	12	22%	
Dec 31	Cle	W	1/0	1	1	1.0	0	1	0	0	20	31%	
Totals			15/0	2	2	1.0	0	4	0	0	77	8%	
	PLAYOFFS												
Jan 14	Jax	L	1/0	1	1	0.0	0	1	0	0	13	21%	
Totals			1/0	1	1	0.0	0	1	0	0	13	21%	

	2	016	GAMI	E-BY	-GAN	IE ST	ATI	STIC	S (F	PIT)			
Date	Opp	,	GP/S	Tot	Solo	Sk	Int	PD	FF	FR	Snaps	Pct	
Sep 12	at Was	W	1/0	1	1	0.0	0	0	0	0	4	7%	
Sep 18	Cin	W	1/0	0	0	0.0	0	0	0	0	1	1%	
Sep 25	at Phi	L	1/0	1	1	0.0	0	0	0	0	33	51%	
Oct 2	KC	W	1/0	0	0	0.0	0	0	0	0	3	4%	
Oct 9	NYJ	W	1/0	0	0	0.0	0	0	0	0	0	0%	
Oct 16	at Mia	L	1/0	0	0	0.0	0	0	0	0	1	1%	
Oct 23	NE	L	1/0	0	0	0.0	0	0	0	0	0	0%	
Nov 6	at Bal	L	0/0				11	NACT					
				NOT	ON NI	FL ROS	STER						
Nov 20	at Cle	W	1/0	0	0	0.0	0	0	0	0	0	0%	
Nov 24	at Ind	W	1/0	0	0	0.0	0	0	0	0	0	0%	
Dec 4	NYG	W	1/0	0	0	0.0	0	0	0	0	0	0%	
Dec 11	at Buf	W	1/0	0	0	0.0	0	0	0	0	0	0%	
Dec 18	at Cin	W	1/0	0	0	0.0	0	0	0	0	0	0%	
Dec 25	Bal	W	1/0	0	0	0.0	0	0	0	0	0	0%	
Jan 1	Cle	W	1/0	0	0	0.0	0	0	0	0	0	0%	
Totals			14/0	2	2	0.0	0	0	0	0	42	4%	
					PLAY	OFFS	;						
Jan 8	Mia	W	1/0	0	0	0.0	0	0	0	0	0	0%	
Jan 15	at KC	W	1/0	0	0	0.0	0	0	0	0	0	0%	
Jan 22	at NE	L	0/0				11	NACT	IVE				
Totals			2/0	0	0	0.0	0	0	0 0 0 0 0 0 IACTIVE 0 0 0 0 0 0 0 0 0 0 0 0 0 0 0 0 0				

2015 GAME-BY-GAME STATISTICS (PIT)													
Date	Opp	,	GP/S	Tot	Solo	Sk	Int	PD	FF	FR	Snaps	Pct	
Sep 10	at NE	L				STEEL	ERS	PRAC	TICE	SQU	AD		
Sep 20	SF	W				STEEL	ERS	PRAC	TICE	SQU	AD		
Sep 27	at StL	W				STEEL	ERS	PRAC	TICE	SQU	AD		
Oct 1	Bal	L				STEEL	ERS	PRAC	TICE	SQU	AD		
Oct 12	at SD	W				STEEL	ERS	PRAC	TICE	SQU	AD		
Oct 18	Ari	W				STEEL	ERS	PRAC	TICE	SQU	AD		
Oct 25	at KC	L				STEEL	ERS	PRAC	TICE	SQU	AD		
Nov 1	Cin	L		STEELERS PRACTICE SQUAD									
Nov 8	Oak	W				STEEL	ERS	PRAC	TICE	SQU	AD		
Nov 15	Cle	W				STEEL	ERS	PRAC	CTICE	SQU	AD		
Nov 29	at Sea	L				STEEL	ERS	PRAC	CTICE	SQU	AD		
Dec 6	Ind	W				STEEL	ERS	PRAC	CTICE	SQU	AD		
Dec 13	at Cin	W				STEEL	ERS	PRAC	CTICE	SQU	AD		
Dec 20	Den	W				STEEL	ERS	PRAC	CTICE	SQU	AD		
Dec 27	at Bal	L				STEEL	ERS	PRAC	CTICE	SQU	AD		
Jan 3	at Cle	W	0/0				11	NACT	IVE				
Totals			0/0	0	0	0.0	0	0	0	0	0	0%	
					PLAY	OFFS							
Jan 9	at Cin	W	0/0				11	NACT	IVE				
Jan 17	at Den	L	1/0	0	0	0.0	0	0	0	0	0	0%	
Totals			1/0	0	0	0.0	0	0	0	0	0	0%	

LB L.J. FORT 58



	2	014	GAME	-BY	GAN	IE ST	ATIS	STIC	S (S	EA)					
Date	Opp)	GP/S	Tot	Solo	Sk	Int	PD	FF	FR	Snaps	Pct			
				NOT	ON N	FL ROS	STER								
				NOT	ON N	FL ROS	STER								
				NOT	ON N	FL ROS	STER								
				NOT	ON N	FL ROS	STER								
NOT ON NFL ROSTER															
NOT ON NFL ROSTER NOT ON NFL ROSTER															
Oct 26	at Car	W		NOT ON NFL ROSTER SEAHAWKS PRACTICE SQUAD											
Nov 2	Oak	W	1/0	0	0	0.0	0	0	0	0					
Nov 9	NYG	W				SEAHA	WKS	PRA	CTICE	SQL	JAD				
	RELE	ASEI	D BY SE	ATTLE	FRON	1 PRA	CTICE	SQU	AD (1	1/11/	14)				
	SI	GNE	BY BE	NGAL:	S TO P	RACTI	CE SO	QAUQ	[11/2	26/14)				
Nov 30	at TB	W				BENG	ALS	PRAC	TICE	SQU	ΔD				
Dec 7	Pit	L				BENG	ALS	PRAC	TICE	SQU	ΔD				
Dec 14	at Cle	W				BENG	ALS	PRAC	TICE	SQU	ΔD				
Dec 22	Den	W				BENG	ALS	PRAC	TICE	SQU	ΔD				
Dec 28	at Pit	L				BENG	ALS	PRAC	TICE	SQU	ΔD				
Totals			1/0	0	0	0.0	0	0	0	0	0	0%			

	2012 GAME-BY-GAME STATISTICS (CLE)													
Date	Opp)	GP/S	Tot	Solo	Sk	Int	PD	FF	FR	Snaps	Pct		
Sep 9	Phi	L	1/1	2	2	1.0	1	2	0	0	37	39%		
Sep 16	at Cin	L	1/0	0	0	0.0	0	0	0	0	0	0%		
Sep 23	Buf	L	1/0	0	0	0.0	0	0	0	0	0	0%		
Sep 27	at Bal	L	1/0	1	0	0.0	0	0	0	0	2	2%		
Oct 7	at NYG	L	1/0	9	5	0.0	0	0	0	0	38	51%		
Oct 14	Cin	W	1/0	0	0	0.0	0	0	0	0	0	0%		
Oct 21	at Ind	L	1/0	0	0	0.0	0	0	0	0	0	0%		
Oct 28	SD	W	1/0	0	0	0.0	0	0	0	0	0	0%		
Nov 4	Bal	L	1/0	0	0	0.0	0	0	0	0	0	0%		
Nov 18	at Dal	L	1/0	0	0	0.0	0	0	0	0	1	1%		
Nov 25	Pit	W	1/0	0	0	0.0	0	0	0	0	1	2%		
Dec 2	at Oak	W	1/0	0	0	0.0	0	0	0	0	0	0%		
Dec 9	KC	W	1/0	0	0	0.0	0	0	0	0	0	0%		
Dec 16	Was	L	1/0	0	0	0.0	0	0	0	0	0	0%		
Dec 23	at Den	L	1/0	0	0	0.0	0	0	0	0	2	2%		
Dec 30	at Pit	L	1/0	1	1	0.0	0	1	0	0	16	28%		
Totals			16/1	13	8	1.0	1	3	0	0	97	8%		

LB NATHAN GERRY 47



6-2 230 and Year

DOB: Feb. 23, 1995 (Age 24)

Sioux Falls, South Dakota

Washington High School



Nebraska

D5b-17 (184th overall) by Philadelphia

MOST INTERCEPTIONS

NCAA SAFETIES (2014-16)

14	Gerod Holliman (Louisville)
14	Xavier Woods (La. Tech)
13	Nathan Gerry (Nebraska)
13	Dylan Haines (Texas)

THREE-STEP DROP

First job: Host at Famous Dave's

Best player he ever lined up against: Vikings RB Ameer Abdullah

Player he models his game after: Vikings S Harrison Smith

Moment left star struck:

"My first preseason game. I was on the sidelines and Green Bay made a play on our sideline and I was like, 'Oh wow, that's Clay Matthews.' That was probably the first time I was really star struck."

Favorite Quote: "A winner never quits and a quitter nevers wins."

Nathan Gerry (pronounced GARY) was selected by the Eagles in the 5th round (184th overall) of the 2017 NFL Draft. Formerly a safety at Nebraska, Gerry made the transition to linebacker as a rookie and has seen the majority of his action on Philadelphia's special teams units. In 2018, Gerry recorded 18 tackles (13 solo), 1 INT, 1 PD and 4 special teams tackles in a career-high 13 games (2 starts).

SPECIAL TEAMS SNAPS

EAGLES PLAYERS IN 2018

LaRoy Reynolds	359 (83%)
Kamu Grugier-Hill	344 (79%)
Nathan Gerry	257 (59%)
D.J. Alexander	237 (55%)
Wendell Smallwood	214 (49%)

SEASON HIGHLIGHTS

2018 - PHILADELPHIA EAGLES (13/2, 2/0)

- Recorded his 1st career INT when he picked off Redskins QB **Mark**Sanchez in the 28-13 win vs. Was. [12/3/18]
- Started and recorded career highs in tackles (4) and defensive snaps played (33) in the 25-22 win vs. NYG (11/25/18)

2017 - PHILADELPHIA EAGLES (10/1, 3/0)

- Finished tied for 6th on the team with 181 special teams snaps and registered 6 special teams tackles
- Saw the first defensive action of his NFL career vs. Dal. (12/31/17) and recorded 1 solo tackle and 1 PD

COLLEGE HIGHLIGHTS

- Named a Bednarik Award semifinalist, earned All-America and first-team All-Big Ten honors as a senior in 2016
- Played in 11 games (all starts) and finished 2nd on the team with 74 tackles. Added 4 INTs for the thirdconsecutive season

LB NATHAN GERRY 47



	CAREER STATISTICS																	
					TACKLES	;				PASS D	EFENSE			F	UMBLE	S	DEF S	NAPS
Year	Team	GP/S	Total	Solo	Asst	TFL	Sacks	Int	Yds	Lg	TD	PD	QPH	FF	FR	Yds	No	Pct
2017	Philadelphia	10/1	1	1	0	0	0.0	0	0		0	1	0	0	0	0	20	2%
2018	2018 Philadelphia 13/2 18 13 5 0 0.0 1 8 8 0 1 0 0 0 0 134 13%													13%				
Totals		23/3	19	14	5	0	0.0	1	8	8	0	2	0	0	0	0		
								PLAYO	FFS									
2017	Philadelphia	3/0	0	0	0	0	0.0	0	0		0	0	0	0	0	0	1	1%
2018	Philadelphia	2/0	0	0	0	0	0.0	0	0		0	0	0	0	0	0	5	4%
Totals		5/0	0	0	0	0	0.0	0	0		0	0	0	0	0	0		
							DDITIO	NAL O	TATIO	TIOO								

ADDITIONAL STATISTICS

Special Teams Tackles: <u>10</u> - 2018 (4), 2017 (6) **Postseason Special Teams Tackles:** <u>1</u> - 2018 (1)

	CAREER	HIGHS
Tackles	5	2x, last: 12/16/18 at LAR
Sacks		
INTs	1	12/3/18 vs. Was.
PDs	1	2x, last: 9/6/18 vs. Atl.
FFs		
FRs		

COLLEGE HIGHLIGHTS (Continued)

- Voted third-team All-Big Ten by the media as a junior in 2015 after leading the Huskers with 79 tackles and 4 INTs
- Earned Honorable Mention All-Big Ten accolades as a sophomore in 2014. Started every game and led Nebraska with a career-high 5 INTs, all in conference games. Totaled a career-high 15 tackles and an INT at Iowa (11/28/14) to earn Big Ten Defensive Player of the Week honors

TRANSACTIONS

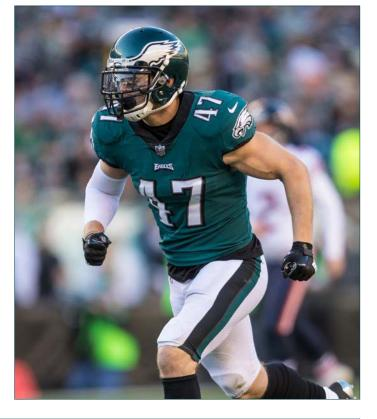
2017 Drafted by PHI in 5th round (184th overall)

Signed 4-year contract

9/2/17 Waived by PHI

9/4/17 Signed by PHI to practice squad

10/19/17 Signed by PHI from practice squad to active roster



BIRDSEED

Gerry is the son of Kelli and Brian Gerry. During college, Gerry majored in sociology and volunteered his time with team hospital visits, Big Brothers/Big Sisters and Uplifting Athletes.

Gerry helped lead Washington (SD) High School's football team to a 48-3 record and three state championships. He was a two-way starter, playing running back and wide receiver. Gerry also handled kicking and punting duties as a senior.

Gerry was also a track standout in high school, winning his second straight 200-meter state title as a senior as well as the 100-meter event. Gerry set the state record in the 200 meters with a time of 21.52.





@nathangerry

LB NATHAN GERRY 47



	2	018	GAMI	E-BY	-GAN	IE ST	ATIS	STIC	S (F	HI)			
Date	Opp	,	GP/S	Tot	Solo	Sk	Int	PD	FF	FR	Snaps	Pct	
Sep 6	Atl	W	1/1	1	1	0.0	0	1	0	0	26	37%	
Sep 16	at TB	L	1/0	0	0	0.0	0	0	0	0	4	7%	
Sep 23	Ind	W	1/0	0	0	0.0	0	0	0	0	0	0%	
Sep 30	at Ten	L	1/0	0	0	0.0	0	0	0	0	1	1%	
Oct 7	Min	L	1/0	0	0	0.0	0	0	0	0	0	0%	
Oct 11	at NYG	W	0/0			INA	CTIVE	(AN	KLE, I	KNEE	[]		
Oct 21	Car	L	0/0	, , ,									
Oct 28	at Jax	W	0/0										
Nov 11	Dal	L	1/0	0	0	0.0	0	0	0	0	2	3%	
Nov 18	at NO	L	1/0	1	0	0.0	0	0	0	0	8	11%	
Nov 25	NYG	W	1/1	4	2	0.0	0	0	0	0	33	53%	
Dec 3	Was	W	1/0	2	2	0.0	1	0	0	0	11	24%	
Dec 9	at Dal	L	1/0	5	4	0.0	0	0	0	0	29	29%	
Dec 16	at LAR	W	1/0	5	4	0.0	0	0	0	0	20	26%	
Dec 23	Hou	W	1/0	0	0	0.0	0	0	0	0	0	0%	
Dec 30	at Was	W	1/0	0	0	0.0	0	0	0	0	0	0%	
Totals			13/2	18	13	0.0	1	1	0	0	134	13%	
					PLAY	OFFS	;						
Jan 6	at Chi	W	1/0	0	0	0.0	0	0	0	0	0	0%	
Jan 13	at NO	L	1/0	0	0	0.0	0	0	0	0	5	6%	
Totals			2/0	0	0	0.0	0	0	0	0	5	4%	

	2	017	GAMI	E-BY	-GAN	IE ST	ATIS	STIC	S (F	HI)		
Date	Opp	,	GP/S	Tot	Solo	Sk	Int	PD	FF	FR	Snaps	Pct
Sep 10	at Was	W				EAG	LES P	RAC1	TICE S	SQUA	D	
Sep 17	at KC	L				EAG	LES P	RACT	TICE S	SQUA	D	
Sep 24	NYG	W				EAG	LES P	'RAC1	TICE S	SQUA	D	
Oct 1	at LAC	W				EAG	LES P	'RAC1	TICE S	SQUA	D	
Oct 8	Ari	W				EAG	LES P	RACT	TICE S	SQUA	D	
Oct 12	at Car	W				EAG	LES P	'RAC1	TICE S	SQUA	D	
Oct 23	Was	W	1/0	0	0	0.0	0	0	0	0	0	0%
Oct 29	SF	W	1/0	0	0	0.0	0	0	0	0	0	0%
Nov 5	Den	W	1/0	0	0	0.0	0	0	0	0	0	0%
Nov 19	at Dal	W	1/0	0	0	0.0	0	0	0	0	0	0%
Nov 26	Chi	W	1/0	0	0	0.0	0	0	0	0	0	0%
Dec 3	at Sea	L	1/0	0	0	0.0	0	0	0	0	0	0%
Dec 10	at LAR	W	1/0	0	0	0.0	0	0	0	0	0	0%
Dec 17	at NYG	W	1/0	0	0	0.0	0	0	0	0	0	0%
Dec 25	Oak	W	1/0	0	0	0.0	0	0	0	0	0	0%
Dec 31	Dal	L	1/1	1	1	0.0	0	1	0	0	20	29%
Totals			10/1	1	1	0.0	0	1	0	0	20	2%
				ا	PLAY	OFFS						
Jan 13	Atl	W	1/0	0	0	0.0	0	0	0	0	0	0%
Jan 21	Min	W	1/0	0	0	0.0	0	0	0	0	1	1%
Feb 4	at NE	W	1/0	0	0	0.0	0	0	0	0	0	0%
Totals			3/0	0	0	0.0	0	0	0	0	1	1%

WR SHELTON GIBSON 18





DOB: March 20, 1995 (Age 24)

Cleveland, A

Cleveland Heights High School



West Virginia D5a-17 (166th overall) by Philadelphia

MOST RECEIVING TDS

BIG 12 CONFERENCE PLAYERS (2015-16)

17	Shelton Gibson (WVU)
19	K.D. Cannon (Baylor)
20	James Washington (050)
20	Corey Coleman (Baylor)
21	Dede Westbrook (Oklahoma)

THREE-STEP DROP

Nickname: Gibby

First job: Busboy and dishwasher at Asian stir-fry restaurant

Favorite movies: Rugrats in Paris and Homeward Bound: The Incredible Journey

Favorite TV show: Quantico

Favorite meal: Hot wings and fries with ranch dressing

Three favorite throwback jerseys:
Michael Jordan, Space Jam
Tune Squad; LeBron James,
Cleveland Cavaliers; Coco Crisp,
Cleveland Indians



As a junior at WVU in 2016, Gibson produced career highs in both receptions (43) and receiving yards (951).

HIGHEST RECEIVING AVG.

NCAA PLAYERS (2015-16)

Jalen Robinette (Air Force)	26.2
Shelton Gibson (WVU)	23.0
Mack Hollins (UNC)	22.9
Chris Moore (Cincinnati)	21.8
Bryce Treggs (California)	21.2

(min. 40 receptions)

SEASON HIGHLIGHTS

2018 - PHILADELPHIA EAGLES (15/0, 2/0)

 Hauled in a career-long 48-yard reception from QB Carson Wentz vs. Min. (10/7/18)

2017 - PHILADELPHIA EAGLES (5/0. 3/0)

- Saw action primarily as a gunner on the punt team in the second half of the season. Played 44 special teams snaps and posted 1 special teams tackle
- Made his NFL debut in the 31-3 win vs. Chi. (11/26/17)

COLLEGE HIGHLIGHTS

- Totaled 84 receptions for 1,898 yards (22.6 avg.) and 17 TDs in 38 career games at West Virginia. Also recorded 53 kickoff returns for 1,244 yards (23.5 avg.)
- Earned second-team All-Big 12 honors after ranking 4th in the NCAA in receiving average (22.1) as a junior in 2016. Registered career highs in receptions (43) and receiving yards (951)

WR SHELTON GIBSON 18



	CAREER STATISTICS								
				RE	CEIVIN	G		OFF SNAPS	
Year	Team	GP/S	Rec	Yds	Avg	Lg	TD	No	Pct
2017	Philadelphia	5/0	2	11	5.5	6	0	17	2%
2018	Philadelphia	15/0	1	48	48.0	48	0	64	6%
Totals 20		20/0	3	59	19.7	48	0		
			PLAY	OFFS					
2017	Philadelphia	3/0	0	0			0	0	0%
2018	Philadelphia	2/0	0	0			0	0	0%
Totals		5/0	0	0			0		

ADDITIONAL STATISTICS

Kickoff Returns: <u>3-57</u> - 2018 *(3-57)*

Special Teams Tackles: <u>3</u> - 2018 (2), 2017 (1)

CAREER HIGHS						
Receptions	2	12/31/17 vs. Dal.				
Receiving Yards	48	10/7/18 vs. Min.				
Receiving Long	48	10/7/18 vs. Min.				
Receiving TDs						



COLLEGE HIGHLIGHTS (Continued)

 Named All-Big 12 Honorable Mention as a sophomore in 2015 after ranking 2nd in the NCAA in receiving average (23.97), trailing only Eagles teammate Mack Hollins (24.8)

TRANSACTIONS

2017

Drafted by PHI in 5th round (166th overall) Signed 4-year contract

BIRDSEED

Gibson is the son of Shalett and Shelton Gibson and has four siblings. He majored in multi-disciplinary studies.

Gibson prepped at Cleveland Heights HS (Cleveland, OH), where he finished with 700 receiving yards as a senior while scoring as a receiver, rusher, kickoff returner, punt returner and passed for a TD.

Gibson also lettered in track and field, participating in sprints and relays.



	201	8 GA	ME-B	Y-GAI	ME ST	ATIST	ICS (PHI)		
					RE	CEIVIN	G		SN	APS
Date	Орр		GP/S	Rec	Yds	Avg	Lg	TD	No	Pct
Sep 6	Atl	W	1/0	0	0			0	4	6%
Sep 16	at TB	L	1/0	0	0			0	35	44%
Sep 23	Ind	W	1/0	0	0			0	1	1%
Sep 30	at Ten	L	1/0	0	0			0	3	4%
Oct 7	Min	L	1/0	1	48	48.0	48	0	9	15%
Oct 11	at NYG	W	1/0	0	0			0	4	6%
Oct 21	Car	L	1/0	0	0			0	2	3%
Oct 28	at Jax	W	1/0	0	0			0	2	3%
Nov 11	Dal	L	1/0	0	0			0	1	2%
Nov 18	at NO	L	1/0	0	0			0	0	0%
Nov 25	NYG	W	1/0	0	0			0	0	0%
Dec 3	Was	W	1/0	0	0			0	3	4%
Dec 9	at Dal	L	1/0	0	0			0	0	0%
Dec 16	at LAR	W	1/0	0	0			0	0	0%
Dec 23	Hou	W	1/0	0	0			0	0	0%
Dec 30	at Was	W	0/0			11	NACTIV	E		
Totals			15/0	1	48	48.0	48	0	64	6%
				PLAY	OFFS					
Jan 6	at Chi	W	1/0	0	0			0	0	0%
Jan 13	at NO	L	1/0	0	0			0	0	0%
Totals			2/0	0	0			0	0	0%

	201	8 GA	ME-B	Y-GAI	NE ST	ATIST	ics (PHI)		
					RE	CEIVIN	G		SN	APS
Date	Орр		GP/S	Rec	Yds	Avg	Lg	TD	No	Pct
Sep 10	at Was	W	0/0		•	11	NACTIV	E		
Sep 17	at KC	L	0/0			11	NACTIV	E		
Sep 24	NYG	W	0/0			11	NACTIV	E		
Oct 1	at LAC	W	0/0			11	NACTIV	E		
Oct 8	Ari	W	0/0			11	NACTIV	E		
Oct 12	at Car	W	0/0			11	NACTIV	E		
Oct 23	Was	W	0/0			11	NACTIV	E		
Oct 29	SF	W	0/0			11	NACTIV	E		
Nov 5	Den	W	0/0			11	NACTIV	E		
Nov 19	at Dal	W	0/0			11	NACTIV	E		
Nov 26	Chi	W	1/0	0	0	0.0	0	0	4	5%
Dec 3	at Sea	L	1/0	0	0	0.0	0	0	0	0%
Dec 10	at LAR	W	1/0	0	0	0.0	0	0	0	0%
Dec 17	at NYG	W	1/0	0	0	0.0	0	0	0	0%
Dec 25	Oak	W	0/0			11	NACTIV	E		
Dec 31	Dal	L	1/0	2	11	5.5	6	0	13	22%
Totals			5/0	2	11	5.5	6	0	17	2%
				PLAY	OFFS					
Jan 13	Atl	W	1/0	0	0			0	0	0%
Jan 21	Min	W	1/0	0	0			0	0	0%
Feb 4	at NE	W	1/0	0	0			0	0	0%
Totals			3/0	0	0			0	0	0%

TE DALLAS GOEDERT 88





DOB: Jan. 3, 1995 (Age 24)

Britton, South Dakota

> Britton-Hecla High School



South Dakota State
D2-18 (49th overall)
by Philadelphia

NCAA FCS PLAYERS (2016-17)

MOST RECEPTIONS

164	Dallas Goedert* (SDSU)
170	Justin Watson (Penn)
181	Keelan Doss (UC Davis)
201	Troy Pelletier (Lehigh)

MOST RECEIVING YARDS

2,652	Nathan Stewart (SHSU)
2,570	Troy Pelletier (Lehigh)
2,410	Keelan Doss (UC Davis)
2,404	Dallas Goedert* (SDSU)

* Led all NCAA FBS tight ends

THREE-STEP DROP

First job: Owned a lawn care company

Surprisingly good at: Unicycling

Players he models his game after: Zach Ertz and Travis Kelce

Favorite athletes growing up: Brett Favre and Aaron Rodgers

Favorite TV show: The Office

Favorite music: Country, Sam Hunt

Originally selected by the Eagles in the 2nd round (49th overall) of the 2018 NFL Draft, Dallas Goedert (prounced GOD-ert) tied for the most receiving TDs (4) by an NFL rookie TE last season. Goedert was a two-time FCS All-American (2016-17) at South Dakota State, where he amassed 1,000+ receiving yards as a junior and senior and totaled a school-record 92 receptions in 2016.

2018 ROOKIE TIGHT ENDS

MOST RECEIVING TDS

Dallas Goedert (Phi.)	4	
Christopher Herndon (עצא)	4	
Jordan Thomas (Hou.)	4	

MOST RECEIVING YARDS

Dallas Goedert (Phi.)	334
Christopher Herndon (LYV)	502
Mark Andrews (Bal.)	552

MOST RECEPTIONS

SEASON HIGHLIGHTS

2018 - PHILADELPHIA EAGLES (16/8, 2/0)

- Hauled in a 10-yard TD reception from QB **Nick Foles** in the third quarter of the team's Wild Card Playoff win at Chi. (1/6/19). Became the first NFL rookie TE to catch a go-ahead TD in a playoff game since **Richard Rodgers** with Green Bay on 1/11/15 vs. Dallas (13-yard TD from **Aaron Rodgers** that gave the Packers a 26-21 advantage in the fourth quarter)
- His 4 receiving TDs tied for the most by a rookie TE in 2018 and tied for 6th among all rookies. They also tied for the 3rdmost by a rookie TE in Eagles history
 - Corralled a fourth-quarter TD to tie the game at 16-16 at Dal. (12/9/18)

TE DALLAS GOEDERT 88



	CAREER STATISTICS											
				RE	CEIVIN	G		OFF S	NAPS			
Year Team GP/S Rec Yds Avg Lg TD No Pct												
2018	Philadelphia	16/8	33	334	10.1	32t	4	525	48%			
Totals		16/8	33	334	10.1	32t	4					
			PLAY	OFFS								
2018	Philadelphia	2/0	2	20	10.0	10t	1	50	42%			
Totals		2/0	2	20	10.0	10t	1	50	42%			

ADDITIONAL STATISTICS

Special Teams Tackles: 3 - 2018 (3)

Postseason Special Teams Tackles: 1 - 2018 (1)

CAREER HIGHS Receptions 7 9/23/18 vs. Ind. Receiving Yards 73 9/23/18 vs. Ind. Receiving Long 32t 10/28/18 at Jax.										
Receptions	7	9/23/18 vs. Ind.								
Receiving Yards	73	9/23/18 vs. Ind.								
Receiving Long	32t	10/28/18 at Jax.								
Receiving TDs	1	5x, last: 1/6/19 at Chi. (WC)								



SEASON HIGHLIGHTS (Continued)

- Scored a TD for the second-consecutive week when he registered a 32-yard catch-and-run score just before halftime to give the Eagles a 10-6 lead at Jax. (10/28/18)
- Hauled in the second TD of his career vs. Car. (10/21/18), while totaling 4 catches for 43 yards
- Led the team in receptions (7) and receiving yards (73) vs. Ind. (9/23/18). Hauled in his first NFL TD on a 13-yard catch from QB Carson Wentz on the opening drive. Became the first Eagles rookie TE with 70+ receiving yards and 1+ TD in a single game since Keith Jackson on 12/18/88 at Dal. (92 yards, 1 TD). TE Zach Ertz finished the game with 5 catches for 73 yards and the two became the first Eagles TE duo to register 70+ receiving yards in the same game since Ray Poage (5 receptions, 142 yards) and Pete Retzlaff (6 receptions, 118 yards) on 12/5/65 vs. Dallas

COLLEGE HIGHLIGHTS

A two-time FCS All-America First Team selection (2016-17) and two-time FCS Walter Payton Award finalist (2016-17) at South Dakota State, where he finished with the 3rd-most receptions (198), 4th-most receiving yards (2,988) and 5th-most receiving TDs (21) in school history

EXPERT UNICYCLIST

Goedert is not just an athlete in the traditional sense - he is also a skilled unicyclist. "I was looking through the JCPenney catalog one day - the Christmas catalog, the thick one. I saw a unicycle and I told my mom that I wanted one. She said, 'Well, your grandpa has a bunch of unicycles. We used to ride them all the time.' So I said, 'Can we go get one?' Let's do it.' So I learned how. I have three other cousins that know how, too. And we ride in parades or centennials, 125th, Fourth of July parades in small towns around Britain. It was one of the biggest attractions in the parade, people love seeing it." Perhaps the greatest feat of Goedert's unicycling career is learning how to ride a six-foot unicycle, which he says requires starting off the back of a truck.

DALLAS IN PHILLY

Goedert's first name, Dallas, comes from his dad, who was a Dallas Cowboys fan, though his stepdad raised him to root for the Green Bay Packers. That being said, Goedert assures that everyone in his family now loves the Eagles. Additionally, shortly after he was selected by Philadelphia in the 2nd round of the 2018 NFL Draft, Goedert took notice of a handful of GoFundMe pages lobbying for him to change his name to 'Philly.'

"We're going to have a little bit of trouble with that, but hopefully I can make enough plays that they'll get over [my name being Dallas]."

BASKETBALL STAR

Goedert was a very talented basketball player and considers the sport his first 'true love.' However, his mom helped him focus on football with some friendly advice. "She said I'm going to have a better chance playing college football than basketball because 22 people start in football and only five start in basketball. I think she was just telling me that being 6'5" is being too short to be a three, four or five guy in the NBA."

Goedert definitely notices the impact that basketball has had on his football career. "Beating man coverage is a lot like driving to the hole, doing a crossover to get by somebody. And then any time you're in the red zone you're using your body like you're boxing out, or go up and catch a fade ball like you are high-pointing a rebound. A lot of things translate."

BIRDSEED

Goedert was a two-time honorable mention all-state selection and three-time all-conference pick in both football and basketball at Britton-Hecla High School.





@goedert33

TE DALLAS GOEDERT 88



	201	8 GA	ME-B	Y-GAI	ME ST	ATIST	ics (PHI)		
					RE	CEIVIN	G		SN	APS
Date	Орр		GP/S	Rec	Yds	Avg	Lg	TD	No	Pct
Sep 6	Atl	W	1/0	1	4	4.0	4	0	17	24%
Sep 16	at TB	L	1/0	0	0			0	17	22%
Sep 23	Ind	W	1/1	7	73	10.4	19	1	55	67%
Sep 30	at Ten	L	1/1	2	13	6.5	10	0	31	40%
Oct 7	Min	L	1/0	2	16	8.0	11	0	35	59%
Oct 11	at NYG	W	1/1	1	7	7.0	7	0	32	45%
Oct 21	Car	L	1/1	4	43	10.8	21	1	37	55%
Oct 28	at Jax	W	1/0	1	32	32.0	32t	1	30	48%
Nov 11	Dal	L	1/0	0	0			0	18	29%
Nov 18	at NO	L	1/1	0	0			0	16	31%
Nov 25	NYG	W	1/0	3	33	11.0	16	0	36	55%
Dec 3	Was	W	1/1	0	0			0	39	52%
Dec 9	at Dal	L	1/1	4	44	11.0	26	1	31	60%
Dec 16	at LAR	W	1/1	2	12	6.0	10	0	39	61%
Dec 23	Hou	W	1/0	3	30	10.0	24	0	48	59%
Dec 30	at Was	W	1/0	3	27	9.0	25	0	44	62%
Totals	•		16/8	33	334	10.1	32t	4	525	48%
				PLAY	OFFS					
Jan 6	at Chi	W	1/0	2	20	10.0	10t	1	30	44%
Jan 13	at NO	L	1/0	0	0			0	20	39%
Totals			2/0	2	20	10.0	10t	1	50	42%

COLLEGE HIGHLIGHTS (Continued)

- Over his last two seasons at South Dakota State (2016-17), led all FCS TEs in receptions (164) and receiving yards (2,404) and ranked 2nd among that group in receiving TDs (18)
- As a senior in 2017, earned first-team All-MVFC honors after leading the nationally-ranked Jackrabbits with 72 receptions and 1,111 receiving yards
- Also ranked 2nd on the team with 7 receiving TDs as a senior. Caught TDs in FCS playoff games against Northern lowa (12/2/17) and at James Madison (12/16/17)
- Earned all-conference honors as a junior in 2016 after setting a South Dakota State single-season record with 92 receptions. His 1,293 receiving yards were the 5th-most in a season by a Jackrabbit and the most by a TE. Caught 8 passes for 204 yards and tied a school record with 4 TDs in the home win over Western Illinois (10/1/16)
- Named first-team All-MVFC following his sophomore year in 2015. Recorded 2 receptions for 43 yards, including a 30yard TD, in the FCS playoff game at Montana (11/28/15)

TRANSACTIONS

2018

Drafted by PHI in 2nd round (49th overall)

Signed 4-year contract

AP

2016





DOB: April 3, 1988 (Age 31)

Detroit, Michigan

Crockett Vocational Technical



Michigan D1-10 (13th overall) by Philadelphia

MOST TACKLES FOR LOSS

EAGLES PLAYERS (2016-18)

42	Brandon Granam
29	Fletcher Cox
26	Malcolm Jenkins
19	Vinny Curry
15	Several players tied

THREE-STEP DROP

Bucket list: Drive a NASCAR car

First jersey: Dave Bing, Detroit Pistons

First job: Working the grill at McDonald's

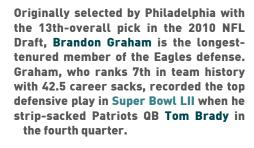
Favorite Halloween costume: Batman, when he was 10 years old

Favorite movie: Equalizer

Favorite book: New Money: Staying Rich

by Phillip Buchanon

Favorite quote: "Those who stay, will be champions." - Bo Schembechler



CAREER SACKS

EAGLES ALL-TIME HISTORY

Brandon Graham (2010-)	42.5	
Fletcher Cox (2012-)	44.5	
Greg Brown (1982-86)	50.5	
Hugh Douglas (1998-2002, '04)	54.5	
Clyde Simmons (1986-93)	76.0	
Trent Cole (2005-14)	85.5	
Reggie White (1985-92)	124.0	

CAREER HIGHLIGHTS

- Recorded the top defensive play of Super Bowl LII when he strip-sacked Patriots QB Tom Brady in the fourth quarter (recovered by Derek Barnett). The takeaway set up a 46-yard FG by Jake Elliott that gave the Eagles a 41-33 lead with 1:05 remaining
- Named a **Pro Bowl** first alternate in 2017 after leading the Eagles defense with a career-high 9.5 sacks
- Voted second-team All-Pro in 2016, when he ranked 1st in the NFL with 78 combined sacks, hurries and QB knockdowns (according to Stats LLC)

NOTES TO KNOW

Ranks 7th in Eagles history with 42.5 career sacks, behind Reggie White (124.0), Trent Cole (85.5), Clyde Simmons (76.0), Hugh Douglas (54.5), Greg Brown (50.5) and teammate Fletcher Cox (44.5)

In 2016, Graham led the NFL with 78 combined sacks, hurries and QB knockdowns.



							CARE	ER ST	TISTI	CS								
					TACKLES					PASS D	EFENSE			ı	FUMBLE	S	DEF S	NAPS
Year	Team	GP/S	Total	Solo	Asst	TFL	Sacks	Int	Yds	Lg	TD	PD	QPH	FF	FR	Yds	No	Pct
2010	Philadelphia	13/6	19	12	7	1	3.0	0	0		0	0	13	2	0	0	N/A	N/A
2011	Philadelphia	3/0	4	2	2	1	0.0	0	0		0	0	1	0	0	0	N/A	N/A
2012	Philadelphia	16/6	50	34	16	7	5.5	0	0		0	1	27	2	1	0	420	40%
2013	Philadelphia	16/0	21	14	7	2	3.0	0	0		0	0	7	1	0	0	323	27%
2014	Philadelphia	16/1	43	29	14	13.5	5.5	0	0		0	0	18	4	0	0	499	43%
2015	Philadelphia	16/10	63	44	19	12.5	6.5	0	0		0	1	7	3	0	0	858	71%
2016	Philadelphia	16/16	64	50	14	14	5.5	0	0		0	1	30	2	1	4	764	75%
2017	Philadelphia	15/15	51	43	8	16	9.5	0	0		0	1	27	2	1	0	666	65%
2018	Philadelphia	16/16	46	37	9	12	4.0	0	0		0	2	40	1	1	0	753	72%
Totals		127/70	361	265	96	79	42.5	0	0		0	6	170	17	4	4		
								PLAYO	FFS									
2010	Philadelphia	0/0					PL	ACED OI	N INJUR	ED RESI	ERVE (KI	NEE) ON	12/14/1	0				
2013	Philadelphia	1/0	2	1	1	0	1.0	0	0		0	0	1	0	0	0	22	31%
2017	Philadelphia	3/3	5	4	1	0	1.0	0	0		0	0	13	1	0	0	162	79%
2018	Philadelphia	2/2	5	4	1	1	1.5	0	0		0	0	4	1	0	0	123	87%
Totals		6/5	12	9	3	1	3.5	0	0		0	0	18	2	0	0		
						_ I	DDITIO	NAL S	TATIS	TICS								
Eumhl	le Recovery TD:	16-vard TD	(forced b	v Nigel F	(radham)						os. 15 - 1	2017. (8)	2013 (7)					

	CAREER	HIGHS
Tackles	10	12/13/12 vs. Cin.
Sacks	2.5	12/13/12 vs. Cin.
INTs		
PDs	1	6x, last: 12/30/18 at Was.
FFs	2	11/8/15 at Dal.

4x. last: 12/9/18 at Dal.

FRs



SEASON HIGHLIGHTS

2018 - PHILADELPHIA EAGLES (16/16, 2/2)

- Notched the second postseason strip-sack of his career when he sacked Saints QB **Drew Brees** and forced a fumble at NO (1/13/19)
- Recorded a half-sack in the Wild Card win at Chi. (1/6/19)
- Logged a strip-sack of QB Mark Sanchez vs. Was. (12/3/18)
- Registered 1.5 sacks of Cowboys QB Dak Prescott vs. Dal. (11/11/18)

2017 - PHILADELPHIA EAGLES (15/15, 3/3)

- Recorded the top defensive play of Super Bowl LII when he strip-sacked Patriots QB Tom Brady in the fourth quarter (recovered by Derek Barnett). The takeaway set up a 46yard FG by Jake Elliott that gave the Eagles a 41-33 lead with 1:05 remaining
- Named a **Pro Bowl** first alternate after leading the team with a career-high 9.5 sacks, which are the most by an Eagle since **Fletcher Cox** in 2015 (9.5)
- Sealed the victory with a 16-yard fumble recovery TD forced by Nigel Bradham in the 43-35 win at LAR (12/10/17)
- Recorded 2.0 sacks at Was. (9/10/17), including a strip-sack of Redskins QB Kirk Cousins that led to a 20-yard fumble recovery TD by Fletcher Cox

2016 - PHILADELPHIA EAGLES (16/16)

 Named second-team All-Pro by the Associated Press and voted a first alternate to the Pro Bowl after leading the NFL with 78 combined sacks, hurries and QB knockdowns (according to Stats LLC)



	2	018	GAMI	E-BY	-GAN	IE ST	ATIS	STIC	S (F	HI)		
Date	Opp	,	GP/S	Tot	Solo	Sk	Int	PD	FF	FR	Snaps	Pct
Sep 6	Atl	W	1/1	2	2	0.0	0	0	0	0	46	66%
Sep 16	at TB	L	1/1	8	6	0.0	0	0	0	0	39	67%
Sep 23	Ind	W	1/1	2	2	0.0	0	0	0	0	34	58%
Sep 30	at Ten	L	1/1	4	3	0.0	0	0	0	0	41	58%
Oct 7	Min	L	1/1	5	4	1.0	0	1	0	0	52	84%
Oct 11	at NYG	W	1/1	2	2	0.0	0	0	0	0	39	60%
Oct 21	Car	L	1/1	2	1	0.5	0	0	0	0	39	66%
Oct 28	at Jax	W	1/1	2	2	0.0	0	0	0	0	51	80%
Nov 11	Dal	L	1/1	5	3	1.5	0	0	0	0	55	80%
Nov 18	at NO	L	1/1	1	1	0.0	0	0	0	0	42	60%
Nov 25	NYG	W	1/1	3	2	0.0	0	0	0	0	49	79%
Dec 3	Was	W	1/1	4	3	1.0	0	0	1	0	37	82%
Dec 9	at Dal	L	1/1	3	3	0.0	0	0	0	1	83	84%
Dec 16	at LAR	W	1/1	0	0	0.0	0	0	0	0	57	75%
Dec 23	Hou	W	1/1	1	1	0.0	0	0	0	0	54	83%
Dec 30	at Was	W	1/1	2	2	0.0	0	1	0	0	35	78%
Totals			16/16	46	37	4.0	0	2	1	1	753	72%
					PLAY	OFFS						
Jan 6	at Chi	W	1/1	2	2	0.5	0	0	0	0	58	91%
Jan 13	at NO	L	1/1	3	2	1.0	0	0	1	0	65	84%
Totals			2/2	5	4	1.5	0	0	1	0	123	87%

BI			_		
	ш	~			
_		_			

Graham is the son of Tasha Graham and Derrick Walton and has three younger sisters: Brittany, Mikayla and Brianna. Graham married Carlyne Williams in 2014 and resides in Philadelphia. The couple has two children, a son and daughter, and they also have a cocker spaniel named Midnight.

Graham began playing football as a linebacker, center and running back for the Detroit Giants when he was 7 years old. His greatest love besides football growing up was doing flips in gymnastics. "I started doing it when I was young and I just got better and better. It's really fun. I can do about 10 in a row now."

BIGGEST INFLUENCE

Graham names his mother, Tasha Graham, as being the most influential person in his life. A cancer survivor, Tasha was diagnosed with leukemia at a young age. She spent most of her life working at a Chrysler auto plant to support Brandon and his three sisters.

Recalled Tasha, "The doctors told me I would never be able to have kids, so I cherish them because of that. When I was working at Chrysler, working hard, trying to make ends meet, it was for them and Brandon saw that."

	2	017	GAMI	-BY	GAN	IE ST	ATIS	STIC	S (F	HI)		
Date	Opp	,	GP/S	Tot	Solo	Sk	Int	PD	FF	FR	Snaps	Pct
Sep 10	at Was	W	1/1	4	3	2.0	0	0	1	0	43	68%
Sep 17	at KC	L	1/1	5	5	0.5	0	0	0	0	38	72%
Sep 24	NYG	W	1/1	1	1	0.0	0	0	0	0	46	67%
Oct 1	at LAC	W	1/1	2	1	0.0	0	0	0	0	44	77%
Oct 8	Ari	W	1/1	4	4	1.0	0	0	0	0	43	72%
Oct 12	at Car	W	1/1	3	1	0.5	0	0	0	0	62	76%
Oct 23	Was	W	1/1	1	1	0.0	0	1	0	0	44	69%
Oct 29	SF	W	1/1	3	2	1.0	0	0	0	0	44	67%
Nov 5	Den	W	1/1	5	5	0.0	0	0	0	0	40	62%
Nov 19	at Dal	W	1/1	4	4	1.0	0	0	0	0	44	70%
Nov 26	Chi	W	1/1	5	5	1.0	0	0	1	0	34	62%
Dec 3	at Sea	L	1/1	5	4	1.5	0	0	0	0	47	76%
Dec 10	at LAR	W	1/1	1	1	0.0	0	0	0	1	36	75%
Dec 17	at NYG	W	1/1	4	3	1.0	0	0	0	0	63	72%
Dec 25	0ak	W	1/1	4	3	0.0	0	0	0	0	38	55%
Dec 31	Dal	L	0/0			- 1	NACT	TIVE (ANKL	.E)		
Totals			15/15	51	43	9.5	0	1	2	1	666	65%
					PLAY	OFFS						
Jan 13	Atl	W	1/1	3	2	0.0	0	0	0	0	57	90%
Jan 21	Min	W	1/1	0	0	0.0	0	0	0	0	53	79%
Feb 4	at NE	W	1/1	2	2	1.0	0	0	1	0	52	68%
Totals			3/3	5	4	1.0	0	0	1	0	162	79 %

SEASON HIGHLIGHTS (Continued)

- Started all 16 games for the first time in his career and led the Eagles with career highs in TFL (14) and hurries (30)
- Was a disruptive force throughout a 21-10 win vs. Min. (10/23/16), recording 3 tackles (2 solo), 6 hurries and a strip-sack of Vikings QB Sam Bradford
- Registered sacks in 3 straight games to open the year, becoming the first Eagle to accomplish that feat since Jason Babin, Trent Cole and Cullen Jenkins in 2011

2015 - PHILADELPHIA EAGLES (16/10)

- Finished the season tied for the team lead with 3 FFs and ranked 3rd with a then-career-high 6.5 sacks
- Posted his sixth-career multi-sack game after taking down
 Patriots QB **Tom Brady** twice at NE (12/6/15)
- Recorded 2.0 sacks against Cowboys QB Matt Cassel at Dal.
 (11/8/15), jarring the ball loose on both takedowns
- His career-high 2 FFs at Dal. (11/8/15) made him just the fifth Eagle since 1994 to post 2 sacks and 2 FFs in the same game, joining Fletcher Cox (10/11/15 vs. NO), Jevon Kearse (11/20/05 at NYG), Bobby Taylor (9/15/97 at Dal.) and William Fuller (10/29/95 vs. StL)

2014 - PHILADELPHIA EAGLES (16/1)

 Ranked 3rd in the NFL with a career-high 4 FFs, trailing only Ryan Kerrigan (5) and Robert Quinn (5). Also produced the 2nd-most TFL (13.5) on the team



	2016 GAME-BY-GAME STATISTICS (PHI)												
Date	Opp)	GP/S	Tot	Solo	Sk	Int	PD	FF	FR	Snaps	Pct	
Sep 11	Cle	W	1/1	3	2	1.0	0	0	1	0	36	69%	
Sep 19	at Chi	W	1/1	4	4	1.0	0	0	0	0	37	71%	
Sep 25	Pit	W	1/1	4	2	1.0	0	0	0	1	42	70%	
Oct 9	at Det	L	1/1	6	5	0.0	0	0	0	0	53	87%	
Oct 16	at Was	L	1/1	3	2	0.0	0	0	0	0	57	77%	
Oct 23	Min	W	1/1	3	2	1.0	0	0	1	0	57	75%	
Oct 30	at Dal	L	1/1	6	4	0.0	0	1	0	0	64	82%	
Nov 6	at NYG	L	1/1	1	1	0.0	0	0	0	0	52	81%	
Nov 13	Atl	W	1/1	3	3	1.0	0	0	0	0	38	76%	
Nov 20	at Sea	L	1/1	2	1	0.0	0	0	0	0	48	72%	
Nov 28	GB	L	1/1	6	5	0.0	0	0	0	0	54	76%	
Dec 4	at Cin	L	1/1	9	9	0.0	0	0	0	0	49	77%	
Dec 11	Was	L	1/1	2	2	0.0	0	0	0	0	33	79%	
Dec 18	at Bal	L	1/1	6	3	0.5	0	0	0	0	43	74%	
Dec 22	NYG	W	1/1	4	3	0.0	0	0	0	0	63	71%	
Jan 1	Dal	W	1/1	2	2	0.0	0	0	0	0	38	68%	
Totals	•		16/16	64	50	5.5	0	1	2	1	764	75 %	

	2015 GAME-BY-GAME STATISTICS (PHI)												
Date	Орр)	GP/S	Tot	Solo	Sk	Int	PD	FF	FR	Snaps	Pct	
Sep 14	at Atl	L	1/1	3	3	0.0	0	0	0	0	53	69%	
Sep 20	Dal	L	1/1	3	2	0.0	0	0	0	0	67	79%	
Sep 27	at NYJ	W	1/0	4	2	0.0	0	0	0	0	49	62%	
Oct 4	at Was	L	1/1	7	7	1.0	0	0	0	0	56	67%	
Oct 11	N0	W	1/0	0	0	0.0	0	0	1	0	44	64%	
Oct 19	NYG	W	1/1	3	2	1.0	0	0	0	0	45	66%	
Oct 25	at Car	L	1/1	5	3	0.0	0	0	0	0	39	64%	
Nov 8	at Dal	W	1/1	9	5	2.0	0	0	0	0	61	78%	
Nov 15	Mia	L	1/1	3	1	0.5	0	0	2	0	51	76%	
Nov 22	ТВ	L	1/1	4	3	0.0	0	0	0	0	56	72%	
Nov 26	at Det	L	1/0	5	4	0.0	0	0	0	0	47	65%	
Dec 6	at NE	W	1/1	4	4	2.0	0	0	0	0	67	75%	
Dec 13	Buf	W	1/1	4	1	0.0	0	1	0	0	63	85%	
Dec 20	Ari	L	1/0	3	3	0.0	0	0	0	0	56	74%	
Dec 26	Was	L	1/0	2	1	0.0	0	0	0	0	58	77%	
Jan 3	at NYG	W	1/0	4	3	0.0	0	0	0	0	46	55%	
Totals			16/10	63	44	6.5	0	1	3	0	858	71%	

SEASON HIGHLIGHTS (Continued)

 Tallied 1.5 sacks vs. Car. (11/10/14), including a strip-sack of Panthers QB Cam Newton

2013 - PHILADELPHIA EAGLES (16/0, 1/0)

- Sacked Saints QB Drew Brees in his first career playoff game in the NFC Wild Card game vs. NO (1/4/14)
- In just 13 defensive snaps, notched 2.0 sacks of Cardinals QB Carson Palmer vs. Ari. (12/1/13)

2012 - PHILADELPHIA EAGLES (16/6)

- Tied with **Jason Babin** and **Fletcher Cox** for the team lead with 5.5 sacks (4.0 in the final 6 games of the season)
- Collared a career-high and Eagles season-high 2.5 sacks of QB Andy Dalton vs. Cin. (12/13/12), including a strip-sack in the second quarter. Also tallied a career-best 10 tackles (7 solo) and added 3 hurries
- Recorded the first multi-sack game of his career at Dal. (12/2/12), producing 1.5 sacks of Cowboys QB Tony Romo

2010 - PHILADELPHIA EAGLES (13/6, 0/0)

- Recorded the first sack of his career in his hometown at Det. (9/19/10), bringing down Lions QB Shaun Hill
- Joined S Nate Allen as the first pair of defensive rookies to start on opening day for the Eagles since S Wes Hopkins and LB Jody Schulz in 1983

COLLEGE HIGHLIGHTS

Played in 46 games (28 starts) at Michigan, recording 138 tackles (85 solo), 29.5 sacks, 56 TFL, 8 FFs and 3 FRs. Finished his college career ranked 2nd in school history in sacks (29.5), FFs (8) and TFL (56)



HIGH SCHOOL STANDOUT

Graham was a four-year starter at Crockett Vocational Technical (Detroit, MI) and earned *Parade, EA Sports* and *USA Today* first-team All-America honors as a senior. That year, he was also named the Michigan Gatorade Player of the Year. Graham recorded 307 tackles, including 112 TFL, 56 sacks, 16 FRs, 6 FFs and 2 INTs during his high school career. Additionally, Graham averaged more than 40 yards per attempt as a punter. Outside of football, Graham lettered in basketball and track and field. He regularly donates uniforms and equipment to his high school alma mater.



@brandongraham55



@sack_55



2014 GAME-BY-GAME STATISTICS (PHI)												
Date	Орр)	GP/S	Tot	Solo	Sk	Int	PD	FF	FR	Snaps	Pct
Sep 7	Jax	W	1/0	3	3	0.0	0	0	0	0	25	34%
Sep 15	at Ind	W	1/0	1	0	0.0	0	0	0	0	23	32%
Sep 21	Was	W	1/0	4	3	0.0	0	0	1	0	27	35%
Sep 28	at SF	L	1/0	2	1	1.0	0	0	0	0	28	34%
Oct 5	StL	W	1/0	3	2	0.0	0	0	1	0	26	35%
Oct 12	NYG	W	1/0	3	3	1.0	0	0	1	0	33	52%
Oct 26	at Ari	L	1/0	2	1	0.0	0	0	0	0	28	40%
Nov 2	at Hou	W	1/0	2	1	1.0	0	0	0	0	20	33%
Nov 10	Car	W	1/0	4	2	1.5	0	0	1	0	40	49%
Nov 16	at GB	L	1/0	2	1	0.0	0	0	0	0	28	41%
Nov 23	Ten	W	1/0	1	1	0.0	0	0	0	0	28	41%
Nov 27	at Dal	W	1/0	3	3	1.0	0	0	0	0	24	39%
Dec 7	Sea	L	1/0	1	0	0.0	0	0	0	0	31	36%
Dec 14	Dal	L	1/0	3	2	0.0	0	0	0	0	41	50%
Dec 20	at Was	L	1/1	6	3	0.0	0	0	0	0	57	100%
Dec 28	at NYG	W	1/0	3	3	0.0	0	0	0	0	40	50%
Totals			16/1	43	29	5.5	0	0	4	0	499	43%

COLLEGE HIGHLIGHTS	(Continued)
---------------------------	-------------

- Also blocked 2 punts and returned a teammate's blocked punt 2 yards for a TD vs. Delaware State (10/17/09)
- Selected as Michigan's Bo Schembechler MVP twice (2008-09) in his career, becoming the first defensive player in school history to accomplish the feat
- The previous two-time MVPs were RB Mike Hart (2006-07), WR Anthony Carter (1980, 1982), RB Ron Johnson (1968-69), RB Tom Harmon (1939-40) and G Ralph Heikkinen (1937-38)
- Was a second-team All-America selection and first-team All-Big Ten Conference pick as a senior in 2009. Also finished as a finalist for the Ted Hendricks Award, which is given annually to the nation's top college defensive end. Recorded a career-best 64 tackles (42 solo) and team-high 10.5 sacks, while leading the NCAA with 26 TFL (2nd-best single-season total in Michigan history)
- Earned second-team all-conference honors as a junior in 2008 after notching 46 tackles (29 solo), 20 TFL (ranked 2nd in the nation) and 10 sacks (ranked 2nd in the conference)

TRANSACTIONS

2010	Drafted by PHI in 1st round (13th overall)
	Signed 5-year contract
12/14/10	Placed on Injured Reserve (knee)
9/3/11	Placed on Reserve/PUP List (knee)
11/5/11	Activated from Reserve/PUP List (knee)
3/9/15	Re-signed by PHI to 4-year contract
7/26/18	Placed on Active/PUP List (ankle)
8/20/18	Activated from PUP List (ankle)
3/1/19	Agreed to terms with PHI on 3-year contract
	extension through 2021

	2	013	GAMI	E-BY	-GAN	IE ST	ATIS	STIC	S (P	HI)		
Date	Opp	,	GP/S	Tot	Solo	Sk	Int	PD	FF	FR	Snaps	Pct
Sep 9	at Was	W	1/0	0	0	0.0	0	0	0	0	16	21%
Sep 15	SD	L	1/0	0	0	0.0	0	0	0	0	16	19%
Sep 19	KC	L	1/0	3	2	1.0	0	0	0	0	17	20%
Sep 29	at Den	L	1/0	1	1	0.0	0	0	0	0	20	27%
Oct 6	at NYG	W	1/0	0	0	0.0	0	0	0	0	22	30%
Oct 13	at TB	W	1/0	0	0	0.0	0	0	0	0	23	32%
Oct 20	Dal	L	1/0	3	3	0.0	0	0	0	0	18	55%
Oct 27	NYG	L	1/0	1	1	0.0	0	0	0	0	18	24%
Nov 3	at Oak	W	1/0	0	0	0.0	0	0	0	0	28	29%
Nov 10	at GB	W	1/0	2	1	0.0	0	0	0	0	17	22%
Nov 17	Was	W	1/0	2	2	0.0	0	0	0	0	28	34%
Dec 1	Ari	W	1/0	3	3	2.0	0	0	0	0	13	18%
Dec 8	Det	W	1/0	2	0	0.0	0	0	1	0	21	36%
Dec 15	at Min	L	1/0	1	0	0.0	0	0	0	0	20	27%
Dec 22	Chi	W	1/0	1	0	0.0	0	0	0	0	27	42%
Dec 29	at Dal	W	1/0	2	1	0.0	0	0	0	0	19	29%
Totals			16/0	21	14	3.0	0	0	1	0	323	27%
					PLAY	OFFS	3					
Jan 4	N0	L	1/0	2	1	1.0	0	0	0	0	22	31%
Totals			1/0	2	1	1.0	0	0	0	0	22	31%

	MULTI-SACK GAMES (9)	
Date	Opponent	Yds
12/13/12	vs. Cincinnati Bengals (L, 13-34)	2.5
9/10/17	at Washington Redskins (W, 30-17)	2.0
12/6/15	at New England Patriots (W, 35-28)	2.0
11/8/15	at Dallas Cowboys (W, 33-27)	2.0
12/1/13	vs. Arizona Cardinals (W, 24-21)	2.0
11/11/18	vs. Dallas Cowboys (L, 20-27)	1.5
12/3/17	at Seattle Seahawks (L, 10-24)	1.5
11/10/14	vs. Carolina Panthers (W, 45-21)	1.5
12/2/12	at Dallas Cowboys (L, 33-38)	1.5





	2012 GAME-BY-GAME STATISTICS (PHI)											
Date	Opp)	GP/S	Tot	Solo	Sk	Int	PD	FF	FR	Snaps	Pct
Sep 9	at Cle	W	1/0	0	0	0.0	0	0	0	0	4	7%
Sep 16	Bal	W	1/0	1	1	0.0	0	0	0	0	9	13%
Sep 23	at Ari	L	1/0	5	3	0.5	0	0	0	0	17	27%
Sep 30	NYG	W	1/0	1	1	0.0	0	0	0	0	10	15%
Oct 7	at Pit	L	1/0	1	0	0.0	0	0	0	0	18	25%
Oct 14	Det	L	1/0	1	1	0.0	0	0	0	0	18	23%
Oct 28	Atl	L	1/0	6	5	0.0	0	0	0	0	31	41%
Nov 5	at NO	L	1/0	3	2	1.0	0	0	1	1	21	38%
Nov 11	Dal	L	1/0	1	0	0.0	0	0	0	0	22	41%
Nov 18	at Was	L	1/0	0	0	0.0	0	0	0	0	22	42%
Nov 26	Car	L	1/1	4	2	0.0	0	0	0	0	30	44%
Dec 2	at Dal	L	1/1	8	5	1.5	0	0	0	0	31	48%
Dec 9	at TB	W	1/1	2	2	0.0	0	0	0	0	47	65%
Dec 13	Cin	L	1/1	10	7	2.5	0	0	1	0	52	67%
Dec 23	Was	L	1/1	5	3	0.0	0	1	0	0	39	74%
Dec 30	at NYG	L	1/1	2	2	0.0	0	0	0	0	49	78%
Totals			16/6	50	34	5.5	0	1	2	1	420	40%

	2	011	GAMI	-BY	GAN	IE ST	ATIS	STIC	S (P	HI)		
Date	Opp)	GP/S	Tot Solo Sk Int PD FF FR Snaps Pc								Pct
Sep 11	at StL	W	0/0			RESE	RVE/	'PUP	LIST	(KNE	E)	
Sep 18	at Atl	L	0/0			RESE	RVE/	'PUP	LIST	(KNE	E)	
Sep 25	NYG	L	0/0			RESE	RVE/	'PUP	LIST	(KNE	E)	
Oct 2	SF	L	0/0			RESE	RVE/	'PUP	LIST	(KNE	E)	
Oct 9	at Buf	L	0/0			RESE	RVE/	'PUP	LIST	(KNE	E)	
Oct 16	at Was	W	0/0			RESE	RVE/	'PUP	LIST	(KNE	E)	
Oct 30	Dal	W	0/0			RESE	RVE/	PUP	LIST	(KNE	E)	
Nov 7	Chi	L	1/0	3	1	0.0	0	0	0	0	N/A	N/A
Nov 13	Ari	L	1/0	0	0	0.0	0	0	0		N/A	N/A
Nov 20	at NYG	W	0/0			IN	ACTIV	E (RI	BS/KI	NEE)		
Nov 27	NE	L	0/0				11	NACT	IVE			
Dec 1	at Sea	L	0/0				DID	NOT	PLAY	,		
Dec 11	at Mia	W	0/0				11	NACT	IVE			
Dec 18	NYJ	W	1/0	1	1	0.0	0	0	0	0	N/A	N/A
Dec 24	at Dal	W	0/0	INACTIVE								
Jan 1	Was	W	0/0				DID	NOT	PLAY	′		
Totals 3/0 4 2 0.0 0 0 0 N/A N/A										N/A		



	2	010	GAMI	E-BY	-GAN	IE ST	ATIS	STIC	S (F	HI)		
Date	Opp	י	GP/S	Tot	Solo	Sk	Int	PD	FF	FR	Snaps	Pct
Sep 12	GB	L	1/1	1	1	0.0	0	0	0	0	N/A	N/A
Sep 19	at Det	W	1/1	2	1	1.0	0	0	0	0	N/A	N/A
Sep 26	at Jax	W	1/1	3	1	0.0	0	0	0	0	N/A	N/A
Oct 3	Was	W	1/1	3	3	0.0	0	0	0	0	N/A	N/A
Oct 10	at SF	L	1/0	3	2	1.0	0	0	1	0	N/A	N/A
Oct 17	Atl	W	1/0	1	1	0.0	0	0	0	0	N/A	N/A
Oct 24	at Ten	L	1/0	0	0	0.0	0	0	0	0	N/A	N/A
Nov 7	Ind	W	1/0	0	0	0.0	0	0	0	0	N/A	N/A
Nov 15	at Was	W	1/0	0	0	0.0	0	0	0	0	N/A	N/A
Nov 21	NYG	W	1/0	2	1	0.0	0	0	1	0	N/A	N/A
Nov 28	at Chi	L	1/1	2	2	1.0	0	0	0	0	N/A	N/A
Dec 2	Hou	W	1/1	1	0	0.0	0	0	0	0	N/A	N/A
Dec 12	at Dal	W	1/0	1	0	0.0	0	0	0	0	N/A	N/A
Dec 19	at NYG	W	0/0			INJU	RED	RESE	RVE	KNE	E)	
Dec 28	Min	L	0/0			INJU	RED	RESE	RVE	KNE	E)	
Jan 2	Dal	L	0/0			INJU	RED	RESE	RVE	KNE	E)	
Totals			13/6	19	12	3.0	0	0	2	0	N/A	N/A
					PLAY	OFFS						
Jan 9	GB	L	0/0			INJU	RED	RESE	RVE	KNE	E)	
Totals			0/0	0	0	0.0	0	0	0	0	N/A	N/A

LB KAMU GRUGIER-HILL 54

6-2 230 4th Year

DOB: May 16, 1994 (Age 25)



Kamehameha **High School**



ILLINOIS Eastern Illinois

D6a-16 (208th overall) by New England **Acquired: W-NE-16**

THREE-STEP DROP

Hobbies: Surfing and going to the beach

If he could be a superhero: The Incredible Hulk

Biggest pet peeve:

Making plans with someone who doesn't follow through

Favorite teams/athletes growing up: San Francisco 49ers, Brian Dawkins and Randy Moss

First jersey owned: Randy Moss, Vikings

Favorite athletes to watch now: Steph Curry and Lionel Messi

Favorite food: Hawaiian foods, especially Laulau (pig wrapped in a luau leaf)

Favorite movies: Horrible Bosses 1 and 2, Wedding Crashers

Favorite TV show: Shark Tank

Kamu Grugier-Hill (pronounced KAH-moo GREW-jay) was acquired by the Eagles off waivers from New England in 2016 and has developed into one of Philadelphia's special teams aces. In 2017, Grugier-Hill was named a Pro Bowl alternate after leading the Eagles with a career-high 19 special teams tackles. In 2018, he started 10 games at linebacker and totaled 34 tackles (23 solo), 1.0 sack and 1 INT.

EAGLES SPECIAL TEAMS

SINGLE-SEASON TACKLES SINCE 2009

Moise Fokou (2009)	20
Sean Jones (2009)	20
Kamu Grugier-Hill (2017)	19
Trey Burton (2015)	19
Moise Fokou (2010)	19
Joe Mays (2009)	19

TOTAL TACKLES SINCE 2017

Kamu Grugier-Hill	30	
Corey Clement	14	
Corey Graham	13	
Malcolm Jenkins	12	

SEASON HIGHLIGHTS

2018 - PHILADELPHIA EAGLES (16/10, 2/1)

- Named a team captain for the first time in his career
- Recorded a strip-sack of Rams QB Jared Goff at LAR (12/16/18) forcing a fumble that was picked up by Corey **Graham** and returned 15 yards to the Rams 12. The turnover set up a TD that gave the Eagles a 30-13 lead late in the 3rd quarter
- Registered a career-high 8 tackles (5 solo) at Dal. (12/9/18)
- Notched his first career INT in the team's Week 6 win at NYG (10/11/18) when he picked off a deflected Eli Manning pass on New York's first drive and returned the pick 24 yards to the Giants 16. Three plays later, the Eagles scored to take a 7-0 lead

LB KAMU GRUGIER-HILL 54



							CARE	ER STA	ATISTI	CS								
	TACKLES PASS DEFENSE FUMBLES DEF SNAPS																	
Year	Team	GP/S	Total	Solo	Asst	TFL	Sacks	Int	Yds	Lg	TD	PD	QPH	FF	FR	Yds	No	Pct
2016	Philadelphia	12/0	1	1	0	1	0.0	0	0		0	0	0	0	0	0	1	0%
2017	Philadelphia	16/0	9	8	1	0	0.0	0	0		0	0	0	0	0	0	85	8%
2018	Philadelphia	16/10	34	23	11	4	1.0	1	24	24	0	1	0	1	0	0	330	32%
Totals		44/10	44	32	12	5	1.0	1	24	24	0	1	0	1	0	0		
								PLAYO	FFS									
2017	Philadelphia	3/0	0	0	0	0	0.0	0	0		0	0	0	0	0	0	0	0%
2018	Philadelphia	2/1	1	0	1	0	0.0	0	0		0	0	0	0	0	0	22	16%
Totals	i	5/1	1	0	1	0	0.0	0	0		0	0	0	0	0	0		
	ADDITIONAL STATISTICS																	

AUUI	IUNAL STATISTICS	

Special Teams Tackles: 35 - 2018 (11), 2017 (19), 2016 (5) Postseason Special Teams Tackles: 1 - 2018 (1) Blocked Punt: 12/17/17 at N.Y. Giants

	CAREER HIGHS											
Tackles	8	12/9/18 at Dal.										
Sacks	1.0	12/16/18 at LAR										
INTs	1	10/11/18 at NYG										
PDs	1	11/11/18 vs. Dal.										
FFs	1	12/16/18 at LAR										
FRs												



BIRDSEED

Grugier-Hill is the son of Elina Grugier-Hill and has three siblings: two older brothers and one older sister. Grugier-Hill started playing football as a junior in high school. He began playing because one of his best friends suggested he try out for the team. Before Grugier-Hill began playing football, he played soccer and volleyball. Grugier-Hill was a safety and punter at Kamehameha (HI) High School, where he totaled 86 tackles and 5.0 sacks as a senior in 2011 and was named first-team All-Interscholastic League.

Grugier-Hill earned his bachelor's degree in kinesiology from Eastern Illinois.



@k_grugierhill



@kamugrugierhill

SEASON HIGHLIGHTS (Continued)

2017 - PHILADELPHIA EAGLES (16/0, 3/0)

- Named a **Pro Bowl** alternate after registering a team-high 19 special teams tackles, which is tied for the 3rd-most by an Eagle since 2009
- Also ranked 1st on the team with 345 special teams snaps
- Made several impact special teams plays in the win at NYG (12/17/17). With the Eagles trailing 14-20 in the second quarter, blocked a punt deep in NYG territory to help set up a TD drive that gave Philadelphia a 21-20 lead. Also notched a team season-high 4 special teams tackles
- Stepped forward to handle kickoff duties following an early injury to K Jake Elliott at Dal. (11/19/17). Kicked off 4 times and posted 1 touchback

COLLEGE HIGHLIGHTS

- Played in 49 games (27 starts) at Eastern Illinois, where he finished his career with 236 tackles, 9.0 sacks, 6 INTs, 9 PDs, 4 FFs and 5 FRs
- Made 10 starts as a senior in 2015 and was named firstteam Ohio Valley Conference after compiling 70 tackles and a career-high 6.5 sacks. Also registered an INT and set a single-season career high with 3 FRs
- Appeared in 12 games (11 starts) as a junior in 2014 and garnered first-team OVC accolades after leading the team with a career-high 97 tackles. Added 1.5 sacks, 2 FFs, 2 FRs and 3 INTs. Named OVC Defensive Player of the Week after posting 19 tackles in a win at Tennessee Tech (11/1/14)

TRANSACTIONS

2016 Drafted by NE in 6th round (208th overall)

Signed 4-year contract

9/3/16 Waived by NE

9/4/16 Acquired off waivers by PHI

LB KAMU GRUGIER-HILL 54



	2	018	GAMI	E-BY	-GAN	IE ST	ATIS	STIC	S (F	HI)		
Date	Opp	,	GP/S	Tot	Solo	Sk	Int	PD	FF	FR	Snaps	Pct
Sep 6	Atl	W	1/0	2	2	0.0	0	0	0	0	28	40%
Sep 16	at TB	L	1/1	3	0	0.0	0	0	0	0	22	38%
Sep 23	Ind	W	1/1	0	0	0.0	0	0	0	0	9	15%
Sep 30	at Ten	L	1/1	2	1	0.0	0	0	0	0	18	25%
Oct 7	Min	L	1/1	0	0	0.0	0	0	0	0	20	32%
Oct 11	at NYG	W	1/0	1	1	0.0	1	0	0	0	15	23%
Oct 21	Car	L	1/0	0	0	0.0	0	0	0	0	9	15%
Oct 28	at Jax	W	1/1	3	2	0.0	0	0	0	0	6	9%
Nov 11	Dal	L	1/0	2	1	0.0	0	1	0	0	20	29%
Nov 18	at NO	L	1/0	0	0	0.0	0	0	0	0	29	41%
Nov 25	NYG	W	1/1	7	6	0.0	0	0	0	0	34	55%
Dec 3	Was	W	1/1	2	2	0.0	0	0	0	0	23	51%
Dec 9	at Dal	L	1/1	8	5	0.0	0	0	0	0	64	65%
Dec 16	at LAR	W	1/1	4	3	1.0	0	0	1	0	27	36%
Dec 23	Hou	W	1/1	0	0	0.0	0	0	0	0	5	8%
Dec 30	at Was	W	1/0	0	0	0.0	0	0	0	0	1	2%
Totals			16/10	34	23	1.0	1	1	1	0	330	32%
					PLAY	OFFS						
Jan 6	at Chi	W	1/1	0	0	0.0	0	0	0	0	7	11%
Jan 13	at NO	L	1/0	1	0	0.0	0	0	0	0	15	19%
Totals			2/1	1	0	0.0	0	0	0	0	22	16%



	2	017	GAMI	E-BY	-GAN	IE ST	ATIS	STIC	S (P	HI)		
Date	Opp	,	GP/S	Tot	Solo	Sk	Int	PD	FF	FR	Snaps	Pct
Sep 10	at Was	W	1/0	0	0	0.0	0	0	0	0	0	0%
Sep 17	at KC	L	1/0	0	0	0.0	0	0	0	0	0	0%
Sep 24	NYG	W	1/0	0	0	0.0	0	0	0	0	0	0%
Oct 1	at LAC	W	1/0	0	0	0.0	0	0	0	0	0	0%
Oct 8	Ari	W	1/0	1	1	0.0	0	0	0	0	7	12%
Oct 12	at Car	W	1/0	0	0	0.0	0	0	0	0	0	0%
Oct 23	Was	W	1/0	0	0	0.0	0	0	0	0	0	0%
Oct 29	SF	W	1/0	0	0	0.0	0	0	0	0	0	0%
Nov 5	Den	W	1/0	1	1	0.0	0	0	0	0	10	16%
Nov 19	at Dal	W	1/0	0	0	0.0	0	0	0	0	0	0%
Nov 26	Chi	W	1/0	2	2	0.0	0	0	0	0	11	20%
Dec 3	at Sea	L	1/0	0	0	0.0	0	0	0	0	2	3%
Dec 10	at LAR	W	1/0	0	0	0.0	0	0	0	0	0	0%
Dec 17	at NYG	W	1/0	1	1	0.0	0	0	0	0	2	2%
Dec 25	0ak	W	1/0	0	0	0.0	0	0	0	0	0	0%
Dec 31	Dal	L	1/0	4	3	0.0	0	0	0	0	53	78%
Totals			16/0	9	8	0.0	0	0	0	0	85	8%
				ا	PLAY	OFFS						
Jan 13	Atl	W	1/0	0	0	0.0	0	0	0	0	0	0%
Jan 21	Min	W	1/0	0	0	0.0	0	0	0	0	0	0%
Feb 4	at NE	W	1/0	0	0	0.0	0	0	0	0	0	0%
Totals			3/0	0	0	0.0	0	0	0	0	0	0%

	2	016	GAMI	E-BY	-GAN	IE ST	ATIS	STIC	S (F	HI)		
Date	Opp)	GP/S	Tot	Solo	Sk	Int	PD	FF	FR	Snaps	Pct
Sep 11	Cle	W	1/0	1	1	0.0	0	0	0	0	1	2%
Sep 19	at Chi	W	1/0	0	0	0.0	0	0	0	0	0	0%
Sep 25	Pit	W	1/0	0	0	0.0	0	0	0	0	0	0%
Oct 9	at Det	L	1/0	0	0	0.0	0	0	0	0	0	0%
Oct 16	at Was	L	1/0	0 0 0.0 0 0 0 0 0 0								0%
Oct 23	Min	W	1/0	0 0 0.0 0 0 0 0 0 0								0%
Oct 30	at Dal	L	0/0	INACTIVE (HAMSTRING)								
Nov 6	at NYG	L	0/0	INACTIVE (HAMSTRING)								
Nov 13	Atl	W	0/0			INA	CTIVI	E (HA	MSTF	RING)		
Nov 20	at Sea	L	1/0	0	0	0.0	0	0	0	0	0	0%
Nov 28	GB	L	1/0	0	0	0.0	0	0	0	0	0	0%
Dec 4	at Cin	L	1/0	0	0	0.0	0	0	0	0	0	0%
Dec 11	Was	L	0/0				11	NACT	IVE			
Dec 18	at Bal	L	1/0	0	0	0.0	0	0	0	0	0	0%
Dec 22	NYG	W	1/0	0 0 0.0 0 0 0 0 0						0%		
Jan 1	Dal	W	1/0	0	0	0.0	0	0	0	0	0	0%
Totals	otals			1	1	0.0	0	0	0	0	1	0%

DE DAESHON HALL 74



6-5 265 **3rd Year**

DOB: June 14, 1995 (Age 24)

Lancaster, Texas

> Lancaster High School



Texas A&M
D3-17 (77th overall)
by Carolina
Acquired: PS-Hou-18

BIRDSEED

Hall prepped at Lancaster HS in Texas, where he earned first-team All-State honors and the Class 4A Defensive Player of the Year as a senior after making 83 tackles, inlcuding 23 tackles for loss and 23 QB sacks. Hall majored in sports management at Texas A&M.

As a senior in 2016, Hall tied for 2nd on Texas A&M's defense with 4.5 sacks while leading the team with 12 QB pressures.

Originally selected by Carolina in the 3rd round (77th overall) of the 2017 NFL Draft, Daeshon Hall was signed to the Eagles' 53-man roster in Week 15 of the 2018 season. The Texas native played collegiately at Texas A&M, where he saw action in 52 games (32 starts) and produced 162 tackles, 36.5 TFL, 16 sacks and 24 QB pressures.

SACK LEADERS

TEXAS A&M PLAYERS IN 2016

Myles Garrett	8.5
Daeshon Hall	4.5
Jarrett Johnson	4.5
Kingsley Keke	4.0

SEASON HIGHLIGHTS

2018 - PHILADELPHIA EAGLES (3/0, 2/0)

 Notched his first career half-sack in the win vs. Hou. (12/23/18)

COLLEGE HIGHLIGHTS

- Played in 52 games (32 starts) and produced 162 tackles, 36.5 TFL, 16 sacks, 24 quarterback pressures, 4 forced fumbles, 2 fumble recoveries, 1 INT and 3 PD
- As a senior in 2016, started 13 games. Tied for second on the team with 4.5 sacks while leading the Aggies with 12 quarterback pressures. Recorded 50 tackles and finished second on the team with 13 TFL. Accounted for 2 FF, 2 FR and 1 PD
- Started 13 games as a junior in 2015. Ranked second on the team with 14.5 TFL, seven sacks and four quarterback pressures, while posting 54 tackles, 2 FF and 2 PD
- Played in 13 games as a sophomore with five starts, and tied for second on the team with 4.5 sacks to go along with five quarterback pressures. Compiled 29 tackles and 6 TFL, which stood second on the team
- As a freshman in 2013, played in 13 games with one start and notched 29
 tackles, 3 TFL, 3 QBP and 1 INT



DE DAESHON HALL 74



	CAREER STATISTICS																		
			TACKLES						PASS DEFENSE						FUMBLES			DEF SNAPS	
Year	Team	GP/S	Total	Solo	Asst	TFL	Sacks	Int	Yds	Lg	TD	PD	QPH	FF	FR	Yds	No	Pct	
2017	Carolina	1/0	0	0	0	0	0.0	0	0		0	0	0	0	0	0	9	1%	
2018	Philadelphia	3/0	2	2	0	0	0.5	0	0		0	0	1	0	0	0	16	2%	
Totals		4/0	2	2	0	0	0.5	0	0		0	0	1	0	0	0			
							ŀ	PLAYO	FFS										
2018	Philadelphia	2/0	0	0	0	0	0.0	0	0		0	0	0	0	0	0	7	5%	
Totals	;	2/0	0	0	0	0	0.0	0	0		0	0	0	0	0	0	0		

ADDITIONAL STATISTICS

Special Teams Tackles: 1 - 2018 (1)

	CAREER	HIGHS
Tackles	2	12/23/18 vs Hou
Sacks	0.5	12/23/18 vs Hou
INTs		
PDs		
FFs		
FRs		



2017 Drafted by CAR in 3rd round (77th overall)

Signed 4-year contract

9/1/18 Cut by CAR

9/6/18 Signed by SF to practice squad **9/25/18** Signed by HOU to active roster

10/20/18 Cut by HOU

10/23/18 Signed by HOU to practice squad **12/11/18** Signed by PHI to active roster

	2018 GAME-BY-GAME STATISTICS (PHI)													
Date	Opp)	GP/S	Tot	Solo	Sk	Int	PD	FF	FR	Snaps	Pct		
			WAI	VED E	Y PAN	ITHER	S (9/1	/18)						
	SIGNED BY 49ERS TO PRACTICE SQUAD (9/6/18)													
	SIGNED BY TEXANS FROM 49ERS PRACTICE SQUAD (9/25/18)													
			WA	IVED E	BY TEX	ANS (10/20	/18)						
	SI	GNE	D BY TE	XANS	TO PR	ACTIC	E SQ	JAD (10/23	3/18)				
	SIGNED	BY E	AGLES	FROM	TEXA	NS PR	ACTI	CE SC	UAD	(12/1	1/18)			
Dec 16	at LAR	W	1/0	0	0	0.0	0	0	0	0	9	12%		
Dec 23	Hou	W	1/0	2	2	0.5	0	0	0	0	4	6%		
Dec 30	at Was	W	1/0	0	0	0.0	0	0	0	0	3	7%		
Totals			3/0	2	2	0.5	0	0	0	0	16	2%		
					PLAY	OFFS	;							
Jan 6 at Chi W 1/0 0 0 0.0 0 0 0 0 0 0								0%						
Jan 13	at NO	L	1/0	0	0	0.0	0	0	0	0	7	9%		
Totals 2/0 0 0 0.0 0 0 0 7 5										5%				



	2017 GAME-BY-GAME STATISTICS (CAR)													
Date	Орј	p	GP/S	Tot	Solo	Sk	Int	PD	FF	FR	Snaps	Pct		
Sep 10	at SF	W	1/0	0	0	0.0	0	0	0	0	9	16%		
Sep 17	Buf	W	0/0				11	NACT	IVE					
Sep 24	N0	L	0/0				11	NACT	IVE					
Oct 1	at NE	W	0/0				INAC	TIVE	(KNE	E)				
Oct 8	at Det	W	0/0			INJU	RED	RESE	RVE	KNE	E)			
Oct 12	Phi	L	0/0			INJU	RED	RESE	RVE	KNE	E)			
Oct 22	at Chi	L	0/0			INJU	RED	RESE	RVE	KNE	E)			
Oct 29	at TB	W	0/0	INJURED RESERVE (KNEE)										
Nov 5	Atl	W	0/0	INJURED RESERVE (KNEE)										
Nov 13	Mia	W	0/0			INJU	RED	RESE	RVE	KNE	E)			
Nov 26	at NYJ	W	0/0			INJU	RED	RESE	RVE	KNE	E)			
Dec 3	at NO	L	0/0			INJU	RED	RESE	RVE	KNE	E)			
Dec 10	Min	W	0/0			INJU	RED	RESE	RVE	KNE	E)			
Dec 17	GB	W	0/0			INJU	RED	RESE	RVE	KNE	E)			
Dec 24	ТВ	W	0/0			INJU	RED	RESE	RVE	KNE	E)			
Dec 31	at Atl	L	0/0			INJU	RED	RESE	RVE	KNE	E)			
Totals			1/0	0	0	0.0	0	0	0	0	9	1%		
		_		ا	PLAY	OFFS								
Jan 6	at Chi	W	0/0			INJU	RED	RESE	RVE	KNE	E)			
Totals	•		0/0	0	0	0.0	0	0	0	0	0	0%		

S DEIONDRE' HALL 36



6-2 | 206 4th Year DOB: May 31, 1994 (Age 25)

Blue Springs, Missouri

> **Blue Springs High School**



Northern Iowa D4-16 (127th overall) by Chicago Acquired: T-Chi-18

BIRDSEED

Hall prepped at Blue Springs (MO) HS, where he was a two-way starter at wide receiver and free safety, earning first-team all-state and first-team all-metro honors. He was also named to the all-Simone team (top players in the Kansas City area) and named a finalist for the Otis Taylor Award (best receiver or tight end in the Kansas City area).

During the 2018 offseason, Hall participated in a mission trip to Harmons, Jamaica, where for eight days he helped build homes for members of the community.



@Dhall_Island1



@dhall_island1



MOST INTERCEPTIONS

NORTHERN IOWA PLAYERS IN 2015

Deiondre' Hall	6
Tim Kilfoy	3
Brett McMakin	2
Several players tied	1

In 2015, Hall registered a career-high 6 INTs at Northern lowa after leading the conference with 5 INTs the previous season.

SEASON HIGHLIGHTS

2018 - PHILADELPHIA EAGLES (13/0, 2/0)

 Saw action in a career-high 13 games. Ranked 8th on the Eagles with 175 special teams snaps (40%) while adding 5 special teams tackles

2016 - CHICAGO BEARS (8/0)

- Totaled 7 tackles (6 solo), 3 PDs and 1 INT in his debut season.
 Also had 1 special teams tackle
- Recorded his first-career INT when he picked off Lions QB
 Matthew Stafford vs. Det. (10/2/16)

COLLEGE HIGHLIGHTS

- Played in 51 games over four seasons (2012-15) at Northern Iowa, posting 242 tackles, 16 TFL, 15 PDs, 13 INTs (4 TDs), 3.0 sacks and 3 FFs
- Added 15 kickoff returns for 313 yards (20.9 avg.) and 5 punt returns for 39 yards (7.8 avg.) on special teams

S DEIONDRE' HALL 36



	CAREER STATISTICS																	
TACKLES							PASS DEFENSE							FUMBLES			DEF SNAPS	
Year	Team	GP/S	Total	Solo	Asst	TFL	Sacks	Int	Yds	Lg	TD	PD	QPH	FF	FR	Yds	No	Pct
2016	Chicago	8/0	7	6	1	0	0.0	1	0	0	0	3	1	0	0	0	79	7%
2017	Chicago	2/0	0	0	0	0	0.0	0	0		0	0	0	0	0	0	1	1%
2018	Philadelphia	13/0	0	0	0	0	0.0	0	0		0	0	0	0	0	0	6	1%
Totals		23/0	7	6	1	0	0.0	1	0	0	0	3	1	0	0	0		
								PLAYO	FFS									
2018	Philadelphia	2/0	0	0	0	0	0.0	0	0		0	0	0	0	0	0	0	0%
Totals		2/0	0	0	0	0	0.0	0	0		0	0	0	0	0	0		

ADDITIONAL STATISTICS

Special Teams Tackles: 5 - 2018 (5) Postseason Special Teams Tackles: 2 - 2018 (2)

	CAREER	HIGHS
Tackles	3	9/11/16 at Hou.
Sacks		
INTs	1	10/2/16 vs. Det.
PDs	1	3x, last: 10/2/16 vs. Det.
FFs		
FRs		



	2	018	GAMI	E-BY	-GAN	IE ST	ATI	STIC	S (P	HI)		
Date	Opp)	GP/S	Tot	Solo	Sk	Int	PD	FF	FR	Snaps	Pct
Sep 6	Atl	W	0/0			S	JSPE	NDE	BY N	NFL		
Sep 16	at TB	L	1/0	0	0	0.0	0	0	0	0	0	0%
Sep 23	Ind	W	1/0	0	0	0.0	0	0	0	0	0	0%
Sep 30	at Ten	L	1/0	0	0	0.0	0	0	0	0	0	0%
Oct 7	Min	L	1/0	0	0	0.0	0	0	0	0	0	0%
Oct 11	at NYG	W	1/0	0	0	0.0	0	0	0	0	1	2%
Oct 21	Car	L	1/0	0	0	0.0	0	0	0	0	0	0%
Oct 28	at Jax	W	1/0	0	0	0.0	0	0	0	0	0	0%
Nov 11	Dal	L	0/0				11	NACT	IVE			
Nov 18	at NO	L	0/0				11	NACT	IVE			
Nov 25	NYG	W	1/0	0	0	0.0	0	0	0	0	4	6%
Dec 3	Was	W	1/0	0	0	0.0	0	0	0	0	0	0%
Dec 9	at Dal	L	1/0	0	0	0.0	0	0	0	0	1	1%
Dec 16	at LAR	W	1/0	0	0	0.0	0	0	0	0	0	0%
Dec 23	Hou	W	1/0	0	0	0.0	0	0	0	0	0	0%
Dec 30	at Was	W	1/0	0	0	0.0	0	0	0	0	0	0%
Totals			13/0	0	0	0.0	0	0	0	0	6	1%
PLAYOFFS												
Jan 6	at Chi	W	1/0	0	0	0.0	0	0	0	0	0	0%
Jan 13	at NO	L	1/0	0	0	0.0	0	0	0	0	0	0%
Totals			2/0	0	0	0.0	0	0	0	0	0	0%

COLLEGE HIGHLIGHTS (Continued)

- Appeared in 14 games (all starts) as a senior in 2015, notching a career-high 6 INTs along with 82 tackles, 5.5 TFL, 3 FFs and 2 return TDs
- As a junior in 2014, led the conference with 5 INTs (1 TD) while also recording 74 tackles

TRANSACTIONS

2016 Drafted by CHI in 4th round (127th overall)

Signed 4-year contract

9/4/17 Placed on Injured Reserve (hamstring)8/20/18 Suspended by NFL for 1 game

9/1/18 Acquired by PHI from CHI in exchange for

conditional 7th-round draft choice in 2019

S DEIONDRE' HALL 36



	2	017	GAMI	E-BY	GAN	IE ST	ATIS	STIC	S (C	HI)				
Date	Орј)	GP/S	Tot	Tot Solo Sk Int PD FF FR Snaps									
Sep 10	Atl	L	0/0		INJURED RESERVE (HAMSTRING)									
Sep 17	at TB	L	0/0		INJURED RESERVE (HAMSTRING)									
Sep 24	Pit	W	0/0		IN	IJUREI	D RES	SERVE	E (HA	MSTF	RING)			
Sep 28	at GB	L	0/0		IN	IJUREI	D RES	SERVE	E (HA	MSTF	RING)			
Oct 9	Min	L	0/0		IN	IJUREI	D RES	SERVE	E (HA	MSTF	RING)			
Oct 15	at Bal	W	0/0		IN	IJUREI	D RES	SERVE	E (HA	MSTF	RING)			
Oct 22	Car	W	0/0		IN	IJUREI	D RES	SERVE	E (HA	MSTF	RING)			
Oct 29	at NO	L	0/0		IN	IJUREI	D RES	SERVE	E (HA	MSTF	RING)			
Nov 12	GB	L	0/0		IN	IJUREI	D RES	SERVE	E (HA	MSTF	RING)			
Nov 19	Det	L	0/0		IN	IJUREI	D RES	SERVI	E (HA	MSTF	RING)			
Nov 26	at Phi	L	0/0		IN	IJUREI	D RES	SERVI	E (HA	MSTF	RING)			
Dec 3	SF	L	1/0	0	0	0.0	0	0	0	0	0	0%		
Dec 10	at Cin	W	1/0	0	0	0.0	0	0	0	0	1	2%		
Dec 16	at Det	L	0/0	INACTIVE										
Dec 24	Cle	W	0/0				11	NACT	IVE					
Dec 31	at Min	L	0/0				11	NACT	IVE					
Totals			2/0	0	0	0.0	0	0	0	0	1	1%		

	2	016	GAME	E-BY	-GAN	IE ST	ATIS	STIC	S (0	HI)						
Date	Opp)	GP/S	Tot	Solo	Sk	Int	PD	FF	FR	Snaps	Pct				
Sep 11	at Hou	L	1/0	3	3	0.0	0	1	0	0	18	24%				
Sep 19	Phi	L	1/0	0	0	0.0	0	1	0	0	28	39%				
Sep 25	at Dal	L	1/0	0	0	0.0	0	0	0	0	0	0%				
Oct 2	Det	W	1/0	0	0	0.0	1	1	0	0	6	10%				
Oct 9	at Ind	L	0/0			- 1	NACT	IVE (ANKL	E))					
Oct 16	Jax	L	0/0			- 1	NACT	IVE (ANKL	.E)						
Oct 20	at GB	L	0/0			- 1	NACT	IVE (ANKL	.E)						
Oct 31	Min	W	0/0			- 1	NACT	IVE (ANKL	.E)						
Nov 13	at TB	L	0/0			- 1	NACT	IVE (ANKL	.E)						
Nov 20	at NYG	L	0/0			- 1	NACT	IVE (ANKL	.E)						
Nov 27	Ten	L	0/0			- 1	NACT	IVE (ANKL	.E)						
Dec 4	SF	W	0/0			- 1	NACT	IVE (ANKL	0 28 399 0 0 0 0% 0 6 109 E) E) E) E) E) E) E) O 8 119 O 0 0% O 15 229 O 4 149						
Dec 11	at Det	L	1/0	2	1	0.0	0	0	0	0	8	11%				
Dec 18	GB	L	1/0	0	0	0.0	0	0	0	0	0	0%				
Dec 24	Was	L	1/0	1	1	0.0	0	0	0	0	15	22%				
Jan 1	at Min	L	1/0	1	1	0.0	0	0	0	0	4	14%				
Totals			8/0	7	6	0.0	1	3	0	0	79	7 %				

CB JOSH HAWKINS 48



5-10 | 190 📾 4th Year

DOB: Jan. 23, 1993 (Age 26)

Kennersville,
North Carolina

Glenn High School



East Carolina UDFA (*16) by Green Bay Acquired: FA-18

SEASON HIGHLIGHTS

2018 - PANTHERS & EAGLES (6/0, 2/0)

 Saw action in 21 defensive snaps in the Divisional Round game at NO (1/13/19), totaling 4 tackles (3 solo)

2017 - GREEN BAY PACKERS (15/3)

- Made the first start of his NFL career in Week 6 at Min. (10/15/17). Tallied a careerhigh 9 tackles (8 solo) in the game and forced a fumble of Vikings WR Adam Thielen
- Logged a career-high 3 PDs in the win vs. Chi. (9/28/17).
 Added 7 tackles (5 solo)

2016 - GREEN BAY PACKERS (11/0, 3/0)

- After signing with the Packers as an undrafted free agent following the 2016 NFL Draft, made the team's opening-day 53-man roster and played in 11 regular-season games and 3 postseason contests
- Saw his first NFL action in Week 3 vs. Det. [9/25/16].
 Logged a PD in the win over the Lions

Josh Hawkins originally signed to the Eagles practice squad on December 11, 2018, and was promoted to the 53-man roster prior to the team's Week 17 game at Washington. Hawkins entered the NFL in 2016 as an undrafted free agent with the Packers and made Green Bay's 53-man roster as a rookie. He has appeared in 32 regular-season games (3 starts) and has compiled 48 tackles and 8 PDs.

COLLEGE HIGHLIGHTS

- A former walk-on at East Carolina, played in 50 games (28 starts) and tallied 139 tackles. 9 INTs and 22 PDs
- Made 12 starts as a senior in 2015 and earned honorable mention for the Jim Thorpe Award
- Started 11 games as a junior in 2014 and was named a semifinalist for the Jim Thorpe Award

TRANSACTIONS

2016	Signed by GB as UDFA
9/1/18	Waived by GB
9/4/18	Signed by CAR to
	practice squad
9/22/18	Signed by CAR from
	practice squad to
	53-man roster
11/14/18	Waived by CAR
11/19/18	Signed by KC to
	practice squad
12/1/18	Released by KC from
	practice squad
12/3/18	Signed by KC to
	practice squad
12/5/18	Released by KC from
	practice squad
12/11/18	Signed by PHI to practice
	squad
12/26/18	Signed by PHI from
	practice squad to
	53-man roster

Hawkins is a former walk-on at East Carolina, where he played in 50 games (28 starts) and tallied 139 tackles, 22 PDs and 9 INTs.

CB JOSH HAWKINS 48



							CARE	ER ST	TISTI	CS								
	TACKLES PASS DEFENSE FUMBLES DEF														DEF S	NAPS		
Year	Team	GP/S	Total	Solo	Asst	TFL	Sacks	Int	Yds	Lg	TD	PD	QPH	FF	FR	Yds	No	Pct
2016	Green Bay	11/0	0	0	0	0	0.0	0	0		0	1	0	0	0	0	8	1%
2017	Green Bay	15/3	48	34	14	0	0.0	0	0		0	7	0	1	0	0	403	38%
2018	Carolina	5/0	0	0	0	0	0.0	0	0		0	0	0	0	0	0	6	1%
	Philadelphia	1/0	0	0	0	0	0.0	0	0		0	0	0	0	0	0	0	0%
	Totals	6/0	0	0	0	0	0.0	0	0		0	0	0	0	0	0		
Totals		32/3	48	34	14	0	0.0	0	0		0	8	0	1	0	0		
								PLAYO	FFS									
2016	Green Bay	3/0	0	0	0	0	0.0	0	0		0	0	0	0	0	0	15	7%
2018	Philadelphia	2/0	4	3	1	0	0.0	0	0		0	0	0	0	0	0	21	15%
Totals	;	5/0	4	3	1	0	0.0	0	0		0	0	0	0	0	0		

ADDITIONAL STATISTICS

Special Teams Tackles: 5 - 2017 (1), 2016 (4) Postseason Special Teams Tackles: 1 - 2016 (1)

	CAREER	HIGHS
Tackles	9	10/15/17 at Min.
Sacks		
INTs		
PDs	3	9/28/17 vs. Chi.
FFs	1	10/15/17 at Min.
FRs		



2	2018 G	AMI	E-BY-C	MA	E ST <i>i</i>	TIST	ICS	(CA	R, K	C &	, PHI)			
Date	Орј)	GP/S	Tot								Pct		
Sep 6	Atl	W		PANTHERS PRACTICE SQUAD										
Sep 16	at TB	L				PANTI	HERS	PRAG	CTICE	SQU	AD			
Sep 23	Cin	W	1/0	0	0 0 0.0 0 0 0 0 0									
Oct 7	NYG	W	1/0	0	0	0.0	0	0	0	0	0	0%		
Oct 14	at Was	L	1/0	0	0	0.0	0	0	0	0	6	9%		
Oct 21	at Phi	W	1/0	0	0	0.0	0	0	0	0	0	0%		
Oct 28	Bal	W	1/0	0	0	0.0	0	0	0	0	0	0%		
Nov 4	TB	W	0/0				11	NACT	IVE					
Nov 8	at Pit	L	0/0				11	NACT	IVE					
Nov 11	at Det	L	0/0				11	NACT	IVE					
			WAIV	ED B	PAN1	HERS	(11/1	4/18)						
	S	IGNE	D BY CF	HEFS	TO PR	ACTIC	E SQI	JAD (11/19	/18)				
Dec 2	at Oak	W				CHIE	FS P	RACT	ICE S	QUA	D			
	REL	EASE	D BY CI	HIEFS	FROM	1 PRAC	TICE	SQU	AD (12	2/5/1	8)			
	SI	GNE	D BY EA	GLES	TO PR	ACTIC	E SQ	JAD (12/11	/18)				
Dec 16	at LAR	W				EAG	_ES P	RACT	TICE S	QUA	D			
Dec 23	Hou	W				EAG	_ES F	RACT	TICE S	QUA	D			
Dec 30	at Was	W	1/0	0	0	0.0	0	0	0	0	0	0%		
Totals			6/0	0	0	0.0	0	0	0	0				
PLAYOFFS														
Jan 6	at Chi	W	1/0	0	0	0.0	0	0	0	0	0	0%		
Jan 13	at NO	L	1/0	4	3	0.0	0	0	0	0	21	27%		
Totals			2/0	4	3	0.0	0	0	0	0	21	15%		

CB JOSH HAWKINS 48



	2017 GAME-BY-GAME STATISTICS (GB)													
Date	Opp)	GP/S	Tot	Solo	Sk	Int	PD	FF	FR	Snaps	Pct		
Sep 10	Sea	W	0/0				11	NACT	IVE					
Sep 17	at Atl	L	1/0	0	0	0.0	0	0	0	0	1	2%		
Sep 24	Cin	W	1/0	0	0	0.0	0	0	0	0	9	15%		
Sep 28	Chi	W	1/0	7	5	0.0	0	3	0	0	40	59%		
Oct 8	at Dal	W	1/0	2	2	0.0	0	1	0	0	25	34%		
Oct 15	at Min	L	1/1	9	8	0.0	0	0	1	0	75	97%		
Oct 22	N0	L	1/0	0	0	0.0	0	0	0	0	17	22%		
Nov 6	Det	L	1/0	1	1	0.0	0	0	0	0	2	3%		
Nov 12	at Chi	W	1/0	0	0	0.0	0	0	0	0	4	7%		
Nov 19	Bal	L	1/0	0	0	0.0	0	0	0	0	28	48%		
Nov 26	at Pit	L	1/0	4	3	0.0	0	0	0	0	36	49%		
Dec 3	ТВ	W	1/0	3	3	0.0	0	2	0	0	14	18%		
Dec 10	at Cle	W	1/0	2	2	0.0	0	0	0	0	11	19%		
Dec 17	at Car	L	1/1	8	4	0.0	0	1	0	0	55	78%		
Dec 23	Min	L	1/1	7	3	0.0	0	0	0	0	53	82%		
Dec 31	at Det	L	1/0	5	3	0.0	0	0	0	0	33	57%		
Totals			15/3	48	34	0.0	0	7	1	0	403	38%		

	2	016	GAM	E-BY	-GAN	ME SI	[ATI	STIC	: S ((GB)					
Date	Opp	,	GP/S	Tot	Solo	Sk	Int	PD	FF	FR	FR Snaps Pct				
Sep 11	at Jax	W	0/0			INA	CTIV	E (HA	MSTF	RING)					
Sep 18	at Min	L	0/0			INA	CTIV	E (HA	MSTF	RING)					
Sep 25	Det	W	1/0	0	0	0.0	0	1	0	0	7	10%			
Oct 9	NYG	W	1/0	0	0	0.0	0	0	0	0	0	0%			
Oct 16	Dal	L	1/0	0	0	0.0	0	0	0	0	0	0%			
Oct 20	Chi	W	1/0	0	0	0.0	0	0	0	0	0	0%			
Oct 30	at Atl	L	1/0	0	0	0.0	0	0	0	0	1	2%			
Nov 6	Ind	L	1/0	0	0	0.0	0	0	0	0	0	0%			
Nov 13	at Ten	L	1/0	0	0	0.0	0	0	0	0	0	0%			
Nov 20	at Was	L	1/0	0	0	0.0	0	0	0	0	0	0%			
Nov 28	at Phi	W	1/0	0	0	0.0	0	0	0	0	0	0%			
Dec 4	Hou	W	1/0	0	0	0.0	0	0	0	0	0	0%			
Dec 11	Sea	W	1/0	0	0	0.0	0	0	0	0	0	0%			
Dec 18	at Chi	W	0/0				11	NACT	IVE						
Dec 24	Min	W	0/0				11	NACT	IVE						
Jan 1	at Det	W	0/0				11	NACT	IVE						
Totals			11/0	0	0	0.0	0	1	0	0	8	1%			
				١	PLAY	OFFS	3								
Jan 8	NYG	W	1/0	0	0	0.0	0	0	0	0	0	0%			
Jan 15	at Dal	W	1/0	0	0	0.0	0	0	0	0	15	22%			
Jan 22	at Atl	L	1/0	0	0	0.0	0	0	0	0	0	0%			
Totals			3/0	0	0	0.0	0	0	0	0	15	7%			

DT BRUCE HECTOR 98



6-2 | 296 # 2nd Year

DOB: Oct. 7, 1994 (Age 24)

Tampa, Florida

Robinson High School





South Florid UDFA ('18) by Philadelphia



honors after posting a career-high 7.0 sacks as a senior in 2017.

SACK LEADERS

SOUTH FLORIDA ALL-TIME HISTORY

George Selvie (2006-09)	29.0	
Stephen Nicholas (2003-06)	20.0	
Terrence Royal (2002-05)	19.5	
Bruce Hector (2015-17)	18.0	
Shurron Pierson (2001-02)	18.0	

SOUTH FLORIDA PLAYERS IN 2017

Bruce Hector	7.0
Deadrin Senat	6.0
Mike Love	5.5
Greg Reaves	4.0
Juwuan Brown	3.0

BIRDSEED

Hector was a versatile two-way lineman at Robinson (FL) High School, where he earned first-team all-state accolades from the Associated Press. As as a senior, Hector totaled 55 tackles, including 9 TFL, and 3.5 sacks, leading his team to a berth in the state semifinals.

Hector, who is the son of Monica Lockett, graduated from USF with a degree in health sciences.

Hector finished his collegiate career tied for the 4th-most sacks (18.0) in USF history.

Hector led or tied for the team lead in sacks in three straight seasons (2015-17) at USF.

SEASON HIGHLIGHTS

2018 - PHILADELPHIA EAGLES (8/0, 0/0)

Registered a half-sack of Panthers QB **Cam Newton** for an 11-yard loss vs. Car. (10/21/18)

COLLEGE HIGHLIGHTS

- In 43 career games (24 starts) at South Florida, posted 18.0 career sacks to finish tied for 4th all-time on the Bulls' career sacks list
- Led or tied for the team lead in sacks in each of his final three seasons
- Earned All-AAC honors after posting a career-high 7.0 sacks as a senior in 2017. Also totaled 38 tackles (26 solo), including 13 TFL, 1 FF, 1 PD and a blocked kick
- Selected to play in the 2018 NFLPA Collegiate Bowl at Rose Bowl Stadium in Pasadena, CA



DT BRUCE HECTOR 98



	CAREER STATISTICS																	
TACKLES PASS DEFENSE FUMBLES									S	DEF SNAPS								
Year	Team	GP/S	Total	Solo	Asst	TFL	Sacks	Int	Yds	Lg	TD	PD	QPH	FF	FR	Yds	No	Pct
2018	Philadelphia	8/0	3	0	3	0	0.5	0	0		0	0	1	0	0	0	82	8%
Totals		8/0	3	0	3	0	0.5	0	0		0	0	1	0	0	0		
								PLAYO	FFS									
2018	Philadelphia	0/0	0	0	0	0	0.0	0	0		0	0	0	0	0	0	0	0%
Totals		0/0	0	0	0	0	0.0	0	0		0	0	0	0	0	0		

	CAREER	HIGHS
Tackles	1	3x, last: 12/16/18 at LAR
Sacks	0.5	10/21/18 vs. Car.
INTs		
PDs		
FFs		
FRs		



	2	018	GAMI	E-BY	-GAN	IE ST	ATIS	STIC	S (F	HI)				
Date	Opp	,	GP/S	Tot	Solo	Sk	Int	PD	FF	FR	Snaps	Pct		
Sep 6	Atl	W	1/0	0	0	0.0	0	0	0	0	7	10%		
Sep 16	at TB	L	1/0	0	0	0.0	0	0	0	0	3	5%		
Sep 23	Ind	W	1/0	0	0	0.0	0	0	0	0	2	3%		
Sep 30	at Ten	L	1/0	1	0	0.0	0	0	0	0	6	8%		
Oct 7	Min	L				EAG	_ES P	RAC1	ICE S	SQUA	.D			
Oct 11	at NYG	W				EAG	_ES P	RAC1	ICE S	SQUA	.D			
Oct 21	Car	L	1/0	1	0	0.5	0	0	0	0	21	36%		
Oct 28	at Jax	W	1/0	0	0	0.0	0	0	0	0	12	19%		
Nov 11	Dal	L				EAG	_ES P	RAC1	ICE S	SQUA	.D			
Nov 18	at NO	L				EAG	_ES P	RAC1	ICE S	SQUA	.D			
Nov 25	NYG	W				EAG	_ES P	RAC1	ICE S	SQUA	.D			
Dec 3	Was	W				EAG	_ES P	RAC1	ICE S	SQUA	QUAD QUAD QUAD			
Dec 9	at Dal	L	1/0	0	0	0.0	0	0	0	0	20	20%		
Dec 16	at LAR	W	1/0	1	0	0.0	0	0	0	0	11	14%		
Dec 23	Hou	W	0/0				11	NACT	IVE					
Dec 30	at Was	W	0/0				11	NACT	IVE					
Totals			8/0	3	0	0.5	0	0	0	0	82	8%		
					PLAY	OFFS	3							
Jan 6	at Chi	W	0/0				11	NACT	IVE					
Jan 13	at NO	L	0/0				11	NACT	IVE					
Totals			0/0	0	0	0.0	0	0	0	0	0	0%		

TRANSACTIONS

2018 Signed by PHI as undrafted free agent

10/2/18 Waived by PHI

10/4/18 Signed by PHI to practice squad

10/19/18 Signed by PHI from practice squad to active roster

10/30/18 Waived by PHI

11/2/18 Signed by PHI to practice squad

12/8/18 Signed by PHI from practice squad to active roster

DT TREYVON HESTER 90



6-2 304 ® 3rd Year

DOB: Sept. 21, 1992 (Age 26)

Penn Hills, Pennsylvania



Penn Hills High School



Toledo D7-17 (244th overall) by Oakland Acquired: FA-18

BIRDSEED

Hester prepped at Penn Hills (PA) High School, where he earned first-team all-state and first-team All-WPIAL honors as a senior and made second-team all-state as an offensive lineman as a junior.

Hester majored in criminal justice at the University of Toledo.

In the NFC Wild Card game at Chicago (1/6/19), Hester tipped a 43-yard FG attempt by Bears K Cody Parkey with 10 seconds left in the 16-15 victory, marking the first blocked FG in Eagles postseason history.

As a senior at Toledo in 2016, Hester was named to watch lists for the Bronko Nagurski Trophy and Outland Trophy. Originally selected by the Raiders in the 7th round (244th overall) of the 2017 NFL Draft, Treyvon Hester was elevated from the Eagles practice squad to the active roster in Week 5 of 2018. In the NFC Wild Card game at Chicago, Hester tipped a 43-yard FG attempt by Bears K Cody Parkey with 10 seconds left in the 16-15 victory, marking the first blocked FG in Eagles postseason history.

SACK LEADERS

TOLEDO PLAYERS IN 2016

Treyvon Hester	5.0	
John Stepec	5.0	
Olasunkanmi Adeniyi	4.0	
Jawuan Woodley	3.5	

SEASON HIGHLIGHTS

2018 - PHILADELPHIA EAGLES (12/1, 2/0)

- Tipped a 43-yard FG attempt by Bears K **Cody Parkey** with 10 seconds left in the 16-15 Wild Card victory at Chi. (1/6/19). Marked the first blocked FG in Eagles postseason history
- Recorded his first career sack in the win vs. Hou. (12/23/18)

2017 - OAKLAND RAIDERS (14/1)

- Earned his first-career start vs. Dal. (12/17/17), totaling 1 tackle
- Set a season-high with 4 TFL and added his first-career FF vs. NE (11/19/17)
- Played in his first-career NFL game at Ten. (9/10/17), rotating in on the defensive line and posting 2 tackles

COLLEGE HIGHLIGHTS

- Played in 47 career games (42 starts) at Toledo, registering 161 tackles (77 solo), 13.0 sacks, 31.5 TFL and 4 FF
- As a senior in 2016, served as a team captain and was named to watch lists for the Bronko Nagurski Trophy (top defensive player) and Outland Trophy (top interior lineman)
- Following his senior season, earned second-team All-MAC honors after recording 39 tackles (22 solo), a career-high 5.0 sacks (T-8th in the MAC) and 1 FF

DT TREYVON HESTER 90




	CAREER STATISTICS																	
TACKLES PASS DEFENSE FUMBLE									S	DEF SNAPS								
Year	Team	GP/S	Total	Solo	Asst	TFL	Sacks	Int	Yds	Lg	TD	PD	QPH	FF	FR	Yds	No	Pct
2017	Oakland	14/1	21	12	9	1	0.0	0	0		0	0	4	1	0	0	346	33%
2018	Philadelphia	12/1	20	12	8	1	1.0	0	0		0	0	7	0	0	0	226	22%
Totals		26/2	41	24	17	2	1.0	0	0		0	0	11	1	0	0		
								PLAYO	FFS									
2018	Philadelphia	2/0	1	1	0	0	0.0	0	0		0	0	0	0	0	0	36	19%
Totals		2/0	1	1	0	0	0.0	0	0		0	0	0	0	0	0		
						_												

ADDITIONAL STATISTICS

Postseason Blocked FG: 43-yard FG attempt by Bears K Cody Parkey in NFC Wild Card game at Chicago [1/6/19]

	CAREER HIGHS								
Tackles	6	11/18/18 at NO							
Sacks	1.0	12/23/18 vs Hou							
INTs									
PDs									
FFs	1	11/19/17 vs. NE							
FRs									



2018 GAME-RY-GAME STATISTICS (PHI)

	_	919	GAIN		GIAII		ш	JIII	· (1	ши/		
Date	Орј)	GP/S	Tot	Solo	Sk	Int	PD	FF	FR	Snaps	Pct
Sep 6	Atl	W				EAGI	LES P	RAC1	ICE S	SQUA	.D	
Sep 16	at TB	L				EAGI	LES P	RAC1	TICE S	SQUA	.D	
Sep 23	Ind	W				EAGI	LES P	RAC1	TICE S	SQUA	.D	
Sep 30	at Ten	L				EAGI	LES P	RAC1	TICE S	SQUA	.D	
Oct 7	Min	L	1/0	1	1	0.0	0	0	0	0	11	18%
Oct 11	at NYG	W	1/0	2	2	0.0	0	0	0	0	15	23%
Oct 21	Car	L	1/1	1	1	0.0	0	0	0	0	34	58%
Oct 28	at Jax	W	1/0	1	1	0.0	0	0	0	0	15	23%
Nov 11	Dal	L	1/0	1	0	0.0	0	0	0	0	11	16%
Nov 18	at NO	L	1/0	6	3	0.0	0	0	0	0	23	33%
Nov 25	NYG	W	1/0	0	0	0.0	0	0	0	0	15	24%
Dec 3	Was	W	1/0	1	0	0.0	0	0	0	0	11	24%
Dec 9	at Dal	L	1/0	4	1	0.0	0	0	0	0	32	32%

	PLAYOFFS													
Jan 6	at Chi	W	1/0	0	0	0.0	0	0	0	0	12	19%		
Jan 13	at NO	Г	1/0	1	1	0.0	0	0	0	0	24	31%		
Totals			2/0	1	1	0.0	0	0	0	0	36	26%		

0.0 0 0 0

1.0 0

0 0

0 0 0

2

12

W

W 1/0

1/0

1/0

12/1

at LAR

at Was

Hou

Dec 16

Dec 23

Dec 30

Totals

1

0 0 0.0 0 0 0 0 12

20

COLLEGE HIGHLIGHTS (Continued)

■ Started in all 12 games at defensive tackle as a junior in 2015, finishing with 34 tackles (17 solo), 2.5 sacks and 1 FF As a sophomore in 2014, recorded 49 tackles (22 solo), 2.0 sacks and 2 FF, earning second-team All-MAC honors. As a redshirt freshman in 2013, named third-team All-MAC after registering 39 tackles (16 solo) and 3.5 sacks

TRANSACTIONS

2016 Drafted by OAK in 7th round (244th overall)

Signed 4-year contract

9/3/18 Waived by OAK

9/7/18 Signed by PHI to practice squad

10/2/18 Activated by PHI from practice squad to

active roster

	21	D17	GAME	-BY-	GAM	E ST	ATIS	TIC	S (0	AK)		
Date	Орј)	GP/S	Tot	Solo	Sk	Int	PD	FF	FR	Snaps	Pct
Sep 10	at Ten	W	1/0	2	0	0.0	0	0	0	0	31	48%
Sep 17	NYJ	W	1/0	1	1	0.0	0	0	0	0	14	25%
Sep 24	at Was	L	1/0	0	0	0.0	0	0	0	0	26	38%
Oct 1	at Den	L	1/0	1	0	0.0	0	0	0	0	24	38%
Oct 8	Bal	L	1/0	0	0	0.0	0	0	0	0	19	29%
Oct 15	LAC	L	1/0	3	2	0.0	0	0	0	0	34	52%
Oct 19	KC	W	1/0	0	0	0.0	0	0	0	0	32	52%
Oct 29	at Buf	L	1/0	2	1	0.0	0	0	0	0	30	44%
Nov 5	at Mia	W	1/0	0	0	0.0	0	0	0	0	23	34%
Nov 19	NE	L	1/0	4	2	0.0	0	0	1	0	24	40%
Nov 26	Den	W	1/0	3	2	0.0	0	0	0	0	29	49%
Dec 3	NYG	W	1/0	0	0	0.0	0	0	0	0	22	36%
Dec 10	at KC	L	1/0	4	3	0.0	0	0	0	0	31	41%
Dec 17	Dal	L	1/1	1	1	0.0	0	0	0	0	7	11%
Dec 25	at Phi	L	0/0				NACT	TIVE (ANKL	.E)		
Dec 31	at LAC	L	0/0	INACTIVE (ANKLE)								
Totals			14/1	21	12	0.0	0	0	1	0	346	33%

34%

32%

27%

22%

21

226

WR MACK HOLLINS 16



6-4 | 221 @ 3rd Year

DOB: Sept. 16, 1993 (Age 25)

Rockville, Maryland

Wootton High School



North Carolina D4a-17 (118th overall)

by Philadelphia

HIGHEST RECEIVING AVG.

EAGLES ROOKIES SINCE 2000

21.1	Hank Baskett (2006)
14.7	DeSean Jackson (2008)
14.1	Mack Hollins (2017)
13.8	Jeremy Maclin (2009)
13.5	Freddie Mitchell (2001)

(min. 15 receptions)

Hollins ranked 3rd in the NCAA with 22.9 yards per reception from 2015-16, including an NCAA-high 24.8 receiving average in 2015.

THREE-STEP DROP

Dream job: Own a worldrenowned aquarium

Interesting pets: Owned a python and boa during college and bred African Cichlid fish in high school. "My dad had a lion growing up, so we've had it all."

Favorite TV shows: Good Times, Sanford & Son Originally drafted by Philadelphia in the 4th round (118th overall) of the 2017 NFL Draft, Mack Hollins caught 16 passes for 226 yards (14.1 avg.) and 1 TD during his rookie season. Hollins played collegiately at North Carolina, where he set the UNC career record for yards per catch (20.6 avg.) and ranks 3rd on the school's all-time list for receiving TDs (20).

HIGHEST CATCH RATE

NFL ROOKIE WIDE RECEIVERS IN 2017

JuJu Smith-Schuster (Pit.)	73.4%	
Mack Hollins (Phi.)	72.7%	
Trent Taylor (SF)	71.7%	
Cooper Kupp (LAR)	66.0%	
Chris Godwin (TB)	61.8%	
(min 4F manusium)		

(min. 15 receptions)

MOST YARDS PER TARGET

NFL ROOKIES IN 2017

JuJu Smith-Schuster (Pit.)	11.6
O.J. Howard (TB)	11.1
Mack Hollins (Phi.)	10.3
Kenny Golladay (Det.)	9.9
Chris Godwin (TB)	9.5

(min. 15 receptions)

SEASON HIGHLIGHTS

2017 - PHILADELPHIA EAGLES (16/0, 3/0)

- Produced 14.1 yards per reception, which is the 3rd-highest mark by an Eagles rookie since 2000, behind Hank Baskett in 2006 (21.1) and DeSean Jackson in 2008 (14.7) (min. 15 receptions)
- Ranked 2nd among NFL rookie WRs in catch rate (72.7%), trailing only JuJu Smith-Schuster (73.4%) (min. 15 receptions)
- Averaged the 3rd-most yards per target (10.3) among NFL rookies, behind
 JuJu Smith-Schuster (11.6) and 0.J.
 Howard (11.1) (min. 15 receptions)

WR MACK HOLLINS 16



	CAREER STATISTICS													
				RE		OFF SNAPS								
Year	Team	GP/S	Rec	Yds	Avg	Lg	TD	No	Pct					
2017	Philadelphia	16/0	16 226 14.1 64t 1 287 25											
2018	Philadelphia	0/0	0/0 PLACED ON IR (GROIN) ON 9/6/18											
Totals		16	226	14.1	64t	1								
			PLAY	OFFS)										
2017	Philadelphia	3/0	1	9	9.0	9	0	48	23%					
2018	Philadelphia	0/0		PLACE	D ON I	R (GRO	IN) ON	9/6/18						
Totals		1	9	9.0	9	0								
		ADDIT	IONAL	STAT	ISTIC	S								

	CAREER	HIGHS
Receptions	3	9/17/17 at KC
Receiving Yards	64	10/23/17 vs. Was.
Receiving Long	64t	10/23/17 vs. Was.

10/23/17 vs. Was.

WALK-ON STORY

Receiving TDs

Special Teams Tackles: 5 - 2017 (5)

Miscellaneous Fumble Recovery: 1 on 12/31/17 vs. Dal.

Hollins, who was a four-time special teams captain at North Carolina, joined the Tar Heels football team as a walk-on and finished his career as one of the top receivers in school history, totaling 81 receptions for 1,667 yards (20.6 avg.) and 20 TDs. Hollins credits taking advantage of special teams opportunities for leading to his on-field success in college.

EXOTIC ANIMALS

Hollins, whose dream job is to own a world-renowned aquarium, has been interested in exotic animals for quite some time. He is the owner of two snakes – a Ball Python and a Sunglow Boa – and has previously owned turtles. He also bred African Cichlid fish in high school.

BIRDSEED

Hollins is the son of Karyn and Richard Hollins. Hollins prepped at Wootton HS (Rockville, MD), where he played wide receiver and on defense and also participated in basketball and lacrosse. He also spent a postgrad semester at Fork Union Military Academy (Fork Union, VA). Hollins graduated from the University of North Carolina with a degree in exercise and sport science.





	201	7 GA	ME-B	Y-GAI	ME ST	ATIST	ics (PHI)		
					RE	CEIVIN	G		SN	APS
Date	Орр		GP/S	Rec	Yds	Avg	Lg	TD	No	Pct
Sep 10	at Was	W	1/0	0	0			0	5	7%
Sep 17	at KC	L	1/0	3	32	10.7	13	0	17	22%
Sep 24	NYG	NYG W		0	0			0	8	11%
Oct 1	at LAC W		1/0	0	0			0	9	11%
Oct 8	Ari W		1/0	0	0			0	14	21%
Oct 12	at Car W		1/0	2	38	19.0	20	0	9	15%
Oct 23	Was W		1/0	1	64	64.0	64t	1	8	12%
Oct 29	SF W		1/0	2	30	15.0	24	0	18	26%
Nov 5	Den	Den W		1	8	8.0	8	0	30	43%
Nov 19	at Dal	W	1/0	1	7	7.0	7	0	10	16%
Nov 26	Chi	W	1/0	2	12	6.0	8	0	38	49%
Dec 3	at Sea	L	1/0	1	10	10.0	10	0	17	23%
Dec 10	at LAR	W	1/0	0	0			0	38	42%
Dec 17	at NYG	W	1/0	0	0			0	13	19%
Dec 25	0ak	W	1/0	0	0			0	9	13%
Dec 31	Dal	L	1/0	3	25	8.3	12	0	44	75%
Totals			16/0	16	226	14.1	64t	1	287	25%
				PLAY	OFFS					
Jan 13	Atl	W	1/0	1	9	9.0	9	0	16	24%
Jan 21	Min	W	1/0	0	0			0	15	23%
Feb 4	at NE	W	1/0	0	0			0	17	23%
Totals	3/0	1	9	9.0	9	0	48	23%		

SEASON HIGHLIGHTS (Continued)

 Caught a 64-yard TD in the 34-24 Monday Night Football victory vs. Was. (10/23/17), marking the longest TD reception by an Eagles rookie since Hank Baskett (89-yard TD) on 12/31/06 vs. Atlanta

COLLEGE HIGHLIGHTS

- Came to UNC as a walk-on and finished his career as one of the top receivers in school history. Totaled 81 receptions for 1,667 yards (20.6 avg.) and 20 TDs
- Set the UNC career record for yards per reception and ranked 3rd on the school's all-time list for receiving TDs.
 Led the NCAA with a career-high 24.8 yards per reception (24.8 avg.) as a junior in 2015
- Garnered second-team All-ACC honors after finishing his junior season with 30 catches for a team-high 745 yards and 8 TDs

TRANSACTIONS

2017 Drafted by PHI in 4th round (118th overall)

Signed 4-year contract

9/6/18 Placed on Injured Reserve (groin)



6-0 | 224 # 4th Year

DOB: Nov. 2, 1994 (Age 24)



Gardendale,

Gardendale High School



Indiana D5-16 (150th overall) by Chicago Acquired: T-Chi-19

MOST RUSHING TDS

NFL RUNNING BACKS SINCE 2017

30	Todd Gurley
22	Alvin Kamara
18	Jordan Howard
18	Melvin Gordon
18 18	

BACK-TO-BACK SEASONS WITH 9+ RUSHING TDS

NFL RUNNING BACKS (2017-18)





TODD CUDIEV

JORDAN

As a rookie in 2016, Howard ranked 2nd in the NFL with a career-high 1,313 rushing yards en route to his first career Pro Bowl nod.

Jordan Howard was acquired by the Eagles in a trade with the Bears during the 2019 offseason. The 24-year-old Pro Bowler was originally a 5th-round draft choice (150th overall) by Chicago in 2016 and is one of only three NFL RBs with 3,000+rushing yards (3,370) since 2016, joining Ezekiel Elliott (4,048) and Todd Gurley (3,441). Howard and Gurley are the only NFL RBs with 9+ rushing TDs in each of the last two seasons.

MOST RUSHING YARDS

NFL RUNNING BACKS SINCE 2016

Ezekiel Elliott	4,048
Todd Gurley	3,441
Jordan Howard	3,370
Melvin Gordon	2,987
Lamar Miller	2,934

THREE CONSECUTIVE SEASONS WITH 900+ RUSHING YARDS

NFL RUNNING BACKS (2016-18)





EZEKIEL

JORDAN HOWARD

CAREER HIGHLIGHTS

- In 2017, became the first Bear to rush for 1,000+ yards in each of his first two seasons. Also became the fastest Bear to reach 2,000+ career rushing yards (24 games), doing so in fewer games than **Walter Payton** (26) and **Gale Sayers** (28)
- Earned his first career Pro Bowl nod and was named to the PFWA All-Rookie Team in 2016. Became the first Bears rookie running back to be voted to the Pro Bowl since Gale Sayers in 1965
- Finished the 2016 season with the 2nd-most rushing yards (career-high 1,313) in the NFL, trailing only **Ezekiel Elliott** (1,631). Marked the first time since the 1970 merger that two rookies finished in the Top 2 in the NFL in rushing yardage



						CAF	REER STA	ATISTIC	S						
				RUSHING RECEIVING						OFF SNAP					
Year	Team	GP/S	Att	Yds	Avg	Lg	TD	Rec	Yds	Avg	Lg	TD	TYS	No	Pct
2016	Chicago	15/13	252	1,313	5.2	69	6	29	298	10.3	34	1	1,611	654	65%
2017	Chicago	16/16	276	1,122	4.1	53	9	23	125	5.4	12	0	1,247	576	58%
2018	Chicago	16/15	250	935	3.7	42	9	20	145	7.3	18	0	1,080	624	58%
Totals		47/44	778	3,370	4.3	69	24	72	568	7.9	34	1	3,938		
							PLAYO	FFS							
2018	Chicago	1/1	10	35	3.5	12	0	0	0			0	35	22	34%
Totals	;	1/1	10	35	3.5	12	0	0	0			0	35		
						ADDIT	IONAL O								

ADDITIONAL STATISTICS

Fumbles/Lost: 5/3 - 2018 (2/1), 2017 (1/1), 2016 (2/1)

	CAREER HIGHS											
Rush Attempts	36	10/15/17 at Bal.										
Rushing Yards	167	10/15/17 at Bal.										
Rushing Long	69	10/31/16 vs. Min.										
Rushing TDs	3	12/4/16 vs. SF										
Receptions	5	2x, last: 9/9/18 at GB										
Receiving Yards	49	10/31/16 vs. Min.										
Receiving Long	34	10/31/16 vs. Min.										
Receiving TDs	1	10/9/16 at Ind.										
Scrimmage Yards	202	10/31/16 vs. Min.										



NOTES TO KNOW

- Ranks 3rd in the NFL in rushing yards (3,370) since 2016, trailing only Ezekiel Elliott (4,048) and Todd Gurley (3,441). Joins Elliott as the only NFL RBs to record 900+ rushing yards in each of the last three seasons (2016-18)
- Has produced the 2nd-most rushes for 10+ yards (93) in the NFL since 2016, behind Ezekiel Elliott (110)
- Is tied for the 3rd-most rushing TDs (18) in the NFL since 2017, trailing only Todd Gurley (30) and Alvin Kamara (22). Howard and Gurley are the only NFL RBs with 9+ rushing TDs in each of the last two seasons (2017-18)

SEASON HIGHLIGHTS

2018 - CHICAGO BEARS (16/15, 1/1)

- Led the Bears with 935 rushing yards and posted a careerhigh-tying 9 rushing TDs for the second straight season
- Totaled 88 carries for 399 yards (4.53 avg.) and 4 TDs over the last 5 games of the regular season, including two 100+ yard performances. Rushed for 101 yards vs. LAR (12/9/18) and 109 yards at Min. (12/30/18)

2017 - CHICAGO BEARS (16/16)

- Ranked 6th in the NFL with 1,122 rushing yards, behind Kareem Hunt (1,327), Todd Gurley (1,305), Le'Veon Bell (1,291), **LeSean McCoy** (1,138) and **Mark Ingram** (1,124)
- Became the first Bear to rush for 1,000+ yards in each of his first two seasons. Also became the fastest Bear to reach 2,000+ career rushing yards (24 games), doing so in fewer games than Walter Payton (26) and Gale Sayers (28)

BIRDSEED

Howard played running back at Gardendale (AL) High School, where he collected 2,876 yards on 380 attempts in his two varsity seasons, including 1,388 yards and 21 TDs in 10 games as a senior. Howard was named the Birmingham News North/ East Player of the Year and also received 2011 Honorable Mention All-State accolades.



@JHowardx24







					20	D18 GAN	ЛЕ-ВY-G	AME ST	ATISTIC	S (CHIC	AGO)					
						RUSHING					RECEIVING	;			SN	APS
Date	Орр		GP/S	Att	Yds	Avg	Lg	TD	Rec	Yds	Avg	Lg	TD	TYS	No	Pct
Sep 9	at GB	L	1/1	15	82	5.5	16	0	5	25	5.0	7	0	107	50	71%
Sep 17	Sea	W	1/1	14	35	2.5	7	0	3	33	11.0	18	0	68	48	73%
Sep 23	at Ari	W	1/1	24	61	2.5	17	1	2	20	10.0	13	0	81	46	62%
Sep 30	ТВ	W	1/1	11	25	2.3	11	0	0	0			0	25	33	54%
Oct 14	at Mia	L	1/1	14	69	4.9	19	0	0	0			0	69	36	51%
Oct 21	NE	L	1/1	12	39	3.3	6	1	1	9	9.0	9	0	48	46	56%
Oct 28	NYJ	W	1/1	22	81	3.7	24	1	0	0			0	81	38	58%
Nov 4	at Buf	W	1/1	14	47	3.4	18t	2	0	0			0	47	26	51%
Nov 11	Det	W	1/1	11	21	1.9	9	0	1	11	11.0	11	0	32	30	53%
Nov 18	Min	W	1/0	18	63	3.5	8	0	1	2	2.0	2	0	65	48	65%
Nov 22	at Det	W	1/1	7	13	1.9	4	0	1	2	2.0	2	0	15	35	60%
Dec 2	at NYG	L	1/1	16	76	4.8	25	0	1	4	4.0	4	0	80	34	41%
Dec 9	LAR	W	1/1	19	101	5.3	21	0	1	2	2.0	2	0	103	39	55%
Dec 16	GB	W	1/1	19	60	3.2	9t	1	1	15	15.0	15	0	75	34	57%
Dec 23	at SF	W	1/1	13	53	4.1	9	1	2	17	8.5	16	0	70	40	63%
Dec 30	at Min	W	1/1	21	109	5.2	42	2	1	5	5.0	5	0	114	41	60%
Totals			16/15	250	935	3.7	42	9	20	145	7.3	18	0	1,080	624	58%
								PLAYOF	FS							
Jan 6	Phi	L	1/1	10	35	3.5	12	0	0	0			0	35	22	34%
Totals			1/1	10	35	3.5	12	0	0	0			0	35	22	34%



	100+ YARD RUSHING GAMES (14)										
Date	Opponent	Yds									
10/15/17	at Baltimore Ravens (W, 27-24)	167									
10/31/16	vs. Minnesota Vikings (W, 20-10)	153									
12/10/17	at Cincinnati Bengals (W, 33-7)	147									
9/24/17	vs. Pittsburgh Steelers (W, 23-17)	140									
1/1/17	at Minnesota Vikings (L, 10-38)	135									
11/19/17	vs. Detroit Lions (L, 24-27)	125									
12/24/16	vs. Washington Redskins (L, 21-41)	119									
10/9/16	at Indianapolis Colts (L, 23-29)	118									
12/4/16	vs. San Francisco 49ers (W, 26-6)	117									
10/2/16	vs. Detroit Lions (W, 17-14)	111									
12/30/18	at Minnesota Vikings (W, 24-10)	109									
10/29/17	at New Orleans Saints (L, 12-20)	102									
12/9/18	vs. Los Angeles Rams (W, 15-6)	101									
11/13/16	at Tampa Bay Buccaneers (L, 10-36)	100									

SEASON HIGHLIGHTS (Continued)

Tied with Le'Veon Bell and Leonard Fournette for the 3rd-most rushing TDs (career-high 9) in the NFL, trailing only Todd Gurley (13) and Mark Ingram (12)

2016 - CHICAGO BEARS (15/13)

- Earned his first career Pro Bowl nod and was named to the PFWA All-Rookie Team. Became the first Bears rookie RB to be voted to the Pro Bowl since Gale Sayers in 1965
- Finished with the 2nd-most rushing yards (career-high 1,313) in the NFL, behind **Ezekiel Elliott** (1,631). Marked the first time since the 1970 merger that two rookies finished in the Top 2 in the NFL in rushing yardage
- Ranked 4th in the NFL with a 5.2 rushing average (led the NFC), behind Mike Gillislee (5.7), Bilal Powell (5.5) and LeSean McCoy (5.4) (min. 100 attempts)
- Named NFC Offensive Rookie of the Month for December/ January after rushing for 547 yards (5.3 avg.) and 4 TDs in 5 games. Ranked 2nd in the NFL in rushing yards per game (109.4) in that span (including 3 games with 100+ yards), trailing only Le'Veon Bell (142.3)

COLLEGE HIGHLIGHTS

Appeared in 32 career games over three seasons with UAB (2013-14) and Indiana (2015), compiling 3,681 rushing yards on 647 attempts (5.7 avg.) and 24 rushing TDs. Earned first-team All-Big Ten (2015), All-CUSA (2014) and CUSA All-Freshman Team (2013) honors



	2017 GAME-BY-GAME STATISTICS (CHICAGO)															
						RUSHING					RECEIVING	3			SNAP	
Date	Орр		GP/S	Att	Yds	Avg	Lg	TD	Rec	Yds	Avg	Lg	TD	TYS	No	Pct
Sep 10	Atl	L	1/1	13	52	4.0	11	1	3	14	4.7	9	0	66	38	57%
Sep 17	at TB	L	1/1	9	7	0.8	4	0	0	0			0	7	31	48%
Sep 24	Pit	W	1/1	23	140	6.1	19t	2	5	26	5.2	10	0	166	41	63%
Sep 28	at GB	L	1/1	18	53	2.9	16	1	2	10	5.0	7	0	63	35	52%
Oct 9	Min	L	1/1	19	76	4.0	13	0	0	0			0	76	34	56%
Oct 15	at Bal	W	1/1	36	167	4.6	53	0	1	9	9.0	9	0	176	54	68%
Oct 22	Car	W	1/1	21	65	3.1	11	0	0	0			0	65	34	90%
Oct 29	at NO	L	1/1	23	102	4.4	50	0	3	19	6.3	12	0	121	48	72%
Nov 12	GB	L	1/1	15	54	3.6	25	0	0	0			0	54	29	48%
Nov 19	Det	L	1/1	15	125	8.3	50	1	0	0			0	125	31	49%
Nov 26	at Phi	L	1/1	7	6	0.9	4	0	2	13	6.5	9	0	19	23	42%
Dec 3	SF	L	1/1	13	38	2.9	14	0	1	-5	-5.0	-5	0	33	22	60%
Dec 10	at Cin	W	1/1	23	147	6.4	21t	2	1	8	8.0	8	0	155	44	58%
Dec 16	at Det	L	1/1	10	37	3.7	16	0	4	26	6.5	11	0	63	33	48%
Dec 24	Cle	W	1/1	22	44	2.0	16t	2	0	0			0	44	43	69%
Dec 31	at Min	L	1/1	9	9	1.0	4	0	1	5	5.0	5	0	14	36	64%
Totals			16/16	276	1,122	4.1	53	9	23	125	5.4	12	0	1,247	576	58%



	MULTI-TOUCHDOWN GAMES (6)									
Date	Opponent	Yds								
12/4/16	vs. San Francisco 49ers (W, 26-6)	3								
12/30/18	at Minnesota Vikings (W, 24-10)	2								
11/4/18	at Buffalo Bills (W, 41-9)	2								
12/24/17	vs. Cleveland Browns (W, 20-3)	2								
12/10/17	at Cincinnati Bengals (W, 33-7)	2								
9/24/17	vs. Pittsburgh Steelers (W, 23-17)	2								

COLLEGE HIGHLIGHTS (Continued)

- As a junior at Indiana in 2015, ranked 3rd in the Big Ten with 1,213 rushing yards and added 9 TDs
- Set UAB's single-season rushing yardage record (1,587) during the program's final season in 2014. Also averaged 5.2 yards per attempt and produced 13 rushing TDs

TRANSACTIONS

2016 Drafted by CHI in 5th round (150th overall)

Signed 4-year contract

3/28/19 Acquired by PHI from CHI in exchange

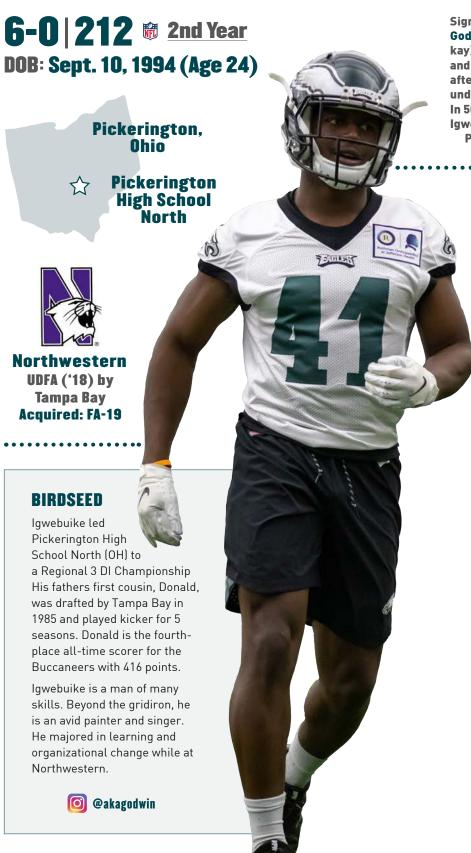
for 2020 draft pick



					20	D16 GAN	ME-BY-G	AME ST	ATISTIC	S (CHIC	AGO)					
	RUSHING RECEIVING										SN	APS				
Date	Орр		GP/S	Att	Yds	Avg	Lg	TD	Rec	Yds	Avg	Lg	TD	TYS	No	Pct
Sep 11	at Hou	L	0/0		INACTIVE											
Sep 19	Phi	L	1/0	3	22	7.3	10	0	2	9	4.5	7	0	31	11	21%
Sep 25	at Dal	L	1/0	9	45	5.0	36	0	4	47	11.8	15	0	92	49	75%
Oct 2	Det	W	1/1	23	111	4.8	17	0	3	21	7.0	9	0	132	63	91%
Oct 9	at Ind	L	1/1	16	118	7.4	57	0	3	45	15.0	21t	1	163	63	96%
Oct 16	Jax	L	1/1	15	34	2.3	9	1	2	6	3.0	7	0	40	55	69%
Oct 20	at GB	L	1/1	7	22	3.1	11	0	0	0			0	22	22	46%
Oct 31	Min	W	1/1	26	153	5.9	69	1	4	49	12.3	34	0	202	50	82%
Nov 13	at TB	L	1/1	15	100	6.7	15	0	0	0			0	100	29	52%
Nov 20	at NYG	L	1/1	17	77	4.5	27	0	1	22	22.0	22	0	99	46	73%
Nov 27	Ten	L	1/1	18	84	4.7	22	0	3	43	14.3	23	0	127	53	66%
Dec 4	SF	W	1/1	32	117	3.7	25	3	0	0			0	117	53	84%
Dec 11	at Det	L	1/1	13	86	6.6	31	0	2	24	12.0	19	0	110	34	61%
Dec 18	GB	L	1/1	17	90	5.3	13	1	4	23	5.8	9	0	113	49	74%
Dec 24	Was	L	1/1	18	119	6.6	23	0	1	9	9.0	9	0	128	39	57%
Jan 1	at Min	L	1/1	23	135	5.9	18	0	0	0			0	135	38	63%
Totals	•		15/13	252	1,313	5.2	69	6	29	298	10.3	34	1	1,611	654	65%

S GODWIN IGWEBUIKE 41





Signed by the Eagles as a free agent in 2019, Godwin Igwebuike (pronounced ig-why-BYU-kay) split time with the Tampa Bay Buccaneers and San Francisco 49ers during the 2018 season, after originally signing with Tampa Bay as an undrafted rookie following the 2018 NFL Draft. In 50 career games (43 starts) at Northwestern, Igwebuike registered 324 tackles (214 solo), 31 PDs, 13 TFL, 7 INTs, 3 FFs and 3 FRs.

SEASON HIGHLIGHTS

2018 - BUCCANEERS & 49ERS (6/0)

 Saw action in 6 games as a rookie with the 49ers and Buccaneers, recording 2 special teams tackles

COLLEGE HIGHLIGHTS

- In 50 career games (43 starts) at Northwestern, recorded 324 tackles (214 solo), 31 PDs, 13 TFL, 7 INTs, 3 FFs and 3 FRs
- Earned consensus second-team All-Big Ten honors as a senior in 2017, after starting in 12 of 13 games and tallying 78 total tackles (3rd on team), 11 PDs (1st on team), 2 INTs, 1.5 TFL, 1 FF and 1 FR. Was named to both the Jim Thorpe and Bronko Nagurski preseason watch lists
- Started all 13 games as a junior in 2016 and led the team with 108 total tackles, to go along with 9 PDs and 2 INTs, en route to second-team All-Big Ten accolades as voted on by the league's coaches. Was an Academic All-Big Ten selection
- As a sophomore in 2015, started all 13 games and ranked second on the team with 87 total tackles (1st among DBs)
- Saw action in 11 games (5 starts) as a redshirt freshman in 2014 where he recorded 51 total tackles and 3 INTs (T-1st on team). In his first-career start, picked off Wisconsin 3 times to become the first Wildcat to do so since 11/10/73. His performance earned him Jim Thorpe Defensive Back of the Week, Big Ten Defensive Player of the Week and Big Ten Freshman of the Week honors

S GODWIN IGWEBUIKE 41



	CAREER STATISTICS																	
					TACKLES				PASS DEFENSE					F	UMBLE	LES DEF SNAP		
Year	Team	GP/S	Total	Solo	Asst	TFL	Sacks	Int	Yds	Lg	TD	PD	QPH	FF	FR	Yds	No	Pct
2018	Tampa Bay	1/0	0	0	0	0	0.0	0	0		0	0	0	0	0	0		
	San Francisco	5/0	0	0	0	0	0.0	0	0		0	0	0	0	0	0		
Totals 6/0		0	0	0	0	0.0	0	0		0	0	0	0	0	0			

ADDITIONAL STATISTICS

Special Teams Tackles: 2 - 2018 (2)

CAREER HIGHS										
Tackles										
Sacks										
INTs										
PDs										
FFs										
FRs										



	2018 GAME-BY-GAME STATISTICS (TB & SF)													
Date	Opp	,	GP/S	Tot	Solo	Sk	Int	PD	FF	FR	Snaps	Pct		
Sep 9	at NO	W			BUCCANEERS PRACTICE SQUAD									
Sep 16	Phi	W			BUCCANEERS PRACTICE SQUAD									
Sep 24	Pit	L			BUCCANEERS PRACTICE SQUAD									
Sep 30	at Chi	L			BUCCANEERS PRACTICE SQUAD									
Oct 14 at Atl L BUCCANEERS PRACTICE SQUAD														
Oct 21 Cle W BUCCANEERS PRACTICE SQUAD														
Oct 28	at Cin	L			BUCCANEERS PRACTICE SQUAD									
Nov 4	at Car	L		BUCCANEERS PRACTICE SQUAD										
Nov 11	Was	L		BUCCANEERS PRACTICE SQUAD										
Nov 18	at NYG	L	1/0	0	0	0.0	0	0	0	0	0	0%		
Nov 25	SF	W	0/0				11	NACT	IVE					
			WAIVE	D BY I	BUCCA	ANEER	S (11	/26/1	8)					
		CL	AIMED E	3Y 49E	ERS OF	F WAI	VERS	(11/2	27/18)				
Dec 2	at Sea	L	1/0	0	0	0.0	0	0	0	0	0	0%		
Dec 9	Den	W	1/0	0	0	0.0	0	0	0	0	0	0%		
Dec 16	Sea	W	1/0	0	0	0.0	0	0	0	0	0	0%		
Dec 23	Chi	L	1/0	0	0	0.0	0	0	0	0	0	0%		
Dec 30	at LAR	L	1/0	0	0 0 0.0 0 0 0 0 0 0 0%									
Totals			6/0	0	0	0.0	0	0	0	0				

TRANSACTIONS

2018 Signed by TB as UDFA

9/1/18 Waived by TB

9/3/18 Signed by TB to practice squad

11/16/18 Signed by TB from practice squad to active roster

11/26/18 Waived by TB

11/27/18 Claimed by SF off waivers

4/29/19 Waived by SF

4/30/19 Claimed by PHI off waivers



5-10 | 175 # 12th Year

DOB: Dec. 1, 1986 (Age 32)

Long Beach, California

Long Beach Polytechnic **High School**



Originally selected by Philadelphia in the 2nd round (49th overall) of the 2008 NFL Draft, DeSean Jackson rejoined the Eagles following a trade with Tampa Bay during the 2019 offseason, Jackson has posted the most 60+ yard TDs (24) in NFL history and ranks 6th all-time in yards per reception (17.4) (min. 500 receptions). Among active players, the three-time Pro Bowler also ranks 5th in career receiving yards (10,261).

YARDS PER RECEPTION

NFL PLAYERS IN 2018

18.9
18.0
17.7
17.0
17.0

NFL HISTORY

DeSean Jackson (2008-)	17.4
Harold Jackson (1968-83)	17.9
James Lofton (1978-93)	18.3
Don Maynard (1958-73)	18.7
Lance Alworth (1962-72)	18.9
Stanley Morgan (1977-90)	19.2

(min. 500 receptions)

California

D2b-08 (49th overall) by Philadelphia

Acquired: T-TB-19

MOST 60+ YARD TOUCHDOWNS

NFL HISTORY



DESEAN

JACKSON

24



RICE

23





DEVIN HESTER 21

MOST 50+ YARD TOUCHDOWNS

NFL HISTORY











220M 29

CAREER RECEIVING YARDS

ACTIVE NFL PLAYERS

Larry Fitzgerald	16,279
Jason Witten	12,448
Antonio Brown	11,207
Julio Jones	10,731
DeSean Jackson	10,261

EAGLES ALL-TIME HISTORY

Harold Carmichael (1971-83)	8,978
Pete Retzlaff (1956-66)	7,412
Mike Quick (1982-90)	6,464
DeSean Jackson (2008-)	6,117
Pete Pihos (1947-55)	5,619

Jackson's 36 career games with 100+ receiving yards are the 3rd-most among active NFL players, behind Julio Jones (49) and Antonio Brown (42).



	CAREER STATISTICS												
				RE	CEIVIN	G		OFF SNAPS					
Year	Team	GP/S	Rec	Yds	Avg	Lg	TD	No	Pct				
2008	Philadelphia	16/15	62	912	14.7	60	2	N/A	N/A				
2009	Philadelphia	15/15	62	1,156	18.6	71t	9	N/A	N/A				
2010	Philadelphia	14/14	47	1,056	22.5	91t	6	N/A	N/A				
2011	Philadelphia	15/15	58	961	16.6	62t	4	N/A	N/A				
2012	Philadelphia	11/11	45	700	15.6	77t	2	700	62%				
2013	Philadelphia	16/16	82	1,332	16.2	61t	9	987	89%				
2014	Washington	15/13	56	1,169	20.9	81t	6	755	72%				
2015	Washington	9/9	30	528	17.6	77t	4	359	34%				
2016	Washington	15/15	56	1,005	17.9	80t	4	706	67%				
2017	Tampa Bay	14/13	50	668	13.4	41	3	609	56%				
2018	Tampa Bay	12/10	41	774	18.9	75t	4	452	41%				
Totals		152/146	589	10,261	17.4	91t	53						
			PLAY	OFFS									
2008	Philadelphia	3/3	11	207	18.8	62t	1	N/A	N/A				
2009	Philadelphia	1/1	3	14	4.7	6	1	N/A	N/A				
2010	Philadelphia	1/1	2	47	23.5	28	0	N/A	N/A				
2013	Philadelphia	1/1	3	53	17.7	40	0	49	84%				
2015	Washington	1/1	2	17	8.5	14	0	52	72%				
Totals		7/7	21	338	16.1	62t	2						

ADDITIONAL STATISTICS

Fumbles/Lost: <u>15/6</u> - 2015 (*1/1*), 2013 (*1/0*), 2012 (*1/0*), 2011 (*1/1*), 2010 (*4/1*), 2009 (*3/1*), 2008 (*4/2*) **Postseason:** <u>1/1</u> - 2008 (*1/1*)

Rushing: <u>70-447-4</u> - 2018 (*6-29-1*), 2017 (*3-38*), 2014 (*4-7*), 2013 (*3-2*), 2012 (*3-(-7)*), 2011 (*7-41*), 2010 (*16-104-1*), 2009 (*11-137-1*), 2008 (*17-96-1*) **Postseason:** <u>1-2</u> - 2008 (*1-2*)

Punt Returns: <u>139-1,313-4</u> - 2018 (5-24), 2015 (2-(-5)), 2014 (1-0), 2013 (14-71), 2012 (1-(-3)), 2011 (17-114), 2010 (20-231-1), 2009 (29-441-2), 2008 (50-440-1) **Postseason:** <u>11-174</u> - 2013 (1-29), 2010 (1-14), 2009 (2-9), 2008 (7-122)

Kickoff Returns: <u>5-37</u> - 2015 (1-8), 2013 (1-10), 2011 (1-7), 2009 (1-0), 2008 (1-12)



	CAREER	HIGHS
Receptions	10	12/15/13 at Min.
Receiving Yards	210	12/12/10 at Dal.
Receiving Long	91t	12/12/10 at Dal.
Receiving TDs	2	2x, last: 9/9/18 at NO
Rush Attempts	3	3x, last: 11/7/10 vs. Ind.
Rushing Yards	67	10/26/09 at Was.
Rushing Long	67t	10/26/09 at Was.
Rushing TDs	1	4x, last: 10/21/18 vs. Cle.
Scrimmage Yards	216	12/12/10 at Dal.
Punt Returns	8	9/7/08 vs. StL
Punt Return Yards	109	1/4/09 at Min. (WC)
Punt Return Long	85t	9/13/09 at Car.
Punt Return TDs	1	4x, last: 12/19/10 at NYG
All-Purpose Yards	261	12/13/09 at NYG

CAREER HIGHLIGHTS

- Is a three-time **Pro Bowl** selection (2010, 2011, 2014) and 2009 Associated Press **All-Pro** honoree. In 2009, became the first player in NFL history to earn a **Pro Bowl** berth at two different positions (WR and RS) in the same year
- Has led the NFL in yards per reception four times in his career: 2018 (18.9), 2016 (17.9), 2014 (20.9), 2010 (22.5)
- Joins Mike Quick (1982-90) and Harold Carmichael (1971-83) as the only players in Eagles history to register at least three seasons with 1,000+ receiving yards
- Posted a career-high 1,332 receiving yards in 2013, which marks the 2nd-highest single-season total in franchise history, trailing only **Mike Quick** in 1983 (1,409)
- Is tied with **Darren Sproles** for the most punt return TDs
 (4) in franchise history
- Recorded one of the most memorable plays in franchise history, known by Eagles fans as the "Miracle at the New Meadowlands" – a game-winning, 65-yard punt return TD as time expired on 12/19/10 at N.Y. Giants

NOTES TO KNOW

- Has produced the most 60+ yard TDs (24) in NFL history and is tied with **Randy Moss** (1998-2012) for the 2nd-most 50+ yard TDs (29), behind **Jerry Rice** (36, 1985-2004)
- Owns the 6th-highest career receiving average (17.4) in NFL history, trailing only **Stanley Morgan** (19.2, 1977-90), **Lance Alworth** (18.9, 1962-72), **Don Maynard** (18.7, 1958-73), **James Lofton** (18.3, 1978-93) and **Harold Jackson** (17.9, 1968-83) (min. 500 receptions)
- Among active players, ranks 5th in career receiving yards (10,261), behind Larry Fitzgerald (16,279), Jason Witten (12,448), Antonio Brown (11,207) and Julio Jones (10,731)
- Ranks 4th in Eagles history with 6,117 receiving yards, trailing only Harold Carmichael (8,978, 1971-83), Pete Retzalff (7,412, 1956-66) and Mike Quick (6,464, 1982-90)
- Leads the NFL in 40+ yard receptions (63) since 2008



	201	18 G/	AME-B	Y-GA	ME ST	TATIST	rics ((TB)		
					RE	CEIVIN	G		SN	APS
Date	Орр		GP/S	Rec	Yds	Avg	Lg	TD	No	Pct
Sep 9	at NO	W	1/1	5	146	29.2	58t	2	20	30%
Sep 16	Phi	W	1/1	4	129	32.3	75t	1	34	59%
Sep 24	Pit	L	1/1	3	37	12.3	17	0	42	58%
Sep 30	at Chi	L	1/1	5	112	22.4	48	0	39	62%
Oct 14	at Atl	L	1/1	4	77	19.3	21	0	34	52%
Oct 21	Cle	W	1/0	2	25	12.5	14	0	43	45%
Oct 28	at Cin	L	1/1	3	68	22.7	60t	1	46	52%
Nov 4	at Car	L	1/1	2	32	16.0	20	0	32	48%
Nov 11	Was	L	1/1	5	67	13.4	24	0	44	64%
Nov 18	at NYG	L	1/1	4	38	9.5	20	0	53	75%
Nov 25	SF	W	1/1	3	19	6.3	14	0	36	49%
Dec 2	Car	W	0/0			INACT	IVE (TH	lUMB)	,	
Dec 9	N0	L	0/0			INACT	IVE (TH	IUMB)		
Dec 16	at Bal	L	0/0			INACT	IVE (TH	lUMB)		
Dec 23	at Dal	L	1/0	1	24	24.0	24	0	29	36%
Dec 30	Atl	L	0/0	INACTIVE (ACHILLES)						
Totals			12/10	41	774	18.9	75t	4	452	41%



	TOP-10 RECEIVING GAMES	
Date	Opponent	Yds
12/12/10	at Dallas Cowboys (W, 30-27)	210
12/15/13	at Minnesota Vikings (L, 30-48)	195
9/15/13	vs. San Diego Chargers (L, 30-33)	193
12/13/09	at New York Giants (W, 45-38)	178
10/2/11	vs. San Francisco 49ers (L, 23-24)	171
10/6/14	vs. Seattle Seahawks (L, 17-27)	157
12/20/15	vs. Buffalo Bills (W, 35-25)	153
9/26/10	at Jacksonville Jaguars (W, 28-3)	153
11/3/13	at Oakland Raiders (W, 49-20)	150
9/27/09	vs. Kansas City Chiefs (W, 34-14)	149

2017 GAME-BY-GAME STATISTICS (TB)											
					RE	CEIVIN	G		SN	APS	
Date	Орр		GP/S	Rec	Yds	Avg	Lg	TD	No	Pct	
Sep 17	Chi	W	1/1	3	39	13.0	21	0	36	51%	
Sep 24	at Min	L	1/1	4	84	21.0	32	1	43	81%	
Oct 1	NYG	W	1/0	2	20	10.0	11	0	45	70%	
Oct 5	NE	L	1/1	5	106	21.2	41	0	52	72%	
Oct 15	at Ari	L	1/1	3	38	12.7	27	1	53	76%	
Oct 22	at Buf	L	1/1	5	73	14.6	20	0	52	72%	
Oct 29	Car	L	1/1	3	37	12.3	19	0	50	75%	
Nov 5	at NO	L	1/1	2	25	12.5	14	0	39	66%	
Nov 12	NYJ	W	1/1	6	82	13.7	22	0	54	76%	
Nov 19	at Mia	W	1/1	2	28	14.0	24	1	40	61%	
Nov 26	at Atl	L	1/1	8	60	7.5	15	0	44	62%	
Dec 3	at GB	L	1/1	2	24	12.0	19	0	49	65%	
Dec 10	Det	L	1/1	4	41	10.3	16	0	30	42%	
Dec 18	Atl	L	1/1	1	11	11.0	11	0	22	37%	
Dec 24	at Car	L	0/0	INACTIVE (ANKLE)							
Dec 31	N0	W	0/0) INACTIVE (ANKLE)							
Totals			14/13	50	668	13.4	41	3	609	56%	

SEASON HIGHLIGHTS

2018 - TAMPA BAY BUCCANEERS (12/10)

■ Led the NFL in yards per reception (18.9 avg.) for the fourth time in his career. Marked his highest receiving average since 2014 (20.4) with Washington

2017 - TAMPA BAY BUCCANEERS (14/13)

 Totaled 50 receptions for 668 yards (13.4 avg.) and 3 TDs in his debut season with the Buccaneers

2016 - WASHINGTON REDSKINS (15/15)

■ Ranked 1st in the NFL in yards per reception (17.9 avg.) for the third time in his career. Also led the team in receiving yards per game (67.0) and produced his fifth career season with 1,000+ receiving yards (1,005)

2015 - WASHINGTON REDSKINS (9/9, 1/1)

 Despite missing 7 games due to injury, ended the season with 30 catches for 528 yards (17.6 avg.) and 4 TDs

2014 - WASHINGTON REDSKINS (15/13)

Finished his first year with the Redskins as the NFL leader in yards per reception (20.9 avg.). Also produced his fourth career season with 1,000+ yards after leading the team with 1,169 receiving yards

2013 - PHILADELPHIA EAGLES (16/16, 1/1)

- Earned **Pro Bowl** honors for the third time in his career after logging career highs in receptions (82), receiving yards (1,332) and receiving TDs (9)
- Marked his third campaign with 1,000+ receiving yards, which tied Harold Carmichael (1971-83) and Mike Quick (1982-90) for the most such seasons in Eagles history



	201	6 GA	ME-BY	-GAN	NE STA	TIST	ICS (WAS)		
					RE	SN	SNAPS			
Date	Орр		GP/S	Rec	Yds	Avg	Lg	TD	No	Pct
Sep 12	Pit	L	1/1	6	102	17.0	33	0	48	83%
Sep 18	Dal	L	1/1	3	40	13.3	28	0	51	76%
Sep 25	at NYG	W	1/1	5	96	19.2	44t	1	51	72%
Oct 2	Cle	W	1/1	1	5	5.0	5	0	48	77%
Oct 9	at Bal	W	1/1	3	35	11.7	27	0	52	79%
Oct 16	Phi	W	1/1	4	55	13.8	35	0	50	68%
Oct 23	at Det	L	1/1	5	35	7.0	12	0	54	74%
Oct 30	at Cin	Т	1/1	3	48	16.0	38	0	32	35%
Nov 13	Min	W	0/0		11	NACTIVI	E (SHC	ULDE	R)	
Nov 20	GB	W	1/1	4	51	12.8	17t	1	47	71%
Nov 24	at Dal	L	1/1	4	118	29.5	67t	1	56	75%
Dec 4	at Ari	L	1/1	1	59	59.0	59	0	45	75%
Dec 11	at Phi	W	1/1	3	102	34.0	80t	1	42	88%
Dec 19	Car	L	1/1	7	111	15.9	23	0	58	91%
Dec 24	at Chi	W	1/1	5	114	22.8	57	0	30	45%
Jan 1	NYG	L	1/1	2	34	17.0	23	0	42	76%
Totals			15/15	56	1,005	17.9	80t	4	706	67%



	MULTI-TOUCHDOWN GAMES (5)										
Date	Opponent	Tot	Rec	PR	Rush						
9/9/18	at New Orleans (W, 48-40)	2	2	0	0						
10/13/13	at Tampa Bay (W, 31-20)	2	2	0	0						
10/17/10	vs. Atlanta (W, 31-17)	2	1	0	1						
12/13/09	at N.Y. Giants (W, 45-38)	2	1	1	0						
10/26/09	at Washington (W, 27-17)	2	1	0	1						

	201	5 GA	ME-B1	-GAN	IE ST/	ATIST	ICS (WAS))	
					RE	CEIVIN	G		SN	APS
Date	Орр		GP/S	Rec	Yds	Avg	Lg	TD	No	Pct
Sep 13	Mia	L	1/1	0	0			0	12	16%
Sep 20	StL	W	0/0		11	NACTIVE	E (HAM	STRIN	IG)	
Sep 24	at NYG	L	0/0		11	NACTIVE	E (HAM	STRIN	IG)	
Oct 4	Phi	W	0/0		11	NACTIVE	E (HAM	STRIN	IG)	
Oct 11	at Atl	L	0/0		11	NACTIVI	E (HAM	STRIN	IG)	
Oct 18	at NYJ	L	0/0		11	NACTIVI	E (HAM	STRIN	IG)	
Oct 25	ТВ	W	0/0	INACTIVE (HAMSTRING)						
Nov 8	at NE	L	1/1	3	15	5.0	9	0	49	85%
Nov 15	N0	W	1/1	2	44	22.0	42	0	30	48%
Nov 22	at Car	L	1/1	5	87	17.4	56t	1	42	88%
Nov 29	NYG	W	1/1	2	66	33.0	63t	1	41	58%
Dec 7	Dal	L	1/1	6	80	13.3	28t	1	48	74%
Dec 13	at Chi	W	1/1	2	43	21.5	29	0	48	69%
Dec 20	Buf	W	1/1	6	153	25.5	77t	1	36	63%
Dec 26	at Phi	W	1/1	4	40	10.0	22	0	53	70%
Jan 3	at Dal	W	0/0			INAC	TIVE (K	NEE)		
Totals			9/9	30	528	17.6	77t	4	359	34%
				PLAY	OFFS					
Jan 10	GB	L	1/1	2	17	8.5	14	0	52	72%
Totals			1/1	2	17	8.5	14	0	52	72%

SEASON HIGHLIGHTS (Continued)

Named NFC Offensive Player of the Week after posting 7 catches for 132 yards and 1 TD at NYG (10/6/13)

2012 - PHILADELPHIA EAGLES (11/11)

■ Totaled 45 receptions for 700 yards (15.6 avg.) and 2 TDs. Led the Eagles in yards per reception and receiving yards per game (63.6)

2011 - PHILADELPHIA EAGLES (15/15)

■ Led the team with 961 receiving yards. Jackson, **Jeremy**Maclin and Brent Celek became the first trio in franchise history to each post 800+ yards in the same season

2010 - PHILADELPHIA EAGLES (14/14, 1/1)

- Received his second career **Pro Bowl** honor after ranking 1st in the NFL with a career-high 22.5 yards per reception and led the Eagles with 1,056 receiving yards
- Recorded one of the most memorable plays in franchise history, known by Eagles fans as the "Miracle at the New Meadowlands" – a game-winning, 65-yard punt return TD as time expired at NYG (12/19/10)
- Snagged an 88-yard TD from Michael Vick on the first play from scrimmage at Was. (11/15/10). Marked the longest opening play from scrimmage in franchise history
- Scored on a 31-yard rush and a 34-yard catch in the first quarter vs. Atl. (10/17/10). Became the first WR to post a rushing and receiving TD in each of his first three NFL seasons since Jerry Rice (1985-87)

_57		
	1	

					RE	SNAPS				
Date	Орр		GP/S	Rec	Yds	Avg	Lg	TD	No	Pct
Sep 7	at Hou	L	1/1	8	62	7.8	17	0	60	92%
Sep 14	Jax	W	1/1	1	19	19.0	19	0	12	14%
Sep 21	at Phi	L	1/1	5	117	23.4	81t	1	59	76%
Sep 25	NYG	L	1/0	1	9	9.0	9	0	44	80%
Oct 6	Sea	L	1/1	5	157	31.4	60t	1	50	91%
Oct 12	at Ari	L	1/1	3	115	38.3	64t	1	54	90%
Oct 19	Ten	W	1/1	3	49	16.3	37	0	52	83%
Oct 27	at Dal	W	1/0	6	136	22.7	49	0	61	91%
Nov 2	at Min	L	1/1	4	120	30.0	56	1	59	88%
Nov 16	ТВ	L	1/1	4	35	8.8	15	0	52	72%
Nov 23	at SF	L	1/1	2	39	19.5	32	0	47	86%
Nov 30	at Ind	L	1/1	5	84	16.8	42t	1	53	66%
Dec 7	StL	L	0/0			INAC	TIVE (S	HIN)		
Dec 14	at NYG	L	1/1	3	15	5.0	6	0	59	84%
Dec 20	Phi	W	1/1	4	126	31.5	55	0	47	83%
Dec 28	Dal	L	1/1	2	86	43.0	69t	1	46	67%
Totals			15/13	56	1,169	20.9	81t	6	755	72%



	201	3 GA	ME-B	Y-GAI	ME ST	ATIST	ics (PHI)		
					RE	SN	APS			
Date	Орр		GP/S	Rec	Yds	Avg	Lg	TD	No	Pct
Sep 9	at Was	W	1/1	7	104	14.9	26	1	77	96%
Sep 15	SD	L	1/1	9	193	21.4	61t	1	54	92%
Sep 19	KC	L	1/1	3	62	20.7	40	0	65	100%
Sep 29	at Den	L	1/1	2	34	17.0	20	0	60	85%
Oct 6	at NYG	W	1/1	7	132	18.9	56	1	76	94%
Oct 13	at TB	W	1/1	6	64	10.7	36t	2	57	84%
Oct 20	Dal	L	1/1	3	21	7.0	16	0	79	99%
Oct 27	NYG	L	1/1	8	63	7.9	13	0	58	95%
Nov 3	at Oak	W	1/1	5	150	30.0	59	1	43	73%
Nov 10	at GB	W	1/1	4	80	20.0	55t	1	56	92%
Nov 17	Was	W	1/1	4	82	20.5	26	0	64	97%
Dec 1	Ari	W	1/1	3	36	12.0	25	0	66	86%
Dec 8	Det	W	1/1	4	59	14.8	19t	1	60	80%
Dec 15	at Min	L	1/1	10	195	19.5	51	1	63	91%
Dec 22	Chi	W	1/1	4	29	7.3	10	0	59	92%
Dec 29	at Dal	W	1/1	3	28	9.3	20	0	50	75%
Totals			16/16	82	1,332	16.2	61t	9	987	89%
				PLAY	OFFS					
Jan 4	N0	L	1/1	3	53	17.7	40	0	49	84%
Totals			1/1	3	53	17.7	40	0	49	84%

SEASON HIGHLIGHTS (Continued)

2009 - PHILADELPHIA EAGLES (15/15, 1/1)

- Named second-team All-Pro by the Associated Press and garnered his first career Pro Bowl accolades
- Garnered five NFC honors in the regular season: NFC Special Teams Player of the Week at Car. (9/13/09) and at NYG (12/13/09), NFC Offensive Player of the Week at Was. (10/26/09) and NFC Special Teams Player of the Month in September and December
- Finished 2nd in the NFL in yards per reception (18.6) and amassed 1,156 receiving yards. Became the third player under **Andy Reid** to surpass the 1,000+ yard mark, joining **Kevin Curtis** in 2007 and **Terrell Owens** in 2004
- His 9 receiving TDs and 1,156 receiving yards were the highest totals by an Eagle since **Terrell Owens**' 14 TDs and 1,200 yards in 2004
- Led the NFL with a 15.2 punt return average, which was the 4th-highest single-season average in team history. Also registered 2 punt return TDs

2008 - PHILADELPHIA EAGLES (16/15, 3/3)

- Paced the team and finished 2nd among all NFL rookie WRs in receptions (62) and receiving yards (912). Scored TDs via rushing, receiving and punt returning, becoming the first Eagle to do so since **Brian Westbrook** in 2003
- Started in his NFL debut vs. StL (9/7/08) and posted 106 receiving yards the 2nd-most ever by an Eagles rookie, behind **Don Looney** on 9/15/40 at Green Bay (115 yards)



	2012	2 GA	ME-BY	-GAN	IE ST <i>i</i>	ATIST	ICS (WAS))	
					RE	CEIVIN	G		SN	APS
Date	Орр		GP/S	Rec	Yds	Avg	Lg	TD	No	Pct
Sep 9	at Cle	W	1/1	4	77	19.3	35	0	90	96%
Sep 16	Bal	W	1/1	7	114	16.3	49	0	71	90%
Sep 23	at Ari	L	1/1	3	43	14.3	16	0	63	98%
Sep 30	NYG	W	1/1	6	99	16.5	32	1	64	93%
Oct 7	at Pit	L	1/1	4	58	14.5	24	0	50	88%
Oct 14	Det	L	1/1	5	74	14.8	30	0	78	95%
Oct 28	Atl	L	1/1	5	59	11.8	32	0	49	78%
Nov 5	at NO	L	1/1	3	100	33.3	77t	1	77	98%
Nov 11	Dal	L	1/1	5	62	12.4	31	0	75	96%
Nov 18	at Was	L	1/1	2	5	2.5	8	0	71	95%
Nov 26	Car	L	1/1	1	9	9.0	9	0	12	24%
Dec 2	at Dal	L	0/0		IN.	JURED	RESER	VE (RI	BS)	
Dec 9	at TB	W	0/0		IN.	JURED	RESER	VE (RI	BS)	
Dec 13	Cin	L	0/0		IN.	JURED	RESER	VE (RI	BS)	
Dec 23	Was	L	0/0	INJURED RESERVE (RIBS)						
Dec 30	at NYG	L	0/0	INJURED RESERVE (RIBS)						
Totals	•		11/11	45	700	15.6	77t	2	700	62%

	201	O GA	ME-B	Y-GAI	ME ST	ATIST	ics (PHI)		
					RE	CEIVIN	G		SN	APS
Date	Орр		GP/S	Rec	Yds	Avg	Lg	TD	No	Pct
Sep 12	GB	L	1/1	4	30	7.5	12	0	N/A	N/A
Sep 19	at Det	W	1/1	4	135	33.8	53	1	N/A	N/A
Sep 26	at Jax	W	1/1	5	153	30.6	61t	1	N/A	N/A
Oct 3	Was	L	1/1	3	19	6.3	9	0	N/A	N/A
Oct 10	at SF	W	1/1	2	24	12.0	20	0	N/A	N/A
Oct 17	Atl	W	1/1	1	34	34.0	34t	1	N/A	N/A
Oct 24	at Ten	L	0/0		IN	ACTIVE	(CON	USSIC	ON)	
Nov 7	Ind	W	1/1	7	109	15.6	58	1	N/A	N/A
Nov 15	at Was	W	1/1	2	98	49.0	88t	1	N/A	N/A
Nov 21	NYG	W	1/1	5	50	10.0	23	0	N/A	N/A
Nov 28	at Chi	L	1/1	2	26	13.0	21	0	N/A	N/A
Dec 2	Hou	W	1/1	3	84	28.0	33	0	N/A	N/A
Dec 12	at Dal	W	1/1	4	210	52.5	91t	1	N/A	N/A
Dec 19	at NYG	W	1/1	3	52	17.3	30	0	N/A	N/A
Dec 28	Min	L	1/1	2	32	16.0	21	0	N/A	N/A
Jan 2	Dal	L	0/0			INAC	TIVE (F	OOT)		
Totals			14/14	47	1,056	22.5	91t	6	N/A	N/A
				PLAY	OFFS					
Jan 9	GB	L	1/1	2	47	23.5	28	0	N/A	N/A
Totals			1/1	2	47	23.5	28	0	N/A	N/A

	201	1 GA	ME-B	Y-GAN	ME ST	ATIST	ics (PHI)		
					RE	CEIVIN	G		SN	APS
Date	Орр		GP/S	Rec	Yds	Avg	Lg	TD	No	Pct
Sep 11	at StL	W	1/1	6	102	17.0	41	1	N/A	N/A
Sep 18	at Atl	L	1/1	2	21	10.5	11	0	N/A	N/A
Sep 25	NYG	L	1/1	2	30	15.0	17	0	N/A	N/A
Oct 2	SF	L	1/1	6	171	28.5	61	0	N/A	N/A
Oct 9	at Buf	L	1/1	5	86	17.2	31t	1	N/A	N/A
Oct 16	at Was	W	1/1	3	46	15.3	23	0	N/A	N/A
Oct 30	Dal	W	1/1	3	31	10.3	14	0	N/A	N/A
Nov 7	Chi	L	1/1	2	16	8.0	10	0	N/A	N/A
Nov 13	Ari	L	0/0			11	NACTIV	E		
Nov 20	at NYG	W	1/1	6	88	14.7	32	0	N/A	N/A
Nov 27	NE	L	1/1	4	73	18.3	44	0	N/A	N/A
Dec 1	at Sea	L	1/1	4	34	8.5	20	0	N/A	N/A
Dec 11	at Mia	W	1/1	4	59	14.8	34t	1	N/A	N/A
Dec 18	NYJ	W	1/1	2	28	14.0	16	0	N/A	N/A
Dec 24	at Dal	W	1/1	5	90	18.0	33	0	N/A	N/A
Jan 1	Was	W	1/1	4	86	21.5	62t	1	N/A	N/A
Totals 15,				58	961	16.6	62t	4	N/A	N/A

COLLEGE HIGHLIGHTS

- As a junior in 2007, caught 65 passes for 762 yards (11.7 avg.) and 6 TDs en route to All-American first-team honors from the American Football Coaches Association
- Added All-Pac-10 second-team honors as a receiver and punt returner, gaining 132 yards and 1 TD on 11 carries (12.0 avg.) and returning 12 punts for 129 yards (10.8 avg.)
- In 2006, captured the Randy Moss Award as the top return man in the nation, leading the NCAA with an 18.2-yard average and a school and league-record 4 punt return TDs
- Also finished his sophomore season with first-team All-Pac 10 accolades as a receiver and punt returner, hauling in 59 passes for a career-high 1,060 yards (18.0 avg.) and 9 TDs

TRANSACTIONS

2008	Drafted by PHI in 2nd round (49th overall)
	Signed 4-year contract
3/1/12	Designated as franchise player
3/14/12	Re-signed by PHI to 5-year contract
11/27/12	Placed on Injured Reserve (DFR) (ribs)
3/28/14	Released by PHI
4/2/14	Signed by WAS to 3-year contract
3/9/17	Signed by TB to 3-year contract
3/13/19	Traded with 2020 7th-round draft choice from TB
	to PHI for 2019 6th-round draft choice
3/14/19	Signed by PHI to 3-year contract



	200	9 GA	ME-B	Y-GAI	ME ST	ATIST	ICS ((PHI)		
					RE	CEIVIN	G		SN	APS
Date	Орр		GP/S	Rec	Yds	Avg	Lg	TD	No	Pct
Sep 13	at Car	W	1/1	2	9	4.5	6	0	N/A	N/A
Sep 20	N0	L	1/1	4	101	25.3	71t	1	N/A	N/A
Sep 27	KC	W	1/1	6	149	24.8	64t	1	N/A	N/A
Oct 11	ТВ	W	1/1	1	1	1.0	1	0	N/A	N/A
Oct 18	at Oak	L	1/1	6	94	15.7	51	0	N/A	N/A
Oct 26	at Was	W	1/1	2	69	34.5	57t	1	N/A	N/A
Nov 1	NYG	W	1/1	3	78	26.0	54t	1	N/A	N/A
Nov 8	Dal	L	1/1	2	29	14.5	20	0	N/A	N/A
Nov 15	at SD	L	1/1	8	91	11.4	22	0	N/A	N/A
Nov 22	at Chi	W	1/1	8	107	13.4	48t	1	N/A	N/A
Nov 29	Was	W	1/1	2	41	20.5	35t	1	N/A	N/A
Dec 6	at Atl	W	0/0		IN	ACTIVE	(CONC	CUSSIC	N)	
Dec 13	at NYG	W	1/1	6	178	29.7	60t	1	N/A	N/A
Dec 20	SF	W	1/1	6	140	23.3	59	1	N/A	N/A
Dec 27	Den	W	1/1	4	33	8.3	11	1	N/A	N/A
Jan 3	at Dal	L	1/1	2	36	18.0	32	0	N/A	N/A
Totals	15/15	62	1,156	18.6	71t	9	N/A	N/A		
				PLAY	OFFS					
Jan 9	at Dal	L	1/1	3	14	4.7	6	1	N/A	N/A
Totals		1/1	3	14	4.7	6	1	N/A	N/A	

	200	8 GA	ME-B	Y-GAI	ME ST	ATIST	ics (PHI)		
					RE	CEIVIN	G		SNA	APS
Date	Орр		GP/S	Rec	Yds	Avg	Lg	TD	No	Pct
Sep 7	StL	W	1/1	6	106	17.7	47	0	N/A	N/A
Sep 15	at Dal	L	1/1	6	110	18.3	60	0	N/A	N/A
Sep 21	Pit	W	1/1	5	40	8.0	18	0	N/A	N/A
Sep 28	at Chi	L	1/1	5	71	14.2	23	1	N/A	N/A
Oct 5	Was	L	1/1	1	8	8.0	8	0	N/A	N/A
Oct 12	at SF	W	1/1	6	98	16.3	27	0	N/A	N/A
Oct 26	Atl	W	1/1	3	72	24.0	30	0	N/A	N/A
Nov 2	at Sea	W	1/1	2	20	10.0	14	0	N/A	N/A
Nov 9	NYG	L	1/1	4	61	15.3	32	0	N/A	N/A
Nov 16	at Cin	Т	1/1	4	66	16.5	25	0	N/A	N/A
Nov 23	at Bal	L	1/1	5	47	9.4	15	0	N/A	N/A
Nov 27	Ari	W	1/1	6	76	12.7	24	1	N/A	N/A
Dec 7	at NYG	W	1/1	0	0			0	N/A	N/A
Dec 15	Cle	W	1/0	5	77	15.4	25	0	N/A	N/A
Dec 21	at Was	L	1/1	2	14	7.0	8	0	N/A	N/A
Dec 28	Dal	W	1/1	2	46	23.0	34	0	N/A	N/A
Totals			16/15	62	912	14.7	60	2	N/A	N/A
				PLAY	OFFS					
Jan 4	at Min	W	1/1	1	34	34.0	34	0	N/A	N/A
Jan 11	at NYG	W	1/1	4	81	20.3	48	0	N/A	N/A
Jan 18	at Ari	L	1/1	6	92	15.3	62t	1	N/A	N/A
Totals			3/3	11	207	18.8	62t	1	N/A	N/A





Van Nuys, California

> Birmingham High School





Tennessee D5-12 (137th overall) by Denver Acquired: FA-19

MOST GAMES PLAYED

NFL DEFENSIVE TACKLES SINCE 2012

121	Malik Jackson
117	Ndamukong Suh
116	Dontari Poe
115	Fletcher Cox
114	Akiem Hicks
114	Ricky Jean Francois
(includin	g playoffs)

MOST CONSECUTIVE GAMES PLAYED

NFL DEFENSIVE TACKLES (ACTIVE STREAKS)

115	Ndamukong Suh
106	Malik Jackson
98	Damon Harrison
80	Geno Atkins
64	Rodney Gunter

Malik Jackson (first name pronounced muh-LEEK) was signed by the Eagles during the 2019 offseason following a three-year stint with the Jaguars (2016-18). Originally a 5thround draft choice (137th overall) by the Broncos in 2012, Jackson was a key member of Denver's Super Bowl 50-winning defense.

He was also named to his first Pro Bowl in 2017 after ranking 5th among NFL DTs with a career-high 8.0 sacks.

MOST SACKS

NFL DEFENSIVE TACKLES IN 2017

Cameron Heyward (Pit.)	12.0	
Aaron Donald (LAR)	11.0	
Geno Atkins (Cin.)	9.0	
Akiem Hicks (Chi.)	8.5	
Malik Jackson (Jax.)	8.0	

MOST PASSES DEFENSED

NFL DEFENSIVE TACKLES SINCE 2015

	Ndakumong Suh	17	
P	Malik Jackson	15	
	Jordan Phillips	14	
	A'Shawn Robinson	13	
	Cameron Heyward	12	
	David Irving	12	

Since 2015, Jackson ranks 9th among NFL DTs in sacks (23.0) and TFLs (36).

CAREER HIGHLIGHTS

- Named to his first career **Pro Bowl** after ranking 5th among NFL DTs with a career-high 8.0 sacks during the 2017 season
- Played a key role on the Broncos' Super Bowl 50-winning defense in 2015. Recovered a fumble by Panthers QB Cam Newton and returned it for a TD in the first quarter of Super Bowl 50



							CARE	ER STA	TISTI	CS								
					TACKLES					PASS D	EFENSE			ı	FUMBLE	S	DEF S	NAPS
Year	Team	GP/S	Total	Solo	Asst	TFL	Sacks	Int	Yds	Lg	TD	PD	QPH	FF	FR	Yds	No	Pct
2012	Denver	14/0	5	3	2	0	0.0	0	0		0	0	4	0	0	0	113	11%
2013	Denver	16/5	42	30	12	11	6.0	0	0		0	4	43	1	0	0	591	52%
2014	Denver	16/3	42	33	9	8	3.0	0	0		0	4	41	1	0	0	565	52%
2015	Denver	16/16	45	34	11	8	5.0	0	0		0	7	51	0	2	-2	824	75%
2016	Jacksonville	16/16	33	28	5	11	6.5	0	0		0	4	33	0	1	0	717	67%
2017	Jacksonville	16/16	40	31	9	10	8.0	0	0		0	3	31	4	0	0	756	73%
2018	Jacksonville	16/10	32	25	7	7	3.5	0	0		0	1	21	0	0	0	628	61%
Totals		110/66	239	184	55	55	32.0	0	0		0	23	224	6	3	-2		
								PLAYO	FFS									
2012	Denver	1/0	0	0	0	0	0.0	0	0		0	0	0	0	0	0	3	4%
2013	Denver	3/3	8	7	1	1	1.0	0	0		0	2	3	0	0	0	123	72%
2014	Denver	1/1	4	1	3	0	0.0	0	0		0	0	5	0	0	0	45	60%
2015	Denver	3/3	9	8	1	1	0.0	0	0		0	0	13	0	1	0	174	77%
2017	Jacksonville	3/3	8	6	2	3	1.0	0	0		0	1	15	0	0	0	166	76%
Totals	;	11/10	29	22	7	5	2.0	0	0		0	3	36	0	1	0		
		<u>'</u>				ı	ADDITIO	NAL S	TATIS	TICS								

Postseason Fumble Recovery TD: 2/7/16 vs. Carolina (Super Bowl 50) (Cam Newton fumble forced by Von Miller)

CAREER HIGHS											
Tackles	7	10/13/13 vs. Jax.									
Sacks	2.0	3x, last: 1/1/17 at Ind.									
INTs											
PDs	2	6x, last: 12/13/15 vs. 0ak.									
FFs	1	6x, last: 12/17/17 vs. Hou.									
FRs	1	4x, last: 12/11/16 vs. Min.									

	MULTI-SACK GAMES (6)										
Date	Opponent	Yds									
1/1/17	at Indianapolis Colts (L, 20-24)	2.0									
11/27/16	at Buffalo Bills (L, 21-28)	2.0									
10/13/13	vs. Jacksonville Jaguars (W, 35-19)	2.0									
12/30/18	at Houston Texans (L, 3-20)	1.5									
10/22/17	at Indianapolis Colts (W, 27-0)	1.5									
12/20/15	at Pittsburgh Steelers (L, 27-34)	1.5									



NOTES TO KNOW

- Leads all NFL DTs with a combined 121 regular-season and postseason games played since 2012. Has appeared in 106 consecutive games, which marks the 2nd-longest active streak by a NFL DT, trailing only **Ndamukong Suh** (115)
- Since 2015, ranks 2nd among NFL DTs with 15 PDs, behind
 Ndamukong Suh (17). Also ranks 9th among NFL DTs in sacks (23.0) and TFLs (36) in that span

SEASON HIGHLIGHTS

2018 - JACKSONVILLE JAGUARS (16/10)

 Registered 32 tackles (25 solo), 7 TFLs, 3.5 sacks and 1 PD for a Jaguars defense that ranked 5th in the NFL in total yards allowed per game (311.4)

2017 - JACKSONVILLE JAGUARS (16/16, 3/3)

- Earned his first career Pro Bowl nod after ranking 5th among NFL DTs with a career-high 8.0 sacks, trailing only Cameron Heyward (12.0), Aaron Donald (11.0), Geno Atkins (9.0) and Akiem Hicks (8.5). Also ranked 2nd among NFL DTs with a career-high 4 FFs, behind Donald (5)
- Anchored a unit that led all NFL defensive lines in sacks (48.5), FFs (16), hurries (118) and total pressures (202)
- Helped the Jaguars reach their first AFC Championship Game since the 1999 playoffs. Totaled 8 tackles (6 solo), 3 TFLs, 1.0 sack and 1 PD in 3 postseason games

2016 - JACKSONVILLE JAGUARS (16/16)

■ Tied for the 5th-most sacks (6.5, 2nd-most on the team) by an NFL DT, behind **Geno Atkins** (9.0), **Aaron Donald** (8.0), **Akiem Hicks** (7.0) and **Gerald McCoy** (7.0)



	20	D18	GAME	-BY	GAM	IE ST	ATIS	STIC	S (J	AX)		
Date	Opp)	GP/S	Tot	Solo	Sk	Int	PD	FF	FR	Snaps	Pct
Sep 9	at NYG	W	1/1	4	1	0.0	0	0	0	0	55	78%
Sep 16	NE	W	1/1	1	1	0.0	0	0	0	0	43	71%
Sep 23	Ten	L	1/1	3	3	0.0	0	0	0	0	43	69%
Sep 30	NYJ	W	1/1	3	3	1.0	0	0	0	0	42	75%
Oct 7	at KC	L	1/1	1	1	0.0	0	0	0	0	45	64%
Oct 14	at Dal	L	1/1	4	4	0.0	0	0	0	0	49	67%
Oct 21	Hou	L	1/1	2	2	0.0	0	0	0	0	52	81%
Oct 28	Phi	L	1/1	1	0	0.0	0	1	0	0	50	81%
Nov 11	at Ind	L	1/1	2	2	0.0	0	0	0	0	36	66%
Nov 18	Pit	L	1/0	0	0	0.0	0	0	0	0	33	51%
Nov 25	at Buf	L	1/1	3	3	0.0	0	0	0	0	37	64%
Dec 2	Ind	W	1/0	1	1	0.0	0	0	0	0	46	61
Dec 6	at Ten	L	1/0	2	0	0.0	0	0	0	0	36	60%
Dec 16	Was	L	1/0	0	0	0.0	0	0	0	0	24	35%
Dec 23	at Mia	W	1/0	1	1	1.0	0	0	0	0	11	24%
Dec 30	at Hou	L	1/0	4	3	1.5	0	0	0	0	26	34%
Totals			16/10	32	25	3.5	0	1	0	0	628	61%





MALIK'S GIFTS

Jackson's foundation, Malik's Gifts, serves as an allencompassing support network for veterans, students, families and animal rescue missions.

Jackson has hosted football camps for children from the military community, events honoring widows of service members who died serving their country, and movie nights for military families facing injury, loss and deployment. Jackson, who has a passion for animals, also paid the adoption fees for 181 pets in 2017.

In 2017, Jackson was named the Jaguars' nominee for the Walter Payton Man of the Year Award, which recognizes NFL players for excellence both on and off the field. He was also selected as the club's 2017 and 2018 nominee for the Salute to Service Award for demonstrating an exemplary commitment to honoring and supporting the military community.



@TheMalikJackson



@themalikjackson

	20	D17	GAME	-BY-	GAM	IE ST	ATIS	STIC	S (J	AX)		
Date	Opp	,	GP/S	Tot	Solo	Sk	Int	PD	FF	FR	Snaps	Pct
Sep 10	at Hou	W	1/1	3	3	1.0	0	1	0	0	58	73%
Sep 17	Ten	L	1/1	2	2	0.0	0	0	0	0	45	66%
Sep 24	Bal	W	1/1	2	1	0.5	0	0	0	0	29	50%
Oct 1	at NYJ	L	1/1	1	1	0.0	0	0	0	0	64	91%
Oct 8	at Pit	W	1/1	0	0	0.0	0	0	0	0	56	70%
Oct 15	LAR	L	1/1	3	3	0.0	0	0	0	0	42	72%
Oct 22	at Ind	W	1/1	3	2	1.5	0	0	1	0	41	61%
Nov 5	Cin	W	1/1	2	2	1.0	0	0	0	0	30	77%
Nov 12	LAC	W	1/1	4	3	0.0	0	0	1	0	57	83%
Nov 19	at Cle	W	1/1	3	3	1.0	0	0	1	0	44	80%
Nov 26	at Ari	L	1/1	2	2	0.0	0	0	0	0	48	66%
Dec 3	Ind	W	1/1	2	1	1.0	0	1	0	0	53	77%
Dec 10	Sea	W	1/1	3	2	1.0	0	0	0	0	47	76%
Dec 17	Hou	W	1/1	1	1	1.0	0	0	1	0	34	60%
Dec 24	at SF	L	1/1	3	3	0.0	0	1	0	0	56	85%
Dec 31	at Ten	L	1/1	6	2	0.0	0	0	0	0	52	80%
Totals			16/16	40	31	8.0	0	3	4	0	756	73%
					PLAY	OFFS	;					
Jan 7	Buf	W	1/1	1	1	1.0	0	1	0	0	60	78%
Jan 14	at Pit	W	1/1	6	4	0.0	0	0	0	0	57	73%
Jan 21	at NE	L	1/1	1	1	0.0	0	0	0	0	49	77%
Totals			3/3	8	6	1.0	0	1	0	0	166	76%

SEASON HIGHLIGHTS (Continued)

Also ranked T-5th among NFL DTs with a career-hightying 11 TFLs, trailing only Aaron Donald (17), Geno Atkins (13), Sheldon Richardson (13) and Kawann Short (12)

2015 - DENVER BRONCOS (16/16, 3/3)

- Played a key role on the Broncos' Super Bowl 50-winning defense. Finished the regular season with career highs in tackles (45), PDs (7) and FRs (2). Also logged 9 tackles (8 solo), 1 TFL and 1 FR in the playoffs
- Recovered a fumble by Panthers QB Cam Newton (forced by Von Miller) and returned it for his first career TD in Super Bowl 50 vs. Carolina (2/7/16)

2014 - DENVER BRONCOS (16/3, 1/1)

Posted 42 tackles (33 solo), 8 TFLs, 3.0 sacks, 4 PDs and 1 FF for a Broncos unit that ranked 2nd in the NFL in rushing defense (79.8 ypg) and 3rd in total defense (305.2 ypg)

2013 - DENVER BRONCOS (16/5, 3/3)

Finished with 42 tackles (30 solo), including a career-high 11 TFLs, along with 6.0 sacks, 4 PDs and 1 FF in the regular season. Added 8 tackles (7 solo), 1.0 sack and 2 PDs in 3 playoff games, including Super Bowl XLVIII

2012 - DENVER BRONCOS (14/0, 1/0)

Played in a combined 15 regular-season and postseason games as a rookie, totaling 5 tackles (3 solo)



	2016 GAME-BY-GAME STATISTICS (JAX)											
Date	Opp)	GP/S	Tot	Solo	Sk	Int	PD	FF	FR	Snaps	Pct
Sep 11	GB	L	1/1	0	0	0.0	0	0	0	0	39	61%
Sep 18	at SD	L	1/1	2	1	0.0	0	0	0	0	41	60%
Sep 25	Bal	L	1/1	2	2	1.0	0	0	0	0	49	73%
Oct 2	Ind	W	1/1	5	5	0.0	0	1	0	0	49	63%
Oct 16	at Chi	W	1/1	3	3	0.0	0	0	0	0	49	61%
Oct 23	Oak	L	1/1	0	0	0.0	0	0	0	0	37	51%
Oct 27	at Ten	L	1/1	0	0	0.0	0	0	0	0	43	64%
Nov 6	at KC	L	1/1	1	0	0.5	0	0	0	0	41	71%
Nov 13	Hou	L	1/1	4	4	0.0	0	1	0	0	46	73%
Nov 20	at Det	L	1/1	2	1	1.0	0	0	0	0	37	65%
Nov 27	at Buf	L	1/1	5	4	2.0	0	0	0	0	40	73%
Dec 4	Den	L	1/1	2	2	0.0	0	0	0	0	42	76%
Dec 11	Min	L	1/1	1	1	0.0	0	0	0	1	49	74%
Dec 18	at Hou	L	1/1	3	2	0.0	0	1	0	0	59	70%
Dec 24	Ten	W	1/1	1	1	0.0	0	1	0	0	51	72%
Jan 1	at Ind	L	1/1	2	2	2.0	0	0	0	0	45	63%
Totals			16/16	33	28	6.5	0	4	0	1	717	67%



COLLEGE HIGHLIGHTS

Saw action in 46 games (24 starts) between USC (2008-09) and Tennessee (2010-11), totaling 136 tackles (67 solo),
 13.0 sacks, 4 FFs and 1 FR. Named All-SEC following his junior and senior seasons with the Volunteers

TRANSACTIONS

2012	Drafted by DEN in 5th round (137th overall)
2012	Drailed by DEN in Sin round 1137in overalli

Signed 4-year contract

3/10/16 Signed by JAX to 6-year contract

3/8/19 Released by JAX

3/13/19 Signed by PHI to 3-year contract

	20	D15	GAME	-BY-	GAM	IE ST	ATIS	STIC	S (D	EN)		
Date	Opp	,	GP/S	Tot	Solo	Sk	Int	PD	FF	FR	Snaps	Pct
Sep 13	Bal	W	1/1	3	3	0.0	0	0	0	0	27	47%
Sep 17	at KC	W	1/1	3	3	1.0	0	0	0	0	51	80%
Sep 27	at Det	W	1/1	3	1	0.5	0	0	0	1	61	82%
Oct 4	Min	W	1/1	1	1	0.0	0	0	0	0	48	66%
Oct 11	at Oak	W	1/1	6	5	1.0	0	0	0	0	45	64%
Oct 18	at Cle	W	1/1	4	3	1.0	0	0	0	0	57	71%
Nov 1	GB	W	1/1	2	1	0.0	0	1	0	0	38	72%
Nov 8	at Ind	L	1/1	5	3	0.0	0	2	0	0	62	79%
Nov 15	KC	L	1/1	3	3	0.0	0	0	0	0	57	83%
Nov 22	at Chi	W	1/1	0	0	0.0	0	0	0	1	52	83%
Nov 29	NE	W	1/1	1	0	0.0	0	0	0	0	57	86%
Dec 6	at SD	W	1/1	2	2	0.0	0	2	0	0	52	79%
Dec 13	Oak	L	1/1	2	2	0.0	0	2	0	0	48	84%
Dec 20	at Pit	L	1/1	5	3	1.5	0	0	0	0	51	64%
Dec 28	Cin	W	1/1	3	2	0.0	0	0	0	0	58	81%
Jan 3	SD	W	1/1	2	2	0.0	0	0	0	0	60	83%
Totals			16/16	45	34	5.0	0	7	0	2	824	75%
					PLAY	OFFS						
Jan 17	Pit	W	1/1	2	1	0.0	0	0	0	0	49	78%
Jan 24	NE	W	1/1	2	2	0.0	0	0	0	0	67	81%
Feb 7	Car	W	1/1	5	5	0.0	0	0	0	1	58	72%
Totals			3/3	9	8	0.0	0	0	0	1	174	77%

	2	D14	GAME	-BY	GAM	IE ST	ATIS	STIC	S (D	EN)		
Date	Орј)	GP/S	Tot	Solo	Sk	Int	PD	FF	FR	Snaps	Pct
Sep 7	Ind	W	1/0	2	1	0.5	0	0	0	0	37	50%
Sep 14	KC	W	1/0	1	1	0.0	0	0	0	0	48	56%
Sep 21	at Sea	L	1/0	5	0	0.0	0	0	0	0	36	46%
Oct 5	Ari	W	1/0	2	1	0.5	0	0	0	0	27	47%
Oct 12	at NYJ	W	1/0	4	3	0.0	0	0	0	0	35	56%
Oct 19	SF	W	1/0	1	1	1.0	0	0	0	0	39	53%
Oct 23	SD	W	1/0	1	1	0.0	0	0	0	0	34	55%
Nov 2	at NE	L	1/0	2	1	0.0	0	0	0	0	37	44%
Nov 9	at Oak	W	1/0	1	1	0.0	0	0	1	0	29	46%
Nov 16	at StL	L	1/0	5	5	0.0	0	0	0	0	37	57%
Nov 23	Mia	W	1/1	3	3	0.0	0	0	0	0	32	52%
Nov 30	at KC	W	1/0	0	0	0.0	0	0	0	0	23	51%
Dec 7	Buf	W	1/0	6	6	1.0	0	0	0	0	48	60%
Dec 14	at SD	W	1/0	2	2	0.0	0	2	0	0	32	49%
Dec 22	at Cin	L	1/1	5	5	0.0	0	0	0	0	39	62%
Dec 28	0ak	W	1/1	2	2	0.0	0	2	0	0	32	55%
Totals			16/3	42	33	3.0	0	4	1	0	565	52%
PLAYOFFS												
Jan 11	Ind	L	1/1	4	1	0.0	0	0	0	0	45	60%
Totals			1/1	4	1	0.0	0	0	0	0	45	60%



	20	013	GAME	-BY	GAM	IE ST	ATIS	STIC	S (D	EN)		
Date	Opp	,	GP/S	Tot	Solo	Sk	Int	PD	FF	FR	Snaps	Pct
Sep 5	Bal	W	1/0	1	0	0.0	0	0	0	0	36	40%
Sep 15	at NYG	W	1/0	2	2	0.0	0	0	0	0	32	41%
Sep 23	0ak	W	1/0	1	0	0.5	0	0	0	0	24	44%
Sep 29	Phi	W	1/0	0	0	0.0	0	0	0	0	37	52%
Oct 6	at Dal	W	1/0	2	1	1.0	0	0	0	0	23	40%
Oct 13	Jax	W	1/0	7	5	2.0	0	1	0	0	47	65%
Oct 20	at Ind	L	1/0	3	1	0.0	0	1	0	0	36	49%
Oct 27	Was	W	1/0	1	0	0.0	0	0	0	0	34	48%
Nov 10	at SD	W	1/0	3	2	0.0	0	0	0	0	36	50%
Nov 17	KC	W	1/0	3	1	0.5	0	2	0	0	35	45%
Nov 24	at NE	L	1/0	1	1	0.0	0	0	0	0	16	18%
Dec 1	at KC	W	1/1	2	2	0.0	0	0	1	0	57	79%
Dec 8	Ten	W	1/1	4	4	1.0	0	0	0	0	40	80%
Dec 12	SD	L	1/1	3	3	0.0	0	0	0	0	53	74%
Dec 22	at Hou	W	1/1	5	4	0.0	0	0	0	0	47	70%
Dec 29	at Oak	W	1/1	4	4	1.0	0	0	0	0	38	62%
Totals			16/5	42	30	6.0	0	4	1	0	591	52%
				ا	PLAY	OFFS						
Jan 12	SD	W	1/1	3	3	1.0	0	0	0	0	38	75%
Jan 19	NE	W	1/1	0	0	0.0	0	1	0	0	40	68%
Feb 2	Sea	L	1/1	5	4	0.0	0	1	0	0	45	75%
Totals			3/3	8	7	1.0	0	2	0	0	123	72%

	21	D12	GAME	-BY	GAM	IE ST	ATIS	STIC	S (D	EN)		
Date	Opp	,	GP/S	Tot	Solo	Sk	Int	PD	FF	FR	Snaps	Pct
Sep 9	Pit	W	0/0				11	NACT	IVE			
Sep 17	at Atl	L	1/0	0	0	0.0	0	0	0	0	7	10%
Sep 23	Hou	L	1/0	1	1	0.0	0	0	0	0	8	12%
Sep 30	0ak	W	1/0	0	0	0.0	0	0	0	0	2	4%
Oct 7	at NE	L	1/0	1	1	0.0	0	0	0	0	5	5%
Oct 15	at SD	W	0/0				11	NACT	IVE			
Oct 28	N0	W	1/0	0	0	0.0	0	0	0	0	2	3%
Nov 4	at Cin	W	1/0	0	0	0.0	0	0	0	0	6	8%
Nov 11	at Car	W	1/0	1	1	0.0	0	0	0	0	19	27%
Nov 18	SD	W	1/0	0	0	0.0	0	0	0	0	13	19%
Nov 25	at KC	W	1/0	0	0	0.0	0	0	0	0	0	0%
Dec 2	ТВ	W	1/0	0	0	0.0	0	0	0	0	20	30%
Dec 6	at Oak	W	1/0	0	0	0.0	0	0	0	0	6	12%
Dec 16	at Bal	W	1/0	0	0	0.0	0	0	0	0	2	3%
Dec 23	Cle	W	1/0	1	0	0.0	0	0	0	0	10	16%
Dec 30	KC	W	1/0	1	0	0.0	0	0	0	0	13	26%
Totals			14/0	5	3	0.0	0	0	0	0	113	11%
				ا	PLAY	OFFS	3					
Jan 12	Bal	L	1/0	0	0	0.0	0	0	0	0	3	4%
Totals			1/0	0	0	0.0	0	0	0	0	3	4%



6-3 218 **8th Year**

DOB: Feb. 14, 1990 (Age 29)

St. Matthews, South Carolina



Calhoun County High School



South Carolina D2-12 (45th overall) by Chicago Acquired: FA-Chi-17

THREE-STEP DROP

First job: Doing inventory at a kids store at the mall

Desired talent: Ability to sing

If he could play another sport, what position/team: Point guard or shooting guard, Chicago Bulls

Best player he ever lined up against: "Myself, because you have to beat yourself first before you do anything else."

Player he models his game after: Randy Moss

Favorite movie: Friday

Favorite TV shows:

Power and Game of Thrones

Favorite meal: Lasagna

Three favorite throwback jerseys: Michael Jordan, Chicago Bulls; Penny Hardaway, Orlando Magic; Kobe Bryant, Los Angeles Lakers



MOST RECEIVING TDs

NFL WIDE RECEIVERS SINCE 2017

DeAndre Hopkins	24	
Antonio Brown	24	
Davante Adams	23	
Tyreek Hill	19	
Stefon Diggs	17	
Alshon Jeffery	15	

MOST RED ZONE TDS

NFL WIDE RECEIVERS SINCE 2017

Davante Adams	19	
DeAndre Hopkins	15	
Alshon Jeffery	13	
Stefon Diggs	13	
Several players tied	12	

CAREER HIGHLIGHTS

- Led the Eagles with 219 receiving yards and 3 TDs during the team's Super Bowl LII-winning playoff run. Both totals marked franchise records for receiving yards and receiving TDs in a single postseason
- Caught 3 passes for 73 yards (24.3 avg.) in Super Bowl LII at NE (2/4/18), including a 34-yard TD from QB Nick Foles that gave the Eagles a 9-3 lead in the first quarter

SEASON HIGHLIGHTS

2018 - PHILADELPHIA EAGLES (13/13. 2/2)

■ Led the Eagles with 6 receptions (playoff career high) and 82 receiving yards (13.7 avg.) in the 16-15 win at Chi. (1/6/19) in the Wild Card Round



				CAREER STATISTICS								
				RE	OFF SNAPS							
Year	Team	GP/S	Rec	Yds	Avg	Lg	TD	No	Pct			
2012	Chicago	10/6	24	367	15.3	55	3	431	41%			
2013	Chicago	16/14	89	1,421	16.0	80t	7	963	91%			
2014	Chicago	16/16	85	1,133	13.3	74	10	957	90%			
2015	Chicago	9/8	54	807	14.9	50	4	502	46%			
2016	Chicago	12/12	52	821	15.8	54	2	692	69%			
2017	Philadelphia	16/16	57	789	13.8	53t	9	927	82%			
2018	Philadelphia	13/13	65	843	13.0	52	6	770	71%			
Totals		92/85	426	6,181	14.5	80t	41					
			PLAY	OFFS								
2017	Philadelphia	3/3	12	219	18.3	53t	3	184	89%			
2018	Philadelphia	2/2	11	145	13.2	30	0	111	93%			
Totals		5/5	23	364	15.8	53t	3					

ADDITIONAL STATISTICS

Fumbles/Lost: 6/1 - 2018 (1/0), 2015 (1/0), 2014 (1/0), 2013 (3/1)

2-Point Conversions: <u>3</u> (all receiving) - 9/10/17 at Was., 10/29/17 vs. SF, 11/19/17 at Dal. **Rushing:** 22-138 - 2014 (6-33), 2013 (16-105)

Pass Defensed: 1 - 10/29/17 vs. SF

CAREER HIGHS								
Receptions	12	12/1/13 at Min.						
Receiving Yards	249	12/1/13 at Min.						
Receiving Long	80t	12/1/13 at Min.						
Receiving TDs	2	4x, last: 1/21/18 vs. Min. (Conf.)						





SEASON HIGHLIGHTS (Continued)

- Caught a 2-yard TD pass from Nick Foles in the 24-0 playoffclinching victory at Was. (12/30/18). The score capped a 19play, 87-yard drive that lasted 11:49, marking the Eagles' longest drive by plays since 9/7/97 vs. Green Bay (also 19 plays) (longest TD drive by NFL team since 2014)
- Posted 82 yards on 3 receptions (27.3 avg.) in the 32-30 win vs. Hou. (12/23/18), including a season-long 52-yard reception in the third quarter. Became the first Eagle to record 50+ yard receptions in back-to-back games since **Jeremy Maclin from 10/26/14-11/2/14**
- Recorded 8 receptions for a season-high 160 yards (20.0 avg.) in the 30-23 win at LAR (12/16/18). His 160 receiving yards are his most as an Eagle and the 3rd-most of his NFL career, behind 12/1/13 at Minnesota with Chicago (249 yards) and 10/6/13 vs. New Orleans with Chicago (218 yards)
- Caught 7 passes for 88 yards (12.6 avg.) vs. Car. (10/21/18), including an 11-yard TD
- Totaled a season-high-tying 8 catches for 73 yards and 2 TDs in the 34-13 win at NYG (10/11/18). Marked his 5th career multi-TD game and first since the 2017 NFC Championship
- Produced his 14th career 100+ yard game (first as an Eagle) after logging 8 receptions for 105 yards and 1 TD in his season debut at Ten. (9/30/18)

BIRDSEED

Jeffery attended Calhoun County (SC) High School, where he was named first-team all-state as a defensive back. As a senior, he caught 35 passes for 740 yards and 14 TDs, averaged 65 yards on kickoff returns and 35 yards on punt returns with 3 TDs and totaled 50 tackles on defense. Jeffery, who was also a standout basketball player, helped lead Calhoun County to four state titles.



@TheWorldof_AJ



@calhounpresident

_	

	201	8 GA	ME-B	Y-GAI	ME ST	ATIST	ICS (PHI)		
					RE	CEIVIN	G		SN	APS
Date	Орр		GP/S	Rec	Yds	Avg	Lg	TD	No	Pct
Sep 6	Atl	W	0/0		1	NACTIV	E (SHO	ULDE	R)	
Sep 16	at TB	L	0/0		- 1	NACTIV	E (SHO	ULDE	R)	
Sep 23	Ind	W	0/0		- 1	NACTIV	E (SHO	ULDE	R)	
Sep 30	at Ten	L	1/1	8	105	13.1	31	1	65	21%
Oct 7	Min	L	1/1	2	39	19.5	31	0	54	92%
Oct 11	at NYG	W	1/1	8	74	9.3	17	2	59	83%
Oct 21	Car	L	1/1	7	88	12.6	29	1	64	96%
Oct 28	at Jax	W	1/1	4	35	8.8	13	0	54	87%
Nov 11	Dal	L	1/1	4	48	12.0	17	0	60	97%
Nov 18	at NO	L	1/1	4	33	8.3	12	0	51	100%
Nov 25	NYG	W	1/1	3	39	13.0	21	0	64	98%
Dec 3	Was	W	1/1	3	31	10.3	16	0	66	88%
Dec 9	at Dal	L	1/1	6	50	8.3	12	1	51	98%
Dec 16	at LAR	W	1/1	8	160	20.0	50	0	64	100%
Dec 23	Hou	W	1/1	3	82	27.3	52	0	61	74%
Dec 30	at Was	W	1/1	5	59	11.8	19	1	57	80%
Totals			13/13	65	843	13.0	52	6	770	71%
PLAYOFFS										
Jan 6	at Chi	W	1/1	6	82	13.7	30	0	66	97%
Jan 13	at NO	L	1/1	5	63	12.6	30	0	45	88%
Totals			2/2	11	145	13.2	30	0	111	93%

2017 - PHILADELPHIA EAGLES (16/16, 3/3)

- Led the Eagles with 219 receiving yards and 3 TDs during the team's **Super Bowl LII**-winning playoff run. Both totals marked franchise records for receiving yards and receiving TDs in a single postseason
- Caught 3 passes for 73 yards (24.3 avg.) in Super Bowl LII at NE (2/4/18), including a 34-yard TD from QB Nick Foles that gave the Eagles a 9-3 lead in the first quarter. Became the first Eagle since Fred Barnett in 1992 to record multiple 30+ yard TD catches in the same postseason
- Recorded 5 receptions for 85 yards and 2 TDs (53 and 5 yards) in the NFC Championship vs. Min. (1/21/18)
- Led the Eagles offense with 61 receiving yards in the Divisional Playoff vs. Atl. (1/13/18)
- Finished with a team-high 9 receiving TDs, which marks the 2nd-highest total of his career. His 9 receiving TDs also tied for the 4th-most in the NFL, trailing only **DeAndre Hopkins** (13), **Davante Adams** (10) and **Jimmy Graham** (10)
- Converted the most 2-point conversions (3, all receiving) in a single season since **Reggie Bush** in 2007 (also 3)

2016 - CHICAGO BEARS (12/12)

■ Led the Bears in yards per reception (15.8) and receiving yards per game (68.4) (min. 20 receptions)

	201	7 GA	ME-B	Y-GAI	ME ST	ATIST	ics (PHI)		
					RE		SNAPS			
Date	Орр		GP/S	Rec	Yds	Avg	Lg	TD	No	Pct
Sep 10	at Was	W	1/1	3	38	12.7	24	0	60	88%
Sep 17	at KC	L	1/1	7	92	13.1	18	1	61	85%
Sep 24	NYG	W	1/1	4	56	14.0	19	0	67	88%
Oct 1	at LAC	W	1/1	3	29	9.7	13	1	68	86%
Oct 8	Ari	W	1/1	3	31	10.3	16	0	53	79%
Oct 12	at Car	W	1/1	4	71	17.8	37	0	56	90%
Oct 23	Was	W	1/1	2	37	18.5	24	0	53	82%
Oct 29	SF	W	1/1	2	62	31.0	53t	1	48	69%
Nov 5	Den	W	1/1	6	84	14.0	32t	2	49	71%
Nov 19	at Dal	W	1/1	4	67	16.8	22	1	47	73%
Nov 26	Chi	W	1/1	5	52	10.4	16	1	67	86%
Dec 3	at Sea	L	1/1	4	61	15.3	23	0	70	93%
Dec 10	at LAR	W	1/1	5	52	10.4	15	1	86	95%
Dec 17	at NYG	W	1/1	4	49	12.3	19	1	61	90%
Dec 25	Oak	W	1/1	0	0			0	63	93%
Dec 31	Dal	L	1/1	1	8	8.0	8	0	18	31%
Totals			16/16	57	789	13.8	53t	9	927	82%
PLAYOFFS										
Jan 13	Atl	W	1/1	4	61	15.3	21	0	56	84%
Jan 21	Min	W	1/1	5	85	17.0	53t	2	59	91%
Feb 4	at NE	W	1/1	3	73	24.3	34t	1	69	92%
Totals			3/3	12	219	18.3	53t	3	184	89%





	201	6 GA	ME-B	Y-GAI	NE ST	ATIST	ics (CHI)		
					RE	SNAPS				
Date	Орр		GP/S	Rec	Yds	Avg	Lg	TD	No	Pct
Sep 11	at Hou	L	1/1	4	105	26.3	54	0	53	95%
Sep 19	Phi	L	1/1	5	96	19.2	49	0	50	96%
Sep 25	at Dal	L	1/1	5	70	14.0	22	0	65	100%
Oct 2	Det	W	1/1	3	46	15.3	22	0	56	81%
Oct 9	at Ind	L	1/1	5	77	15.4	38	0	61	92%
Oct 16	Jax	L	1/1	7	93	13.3	26	0	74	93%
Oct 20	at GB	L	1/1	3	33	11.0	11	0	45	94%
Oct 31	Min	W	1/1	4	63	15.8	34	1	57	93%
Nov 13	at TB	L	1/1	4	47	11.8	16	0	55	98%
Nov 20	at NYG	L	0/0			SUSPE	NDED I	BY NF	L	
Nov 27	Ten	L	0/0			SUSPE	NDED I	BY NF	L	
Dec 4	SF	W	0/0			SUSPE	NDED I	BY NF	L	
Dec 11	at Det	L	0/0			SUSPE	NDED I	BY NF	L	
Dec 18	GB	L	1/1	6	89	14.8	27	1	61	92%
Dec 24	Was	L	1/1	5	92	18.4	37	0	66	96%
Jan 1	at Min	L	1/1	1	10	10.0	10	0	49	82%
Totals			12/12	52	821	15.8	54	2	692	69%

	100+ YARD RECEIVING GAMES (15)				
Date	Opponent	Yds			
12/1/13	at Minnesota Vikings (L, 20-23)	249			
10/6/13	vs. New Orleans Saints (L, 18-26)				
12/23/18	at Los Angeles Rams (W, 30-23)	160			
11/9/15	at San Diego Chargers (W, 22-19)	151			
10/18/15	at Detroit Lions (L, 34-37)	147			
10/12/14	at Atlanta Falcons (W, 27-13)	136			
11/16/14	vs. Minnesota Vikings (W, 21-13)	135			
11/1/15	vs. Minnesota Vikings (L, 20-23)	116			
11/10/13	vs. Detroit Lions (L, 19-21)	114			
12/13/15	vs. Washington Redskins (L, 21-24)	107			
9/29/13	at Detroit Lions (L, 32-40)	107			
9/30/18	at Tennessee Titans (L, 23-26) (OT)	105			
9/11/16	at Houston Texans (L, 14-23)	105			
9/22/14	at New York Jets (W, 27-19)	105			
10/20/13	at Washington Redskins (L, 41-45)	105			



					SNAPS					
Date	0		GP/S	Rec	Yds	CEIVIN		TD	No	Pct
	Орр	_	-			Avg	Lg			
Sep 13	GB	L	1/0	5	78	15.6	25	0	56	77%
Sep 20	Ari	L	0/0		INAC	TIVE (C	ALF, H	AMST	RING)	
Sep 27	at Sea	L	0/0	/0 INACTIVE (HAMSTRING)						
Oct 4	Oak	W	0/0	0/0 INACTIVE (HAMSTRING)						
Oct 11	at KC	W	0/0	0/0 INACTIVE (HAMSTRING)						
Oct 18	at Det	L	1/1	8	147	18.4	45	1	69	86%
Nov 1	Min	L	1/1	10	116	11.6	28	1	58	95%
Nov 9	at SD	W	1/1	10	151	15.1	47	0	63	88%
Nov 15	at StL	W	1/1	3	23	7.7	10	0	35	54%
Nov 22	Den	L	0/0			INACT	IVE (G	ROIN)		
Nov 26	at GB	W	1/1	7	90	12.9	22	0	60	90%
Dec 6	SF	L	1/1	4	85	21.3	31	0	75	96%
Dec 13	Was	L	1/1	6	107	17.8	50	1	56	95%
Dec 20	at Min	L	1/1	1	10	10.0	10t	1	30	47%
Dec 27	at TB	W	0/0	INACTIVE (HAMSTRING)						
Jan 3	Det	L	0/0	0 INJURED RESERVE (HAMSTRING)						
Totals	Totals 9/8			54	807	14.9	50	4	502	46%

SEASON HIGHLIGHTS (Continued)

2015 - CHICAGO BEARS (9/8)

- Tallied 54 catches for a team-high 807 yards (14.9) and 4 TDs, despite appearing in just 9 games
- Registered 4 games with 100+ receiving yards (147 10/18/15 at Det.; 116 11/1/15 vs. Min.; 151 11/9/15 at SD; 107 12/13/15 vs. Was.). His 3 consecutive games with 100+ receiving yards tied for Chicago's franchise record

2014 - CHICAGO BEARS (16/16)

- Recorded his second consecutive 1,000+ yard receiving campaign after leading the Bears with 1,133 yards and a career-high 10 TDs on 85 receptions (13.3 avg.)
- Caught TDs in 6 straight games from 11/16-12/14/14.
 Became just the third player in franchise history to accomplish the feat

2013 - CHICAGO BEARS (16/14)

- Earned his first trip to the Pro Bowl and was named PFWA's
 Most Improved Player after registering career highs in receptions (89) and receiving yards (1,421) in 2013
- Became the 8th player in NFL history to record multiple 200+ yard receiving performances in a single season, posting 218 yards vs. NO (10/6/13) and 249 yards at Min. (12/1/13)
- Notched a career-high 12 catches at Min. (12/1/13)

COLLEGE HIGHLIGHTS

 Played in 39 career games at South Carolina (2009-11), finishing with 183 receptions (2nd in school history) for 3,042 yards (1st in school history and 2nd in SEC history) and 23 TDs (tied for 1st in school history)



	2014 GAME-BY-GAME STATISTICS (CHI)									
					RE	SNAPS				
Date	Орр		GP/S	Rec	Yds	Avg	Lg	TD	No	Pct
Sep 7	Buf	L	1/1	5	71	14.2	44	0	36	49%
Sep 14	at SF	W	1/1	3	47	15.7	29	0	54	92%
Sep 22	at NYJ	W	1/1	8	105	13.1	42	0	61	92%
Sep 28	GB	L	1/1	4	39	9.8	13	1	64	82%
Oct 5	at Car	L	1/1	6	97	16.2	31	1	63	98%
Oct 12	at Atl	W	1/1	5	136	27.2	74	0	68	93%
Oct 19	Mia	L	1/1	2	9	4.5	5	0	51	96%
Oct 26	at NE	L	1/1	5	59	11.8	22	1	68	99%
Nov 9	at GB	L	1/1	6	63	10.5	22	0	65	93%
Nov 16	Min	W	1/1	11	135	12.3	34	1	74	96%
Nov 23	ТВ	W	1/1	3	22	7.3	16	1	54	95%
Nov 27	at Det	L	1/1	9	71	7.9	26	2	50	78%
Dec 4	Dal	L	1/1	6	95	15.8	27t	1	66	96%
Dec 15	N0	L	1/1	4	78	19.5	35	1	60	100%
Dec 21	Det	L	1/1	6	72	12.0	20t	1	63	98%
Dec 28	at Min	L	1/1	2	34	17.0	19	0	60	98%
Totals	•		16/16	85	1133	13.3	74	10	957	90%

2013 GAME-BY-GAME STATISTICS (CHI)										
					RE	SNAPS				
Date	Орр		GP/S	Rec	Yds	Avg	Lg	TD	No	Pct
Sep 8	Cin	W	1/0	5	42	8.4	18	0	56	88%
Sep 15	Min	W	1/1	1	11	11.0	11	0	61	91%
Sep 22	at Pit	W	1/1	7	51	7.3	9	0	42	68%
Sep 29	at Det	L	1/1	5	107	21.4	44	1	70	97%
Oct 6	N0	L	1/1	10	218	21.8	58	1	53	95%
Oct 10	NYG	W	1/1	1	27	27.0	27	0	56	82%
Oct 20	at Was	L	1/1	4	105	26.3	35	0	49	89%
Nov 4	at GB	W	1/1	5	60	12.0	16	1	73	95%
Nov 10	Det	L	1/1	9	114	12.7	18	0	72	96%
Nov 17	Bal	W	1/1	7	83	11.9	18	0	61	98%
Nov 24	at StL	L	1/0	4	42	10.5	18	0	70	89%
Dec 1	at Min	L	1/1	12	249	20.8	80t	2	64	96%
Dec 9	Dal	W	1/1	5	84	16.8	26	1	69	96%
Dec 15	at Cle	W	1/1	5	72	14.4	45t	1	64	96%
Dec 22	at Phi	L	1/1	6	76	12.7	21	0	53	82%
Dec 29	GB	L	1/1	3	80	26.7	67	0	50	100%
Totals			16/14	89	1421	16.0	80t	7	963	91%

	2012 GAME-BY-GAME STATISTICS (CHI)									
					RE	SNAPS				
Date	Орр		GP/S	Rec	Yds	Avg	Lg	TD	No	Pct
Sep 9	Ind	W	1/0	3	80	26.7	42t	1	41	54%
Sep 13	at GB	L	1/0	1	7	7.0	7	0	37	62%
Sep 23	StL	W	1/1	5	45	9.0	10	0	51	74%
Oct 1	at Dal	W	1/0	3	32	10.7	16	0	41	75%
Oct 7	at Jax	W	1/1	2	20	10.0	10t	1	44	59%
Oct 22	Det	W	0/0	0/0 INACTIVE (HAND)						
Oct 28	Car	W	0/0	0/0 INACTIVE (HAND)						
Nov 4	at Ten	W	0/0			INAC	TIVE (H	AND)		
Nov 11	Hou	L	0/0			INAC	TIVE (H	AND)		
Nov 19	at SF	L	1/0	2	15	7.5	9	0	26	44%
Nov 25	Min	W	0/0			INAC	TIVE (K	NEE)	,	
Dec 2	Sea	L	0/0			INAC	TIVE (K	NEE)		
Dec 9	at Min	L	1/1	3	57	19.0	30	1	57	73%
Dec 16	GB	L	1/1	0	0			0	43	80%
Dec 23	at Ari	W	1/1	1	35	35.0	35	0	38	62%
Dec 30	at Det	W	1/1	4	76	19.0	55	0	53	77%
Totals			10/6	24	367	15.3	55	3	431	41%

	MULTI-TOUCHDOWN GAMES (4)							
Date	Opponent	TDs						
1/21/18	vs. Minnesota Vikings (Conf.) (W, 38-7)	2						
11/5/17	vs. Denver Broncos (W, 51-23)	2						
11/27/14	at Detroit Lions (L, 17-34)	2						
12/1/13	at Minnesota Vikings (L, 20-23)	2						



COLLEGE HIGHLIGHTS (Continued)

 Named second-team All-SEC as a junior in 2011. Selected as a Biletnikoff Award finalist and unanimous first-team All-SEC honoree as a sophomore in 2010. Earned Freshman All-America and first-team SEC All-Freshman honors in 2009

TRANSACTIONS

2012	Drafted by CHI in 2nd round (45th overall)
	Signed 4-year contract
12/30/15	Placed on Injured Reserve (hamstring)
2/29/16	Designated franchise player
3/8/16	Re-signed by CHI to 1-year franchise tender
11/14/16	Suspended by NFL for 4 games
12/12/16	Activated from reserve/supsended list
3/10/17	Signed by PHI to 1-year contract
12/2/17	Signed by PHI to 4-year contract extension
7/26/18	Placed on Active/PUP List (shoulder)
9/1/18	Activated from PUP List (shoulder)





DOB: Dec. 20, 1987 (Age 31)

Piscataway, New Jersey

> Piscataway High School



Ohio State D1-09 (14th overall) by New Orleans Acquired: FA-NO-14

MOST TACKLES

EAGLES PLAYERS IN 2018

136	Malcolm Jenkins*
97	Nigel Bradham
89	Jordan Hicks
82	Corey Graham

* Career high

THREE-STEP DROP

First job: Working in the township parks department in high school


Favorite movie: School Daze

If he could play another sport, what position/ team: Anchor for the U.S. Olympic track team in the 4x4 relay

Best player he has lined up against: Former Lions WR Calvin Johnson

Favorite athlete growing up: Ray Lewis

Three favorite throwback jerseys: Joe Namath, New York Jets; Sean Taylor, Washington Redskins; Michael Jordan, UNC



Malcolm Jenkins signed with Philadelphia in 2014 and has emerged as a pillar in the Eagles locker room, earning three Pro Bowl nods while also leading the team's Super Bowl LII-winning defense. Jenkins is one of only five NFL players to record 6+INT-TDs since he entered the league with New Orleans in 2009.

MOST INT-TDs

NFL PLAYERS SINCE 2009

Aqib Talib	10
Janoris Jenkins	7
Malcolm Jenkins	6
Jonathan Joseph	6
Charles Tillman	6

NFL PLAYERS SINCE 2014

Aqib Talib	6
Malcolm Jenkins	4
William Gay	4
Janoris Jenkins	4
Trumaine Johnson	4

EAGLES ALL-TIME HISTORY

Eric Allen (1988-94)	5	
Malcolm Jenkins (2014-)	4	
Sheldon Brown (2002-09)	3	
Lito Sheppard (2002-08)	3	
Joe Scarpati (1964-69)	3	

CAREER HIGHLIGHTS

- A member of two Super Bowl-winning teams with New Orleans in 2009 (XLIV) and Philadelphia in 2017 (LII)
- Earned **Pro Bowl** honors following the 2015, 2017 and 2018 seasons with the Eagles and was also named secondteam **All-Pro** by the *Associated Press* in 2010 with the Saints


NOTES TO KNOW

Is one of just five NFL players (only safety) with 6 INT-TDs since he entered the league with New Orleans in 2009, joining Aqib Talib (10), Janoris Jenkins (7), Jonathan Joseph (6) and Charles Tillman (6)



HUMBLE BEGINNINGS

For a player who won a Super Bowl and played in a Pro Bowl, Jenkins' career did not exactly begin in a blaze of glory. Jenkins was originally a 9-year-old, back-up guard for the Piscataway Braves of his Pop Warner squad in New Jersey. Jenkins recalled that he played just seven plays per game that was mandatory for all players in that league. "All I remember is that I got my seven plays in and from there it was a race to get the free hot dog."



STYLIN' IN THE SECONDARY

Jenkins has immersed himself in the world of fashion and, more specifically, the bow tie. At the suggestion from his wife, Morrisa, Jenkins launched his own company, **Rock Avenue Bow Ties**, which specializes in the design and creation of neck wear



and pocket squares and encourages self expression in its customers. For more info, visit **rockavenuebowties.com**.

During the 2017 offseason, Jenkins opened his own custom suite store in Philadelphia, **Damari Savile**.

MALCOLM JENKINS FOUNDATION

Launched in 2010, the **Malcolm Jenkins Foundation** aims to provide resources, experiences and opportunities for the underserved youth. The organization's goal is to inspire and create positive change in the lives of children. Said Jenkins, "For as much as I have been given in life, I feel obligated to give children the guidance, experience and an opportunity. And then watch them take off." For more info, please visit **TheMalcolmJenkinsFoundation.org**.



CELEBRITY FAMILY FEUD

In 2016, Jenkins participated in a NFL version of *Celebrity Family Feud* hosted by Steve Harvey, which aired on July 3. Jenkins and the rest of the NFC defense defeated the AFC offense and collected \$25,000 for Got Your 6 charity.

THE WALKING DEAD

After reading *The Zombie Survival Guide* by Max Brooks, Jenkins began collecting an array of different survival tools in what he describes as a "half-hearted attempt at doomsday prepping." Jenkins' favorite TV show is *The Walking Dead*.

BIRDSEED

Jenkins is the son of Willie Lee and Gwendolyn V. Jenkins. His dad is a software engineer for Comcast and his mom is the president of the Malcolm Jenkins Foundation. Jenkins was a leader in the Omega Psi Phi fraternity at Ohio State, graduating with a bachelor's degree in communications.



MOTIVATING VOICES

Jenkins credits many for helping him get to where he is today, but he singled out three people: his father, Lee Jenkins; his high school football and track coach, Larry Lester; and his college coach, Jim Tressel. "My father's best advice was, 'You don't know what you don't know,' meaning you constantly need to learn more. Larry Lester taught me how to prepare and how to train. We'd sometimes be the only two people on the field on a weekend, just trying to get myself better. And Coach Tressel taught me about integrity and how to be a pro before I even became a pro."

BYRON 'WHIZZER' WHITE AWARD

In February 2017, Jenkins was announced as the recipient of the NFLPA's Byron "Whizzer" White Award for his outstanding charitable efforts off the field. As the winner, Jenkins received \$100,000 to donate to the charity of his choice. Jenkins joined Brian Dawkins, Troy Vincent and Reggie White as Eagles who have won the Byron "Whizzer" White Award. Byron "Whizzer" White led the NFL in rushing yards in 1938 and 1940 and later served as a Supreme Court Justice from 1962-93.

MALCOLM & MORRISA

Jenkins and his wife, Morrisa, have two daughters, Elle and Selah. Malcolm and Morrisa met on Facebook while he was a senior at Ohio State. "She was at Southern Miss, so we talked on Facebook for a while and I just happened to get drafted by the Saints. New Orleans was only an hour and 10 minutes from where she was in Hattiesburg, so we started hanging out and the rest is history."

Morrisa recently started a company called Meaux Moisture (meauxmoisture.com), which sells all-natural body care products. "I give all the credit for my beard to my wife."



@malcolmjenkins27



							CARE	ER ST <i>i</i>	ATISTIC	CS								
					TACKLES		PASS DEFENSE							FUMBLES			DEF SNAPS	
Year	Team	GP/S	Total	Solo	Asst	TFL	Sacks	Int	Yds	Lg	TD	PD	QPH	FF	FR	Yds	No	Pct
2009	New Orleans	14/6	55	49	6	0	0.0	1	14	14	0	4	2	0	0	0	N/A	N/A
2010	New Orleans	15/15	64	54	10	3	1.0	2	105	96t	1	12	1	1	2	0	N/A	N/A
2011	New Orleans	15/15	77	63	14	0	1.0	0	0		0	9	4	1	1	30	N/A	N/A
2012	New Orleans	13/13	94	65	29	2	0.0	1	55	55t	1	7	2	0	0	0	873	77%
2013	New Orleans	14/14	68	44	24	4	2.5	2	35	31	0	6	3	2	0	0	819	84%
2014	Philadelphia	16/16	113	68	45	3	0.0	3	67	53t	1	14	0	0	1	0	1153	99%
2015	Philadelphia	16/16	120	92	28	13	0.0	2	99	99t	1	15	0	3	1	0	1214	99%
2016	Philadelphia	16/16	114	82	32	5	1.0	3	98	64t	2	13	3	0	1	0	1019	99%
2017	Philadelphia	16/16	119	83	36	11	1.0	2	0	0	0	12	5	1	1	0	948	92%
2018	Philadelphia	16/16	136	103	33	10	1.0	1	25	25	0	11	6	3	1	0	1039	100%
Totals	•	151/143	960	703	257	51	7.5	17	498	99t	6	103	26	11	8	30		
								PLAYO	FFS									
2009	New Orleans	2/0	5	5	0	1	0.0	0	0		0	1	0	0	0	0	N/A	N/A
2010	New Orleans	0/0	0	0	0	0	0.0	0	0		0	0	0	0	0	0	N/A	N/A
2011	New Orleans	2/2	13	12	1	1	1.0	0	0		0	1	1	0	0	0	N/A	N/A
2013	New Orleans	2/2	8	4	4	0	0.0	0	0		0	0	0	0	0	0	118	100%
2017	Philadelphia	3/3	21	16	5	0	0.0	0	0		0	3	2	0	0	0	206	100%
2018	Philadelphia	2/2	18	13	5	2	0.0	0	0		0	0	0	0	0	0	141	100%
Totals	3	11/9	65	50	15	4	1.0	0	0		0	5	3	0	0	0		

ADDITIONAL STATISTICS

Blocked Field Goals: 2 - 12/17/17 at NYG (Aldrick Rosas), 11/25/12 vs. SF (David Akers)

 $\textbf{Special Teams FFs:}~\underline{3}~-~2014~\text{(1)},~2009~\text{(2)}~~\textbf{Special Teams FRs:}~\underline{1}~-~2009~\text{(1)}~~\textbf{Lost Fumbles:}~\underline{1}~-~2017~\text{(1)}$

Special Teams Tackles: <u>42</u> - 2018 (4), 2017 (8), 2016 (3), 2015 (9), 2014 (4), 2013 (1), 2010 (4), 2009 (9)

CAREER HIGHS											
Tackles	14	2x, last: 12/16/18 at LAR									
Sacks	1.5	10/13/13 at NE									
INTs	2	2x, last: 12/22/16 vs. NYG									
PDs	3	10x, last: 2/4/18 at NE (SB)									
FFs	2	9/27/15 at NYJ									
FRs	1	8x, last: 10/28/18 at Jax.									



SEASON HIGHLIGHTS

2018 - PHILADELPHIA EAGLES (16/16, 2/2)

- Totaled a career-high-tying 14 tackles (10 solo) in the 30-23 victory at LAR (12/16/18). Also registered 2 TFL as well as 1 QB pressure and hit
- Recorded 8 tackles (6 solo), 1 INT, 3 PDs and 1 FF in the 25-22 win vs. NYG (11/25/18). Intercepted Giants QB Eli Manning at the PHI 2 and returned the ball 25 yards to the PHI 27 at the end of the second quarter
- Recovered a fumble forced by **Avonte Maddox** and returned the ball 11 yards in the win at Jax. (10/28/18)
- Punched the ball out of Buccaneers WR Mike Evans' hands (fumble recovered by Jordan Hicks) in the fourth quarter at TB (9/6/18)

2017 - PHILADELPHIA EAGLES (16/16, 3/3)

- Earned his second career **Pro Bowl** nod after finishing the regular season with a team-high 119 tackles, which marked the 2nd-highest total of his career (120 in 2015)
- Led the Eagles with 3 PDs in **Super Bowl LII** at NE (2/4/18), which tied a single-game career high
- With the Raiders threatening to break a 10-10 tie late in the fourth quarter vs. Oak. (12/25/17), ripped the ball away from RB **Jalen Richard** and recovered the fumble

3	

	2	018	GAMI	E-BY	-GAN	IE ST	ATIS	STIC	S (F	HI)		
Date	Opp	,	GP/S	Tot	Solo	Sk	Int	PD	FF	FR	Snaps	Pct
Sep 6	Atl	W	1/1	4	2	0.0	0	0	0	0	70	100%
Sep 16	at TB	L	1/1	9	5	0.0	0	0	1	0	58	100%
Sep 23	Ind	W	1/1	5	4	0.0	0	2	0	0	59	100%
Sep 30	at Ten	L	1/1	9	8	0.0	0	1	0	0	70	99%
Oct 7	Min	L	1/1	9	7	0.0	0	0	0	0	62	100%
Oct 11	at NYG	W	1/1	10	7	0.0	0	0	0	0	65	100%
Oct 21	Car	L	1/1	10	6	0.0	0	2	0	0	59	100%
Oct 28	at Jax	W	1/1	7	7	0.0	0	2	0	1	64	100%
Nov 11	Dal	L	1/1	13	10	0.0	0	0	1	0	69	100%
Nov 18	at NO	L	1/1	10	8	0.0	0	0	0	0	70	100%
Nov 25	NYG	W	1/1	8	6	0.0	1	3	1	0	62	100%
Dec 3	Was	W	1/1	4	3	1.0	0	0	0	0	45	100%
Dec 9	at Dal	L	1/1	12	10	0.0	0	0	0	0	99	100%
Dec 16	at LAR	W	1/1	14	10	0.0	0	0	0	0	76	100%
Dec 23	Hou	W	1/1	8	6	0.0	0	0	0	0	65	100%
Dec 30	at Was	W	1/1	4	4	0.0	0	1	0	0	45	100%
Totals			16/16	136	103	1.0	1	11	3	1	1039	100%
					PLAY	OFFS						
Jan 6	at Chi	W	1/1	7	5	0.0	0	0	0	0	64	100%
Jan 13	at NO	L	1/1	11	8	0.0	0	0	0	0	77	100%
Totals			2/2	18	13	0.0	0	0	0	0	141	100%



	TOUCHDOWNS (7)	
Date	Opponent	TDs
12/6/15	at New England Patriots (W, 35-28)	99-yard INT
12/12/10	vs. St. Louis Rams (W, 31-13)	96-yard INT
10/16/16	at Washington Redskins (L, 20-27)	64-yard INT
11/18/12	at Oakland Raiders (W, 38-17)	55-yard INT
9/28/14	at San Francisco 49ers (L, 21-26)	53-yard INT
12/22/16	vs. New York Giants (W, 24-19)	34-yard INT
12/26/11	vs. Atlanta Falcons (W, 45-16)	30-yard FR

2017 GAME-BY-GAME STATISTICS (PHI)												
Date	Opp	,	GP/S	Tot	Solo	Sk	Int	PD	FF	FR	Snaps	Pct
Sep 10	at Was	W	1/1	6	3	0.0	0	1	0	0	63	100%
Sep 17	at KC	L	1/1	6	4	0.0	0	1	0	0	53	100%
Sep 24	NYG	W	1/1	11	6	0.0	0	0	0	0	69	100%
Oct 1	at LAC	W	1/1	7	6	0.0	0	0	0	0	57	100%
Oct 8	Ari	W	1/1	9	5	0.0	0	2	0	0	60	100%
Oct 12	at Car	W	1/1	10	5	0.0	0	1	0	0	82	100%
Oct 23	Was	W	1/1	13	13	1.0	0	0	0	0	64	100%
Oct 29	SF	W	1/1	8	6	0.0	0	1	0	0	66	100%
Nov 5	Den	W	1/1	8	5	0.0	0	2	0	0	54	84%
Nov 19	at Dal	W	1/1	5	4	0.0	1	2	0	0	63	100%
Nov 26	Chi	W	1/1	4	3	0.0	1	1	0	0	44	80%
Dec 3	at Sea	L	1/1	6	6	0.0	0	0	0	0	62	100%
Dec 10	at LAR	W	1/1	4	3	0.0	0	0	0	0	48	100%
Dec 17	at NYG	W	1/1	10	6	0.0	0	1	0	0	88	100%
Dec 25	0ak	W	1/1	10	8	0.0	0	0	1	1	69	100%
Dec 31	Dal	L	1/1	2	0	0.0	0	0	0	0	6	9%
Totals			16/16	119	83	1.0	2	12	1	1	948	92%
				ا	PLAY	OFFS						
Jan 13	Atl	W	1/1	8	6	0.0	0	0	0	0	63	100%
Jan 21	Min	W	1/1	7	6	0.0	0	0	0	0	67	100%
Feb 4	at NE	W	1/1	6	4	0.0	0	3	0	0	76	100%
Totals			3/3	21	16	0.0	0	3	0	0	206	100%

SEASON HIGHLIGHTS (Continued)

- Blocked his 2nd career FG in the fourth quarter at NYG (12/17/17) to preserve Philadelphia's lead in an eventual 34-29 win that secured a first-round playoff bye
- Snagged an INT for the 2nd consecutive game when he picked off Bears QB Mitchell Trubisky vs. Chi. (11/26/17)
- Registered his first INT of the season in Week 11 at Dal. (11/19/17) when he picked off Cowboys QB Dak Prescott in the end zone during the fourth quarter

2016 - PHILADELPHIA EAGLES (16/16)

- Was one of only four NFL players to produce 2 INT-TDs in 2016 (also Eric Berry, Deion Jones and Bradley Roby). Became just the fourth player in Eagles history to record multiple INT-TDs in a single season, joining Lito Sheppard (2 in 2004), Eric Allen (4 in 1993), Seth Joyner (2 in 1992) and Bibbles Bawel (2 in 1955)
- Intercepted Giants QB **Eli Manning** twice (1 for TD) vs. NYG (12/22/16), giving him his second-career multi-INT game. Became the first Eagle with 2 INTs and 1 TD in a single game since **Dimitri Patterson** (11/15/10 at Was.). His performance earned him his fourth-career **NFC Defensive Player of the Week** award (second with the Eagles)
- In his 100th career start, became the first player in team history to record an INT-TD in three consecutive seasons after picking off Redskins QB **Kirk Cousins** for a 64-yard score at Was. (10/16/16)

3	

	2016 GAME-BY-GAME STATISTICS (PHI)													
Date	Opp	,	GP/S	Tot	Solo	Sk	Int	PD	FF	FR	Snaps	Pct		
Sep 11	Cle	W	1/1	4	2	0.0	0	1	0	0	51	98%		
Sep 19	at Chi	W	1/1	4	3	1.0	0	1	0	0	52	100%		
Sep 25	Pit	W	1/1	7	4	0.0	0	3	0	0	60	100%		
Oct 9	at Det	L	1/1	7	3	0.0	0	0	0	0	61	100%		
Oct 16	at Was	L	1/1	8	7	0.0	1	1	0	0	74	100%		
Oct 23	Min	W	1/1	7	6	0.0	0	1	0	1	76	100%		
Oct 30	at Dal	L	1/1	10	9	0.0	0	0	0	0	78	100%		
Nov 6	at NYG	L	1/1	6	3	0.0	0	1	0	0	64	100%		
Nov 13	Atl	W	1/1	8	6	0.0	0	0	0	0	50	100%		
Nov 20	at Sea	L	1/1	7	7	0.0	0	0	0	0	67	100%		
Nov 28	GB	L	1/1	11	8	0.0	0	0	0	0	71	100%		
Dec 4	at Cin	L	1/1	9	6	0.0	0	0	0	0	64	100%		
Dec 11	Was	L	1/1	4	1	0.0	0	0	0	0	48	100%		
Dec 18	at Bal	L	1/1	6	5	0.0	0	1	0	0	58	100%		
Dec 22	NYG	W	1/1	10	7	0.0	2	3	0	0	89	100%		
Jan 1	Dal	W	1/1	6	5	0.0	0	1	0	0	56	100%		
Totals	Totals			114	82	1.0	3	13	0	1	1019	99%		

	2015 GAME-BY-GAME STATISTICS (PHI)													
Date	Opp)	GP/S	Tot	Solo	Sk	Int	PD	FF	FR	Snaps	Pct		
Sep 14	at Atl	L	1/1	8	6	0.0	0	3	0	0	75	97%		
Sep 20	Dal	L	1/1	14	10	0.0	0	1	0	1	85	100%		
Sep 27	at NYJ	W	1/1	5	3	0.0	0	1	2	0	79	100%		
Oct 4	at Was	L	1/1	9	9	0.0	0	0	0	0	84	100%		
Oct 11	N0	W	1/1	12	8	0.0	0	2	0	0	69	100%		
Oct 19	NYG	W	1/1	3	2	0.0	0	0	1	0	68	100%		
Oct 25	at Car	L	1/1	3	1	0.0	1	1	0	0	61	100%		
Nov 8	at Dal	W	1/1	9	6	0.0	0	0	0	0	78	100%		
Nov 15	Mia	L	1/1	10	9	0.0	0	1	0	0	67	100%		
Nov 22	ТВ	L	1/1	5	4	0.0	0	1	0	0	78	100%		
Nov 26	at Det	L	1/1	8	7	0.0	0	0	0	0	72	100%		
Dec 6	at NE	W	1/1	5	4	0.0	1	1	0	0	89	100%		
Dec 13	Buf	W	1/1	6	6	0.0	0	0	0	0	74	100%		
Dec 20	Ari	L	1/1	7	3	0.0	0	0	0	0	76	100%		
Dec 26	Was	L	1/1	7	7	0.0	0	2	0	0	75	100%		
Jan 3	at NYG	W	1/1	9	7	0.0	0	2	0	0	84	100%		
Totals			16/16	120	92	0.0	2	15	3	1	1214	99%		

SEASON HIGHLIGHTS (Continued)

2015 - PHILADELPHIA EAGLES (16/16)

- Earned his first trip to the **Pro Bowl** after posting career and team highs in tackles (120), PDs (15) and FFs (3)
- Garnered NFC Defensive Player of the Week honors for the third time in his career after returning an INT 99 yards for a TD off of Patriots QB Tom Brady at NE (12/6/15)

2014 - PHILADELPHIA EAGLES (16/16)


- Led the Eagles with a then-career-high 113 tackles and ranked 2nd on the team with a career-high 3 INTs
- Became the first Eagles safety to produce an INT in three consecutive games since **Brian Dawkins** in 2004 after picking off 49ers QB **Colin Kaepernick** at SF (9/28/14) and returning it 53 yards for a score
- Intercepted his first pass as an Eagle at Ind. [9/15/14], picking off Colts QB Andrew Luck in the fourth quarter.
 Jenkins' INT led to a game-tying TD in a win over the Colts

2013 - NEW ORLEANS SAINTS (14/14, 2/2)

- Tallied a career-high 2.5 sacks and added 68 tackles, 6 PDs, 2 INTs and 2 FFs
- Set a single-game career high with 1.5 sacks of Patriots QB
 Tom Brady at NE (10/13/13)

2012 - NEW ORLEANS SAINTS (13/13)

- Blocked a FG in the fourth quarter vs. SF (11/25/12) and finished the game with 7 tackles and 1 PD
- Intercepted Raiders QB Carson Palmer and returned the pick 55 yards for a TD at Oak. (11/18/12)



S MALCOLM JENKINS 27

	_57	
10		

	2014 GAME-BY-GAME STATISTICS (PHI)													
Date	Opp)	GP/S	Tot	Solo	Sk	Int	PD	FF	FR	Snaps	Pct		
Sep 7	Jax	W	1/1	7	4	0.0	0	0	0	0	73	100%		
Sep 15	at Ind	W	1/1	8	3	0.0	1	1	0	0	72	100%		
Sep 21	Was	W	1/1	8	3	0.0	1	1	0	0	78	100%		
Sep 28	at SF	L	1/1	11	5	0.0	1	1	0	0	83	100%		
Oct 5	StL	W	1/1	8	5	0.0	0	0	0	0	74	100%		
Oct 12	NYG	W	1/1	8	3	0.0	0	1	0	0	64	100%		
Oct 26	at Ari	L	1/1	7	6	0.0	0	1	0	0	70	100%		
Nov 2	at Hou	W	1/1	1	1	0.0	0	1	0	0	60	100%		
Nov 10	Car	W	1/1	8	4	0.0	0	1	0	0	82	100%		
Nov 16	at GB	L	1/1	5	0	0.0	0	0	0	0	68	100%		
Nov 23	Ten	W	1/1	5	5	0.0	0	2	0	0	63	93%		
Nov 27	at Dal	W	1/1	7	5	0.0	0	0	0	0	61	100%		
Dec 7	Sea	L	1/1	6	5	0.0	0	1	0	1	86	100%		
Dec 14	Dal	L	1/1	12	10	0.0	0	0	0	0	82	100%		
Dec 20	at Was	L	1/1	4	3	0.0	0	1	0	0	57	100%		
Dec 28	at NYG	W	1/1	8	6	0.0	0	3	0	0	80	100%		
Totals			16/16	113	68	0.0	3	14	0	1	1153	99%		

SEASON HIGHLIGHTS (Continued)

2011 - NEW ORLEANS SAINTS (15/15, 2/2)

- Collared his first-career postseason sack against 49ers
 QB Alex Smith in the NFC Divisional game at SF (1/14/12)
- Recovered a fumble and returned it 30 yards for a TD vs. Atl. (12/26/11)
- Strip-sacked Rams QB A.J. Feeley, resulting in a recovery for a TD by Jonathan Vilma at StL (10/30/11)

2010 - NEW ORLEANS SAINTS (15/15, 0/0)

- Earned Associated Press second-team **All-Pro** honors and was named to the USA Today All-Joe team in his first season at safety
- Became the first Saints defender since 2001 to earn multiple
 NFC Defensive Player of the Week honors when he did so in Weeks 12 and 14 of the 2010 campaign
- Picked off Rams QB Sam Bradford twice in Saints territory, one of which he returned for a 96-yard TD in a win vs. StL (12/12/10). His 96-yard INT-TD was the 4th-longest in franchise history. Added another pick in the red zone in the second half, making his 105 INT-return yards the 2nd-most in Saints history

2009 - NEW ORLEANS SAINTS (14/6, 2/0)

- As a rookie, recorded 55 tackles with 4 PDs and 1 INT for the Super Bowl XLIV-winning Saints
- Made his first-career start at TB (11/22/09) and picked off Buccaneers QB Josh Freeman for his first-career INT

	2013 GAME-BY-GAME STATISTICS (NO)													
Date	Opp)	GP/S	Tot	Solo	Sk	Int	PD	FF	FR	Snaps	Pct		
Sep 8	Atl	W	1/1	6	4	0.0	0	0	1	0	56	100%		
Sep 15	at TB	W	1/1	2	2	0.0	1	1	0	0	59	100%		
Sep 22	Ari	W	1/1	3	2	0.0	0	1	0	0	58	100%		
Sep 30	Mia	W	1/1	7	3	0.0	0	0	0	0	54	90%		
Oct 6	at Chi	W	1/1	3	3	1.0	0	0	1	0	56	100%		
Oct 13	at NE	L	1/1	8	3	1.5	0	1	0	0	87	100%		
Oct 27	Buf	W	1/1	5	4	0.0	0	0	0	0	32	45%		
Nov 3	at NYJ	L	0/0	INACTIVE (KNEE)										
Nov 10	Dal	W	0/0	INACTIVE (KNEE)										
Nov 17	SF	W	1/1	2	1	0.0	0	1	0	0	57	100%		
Nov 21	at Atl	W	1/1	5	3	0.0	0	1	0	0	68	100%		
Dec 2	at Sea	L	1/1	10	7	0.0	0	0	0	0	71	100%		
Dec 8	Car	W	1/1	9	6	0.0	0	0	0	0	63	100%		
Dec 15	at StL	L	1/1	4	4	0.0	0	0	0	0	54	100%		
Dec 22	at Car	L	1/1	3	2	0.0	1	1	0	0	44	100%		
Dec 29	ТВ	W	1/1	1	0	0.0	0	0	0	0	60	92%		
Totals			14/14	68	44	2.5	2	6	2	0	819	84%		
					PLAY	OFFS	:							
Jan 4	at Phi	W	1/1	3	3	0.0	0	0	0	0	58	100%		
Jan 11	at Sea	L	1/1	5	1	0.0	0	0	0	0	60	100%		
Totals			2/2	8	4	0.0	0	0	0	0	118	100%		

COLLEGE HIGHLIGHTS

- Was a four-year letterman at Ohio State, where he started 45 career games and totaled 196 tackles, 18 PDs and 11 INTs, including 2 TDs, along with 3 blocked punts and 4 FFs
- Earned All-Big Ten honors in each of his final three seasons with the Buckeyes
- A team captain and consensus All-America selection as a senior in 2008, was honored with the Jim Thorpe Award, which is given to the nation's top defensive back, after recording a career-high 57 tackles, 3 INTs, 3 FFs, 2 blocked punts and 1 sack
- As a junior in 2007, earned second-team Associated Press All-America honors and was a semifinalist for the Jim Thorpe Award after leading the secondary with 44 tackles and 4 INTs, including an INT-TD
- Was a first-team All-Big Ten selection as a sophomore, posting 55 tackles and 4 INTs, including a 61-yard TD

TRANSACTIONS

2009 Drafted by NO in 1st round (14th overall)
Signed 5-year contract

12/15/12 Placed on Injured Reserve (hamstring) **3/11/14** Signed by PHI to 3-year contract

2/22/16 Agreed to terms with PHI on 5-year contract

2019 PHILADELPHIA EAGLES MEDIA GUIDE

S MALCOLM JENKINS 27



	2	012	GAM	E-BY	-GAN	NE ST	ATI	STIC	CS (I	(ON		
Date	Opp)	GP/S	Tot	Solo	Sk	Int	PD	FF	FR	Snaps	Pct
Sep 9	Was	L	1/1	5	3	0.0	0	0	0	0	75	100%
Sep 16	at Car	L	1/1	10	8	0.0	0	0	0	0	63	100%
Sep 23	KC	L	1/1	8	7	0.0	0	1	0	0	94	100%
Sep 30	at GB	L	1/1	10	8	0.0	0	0	0	0	70	100%
Oct 7	SD	W	1/1	4	1	0.0	0	1	0	0	69	100%
Oct 21	at TB	W	1/1	9	6	0.0	0	0	0	0	73	100%
Oct 28	at Den	L	1/1	9	8	0.0	0	0	0	0	71	96%
Nov 5	Phi	W	1/1	13	7	0.0	0	0	0	0	79	100%
Nov 11	Atl	W	1/1	10	5	0.0	0	3	0	0	73	100%
Nov 18	at Oak	W	1/1	6	5	0.0	1	1	0	0	73	100%
Nov 25	SF	L	1/1	7	4	0.0	0	1	0	0	60	100%
Nov 29	at Atl	L	1/1	3	3	0.0	0	0	0	0	58	100%
Dec 9	at NYG	L	1/1	0	0	0.0	0	0	0	0	15	22%
Dec 16	ТВ	W	0/0	0 INJURED RESERVE (HAMSTRING)								
Dec 23	at Dal	W	0/0		IN	IJUREI	D RES	SERVE	E (HA	MSTF	RING)	
Dec 30	Car	L	0/0		IN	IJUREI	D RES	SERVE	E (HA	MSTF	RING)	
Totals	Totals 13/13 94 65 0.0 1 7 0 0 873 77%										77%	

	2	011	GAM	E-BY	-GAN	IE SI	ATI	STIC	:S (1	10)		
Date	Орр		GP/S	Tot	Solo	Sk	Int	PD	FF	FR	Snaps	Pct
Sep 8	at GB	W	1/1	5	4	0.0	0	1	0	0	N/A	N/A
Sep 18	Chi	W	1/1	5	2	0.0	0	1	0	0	N/A	N/A
Sep 25	Hou	W	1/1	5	4	0.0	0	0	0	0	N/A	N/A
Oct 2	at Jax	W	1/1	3	3	0.0	0	0	0	0	N/A	N/A
Oct 9	at Car	W	1/1	6	6	0.0	0	0	0	0	N/A	N/A
Oct 16	at TB	W	1/1	7	6	0.0	0	2	0	0	N/A	N/A
Oct 23	Ind	W	1/1	2	2	0.0	0	0	0	0	N/A	N/A
Oct 30	at StL	W	1/1	5	5	1.0	0	1	1	0	N/A	N/A
Nov 6	ТВ	W	1/1	3	2	0.0	0	0	0	0	N/A	N/A
Nov 13	at Atl	W	1/1	8	7	0.0	0	0	0	0	N/A	N/A
Nov 28	NYG	W	1/1	8	5	0.0	0	1	0	0	N/A	N/A
Dec 4	Det	W	1/1	7	6	0.0	0	1	0	0	N/A	N/A
Dec 11	at Ten	W	1/1	10	8	0.0	0	0	0	0	N/A	N/A
Dec 18	at Min	L	1/1	2	2	0.0	0	0	0	0	N/A	N/A
Dec 26	Atl	L	1/1	1	1	0.0	0	2	0	1	N/A	N/A
Jan 1	Car	L	0/0				INAC	TIVE	NECI	K)		
Totals			15/15	77	63	1.0	0	9	1	1	N/A	N/A
	PLAYOFFS											
Jan 7	Det	W	1/1	5	4	0.0	0	0	0	0	N/A	N/A
Jan 14	at SF	L	1/1	8	8	1.0	0	1	0	0	N/A	N/A
Totals			2/2	13	12	1.0	0	1	0	0	N/A	N/A

	2	010	GAM	E-BY	-GAN	NE SI	[ATI	STIC	S (I	(ON		
Date	Орј)	GP/S	Tot	Solo	Sk	Int	PD	FF	FR	Snaps	Pct
Sep 9	Min	W	1/1	2	1	0.0	0	1	0	0	N/A	N/A
Sep 20	at SF	W	1/1	6	5	0.0	0	0	0	1	N/A	N/A
Sep 26	Atl	L	1/1	7	5	0.0	0	0	0	0	N/A	N/A
Oct 3	Car	W	1/1	4	4	1.0	0	0	0	0	N/A	N/A
Oct 10	at Ari	L	1/1	3	3	0.0	0	1	0	0	N/A	N/A
Oct 17	at TB	W	1/1	6	6	0.0	0	3	0	0	N/A	N/A
Oct 24	Cle	L	1/1	9	8	0.0	0	0	0	0	N/A	N/A
Oct 31	Pit	W	1/1	5	4	0.0	0	3	0	0	N/A	N/A
Nov 7	at Car	W	1/1	3	2	0.0	0	0	0	0	N/A	N/A
Nov 21	Sea	W	0/0				INAC	TIVE	NEC	K)		
Nov 25	at Dal	W	1/1	4	3	0.0	0	0	1	1	N/A	N/A
Dec 5	at Cin	W	1/1	6	4	0.0	0	0	0	0	N/A	N/A
Dec 12	StL	W	1/1	4	4	0.0	2	3	0	0	N/A	N/A
Dec 19	at Bal	L	1/1	2	2	0.0	0	0	0	0	N/A	N/A
Dec 27	at Atl	W	1/1	1	1	0.0	0	1	0	0	N/A	N/A
Jan 2	ТВ	L	1/1	2	2	0.0	0	0	0	0	N/A	N/A
Totals			15/15	64	54	1.0	2	12	1	2	N/A	N/A
					PLAY	OFFS	;					
Jan 8	at Sea	L	0/0				INAC	TIVE	KNE	E)		
Totals			0/0	0	0	0.0	0	0	0	0	N/A	N/A

	2	009	GAM	E-BY	-GAN	ME ST	[ATI	STIC	es (I	(ON		
Date	Opp)	GP/S	Tot	Solo	Sk	Int	PD	FF	FR	Snaps	Pct
Sep 13	Det	W	1/0	1	1	0.0	0	0	0	0	N/A	N/A
Sep 20	at Phi	W	1/0	3	3	0.0	0	0	0	0	N/A	N/A
Sep 27	at Buf	W	1/0	2	2	0.0	0	0	0	0	N/A	N/A
Oct 4	NYJ	W	0/0			- 1	NACT	IVE (ANKL	.E)		
Oct 18	NYG	W	1/0	0	0	0.0	0	0	0	0	N/A	N/A
Oct 25	at Mia	W	0/0			- 1	NACT	IVE (ANKL	.E)		
Nov 2	Atl	W	1/0	0	0	0.0	0	0	0	0	N/A	N/A
Nov 8	Car	W	1/0	2	2	0.0	0	0	0	0	N/A	N/A
Nov 15	at StL	W	1/0	2	2	0.0	0	0	0	0	N/A	N/A
Nov 22	at TB	W	1/1	7	5	0.0	1	2	0	0	N/A	N/A
Nov 30	NE	W	1/1	8	8	0.0	0	1	0	0	N/A	N/A
Dec 6	at Was	W	1/1	9	9	0.0	0	1	0	0	N/A	N/A
Dec 13	at Atl	W	1/1	4	4	0.0	0	0	0	0	N/A	N/A
Dec 19	Dal	L	1/1	7	5	0.0	0	0	0	0	N/A	N/A
Dec 27	ТВ	L	1/1	10	8	0.0	0	0	0	0	N/A	N/A
Jan 3	at Car	L	1/0	0	0	0.0	0	0	0	0	N/A	N/A
Totals			14/6	55	49	0.0	1	4	0	0	N/A	N/A
				١	PLAY	OFFS	3					
Jan 16	Ari	W	1/0	0	0	0.0	0	0	0	0	N/A	N/A
Jan 24	Min	W	0/0			INA	CTIV	E (HA	MSTF	RING)		
Feb 7	at Ind	W	1/0	5	5	0.0	0	1	0	0	N/A	N/A
Totals			2/0	5	5	0.0	0	1	0	0	N/A	N/A





Lake City, A

Columbia High School



Florida State
D2-14 (48th overall)
by Baltimore
Acquired: T-Bal-17

THREE-STEP DROP

First job: Bag boy at Winn-Dixie

Hobbies: Antique cars. Owns 1964 and 1972 Chevrolet Impalas

Bucket list: Learning how to ski

If he could play another sport:

"Every big man dreams of being a
point guard. I would've definitely
been a point guard if I could've
had it my way."

Best players he's lined up against: Mike and Maurkice Pouncey

Favorite athletes: Muhammad Ali, Mike Tyson, Terrell Owens

Moment left star struck: Meeting Michael Vick after playing the Steelers in 2015

Favorite movie: Next Friday

Favorite TV show: *Power*Favorite music: Rick Ross

Originally selected by the Ravens in the 2nd round (48th overall) of the 2014 NFL Draft, Tim Jernigan was acquired by the Eagles in a trade with Baltimore during the 2017 offseason. In 2017, Jernigan totaled 33 tackles (21 solo), including a career-high-tying 9 TFLs (T-6th among NFL DTs), 2.5 sacks and 18 QB pressures and hits.

TACKLES FOR LOSS

NFL DEFENSIVE TACKLES IN 2017

Aaron Donald (LAR)	15
Grady Jarrett (Atl.)	15
Gerald McCoy (TB)	13
Jurrell Casey (Ten.)	12
Geno Atkins (Cin.)	10
Tim Jernigan* (Phi.)	9
Several players tied	9

EAGLES PLAYERS IN 2017

Brandon Graham	16
Vinny Curry	13
Malcolm Jenkins	11
Tim Jernigan*	9
Derek Barnett	9

* career-high-tying 9 TFLs

SEASON HIGHLIGHTS

2018 - PHILADELPHIA EAGLES (3/3, 2/1)

- Recorded a split-sack of Saints QB **Drew Brees** with **Chris Long** in the Divisional Round matchup at NO (1/13/19)
- Teamed with Brandon Graham to take down Bears QB Mitchell Trubisky in the 16-15 Wild Card victory at Chi. (1/6/19)

2017 - PHILADELPHIA EAGLES (15/15, 3/3)

- Tied for 6th among NFL DTs with a career-high-tying 9 TFLs, behind Aaron Donald (15), Grady Jarrett (15), Gerald McCoy (13), Jurrell Casey (12) and Geno Atkins (10)
- Sacked Cowboys QB Dak Prescott in the fourth quarter of the 37-9 win at Dal. (11/19/17)



	CAREER STATISTICS																	
					TACKLES	;				PASS D	EFENSE			ı	FUMBLE	S	DEF S	NAPS
Year	Team	GP/S	Total	Solo	Asst	TFL	Sacks	Int	Yds	Lg	TD	PD	QPH	FF	FR	Yds	No	Pct
2014	Baltimore	12/3	23	11	12	3	4.0	0	0		0	0	18	0	0	0	304	28%
2015	Baltimore	15/6	37	18	19	4	4.0	0	0		0	0	24	0	0	0	531	50%
2016	Baltimore	16/15	31	16	15	9	5.0	1	0	0	0	3	19	0	1	0	630	60%
2017	Philadelphia	15/15	34	21	13	9	2.5	0	0		0	0	18	0	0	0	492	48%
2018	Philadelphia	3/3	4	3	1	1	0.0	0	0		0	0	1	0	0	0	46	4%
Totals		61/42	129	69	60	26	15.5	1	0	0	0	3	80	0	1	0		
								PLAYO	FFS									
2014	Baltimore	1/0	2	2	0	1	1.0	0	0		0	0	2	0	0	0	18	26%
2017	Philadelphia	3/3	7	2	5	0	0.0	0	0		0	0	2	0	0	0	95	46%
2018	Philadelphia	2/1	4	2	2	1	1.0	0	0		0	0	3	0	0	0	58	41%
Totals		6/4	13	6	7	2	2.0	0	0		0	0	7	0	0	0		

	CAREER	HIGHS
Tackles	6	3x, last: 9/18/16 at Cle.
Sacks	2.0	12/14/14 vs. Jax.
INTs	1	11/6/16 vs. Pit.
PDs	2	9/25/16 at Jax.
FFs		
FRs	1	10/23/16 at NYJ



SEASON HIGHLIGHTS (Continued)

- Combined with Brandon Graham to sack Chiefs QB Alex
 Smith at KC (9/7/17)
- Recorded his first sack as an Eagle against Redskins QB Kirk Cousins in the 30-17 win at Was. (9/10/17). Became the first Eagles DL to post a sack in his first game with the team since Fletcher Cox on 9/9/12 at Cleveland

2016 - BALTIMORE RAVENS (16/15)

- Produced 31 tackles (16 solo) and registered career highs with 5.0 sacks and 9 TFL
- Intercepted a Steelers QB **Ben Roethlisberger** pass tipped by DT **Brandon Williams** for his first career INT in the 21-14 victory vs. Pit. (11/6/16)
- Recorded his first career fumble recovery and tallied 4 tackles, 2 hurries and 1.0 sack at NYJ (10/23/16)
- Posted 2 tackles, a career-high 2 PDs (one of which led to an INT) and 1.0 sack in the 19-17 win at Jax. (9/25/16)
- Tied his career-high with 6 tackles (4 solo) and notched 1.0 sack, 3 hurries and 2 TFL in a 25-20 win at Cle. (9/18/16)

2015 - BALTIMORE RAVENS (15/6)

- Established a career high with 37 tackles (18 solo) and added
 4.0 sacks for a second consecutive season
- Led all Ravens defensive linemen with a career-high-tying 6 tackles at Cin. (1/3/16)
- Posted a career-high 6 tackles (3 solo) vs. KC (12/20/15)

BIRDSEED

Jernigan prepped at Columbia High School (Lake City, FL), where he earned U.S. Army All-American and All-USA first-team defense recognition (*USA Today*), was named to the 2010 All-First Coast first-team (*Florida Times-Union*) and was rated a five-star defensive lineman (*Scout.com*). Jernigan recorded 77 tackles, 32 TFL, 14.0 sacks and 1 INT as a senior, while also scoring 4 goal-line TDs as a short-yardage running back.



	2	018	GAMI	E-BY	-GAN	IE ST	ATIS	STIC	S (F	HI)			
Date	Opp	,	GP/S	Tot	Solo	Sk	Int	PD	FF	FR	Snaps	Pct	
Sep 6	Atl	W	0/0			RES	ERVE,	/NFI	_IST (BAC	()		
Sep 16	at TB	L	0/0			RES	ERVE,	/NFI	_IST (BAC	()		
Sep 23	Ind	W	0/0			RES	ERVE,	/NFI	_IST (BAC	()		
Sep 30	at Ten	L	0/0			RES	ERVE,	/NFI	_IST (BAC	()		
Oct 7	Min	L	0/0			RES	ERVE,	/NFI	_IST (BAC	()		
Oct 11	at NYG	W	0/0			RES	ERVE,	/NFI	_IST (BAC	()		
Oct 21	Car	L	0/0			RES	ERVE,	/NFI	_IST (BAC	()		
Oct 28	at Jax	W	0/0	RESERVE/NFI LIST (BACK)									
Nov 11	Dal	L	0/0	RESERVE/NFI LIST (BACK)									
Nov 18	at NO	L	0/0			RES	ERVE,	/NFI	_IST (BAC	()		
Nov 25	NYG	W	1/1	1	1	0.0	0	0	0	0	20	32%	
Dec 3	Was	W	0/0				DID	NOT	PLAY	/			
Dec 9	at Dal	L	0/0				INAC	TIVE	(BAC	K)			
Dec 16	at LAR	W	0/0				INAC	TIVE	(BAC	K)			
Dec 23	Hou	W	1/1	2	2	0.0	0	0	0	0	17	26%	
Dec 30	at Was	W	1/1	1	0	0.0	0	0	0	0	9	20%	
Totals			3/3	4	3	0.0	0	0	0	0	46	4%	
					PLAY	OFFS							
Jan 6	at Chi	W	1/1	1	1	0.5	0	0	0	0	22	34%	
Jan 13	at NO	L	1/0	3	1	0.5	0	0	0	0	36	47%	
Totals			2/1	4	2	1.0	0	0	0	0	58	41%	

	2	017	GAMI	E-BY	-GAN	IE ST	ATIS	STIC	S (P	HI)		
Date	Opp)	GP/S	Tot	Solo	Sk	Int	PD	FF	FR	Snaps	Pct
Sep 10	at Was	W	1/1	2	1	1.0	0	0	0	0	40	63%
Sep 17	at KC	L	1/1	5	2	0.5	0	0	0	0	32	60%
Sep 24	NYG	W	1/1	3	3	0.0	0	0	0	0	50	72%
Oct 1	at LAC	W	1/1	2	1	0.0	0	0	0	0	42	74%
Oct 8	Ari	W	1/1	4	2	0.0	0	0	0	0	46	77%
Oct 12	at Car	W	1/1	1	1	0.0	0	0	0	0	25	30%
Oct 23	Was	W	1/1	0	0	0.0	0	0	0	0	17	27%
Oct 29	SF	W	1/1	2	2	0.0	0	0	0	0	29	44%
Nov 5	Den	W	1/1	1	1	0.0	0	0	0	0	20	31%
Nov 19	at Dal	W	1/1	5	1	1.0	0	0	0	0	30	48%
Nov 26	Chi	W	1/1	3	2	0.0	0	0	0	0	26	47%
Dec 3	at Sea	L	1/1	2	2	0.0	0	0	0	0	31	50%
Dec 10	at LAR	W	1/1	1	1	0.0	0	0	0	0	30	62%
Dec 17	at NYG	W	1/1	1	1	0.0	0	0	0	0	41	47%
Dec 25	Oak	W	1/1	1	1	0.0	0	0	0	0	33	48%
Dec 31	Dal	L	0/0				11	NACT	IVE		,	
Totals			15/15	33	21	2.5	0	0	0	0	492	48%
				ا	PLAY	OFFS						
Jan 13	Atl	W	1/1	2	0	0.0	0	0	0	0	29	46%
Jan 21	Min	W	1/1	1	1	0.0	0	0	0	0	27	40%
Feb 4	at NE	W	1/1	4	1	0.0	0	0	0	0	39	51%
Totals			3/3	7	2	0.0	0	0	0	0	95	46%



SEASON HIGHLIGHTS (Continued)

2014 - BALTIMORE RAVENS (12/3, 1/0)

- Contributed 23 tackles (11 solo) and 4.0 sacks as a rookie
- Saw action in his first career postseason game, posting 2 tackles and 1.0 sack in the Divisional playoff at NE (1/10/15)
- Started his first career game vs. Jax. (12/14/14), tallying 4 tackles (3 solo) and a career-high 2.0 sacks

COLLEGE HIGHLIGHTS

- Played in 40 games (16 starts) at Florida State, totaling 139 tackles (73 solo), 25 TFL, 8.5 sacks, 1 PD and 1 FR
- Registered a career-high 63 tackles (35 solo), a team-high 11 TFL and 4.5 sacks, helping lead the NCAA's No. 3 overall defense (281.4 ypg) as a junior in 2013
- Helped the Seminoles win the BCS National Championship over Auburn in a dramatic 34-31 game
- Named a first-team (The NFL Draft Report and ESPN.com) and second-team (Football Writers Association, Associated Press, USA Today, CBSSports.com and Sports Illustrated) All-American and earned first-team All-Atlantic Coast Conference accolades (league coaches) in 2013

TRANSACTIONS

2014	Drafted by BAL in 2nd round (48th overall)
	Signed 4-year contract
4/4/17	Traded with 2017 3rd-round draft choice (99th
	overall) from BAL to PHI for 2017 3rd-round draft
	choice (74th overall)
11/9/17	Signed by PHI to 4-year contract extension
	through 2021
7/26/18	Placed on Active/Non-Football Injury List
9/1/18	Placed on Reserve/Non-Football Injury List
11/20/18	Activated from Reserve/Non-Football Injury List
4/25/19	Agreed to terms with PHI on 1-year contract



	2016 GAME-BY-GAME STATISTICS (BAL)												
Date	Opp)	GP/S	Tot	Solo	Sk	Int	PD	FF	FR	Snaps	Pct	
Sep 11	Buf	W	1/1	2	2	1.0	0	0	0	0	34	69%	
Sep 18	at Cle	W	1/1	6	4	1.0	0	0	0	0	43	69%	
Sep 25	at Jax	W	1/1	2	2	1.0	0	2	0	0	47	71%	
Oct 2	Oak	L	1/1	2	0	0.0	0	0	0	0	43	72%	
Oct 9	Was	L	1/1	4	2	0.0	0	0	0	0	41	62%	
Oct 16	at NYG	L	1/1	2	0	0.0	0	0	0	0	48	72%	
Oct 23	at NYJ	L	1/1	4	1	1.0	0	0	0	1	38	56%	
Nov 6	Pit	W	1/1	2	0	0.0	1	1	0	0	46	67%	
Nov 10	Cle	W	1/1	2	2	1.0	0	0	0	0	35	70%	
Nov 20	at Dal	L	1/0	1	0	0.0	0	0	0	0	21	30%	
Nov 27	Cin	W	1/1	1	0	0.0	0	0	0	0	49	65%	
Dec 4	Mia	W	1/1	2	2	0.0	0	0	0	0	35	57%	
Dec 12	at NE	L	1/1	0	0	0.0	0	0	0	0	34	49%	
Dec 18	Phi	W	1/1	0	0	0.0	0	0	0	0	49	56%	
Dec 25	at Pit	L	1/1	0	0	0.0	0	0	0	0	33	57%	
Jan 1	at Cin	L	1/1	1	1	0.0	0	0	0	0	34	50%	
Totals			16/15	31	16	5.0	1	3	0	1	630	60%	

	2	015	GAME	-BY	GAM	IE ST	ATIS	STIC	S (B	AL)		
Date	Opp)	GP/S	Tot	Solo	Sk	Int	PD	FF	FR	Snaps	Pct
Sep 13	at Den	L	0/0				INAC	TIVE	(KNEI	E)		
Sep 20	at Oak	L	1/1	0	0	0.0	0	0	0	0	36	49%
Sep 27	Cin	L	1/0	4	1	0.0	0	0	0	0	32	44%
Oct 1	at Pit	W	1/0	1	1	0.0	0	0	0	0	17	27%
Oct 11	Cle	L	1/0	1	1	1.0	0	0	0	0	36	41%
Oct 18	at SF	L	1/1	3	1	0.5	0	0	0	0	36	61%
Oct 26	at Ari	L	1/0	0	0	0.0	0	0	0	0	23	37%
Nov 1	SD	W	1/0	2	2	1.0	0	0	0	0	23	34%
Nov 15	Jax	L	1/1	2	1	0.0	0	0	0	0	45	61%
Nov 22	StL	W	1/1	4	1	0.0	0	0	0	0	48	79%
Nov 30	at Cle	W	1/1	3	2	0.5	0	0	0	0	42	61%
Dec 6	at Mia	L	1/0	0	0	0.0	0	0	0	0	30	63%
Dec 13	Sea	L	1/0	4	1	0.0	0	0	0	0	39	56%
Dec 20	KC	L	1/0	6	3	0.0	0	0	0	0	40	71%
Dec 27	Pit	W	1/0	1	1	1.0	0	0	0	0	42	69%
Jan 3	at Cin	L	1/1	6	3	0.0	0	0	0	0	42	69%
Totals			15/6	37	18	4.0	0	0	0	0	531	50%

	21	014	GAMI	E-BY	-GAN	IE ST	ATIS	STIC	S (B	AL)		
Date	Opp)	GP/S	Tot	Solo	Sk	Int	PD	FF	FR	Snaps	Pct
Sep 7	Cin	L	1/0	2	0	0.0	0	0	0	0	14	21%
Sep 11	Pit	W	1/0	1	0	0.0	0	0	0	0	16	27%
Sep 21	at Cle	W	0/0				INAC	TIVE	(KNE	E)		
Sep 28	Car	W	0/0				INAC	TIVE	(KNE	E)		
Oct 5	at Ind	L	0/0	INACTIVE (KNEE)								
Oct 12	at TB	W 0/0 INACTIVE (KNEE)										
Oct 19	Atl	W	1/0	0	0	0.0	0	0	0	0	23	35%
Oct 26	at Cin	L	1/0	2	1	0.0	0	0	0	0	17	25%
Nov 2	at Pit	L	1/0	2	1	0.0	0	0	0	0	20	29%
Nov 9	Ten	W	1/0	4	1	1.0	0	0	0	0	15	27%
Nov 24	at NO	W	1/0	0	0	0.0	0	0	0	0	29	40%
Nov 30	SD	L	1/0	1	1	1.0	0	0	0	0	17	24%
Dec 7	at Mia	W	1/0	1	1	0.0	0	0	0	0	32	56%
Dec 14	Jax	W	1/1	4	3	2.0	0	0	0	0	43	63%
Dec 21	at Hou	L	1/1	4	2	0.0	0	0	0	0	56	67%
Dec 28	Cle	W	1/1	2	1	0.0	0	0	0	0	22	34%
Totals			12/3	23	11	4.0	0	0	0	0	304	28%
					PLAY	OFFS						
Jan 3	at Pit	W	0/0			INA	CTIVE	(F00	OT/AN	IKLE:		
Jan 10	at NE	L	1/0	2	2	1.0	0	0	0	0	18	26%
Totals 1/0 2 2 1.0 0 0 0 0 18 13								13%				



WR CHARLES JOHNSON 84



6-2 | 215 # 5th Year

DOB: Feb. 27, 1989 (Age 30)

Erlanger, Kentucky



Lloyd Memorial High School



Grand Valley State D7-13 (216th overall) by Green Bay Acquired: FA-19 Charles Johnson was signed by Philadelphia to a reserve/future contract during the 2019 offseason. Originally selected by Green Bay in the 7th round (216th overall) of the 2013 NFL Draft, Johnson has played in 39 career games (17 starts), totaling 60 receptions for 834 yards and 2 TDs. A native of Kentucky, Johnson was a standout receiver at Grand Valley State, where he earned second-team All-America honors.

MOST RECEIVING YARDS

VIKINGS PLAYERS IN 2014

Greg Jennings	742	
Jarius Wright	588	
Charles Johnson	475	
Cordarrelle Patterson	384	
Matt Asiata	312	

In 2014, Johnson led the Vikings in receiving average (15.3) and ranked 3rd on the team in receiving yards (475).

MOST YARDS PER RECEPTION

VIKINGS PLAYERS IN 2014

15.3	Charles Johnson
14.0	Jarius Wright
12.6	Greg Jennings
11.6	Cordarrelle Patterson
11.2	Chase Ford

(min. 20 receptions)

SEASON HIGHLIGHTS

2016 - MINNESOTA VIKINGS (16/7)

 Saw action in 16 games for the Vikings with 7 starts and tallied 20 receptions for 232 yards with 1 kickoff return for 16 yards

2015 - MINNESOTA VIKINGS (11/4, 0/0)

 Saw action in 11 games, with four starts in his second year with the Vikings. Recorded 9 recpetions for 127 yards

2014 - MINNESOTA VIKINGS (12/6)

In his first year with the Vikings, Johnson saw action in 12 games with 6 starts, posting 31 catches for 475 yards and 2 TDs

BIRDSEED

Johnson prepped at Lloyd Memorial High School in Elsmere, Kentucky, where he caught 38 passes for 567 yards and 5 TDs as a senior and hauled in 26 catches for 600 yards and 6 TDs as a junior, earning all-state and allconference honors both years.

He is the son of Fred and Lisa Johnson.

WR CHARLES JOHNSON 84



	CAREER STATISTICS											
				RECEIVING OF								
Year	Team	GP/S	Rec	Yds	Avg	Lg	TD	No	Pct			
2013	Cleveland	0/0	0	0			0	0	0%			
2014	Minnesota	12/6	31	475	15.3	56	2	440	43%			
2015	Minnesota	11/4	9	127	14.1	35	0	218	21%			
2016	Minnesota	16/7	20	232	11.6	40	0	406	39%			
Totals		39/17	60	834	13.9	56	2					
			PLAY	OFFS								
2015	Minnesota	0/0	0	0			0	0	0%			
Totals	Totals 0/0 0 0 0											

AUULLUNAL	LSIAI	ISIII	+

Kickoff Returns: 1 for 16 in 2016

	CAREER	HIGHS
Receptions	6	11/16/14 at Chi.
Receiving Yards	103	12/7/14 vs. NYJ
Receiving Long	56	12/7/14 vs. NYJ
Receiving TDs	1	2x, last: 12/7/14 vs. NYJ

COLLEGE HIGHLIGHTS

- Earned 2nd-Team All-American honors in his 2nd and final season at Grand Valley State. Caught 128 passes for 2,229 yards and 31 TDs during time at Grand Valley State
- Spent 2007 season at Eastern Kentucky. Spent a season playing at Antelope Valley College (2008) before sitting out of football in 2009

TRANSACTIONS

2013 Signed by GB as UDFA

8/31/13 Waived by GB

9/2/13 Signed by GB to practice squad

10/12/13 Signed by CLE from GB practice squad10/16/13 Placed on Reserve/Non-Football Injury List

8/31/14 Waived by CLE

9/2/14 Signed by CLE to practice squad

9/20/14 Signed by MIN from CLE practice squad

3/11/17 Signed by CAR

9/2/17 Placed on Injured Reserve

4/9/18 Signed by NYJ **8/31/18** Released by NYJ

4/9/19 Signed by PHI to reserve/future contract

	201	6 GA	ME-B	/-GAN	ME ST	ATIST	ICS (MIN)		
					RE	SNAPS				
Date	Орр		GP/S	Rec	Yds	Avg	Lg	TD	No	Pct
Sep 11	at Ten	W	1/1	1	5	5.0	5	0	49	78%
Sep 18	GB	W	1/1	2	15	7.5	10	0	40	69%
Sep 25	at Car	W	1/0	0	0			0	39	71%
Oct 3	NYG	W	1/0	2	70	35.0	40	0	22	30%
Oct 9	Hou	W	1/0	1	2	2.0	2	0	12	16%
Oct 23	at Phi	L	1/0	0	0			0	18	24%
Oct 31	at Chi	L	1/1	0	0			0	19	31%
Nov 6	Det	L	1/0	1	9	9.0	9	0	22	31%
Nov 13	at Was	L	1/1	0	0			0	13	19%
Nov 20	Ari	W	1/0	0	0			0	13	22%
Nov 24	at Det	L	1/0	2	12	6.0	12	0	21	36%
Dec 1	Dal	L	1/1	3	36	12.0	25	0	26	35%
Dec 11	at Jax	W	1/0	1	6	6.0	6	0	15	23%
Dec 18	Ind	L	1/1	5	50	10.0	17	0	39	67%
Dec 24	at GB	L	1/0	1	16	16.0	16	0	29	37%
Jan 1	Chi	W	1/1	1	11	11.0	11	0	29	46%
Totals			16/7	20	232	11.6	40	0	406	39%



WR CHARLES JOHNSON 84



	201	5 GA	ME-B	Y-GAN	ME ST	ATIST	ICS (MIN)			
					RE	CEIVIN	G		SN	APS	
Date	Орр		GP/S	Rec	Yds	Avg	Lg	TD	No	Pct	
Sep 14	at SF	L	1/1	2	27	13.5	18	0	54	100%	
Sep 20	Det	W	1/1	3	20	3.3	4	0	60	92%	
Sep 27	SD	W	1/1	1	9	9.0	9	0	14	25%	
Oct 4	at Den	L	0/0	INACTIVE							
Oct 18	KC	W	0/0	INACTIVE							
Oct 25	at Det	W	1/0	1	21	21.0	21	0	9	12%	
Nov 1	at Chi	W	1/0	1	35	35.0	35	0	7	12%	
Nov 8	StL	W	1/0	1	25	25.0	25	0	28	39%	
Nov 15	at Oak	W	1/0	0	0			0	15	24%	
Nov 22	GB	L	1/0	0	0			0	9	14%	
Nov 29	at Atl	W	1/0	0	0			0	15	21%	
Dec 6	Sea	L	1/1	0	0			0	7	14%	
Dec 10	at Ari	L	1/0	0	0			0	0	0%	
Dec 20	Chi	W	0/0			11	NACTIV	E	•		
Dec 27	NYG	W	0/0			11	NACTIV	E			
Jan 3	at GB	W	0/0			11	NACTIV	E			
Totals			11/4	9	127	14.1	35	0	218	21%	
				PLAY	OFFS						
Jan 10	Sea	L	0/0			11	NACTIV	E			
Totals			0/0	0	0			0	0	0%	

	2014	4 GA	ME-BY	/-GAN	ME ST	ATIST	ICS (I	MIN)		
					RE	CEIVIN	G		SN	APS
Date	Орр		GP/S	Rec	Yds	Avg	Lg	TD	No	Pct
Sep 7	at Pit	L			BR	DWNS F	PRACTI	CE SQ	UAD	
Sep 14	N0	W		BROWNS PRACTICE SQUAD						
	SIGNED BY	/ VIKII	NGS FRO	OM BRO	OWNS P	RACTIO	E SQU	AD (9/	20/14)	
Sep 21	at NO	L	0/0		INACTIVE					
Sep 28	Atl	W	0/0		INACTIVE					
Oct 2	at GB	L	1/0	1	7	7.0	7	0	14	18%
Oct 12	Det	L	1/0	2	22	11.0	15	0	13	19%
Oct 19	at Buf	L	0/0	0	0			0	1	2%
Oct 26	at TB	W	1/0	2	18	9.0	12	0	20	29%
Nov 2	Was	W	1/0	1	13	13.0	13	0	19	26%
Nov 16	at Chi	L	1/0	6	87	14.5	24	0	25	53%
Nov 23	GB	L	1/1	3	52	17.3	22	1	66	97%
Nov 30	Car	W	1/1	2	41	20.5	24	0	47	98%
Dec 7	NYJ	W	1/1	4	103	25.8	56t	1	58	100%
Dec 14	at Det	L	1/1	5	72	14.4	40	0	64	93%
Dec 21	at Mia	L	1/1	3	38	12.7	25	0	56	90%
Dec 28	Chi	W	1/1	2	22	11.0	18	0	57	92%
Totals			12/6	31	475	15.3	56	2	440	43%

T LANE JOHNSON 65





Groveton. Texas

> Groveton **High School**



Oklahoma

D1-13 (4th overall) by Philadelphia

THREE STEP DROP

Hobbies: Hunting and fishing

Favorite movie: Forrest Gump

Favorite TV show: Impractical Jokers

First job: Grave digger in high school

Biggest pet peeve: Drivers that take a long time to make a turn

Favorite teams/athletes growing up: Houston Rockets.

Green Bay Packers & Brett Favre

If he could play another sport, what position/team: Small

forward, Houston Rockets

Three favorite throwback jerseys: Hakeem Olajuwon, Houston Rockets: Michael Vick, Atlanta Falcons; Bo Jackson, Los **Angeles Raiders**



CAREER HIGHLIGHTS

- Has been voted to two career Pro Bowls (2018, 2019) and was named first-team All-Pro following the 2017 season, when he played a vital role on the Eagles' Super Bowl LIIwinning offensive line
- In 2017, helped the Eagles rank 3rd in the NFL in offensive points (414, tied) and rushing offense (132.2) and 7th in total offense (365.8)
- Started all 16 games in 2015, opening 14 contests at RT and his first 2 career starts at LT at Dal. (11/8/15) and vs. Mia. (11/15/15)
- Opened 12 contests at RT in 2014, helping pave the way for the NFL's 3rd-leading rusher, LeSean McCoy (1,319 yards). Allowed just 1 sack
- In 2013, helped the Eagles set then-team records in points (442) and total yards (6,676). Was part of an offensive line that blocked for the NFL's leading rusher, LeSean McCoy (team-record 1,607 yards)
- Made his debut at Was. (9/9/13), becoming the first Eagles rookie to start at tackle on opening day since John Welbourn in 1999

COLLEGE HIGHLIGHTS

As a senior in 2012, started 11 games at LT and garnered third-team All-America accolades from CBSSports. com and second-team All-Big 12 honors from the league's coaches



T LANE JOHNSON 65



LIFE IN THE FAST LANE

Johnson did not start playing football until the 7th grade when he was a guarterback for his middle school team in Coldspring, TX. He earned all-state honors as a QB in high school, but did not receive a scholarship offer.

He began his college career at Kilgore (TX) College, where, at 202 pounds, he quarterbacked the Rangers in 2008. After transfering to Oklahoma as a tight end in 2009, he redshirted for one year before playing tight end and defensive end in 2010.

He finally settled in as a right tackle in 2011 before moving to the left side in 2012.

MOTHER'S INFLUENCE

Johnson credits his mother, Ray Ann, for being where he is today. Ray Ann has a degree in criminal justice and works as a social worker with death-row inmates at a prison in Riverside, TX. Lane was proud to purchase his mother a new home in 2014.

"She was a single mother and she raised me by herself. She didn't have a lot, but she made sure I was happy."

FAMILY TIES

Johnson leans on the advice of his father-in-law, John Goodman, who played defensive line for the Pittsburgh Steelers from 1981-85.

"He's been a mentor to me. He's been in my shoes been there, done that. He's taught me how to best work through adversity and the tough times."

SMALL TOWN ROOTS

Johnson's graduating class from Groveton High School consisted of just 35 students. In fact, Groveton's listed population in 2010 was just 1,057.

Johnson played quarterback and safety at Groveton, where he was an all-region and honorable mention all-state selection. Johnson also lettered in track and field, as he placed 4th in the shot put at the state's track championships. He was also a member of Groveton's baseball and basketball teams.

BIRDSEED

Johnson and his wife, Chelsea, reside in Edmond, OK. They have two sons, Jace and Channing; a daughter, Journey Lane; and a dog, Mox. Johnson majored in human relations at Oklahoma.



@Lanejohnson65



@lanejohnson65

		CAREE	R STATIS	TICS		
			STA	RTS	OFF S	NAPS
Year	Team	GP/S	LT	RT	No	Pct
2013	Philadelphia	16/16	0	16	1102	100%
2014	Philadelphia	12/12	0	12	889	76%
2015	Philadelphia	16/16	2	14	1156	100%
2016	Philadelphia	6/6	0	6	407	36%
2017	Philadelphia	15/15	0	15	964	85%
2018	Philadelphia	15/15	0	15	962	88%
Totals		80/80	2	78		
		P	LAYOFFS			
2013	Philadelphia	1/1	0	1	58	100%
2017	Philadelphia	3/3	0	3	207	100%
2018	Philadelphia	2/2	0	2	119	100%
Totals		6/6	0	6		



COLLEGE HIGHLIGHTS (Continued)

- Anchored a Sooner offense that ranked 12th in the nation with 497.9 total yards per game and posted a team-best 123 knockdowns. Led the Big 12 with 19 TD-resulting blocks
- Started 12 games at RT as a junior in 2011 as the Sooners ranked 10th in the nation in scoring (39.5 ppg), 5th in offense (512.3 ypg) and 5th in passing (349.4 ypg), while allowing the 7th-fewest sacks in the nation (11)
- Began his sophomore season in 2010 as a TE before converting to the defensive line
- Was a two-time Academic All-Big 12 first-team honoree
- Redshirted in 2009 after transferring from Kilgore (TX)
- Appeared in 9 games as a reserve QB at Kilgore, completing 32 of 61 passes for 510 yards, 3 TDs and 7 INTs, while adding 24 yards and 1 TD on 17 carries

TRANSACTIONS

2013	Drafted by PHI in 1st round (4th overall)
	Signed 4-year contract
7/23/14	Suspended by NFL for 4 games
9/29/14	Activated from reserve/suspended list
1/29/16	Signed 6-year contract through 2021
10/11/16	Suspended by NFL for 10 games
12/20/16	Activated from reserve/suspended list

P CAMERON JOHNSTON 1



5-11 | 194 # 2nd Year

DOB: Feb. 24, 1992 (Age 27)

Geelong, Australia

St. Joseph's College





Ohio State UDFA ('17) by Philadelphia Acquired: FA-18 In his first season in 2018, Cameron Johnston established single-season franchise records in gross punting average (48.1) and net punting average (42.7), ranking 3rd and 4th in the NFL, respectively, in those categories. Additionally, Johnston ranked T-5th in 60+ yard punts (5) and T-8th in 50+yard punts (28). The Aussie punter produced a record-breaking career at Ohio State, where he collected All-America and All-Big Ten accolades.

GROSS PUNTING AVERAGE

NFL PLAYERS IN 2018

Andy Lee (Ari.)	48.6
Michael Dickson (Sea.)	48.2
Cameron Johnston (Phi.)	48.1
Sam Koch (Bal.)	47.4
Brett Kern (Ten.)	47.1

EAGLES SINGLE-SEASON HISTORY

Cameron Johnston (2018)	48.1
Joe Muha (1948)	47.3
Donnie Jones (2015)	47.0
(10	

(min. 40 attempts)

BIRDSEED

In 2010, Johnston was drafted by the Melbourne Demons of the Australian Football League with the 52nd selection in the NAB Rookie Draft. Although he never played in a game for Melbourne, he made 6 appearances for the Casey Scorpions, a reserve squad for Melbourne which competes in the Victorian Football League.

Johnston trained at Prokick Australia in Melbourne, where he worked with founder Nathan Chapman to hone his craft in order to make the transition to American football.



@Cam_Johnston



@camjjohnston

THREE-STEP DROP

Favorite TV show: Prison Break

Favorite music: Country

Favorite sports moment: Winning the national championship at Ohio State

If he could play another sport: PGA Tour golfer

NET PUNTING AVERAGE

NFL PLAYERS IN 2018

Thomas Morstead (NO)	43.2	
Johnny Hekker (LAR)	43.0	
Rigoberto Sanchez (Ind.)	42.7	
Cameron Johnston (Phi.)	42.7	
Andy Lee (Ari.)	42.6	

EAGLES SINGLE-SEASON HISTORY

Cameron Johnston (2018)	42.7
Donnie Jones (2015)	41.6
Donnie Jones (2016)	40.7

(min. 40 attempts)

As a first-year player in 2018, Johnston ranked T-5th in the NFL in 60+ yard punts (5) and T-8th in 50+ yard punts (28).

P CAMERON JOHNSTON 1



						CAREEI	R STATIS	TICS						
Year	Team	GP	No	Yds	Avg	Opp Ret	Yds	ТВ	Net Yds	Net Avg	In20	Lg	Blk	ST
2018	Philadelphia	16	61	2,937	48.1	31	194	7	2,603	42.7	24	68	0	1
Totals		16	61	2,937	48.1	31	194	7	2,603	42.7	24	68	0	1
						PI	LAYOFFS							
2018	Philadelphia	2	10	467	46.7	3	8	0	459	45.9	4	54	0	0
Totals		2	10	467	46.7	3	8	0	459	45.9	4	54	0	0



	CAREER	HIGHS
Punts	6	3x, last: 12/9/18 at Dal.
Punt Yards	313	9/6/18 vs. Atl.
Punt Long	68	9/30/18 at Ten.
Inside 20	3	3x, last: 1/13/19 at NO (Div.)
Gross Average	56.0	9/16/18 at TB
Net Average	52.3	12/16/18 at LAR

	20	D18	GAMI	E-BY-G	AME	STATI	STICS	(PHI))	
Date	Opp)	No	Yds	Avg	Net	ТВ	In20	Lg	Blk
Sep 6	Atl	W	6	313	52.2	47.0	1	1	65	0
Sep 16	at TB	L	5	280	56.0	46.2	1	3	65	0
Sep 23	Ind	W	3	128	42.7	42.0	0	0	52	0
Sep 30	at Ten	L	6	308	51.3	40.0	3	2	68	0
Oct 7	Min	L	4	187	46.8	41.3	0	2	57	0
Oct 11	at NYG	W	5	240	48.0	48.0	0	2	53	0
Oct 21	Car	L	3	135	45.0	41.0	0	1	53	0
Oct 28	at Jax	W	3	155	51.7	41.3	0	0	60	0
Nov 11	Dal	L	2	88	44.0	44.0	0	2	49	0
Nov 18	at NO	L	4	159	39.8	36.5	0	2	46	0
Nov 25	NYG	W	4	201	50.3	39.0	1	2	59	0
Dec 3	Was	W	2	93	46.5	46.0	0	1	50	0
Dec 9	at Dal	L	6	276	46.0	43.7	0	3	53	0
Dec 16	at LAR	W	3	155	51.7	52.3	0	2	56	0
Dec 23	Hou	W	2	96	48.0	34.0	1	0	48	0
Dec 30	at Was	W	3	123	41.0	34.3	0	1	45	0
Totals			61	2,937	48.1	42.7	7	24	68	0
				PI	LAYOF	FS				
Jan 6	at Chi	W	5	226	45.2	45.2	0	1	53	0
Jan 13	at NO	L	5	241	48.2	46.6	0	3	54	0
Totals			10	467	46.7	45.9	0	4	54	0

CAREER HIGHLIGHTS

■ In 2018, established Eagles single-season records in gross punting average (48.1) and net punting average (42.7)

2018 - PHILADELPHIA EAGLES (16/0, 2/0)

- Set single-season team records in gross punting average (48.1) and net punting average (42.7). Placed 3rd and 4th, respectively, in the NFL in those categories
- Ranked T-5th in the NFL in 60+ yard punts (5), trailing only Michael Dickson (11), Lac Edwards (8), Matt Haack (8) and Andy Lee (8). Also finished T-8th in 50+ yard punts (28)

COLLEGE HIGHLIGHTS

- Finished 2nd all-time in Ohio State history with a 44.9 punting average, trailing only **Andy Groom** (45.0). Also landed 109 punts inside the 20-yard line, shattering the previous Ohio State career record of 78
- In 2016, was named Big Ten Eddleman-Fields Punter of the Year, earned first-team All-Big Ten honors and was a second-team All-America selection
- Named second-team All-Big Ten and was a semifinalist for the Ray Guy Award after ranking 2nd in the Big Ten in punting average (43.9) in 2015
- Earned honorable mention All-Big Ten recognition and was a semifinalist for the Ray Guy Award after leading the Big Ten in punting average (45.1) in 2014

TRANSACTIONS

2017 Signed by PHI as undrafted free agent 9/2/17 Waived by PHI

1/3/18 Signed by PHI to reserve/future contract

	TOP-10 LONGEST PUNTS	
Date	Opponent	Yds
9/30/18	at Tennessee Titans (L, 23-26) (OT)	68
9/16/18	at Tampa Bay Buccaneers (L, 21-27)	65
9/6/18	vs. Atlanta Falcons (W, 18-12)	65
9/16/18	at Tampa Bay Buccaneers (L, 21-27)	63
10/28/18	at Jacksonville Jaguars (W, 24-18)	60
11/25/18	vs. New York Giants (W, 25-22)	59
9/30/18	at Tennessee Titans (L, 23-26) (OT)	58
9/6/18	vs. Atlanta Falcons (W, 18-12)	58
10/7/18	vs. Minnesota Vikings (L, 21-23)	57
	3x, last: 12/16/18 at L.A. Rams (W, 30-23)	56

CB SIDNEY JONES 22



6-0 | 181 @ 2nd Year

DOB: May 21, 1996 (Age 23)

Diamond Bar, California

West Covina High School





Washington D2-17 (43th overall) by Philadelphia

THREE-STEP DROP

Nickname: Sid the Kid Bucket list: Skydiving

Surprisingly good at: Cooking

If he could play another sport, what position/team: Center, L.A. Lakers

Players he models his game after: Marcus Peters, Richard Sherman, Desmond Trufant

Favorite athletes growing up: Randy Moss, Kobe Bryant

Favorite movie: Transformers

Favorite music: Hip Hop, R&B

Favorite meal: Pasta

Three favorite throwback jerseys:
Kobe Bryant, Los Angeles Lakers;
Kevin Durant, Seattle Supersonics;
Allen Iverson, Philadelphia 76ers



Sidney Jones was originally selected by the Eagles in the 2nd round (43rd overall) of the 2017 NFL Draft. Jones attended the University of Washington, where he was a two-time first-team All-Pac-12 selection (2015-16) and second-team All-America honoree in 2016. In 40 career games with the Huskies, Jones posted 145 tackles, 30 PDs, 9 INTs, 6 FFs and 3 FRs.

CAREER INTERCEPTIONS

WASHINGTON PLAYERS (SINCE 1996)

and the second second		
Marcus Peters (2012-14)	11	
Sean Parker (2010-13)	11	
Seali Pai Kei (2010-13)	- 11	
Derrick Johnson (2000-04)	11	
		_
Sidney Jones (2014-16)	9	
	9	
Sidney Jones (2014-16) Evan Benjamin (2002-05)	9	
	9 8 8	

SEASON HIGHLIGHTS

2018 - PHILADELPHIA EAGLES (9/4, 0/0)

- Made his first career start as a nickel cornerback in the 34-13 win at NYG (10/11/18)
- Recorded a career-high 8 tackles (7 solo) vs. Min. (10/7/18)

2017 - PHILADELPHIA EAGLES (13/13, 0/0)

Activated from the Non-Football Injury List (Achilles) to the 53-man roster in Week 17 and recorded 3 tackles (2 solo) in his NFL debut vs. Dal. (12/31/17). Saw action in 29 defensive snaps at cornerback and 7 special teams snaps on the punt return unit

COLLEGE HIGHLIGHTS

- In 2016, was named second-team All-America (Sports Illustrated, Football Writers) while garnering first-team All-Pac-12 accolades
- Started all 14 games in 2016 and finished with 9 PDs, 3 INTs and 2 FFs. Named the Pac-12 Player of the Week after intercepting two passes and adding two other PDs in a win at California (11/5/16). Totaled 3 tackles and 1 FF in the Pac-12 Championship Game victory vs. Colorado (12/2/16)

CB SIDNEY JONES 22



	CAREER STATISTICS																	
					TACKLES	;				PASS D	EFENSE			F	UMBLE	S	DEF S	NAPS
Year Team GP/S			Total	Solo	Asst	TFL	Sacks	Int	Yds	Lg	TD	PD	QPH	FF	FR	Yds	No	Pct
2017	Philadelphia	1/0	3	2	1	0	0.0	0	0		0	0	0	0	0	0	29	3%
2018	Philadelphia	9/4	36	27	9	1	0.0	0	0		0	3	0	0	0	0	322	31%
Totals		10/4	39	29	10	1	0.0	0	0		0	3	0	0	0	0		
								PLAYO	FFS									
2017	Philadelphia	0/0	0	0	0	0	0.0	0	0		0	0	0	0	0	0	0	0%
2018	Philadelphia	0/0	0	0	0	0	0.0	0	0		0	0	0	0	0	0	0	0%
Totals	·	0/0	0	0	0	0	0.0	0	0		0	0	0	0	0	0		

	CAREER	HIGHS
Tackles	8	10/7/18 at NYG
Sacks		
INTs		
PDs	1	3x, last: 12/9/18 at Dal.
FFs		
FRs		

COLLEGE HIGHLIGHTS (Continued)

■ Started all 13 games in 2015 and finished the year as the Pac-12 leader in PDs (14). Forced a fumble, picked it up and ran 70 yards for a TD vs. California (9/26/15). Returned a 35-yard INT for a TD against Utah (11/7/15). Notched a 69-yard INT-TD and 3 other PDs vs. Washington State (11/27/15)

TRANSACTIONS

2017 Drafted by PHI in 2nd round (43rd overall)

Signed 4-year contract

9/1/17 Placed on Reserve/Non-Football Injury List

12/30/17 Activated to 53-man roster



BIRDSEED

Jones prepped at West Covina (CA) High School, where he was named Hacienda League Defensive Player of the Year and earned first-team All-CIF Southern Section Southeast Division honors at defensive back as a senior in 2013. Jones, who played cornerback, free safety, running back and wide receiver while also returning kicks and punts for the Bulldogs, helped lead West Covina into the CIF Southern Section Southeast Division playoffs that year as well.

As a junior in 2012, Jones received first-team All-CIF SS Southeast Division and first-team All-Hacienda League honors at defensive back and helped lead the Bulldogs to the CIF-SS Southeast Division semifinals. As a sophomore in 2011, West Covina finished the season 13-1 and won the CIF-SS Southeast Division, beating La Serna, 84-21, in the championship game. That squad scored 240 points in four postseason contests.



@SidneyJonesIV



@sidneyjonesiv

CB SIDNEY JONES 22



	2	018	GAMI	E-BY	-GAN	IE ST	ATIS	STIC	S (F	HI)		
Date	Opp)	GP/S	Tot	Solo	Sk	Int	PD	FF	FR	Snaps	Pct
Sep 6	Atl	W	1/0	4	2	0.0	0	0	0	0	45	64%
Sep 16	at TB	L	1/0	2	0	0.0	0	0	0	0	31	53%
Sep 23	Ind	W	1/0	5	4	0.0	0	1	0	0	46	78%
Sep 30	at Ten	L	1/0	3	3	0.0	0	1	0	0	48	68%
Oct 7	Min	L	1/0	8	7	0.0	0	0	0	0	40	65%
Oct 11	at NYG	W	1/1	1	0	0.0	0	0	0	0	8	12%
Oct 21	Car	L	0/0			INA	CTIV	E (HA	MSTF	RING)		
Oct 28	at Jax	W	0/0			INA	CTIV	E (HA	MSTF	RING)		
Nov 11	Dal	L	0/0			INA	CTIV	E (HA	MSTF	RING)		
Nov 18	at NO	L	1/1	3	2	0.0	0	0	0	0	22	31%
Nov 25	NYG	W	0/0			INA	CTIV	E (HA	MSTF	RING)		
Dec 3	Was	W	1/1	4	3	0.0	0	0	0	0	45	100%
Dec 9	at Dal	L	1/1	6	6	0.0	0	1	0	0	37	37%
Dec 16	at LAR	W	0/0			INA	CTIV	E (HA	MSTF	RING)		
Dec 23	Hou	W	0/0			INA	CTIV	E (HA	MSTF	RING)		
Dec 30	at Was	W	0/0			INA	CTIV	E (HA	MSTF	RING)		
Totals			9/4	36	27	0.0	0	3	0	0	322	31%
					PLAY	OFFS						
Jan 6	at Chi	W	0/0			INA	CTIV	E (HA	MSTF	RING)		
Jan 13	at NO	L	0/0			INA	CTIV	E (HA	MSTF	RING)		
Totals			0/0	0	0	0.0	0	0	0	0	0	0%

	2	017	GAMI	E-BY	-GAN	IE ST	ATI	STIC	S (F	HI)		
Date	Opp	,	GP/S	Tot	Solo	Sk	Int	PD	FF	FR	Snaps	Pct
Sep 10	at Was	W	0/0		NON-	FOOTE	BALL	INJUI	RY LIS	ST (A	CHILLES	5)
Sep 17	at KC	L	0/0		NON-	FOOTE	BALL	INJUI	RY LIS	ST (A	CHILLES	5)
Sep 24	NYG	W	0/0		NON-	FOOTE	BALL	INJUI	RY LIS	ST (A	CHILLES	5)
Oct 1	at LAC	W	0/0		NON-	FOOTE	BALL	INJUI	RY LIS	ST (A	CHILLES	5)
Oct 8	Ari	W	0/0		NON-	FOOTE	BALL	INJUI	RY LIS	ST (A	CHILLES	5)
Oct 12	at Car	W	0/0		NON-	FOOTE	BALL	INJUI	RY LIS	ST (A	CHILLES	5)
Oct 23	Was	W	0/0		NON-	FOOTE	BALL	INJUI	RY LIS	ST (A	CHILLES	5)
Oct 29	SF	W	0/0 NON-FOOTBALL INJURY LIST (ACHILLES)									
Nov 5	Den	W	0/0		NON-	FOOTE	BALL	INJUI	RY LIS	ST (A	CHILLES	5)
Nov 19	at Dal	W	0/0		NON-	FOOTE	BALL	INJUI	RY LIS	ST (A	CHILLES	5)
Nov 26	Chi	W	0/0		NON-	FOOTE	BALL	INJUI	RY LIS	ST (A	CHILLES	5)
Dec 3	at Sea	L	0/0		NON-	FOOTE	BALL	INJUI	RY LIS	ST (A	CHILLES	5)
Dec 10	at LAR	W	0/0		NON-	FOOTE	BALL	INJUI	RY LIS	ST (A	CHILLES	5)
Dec 17	at NYG	W	0/0		NON-	FOOTE	BALL	INJUI	RY LIS	ST (A	CHILLES	5)
Dec 25	0ak	W	0/0		NON-	FOOTE	BALL	INJUI	RY LIS	ST (A	CHILLES	5)
Dec 31	Dal	L	1/0	3	2	0.0	0	0	0	0	29	43%
Totals			1/0	3	2	0.0	0	0	0	0	29	3%
				ا	PLAY	OFFS	3					
Jan 13	Atl	W	0/0			INA	ACTIV	E (HA	MSTF	RING)		
Jan 21	Min	W	0/0				П	NACT	IVE			
Feb 4	at NE	W	0/0				П	NACT	IVE			
Totals			0/0	0	0	0.0	0	0	0	0	0	0%

C JASON KELCE 62





Cleveland, Ohio

AP

Cleveland Heights High School



Cincinnati D6a-11 (191st overall) by Philadelphia

THREE-STEP DROP

If he could play another sport: Center for the Philadelphia Flyers

First job: Worked a youth hockey camp when he was 14 years old

First football team: Played LB and FB for the Roxboro Rockets in 7th grade

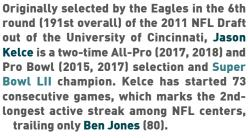
Three items needed on deserted island: Duct tape, lighter, fishing pole

Three favorite throwback jerseys: Chuck Bednarik, Philadelphia Eagles Jim Brown, Cleveland Browns Wayne Gretzky, Edmonton Oilers

Pregame ritual: Listens to Christmas music and combs his beard

Favorite movies: The Big Lebowski and The Last Gladiators

Favorite teams/athletes as a kid: All Cleveland teams. Michael Jordan, Wayne Gretzky and Jerome Bettis



CAREER HIGHLIGHTS

- In 2018, named first-team All-Pro by the Associated Press for a second straight season after allowing only 1.0 sack in 16 games started. He was integral in helping block for a unit that ranked 3rd in the NFL in offensive points per game (27.0) from Weeks 12-18, when the Eagles finished the season 5-1 en route to their second consecutive playoff berth
- Named first-team All-Pro by the Associated Press after playing an integral role on the Eagles' Super Bowl LII-winning offensive line. In 2017, helped the team rank 3rd in the NFL in offensive points (414, tied) and rushing offense (132.2) as well as 7th in total offense (365.8)
- In 2016, earned his second Pro Bowl nod in three seasons after seeing action in all 1,133 of the Eagles' offensive snaps
- Voted to the Pro Bowl for the first time in 2014, becoming the first Eagles center to gain such recognition since Jim Ringo was named to his 10th Pro Bowl following the 1967 campaign
- Was the recipient of the team's Ed Block Courage Award in 2013. The award honors those NFL players who exemplify commitment to the principles of sportsmanship and courage and is given by a vote of the team for efforts as well as individual performance
- In 2013, helped the Eagles set a team record with 6,676 total yards and a then-team record 442 points



C JASON KELCE 62





HUNGRY DOGS RUN FASTER

Dressed in Mummers regalia at the podium atop the steps of the Philadelphia Museum of Art, Kelce closed the Eagles' Parade of Champions with an emotional, powerful and memorable speech that solidified his unique place in Philadelphia folklore. Inspired by the "underdog" theme associated with the Eagles' playoff run, Kelce delivered an ode to his teammates and the resilient spirit of the city of Philadelphia.

"It was a very real moment for myself and I think that the fans and really everybody watching it picked up on that as well, that it was really coming from the heart. It wasn't some sort of show, even though it might have looked like it with the Mummer outfit and all the spectacle around it. It was something that came from a burning place down inside that had been engrained through a lot of hard work, a lot of failures, a lot of success throughout my entire career, and the same thing with the city and this entire organization."

FOOTBALL IS FAMILY

Kelce comes from a football lineage, as his younger brother, Travis, was a teammate at Cincinnati (2008-10) as a tight end and was drafted by Kansas City in 2013. His uncle, Don Blalock, played defensive tackle for Purdue (1976-77) and his grandfather, Don Blalock, played football at Ohio University.

BIRDSEED

Kelce is the son of Donna and Ed Kelce. Donna works in banking, while Ed is a sales rep in the steel business. He cites his dad as the biggest influence on his career.

Kelce and his wife, Kylie, have two dogs, Winnie and Baloo. Kelce graduated from Cincinnati with a bachelor's degree in marketing.

		CAREER	STATISTICS	S				
			STARTS	OFF S	NAPS			
Year	Team	GP/S	С	No	Pct			
2011	Philadelphia	16/16	16	N/A	N/A			
2012	Philadelphia	2/2	2	136	12%			
2013	Philadelphia	16/16	16	1095	99%			
2014	Philadelphia	12/12	12	828	70%			
2015	Philadelphia	16/16	16	1156	100%			
2016	Philadelphia	16/16	16	1133	100%			
2017	Philadelphia	16/16	16	1079	95%			
2018	Philadelphia	16/16	16	1037	95%			
Totals		110/110	110					
		PLA	YOFFS					
2013	Philadelphia	1/1	1	58	100%			
2017	Philadelphia	3/3	3	207	100%			
2018	Philadelphia	2/2	2	119	100%			
Totals		6/6 6						

SEASON HIGHLIGHTS (Continued)

- Was named to Dallas Morning News columnist Rick Gosselin's NFL All-Rookie team after starting all 16 games for an offense that set a team record in first downs (356) and a then-team record in total net yards (6,386)
- Became the first Eagles rookie offensive lineman to start all 16 games since **Doug Brzezineski** did so in 1999 and the first rookie in team history to start every game at center

COLLEGE HIGHLIGHTS

- Started his final 38 games at Cincinnati during a 47-game career – 26 at left guard and 12 at center
- Started 12 games at center in 2010, and was an All-American honorable mention and All-Big East Conference first-team selection by The NFL Draft Report
- As a junior in 2009, earned All-Big East Conference secondteam honors while starting all 13 games at left guard
- In 2008, earned Sophomore All-American third-team and All-Big East Conference second-team honors from The NFL Draft Report in his first season as a starter
- In 2007, the former walk-on linebacker added more than 40 pounds to his frame during the offseason, shifting to the offensive line, where he competed in nine games as a reserve at center and both offensive guard positions
- Joined the team as a walk-on in 2006, earning Scout Team
 Defensive Player of the Year honors as a 240-pound LB

TRANSACTIONS

2011 Drafted by PHI in 6th round (191st overall)

Signed 4-year contract

9/8/12 Placed on Injured Reserve (knee)

2/27/14 Signed by PHI to a 7-year contract through 20203/2/19 Agreed to terms with PHI on a 1-year contract

extension through 2021



6-1|215 # 4th Year

DOB: May 11, 1993 (Age 26)

Bakersfield, California

 \Diamond

Centennial High School



USC

D3-16 (93rd overall) by Cleveland Acquired: FA-19

THREE-STEP DROP

Surprisingly good at: Playing guitar

Hobbies: Enjoys summer country festivals and concerts in his spare time

Favorite musicians: Luke Bryan and Toby Keith

BIRDSEED

Kessler attended Centennial (CA) High School, where he earned All-America honors as a senior and threw for 2,831 yards, 36 TDs and 2 INTs in his final season. He was named *Bakersfield Californian* Area Player of the Year as a junior, passing for 2,195 yards, 14 TDs and 6 INTs. Kessler also played basketball, averaging 29.5 points and 11.0 rebounds per game.

Cody Kessler was signed by Philadelphia during the 2019 offseason after spending one year with Jacksonville in 2018. Originally a 3rd-round pick (93rd overall) by Cleveland in 2016, Kessler has completed 224-of-349 (64.2%) attempts for 2,215 yards, 8 TDs, 5 INTs and an 83.7 passer rating in 17 career games (12 starts). The Bakersfield, CA, native played collegiately at USC, where he enjoyed a record-breaking career.

MOST PASSING YARDS

USC ALL-TIME HISTORY

Matt Barkley (2009-12)	12,327
Carson Palmer (1998-2002)	11,818
Matt Leinart (2003-05)	10,693
Cody Kessler (2012-15)	10,339
Rob Johnson (1991-94)	8,472

MOST PASSING TDS

USC ALL-TIME HISTORY

Matt Barkley (2009-12)	116	
Matt Leinart (2003-05)	99	
Cody Kessler (2012-15)	88	
Carson Palmer (1998-2002)	72	
Rob Johnson (1991-94)	58	

SEASON HIGHLIGHTS

2018 - JACKSONVILLE JAGUARS (5/4)

- Started 4 consecutive games during Weeks 13-16, completing 64-of-101 (63.4%) attempts for 553 yards, 1 TD, 1 INT and a 76.9 passer rating
- Registered his first career win as a starting QB after posting 150 yards on 18-of-24 (75.0%) passing in the 6-0 victory vs. Ind. (12/2/18)

2017 - CLEVELAND BROWNS (3/0)

■ Totaled 126 yards, 0 TDs and 1 INT

2016 - CLEVELAND BROWNS (9/8)

- Set Browns rookie records in passer rating (92.3), completion percentage (65.5%) and fewest INTs thrown (2)
- Completed 21-of-33 (63.6%) attempts for 244 yards and an 85.9 rating in his NFL debut at Mia. (9/25/16)





	CAREER STATISTICS																		
PASSING													R	USHIN	G		OFF S	OFF SNAPS	
Year	Team	GP/S	Att	Cmp	Pct	Yds	Y/A	TD	Int	Lg	Sk/Yds	Rate	Att	Yds	Avg	Lg	TD	No	Pct
2016	Cleveland	9/8	195	128	65.6	1,380	7.1	6	2	44	21/140	92.3	11	18	1.6	8	0	349	34%
2017	Cleveland	3/0	23	11	47.8	126	5.5	0	1	31	6/48	46.6	1	-1	-1.0	-1	0	48	4%
2018	Jacksonville	5/4	131	85	64.9	709	5.4	2	2	35	22/149	77.4	19	123	6.5	21	0	263	25%
Totals	Totals 17/12		349	224	64.2	2,215	6.3	8	5	44	49/337	83.7	31	140	4.5	21	0		

ADDITIONAL STATISTICS

Fumbles/Lost: 9/6 - 2018 (5/4), 2016 (4/2)

	CAREER	HIGHS
Pass Attempts	43	12/6/18 at Ten.
Completions	28	10/2/16 at Was.
Passing Yards	336	10/16/16 at Ten.
Yards/Attempt	8.2	10/16/16 at Ten.
Passing Long	44	11/6/16 vs. Dal.
Passing TDs	2	10/16/16 at Ten.
Completion %	75.0	12/2/18 vs. Ind.
Passer Rating	105.3	10/16/16 at Ten.
Rush Attempts	6	12/16/18 vs. Was.
Rushing Yards	68	12/16/18 vs. Was.
Rushing Long	21	12/16/18 vs. Was.
Rushing TDs		

COLLEGE HIGHLIGHTS

- Played in 51 games (41 starts) during his collegiate career at USC. Completed 851-of-1,261 (67.5%) attempts for 10,339 yards, 88 TDs and 19 INTs
- Ranks 3rd in Trojans history in career TDs and completions and 4th in passing yards. Set USC records in completion percentage and INT rate (1.51%)
- Earned All-Pac-12 honorable mention after throwing for 3,536 yards, 29 TDs and 7 INTs on 298-of-446 (66.8%) passing in 14 starts as a senior in 2015
- Recorded the most efficient passing season in USC history en route to All-Pac-12 honorable mention accolades as a junior in 2014, completing a school-record 69.7% of his passes and throwing for 39 TDs and 5 INTs. Completed a school-record 315 passes for 3,826 yards and finished with the highest passing efficiency (167.1) in program history
- Named All-Pac-12 honorable mention after completing 236of-361 (65.4%) attempts for 2,968 yards, 20 TDs and 7 INTs in 14 starts as a sophomore in 2013

TRANSACTIONS


2016 Drafted by CLE in 3rd round (93rd overall)

Signed 4-year contract

3/28/18 Acquired by JAX from CLE in exchange for 2019

conditional 7th-round draft choice

5/9/19 Waived by JAX **5/13/19** Signed by PHI



100+ RATING GAMES (2)											
Date	Date Opponent										
10/16/16	at Tennessee Titans (L, 26-28)	105.3									
11/6/16	vs. Dallas Cowboys (L, 10-35)	104.4									

	300+ YARD GAMES (1)										
Date	Opponent	Yards									
10/16/16	at Tennessee Titans (L, 26-28)	336									



					2	2018 G	AME-B	Y-GAI	ME ST	ATIS	TICS	(JACKSO	NVILL)						
								PAS:	SING						R	USHIN	G		SN	APS
Date	Орр		GP/S	Att	Cmp	Pct	Yds	Y/A	TD	Int	Lg	Sk/Yds	Rat	Att	Yds	Avg	Lg	TD	No	Pct
Sep 9	at NYG	W	0/0								D	ID NOT PLA	ΔY							
Sep 16	NE	W	0/0		DID NOT PLAY															
Sep 23	Ten	L	0/0		-	DID NOT PLAY														
Sep 30	NYJ	W	0/0			DID NOT PLAY														
Oct 7	at KC	L	0/0			DID NOT PLAY														
Oct 14	at Dal	L	0/0		DID NOT PLAY															
Oct 21	Hou	L	1/0	30	21 70.0 156 5.2 1 1 15 4/28 79.3 2 8 4.0 6 0 38 569											56%				
Oct 28	Phi	L	0/0								D	ID NOT PLA	λY							
Nov 11	at Ind	L	0/0								D	ID NOT PLA	ΔY							
Nov 18	Pit	L	0/0								D	ID NOT PLA	λY							
Nov 25	at Buf	L	0/0								D	ID NOT PLA	λY							
Dec 2	Ind	W	1/1	24	18	75.0	150	6.3	0	0	23	3/18	90.6	5	28	5.6	11	0	58	100%
Dec 6	at Ten	L	1/1	43	25	58.1	240	5.6	1	0	35	4/45	81.5	5	17	3.4	10	0	71	100%
Dec 16	Was	L	1/1	17	9	52.9	57	3.4	0	1	13	6/37	35.7	6	68	11.3	21	0	52	100%
Dec 23	at Mia	W	1/1	17	17 12 70.6 106 6.2 0 0 22 5/21 86.9 1 2 2.0 2 0 44 66%															
Dec 30	at Hou	L	0/0		DID NOT PLAY															
Totals	•		5/4	131	85	64.9	709	5.4	2	2	35	22/149	77.4	19	123	6.5	21	0	263	25%

						2017	GAME-	BY-G	AME S	STATI	STIC	S (CLEVE	LAND)							
								PAS	SING						R	RUSHIN	G		SN	APS
Date	Орр		GP/S	Att	Cmp	Pct	Yds	Y/A	TD	Int	Lg	Sk/Yds	Rat	Att	Yds	Avg	Lg	TD	No	Pct
Sep 10	Pit	L	0/0									INACTIVE								
Sep 17	at Bal	L	0/0									INACTIVE								
Sep 24	at Ind	L	0/0									INACTIVE								
Oct 1	Cin	L	0/0									INACTIVE								
Oct 8	NYJ	L	0/0									INACTIVE								
Oct 15	at Hou	L	0/0		INACTIVE															
Oct 22	Ten	L	1/0	19	10	52.6	121	6.4	0	1	31	2/17	50.5	1	-1	-1.0	-1	0	38	52%
Oct 29	Min	L	0/0								D	ID NOT PLA	Υ							
Nov 12	at Det	L	1/0	3	1	33.3	5	1.7	0	0	5	3/22	42.4	0	0			0	7	9%
Nov 19	Jax	L	0/0								D	ID NOT PLA	Υ							
Nov 26	at Cin	L	1/0	1	0	0.0	0	0.0	0	0		1/9	39.6	0	0			0	3	4%
Dec 3	at LAC	L	0/0				,				D	ID NOT PLA	Y	,						
Dec 10	GB	L	0/0									INACTIVE								
Dec 17	Bal	L	0/0		-							INACTIVE								
Dec 24	at Chi	L	0/0	INACTIVE																
Dec 31	at Pit	L	0/0									INACTIVE								
Totals	•	•	3/0	23	11	47.8	126	5.5	0	1	31	6/48	46.6	1	-1	-1.0	-1	0	48	4%



						2016	GAME-	BY-G	AME :	STATI	STIC	S (CLEVE	LAND)							
								PAS	SING						R	USHIN	G		SN	APS
Date	Орр		GP/S	Att	Cmp	Pct	Yds	Y/A	TD	Int	Lg	Sk/Yds	Rat	Att	Yds	Avg	Lg	TD	No	Pct
Sep 11	at Phi	L	0/0				,				,	INACTIVE								
Sep 18	Bal	L	0/0								D	ID NOT PLA	ΔY							
Sep 25	at Mia	L	1/1	33	21	63.6	244	7.4	0	0	40	3/17	85.9	2	-1	-0.5	0	0	68	83%
Oct 2	at Was	L	1/1	40	28	70.0	223	5.6	1	1	14	1/6	81.6	2	2	1.0	2	0	71	99%
Oct 9	NE	L	1/1	8	5	62.5	62	7.8	1	0	18	0/0	126.0	1	0	0.0	0	0	14	22%
Oct 16	at Ten	L	1/1	41	26	63.4	336	8.2	2	0	43	6/36	105.3	1	3	3.0	3	0	65	97%
Oct 23	at Cin	L	1/1	11	9	81.8	82	7.5	0	0	21	0/0	97.7	1	-2	-2.0	-2	0	20	31%
Oct 30	NYJ	L	0/0				•					INACTIVE								
Nov 6	Dal	L	1/1	27	19	70.4	203	7.5	1	0	44	4/26	104.4	2	11	5.5	8	0	44	100%
Nov 10	at Bal	L	1/1	18	11	61.1	91	5.1	1	0	25	1/10	92.6	1	3	3.0	3	0	28	56%
Nov 20	Pit	L	1/1	14	7	50.0	128	9.1	0	1	36	4/34	52.1	1	2	2.0	2	0	29	44%
Nov 27	NYG	L	0/0									INACTIVE		,						
Dec 11	Cin	L	0/0								D	ID NOT PLA	λY							
Dec 18	at Buf	L	0/0								D	ID NOT PLA	λY							
Dec 24	SD	W	1/0	3	2	66.7	11	3.7	0	0	9	2/11	72.9	0	0			0	10	14%
Jan 1	at Pit	L	0/0								D	ID NOT PLA	λΥ							
Totals			9/8	195	128	65.6	1,380	7.1	6	2	44	21/140	92.3	11	18	1.6	8	0	349	34%

CB CRE'VON LEBLANC 34



5-10 | 190 # 4th Year

DOB: July 25, 1994 (Age 25)

Belle Glade, Florida

Glades Central High School





Florida Atlantic UDFA (*16) by New England Acquired: W-Det-18

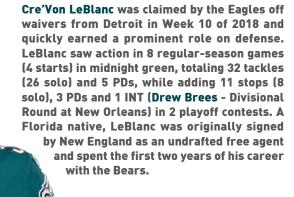
SEASON HIGHLIGHTS

2018 - LIONS & EAGLES (11/4, 2/1)

- Intercepted **Drew Brees** on the Saints' first play from scrimmage of the Divisional Round playoff game at NO (1/13/19). Became the first NFL player to record an INT on an opponent's first play from scrimmage in a playoff game since **Domonique Rodgers-Cromartie** vs. Green Bay on 1/10/10 with Arizona. Finished the game with 7 tackles and 2 PDs
- Logged a career-high 8 tackles (7 solo) and a PD in the team's Week
 15 win at LAR (12/16/18)
- Started his first game as an Eagle vs. Was. (12/3/18) and notched 5 tackles, including a TFL, and 1 PD

2017 - CHICAGO BEARS (15/1)

 Saw action in a career-high 15 games (1 start) and finished with 15 tackles (12 solo), 1.0 sack, 3 PDs and 1 FF



MOST INTERCEPTIONS

NFL ROOKIES IN 2016

Briean Boddy-Calhoun (Cle.)	3
Artie Burns (Pit.)	3
Deion Jones (Atl.)	3
Cre'Von LeBlanc (Chi.)	2
Several players tied	2
NFL UNDRAFTED ROOKIES IN	2016
Briean Boddy-Calhoun (Cle.)	3
Cre'Von LeBlanc (Chi.)	2

2016 - CHICAGO BEARS (13/9)

Several players tied

- Started nine games as a rookie and finished the season with 46 tackles, two INTs, 10 PDs and a TD. Also logged five punt returns for 43 yards (8.6 avg.)
- Logged the second pick of his career when he intercepted Vikings QB Sam Bradford in the end zone at Min. (1/1/17)
- Returned his first NFL interception for a TD when he picked off Lions QB Matthew Stafford at Det. (12/11/16). The 24-yard INT return gave Chicago a 17-13 lead in the fourth guarter

COLLEGE HIGHLIGHTS

 Earned All-Conference USA honors and was named the Owls' defensive MVP after notching four INTs during his senior season (2015)



CB CRE'VON LEBLANC 34



Team Chicago	GP/S 13/9	Total	Solo	TACKLES Asst					DACC D	CEENCE			_		_	DEE 6	NADC			
Chicago	_		Solo	Asst		TACKLES PASS DEFENSE FUMBLES DEF SNAPS														
	13/9	46			TFL	Sacks	Int	Yds	Lg	TD	PD	QPH	FF	FR	Yds	No	Pct			
DL:			36	10	0	0.0	2	24	24t	1	10	0	0	0	0	695	65%			
nicago	15/1	15	12	3	0	1.0	0	0		0	3	0	1	0	0	212	20%			
Detroit	3/0	2	2	0	0	0.0	0	0		0	0	0	0	0	0	29	6%			
Philadelphia	8/4	32	26	6	1	0.0	0	0		0	5	0	0	0	0	351	34%			
Totals	11/4	34	28	6	1	0.0	0	0		0	5	0	0	0	0					
	39/14	95	76	19	1	1.0	2	24	24t	1	18	0	1	0	0					
PLAYOFFS																				
Philadelphia	2/1	11	8	3	0	0.0	1	0	0	0	3	0	0	0	0	108	77%			
	2/1	11	8	3	0	0.0	1	0	0	0	3	0	0	0	0					
O e	niladelphia otals	atroit 3/0 niladelphia 8/4 ntals 11/4 39/14 niladelphia 2/1	etroit 3/0 2 niladelphia 8/4 32 ntals 11/4 34 39/14 95 niladelphia 2/1 11	atroit 3/0 2 2 miladelphia 8/4 32 26 miladelphia 11/4 34 28 miladelphia 95 76 miladelphia 2/1 11 8	atroit 3/0 2 2 0 aniladelphia 8/4 32 26 6 aniladelphia 11/4 34 28 6 39/14 95 76 19 aniladelphia 2/1 11 8 3	etroit 3/0 2 2 0 0 niladelphia 8/4 32 26 6 1 ntals 11/4 34 28 6 1 39/14 95 76 19 1 niladelphia 2/1 11 8 3 0	etroit 3/0 2 2 0 0 0.0 0.0 niladelphia 8/4 32 26 6 1 0.0 0.0 0.0 niladelphia 8/4 32 26 6 1 0.0 0.0 0.0 niladelphia 9/5 76 19 1 1.0 0.0 0.0 0.0 niladelphia 2/1 11 8 3 0 0.0 0.0 0.0 0.0 0.0 0.0 0.0 0.0 0.0	etroit 3/0 2 2 0 0 0.0 0.0 0 niladelphia 8/4 32 26 6 1 0.0 0 0 0 0 0 0 0 0 0 0 0 0 0 0 0 0 0	etroit 3/0 2 2 0 0 0.0 0 0 0 0 0 0 0 0 0 0 0 0 0	etroit 3/0 2 2 0 0 0.0 0 0 0 niladelphia 8/4 32 26 6 1 0.0 0 0 ntals 11/4 34 28 6 1 0.0 0 0 39/14 95 76 19 1 1.0 2 24 24t PLAYOFFS niladelphia 2/1 11 8 3 0 0.0 1 0 0	etroit 3/0 2 2 0 0 0.0 0 0 0 iiladelphia 8/4 32 26 6 1 0.0 0 0 0 itals 11/4 34 28 6 1 0.0 0 0 0 39/14 95 76 19 1 1.0 2 24 24t 1 PLAYOFFS miladelphia 2/1 11 8 3 0 0.0 1 0 0 0	etroit 3/0 2 2 0 0 0.0 0 0 0 0 0 0 niladelphia 8/4 32 26 6 1 0.0 0 0 0 5 ntals 11/4 34 28 6 1 0.0 0 0 0 5 39/14 95 76 19 1 1.0 2 24 24t 1 18 PLAYOFFS miladelphia 2/1 11 8 3 0 0.0 1 0 0 0 3	etroit 3/0 2 2 0 0 0 0.0 0 0 0 0 0 0 0 0 0 0 0 0 0	etroit 3/0 2 2 0 0 0.0 0 0 0 0 0 0 0 0 0 0 0 0 0 0	etroit 3/0 2 2 0 0 0.0 0 0 0 0 0 0 0 0 0 0 0 0 0 0	etroit 3/0 2 2 0 0 0 0.0 0 0 0 0 0 0 0 0 0 0 0 0 0	etroit 3/0 2 2 0 0 0 0.0 0 0 0 0 0 0 0 0 29 niladelphia 8/4 32 26 6 1 0.0 0 0 0 5 0 0 0 0 351 ntals 11/4 34 28 6 1 0.0 0 0 0 5 0 0 0 0 0 39/14 95 76 19 1 1.0 2 24 24t 1 18 0 1 0 0 PLAYOFFS niladelphia 2/1 11 8 3 0 0.0 1 0 0 0 3 0 0 0 108			

ADDITIONAL STATISTICS

Punt Returns: <u>5-43</u> - 2016 (5-43) Special Teams Tackles: <u>3</u> - 2018 (1), 2017 (2) Postseason Special Teams Tackles: <u>1</u> - 2018 (1)

CAREER HIGHS										
Tackles	8	12/16/18 at LAR								
Sacks	1.0	11/12/17 vs. GB								
INTs	1	3x, last: 1/13/19 at NO (Div.)								
PDs	3	2x, last: 12/11/16								
FFs	1	11/26/17 at Phi.								
FRs										

	2018	GA	ME-B	Y-GA	ME S	TATI	STIC	es (I	DET	& P	HI)			
Date	Орј)	GP/S	Tot	Solo	Sk	Int	PD	FF	FR	Snaps	Pct		
Sep 10	NYJ	L				LIO	NS PF	RACT	CE S	QUAE)			
Sep 16	at SF	L			LIONS PRACTICE SQUAD									
Sep 23	NE	W				LIOI	NS PF	RACTI	CE S	QUAE)			
Sep 30	at Dal	L				LIOI	NS PF	RACT	CE S	QUAE)			
Oct 7	GB	W	1/0	1	1	0.0	0	0	0	0	26	32%		
Oct 21	at Mia	W	1/0	0	0	0.0	0	0	0	0	0	0%		
Oct 28	Sea	L	1/0	1	1	0.0	0	0	0	0	3	5%		
			W	AIVED	BY LI	ONS (1	1/3/1	8)						
		CL	AIMED E	MED BY EAGLES OFF WAIVERS (11/5/18)										
Nov 11	Dal	L	1/0	0	0	0.0	0	0	0	0	0	0%		
Nov 18	at NO	L	1/0	4	2	0.0	0	1	0	0	44	63%		
Nov 25	NYG	W	1/0	4	2	0.0	0	2	0	0	45	73%		
Dec 3	Was	W	1/1	5	5	0.0	0	1	0	0	34	76%		
Dec 9	at Dal	L	1/1	5	5	0.0	0	0	0	0	71	72%		
Dec 16	at LAR	W	1/1	8	7	0.0	0	1	0	0	74	97%		
Dec 23	Hou	W	1/0	3	2	0.0	0	0	0	0	41	63%		
Dec 30	at Was	W	1/1	3	3	0.0	0	0	0	0	42	93%		
Totals			11/4	34	28	0.0	0	5	0	0				
				ا	PLAY	OFFS								
Jan 6	at Chi	W	1/0	4	3	0.0	0	1	0	0	51	80%		
Jan 13	at NO	L	1/1	7	5	0.0	1	2	0	0	57	74%		
Totals			2/1	11	8	0.0	1	3	0	0	108	77%		



COLLEGE HIGHLIGHTS (Continued)

 Logged the first two INTs of his career as a junior in 2014.
 Returned the first pick of his career 76 yards for a TD against University of Texas at San Antonio

TRANSACTIONS

2016 Signed by NE as UDFA

9/3/16 Waived by NE

9/4/16 Claimed by CHI off waivers from NE

9/1/18 Waived by CHI

9/3/18 Signed by DET to practice squad

10/6/18 Signed by DET from practice squad to active roster

11/3/18 Waived by DET

11/5/18 Claimed by PHI off waivers from DET

CB CRE'VON LEBLANC 34



2017 GAME-BY-GAME STATISTICS (CHI)												
Date	Opp)	GP/S	Tot	Solo	Sk	Int	PD	FF	FR	Snaps	Pct
Sep 10	Atl	L	1/0	0	0	0.0	0	0	0	0	0	0%
Sep 17	at TB	L	1/0	1	1	0.0	0	0	0	0	5	7%
Sep 24	Pit	W	1/0	0	0	0.0	0	0	0	0	0	0%
Sep 28	at GB	L	1/0	0	0	0.0	0	0	0	0	0	0%
Oct 9	Min	L	1/0	0	0	0.0	0	0	0	0	0	0%
Oct 15	at Bal	W	1/0	0	0	0.0	0	0	0	0	0	0%
Oct 22	Car	W	1/0	0	0	0.0	0	0	0	0	0	0%
Oct 29	at NO	L	1/0	1	1	0.0	0	0	0	0	33	54%
Nov 12	GB	L	1/1	3	2	1.0	0	0	0	0	37	56%
Nov 19	Det	L	1/0	3	2	0.0	0	1	0	0	48	76%
Nov 26	at Phi	L	1/0	7	6	0.0	0	2	1	0	49	63%
Dec 3	SF	L	1/0	0	0	0.0	0	0	0	0	30	40%
Dec 10	at Cin	W	1/0	0	0	0.0	0	0	0	0	2	4%
Dec 16	at Det	L	1/0	0	0	0.0	0	0	0	0	0	0%
Dec 24	Cle	W	1/0				DID	NOT	PLAY	,		
Dec 31	at Min	L	1/0	0	0	0.0	0	0	0	0	8	11%
Totals	Totals			15	12	1.0	0	3	1	0	94	22%

	2016 GAME-BY-GAME STATISTICS (CHI)												
Date	Opp)	GP/S	Tot	Solo	Sk	Int	PD	FF	FR	Snaps	Pct	
Sep 11	at Hou	L	0/0	INACTIVE									
Sep 19	Phi	L	0/0		INACTIVE								
Sep 25	at Dal	L	1/0	2	1	0.0	0	0	0	0	32	47%	
Oct 2	Det	W	1/0	3	2	0.0	0	0	0	0	48	76%	
Oct 9	at Ind	L	1/0	2	1	0.0	0	2	0	0	55	81%	
Oct 16	Jax	L	1/0	2	1	0.0	0	0	0	0	46	77%	
Oct 20	at GB	L	1/1	6	6	0.0	0	3	0	0	82	94%	
Oct 31	Min	W	1/1	4	3	0.0	0	0	0	0	60	98%	
Nov 13	at TB	L	1/1	5	2	0.0	0	1	0	0	72	96%	
Nov 20	at NYG	L	1/1	4	4	0.0	0	0	0	0	26	39%	
Nov 27	Ten	L	1/1	5	4	0.0	0	2	0	0	56	97%	
Dec 4	SF	W	1/1	3	3	0.0	0	0	0	0	56	97%	
Dec 11	at Det	L	1/1	4	4	0.0	1	3	0	0	72	100%	
Dec 18	GB	L	1/1	4	3	0.0	0	2	0	0	30	48%	
Dec 24	Was	L	0/0				INAC	TIVE	(KNEI	E)			
Jan 1	at Min	L	1/1	2	2	0.0	1	0	0	0	30	48%	
Totals			13/9	48	36	0.0	2	13	0	0	695	65%	

LS RICK LOVATO 45



6-2 | 249 # 3rd Year

DOB: Sept. 9, 1992 (Age 26)

Middletown. **New Jersey**

Middletown South **High School**



Old Dominion UDFA ('15) by Chicago **Acquired: FA-16**

BIRDSEED

Lovato began long-snapping as a freshman at Middletown South (NJ) High School, where he also played center and defensive line. Following his senior year, Lovato was named third-team all-Monmouth County and was an all-conference selection.



@TheSnappingLife



@ricklovato45

THREE-STEP DROP

First job: Worked at his dad's sub shop

Hobbies: Playing guitar and skateboarding

Surprisingly good at: "Flexibility. I'm probably the most flexible person on the team."

Favorite athlete growing up: Derek Jeter

Favorite movie: Fast and Furious

Favorite TV show: The Office

Rick Lovato was signed by the Eagles in Week 15 of 2016 and has helped bring stability and success to Philadelphia's special teams units. In his first full season as the long snapper in 2017. Lovato helped rookie kicker Jake Elliott connect on the longest FGs in Eagles regularseason (61 yards) and postseason history (53 yards). In 2018, he snapped for first-year punter Cameron Johnston, who set franchise records in both gross punting average (48.1) and net punting average (42.7).

CAREER HIGHLIGHTS

- In 2018, snapped for first-year punter Cameron Johnston, who set team records in both gross punting average (48.1) and net punting average (42.7)
- In his first full season as Philadelphia's long snapper in 2017, helped rookie kicker Jake Elliott kick the longest FGs in Eagles regular-season (61 yards) and playoff history (53 yards)

COLLEGE HIGHLIGHTS

Served as Old Dominion's long snapper in all 50 games during his four-year career. Earned FCS All-America honors in 2012

TRANSACTIONS

2015 Signed by CHI as UDFA 8/31/15 Waived by CHI 12/22/15 Signed by GB 9/3/16 Waived by GB 11/19/16 Signed by WAS 11/29/16 Waived by WAS 12/12/16 Signed by PHI

CAREER SERVICE											
			ST								
Year	Team	GP	Т								
2015	Green Bay	2	0								
2016	Washington	2	0								
	Philadelphia	3	0								
	Totals	5	0								
2017	Philadelphia	16	4								
2018	Philadelphia	16	3								
Totals		39	7								
	PLAYOFFS	;									
2015	Green Bay	2	0								
2017	Philadelphia	3	0								
2018	Philadelphia	2	0								
Totals		7	0								

CB AVONTE MADDOX 29



5-9 184 **2nd Year**

DOB: March 31, 1996 (Age 23)

Detroit, Michigan

Martin Luther King High School



Pittsburgh D4a-18 (125th overall) by Philadelphia

MOST SACKS

ACC DEFENSIVE BACKS IN 2017

4.0	Avonte Maddox (Pitt)
3.0	C.J. Avery (Louisville)
3.0	Shawn Boone (NC State)
2.0	Amari Carter (Miami)
2.0	Terrell Edmunds (Va. Tech)
2.0	Mook Reynolds (Va. Tech)
2.0	M.J. Stewart (UNC)

THREE-STEP DROP

Hobbies: Bowling and playing

video games

Surprisingly good at: Playing the piano

Favorite movie: All About the Benjamins

Favorite TV show: The Flash

Favorite music: R&B and hip-hop

Favorite meal: Crab legs and shrimp

If he could play another sport, what position/team: Shortstop, Detroit Tigers Originally selected by the Eagles in the 4th round (125th overall) of the 2018 NFL Draft, Avonte Maddox put his versatility on display as a rookie and played a valuable role at the cornerback, nickel and safety positions. One of the top defensive backs in the ACC during his time at the University of Pittsburgh, the Detroit native produced 183 tackles (136 solo), 42 PDs, 8 INTs (including 2 TDs), 7.0 sacks, 3 FFs and 1 FR in 46 career games.

MOST INTERCEPTIONS

ACC PLAYERS (2015-17)

T. Washington (Louisville)	10	
Greg Stroman (Va. Tech)	9	
C. Tankersley (Clemson)	9	
Chucky Williams (Louisville)	9	
Avonte Maddox (Pitt)	8	
Lukas Denis (BC)	8	
T. McFadden (FSU)	8	

ACC PLAYERS (2015-17)

Avonte Maddox	8
Dane Jackson	3
Terrish Webb	3
Jordan Whitehead	3
Saleem Brightwell	2
Matt Galambos	2
Ryan Lewis	2

SEASON HIGHLIGHTS

2018 - PHILADELPHIA EAGLES (13/9, 2/2)

- Registered a split sack of Texans QB
 Deshaun Watson vs. Hou. (12/23/18)
- Intercepted Rams QB **Jared Goff** in the 30-23 road win at LAR (12/16/18)
- Forced a fumble of Jaguars WR Keelan Cole at Jax. (10/28/18) which was recovered by Malcolm Jenkins. Became the 1st Eagles rookie DB to force a fumble since Brandon Boykin on 12/23/12 (vs. Was.)
- Made his 1st-career start and played every defensive snap vs. Min. (10/7/18)
- Picked off **Marcus Mariota** for his 1st-career INT at Ten. (9/30/18). The takeaway set up a 27-yard FG to give the Eagles a 10-3 halftime lead



EAGLES

CB AVONTE MADDOX 29



	CAREER STATISTICS																	
	TACKLES PASS DEFENSE FUMBLES										S	DEF SNAPS						
Year	Team	GP/S	Total	Solo	Asst	TFL	Sacks	Int	Yds	Lg	TD	PD	QPH	FF	FR	Yds	No	Pct
2018	Philadelphia	13/9	50	43	7	2	0.5	2	23	23	0	7	1	1	0	0	540	52%
Totals		13/9	50	43	7	2	0.5	2	23	23	0	7	1	1	0	0		
							ŀ	PLAYO	FFS									
2018	Philadelphia	2/2	17	13	4	0	0.0	0	0		0	4	0	0	0	0	135	96%
Totals		2/2	17	13	4	0	0.0	0	0		0	4	0	0	0	0		

ADDITIONAL STATISTICS

Special Teams Tackles: 5 - 2018 (5)

	CAREER	HIGHS
Tackles	10	1/13/19 at NO (Div.)
Sacks	0.5	12/23/18 vs. Hou.
INTs	1	2x, last: 12/16/18 at LAR
PDs	3	1/6/19 at Chi. (WC)
FFs	1	10/28/18 at Jax.
FRs		

COLLEGE HIGHLIGHTS

- One of the top defensive backs in the ACC during his time at Pitt. In 46 career games, produced 183 tackles (136 solo), 42 PDs, 8 INTs (including 2 TDs), 7.0 sacks, 3 FFs and 1 FR
- From 2015-17, his 8 career INTs led the Panthers and tied for 5th in the ACC
- As a senior in 2017, posted a team-high 11 PDs and 2 INTs. Also ranked 2nd in the ACC with a team-leading 3 FFs and led all ACC defensive backs with a career-high 4.0 sacks
- Following his senior season, earned All-ACC honors from the league's coaches and Associated Press. Also named the Eastern College Athletic Conference (ECAC) Defensive Player of the Year
- Led the Panthers with 3 INTs and 11 PDs (tied) for the second straight season as a junior in 2016. Closed out the Panthers' win over Marshall with a 33-yard INT-TD (10/1/16)
- Received All-ACC recognition after leading Pitt with 3 INTs and 15 PDs as a sophomore in 2015. Blocked an extra-point attempt in the Military Bowl (12/28/15). Had a career-high 4 PDs and 30-yard INT-TD vs. Louisville (11/21/15). Returned a kickoff 89 yards for a TD vs. Youngstown State (9/5/15

TRANSACTIONS

2018

Drafted by PHI in 4th round (125th overall) Signed 4-year contract

	2	018	GAMI	E-BY	-GAN	IE ST	ATI	STIC	S (F	HI)		
Date	Opp	,	GP/S	Tot	Solo	Sk	Int	PD	FF	FR	Snaps	Pct
Sep 6	Atl	W	1/0	0	0	0.0	0	0	0	0	0	0%
Sep 16	at TB	L	1/0	0	0	0.0	0	0	0	0	0	0%
Sep 23	Ind	W	1/0	0	0	0.0	0	0	0	0	0	0%
Sep 30	at Ten	L	1/0	3	2	0.0	1	1	0	0	20	28%
Oct 7	Min	L	1/1	7	6	0.0	0	0	0	0	62	100%
Oct 11	at NYG	W	1/1	6	6	0.0	0	0	0	0	65	100%
Oct 21	Car	L	1/1	5	5	0.0	0	0	0	0	58	98%
Oct 28	at Jax	W	1/1	6	4	0.0	0	0	1	0	64	100%
Nov 11	Dal	L	1/1	7	4	0.0	0	0	0	0	68	99%
Nov 18	at NO	L	1/1	2	2	0.0	0	1	0	0	17	24%
Nov 25	NYG	W	0/0			INA	CTIVE	(AN	KLE, I	KNEE)	
Dec 3	Was	W	0/0			INA	CTIVE	(AN	KLE, I	KNEE)	
Dec 9	at Dal	L	0/0			INA	CTIVE	(AN	KLE, I	KNEE)	
Dec 16	at LAR	W	1/1	6	6	0.0	1	2	0	0	76	100%
Dec 23	Hou	W	1/1	5	5	0.5	0	2	0	0	65	100%
Dec 30	at Was	W	1/1	3	3	0.0	0	1	0	0	45	100%
Totals			13/9	50	43	0.5	2	7	1	0	540	52%
					PLAY	OFFS	;					
Jan 6	at Chi	W	1/1	7	6	0.0	0	3	0	0	64	100%
Jan 13	at NO	L	1/1	10	7	0.0	0	1	0	0	71	92%
Totals			2/2	17	13	0.0	0	4	0	0	135	96%

BIRDSEED

One of the top athletes in the state of Michigan, Maddox played only two years of football at Martin Luther King (Detroit) High School as a slot receiver, running back, defensive back and kick returner. He also played baseball and basketball. Maddox is the son of Michael and Melanie Jackson and has two brothers and one sister. Maddox majored in communication at Pitt.



@2live_AM



@2live_am

T JORDAN MAILATA 68





DOB: March 31, 1997 (Age 22)

Sydney, Australia



D7-18 (233rd overall) by Philadelphia

THREE-STEP DROP

First job: McDonald's

Hobbies: Playing guitar

Desired talent: Swimming

If he could play another sport:

Horse jockey

Player he models his game after:

Jason Peters

Favorite athlete growing up: Usain Bolt

Moment left star struck: Getting drafted

Favorite sports moment: Winning the Rugby Grand Final when he was 14 years old

Favorite quote: "You think darkness is your ally? I was born in it, molded by it." - Bane, The Dark Knight Rises

Favorite movies: The Lord of the Rings trilogy and Star Wars movies

Favorite TV show:
The Walking Dead

Favorite music: Everything

A former professional rugby player and an Australian native of Samoan heritage, Jordan Mailata (pronounced my-LOT-uh) was originally selected by Philadelphia in the 7th round (233rd overall) of the 2018 NFL Draft, despite having no prior football experience. In 2017, Mailata, who was a front rower for the National Rugby League's South Sydney Rabbitohs, entered the NFL's International Pathway program and conducted his training at IMG Academy in Florida.

BIRDSEED

Mailata's size was no longer compatible for playing rugby, as he was asked to drop 50 pounds from his 310-pound playing weight. That goal quickly became unrealistic given his 10-percent body fat.

Mailata played rugby for the South Sydney Rabbitohs, a club owned by actor Russell Crowe.

Mailata, who was born Lafoga Jordan Mailata, is named after NBA legend Michael Jordan.

	CAREE	R STATIS	TICS									
	OFF SNAPS											
Year	Team	GP/S	No	Pct								
2018	Philadelphia	0/0	0	0%								
Totals		0/0										

CAREER HIGHLIGHTS

 Selected by the Eagles as an offensive tackle in the 7th round (233rd overall) of the 2018 NFL Draft

TRANSACTIONS

12/14/18

ARMOUR

2018 Drafted by PHI in 7th round

(233rd overall)

Signed 4-year contract

Placed on Injured Reserve

backl



5-10 | 195 👼 8th Year

DOB: June 23, 1990 (Age 29)

Hyattsville, Maryland

DeMatha Catholic High School



Virginia UDFA ('12) by St. Louis

Acquired: FA-LAR-16

One of the hardest-hitting safeties in the NFL, Rodney McLeod joined the Eagles as a free agent in 2016 and has produced a career-high 3 INTs in each of his last two full seasons (2016-17). Originally signed by the Rams as an undrafted rookie in 2012, McLeod is one of just four NFL safeties with 11+ INTs and 9+ FFs since 2013.

MOST TACKLES

EAGLES PLAYERS IN 2017

Malcolm Jenkins	119
Jalen Mills	86
Nigel Bradham	85
Rodney McLeod	78
Mychal Kendricks	72

MOST INTERCEPTIONS

EAGLES PLAYERS IN 2017

Patrick Robinson	4
Rodney McLeod	3
Ronald Darby	3
Jalen Mills	3
Several players tied	2

THREE-STEP DROP

Hobbies: Puzzles and video games

Bucket list: Ride in a helicopter, skydive and travel to Paris

If he could be any superhero: Batman

Favorite movies: Any Given Sunday, The Dark Knight, Friday

Favorite musicians: Drake, Fabolous. Future

Best player he has faced: Packers QB Aaron Rodgers

Player he models his game after: Ravens S Earl Thomas

Favorite athletes growing up: Kobe Bryant, Deion Sanders

Favorite athletes now: Steph Curry, LeBron James

Three favorite throwback jerseys: Walter Payton, Jerry Rice, Deion Sanders

McLeod is one of only four NFL safeties with 11+ INTs and 9+ FFs since 2013.

NOTES TO KNOW

Joins Mike Adams (18 INTs, 9 FFs), Malcolm Jenkins (13 INTs, 10 FFs) and D.J. Swearinger (11 INTs, 10 FFs) as the only NFL safeties to produce 11+ INTs and 9+ FFs since 2013 (according to *Pro Football* Reference)

SEASON HIGHLIGHTS

2018 - PHILADELPHIA EAGLES (3/3, 0/0)

 Led the team with 10 tackles in the season-opening win vs. Atl. (9/6/18) and tied a career high with 3 PDs

2017 - PHILADELPHIA EAGLES (14/14, 3/3)

Sacked Falcons QB Matt Ryan for a 10-yard loss in the third quarter of the 15-10 win vs. Atl. (1/13/18) in the Divisional Round. Became the first Eagles safety to record a sack in a playoff game since Brian Dawkins on 1/4/09 at Minnesota



							CARE	ER STA	TISTI	CS								
					TACKLES	5				PASS D	EFENSE			ı	FUMBLE	DEF SNAPS		
Year	Team	GP/S	Total	Solo	Asst	TFL	Sacks	Int	Yds	Lg	TD	PD	QPH	FF	FR	Yds	No	Pct
2012	St. Louis	16/0	0	0	0	0	0.0	0	0		0	0	0	0	0	0	4	1%
2013	St. Louis	16/16	87	68	19	2	0.0	2	2	2	0	6	0	2	2	7	1060	99%
2014	St. Louis	16/16	96	64	32	3	0.0	2	1	1	0	5	0	2	2	9	1025	99%
2015	St. Louis	16/16	106	73	33	2	0.0	1	4	4	0	5	0	3	1	20	1153	99%
2016	Philadelphia	16/16	117	78	39	3	1.0	3	5	5	0	10	1	1	0	0	1014	99%
2017	Philadelphia	14/14	78	52	26	2	0.0	3	54	50	0	11	2	1	1	0	846	82%
2018	Philadelphia	3/3	16	9	7	0	0.0	0	0		0	5	0	0	0	0	162	16%
Totals	;	97/81	500	344	156	12	1.0	11	66	50	0	41	3	9	6	36		
								PLAYO	FFS									
2017	Philadelphia	3/3	18	16	2	1	1.0	0	0		0	3	1	0	0	0	206	100%
2018	Philadelphia	0/0					PL	ACED 0	N INJUR	ED RES	ERVE (K	NEE) ON	9/29/18					-
Totals	•	3/3	18	16	2	1	1.0	0	0		0	3	1	0	0	0		
							DDITIO	NAL O	TATIO	TIOO			_					

ADDITIONAL STATISTICS

Fumble Recovery TD: 20 yards on 10/25/15 vs. Cleveland Special Teams Tackles: 29 - 2017 (4), 2016 (5), 2014 (1), 2013 (3), 2012 (16)

	CAREER	HIGHS
Tackles	17	10/16/16 at Was.
Sacks	1.0	2x, last: 1/13/18 vs. Atl. (Div.)
INTs	1	11x, last: 11/19/17 at Dal.
PDs	3	2x, last: 9/6/18 vs. Atl.
FFs	1	9x, last: 10/8/17 vs. Ari.
FRs	1	6x, last: 12/10/17 at LAR



SEASON HIGHLIGHTS (Continued)

- Combined for a season-high 13 tackles (8 solo) and recovered a fumble forced by **Chris Long**, which he returned 9 yards to set up a 33-yard **Jake Elliott** FG in 43-35 win at LAR (12/10/17)
- Picked off Cowboys QB Dak Prescott in the first quarter of the 37-9 win at Dal. (11/19/17). Became the first Eagle to post an INT in 3+ straight games since Malcolm Jenkins from 9/15/14-9/28/14 (also 3)
- Intercepted Broncos QB **Brock Osweiler** in the third quarter and returned it a career-long 50 yards to set up an Eagles TD drive in the 51-23 win vs. Den. (11/51/7)
- Recorded his first INT of the season when he picked off 49ers QB C.J. Beathard in the second quarter of the 33-10 win vs. SF (10/29/17)

HOMETOWN FOOTBALL CAMP

McLeod hosts an annual football camp at his high school alma mater, DeMatha Catholic, in Hyattsville, MD. The free camp focuses on improving football fundamentals for kids between the ages of 9-14. The camp features motivational speakers who guide campers through a variety of topics, including perseverance, dedication to academics and healthy living.

BIRDSEED

McLeod is the son of Kimberly Holloman and Rodney McLeod. He has five siblings and an English bulldog named Caesar.

McLeod owns a bachelor's degree in sociology.

HIGH SCHOOL STANDOUT

McLeod played defensive back, wide receiver and kick returner in high school at DeMatha Catholic, where he earned all-state and all-conference honors as a senior defensive back in 2007 after intercepting 3 passes. McLeod also hauled in 24 receptions for 52 yards (21.7 avg.) and 8 TDs while returning 3 kickoffs for scores.

As a junior in 2006, McLeod helped lead DeMatha to its fourth-straight conference title, recording 2 INTs and earning all-conference recognition. On offense, McLeod snagged 20 passes for 400 yards (20.0 avg.) and 7 TDs.

McLeod was a member of DeMatha's 400-meter relay team.







	2	018	GAMI	E-BY	-GAN	IE ST	ATIS	STIC	S (F	HI)		
Date	Орр	,	GP/S	Tot	Solo	Sk	Int	PD	FF	FR	Snaps	Pct
Sep 6	Atl	W	1/1	10	6	0.0	0	3	0	0	70	100%
Sep 16	at TB	L	1/1	5	3	0.0	0	1	0	0	58	100%
Sep 23	Ind	W	1/1	1	0	0.0	0	1	0	0	34	58%
Sep 30	at Ten	L	0/0	INJURED RESERVE (KNEE)								
Oct 7	Min	L	0/0			INJU	RED	RESE	RVE (KNE	E)	
Oct 11	at NYG	W	0/0			INJU	RED	RESE	RVE (KNE	E)	
Oct 21	Car	L	0/0			INJU	RED	RESE	RVE (KNE	E)	
Oct 28	at Jax	W	0/0			INJU	RED	RESE	RVE (KNE	E)	
Nov 11	Dal	L	0/0			INJU	RED	RESE	RVE (KNE	E)	
Nov 18	at NO	L	0/0			INJU	RED	RESE	RVE (KNE	E)	
Nov 25	NYG	W	0/0			INJU	RED	RESE	RVE (KNE	E)	
Dec 3	Was	W	0/0			INJU	RED	RESE	RVE (KNE	E)	
Dec 9	at Dal	L	0/0			INJU	RED	RESE	RVE (KNE	E)	
Dec 16	at LAR	W	0/0			INJU	RED	RESE	RVE (KNE	E)	
Dec 23	Hou	W	0/0			INJU	RED	RESE	RVE (KNE	E)	
Dec 30	at Was	W	0/0			INJU	RED	RESE	RVE (KNE	E)	
Totals			3/3	16	9	0.0	0	5	0	0	162	16%
				l	PLAY	OFFS						
Jan 6	at Chi	W	0/0			INJU	RED	RESE	RVE (KNE	E)	
Jan 13	at NO	L	0/0			INJU	RED	RESE	RVE (KNE	E)	
Totals			0/0	0	0	0.0	0	0	0	0	0	0%

SEASON HIGHLIGHTS	(Continued)
--------------------------	-------------

- Totaled a career-high 3 PDs along with 6 tackles (4 solo) in the 28-23 win at Car. (10/12/17)
- Forced a goal-line fumble (**J.J. Nelson**) on the Cardinals' final possession in the 34-7 win vs. Ari. (10/8/17)

2016 - PHILADELPHIA EAGLES (16/16)

- Led the team with a career-high 117 tackles. Also added career highs with 3 INTs and 10 PDs
- Made a game-changing INT in the first quarter when he picked off Vikings QB Sam Bradford in the end zone in the win vs. Min. (10/23/16). Also recorded a strip-sack of Bradford, which was the first QB takedown of his career
- Set a new single-game career high when he collected 17 tackles (12 solo) at Was. (10/16/16)
- Intercepted Browns QB **Robert Griffin III** in his Eagles debut vs. Cle. (9/11/16)

2015 - ST. LOUIS RAMS (16/16)

- Posted his first-career 100+ tackle campaign (106). Also recorded a career-high 3 FFs and a fumble recovery TD, while adding 5 PDs and 1 INT
- Totaled 12 tackles (6 solo) at Bal. (11/22/15). Forced a fumble in the first quarter when he stripped Ravens WR Jeremy Butler on third down and picked off QB Joe Flacco in the second quarter
- Scored the first TD of his career when he picked up a loose ball vs. Cle. (10/25/15) and returned it 20 yards for a score

	2	017	GAMI	E-BY	GAN	IE ST	ATIS	STIC	S (F	HI)		
Date	Opp	,	GP/S	Tot	Solo	Sk	Int	PD	FF	FR	Snaps	Pct
Sep 10	at Was	W	1/1	4	2	0.0	0	0	0	0	63	100%
Sep 17	at KC	L	1/1	2	2	0.0	0	0	0	0	12	23%
Sep 24	NYG	W	0/0			INA	CTIV	E (HA	MSTF	RING)		
Oct 1	at LAC	W	1/1	2	1	0.0	0	1	0	0	57	100%
Oct 8	Ari	W	1/1	4	3	0.0	0	1	1	0	60	100%
Oct 12	at Car	W	1/1	6	4	0.0	0	3	0	0	81	99%
Oct 23	Was	W	1/1	5	3	0.0	0	2	0	0	64	100%
Oct 29	SF	W	1/1	5	4	0.0	1	1	0	0	66	100%
Nov 5	Den	W	1/1	5	2	0.0	1	1	0	0	63	98%
Nov 19	at Dal	W	1/1	7	5	0.0	1	1	0	0	60	95%
Nov 26	Chi	W	1/1	1	1	0.0	0	0	0	0	55	100%
Dec 3	at Sea	L	1/1	7	5	0.0	0	0	0	0	60	97%
Dec 10	at LAR	W	1/1	7	7	0.0	0	0	0	1	48	100%
Dec 17	at NYG	W	1/1	13	8	0.0	0	1	0	0	88	100%
Dec 25	Oak	W	1/1	10	5	0.0	0	0	0	0	69	100%
Dec 31	Dal	L	0/0				11	NACT	IVE			
Totals			14/14	78	52	0.0	3	11	1	1	846	82%
					PLAY	OFFS						
Jan 13	Atl	W	1/1	8	8	1.0	0	1	0	0	63	100%
Jan 21	Min	W	1/1	4	3	0.0	0	1	0	0	67	100%
Feb 4	at NE	W	1/1	6	5	0.0	0	1	0	0	76	100%
Totals			3/3	18	16	1.0	0	3	0	0	206	100%





FR Snaps

Pct

100%

100%

98%

99%

100%

100%

100%

	2	016	GAMI	E-BY	-GAN	IE ST	ATIS	STIC	S (F	HI)		
Date	Opp)	GP/S	Tot	Solo	Sk	Int	PD	FF	FR	Snaps	Pct
Sep 11	Cle	W	1/1	3	3	0.0	1	0	0	0	50	96%
Sep 19	at Chi	W	1/1	4	4	0.0	0	0	0	0	50	96%
Sep 25	Pit	W	1/1	7	6	0.0	1	2	0	0	60	100%
Oct 9	at Det	L	1/1	13	9	0.0	0	0	0	0	61	100%
Oct 16	at Was	L	1/1	17	12	0.0	0	1	0	0	73	99%
Oct 23	Min	W	1/1	11	5	1.0	1	1	1	0	75	99%
Oct 30	at Dal	L	1/1	7	5	0.0	0	0	0	0	78	100%
Nov 6	at NYG	L	1/1	3	2	0.0	0	2	0	0	64	100%
Nov 13	Atl	W	1/1	6	3	0.0	0	1	0	0	50	100%
Nov 20	at Sea	L	1/1	7	3	0.0	0	2	0	0	67	100%
Nov 28	GB	L	1/1	9	4	0.0	0	0	0	0	71	100%
Dec 4	at Cin	L	1/1	9	6	0.0	0	0	0	0	64	100%
Dec 11	Was	L	1/1	7	5	0.0	0	0	0	0	48	100%
Dec 18	at Bal	L	1/1	7	6	0.0	0	0	0	0	58	100%
Dec 22	NYG	W	1/1	3	2	0.0	0	0	0	0	89	100%
Jan 1	Dal	W	1/1	4	3	0.0	0	1	0	0	56	100%
Totals		16/16	117	78	1.0	3	10	1	0	1014	99%	

Totals			16/16	117	78	1.0	3	10	1	0	1014	99%	Totals			16/16	106	73	0.0	1	5	3	1	1153	99%
Jan 1	Dal	W	1/1	4	3	0.0	0	1	0	0	56	100%	Jan 3	at SF	L	1/1	7	5	0.0	0	1	0	0	81	100%
Dec 22	NYG	W	1/1	3	2	0.0	0	0	0	0	89	100%	Dec 27	at Sea	W	1/1	2	2	0.0	0	2	0	0	73	100%
Dec 18	at Bal	L	1/1	7	6	0.0	0	0	0	0	58	100%	Dec 17	ТВ	W	1/1	15	10	0.0	0	1	0	0	81	100%
Dec 11	Was	L	1/1	7	5	0.0	0	0	0	0	48	100%	Dec 13	Det	W	1/1	3	2	0.0	0	0	0	0	71	100%
Dec 4	at Cin	L	1/1	9	6	0.0	0	0	0	0	64	100%	Dec 6	Ari	L	1/1	9	6	0.0	0	0	0	0	84	100%
Nov 28	GB	L	1/1	9	4	0.0	0	0	0	0	71	100%	Nov 29	at Cin	L	1/1	5	4	0.0	0	1	0	0	58	98%
Nov 20	at Sea	L	1/1	7	3	0.0	0	2	0	0	67	100%	Nov 22	at Bal	L	1/1	12	6	0.0	1	0	1	0	77	100%
Nov 13	Atl	W	1/1	6	3	0.0	0	1	0	0	50	100%	Nov 15	Chi	L	1/1	6	5	0.0	0	0	1	0	64	99%
Nov 6	at NYG	L	1/1	3	2	0.0	0	2	0	0	64	100%	Nov 8	at Min	L	1/1	8	8	0.0	0	0	0	0	72	100%

Date

Sep 13

Sep 20

Sep 27

Oct 4

Oct 11

Oct 25

Nov 1

Opp

Sea

Pit

at Ari

at GB

Cle

SF

at Was

W 1/1

L 1/1

L W

ı 1/1

W 1/1

W 1/1

GP/S

1/1

1/1

Tot Solo Sk Int PD FF

9

6

8

5 4

4 3 0.0 0

5 2

2

SEASON HIGHLIGHTS (Continued)

2014 - ST. LOUIS RAMS (16/16)

- Registered 5 PDs, 2 INTs, 2 FFs and 2 FRs
- Picked off Redskins QB Colt McCoy in the first quarter of a 24-0 win at Was. (12/7/14) and forced a fumble of RB Silas Redd in the fourth quarter

2013 - ST. LOUIS RAMS (16/16)

- Voted a special teams captain by his teammates and earned the starting job at free safety
- Notched the first INT of his career when he picked off Titans QB **Jake Locker** late in the fourth quarter vs. Ten. (11/3/13)
- Forced a fumble on a third-quarter kickoff return at Hou. (10/13/13) that was recovered and returned for a TD by Rams LB Darren Bates

2012 - ST. LOUIS RAMS (16/0)

- Made the opening-day roster after being undrafted out of Virginia and went on to play in all 16 games as a rookie. Saw most of his action on special teams, where he produced a career-high and team-leading 16 tackles
- Caught a 21-yard pass from Rams P Johnny Hekker on a fake punt in the second quarter at SF (11/11/12)

COLLEGE HIGHLIGHTS

Appeared in 43 games (31 starts) in his four-year career at Virginia and totaled 190 tackles (116 solo), including 10 TFL, 11 PDs, 6 INTs, 3 FFs and 1 FR

2015 GAME-BY-GAME STATISTICS (STL)

6

5

5

0 0.0 0

0.0

0.0 Λ

0.0 0 0 0

0 0

0.0 0 0 0 1 75

0

0

N N N

N

N

0

1

0

N 62

67

- Earned honorable mention All-ACC honors as a senior in 2011 after starting all 13 games and setting career highs with 7 PDs and 4 INTs. Tied a single-game school record with 3 INTs in a win at Maryland (11/5/11)
- Earned a starting job as a sophomore in 2009, opening all 11 games that he played while finishing 4th on the defense with a career-high 62 tackles (42 solo), 2 PDs, 2 FF and 1 FR

TRANSACTIONS

2012 Signed by StL as undrafted free agent

4/20/15 Re-signed by StL

3/9/16 Agreed to terms with PHI on 5-year contract

9/29/18 Placed on Injured Reserve (knee)

1/31/19 Agreed to terms with PHI on re-worked contract

through 2019



	2014 GAME-BY-GAME STATISTICS (PHI)														
Date	Opp)	GP/S	Tot	Solo	Sk	Int	PD	FF	FR	Snaps	Pct			
Sep 7	Min	L	1/1	9	6	0.0	0	0	0	0	59	100%			
Sep 14	at TB	W	1/1	5	5	0.0	1	0	0	0	57	100%			
Sep 21	Dal	L	1/1	7	4	0.0	0	1	0	0	55	98%			
Oct 5	at Phi	L	1/1	7	5	0.0	0	1	0	0	73	100%			
Oct 13	SF	L	1/1	6	6	0.0	0	0	1	0	63	94%			
Oct 19	Sea	W	1/1	6	3	0.0	0	0	0	0	71	100%			
Oct 26	at KC	L	1/1	6	2	0.0	0	0	0	0	49	74%			
Nov 2	at SF	W	1/1	8	6	0.0	0	0	0	0	65	97%			
Nov 9	at Ari	L	1/1	8	5	0.0	0	0	0	0	66	100%			
Nov 16	Den	W	1/1	3	2	0.0	0	2	0	0	69	100%			
Nov 23	at SD	L	1/1	7	5	0.0	0	0	0	1	63	100%			
Nov 30	Oak	W	1/1	2	1	0.0	0	0	0	1	78	100%			
Dec 7	at Was	W	1/1	3	3	0.0	1	0	1	0	56	100%			
Dec 11	Ari	L	1/1	9	5	0.0	0	1	0	0	68	100%			
Dec 21	NYG	L	1/1	3	2	0.0	0	0	0	0	71	100%			
Dec 28	at Sea	L	1/1	7	4	0.0	0	0	0	0	62	100%			
Totals			16/16	96	64	0.0	2	5	2	2	1025	99%			

	2013 GAME-BY-GAME STATISTICS (STL)														
Date	Opp)	GP/S	Tot	Solo	Sk	Int	PD	FF	FR	Snaps	Pct			
Sep 8	Ari	W	1/1	5	4	0.0	0	1	0	0	71	100%			
Sep 15	at Atl	L	1/1	7	6	0.0	0	0	0	0	64	100%			
Sep 22	at Dal	L	1/1	7	5	0.0	0	1	0	0	62	100%			
Sep 26	SF	L	1/1	4	3	0.0	0	0	0	1	69	100%			
Oct 6	Jax	W	1/1	3	3	0.0	0	1	0	0	60	100%			
Oct 13	at Hou	W	1/1	6	4	0.0	0	0	0	0	76	100%			
Oct 20	at Car	L	1/1	5	2	0.0	0	0	0	0	59	100%			
Oct 28	Sea	L	1/1	3	2	0.0	0	0	0	0	44	100%			
Nov 3	Ten	L	1/1	7	7	0.0	1	0	0	0	62	100%			
Nov 10	at Ind	W	1/1	2	2	0.0	0	1	0	0	73	99%			
Nov 24	Chi	W	1/1	8	7	0.0	1	1	0	0	76	96%			
Dec 1	at SF	L	1/1	4	3	0.0	0	0	0	1	67	100%			
Dec 8	at Ari	L	1/1	5	5	0.0	0	0	1	0	68	100%			
Dec 15	N0	W	1/1	8	7	0.0	0	0	0	0	85	99%			
Dec 22	ТВ	W	1/1	4	4	0.0	0	0	0	0	59	100%			
Dec 29	at Sea	L	1/1	9	4	0.0	0	1	0	0	65	100%			
Totals			16/16	87	68	0.0	2	6	1	2	1060	99%			



	2	012	GAMI	-BY	-GAM	IE ST	ATIS	STIC	S (S	TL)		
Date	Орј)	GP/S	Tot	Solo	Sk	Int	PD	FF	FR	Snaps	Pct
Sep 9	at Det	L	1/0	0	0	0.0	0	0	0	0	0	0%
Sep 16	Was	W	1/0	0	0	0.0	0	0	0	0	0	0%
Sep 23	at Chi	L	1/0	0	0	0.0	0	0	0	0	0	0%
Sep 30	Sea	W	1/0	0	0	0.0	0	0	0	0	0	0%
Oct 4	Ari	W	1/0	0	0	0.0	0	0	0	0	0	0%
Oct 14	at Mia	L	1/0	0	0	0.0	0	0	0	0	0	0%
Oct 21	GB	L	1/0	0	0	0.0	0	0	0	0	0	0%
Oct 28	NE	L	1/0	0	0	0.0	0	0	0	0	0	0%
Nov 11	at SF	Т	1/0	0	0	0.0	0	0	0	0	0	0%
Nov 18	NYJ	L	1/0	0	0	0.0	0	0	0	0	3	5%
Nov 25	at Ari	W	1/0	0	0	0.0	0	0	0	0	0	0%
Dec 2	SF	W	1/0	0	0	0.0	0	0	0	0	0	0%
Dec 9	at Buf	W	1/0	0	0	0.0	0	0	0	0	1	2%
Dec 16	Min	L	1/0	0	0	0.0	0	0	0	0	0	0%
Dec 23	at TB	W	1/0	0	0	0.0	0	0	0	0	0	0%
Dec 30	at Sea	L	1/0	0	0	0.0	0	0	0	0	0	0%
Totals			16/0	0	0	0.0	0	0	0	0	4	1%

WR BRAXTON MILLER 89



6-2 215 # 3rd Year

DOB: Nov. 30, 1992 (Age 26)

Huber Heights, Ohio



Wayne High School



Ohio State D3-16 (85th overall) by Houston Acquired: FA-18

BIRDSEED

Miller prepped at Wayne High School in Ohio, where he had a career record of 31-7 as a starting quarterback and led his team to the 2010 Division 1 state title game.

Miller was the starting quarterback for the Ohio State Buckeyes from 2011 to 2013, before being moved to wide reciever in 2015.

Miller is the son of Kelly and Kevin Miller, is the youngest of three siblings (Brion and Bailey) and has a son named Landon.

TRANSACTIONS

2016 Drafted by HOU in 3rd round

(85th overall)

Signed 4-year contract

12/13/16 Placed on Injured Reserve

(shoulder)

9/1/18 Waived by HOU

9/10/18 Signed by PHI to practice

squad

1/14/19 Signed by PHI to reserve/

future contract

Braxton Miller was signed to the Eagles practice squad in 2018 after spending the first two years of his NFL career with the Texans. Originally selected by Houston in the 3rd round (85th overall) of the 2016 NFL Draft, Miller played QB at Ohio State, where he was a two-time Heisman Trophy candidate and 2015 National Champion.

SEASON HIGHLIGHTS

2017 - HOUSTON TEXANS (11/3)

- Finished with career highs in receptions (19), receiving yards (162), receiving average (8.5) and tied his career high in TDs (one) in 11 games
- Hauled in a 1-yard TD for his first score of the season and second of his career vs. Cle. (10/15/17)
- Produced a career-high with 5 receptions for 43 yards at Bal. (11/27/17)
- Hauled in 4 passes for a career-high 71 yards at Ten. (12/3/17), including a careerlong 57-yard reception

2016 - HOUSTON TEXANS (10/6)

 Notched 5 receptions and 26 yards and caught his first career TD on a 12-yard pass from QB Brock Osweiler at Oak. (11/21/16)

COLLEGE HIGHLIGHTS

- Holds the Ohio State record with 88 total TDs while also finishing among the school's greats with 8,609 yards of total offense (2nd at Ohio State), 3,314 rushing yards (6th) and 33 rushing TDs, 5,295 yards passing (8th) and 52 TDs (4th)
- Finished his career as a CFP National Champion (2015), Sugar Bowl Champion (2015), Fiesta Bowl Champion (2016) and Big Ten Champion (2014)
- A two-time All-Big Ten First Team selection (2012, 2013) and the only player ever to be named two-time Big Ten Offensive Player of the Year (2012, 2013). Also a two-time Heisman Trophy candidate (5th 2012, 9th 2013)



WR BRAXTON MILLER 89



	CAREER STATISTICS														
				RE	CEIVIN	G		OFF SNAPS							
Year	Team	GP/S	Rec	Yds	Avg	Lg	TD	No	Pct						
2016	Houston	10/6	15	99	6.6	12	1	379	34%						
2017	Houston	11/3	19	162	8.5	57	1	426	39%						
Totals	Totals 21/9			261	7.7	57	2								

ADDITIONAL STATISTICS

Kickoff Returns: 3-41 (13.7 avg.) - 2016 (3-41)

Punt Returns: <u>4-13</u> (3.3 avg.) - 2017 (3-12), 2016 (1-1)

Rushing: 4-1 (0.3 avg.) - 2017 (1-1), 2016 (3-0)

	CAREER	HIGHS
Receptions	5	2x, last: 11/27/17 at Bal.
Receiving Yards	71	12/3/17 at Ten.
Receiving Long	57	12/3/17 at Ten.
Receiving TDs	1	2x, last: 10/15/17 vs. Cle.



	201	7 GA	ME-BY	/-GAN	IE ST	ATIST	ICS (I	HOU))		
					RE	CEIVIN	G		SN	APS	
Date	Орр		GP/S	Rec	Yds	Avg	Lg	TD	No	Pct	
Sep 10	Jax	L	1/0	0	0			0	63	80%	
Sep 14	at Cin	W	1/1	2	10	5.0	8	0	63	96%	
Sep 24	at NE	L	1/0	1	15	15.0	15	0	37	52%	
Oct 1	Ten	W	0/0			11	NACTIV	E			
Oct 8 KC L 0/0 INACTIVE											
Oct 15 Cle W 1/0 2 -5 -2.5 1 1 7 11%											
Oct 29	at Sea	L	1/0	0	0			0	3	4%	
Nov 5	Ind	L	0/0			11	NACTIV	E		•	
Nov 12	at LAR	L	1/0	0	0			0	20	29%	
Nov 19	Ari	W	1/0	2	14	7.0	11	0	61	87%	
Nov 27	at Bal	L	1/1	5	43	8.6	19	0	54	79%	
Dec 3	at Ten	L	1/0	4	71	17.8	57	0	30	37%	
Dec 10	SF	L	0/0		IN	ACTIVE	(CONC	USSIC	N)		
Dec 17	at Jax	L	0/0		IN	ACTIVE	(CONC	USSIC	N)		
Dec 25	Pit	L	1/0	1	5	5.0	5	0	33	60%	
Dec 31	at Ind	L	1/1	2	9	4.5	5	0	55	100%	
Totals			11/3	19	162	8.5	57	1	426	39%	

	2010	6 GA	ME-B\	Y-GAN	IE ST	ATIST	ICS (HOU)			
					RE	CEIVIN	G		SN	APS	
Date	Орр		GP/S	Rec	Yds	Avg	Lg	TD	No	Pct	
Sep 11	Chi	W	1/1	1	6	6.0	6	0	52	69%	
Sep 18	KC	W	1/1	1	3	3.0	3	0	20	28%	
Sep 22	at NE	L	0/0		11	IACTIV	E (HAM	STRIN	IG)		
Oct 2 Ten W 0/0 INACTIVE (HAMSTRING)											
Oct 9 at Min L 1/0 1 12 12.0 12 0 14 229											
Oct 16	Ind	W	1/0	2	13	6.5	10	0	56	79%	
Oct 24	at Den	L	1/0	0	0			0	5	7%	
Oct 30	Det	W	1/0	3	18	6.0	12	0	31	46%	
Nov 13	at Jax	W	1/1	1	10	10.0	10	0	47	75%	
Nov 21	at Oak	L	1/1	5	25	5.0	12	1	66	87%	
Nov 27	SD	L	1/1	1	12	12.0	12	0	61	88%	
Dec 4	at GB	L	1/1	0	0			0	27	41%	
Dec 11	at Ind	W	0/0		II	NACTIV	E (SHO	ULDE	R)		
Dec 18	Jax	W	0/0		INJUF	ED RES	SERVE	(SHOL	JLDER)		
Dec 24	Dec 24 Cin W 0/0 INJURED RESERVE (SHOULDER)										
Jan 1	at Ten	L	0/0		INJUF	ED RE	SERVE	(SHOL	JLDER)		
Totals			10/6	15	99	6.6	12	1	379	34%	

DE SHAREEF MILLER 76



6-4|254 ® Rookie

DOB: March 14, 1997 (Age 22)

Philadelphia, Pennsylvania

George Washington 🏠 High School



Penn State D4-19 (138th overall) by Philadelphia

MOST TACKLES FOR LOSS

PENN STATE PLAYERS (2017-18)

26.5	Shareef Miller
22.0	Yetur Gross-Matos
14.5	Kevin Givens
13.0	Shaka Toney
12.5	Robert Windsor

BIRDSEED

A native of Philadelphia, Miller earned *Philadelphia Inquirer* first-team All-Southeastern Pennsylvania honors during his final prep season at George Washington High School in 2014.

Prior to transferring to George Washington. Miller played at Frankford High School where he was named All-Southeastern Pennsylvania first-team.

Miller is the son of Tekeya Cook and has five siblings: Najier, Destiny, Sharde, Tayda and Jaydua. At Penn State, he majored in rehabilitation and human services.



@Sacks5thReef



@48mill

A 4th round selection (138th overall) by the Eagles in the 2019 NFL Draft, Shareef Miller was regarded as one of the top defensive ends in the Big Ten during his three seasons at Penn State. A member of the 2018 Bednarik Award preseason watch list, Miller compiled 100 tackles (58 solo), 31.5 TFL and 14.5 sacks in 40 career games.

MOST SACKS

PENN STATE PLAYERS (2017-18)

Shareef Miller	13.0
Shareer Miller	13.0
Yetur Gross-Matos	9.5
Kevin Givens	8.5
Shaka Toney	8.5
Robert Windsor	8.5

COLLEGE HIGHLIGHTS

- In 40 career games, registered
 100 tackles (58 solo), 31.5 TFL,
 14.5 sacks, 1 FF and 2 FRs
- A team co-MVP as a junior in 2018, earned third-team All-Big Ten honors after recording single-season career highs in tackles (41), TFL (15 2nd on team) and sacks (7.5 2nd on team) in 13 starts. Was named to the Bednarik Award preseason watch list
- Was voted as a third-team All-Big Ten honoree by the media and Phil Steele as a sophomore in 2017, where he tallied 37 tackles (20 solo), 11 TFL, 5 sacks, 1 FF and 1 FR in 13 games (12 starts)
- Appeared in all 14 games as a redshirt freshman in 2016, recording 5.5 TFL and 2 sacks

TRANSACTIONS

2019

Drafted by PHI in 4th round (138th overall) Signed 4-year contract

Miller finished 2nd on Penn State's defense in TFL (15) and sacks (7.5) as a junior in 2018.

DE SHAREEF MILLER 76



	COLLEGE STATISTICS															
TACKLES									PASS DEFENSE						FUMBLES	
Year	Team	GP/S	Total	Solo	Asst	TFL	Sacks	Int	Yds	Lg	TD	PD	QPH	FF	FR	
2016	Penn State	14/0	22	13	9	5.5	2.0	0	0		0	0		1	0	
2017	Penn State	13/13	37	20	17	11.0	5.0	0	0		0	0		0	1	
2018	Penn State	13/13	41	25	16	15.0	7.5	0	0		0	0		0	1	
Totals 40/26 100 58 42 31.5 14.5					0	0		0	0		1	2				

CB JALEN MILLS 31



6-0 | 191 # 4th Year

DOB: April 6, 1994 (Age 25)

DeSoto, Texas



DeSoto High School



Louisiana State D7a-16 (233rd overall) by Philadelphia

THREE-STEP DROP

First job: Sold a local newspaper doorto-door when he was 14

Bucket list: Go on a safari, scuba dive with sharks, travel to Australia, Dubai and Paris

Desired talent: Be a genius. "I would want to be the next Albert Einstein."

Player he models his game after: Texans S Tyrann Mathieu

First jersey: Allen Iverson, Philadelphia 76ers (black jersey)

Favorite athletes growing up: Allen Iverson, Tracy McGrady, Roy Jones Jr.

Favorite athletes to watch now: LeBron James, Derrick Rose, Usain Bolt. Serena Williams

Favorite movies: Belly, Finding Nemo, Paid in Full, Scarface

Favorite music: Future, Kodak Black, Lil Uzi Vert, Young Thug

Favorite meal: Shrimp and rice

Originally selected by the Eagles in the 7th round (233rd overall) of the 2016 NFL Draft, Jalen Mills earned a starting role on Philadelphia's defense in 2017, when he tied for the team lead with 22 PDs, ranked 2nd with 86 total tackles and tied for 2nd with 3 INTs (including 1 TD). Mills was a four-year starter at LSU, where he earned All-America honors in 2015.

MOST PASSES DEFENSED

EAGLES PLAYERS IN 2018

Ronald Darby	18
Jalen Mills	14
Malcolm Jenkins	11
Corey Graham	9
Avonte Maddox	7

SEASON HIGHLIGHTS

2018 - PHILADELPHIA EAGLES (8/8, 0/0)

- Totaled 50 tackles (40 solo), 2 TFLs and 14 PDs in his third season with the Eagles. Missed the second half of the season due to injury (foot)
- Registered 9 tackles (8 solo) and recorded 3 PDs at NYG (10/11/18)
- Recorded a career-high 4 PDs vs.
 Ind. (9/23/18) and added 5 solo tackles

2017 - PHILADELPHIA EAGLES (15/15, 3/3)

- As Philadelphia held a 15-10 lead with just over a minute remaining in the Divisional Playoff vs. Atl. (1/13/18), blanketed Falcons WR Julio Jones on fourth-and-goal and forced an incompletion in the corner of the end zone to seal the win. Led the defense with a career-high-tying 3 PDs
- Tied for the team lead with 22 PDs, ranked 2nd with 86 total tackles and tied for 2nd with 3 INTs
- Named NFC Defensive Player of the Week after posting a 37-yard INT-TD (49ers QB C.J. Beathard) in the win vs. SF (10/29/17). Marked his first career TD. Became the first Eagle to win the award since 2007

CB JALEN MILLS 31



							CARE	ER STA	ATISTI	CS								
					TACKLES	;				PASS D	EFENSE			ı	FUMBLE	S	DEF 9	SNAPS
Year	Team	GP/S	Total	Solo	Asst	TFL	Sacks	Int	Yds	Lg	TD	PD	QPH	FF	FR	Yds	No	Pct
2016	Philadelphia	16/2	67	55	12	0	0.0	0	0		0	10	0	0	0	0	661	65%
2017	Philadelphia	15/15	86	68	18	1	0.0	3	53	37t	1	22	0	0	0	0	932	90%
2018	Philadelphia	8/8	50	40	10	2	0.0	0	0		0	14	0	0	0	0	457	44%
Totals		39/25	203	163	40	3	0.0	3	53	37t	1	46	0	0	0	0		
								PLAYO	FFS									
2017	Philadelphia	3/3	15	11	4	0	0.0	0	0		0	6	0	0	0	0	206	100%
2018	2018 Philadelphia 0/0 PLACED ON INJURED RESERVE (FOOT) ON 12/8/18																	
Totals		3/3	15	11	4	0	0.0	0	0		0	6	0	0	0	0		
	ADDITIONAL STATISTICS																	

INI-IUS: 37-yard INI-II	J vs. San Fran	CISCO (10/29/1	/) (49ers U	(B C.J. Beatnard)

	CAREER HIGHS								
Tackles	12	9/24/17 vs. NYG							
Sacks									
INTs	1	3x, last: 10//29/17 vs. SF							
PDs	4	9/23/18 vs. Ind.							
FFs									
FRs									



SEASON HIGHLIGHTS (Continued)

- Tallied his 2nd INT of the season at Car. (10/12/17) when he picked off Panthers QB Cam Newton deep in Eagles territory late in the fourth quarter
- Earned a starting job in his second season and recorded his first career INT in the season opener at Was. (9/10/17). With the Eagles clinging to a 2-point lead and the Redskins threatening to score in the fourth quarter, picked off a Kirk Cousins pass on the goal line

2016 - PHILADELPHIA EAGLES (16/2)

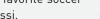
- Finished his rookie campaign tied for 4th on the Eagles defense with 10 PDs and ranked 5th with 67 total tackles
- Made the first start of his career at Was. (10/16/16) and recorded 7 tackles (5 solo) and 1 PD
- Had 2 tackles and 1 PD in his NFL debut vs. Cle. (9/11/16)

COLLEGE HIGHLIGHTS

- Played in 7 games as a senior in 2015 after breaking his ankle in the preseason. Was a first-team All-America selection by CBS Sports after finishing the season with 30 tackles, 1.0 sack and 3 PDs
- As a junior in 2014, started 12 games at safety and one at nickelback and tallied 62 tackles, 1 INT and 5 PDs

FÚTBOL FAN

A big soccer fan to this day, Mills played left midfield and left forward in high school. He attended the COPA America Centenario games at Lincoln Financial Field in the 2016 offseason and says if he could play any other sport he would be a forward for the U.S. national team. His favorite soccer players are Cristiano Ronaldo and Lionel Messi.



BIRDSEED

Mills is the son of Kisa Mills and has an older brother, Jaquan, and a dog, a Morkie named Baby. Mills spent one season at DeSoto (TX) High School and helped lead his team to a 10-2 record as a senior, after transferring from Lancaster High School. He moved to WR and QB before switching to the secondary as a junior in high school.



@greengoblin

CB JALEN MILLS 31



	2	018	GAMI	E-BY	-GAN	IE ST	ATIS	STIC	S (F	HI)		
Date	Орј)	GP/S	Tot	Solo	Sk	Int	PD	FF	FR	Snaps	Pct
Sep 6	Atl	W	1/1	6	6	0.0	0	2	0	0	67	96%
Sep 16	at TB	L	1/1	7	6	0.0	0	0	0	0	58	100%
Sep 23	Ind	W	1/1	5	5	0.0	0	4	0	0	55	93%
Sep 30	at Ten	L	1/1	6	3	0.0	0	1	0	0	71	100%
Oct 7	Min	L	1/1	9	5	0.0	0	3	0	0	62	100%
Oct 11	at NYG	W	1/1	9	8	0.0	0	3	0	0	63	97%
Oct 21	Car	L	1/1	7	7	0.0	0	1	0	0	58	98%
Oct 28	at Jax	W	1/1	1	0	0.0	0	0	0	0	23	36%
Nov 11	Dal	L	0/0				INAC	TIVE	(F00	T)		
Nov 18	at NO	L	0/0				INAC	TIVE	(F00	T)		
Nov 25	NYG	W	0/0				INAC	TIVE	(F00	T)		
Dec 3	Was	W	0/0				INAC	TIVE	(F00	Τ)		
Dec 9	at Dal	L	0/0			INJU	IRED	RESE	RVE	(F00	T)	
Dec 16	at LAR	W	0/0			INJU	IRED	RESE	RVE	(F00	T)	
Dec 23	Hou	W	0/0			INJU	RED	RESE	RVE	(F00	Τ)	
Dec 30	at Was	W	0/0			INJU	IRED	RESE	RVE	(F00	T)	
Totals			8/8	50	40	0.0	0	14	0	0	457	44%
				PLAYOFFS								
Jan 6	at Chi	W	0/0			INJU	RED	RESE	RVE	(F00	T)	
Jan 13	at NO	L	0/0			INJU	IRED	RESE	RVE	(F00	T)	
Totals			0/0	0	0	0.0	0	0	0	0	0	0%



COLLEGE HIGHLIGHTS (Continued)

- Picked up 67 tackles, 3.0 sacks and 3 INTs (tied for the team lead) over 13 starts as a sophomore in 2013
- Earned 2012 Freshman First-Team All-America honors after starting all 13 games at cornerback and finishing 4th on the team with 57 total tackles, while adding 2 INTs and 5 PDs

TRANSACTIONS

2016 Drafted by PHI in 7th round (233rd overall)

Signed 4-year contract

12/8/18 Placed on Injured Reserve (foot)

	2	017	GAME	-BY	GAM	IE ST	ATIS	STIC	S (P	HI)		
Date	Opp	,	GP/S	Tot	Solo	Sk	Int	PD	FF	FR	Snaps	Pct
Sep 10	at Was	W	1/1	9	9	0.0	1	2	0	0	63	100%
Sep 17	at KC	L	1/1	2	2	0.0	0	0	0	0	53	100%
Sep 24	NYG	W	1/1	12	11	0.0	0	2	0	0	69	100%
Oct 1	at LAC	W	1/1	5	3	0.0	0	1	0	0	57	100%
Oct 8	Ari	W	1/1	6	5	0.0	0	3	0	0	58	97%
Oct 12	at Car	W	1/1	5	3	0.0	1	1	0	0	81	99%
Oct 23	Was	W	1/1	6	6	0.0	0	0	0	0	64	100%
Oct 29	SF	W	1/1	8	5	0.0	1	2	0	0	61	92%
Nov 5	Den	W	1/1	4	3	0.0	0	2	0	0	64	100%
Nov 19	at Dal	W	1/1	8	7	0.0	0	3	0	0	63	100%
Nov 26	Chi	W	1/1	2	2	0.0	0	1	0	0	44	80%
Dec 3	at Sea	L	1/1	7	5	0.0	0	1	0	0	60	97%
Dec 10	at LAR	W	1/1	0	0	0.0	0	0	0	0	48	100%
Dec 17	at NYG	W	1/1	4	3	0.0	0	2	0	0	85	97%
Dec 25	0ak	W	1/1	8	4	0.0	0	2	0	0	62	90%
Dec 31	Dal	L	0/0			I	NACT	IVE (ANKL	.E)		
Totals			15/15	86	68	0.0	3	22	0	0	932	90%
					PLAY	OFFS						
Jan 13	Atl	W	1/1	1	1	0.0	0	3	0	0	63	100%
Jan 21	Min	W	1/1	5	4	0.0	0	1	0	0	67	100%
Feb 4	at NE	W	1/1	9	6	0.0	0	2	0	0	76	100%
Totals			3/3	15	11	0.0	0	6	0	0	206	100%

	2	016	GAMI	E-BY	-GAN	IE ST	ATIS	STIC	S (F	HI)		
Date	Орј)	GP/S	Tot	Solo	Sk	Int	PD	FF	FR	Snaps	Pct
Sep 11	Cle	W	1/0	2	2	0.0	0	1	0	0	12	23%
Sep 19	at Chi	W	1/0	6	6	0.0	0	1	0	0	43	83%
Sep 25	Pit	W	1/0	8	7	0.0	0	0	0	0	53	88%
Oct 9	at Det	L	1/0	4	4	0.0	0	1	0	0	24	39%
Oct 16	at Was	L	1/1	7	5	0.0	0	1	0	0	73	99%
Oct 23	Min	W	1/0	4	4	0.0	0	1	0	0	27	36%
Oct 30	at Dal	L	1/0	4	3	0.0	0	1	0	0	47	60%
Nov 6	at NYG	L	1/0	2	1	0.0	0	0	0	0	36	56%
Nov 13	Atl	W	1/1	7	6	0.0	0	1	0	0	50	100%
Nov 20	at Sea	L	1/0	1	0	0.0	0	0	0	0	40	60%
Nov 28	GB	L	1/0	5	5	0.0	0	2	0	0	49	69%
Dec 4	at Cin	L	1/0	4	2	0.0	0	0	0	0	23	36%
Dec 11	Was	L	1/0	1	1	0.0	0	0	0	0	40	83%
Dec 18	at Bal	L	1/0	3	3	0.0	0	0	0	0	34	59%
Dec 22	NYG	W	1/0	9	6	0.0	0	0	0	0	66	74%
Jan 1	Dal	W	1/0	0	0	0.0	0	0	0	0	44	79%
Totals			16/2	67	55	0.0	0	9	0	0	661	65%

TE JOSHUA PERKINS 83



6-3 223 # 3rd Year

DOB: Aug. 5, 1993 (Age 25)

Cerritos.

Gahr **High School**



Washington UDFA ('16) by Atlanta **Acquired: FA-18**

BIRDSEED

Perkins attended Gahr (CA) High School and during his senior year he was a firstteam all-area selection after catching 70 passes for 1,072 yards and 11 TDs. In the top game of his senior year, Perkins caught 12 passes for 170 yards and 2 TDs.





@lifesonlyperk O @lifesonlyperk

THREE-STEP DROP

Hobbies: Playing video games, basketball and hanging out with friends

Surprisingly good at: "I can sign, a little bit."

Favorite meals: "I like soul food - yams, fried chicken, greens and jambalaya."

Favorite movies: The Wood, Friday and Avatar

Favorite TV shows: The Fresh Prince of

Bel-Air and Martin

Joshua Perkins was originally signed by the Eagles to a reserve/future contract in 2018 after spending the previous two years on the Falcons practice squad and active roster. Perkins, who broke into the NFL as an undrafted free agent with Atlanta in 2016, played collegiately at the University of Washington, where he earned All-Pac-12 honors as a senior in 2015.

Perkins has seen action in 20 career NFL games (including playoffs). In 2018, he appeared in a career-high 9 games (1 start) with the Eagles.

Perkins was an All-Pac-12 honoree at the University of Washington, where he totaled 66 receptions for 911 yards (13.8 avg.) and 9 TDs in 27 career games.

SEASON HIGHLIGHTS

2018 - PHILADELPHIA EAGLES (9/1, 0/0)

Posted career highs in receptions (4) and receiving yards (57) at TB (9/16/18), including a career-long 30-yard catch from Nick Foles in the fourth quarter

2016 - ATLANTA FALCONS (8/1, 3/0)

- Caught his first career TD on a 26-yard pass from Matt Ryan to cap Atlanta's opening drive at Car. (12/24/16)
- Recorded his first career catch in the first guarter vs. SF (12/18/16). Pulled in an 8-yard reception to set up a 5-yard TD by **Devonta** Freeman

COLLEGE HIGHLIGHTS

- Totaled 66 receptions for 911 yards (13.8 avg.) and 9 TDs in 27 career games at Washington
- Played in all 13 games (8 starts) as a senior in 2015, earning honorable mention All-Pac-12 accolades. Also named a midseason All-America first-teamer by Sl.com



TE JOSHUA PERKINS 83

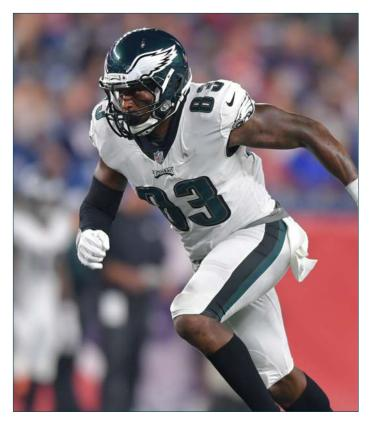


	CAREER STATISTICS								
				OFF S	NAPS				
Year	Team	GP/S	Rec	Yds	Avg	Lg	TD	No	Pct
2016	Atlanta	8/1	3	42	14.0	26t	1	72	7%
2018	Philadelphia	9/1	5	67	13.4	30	0	95	9%
Totals		17/2	8	109	13.6	30	1		
			PLAY	OFFS					
2016	Atlanta	3/0	0	0			0	11	6%
2018	Philadelphia		PLACEI	ON IF	(KNE	E) ON ′	11/16/18	3	
Totals		0	0			0			

ADDITIONAL STATISTICS

Special Teams Tackles: 5 - 2018 (3), 2016 (2)

	CAREER HIGHS									
Receptions	4	9/16/18 at TB								
Receiving Yards	57	9/16/18 at TB								
Receiving Long	30	9/16/18 at TB								
Receiving TDs	1	12/24/16 at Car.								



TRANSACTIONS

2016 Signed by ATL as UDFA

9/2/17 Waived by ATL

9/3/17 Signed by ATL to practice squad

10/11/17 Released by ATL

1/15/18 Signed by PHI to reserve/future contract11/16/18 Placed on Injured Reserve (knee)

	201	8 GA	ME-B	Y-GAN	NE ST	ATIST	ics (PHI)			
					RE	ECEIVING SNAPS					
Date	Орр		GP/S	Rec	Yds	Avg	Lg	TD	No	Pct	
Sep 6	Atl	W	1/0	0	0			0	4	6%	
Sep 16	at TB	L	1/0	4	57	14.3	30	0	26	33%	
Sep 23	Ind	W	1/1	1	10	10.0	10	0	31	38%	
Sep 30	at Ten	L	1/0	0	0 0 0 8						
Oct 7	Min	L	1/0	0	0 0 0						
Oct 11	at NYG	W	1/0	0	0	11	15%				
Oct 21	Car	L	1/0	0	0			0	7	10%	
Oct 28	at Jax	W	1/0	0	0			0	7	11%	
Nov 11	Dal	L	1/0	0	0			0	0	0%	
Nov 18	at NO	L	0/0		INJ	URED I	RESER'	VE (KN	IEE)		
Nov 25	NYG	W	0/0		INJ	URED I	RESER'	VE (KN	IEE)		
Dec 3	Was	W	0/0		INJ	URED I	RESER'	VE (KN	IEE)		
Dec 9	at Dal	L	0/0		INJ	URED I	RESER'	VE (KN	IEE)		
Dec 16	at LAR	W	0/0		INJ	URED I	RESER'	VE (KN	IEE)		
Dec 23	Hou	W	0/0		INJ	URED I	RESER'	VE (KN	IEE)		
Dec 30	at Was	W	0/0		INJ	URED I	RESER'	VE (KN	IEE)		
Totals			9/1	5	67	13.4	30	0	95	9%	
				PLAY	OFFS						
Jan 6	at Chi	W	0/0		INJ	URED I	RESER'	VE (KN	IEE)		
Jan 13	at NO	L	0/0		INJ	URED I	RESER'	VE (KN	IEE)		
Totals 0/0 0 0 0 0 0%										0%	

					RE	CEIVIN	G		SNAPS				
Date	Орр		GP/S	Rec	Yds	Avg	Lg	TD	No	Pct			
Sep 11	ТВ	L	0/0			11	NACTIV	E					
Sep 18	at Oak	W	0/0			11	NACTIV	E					
Sep 26	at NO	W	0/0			11	NACTIV	E					
Oct 2	Car	W	0/0			11	NACTIV	E					
Oct 9	at Den	W	0/0			11	NACTIV	E					
Oct 16	at Sea	L	0/0			11	NACTIV	E					
Oct 23	SD	L	0/0			11	NACTIV	E					
Oct 30	GB	W	0/0	INACTIVE									
Nov 3	at TB	W 1/0		0	0			0	8	11%			
Nov 13	at Phi	L	1/0	0	0			0	4	8%			
Nov 27	Ari	W	1/0	0	0			0	3	4%			
Dec 4	KC	L	1/0	0	0			0	1	1%			
Dec 11	at LAR	W	1/0	0	0			0	5	9%			
Dec 18	SF	W	1/0	1	8	8.0	8	0	10	15%			
Dec 24	at Car	W	1/1	2	34	17.0	26t	1	27	43%			
Jan 1	N0	W	1/0	0	0			0	14	23%			
Totals 8/1				3	42	14.0	26t	1	72	7%			
				PLAY	OFFS								
Jan 14	Sea	W	1/0	0	0			0	7	10%			
Jan 22	GB	W	1/0	0	0			0	4	73%			
Feb 5	NE	L	1/0	0	0			0	0	0%			
Totals			3/0	0	0			0	11	6%			

T JASON PETERS 71





DOB: Jan. 22, 1982 (Age 37)

Queen City, 🌣 Texas

> **Queen City High School**



Arkansas UDFA ('04) by Buffalo Acquired: T-Buf-09

THREE-STEP DROP

Hobbies: Dominoes, fishing, camping in Texas and DJing

Favorite teams/athletes growing up: Buffalo Bills, Texas Rangers, Bruce Smith

First jersey: Shaquille O'Neal, Magic

First job: Working the grill at a Wendy's in Atlanta, TX. "After practice, I would ride three miles on my bike to get to work."

If he could play another sport: Pitcher, New York Yankees

Best player he ever faced:
Dwight Freeney. "He'll change the
whole game around if you can't
block him."

Talent he'd like to have: To be an engineer for Microsoft and invent something as impactful as the Internet In 2000, Jason Peters was a redshirt defensive lineman laboring on Arkansas' scout team. In 2004, he was an undrafted rookie tight end working to earn playing time in Buffalo. Now, he is a nine-time Pro Bowl and six-time All-Pro offensive

tackle who is building his resume for a spot in the Pro Football Hall of Fame. Widely regarded as the best offensive tackle in the NFL, the 16-year veteran has anchored the Eagles offensive line since he was acquired in a trade with Buffalo in 2009.

AΡ	AΡ	AP	AP	AΡ
2007	2008	2010	2011	2013
AP	PRO BOWL	PRO BOWL	PRO BOWL	PROBOWL
2014	2008	2009	2010	2011
2012	2014	2015	2016	PRO BOWL 2017

PRO BOWL BERTHS

EAGLES ALL-TIME HISTORY



CHUCK BEDNARIK

Z

JASON Peters



BRIAN DAWKINS



REGGIE WHITE



DONOVAN McNabb



PETE PIHOS 6

EAGLES ALL-TIME TACKLES



JASON PETERS



TRA THOMAS



BOB BROWN



FRANK KILROY

T JASON PETERS 71





AN UNCONVENTIONAL PATH

Peters originally signed with the Buffalo Bills in 2004 as a tight end with a signing bonus of \$5,000. He went undrafted despite an impressive workout at the combine, which included a 4.8 time in the 40-yard dash.

He began the 2004 season on the Bills practice squad, but was elevated to the 53-man roster in November and saw action at both tight end and offensive tackle. In a Dec. 19 contest at Cincinnati, Peters started his first career NFL game when the team opened up in a two-TE set. During the contest, he blocked a punt and recovered it in the end zone for a TD (pictured above).

In 2005, Peters made the transition from tight end to tackle and credits former Bills coach **Mike Mularkey** for the career-changing move. "Offensive line was one of our weak points and I remember wanting to get on the field any way I could. Coach Mularkey told me about it and Mouse (offensive line coach **Jim McNally**) and I got to work."

Peters officially made the switch to tackle in the middle of the season and started the final nine games of the year at RT. He went on to open the 2006 season as the starting RT and switched to LT for the final nine games of the season. That year, he was named to Peter King's SI.com All-Pro team. After proving to be the Bills' most dominant offensive lineman in 2006, Peters opened 15 contests at LT in 2007 and garnered Pro Bowl honors for the first time in his career.

In 2009, the Eagles acquired Peters in a trade with Buffalo in exchange for a first-round draft pick in 2009, a fourth-round pick in 2009 and a sixth-round pick in 2010. Since then, Peters has made the Pro Bowl seven times, marking the second-most Pro Bowl berths in franchise history.

EARLY ATHLETICISM

As a 9-year old, Peters was taken out of a baseball game after the umpire and opposing coach were convinced he was too old to play in the league. "I struck out 9 batters in the first three innings. My mother had to go home and get my birth certificate before I was allowed back in the game. After I did, I hit a home run."

Peters attended Queen City (TX) High School and earned All-District and All-Area honors as a defensive end. He also lettered in basketball, averaging 18.4 points per game to garner All-District and All-Area honors.



CUSTOM WHEELS

Peters owns a business in Shreveport, LA, named Greedy Boy Customs. "We do custom car work or on really anything with wheels," said Peters. "We've actually done work on a few golf carts." ... Thanks to his grandfather, Dallas Wiggins, buying and restoring cars has been a passion in Jason's life. "He used to take all these old cars and fix them up. When I was little, I was always hanging around watching him and my uncle, and I got hooked."



BRAND JORDAN

Peters started a collection of Jordans in 2006 and now has a collection of over 2,500 that he displays in one closet in his home. His personal favorites are the "black and red 13's."

BIRDSEED

Full name is Jason Raynard Peters. His mother is Teledeo (pronounced Toledo) Simington and his stepfather is Ivory Simington. He has two sisters, Ivy and Chrissy.

Jason is quick to name his mother as the hero in his life, "My mom means everything to me. I definitely wouldn't be where I am today without her. She worked multiple jobs so she could provide for us. In the last year or so she lost over 100 pounds before undergoing two knee replacement surgeries. Now she's doing so much better. She continues to be such a big inspiration to me."

He is single and resides in South Jersey and in Atlanta, TX. He has a son, Jayshaun, who plays football, baseball, and basketball. Majored in vocational education at Arkansas.

T JASON PETERS 71

-	

		CARE	ER STA	TISTICS	S					
				STARTS		OFF S	NAPS			
Year	Team	GP/S	LT	RT	TE	No	Pct			
2004	Buffalo	5/1	0	0	1	N/A	N/A			
2005	Buffalo	16/10	0	9	1	N/A	N/A			
2006	Buffalo	16/16	9	7	0	N/A	N/A			
2007	Buffalo	15/15	15	N/A	N/A					
2008	Buffalo	13/13	13	0	N/A	N/A				
2009	Philadelphia	15/15	15	0	N/A	N/A				
2010	Philadelphia	13/13	13	0	N/A	N/A				
2011	Philadelphia	14/14	14	0	0	N/A	N/A			
2012	Philadelphia	0/0	PLA	ACED ON I	R (ACHILI	ES) (8/27/12)				
2013	2013 Philadelphia		16	0	0	0 1018				
2014	Philadelphia	16/16	16	0	0	1146	97%			
2015	Philadelphia	14/14	14	0	0	760	66%			
2016	Philadelphia	16/16	16	0	0	1100	97%			
2017	Philadelphia	7/7	7	0	0	422	37%			
2018	Philadelphia	16/16	16	0	0	868	79%			
Totals		192/182	164	16	2					
PLAYOFFS										
2009	Philadelphia	1/1	1	0	0	N/A	N/A			
2010	Philadelphia	1/1	1	0	0	N/A	N/A			
2013	Philadelphia	1/1	1	0	0	58	100%			
2018	Philadelphia	2/2	2	0	0	105	88%			
Totals		5/5	5	0	0					



CAREER HIGHLIGHTS

- With his 9th Pro Bowl selection and 7th as an Eagle in 2016, Peters has garnered the second-most Pro Bowl nods in team history behind Chuck Bednarik (eight)
- Earned Associated Press All-Pro honors following the 2007, '08, '10, '11, '13 and '14 campaigns. Was named to the first team in 2011 and 2013
- Joined Frank "Bucko" Kilroy (1953-55) as the only two offensive linemen in franchise history to earn a Pro Bowl berth in three consecutive years
- Since Peters' first Pro Bowl selection in 2007, only Joe Thomas (10) has been selected to as many Pro Bowls as an offensive lineman
- Has two career touchdowns: Blocked a punt and recovered it in the end zone (12/19/04 at Cin.) and caught J.P. Losman's first career TD pass (9/11/05 vs. Hou.)
- In 2014, was named a second-team *AP* **All-Pro** and garnered All-NFC honors from the Pro Football Writers of America
- Was part of an Eagles offensive line in 2013 that blocked for the NFL's leading rusher, **LeSean McCoy**, who finished with a franchise-best 1,607 rushing yards. Also helped the Eagles set a team record with 6,676 total yards and record the second-most points in franchise history (442)

COLLEGE HIGHLIGHTS

- Left Arkansas after his junior season. Played in 36 games and caught 28 passes for 300 yards and 4 TDs as a tight end
- In 2003, earned All-SEC second team honors after starting every game at TE and ranking third on the team with 21 receptions for 218 yards and four TDs
- Played in 13 games (12 starts) as a tight end in 2002
- In 2001, played in 10 games (three starts). He began the season as a reserve defensive end and tackle, moving to tight end for the Auburn contest
- Redshirted in 2000, spending the season as a scout team defensive lineman

Signed by BUF as undrafted free agent

TRANSACTIONS

2004

9/1/04	Waived by BUF
9/7/04	Signed by BUF to practice squad
11/13/04	Signed by BUF from practice squad to active roster
7/14/06	Signed by BUF to 5-year contract extension
4/17/09	Traded from BUF to PHI for a 1st-round draft pick
	in 2009, a 4th-round pick in 2009 and a 6th-round
	pick in 2010 Signed by PHI to 6-year contract
8/27/12	Placed on Reserve/Non-Football Injury List
	(Achilles)
2/26/14	Signed by PHI to a 5-year contract
6/14/17	Signed by PHI to 1-year contract extension
10/25/17	Placed on Injured Reserve (knee)
3/11/19	Signed by PHI to 1-year contract extension

G/T MATT PRYOR 69



6-7 | 332 and Year DOB: Dec. 16, 1994 (Age 24)

Lakewood, California

Lakewood High School



TCU

D6-18 (206th overall) by Philadelphia

THREE-STEP DROP

First job: Was a bouncer at Varsity Bar near TCU's campus

Surprisingly good skill:
Proficient at graphic design and
using technology

First jersey: Magic Johnson, L.A. Lakers

Three favorite throwback jerseys:
Michael Jordan, Chicago Bulls;
Allen Iverson, Philadelphia 76ers;
Kobe Bryant, Los Angeles Lakers

Best player he has faced:
San Francisco 49ers and former
Oregon DE DeForest Buckner

Favorite TV shows:

Breaking Bad, Sons of Anarchy
and Blacklist

Prized possession: His family

Matt Pryor was originally selected by the Eagles in the 6th round (206th overall) of the 2018 NFL Draft. The California native played collegiately at TCU, where he started in 31 games (23 at guard) and earned All-Big 12 honors following his senior season in 2017.

Pryor started every game during his junior and senior seasons at TCU. In 2017, he was named second-team All-Big 12 after blocking for an offense that ranked 17th in the nation in total TDs (62).

COLLEGE HIGHLIGHTS

- Started in 31 games (23 at guard) during his time with the Horned Frogs, including an Alamo Bowl victory over Stanford to end his collegiate career
- Started every game his junior and senior seasons, winning 17 games during that span
- Named second-team All-Big 12 at the guard position as a senior, when he helped TCU rank 17th in the nation in total TDs (62)
- Blocked for QB Kenny Hill, who threw for 3,152 yards and rushed for 325 yards in 2017. Helped Hill achieve the 2ndbest completion percentage in the Big 12

TRANSACTIONS

2018

Drafted by PHI in 6th round (206th overall) Signed 4-year contract

	CAREER STATISTICS											
			OFF SNAPS									
Year	Team	GP/S	No	Pct								
2018	Philadelphia	0/0	0	0%								
Totals		0/0										
	PLAYOFFS											
2018 Philadelphia		0/0	0	0%								
Totals		0/0										

RB DONNEL PUMPHREY 35





DOB: Dec. 6, 1994 (Age 24)

Las Vegas, Nevada

Canyon Springs High School



San Diego State **D4b-17 (132nd overall)** by Philadelphia **Acquired: FA-18**

MOST RUSHING YARDS

NCAA DIVISION I FBS HISTORY

6,405	Donnel Pumphrey (SDSU)
6,397	Ron Dayne (Wisconsin)
6,279	Ricky Williams (Texas)
6,082	Tony Dorsett (Pitt)

THREE-STEP DROP

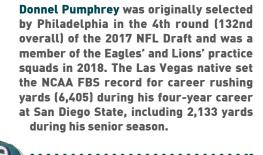
Hobbies: Playing with his two kids and collecting Jordan shoes

Bucket list: Travel the world

If he could play another sport, what position/team: Shortstop. N.Y. Yankees or L.A. Dodgers

Favorite meal: Soul food, fried chicken, mac and cheese

Favorite athletes growing up: LaDanian Tomlinson, Derek Jeter, Kobe Bryant



MOST RUSHING YARDS

NCAA PLAYERS IN 2016

2017

D. Pumphrey (SDSU)	2,133	
D. Foreman (Texas)	2,028	
Brian Hill (Wyoming)	1,860	
Aaron Jones (UTEP)	1,773	
Dalvin Cook (FSU)	1,765	

COLLEGE HIGHLIGHTS

- Finished his career ranked 1st all-time in NCAA FBS history in rushing yards (6,405), 5th in allpurpose yards (7,515), tied for 8th in overall TDs (67) and 9th in rushing TDs (62)
- Only player in NCAA FBS history to record at least 5,000 rushing yards (6,405) and 1,000 receiving yards (1,041)
- Broke numerous SDSU school records, passing Marshall Faulk in 2016 in rushing yards (6,405), all-purpose yards (7,515), 100+ vard rushing games (33), overall TDs (67), rushing TDs (62) and points (402)
- Led the NCAA in rushing (2,133 yards) as a senior in 2016 and gained first-team All-America honors from Sports Illustrated. Named a Heisman candidate. Doak Walker Award finalist and a Maxwell Award and Walter Camp Player of the Year Award semifinalist. Became the first running back voted as the Mountain West Conference Offensive Player of the Year in consecutive seasons



EAGLES

RB DONNEL PUMPHREY 35



	CAREER STATISTICS														
					RUSHING					RECEIVING	G			OFF S	NAPS
Year Team GP/S Att Yds Avg Lg TD Rec Yds Avg Lg TD									TD	TYS	No	Pct			
2017	Philadelphia	0/0	0	0			0	0	0			0	0	0	0%
Totals		0/0	0	0			0	0	0			0	0	0	0%
							PLAYO	FFS							
2017	Philadelphia	0/0		PLACED ON INJURED RESERVE (HAMSTRING) ON 9/15/17											
Totals 0/0			0	0			0	0	0			0	0	0	0%



BIRDSEED

The son of Regina Padau and Donnel Pumphrey Sr., Pumphrey prepped at Canyon Springs HS (Las Vegas, NV), where he was named Gatorade Nevada Player of the Year in 2012. He was also a member of the track and field team and was a state runner-up in the 100 and 200 meters as a junior.



@Pumphrey6K



@pumphrey6k

COLLEGE HIGHLIGHTS (Continued)

- Named MWC Offensive Player of the Year and earned honorable mention All-America accolades from Sports Illustrated as a junior in 2015. Led the Aztecs with 1,653 rushing yards and 17 TDs on 309 attempts (5.3 avg.)
- Also had a team-high 28 catches for 416 yards (14.9 avg.) and 3 TDs in 2015. Was one of only four players in FBS to lead his team in rushing yards and receptions
- Garnered honorable mention All-America honors from Sports Illustrated and was a first-team All-MWC selection as a sophomore in 2014. Rushed for 1,867 yards and a careerhigh 20 TDs on 276 attempts (6.8 avg.)

TRANSACTIONS

2017	Drafted by PHI in 4th round (132nd overall)
	Signed 4-year contract
9/15/17	Placed on Injured Reserve (hamstring)
9/1/18	Waived by PHI
9/5/18	Signed by DET to practice squad
9/26/18	Released by DET from practice squad
10/23/18	Signed by PHI to practice squad
1/14/19	Signed by PHI to reserve/future contract

DT HASSAN RIDGEWAY 64



6-3 305 # 4th Year **DOB: Nov. 2, 1994 (Age 24)**

Mansfield. Texas



Mansfield High School



Texas D4-16 (116th overall) by Indianapolis Acquired: T-Ind-19

BIRDSEED

Ridegway prepped at Mansfield High School in Texas, where he lettered in football and basketball and earned All-America and all-state honors. Despite not playing football until his sophmore year, he was a two-time all area and all-district honoree on the defensive line.

He tallied 57 tackles, 7.5 sacks, one forced fumble and one fumble recovery in his senior season and helped lead Mansfield to an 11-2 record and advance to the third round of the state playoffs.

Majored in applied learning and development with a minor in social work at Texas.



@r1dge8



@big_ridge1

Originally selected by the Colts in the 4th round (116th overall) of the 2016 NFL Draft. Hassan Ridgeway was acquired by the Eagles in a trade with Indianapolis in 2019. Over his three-year career with the Colts. Ridgeway totaled 41 tackles (18 solo) and 4.5 sacks. A native of Mansfield, TX, Ridegway played collegiately at the University of Texas.

CAREER HIGHLIGHTS

2018 - INDIANAPOLIS COLTS (5/0, 2/0)

- Competed in 7 games, including 2 playoff games, recording 9 tackles (6 solo)
- In the AFC Wild Card Round at Houston (1/5), he registered 2 tackles and half a sack.

2017 - INDIANAPOLIS COLTS (13/1)

Played in 13 games (1 start) and totaled 14 tackles (5 solo), 3.0 sacks, 3 TFLs and 4 QB hits in his second year with the Colts

2016 - INDIANAPOLIS COLTS (16/5)

Competed in all 16 games (5 starts) during his rookie year. Posted 23 tackles (9 solo), 1.5 sacks, 2 TFLs, 5 QB hits, 1 PD and 1 blocked extra point

COLLEGE HIGHLIGHTS

- A two-year starter who appeared in 36 games (18 starts) and totaled 92 tackles (58 solo), 9.5 sacks, 2 FRs (1 returned for a TD) and 1 PD
- Earned All-Big 12 honorable mention and was named First Team All-Big 12 by ESPN.com as a senior in 2015. Appeared in 11 games (8 starts) and totaled 36 tackles (24 solo), 6.5 TFLs, 3.5 sacks and 2 FRs
- In 2014, played in 13 games (10 starts) and totaled 43 tackles (27 solo) and finished second on the team in sacks (6.0) and 4th in tackles for loss (11)

DT HASSAN RIDGEWAY 64



	CAREER STATISTICS																	
TACKLES							F	PASS DEFENSE					UMBLE	DEF SNAPS				
Year	Team	GP/S	Total	Solo	Asst	TFL	Sacks	Int	Yds	Lg	TD	PD	QPH	FF	FR	Yds	No	Pct
2016	Indianapolis	16/5	21	8	13	2	1.5	0	0		0	1	5	0	0	0	442	41%
2017	Indianapolis	13/1	14	5	9	3	3.0	0	0		0	0	4	0	0	0	177	16%
2018	Indianapolis	5/0	6	5	1	1	0.0	0	0		0	0	0	0	0	0	65	6%
Total	5	34/6	41	18	23	6	1.5	0	0		0	1	9	0	0	0		

	CAREER	HIGHS					
Tackles	5	12/11/16 vs. Hou.					
Sacks	1.0	4x, last: 12/31/17 vs. Hou.					
INTs							
PDs	1	10/2/16 at Jax.					
FFs	1es 5 12/11/16 vs. Hou ks 1.0 4x, last: 12/31/17 vs. Is s 1 10/2/16 at Jax. s						
FRs							

	2	018	GAMI	E-BY	-GAN	IE ST	ATIS	STIC	S (I	ND)		
Date	Орр	,	GP/S	Tot	Solo	Sk	Int	PD	FF	FR	Snaps	Pct
Sep 9	Cin	L	0/0				11	NACT	IVE			
Sep 16	at Was	W	1/0	0	0	0.0	0	0	0	0	12	16%
Sep 23	at Phi	L	0/0				11	NACT	IVE			
Sep 30	Hou	L	0/0				11	NACT	IVE			
Oct 4	at NE	L	0/0		INACTIVE							
Oct 14	at NYJ	L	1/0	2	1	0.0	0	0	0	0	13	18%
Oct 21	Buf	W	1/0	2	2	0.0	0	0	0	0	20	36%
Oct 28	at Oak	W	0/0				11	NACT	IVE			
Nov 11	Jax	W	0/0				11	NACT	IVE			
Nov 18	Ten	W	0/0				11	NACT	IVE			
Nov 25	Mia	W	0/0				11	NACT	IVE			
Dec 2	at Jax	L	0/0				11	NACT	IVE			
Dec 9	at Hou	W	0/0				11	NACT	IVE			
Dec 16	Dal	W	0/0				11	NACT	IVE			
Dec 23	NYG	W	1/0	2	2	0.0	0	0	0	0	14	22%
Dec 30	at Ten	W	1/0	0	0	0.0	0	0	0	0	6	12%
Totals			5/0	6	5	0.0	0	0	0	0	65	6%
					PLAY	OFFS						
Jan 5	at Hou	W	1/0	2	0	0.5	0	0	0	0	22	31%
Jan 12	At Kan	L	1/0	1	1	0.5	0	0	0	0	17	20%
Totals			2/0	3	1	0.5	0	0	0	0	39	25%

COLLEGE HIGHLIGHTS (Continued)

 Saw action in 12 games as a reserve in 2013, notching 13 tackles (7 solo) and 1 PD

TRANSACTIONS

2016 Drafted by IND in 4th round (116th overall)
4/26/19 Traded by IND to PHI

	2017 GAME-BY-GAME STATISTICS (IND)												
Date	Opp	,	GP/S	Tot	Solo	Sk	Int	PD	FF	FR	Snaps	Pct	
Sep 10	at LAR	L	1/0	0	0	0.0	0	0	0	0	19	29%	
Sep 17	Ari	L	1/0	1	1	1.0	0	0	0	0	11	17%	
Sep 24	Cle	W	1/0	0	0	0.0	0	0	0	0	19	25%	
Oct 1	at Sea	L	1/0	2	0	0.0	0	0	0	0	18	26%	
Oct 8	SF	W	1/0	1	0	0.0	0	0	0	0	8	11%	
Oct 16	at Ten	L	1/0	0	0	0.0	0	0	0	0	6	9%	
Oct 22	Jax	L	1/0	1	0	0.0	0	0	0	0	17	25%	
Oct 29	at Cin	L	1/0	1	1	0.0	0	0	0	0	7	12%	
Nov 5	at Hou	W	1/0	1	0	0.0	0	0	0	0	7	10%	
Nov 12	Pit	L	1/0	2	1	1.0	0	0	0	0	19	29%	
Nov 26	Ten	L	0/0				11	NACT	IVE				
Dec 3	at Jax	L	0/0				11	NACT	IVE				
Dec 10	at Buf	L	0/0				11	NACT	IVE				
Dec 14	Den	L	1/0	1	0	0.0	0	0	0	0	13	16%	
Dec 23	at Bal	L	1/0	1	1	0.0	0	0	0	0	8	11%	
Dec 31	Hou	W	1/1	3	1	1.0	0	0	0	0	25	45%	
Totals			13/1	14	5	3.0	0	0	0	0	177	16%	

	2016 GAME-BY-GAME STATISTICS (IND)													
Date	Opp	,	GP/S	Tot	Solo	Sk	Int	PD	FF	FR	Snaps	Pct		
Sep 11	Det	L	1/0	1	0	0.0	0	0	0	0	27	41%		
Sep 18	at Den	L	1/0	2	1	0.0	0	0	0	0	21	30%		
Sep 25	LAC	W	1/0	0	0	0.0	0	0	0	0	17	29%		
Oct 2	at Jax	L	1/0	2	1	0.5	0	1	0	0	22	31%		
Oct 9	Chi	W	1/0	1	0	0.0	0	0	0	0	21	32%		
Oct 16	at Hou	L	1/0	0	0	0.0	0	0	0	0	26	37%		
Oct 23	at Ten	W	1/0	1	0	0.0	0	0	0	0	28	38%		
Oct 30	Kan	L	1/0	2	1	0.0	0	0	0	0	37	50%		
Nov 6	at GB	W	1/0	1	0	0.0	0	0	0	0	32	46%		
Nov 20	Ten	W	1/1	1	0	0.0	0	0	0	0	30	42%		
Nov 24	Pit	L	1/0	2	2	0.0	0	0	0	0	25	46%		
Dec 5	at NYJ	W	1/1	1	0	0.0	0	0	0	0	13	25%		
Dec 11	Hou	L	1/1	5	1	1.0	0	0	0	0	43	60%		
Dec 18	at Min	W	1/1	0	0	0.0	0	0	0	0	29	50%		
Dec 24	at Oak	L	1/1	1	1	0.0	0	0	0	0	49	64%		
Jan 1	Jax	W	1/0	1	1	0.0	0	0	0	0	22	30%		
Totals			16/5	21	8	1.5	0	1	0	0	442	41%		

TE RICHARD RODGERS 82



6-4 257 6th Year

DOB: Jan. 22, 1992 (Age 27)

Shrewsbury, Massachusetts

St. John's **High School**



California **D3-14 (98th overall)** by Green Bay **Acquired: FA-GB-18**

500+ YARDS & 8+ TDs IN FIRST OR SECOND **NFL SEASON**

NFL TIGHT ENDS SINCE 2010









RODGERS 2015

(510-8)

GRAHAM 2011

(1,310-11) (1,327-17)

GRONKOWSKI GRONKOWSKI 2011 2010 (546-10)

THREE-STEP DROP

Prized possession: His high school varsity letterman jacket

Surprisingly good at: Ping pong

Moment left star struck: Meeting **Ray Allen in Boston**

Favorite movie: The Sandlot

Favorite music: Hip-hop, **Childish Gambino**

Favorite meal: Cereal

First jersey: Jason Kidd

Richard Rodgers was signed by the Eagles during the 2018 offseason after spending the first four years of his career with Green Bay. Rodgers was selected by the Packers in the 3rd round (98th overall) of the 2014 NFL Draft and has registered 121 receptions for 1,173 yards and 13 TDs in 70 career games (24 starts).

MOST RECEIVING TDS

NFL TIGHT ENDS IN 2015

Tyler Eifert (Cin.)	13
Rob Gronkowski (NE)	11
Jordan Reed (Was.)	11
Gary Barnidge (Cle.)	9
Richard Rodgers (GB)	8

ALL-TIME PACKERS TIGHT ENDS

Paul Coffman (1983)	11	
Keith Jackson (1996)	10	
Bubba Franks (2001)	9	
Paul Coffman (1984)	9	
Richard Rodgers (2015)	8	
Jermichael Finley (2011)	8	

CAREER HIGHLIGHTS

- In 2015, ranked 5th among NFL TEs with a career-high 8 TDs (tied for 5th-most by a TE in Packers history)
- Set a single-game, regular-season record for receiving yards by a Packers TE (146) at Det. (12/3/15), highlighted by his game-winning 61-yard TD on a Hail Mary pass from Aaron Rodgers on the final play
- The Hail Mary was the 2nd-longest come-from-behind, game-ending TD from scrimmage in the fourth quarter in NFL history, behind Lions QB Earl Morrall's 65-yard TD pass to TE Jim Gibbons on 12/4/60

SEASON HIGHLIGHTS

2018 - PHILADELPHIA EAGLES (7/0, 2/0)

Saw action in 7 games primarily on special teams after missing the first 9 games of the regular season due to a knee injury

TE RICHARD RODGERS 82



	CAREER STATISTICS												
				RE	CEIVIN	G		OFF SNAPS					
Year	Team	GP/S	Rec	Yds	Avg	Lg	TD	No	Pct				
2014	Green Bay	16/5	20	225	11.3	43	2	480	46%				
2015	Green Bay	16/12	58	510	8.8	61t	8	799	70%				
2016	Green Bay	16/6	30	271	9.0	22	2	604	56%				
2017	Green Bay	15/1	12	160	13.3	36	1	305	29%				
2018	Philadelphia	7/0	1	7	7.0	7	0	42	4%				
Totals		70/24	121	1,173	9.7	61t	13						
			PLAY	OFFS									
2014	Green Bay	2/0	5	48	9.6	13t	1	50	36%				
2015	Green Bay	2/2	7	56	8.0	15	0	124	84%				
2016	Green Bay	3/0	1	34	34.0	34t	1	67	33%				
2018	Philadelphia	2/0	0	0			0	3	3%				
Totals		9/2	13	138	10.6	34t	2						

ADDITIONAL STATISTICS

Rushing: 1 for 11 yards on 9/13/15 at Chicago

FRs: 2 - 2015 (1), 2014 (1) Miscellaneous FRs: 2 - 2015 (1), 2014 (1)

	CAREER HIGHS									
Receptions	8	12/3/15 at Det.								
Receiving Yards	146	12/3/15 at Det.								
Receiving Long	61t	12/3/15 at Det.								
Receiving TDs	2	11/8/15 at Car.								

SEASON HIGHLIGHTS (Continued)

2017 - GREEN BAY PACKERS (15/1)

- Caught 12 passes for 160 yards (13.3 avg.) and 1 TD
- Posted a season-high 4 receptions for a season-best 77 yards (19.3 avg.) and 1 TD at Car. (12/17/17). His 19.3 yards per reception were a career high. Became the first Green Bay TE with 75+ yards in a game on 4-or-fewer receptions since Jermichael Finley on 10/13/13 at Baltimore

2016 - GREEN BAY PACKERS (16/6, 3/0)

Produced 30 catches for 271 yards and 2 TDs in the regular season and added a 34-yard receiving TD in the playoffs

2015 - GREEN BAY PACKERS (16/12, 2/2)

- Ranked 5th among NFL TEs with a career-high 8 TDs (tied for 5th-most by a TE in Packers history), trailing only Tyler Eifert (13), Rob Gronkowski (11), Jordan Reed (11) and Gary Barnidge (9)
- Became just the fourth TE in team history to record 55+ receptions (58) in a single season, joining Paul Coffman, Jermichael Finley and Jackie Harris
- Was one of only four NFL TEs in 2015 with 55+ receptions (58), 500+ receiving yards (510) and 8+ receiving TDs (8), joining Rob Gronkowski, Jordan Reed and Gary Barnidge
- Registered postseason career highs in receptions (7) and receiving yards (56) during the Packers' playoff run

FAMILY TIES

Rodgers' father, Richard Sr., is the assistant defensive backs/safeties coach for the Panthers. Richard Sr. was a two-time All-Pacific-10 selection as a defensive back at California, where he was prominently involved in "The Play" against Stanford in 1982, making the last of five laterals. Richard Sr. went on to play three seasons (1987-88, 1992) in the Arena Football League.

Rodgers' uncle, Gill Byrd, was most recently the cornerbacks coach for the Tampa Bay Buccaneers. His cousin, Jairus Byrd, played safety for the Buffalo Bills (2009-13) and New Orleans Saints (2014-16).

Rodgers' grandfather, Clyde Mashore, played pro baseball for five seasons (1969-73), and his uncle, Damon Mashore, played three MLB seasons (1996-98).

BIRDSEED

Rodgers attended St. John's (MA) High School, where he was named a Prep Star All-American after leading all Massachusetts Division C-1 players in receiving, sacks and scoring as a senior in 2010. Rodgers caught 65 passes for 1,064 yards (16.4 avg.) and 16 TDs for a 12-1 squad that won the state's Division IA Conference with a 5-0 league mark. At defensive end, he registered 35 tackles, 8.0 sacks, 1 INT, 4 FFs and 2 FRs. Rodgers was also named the Defensive MVP of the Division IA Conference as a junior in 2009 after posting 42 tackles, 3.0 sacks and 4 INTs, including one he returned 75 yards for a TD. Rodgers majored in American Studies at California.



@richard_rodgers11



E RICHARD R	ODGERS 82	

	201	8 GA	ME-B	Y-GAI	ME ST	ATIST	ics ((PHI		
					RE	CEIVIN	G		SN	APS
Date	Орр		GP/S	Rec	Yds	Avg	Lg	TD	No	Pct
Sep 6	Atl	W	0/0		INJ	URED I	RESER	VE (KN	IEE)	
Sep 16	at TB	L	0/0		INJ	URED I	RESER	VE (KN	IEE)	
Sep 23	Ind	W	0/0		INJ	URED I	RESER	VE (KN	IEE)	
Sep 30	at Ten	L	0/0		INJ	URED I	RESER	VE (KN	IEE)	
Oct 7	Min	L	0/0		INJ	URED I	RESER	VE (KN	IEE)	
Oct 11	at NYG	W	0/0		INJ	URED I	RESER	VE (KN	IEE)	
Oct 21	Car	L	0/0		INJ	URED I	RESER	VE (KN	IEE)	
Oct 28	at Jax	W	0/0		INJ	URED I	RESER	VE (KN	IEE)	
Nov 11	Dal	L	0/0		INJ	URED I	RESER	VE (KN	IEE)	
Nov 18	at NO	L	1/0	0	0			0	0	0%
Nov 25	NYG	W	1/0	0	0			0	8	12%
Dec 3	Was	W	1/0	0	0			0	10	13%
Dec 9	at Dal	L	1/0	0	0			0	2	4%
Dec 16	at LAR	W	1/0	0	0			0	4	6%
Dec 23	Hou	W	1/0	1	7	7.0	7	0	13	16%
Dec 30	at Was	W	1/0	0	0			0	5	7%
Totals			7/0	1	7	7.0	7	0	42	4%
	PLAYOFFS									
Jan 6	at Chi	W	1/0	0 0 0 1 1%						
Jan 13	at NO	L	1/0	0 0 0 2 4%						
Totals			2/0	0	0			0	3	3%



	201	7 G/	ME-B	Y-GAI	ME ST	ATIST	rics ((GB)			
				RECEIVING						SNAPS	
Date	Орр		GP/S	Rec	Yds	Avg	Lg	TD	No	Pct	
Sep 10	Sea	W	1/0	0	0			0	5	6%	
Sep 17	at Atl	L	1/0	2	22	11.0	14	0	10	13%	
Sep 24	Cin	W	1/0	0	0			0	10	14%	
Sep 28	Chi	W	1/0	0	0			0	10	18%	
Oct 8	at Dal	W	1/0	1	16	16.0	16	0	6	10%	
Oct 15	at Min	L	1/0	0	0			0	11	17%	
Oct 22	N0	L	1/0	0	0			0	6	11%	
Nov 6	Det	L	1/0	1	5	5.0	5	0	33	56%	
Nov 12	at Chi	W	1/0	1	8	8.0	8	0	32	49%	
Nov 19	Bal	L	1/0	1	3	3.0	3	0	37	54%	
Nov 26	at Pit	L	1/0	1	25	25.0	25	0	37	67%	
Dec 3	ТВ	W	1/0	1	4	4.0	4	0	29	53%	
Dec 10	at Cle	W	1/0	0	0			0	40	53%	
Dec 17	at Car	L	1/1	4	77	19.3	36	1	37	54%	
Dec 23	Min	L	1/0	0	0			0	2	3%	
Dec 31	at Det	L	0/0		INACTIVE (SHOULDER)						
Totals			15/1	12	160	13.3	36	1	305	29%	

SEASON HIGHLIGHTS (Continued)

- Set a single-game, regular-season record for receiving yards by a Packers TE (146) at Det. (12/3/15), highlighted by his game-winning 61-yard TD on a Hail Mary pass from Aaron Rodgers on the final play of the game
- The Hail Mary was the 2nd-longest come-from-behind, game-ending TD from scrimmage in the fourth quarter in NFL history, behind Lions QB Earl Morrall's 65-yard TD pass to TE Jim Gibbons on 12/4/60

2014 - GREEN BAY PACKERS (16/5, 2/0)

- Played in all 16 games as a rookie and totaled 20 catches for 225 yards and 2 TDs. Became the first Packers rookie TE to play in all 16 games since **Bubba Franks** in 2000
- Posted 5 receptions for 48 yards and 1 TD in the playoffs

COLLEGE HIGHLIGHTS

Appeared in 35 games (11 starts) during his three seasons at California and finished with 59 receptions for 896 yards [15.2 avg.) and 2 TDs. Played tight end for his first two seasons before moving to inside receiver as a junior in 2013

TRANSACTIONS

2014 Drafted by GB in 3rd round (98th overall)

Signed 4-year contract

4/4/18 Agreed to terms with PHI on 1-year contract

Signed by PHI to 2-year contract

9/4/18 Placed on Injured Reserve (knee) 11/16/18 Activated from Injured Reserve (knee)

2019 PHILADELPHIA EAGLES MEDIA GUIDE

3/28/19

TE RICHARD RODGERS 82



	201	6 G/	AME-B	Y-GAI	ME ST	TATIST	TICS ((GB)		
					RE	CEIVIN	G		SN	APS
Date	Орр		GP/S	Rec	Yds	Avg	Lg	TD	No	Pct
Sep 11	at Jax	W	1/0	1	22	22.0	22	0	25	39%
Sep 18	at Min	L	1/0	2	25	12.5	15	0	36	51%
Sep 25	Det	W	1/1	2	9	4.5	7	1	43	80%
Oct 9	NYG	W	1/1	1	6	6.0	6	0	73	91%
Oct 16	Dal	L	1/0	2	15	7.5	12	0	47	67%
Oct 20	Chi	W	1/1	1	7	7.0	7	0	48	55%
Oct 30	at Atl	L	1/1	0	0			0	26	42%
Nov 6	Ind	L	1/0	6	64	10.7	22	0	49	71%
Nov 13	at Ten	L	1/1	4	27	6.8	12	0	65	83%
Nov 20	at Was	L	1/0	4	28	7.0	11	0	21	31%
Nov 28	at Phi	W	1/0	0	0			0	26	37%
Dec 4	Hou	W	1/0	2	16	8.0	9	0	27	47%
Dec 11	Sea	W	1/0	1	8	8.0	8	0	34	58%
Dec 18	at Chi	W	1/1	1	10	10.0	10	0	20	33%
Dec 24	Min	W	1/0	2	20	10.0	13t	1	29	49%
Jan 1	at Det	W	1/0	1	14	14.0	14	0	35	47%
Totals			16/6	30	271	9.0	22	2	604	56%
				PLAY	OFFS					
Jan 8	NYG	W	1/0	0	0			0	25	35%
Jan 15	at Dal	W	1/0	1	34	34.0	34t	1	25	37%
Jan 22	at Atl	L	1/0	0	0			0	17	25%
Totals			3/0	1	34	34.0	34t	1	67	33%

	201	4 G/	AME-B	Y-GA	ME ST	ATIST	rics ((GB)		
					RE	SN	SNAPS			
Date	Орр		GP/S	Rec	Yds	Avg	Lg	TD	No	Pct
Sep 4	at Sea	L	1/1	0	0			0	20	32%
Sep 14	NYJ	W	1/1	0	0			0	34	48%
Sep 21	at Det	L	1/1	0	0			0	11	21%
Sep 28	at Chi	W	1/1	2	52	26.0	43	0	22	42%
Oct 2	Min	W	1/0	0	0			0	19	35%
Oct 12	at Mia	W	1/0	0	0			0	34	43%
Oct 19	Car	W	1/0	1	1	1.0	1	0	32	55%
Oct 26	at NO	L	1/0	4	58	14.5	22	0	34	50%
Nov 9	Chi	W	1/1	2	6	3.0	4	0	52	78%
Nov 16	Phi	W	1/0	1	19	19.0	19	0	44	65%
Nov 23	at Min	W	1/0	1	1	1.0	1t	1	30	46%
Nov 30	NE	W	1/0	2	35	17.5	32t	1	29	40%
Dec 8	Atl	W	1/0	0	0			0	34	50%
Dec 14	at Buf	L	1/0	0	0			0	19	27%
Dec 21	at TB	W	1/0	2	13	6.5	8	0	35	47%
Dec 28	Det	W	1/0	5	40	8.0	18	0	31	47%
Totals			16/5	20	225	11.3	43	2	480	46%
				PLAY	OFFS					
Jan 11	Dal	W	1/0	1	13	13.0	13t	1	21	31%
Jan 18	at Sea	L	1/0	4	35	8.8	12	0	29	42%
Totals			2/0	5	48	9.6	13t	1	50	36%

	201	5 G/	ME-B	Y-GAI	ME ST	ATIST	TICS ((GB)		
					RE	SNAPS				
Date	Орр		GP/S	Rec	Yds	Avg	Lg	TD	No	Pct
Sep 13	at Chi	W	1/1	3	27	9.0	20	0	37	63%
Sep 20	Sea	W	1/1	3	23	7.7	9	1	46	65%
Sep 28	KC	W	1/1	2	15	7.5	8	0	53	70%
Oct 4	at SF	W	1/1	5	45	9.0	12	1	66	90%
Oct 11	StL	W	1/1	6	45	7.5	18	0	58	94%
Oct 18	SD	W	1/1	2	34	17.0	25	0	45	85%
Nov 1	at Den	L	1/1	2	16	8.0	11	0	51	96%
Nov 8	at Car	L	1/1	5	19	3.8	7	2	67	87%
Nov 15	Det	L	1/1	5	32	6.4	21	1	54	62%
Nov 22	at Min	W	1/1	3	7	2.3	5	0	51	66%
Nov 26	Chi	L	1/1	4	30	7.5	13	0	46	59%
Dec 3	at Det	W	1/0	8	146	18.3	61t	1	34	51%
Dec 13	Dal	W	1/0	1	3	3.0	3t	1	42	48%
Dec 20	at Oak	W	1/0	1	7	7.0	7	0	40	53%
Dec 27	at Ari	L	1/0	1	2	2.0	2	0	48	67%
Jan 3	Min	L	1/1	7	59	8.4	18	1	61	77%
Totals			16/12	58	510	8.8	61t	8	799	70%
				PLAY	OFFS					
Jan 10	at Was	W	1/1	2	11	5.5	6	0	66	88%
Jan 16	at Ari	L	1/1	5	45	9.0	15	0	58	79%
Totals		-	2/2	7	56	8.0	15	0	124	84%



RB MILES SANDERS 26



5-11 | 211 # Rookie

DOB: May 1, 1997 (Age 22)

Pittsburgh, Pennsylvania



Woodland Hills High School



Penn State D2a-19 (53rd overall) by Philadelphia One of the most productive running backs in Penn State history, Miles Sanders was selected by the Eagles in the 2nd round (53rd overall) of the 2019 NFL Draft. Sanders earned All-Big Ten honors as a junior in 2018, when he ranked 2nd in the conference with a career-high 1,274 rushing yards (marked the 5th-most rushing yards by a Nittany Lion since 2000).

MOST RUSHING YARDS

BIG TEN CONFERENCE IN 2018

Jonathan Taylor (Wisc.)	2,194
Miles Sanders (Penn State)	1,274
Karan Higdon (Michigan)	1,178
Mohamed Ibrahim (Minn.)	1,160
Stevie Scott (Indiana)	1,137

PENN STATE PLAYERS SINCE 2000

Larry Johnson (2002)	2,087
Saquon Barkley (2016)	1,496
Tony Hunt (2006)	1,386
Rodney Kinlaw (2007)	1,329
Miles Sanders (2018)	1,274

BIRDSEED

Sanders attended Woodland
Hills (PA) HS, where he was
tabbed as PIAA Class AAA AllState first team in 2014 and
2015. He helped lead the school
to 39 victories during his career,
finishing with 4,573 yards on 508
carries and 59 touchdowns, landing
him fifth in WPIAL Class AAAA history.

Sanders also ran track for Woodland Hills, competing in the 100, 200 and 4x100.

Miles is the son of Marlene Sanders and has one older brother, Brian, and a younger brother, Kobe. His hobbies include playing video games, training and watching Netflix.



@BoobieMilesXXIV



@boobiemilesxxiv

As a junior in 2018, Sanders ranked 2nd in the Big Ten Conference with a career-high 1,274 rushing yards, which are the 5th-most by a Penn State RB since 2000.

CAREER HIGHLIGHTS

- Rushed 276 times for 1,649 yards (6.0 avg.) and 12 TDs in 38 career games at Penn State. Also added 32 catches for 193 yards and 1 TD
- Finished his career as the 45th player in program history to rush for more than 1,000 yards and 25th all-time with 1,649 rushing yards
- As a junior in 2018, ranked 2nd in the Big Ten Conference with a career-high 1,274 rushing yards, which are the 5th-most by a Penn State RB since 2000 (11th overall). Rushed for 9 TDs and posted 24 receptions for 139 yards
- Appeared in 12 games (1 start) as a sophomore in 2017, making his first career start vs. Rutgers (11/11/17)
- Made his collegiate debut as a freshman in 2016 vs. Kent State (9/3/16). Posted a school season record for kickoff returns (33)

RB MILES SANDERS 26



	COLLEGE STATISTICS														
RUSHING RECEIVING												KICK R	ETURNS		
Year	Team	GP/S	Att	Yds	Avg	TD	Rec	Yds	Avg	TD	TYS	Ret	Yds	Avg	TD
2016	Penn State	13/0	25	184	7.4	1	2	24	12.0	1	208	33	688	20.8	0
2017	Penn State	12/1	31	191	6.2	2	6	30	5.0	0	221	5	76	15.2	0
2018	Penn State	13/13	220	1274	5.8	9	24	139	5.8	0	1413	0	0		0
Totals		38/14	276	1649	6.0	12	32	193	6.0	1	18142	38	764	20.1	0



TRANSACTIONS

2019 Drafted by PHI in 2nd round (53rd overall) Signed 4-year contract





6-1 | 210 # 9th Year

DOB: Sept. 9, 1987 (Age 31)

San Antonio, Texas



Smithson Valley High School



UDFA ('10) by Dallas Acquired: FA-Min-19

BIRDSEED

Sendejo prepped at Smithson Valley (TX) High School, where he was a standout in football, track and soccer. He was named honorable mention All-State as a junior and senior and earned county Defensive Player of the Year as a senior.

Sendejo earned his degree in sports management from Rice University.

THREE-STEP DROP

Interesting talent: Has an extensive background in martial arts, and his father was an instructor

Music ability: Plays guitar and piano

Philanthropy: Donated the Andrew V. Sendejo Nutrition Center to the football program at Rice University



MOST TACKLES

VIKINGS PLAYERS IN 2017

Eric Kendricks	136
Anthony Barr	98
Andrew Sendejo	97
Linval Joseph	93
Harrison Smith	93

MOST INTERCEPTIONS

VIKINGS PLAYERS IN 2017

	Harrison Smith	5	
	Andrew Sendejo	2	
4	Xavier Rhodes	2	
	Trae Waynes	2	
	Several players tied	1	

CAREER HIGHLIGHTS

- Has started each of his previous 48 games played at safety
- Totaled 8 tackles (6 solo) along with 2 PDs and 1 INT during Minnesota's run to the NFC Championship Game during the 2017 playoffs
- Named the Vikings' Special Teams Player of the Year after leading the team with a career-high-tying 13 special teams tackles in 2014

SEASON HIGHLIGHTS

2018 - MINNESOTA VIKINGS (5/5)

■ Totaled 28 tackles and 3 PDs in the first 5 games of the season. Missed the remainder of the year due to a groin injury



							CARE	ER ST <i>i</i>	TISTI	CS								
	TACKLES PASS DEFENSE FUMBLES DEF SNAPS																	
Year	Team	GP/S	Total	Solo	Asst	TFL	Sacks	Int	Yds	Lg	TD	PD	QPH	FF	FR	Yds	No	Pct
2010	Dallas	2/0	0	0	0	0	0.0	0	0		0	0	0	0	0	0	N/A	N/A
2011	Minnesota	3/0	0	0	0	0	0.0	0	0		0	0	0	0	0	0	N/A	N/A
2012	Minnesota	13/0	0	0	0	0	0.0	0	0		0	0	0	0	0	0	3	1%
2013	Minnesota	16/10	104	67	37	4	0.0	1	1	1	0	4	1	0	0	0	727	62%
2014	Minnesota	16/3	20	14	6	0	0.0	0	0		0	1	1	1	0	0	141	13%
2015	Minnesota	13/13	100	57	43	0	0.5	1	9	9	0	6	1	0	1	28	775	72%
2016	Minnesota	14/14	72	40	32	1	0.5	2	18	16	0	5	1	0	2	5	855	83%
2017	Minnesota	13/13	97	64	33	1	0.0	2	70	36	0	8	0	0	0	0	777	78%
2018	Minnesota	5/5	28	20	8	0	0.0	0	0		0	3	0	0	0	0	324	31%
Totals		95/58	421	262	159	6	1.0	6	98	36	0	27	4	1	3	33		
								PLAYO	FFS									
2012	Minnesota	1/0	0	0	0	0	0.0	0	0		0	0	0	0	0	0	0	0%
2015	Minnesota	1/1	3	3	0	0	0.0	0	0		0	2	0	0	0	0	58	100%
2017	Minnesota	2/2	8	6	2	0	0.0	1	0	0	0	2	0	0	0	0	75	56%
Totals		4/3	11	9	2	0	0.0	1	0	0	0	4	0	0	0	0		

ADDITIONAL STATISTICS

Special Teams Tackles: 52 - 2017 (3), 2016 (6), 2015 (2), 2014 (13), 2013 (13), 2012 (11), 2011 (3), 2010 (1) Postseason: 2 - 2012 (2)

Rushing: 1 attempt for 48 yards (fake punt) at Chicago on 11/16/14

	CAREER HIGHS											
Tackles	17	11/7/13 vs. Was.										
Sacks	0.5	2x, last: 11/24/16 at Det.										
INTs	1	7x, last: 1/14/18 vs. NO (Div.)										
PDs	3	12/8/13 at Bal.										
FFs	1	12/7/14 vs. NYJ										
FRs	1	3x, last: 9/18/16 vs. GB										



SEASON HIGHLIGHTS (Continued)

2017 - MINNESOTA VIKINGS (13/13, 2/2)

- Ranked 3rd on the Vikings defense in tackles (97), behind Eric Kendricks (136) and Anthony Barr (98). Also tied for 2nd on the team with a career-high-tying 2 INTs, trailing only Harrison Smith (5)
- In the playoffs, posted 8 tackles (6 solo) along with 1 INT and 2 PDs en route to the NFC Championship Game. Made 4 tackles (2 solo), 1 INT and 2 PDs in the Vikings' win vs. NO (1/14/18) in the Divisional Round

2016 - MINNESOTA VIKINGS (14/14)

 Started a career-best 14 games and played a career-high 855 defensive snaps (83%). Finished 5th on the team with 72 tackles and logged a career-high 2 INTs

2015 - MINNESOTA VIKINGS (13/13, 1/1)

Produced 100+ tackles for the second time in his career.
 His 100 tackles ranked 2nd on the Vikings defense, behind
 Eric Kendricks (105)

2014 - MINNESOTA VIKINGS (16/3)


 Named the Vikings' Special Teams Player of the Year after leading the team with a career-high-tying 13 special teams tackles. Had 3 games with multiple special teams stops

2013 - MINNESOTA VIKINGS (16/10)

- Ranked 3rd on the team with a career-high 104 tackles, trailing only Chad Greenway (167) and E.J. Henderson (154), despite not starting until the fourth week of the season
- Also recorded a career-high 13 special teams tackles

37	

	2018 GAME-BY-GAME STATISTICS (MIN)												
Date	Орр)	GP/S	Tot	Tot Solo Sk Int PD FF FR Snaps Pct								
Sep 9	SF	W	1/1	3	2	0.0	0	2	0	0	66	100%	
Sep 16	at GB	Т	1/1	8	7	0.0	0	0	0	0	77	100%	
Sep 23	Buf	L	1/1	5	5 3 0.0 0 1 0 0 67 100%								
Sep 27	at LAR	L	1/1	5	3	0.0	0	0	0	0	55	100%	
Oct 7	at Phi	W	1/1	7	5	0.0	0	0	0	0	59	100%	
Oct 14	Ari	W	0/0				NAC ⁻	ΓΙVE (GROI	N)			
Oct 21	at NYJ	W	0/0				NAC ⁻	ΓΙVΕ (GROI	N)			
Oct 28	N0	L	0/0				NAC ⁻	ΓΙVΕ (GROI	N)			
Nov 4	Det	W	0/0				INAC ⁻	ΓΙVΕ (GROI	N)			
Nov 18	at Chi	L	0/0				INAC ⁻	ΓΙVΕ (GROI	N)			
Nov 25	GB	W	0/0				INAC ⁻	ΓΙVΕ (GROI	N)			
Dec 2	at NE	L	0/0			INJU	RED F	RESE	RVE (GROI	N)		
Dec 10	at Sea	L	0/0			INJU	RED F	RESE	RVE (GROI	N)		
Dec 16	Mia	W	0/0			INJU	RED F	RESE	RVE (GROI	N)		
Dec 23	at Det	W	0/0	INJURED RESERVE (GROIN)									
Dec 30	Chi	L	0/0	INJURED RESERVE (GROIN)									
Totals	Totals 5/5 28 20 0.0 0 3 0 0 324 31%												



	20	D17	GAME	-BY-	GAM	E ST	ATIS	TIC	S (N	IIN)		
Date	Opp	,	GP/S	Tot	Solo	Sk	Int	PD	FF	FR	Snaps	Pct
Sep 11	N0	W	1/1	6	2	0.0	0	0	0	0	62	100%
Sep 17	at Pit	L	1/1	10	8	0.0	0	0	0	0	74	100%
Sep 24	ТВ	W	1/1	7	4	0.0	1	2	0	0	53	100%
Oct 1	Det	L	1/1	10	5	0.0	0	0	0	0	70	100%
Oct 9	at Chi	W	1/1	7	4	0.0	0	0	0	0	61	100%
Oct 15 GB W 0/0 INACTIVE (GROIN)												
Oct 22	Bal	W	1/1	5	4	0.0	0	0	0	0	65	100%
Oct 29	at Cle	W	0/0			SI	JSPE	NDE	BY N	NFL		
Nov 12	at Was	W	1/1	10	7	0.0	0	2	0	0	55	73%
Nov 19	LAR	W	0/0		- 1	NACTI	VE (G	ROIN	, HAM	ISTRI	NG)	
Nov 23	at Det	W	1/1	9	6	0.0	0	0	0	0	59	100%
Dec 3	at Atl	W	1/1	7	2	0.0	0	2	0	0	53	100%
Dec 10	at Car	L	1/1	9	8	0.0	1	1	0	0	64	100%
Dec 17	Cin	W	1/1	4	3	0.0	0	0	0	0	38	73%
Dec 23	at GB	W	1/1	7	6	0.0	0	0	0	0	67	100%
Dec 31	Chi	W	1/1	6	5	0.0	0	1	0	0	56	100%
Totals			13/13	97	64	0.0	2	8	0	0	777	78%
					PLAY	OFFS	:					
Jan 14	N0	W	1/1	4	2	0.0	1	2	0	0	44	68%
Jan 21	at Phi	L	1/1	4	4	0.0	0	0	0	0	31	48%
Totals			2/2	8	6	0.0	1	2	0	0	75	56%

BEFORE THE NFL

 Opened the 2010 season with the Sacramento Mountain Lions of the United Football League. Registered 48 tackles (31 solo), 7 PDs and 2 INTs in 8 games (all starts) before he was signed to the Cowboys practice squad

COLLEGE HIGHLIGHTS

- Ended his collegiate career tied for the 2nd-most career tackles (318) and 7th-most career INTs (9) in Rice history
- Earned honorable mention All-Conference USA accolades following his junior and senior seasons

TRANSACTIONS

11/24/10	Signed by DAL to practice squad
11/29/10	Activated by DAL from practice squad
	to 53-man roster
9/3/11	Waived by DAL
9/4/11	Acquired by NYJ from waivers
9/13/11	Waived by NYJ
9/14/11	Signed by NYJ to practice squad
9/27/11	Released by NYJ from practice squad
11/30/11	Signed by MIN
3/21/13	Signed by MIN (exclusive rights)
3/5/16	Re-signed by MIN to 4-year extension
12/31/16	Placed on Injured Reserve (knee)
10/23/17	Suspended by NFL for 1 game
11/27/18	Placed on Injured Reserve (groin)
3/21/19	Signed by PHI to 1-year contract



	2016 GAME-BY-GAME STATISTICS (MIN)											
Date	Орр)	GP/S	Tot	Solo	Sk	Int	PD	FF	FR	Snaps	Pct
Sep 11	at Ten	W	1/1	5	3	0.0	0	0	0	1	67	100%
Sep 18	GB	W	1/1	11	8	0.0	0	0	0	1	71	100%
Sep 25	at Car	W	1/1	6	4	0.0	0	0	0	0	77	100%
Oct 3	NYG	W	1/1	4	3	0.0	0	1	0	0	66	100%
Oct 9	Hou	W	1/1	6	2	0.0	1	1	0	0	64	100%
Oct 23	at Phi	L	1/1	1	0	0.0	1	1	0	0	6	10%
Oct 31	at Chi	L	0/0	INACTIVE (ANKLE)								
Nov 6	Det	L	1/1	3	2	0.0	0	0	0	0	60	91%
Nov 13	at Was	L	1/1	7	3	0.0	0	0	0	0	63	100%
Nov 20	Ari	W	1/1	4	1	0.0	0	1	0	0	73	99%
Nov 24	at Det	L	1/1	7	3	0.5	0	1	0	0	61	100%
Dec 1	Dal	L	1/1	5	4	0.0	0	0	0	0	52	100%
Dec 11	at Jax	W	1/1	2	0	0.0	0	0	0	0	66	100%
Dec 18	Ind	L	1/1	7	5	0.0	0	0	0	0	70	100%
Dec 24	at GB	L	1/1	4	2	0.0	0	0	0	0	59	100%
Jan 1	Chi	W	0/0			INJU	RED	RESE	RVE (KNE	E)	
Totals			14/14	72	40	0.5	2	5	0	2	855	83%

	2015 GAME-BY-GAME STATISTICS (MIN)											
Date	Opp	,	GP/S	Tot	Solo	Sk	Int	PD	FF	FR	Snaps	Pct
Sep 14	at SF	L	1/1	4	2	0.0	0	0	0	0	50	71%
Sep 20	Det	W	1/1	7	4	0.0	0	0	0	1	78	100%
Sep 27	SD	W	1/1	10	3	0.0	0	1	0	0	49	67%
Oct 4	at Den	L	0/0				INAC	TIVE	(KNEI	E)		
Oct 18	KC	W	1/1	10	8	0.0	0	1	0	0	62	100%
Oct 25	at Det	W	1/1	10	4	0.0	0	0	0	0	54	100%
Nov 1	at Chi	W	1/1	9	2	0.0	0	0	0	0	61	100%
Nov 8	StL	W	1/1	7	5	0.5	0	1	0	0	74	100%
Nov 15	at Oak	W	1/1	9	5	0.0	0	0	0	0	64	100%
Nov 22	GB	L	1/1	10	5	0.0	0	0	0	0	77	100%
Nov 29	at Atl	W	1/1	3	3	0.0	0	0	0	0	7	11%
Dec 6	Sea	L	0/0				INAC	TIVE	(KNEI	E)		
Dec 10	at Ari	L	0/0				INAC	TIVE	(KNEI	E)		
Dec 20	Chi	W	1/1	3	3	0.0	0	2	0	0	64	100%
Dec 27	NYG	W	1/1	4	3	0.0	1	1	0	0	56	90%
Jan 3	at GB	W	1/1	14	10	0.0	0	0	0	0	79	100%
Totals			13/13	100	57	0.5	1	6	0	1	775	72%
					PLAY	OFFS	3					
Jan 10	Sea	L	1/1	3	3	0.0	0	2	0	0	58	100%
Totals			1/1	3	3	0.0	0	2	0	0	58	100%

	2014 GAME-BY-GAME STATISTICS (MIN)											
Date	Орр)	GP/S	Tot	Solo	Sk	Int	PD	FF	FR	Snaps	Pct
Sep 7	at StL	W	1/0	0	0	0.0	0	0	0	0	0	0%
Sep 14	NE	L	1/0	0	0	0.0	0	0	0	0	1	2%
Sep 21	at NO	L	1/0	0	0	0.0	0	0	0	0	0	0%
Sep 28	Atl	W	1/0	0	0	0.0	0	0	0	0	1	2%
Oct 2	at GB	L	1/0	0	0	0.0	0	0	0	0	0	0%
Oct 12	Det	L	1/0	0	0	0.0	0	0	0	0	0	0%
Oct 19	at Buf	L	1/0	0	0	0.0	0	0	0	0	0	0%
Oct 26	at TB	W	1/0	0	0	0.0	0	0	0	0	1	2%
Nov 2	Was	W	1/0	0	0	0.0	0	0	0	0	2	3%
Nov 16	at Chi	L	1/0	0	0	0.0	0	0	0	0	0	0%
Nov 23	GB	L	1/0	0	0	0.0	0	0	0	0	1	2%
Nov 30	Car	W	1/0	0	0	0.0	0	0	0	0	4	5%
Dec 7	NYJ	W	1/0	1	1	0.0	0	0	1	0	5	6%
Dec 14	at Det	L	1/1	10	5	0.0	0	0	0	0	43	84%
Dec 21	at Mia	L	1/1	3	3	0.0	0	0	0	0	22	26%
Dec 28	Chi	W	1/1	6	5	0.0	0	1	0	0	61	100%
Totals			16/3	20	14	0.0	0	1	1	0	141	13%


	2013 GAME-BY-GAME STATISTICS (MIN)											
Date	Opp)	GP/S	Tot	Solo	Sk	Int	PD	FF	FR	Snaps	Pct
Sep 8	at Det	L	1/0	0	0	0.0	0	0	0	0	0	0%
Sep 15	at Chi	L	1/0	0	0	0.0	0	0	0	0	0	0%
Sep 22	Cle	L	1/0	2	2	0.0	0	0	0	0	23	32%
Sep 29	Pit	W	1/1	6	4	0.0	0	0	0	0	42	53%
Oct 13	Car	L	1/0	5	3	0.0	0	0	0	0	22	31%
Oct 21	at NYG	L	1/1	6	3	0.0	0	0	0	0	51	69%
Oct 27	GB	L	1/1	13	7	0.0	0	0	0	0	69	91%
Nov 3	at Dal	L	1/1	4	4	0.0	0	0	0	0	59	91%
Nov 7	Was	W	1/1	17	16	0.0	0	0	0	0	79	100%
Nov 17	at Sea	L	1/1	12	6	0.0	0	0	0	0	47	90%
Nov 24	at GB	Т	1/1	7	4	0.0	0	1	0	0	94	100%
Dec 1	Chi	W	1/1	14	9	0.0	0	0	0	0	67	100%
Dec 8	at Bal	L	1/1	7	1	0.0	1	3	0	0	80	94%
Dec 15	Phi	W	1/1	4	4	0.0	0	0	0	0	30	44%
Dec 22	at Cin	L	1/0	3	2	0.0	0	0	0	0	43	55%
Dec 29	Det	W	1/0	4	2	0.0	0	0	0	0	21	35%
Totals			16/10	104	67	0.0	1	4	0	0	727	62%



	20	012	GAME	-BY	GAM	E ST	ATIS	TIC	S (N	IIN)		
Date	Opp	,	GP/S	Tot	Solo	Sk	Int	PD	FF	FR	Snaps	Pct
Sep 9	Jax	W	0/0			ı	NACT	TIVE (ANKL	.E)		
Sep 16	at Ind	L	1/0	0	0	0.0	0	0	0	0	0	0%
Sep 23	SF	W	1/0	0	0	0.0	0	0	0	0	0	0%
Sep 30	at Det	W	0/0			ı	NACT	TIVE (ANKL	.E)		
Oct 7	Ten	W	0/0				NACT	TIVE (ANKL	.E)		
Oct 14	at Was	L	1/0	0	0	0.0	0	0	0	0	0	0%
Oct 21	Ari	W	1/0	0	0	0.0	0	0	0	0	0	0%
Oct 25	ТВ	L	1/0	0	0	0.0	0	0	0	0	2	3%
Nov 4	at Sea	L	1/0	0	0	0.0	0	0	0	0	0	0%
Nov 11	Det	W	1/0	0	0	0.0	0	0	0	0	0	0%
Nov 25	at Chi	L	1/0	0	0	0.0	0	0	0	0	0	0%
Dec 2	at GB	L	1/0	0	0	0.0	0	0	0	0	0	0%
Dec 9	Chi	W	1/0	0	0	0.0	0	0	0	0	0	0%
Dec 16	at StL	W	1/0	0	0	0.0	0	0	0	0	0	0%
Dec 23	at Hou	W	1/0	0	0	0.0	0	0	0	0	1	2%
Dec 30	GB	W	1/0	0	0	0.0	0	0	0	0	0	0%
Totals			13/0	0	0	0.0	0	0	0	0	3	1%
					PLAY	OFFS	;					
Jan 5	at GB	L	1/0	0	0	0.0	0	0	0	0	0	0%
Totals			1/0	0	0	0.0	0	0	0	0	0	0%

2010 GAME-BY-GAME STATISTICS (DAL)												
Date	Орј)	GP/S	Tot	Solo	Sk	Int	PD	FF	FR	Snaps	Pct
				NOT	ON NI	FL ROS	STER					
				NOT	ON NI	FL ROS	STER					
	NOT ON NFL ROSTER											
NOT ON NFL ROSTER												
NOT ON NFL ROSTER												
NOT ON NFL ROSTER												
	NOT ON NFL ROSTER											
				NOT	ON NI	FL ROS	STER					
				NOT	ON NI	FL ROS	STER				-	
				NOT	ON NI	FL ROS	STER					
Nov 25	N0	L				COWE	80YS	PRAC	TICE	SQU	AD	
Dec 5	at Ind	W	0/0				11	NACT	IVE			
Dec 12	Phi	L	1/0	0	0	0.0	0	0	0	0	N/A	N/A
Dec 19	Dec 19 Was W 1/0 0 0 0.0 0 0 0 0 N/A N/A									N/A		
Dec 25	at Ari	L	0/0				11	NACT	IVE			
Jan 2	at Phi	W	0/0				11	NACT	IVE			
Totals			2/0	0	0	0.0	0	0	0	0	N/A	N/A

	2011	GAI	ME-BY	-GAI	ME S	TATIS	STIC	S (N	ΥJ	& N	IIN)	
Date	Орј)	GP/S	Tot	Solo	Sk	Int	PD	FF	FR	Snaps	Pct
Sep 11	Dal	W	0/0	INACTIVE								
Sep 18	Jax	W			JETS PRACTICE SQUAD							
Sep 25	at Oak	L		JETS PRACTICE SQUAD								
			WA	IVED	BY N.Y	. JETS	(9/27	7/11)				
				NOT	ON N	FL ROS	STER					
	NOT ON NFL ROSTER											
NOT ON NFL ROSTER												
				NOT	ON N	FL ROS	STER					
				NOT	ON N	FL ROS	STER					
				NOT	ON N	FL ROS	STER					
			SIGN	ED BY	MINN	NESOTA	4 (11/	30/11)			
Dec 4	Den	L	0/0				11	NACT	IVE			
Dec 11	at Det	L	1/0	0	0	0.0	0	0	0	0	N/A	N/A
Dec 18	N0	L	0/0				11	NACT	IVE			
Dec 24	at Was	W	1/0	0 0 0.0 0 0 0 0 N/A N/A								
Jan 1	Chi	L	1/0	0	0	0.0	0	0	0	0	N/A	N/A
Totals			3/0	0	0	0.0	0	0	0	0	N/A	N/A



OL ISAAC SEUMALO 73



6-4 303 6 4th Year

DOB: Oct. 29, 1993 (Age 25)



Corvallis, Oregon

Corvallis High School



Oregon State D3-16 (79th overall) by Philadelphia

BIRDSEED

Seumalo is the son of Karen and Joe Seumalo and has three brothers (Andrew, Levi and Noah) and one sister (Jessi).

Seumalo prepped at Corvallis (OR) High School, where he was named 5A First-Team All-State as an offensive and defensive lineman in both his junior and senior seasons. He was also an Under Armour and ESPN All-American.

THREE-STEP DROP

Favorite sports moment: Hawaii's 2008 Sugar Bowl season

If he could play another sport: Ping pong

First job: Delivering newspapers in his neighborhood. Woke up at 3 a.m. to start his route

Favorite meal: Hawaiian food

Favorite TV show: It's Always Sunny in Philadelphia



CAREER HIGHLIGHTS

- Made a career-high 9 starts (all at LG) in 2018 and also started both of the team's playoff contests
- Proved to be a key reserve on the offensive line as a rookie in 2016, seeing action in 9 games and starting 4 contests at three different positions (2 at RG, 1 at LG, 1 at RT)
- Made the first start of his career when he opened at RG vs. GB (11/28/16)

Seumalo has made starts at three different spots (LG, RG and RT) during his first three NFL seasons.

COLLEGE HIGHLIGHTS

- Made 37 career starts at Oregon State, opening contests at every position on the offensive line except for left guard
- Sat out the 2014 season recovering from a foot injury, but returned to the field as a redshirt junior in 2015 and went on to start all 12 games for the Beavers (9 at RG, 3 at LT). Prior to the season, was named to the Outland Trophy and Rotary Lombardi Award watch lists and finished the year with All-Pac-12 Honorable Mention and Pac-12 All-Academic First Team honors



OL ISAAC SEUMALO 73



	CAREER STATISTICS									
				STARTS		OFF S	NAPS			
Year	Team	GP/S	LG	RG	RT	No	Pct			
2016	Philadelphia	9/4	1	2	1	335	30%			
2017	Philadelphia	14/2	2	0	0	284	25%			
2018	Philadelphia	13/9	9	0	0	548	50%			
Totals		36/15	12	2	1					
			PLAYO	FS						
2017	Philadelphia	3/0	0	0	0	23	11%			
2018	Philadelphia	2/2	2	0	0	119	100%			
Totals		5/2	2	0	0					

COLLEGE HIGHLIGHTS (Continued)

- Started 10 games at center and 2 games at RT as a sophomore in 2013, earning Pac-12 All-Conference Second Team honors. Also named to the Capital One Academic All-District team and the Pac-12 All-Academic First Team
- In 2012, became the first freshman starting center for Oregon State since **Roger Levasa** in 1978. Was just one of two true freshmen in the country to start their team's season opener at center. Earned All-Pac-12 honorable mention and was named Freshman All-America by *Phil Steele* and *CBSSports.com*

TRANSACTIONS

2016 Drafted by PHI in 3rd round (79th overall)

Signed 4-year contract

3/4/19 Agreed to terms with PHI on 3-year contract

extension through 2022

FOOTBALL IS FAMILY

Seumalo's father, Joe, played college football at Hawaii and is currently the defensive line coach at San Jose State. Prior to coaching, Joe played professionally in NFL Europe and the Canadian Football League.

Joe Seumalo and Eagles head coach Doug Pederson were teammates in 1995 with the Rhein Fire.

Seumalo's brother, Andrew, is the defensive line coach at Lafayette (PA) College and played DT for OSU from 2009-2012. Isaac and Andrew teamed up for one season when Isaac was a freshman and Andrew was a senior.

Seumalo's sister, Jessi, played volleyball for the Beavers and is a football recruiting assistant at her alma mater.





5-10 | 208 # 4th Year

DOB: Jan. 20, 1994 (Age 25)

Elkton, Maryland

Eastern Christian Academy



West Virginia D5a-16 (153rd overall) by Philadelphia

MOST RUSH ATTEMPTS

EAGLES PLAYERS SINCE 2016

211	Wendell Smallwood
173	LeGarrette Blount
155	Ryan Mathews
144	Carson Wentz
142	Corey Clement

THREE-STEP DROP

First job: Counselor at the YMCA

Favorite quote: "Do you not know that in a race all the runners run, but only one gets the prize? Run in such a way as to get the prize."

- Corinthians 9:24

If he could play another sport, what position: Shooting guard, Philadelphia 76ers

Player he models his game after: Marshall Faulk

Three favorite throwback jerseys:
Brian Westbrook, Philadelphia
Eagles; Michael Vick, Atlanta
Falcons; Michael Jordan,
North Carolina



MOST RUSHING YARDS

EAGLES PLAYERS SINCE 2016

Wendell Smallwood	850	
LeGarrette Blount	766	
Ryan Mathews	661	
Darren Sproles	619	
Jay Ajayi	592	

MOST RECEIVING YARDS

EAGLES RUNNING BACKS SINCE 2016

Darren Sproles	660	
Wendell Smallwood	388	
Corey Clement	315	
Ryan Mathews	115	
Jay Ajayi	111	

NOTES TO KNOW

■ Is the first Eagle to post 850+ rushing yards (850), 350+ receiving yards (388) and 350+ kickoff return yards (387) in their first three NFL seasons since **Brian Westbrook** from 2002-04

SEASON HIGHLIGHTS

2018 - PHILADELPHIA EAGLES (16/6, 2/1)

- Recorded single-season career highs in rush attempts (87), rushing yards (364), rushing average (4.2), rushing TDs (3), receptions (28), receiving yards (230), receiving TDs (2) and total scrimmage yards (594)
- Produced his first career game with multiple rushing TDs in the win at LAR (12/16/18). Rushed for scores of 9 yards and 4 yards to give the Eagles 20-13 and 30-13 leads, respectively





								CARE	ER ST	ATISTI	CS									
				F	RUSHIN	G			R	ECEIVIN	IG			OFF S	NAPS		KIC	K RETU	RNS	
Year	Team	GP/S	Att	Yds	Avg	Lg	TD	Rec	Yds	Avg	Lg	TD	TYS	No	Pct	Ret	Yds	Avg	Lg	TD
2016	Philadelphia	13/3	77	312	4.1	19	1	6	55	9.2	18	0	367	164	16%	9	261	29.0	86t	1
2017	117 Philadelphia 8/3 47 174 3.7 26 1 13 103 7.9 24 0 277 172 15% 4 93 23.3 28 0																			
2018																				
Totals		37/12	211	850	4.0	26	5	47	388	8.3	36t	2	1,238			15	387	25.8	86t	1
									PLAYO	FFS										
2017	Philadelphia	0/0	0	0			0	0	0			0	0	0	0%	0	0			0
2018	Philadelphia	2/1	18	53	2.9	10	0	3	26	8.7	22	0	79	51	43%	0	0			0
Totals	tals 2/1 18 53 2.9 10 0 3 26 8.7 22 0 79 0 0 0																			
	ADDITIONAL STATISTICS																			

Fumbles/Lost: 3/2 - 2018 (2/1), 2016 (1/1) Special Teams Tackles: 4 - 2018 (2), 2016 (2)

	CAREER	HIGHS
Rush Attempts	18	10/11/18 at NYG
Rushing Yards	79	9/25/16 vs. Pit.
Rushing Long	26	11/5/17 vs. Den.
Rushing TDs	2	12/16/18 at LAR
Receptions	4	4x, last: 12/30/18 at Was.
Receiving Yards	45	10/1/17 at LAC
Receiving Long	36t	10/28/18 at Jax.
Receiving TDs	1	2x, last: 10/28/18 at Jax.
Scrimmage Yards	91	9/23/18 vs. Ind.
Offensive TDs	2	12/16/18 at LAR
Kickoff Returns	2	5x, last: 9/23/18 vs. Ind.
Kickoff Return Yards	86	10/16/16 at Was.
Kickoff Return Long	86t	10/16/16 at Was.
Kickoff Return TDs	1	10/16/16 at Was.



SEASON HIGHLIGHTS (Continued)

- Hauled in a career-long 36-yard receiving TD from Carson Wentz to give the Eagles a 17-6 advantage in the third quarter of the 24-18 win at Jax. (10/28/18)
- Recorded the first receiving TD and 2-point conversion (run) of his career to bring the Eagles within a TD, 20-14, in the fourth guarter vs. Min. (10/7/18)

2017 - PHILADELPHIA EAGLES (8/3, 0/0)

- Registered a career-high-tying 4 receptions for a career-high 45 yards and rushed for a TD at LAC (10/1/17)
- Rushed 12 times for a team-high 71 rushing yards (5.9 avg.) vs. NYG (9/24/17), marking the 2nd-highest single-game total of his career (79 yards on 9/25/16 vs. Pit.)

2016 - PHILADELPHIA EAGLES (13/3)

- Posted his first career kickoff return TD (86 yards) at Was. (10/16/16), becoming the first Eagles rookie RB to do so since
 Derrick Witherspoon on 12/17/95 vs. Arizona (86 yards)
- Smallwood and Josh Huff (98-yard TD vs. Min. on 10/23/16)
 became the first duo in Eagles history and NFL's fifth since
 1970 to produce kickoff return TDs in consecutive weeks
- Rushed for a career-high 79 yards on 17 carries (4.6 avg.) and recorded the first TD of his career vs. Pit. (9/25/16)

ALWAYS AN EAGLE

Smallwood grew up a fan of the Philadelphia Eagles in nearby Wilmington, DE. One of his favorite games he attended was the Eagles-Packers playoff game on January 11, 2004, when he witnessed the Eagles' 4th-and-26 conversion that led to a comeback win in overtime. Smallwood's favorite all-time Eagle was Duce Staley, who now serves as his position coach. "I was star-struck at the combine after meeting him. I even asked for a picture with him."



BIRDSEED

Smallwood, who majored in criminology with a minor in communications at West Virginia, is the son of Nichelle Barber and Wendell Smallwood and owns a pit bull named Prince. He began playing football as a fullback and guard for the Claymont (DE) Falcons as a 7-year-old. Smallwood played his first three high school seasons at Red Lion Christian Academy in Bear, DE, before finishing high school at Eastern Christian Academy in Elkton, MD.



@weetwiththe_wam



						2018	GAM	E-BY	-GAM	E STA	FISTI	S (PI	IILAD	ELPHI	A)						
					R	USHIN	3			RI	ECEIVIN	G			SN	APS		KICI	K RETUI	RNS	
Date	Орр		GP/S	Att	Yds	Avg	Lg	TD	Rec	Yds	Avg	Lg	TD	TYS	No	Pct	Ret	Yds	Avg	Lg	TD
Sep 6	Atl	W	1/0	0	0			0	0	0			0	0	1	1%	0	0			0
Sep 16	at TB	L	1/0	7	28	4.0	8	0	1	2	2.0	2	0	30	24	30%	0	0			0
Sep 23	Ind	W	1/1	10	56	5.6	11	1	3	35	11.7	34	0	91	29	35%	2	33	16.5	17	0
Sep 30	at Ten	L	1/0	5	39	7.8	15	0	3	15	5.0	11	0	54	36	46%	0	0			0
Oct 7	Min	L	1/0	3	27	9.0	13	0	3	44	14.7	23	1	71	29	49%	0	0			0
Oct 11	at NYG	W	1/1	18	51	2.8	8	0	1	0	0.0	0	0	51	44	62%	0	0			0
Oct 21	Car	L	1/1	9	32	3.6	10	0	2	5	2.5	7	0	37	35	52%	0	0			0
Oct 28	at Jax	W	1/1	8	24	3.0	10	0	2	42	21.0	36t	1	66	31	50%	0	0			0
Nov 11	Dal	L	1/1	2	4	2.0	3	0	3	30	10.0	18	0	34	21	34%	0	0			0
Nov 18	at NO	L	1/0	1	-4	-4.0	-4	0	0	0			0	-4	4	8%	0	0			0
Nov 25	NYG	W	1/0	0	0			0	0	0			0	0	1	2%	0	0			0
Dec 3	Was	W	1/0	0	0			0	0	0			0	0	2	3%	0	0			0
Dec 9	at Dal	L	1/0	1	3	3.0	3	0	0	0			0	3	4	8%	0	0			0
Dec 16	at LAR	W	1/0	10	48	4.8	11	2	2	9	4.5	5	0	57	20	31%	0	0			0
Dec 23	Hou	W	1/0	1	3	3.0	3	0	4	24	6.0	10	0	27	16	20%	0	0			0
Dec 30	at Was	W	1/1	12	53	4.4	13	0	4	24	6.0	9	0	77	26	37%	0	0			0
Totals			16/6	87	364	4.2	15	3	28	230	8.2	36t	2	594	323	30%	2	33	16.5	17	0
										PLAY	DFFS										
Jan 6	at Chi	W	1/1	8	20	2.5	10	0	2	20	10.0	22	0	40	28	41%	0	0			0
Jan 13	at NO	L	1/0	10	33	3.3	8	0	1	6	6.0	6	0	39	23	45%	0	0			0
Totals			2/1	18	53	2.9	10	0	3	26	8.7	22	0	79	51	43%	0	0			0



COLLEGE HIGHLIGHTS

- Appeared in 38 games (22 starts) and finished his three-year college career with 425 carries for 2,462 yards (5.8 avg.) and 12 TDs. Ended his West Virginia career ranked 9th all-time on the school's rushing list
- Compiled 68 career receptions for 618 yards (9.1 avg.), finishing 5th all-time among RBs in school history in both receptions and receiving yards
- In 2015, led the Big 12 in rushing yards with the 4th-highest single-season total in school history (1,519). Was named second-team All-Big 12 by the *Associated Press*

TRANSACTIONS

2016 Drafted by PHI in 5th round (153rd overall)

Signed 4-year contract

12/12/16 Placed on Injured Reserve (knee)



						2017	GAM	E-BY	-GAM	E STA	TISTIC	S (PH	IILAD	ELPHI	A)						
					R	USHIN	G			RI	ECEIVIN	G			SN	APS		KIC	K RETUI	RNS	
Date	Орр		GP/S	Att	Yds	Avg	Lg	TD	Rec	Yds	Avg	Lg	TD	TYS	No	Pct	Ret	Yds	Avg	Lg	TD
Sep 10	at Was	W	1/0	4	4	1.0	3	0	1	5	5.0	5	0	9	15	22%	0	0			0
Sep 17	at KC	L	1/1	3	4	1.3	8	0	1	-3	-3.0	-3	0	1	14	19%	2	55	27.5	28	0
Sep 24	NYG	W	1/0	12	71	5.9	20	0	1	9	9.0	9	0	80	43	57%	2	38	19.0	23	0
Oct 1	at LAC	W	1/1	10	34	3.4	11	1	4	45	11.3	24	0	79	35	44%	0	0			0
Oct 8	Ari	W	0/0									INACTI	VE (KN	EE)							
Oct 12	at Car	W	0/0			-						INACTI	VE (KN	EE)							
Oct 23	Was	W	1/1	8	25	3.1	9	0	2	14	7.0	8	0	39	24	37%	0	0			0
Oct 29	SF	W	1/0	1	5	5.0	5	0	1	9	9.0	9	0	14	13	19%	0	0			0
Nov 5	Den	W	1/0	5	25	5.0	26	0	0	0			0	25	6	9%	0	0			0
Nov 19	at Dal	W	0/0									INA	CTIVE								
Nov 26	Chi	W	0/0									INA	CTIVE								
Dec 3	at Sea	L	0/0									INA	CTIVE								
Dec 10	at LAR	W	0/0									INA	CTIVE								
Dec 17	at NYG	W	0/0									INA	CTIVE								
Dec 25	0ak	W	0/0									INA	CTIVE								
Dec 31	Dal	L	1/0	4	6	1.5	5	0	3	24	8.0	12	0	30	22	37%	0	0			0
Totals			8/3	47	174	3.7	26	1	13	103	7.9	24	0	277	172	15%	4	93	23.3	28	0
										PLAYO	FFS										
Jan 13	Atl	W	0/0									INA	CTIVE								
Jan 21	Min	W	0/0									INA	CTIVE								
Feb 4	at NE	W	0/0									INA	CTIVE								
Totals			0/0	0	0			0	0	0			0	0	0	0%	0	0			0

						2016	GAM	E-BY	-GAM	E STAT	ristic	S (PF	IILAD	ELPHI	A)						
					R	USHING	3			RI	ECEIVIN	G			SN	APS		KICI	K RETUI	RNS	
Date	Орр		GP/S	Att	Yds	Avg	Lg	TD	Rec	Yds	Avg	Lg	TD	TYS	No	Pct	Ret	Yds	Avg	Lg	TD
Sep 11	Cle	W	1/0	1	1	1.0	1	0	0	0			0	1	2	3%	1	23	23.0	23	0
Sep 19	at Chi	W	1/0	2	16	8.0	11	0	0	0			0	16	5	7%	1	30	30.0	30	0
Sep 25	Pit	W	1/0	17	79	4.6	14	1	0	0			0	79	24	37%	0	0			0
Oct 9	at Det	L	1/0	0	0			0	0	0			0	0	1	2%	0	0			0
Oct 16	at Was	L	1/0	4	6	1.5	7	0	1	14	14.0	14	0	20	10	19%	1	86	86.0	86t	1
Oct 23 Min W 1/0 4 13 3.3 4 0 0 0 0 13 5 9% 0 0															0						
Oct 30	at Dal	L	1/0	1/0 1 -5 -5.0 -5 0 0 0 0 -5 1 1% 0 0													0				
Nov 6	at NYG	L	1/0	2	25	12.5	19	0	0	0			0	25	4	5%	2	50	25.0	26	0
Nov 13	Atl	W	1/0	13	70	5.4	19	0	0	0			0	70	19	24%	2	32	16.0	17	0
Nov 20	at Sea	L	1/0	13	48	3.7	18	0	4	31	7.8	18	0	79	38	48%	0	0			0
Nov 28	GB	L	1/1	9	37	4.1	9	0	1	10	10.0	10	0	47	22	37%	0	0			0
Dec 4	at Cin	L	1/1	8	19	2.4	9	0	0	0			0	19	24	30%	1	13	13.0	13	0
Dec 11	Was	L	1/1	3	3	1.0	5	0	0	0			0	3	9	12%	1	27	27.0	27	0
Dec 18	at Bal	L	0/0								INJU	RED RE	ESERVI	(KNEE)						
Dec 22	NYG	W	0/0								INJU	RED RE	ESERVI	(KNEE)						
Jan 1	Dal	W	0/0								INJU	RED RE	ESERVI	(KNEE)						
Totals			13/3	77	312	4.1	19	1	6	55	9.2	18	0	367	164	16%	9	261	29.0	86t	1



5-6 190 **15th Year**

DOB: June 20, 1983 (Age 36)

Olathe. Kansas

Olathe North High School





Kansas State D4-05 (130th overall) by San Diego Acquired: T-NO-14



If he could play another sport, what position/team: Point guard, Chicago Bulls

Talent he'd most like to have: Ability to play drums

If he could be any superhero: Batman

Actor that would play him in a movie: **Omar Epps**

Moment he was left starstruck: Meeting Michael Jordan at NBA **All-Star Weekend in Houston**


Favorite hobby: Golfing

Favorite meal: Grandma's fried chicken

Favorite TV show: The Wire

First job: Working on the assembly line at Culligan Water

Three favorite throwback jerseys: LaDainian Tomlinson, San Diego Chargers; Steve Atwater, Denver Broncos; Marshall Faulk, St. Louis Rams



One of the most versatile weapons in the NFL, Darren Sproles was acquired by the Eagles in a trade with the Saints in 2014. The three-time Pro Bowl honoree is the only player in NFL history to record 30+ receiving TDs (32), 20+ rushing TDs (23), 1+ kickoff return TD (2) and 1+ punt return TD (7). Sproles also leads all active players and ranks 6th all-time with 19,520 career all-purpose yards.

MOST CAREER ALL-PURPOSE YARDS

NFL HISTORY



RICE 23.546



MITCHELL 23,330



PAYTON

21.803



EMMITT **SMITH** 21.564



BROWN 19.682



SPROLES 19.520



MARSHALL FAULK 19.190



STEVE SMITH SR. 19.180

Sproles is the only player in NFL history with ...

30+ receiving TDs 20+ rushing TDs 1+ kickoff return TD 1+ punt return TD



											CAR	EER :	STATI	STIC	S											
				RI	JSHIN	G			RE	CEIVII	NG			OFF S	NAPS		Р	UNT RE	TURN	IS			KICKO	FF RE	TURNS	5
Year	Team	GP/S	Att	Yds	Avg	Lg	TD	Rec	Yds	Avg	Lg	TD	TYS	No	Pct	Ret	FC	Yds	Avg	Lg	TD	Ret	Yds	Avg	Lg	TD
2005	SD	15/0	8	50	6.3	21	0	3	10	3.3	6	0	60	N/A	N/A	18	5	108	6.0	23	0	63	1528	24.3	58	0
2006	SD	0/0								Р	LACE	D ON	INJURE	D RES	ERVE (ANKLE	E) ON	8/31/0	5							
2007	SD	15/0	37	164	4.4	34	2	10	31	3.1	14	0	195	N/A	N/A	24	2	229	9.5	45t	1	37	1008	27.2	89t	1
2008	SD	16/0	61	330	5.4	37	1	29	342	11.8	66t	5	672	N/A	N/A	22	12	249	11.3	43	0	53	1376	26.0	103t	1
2009	SD	16/2	93	343	3.7	21	3	45	497	11.0	81t	4	840	N/A	N/A	26	12	183	7.0	77t	1	54	1300	24.1	66	0
2010	SD	16/3	50	267	5.3	34	0	59	520	8.8	57t	2	787	N/A	N/A	24	11	166	6.9	16	0	51	1257	24.6	45	0
2011	NO	16/4	87	603	6.9	36	2	86	710	8.3	39	7	1313	N/A	N/A	29	19	294	10.1	72t	1	40	1089	27.2	92	0
2012	NO	13/6	48	244	5.1	47	1	75	667	8.9	44	7	911	444	40%	23	14	183	8.0	37	0	18	483	26.8	48	0
2013	N0	15/4	53	220	4.2	38	2	71	604	8.5	48	2	824	357	32%	29	21	194	6.7	28	0	12	225	21.3	32	0
2014	Phi	15/0	57	329	5.8	49t	6	40	387	9.7	57	0	716	337	29%	39	16	506	13.0	82t	2	1	15	15.0	15	0
2015	Phi	16/4	83	317	3.8	27	3	55	388	7.1	35t	1	705	394	34%	38	18	446	11.7	89t	2	1	20	20.0	20	0
2016	Phi	15/5	94	438	4.7	25t	2	52	427	8.2	73t	2	865	511	45%	17	13	224	13.2	66	0	1	19	19.0	19	0
2017	Phi	3/0	15	61	4.1	12	0	7	73	10.4	16	0	134	88	8%	1	5	10	10.0	10	0	0	0			0
2018	Phi	6/2	29	120	4.1	17	1	15	160	10.7	37t	2	280	145	13%	10	9	83	8.3	14	0	1	2	2.0	2	0
Totals	i	177/30	715	3486	4.9	49t	23	547	4816	8.8	81t	32	8302			300	157	2875	9.6	89t	7	332	8352	25.2	103t	2
												PLA	YOFF	S												
2006	SD	0/0								Р	LACE	D ON	INJURE	D RES	ERVE (ANKLE	E) ON	8/31/0	5							
2007	SD	3/0	4	35	8.8	26	0	3	61	20.3	56t	1	96	N/A	N/A	5	2	28	5.6	13	0	10	223	22.3	30	0
2008	SD	2/1	33	120	3.6	22t	2	10	136	13.6	62t	1	256	N/A	N/A	5	0	76	15.2	28	0	9	270	30.0	63	0
2009	SD	1/0	3	33	11.0	22	0	3	30	10.0	19	0	63	N/A	N/A	2	1	3	1.5	3	0	2	44	22.0	27	0
2011	NO	2/2	13	54	4.2	17t	2	19	152	8.0	44t	1	206	N/A	N/A	5	2	33	6.6	13	0	4	92	23.0	28	0
2013	NO	2/0	7	31	4.4	13	0	9	63	7.0	14	0	94	62	42%	3	2	31	10.3	14	0	6	141	23.5	39	0
2017	Phi	0/0								-	PLACE	D ON	INJUR	ED RES	SERVE	KNEE) ON 9	2/25/17								
2018	Phi	2/1	16	25	1.6	10	0	5	35	7.0	14	0	60	65	55%	1	3	-1	-1.0	-1	0	0	0			0
Totals		12/4	76	298	3.9	26	4	49	477	9.7	62t	3	775			21	10	170	8.1	28	0	31	770	24.8	63	0

ADDITIONAL STATISTICS

Fumbles/Lost: 21/12 - 2017 (1/1); 2016 (1/0); 2015 (2/0); 2014 (2/1); 2013 (2/2); 2010 (3/3); 2009 (3/1); 2008 (3/2); 2007 (1/0); 2005 (3/2)



		CAREEI	R HIGHS		
Rush Attempts	25	12/16/07 vs. Det.	Scrimmage Yards	178	9/15/14 at Ind.
Rushing Yards	122	12/16/07 vs. Det.	Kickoff Returns	8	10/26/08 at NO
Rushing Long	49t	9/7/14 vs. Jax.	Kickoff Return Yards	201	10/26/08 at NO
Rushing TDs	2	4x, last: 1/7/12 vs. Det. (WC)	Kickoff Return Long	103t	9/14/08 at Den.
Receptions	15	1/14/12 at SF (Div.)	Punt Returns	7	11/15/15 vs. Mia.
Receiving Yards	152	9/15/14 at Ind.	Punt Return Yards	115	12/6/15 at NE
Receiving Long	81t	9/20/09 vs. Bal.	Punt Return Long	89t	9/27/15 at NYJ
Receiving TDs	2	12/4/08 vs. Oak.	All-Purpose Yards	278	9/20/09 vs. Bal.



							2	018	GAN	IE-BY	/-GAI	ME S	TAT	ISTIC	S (P	HILA	DELI	PHIA)								
					RU	JSHIN	G			REC	CEIVIN	IG			SN	APS		Pl	JNT RE	TURN	s		K	CICKOF	F RET	URN	5
Date	Орр		GP/S	Att	Yds	Avg	Lg	TD	Rec	Yds	Avg	Lg	TD	TYS	No	Pct	Ret	FC	Yds	Avg	Lg	TD	Ret	Yds	Avg	Lg	TD
Sep 6	Atl	W	1/1	5	10	2.0	5	0	4	22	5.5	9	0	32	29	40%	3	1	29	9.7	12	0	0	0			0
Sep 16	at TB	L	0/0											INACT	VE (H	AMST	RING)										
Sep 23	Ind	W	0/0											INACT	IVE (H	AMST	RING)										
Sep 30	at Ten	L	0/0											INACT	IVE (H	AMST	RING)										
Oct 7	Min	L	0/0											INACT	IVE (H	AMST	RING)										
Oct 11	at NYG	W	0/0											INACT	IVE (H	AMST	RING)										
Oct 21	Car	L	0/0											INACT	IVE (H	AMST	RING)										
Oct 28 at Jax W 0/0 INACTIVE (HAMSTRING)																											
Nov 11	Dal	L	0/0											INACT	IVE (H	AMST	RING)										
Nov 18	at NO	L	0/0											INACT	IVE (H	AMST	RING)										
Nov 25	NYG	W	0/0											INACT	IVE (H	AMST	RING)										
Dec 3	Was	W	1/0	4	22	5.5	14t	1	0	0			0	22	9	12%	3	3	19	6.3	14	0	0	0			0
Dec 9	at Dal	L	1/0	1	2	2.0	2	0	3	34	11.3	25	1	36	22	42%	1	0	9	9.0	9	0	0	0			0
Dec 16	at LAR	W	1/0	3	30	10.0	17	0	3	16	5.3	6	0	46	20	31%	1	2	13	13.0	13	0	1	2	2.0	2	0
Dec 23	Hou	W	1/1	9	32	3.6	16	0	3	76	25.3	37t	1	108	38	46%	1	1	11	11.0	11	0	0	0			0
Dec 30	at Was	W	1/0	7	24	3.4	11	0	2	12	6.0	12	0	36	27	38%	1	2	2	2.0	2	0	0	0			0
Totals	,		6/2	29	120	4.1	17	1	15	160	10.7	37t	2	280	145	13%	10	9	83	8.3	14	0	1	2	2.0	2	0
												PL	AYO	FFS													
Jan 6	at Chi	W	1/0	13	21	1.6	10	0	2	14	7.0	10	0	35	38	56%	1	1	-1	-1.0	-1	0	0	0			0
Jan 13	at NO	L	1/1	3	4	1.3	3	0	3	21	7.0	14	0	25	27	53%	0	2	0			0	0	0			0
Totals			2/1	16	25	1.6	10	0	5	35	7.0	14	0	60	65	55%	1	3	-1	-1.0	-1	0	0	0			0



	MULTI-TOUCHDOW	/N GAM	ES (14)		
Date	Opponent	Rush	Rec	Ret	Total
12/25/09	at Ten. (W, 42-17) (WC)	2	1	0	3
9/27/15	at NYJ (W, 24-17)	1	0	1	2
11/10/14	vs. Car. (W, 45-21)	1	0	1	2
11/10/13	vs. Dal. (W, 49-17)	1	1	0	2
9/30/13	vs. Mia. (W, 38-17)	1	1	0	2
12/9/12	at NYG (L, 27-52)	1	1	0	2
1/7/12	vs. Det. (WC) (W, 45-28)	2	0	0	2
10/23/11	vs. Ind. (W, 62-7)	1	1	0	2
1/3/09	vs. Ind. (WC) (W, 23-17)	2	0	0	2
12/28/08	vs. Den. (W, 52-21)	1	1	0	2
12/4/08	vs. Oak. (W, 34-7)	0	2	0	2
9/14/08	at Den. (L, 38-39)	0	1	1	2
12/16/07	vs. Det. (W, 51-14)	2	0	0	2
11/11/07	vs. Ind. (W, 23-21)	0	0	2	2

CAREER HIGHLIGHTS

- Earned three straight Pro Bowl nods following the 2014, 2015 and 2016 seasons. Also received second-team All-Pro honors from the Associated Press in 2014
- Is the only player in NFL history with 30+ receiving TDs (32), 20+ rushing TDs (23), 1+ kickoff return TD (2) and 1+ punt return TD (7). Overall, is one of just eight players to post 30+ receiving TDs and 20+ rushing TDs
- Is one of just two players in NFL history to record 500+ receptions (547), 500+ rush attempts (715) and 500+ kickoff and punt returns (632), joining **Eric Metcalf** (1989-2002)
- Is one of just four players in NFL history to record a rushing TD and punt return TD in the same game multiple times, joining Gale Sayers (12/3/67 and 12/12/65), Curly Oden (1926) and Ockie Anderson (1921)

NOTES TO KNOW

- Leads all active NFL players and ranks 6th all-time with 19,520 career all-purpose yards, behind **Jerry Rice** (23,546, 1985-2004), **Brian Mitchell** (23,330, 1990-2003), **Walter Payton** (21,803, 1975-87), **Emmitt Smith** (21,564, 1990-2004) and **Tim Brown** (19,682, 1988-2004)
- His 9 career return TDs (7 punt returns, 2 kickoff returns) are tied for the 6th-most in NFL history, behind Devin Hester (19, 2006-present), Brian Mitchell (13, 1990-2003), Dante Hall (12, 2000-08), Eric Metcalf (12, 1989-2002) and Josh Cribbs (11, 2005-14)



							2	017	GAN	IE-BY	-GAI	ME S	TAT	ISTIC	S (P	HILA	DELI	PHIA)								
					RU	JSHIN	G			REC	CEIVIN	IG			SN	APS		Pl	JNT RE	TURN	S		H	ICKOF	F RET	URN	s
Date	Орр		GP/S	Att	Yds	Avg	Lg	TD	Rec	Yds	Avg	Lg	TD	TYS	No	Pct	Ret	FC	Yds	Avg	Lg	TD	Ret	Yds	Avg	Lg	TD
Sep 10	at Was	W	1/0	2	2	1.0	2	0	5	43	8.6	15	0	45	33	49%	0	2	0			0	0	0			0
Sep 17	at KC	L	1/0	10	48	4.8	12	0	2	30	15.0	16	0	78	50	69%	1	2	10	10.0	10	0	0	0			0
Sep 24	NYG	W	1/0	3	11	3.7	11	0	0	0			0	11	5	7%	0	1	0			0	0	0			0
Oct 1	at LAC	W	0/0										11	NJURE	D RES	ERVE	(KNEI	Ξ)									
Oct 8	Ari	W	0/0										11	NJURE	D RES	ERVE	(KNEI	Ξ)									
Oct 12	at Car	W	0/0										11	NJURE	D RES	ERVE	(KNEI	Ξ)									
Oct 23	Was	W	0/0										11	NJURE	D RES	ERVE	(KNEI	Ξ)									
Oct 29	SF	W	0/0										11	NJURE	D RES	ERVE	(KNEI	Ξ)									
Nov 5	Den	W	0/0										11	NJURE	D RES	ERVE	(KNEI	Ξ)									
Nov 19	at Dal	W	0/0										11	NJURE	D RES	ERVE	(KNEI	Ξ)									
Nov 26	Chi	W	0/0										11	NJURE	D RES	ERVE	(KNEI	Ξ)									
Dec 3	at Sea	L	0/0										11	NJURE	D RES	ERVE	(KNEI	Ξ)									
Dec 10	at LAR	W	0/0										11	NJURE	D RES	ERVE	(KNEI	Ξ)									
Dec 17	at NYG	W	0/0										11	NJURE	D RES	ERVE	(KNEI	Ξ)									
Dec 25	Oak	W	0/0										11	NJURE	D RES	ERVE	(KNEI	Ξ)									
Dec 31	Dal	L	0/0										11	NJURE	D RES	ERVE	(KNEI	Ξ)									
Totals			3/0	15	61	4.1	12	0	7	73	10.4	16	0	134	88	8%	1	5	10	10.0	10	0	0	0			0
												PL	AYOI	FFS													
Jan 13	Atl	W	0/0										11	NJURE	D RES	ERVE	(KNEI	Ξ)									
Jan 21	Min	W	0/0										11	NJURE	D RES	ERVE	(KNEI	Ξ)									
Feb 4	at NE	W	0/0										11	NJURE	D RES	ERVE	(KNEI	Ξ)									
Totals			0/0	0	0			0	0	0			0	0	0	0%	0	0	0			0	0	0			0

NOTES TO KNOW (Continued)

- Is tied for the 7th-most punt return TDs (7) in NFL history, behind Devin Hester (14, 2006-16), Eric Metcalf (10, 1989-2002), Brian Mitchell (9, 1993-2003), Jack Christiansen (8, 1951-58), Desmond Howard (8, 1992-2002) and Rick Upchurch (8, 1975-83)
- Is tied with **DeSean Jackson** (2008-13) for the most punt return TDs (4) in Eagles history
- Ranks 7th in NFL history with 11,225 combined kickoff and punt return yards, trailing only Brian Mitchell (19,013, 1990-2003), Allen Rossum (15,003, 1998-2009), Josh Cribbs (13,488, 2005-14), Mel Gray (13,003, 1986-97), Glyn Milburn (12,772, 1993-2001) and Dante Hall (12,397, 2000-08)



2018 - PHILADELPHIA EAGLES (6/2, 2/1)

- Combined for 119 all-purpose yards in the 32-30 win vs. Hou. (12/23/18). Caught a 37-yard TD pass from Nick Foles on fourth-and-2 to give the Eagles a 7-0 lead in the first quarter. Marked the longest receiving TD by an Eagle on fourth down since Brian Dawkins' 57-yard TD catch on a fake punt (thrown by Brian Mitchell) on 9/29/02 vs. Houston
- Caught a 6-yard TD pass from Carson Wentz that tied the game, 23-23, in the fourth quarter at Dal. (12/9/18)
- Posted a 14-yard rushing TD that gave the Eagles a 14-10 second-quarter lead in the 28-13 win vs. Was. (12/3/18)



	RETURN TOUCHDOWNS (9)		
Date	Opponent	Yds	Return
9/14/08	at Denver Broncos (L, 23-34)	103	KR
9/27/15	at New York Jets (W, 24-17)	89	PR
11/11/07	vs. Indianapolis Colts (W, 23-21)	89	KR
12/6/15	at New England Patriots (W, 35-28)	83	PR
9/28/14	at San Francisco 49ers (L, 21-26)	82	PR
10/19/09	vs. Denver Broncos (L, 38-39)	77	PR
9/8/11	at Green Bay Packers (L, 34-42)	72	PR
11/10/14	vs. Carolina Panthers (W, 45-21)	65	PR
11/11/07	vs. Indianapolis Colts (W, 23-21)	45	PR



							2	016	GAN	IE-BY	-GAI	VIE S	TAT	ISTIC	S (P	HILA	DELI	PHIA)								
					RU	SHIN	3			REC	EIVIN	IG			SN	APS		Pl	INT RE	TURN	S		K	CICKOF	F RET	URN:	5
Date	Орр		GP/S	Att	Yds	Avg	Lg	TD	Rec	Yds	Avg	Lg	TD	TYS	No	Pct	Ret	FC	Yds	Avg	Lg	TD	Ret	Yds	Avg	Lg	TD
Sep 11	Cle	W	1/1	5	12	2.4	6	0	2	24	12.0	15	0	36	38	49%	4	1	59	14.8	40	0	1	19	19.0	19	0
Sep 19	at Chi	W	1/1	12	40	3.3	14	0	2	8	4.0	6	0	48	41	57%	0	3	0			0	0	0			0
Sep 25	Pit	W	1/0	2	-1	-0.5	0	0	6	128	21.3	73t	1	127	24	48%	2	0	16	8.0	14	0	0	0			0
Oct 9	at Det	L	1/0	5	45	9.0	15	0	4	23	5.8	11	0	68	34	56%	1	0	6	6.0	6	0	0	0			0
Oct 16	at Was	L	1/0	4	20	5.0	11	0	1	4	4.0	4	0	24	23	44%	3	0	31	10.3	14	0	0	0			0
Oct 23	Min	W	1/0	3	26	8.7	17	0	2	23	11.5	19	0	49	26	45%	0	1	0			0	0	0			0
Oct 30	at Dal	L	1/0	15	86	5.7	19	0	5	17	3.4	12	0	103	63	81%	2	1	9	4.5	9	0	0	0			0
Nov 6	at NYG	L	1/1	13	57	4.4	17	0	3	14	4.7	6	0	71	60	80%	2	1	76	38.0	66	0	0	0			0
Nov 13	Atl	W	1/0	2	19	9.5	11	0	8	57	7.1	12	0	76	31	39%	0	3	0			0	0	0			0
Nov 20	at Sea	L	1/1	2	15	7.5	8	0	1	6	6.0	6	0	21	10	13%	1	1	15	15.0	15	0	0	0			0
Nov 28	GB	L	1/0	3	6	2.0	3	0	5	48	9.6	17	0	54	31	53%	0	0	0			0	0	0			0
Dec 4	at Cin	L	1/0	7	14	2.0	5	1	6	35	5.8	8	0	49	44	55%	1	0	7	7.0	7	0	0	0			0
Dec 11	Was	L	1/0	5	27	5.4	8	0	2	13	6.5	9	1	40	30	38%	1	0	5	5.0	5	0	0	0			0
Dec 18	at Bal	L	0/0											INACTI	VE (CC	NCUS	SION)									
Dec 22	NYG	W	1/0	7	40	5.7	25t	1	2	23	11.5	17	0	63	27	48%	0	1	0			0	0	0			0
Jan 1	Dal	W	1/1	9	32	3.6	11	0	3	4	1.3	11	0	36	29	38%	0	1	0			0	0	0			0
Totals			15/5	94	438	4.7	25t	2	52	427	8.2	73t	2	865	511	45%	17	13	224	13.2	66	0	1	19	19.0	19	0



MOTHER KNOWS BEST

Sproles credits his late mother, Annette, for helping him become the person he is today. Annette bravely fought cancer for five years after being diagnosed in 2000. Even though Sproles was recruited by several schools to play football, he chose to attend Kansas State to be close to his mother.

"I wanted to be near her for my family. I wanted it to be easy for her to see my games if she wanted to go. She was a true fighter. I miss her every day."

When Annette passed away in 2004, Sproles honored a promise to his mother to return to school his senior year to complete his degree in criminal justice. "My mom is my hero. She kept me focused on the right things."

SPROLES EMPOWERED YOUTH

The **Sproles Empowered Youth Foundation** is a non-profit organization founded in 2011 that is designed to benefit underserved youth and empower teen boys and girls with life skills that will encourage them to become successful and responsible adults. For more information on Sproles Empowered Youth, please visit SprolesEmpoweredYouth.org.



HIGH SCHOOL STANDOUT

Sproles was a two-time all-state, all-metro and all-league selection at Olathe High School, where he finished his career with 79 TDs and 5,230 rushing yards. As a senior, he was named Kansas Player of the Year by USA Today and earned a spot in the Kansas Hall of Fame after helping lead the school to its fourth state championship in five years.

BIRDSEED

Sproles is the son of Larry and Annette Sproles. He also has a younger brother, Terrance. Sproles and his wife, Michel, have two daughters: Devyn and Rhyan. Sproles' father, Larry, played at MidAmerica Nazarene University. "My dad had the same build as me, same type of player. He was shifty, quick and did a lot of things just like me."



@DarrenSproles



@dsproles43



							2	015	GAN	IE-BY	-GAI	ME S	TAT	ISTIC	S (P	HILA	DELI	PHIA)								
					RU	SHIN	3			REC	EIVIN	IG			SN	APS		Pl	JNT RE	TURN	S		K	KICKOF	F RET	URN:	5
Date	Орр		GP/S	Att	Yds	Avg	Lg	TD	Rec	Yds	Avg	Lg	TD	TYS	No	Pct	Ret	FC	Yds	Avg	Lg	TD	Ret	Yds	Avg	Lg	TD
Sep 14	at Atl	L	1/0	5	50	10.0	27	0	7	76	10.9	24	0	126	25	34%	3	0	25	8.3	15	0	0	0			0
Sep 20	Dal	L	1/0	1	-4	-4.0	-4	0	4	23	5.8	11	0	19	16	26%	2	2	20	10.0	15	0	0	0			0
Sep 27	at NYJ	W	1/1	11	17	1.5	12	1	4	19	4.8	9	0	36	33	45%	3	2	89	29.7	89t	1	0	0			0
Oct 4	at Was	L	1/1	4	17	4.3	11	0	0	0			0	17	22	39%	1	2	45	45.0	45	0	0	0			0
Oct 11	N0	W	1/0	5	27	5.4	14	0	1	10	10.0	10	0	37	25	30%	0	1	0			0	0	0			0
Oct 19	NYG	W	1/1	2	4	2.0	4	0	1	3	3.0	3	0	7	24	31%	4	1	25	6.3	13	0	0	0			0
Oct 25	at Car	L	1/0	3	9	3.0	6	0	5	31	6.2	9	0	40	28	34%	1	2	2	2.0	2	0	0	0			0
Nov 8	at Dal	W	1/0	5	23	4.6	8	0	2	3	1.5	7	0	26	22	30%	0	3	0			0	0	0			0
Nov 15	Mia	L	1/0	3	0	0.0	2	0	5	34	6.8	10	0	34	17	18%	7	0	57	8.1	16	0	1	20	20.0	20	0
Nov 22	TB	L	1/0	6	21	3.5	7	0	3	38	12.7	35t	1	59	29	41%	2	0	6	3.0	7	0	0	0			0
Nov 26	at Det	L	1/0	2	4	2.0	5	0	4	21	5.3	16	0	25	19	32%	2	2	3	1.5	5	0	0	0			0
Dec 6	at NE	W	1/1	15	66	4.4	13	0	4	34	8.5	16	0	100	35	57%	5	0	115	23.0	83t	1	0	0			0
Dec 13	Buf	W	1/0	7	41	5.9	15	1	2	4	2.0	3	0	44	27	35%	4	1	47	11.8	28	0	0	0			0
Dec 20	Ari	L	1/0	6	9	1.5	3	0	3	16	5.3	6	0	25	30	47%	2	1	12	6.0	6	0	0	0			0
Dec 26	Was	L	1/0	5	9	1.8	8	0	7	56	8.0	14	0	65	31	38%	2	1	0	0.0	0	0	0	0			0
Jan 3	at NYG	W	1/0	3	24	8.0	13	1	3	20	6.7	14	0	44	11	17%	0	0	0			0	0	0			0
Totals			16/4	83	317	3.8	27	3	55	388	7.1	35t	1	705	394	34%	38	18	446	11.7	89t	2	1	20	20.0	20	0



	100+ YARD RECEIVING GAI	MES (7)		
Date	Opponent	Yds	Rec	TDs
9/15/14	at Indianapolis Colts (W, 30-27)	152	7	0
9/25/16	vs. Pittsburgh Steelers (W, 34-3)	128	6	1
9/16/12	at Carolina Panthers (L, 27-35)	128	13	0
9/20/09	vs. Baltimore Ravens (L, 26-31)	124	7	1
1/14/12	at San Francisco (Div.) (L, 32-36)	118	15	1
9/30/13	vs. Miami Dolphins (W, 38-17)	114	7	1
12/23/12	at Dallas Cowboys (W, 34-31)	104	7	0

	100+ YARD RUSHING GAM	ES (3)		
Date	Opponent	Yds	Att	TDs
12/16/07	vs. Detroit Lions (W, 51-14)	122	25	2
12/28/08	vs. Denver Broncos (W, 52-21)	115	14	1
1/3/09	vs. Indianapolis (WC) (W, 23-17)	105	22	2

SEASON HIGHLIGHTS (Continued)

2017 - PHILADELPHIA EAGLES (3/0, 0/0)

■ Totaled 15 carries for 61 yards (4.1 avg.), 7 receptions for 73 yards (10.4 avg.) and 1 punt return for 10 yards in 3 games. Sustained a season-ending knee injury vs. NYG (9/24/17)

2016 - PHILADELPHIA EAGLES (15/5)

- Led the Eagles in all-purpose yards (1,108) and scrimmage yards (865) and was selected to the **Pro Bowl** for the third consecutive season. Paced all team RBs in receptions (52), receiving yards (427), receiving TDs (2) and rushing average (4.7) (min. 50 attempts)
- Ranked 3rd in the NFL in punt return average (13.2), trailing only Tyreek Hill (15.2) and Marcus Sherels (13.9) (min. 15 punt returns)
- Caught a 73-yard TD in the 34-3 win vs. Pit. (9/25/16), marking the 2nd-longest receiving TD of his career and the longest by an Eagles RB since Herschel Walker on 9/4/94 at NYG (93 yards)

2015 - PHILADELPHIA EAGLES (16/4)

- Garnered **Pro Bowl** honors as a return specialist for the second straight year after leading the NFL in punt return yards (446) and punt return TDs (2) and ranking 2nd in punt return average (11.7)
- Named NFC Special Teams Player of the Week after posting an 89-yard punt return TD at NYJ (9/27/15). His 89-yard punt return TD was the 2nd-longest in team history, trailing only Damaris Johnson (98 yards on 12/2/12 at Dallas)



							2	014	GAN	IE-BY	-GAI	WE S	TAT	ISTIC	S (P	HILA	DELI	PHIA)								
					RU	SHIN	3			REC	EIVIN	IG			SN	APS		Pl	INT RE	TURN	S		K	CICKOF	F RET	URNS	5
Date	Орр		GP/S	Att	Yds	Avg	Lg	TD	Rec	Yds	Avg	Lg	TD	TYS	No	Pct	Ret	FC	Yds	Avg	Lg	TD	Ret	Yds	Avg	Lg	TD
Sep 7	Jax	W	1/0	11	71	6.5	49t	1	4	14	3.5	8	0	85	33	38%	4	2	62	15.5	22	0	0	0			0
Sep 15	at Ind	W	1/0	4	26	6.5	19t	1	7	152	21.7	57	0	178	25	37%	4	0	25	6.3	8	0	0	0			0
Sep 21	Was	W	1/0	2	20	10.0	18	0	3	30	10.0	22	0	50	21	29%	2	0	27	13.5	18	0	0	0			0
Sep 28	at SF	L	1/0	1	4	4.0	4	0	2	2	1.0	6	0	6	16	27%	3	1	86	28.7	82t	1	0	0			0
Oct 5	StL	W	1/0	7	51	7.3	25	0	0	0			0	51	20	27%	1	0	23	23.0	23	0	1	15	15.0	15	0
Oct 12	NYG	W	1/0	7	39	5.6	15t	1	0	0			0	39	24	33%	4	2	57	14.3	43	0	0	0			0
Oct 26	at Ari	L	0/0											INA	CTIVE	(KNE	E)										
Nov 2	at Hou	W	1/0	3	17	5.7	7	0	4	46	11.5	24	0	63	19	23%	2	3	27	13.5	18	0	0	0			0
Nov 10	Car	W	1/0	1	8	8.0	8t	1	1	13	13.0	13	0	21	9	15%	3	2	85	28.3	65t	1	0	0			0
Nov 16	at GB	L	1/0	2	21	10.5	13	0	2	23	11.5	16	0	44	28	36%	1	0	6	6.0	6	0	0	0			0
Nov 23	Ten	W	1/0	6	25	4.2	13	1	3	14	4.7	10	0	39	23	26%	6	0	50	8.3	13	0	0	0			0
Nov 27	at Dal	W	1/0	1	13	13.0	13	0	3	19	6.3	9	0	32	18	23%	3	2	32	10.7	12	0	0	0			0
Dec 7	Sea	L	1/0	4	0	0.0	6	0	0	0			0	0	13	28%	1	0	0	0.0	0	0	0	0			0
Dec 14	Dal	L	1/0	3	5	1.7	3	1	2	8	4.0	11	0	13	19	35%	1	2	1	1.0	1	0	0	0			0
Dec 20	at Was	L	1/0	4	24	6.0	12	0	6	43	7.2	18	0	67	46	51%	2	0	10	5.0	6	0	0	0			0
Dec 28	at NYG	W	1/0	1	5	5.0	5	0	3	23	7.7	10	0	28	23	32%	2	2	15	7.5	13	0	0	0			0
Totals			15/0	57	329	5.8	49t	6	40	387	9.7	57	0	716	337	29%	39	16	506	13.0	82t	2	1	15	15.0	15	0

SEASON HIGHLIGHTS (Continued)

2014 - PHILADELPHIA EAGLES (15/0)

- Earned second-team **All-Pro** honors from the *Associated Press* and was selected to his first career **Pro Bowl** after leading the NFL in punt return average (13.0), punt return yards (506) and punt return TDs (2, tied)
- Selected as NFC Special Teams Player of the Week after scoring via rush (8 yards) and punt return (65 yards) in the same game vs. Car. (11/10/14)
- Named NFC Special Teams Player of the Week after posting a career-long 82-yard punt return TD at SF (9/28/14)
- Received NFC Offensive Player of the Week accolades after setting career highs in receiving yards (152) and scrimmage yards (178) at Ind. (9/15/14). Also notched 2 receptions of 50+ yards and a 19-yard rushing TD

2013 - NEW ORLEANS SAINTS (15/4, 2/0)

Rushed for 220 yards and 2 TDs on 53 attempts (4.2 avg.)
 and caught 71 passes for 604 yards and 2 TDs

2012 - NEW ORLEANS SAINTS (13/6)

■ Led all NFL RBs in receptions (75), receiving yards (667) and receiving TDs (7)

2011 - NEW ORLEANS SAINTS (16/4, 2/2)

- Set an NFL single-game postseason record with 15 catches in the Divisional Round at SF (1/14/12)
- Produced an NFL-record 2,696 all-purpose yards (1,383 returning, 710 receiving, 603 rushing)





							2	013	GAN	ME-BY	/-GAI	ME S	TAT	ISTIC	S (N	EW (DRLE	ANS)								
					RU	SHIN	}			REC	CEIVIN	IG			SN	APS		Pl	JNT RE	TURN	S		K	CICKOF	F RET	URN	5
Date	Орр		GP/S	Att	Yds	Avg	Lg	TD	Rec	Yds	Avg	Lg	TD	TYS	No	Pct	Ret	FC	Yds	Avg	Lg	TD	Ret	Yds	Avg	Lg	TD
Sep 8	Atl	W	1/0	8	22	2.8	5	0	6	88	14.7	32	0	110	31	45%	4	0	7	1.8	5	0	1	23	23.0	23	0
Sep 15	at TB	W	1/1	7	26	3.7	6	0	6	36	6.0	8	0	62	35	48%	1	2	-2	-2.0	-2	0	1	23	23.0	23	0
Sep 22	Ari	W	1/1	3	17	5.7	15	0	4	39	9.8	13	0	56	33	44%	3	2	53	17.7	28	0	0	0			0
Sep 30	Mia	W	1/0	4	28	7.0	18	1	7	114	16.3	48	1	142	31	46%	3	0	44	14.7	18	0	2	36	18.0	24	0
Oct 6	at Chi	W	1/0	3	10	3.3	5	0	3	31	10.3	19	0	41	15	23%	1	1	2	2.0	2	0	2	38	19.0	19	0
Oct 13	at NE	L	1/1	5	15	3.0	6	0	6	58	9.7	19	0	73	28	43%	3	1	20	6.7	9	0	2	41	20.5	21	0
Oct 27	Buf	W	1/0	0	0			0	4	0	0.0	7	0	0	16	23%	1	2	0	0.0	0	0	2	51	25.5	32	0
Nov 3	at NYJ	L	1/1	0	0			0	1	2	2.0	2	0	2	2	3%	0	0	0			0	0	0			0
Nov 10	Dal	W	1/0	5	12	2.4	5	1	7	76	10.9	28t	1	88	29	35%	4	3	18	4.5	12	0	0	0			0
Nov 17	SF	W	1/0	3	16	5.3	7	0	4	19	4.8	8	0	35	21	30%	1	3	5	5.0	5	0	0	0			0
Nov 21	at Atl	W	0/0			•								INA	CTIVE	(ANK	LE)										
Dec 2	at Sea	L	1/0	3	11	3.7	7	0	7	32	4.6	10	0	43	19	32%	1	0	0	0.0	0	0	0	0			0
Dec 8	Car	W	1/0	1	38	38.0	38	0	3	23	7.7	20	0	61	15	23%	2	1	17	8.5	17	0	0	0			0
Dec 15	at StL	L	1/0	7	24	3.4	11	0	8	38	4.8	13	0	62	43	50%	0	2	0			0	0	0			0
Dec 22	at Car	L	1/0	1	2	2.0	2	0	3	18	6.0	8	0	20	24	30%	4	1	30	7.5	11	0	1	21	21.0	21	0
Dec 29	ТВ	W	1/0	3	-1	-0.3	5	0	2	30	15.0	24	0	29	15	24%	1	3	0	0.0	0	0	1	22	22.0	22	0
Totals			15/4	53	220	4.2	38	2	71	604	8.5	48	2	824	357	32%	29	21	194	6.7	28	0	12	255	21.3	32	0
												PL	AYOI	FFS													
Jan 4	at Phi	W	1/0	4	29	7.3	13	0	4	31	7.8	9	0	60	29	40%	3	0	31	10.3	14	0	4	98	24.5	39	0
Jan 11	at Sea	L	1/0	3	2	0.7	1	0	5	32	6.4	14	0	34	33	43%	0	2	0			0	2	43	21.5	25	0
Totals		•	2/0	7	31	4.4	13	0	9	63	7.0	14	0	94	62	42%	3	2	31	10.3	14	0	6	141	23.5	39	0

SEASON HIGHLIGHTS (Continued)

2010 - SAN DIEGO CHARGERS (16/3)

Rushed 50 times for 267 yards (5.3 avg.) and caught 59 passes for 520 yards and 2 TDs. Also added 1,257 yards on 51 kickoff returns (24.6 avg.)

2009 - SAN DIEGO CHARGERS (16/2, 1/0)

■ Totaled 278 all-purpose yards vs. Bal. (9/20/09), including a career-long 81-yard TD reception

2008 - SAN DIEGO CHARGERS (16/0, 2/1)

- Posted 328 all-purpose yards in the Wild Card game vs. Ind. (1/3/09). His 328 all-purpose yards were the 3rd-most ever recorded in an NFL playoff game
- Garnered AFC Special Teams Player of the Month honors for the month of September. Recorded a 67-yard kickoff return TD at Oak. (9/28/08) and a career-long 103-yard kickoff return TD at Den. (9/14/08)

2007 - SAN DIEGO CHARGERS (15/0, 3/0)

■ Named AFC Special Teams Player of the Week after becoming the 9th player in NFL history to score a kickoff return TD and a punt return TD in the same game in the win vs. Ind. (11/11/07)

COLLEGE HIGHLIGHTS

- Set 23 school records at Kansas State, gaining 4,979 rushing yards with 80 TDs, 609 receiving yards with 2 TDs, 846 kickoff return yards and 378 punt return yards with 1 TD
- Led the nation and set the school record with 1,986 rushing yards and 2,735 all-purpose yards as a junior in 2003. Was a unanimous all-conference selection and finished 5th in the Heisman Trophy voting

TRANSACTIONS

2005	Drafted by SD in 4th round (130th overall)
	Signed 4-year contract
8/31/06	Placed on Injured Reserve (ankle)
4/28/09	Signed by SD to 1-year contract
3/4/10	Signed by SD to 1-year contract
7/29/11	Signed by NO to 4-year contract
3/13/14	Traded from NO to PHI for 2014 5th-round pick
3/14/14	Signed by PHI to 2-year contract extension
	through 2016
7/29/16	Signed by PHI to 1-year contract extension
	through 2017
9/25/17	Placed on Injured Reserve (knee)
4/28/18	Agreed to terms with PHI on 1-year contract
7/19/19	Agreed to terms with PHI on 1-year contract



							2	012	GAN	VE-B	/-GAI	ME S	TAT	ISTIC	S (N	IEW (DRLE	ANS)								
					RU	SHING	;			REC	EIVIN	IG			SN	APS		PI	JNT RE	TURN	S		K	CICKOF	F RET	URNS	5
Date	Орр		GP/S	Att	Yds	Avg	Lg	TD	Rec	Yds	Avg	Lg	TD	TYS	No	Pct	Ret	FC	Yds	Avg	Lg	TD	Ret	Yds	Avg	Lg	TD
Sep 9	Was	L	1/1	0	0			0	5	35	7.0	17	1	35	48	67%	2	0	14	7.0	9	0	3	103	34.3	48	0
Sep 16																0	2	52	26.0	38	0						
Sep 23	KC	L	1/0	7	62	8.9	47	0	0	0			0	62	25	42%	1	1	2	2.0	2	0	4	107	26.8	38	0
Sep 30	at GB	L	1/1	5	20	4.0	9	0	5	44	8.8	20	1	64	41	53%	1	0	4	4.0	4	0	3	91	30.3	35	0
Oct 7	SD	W	1/1	5	9	1.8	5	0	5	28	5.6	14	0	37	34	48%	2	2	2	1.0	2	0	2	49	24.5	25	0
Oct 21	at TB	W	1/1	5	27	5.4	12	0	4	32	8.0	9t	1	59	27	42%	1	1	15	15.0	15	0	0	0			0
Oct 28	at Den	L	1/1	4	-1	-0.3	5	0	7	56	8.0	29t	1	55	34	56%	1	2	-1	-1.0	-1	0	0	0			0
Nov 5	Phi	W	0/0											INA	CTIVE	(HAN	ID)										
Nov 11	Atl	W	0/0											INA	CTIVE	(HAN	ID)										
Nov 18	at Oak	W	0/0											INA	CTIVE	(HAN	ID)										
Nov 25	SF	L	1/0	0	0			0	7	65	9.3	35	0	65	29	41%	1	2	3	3.0	3	0	0	0			0
Nov 29	at Atl	L	1/0	0	0			0	5	47	9.4	14	0	47	35	45%	4	1	62	15.5	21	0	0	0			0
Dec 9	at NYG	L	1/0	5	56	11.2	34	1	4	28	7.0	10	1	84	30	42%	2	1	5	2.5	5	0	0	0			0
Dec 16	ТВ	W	1/0	5	22	4.4	15	0	5	21	4.2	7	1	43	28	40%	3	1	38	12.7	37	0	0	0			0
Dec 23	at Dal	W	1/1	9	48	5.3	17	0	7	104	14.9	44	0	152	37	39%	2	2	10	5.0	8	0	1	15	15.0	15	0
Dec 30	Car	L	1/0	3	1	0.3	5	0	8	79	9.9	33t	1	80	40	62%	1	0	-1	-1.0	-1	0	3	66	22.0	27	0
Totals			13/6	48	244	5.1	47	1	75	667	8.9	44	7	911	444	40%	23	14	183	8.0	37	0	18	483	26.8	48	0

							2	011	GAN	IE-BY	-GAI	ME S	TAT	ISTIC	S (N	EW (DRLE	ANS:)								
					RU	SHIN	G			REC	EIVIN	IG			SN	APS		Pl	JNT RE	TURN	S		ŀ	ICKOF	F RET	URN:	5
Date	Орр		GP/S	Att	Yds	Avg	Lg	TD	Rec	Yds	Avg	Lg	TD	TYS	No	Pct	Ret	FC	Yds	Avg	Lg	TD	Ret	Yds	Avg	Lg	TD
Sep 8	at GB	L	1/0	2	7	3.5	7	0	7	75	10.7	36	0	82	N/A	N/A	2	0	92	46.0	72t	1	2	76	38.0	57	0
Sep 18	Chi	W	1/0	4	17	4.3	7	0	8	43	5.4	12t	1	60	N/A	N/A	2	5	1	0.5	1	0	1	24	24.0	24	0
Sep 25	Hou	W	1/1	2	35	17.5	30t	1	6	50	8.3	15	0	85	N/A	N/A	1	0	5	5.0	5	0	4	103	25.8	33	0
Oct 2	at Jax	W	1/1	7	75	10.7	34	0	5	56	11.2	14	0	131	N/A	N/A	1	0	9	9.0	9	0	2	48	24.0	27	0
Oct 9	at Car	W	1/0	11	51	4.6	23	0	5	40	8.0	12	0	91	N/A	N/A	1	2	-3	-3.0	-3	0	0	0			0
Oct 16	at TB	L	1/0	1	16	16.0	16	0	8	46	5.8	9	0	62	N/A	N/A	1	0	-10	-10.0	-10	0	3	69	23.0	24	0
Oct 23	Ind	W	1/1	12	88	7.3	16t	1	6	19	3.2	9	1	107	N/A	N/A	4	1	27	6.8	16	0	2	56	28.0	29	0
Oct 30	at StL	L	1/0	6	16	2.7	6	0	6	60	10.0	21	0	76	N/A	N/A	3	2	19	6.3	15	0	5	121	24.2	36	0
Nov 6	ТВ	W	1/0	4	42	10.5	35	0	5	57	11.4	21t	1	99	N/A	N/A	1	1	15	15.0	15	0	2	54	27.0	30	0
Nov 13	at Atl	W	1/1	2	1	0.5	1	0	4	2	0.5	5	0	3	N/A	N/A	2	2	18	9.0	18	0	3	84	28.0	39	0
Nov 28	NYG	W	1/0	8	54	6.8	23	0	2	28	14.0	22	0	82	N/A	N/A	0	1	0			0	2	62	31.0	36	0
Dec 4	Det	W	1/0	4	28	7.0	20	0	5	46	9.2	22	1	74	N/A	N/A	2	1	13	6.5	12	0	3	74	24.7	27	0
Dec 11	at Ten	W	1/0	5	33	6.6	14	0	7	58	8.3	20	0	91	N/A	N/A	3	1	18	6.0	15	0	2	42	21.0	23	0
Dec 18	at Min	W	1/0	8	33	4.1	14	0	5	79	15.8	39	1	112	N/A	N/A	3	2	45	15.0	24	0	3	75	25.0	26	0
Dec 26	Atl	W	1/0	5	67	13.4	36	0	2	22	11.0	13	1	89	N/A	N/A	0	1	0			0	4	147	36.8	92	0
Jan 1	Car	W	1/0	6	40	6.7	11	0	5	29	5.8	16	1	69	N/A	N/A	3	0	45	15.0	24	0	2	54	27.0	28	0
Totals			16/4	87	603	6.9	36	2	86	710	8.3	39	7	1313	N/A	N/A	29	19	294	10.1	72 t	1	40	1089	27.2	92	0
												PL	AYOI	FFS													
Jan 7	Det	W	1/1	10	51	5.1	17t	2	4	34	8.5	12	0	85	N/A	N/A	2	1	4	2.0	4	0	2	54	27.0	28	0
Jan 14	at SF	L	1/1	3	3	1.0	2	0	15	118	7.9	44t	1	121	N/A	N/A	3	1	29	9.7	13	0	2	38	19.0	22	0
Totals			2/2	13	54	4.2	17t	2	19	152	8.0	44t	1	206	N/A	N/A	5	2	33	6.6	13	0	4	92	23.0	28	0



								201	0 G/	ME-I	BY-G	AME	ST	ATIST	ics	(SAN	DIE	GO)									
					RU	SHIN	3			REC	EIVIN	IG			SN	APS		Pl	JNT RE	TURN	S		K	ICKOF	F RET	URN	5
Date	Орр		GP/S	Att	Yds	Avg	Lg	TD	Rec	Yds	Avg	Lg	TD	TYS	No	Pct	Ret	FC	Yds	Avg	Lg	TD	Ret	Yds	Avg	Lg	TD
Sep 13	at KC	L	1/0	4	0	0.0	2	0	2	2	1.0	4	0	2	N/A	N/A	5	3	33	6.6	13	0	2	32	16.0	19	0
Sep 19	Jax	W	1/0	5	37	7.4	34	0	4	63	15.8	43	0	100	N/A	N/A	0	0	0			0	3	56	18.7	26	0
Sep 26	at Sea	L	1/1	1	16	16.0	16	0	1	10	10.0	10	0	26	N/A	N/A	0	0	0			0	4	101	25.3	33	0
Oct 3	Ari	W	1/0	6	17	2.8	8	0	0	0			0	17	N/A	N/A	3	1	19	6.3	13	0	2	51	25.5	30	0
Oct 10	at Oak	L	1/0	2	1	0.5	2	0	3	32	10.7	23	0	33	N/A	N/A	2	1	20	10.0	11	0	4	93	23.3	32	0
Oct 17	at StL	L	1/0	1	9	9.0	9	0	5	48	9.6	11	0	57	N/A	N/A	2	1	13	6.5	9	0	5	115	23.0	31	0
Oct 24	NE	L	1/0	2	7	3.5	6	0	9	70	7.8	14	0	77	N/A	N/A	1	2	12	12.0	12	0	5	136	27.2	39	0
Oct 31	Ten	W	1/0	4	41	10.3	32	0	4	36	9.0	17	1	77	N/A	N/A	2	1	14	7.0	11	0	4	100	25.0	27	0
Nov 7	at Hou	W	1/0	1	3	3.0	3	0	1	6	6.0	6	0	9	N/A	N/A	1	0	0	0.0	0	0	4	114	28.5	34	0
Nov 22	Den	W	1/1	5	14	2.8	6	0	5	60	12.0	57t	1	74	N/A	N/A	5	1	36	7.2	12	0	2	50	25.0	25	0
Nov 28	at Ind	W	1/1	4	17	4.3	11	0	4	24	6.0	8	0	41	N/A	N/A	2	1	19	9.5	16	0	3	89	29.7	31	0
Dec 5	0ak	L	1/0	0	0			0	1	7	7.0	7	0	7	N/A	N/A	1	0	0	0.0	0	0	2	50	25.0	31	0
Dec 12	KC	w	1/0	6	53	8.8	19	0	5	51	10.2	15	0	104	N/A	N/A	0	0	0			0	1	27	27.0	27	0
Dec 16	SF	W	1/0	2	1	0.5	1	0	5	30	6.0	11	0	31	N/A	N/A	0	0	0			0	2	36	18.0	23	0
Dec 26	at Cin	L	1/0	3	8	2.7	6	0	8	55	6.9	13	0	63	N/A	N/A	0	0	0			0	5	114	22.8	45	0
Jan 2	at Den	W	1/0	4	43	10.8	27	0	2	26	13.0	15	0	69	N/A	N/A	0	0	0			0	3	93	31.0	41	0
Totals			16/3	50	267	5.3	34	0	59	520	8.8	57t	2	787	N/A	N/A	24	11	166	6.9	16	0	51	1257	24.6	45	0

								200)9 G/	AME-	BY-G	AMI	ST	ATIST	ICS	(SAN	DIE	GO)									
					RU	SHIN	G			REC	EIVIN	G			SN	APS		Pl	JNT RE	TURN	S		K	CICKOF	F RET	URN:	5
Date	Орр		GP/S	Att	Yds	Avg	Lg	TD	Rec	Yds	Avg	Lg	TD	TYS	No	Pct	Ret	FC	Yds	Avg	Lg	TD	Ret	Yds	Avg	Lg	TD
Sep 14	at Oak	W	1/0	9	23	2.6	7	1	5	43	8.6	15	0	66	N/A	N/A	3	0	10	3.3	8	0	5	170	34.0	66	0
Sep 20	Bal	L	1/1	10	26	2.6	13	0	7	124	17.7	81t	1	150	N/A	N/A	0	2	0			0	4	128	32.0	53	0
Sep 27	Mia	W	1/1	18	41	2.3	8	0	2	14	7.0	12	0	55	N/A	N/A	3	0	15	5.0	12	0	3	61	20.3	29	0
Oct 4	at Pit	L	1/0	0	0			0	1	16	16.0	16	0	16	N/A	N/A	0	1	0			0	6	154	25.7	42	0
Oct 19	Den	L	1/0	1	0	0.0	0	0	1	4	4.0	4	0	4	N/A	N/A	1	1	77	77.0	77t	1	7	149	21.3	30	0
Oct 25	at KC	W	1/0	5	41	8.2	21	0	3	58	19.3	58t	1	99	N/A	N/A	1	2	18	18.0	18	0	2	34	17.0	18	0
Nov 1	0ak	W	1/0	5	38	7.6	15	0	1	8	8.0	8	0	46	N/A	N/A	3	0	17	5.7	9	0	3	67	22.3	39	0
Nov 8	at NYG	W	1/0	1	1	1.0	1	0	5	22	4.4	21	0	23	N/A	N/A	0	1	0			0	2	38	19.0	20	0
Nov 15	Phi	W	1/0	2	14	7.0	14	0	4	31	7.8	11	0	45	N/A	N/A	3	0	13	4.3	8	0	6	147	24.5	29	0
Nov 22	at Den	W	1/0	9	26	2.9	8	0	1	7	7.0	7	0	33	N/A	N/A	3	0	6	2.0	6	0	0	0			0
Nov 29	KC	W	1/0	9	17	1.9	6	0	5	66	13.2	20	0	83	N/A	N/A	1	1	0	0.0	0	0	4	88	22.0	32	0
Dec 6	at Cle	W	1/0	7	27	3.9	8	0	4	56	14.0	31t	1	83	N/A	N/A	1	0	-1	-1.0	-1	0	3	37	12.3	26	0
Dec 13	at Dal	W	1/0	7	22	3.1	6	0	1	3	3.0	3	0	25	N/A	N/A	2	1	18	9.0	14	0	2	42	21.0	28	0
Dec 20	Cin	W	1/0	3	11	3.7	12	0	3	22	7.3	11	0	33	N/A	N/A	3	0	5	1.7	9	0	2	73	36.5	45	0
Dec 25	at Ten	W	1/0	5	38	7.6	21	2	2	23	11.5	20	1	61	N/A	N/A	1	1	6	6.0	6	0	4	85	21.3	26	0
Jan 3	Was	W	1/0	2	18	9.0	12	0	0	0			0	18	N/A	N/A	1	2	-1	-1.0	-1	0	1	27	27.0	27	0
Totals			16/2	93	343	3.7	21	3	45	497	11.0	81t	4	840	N/A	N/A	26	12	183	7.0	77t	1	54	1300	24.1	66	0
												PL	AYOI	FFS													
Jan 17	NYJ	L	1/0	3	33	11.0	22	0	3	30	10.0	19	0	63	N/A	N/A	2	1	3	1.5	3	0	2	44	22.0	27	0
Totals			1/0	3	33	11.0	22	0	3	30	10.0	19	0	63	N/A	N/A	2	1	3	1.5	3	0	2	44	22.0	27	0



								200)8 G/	AME-	BY-G	AME	ST	ATIST	ICS	(SAN	DIE	GO)									
					RU	SHIN	G			REC	CEIVIN	IG			SN	APS		Pl	JNT RE	TURN	S		F	(ICKOF	F RET	URN	5
Date	Орр		GP/S	Att	Yds	Avg	Lg	TD	Rec	Yds	Avg	Lg	TD	TYS	No	Pct	Ret	FC	Yds	Avg	Lg	TD	Ret	Yds	Avg	Lg	TD
Sep 7	Car	L	1/0	2	3	1.5	2	0	0	0			0	3	N/A	N/A	1	2	12	12.0	12	0	2	61	30.5	41	0
Sep 14	at Den	L	1/0	7	53	7.6	18	0	2	72	36.0	66t	1	125	N/A	N/A	0	0	0			0	5	192	38.4	103t	1
Sep 22	NYJ	W	1/0	5	38	7.6	21	0	2	39	19.5	25	0	77	N/A	N/A	0	1	0			0	2	40	20.0	22	0
Sep 28	at Oak	W	1/0	6	12	2.0	3	0	1	5	5.0	5	0	17	N/A	N/A	3	0	18	6.0	12	0	5	160	32.0	67	0
Oct 5	at Mia	L	1/0	6	24	4.0	10	0	1	23	23.0	23	0	47	N/A	N/A	2	1	34	17.0	21	0	3	71	23.7	25	0
Oct 12	NE	W	1/0	2	9	4.5	9	0	1	8	8.0	8	0	17	N/A	N/A	2	0	50	25.0	28	0	1	23	23.0	23	0
Oct 19	at Buf	L	1/0	1	1	1.0	1	0	1	5	5.0	5	0	6	N/A	N/A	2	0	16	8.0	9	0	4	69	17.3	21	0
Oct 26	at NO	L	1/0	1	6	6.0	6	0	3	45	15.0	21	0	51	N/A	N/A	2	1	20	10.0	11	0	8	201	25.1	32	0
Nov 9	KC	W	1/0	3	15	5.0	10	0	3	15	5.0	6	0	30	N/A	N/A	1	1	-2	-2.0	-2	0	0	0			0
Nov 16	at Pit	L	1/0	1	0	0.0	0	0	1	9	9.0	9	0	9	N/A	N/A	0	1	0			0	1	16	16.0	16	0
Nov 23	Ind	L	1/0	2	21	10.5	21	0	2	13	6.5	11	0	34	N/A	N/A	1	2	4	4.0	4	0	5	101	20.2	26	0
Nov 30	Atl	L	1/0	0	0			0	0	0			0	0	N/A	N/A	1	1	12	12.0	12	0	4	77	19.3	26	0
Dec 4	Oak	W	1/0	9	30	3.3	11	0	3	34	11.3	18t	2	64	N/A	N/A	3	0	24	8.0	14	0	1	29	29.0	29	0
Dec 14	at KC	W	1/0	0	0			0	4	11	2.8	9	0	11	N/A	N/A	0	2	0			0	4	113	28.3	40	0
Dec 21	at TB	W	1/0	2	3	1.5	2	0	3	46	15.3	32t	1	49	N/A	N/A	2	0	45	22.5	43	0	4	127	31.8	44	0
Dec 28	Den	W	1/0	14	115	8.2	37	1	2	17	8.5	13t	1	132	N/A	N/A	2	0	16	8.0	8	0	4	96	24.0	29	0
Totals			16/0	61	330	5.4	37	1	29	342	11.8	66t	5	672	N/A	N/A	22	12	249	11.3	43	0	53	1376	26.0	103t	1
												PL	AYOI	FFS													
Jan 3	Ind	W	1/0	22	105	4.8	22t	2	5	45	9.0	17	0	150	N/A	N/A	3	0	72	24.0	28	0	4	106	26.5	32	0
Jan 11	at Pit	L	1/1	11	15	1.4	8	0	5	91	18.2	62t	1	106	N/A	N/A	2	0	4	2.0	4	0	5	164	32.8	63	0
Totals			2/1	33	120	3.6	22t	2	10	136	13.6	62t	1	256	N/A	N/A	5	0	76	15.2	28	0	9	270	30.0	63	0

								200)7 G/	ME-	BY-G	AME	ST	ATIST	ICS	(SAN	DIE	GO)									
					RU	SHIN	3			REC	EIVIN	IG			SN	APS		Pl	JNT RE	TURN	s		K	CICKOF	F RET	URN	5
Date	Орр		GP/S	Att	Yds	Avg	Lg	TD	Rec	Yds	Avg	Lg	TD	TYS	No	Pct	Ret	FC	Yds	Avg	Lg	TD	Ret	Yds	Avg	Lg	TD
Sep 9	Chi	W	1/0	0	0			0	0	0			0	0	N/A	N/A	0	0	0			0	1	22	22.0	22	0
Sep 16	at NE	L	1/0	0	0			0	0	0			0	0	N/A	N/A	1	0	0	0.0	0	0	1	20	20.0	20	0
Sep 23	at GB	L	1/0	0	0			0	0	0			0	0	N/A	N/A	1	0	3	3.0	3	0	3	76	25.3	39	0
Sept 20	KC	L	1/0	0	0			0	1	14	14.0	14	0	14	N/A	N/A	3	0	28	9.3	20	0	6	161	26.8	42	0
Oct 7	at Den	W	1/0	1	2	2.0	2	0	0	0			0	2	N/A	N/A	2	0	27	13.5	23	0	2	49	24.5	27	0
Oct 14	0ak	W	1/0	0	0			0	0	0			0	0	N/A	N/A	3	0	29	9.7	21	0	1	18	18.0	18	0
Oct 28	Hou	W	1/0	1	2	2.0	2	0	0	0			0	2	N/A	N/A	2	0	17	8.5	10	0	2	54	27.0	31	0
Nov 4	at Min	L	1/0	0	0			0	0	0			0	0	N/A	N/A	2	0	29	14.5	19	0	4	122	30.5	43	0
Nov 11	Ind	W	1/0	0	0			0	0	0			0	0	N/A	N/A	1	1	45	45.0	45t	1	3	125	41.7	89t	1
Nov 18	at Jax	L	1/0	0	0			0	2	0	0.0	0	0	0	N/A	N/A	3	0	17	5.7	7	0	2	15	7.5	15	0
Nov 25	Bal	W	1/0	2	1	0.5	1	0	0	0			0	1	N/A	N/A	3	1	17	5.7	7	0	2	59	29.5	32	0
Dec 2	at KC	W	1/0	0	0			0	0	0			0	0	N/A	N/A	2	0	3	1.5	3	0	2	40	20.0	24	0
Dec 9	at Ten	W	0/0												INAC	TIVE											
Dec 16	Det	W	1/0	25	122	4.9	34	2	1	13	13.0	13	0	135	N/A	N/A	0	0	0			0	3	63	21.0	29	0
Dec 24	Den	W	1/0	6	17	2.8	7	0	4	7	1.8	8	0	24	N/A	N/A	0	0	0			0	2	44	22.0	24	0
Dec 30	at Oak	W	1/0	2	20	10.0	13	0	2	-3	-1.5	1	0	17	N/A	N/A	1	0	14	14.0	14	0	3	140	46.7	61	0
Totals			15/0	37	164	4.4	34	2	10	31	3.1	14	0	195	N/A	N/A	24	2	229	9.5	45t	1	37	1008	27.2	89t	1
												PL	AYOI	FFS													
Jan 6	Ten	W	1/0	0	0			0	0	0			0	0	N/A	N/A	2	2	12	6.0	10	0	2	40	20.0	22	0
Jan 13	at Ind	W	1/0	1	1	1.0	1	0	1	56	56.0	56t	1	57	N/A	N/A	0	0	0			0	4	99	24.8	30	0
Jan 20	at NE	L	1/0	3	34	11.3	26	0	2	5	2.5	4	0	39	N/A	N/A	3	0	16	5.3	13	0	4	84	21.0	23	0
Totals			3/0	4	35	8.8	26	0	3	61	20.3	56t	1	96	N/A	N/A	5	2	28	5.6	13	0	10	223	22.3	30	0



								200)5 G/	AME-	BY-G	AMI	ST	ATIST	ICS	(SAN	DIE	GO)									
					RU	SHIN	3			REC	EIVIN	IG			SNA	APS		Pl	JNT RE	TURN	S		K	CICKOF	F RET	URN:	5
Date	Орр		GP/S	Att	Yds	Avg	Lg	TD	Rec	Yds	Avg	Lg	TD	TYS	No	Pct	Ret	FC	Yds	Avg	Lg	TD	Ret	Yds	Avg	Lg	TD
Sep 11	Dal	L	1/0	0	0			0	0	0			0	0	N/A	N/A	2	0	25	12.5	14	0	4	146	36.5	49	0
Sep 18	at Den	L	1/0	1	12	12.0	12	0	1	5	5.0	5	0	17	N/A	N/A	1	0	0	0.0	0	0	3	71	23.7	27	0
Sep 25	NYG	W	1/0	1	21	21.0	21	0	0	0			0	21	N/A	N/A	2	0	10	5.0	6	0	4	134	33.5	58	0
Oct 2	at NE	W	1/0	2	8	4.0	5	0	1	-1	-1.0	-1	0	7	N/A	N/A	3	0	24	8.0	14	0	4	80	20.0	29	0
Oct 10	Pit	L	1/0	0	0			0	0	0			0	0	N/A	N/A	2	2	11	5.5	8	0	5	157	31.4	48	0
Oct 16	at Oak	W	0/0		INACTIVE																						
Oct 23	at Phi	L	1/0	0	0			0	0	0			0	0	N/A	N/A	1	0	8	8.0	8	0	5	81	16.2	20	0
Oct 30	KC	W	1/0	1	3	3.0	3	0	0	0			0	3	N/A	N/A	3	2	29	9.7	23	0	4	84	21.0	31	0
Nov 6	at NYJ	W	1/0	1	4	4.0	4	0	0	0			0	4	N/A	N/A	0	0	0			0	6	145	24.2	50	0
Nov 20	Buf	W	1/0	0	0			0	1	6	6.0	6	0	6	N/A	N/A	2	1	0	0.0	2	0	3	51	17.0	17	0
Nov 27	at Was	W	1/0	0	0			0	0	0			0	0	N/A	N/A	0	0	0			0	5	128	25.6	47	0
Dec 4	Oak	W	1/0	2	2	1.0	3	0	0	0			0	2	N/A	N/A	0	0	0			0	2	63	31.5	35	0
Dec 11	Mia	L	1/0	0	0			0	0	0			0	0	N/A	N/A	2	0	1	0.5	1	0	6	145	24.2	31	0
Dec 18	at Ind	W	1/0	0	0			0	0	0			0	0	N/A	N/A	0	0	0			0	4	71	17.8	22	0
Dec 24	at KC	L	1/0	0	0			0	0	0			0	0	N/A	N/A	0	0	0			0	4	85	21.3	26	0
Dec 31	Den	L	1/0	0	0			0	0	0			0	0	N/A	N/A	0	0	0			0	4	87	21.8	26	0
Totals			15/0	8	50	6.3	21	0	3	10	3.3	6	0	60	N/A	N/A	18	5	108	6.0	23	0	63	1528	24.3	58	0



6-6 227 # 4th Year

DOB: Oct. 7, 1993 (Age 25)

Modesto, California

 \checkmark

Modesto Christian High School



Indiana D6-16 (187th overall) by Washington Acquired: FA-17

THREE-STEP DROP

Nickname: Suddy

Hobbies: Golf and surfing

Desired talents: Ability to sing, play the piano and be incredible at golf

Surprisingly good at:
Pop-a-shot basketball

Favorite athletes growing up: Terrell

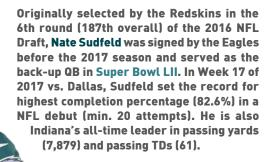
Favorite athletes growing up: Terrell Davis, John Elway, Barry Bonds and Michael Jordan

Favorite music: Musicals (Hamilton, The Greatest Showman and Les Miserables)

Favorite movie: Miracle

Favorite TV show: The Office

Favorite quote: "You miss 100 percent of the shots you don't take." - Wayne Gretzky and/or Michael Scott



HIGHEST COMPLETION %

FIRST CAREER GAME (NFL HISTORY)

Nate Sudfeld (Phi.) (12/31/17)	82.6%	
Sam Wyche (Cin.) (11/3/68)	80.0%	
Sam Darnold (NYJ) (9/10/18)	76.2%	
John Fourcade (NO) (10/4/87)	76.2%	
Rick Mirer (Sea.) (9/5/93)	74.1%	

(min. 20 attempts)

MOST PASSING YARDS

INDIANA ALL-TIME HISTORY

Nate Sudfeld (2012-15)	7,879
Antwaan Randle El (1998-2001)	7,469
Ben Chappell (2007-10)	7,251
Steve Bradley (1983-85)	6,579

MOST PASSING TDS

INDIANA ALL-TIME HISTORY

Nate Sudfeld (2012-15)	61
Kellen Lewis (2006-08)	48
Ben Chappell (2007-10)	45
Antwaan Randle El (1998-2001)	42

CAREER HIGHLIGHTS

- Has been active in each of the Eagles' 5 playoff games since 2017. Served as the back-up QB in Super Bowl LII
- Set the record for the highest completion percentage (82.6%, 19-of-23 for 134 yards) in a NFL debut on 12/31/17 vs. Dallas (min. 20 attempts). Tied for the 4thhighest completion percentage in Eagles single-game history





							CAF	EER :	STATI	STIC	S								
							PASS	ING						F	USHIN	G		OFF S	NAPS
Year	Team	GP/S	Att	Cmp	Pct	Yds	Y/A	TD	Int	Lg	Sk/Yds	Rate	Att	Yds	Avg	Lg	TD	No	Pct
2016	Washington	0/0	0	0		0		0	0		0/0		0	0			0	0	0%
2017	Philadelphia	1/0	23	19	82.6	134	5.8	0	0	16	3/24	90.9	1	22	22.0	22	0	40	4%
2018	Philadelphia	2/0	2	1	50.0	22	11.0	1	0	22t	0/0	129.2	2	-2	-1.0	-1	0	11	1%
Totals	Totals		25	20	80.0	156	6.2	1	0	22t	3/24	106.0	3	20	6.7	22	0		
								PLA	YOFF	S									
2017	Philadelphia	1/0	0	0		0		0	0		0/0		3	-4	-1.3	-1	0	3	1%
2018	Philadelphia	0/0	0	0		0		0	0		0/0		0	0			0	0	0%
Totals		1/0	0	0		0		0	0		0/0		3	-4	-1.3	-1	0		



	CAREER	HIGHS
Pass Attempts	23	12/31/17 vs. Dal.
Completions	19	12/31/17 vs. Dal.
Passing Yards	134	12/31/17 vs. Dal.
Yards/Attempt	22.0	12/30/18 at. Was.
Passing Long	22t	12/30/18 at Was.
Passing TDs	1	12/30/18 at Was.
Completion %	100.0	12/30/18 at. Was.
Passer Rating	158.3	12/30/18 at. Was.
Rush Attempts	3	1/21/18 vs. Min. (Conf.)
Rushing Yards	22	12/31/17 vs. Dal.
Rushing Long	22	12/31/17 vs. Dal.
Rushing TDs		

BIRDSEED

Sudfeld is the son of Michelle and Ralph Sudfeld. His brothers, Matthew and Zach, also played college football. Matthew was a WR at Brown (2007-11) and Zach was a TE at Nevada (2007-12) who played two seasons in the NFL.

Sudfeld attended Modesto (CA) Christian HS, where he earned Trans Valley League Offensive MVP, secondteam all-state and first-team all-district honors.

Sudfeld, who was a liberal studies major at Indiana, has completed mission trips to Uganda with Assist International, an aid organization started by his grandfather, Bob Pagett.



@NateSudfeld



@natesudfeld

SEASON HIGHLIGHTS

2018 - PHILADELPHIA EAGLES (2/0, 0/0)

Recorded his first career TD pass (22 yards to Nelson **Agholor**) in the 24-0 win at Was. (12/30/18)

2017 - PHILADELPHIA EAGLES (1/0, 1/0)

- Served as the Eagles' back-up QB in Super Bowl LII
- Appeared in his first career playoff game in the NFC Championship vs. Min. (1/21/18), kneeling 3 times to close out the 38-7 victory
- Set the record for highest completion percentage (82.6%, 19-of-23 for 134 yards) in a NFL debut when he relieved **Nick Foles** in the regular-season finale vs. Dal. (12/31/17) (min. 20 attempts). Tied for the 4th-highest completion percentage in Eagles single-game history

COLLEGE HIGHLIGHTS

Played collegiately at the University of Indiana (2012-15), where he appeared in 37 career games (26 starts). Finished as the Hoosiers' all-time leader in passing yards (7,879) and passing TDs (61). Also ranked 2nd in school history in completions (593) and completion percentage (60.3%) and 3rd in total offense (8,011). Earned All-Big Ten accolades as a senior after leading the conference in passing yards (3,573), TDs (27) and passing efficeincy (151.0)

TRANSACTIONS

2016 Drafted by WAS in 6th round (187th overall)

Signed 4-year contract

9/2/17 Waived by WAS

9/3/17 Signed by PHI to practice squad

11/1/17 Signed by PHI from practice squad to active roster

4/15/19 Signed RFA tender with PHI



						2018 G	AME-E	BY-GA	ME S	TATIS	TICS	(PHILAD	ELPHIA)						
								PAS	SING						F	RUSHIN	G		SN	APS
Date	Орр		GP/S	Att	Cmp	Pct	Yds	Y/A	TD	Int	Lg	Sk/Yds	Rat	Att	Yds	Avg	Lg	TD	No	Pct
Sep 6	Atl	W	0/0					•			D	ID NOT PLA	Υ							•
Sep 16	at TB	L	0/0								D	ID NOT PLA	·Υ							
Sep 23	Ind	W	0/0						-		-	INACTIVE					-			
Sep 30	at Ten	L	0/0									INACTIVE								
Oct 7	Min	L	0/0									INACTIVE								
Oct 11	at NYG	W	0/0								D	ID NOT PLA	Υ							
Oct 21	Car	L	0/0								D	ID NOT PLA	Υ							
Oct 28	at Jax	W	0/0			INACTIVE														
Nov 11	Dal	L	0/0			INACTIVE														
Nov 18	at NO	L	0/0			INACTIVE INACTIVE														
Nov 25	NYG	W	0/0									INACTIVE								
Dec 3	Was	W	0/0									INACTIVE								
Dec 9	at Dal	L	0/0									INACTIVE								
Dec 16	at LAR	W	0/0						-		D	ID NOT PLA	ΛY				-			
Dec 23	Hou	W	1/0	1	0	0%	0	0.0	0	0		0/0	39.6	0	0			0	1	1%
Dec 30	at Was	W	1/0	1	1	100%	22	22.0	1	0	22	0/0	158.3	2	-2	-1.0	-1	0	10	14%
Totals			2/0	2	1	50%	22	11.0	1	0	22	0/0	129.2	2	-2	-1.0	-1	0	11	1%
									PLA	YOFF	S									
Jan 6	at Chi	W	0/0								D	ID NOT PLA	Υ							
Jan 13	at NO	L	0/0								D	ID NOT PLA	Υ							
Totals			0/0	0	0		0		0	0		0/0		0	0			0	0	

								PAS	SING						F	RUSHIN	G		SN	APS
Date	Орр		GP/S	Att	Cmp	Pct	Yds	Y/A	TD	Int	Lg	Sk/Yd	Rat	Att	Yds	Avg	Lg	TD	No	Pct
Sep 10	at Was	W								Е	AGLES	PRACTICE	SQUAD				I.			
Sep 17	at KC	L								Е	EAGLES	PRACTICE	SQUAD							
Sep 24	NYG	W								Е	AGLES	PRACTICE	SQUAD							
Oct 1	at LAC	W								E	AGLES	PRACTICE	SQUAD							
Oct 8	Ari	W								E	AGLES	PRACTICE	SQUAD							
Oct 12	at Car	W								E	AGLES	PRACTICE	SQUAD							
Oct 23	Was	W								E	AGLES	PRACTICE	SQUAD							
Oct 29	SF	W								E	AGLES	PRACTICE	SQUAD							
Nov 5	Den	W	0/0			INACTIVE														
Nov 19	at Dal	W	0/0			INACTIVE														
Nov 26	Chi	W	0/0									INACTIVE								
Dec 3	at Sea	L	0/0									INACTIVE								
Dec 10	at LAR	W	0/0									INACTIVE								
Dec 17	at NYG	W	0/0								D	ID NOT PLA	Δ Υ							
Dec 25	0ak	W	0/0								D	ID NOT PLA	ΔY							
Dec 31	Dal	L	1/0	23	19	82.6	134	5.8	0	0	16	3/24	90.9	1	22	22.0	22	0	40	68%
Totals			1/0	23	19	82.6	134	5.8	0	0	16	3/24	90.9	1	22	22.0	22	0	40	4%
									PLA	YOFF	S									
Jan 13	Atl	W	0/0								D	ID NOT PLA	ΔY							
Jan 21	Min	W	1/0	0	0	0 0 0 0/0 3 -4 -1.3 -1 0 3 5%														
Feb 4	at NE	W	0/0			0 0 0 0 0/0 3 -4 -1.3 -1 0 3 5' DID NOT PLAY														
Totals			1/0	0	0		0		0	0		0/0		3	-4	-1.3	-1	0	3	1%



						2016 0	AME-I	BY-GA	ME S	TATIS	TICS	(WASHII	NGTON)						
								PAS	SING						R	USHIN	G		SN	APS
Date	Орр		GP/S	Att	Cmp	Pct	Yds	Y/A	TD	Int	Lg	Sk/Yd	Rat	Att	Yds	Avg	Lg	TD	No	Pct
Sep 12	Pit	L	0/0				,					INACTIVE								
Sep 18	Dal	L	0/0									INACTIVE								
Sep 25	at NYG	W	0/0								-	INACTIVE			-					
Oct 2	Cle	W	0/0									INACTIVE								
Oct 9	at Bal	W	0/0									INACTIVE								
Oct 16	Phi	W	0/0			INACTIVE														
Oct 23	at Det	L	0/0			INACTIVE														
Oct 30	at Cin	Т	0/0									INACTIVE								
Nov 13	Min	W	0/0									INACTIVE								
Nov 20	GB	W	0/0									INACTIVE								
Nov 24	at Dal	L	0/0									INACTIVE								
Dec 4	at Ari	L	0/0									INACTIVE								
Dec 11	at Phi	W	0/0									INACTIVE								
Dec 19	Car	L	0/0									INACTIVE								
Dec 24	at Chi	W	0/0									INACTIVE								
Jan 1	NYG	L	0/0									INACTIVE								
Totals	'		0/0	0	0		0		0	0		0/0		0	0			0	0	0%

S TRE SULLIVAN 37



6-0 200 # 2nd Year

DOB: Nov. 1, 1993 (Age 25)

Brandywine, Maryland

Gwynn Park High School



Shepherd UDFA ('17) by Philadelphia

BIRDSEED

Sullivan is the son of Gayle and Emmet Sullivan. He majored in sports medicine/athletic training at Shepherd.



@_TreFIVE



@tre.five

THREE-STEP DROP

Surprisingly good at: Cooking

Prized possession: "All the dogs I've had growing up. I've always had dogs. I have a dog right now named Draco."

Favorite TV shows:

Game of Thrones and Martin

Favorite movies:

You Got Served and Fast and Furious

Favorite meal: Tacos

First jerseys: Sean Taylor, Washington Redskins; Michael Jordan, Chicago Bulls

Originally signed by the Eagles as an undrafted free agent following the 2017 NFL Draft, Tre Sullivan spent part of his rookie season on the practice squad and earned a place on the 53-man roster in 2018. In his final season at Shepherd University, Sullivan received NCAA Division II All-America honors and was named first-team All-Mountain East Conference after compiling 74 tackles, 9 PDs, 2 INTs and 3 blocked kicks.

SPECIAL TEAMS TACKLES

EAGLES PLAYERS IN 2018

Kamu Grugier-Hill	9
Tre Sullivan	7
LaRoy Reynolds	7

SEASON HIGHLIGHTS

2018 - PHILADELPHIA EAGLES (12/1, 2/0)

- Recorded a career-high 3 PDs in the team's Wild Card win at Chi. (1/6/19)
- Finished 3rd on the team with 8 special teams tackles
- Made his first NFL start vs. Dal. (11/11/18)
- Logged 3 special teams tackles vs. Car. (10/21/18), the highest single-game total by an Eagle in 2018
- Made his NFL debut in the season opener vs. Atl. (9/6/18), seeing action exclusively on special teams

COLLEGE HIGHLIGHTS

- As a senior in 2016, earned first-team All-Mountain East Conference honors for the second consecutive season. Notched a career-high 74 tackles and registered 2 INTs and 9 PDs, while blocking 3 kicks. Also named to Don Hansen's Football Gazette All Super Region 1 First Team and earned first-team All-America honors from D2football.com
- In 2015, earned first-team All-MEC recognition after logging 55 tackles and career highs in INTs (3) and PDs (11). Scored 2 TDs on a 15-yard punt return and on a 24-yard fumble recovery. In addition to first-team all-conference honors, garnered second-team All-Region honors from Don Hansen's Football Gazette

S TRE SULLIVAN 37



							CARE	ER STA	TISTI	CS								
					TACKLES	;				PASS D	EFENSE			F	UMBLE	S	DEF S	NAPS
Year	Team	GP/S	Total	Solo	Asst	TFL	Sacks	Int	Yds	Lg	TD	PD	QPH	FF	FR	Yds	No	Pct
2018	Philadelphia	12/1	17	11	6	0	0.0	0	0		0	1	0	0	0	0	219	21%
Totals		12/1	17	11	6	0	0.0	0	0	0	0	1	0	0	0	0		
								PLAYO	FFS									
2018	Philadelphia	2/0	9	8	1	0	0.0	0	0		0	3	0	0	0	0	87	62%
Totals		2/0	9	8	1	0	0.0	0	0		0	3	0	0	0	0		

ADDITIONAL STATISTICS

Special Teams Tackles: 8 - 2018 (8) Postseason Special Teams Tackles: 1 - 2018 (1)

CAREER HIGHS									
Tackles	5	2x, last: 1/13/19 at NO (Div.)							
Sacks									
INTs									
PDs	3	1/6/19 at Chi. (WC)							
FFs									
FRs									



	2018 GAME-BY-GAME STATISTICS (PHI)											
Date	Opp	,	GP/S	Tot	Solo	Sk	Int	PD	FF	FR	Snaps	Pct
Sep 6	Atl	W	1/0	0	0	0.0	0	0	0	0	0	0%
Sep 16	at TB	L				EAGI	_ES P	RAC1	TICE S	QUA	D	
Sep 23	Ind	W				EAGI	_ES P	RAC1	TICE S	QUA	D	
Sep 30	at Ten	L				EAGI	_ES P	RAC1	TICE S	QUA	D	
Oct 7	Min	L				EAGI	_ES P	RAC1	TICE S	QUA	D	
Oct 11	at NYG	W	1/0	1	1	0.0	0	0	0	0	3	5%
Oct 21	Car	L	1/0	0	0	0.0	0	0	0	0	3	5%
Oct 28	at Jax	W	1/0	0	0	0.0	0	0	0	0	2	3%
Nov 11	Dal	L	1/1	2	0	0.0	0	0	0	0	22	32%
Nov 18	at NO	L	1/0	0	0	0.0	0	0	0	0	6	9%
Nov 25	NYG	W	1/0	2	1	0.0	0	0	0	0	32	52%
Dec 3	Was	W	1/0	2	2	0.0	0	0	0	0	23	51%
Dec 9	at Dal	L	1/0	3	3	0.0	0	0	0	0	31	31%
Dec 16	at LAR	W	1/0	1	1	0.0	0	0	0	0	30	39%
Dec 23	Hou	W	1/0	5	3	0.0	0	0	0	0	41	63%
Dec 30	at Was	W	1/0	1	0	0.0	0	0	0	0	26	58%
Totals			12/1	17	11	0.0	0	0	0	0	219	21%
					PLAY	OFFS						
Jan 6	at Chi	W	1/0	4	4	0.0	0	3	0	0	48	75%
Jan 13	at NO	L	1/0	5	4	0.0	0	0	0	0	39	51%
Totals			2/0	9	8	0.0	0	3	0	0	87	62%

TRANSACTIONS

2017 Signed by PHI as UDFA

9/8/17 Waived by PHI

11/7/17 Signed by PHI to practice squad

2/7/18 Signed by PHI **9/7/18** Waived by PHI

9/11/18 Signed by PHI to practice squad

10/10/18 Activated by PHI from practice squad to

53-man roster

DE JOSH SWEAT 94





DOB: March 29, 1997 (Age 22)

Chesapeake, Virginia

Oscar Smith High School



Florida State D4b-18 (130th overall) by Philadelphia

FUMBLE RECOVERIES

ACC PLAYERS IN 2015

3	Josh Sweat (Florida State)
3	Connor Strachan (BC)
3	Kwontie Moore (Virginia)
3	Justin Simmons (BC)

THREE-STEP DROP

Bucket list: Learn to snowboard

If he could play another sport: Soccer goalie

Players he models his game after: Von Miller and Jadeveon Clowney

Favorite athletes growing up: Jared Allen and Clay Matthews

Favorite movie: Monsters, Inc.

Favorite TV show:

The Amazing World of Gumball

Favorite music: R&B

Favorite throwback jersey:
1929 Green Bay Packers jersey

Favorite quote:

"Just because you're right doesn't mean you are correct."



SACK LEADERS

FLORIDA STATE PLAYERS (2015-17)

	•	•
DeMarcus Walker	26.5	
Josh Sweat	14.5	
Brian Burns	14.0	
Derrick Nnadi	11.5	

COLLEGE HIGHLIGHTS

- In 37 career games, compiled
 138 tackles (77 solo), 29 TFL,
 14.5 sacks, 1 FF and 3 FRs
- As a junior in 2017, was named to the Bronco Nagurski Award watch list and led Florida State with 5.5 sacks. Also notched a career-high 56 tackles (3rdhighest total on the team)
- In 2016, was part of a defense that ranked No. 1 in the nation in sacks per game (3.92) and 2nd in total sacks (51.0). Posted a career-high 7.0 sacks
- Despite suffering a significant knee injury as a high school senior, played all 13 games as a true freshman in 2015 and earned Freshman All-America Honorable Mention accolades from CampusInsiders.com. Finished his first season with 41 tackles, 2 sacks, an INT and 3 FRs. The 3 FRs tied for the most in the ACC

TRANSACTIONS

2018 Drafted by PHI in 4th

round (130th overall)
Signed 4-year contract

12/11/18 Placed on Injured

Reserve (ankle)



DE JOSH SWEAT 94



	CAREER STATISTICS																	
TACKLES						PASS D	EFENSE			FUMBLES			DEF SNAPS					
Year	Team	GP/S	Total	Solo	Asst	TFL	Sacks	Int	Yds	Lg	TD	PD	QPH	FF	FR	Yds	No	Pct
2018	Philadelphia	9/0	4	1	3	0	0.0	0	0		0	0	2	0	0	0	68	7%
Totals	Totals 9/0		4	1	3	0	0.0	0	0		0	0	2	0	0	0		
								PLAYO	FFS									
2018	Philadelphia	0/0		PLACED ON INJURED RESERVE (ANKLE) ON 12/11/18														
Totals		0/0	0 0 0 0 0 0 0 0 0 0 0 0 0															

CAREER HIGHS									
Tackles	2	11/18/18 at NO							
Sacks									
INTs									
PDs									
FFs									
FRs									



	2018 GAME-BY-GAME STATISTICS (PHI)											
Date	Opp	,	GP/S	Tot	Solo	Sk	Int	PD	FF	FR	Snaps	Pct
Sep 6	Atl	W	0/0		INACTIVE							
Sep 16	at TB	L	0/0				11	NACT	IVE			
Sep 23	Ind	W	0/0				DID	NOT	PLAY	,		
Sep 30	at Ten	L	0/0				11	NACT	IVE			
Oct 7	Min	L	1/0	0	0	0.0	0	0	0	0	8	13%
Oct 11	at NYG	W	1/0	1	0	0.0	0	0	0	0	7	11%
Oct 21	Car	L	1/0	0	0	0.0	0	0	0	0	0	0%
Oct 28	at Jax	W	1/0	1	1	0.0	0	0	0	0	4	6%
Nov 11	Dal	L	1/0	0	0	0.0	0	0	0	0	6	9%
Nov 18	at NO	L	1/0	2	0	0.0	0	0	0	0	20	29%
Nov 25	NYG	W	1/0	0	0	0.0	0	0	0	0	11	18%
Dec 3	Was	W	1/0	0	0	0.0	0	0	0	0	6	13%
Dec 9	at Dal	L	1/0	0	0	0.0	0	0	0	0	6	6%
Dec 16	at LAR	W	0/0			INJUI	RED F	RESEI	RVE (٩NKL	.E)	
Dec 23	Hou	W	0/0			INJUI	RED F	RESEI	RVE (ANKL	.E)	
Dec 30	at Was	W	0/0			INJUI	RED F	RESEI	RVE (٩NKL	.E)	
Totals			9/0	4	1	0.0	0	0	0	0	68	7 %
					PLAY	OFFS						
Jan 6	at Chi	W	0/0			INJUI	RED F	RESEI	RVE (ANKL	.E)	
Jan 13	at NO	L	0/0			INJUI	RED F	RESE	RVE (ANKL	.E)	
Totals			0/0	0	0	0.0	0	0	0	0	0	0%

BIRDSEED

A consensus five-star defensive end prospect out of Oscar Smith High School in Chesapeake, VA, Sweat was named to the 2015 Under Armour All-America Game and was ranked No. 1 in the nation at his position by Scout.com and 247Sports. Additionally, Sweat was named the No. 5 and No. 11 overall prospect in the country by Scout.com and ESPN, respectively.

Sweat played in two games as a senior in high school before a knee injury derailed his final season. As a junior, Sweat compiled 94 tackles, including 31 TFL, and an astounding 22 sacks.



@SweatyJ_9



@sweaty_j

QB CLAYTON THORSON 8



6-4 | 222 ® Rookie

DOB: June 15, 1995 (Age 24)

Wheaton,

Wheaton North High School

Northwestern

D5-19 (167th overall) by Philadelphia

Clayton Thorson was originally selected by the Eagles in the 5th round (167th overall) of the 2019 NFL Draft. Thorson played collegiately at Northwestern, where he is the school's all-time leader in passing yards (10,731), passing TDs (61) and completions (991). The Chicagoarea native also owns the Big Ten record for career starts by a QB (53) and is the only QB in conference history to pass for 10,000+ yards and rush for 20+ TDs.

MOST PASSING YARDS

NORTHWESTERN ALL-TIME HISTORY

Clayton Thorson (2015-18)	10,731
Brett Basanez (2002-05)	10,580
Len Williams (1990-93)	7,548
C.J. Bacher (2005-08)	7,487
Trevor Siemian (2011-14)	5,931

MOST PASSING TDS

NORTHWESTERN ALL-TIME HISTORY

Clayton Thorson (2015-18)	61
Brett Basanez (2002-05)	44
Len Williams (1990-93)	44
C.J. Bacher (2005-08)	43
Trevor Siemian (2011-14)	42

MOST COMPLETIONS

NORTHWESTERN ALL-TIME HISTORY

Clayton Thorson (2015-18)	991	
Brett Basanez (2002-05)	913	
C.J. Bacher (2005-08)	664	
Len Williams (1990-93)	644	
Trevor Siemian (2011-14)	550	

COLLEGE HIGHLIGHTS

Played collegiately at Northwestern, where he is the school's all-time leader in passing yards (10,731), passing TDs (61) and completions (991). Owns the Big Ten record for career starts by a QB (53) and is the only QB in conference history to pass for 10,000+ yards and rush for 20+ TDs

BIRDSEED

Thorson prepped at Wheaton North (IL) High School, where he was ranked as a four-star recruit and the No. 6 dual-threat quarterback in the country by Rivals.com. Thorson was a four-time Tom Lemming All-Area Team and two-time All-Conference selection and twice led his team to the state quarterfinals.

Clayton is the son of Chad and Shauna Thorson. His father played linebacker at Wheaton College (also where Clayton's two older brothers played), where he is a member of the school's Hall of Honor, and signed pro contracts with the New York Giants, Philadelphia Eagles (1991 offseason) and Indianapolis Colts.



@claytonthorson

Thorson is the only QB in Big Ten history to pass for 10,000+ yards and rush for 20+ TDs.

QB CLAYTON THORSON 8



	COLLEGE STATISTICS															
							PASSING)						RUSHING	;	
Year	Team	GP/S	Att	Cmp	Pct	Yds	Y/A	TD	Int	Lg	Rate	Att	Yds	Avg	Lg	TD
2015	Northwestern	13/13	295	150	50.8	1,522	5.2	7	9	66	95.9	100	397	4.0	68	5
2016	Northwestern	13/13	478	280	58.6	3,182	6.7	22	9	58	125.9	97	98	1.0	42	5
2017	Northwestern	13/13	434	262	60.4	2,844	6.6	15	12	58	121.3	87	23	0.3	21	8
2018	Northwestern	14/14	489	299	61.1	3,183	6.5	17	15	77	121.2	78	-110	-1.4	27	9
Totals		53/53	1,696	991	58.4	10,731	6.3	61	45	77	118.1	362	408	1.1	68	27



COLLEGE HIGHLIGHTS (Continued)

- Earned All-Big Ten honorable mention accolades after throwing for 3,183 yards and 17 TDs and rushing for 9 TDs in 14 starts as a senior in 2018
- Started all 13 games as a junior in 2017 and earned thirdteam All-Big Ten honors. Ranked 3rd in the Big Ten with 218.8 passing yards per game and ranked 19th in the nation with a conference-leading 21.5 completions per game
- Received Honorable Mention All-Big Ten honors following his sophomore season in 2016. Set a new Northwestern single-season record with a career-high 22 TD passes
- Took over starting QB duties in his first season as a redshirt freshman in 2015. Became the first QB in Wildcats history to lead the team to 10+ wins in their first season

TRANSACTIONS

2019

Drafted by PHI in 5th round (167th overall)
Signed 4-year contract



6-2 260 # 3rd Year

DOB: Nov. 4, 1991 (Age 27)

Salisbury, Connecticut

> Salisbury School



Stony Brook UDFA ('15) by New York Giants Acquired: FA-18

MOST RECEPTIONS

NFL ROOKIE TIGHT ENDS IN 2015

42	Will Tye* (NYG)
32	Maxx Williams (Bal.)
28	Clive Walford (Oak.)
18	Nick Boyle (Bal.)
15	Blake Bell (SF)

* Undrafted rookie

BIRDSEED

Tye attended the Salisbury School in Connecticut, where he totaled 587 yards and 6 TDs as a senior. He majored in sociology at Stony Brook.

In 2015, Tye was named to the PFWA All-Rookie Team after leading all NFL rookie TEs in receptions (42), receiving yards (464) and receiving TDs (3, tied). Will Tye joined the Eagles practice squad in Week 11 of 2018 and was signed to a reserve/future contract during the 2019 offseason. Originally an undrafted rookie with the Giants, Tye has recorded 94 receptions for 897 yards and 4 TDs in 32 career games. In 2015, he led all NFL rookie TEs in receptions, yards and TDs and was named to the PFWA All-Rookie Team.

MOST RECEIVING YARDS

NFL ROOKIE TIGHT ENDS IN 2015

Will Tye* (NYG)	464
Clive Walford (Oak.)	329
Maxx Williams (Bal.)	268
Blake Bell (SF)	186
Nick Boyle (Bal.)	153

* Undrafted rookie

CAREER HIGHLIGHTS

Named to the PFWA All-Rookie Team in 2015 after leading all NFL rookie TEs in receptions (42), receiving yards (464) and receiving TDs (3, tied)

SEASON HIGHLIGHTS

2016 - NEW YORK GIANTS (16/10, 1/1)

- Finished with 48 receptions for 395 yards and 1 TD
- Started in the Wild Card playoff loss at GB (1/8/17) and caught 4 passes for 66 yards
- Logged 2 receptions for 12 yards and 1 TD vs. Chi. (11/20/16)

2015 - NEW YORK GIANTS (13/7)

- Named to the PFWA All-Rookie Team after ranking 1st among all NFL rookie TEs in receptions (42), receiving yards (464) and receiving TDs (3, tied)
- Totaled 5 receptions for 30 yards and his first career TD at Mia. (12/14/15)

COLLEGE HIGHLIGHTS

 Played in 23 games (18 starts) in two seasons at Stony Brook after transferring from Florida State



TE WILL TYE 85



	CAREER STATISTICS												
				RE	CEIVIN	G		OFF SNAPS					
Year	Team	GP/S	Rec	Yds	Avg	Lg	TD	No	Pct				
2015	N.Y. Giants	13/7	42	464	11.0	45	3	544	49%				
2016	N.Y. Giants	16/10	48	395	8.2	27	1	681	64%				
2017	N.Y. Jets	3/1	4	38	9.5	21	0	101	10%				
Totals	s 32/18 94 897 9.5 4				45	4							
			PLAY	OFFS									
2016 N.Y. Giants		1/1	4	66	16.5	51	0	49	75%				
Totals 1/			4	66	16.5	51	0						

	CAREER HIGHS											
Receptions	6	11/29/15 at Was.										
Receiving Yards	74	11/29/15 at Was.										
Receiving Long	51	1/8/17 at GB (WC)										
Receiving TDs	1	4x, last: 11/20/16 vs. Chi.										

COLLEGE HIGHLIGHTS (Continued)

- Ended his two-year career at Stony Brook with 79 catches for 1,015 yards and 9 TDs
- Caught 34 passes for 495 yards, and a career-best 5 TDs as a senior in 2014. Had a career-high 45 receptions for 520 yards in 2013
- At Florida State, Tye played in 4 games as a redshirt freshman in 2011 and 4 more in 2012

TRANSACTIONS

2015	Signed by NYG as UDFA

9/1/15 Waived by NYG

9/7/15 Signed by NYG to practice squad

10/3/15 Activated by NYG from practice squad to

53-man roster

9/2/17 Waived by NYG

9/3/17 Claimed off waivers by NYJ

10/3/17 Waived by NYJ

10/12/17 Signed by NE to practice squad

2/6/18 Signed by NE

9/1/18 Waived/injured by NE

11/14/18 Signed by PHI to practice squad

1/14/19 Signed by PHI to reserve/future contract

	2017	7 GA	ME-BY	/-GAN	IF ST	ATIST	ics ((I.YI							
	2017	- GIA		QAII		CEIVIN		110/	SN	APS					
Date	Орр		GP/S	Rec	Yds	Avg	Lg	TD	No	Pct					
Sep 10	at Buf	L	1/0	3	34	11.3	21	0	37	64%					
Sep 17	at Oak	L	1/1	1	4	4.0	4	0	42	75%					
Sep 24	Mia	W	1/0	0	0			0	22	35%					
			WAIV	ED BY	JETS (1	0/3/17)									
	SIGNI	ED BY	PATRIO	TS TO I	PRACTI	CE SQU	AD (10	/12/17)						
Oct 15	at NYJ	W			PAT	RIOTS F	PRACTI	CE SQ	UAD						
Oct 22	Atl	W			PAT	RIOTS F	PRACTI	CE SQ	UAD						
Oct 29	LAC	W		PATRIOTS PRACTICE SQUAD											
Nov 12	at Den	W			PAT	RIOTS F	PRACTI	CE SQ	UAD						
Nov 19	at Oak	W			PAT	RIOTS F	PRACTI	CE SQ	UAD						
Nov 26	Mia	W			PAT	RIOTS F	PRACTI	CE SQ	UAD						
Dec 3	at Buf	W			PAT	RIOTS F	PRACTI	CE SQ	UAD						
Dec 11	at Mia	L			PAT	RIOTS F	PRACTI	CE SQ	UAD						
Dec 17	at Pit	W			PAT	RIOTS F	PRACTI	CE SQ	UAD						
Dec 24	Buf	W			PAT	RIOTS F	PRACTI	CE SQ	UAD						
Dec 31	NYJ	W			PAT	RIOTS F	PRACTI	CE SQ	UAD						
Totals			3/1	4	38	9.5	21	0	101	10%					
				PLAY	OFFS										
Jan 13	Ten	W			PAT	RIOTS F	PRACTI	CE SQ	UAD						
Jan 21	Jax	W			PAT	RIOTS F	PRACTI	CE SQ	UAD						
Feb 4	Phi	L			PAT	RIOTS F	PRACTI	CE SQ	UAD						
Totals			0/0	0	0			0	0	0%					



TE WILL TYE 85



	2010	6 GA	ME-BY	/-GAN	IE ST	ATIST	ICS (NYG))				
					RE	CEIVIN	G		SN	APS			
Date	Орр		GP/S	Rec	Yds	Avg	Lg	TD	No	Pct			
Sep 11	at Dal	W	1/0	3	16	5.3	7	0	25	45%			
Sep 18	N0	W	1/0	2	10	5.0	5	0	41	52%			
Sep 25	Was	L	1/0	3	14	4.7	6	0	26	39%			
Oct 3	at Min	L	1/0	4	43	10.8	18	0	52	79%			
Oct 9	at GB	L	1/1	2	37	18.5	27	0	37	66%			
Oct 16	Bal W		1/0	2	15	7.5	10	0	23	34%			
Oct 23	at LAR	W	1/0	2	14	7.0	9	0	24	42%			
Nov 6	Phi	W	1/1	4	33	8.3	13	0	46	72%			
Nov 14	Cin	W	1/1	5	53	10.6	25	0	59	79%			
Nov 20	Chi	W	1/1	2	12	6.0	9t	1	52	78%			
Nov 27	at Cle	W	1/1	2	12	6.0	7	0	49	88%			
Dec 4	at Pit	L	1/1	2	22	11.0	16	0	47	78%			
Dec 11	Dal	W	1/1	2	19	9.5	12	0	51	76%			
Dec 18	Det	W	1/1	4	25	6.3	11	0	42	66%			
Dec 22	at Phi	L	1/1	5	23	4.6	7	0	60	67%			
Jan 1	at Was	W	1/1	4	47	11.8	24	0	47	65%			
Totals			16/10	48	395	8.2	27	1	681	64%			
				PLAY	OFFS								
Jan 8	at GB	L	1/1	4	66	16.5	51	0	49	75%			
Totals			1/1	4	66	16.5	51	0	0 49 75				

	201	5 GA	ME-BY	/-GAN	IE ST	ATIST	ICS (NYG))				
					RE	SNAPS							
Date	Орр		GP/S	Rec	Yds	Avg	Lg	TD	No	Pct			
Sep 13	at Dal	L			Gl	ANTS P	RACTIO	E SQL	UAD				
Sep 20	Atl	L			GIA	ANTS P	RACTIO	E SQL	JAD				
Sep 24	Was	W			GIA	ANTS P	RACTIO	E SQL	JAD				
Oct 4	at Buf	W	1/0	0	0			0	12	17%			
Oct 11	SF	W	1/0	4	48	12.0	18	0	25	32%			
Oct 19	at Phi	L	1/1	2	22	11.0	17	0	24	35%			
Oct 25	Dal	W	1/0	0	0			0	24	45%			
Nov 1	at NO	L	1/0	2	7	3.5	7	0	60	82%			
Nov 8	at TB	W	1/0	2	19	9.5	15	0	50	67%			
Nov 15	NE	L	1/1	5	56	11.2	31	0	49	65%			
Nov 29	at Was	L	1/1	6	74	12.3	28	0	45	65%			
Dec 6	NYJ	L	1/1	3	70	23.3	45	0	44	68%			
Dec 14	at Mia	W	1/1	5	30	6.0	9	1	49	74%			
Dec 20	Car	L	1/1	5	43	8.6	20	1	59	79%			
Dec 27	at Min	L	1/1	3	28	9.3	14	0	36	58%			
Jan 3	Phi	L	1/0	5	67	13.4	18	1	67	80%			
Totals			13/7	42	464	11.0	45	3	544	49%			

T HALAPOULIVAATI VAITAI 72





Haltom, Texas





TCI

D5b-16 (164th overall) by Philadelphia

THREE-STEP DROP

If he could be a superhero: Batman

If he could play another sport: WWE wrestler

Favorite athlete as a kid: Yao Ming

Favorite athlete to watch now: Jason Peters

Favorite meal: Hamburger and french fries

Strangest thing he likes to eat: Octopus

Favorite movies: Action, comedies, thrillers

Favorite TV shows: Fresh Prince of Bel-Air and Friends

Favorite music: Enjoys all types of music, especially country and island reggae

Favorite quote: "I don't have to do this, I get to do this."

A valuable member of Philadelphia's offensive line, Halapoulivaati Vaitai (pronounced hal-lah-poo-lee-VAH-tee VIE-tie) was originally selected in the 5th round (164th overall) of the 2016 NFL Draft. In Week 8 of 2017, Vaitai took over as the Eagles' starting LT following a season-ending injury to Jason Peters and played a crucial role on Philadelphia's Super Bowl LII-winning offensive line.

CAREER HIGHLIGHTS

- Appeared in a career-high 16 regularseason games in 2017, including 10 starts (9 at LT, 1 at RT). In Week 8, took over as the starting LT following a season-ending injury to **Jason Peters** and played a crucial on the Eagles' **Super Bowl LII**-winning offensive line. Helped the team rank 3rd in the NFL in offensive points (414, tied) and rushing offense (132.2) and 7th in total offense (365.8)
- Filled in at RT for the Eagles as a rookie in 2016, appeared in 7 games (6 starts)
- Started and played in his first career game at Was. (10/16/16)

COLLEGE HIGHLIGHTS

- Competed in 42 games (31 starts) at both tackle positions for TCU (2012-15), where he was a two-time All-Big 12 second-team selection
- As a senior in 2015, was awarded with second-team All-Big 12 accolades after starting in 11 of 12 contests, anchoring an o-line that contributed to a 1,000-yard receiver and a 1,000yard rusher in the same season for just the second time in TCU history
- Earned All-Big 12 second-team honors in 2014 after starting at right tackle for all 13 games. Was part of an offense that ranked second in the nation in scoring (46.5 ppg) and tied for fifth in total offense (533.0 ypg), in addition to setting single-season school records for points (604), passing yards (4,240), total yards (6,929), first downs (331) and plays (1.038)

T HALAPOULIVAATI VAITAI 72



BAND OF BROTHERS

Halapoulivaati is the oldest of three Vaitai brothers. Twins Kevin and Will are just 11 months younger than 'Big V' and the three played on the offensive line together at Haltom (TX) HS. After playing TE as a freshman, 'Big V' moved to RT as a sophomore and immediately earned a starting job. That year, he was joined on the o-line by Kevin (LG) and Will (RG). Big V stayed at RT for his final two years at Haltom, while Kevin moved to C and Will moved to LG.

POLYNESIAN ROOTS

Vaitai learned to play the guitar at a young age when his cousin taught him three chords. He plays by ear and does not read music. "Polynesians are very musically talented and they always play by ear. I also know how to play the ukulele, but prefer the guitar because it's bigger." Growing up, Vaitai and his family ate a lot of traditional Polynesian foods. "Roasted pig is a staple and spinach is a main ingredient in every dish."



APPLIED LEARNING

Vaitai majored in criminal justice at TCU with a minor in social work. After his playing career is over, he wants to work for the Department of Homeland Security. In Fall 2015, Vaitai interned with Youth Advocate Programs, Inc., an agency that provides direct service to vulnerable and high-need youth and families. As a part of his internship, Big V was paired with a sixth grader who suffered from severe ADHD. "My job was to mentor him and take him out after school. It was a very eye-opening experience. The hardest part of the job is having to shut down your feelings and emotions. You get exposed to serious and dire living conditions, but our only job is to be a big brother to the kids. We can't try to fix everything."

BIRDSEED

Vaitai is named after his father's cousin. His parents, Talikavili and Shirley Vaitai, are originally from Tonga and moved to the United States in the 1980s. Vaitai and his wife, Caitlin, have one son, Vaati. The family has two dogs: a terrier named Abby and a chihuahua named Coffee.



@TCU74



@philly_72

		CAREE	R STATIS	TICS				
			STA	RTS	OFF SNAPS			
Year	Team	GP/S	LT	RT	No	Pct		
2016	Philadelphia	7/6	0	6	423	37%		
2017	Philadelphia	16/10	9	1	829	73%		
2018	Philadelphia	16/1	0	1	334	31%		
Totals		39/17	9	8				
		P	LAYOFFS					
2017	Philadelphia	3/3	3	0	207	100%		
2018	Philadelphia	2/0	0	0	16	13%		
Totals		5/3	3	0				



TRANSACTIONS

2016

Drafted by PHI in 5th round (164th overall) Signed 4-year contract

2017



6-5 237 # 4th Year

DOB: Dec. 30, 1992 (Age 26)

Bismarck, **North Dakota**



Century **High School**



North Dakota State

D1-16 (2nd overall) by Philadelphia

Carson Wentz was originally selected by the Eagles with the 2nd-overall pick in the 2016 NFL Draft. Over the last two seasons, Wentz has produced single-season team records in passing TDs (33 in 2017) and completion percentage (69.6% in 2018). He also earned All-Pro honors from the Associated Press and was voted to his first career Pro Bowl following the 2017 season.

MOST PASSING TDS

EAGLES SINGLE-SEASON HISTORY

Carson Wentz (2017)	33	
Sonny Jurgensen (1961)	32	
Donovan McNabb (2004)	31	
Randall Cunningham (1990)	30	
Norm Snead (1967)	29	

HIGHEST COMPLETION %

EAGLES SINGLE-SEASON HISTORY

Carson Wentz (2018)	69.6%	
Sam Bradford (2015)	65.0%	
Mark Sanchez (2014)	64.1%	
Nick Foles (2013)	64.0%	
Donovan McNabb (2004)	64.0%	

(min. 250 attempts)

HIGHEST PASSER RATING

NFL QUARTERBACKS SINCE 2017

(min 500 a	ttemnts)
102.0	Carson Wentz (Phi.)
102.1	Russell Wilson (Sea.)
103.1	Deshaun Watson (Hou.)
109.5	Drew Brees (NO)
111.7	Patrick Mahomes (KC)

THREE-STEP DROP

Hobbies: Hunting, going to lakes, relaxing with friends and spending time with his golden retrievers

First job: Umpired youth baseball games

If he could play another sport, what position: Baseball, either as a closing pitcher or third baseman

Favorite TV show: Friday Night Lights

Favorite movie: The Dark Knight Rises

Favorite meal: Steak and potatoes

Favorite throwback jerseys: Walter Payton, Chicago Bears; **Brett Favre, Minnesota Vikings:** Roger Maris, New York Yankees

CAREER HIGHLIGHTS

- In 2018, registered the highest completion percentage (69.6%) in Eagles single-season history
- Named second-team All-Pro by the Associated Press and earned his first career Pro Bowl nod following the 2017 season. Also finished 3rd in MVP voting, behind
 - Tom Brady and Todd Gurley II
- Led the Super Bowl LII-winning Eagles to an 11-2 record in games that he started in 2017
- Established an Eagles singleseason record with 33 passing TDs in 2017 (previously 32 by Sonny Jurgensen in 1961)
- Posted an Eagles single-season record and NFL rookie record with 379 completions in 2016





CARSON WENTZ A01 FOUNDATION

During the 2017 offseason, Wentz launched the Carson Wentz Audience of One Foundation, which is a nonprofit whose mission is to "uplift individuals and communities around the world by demonstrating God's love for His people." The foundation's signature event, an annual charity softball game with Eagles players at the home of the Philadelphia Phillies, Citizens Bank Park, has drawn more than 40,000 fans and raised over \$1.3 million for charitable initiatives over the last two years.

A major focus of the foundation is its partnership with Mission of Hope in funding and constructing the Haiti Sports Complex, a multi-purpose sports facility and education center on Mission of Hope's campus. Over 15,000 children per year will have access to education tutoring, will be provided meals and vitamins to support nutrition, and have a safe place with power and internet to study. The Audience of One Foundation has invested nearly \$1 million in funds for the Haiti Sports Complex.

The foundation's food truck program, Thy Kingdom Crumb, was launched in 2018 and has freely distributed quality food to communities in need throughout the Philadelphia area. Another example of Wentz's community outreach is an outdoor program, Camp Conquerors, which serves those with physical challenges, life-threatening illnesses and the underserved by providing various hunting and fishing opportunities.







In May 2017, Wentz befriended a boy named Lukas Kusters, who earned the nickname "Dutch Destroyer" for his fearless spirit on the football field. Lukas, who was diagnosed with a tumor in his abdomen when he was 8 years old, had received an inspirational video message from Wentz and his only wish was to thank his favorite player for the gesture.

The Eagles invited Lukas' family to the NovaCare Complex and what was supposed to be a short visit turned into hours. As part of his thank you, Lukas gave Wentz a wristband that says, "Dutch Destroyer," and Wentz has worn it every day since.



Less than two weeks after his visit, Lukas passed away at 10 years old and was buried in Wentz's jersey. Wentz wears his "Dutch Destroyer" wristband every game because Lukas' dream was to play for the Eagles, and with Wentz he can be on an NFL field every Sunday.

Wentz, who regularly keeps in touch with Lukas' family, helped share Lukas' story with ESPN's Tom Rinaldi, and weeks after the interview aired, the family raised nearly \$200,000 through wristband purchases that went towards charities that aid families fighting childhood cancer.

"It's so much deeper than football is what it comes down to. It's so much more than just a game."

MISSION OF HOPE

During the offseason, Wentz travels to Port-au-Prince, Haiti, with Mission of Hope, a Christian organization that seeks transformative change for the people of Haiti. During each mission trip, Wentz embraces the culture while sharing his faith, playing with kids and helping paint homes in the community.

"It was very eye-opening to see how much need there really is, and how they're lacking so many things materialistically. But emotionally and mentally, it was one of the most joyful communities. I think the biggest thing I learned about myself was life isn't all about stuff. Going there and seeing it gave me an entirely different perspective."





@cj_wentz



@cj_wentz11



							CAF	REER :	STATI	STIC	S								
	PASSING											F	USHIN	G		OFF S	NAPS		
Year	Team	GP/S	Att	Cmp	Pct	Yds	Y/A	TD	Int	Lg	Sk/Yds	Rate	Att	Yds	Avg	Lg	TD	No	Pct
2016	Philadelphia	16/16	607	379	62.4	3,782	6.2	16	14	73t	33/213	79.3	46	150	3.3	17	2	1,127	99%
2017	Philadelphia	13/13	440	265	60.2	3,296	7.5	33	7	72t	28/162	101.9	64	299	4.7	24	0	879	78%
2018	Philadelphia	11/11	401	279	69.6	3,074	7.7	21	7	58	31/202	102.2	34	93	2.7	13	0	724	66%
Totals	3	40/40	1,448	923	63.7	10,152	7.0	70	28	73t	92/577	92.5	144	542	3.8	24	2		
								PLA	YOFF	S									
2017	Philadelphia	0/0					F	PLACEI	ON IN	IJURED	RESERVE	(KNEE) 0	N 12/1	2/17					
2018	Philadelphia	0/0	0	0		0		0	0		0/0		0	0			0	0	0%
Totals	3	0/0	0	0		0		0	0		0/0		0	0			0		
							ADDIT	IONA	L STA	TIST	CS								
Fumbl	les/Lost: 32/12 -	2018 (9/6)	l: 2017 (9)	/3]: 2016	[14/3] R	eceptions	5: 2 (bo	th on o	wn pas	s) - 4 va	ards on 10/2	28/18 at J	ax.: 7 v	ards or	12/4/1	6 at Ci	n.		

	CAREER HIGHS										
Pass Attempts	60	12/4/16 at Cin.									
Completions	36	12/4/16 at Cin.									
Passing Yards	364	11/6/16 at NYG									
Yards/Attempt	10.7	10/23/17 vs. Was.									
Passing Long	73t	9/25/16 vs. Pit.									
Passing TDs	4	4x, last: 12/10/17 at LAR									
Completion %	81.1	10/21/18 vs. Car.									
Passer Rating	128.3	10/8/17 vs. Ari.									
Rush Attempts	8	10/23/17 vs. Was.									
Rushing Yards	63	10/23/17 vs. Was.									
Rushing Long	24	9/17/17 at KC									
Rushing TDs	1	2x, last: 12/18/16 at Bal.									



NOTES TO KNOW

- Ranks 3rd in the NFL in passing TDs per game (2.3) since 2017, behind **Patrick Mahomes** (3.1) and **Andrew Luck** (2.4). Also owns the 3rd-highest passing TD percentage (6.4%) in that span, trailing only Mahomes (8.6%) and **Russell Wilson** (7.0%) (min. 500 attempts)
- Has produced the 5th-highest passer rating (102.0) in the NFL since 2017, behind Patrick Mahomes (111.7), Drew Brees (109.5), Deshaun Watson (103.1) and Russell Wilson (102.1) (min. 500 attempts)
- Owns the best career completion percentage (63.7%) in Eagles history and ranks 2nd in career passer rating (92.5), trailing only **Nick Foles** (93.2) (min. 1,000 attempts)
- Ranks 6th on the Eagles' all-time list with 10,152 passing yards, behind Donovan McNabb (32,873, 1999-2009), Ron Jaworski (26,963, 1977-86), Randall Cunningham (22,877, 1985-95), Norm Snead (15,672, 1964-70) and Tommy Thompson (10,240, 1941-50)
- Has thrown 70 career TDs, which are the 7th-most in team history, trailing only Donovan McNabb (216, 1999-2009),
 Ron Jaworski (175, 1977-86), Randall Cunningham (150, 1985-95),
 Norm Snead (111, 1964-70),
 Tommy Thompson (90, 1941-50) and Sonny Jurgensen (76, 1957-63)

SEASON HIGHLIGHTS

2018 - PHILADELPHIA EAGLES (11/11, 0/0)

- Ranked 3rd in the NFL with a franchise-record 69.6% completion percentage, trailing only **Drew Brees** (74.4%) and **Kirk Cousins** (70.1%) (min. 250 attempts)
- Finished 7th in the NFL with a career-high 102.2 passer rating, behind **Drew Brees** (115.7), **Patrick Mahomes** (113.8), **Russell Wilson** (110.9), **Matt Ryan** (108.1), **Philip Rivers** (105.5) and **Deshaun Watson** (103.1) (min. 250 attempts)
- Led consecutive game-tying TD drives on the Eagles' final two possessions to force overtime at Dal. (12/9/18).
 Posted a career-high 139.3 fourth-quarter passer rating (min. 10 attempts)



					:	2018 G	AME-E	BY-GA	ME S	TATIS	TICS	(PHILAD	ELPHIA)						
								PAS	SING					RUSHING					SN	APS
Date	Орр		GP/S	Att	Cmp	Pct	Yds	Y/A	TD	Int	Lg	Sk/Yds	Rat	Att	Yds	Avg	Lg	TD	No	Pct
Sep 6	Atl	W	0/0								INA	ACTIVE (KN	EE)							'
Sep 16	at TB	L	0/0								INA	ACTIVE (KN	EE)							
Sep 23	Ind	W	1/1	37	25	67.6	255	6.9	1	1	34	5/28	84.9	3	10	3.3	6	0	82	100%
Sep 30	at Ten	L	1/1	50	33	66.0	348	7.0	2	0	56t	4/33	99.4	2	8	4.0	6	0	78	100%
Oct 7	Min	L	1/1	35	24	68.6	311	8.9	2	0	48	3/28	115.3	5	26	5.2	11	0	59	100%
Oct 11	at NYG	W	1/1	36	26	72.2	278	7.7	3	0	58	1/7	122.2	2	14	7.0	9	0	71	100%
Oct 21	Car	L	1/1	37	30	81.1	310	8.4	2	0	29	4/26	119.6	3	3	1.0	2	0	67	100%
Oct 28	at Jax	W	1/1	30	21	70.0	286	9.5	3	1	39	4/24	119.6	6	28	4.7	13	0	62	100%
Nov 11	Dal	L	1/1	44	32	72.7	360	8.2	2	1	51	2/10	102.5	2	7	3.5	5	0	62	100%
Nov 18	at NO	L	1/1	33	19	57.6	156	4.7	0	3	19	3/18	31.9	1	6	6.0	6	0	51	100%
Nov 25	NYG	W	1/1	28	20	71.4	236	8.4	1	0	24	3/22	108.6	2	-2	-1.0	-1	0	65	100%
Dec 3	Was	W	1/1	39	27	69.2	306	7.9	2	1	39	0/0	98.9	4	-4	-1.0	-1	0	75	100%
Dec 9	at Dal	L	1/1	32	22	68.8	228	7.1	3	0	42	2/6	120.3	4	-3	-0.8	1	0	52	100%
Dec 16	at LAR	W	0/0								INA	ACTIVE (BA	CK)							
Dec 23	Hou	W	0/0								INA	ACTIVE (BA	CK)							
Dec 30	at Was	W	0/0								INA	ACTIVE (BA	CK)							
Totals			11/11	401	279	69.6	3074	7.7	21	7	58	31/202	102.2	34	93	2.7	13	0	724	66%
									PLA	YOFF	S									
Jan 6	at Chi	W	0/0		INACTIVE (BACK)															
Jan 13	at NO	L	0/0		INACTIVE (BACK)															
Totals			0/0	0	0		0		0	0		0/0		0	0			0	0	0%



100+ RATING GAMES (16)										
Date	Opponent	Rating								
10/8/17	vs. Arizona Cardinals (W, 34-7)	128.3								
10/23/17	vs. Washington Redskins (W, 34-24)	126.3								
9/25/16	vs. Pittsburgh Steelers (W, 34-3)	125.9								
10/11/18	at New York Giants (W, 34-13)	122.2								
12/9/18	at Dallas Cowboys (L, 23-29) (OT)	120.3								
10/28/18	at Jacksonville Jaguars (W, 24-18)	119.6								
10/21/18	vs. Carolina Panthers (L, 17-20)	119.6								
11/5/17	vs. Denver Broncos (W, 51-23)	118.7								
10/7/18	vs. Minnesota Vikings (L, 21-23)	115.3								
10/12/17	at Carolina Panthers (W, 28-23)	110.7								
11/26/17	vs. Chicago Bears (W, 31-3)	109.4								
11/25/18	vs. New York Giants (W, 25-22)	108.6								
10/9/16	at Detroit Lions (L, 23-24)	102.8								
11/11/18	vs. Dallas Cowboys (L, 20-27)	102.5								
9/11/16	vs. Cleveland Browns (W, 29-10)	101.0								
12/10/17	at Los Angeles Rams (W, 43-35)	100.8								

SEASON HIGHLIGHTS (Continued)

- Generated his fourth career fourth-quarter comeback in the win vs. NYG (11/25/18). Helped the Eagles erase a 19-3 first-half deficit, resulting in the team's largest come-frombehind victory since 9/7/14 vs. Jacksonville (17 points)
- Joined **Peyton Manning** (9/30/12-10/18/12) as the only QBs in NFL history to record 30+ attempts and a 115.0+ passer rating in 4 straight games (119.6 on 10/28/18 at Jax.; 119.6 on 10/21/18 vs. Car.; 122.2 on 10/11/18 at NYG; 115.3 on 10/7/18 vs. Min.)
- Posted a career-best 180 consecutive attempts without an INT from 9/23/18-10/28/18, which is the longest streak by an Eagle since **Nick Foles** from 12/23/12-12/8/13 (237)
- Registered a career-high 81.1% (30-of-37) completion percentage vs. Car. (10/21/18). Completed 15 consecutive passes between the second and third quarters, which is tied for the 4th-longest streak in team history (tied for 3rdlongest in a single game)
- Engineered his third career fourth-quarter comeback in his season debut vs. Ind. (9/23/18). The 17-play, 75-yard TD drive is currently the Eagles' 2nd-longest possession by time (11:18) since 1999 (11:49 on 12/30/18 at Washington)

2017 - PHILADELPHIA EAGLES (13/13, 0/0)

 Named second-team All-Pro by the Associated Press and earned his first career Pro Bowl nod. Also finished 3rd in MVP voting, behind Tom Brady and Todd Gurley II



						2017 G	AME-E	Y-GA	ME S	TATIS	TICS	(PHILAD	ELPHIA)						
								PAS	SING						F	USHIN	G		SN	APS
Date	Орр		GP/S	Att	Cmp	Pct	Yds	Y/A	TD	Int	Lg	Sk/Yd	Rat	Att	Yds	Avg	Lg	TD	No	Pct
Sep 10	at Was	W	1/1	39	26	66.7	307	7.9	2	1	58t	2/9	96.8	4	6	1.5	4	0	68	100%
Sep 17	at KC	L	1/1	46	25	54.3	333	7.2	2	1	53	6/34	83.0	4	55	13.8	24	0	72	100%
Sep 24	NYG	W	1/1	31	21	67.7	176	5.7	1	0	19	3/15	92.9	6	22	3.7	11	0	76	100%
Oct 1	at LAC	W	1/1	31	17	54.8	242	7.8	1	0	38	1/2	91.1	6	14	2.3	12	0	79	100%
Oct 8	Ari	W	1/1	30	21	70.0	304	10.1	4	1	72t	1/7	128.3	6	11	1.8	7	0	67	100%
Oct 12	at Car	W	1/1	30	16	53.3	222	7.4	3	0	37	3/13	110.7	6	25	4.2	21	0	62	100%
Oct 23	Was	W	1/1	25	17	68.0	268	10.7	4	1	64t	3/24	126.3	8	63	7.9	21	0	65	100%
Oct 29	SF	W	1/1	32	18	56.3	211	6.6	2	1	53t	3/19	84.2	2	7	3.5	6	0	61	87%
Nov 5	Den	W	1/1	27	15	55.6	199	7.4	4	0	32t	1/4	118.7	2	8	4.0	7	0	55	80%
Nov 19	at Dal	W	1/1	27	14	51.9	168	6.2	2	0	28	0/0	95.9	6	13	2.2	6	0	64	100%
Nov 26	Chi	W	1/1	36	23	63.9	227	6.3	3	0	22	1/4	109.4	5	29	5.8	16	0	67	86%
Dec 3	at Sea	L	1/1	45	29	64.4	348	7.7	1	1	51	3/21	86.2	6	30	5.0	12	0	75	100%
Dec 10	at LAR	W	1/1	41	23	56.1	291	7.1	4	1	46	1/10	100.8	3	16	5.3	6	0	68	75%
Dec 17	at NYG	W	0/0		•						NJURE	D RESERVE	(KNEE)		•					
Dec 25	0ak	W	0/0							I	NJURE	D RESERVE	(KNEE)							
Dec 31	Dal	L	0/0							- 1	NJURE	D RESERVE	(KNEE)							
Totals			13/13	440	265	60.2	3296	7.5	33	7	72t	28/162	101.9	64	299	4.7	24	0	879	78%
									PLA	YOFF	S									
Jan 13	Atl	W	0/0		INJURED RESERVE (KNEE)															
Jan 21	Min	W	0/0		INJURED RESERVE (KNEE)															
Feb 4	at NE	W	0/0							I	NJURE	D RESERVE	(KNEE)							
Totals			0/0	0	0 0 0 0 0 0/0 0 0 0 0								0%							



3+ PASSING TD GAMES (9)										
Date	Date Opponent TDs									
12/10/17	at Los Angeles Rams (W, 43-35)	4								
11/5/17	vs. Denver Broncos (W, 51-23)	4								
10/23/17	vs. Washington Redskins (W, 34-24)	4								
10/8/17	vs. Arizona Cardinals (W, 34-7)	4								
12/9/18	at Dallas Cowboys (L, 23-29) (OT)	3								
10/28/18	at Jacksonville Jaguars (W, 24-18)	3								
10/11/18	at New York Giants (W, 34-13)	3								
11/26/17	vs. Chicago Bears (W, 31-3)	3								
10/12/17	at Carolina Panthers (W, 28-23)	3								

SEASON HIGHLIGHTS (Continued)

- Led the **Super Bowl LII**-winning Eagles to an 11-2 record in games that he started (sustained season-ending knee injury in Week 14 at L.A. Rams)
- Established an Eagles single-season record with a career-high 33 passing TDs, breaking the previous mark of 32 set by Sonny Jurgensen in 1961
- Ranked 2nd in the NFL with 33 passing TDs, trailing only **Russell Wilson** (34). Led the NFL in TDs per game (2.5) and passing TD percentage (7.5%) (min. 400 attempts)
- Became just the third QB in NFL history to throw 33+ TDs and no more than 7 INTs through 13 games, joining Tom Brady in 2015 (33-6) and 2007 (45-5) and Aaron Rodgers in 2014 (35-3) and 2011 (39-6)
- Is one of only four NFL QBs to record 33+ passing TDs and a 100+ passer rating in their first or second season, joining **Patrick Mahomes** in 2018 (50-113.8), **Kurt Warner** in 1999 (41-109.2) and **Dan Marino** in 1984 (48-108.9)
- Ranked 4th in the NFL with a 101.9 passer rating, behind Alex
 Smith (104.7), Drew Brees (103.9) and Tom Brady (102.8)
- Registered the best red zone passer rating (116.0) in the NFL. Became the first NFL QB with 20+ TDs (23), 0 INTs and 0 sacks in the red zone since **Drew Brees** in 2007 (23 TDs)
- Led the NFL in third-down passing TDs (14), third-down passer rating (123.7), third-down yards per attempt (9.50) and third-down passing first down percentage (49.2%)



					:	2016 G	AME-B	Y-GA	ME S	TATIS	TICS	(PHILAD	ELPHIA)						
					PASSING									RUSHING					SNAPS	
Date	Орр		GP/S	Att	Cmp	Pct	Yds	Y/A	TD	Int	Lg	Sk/Yd	Rat	Att	Yds	Avg	Lg	TD	No	Pct
Sep 11	Cle	W	1/1	37	22	59.5	278	7.5	2	0	35t	2/8	101.0	2	1	0.5	1	0	77	100%
Sep 19	at Chi	W	1/1	34	21	61.8	190	5.6	1	0	32	2/10	86.6	6	10	1.7	7	0	72	100%
Sep 25	Pit	W	1/1	31	23	74.2	301	9.7	2	0	73t	0/0	125.9	1	10	10.0	10	0	65	100%
Oct 9	at Det	L	1/1	33	25	75.8	238	7.2	2	1	27	3/8	102.8	2	14	7.0	10	0	61	100%
Oct 16	at Was	L	1/1	22	11	50.0	179	8.1	0	0	54	5/34	77.7	2	2	1.0	3	0	52	100%
Oct 23	Min	W	1/1	28	16	57.1	138	4.9	1	2	27	0/0	52.4	5	6	1.2	6	0	58	100%
Oct 30	at Dal	L	1/1	43	32	74.4	202	4.7	1	0	14	3/8	91.4	1	-3	-3.0	-3	0	78	100%
Nov 6	at NYG	L	1/1	47	27	57.4	364	7.7	0	2	58	2/17	64.5	4	-4	-1.0	3	0	75	100%
Nov 13	Atl	W	1/1	36	25	69.4	231	6.4	0	0	20	2/10	86.7	4	10	2.5	13	0	79	100%
Nov 20	at Sea	L	1/1	45	23	51.1	218	4.8	2	2	26	2/23	61.2	1	2	2.0	2	0	80	100%
Nov 28	GB	L	1/1	36	24	66.7	254	7.1	0	1	24	4/43	75.5	4	33	8.3	17	1	59	100%
Dec 4	at Cin	L	1/1	60	36	60.0	308	5.1	1	3	41	1/2	58.2	3	16	5.3	10	0	80	100%
Dec 11	Was	L	1/1	46	32	69.6	314	6.8	1	1	29	4/26	86.7	2	5	2.5	3	0	78	100%
Dec 18	at Bal	L	1/1	42	22	52.4	170	4.1	0	1	24	1/11	52.7	4	8	2.0	5	1	87	100%
Dec 22	NYG	W	1/1	24	13	54.2	152	6.3	1	1	40t	0/0	70.1	4	27	6.8	11	0	50	89%
Jan 1	Dal	W	1/1	43	27	62.8	245	5.7	2	0	20t	2/13	93.7	1	13	13.0	13	0	76	100%
Totals			16/16	607	379	62.4	3782	6.2	16	14	73t	33/213	79.3	46	150	3.3	17	2	1127	99%



300+ YARD GAMES (13)										
Date	Opponent									
11/6/16	at New York Giants (L, 23-28)	364								
11/11/18	vs. Dallas Cowboys (L, 20-27)	360								
9/30/18	at Tennessee Titans (L, 23-26) (OT)	348								
12/3/17	at Seattle Seahawks (L, 10-24)	348								
9/17/17	at Kansas City Chiefs (L, 20-27)	333								
12/11/16	vs. Washington Redskins (L, 22-27)	314								
10/7/18	vs. Minnesota Vikings (L, 21-23)	311								
10/21/18	vs. Carolina Panthers (L, 17-21)	310								
12/4/16	at Cincinnati Bengals (L, 14-32)	308								
9/10/17	at Washington Redskins (W, 30-17)	307								
12/3/18	vs. Washington Redskins (W, 28-13)	306								
10/8/17	vs. Arizona Cardinals (W, 34-7)									
9/25/16	vs. Pittsburgh Steelers (W, 34-3)	301								

	GAME-WINNING DRIVES (4)											
Date Opponent Score Final												
11/25/18	vs. New York Giants	22-22	25-22									
9/23/18	vs. Indianapolis Colts	13-16	20-16									
9/24/17	vs. New York Giants	13-15	24-15									
11/13/16	vs. Atlanta Falcons	24-24	27-24									

SEASON HIGHLIGHTS (Continued)

- Posted a career-high-tying 4 TDs in the 43-35, division-clinching win at LAR (12/10/17). Connected with Alshon Jeffery on a 2-yard TD on fourth down to give the Eagles a 31-28 lead in the third quarter. The score set the single-season franchise record for passing TDs (33)
- From 10/29/17-12/3/17, threw 135 consecutive passes without an INT, which is the 2nd-longest streak of his career (180 consecutive attempts from 9/23/18-10/28/18)
- Registered a career-high-tying 4 TDs and posted a 118.7 passer rating in the 51-23 win vs. Den. (11/5/17). Became the first Eagles QB to throw 4+ TDs with 0 INTs in a single game since Nick Foles (7-0) on 11/3/13 at Oakland
- Selected as NFC Offensive Player of the Month for the first time in his career after throwing for 1,247 yards, 14 TDs and 3 INTs, while recording a 110.4 QB rating and leading the Eagles to a 5-0 record in October. Became the first Eagle to win the award since LeSean McCoy in December 2013
- Named NFC Offensive Player of the Week after throwing a career-high-tying 4 TDs, registering a 126.3 passer rating and rushing for a career-high 63 yards in the 34-24 Monday Night Football victory vs. Was. [10/23/17]
- Posted career highs with 4 passing TDs and a 128.3 passer rating in the 34-7 win vs. Ari. (10/8/17)

2016 - PHILADELPHIA EAGLES (16/16)

- Registered a single-season franchise record and NFL rookie record with 379 completions
- Produced the 4th-most passing yards (3,782) in single-season team history, behind **Donovan McNabb** in 2008 (3,916) and 2004 (3,875) and **Randall Cunningham** in 1988 (3,808)



SEASON HIGHLIGHTS (Continued)

- His 3,782 yards rank 4th in NFL rookie history, trailing only Andrew Luck in 2012 (4,374), Cam Newton in 2011 (4,051) and Jameis Winston in 2015 (4,042)
- Attempted 134 consecutive passes without an INT from 9/11-10/9/16, which marked the 3rd-longest streak to begin a career in NFL history, trailing only **Dak Prescott** (176, 9/11-10/16/16) and **Tom Brady** (162, 11/23/00-10/28/01)
- Named **NFL Offensive Rookie of the Month** for September 2016 after completing 66-of-102 (64.7%) passes for 769 yards, 5 TDs, 0 INTs and a 103.8 passer rating
- Selected as NFC Offensive Player of the Week after going 23of-31 (72.4%) for 301 yards, 2 TDs and a franchise-rookie-record 125.9 passer rating in the 34-3 win vs. Pit. (9/25/16)
- Completed 22-of-37 (59.5%) passes for 278 yards, 2 TDs and a 101.0 passer rating in his debut vs. Cle. (9/11/16).
 His 278 passing yards are the most by an Eagles rookie QB in their first career start
- Became the first Eagles rookie QB to start in a season opener since Davey O'Brien in 1939 and the first to play on opening day since Randall Cunningham in 1985
- Named the Eagles' starting QB eight days before the season opener after the team traded Sam Bradford to the Vikings

COLLEGE HIGHLIGHTS

- A member of five straight NCAA Division I FCS national championship teams (2011-15) at North Dakota State, including two as a starter during the 2014 and 2015 seasons
- Captained the Bison to a 20-3 record (.870 winning percentage) in games that he started. Finished 3rd in school history in passing yards (5,115), passing TDs (45), completions (392), completion percentage (64.1%) and passer efficiency rating (153.9)
- Started the first 6 games of his senior year in 2015, but sustained a wrist injury and missed the following eight contests. Returned to practice in December and was cleared to play in the national championship game. Led North Dakota State to a 37-10 victory over Jacksonville State
- Earned the starting job as a junior in 2014 and opened all 16 games under center for the Bison. Led North Dakota State to a 15-1 season that culminated with a 29-27 win against Illinois State in the national championship game
- Posted a career year in 2014, setting single-season school records in passing yards (3,111), pass attempts (358) and completions (228), while throwing 25 TDs against 10 INTs

TRANSACTIONS

2016 Drafted by PHI in 1st round (2nd overall)

Signed 4-year contract

12/12/17 Placed on Injured Reserve (knee) **4/29/19** 5th-year option exercised by PHI

6/6/19 Agreed to terms with PHI on 4-year contract

extension through 2024

G/C STEFEN WISNIEWSKI 61



6-3 | 305 # 9th Year

DOB: March 22, 1989 (Age 30)

Pittsburgh, Pennsylvania



Central Catholic High School



Penn State D2-11 (48th overall) by Oakland Acquired: FA-Jax-16

THREE-STEP DROP

Biggest influence: His father, Leo, who also played at Penn State and was selected by the Baltimore Colts in the 1982 NFL Draft

First jersey: His uncle, Steve, who was an eight-time Pro Bowler and two-time All-Pro selection at guard with the L.A. Rams and Oakland Raiders (1989-2001)

Best player he has faced: Dontari Poe

Best part of playing offensive line:
"It's the strongest community
and it's a genuine unit. There's a
real camaraderie on the
offensive line."

Most challenging aspect of playing o-line: "It's an unnatural position. When you pass block, you're moving backward trying to stop someone coming at you at full force. It takes a lot of training."

Position he'd like to play: Defensive end A 2nd-round draft choice by the Raiders in 2011, Stefen Wisniewski (pronounced STEF-in wiz-NEW-skee) originally signed with the Eagles as a free agent during the 2016 offseason. The versatile Penn State lineman has provided the Eagles with important depth during his three years in Philadelphia and served as the starting left guard during the 2017 Super Bowl LII-winning season.

CAREER HIGHLIGHTS

- Has played in 123 regular-season games with 101 starts during his eight-year career. Versatility has allowed him to start 39 games at LG and 62 games at C
- Earned the starting left guard job during the 2017 season to help solidify the Eagles' **Super Bowl**LII-winning offensive line. Helped the team rank 3rd in the NFL in offensive points (414, tied) and rushing offense (132.2), and 7th in total offense (365.8)
- Proved to be a key reserve on the Eagles offensive line in his first season with the club in 2016. Played in all 16 games and made 6 starts at LG. Made his first start of the season at LG at NYG (11/6/16), marking the first time he started a game at the guard position since his rookie year in 2011
- In 2015, started all 16 games at center for the Jacksonville Jaguars and helped protect second-year QB Blake Bortles, who set career highs in completions (355), passing yards (4,428) and TD passes (35)
- Despite suffering a torn labrum in 2014, battled through the injury to start all 16 games at center for the Raiders and allowed just 1.5 sacks on the season. Protected Raiders QB **Derek Carr** as the rookie posted the 2nd-most completions (348) and the 5th-most passing touchdowns (21) by a rookie in NFL history



G/C STEFEN WISNIEWSKI 61



	CAREER STATISTICS									
			STA	RTS	OFF SNAPS					
Year	Team	GP/S	LG	С	No	Pct				
2011	Oakland	16/16	15	1	N/A	N/A				
2012	Oakland	15/15	0	15	1,008	93%				
2013	Oakland	14/14	0	14	904	87%				
2014	Oakland	16/16	0	16	1,013	98%				
2015	Jacksonville	16/16	0	16	1,058	100%				
2016	Philadelphia	16/6	6	0	607	54%				
2017	Philadelphia	14/11	11	0	696	62%				
2018	Philadelphia	16/7	7	0	643	59%				
Totals		123/101	39	62						
		P	LAYOFFS							
2017	Philadelphia	3/3	3	0	202	98%				
2018	Philadelphia	2/0	0	0	37	31%				
Totals		5/3	3	0						



CAREER HIGHLIGHTS (Continued)

- After playing left guard as a rookie, made the transition to center during the 2012 offseason and started 15 games at the position for the Raiders after missing the season opener with a calf injury
- Started all 16 games at left guard for Oakland as a rookie and was named to the Pro Football Weekly All-Rookie Team. Was a part of an offensive line that surrendered a singleseason franchise-low 25 sacks, marking the third-lowest total in the league

COLLEGE HIGHLIGHTS

- Earned four letters for the Penn State Nittany Lions and became the first student-athlete in school history to be named an ESPN Academic All-American three times (2008-2010). Appeared in 46 games with 39 starts
- Started all 13 games at right guard as a senior in 2010 and was named a first-team All-American
- Made the switch from guard to center for the 2009 season and started every game for the Nittany Lions, playing 905 snaps and earning first-team All-Big Ten recognition from the coaches and media. Also earned third-team All-American honors from Collegefootballnews.com
- Played in eight games with one start at right guard as a true freshman in 2007 and became the first true freshman to start a game on the Penn State offensive line since 1999. Was just one of two true freshmen to see action during the season and was named to the Freshman All-Big Ten team





FOOTBALL IS FAMILY

Stefen's father, Leo Wisniewski (pictured left), was selected by the Baltimore Colts with the 1st pick in the 2nd round of the 1982 NFL Draft (28th overall) and played NT in the league for three seasons (1982-1984). Leo played in 36 games for the Colts and compiled 14.5 sacks, including a career-high 7 in 1984, the first year the Colts played in Indianapolis. Like Stefen, Leo played collegiately at Penn State where he earned three letters and served as a team captain as a senior in 1981.

The NFL ties do not stop with Stefen's father, as his uncle, Steve Wisniewski (pictured right), was an eight-time Pro Bowler and two-time first-team all-pro as a guard for the Raiders from 1989-1991. Seven years after his older brother Leo was selected with the 1st pick of the 2nd round, Steve also became the 1st pick of the 2nd round (29th overall) when he was selected by the Dallas Cowboys in the 1989 NFL Draft. Cowboys rookie head coach Jimmy Johnson immediately traded Steve to the Raiders in exchange for 2nd-round, 3rd-round and 5th-round selections, one of which (2nd round, 39th overall) he used to select current FOX analyst and former FB Daryl Johnston. Like brother Leo and nephew Stefen, Steve played collegiately at Penn State. Steve is pictured above playing in the 1998 Pro Bowl.



G/C STEFEN WISNIEWSKI 61





TRANSACTIONS

2011 Drafted by OAK in 2nd round (48th overall)

Signed 4-year contract

4/19/15 Signed by JAX to a 1-year contract **4/4/16** Signed by PHI to a 1-year contract

3/10/17 Agreed to terms with PHI on a 3-year contract

5/13/19 Signedy BY PHI to 1-year contract



HOME RUN DERBY CHAMPION

Wisniewski muscled his way to become champion of the home run derby at the inaugural **Carson Wentz A01 Foundation Softball Game** in June 2018. Wisniewski launched 9 HRs to take home the trophy, entertaining a crowd of 25,000 fans with several deep balls landing over the left field wall at Citizens Bank Park.

PENNSYLVANIA ROOTS

After signing with the Eagles in the 2016 offseason, Wisniewski returned to his home state of Pennsylvania, where he spent the majority of his early football career. A native of Pittsburgh, PA, he was a two-time 1st-team all-state selection at Central Catholic (PA) High School. Wisniewski went on to play collegiately at Penn State, where he earned four letters for the Nittany Lions and was named first-team All-American as a senior in 2010.

BIRDSEED

A native of Pittsburgh, PA, Wisniewski played for coach Terry Trotten at Central Catholic (PA) High School, where he was a two-time first-team all-state selection. In addition to playing football, Wisniewski also lettered on the school's wrestling team and was a member of the National Honor Society. Wisniewski compiled a perfect 4.0 GPA twice at Penn State. He is the son of Leo and Cindy Wisniewski, and has one sister, Sarah.

LB PAUL WORRILOW 52



6-0 230 # 7th Year

DOB: May 1, 1990 (Age 29)

Wilmington, Delaware

> Concord High School



Delaware UDFA (*13) by Atlanta Acquired: FA-Det-18

BIRDSEED

Worrilow played linebacker, running back and offensive guard at Concordia (DE) High School. He was named state Defensive Player of the Year as a senior and led Concord to the 2006 state Division II title and a berth in the state semifinals in 2005 and 2007.

Worrilow was a nominee for the Allstate AFCA Good Works team for outstanding community service.

Worrilow majored in history education at Delaware..

In 2013, Worrilow became the first undrafted rookie in Falcons history to lead the team in tackles (127).



MOST TACKLES

NFL PLAYERS IN 2014

Luke Kuechly (Car.)	153	
DeAndre Levy (Det.)	151	
Lavonte David (TB)	146	
Curtis Lofton (NO)	144	
Paul Worrilow (Atl.)	142	
D'Qwell Jackson (Ind.)	138	

(total tackles according to Stats LLC)

Worrilow tied for the 4th-most tackles (269) in the NFL from 2013-14 with Atlanta, including a career-high 142 tackles during the 2014 season.

SEASON HIGHLIGHTS

2017 - DETRIOT LIONS (13/8)

 Posted 30 tackles (20 solo), including 1 TFL, while adding 1 PD and 1 special teams fumble recovery in his only season with Detroit

2016 - ATLANTA FALCONS (12/1, 3/0)

Finished the regular season with 18 tackles (12 solo), including 1 TFL, along with 2 PDs and 1 FR on defense. Also posted 3 special teams stops and 1 special teams fumble recovery

2015 - ATLANTA FALCONS (15/15)

Produced a team-high 95 tackles (67 solo), including 5 TFL, and totaled 3 PDs, 2 INTs, 1 FF and 1 FR

LB PAUL WORRILOW 52



	CAREER STATISTICS																	
TACKLES							PASS DEFENSE						FUMBLES			DEF SNAPS		
Year	Team	GP/S	Total	Solo	Asst	TFL	Sacks	Int	Yds	Lg	TD	PD	QPH	FF	FR	Yds	No	Pct
2013	Atlanta	16/12	127	79	48	4	2.0	0	0		0	1	3	0	0	0	771	74%
2014	Atlanta	16/16	142	84	58	4	2.0	0	0		0	3	9	2	0	0	1079	99%
2015	Atlanta	15/15	95	67	28	5	0.0	2	22	11	0	4	4	1	1	0	872	83%
2016	Atlanta	12/1	18	12	6	1	0.0	0	0		0	2	1	0	1	0	162	15%
2017	Detroit	13/8	30	20	10	1	0.0	0	0		0	1	1	0	0	0	274	25%
Totals		72/52	412	262	150	15	4.0	2	22	11	0	11	18	3	2	0		
	PLAYOFFS																	
2016	Atlanta	3/0	2	2	0	0	0.0	0	0		0	0	0	0	0	0	4	2%
Totals		3/0	2	2	0	0	0.0	0	0		0	0	0	0	0	0		

ADDITIONAL STATISTICS

Special Teams Tackles: 3 - 2016 (3) Postseason Special Teams Tackles: 1 - 2016 (1) Special Teams Fumble Recoveries: 2 - 2017 (1), 2016 (1)

CAREER HIGHS											
Tackles	19	2x, last: 11/10/13 vs. Sea.									
Sacks	1.0	4x, last: 11/16/14 at Car.									
INTs	1	2x, last: 11/22/15 vs. Ind.									
PDs	2	2x, last: 12/18/16 vs. SF									
FFs	1	3x, last: 12/6/15 at TB									
FRs	1	2x, last: 11/3/16 at TB									



SEASON HIGHLIGHTS (Continued)

- Posted 6 tackles (4 solo) with 1 INT and 1 FR vs. Ind. (11/22/15). Picked off QB Matt Hasselbeck's first pass attempt of the game and recovered a fumble on the Colts' second offensive drive
- Notched his first career INT at Ten. (10/25/15). Picked off QB **Zach Mettenberger** at the Falcons 4-yard line to keep the Titans off the scoreboard at the end of the first half.

2014 - ATLANTA FALCONS (16/16)

- Ranked 5th in the NFL with a career-high 142 tackles (84 solo), trailing only Luke Kuechly (153), DeAndre Levy (151), Lavonte David (146) and Curtis Lofton (144). Recorded a team-high 8 games with double-digit tackles
- Totaled career highs in sacks (2.0, tied with 2013), FFs (2) and defensive snaps (1,079, 99%)

2013 - ATLANTA FALCONS (16/12)

- Led the Falcons with 127 tackles (79 solo), becoming the first undrafted rookie in franchise history to lead the team in tackles. Joined **Rick Bryan** (1984), **Buddy Curry** (1980) and **Tommy Nobis** (1966) as the only Falcons rookies to accomplish the feat
- Posted 19 tackles in back-to-back games at Car. (11/3/13) and vs. Sea. (11/10/13). His 19-tackle performances tied for the best single-game total by any Falcon since 1994

BE THE MATCH

When Worrilow was in college at the University of Delaware, the football team participated in a community service project started by Blue Hens head coach K.C. Keeler to get people to sign up for the "Be The Match" bone marrow donation registry. "Be The Match" consists of nearly 16 million members and about 1 in every 430 potential donors in the United States go on to both become a match and donate to a patient. Worrilow, who joined the registry in 2011, received a call several months later informing him that he was an ideal match for a 23-year-old woman battling leukemia. Worrilow never second-guessed the decision to donate and was committed to the process. He now promotes awareness of bone marrow donations and is still on the registry as he is more than willing to go through the procedure again.

LB PAUL WORRILOW 52



2017 GAME-BY-GAME STATISTICS (DET)												
Date	Орр		GP/S	Tot	Solo	Sk	Int	PD	FF	FR	Snaps	Pct
Sep 10	Ari	W	1/0	0	0	0.0	0	1	0	0	12	16%
Sep 18	at NYG	W	1/0	2	2	0.0	0	0	0	0	12	21%
Sep 24	Atl	L	1/1	4	4	0.0	0	0	0	0	42	62%
Oct 1	at Min	W	1/1	0	0	0.0	0	0	0	0	1	2%
Oct 8	Car	L	0/0	INACTIVE (KNEE)								
Oct 15	at NO	L	0/0	INACTIVE (KNEE)								
Oct 29	Pit	L	0/0	INACTIVE (KNEE)								
Nov 6	at GB	W	1/0	0	0	0.0	0	0	0	0	0	0%
Nov 12	Cle	W	1/1	6	3	0.0	0	0	0	0	29	36%
Nov 19	at Chi	W	1/0	2	2	0.0	0	0	0	0	25	40%
Nov 23	Min	L	1/1	6	5	0.0	0	0	0	0	35	47%
Dec 3	at Bal	L	1/1	2	2	0.0	0	0	0	0	34	53%
Dec 10	at TB	W	1/1	3	0	0.0	0	0	0	0	27	38%
Dec 16	Chi	W	1/1	1	1	0.0	0	0	0	0	19	28%
Dec 24	at Cin	L	1/0	3	0	0.0	0	0	0	0	24	29%
Dec 31	GB	W	1/1	1	1	0.0	0	0	0	0	14	21%
Totals			13/8	30	20	0.0	0	1	0	0	274	25%



2016 GAME-BY-GAME STATISTICS (ATL)												
Date	Орр		GP/S	Tot	Solo	Sk	Int	PD	FF	FR	Snaps	Pct
Sep 11	ТВ	L	1/0	0	0	0.0	0	0	0	0	8	13%
Sep 18	at Oak	W	1/0	0	0	0.0	0	0	0	0	1	1%
Sep 26	at NO	W	0/0	INACTIVE (GROIN)								
Oct 2	Car	W	0/0	INACTIVE (GROIN)								
Oct 9	at Den	W	0/0	INACTIVE (GROIN)								
Oct 16	at Sea	L	0/0	INACTIVE (GROIN)								
Oct 23	SD	L	1/0	0	0	0.0	0	0	0	0	0	0%
Oct 30	GB	W	1/0	0	0	0.0	0	0	0	0	0	0%
Nov 3	at TB	W	1/0	0	0	0.0	0	0	0	1	2	3%
Nov 13	at Phi	L	1/0	2	2	0.0	0	0	0	0	26	33%
Nov 27	Ari	W	1/0	0	0	0.0	0	0	0	0	0	0%
Dec 4	KC	L	1/0	0	0	0.0	0	0	0	0	0	0%
Dec 11	at LAR	W	1/0	4	2	0.0	0	0	0	0	24	33%
Dec 18	SF	W	1/0	3	1	0.0	0	2	0	0	36	66%
Dec 24	at Car	W	1/1	4	2	0.0	0	0	0	0	51	74%
Jan 1	N0	W	1/0	5	5	0.0	0	0	0	0	14	18%
Totals	12/1	18	12	0.0	0	2	0	1	162	15%		
PLAYOFFS												
Jan 14	Sea	W	1/0	0	0	0.0	0	0	0	0	0	0%
Jan 22	GB	W	1/0	2	2	0.0	0	0	0	0	4	6%
Feb 5	NE	L	1/0	0	0	0.0	0	0	0	0	0	0%
Totals			3/0	2	2	0.0	0	0	0	0	4	2%

COLLEGE HIGHLIGHTS

 Was a four-year starter at linebacker for the University of Delaware. Led the Blue Hens with 107 tackles (57 solo) in 2012 while adding 9 TFL and 3.0 sacks

TRANSACTIONS

2013 Signed by ATL as undrafted free agent3/16/16 Signed by ATL to 1-year tender3/9/17 Signed by DET to 1-year contract

4/3/18 Agreed to terms with PHI on 1-year contract

6/13/18 Placed on Injured Reserve (knee)

LB PAUL WORRILOW 52



	2015 GAME-BY-GAME STATISTICS (ATL)												
Date	Opp	,	GP/S	Tot	Solo	Sk	Int	PD	FF	FR	Snaps	Pct	
Sep 14	Phi	W	1/1	12	9	0.0	0	0	0	0	73	100%	
Sep 20	at NYG	W	1/1	3	2	0.0	0	0	0	0	54	76%	
Sep 27	at Dal	W	1/1	5	5	0.0	0	0	0	0	53	100%	
Oct 4	Hou	W	1/1	4	3	0.0	0	0	0	0	45	58%	
Oct 11	Was	W	1/1	8	8	0.0	0	0	0	0	61	100%	
Oct 15	at NO	L	1/1	9	7	0.0	0	0	0	0	72	100%	
Oct 25	at Ten	W	1/1	5	1	0.0	1	2	0	0	41	76%	
Nov 1	ТВ	L	1/1	5	2	0.0	0	0	0	0	67	96%	
Nov 8	at SF	L	1/1	5	5	0.0	0	0	0	0	66	100%	
Nov 22	Ind	L	1/1	6	4	0.0	1	1	0	1	58	92%	
Nov 29	Min	L	1/1	7	5	0.0	0	0	0	0	67	96%	
Dec 6	at TB	L	1/1	9	6	0.0	0	0	1	0	70	99%	
Dec 13	at Car	L	1/1	8	4	0.0	0	0	0	0	63	97%	
Dec 20	at Jax	W	0/0				INAC	TIVE	(KNE	E)			
Dec 27	Car	W	1/1	1	1	0.0	0	0	0	0	18	35%	
Jan 3	N0	L	1/1	8	5	0.0	0	1	0	0	64	94%	
Totals 15/15 95 67 0.0 2 4 1								1	872	83%			

	2	D14	GAME	-BY	GAN	IE ST	ATIS	STIC	S (A	TL)		
Date	Opp)	GP/S	Tot	Solo	Sk	Int	PD	FF	FR	Snaps	Pct
Sep 7	N0	W	1/1	15	7	0.0	0	0	0	0	75	100%
Sep 14	at Cin	L	1/1	14	6	0.0	0	0	0	0	71	100%
Sep 18	ТВ	W	1/1	6	5	0.0	0	0	1	0	57	95%
Sep 28	at Min	L	1/1	9	5	0.0	0	0	0	0	76	100%
Oct 5	at NYG	L	1/1	14	9	0.0	0	0	0	0	68	100%
Oct 12	Chi	L	1/1	6	5	0.0	0	0	0	0	73	100%
Oct 19	at Bal	L	1/1	10	3	1.0	0	0	0	0	67	100%
Oct 26	Det	L	1/1	4	4	0.0	0	0	1	0	75	100%
Nov 9	at TB	W	1/1	10	8	0.0	0	0	0	0	72	100%
Nov 16	at Car	W	1/1	9	6	1.0	0	0	0	0	66	100%
Nov 23	Cle	L	1/1	6	5	0.0	0	0	0	0	75	100%
Nov 30	Ari	W	1/1	8	4	0.0	0	0	0	0	55	100%
Dec 8	at GB	L	1/1	5	3	0.0	0	1	0	0	68	100%
Dec 14	Pit	L	1/1	11	6	0.0	0	1	0	0	59	100%
Dec 21	at NO	W	1/1	9	5	0.0	0	1	0	0	69	99%
Dec 28	Car	L	1/1	6	3	0.0	0	0	0	0	53	100%
Totals			16/16	142	84	2.0	0	3	2	0	1079	99%

	2013 GAME-BY-GAME STATISTICS (ATL)												
Date	Opp)	GP/S	Tot	Solo	Sk	Int	PD	FF	FR	Snaps	Pct	
Sep 8	at NO	L	1/0	0	0	0.0	0	0	0	0	0	0%	
Sep 15	StL	W	1/0	0	0	0.0	0	0	0	0	0	0%	
Sep 22	at Mia	L	1/0	1	1	0.0	0	0	0	0	18	32%	
Sep 29	NE	L	1/1	0	0	0.0	0	0	0	0	12	18%	
Oct 7	NYJ	L	1/0	6	3	0.0	0	0	0	0	28	61%	
Oct 20	ТВ	W	1/1	4	2	0.0	0	0	0	0	78	94%	
Oct 27	at Ari	L	1/1	6	6	0.0	0	0	0	0	49	91%	
Nov 3	at Car	L	1/1	19	9	0.0	0	0	0	0	75	100%	
Nov 10	Sea	L	1/1	19	10	0.0	0	0	0	0	69	100%	
Nov 17	at TB	L	1/1	16	13	0.0	0	0	0	0	68	100%	
Nov 21	N0	L	1/1	9	5	0.0	0	0	0	0	57	95%	
Dec 1	at Buf	W	1/1	9	6	0.0	0	0	0	0	64	100%	
Dec 8	at GB	L	1/1	11	7	1.0	0	1	0	0	71	100%	
Dec 15	Was	W	1/1	9	4	0.0	0	0	0	0	67	99%	
Dec 23	at SF	L	1/1	5	5	0.0	0	0	0	0	57	100%	
Dec 29	Car	L	1/1	13	8	1.0	0	0	0	0	58	100%	
Totals			16/12	127	79	2.0	0	1	0	0	771	74%	



FIRST-YEAR PLAYERS 2019





CARLTON AGUDOSI WIDE RECEIVER · 14 Height: 6-6 Weight: 220 DOB: Feb. 1, 1994 (Age 25) Hometown: Somerset, NJ (Franklin) College: Rutgers

BIRDSEED: Agudosi (pronounced ag-uh-DOH-see) prepped at Franklin (NJ) High School, where he finished his career with school records in receiving yards (1,577), yards per reception (20.0) and receiving TDs (17, including 9 as a senior) ... At Rutgers, he was named to the Academic All-Big Ten team as a sophomore in 2014

SEASON HIGHLIGHTS: 2017 (ARIZONA CARDINALS - 0/0) - Spent majority of the season on the Cardinals practice squad ... Elevated to the active roster for Weeks 11-13 and was inactive in all 3 games

COLLEGE HIGHLIGHTS: Played 45 career games with the Scarlet Knights, totaling 35 receptions for 513 yards (14.7 avg.) and 2 TDs ... Played in all 12 games as a senior in 2016, starting 2 games and averaging 11.1 yards per catch on 8 receptions, including 1 TD against Maryland ... In 2015, played in 9 games (4 starts) and averaged 18.4 yards per reception on 17 catches

TRANSACTIONS: 2017 - Signed by ARI as undrafted free agent ... **9/2/17** - Waived by ARI ... **9/4/17** - Signed by ARI to practice squad ... **11/22/17** - Activated by ARI from practice squad to 53-man roster ... **12/11/17** - Waived by ARI ... **12/13/17** - Signed by ARI to practice squad ... **12/22/17** - Placed on Practice Squad/Injured Reserve (hamstring) ... **1/2/18** - Signed by ARI to reserve/future contract ... **9/1/18** - Waived by ARI ... **1/7/19** - Signed by PHI to reserve/future contract





BIRDSEED: Attended Wakefield (MA) High School, where he was a two-year starter at TE and DE ... As a senior, earned all-scholastic honors from the *Boston Herald* and first-team all-league accolades ... Graduated from Harvard with a degree in economics ... Enjoys reading and playing video games ... Can juggle ... Aspires to become an NFL agent

SEASON HIGHLIGHTS: 2017 (INDIANAPOLIS COLTS - 5/1) - Saw action in a career-high 5 games ... **2016 (CLEVELAND BROWNS - 4/1)** - Made NFL debut as extra OL in jumbo set vs. Cin. (12/11/16) ... Started first career game at C, playing every offensive snap at Pit. (1/1/17)

COLLEGE HIGHLIGHTS: Appeared in 32 games (29 starts) at Harvard, playing both guard and tackle ... As a senior in 2015, earned first-team All-Ivy League and ECAC FCS All-Star honors

TRANSACTIONS: 2016 - Signed by BAL as undrafted free agent ... 8/29/16 - Waived by BAL ... 9/5/16 - Signed by CLE to practice squad ... 10/5/16 - Activated by CLE from practice squad to 53-man roster ... 10/10/16 - Waived by CLE ... 10/12/16 - Signed by CLE to practice squad ... 12/5/16 - Activated by CLE from practice squad to 53-man roster ... 9/2/17 - Waived by CLE ... 9/4/17 - Signed by WAS to pratice squad ... 9/11/17 - Released by WAS from practice squad ... 10/4/17 - Signed by NYG to practice squad ... 10/10/17 - Released by NYG from practice squad ... 11/9/17 - Signed by NE to practice squad ... 11/11/17 - Released by NE from practice squad ... 11/28/17 - Signed by IND to practice squad ... 12/2/17 - Activated by IND from practice squad to 53-man roster ... 5/14/18 - Waived by IND ... 5/15/18 - Claimed by CLE off waivers ... 8/31/18 - Waived by CLE ... 11/20/18 - Signed by PHI to practice squad ... 1/14/19 - Signed by PHI to reserve/future contract





BIRDSEED: Attended Miami Southridge (FL) High School, where he played at all skill positions including QB, WR and KR ... As a senior, recorded over 1,000 all-purpose yards and 7 TDs and helped the team win the district title ... Standout track athlete (100 and 200 meters, long jump and 4x100 relay) ... Majored in sports management

SEASON HIGHLIGHTS: 2018 (CLEYELAND BROWNS · 1/0) - Recorded 1 solo tackle in his NFL debut vs. Bal. (10/7/18)

COLLEGE HIGHLIGHTS: Appeared in 40 games (24 starts) in four seasons at Florida International ... Tallied 106 tackles, 4.5 TFLs, 0.5 sacks, 14 PDs, 5 INTs and 4 FFs ... As a senior, started all 12 games and earned All-Conference USA honorable mention with 54 tackles, a team-high 3 INTs and a team-high-tying 8 PDs

TRANSACTIONS: 2016 - Signed by DAL as undrafted free agent ... 8/29/16 - Waived/injured by DAL ... 11/15/16 - Signed by TEN to practice squad ... 1/16/17 - Signed by DAL to reserve/future contract ... 7/20/17 - Waived by DAL ... 7/29/17 - Signed by WAS ... 9/2/17 - Waived by WAS ... 11/28/17 - Signed by NYG to practice squad ... 1/1/18 - Signed by NYG to reserve/future contract ... 6/4/18 - Waived by NYG ... 7/30/18 - Signed by CLE ... 9/2/18 - Waived by CLE ... 9/4/18 - Signed by CLE to practice squad ... 10/2/18 - Activated by CLE from practice squad to 53-man roster ... 10/9/18 - Waived by CLE ... 10/11/18 - Signed by CLE to practice squad ... 10/13/18 - Released by CLE from practice squad ... 11/20/18 - Signed by PHI to practice squad ... 1/14/19 - Signed by PHI to reserve/future contract

FIRST-YEAR PLAYERS 2019







BIRDSEED: Michel (pronounced mish-EL) is the son of Marie and Jeantilean Michel and the older brother of Patriots RB **Sony Michel** ... Prepped at American Heritage School (FL), where he was a two-way starter (WR and S) and second-team All-County *Sun-Sentinel* selection ... Enjoys art in his free time

CFL HIGHLIGHTS: Signed with the CFL's Calgary Stampeders on 5/17/17 and played two seasons (2017-18) with the team ... Totaled a combined 72 receptions for 1,215 yards (16.9 avg.) and 8 TDs in 24 career games ... Saw action in 11 games in 2018, recording 31 receptions for 435 yards (14.0 avg.) and a career-high 5 TDs ... Nominated for the CFL West Division Rookie of the Year in 2017 after posting career highs in receptions (41) and receiving yards (780) along with 3 TDs in 13 games

COLLEGE HIGHLIGHTS: Competed in 38 games for the University of Massachusetts, hauling in 92 catches for 1,016 yards and 6 TDs during his four-year collegiate career ... Ranked 3rd on the team in receptions (31) and receiving yards (370) and 2nd in receiving TDs (4) in 2015 ... Added 162 yards on 28 carries at UMass, including 115 yards and 2 TDs in 2014

TRANSACTIONS: 2016 - Signed by MIN as undrafted free agent ... **8/30/16** - Waived by MIN ... **1/15/19** - Signed by PHI to reserve/ future contract





BIRDSEED: Awarded the 2017 Famous Idaho Potato Bowl Humanitarian Award ... Earned MAC Scholar Athlete of the Week honors ... 2016 MAC Academic Team ... Wrestled in high school ... Three-time Michigan state champion and owns multiple school wrestling records including consecutive wins (141) and wins in a season (57)

SEASON HIGHLIGHTS: 2018 (PHILADELPHIA EAGLES - 0/0) - Spent entirety of the regular season on the Eagles practice squad ... Eagles offensive coordinator **Mike Groh** on the looks Ostman provided the offense: "Joe has busted his tail all season long. He's a better player because of the way he approaches practice each and every day. He embraces the number or jersey we put on him."

COLLEGE HIGHLIGHTS: Named the Co-Defensive Player of the Year for Central Michigan in 2016 and 2017 ... One of Central Michigan's all-time defensive leaders with 220 total tackles (123 solo), 45.5 tackles for loss and 26.0 sacks ... Ended his Chippewas career on a high note with 60 tackles (34 solo), 19.5 tackles for loss and 13.0 sacks in 2017 ... Named first-team All-MAC in 2017 ... Ranked 2nd in the nation in sacks in 2017, trailing only Northern Illinois' **Sutton Smith** (14.0)

TRANSACTIONS: 2018 - Signed by PHI as undrafted free agent ... **9/1/18** - Waived by PHI ... **9/2/18** - Signed by PHI to practice squad ... **1/14/19** - Signed by PHI to reserve/future contract





BIRDSEED: Prepped at Zachary (LA) High School, where he was a three-sport athlete (football, soccer, track) ... Totaled more than 1,500 all-purpose yards, averaging 6.2 yards per carry and totaled 17 TDs as a RB ... Won the state championship in powerlifting and was a member of the Interact club, guitar club and the band

SEASON HIGHLIGHTS: 2018 (PHILADELPHIA EAGLES · 2/0, 2/0) - Took over as the Eagles' primary kickoff return man in Week 16 of the regular season ... Finished with 96 yards on 4 kickoff returns (24.0 avg.), including a career-best 35-yard return at LAR (12/16/18) ... In the playoffs, combined for 54 yards on 3 kickoff returns (18.0 avg.)

COLLEGE HIGHLIGHTS: Played collegiately at Louisiana Tech, where he rushed for 1,047 yards and 8 TDs and caught 20 passes for 181 yards and 1 TD en route to All-Conference USA honors as a senior in 2017 ... Played in all 14 games for the Bulldogs in 2016, recording 70 carries for 515 yards and 6 TDs and adding 11 receptions for 125 yards ... Enjoyed a career day in L.A. Tech's win over Rice with career highs in rushing attempts (15), yards (137) and TDs (3) ... Joined the team as a walk-on in 2013

TRANSACTIONS: 2018 - Drafted by NO in 6th round (201st overall) ... Signed 4-year contract ... **9/5/18** - Waived by NO ... **9/7/18** - Signed by NO to practice squad ... **12/11/18** - Signed by PHI to 53-man roster off NO practice squad

FIRST-YEAR PLAYERS 2019







BIRDSEED: Attended Thousand Oaks (CA) High School and received all-conference and all-county honors ... Also named to the All-CIF Northern Division team and earned Thousand Oaks' Defensive MVP honors ... Is the son of Steve and Kim Singleton and has three siblings ... Majored in criminal justice studies at Montana State

CFL HIGHLIGHTS: Played three seasons with the CFL's Calgary Stampeders, amassing 311 tackles, 4.0 sacks, 1 INT and 6 FFs along with 17 special teams stops in 54 career games ... Posted a career-high-tying 123 tackles in 2017 and 2018

COLLEGE HIGHLIGHTS: A three-year starter at LB who totaled 246 tackles, 31.5 TFLs and 4 INTs over his final two seasons with the Bobcats ... Entered the 2014 season on the CFPA National Watch List as one of the top players in the FCS at his position

TRANSACTIONS: 2015 - Signed by SEA as undrafted free agent ... **8/5/15** - Waived by SEA ... **8/14/15** - Signed by SEA ... **9/5/15** - Waived by SEA ... **9/9/15** - Signed by NE to practice squad ... **9/16/15** - Released by NE from practice squad ... **11/26/15** - Signed by SEA to practice squad ... **12/15/15** - Released by SEA from practice squad ... **12/22/15** - Signed by MIN to practice squad ... **1/11/16** - Signed by MIN to reserve/future contract ... **4/13/16** - Waived by MIN ... **1/8/19** - Signed by PHI to reserve/future contract





BIRDSEED: Led Texas' Class 4A with 4,202 passing yards and 39 TDs against 5 INTs as a senior at John Tyler (TX) High School ... Also added 861 rushing yards and 13 TDs on 170 carries ... As a junior, threw for 3,596 yards and 32 TDs against 5 INTs and rushed 207 times for 1,212 yards and 18 TDs ... Majored in kinesiology at Houston

AAF HIGHLIGHTS: Caught 22 passes for 214 yards and had 1 punt return TD with the AAF's San Antonio Commanders in 2019

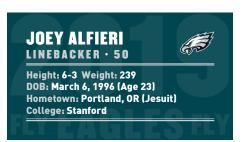
SEASON HIGHLIGHTS: 2017 (PHILADELPHIA EAGLES · 0/0) - Spent majority of the season (including playoffs) on the Eagles practice squad during their **Super Bowl LII**-winning campaign

COLLEGE HIGHLIGHTS: Produced the most rushing yards (2,375) by a QB in Houston history and tied for the most rushing TDs (39) ... Also finished 3rd in school history in total yards (11,080), 4th in passing yards (8,705) and 5th in passing TDs (52) ... Threw for 3,557 yards, 22 TDs and a 141.7 passer rating en route to second-team All-AAC honors as a senior in 2016

TRANSACTIONS: 2017 - Signed by PHI as undrafted free agent ... 9/2/17 - Waived by PHI ... 9/3/17 - Signed by PHI to practice squad ... 9/12/17 - Released by PHI from practice squad ... 9/18/17 - Signed by PHI to practice squad ... 2/7/18 - Signed by PHI to reserve/future contract... 9/1/18 - Waived by PHI ... 9/2/18 - Signed by PHI to practice squad ... 9/7/18 - Released by PHI from practice squad ... 4/9/19 - Signed by PHI







BIRDSEED: Prepped at Jesuit (OR), where he was a three-time varsity letterwinner at LB, FB and RB ... Totaled 1,712 rushing yards (9.7 avg.), 22 TDs and 60 tackles as a senior ... Is the son of Phil and Kelly Alfieri and has five siblings ... A two-time Pac-12 All-Academic honoree ... Majored in management science and engineering

COLLEGE HIGHLIGHTS: Played collegiately at Stanford, where he totaled 165 tackles (89 solo), 26.5 TFLs, 14.0 sacks, 2 INTs, 2 FFs, 2 FRs, 6 PDs and 1 TD in 50 career games ... Recorded 37 tackles (21 solo), 5.5 TFLs, 3.5 sacks, 1 FF, 1 FR, 3 PDs and 1 TD in 10 games (9 starts) as a fifth-year senior in 2018 ... As a senior in 2017, produced 37 tackles (15 solo) and 3.5 TFLs in 13 games ... Earned All-Pac-12 honorable mention accolades following his junior season in 2016, when he started all 13 games and finished with 51 tackles (30 solo), 10.5 TFLs and 5.0 sacks ... Posted 40 tackles, 7.0 TFLs and 3.5 sacks in 14 games (5 starts) in 2015

TRANSACTIONS: 2019 - Signed by PHI as undrafted free agent





BIRDSEED: A three-year letterman at Archbishop Wood (PA) High School ... Named the 2014 Pennsylvania Football News Lineman of the Year ... Won back-to-back PIAA Class AAA state titles in 2013 and 2014 ... Is the son of Norman Bates and Theresa Strocen-Bates ... Has one sister, Anna ... Majored in labor and employment relations

COLLEGE HIGHLIGHTS: Started 12 games (9 at LT, 3 at RT) during his junior season in 2018 ... Earned third-team All-Big Ten honors by the league's coaches and media and was among the candidates on the preseason watch list for the Outland Trophy, given to the nation's top interior lineman ... Voted third-team All-Big Ten by the league's coaches and media as a sophomore in 2017 ... Also garnered third-team All-Big Ten honors from *Phil Steele* ... Saw action in 10 games, including 8 starts (all at LT) ... Selected as a Freshman All-American by the Football Writers Association of America and *USA Today* in 2016 ... Also named to BTN.com's and ESPN.com's All-Big Ten Freshman Team ... Started all 14 games at LG and LT (one of two Penn State OL to start every game)

TRANSACTIONS: 2019 - Signed by PHI as undrafted free agent





BIRDSEED: Attended Lakes Community (IL) High School, where he received all-state honors as a junior and senior ... Also lettered four years in basketball and two in baseball ... Is the son of Cathy and Vince Edwards ... His brother, Lee Chiakas, played rugby at Southern Illinois from 2006-08 ... Graduated with degree in life sciences communication

COLLEGE HIGHLIGHTS: Played in 53 games (52 starts) at inside LB during his four-year collegiate career at Wisconsin ... His 52 starts are the 2nd-most in school history and 5th-most by a Big Ten player ... Made 367 tackles, ranking No. 9 all-time at Wisconsin ... Led the Badgers in tackles in three separate seasons (2015, 2016, 2018) ... Logged 37.5 TFLs and 8.0 sacks ... Recorded 10 INTs, which are the most by a LB in Wisconsin history ... Part of a senior class that went 42-12 (.778), including a 27-8 (.771) mark in Big Ten play and a 4-0 record in bowl games ... In 2018, earned first-team All-Big Ten by the media and second-team All-Big Ten by the league's coaches ... Named first-team All-America and was a consensus All-Big Ten honoree in 2017 ... Also selected as a Butkus Award finalist ... In 2016, earned All-Big Ten honorable mention accolades and was voted Goodyear Cotton Bowl Classic Defensive MVP ... In 2015, received Freshman All-America (FWAA) and Big Ten All-Freshman (ESPN) honors







BIRDSEED: Played at Saint Louis (HI) High School, where he earned first-team all-state and all-conference accolades ... Led team to a pair of conference titles ... Is the son of Bruce and Robyn Herbig and has two siblings, Jake and Nick ... Born in Lihue, HI, and moved from Kauai to Oahu when he was in high school ... Majored in communication

COLLEGE HIGHLIGHTS: Played in 7 games (all starts) at RG (6) and RT (1) and finished with All-Pac-12 honors as a junior in 2018 ... Protected QB **K.J. Costello**, who finished with the 2nd-most single-season passing yards in school history ... Entered final season on the Outland Trophy watch list and was named to the *AP* preseason All-America first team ... Garnered first-team All-Pac-12 honors as a sophomore in 2017, seeing action in 13 games ... As a freshman in 2016, played in 13 games, including 6 starts at LG ... Became the first true freshman to start on Stanford's offensive line since 2012 and second since 2000

TRANSACTIONS: 2019 - Signed by PHI as undrafted free agent





BIRDSEED: Mother moved his family from Memphis, TN, to Bismarck, ND, for an opportunity at a better life ... Mother later relocated to Colorado, but Jay and three of his siblings wanted to stay in North Dakota ... Fostered by a family friend ... Track and field and football star ... Was interested in a military career before college football

COLLEGE HIGHLIGHTS: A member of a senior class that went 35-11 (.761) overall and 21-3 (.875) in conference play from 2015-18 ... Saw action in 12 games in 2018, totaling 35 tackles (24 solo), 3.0 TFLs and a team-leading, career-high 8 INTs for 109 yards ... Played in 10 games as a junior in 2017 and produced 31 tackles (27 solo), 3.0 TFLs, 3 INTs and 1 FR ... In 2016, finished with 33 tackles (18 solo) and 1.0 TFL in 10 contests ... Posted 52 tackles (31 solo), 0.5 TFLs and 2 INTs in 11 games as a freshman in 2015

TRANSACTIONS: 2019 - Signed by PHI as undrafted free agent





BIRDSEED: Attended Stansbury Park (UT) High School, where he received all-state and all-region honors ... Is the son of Amerika and Christy Opeta ... Has a twin brother, Isaia, and a sister, Malia ... Graduated from Weber State with a degree in human performance management ... Full name: Iosua Opeta (pronounced YO-sue-a O-pet-a)

college Highlights: Finished his career at Weber State playing in 50 games over four seasons, including every contests in each of his final three seasons on the offensive line ... A two-time All-America and two-time first-team All-Big Sky honoree ... As a senior in 2018, was voted a consensus All-American as well as first-team All-Big Sky after starting all 13 games and serving as a team captain ... Part of a Wildcat team that won 10 games and a conference title and earned the No. 2 seed in the FCS playoffs ... Started all 14 games as a junior in 2017 as part of Weber State's historic season that included a Big Sky title, a school-record 11 wins and two wins in the FCS playoffs ... Earned All-America and All-Big Sky accolades ... As a sophomore in 2016, started all 12 games on the offensive line after moving from the defensive side of the ball in spring practice ... Named honorable mention all-conference and helped the Wildcats to the FCS playoffs





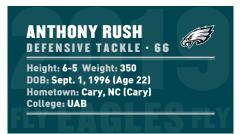


BIRDSEED: Played football at Indianola (IA) High School ... Named to Elite All-State first team as a senior and junior ... Received all-conference honors three straight years after earning honorable mention as a freshman ... Earned three letters in track and one in basketball, while also competing in baseball ... Is the son of Karen and Terry Render

COLLEGE HIGHLIGHTS: Named third-team All-Big Ten by league media and honorable mention by coaches after starting all 13 games at center as a senior in 2018 ... Played in 13 games as a junior in 2017 ... Saw action in all 13 games, including 8 starts (7 at LG, 1 at RG) as a sophomore in 2016 ... Participated in a careerhigh 14 games as a redshirt freshman in 2015

TRANSACTIONS: 2019 - Signed by PHI as undrafted free agent





BIRDSEED: Played for Cary (NC) High School ... Named to the All-Southwest Wake Athletic Conference first-team during his junior year ... Is the son of Kai Hill and Travis Rush ... Majored in communication studies

COLLEGE HIGHLIGHTS: As a senior in 2018, recorded 43 tackles (26 solo), 11.0 TFLs, 2.0 sacks and 2 FFs ... Played in all 13 games (4 starts) as aj unior in 2017, finishing the season with 34 tackles (17 solo) and 9.0 TFLs ... Returned an interception 27 yards for a TD against Alabama A&M (9/2/17) ... Prior to transferring to UAB, played at Northeast Mississippi Community College from 2015-16 ... Recorded 73 tackles and 4.0 sacks during two-year span

TRANSACTIONS: 2019 - Signed by PHI as undrafted free agent



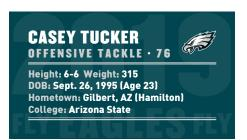


BIRDSEED: Played RB and WR at Swansboro (NC) High School ... Is the son of Shawn and Jawanna Thompkins ... His mother, Jawanna, played softball at Florida A&M ... Born in Pensacola, FL ... Graduated with degrees in psychology and criminology ... Would like to pursue a career in neuropsychology ... Enjoys playing the guitar

COLLEGE HIGHLIGHTS: Tied for 4th all-time at Penn State with 2 career punt return TDs, matching 10 other Nittany Lions (most recently: **Larry Johnson**, 1998-2002) ... Became 31st Nittany Lion with more than 1,000 career receiving yards (finished his career ranked 21st in Penn State history - 1,245) ... Appeared in 13 games (6 starts) as a senior in 2018, registering 25 receptions for 329 yards (13.2 avg.) and 2 TDs while adding 18 punt returns for 176 yards (9.8 avg.) and 1 TD ... In 2017, earned second-team All-Big Ten honors from the coaches and third-team accolades from the media voters as a return specialist ... Played in all 13 games (8 starts) and caught 28 passes for 443 yards (15.8 avg.) and 3 TDs ... Logged a career-high 319 yards and 1 TD on 24 punt returns (13.3 avg.) ... Posted 27 receptions for 440 yards (16.3 avg.) and 1 TD





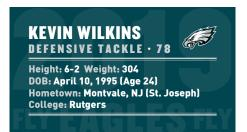


BIRDSEED: Prepped at Hamilton (AZ) High School ... One of the elite high school recruits coming out of high school in 2013 ... Participated in the 2013 Under Armour All-American Game and was also invited to the 2014 U.S. Army All-American Game ... Graduated from Stanford with a degree in philosophy

COLLEGE HIGHLIGHTS: Played his final collegiate season at Arizona State after spending the previous three seasons at Stanford ... Selected to the Pac-12 All-Conference team (honorable mention) in 2018 ... Part of an offensive line that allowed just 15.0 sacks all season, good for the 3rd-fewest allowed by a Sun Devil offensive line in program history ... Appeared in 27 games over three years at Stanford, spending time at each tackle position ... Started 22 games, including all 14 during Stanford's 2015 Rose Bowl run his sophomore season ... Former Stanford RB Christian McCaffrey ran for 2,019 yards behind Tucker and company in 2015

TRANSACTIONS: 2019 - Signed by PHI as undrafted free agent





BIRDSEED: Played football at St. Joseph (NJ) High School ... Separated from his mother when he was 6 years old as she struggled with drug addiction ... Lived in several foster and group homes over the next few years ... Adopted by Kathleen Wilkins and eventually reunited with his biological mother ... Majored in labor and employment relations

COLLEGE HIGHLIGHTS: Started 11 games at DE as a senior in 2018, totaling 50 tackles to lead the defensive line (including 48 stops against the run) ... Recorded 6 TFLs and 3 PDs ... Presented the Bender Trophy, which is awarded to linemen to properly recognize merit ... As a junior in 2017, played in 12 games (8 starts) at DE and picked up 47 tackles with 5.5 TFLs ... Added 5 QB hurries and 2 PDs ... Finished his sophomore season in 2016 with 15 tackles, 1.5 sacks and 1 PD in 12 games (1 start at NT) ... As a redshirt freshman in 2015, appeared in all 12 games as the backup NT, totaling 14 tackles, 4.5 TFLs, 1 INT and 1 blocked FG

2018 REGULAR SEASON STATS



Record: 9-7, 2nd in NFC East Head Coach: Doug Pederson

9/6	W	18-12	Atlanta	69,696
9/16	L	21-27	at Tampa Bay	56,552
9/23	W	20-16	Indianapolis	69,696
9/30	L	23-26 (от)	at Tennessee	69,013
10/7	L	21-23	Minnesota	69,696
10/11	W	34-13	at N.Y. Giants	77,167
10/21	L	17-21	Carolina	69,696
10/28	W	24-18	at Jacksonville (Lon.)	85,870
11/11	L	20-27	Dallas	69,696
11/18	L	7-48	at New Orleans	73,042
11/25	W	25-22	N.Y. Giants	69,696
12/3	W	28-13	Washington	69,696
12/9	L	23-29 (от)	at Dallas	93,127
12/16	W	30-23	at L.A. Rams	74,210
12/23	W	32-30	Houston	69,696
12/30	W	24-0	at Washington	63,188

TEAM STATS	<u>EAGLES</u>	<u> </u>
Total First Downs	346	308
Rushing	94	71
Passing	221	215
Penalty	31	22
3rd Down: Made/Att	84/205	71/201
3rd Down Pct.	41.0%	35.3%
4th Down: Made/Att	14/23	11/19
4th Down Pct.	60.9%	57.9%
Possession Avg.	32:03	27:57
Total Net Yards	5845	5859
Avg. Per Game	365.3	366.2
Total Plays	1037	1002
Avg. Per Play	5.6	5.8
Net Yards Rushing	1570	1551
Avg. Per Game	98.1	96.9
Total Rushes	398	332
Net Yards Passing	4275	4308
Avg. Per Game	267.2	269.3
Sacked/Yards Lost	40/249	44/311
Gross Yards	4524	4619
Attempts/Completions	599/422	626/417
Completion Pct.	70.5%	66.6%
Had Intercepted	11	10
Punts/Average	61/48.1	65/46.1
Net Punting Avg.	42.7	42.2
Penalties/Yards	100/852	115/995
Fumbles/Ball Lost	29/12	22/7
Touchdowns	41	37
Rushing	12	14
Passing	29	22
Returns	0	1

Rushing	<u>No.</u>	<u>Yds</u>	Avg.	<u>Lg.</u>	<u>TD</u>
J.Adams	120	511	4.3	29	3
W.Smallwood	87	364	4.2	15	3
C.Clement	68	259	3.8	32	2
J.Ajayi	45	184	4.1	20	3
D.Sproles	29	120	4.1	17	1
C.Wentz	34	93	2.7	13	0
N.Agholor	3	32	10.7	16	0
N.Foles	9	17	1.9	4	0
N.Sudfeld	2	-2	-1.0	-1	0
G.Tate	1	-8	-8.0	-8	0
Team	398	1570	3.9	32	12
Opponents	332	1551	4.7	90t	14
Receiving	<u>No.</u>	<u>Yds</u>	<u>Avg.</u>	<u>Lg.</u>	<u>TD</u>

116 1163 10.0 34 8

Z.EI (Z	110	1103	10.0	34	0
A.Jeffery	65	843	13.0	52	6
N.Agholor	64	736	11.5	83t	4
D.Goedert	33	334	10.1	32t	4
G.Tate	30	278	9.3	32	1
W.Smallwood	28	230	8.2	36t	2
C.Clement	22	192	8.7	23	0
J.Matthews	20	300	15.0	56t	2
D.Sproles	15	160	10.7	37t	2
J.Adams	7	58	8.3	13	0
K.Aiken	6	53	8.8	18	0
J.Perkins	5	67	13.4	30	0
J.Ajayi	5	20	4.0	12	0
D.Carter	2	21	10.5	11	0
S.Gibson	1	48	48.0	48	0
N.Foles	1	10	10.0	15	0
R.Rodgers	1	7	7.0	7	0
C.Wentz	1	4	4.0	4	0
Team	422	4524	10.7	83t	29
Opponents	417	4619	11.1	75t	22
Interceptions	<u>No.</u>	<u>Yds</u>	Avg.	<u>Lg.</u>	<u>TD</u>
R.Douglas	3	14	4.7	17	0
A.Maddox	2	23	11.5	23	0

Sacks

10

11

29

25

8

139

153

29.0 29

25.0

24.0

16.0

13.9 29

13.9 40

8

0

0

0

0

0

0

0

C.Graham

M.Jenkins

R.Darby

N.Gerry

Team

K.Grugier-Hill

Opponents

F.Cox 10.5, M.Bennett 9.0, C.Long 6.5, B.Graham 4.0, J.Hicks 3.0, D.Barnett 2.5, N.Bradham 2.0, K.Grugier-Hill 1.0, T.Hester 1.0, M.Jenkins 1.0, H.Ngata 1.0, D.Vaeao 1.0, Da.Hall 0.5, B.Hector 0.5, A.Maddox 0.5, **Team: 44.0, Opp: 40.0**

Fumbles

Lost: C.Wentz 6, N.Foles 2, J.Adams 1, J.Ajayi 1, W.Smallwood 1, T.Sullivan 1, Total: 12

Opp. Recoveries: D. Alexander 1, N.Bradham 1, F.Cox 1, B.Graham 1, C.Graham 1, J.Hicks 1, M.Jenkins 1, **Total: 7**

<u>Scoring</u>	<u>TD</u>	<u>Ru.</u>	Rec.	Ret.	<u>PAT</u>	<u>FG</u>	<u>2pt.</u>	<u>Saf.</u>	<u>Pts.</u>		
J.Elliott	0	0	0	0	33/35	26/31	0		111		
Z.Ertz	8	0	8	0			0		48		
A.Jeffery	6	0	6	0			0		36		
W.Smallwood	5	3	2	0			1		32		
N.Agholor	4	0	4	0			0		24		
D.Goedert	4	0	4	0			0		24		
J.Adams	3	3	0	0			1		20		
J.Ajayi	3	3	0	0			1		20		
D.Sproles	3	1	2	0			0		18		
C.Clement	2	2	0	0			1		14		
J.Matthews	2	0	2	0			0		12		
G.Tate	1	0	1	0			1		8		
Team	41	12	29	0	33/35	26/31	5		367		
Opponents 37 14 22 1 28/32 32/37 1 348											
2-Pt. Conversi	2-Pt. Conversions: Team 5/6, Opponents: 1/3										

Field Goals (Game-by-Game)

Elliott: (26G) (42RU) (55WL, 33G, 24G) (27G, 30G, 37G) (30G, 28G) (33G, 54WR, 30G) (36WR, 46G) (31G) (56G, 26G) (1) (42G, 28G, 43G) (46G, 44G) (26G) (51G, 34G, 40G, 53WR) (47G, 35G) (33G)

Opps: [216, 526] [] [356, 316, 286] [426, 336] [28LU, 376, 45WR, 226, 526] [] [506, 576, 336, 246] [256, 316, 42WR] [386, 196] [256, 516, 296] [446, 476] [286, 45WR, 626, 216] [416, 366, 376] [306] []

<u>Field Goals</u>	<u>1-1</u>	9	4	<u> 20-29</u>		<u>30-</u>	<u> 39</u>	4	0-49	2	<u> </u>	<u>50+</u>
J.Elliott	0/0)		7/7		10/	11		7/8		2	2/5
Team	0/0	0		7/7		10/	11		7/8		2	2/5
Opponents	1/	1	1	0/11		11/	11		4/7		- (5/7
<u>Punting</u>	No.	Yd	<u>s</u>	Avg.		<u>Net</u>	<u>TB</u>	1	n20	L	<u>g.</u>	Blk.
C.Johnston	61	293	37	48.1	4	42.7	7		24	6	8	0
Team	61	293	37	48.1	4	42.7	7		24	6	8	0
Opponents	65	299	9	46.1	4	42.2	2		20	6	5	0
Punt Returns	Ret		<u>F</u>	C	Y	'ds	Avç	<u>l.</u>	<u>L</u> g	<u>g.</u>	T	<u>TD</u>
D.Carter	10		()	1	03	10.	3	4	2		0
D.Sproles	10		9	7	8	83	8.3	3	1	4		0
C.Clement	6		2	2		17	2.8	3	1	0		0
G.Tate	5		()		13	2.6	5	1	2		0
N.Agholor	1		()		0	0.0)	()		0
T.Sullivan	1		()		0	0.0)	()		0
Team	33		1	1	2	16	6.5	5	4	2		0
Opponents	31		1	6	1	94	6.3	3	2	3		0
Kick Returns	<u>No</u>	<u>.</u>		<u>Yds</u>		Av	' <u>g.</u>		<u>Lg.</u>			<u>TD</u>
C.Clement	13			333		25	6		48			0

MICK NETULIS	110.	<u>143</u>	Avg.	<u>ra.</u>	112
C.Clement	13	333	25.6	48	0
D.Carter	10	204	20.4	30	0
B.Scott	4	96	24.0	35	0
S.Gibson	3	57	19.0	30	0
W.Smallwood	2	33	16.5	17	0
D.Sproles	1	2	2.0	2	0
Team	33	725	22.0	48	0
Opponents	24	540	22.5	46	0

Score By Qtr.	<u>Q1</u>	<u>Q2</u>	<u>Q3</u>	<u>Q4</u>	<u>OT</u>	Pts.
Team	41	107	101	115	3	367
Opponents	61	108	53	114	12	348

<u>Passing</u>	Att.	<u>Cmp.</u>	<u>Yds.</u>	<u>Cmp.%</u>	Yds./Att.	<u>TD</u>	<u>TD%</u>	<u>Int.</u>	<u>Int.%</u>	<u>Lg</u>	<u>Sack</u>	<u>Lost</u>	<u>Rat.</u>
C.Wentz	401	279	3074	69.6%	7.7	21	5.2%	7	1.7%	58	31	202	102.2
N.Foles	195	141	1413	72.3%	7.2	7	3.6%	4	2.1%	83t	9	47	96.0
N.Sudfeld	2	1	22	50.0%	11.0	1	50.0%	0	0.0%	22t	0	0	129.2
N.Agholor	1	1	15	100.0%	15.0	0	0.0%	0	0.0%	15	0	0	118.8
Team	599	422	4524	70.5%	7.6	29	4.8%	11	1.8%	83t	40	249	100.8
Opponents	626	417	4619	66.6%	7.4	22	3.5%	10	1.6%	75t	44	311	93.4

2018 DEFENSIVE STATS



Jenkins 136 103 33 10 1.0 6 1 1 Bradham 97 77 20 3 2.0 3 0 4 Hicks 89 65 24 2 3.0 0 0 4 C.Graham 82 55 27 2 0.0 0 1 9 Douglas 60 54 6 5 0.0 0 3 4 Douglas 60 54 6 5 0.0 0 3 4 Douglas 60 54 6 5 0.0 0 3 4 Douglas 60 54 6 5 0.0 0 1 18 Cox 53 38 15 15 10.5 80 0 7 Mills 50 40 10 2 0.5 1 2 7 Mills	DEFENSIVE STATISTICS									
Bradham 97 77 20 3 2.0 3 0 4 Hicks 89 65 24 2 3.0 0 0 4 C.Graham 82 55 27 2 0.0 0 1 9 Douglas 60 54 6 5 0.0 0 3 4 Darby 59 50 9 3 0.0 0 1 18 Cox 53 38 15 15 10.5 80 0 7 Maddox 50 43 7 2 0.5 1 2 3 Mills 50 40 10 2 0.0 0 0 1 4 B.Graham 46 37 9 12 4.0 40 0 2 3 Bennett 36 26 10 15 9.0 56 0 3 <td< th=""><th>PD FF</th><th><u>FR</u></th></td<>	PD FF	<u>FR</u>								
Hicks 89 65 24 2 3.0 0 0 4 C.Graham 82 55 27 2 0.0 0 1 9 Douglas 60 54 6 5 0.0 0 3 4 Darby 59 50 9 3 0.0 0 1 18 Cox 53 38 15 15 10.5 80 0 6 6 1 10.5 80 0 6 1 18 18 10.5 80 0 6 1 18 18 10 2 0.0 0 0 1 18 18 10 2 0.0 0 0 1 12 1	11 3	1								
C.Graham 82 55 27 2 0.0 0 1 9 Douglas 60 54 6 5 0.0 0 3 4 Darby 59 50 9 3 0.0 0 1 18 Cox 53 38 15 15 10.5 80 0 2 Maddox 50 43 7 2 0.5 1 2 3 Mills 50 40 10 2 0.0 0 0 14 B.Graham 46 37 9 12 4.0 40 0 2 B.Graham 46 37 9 12 4.0 40 0 2 B.Graham 46 37 9 12 4.0 40 0 2 B.Graham 46 37 9 2 0.0 0 0 3 Grugier-Hill<	4 0	1								
Douglas 60 54 6 5 0.0 0 3 4 Darby 59 50 9 3 0.0 0 1 18 Cox 53 38 15 15 10.5 80 0 7 Maddox 50 43 7 2 0.5 1 2 7 Mills 50 40 10 2 0.0 0 0 14 B.Graham 46 37 9 12 4.0 40 0 2 Jones 36 27 9 2 0.0 0 0 2 Bennett 36 26 10 15 9.0 56 0 2 Grugier-Hill 34 23 11 4 1.0 0 1 3 Long 28 18 10 5 6.5 37 0 0 Bausby	4 0	1								
Darby 59 50 9 3 0.0 0 1 18 Cox 53 38 15 15 10.5 80 0 3 Maddox 50 43 7 2 0.5 1 2 3 Mills 50 40 10 2 0.0 0 0 14 B.Graham 46 37 9 12 4.0 40 0 2 Jones 36 27 9 2 0.0 0 0 2 Bennett 36 26 10 15 9.0 56 0 3 Grugier-Hill 34 23 11 4 1.0 0 1 3 Long 28 18 10 5 6.5 37 0 0 Bausby 20 16 4 1 0.0 0 0 0 Hester	9 0	1								
Cox 53 38 15 15 10.5 80 0 Maddox 50 43 7 2 0.5 1 2 7 Mills 50 40 10 2 0.0 0 0 14 B.Graham 46 37 9 12 4.0 40 0 2 Jones 36 27 9 2 0.0 0 0 0 3 Bennett 36 26 10 15 9.0 56 0 6 6 0 0 0 0 3 3 11 4 1.0 0 1 6 1 0.0 0 0 0 1 6 1 0.0 0	4 0	0								
Maddox 50 43 7 2 0.5 1 2 7 Mills 50 40 10 2 0.0 0 0 12 B.Graham 46 37 9 12 4.0 40 0 2 Jones 36 27 9 2 0.0 0 0 0 3 Bennett 36 26 10 15 9.0 56 0	18 0	0								
Mills 50 40 10 2 0.0 0 0 12 B.Graham 46 37 9 12 4.0 40 0 2 Jones 36 27 9 2 0.0 0 0 3 Bennett 36 26 10 15 9.0 56 0 3 Grugier-Hill 34 23 11 4 1.0 0 1 3 LeBlanc 32 26 6 1 0.0 0 0 5 Long 28 18 10 5 6.5 37 0 0 6 Bausby 20 16 4 1 0.0 <	1 1	1								
B.Graham 46 37 9 12 4.0 40 0 2 Jones 36 27 9 2 0.0 0 0 3 Bennett 36 26 10 15 9.0 56 0 6 Grugier-Hill 34 23 11 4 1.0 0 1 6 LeBlanc 32 26 6 1 0.0 0 0 0 5 Long 28 18 10 5 6.5 37 0 <t< td=""><td>7 1</td><td>0</td></t<>	7 1	0								
Jones 36 27 9 2 0.0 0 0 3 Bennett 36 26 10 15 9.0 56 0 3 Grugier-Hill 34 23 11 4 1.0 0 1 3 LeBlanc 32 26 6 1 0.0 0 0 0 5 Long 28 18 10 5 6.5 37 0	14 0	0								
Bennett 36 26 10 15 9.0 56 0 Grugier-Hill 34 23 11 4 1.0 0 1 LeBlanc 32 26 6 1 0.0 0 0 0 Long 28 18 10 5 6.5 37 0 0 Bausby 20 16 4 1 0.0 0 0 0 Hester 20 12 8 1 1.0 7 0 0 Barnett 19 13 6 5 2.5 15 0 0 Ngata 19 10 9 4 1.0 4 0 7 Gerry 18 13 5 0 0.0 0 0 1 T.Sullivan 17 11 6 0 0.0 0 0 0 C.Sullivan 11 7	2 1	1								
Grugier-Hill 34 23 11 4 1.0 0 1 LeBlanc 32 26 6 1 0.0 0 0 5 Long 28 18 10 5 6.5 37 0 0 Bausby 20 16 4 1 0.0 0 0 0 Hester 20 12 8 1 1.0 7 0 0 Barnett 19 13 6 5 2.5 15 0 0 Ngata 19 10 9 4 1.0 4 0 7 Gerry 18 13 5 0 0.0 0 1 7 T.Sullivan 17 11 6 0 0.0 0 0 0 0 McLeod 16 9 7 0 0.0 0 0 0 C.Sullivan	3 0	0								
LeBlanc 32 26 6 1 0.0 0 0 5 Long 28 18 10 5 6.5 37 0 0 Bausby 20 16 4 1 0.0 0 0 0 Hester 20 12 8 1 1.0 7 0 0 Barnett 19 13 6 5 2.5 15 0 0 Ngata 19 10 9 4 1.0 4 0 7 Gerry 18 13 5 0 0.0 0 0 1 T.Sullivan 17 11 6 0 0.0 0 0 0 McLeod 16 9 7 0 0.0 0 0 0 C.Sullivan 11 7 4 0 0.0 0 0 0 McDougle 9 6 3 0 0.0 1 0 0	1 2	0								
Long 28 18 10 5 6.5 37 0 0 0 0 0 0 0 0 0 0 0 0 0 0 0 0 0 0	1 1	0								
Bausby 20 16 4 1 0.0 0 0 0 Hester 20 12 8 1 1.0 7 0 0 Barnett 19 13 6 5 2.5 15 0 0 Ngata 19 10 9 4 1.0 4 0 0 Gerry 18 13 5 0 0.0 0 0 1 0 T.Sullivan 17 11 6 0 0.0 0	5 0	0								
Hester 20 12 8 1 1.0 7 0 0 Barnett 19 13 6 5 2.5 15 0 0 Ngata 19 10 9 4 1.0 4 0 0 Gerry 18 13 5 0 0.0 0 1 0 T.Sullivan 17 11 6 0 0.0 0 0 0 0 0 McLeod 16 9 7 0 0.0 0 0 0 0 0 C.Sullivan 11 7 4 0 0.0 0 0 0 0 McDougle 9 6 3 0 0.0 1 0 0 0	0 2	0								
Barnett 19 13 6 5 2.5 15 0 0 Ngata 19 10 9 4 1.0 4 0 7 Gerry 18 13 5 0 0.0 0 0 1 7 T.Sullivan 17 11 6 0 0.0 0	0 0	0								
Ngata 19 10 9 4 1.0 4 0 Gerry 18 13 5 0 0.0 0 1 7 T.Sullivan 17 11 6 0 0.0 0 0 0 0 McLeod 16 9 7 0 0.0 0 0 5 C.Sullivan 11 7 4 0 0.0 0 0 0 McDougle 9 6 3 0 0.0 1 0 0	0 0	0								
Gerry 18 13 5 0 0.0 0 1 7 T.Sullivan 17 11 6 0 0.0 0 0 0 McLeod 16 9 7 0 0.0 0 0 5 C.Sullivan 11 7 4 0 0.0 0 0 0 McDougle 9 6 3 0 0.0 1 0 0	0 0	0								
T.Sullivan 17 11 6 0 0.0 0 0 0 McLeod 16 9 7 0 0.0 0 0 5 C.Sullivan 11 7 4 0 0.0 0 0 0 McDougle 9 6 3 0 0.0 1 0	1 1	0								
McLeod 16 9 7 0 0.0 0 0 5 C.Sullivan 11 7 4 0 0.0 0 0 0 McDougle 9 6 3 0 0.0 1 0 0	1 0	0								
C.Sullivan 11 7 4 0 0.0 0 0 McDougle 9 6 3 0 0.0 1 0	1 0	0								
McDougle 9 6 3 0 0.0 1 0	5 0	0								
	1 0	0								
Vaeao 6 2 4 1 1.0 1 0 0	1 0	0								
	0 0	0								
Jernigan 4 3 1 1 0.0 1 0 0	0 0	0								
	0 0	0								
McGill 3 2 1 1 0.0 2 0 0	0 0	0								
	0 0	0								
Da.Hall 2 2 0 0 0.5 1 0 0	0 0	0								
Totals 1059 789 270 97 44.0 258 10 94	94 12	6								

INDIVIDUAL SI	NGLE-GAME BESTS			
TACKLES	16 by C.Graham at Ten. (9/30)			
TACKLES FOR LOSS	4 by F.Cox at Was. (12/30)			
SACKS	3.0 by Cox at Was. (12/30)			
PASSES DEFENSED	5 by Darby (2x) vs. Atl. (9/6) & vs. Car. (10/21)			
INTERCEPTIONS	1 by 7 players			
& at Was. (12/30); Gerry vs. Was. (12/3); C.Graham at Dal. (12/9); Grugier-Hill at NYG (10/11); Jenkins vs. NYG (11/25); Maddox at Ten. (9/30) & at LAR (12/16)				
FORCED FUMBLES	1 by 8 players			
Bennett at NYG [10/11] & at Dal. [12/9]; Cox at Was. [12/30]; B.Graham vs. Was. [12/3]; Grugier-Hill at LAR [12/16]; Jenkins at TB [9/16], vs. Dal. [11/11] & vs. NYG [11/25]; Long vs. Atl. [9/6] & vs. Hou. [12/23]; Maddox at Jax. [10/28]; Ngata vs. Was. [12/3]				
FUMBLE RECOVERIES	1 by 7 players			
Alexander at LAR (12/16); Bradham vs. Min. (10/7); Cox vs. Hou. (12/23); B.Graham at Dal. (12/9); C.Graham at LAR (12/16); Hicks at TB (9/16); Jenkins at Jax. (10/28)				
SPECIAL TEAMS TACKLES	3 by Sullivan vs. Car. (10/21)			

TURNOVER LEADERS								
INTERCEPTIONS		FUMBLE RECOVERI	FORCED FUMBLES			ST TURNOVERS		
Rasul Douglas	3	Nigel Bradham	1	Malcolm Jenkins	3	D.J. Alexander (FR on PR)	1	
Avonte Maddox	2	Fletcher Cox	1	Michael Bennett	2			
Ronald Darby	1	Brandon Graham	1	Chris Long	2			
Nathan Gerry	1	Corey Graham	1	5 Players tied with	1			
Corey Graham	1	Jordan Hicks	1					
Kamu Grugier-Hill	1	Malcolm Jenkins	1					
Malcolm Jenkins	1							

DEFENSIVE STATISTIC LEADERS								
<u>SACKS</u>		TACKLES FOR LOS	<u>S</u>	QB PRESSURES & HIT	<u>'S</u>	PASSES DEFENSED		
Fletcher Cox	10.5	Michael Bennett	15	Fletcher Cox	80	Ronald Darby	18	
Michael Bennett	9.0	Fletcher Cox	15	Michael Bennett	56	Jalen Mills	14	
Chris Long	6.5	Brandon Graham	12	Brandon Graham	40	Malcolm Jenkins	11	
Brandon Graham	4.0	Malcolm Jenkins	10	Chris Long	37	Corey Graham	9	
Jordan Hicks	3.0			Derek Barnett	15	Avonte Maddox	7	

SPECIAL TEAMS TACKLES (82)				
Kamu Grugier-Hill	11			
LaRoy Reynolds	9			
Tre Sullivan	8			
Deiondre' Hall	5			
Avonte Maddox	5			
D.J. Alexander	4			
Corey Clement	4			
Nathan Gerry	4			
Malcolm Jenkins	4			
B.J. Bello	3			
Dallas Goedert	3			
Corey Graham	3			
Rick Lovato	3			
Joshua Perkins	3			
DeAndre Carter	2			
Shelton Gibson	2			
Jalen Mills	2			
Wendell Smallwood	2			
Josh Adams	1			
Rasul Douglas	1			
Daeshon Hall	1			
Cameron Johnston	1			
Cre'Von LeBlanc	1			

2018 REGULAR SEASON STATS



RED ZONE											
<u>Team</u>	<u>Total</u>	<u>TD</u>	<u>FG</u>	MFG	<u>Dwn.</u>	Fbl.	<u>INT</u>	Clk.	Pnt.	<u>TD%</u>	Score%
EAGLES	57	33	17	1	1	2	3	0	285	57.9	87.7
Opponents	56	25	23	2	3	0	1	2	238	44.6	85.7
	GOAL-TO-GO										
<u>Team</u>	Team Total TD FG MFG Dwn. Fbl. INT Clk. Pnt. TD% Score%										
EAGLES	31	23	5	0	1	1	1	0	176	74.2	90.3
Opponents	26	14	10	0	1	0	0	1	125	53.8	92.3

EAGLES WEEKLY NFL RANKINGS								
		<u>OFFENSE</u>		<u>DEFENSE</u>				
Week	Rush	<u>Pass</u>	<u>Total</u>	Rush	<u>Pass</u>	<u>Total</u>		
Week 1	18th	31st	t-29th	6th	t-14th	7th		
Week 2	t-18th	23rd	24th	1st	28th	19th		
Week 3	11th	20th	19th	1st	17th	9th		
Week 4	11th	17th	20th	1st	19th	10th		
Week 5	16th	19th	20th	2nd	22nd	10th		
Week 6	14th	20th	18th	2nd	23rd	12th		
Week 7	21st	15th	19th	2nd	24th	14th		
Week 8	20th	16th	18th	4th	25th	14th		
Week 9	18th	14th	15th	2nd	25th	17th		
Week 10	22nd	10th	13th	7th	23rd	16th		
Week 11	25th	14th	19th	12th	26th	23rd		
Week 12	24th	13th	19th	11th	28th	24th		
Week 13	23rd	12th	17th	10th	26th	21st		
Week 14	28th	12th	19th	10th	30th	25th		
Week 15	27th	12th	17th	11th	31st	27th		
Week 16	28th	8th	13th	7th	32nd	28th		
Week 17	28th	7th	14th	7th	30th	23rd		

MOST FIRST DOWNS EARNED							
Player	Rushing	Receiving	<u>Total</u>				
Zach Ertz		66	66				
Alshon Jeffery		48	48				
Wendell Smallwood	22	9	31				
Nelson Agholor	2	28	30				
Josh Adams	23	3	26				
Corey Clement	15	10	25				
Dallas Goedert		15	15				
Jordan Matthews		14	14				
Jay Ajayi	11	1	12				
Darren Sproles	6	6	12				
Golden Tate		10	10				
Carson Wentz	9	1	10				
Nick Foles	6	1	7				
Joshua Perkins		4	4				
Kamar Aiken		2	2				
DeAndre Carter		1	1				
Shelton Gibson		1	1				
Richard Rodgers		1	1				

LONGEST DRIVES					
	<u>EAGLES</u>	<u>OPPONENTS</u>			
MOST PLAYS:	19 at Was. (12/30) 19-87-11:49 Touchdown	16 at Ten. (9/30) 16-75-6:14 Touchdown			
MOST YARDS:	97 at Ten. (9/30) 8-97-4:52 Touchdown	91 vs. Min. (10/7) 6-91-2:01 Field Goal			
MOST TIME:	11:29 at Was. (12/30) 19-87-11:49 Touchdown	8:09 vs. Dal. (11/11) 14-64-8:09 Field Goal			

LONGEST TOUCHDOWN DRIVES						
	<u>EAGLES</u>	<u>OPPONENTS</u>				
MOST PLAYS:	19 at Was. (12/30) 19-87-11:49	16 at Ten. (9/30) 16-75-6:14				
MOST YARDS:	97 at Ten. (9/30) 8-97-4:52	90 vs. Was. (12/3) 1-90-0:13				
MOST TIME:	11:29 at Was. (12/30) 19-87-11:49	8:05 at Dal. (11/9) 13-75-8:05				

PENALTY BREAKDOWN							
Unit (Yards Lost)	Phi.	<u>Орр.</u>					
Total Penalties	100 (852)	115 (995)					
Offensive	54 (418)	52 (405)					
Defensive	29 (279)	42 (404)					
Special Teams	17 (155)	21 (181)					
First Downs Given Up	22	31					

REPLAY CHALLENGES								
Challenges No. Overturned								
EAGLES	6	3						
Opponents	1	0						

2018 GAME-BY-GAME STATS

GAME-BY-GAME TEAM STATS

																			1		1																		1
	Яet	0	0	0	0	0	0	0	0	0	0	0	0	0	0	0	0	0			Яet	0	0	0	0	1	0	0	0	0	0	0	0	0	0	0	0	1	
TDs	Pass	0	1	П	7	2	m	7	c	2	0	П	2	m	0	4	m	29		TDs	Pass	0	4	1	7	П	0	7	П	1	4	1	0	c	0	7	0	22	
	цsnу	2	2	1	0	0	Т	0	0	0	П	П	1	0	m	0	0	12			Kush	1	0	0	П	0	П	П	0	7	7	П	н	0	7	7	0	14	
eu e	PG FG	П	0	7	c	7	7	0	Н	1	0	П	0	П	П	Н	П	17		ne	9 4	щ	0	c	1	7	7	0	7	2	П	7	П	7	$^{\circ}$	П	0	23	
Red Zone	ατ	7	ω	7	П	2	4	7	П	2	0	7	3	m	m	П	7	33		Red Zone	αT	П	7	1	ω	1	0	3	П	3	4	П	0	П	7	7	0	25	
~	οN	3	κ	4	4	2	9	4	7	κ	П	Μ	2	4	2	7	Μ	57		2	οN	2	7	2	4	4	κ	Υ	ω	2	2	κ	1	4	9	ω	0	26	
Fumble	120J	П	2	1	П	2	0	П	П	0	0	0	0	П	0	7	0	12		Fumble	teoJ	0	П	0	0	Т	0	0	П	0	0	0	0	П	7	П	0	7	
Ī	οN	2	2	4	Μ	2	c	r	1	2	0	0	3	1	0	c	П	30		Fu	οN	1	1	0	П	2	7	0	7	2	0	1	7	7	Μ	2	П	22	
Penalty	Yards	101	22	110	77	52	25	35	36	0	49	46	38	49	49	105	25	852		Penalty	Yards	135	4	77	30	23	61	78	45	37	69	91	69	111	20	61	15	966	
Pe	οN	11	9	10	∞	8	4	4	4	0	9	7	2	2	9	11	2	100		Pe	οN	15	4	11	4	4	2	2	2	2	8	11	10	11	2	10	7	115	
6	JэИ	47.0	46.2	45.0	40.0	41.3	48.0	41.0	41.3	44.0	36.5	39.0	46.0	43.5	52.3	34.0	34.3	42.7		6	тэИ	42.8	41.2	43.6	38.4	39.0	41.2	35.0	48.0	38.0	50.5	43.0	45.2	46.5	52.3	37.5	44.4	42.2	
Punting	ρνA	52.2	26.0	42.7	51.3	46.8	48.0	45.0	51.7	44.0	39.8	50.3	46.5	46.0	51.7	48.0	41.0	48.1		Punting	ęνA	47.7	43.3	44.4	50.8	39.0	9.09	41.8	48.0	40.8	49.5	44.3	48.3	51.0	51.7	40.3	44.8	46.1	
۵	οN	9	2	e	9	4	2	ε	3	2	4	4	2	9	Э	7	8	61		Ь	οN	9	9	2	2	2	2	2	7	4	7	n	9	7	n	4	2	9	
	TNI	1	0	1	0	0	0	0	1	1	æ	0	1	0	1	1	1	11			TNI	1	1	0	1	0	1	0	0	0	0	1	1	7	1	0	1	10	ĺ
	рсt	.571	.729	929.	.660	989.	.722	.811	.700	.727	.576	.714	.692	889.	.774	.700	.853	.705			њq	.488	.818	.610	869.	.811	.558	.641	.585	.722	.719	.703	.680	.778	.618	.725	.464	.663	
	dwoე	20	35	25	33	24	56	30	21	32	19	20	27	22	24	35	59	422			ძლიე	21	27	25	30	30	24	25	24	56	23	56	17	45	34	59	13	416	
βL	ĦΑ	35	48	37	20	35	36	37	30	44	33	28	39	32	31	20	34	299	۵.	βL	₽₽₩	43	33	41	43	37	43	39	41	36	32	37	25	54	22	40	28	627	_
Passing	eross	132	334	255	348	311	278	310	286	360	156	236	306	228	270	471	243	4,524	267.2	Passing	esonə	251	402	164	344	301	281	569	286	270	373	297	150	455	339	339	86	4,619	269.3
_	Yards	13	ε,	28	33	28		26	24	10	18	22	0	9	0	6	. 2	249 4,		_	Yards	792	6		17	3	. 7	61	21 2	31 2	0	21	19	21 4	41	30	30	311 4,	
	Sacks	2 1	3	5	4	3 2	-	4	4	2 1	3	3	0	2	0	П	3	40 2			Sacks	4	7	2 2	3	1	4	2	4	5	0	2 2	3	3	2	4	4	44 3	
	19N	119	321	227	315	283	271	284	262	350	138	214	306	222	270	462	231	4,275			19M	225	393	141	327	298	254	250	265	239	373	276	131	434	325	309	89	4,308	
		-																_											-				_						
ing	βνΑ	4.2	3.8	4.3	5.3	4.8	3.5	2.4	4.8	4.4	4.8	4.4	3.9	2.4	3.7	2.6	3.8	0 3.9	1	ing	ρνA	4.1	1.9	5.2	3.2	3.3	8.6	7.1	4.1	6.1	4.7	7.0	7.4	3.9	4.6	3.3	1.8	1 4.7	_
Rushing	Yards	113	91	152	117	81	108	28	133	71	28	127	130	34	111	57	129	1,570	98.1	Rushing	Yards	74	43	89	70	77	147	121	70	171	173	126	104	142	82	62	21	1,551	6.96
	ĦА	27	24	35	22	17	31	24	28	16	12	29	33	14	30	22	34	398			ŧ1Α	18	23	13	22	23	17	17	17	28	37	18	14	36	18	19	12	332	
,ds	ρνΑ	3.6	5.5	4.9	5.7	9.9	5.6	5.3	6.4	6.8	4.1	5.7	6.1	5.3	6.2	7.1	5.1	5.6		,ds	ęνA	4.6	7.5	3.7	5.8	6.1	6.3	6.4	5.4	0.9	7.9	7.1	5.6	6.2	5.6	5.9	2.0	5.9	
Net Y	Yards	232	412	379	432	364	379	342	395	421	196	341	436	256	381	519	360	5,845	365.3	Net Y	Yards	299	436	209	397	375	401	371	335	410	546	402	235	929	413	371	88	5,865	366.6
Total	Plays Pards PvA	64	75	7	9/	22	89	65	62	62	48	09	72	48	61	73	71	_	Ň	Total	Plays sbrds	65	28	26	89	61	64	28	62	89	69	22	42	93	74	63	44	1,002	ñ
		_																1,03																			_		}
Time	esoq	32:10	35:39	40:12	34:25	27:13	32:30	35:17	32:38	26:38	22:26	32:38	39:19	22:32	31:36	33:45	43:19	32:03		Time	sso4	27:50	24:21	19:48	35:30	32:47	27:30	24:43	27:22	33:22	37:34	27:22	20:41	45:33	28:24	26:15	16:41	27:57	
Dn.	₽₽¥	0	2	0	0	1	0	4	0	2	7	1	1	1	1	4	1	23		Dn.	₽₽∀	1	0	7	т	0	1	1	7	1	1	0	0	1	1	1	4	19	ĺ
4th Dn.	Conv	0	٣	0	0	1	0	С	0	0	0	1	0	1	0	4	1	14		4tþ	vnoJ	0	0	П	٣	0	0	1	1	1	1	0	0	1	0	0	2	11	
u,	рсŧ	.500	.333	.426	.333	.222	.563	.250	.583	.400	.300	.273	.538	.111	.308	.563	.571	.410		٧n	tэЧ	.267	.400	.167	.313	.364	.286	.455	.429	.500	.545	.417	.200	.526	.333	.300	.000	.356	
3rd Down	ĦΑ	16	15	14	15	6	16	12	12	10	10	11	13	6	13	16	14	205		3rd Down	ŧ1Α	15	10	12	16	11	14	11	14	16	11	12	10	19	12	10	6	202	
3.	vnoO	8	2	9	2	2	6	ω	7	4	m	е	7	1	4	6	8	84		3r	vnoO	4	4	7	2	4	4	2	9	8	9	2	7	10	4	m	0	72	
SI	Pen	2	2	4	1	2	Э	1	0	0	2	2	2	3	1	Э	0	31		15	ьen	3	0	2	Э	1	1	0	1	0	1	0	2	3	0	4	1	22	
First Downs	Pass	9	14	12	18	15	15	14	15	20	6	11	18	12	6	18	15	221		First Downs	Pass	6	17	6	16	13	11	13	10	14	21	41	4	23	18	17	9	215	
First	цsnу	7	8	10	9	4	2	9	7	3	2	9	8	1	7	4	10	94		First	Kush	4	1	c	С	2	2	9	2	6	9	4	4	9	2	4	П	3 71	
	Total	18	24	26	25	21	23	21	.) 22	23	13	19	28	16	17	25	25	346			Total	16	18	14	22	19	17	19	.) 16	23	28	18	10	32	23	25	8	308	
m					_		(J		at Jax (Lon.)						~		Ñ	S		Щ					_		(J		at Jax (Lon.)						~		S	S	
OFFENSE		Αtl	at TB	Ind	at Ten	Min	at NYG	Car	at Jax	Dal	at NO	NYG	Was	at Dal	at LAR	Ноп	at Was	Totals		DEFENSE		Αtl	at TB	Ind	at Ten	Min	at NYG	Car	at Jax	Dal	at NO	NYG	Was	at Dal	at LAR	Hou	at Was	Totals	
R									10/28		11/18	11/25			12/16	12/23	12/30			DE				33							11/18	11/25			12/16		12/30		
		9/6	9/16	9/23	9/30	10/7	10/11	10/21	10/	11/11	11/	11/	12/3	12/9	12/	12/	12/					9/6	9/16	9/23	9/30	10/7	10/11	10/21	10/	11/11	11/	11/	12/3	12/9	12/	12/23	12/		

2018 GAME-BY-GAME LEADERS



	EAGLES INDIVIDUAL LEADERS											
<u>Date</u>	Орр	Pass Yds.	Rushing Yds.	<u>Receptions</u>	Receiving Yds.	<u>Touchdowns</u>	<u>Sacks</u>	<u>Tackles</u>				
9/6	vs. Atl	N.Foles - 117	J.Ajayi - 62	N.Agholor - 8	Z.Ertz - 48	J.Ajayi - 2	2 Players - 1.5	R.McLeod - 10				
9/16	at TB	N.Foles - 334	C.Clement - 30	Z.Ertz - 11	Z.Ertz - 94	3 Players - 1	2 Players - 1.0	J.Hicks - 10				
9/23	vs. Ind	C.Wentz - 255	2 Players - 56	D.Goedert - 7	2 Players - 73	2 Players - 1	D.Barnett - 1.5	J.Hicks - 8				
9/30	at Ten	C.Wentz - 348	J.Ajayi - 70	Z.Ertz - 10	Z.Ertz - 112	2 Players - 1	3 Players - 1.0	C.Graham - 16				
10/7	vs. Min	C.Wentz - 311	J.Ajayi - 29	Z.Ertz - 10	Z.Ertz - 110	2 Players - 1	B.Graham - 1.0	4 Players - 9				
10/11	at NYG	C.Wentz - 278	W.Smallwood - 51	A.Jeffery - 8	N.Agholor - 91	A.Jeffery - 2	4 Players - 1.0	M.Jenkins - 10				
10/21	vs. Car	C.Wentz - 310	W.Smallwood - 32	Z.Ertz - 9	Z.Ertz - 138	2 Players - 1	M.Bennett - 1.0	M.Jenkins - 10				
10/28	at Jax	C.Wentz - 286	J.Adams - 61	3 Players - 4	J.Matthews - 93	3 Players - 1	C.Long - 2.0	J.Hicks - 12				
11/11	vs. Dal	C.Wentz - 360	J.Adams - 47	Z.Ertz - 14	Z.Ertz - 145	Z.Ertz - 2	M.Bennett - 2.0	M.Jenkins - 13				
11/18	at NO	C.Wentz - 156	J.Adams - 53	G.Tate - 5	G.Tate - 48	J.Adams - 1	NONE	2 Players - 10				
11/25	vs. NYG	C.Wentz - 236	J.Adams - 84	Z.Ertz - 7	Z.Ertz - 91	2 Players - 1	2 Players - 1.0	2 Players - 9				
12/3	vs. Was	C.Wentz - 306	J.Adams - 85	Z.Ertz - 9	G.Tate - 85	3 Players - 1	3 Players - 1.0	R.Douglas - 8				
12/9	at Dal	C.Wentz - 228	J.Adams - 36	A.Jeffery - 6	A.Jeffery - 50	3 Players - 1	2 Players - 1.5	C.Graham - 14				
12/16	at LAR	N.Foles - 270	W.Smallwood - 48	A.Jeffery - 8	A.Jeffery - 160	W.Smallwood - 2	2 Players - 1.0	M.Jenkins - 14				
12/23	vs. Hou	N.Foles - 471	D.Sproles - 32	Z.Ertz - 12	N.Agholor - 116	Z.Ertz - 2	C.Long - 2.0	R.Douglas - 11				
12/30	at Was	N.Foles - 221	W.Smallwood - 53	2 Players - 5	A.Jeffery - 59	N.Agholor - 2	F.Cox - 3.0	R.Douglas - 5				

			OPP	ONENT INDI	VIDUAL LEA	DERS		
<u>Date</u>	Орр	Pass Yds.	Rushing Yds.	Receptions	Receiving Yds.	<u>Touchdowns</u>	<u>Sacks</u>	<u>Tackles</u>
9/6	vs. Atl	M.Ryan - 251	D.Freeman - 36	J.Jones - 10	J.Jones - 169	T.Coleman - 1	2 Players - 1.0	D.Jones - 9
9/16	at TB	R.Fitzpatrick - 402	P.Barber - 22	M.Evans - 10	D.Jackson - 129	4 Players - 1	3 Players - 1.0	L.David - 9
9/23	vs. Ind	A.Luck - 164	A.Luck - 33	3 Players - 5	T.Hilton - 50	R.Grant - 1	D.Leonard - 2.0	D.Leonard - 13
9/30	at Ten	M.Mariota - 344	M.Mariota - 46	2 Players - 9	C.Davis - 161	3 Players - 1	4 Players - 1.0	K.Byard - 11
10/7	vs. Min	K.Cousins - 301	L.Murray - 42	S.Diggs - 10	A.Thielen - 116	2 Players - 1	3 Players - 1.0	2 Players - 6
10/11	at NYG	E.Manning - 281	S.Barkley - 130	S.Barkley - 9	S.Barkley - 99	S.Barkley - 1	0.Vernon - 1.0	L.Collins - 10
10/21	vs. Car	C.Newton - 269	C.Newton - 49	2 Players - 6	D.Funchess - 62	3 Players - 1	3 Players - 1.0	L.Kuechly - 14
10/28	at Jax.	B.Bortles - 286	B.Bortles - 43	T.Yeldon - 7	T.Yeldon - 83	D.Westbrook - 1	4 Players- 1.0	Tel.Smith - 8
11/11	vs. Dal	D.Prescott - 270	E.Elliott - 151	2 Players - 6	A.Cooper - 75	E.Elliott - 2	2 Players - 1.0	L.Vander Esch - 13
11/18	at NO	D.Brees - 363	M.Ingram - 103	T.Smith - 10	T.Smith - 157	M.Ingram - 2	3 Players - 1.0	M.Lattimore - 4
11/25	vs. NYG	E.Manning - 297	S.Barkley - 101	S.Barkley - 7	0.Beckham - 85	S.Barkley - 2	3 Players - 1.0	L.Collins - 9
12/3	vs. Was	M.Sanchez - 100	A.Peterson - 98	2 Players - 4	J.Doctson - 51	A.Peterson - 1	NONE	2 Players - 9
12/9	at Dal	D.Prescott - 455	E.Elliott - 113	E.Elliott - 12	A.Cooper - 217	A.Cooper - 3	2 Players - 1.0	J.Smith - 9
12/16	at LAR	J.Goff - 339	T.Gurley - 48	T.Gurley - 10	T.Gurley - 76	T.Gurley - 2	NONE	J.Johnson - 14
12/23	vs. Hou	D.Watson - 339	D.Watson - 49	D.Hopkins - 9	D.Hopkins - 104	D.Watson - 2	J.Clowney - 1.0	Z.Cunningham - 12
12/30	at Was	J.Johnson - 91	C.Thompson - 10	C.Thompson - 5	J.Doctson - 33	NONE	3 Players - 1.0	Z.Brown - 11

2018 THIRD-DOWN EFFICIENCY



	EAGLES THIRD-AND											
<u>Date</u>	<u>Opponent</u>	1	<u>2</u>	<u>3</u>	<u>4</u>	<u>5</u>	<u>6</u>	7	<u>8</u>	<u>9</u>	<u>10+</u>	<u>Total</u>
9/6	vs. Atl	3-3	1-1	0-1	0-1	1-2	0-1	1-1	2-2	0-1	0-3	8-16
9/16	at TB	1-1	1-2	0-1	1-2	0-0	0-0	2-2	0-2	0-0	0-5	5-15
9/23	vs. Ind	1-1	1-2	0-0	1-2	1-1	1-2	0-0	0-0	1-2	0-4	6-14
9/30	at Ten	0-0	0-0	1-3	2-3	0-0	1-2	0-0	0-0	0-1	1-6	5-15
10/7	vs. Min	1-3	0-0	0-1	0-0	0-0	0-0	1-2	0-0	0-0	0-3	2-9
10/11	at NYG	1-1	0-1	1-1	0-2	1-3	1-1	3-3	1-1	0-0	1-3	9-16
10/21	vs. Car	0-1	1-3	1-2	0-0	0-2	1-1	0-0	0-0	0-0	0-3	3-12
10/28	at Jax	0-0	1-1	2-2	0-0	0-0	1-1	0-1	0-0	1-2	2-5	7-12
11/11	vs. Dal	2-3	0-1	0-0	0-0	0-1	0-0	0-1	0-0	0-1	2-3	4-10
11/18	at NO	0-0	1-1	1-2	0-2	1-2	0-2	0-0	0-0	0-0	0-1	3-10
11/25	vs. NYG	0-1	0-1	1-1	0-1	0-0	0-1	0-1	1-1	1-1	0-3	3-11
12/3	vs. Was	2-2	0-0	0-1	2-3	1-1	0-0	0-1	0-1	2-2	0-2	7-13
12/9	at Dal	0-1	0-0	0-1	1-2	0-0	0-1	0-0	0-2	0-1	0-1	1-9
12/16	at LAR	0-0	1-1	0-1	1-1	1-3	1-1	0-0	0-1	0-0	0-5	4-13
12/23	vs. Hou	1-3	0-0	4-5	0-0	0-0	1-1	0-0	1-1	0-0	2-6	9-16
12/30	at Was	1-1	3-3	1-2	1-1	0-2	1-1	0-0	1-2	0-0	0-2	8-14
Totals	i:	13-21	10-17	12-24	8-20	6-17	8-15	7-12	6-13	5-12	8-55	84-205
		61.9	58.8	50.0	40.0	35.3	53.3	58.3	46.2	41.7	14.5	41.0

	OPPONENTS THIRD-AND											
<u>Date</u>	<u>Opponent</u>	1	<u>2</u>	<u>3</u>	<u>4</u>	<u>5</u>	<u>6</u>	<u>7</u>	<u>8</u>	9	<u>10+</u>	<u>Total</u>
9/6	vs. Atl	0-1	0-0	0-3	0-0	1-1	0-1	0-0	1-2	0-0	2-7	4-15
9/16	at TB	0-0	1-1	1-1	0-0	1-2	0-0	1-1	0-0	0-0	0-5	4-10
9/23	vs. Ind	0-0	0-0	0-1	0-1	0-1	0-1	0-2	1-3	1-2	0-1	2-12
9/30	at Ten	2-3	0-0	1-2	0-2	1-1	0-0	0-1	0-1	0-0	1-6	5-16
10/7	vs. Min	3-3	0-1	0-1	0-1	0-0	0-0	0-1	1-1	0-0	0-3	4-11
10/11	at NYG	1-1	0-0	1-2	0-1	1-2	0-0	0-1	0-1	0-0	1-6	4-14
10/21	vs. Car	2-2	1-1	1-1	0-0	0-1	1-1	0-0	0-0	0-0	0-5	5-11
10/28	at Jax	0-2	2-3	0-0	1-1	0-0	0-1	3-3	0-1	0-0	0-3	6-14
11/11	vs. Dal	1-1	3-4	0-0	0-1	0-0	1-1	1-2	1-2	0-1	1-4	8-16
11/18	at NO	0-1	1-1	3-3	0-1	1-1	0-1	0-0	0-0	1-1	0-2	6-11
11/25	vs. NYG	0-0	0-0	1-1	0-1	0-0	1-2	0-1	2-2	1-1	0-4	5-12
12/3	vs. Was	0-0	0-0	0-0	0-0	0-1	0-0	2-2	0-0	0-0	0-7	2-10
12/9	at Dal	1-2	1-1	2-3	1-1	0-0	1-2	2-2	0-1	1-1	0-5	9-18
12/16	at LAR	2-3	0-1	1-1	0-0	0-1	0-0	0-0	0-0	0-0	1-6	4-12
12/23	vs. Hou	0-1	0-1	0-0	0-0	0-0	0-1	0-0	0-0	0-0	3-7	3-10
12/30	at Was	0-0	0-2	0-2	0-0	0-0	0-1	0-0	0-0	0-0	0-4	0-9
Totals	i:	12-20	9-16	11-21	2-10	5-11	4-12	9-16	6-14	4-6	9-75	71-201
		60.0	56.3	52.4	20.0	45.5	33.3	56.3	42.9	66.7	12.0	35.3

2018 DRIVE EFFICIENCY



	EAGLES GAME-BY-GAME DRIVES														
							<u>Dri</u>	ves Ende	d By	<u></u>			Points	Points	Drive
<u>Date</u>	Opponent	<u>Quarterback</u>	<u>Drives</u>	TD	FG	MFG	<u>Punt</u>	<u>Down</u>	INT	<u>FUM</u>	Safety	Clock	Yielded	Per Drive	Efficiency
9/6	vs. Atl	Foles	11	2	1	0	6	0	1	0	0	1	18	1.64	27.3
9/16	at TB	Foles	13	3	0	1	5	2	0	2	0	0	21	1.62	23.1
9/23	vs. Ind	Wentz	11	2	2	1	3	0	1	1	0	1	20	1.82	36.4
9/30	at Ten	Wentz	12	2	3	0	6	0	0	1	0	0	23	1.92	41.7
10/7	vs. Min	Wentz	11	2	2	0	4	0	0	2	0	1	21	1.91	36.4
10/11	at NYG	Wentz	12	4	2	1	5	0	0	0	0	0	34	2.83	50.0
10/21	vs. Car	Wentz	9	2	1	1	3	0	0	1	0	1	17	1.89	33.3
10/28	at Jax	Wentz	10	3	1	0	3	0	1	1	0	1	24	2.40	40.0
11/11	vs. Dal	Wentz	11	2	2	0	2	2	1	0	0	2	20	1.82	36.4
11/18	at NO	Wentz	11	1	0	0	4	2	3	0	0	1	7	0.64	9.1
11/25	vs. NYG	Wentz	10	2	3	0	4	0	0	0	0	1	25	2.50	50.0
12/3	vs. Was	Wentz	11	3	2	0	2	1	1	0	0	2	28	2.55	45.5
12/9	at Dal	Wentz	11	3	1	0	6	0	0	1	0	0	23	2.09	36.4
12/16	at LAR	Foles	12	3	3	1	3	1	1	0	0	0	30	2.50	50.0
12/23	vs. Hou	Foles	12	4	2	0	2	0	1	2	0	1	32	2.67	50.0
12/30	at Was	Foles	7	2	1	0	3	0	1	0	0	0	17	2.43	42.9
		Sudfeld	2	1	0	0	0	0	0	0	0	1	7	3.50	50.0
		TOTAL at Was	9	3	1	0	3	0	1	0	0	1	24	2.67	44.4
					٤	SEASON	I TOTAL	S							
		Wentz	119	26	19	3	42	5	7	7	0	10	242	2.03	37.8
		Foles	55	14	7	2	19	3	4	4	0	2	118	2.15	38.2
	Sudfeld 2					0	0	0	0	0	0	1	7	3.50	50.0
		TEAM	176	41	26	5	61	8	11	11	0	13	367	2.09	38.1

	OPPONENTS GAME-BY-GAME DRIVES														
							<u>Dri</u>	ves Ende	d By	<u>.</u>			Points	Points	Drive
<u>Date</u>	Opponent	<u>Quarterback</u>	Drives	<u>TD</u>	FG	MFG	<u>Punt</u>	<u>Down</u>	<u>INT</u>	<u>FUM</u>	Safety	Clock	Yielded	Per Drive	Efficiency
9/6	vs. Atl	Ryan	12	1	2	0	6	1	1	0	0	1	12	1.00	25.0
9/16	at TB	Fitzpatrick	13	4	0	0	6	0	1	1	0	1	27	2.08	30.8
9/23	vs. Ind	Luck	11	1	3	0	5	1	0	0	0	1	16	1.45	36.4
9/30	at Ten	Mariota	12	3	2	0	5	0	1	0	0	1	26	2.17	41.7
10/7	vs. Min	Cousins	10	1	3	2	2	0	0	1	0	1	16	1.60	40.0
10/11	at NYG	Manning	13	1	2	1	5	1	1	0	0	2	13	1.00	23.1
10/21	vs. Car	Newton	9	3	0	0	5	0	0	0	0	1	21	2.33	33.3
10/28	at Jax	Bortles	10	1	4	0	2	1	0	1	0	1	18	1.80	50.0
11/11	vs. Dal	Prescott	10	3	2	1	4	0	0	0	0	0	27	2.70	50.0
11/18	at NO	Brees	9	6	2	0	1	0	0	0	0	0	48	5.33	88.9
		Bridgewater	2	0	0	0	1	0	0	0	0	1	0	0.0	0.0
		TOTAL at NO	11	6	2	0	2	0	0	0	0	1	48	4.36	72.7
11/25	vs. NYG	Manning	10	2	3	0	3	0	1	0	0	1	22	2.20	50.0
12/3	vs. Was	Sanchez	8	1	1	0	5	0	1	0	0	0	10	1.25	25.0
		МсСоу	2	0	1	0	1	0	0	0	0	0	3	1.50	50.0
		TOTAL vs. Was	10	1	2	0	6	0	1	0	0	0	13	1.30	30.0
12/9	at Dal	Prescott	13	3	3	1	2	0	2	1	0	1	29	2.23	46.2
12/16	at LAR	Goff	12	2	3	0	3	1	1	1	0	1	23	1.92	41.7
12/23	vs. Hou	Watson	11	4	1	0	4	1	0	11	0	0	30	2.73	45.5
12/30	at Was	Johnson	9	0	0	0	5	2	1	0	0	1	0	0.00	0.00
	SEASON TOTALS														
		OPPONENTS	176	36	32	5	65	8	10	6	0	14	341	1.94	38.6

2018 TURNOVER BREAKDOWN



	TAKEAWAYS Starting Point of Resulting												
<u>Date</u>	<u>Opponent</u>	<u>Turnover</u>	Starting L.O.S.	Point of Turnover	Resulting L.O.S	Quarter	Result (Points)						
9/6	vs. Atl	*R.Douglas INT (M.Ryan)	PHI 15	PHI 4	PHI 4	4	Interception (0)						
9/16	at TB	R.Darby INT (R.Fitzpatrick)	TB 47	PHI 37	TB 47	1	Punt (0)						
		J.Hicks FR (M.Jenkins FF of M.Evans)	TB 49	PHI 30	PHI 43	4	Downs (0)						
9/23	vs. Ind	NONE											
9/30	at Ten	A.Maddox INT (M.Mariota)	TEN 20	TEN 40	TEN 17	2	Field Goal (3)						
10/7	vs. Min	N.Bradham FR (K.Cousins FUM, aborted)	MIN 42	MIN 30	MIN 30	4	Punt (0)						
10/11	at NYG	K.Grugier-Hill INT (E.Manning)	NYG 33	NYG 40	NYG 16	1	Touchdown (7)						
10/21	vs. Car	NONE											
10/28	at Jax	M.Jenkins FR (A.Maddox FF of K.Cole)	JAX 42	PHI 45	PHI 44	2	Touchdown (7)						
11/11	vs. Dal	NONE											
11/18	at NO	NONE											
11/25	vs. NYG	M.Jenkins INT (E.Manning)	PHI 27	PHI 2	PHI 27	2	Clock (0)						
12/3	vs. Was	N.Gerry INT (M.Sanchez)	WAS 32	WAS 43	WAS 35	4	Field Goal (3)						
12/9	at Dal	R.Douglas INT (D.Prescott)	PHI 23	PHI 1	PHI 18	2	Punt (0)						
		C.Graham INT (D.Prescott)	DAL 9	DAL 31	DAL 2	3	Touchdown (6)						
		B.Graham FR (M.Bennett FF of D.Prescott)	PHI 44	PHI 45	PHI 45	3	Field Goal (3)						
12/16	at LAR	A.Maddox INT (J.Goff)	LA 44	PHI 42	PHI 42	2	Downs (0)						
		C.Graham FR (K.Grugier-Hill FF of J.Goff)	LA 34	LA 28	LA 12	3	Touchdown (7)						
		(ST) - D.Alexander FR (J.Natson FUM)	PHI 15	LA 36	LA 36	4	Missed FG (0)						
12/23	vs. Hou	F.Cox FR (C.Long FF of D.Watson)	PHI 44	HOU 47	H0U 44	4	Touchdown (6)						
12/30	at Was	R.Douglas INT (J.Johnson)	WAS 23	PHI 33	PHI 30	1	Interception (0)						
Tatala	17 tokon	rays resulting in /2 points											

Totals: 17 takeaways resulting in 42 points

		GIVEA	WAYS				
<u>Date</u>	<u>Opponent</u>	<u>Turnover</u>	Starting L.O.S.	Point of Turnover	Resulting L.O.S	<u>Quarter</u>	Result (Points)
9/6	Atl	(ST) - T.Sullivan muffed punt (K.Ishmael FR)		PHI 32	PHI 32	3	Interception (0)
		N.Foles INT (D.Jones)	PHI 29	PHI 47	PHI 27	4	Touchdown (6)
9/16	at TB	N.Foles FUM (K.Alexander FF, C.Davis FR)	PHI 46	PHI 47	PHI 47	1	Interception (0)
		W.Smallwood FUM on lateral (L.David FR)	PHI 21	PHI 19	PHI 16	4	Clock (0)
9/23	vs. Ind	C.Wentz INT (A.Walker)	PHI 25	PHI 28	PHI 17	3	Field Goal (3)
		C.Wentz FUM (M.Hunt FF, M.Hunt FR)	PHI 19	PHI 13	PHI 13	3	Field Goal (3)
9/30	at Ten	C.Wentz FUM (H. Landry FF, D.Morgan FR)	PHI 40	PHI 35	PHI 35	4	Field Goal (3)
10/7	vs. Min	+C.Wentz FUM (S.Weatherly FF, L.Joseph FR)	MIN 31	MIN 36		2	Touchdown (7)
		*J.Ajayi FUM (E.Kendricks FR)	MIN 6	MIN 5	MIN 5	3	Field Goal (3)
10/11	at NYG	NONE					
10/21	vs. Car	*C.Wentz FUM (J.Peppers FF, K.Love FR)	CAR 14	CAR 22	CAR 22	4	Clock (0)
10/28	at Jax	C.Wentz FUM (M.Dareus FF, Tel.Smith FR)	JAX 37	JAX 33	JAX 28	1	Field Goal (3)
		(TB) - C.Wentz INT (J.Ramsey)	JAX 23	End Zone	JAX 20	1	Punt (0)
11/11	vs. Dal	C.Wentz INT (L.Vander Esch)	DAL 44	DAL 34	PHI 38	1	Field Goal (3)
11/18	at NO	C.Wentz INT (M.Lattimore)	PHI 30	NO 16	NO 16	1	Touchdown (7)
		C.Wentz INT (C.Banjo)	PHI 39	NO 17	NO 17	4	Punt (0)
		*(TB) - C.Wentz INT (C.Banjo)	NO 28	End Zone	NO 20	4	Clock (0)
11/25	vs. NYG	NONE					
12/3	vs. Was	*C.Wentz INT (J.Norman)	WAS 5	End Zone	WAS 38	3	Punt (0)
12/9	at Dal	C.Wentz FUM (T.Crawford FF, M.Collins FR)	DAL 37	DAL 38	DAL 38	2	Field Goal (3)
12/16	at LAR	*N.Foles INT (A.Talib)	LA 18	LA 5	LA 35	4	Field Goal (3)
12/23	vs. Hou	N.Foles FUM (J.Clowney FF, J.Clowney FR)	PHI 14	PHI 5	PHI 5	2	Touchdown (6)
		N.Foles INT (B.McKinney)	PHI 44	PHI 46	PHI 46	3	Punt (0)
		J.Adams FUM (Z.Cunningham FF, J.Reid FR)	HOU 49	HOU 45	HOU 45	4	Touchdown (7)
12/30	at Was	N.Foles INT (D.Everett)	WAS 23	WAS 7	WAS 31	1	Punt (0)

Totals: 23 giveaways resulting in 57 points

L.O.S. - Line of scrimmage, * - Red zone play, + - Touchdown return, (ST) - Special teams play, (TB) - Touchback, (OFF) - Offensive Recovery

2018 PLAYS OF 20+ YARDS



WEEK 1 - EAGLES VS. FALCONS (9/6)										
EAGLES: 0 pass, 1 rush										
Description Run Pass										
Corey Clement run	21									
FALCONS: 4 pass, 1 rush										
<u>Description</u>	<u>Run</u>	<u>Pass</u>								
Matt Ryan to Julio Jones		36								
Matt Ryan to Julio Jones		33								
Matt Ryan to Tevin Coleman		26								
Matt Ryan to Julio Jones		22								
Devonta Freeman run	20									

WEEK 2 - EAGLES at BUCCANEERS (9/16)									
EAGLES: 3 pass, 1 rush									
<u>Description</u>	Run	<u>Pass</u>							
Nick Foles to Nelson Agholor		50							
Nick Foles to Zach Ertz		34							
Nick Foles to Joshua Perkins		30							
Jay Ajayi run 20									
BUCCANEERS: 4 pass, 0 ru	ısh								
Description	Run	<u>Pass</u>							
Ryan Fitzpatrick to DeSean Jackson		75T							
Ryan Fitzpatrick to O.J. Howard		75T							
Ryan Fitzpatrick to DeSean Jackson		28							
Ryan Fitzpatrick to O.J. Howard		20							

WEEK 3 - EAGLES vs. COLTS (9/23)			
EAGLES: 3 pass, 0 rush	EAGLES: 3 pass, 0 rush		
Description	<u>Run</u>	<u>Pass</u>	
Carson Wentz to Wendell Smallwood		34	
Carson Wentz to Zach Ertz		28	
Carson Wentz to Dallas Goedert		21	
COLTS: 2 pass, 1 rush			
<u>Description</u>	<u>Run</u>	<u>Pass</u>	
Andrew Luck run		33	
Andrew Luck to T.Y. Hilton		29	
Andrew Luck to Ryan Grant		22	

WEEK 4 - EAGLES at TITANS (9/30)		
EAGLES: 3 pass, 0 rush		
<u>Description</u>	<u>Run</u>	<u>Pass</u>
Carson Wentz to Jordan Matthews		56T
Carson Wentz to Alshon Jeffery		31
Carson Wentz to Zach Ertz		24
TITANS: 4 pass, 0 rush		
<u>Description</u>	<u>Run</u>	<u>Pass</u>
Marcus Mariota to Corey Davis		51
Marcus Mariota to Corey Davis		28
Marcus Mariota to Corey Davis		25
Marcus Mariota to Corey Davis		20

WEEK 5 - EAGLES vs. VIKINGS (10/7)		
EAGLES: 6 pass, 0 rush		
<u>Description</u>	<u>Run</u>	<u>Pass</u>
Carson Wentz to Shelton Gibson		48
Carson Wentz to Alshon Jeffery		31
Carson Wentz to Wendell Smallwood		23
Carson Wentz to Zach Ertz		23
Carson Wentz to Nelson Agholor		20
Carson Wentz to Zach Ertz		20
VIKINGS: 4 pass, 1 rush		
<u>Description</u>	<u>Run</u>	<u>Pass</u>
Kirk Cousins to Adam Thielen		68
Kirk Cousins to Stefon Diggs		25
Kirk Cousins to Adam Thielen		24
Kirk Cousins to Stefon Diggs		24
Stefon Diggs run	20	

WEEK 6 - EAGLES at GIANTS (10/11)		
EAGLES: 3 pass, 0 rush		
Description	Run	<u>Pass</u>
Carson Wentz to Nelson Agholor		58
Carson Wentz to Nelson Agholor		32
Carson Wentz to Corey Clement		20
GIANTS: 4 pass, 2 rush		
Description	<u>Run</u>	<u>Pass</u>
Eli Manning to Saquon Barkley		55
Saquon Barkley run	50T	
Saquon Barkley run	46	
Eli Manning to Cody Latimer		39
Eli Manning to Scott Simonson		24
Eli Manning to Sterling Shepard		20

WEEK 7 - EAGLES vs. PANTHERS (10/21)		
EAGLES: 5 pass, 0 rush		
<u>Description</u>	<u>Run</u>	<u>Pass</u>
Carson Wentz to Alshon Jeffery		29
Carson Wentz to Zach Ertz		27
Carson Wentz to Zach Ertz		22
Carson Wentz to Dallas Goedert		21
Carson Wentz to Alshon Jeffery		20
PANTHERS: 3 pass, 1 rus	h	
<u>Description</u>	<u>Run</u>	<u>Pass</u>
Cam Newton to Torrey Smith		35
Jarius Wright run	34	
Cam Newton to Jarius Wright		28
Cam Newton to Christian McCaffrey		22

2018 PLAYS OF 20+ YARDS



WEEK 8 - EAGLES AT JAGUARS (10/28)		
EAGLES: 5 pass, 1 rus	h	
Description	Run	<u>Pass</u>
Carson Wentz to Nelson Agholor		39
Carson Wentz to Wendell Smallwood		36T
Carson Wentz to Jordan Matthews		36
Carson Wentz to Dallas Goedert		32T
Carson Wentz to Jordan Matthews		31
Josh Adams run	21	
JAGUARS: 3 pass, 0 rush		
Description	Run	<u>Pass</u>
Blake Bortles to T.J. Yeldon		37
Blake Bortles to Donte Moncrief		24
Blake Bortles to David Grinnage		24

WEEK 10 - EAGLES vs. COWBOYS (11/11)		
EAGLES: 3 pass, 1 rush		
<u>Description</u>	<u>Run</u>	<u>Pass</u>
Carson Wentz to Nelson Agholor		51
Josh Adams run	29	
Carson Wentz to Zach Ertz, lateral to Golden Tate		23
Carson Wentz to Zach Ertz		21
COWBOYS: 4 pass, 2 rush		
<u>Description</u>	<u>Run</u>	<u>Pass</u>
Ezekiel Elliott run	35	
Ezekiel Elliott run	32	
Dak Prescott to Michael Gallup		25
Dak Prescott to Amari Cooper		24
Dak Prescott to Allen Hurns		23
Dak Prescott to Cole Beasley		21

WEEK 11 - EAGLES at SAINTS (11/18)		
EAGLES: 0 pass, 1 rush		
<u>Description</u>	<u>Run</u>	<u>Pass</u>
Josh Adams run	28T	
SAINTS: 8 pass, 1 rush		
<u>Description</u>	<u>Run</u>	<u>Pass</u>
Mark Ingram run	38	
Drew Brees to Tre'Quan Smith		38
Drew Brees to Alvin Kamra		37T
Drew Brees to Michael Thomas		30
Drew Brees to Michael Thomas		30
Drew Brees to D.Arnold		23
Drew Brees to Michael Thomas		23T
Drew Brees to Tre'Quan Smith		22
Drew Brees to Tre'Quan Smith	·	21

WEEK 12 - EAGLES vs. GIANTS (11/25)		
EAGLES: 3 pass, 1 rush		
<u>Description</u>	<u>Run</u>	<u>Pass</u>
Corey Clement run	32	
Carson Wentz to Zach Ertz		24
Carson Wentz to Corey Clement		23
Carson Wentz to Alshon Jeffery		21
GIANTS: 4 pass, 2 rush		
<u>Description</u>	<u>Run</u>	<u>Pass</u>
Saquon Barkley run	51T	
Eli Manning to Odell Beckham		39
Eli Manning to Russell Shepard		29
Eli Manning to Rhett Ellison		29
Saquon Barkley run	26	
Eli Manning to Rhett Ellison		20

WEEK 13 - EAGLES vs. REDSKINS (12/3)		
EAGLES: 4 pass, 0 ru	ısh	
<u>Description</u>	Run	<u>Pass</u>
Carson Wentz to Nelson Agholor		39
Carson Wentz to Golden Tate		32
Carson Wentz to Corey Clement		23
Carson Wentz to Zach Ertz		20
REDSKINS: 2 pass, 1 rush		
Description	Run	<u>Pass</u>
Adrian Peterson	90T	
Colt McCoy to Josh Doctson		32
Mark Sanchez to Josh Doctson		20

WEEK 14 - EAGLES at COWBOYS (12/9)		
EAGLES: 3 pass, 1 rush	1	
Description	Run	<u>Pass</u>
Carson Wentz to Nelson Agholor		42
Carson Wentz to Dallas Goedert		26
Carson Wentz to Darren Sproles		25
Josh Adams run	24	
COWBOYS: 4 pass, 1 rus	h	
Description	Run	<u>Pass</u>
Dak Prescott to Amari Cooper		75T
Dak Prescott to Amari Cooper		28T
Dak Prescott to Amari Cooper		27
Dak Prescott to Blake Jarwin		22
Ezekiel Elliott run	20	

2018 PLAYS OF 20+ YARDS

5	

WEEK 15 - EAGLES AT RAMS (12/16)						
EAGLES: 3 pass, 0 rush						
Description Run Pass						
Nick Foles to Alshon Jeffery		50				
Nick Foles to Alshon Jeffery		36				
Nick Foles to Alshon Jeffery		26				
RAMS: 4 pass, 1 rush						
<u>Description</u>	Run	<u>Pass</u>				
Jared Goff to Josh Reynolds		33				
Todd Gurley run	21					
Jared Goff to Robert Woods		20				
Jared Goff to Brandin Cooks		20				
Jared Goff to Gerald Everett		20				

WEEK 16 - EAGLES vs. TEXANS (12/23)						
EAGLES: 7 pass, 0 rush						
<u>Description</u>	<u>Run</u>	<u>Pass</u>				
Nick Foles to Nelson Agholor		83T				
Nick Foles to Alshon Jeffery		52				
Nick Foles to Darren Sproles		37T				
Nick Foles to Darren Sproles		31				
Nick Foles to Dallas Goedert		24				
Nick Foles to Zach Ertz		23T				
Nick Foles to Zach Ertz		20				
TEXANS: 4 pass, 0 rush						
Description	<u>Run</u>	<u>Pass</u>				
Deshaun Watson to Vyncint Smith		35T				
Deshaun Watson to DeAndre Carter		24				
Deshaun Watson to Jordan Akins		22				
Deshaun Watson to D'Onta Foreman		20				

WEEK 17 - EAGLES at REDSKINS (12/30)						
EAGLES: 2 pass, 0 rush						
Description Run Pass						
Nick Foles to Dallas Goedert		25				
Nate Sudfeld to Nelson Agholor		22T				
REDSKINS: 1 pass, 0 rush						
<u>Description</u>	<u>Run</u>	<u>Pass</u>				
Josh Johnson to Josh Doctson		20				



Record: 1-1 **Head Coach: Doug Pederson**

1/6	W	16-15	at Chicago	62,462
1/13	L	14-20	at New Orleans	73,027

1/10 L 14	-20 6	it ivew of tear	13 70,027	
TEAM STATS		<u>EAGLES</u>	<u>0PP</u>	
Total First Down	S	36	42	
Rushing		4	12	
Passing		28	26	
Penalty		4	4	
3rd Down: Made	e/Att	8/20	13/31	
3rd Down Pct.		40.0%	41.9%	
4th Down: Made	e/Att	1/1	2/2	
4th Down Pct.		100.0%	100.0%	
Possession Avg.		26:29	33:31	
Total Net Yards		550	776	
Avg. Per Game		275.0	388.0	
Total Plays		111	134	
Avg. Per Play		5.0	5.8	
Net Yards Rushin	ng	91	202	
Avg. Per Game		45.5	101.0	
Total Rushes		39	49	
Net Yards Passin	ıg	459	574	
Avg. Per Game		229.5	287.0	
Sacked/Yards L	ost.	1/8	4/30	
Gross Yards		467	604	
Attempts/Compl	etions	71/43	81/54	
Completion Pct		60.6%	66.7%	
Had Intercepted	ł	4	1	
Punts/Average		10/46.7	9/41.9	
Net Punting Avg.		45.9	42.0	
Penalties/Yards		7/55	14/136	
Fumbles/Ball Lo	st	0/0	2/0	
Touchdowns		4	3	
Rushing		1	0	
Passing		3	3	
Returns		0	0	

<u>Rushing</u>	<u>No.</u>	<u>Yds</u>	Avg.	<u>Lg.</u>	<u>TD</u>
W.Smallwood	18	53	2.9	10	0
D.Sproles	16	25	1.6	10	0
N.Agholor	1	12	12.0	12	0
J.Adams	1	2	2.0	2	0
N.Foles	3	-1	-0.3	1t	1
Team	39	91	2.3	12	1
Opponents	49	202	4.1	36	0
Pocoiving	No	Vde	Ava	La	TD

opponents	47	202	4.1	30	U
Receiving	No.	<u>Yds</u>	Avg.	<u>Lg.</u>	<u>TD</u>
A.Jeffery	11	145	13.2	30	0
Z.Ertz	10	102	10.2	17	0
G.Tate	7	64	9.1	28	1
D.Sproles	5	35	7.0	14	0
N.Agholor	4	38	9.5	13	0
W.Smallwood	3	26	8.7	22	0
D.Goedert	2	20	10.0	10t	1
J.Matthews	1	37	37.0	37t	1
Team	43	467	10.9	37t	3
Opponents	54	604	11.2	45	3

Interceptions	No.	<u>Yds</u>	Avg.	<u>Lg.</u>	<u>TD</u>
C.LeBlanc	1	0	0.0	0	0
Team	1	0	0.0	0	0
Opponents	4	14	3.5	14	0

<u>Sacks</u>

71

71

81

N.Foles

Opponents

Team

B.Graham 1.5, M.Bennett 1.0, T.Jernigan 1.0, C.Long 0.5, Team: 4.0, Opp: 1.0

<u>Fumbles</u>								
Lost: None Total: 0 Opp. Recoveries: None Total: 0						l: 0		
Score By Qt	ore By Qtr. Q1 Q2 Q3 Q4 OT Pts.							
Team	17	0	7	6	0	30		
Opponents	0	16	7	12	0	35		
<u>Passing</u>	Att.	Cmp.	. Yd	<u>s.</u> (mp.%	Yds./At		

43

43

467 60.6%

604 66.7%

60.6%

467

Scoring	<u>TD</u>	<u>Ru.</u>	Rec.	Ret.	<u>PAT</u>	<u>FG</u>	<u>2pt.</u>	Saf.	Pts.
G.Tate	1	0	1	0					6
N.Foles	1	1	0	0					6
J.Matthews	1	0	1	0					6
J.Elliott	0	0	0	0	3/3	1/1			6
D.Goedert	1	0	1	0					6
Team	4	1	3	0	3/3	1/1			30
Opponents	3	0	3	0	2/2	5/7			35
2-Pt. Conversions: Team 0/1, Opponents: 0/1									

Field Goals (Game-by-Game)				
Elliott: [43G]				
Opps: (36G, 29G, 34G, 43B) (45G, 39G, 52WR)				

Field Goals	<u>1-19</u>	<u>20-29</u>	<u>30-39</u>	<u>40-49</u>	<u>50+</u>
J.Elliott	0/0	0/0	0/0	1/1	0/0
Team	0/0	0/0	0/0	1/1	0/0
Opponents	0/0	1/1	3/3	1/2	0/1

<u>Punting</u>	<u>No.</u>	<u>Yds</u>	<u>Avg.</u>	<u>Net</u>	<u>TB</u>	<u>In20</u>	<u>Lg.</u>	Blk.
C.Johnston	10	467	46.7	45.9	0	4	54	0
Team	10	467	46.7	45.9	0	4	54	0
Opponents	9	377	41.9	42.0	0	4	50	0

Punt Returns	<u>Ret.</u>	<u>FC</u>	<u>Yds</u>	<u>Avg.</u>	<u>Lg.</u>	<u>TD</u>
D.Sproles	1	3	-1	-1.0	0	0
Team	1	3	-1	-1.0	0	0
Opponents	3	6	8	2.7	8	0

Kick Returns	<u>No.</u>	<u>Yds</u>	Avg.	<u>Lg.</u>	<u>TD</u>
B.Scott	3	54	18.0	21	0
Team	3	54	18.0	21	0
Opponents	5	110	22.0	35	0

<u>Lg</u>

37t

37t

Sack

Lost

8

Rat.

70.6

70.6

95.9

TACKLES	11 by Jenkins at NO (1/13)				
TACKLES FOR LOSS	2 by 3 players				
Bennett at Chi. (1/6); Bradham at Chi. (1/6); Jenkins at (1/13)					
SACKS	1.0 by 2 players				
Bennett at Chi. (1/6); B.Gr	aham at NO (1/13)				
PASSES DEFENSED	3 by 2 players				
Maddox at Chi. (1/6); T.Sullivan at Chi. (1/6)					
INTERCEPTIONS	1 by LeBlanc at NO (1/13)				

NONE SPECIAL TEAMS TACKLES 2 by Deiondre' Hall at NO (1/13)

DEFENSIVE SINGLE-GAME BESTS

SPECIAL TEAMS
TACKLES (9)

FORCED FUMBLES

FUMBLE RECOVERIES

Deiondre' Hall	2
D.J. Alexander	1
Nathan Gerry	1
Dallas Goedert	1
Kamu Grugier-Hill	1
Cre'Von LeBlanc	1
LaRoy Reynolds	1
Tre Sullivan	1

BLOCKED KICKS (1)

Treyvon Hester (FG)

1 by **B.Graham** at NO (1/13)

DEFENSIVE STATISTICS										
<u>Player</u>	<u>Total</u>	<u>Solo</u>	Asst.	<u>TFL</u>	<u>Sacks</u>	QBP&H	<u>INT</u>	<u>PD</u>	<u>FF</u>	<u>FR</u>
Jenkins	18	13	5	2	0.0	0	0	0	0	0
Maddox	17	13	4	0	0.0	0	0	4	0	0
Bradham	16	13	3	2	0.0	1	0	2	0	0
C.Graham	16	9	7	0	0.0	0	0	0	0	0
Hicks	12	8	4	1	0.0	0	0	0	0	0
LeBlanc	11	8	3	0	0.0	0	1	3	0	0
Douglas	10	9	1	0	0.0	0	0	2	0	0
T.Sullivan	9	8	1	0	0.0	0	0	3	0	0
Bennett	7	6	1	3	1.0	4	0	0	0	0
Cox	7	4	3	1	0.0	5	0	0	0	0
B.Graham	5	4	1	1	1.5	4	0	0	1	0
Hawkins	4	3	1	0	0.0	0	0	0	0	0
Jernigan	4	2	2	1	1.0	3	0	0	0	0
Long	3	2	1	0	0.5	6	0	0	0	0
Ngata	2	1	1	0	0.0	1	0	0	0	0
Hester	1	1	0	0	0.0	0	0	0	0	0
Grugier-Hill	1	0	1	0	0.0	0	0	0	0	0
Reynolds	1	0	1	0	0.0	0	0	0	0	0
Totals	144	104	40	11	4.0	24	1	14	1	0
*Tackle totals a	lready	facto	r in sad	cks an	d TFLs	; QBP&	H = QE	3 Press	sures -	⊦ Hits

<u>TD</u>

6.6

7.5

TD%

4.2%

4.2%

3.7%

Int.

4

Int.%

5.6%

5.6%

1.2%



RED ZONE											
<u>Team</u>	<u>Total</u>	<u>TD</u>	<u>FG</u>	MFG	Dwn.	Fbl.	<u>INT</u>	Clk.	Pnt.	TD%	Score%
EAGLES	4	3	1	0	0	0	0	0	23	75.0	100.0
Opponents	5	2	3	0	0	0	0	0	23	40.0	100.0
				GO.	AL-T	0-G	0				
<u>Team</u>	<u>Total</u>	<u>TD</u>	FG	MFG	<u>Dwn.</u>	Fbl.	<u>INT</u>	Clk.	Pnt.	<u>TD%</u>	Score%
EAGLES	3	3	0	0	0	0	0	0	20	100.0	100.0
Opponents	2	2	0	0	0	0	0	0	14	100.0	100.0

EAGLES WEEKLY NFL RANKINGS							
		<u>OFFENSE</u>		<u>DEFENSE</u>			
<u>Week</u>	Rush	<u>Pass</u>	<u>Total</u>	Rush	Pass	<u>Total</u>	
Wild Card	8th	2nd	5th	2nd	8th	6th	
Divisional	12th	7th	11th	7th	11th	11th	

MOST FIRST DOWNS EARNED								
<u>Player</u>	<u>Rushing</u>	<u>Receiving</u>	<u>Total</u>					
Alshon Jeffery		8	8					
Zach Ertz		6	6					
Nelson Agholor	1	3	4					
Golden Tate		4	4					
Wendell Smallwood	1	2	3					
Darren Sproles	1	2	3					
Dallas Goedert		2	2					
Nick Foles	1		1					
Jordan Matthews		1	1					

LONGEST DRIVES						
	<u>EAGLES</u>	<u>OPPONENTS</u>				
MOST PLAYS:	12 at Chi. (1/6) 12-60-3:52 Touchdown	18 at NO (1/13) 18-92-11:29 Touchdown				
MOST YARDS:	83 at Chi. (1/6) 7-83-4:23 Touchdown	92 at NO (1/13) 18-92-11:29 Touchdown				
MOST TIME:	5:28 at Chi. (1/6) 10-50-5:28 Field Goal	11:29 at NO (1/13) 18-92-11:29 Touchdown				

LONGEST TOUCHDOWN DRIVES							
	<u>EAGLES</u>	<u>OPPONENTS</u>					
MOST PLAYS:	12 at Chi. (1/6) 12-60-3:52	18 at NO (1/13) 18-92-11:29					
MOST YARDS:	83 at Chi. (1/6) 7-83-4:23	92 at NO (1/13) 18-92-11:29					
MOST TIME:	5:14 at NO (1/13) 10-75-5:14	11:29 at NO (1/13) 18-92-11:29					

PENALTY BREAKDOWN										
Unit (Yards Lost)	Phi.	<u>Орр.</u>								
Total Penalties	7 (55)	14 (136)								
Offensive	2 (10)	7 (52)								
Defensive	4 (40)	5 (71)								
Special Teams	1 (5)	2 (13)								
First Downs Given Up	4	4								

REPLAY CHALLENGES									
Challenges No. Overturne									
EAGLES	0	0							
Opponents	0	0							



POSTSEASON GAME-BY-GAME TEAM STATS

	Ret	0	0	0			Ret	0	0
TDs	Pass	7	1	n		TDs	sseq	П	7
	цsnу	0	1	П			цsnу	0	0
ne	ьŦ	1	0	1		ne	PG.	3	0
Red Zone	ат	7	1	r		Red Zone	ат	0	7
	οN	٣	1	4			οN	3	7
Fumble	120J	0	0	0		Fumble	İSOJ	0	0
-	οN	0	0	0		\vdash	οN	0	7
Penalty	Yards	25	30	22		Penalty	Yards	52	84
Pe	οN	3	4	7		Pe	οN	3	11
6	тэИ	45.2	46.6	45.9		9	tэИ	40.7	44.7
Punting	ρνΑ	45.2	48.2	46.7		Punting	ρνΑ	40.5	44.7
۵	οN	2	2	10		Ā	οN	9	m
	TNI	2	2	4			TNI	0	1
	ЪЧ	625	.581	909.			'nЧ	909	.737
	dwoე	. 25	. 81	43			dwoე	. 92	. 28
<u>6</u>	ĦΑ	40	31	71		lg.	ñA	43	38
Passing	eross	566	201	467	229.5	Passing	eross	303	301
4						4		12 3	18 3
	Sacks	8 1	0 0	8 1			Sacks	2 1.	2 18
		8		6					
	19N	258	201	459			тэИ	291	283
Ę.	ρνΑ	1.8	3.1	2.3		jg.	ρνΑ	3.6	4.4
Rushing	Yards	42	49	91	45.5	Rushing	Yards	9	137
2	ĦА	23	16	39		2	ñA	18	31
s	ρνΑ	4.7	5.3	5.0		s	ρνΑ	5.7	5.9
tal Net Yds	Yards	300	250	550	5.0	al Net Yds	Yards	356	420
otal					275.				
Tol	Plays	64	47	111		Tot	Plays	63	71
Time	ssoq	30:48	22:10	26:29		Time	sso4	29:12	37:50
Dn.	ĦΑ	1	0	1			ħΑ	0	7
4th Dn.	vnoJ	П	0	п		4th Dn.	vnoJ	0	7
	ЪЧ	.462	.286	.400		٧n	tэЧ	.313	.533
3rd Down	₽₽¥	13	7	20		3rd Down	ñA	16	15
3.	vnoJ	9	2	8		3r	vnoJ	2	8
15	Pen	2	2	4		15	Pen	2	2
Dowr	Pass	17	11	28		Dowr	Pass	12	14
First Downs	цsnЯ	2	2	4		First Downs	Kush	c	6
	JetoT	21	15	36			JetoT	17	25
OFFENSE		at Chi	at NO	Totals		DEFENSE		at Chi	at NO
0		1/6	1/13			۵		1/6	1/13

20-PLUS YARD PLAYS WILD CARD - EAGLES AT BEARS (1/6)

EAGLES: 3 pass, 0 rush										
<u>Description</u>	<u>Run</u>	<u>Pass</u>								
Nick Foles to Alshon Jeffery		30								
Nick Foles to Golden Tate		28								
Nick Foles to Wendell Smallwood		22								
BEARS: 5 pass, 1 rush										
<u>Description</u>	<u>Run</u>	<u>Pass</u>								
Mitchell Trubisky to Allen Robinson II		45								
Mitchell Trubisky to Joshua Bellamy		34								
Mitchell Trubisky to Allen Robinson II		25								
Mitchell Trubisky to Anthony Miller		23								
Mitchell Trubisky to Allen Robinson II		22T								
Taylor Gabriel run	21									

20-PLUS YARD PLAYS DIVISIONAL - EAGLES AT SAINTS (1/13)

DIVISIONAL - EAGLES AT SAINTS (1/13)									
EAGLES: 2 pass, 0 rush									
Description	Run	<u>Pass</u>							
Nick Foles to Jordan Matthews		37T							
Nick Foles to Alshon Jeffery		30							
SAINTS: 7 pass, 1 rush	l								
Description	<u>Run</u>	<u>Pass</u>							
Drew Brees to Michael Thomas		42							
Mark Ingram run	36								
Drew Brees to Alvin Kamara		23							
Drew Brees to Michael Thomas		22							
Drew Brees to Michael Thomas		21							
Drew Brees to Ted Ginn		21							
Drew Brees to Michael Thomas		20							
Drew Brees to Michael Thomas		20							



	EAGLES INDIVIDUAL LEADERS											
<u>Date</u>	Орр	Pass Yds.	Rushing Yds.	Receptions	Receiving Yds.	<u>Touchdowns</u>	<u>Sacks</u>	<u>Tackles</u>				
1/6	at Chi	N.Foles - 266	D.Sproles - 21	A.Jeffery - 6	A.Jeffery - 82	2 Players - 1	M.Bennett - 1.0	2 Players - 8				
1/13	at NO	N.Foles - 201	W.Smallwood - 33	2 Players - 5	A.Jeffery - 63	2 Players - 1	B.Graham - 1.0	M.Jenkins - 11				

	OPPONENT INDIVIDUAL LEADERS											
<u>Date</u>	Opp Pass Yds. Rushing Yds. Receptions Receiving Yds. Touchdowns Sacks Tackles											
1/6	at Chi	M.Trubisky - 303	J.Howard - 35	A.Robinson - 10	A.Robinson - 143	A.Robinson - 1	L.Floyd - 1.0	R.Smith - 7				
1/13	at NO	M.Trubisky - 303 J.Howard - 35 A.Robinson - 10 A.Robinson - 143 A.Robinson - 1 L.Floyd - 1.0 F D.Brees - 301 A.Kamara - 71 M.Thomas - 12 M.Thomas - 171 2 Players - 1 NONE E										

	EAGLES THIRD-AND											
<u>Date</u>	<u>Opponent</u>	<u>1</u>	<u>2</u>	<u>3</u>	<u>4</u>	<u>5</u>	<u>6</u>	<u>7</u>	<u>8</u>	<u>9</u>	<u>10+</u>	<u>Total</u>
1/6	at Chi	0-0	0-1	0-1	0-0	1-1	1-2	0-1	1-3	2-2	1-2	6-13
1/13	at NO	1-1	0-0	0-0	0-1	0-0	0-0	1-1	0-2	0-1	0-1	2-7
Totals	5:	1-1	0-1	0-1	0-1	1-1	1-2	1-2	1-5	2-3	1-3	8-20
	100.0 0.0 0.0 100.0 50.0 50.0 20.0 66.7 33.3 40.0											

	OPPONENTS THIRD-AND											
<u>Date</u>	<u>Opponent</u>	<u>1</u>	<u>2</u>	<u>3</u>	<u>4</u>	<u>5</u>	<u>6</u>	<u>7</u>	<u>8</u>	<u>9</u>	<u>10+</u>	<u>Total</u>
1/6	at Chi	1-1	0-1	1-2	0-1	1-2	0-1	0-0	0-1	0-2	2-5	5-16
1/13	at NO	2-3	0-0	1-2	0-0	1-1	0-0	0-1	0-2	0-1	4-5	8-15
Totals	5:	3-4	0-1	2-4	0-1	2-3	0-1	0-1	0-3	0-3	6-10	13-31
		75.0	0.0	50.0	0.0	66.7	0.0	0.0	0.0	0.0	60.0	41.9

				E/	AGL	ES G	AME-I	BY-GA	ME	DRIV	ES				
							<u>Dri</u>	ves Ende	d By	<u>.</u>			Points	Points	<u>Drive</u> Efficiency
<u>Date</u>	Opponent	<u>Quarterback</u>	<u>Drives</u>	<u>TD</u>	<u>FG</u>	<u>MFG</u>	<u>Punt</u>	<u>Down</u>	<u>INT</u>	<u>FUM</u>	Safety	<u>Clock</u>	Yielded	Per Drive	
1/6	at Chi	Foles	11	2	1	0	5	0	2	0	0	1	16	1.46	27.3
1/13	at NO	Foles	10	2	0	0	5	0	2	0	0	1	14	1.40	20.0
	SEASON TOTALS														
		Foles	21	4	1	0	10	0	4	0	0	2	30	1.43	23.8
		TEAM	21	4	1	0	10	0	4	0	0	2	30	1.43	23.8
			0	PP	ON	ENTS	GAM	E-BY-0	BAM	E DR	IVES				
							<u>Dri</u>	ves Ende	d By	<u>.</u>			Points	Points	Drive
<u>Date</u>	Opponent	Quarterback	<u>Drives</u>	<u>TD</u>	FG	MFG	<u>Punt</u>	<u>Down</u>	<u>INT</u>	<u>FUM</u>	Safety	Clock	Yielded	Per Drive	Efficiency
1/6	at Chi	Trubisky	11	1	3	1	6	0	0	0	0	0	15	1.36	36.4
1/13	at NO	Brees	10	2	2	1	3	0	1	0	0	1	20	2.00	40.0
	CEACON TOTAL C														

	TAKEAWAYS										
<u>Date</u>	<u>Opponent</u>	<u>Turnover</u>	Starting L.O.S.	Point of Turnover	Resulting L.O.S	<u>Quarter</u>	Result (Points)				
1/6	at Chi	NONE									
1/13	at NO	C.LeBlanc INT (D.Brees)	NO 35	PHI 24	PHI 24	1	Touchdown (7)				

Totals: 1 takeaways resulting in 7 points

		GIVEA	WAYS				
<u>Date</u>	<u>Opponent</u>	<u>Turnover</u>	Starting L.O.S.	Point of Turnover	Resulting L.O.S	<u>Quarter</u>	Result (Points)
1/6	at Chi	N.Foles INT (R.Smith)	CHI 40	CHI 35	CHI 35	2	Field Goal (3)
		(TB) - N.Foles INT (A.Amos)	CHI 21	End Zone	CHI 20	2	Punt (0)
1/13	at NO	N.Foles INT (M.Lattimore)	PHI 48	NO 21	NO 21	2	Touchdown (7)
		N.Foles INT (M.Lattimore)	NO 27	NO 19	NO 33	4	Clock (0)
Totale	. / aivoawa	vs resulting in 10 points					

Totals: 4 giveaways resulting in 10 points

L.O.S. - Line of scrimmage, * - Red zone play, + - Touchdown return, (ST) - Special teams play, (TB) - Touchback, (OFF) - Offensive Recovery



TEAM

Won in Overtime

Eagles: 11/8/15 - at Dal., 33-27 **Opponent:** 12/9/18 - at Dal., 23-29

Won by Scoring in Last Two Minutes of Regulation

Eagles: 1/6/19 - at Chi., 16-15 (winning TD at 0:56)
Opponent: 10/21/18 - vs. Car., 17-21 (winning TD at 1:22)

Tied Game by Scoring in the Last Two Minutes

Eagles: 12/9/18 - loss at Dal., 23-29 (tied score at 1:39 to force OT) **Opponent:** 11/8/15 - win at Dal., 33-27 OT (tied game at 0:02)

Won in Prime Time

Eagles: 12/16/18 - at LAR, 30-23 **Opponent:** 11/11/18 - vs. Dal., 20-27

Shutout

Eagles: 12/30/18 - at Was., 24-0 **Opponent:** 12/31/17 - vs. Dal., 0-6

Won by 20-or-more Points

Eagles: 12/30/18 - at Was., 24-0 Opponent: 11/18/18 - at NO, 7-48

Won After Trailing by 20-or-More Points

Eagles: 12/19/10 - at NYG, 38-31 (NYG ahead 31-10 in 4th quarter) **Opponent:** 10/2/11 - vs. SF, 23-24 (PHI ahead 23-3 in 3rd quarter)

Held a 28-or-More Point Lead

Eagles: 1/21/18 - win vs. Min., 38-7 **Opponent:** 11/18/18 - loss at NO, 7-48

Held a 21-or-More Point Lead

Eagles: 12/30/18 - win at Was., 24-0 **Opponent:** 11/18/18 - loss at NO, 7-48

Held a 17-or-More Point Lead

Eagles: 12/30/18 - win at Was., 24-0 **Opponent:** 11/18/18 - loss at NO, 7-48

Scored 20-or-More Points in a Quarter

Eagles: 10/8/17 - win vs. Ari., 34-7 (21, 1st Q) **Opponent:** 10/21/18 - loss vs. Car., 17-21 (21, 4th Q)

Scored 20-or-More Points in a Half

Eagles: 12/9/18 - loss at Dal., 23-29 (23, 2nd half) **Opponent:** 11/18/18 - loss at NO, 7-48 (24, 1st & 2nd half)

Held Opponent without a Touchdown

Eagles: 12/30/18 - win at Was., 24-0 **Opponent:** 12/31/17 - loss vs. Dal., 0-6

Touchdowns Scored by Offense and Defense

Eagles: 1/21/18 - win vs. Min., 38-7 (4 offense, 1 defense) **Opponent:** 10/7/18 - loss vs. Min., 21-23 (1 offense, 1 defense)

Touchdowns by Offense, Defense and Special Teams

Eagles: 12/6/15 - win at NE, 35-28 (2 offense, 1 defense, 2 ST) **Opponent:** 11/16/14 - loss at GB, 53-20 (4 off., 2 def., 1 ST)

No Turnovers

Eagles: 11/25/18 - win vs. NYG, 25-22 **Opponent:** 1/6/19 - win at Chi., 16-15

Touchdown Scored on First Drive

Eagles: 1/13/19 - loss at NO, 14-20 **Opponent:** 11/25/18 - win vs. NYG, 25-22

Successful Two-Point Conversion

Eagles: 12/3/18 - G.Tate pass from C.Wentz vs. Was.

Opponent: 10/21/18 - J.Wright pass from C.Newton vs. Car.

Failed Two-Point Conversion Attempt

Eagles: 1/6/19 - W.Smallwood run short of goaline at Chi.

Opponent: 1/6/19 - M.Trubisky pass to T.Gabriel short of goaline at Chi.

TOTAL OFFENSE

500-or-More Total Net Yards of Offense

Eagles: 12/23/18 - vs. Hou. (519; 57 rushing, 471 passing) **Opponent:** 12/9/18 - at Dal. (576; 142 rushing, 434 passing)

400-or-More Total Net Yards of Offense

Eagles: 12/23/18 - vs. Hou. (519; 57 rushing, 471 passing)
Opponent: 1/13/19 - at NO (420; 137 rushing, 283 passing)

RUSHING

300-or More Net Yards Rushing by Team

Eagles: 9/3/00 - at Dal. (306) **Opponent:** 9/25/60 - vs. Cle. (329)

200-or-More Net Yards Rushing by Team

Eagles: 11/19/17 - at Dal. (215) **Opponent:** 10/16/16 - at Was. (230)

Individual 200-Yard Rushing Game

Eagles: 12/8/13- LeSean McCoy (29-217-2TDs) vs. Det. **Opponent:** 11/22/15 - Doug Martin (27-235-0TDs) vs. TB

Individual 150-Yard Rushing Game

Eagles: 11/27/14 - LeSean McCoy (25-159-1TD) at Dal. **Opponent:** 11/11/18 - Ezekiel Elliott (19-151-1TD) vs. Dal.

Individual 100-Yard Rushing Game

Eagles: 10/1/17 - LeGarrette Blount (16-136) at LAC **Opponent:** 12/9/18 - Ezekiel Elliott (28-113) at Dal.

Two 100-Yard Rushers in the Same Game

Eagles: 12/22/13 - L.McCoy (18-133-2TDs) & B.Brown (9-115-1TD) vs. Det. **Opponent:** 10/30/05 - M.Anderson (21-126-1TD) and T.Bell (14-107-2TDs) at Den.

Consecutive 100-Yard Rushing Games

Eagles: 11/23/14-11/27/14 - L.McCoy (21-130-1TD) vs. Ten. &

(25-159-1TD) at Dal.

Opponent: 11/11/18-11/18/18 - E.Elliott (19-151-1TD) vs. Dal.; M.Ingram (16-103-2TDs) at NO; S.Barkley (13-101-1TD) vs. NYG

Combined 200-Yards Rushing by Two Players

Eagles: 12/22/13 - 248 by L.McCoy (18-133-2TDs) & B.Brown (9-

115-1TD) vs. Det.

Opponent: 11/20/15 - 187 by D.Johnson (29-187-3TDs) &

K.Williams (6-34-0TDs) vs. Ari.



Individual with 30-or-More Carries

Eagles: 9/9/13 - LeSean McCoy (31-184-1TD) at Was. **Opponent:** 12/14/14 - DeMarco Murray (31-81-2TD) vs. Dal.

Individual with 25-or-More Carries

Eagles: 11/27/14 - LeSean McCoy (25-159-1TD) at Dal. **Opponent:** 12/9/18 - Ezekiel Elliott (28-113) at Dal.

Rushing Play of 80-or-More Yards

Eagles: 10/1/00 - 85t by Brian Mitchell vs. Atl.

Opponent: 12/3/18 - 90t by Adrian Peterson vs. Was.

Rushing Play of 60-or-More Yards

Eagles: 11/19/17 - 71 by Jay Ajayi at Dal.

Opponent: 12/3/18 - 90t by Adrian Peterson vs. Was.

Rushing Play of 40-or-More Yards

Eagles: 11/19/17 - 71 by Jay Ajayi at Dal.

Opponent: 12/3/18 - 90t by Adrian Peterson vs. Was.

Individual with Three-or-More Rushing Touchdowns

Eagles: 12/18/11 - LeSean McCoy (18-102-3TDs) vs. NYJ **Opponent:** 12/20/15 - David Johnson (29-187-3TDs) vs. Ari.

Individual with Two-or-More Rushing Touchdowns

Eagles: 12/16/18 - Wendell Smallwood (10-48-2TDs) at LAR **Opponent:** 12/23/18 - Deshaun Watson (8-49-2TDs) vs. Hou.

PASSING

400 Net Yards Passing by Team

Eagles: 12/23/18 - vs. Hou. (462) **Opponent:** 12/9/18 - at Dal. (434)

300 Net Yards Passing by Team

Eagles: 12/23/18 - vs. Hou. (462) **Opponent:** 12/16/18 - at LAR (325)

Individual with 50-or-More Pass Attempts

Eagles: 9/30/18 - Carson Wentz (50-33-348-0-2TDs) at Ten. **Opponent:** 12/16/18 - Jared Goff (53-35-339-1-0TDs) at LAR

Individual with 40-or-More Pass Attempts

Eagles: 1/6/19 - Nick Foles (40-25-266-2-2TDs) at Chi.
Opponent: 1/6/19 - Mitchell Trubisky (43-26-303-0-1TD) at Chi.

Individual with 30-or-More Pass Completions

Eagles: 12/23/18 - Nick Foles (49-35-471-1-4TDs) vs. Hou. **Opponent:** 12/16/18 - Jared Goff (53-35-339-1-0TDs) at LAR

Individual with 25-or-More Pass Completions

Eagles: 1/6/19 - Nick Foles (40-25-266-2-2TDs) at Chi. **Opponent:** 1/13/19 - Drew Brees (38-28-301-1-2TDs) at NO

Individual 300-Yard Passing Game

Eagles: 12/23/18 - Nick Foles (49-35-471-1-4TDs) vs. Hou. **Opponent:** 1/13/19 - Drew Brees (38-28-301-1-2TDs) at NO

Consecutive 300-Yard Passing Games

Eagles: 1/21/18 - 2/4/18 - Nick Foles (33-26-352-0-3TDs) vs. Min.

& (43-28-373-1-3TDs) at NE

Opponent: 1/6/19 - 1/13/19 - Mitchell Trubisky (43-26-303-0-1TD)

at Chi. & Drew Brees (38-28-301-1-2TDs) at NO

Individual with Four-or-More Touchdown Passes

Eagles: 12/23/18 - Nick Foles (49-35-471-1-4TDs) vs. Hou. **Opponent:** 9/16/18 - Ryan Fitzpatrick (33-27-402-1-4TDs) at TB

Individual with Three-or-More Touchdown Passes

Eagles: 12/23/18 - Nick Foles (49-35-471-1-4TDs) vs. Hou. **Opponent:** 12/9/18 - Dak Prescott (54-42-455-2-3TDs) at Dal.

No Sacks Allowed

Eagles: 1/13/19 - at NO (31 attempts - Nick Foles)
Opponent: 9/24/17 - vs. NYG (47 attempts - Eli Manning)

RECEIVING

Individual with 10-or-more Receptions

Eagles: 12/23/18 - Zach Ertz (12-110-2TDs) vs. Hou. **Opponent:** 1/13/19 - Michael Thomas (12-171-1TD) at NO

Individual with 150-Yard Receiving Game

Eagles: 12/16/18 - Alshon Jeffery (8-160) at LAR

Opponent: 1/13/19 - Michael Thomas (12-171-1TD) at NO

Individual with 100-Yard Receiving Game

Eagles: 12/23/18 - Nelson Agholor (5-116-1TD) & Zach Ertz (12-

110-2TDs) vs. Hou.

Opponent: 1/13/19 - Michael Thomas (12-171-1TD) at NO

Two-or-More 100-Yard Receivers in the Same Game

Eagles: 12/23/18 - Nelson Agholor (5-116-1TD) & Zach Ertz (12-

110-2TDs) vs. Hou.

Opponent: 2/4/18 - D.Amendola (8-152), C.Hogan (6-128-1TD) &

R.Gronkowski (9-116-2TDs)

Consecutive 100-Yard Receiving Games

Eagles: 9/30/18-10/7/18 - Zach Ertz (10-112) at Ten. & (10-110-

1TD) vs. Min.

Opponent: 1/6/19-1/13/19 - Allen Robinson II (10-143-1TD) at Chi.

& Michael Thomas (12-171-1TD) at NO

Individual with Three-or-More TD Receptions

Eagles: 11/3/13 - Riley Cooper (5-139-3TDs) at Oak. **Opponent:** 12/9/18 - Amari Cooper (10-217-3TDs) at Dal.

Individual with Two-or-More TD Receptions

Eagles: 12/30/18 - Nelson Agholor (5-40-2TDs) at Was. **Opponent:** 12/9/18 - Amari Cooper (10-217-3TDs) at Dal.

Pass Play of 80-or-More Yards

Eagles: 12/23/18 - 83t, Nick Foles to Nelson Agholor vs. Hou. **Opponent:** 12/11/16 - 80t, Kirk Cousins to DeSean Jackson vs. Was.

Pass Play of 60-or-More Yards

Eagles: 12/23/18 - 83t, Nick Foles to Nelson Agholor vs. Hou. **Opponent:** 12/9/18 - 75t, Dak Prescott to Amari Cooper at Dal.

Pass Play of 40-or-More Yards

Eagles: 12/23/18 - 83t, Nick Foles to Nelson Agholor & 52, Nick

Foles to Alshon Jeffery vs. Hou.

Opponent: 1/13/19 - 42, Drew Brees to Michael Thomas at NO



NOTABLE OFFENSIVE COMBINATIONS

Led Team in Rushing & Receiving Yds. in Same Game

Eagles: 12/30/12 - LeSean McCoy (10-45 rush, 5-61 rec.) at NYG **Opponent:** 12/16/18 - Todd Gurley (12-48-2TDs rush, 10-76 rec.) at

LAR

100-Yard Rusher & Receiver in the Same Game

Eagles: 11/27/14 - LeSean McCoy (25-159-1TD rush) & Jeremy

Maclin (8-108 rec.) at Dal.

Opponent: 12/9/18 - Ezekiel Elliott (28-113 rush) & Amari Cooper

(10-217-3TDs rec.) at Dal.

100-Yard Rusher, 100-Yard Receiver & 300-Yard Passer in the Same Game

Eagles: 9/23/07 - Brian Westbrook (14-110-2TDs rush & 5-111-1TD rec.), Kevin Curtis (11-221-3TDs rec.) & Donovan McNabb (26-21-381-0-4TDs) vs. Det.

Opponent: 12/9/18 - Ezekiel Elliott (28-113 rush), Amari Cooper (10-217-3TDs rec.) & Dak Prescott (54-42-455-2-3TDs) at Dal.

Individual with at Least One Rushing and Receiving Touchdown in the Same Game

Eagles: 11/5/17 - Corey Clement (12-51-2TDs rush, 1-15-1TD rec.)

vs. Den.

Opponent: 11/25/18 - Saquon Barkley (13-101-1TD rush, 7-41-1TD

rec.) vs. NYG

Individual with at Least One Rushing Touchdown and One Touchdown Pass in the Same Game

Eagles: 1/13/19 - Nick Foles (31-18-201-2-1TD passing, 2-0-1TD

rush) at NU

Opponent: 12/23/18 - Deshaun Watson (40-29-339-0-2TDs passing,

8-49-2TDs rush) vs. Hou.

Individual with at Least One Passing Touchdown and One Receiving Touchdown in the Same Game

Eagles: 2/4/18 - Nick Foles (43-28-373-1-3TD passes, 1-1-1TD

receiving) at NE

Opponent: 11/20/16 - Russell Wilson (31-18-272-0-1TD pass,

1-15-1TD receiving) at Sea.

DEFENSE

Held Opponent Under 200 Yards Total Offense

Eagles: 12/30/18 - at Was. (89; 21 rushing, 68 passing) **Opponent:** 12/7/14 - vs. Sea. (139; 57 rushing, 82 passing)

Held Opponent Under 300 Yards Total Offense

Eagles: 12/30/18 - at Was. (89; 21 rushing, 68 passing) **Opponent:** 1/13/19 - at NO (250; 49 rushing, 201 passing)

Held Opponent Under 50 Yards Rushing

Eagles: 12/30/18 - at Was. [21] **Opponent:** 1/13/19 - at NO [49]

Held Opponent Under 75 Yards Rushing

Eagles: 1/6/19 - at Chi. (65) Opponent: 1/13/19 - at NO (49)

Held Opponent Under 100 Yards Rushing

Eagles: 1/6/19 - at Chi. (65) Opponent: 1/13/19 - at NO (49)

Held Opponent Under 100 Net Yards Passing

Eagles: 12/30/18 - at Was. [68] **Opponent:** 12/7/14 - vs. Sea. [82]

Held Opponent Under 150 Net Yards Passing

Eagles: 12/30/18 - at Was. [68] **Opponent:** 9/6/18 - vs. Atl. [119]

Interception Return for a Touchdown

Eagles: 1/21/18 - P.Robinson, 50 yards (QB C.Keenum) vs. Min. **Opponent:** 9/10/17 - R.Kerrigan, 24 yards (QB C.Wentz) at Was.

Individual with Three-or-More Interceptions

Eagles: 10/16/11 - K.Coleman (3) at Was. (QB R.Grossman) **Opponent:** 12/2/07 - L.Tatupu (3) vs. Sea. (QB A.J. Feeley)

Individual with Two-or-More Interceptions

Eagles: 1/1/17 - J.Hicks (2) vs. Dal. (QB M.Sanchez) **Opponent:** 1/13/19 - M.Lattimore (2) at NO (QB N.Foles)

Fumble Recovered for Touchdown

Eagles: 12/25/17 - D.Barnett 23-yard return of J.Richard fumble

vs. Oak.

Opponent: 10/7/18 - L.Joseph 64-yard return of C.Wentz fumble

(forced by S.Weatherly) vs. Min.

Safety Scored

Eagles: 9/11/16 - R.Griffin III aborted snap. Cameron Erving credited with fumble on high snap, ball out of bounds in end zone Opponent: 11/23/08 - S.Rocca punt blocked by J.McClain out of bounds in end zone at Bal.

1/11/09 - Intentional grounding penalty enforced on

D.McNabb in end zone (NFC-D) at NYG

Seven-or-More Sacks by Team

Eagles: 11/10/14 - vs. Car. (9) **Opponent:** 11/5/12 - at NO (7)

Six-or-More Sacks by Team

Eagles: 10/23/16 - vs. Min. (6) **Opponent:** 9/17/17 - at KC (6)

Five-or-More Sacks by Team

Eagles: 10/11/15 - vs. NO (5) **Opponent:** 9/23/18 - vs. Ind. (5)

Individual with Three-or-More Sacks

Eagles: 12/30/18 - F.Cox (3.0 sacks of J.Johnson) at Was. **Opponent:** 9/17/17 - C.Jones (3.0 sacks of C.Wentz) at KC

Individual with Two-or-More Sacks

Eagles: 12/30/18 - F.Cox (3.0 sacks of J.Johnson) at Was. **Opponent:** 9/23/18 - D.Leonard (2.0 sacks of C.Wentz) vs. Ind.

SPECIAL TEAMS

Kickoff Return for a Touchdown

Eagles: 10/23/16 - Josh Huff, 98 yards vs. Min. **Opponent:** 12/8/13 - Jeremy Ross, 98 yards vs. Det.

Kickoff Return for a Touchdown to Start a Game

Eagles: 11/23/14 - Josh Huff, 107 yards vs. Ten.

Opponent: 10/12/03 - Randal Williams, 37 yards at Dal.



Punt Return for a Touchdown

Eagles: 12/6/15 - Darren Sproles, 83 yards at NE **Opponent:** 9/19/16 - Eddie Royal, 65 yards at Chi.

Blocked Punt Recovered for Touchdown

Eagles: 12/6/15 - N.Goode returned R.Allen's blocked punt

(blocked by C.Maragos) 24 yards at NE

Opponent: 12/10/17 - B.Countess returned D.Jones' blocked punt

(blocked by M.Thomas) 16 yards at LAR

Blocked Punt

Eagles: 12/17/17 - K.Grugier-Hill blocked punt by B.Wing at NYG **Opponent:** 12/10/17 - B.Countess returned D.Jones' blocked punt

(blocked by M.Thomas) 16 yards at LAR

Blocked PAT

Eagles: 12/17/17 - D.Barnett, PAT attempt by A.Rosas at NYG **Opponent:** 12/13/09 - F.Robbins, PAT attempt by D.Akers vs. NYG

Missed (not blocked) PAT

Eagles: 12/23/18 - Jake Elliott vs. Hou.

Opponent: 12/23/18 - Ka'imi Fairbairn vs. Hou.

Blocked Field Goal

Eagles: 1/6/19 - T.Hester, 43-yd attempt by C.Parkey at Chi. **Opponent:** 11/6/16 - J.Pierre-Paul, 40-yd attempt by C.Sturgis at NYG

Blocked Field Goal returned for a TD

Eagles: 10/23/05 - Matt Ware, 65-yd. return after Quintin Mikell

blocked a 40-yd. att. by Nate Kaeding vs. SD

Opponent: 12/7/08 - Kevin Dockery, 71-yd. return after Justin Tuck

blocked a 32-yd. att. by D.Akers at NYG

Individual with Five-or More Field Goals

Eagles: 11/23/14 - Cody Parkey (5-6) vs. Ten. **Opponent:** 10/27/13 - Josh Brown (5-5) vs. NYG

Individual with Four-or More Field Goals

Eagles: 10/1/17 - Jake Elliott (4-4) at LAC **Opponent:** 10/28/18 - Josh Lambo (4-4) at Jax.

Successful Onsides Kick

Eagles: 9/17/17 - J.Elliott kick recovered by T.Burton at KC (4th Q) **Opponent:** 12/6/15 - S.Gostkowski kick recovered by R.Melvin at

NE (4th Q)

Failed Onsides Kick Attempt

Eagles: 10/7/18 - J.Elliott kick recovered by A.Thielen vs. Min. (4th Q) **Opponent:** 11/5/17 - B.McManus kick recovered by T.Burton vs.

Den. (4th Q)

Touchdown off of Fake Field Goal

Eagles: 12/24/1989 - C.Carter 22-yard pass from R.Ruzek vs. Pho. **Opponent:** 12/20/1998 - Holder E.Bjornson 7-yard run at Dal.

Touchdown off of Fake Punt

Eagles: 9/29/02 - B.Dawkins 57 yard pass from B.Mitchell vs. Hou.

Opponent: N/A

2018	GAMI	E-BY-G	AME S	TARTER	S	

	OFFENSE											
	ÓВ	RB	WR	WR	WR/TE	TE	TE	LT	LG	C	RG	RT
Ati	Foles	Ajayi	Wallace	Agholor	Carter	Ertz		Peters	Wisniewski	Kelce	Brooks	Johnson
@TB	Foles	Ajayi	Wallace	Agholor	Aiken	Ertz		Peters	Wisniewski	Kelce	Brooks	Johnson
Ind	Wentz	Smallwood	Agholor		Perkins	Ertz	Goedert	Peters	Wisniewski	Kelce	Brooks	Johnson
@Ten	Wentz	Ajayi	Jeffery	Agholor		Ertz	Goedert	Peters	Wisniewski	Kelce	Brooks	Johnson
Min	Wentz	Ajayi	Jeffery	Agholor	Matthews	Ertz		Peters	Seumalo	Kelce	Brooks	Johnson
@NYG	Wentz	Smallwood	Jeffery	Agholor		Ertz	Goedert	Peters	Seumalo	Kelce	Brooks	Johnson
Car	Wentz	Smallwood	Jeffery	Agholor		Ertz	Goedert	Peters	Seumalo	Kelce	Brooks	Johnson
@Jax	Wentz	Smallwood	Jeffery	Agholor	Matthews	Ertz		Peters	Seumalo	Kelce	Brooks	Johnson
Dal	Wentz	Smallwood	Jeffery	Agholor	Matthews	Ertz		Peters	Seumalo	Kelce	Brooks	Vaitai
@NO	Wentz	Adams	Jeffery	Agholor		Ertz	Goedert	Peters	Seumalo	Kelce	Brooks	Johnson
NYG	Wentz	Adams	Jeffery	Agholor	Tate	Ertz		Peters	Seumalo	Kelce	Brooks	Johnson
Was	Wentz	Adams	Jeffery	Agholor		Ertz	Goedert	Peters	Seumalo	Kelce	Brooks	Johnson
@Dal	Wentz	Adams	Jeffery	Agholor		Ertz	Goedert	Peters	Seumalo	Kelce	Brooks	Johnson
@LAR	Foles	Adams	Jeffery	Agholor		Ertz	Goedert	Peters	Wisniewski	Kelce	Brooks	Johnson
Hou	Foles	Sproles	Jeffery	Agholor	Tate	Ertz		Peters	Wisniewski	Kelce	Brooks	Johnson
@Was	Foles	Smallwood	Jeffery	Agholor	Tate	Ertz		Peters	Wisniewski	Kelce	Brooks	Johnson
						PLAY	OFFS					
@Chi	Foles	Smallwood	Jeffery	Agholor	Tate	Ertz		Peters	Seumalo	Kelce	Brooks	Johnson
@N0	Foles	Sproles	Jeffery	Agholor	Tate	Ertz		Peters	Seumalo	Kelce	Brooks	Johnson

	DEFENSE											
	DE	DT	DT	DE	OLB	MLB	OLB/DB	СВ	СВ	CB/S	s	S
Ati	B. Graham	Cox	Vaeao	Barnett		Hicks	Gerry	Darby	Mills	C. Graham	Jenkins	McLeod
@TB	B. Graham	Cox	Ngata	Barnett	Bradham	Hicks	Grugier-Hill	Darby	Mills		Jenkins	McLeod
Ind	B. Graham	Cox	Ngata	Barnett	Bradham	Hicks	Grugier-Hill	Darby	Mills		Jenkins	McLeod
@Ten	B. Graham	Cox	Ngata	Barnett	Bradham	Hicks	Grugier-Hill	Darby	Mills		Jenkins	C. Graham
Min	B. Graham	Cox	Vaeao	Bennett	Bradham	Hicks	Grugier-Hill	Darby	Mills		Jenkins	Maddox
@NYG	B. Graham	Cox	Vaeao	Bennett	Bradham	Hicks		Darby	Mills	Jones	Jenkins	Maddox
Car	B. Graham	Cox	Hester	Barnett	Bradham	Hicks		Darby	Mills	McDougle	Jenkins	Maddox
@Jax	B. Graham	Cox	Ngata	Bennett	Bradham	Hicks	Grugier-Hill	Darby	Mills		Jenkins	Maddox
Dal	B. Graham	Cox	Ngata	Bennett	Bradham	Hicks		Darby	Douglas	Maddox	Jenkins	T. Sullivan
@NO	B. Graham	Cox	Ngata	Bennett	Bradham	Hicks		Jones	Douglas	Maddox	Jenkins	C. Graham
NYG	B. Graham	Cox	Jernigan	Bennett	Gerry	Bradham	Grugier-Hill	C. Sullivan	Bausby		Jenkins	C. Graham
Was	B. Graham	Cox	Ngata	Bennett		Bradham	Grugier-Hill	Jones	Douglas	LeBlanc	Jenkins	C. Graham
@Dal	B. Graham	Cox	Ngata	Bennett		Bradham	Grugier-Hill	Jones	Douglas	LeBlanc	Jenkins	C. Graham
@LAR	B. Graham	Cox	Ngata	Bennett		Bradham	Grugier-Hill	Maddox	Douglas	LeBlanc	Jenkins	C. Graham
Hou	B. Graham	Cox	Jernigan	Bennett	Bradham	Hicks	Grugier-Hill	Maddox	Douglas		Jenkins	C. Graham
@Was	B. Graham	Cox	Jernigan	Bennett	Bradham	Hicks		Maddox	Douglas	LeBlanc	Jenkins	C. Graham
						PLAY	OFFS					
@Chi	B. Graham	Cox	Jernigan	Bennett	Bradham	Hicks	Grugier-Hill	Maddox	Douglas		Jenkins	C. Graham
@NO	B. Graham	Cox	Ngata	Bennett	Bradham		T. Sullivan	Maddox	Douglas	LeBlanc	Jenkins	C. Graham

2018 PARTICIPATION CHART



DI AVED	Ant	⊖TD.	land	⊘T on	Min	ONIVO.	0	@ Jav	D-I	⊖N0	NVO	Was	@B-I	GLAD	lle	OW	0.70	- 10	DND
PLAYER	Ati	@TB	Ind	@Ten	Min	@NYG	Car	@Jax	Dal	@NO	NYG	Was	@Dal	@LAR	Hou	@Was	G/S	IA	DNP
Adams, Josh	PS	PS	Р	Р	Р	P	Р	Р	Р	RB	RB	RB	RB	RB	Р	Р	14/5		
Agholor, Nelson Aiken Kamar	WR X	WR WR	WR P	WR P	WR P	WR P	WR X	WR X	16/16 5/1										
Ajayi, Jay	P	RB	IA	RB	RB	IR	- ^ IR	IR	4/3	1									
Alexander, D.J.	P	P	P	P	P	IA	IA	P	P	P	P	P	P	P	IA	IA	12/0	4	
Barnett, Derek	DE	DE	DE	DE	IA	DE	DE	İR	İR	İR	İR	İR	İR	IR	IR	IR	6/6	1	
Bausby, De'Vante	Х	Х	Х	Х	Χ	Х	Х	Χ	PS	Р	СВ	Р	Р	Р	Р	Х	6/1		
Bello, B.J.	Х	Х	Х	Х	Χ	Х	PS	Р	Р	Р	3/0								
Bennett, Michael	Р	Р	Р	Р	DE	Р	Р	DE	DE	16/10									
Bouka, Elie	IR	IR	IR	IR	IR	IR	IR	IR	IR	IR	IR	IR	IR	IR	IR	IR	0/0		
Bradham, Nigel	SUSP	LB	LB	LB	LB	LB	LB	LB	LB	LB	LB	LB	LB	LB	LB	LB	15/15		
Brooks, Brandon Carter, DeAndre	RG WR	RG P	RG PS	RG P	RG P	RG P	RG P	RG P	RG X	RG X	RG X	RG X	RG X	RG X	RG X	RG X	16/16 7/1		
Clement, Corey	P	P	P	IA	DNP	P	P	P	P	^ 	P	P	P	IR	IR	IR	11/0	1	1
Cox, Fletcher	DT	DT	DT	DT	DT	DT	DT	DT	DT	DT	DT	DT	DT	DT	DT	DT	16/16		
Darby, Ronald	CB	CB	CB	CB	CB	CB	CB	CB	CB	IR	IR	IR	IR	IR	IR	IR	9/9		
Douglas, Rasul	Р	Р	Р	Р	Р	Р	Р	Р	СВ	СВ	Р	СВ	СВ	СВ	СВ	СВ	16/7		
Elliott, Jake	Р	Р	Р	Р	Р	Р	Р	Р	Р	Р	Р	Р	Р	Р	Р	Р	16/0		
Ertz, Zach	TE	TE	TE	TE	TE	TE	TE	TE	TE	TE	TE	TE	TE	TE	TE	TE	16/16		
Foles, Nick	QB	QB	DNP	DNP	DNP	DNP	DNP	DNP	DNP	DNP	DNP	DNP	DNP	QB	QB	QB	5/5		11
Gerry, Nathan	LB	P P	P P	P P	P P	IA P	IA P	IA D	P P	P P	LB	P P	P P	P P	P P	Р	13/2	3	
Gibson, Shelton Goedert. Dallas	P P	P	TE	TE	P	TE	TE	P P	P	TE	P P	TE	TE	TE	P	IA P	15/0 16/8	1	
Graham, Brandon	DE	DE	DE	DE	DE	DE	DE	DE	DE	DE	DE	DE	DE	DE	DE	DE	16/16		
Graham, Corey	S	P	P	S	P	IA	IA	IA	P	S	S	S	S	S	S	S	13/9	3	
Grugier-Hill, Kamu	P	LB	LB	LB	LB	Р	Р	LB	P	P	LB	LB	LB	LB	LB	P	16/10		
Hall, Daeshon	Х	Х	Х	Χ	Χ	Χ	Χ	Χ	Х	Χ	Χ	Χ	Х	Р	Р	Р	3/0		
Hall, Deiondre'	SUSP	Р	Р	Р	Р	Р	Р	Р	IA	IA	Р	Р	Р	Р	Р	Р	13/0	2	
Hawkins, Josh	X	X	X	X	X	X	X	X	X	X	X	X	X	PS	PS	Р	1/0		
Hector, Bruce	Р	Р	Р	Р	PS	PS	Р	Р	PS	PS	PS	PS	Р	Р	Р	IA	9/0	1	
Hester, Treyvon Hicks. Jordan	X LB	PS LB	PS LB	PS LB	P LB	P LB	DT LB	P LB	P LB	P LB	P IA	P IA	P IA	P IA	P LB	P LB	11/1 12/12		
Hollins, Mack	IR	IR	IR	IR	IR	IR	IR	IR	IR	IR	IR	IR	IR	IR	IR	IR	0/0		
Jeffery, Alshon	IA	IA	IA	WR	WR	WR	WR	WR	WR	WR	WR	WR	WR	WR	WR	WR	13/13	3	
Jenkins, Malcolm	S	S	S	S	S	S	S	S	S	S	S	S	S	S	S	S	16/16		
Jernigan, Tim	NFI	NFI	NFI	NFI	NFI	NFI	NFI	NFI	NFI	NFI	DT	DNP	IA	IA	DT	DT	3/3	2	1
Johnson, Lane	RT	RT	RT	RT	RT	RT	RT	RT	IA	RT	RT	RT	RT	RT	RT	RT	15/15	1	
Johnston, Cameron	Р	Р	Р	Р	Р	Р	Р	Р	Р	Р	Р	Р	Р	Р	Р	Р	16/0		
Jones, Sidney	Р	Р	Р	Р	Р	CB	IA	IA	IA	CB	IA	CB	СВ	IA	IA	IA	9/4	7	
Kelce, Jason	C	C	C	C	C	C	C	C	С	C P	С	C	C	С	C P	C	16/16		
LeBlanc, Cre'Von Long, Chris	X	X	X	X	X P	X	X	X P	P P	P	P P	CB P	CB P	CB P	P	LB P	8/5 16/0		
Lovato, Rick	P	P	P	P	P	P	P	P	P	P	P	P	P	P	P	P	16/0		
Maddox, Avonte	P	P	P	P	S	S	S	S	CB	CB	IA	IA	IA	CB	CB	CB	13/8	3	
Mailata, Jordan	IA	IA	IA	IA	IA	IA	DNP	IA	DNP	IA	DNP	IA	IA	IR	IR	IR	0/0	10	3
Maragos, Chris	PUP	PUP	PUP	PUP	PUP	PUP	PUP	PUP	PUP	PUP	PUP	PUP	PUP	PUP	PUP	PUP	0/0		
Matthews, Jordan	X	Х	Р	Р	WR	Р	Р	WR	WR	Р	Р	Р	Р	Р	Р	Р	14/3		
McDougle, Dexter	X	X	X	X	X	X	CB	Р	X	X	X	X	X	X	X	X	2/1		
McGill, T.Y.	X	X	X	Х	X	X	X	Х	Р	Р	X	X	Х	X	X	X	2/0		
McLeod, Rodney Mills, Jalen	S CB	S CB	S CB	IR CB	IR CB	IR CB	IR CB	IR CB	IR IA	IR IA	IR IA	IR IA	IR IR	IR IR	IR IR	IR IR	3/3 8/8		
Ngata, Haloti	Р	DT	DT	DT	IA	IA	IA	DT	DT	DT	P	DT	DT	DT	P	P	13/9	3	
Perkins, Joshua	Р	P	TE	P	P	P	P	P	P	IR	IR	IR	IR	IR	İR	IR	9/1		
Peters, Jason	LT	LT	LT	LT	LT	LT	LT	LT	LT	LT	LT	LT	LT	LT	LT	LT	16/16		
Pryor, Matt	IA	IA	IA	IA	IA	IA	IA	IA	IA	IA	IA	IA	IA	IA	IA	DNP	0/0	14	1
Reynolds, LaRoy	Р	Р	Р	Р	Р	P	P	Р	Р	<u>P</u>	Р	Р	Р	Р	P	Р	16/0		
Rodgers, Richard	IR	IR	IR	IR	IR	IR	IR	IR	IR	Р	Р	P	P	Р	Р	Р	7/0		
Scott, Boston Seumalo, Isaac	X P	X P	X P	X P	X _LG	LG	LG	X _LG	LG	X LG	X LG	X LG	X LG	IA IA	P IA	P IA	2/0 13/9	3	
Sinclair, Gannon	IR	X	X	X	X	X	X	X	X	X	X	X	X	Х	X	X	0/0		
Smallwood, Wendell	P	P	RB	P	P	RB	RB	RB	RB	P	P	P	P	P	P	RB	16/6		
Sproles, Darren	RB	IA	IA	IA	IA	IA	IA	IA	IA	IA	IA	P	P	P	RB	P	6/2	10	
Sudfeld, Nate	DNP	DNP	IA	IA	IA	DNP	DNP	IA	IA	IA	IA	IA	IA	DNP	P	Р	2/0	9	5
Sullivan, Chandon	PS	PS	PS	PS	PS	PS	PS	Р	Р	Р	СВ	DNP	IA	Р	IΑ	PS	5/1	2	1
Sullivan, Tre	Р	PS	PS	PS	PS	Р	Р	Р	S	Р	Р	Р	Р	Р	Р	Р	12/1		
Sweat, Josh	IA	IA	DNP	IA	Р	P	Р	Р	Р	Р	Р	Р	Р	IR	IR	IR	9/0	3	1
Tate, Golden	Х	Х	Х	Х	X	Х	X	X	P	P	WR	P	P	P	WR	WR	8/3		
Vaeao, Destiny Vaitai, Halapoulivaati	DT P	P P	P P	P P	DT P	DT P	IR P	X P	X RT	X P	X P	X P	X P	X P	X P	X P	6/3 16/1		
Wallace, Mike	WR	WR	IR	IR	IR	IR	IR	IR	IR	IR	IR	IR	IR	IR	IR	IA	2/2	1	
Wattace, Mike Warmack, Chance	IA	IA	IA	IA	IA	P	P	P	P	IA	P	IA	P	P	DNP	P	8/0	7	1
Weathersby, Toby	IR	IR	IR	IR	X	X	X	X	X	X	X	X	X	X	X	X	0/0		
Wentz, Carson	IA	IA	QB	QB	QB	QB	QB	QB	QB	QB	QB	QB	QB	IA	IA	IA	11/11	5	
Wheaton, Markus	Р	Х	Х	X	Χ	Χ	Χ	Χ	Х	Χ	X	Χ	Χ	Х	Χ	Х	1/0		
																			4
Wisniewski, Stefen Worrilow, Paul	LG IR	LG IR	LG IR	LG IR	P IR	P IR	P IR	P IR	P IR	P IR	P IR	P IR	P IR	LG IR	LG IR	LG IR	16/7 0/0		

POSITION - start **P** - played (did not start) **IA** - inactive **IR** - Injured Reserve **DNP** - dressed but did not play **PS** - practice squad member **PUP** - Reserve/Physically Unable to Perform **NFI** - Reserve/Non-Football Injury **SUSP** - Reserve/Commissioner Exempt **X** - not with team **EX** - roster exemption

2018 PARTICIPATION CHART



PLAYOFF PARTICIPATION

OFFENSE

DEFENSE

PLAYER	@Chi	@NO	G/S	IA	DNP
Adams, Josh	Р	DNP	1/0		1
Agholor, Nelson	WR	WR	2/2		
Brooks, Brandon	RG	RG	2/2		
Ertz, Zach	TE	TE	2/2		
Foles, Nick	QB	QB	2/2		
Gibson, Shelton	Р	Р	2/0		
Goedert, Dallas	Р	Р	2/0		
Jeffery, Alshon	WR	WR	2/2		
Johnson, Lane	RT	RT	2/2		
Kelce, Jason	С	С	2/2		
Matthews, Jordan	Р	Р	2/0		
Peters, Jason	LT	LT	2/2		
Pryor, Matt	IA	IA	0/0	2	
Rodgers, Richard	Р	Р	2/0		
Scott, Boston	Р	Р	2/0		
Seumalo, Isaac	LG	LG	2/2		
Smallwood, Wendell	RB	Р	2/1		
Sproles, Darren	Р	RB	2/1		
Sudfeld, Nate	DNP	DNP	0/0		2
Tate, Golden	WR	WR	2/2		
Vaitai, Halapoulivaati	Р	Р	2/0		
Wallace, Mike	IA	IA	0/0	2	
Warmack, Chance	IA	IA	0/0	2	
Wentz, Carson	IA	IA	0/0	2	
Wisniewski, Stefen	Р	Р	2/0		

PLAYER	@Chi	@NO	G/S	IA	DNP
Alexander, D.J.	IA	Р	1/0	1	
Bello, B.J.	Р	IA	1/0	1	
Bennett, Michael	DE	DE	2/2		
Bradham, Nigel	LB	LB	2/2		
Cox, Fletcher	DT	DT	2/2		
Douglas, Rasul	СВ	СВ	2/2		
Gerry, Nathan	Р	Р	2/0		
Graham, Brandon	DE	DE	2/2		
Graham, Corey	S	S	2/2		
Grugier-Hill, Kamu	LB	Р	2/1		
Hall, Daeshon	Р	Р	2/0		
Hall, Deoindre'	Р	Р	2/0		
Hawkins, Josh	Р	Р	2/0		
Hector, Bruce	IA	IA	0/0	2	
Hester, Treyvon	Р	Р	2/0		
Hicks, Jordan	LB	Р	2/1		
Jenkins, Malcolm	S	S	2/2		
Jernigan, Tim	DT	Р	2/1		
Jones, Sidney	IA	IA	0/0	2	
LeBlanc, Cre'von	Р	СВ	2/1		
Long, Chris	Р	Р	2/0		
Maddox, Avonte	СВ	СВ	2/2		
Ngata, Haloti	Р	DT	2/1		
Reynolds, LaRoy	Р	Р	2/0		
Sullivan, Tre	Р	S	2/1		

SPECIAL TEAMS

PLAYER	@Chi	@NO	G/S	IA	DNP
Elliott, Jake	Р	Р	2/0		
Johnston, Cameron	Р	Р	2/0		
Lovato, Rick	Р	Р	2/0		

2018 SNAP COUNTS



OFFENSE	Ati	@TB	Ind	@Ten	Min	@NYG	Car	@Jax	Dal	@NO	NYG	Was	@Dal	@LAR	Hou	@Was	Snaps	Pct
TOTAL PLAYS	72	79	82	78	59	71	67	62	62	51	65	75	52	64	82	71	1092	
Carson Wentz	IA	IA	82	78	59	71	67	62	62	51	65	75	52	IA	IΑ	IA	724	66%
Nick Foles	72	79	DNP	DNP	DNP	DNP	DNP	DNP	DNP	DNP	DNP	DNP	DNP	64	81	61	357	33%
Nate Sudfeld	DNP	DNP	IA	IA	IA	DNP	DNP	IA	IΑ	IA	IA	IA	IA	DNP	1	10	11	1%
Wendell Smallwood	1	24	29	36	29	44	35	31	21	4	1	2	4	20	16	26	323	30%
Josh Adams	PS	PS	8	1	1	0	8	18	19	28	40	41	21	24	25	18	252	23%
Corey Clement	13	33	45	IA	DNP	26	25	13	18	14	24	23	4	IR	IR	IR	238	22%
■ Darren Sproles	29	IA	IA	IA	IA	IA	IΑ	IA	IΑ	IA	IA	9	22	20	38	27	145	13%
Jay Ajayi	29	22	IA	41	29	IR	IR	IR	IR	IR	IR	IR	IR	IR	IR	IR	121	11%
Boston Scott	X	Х	Х	Х	Х	Х	Х	Х	Х	Х	Х	Χ	Х	IA	0	0	0	0%
Nelson Agholor	68	72	80	72	52	64	59	57	55	44	47	65	49	63	74	64	985	90%
Alshon Jeffery	IA	IA	IA	65	54	59	64	54	60	51	64	66	51	64	61	57	770	71%
Jordan Matthews	Х	Х	33	47	22	26	29	34	37	14	14	21	11	5	33	19	345	32%
Golden Tate	X	Х	Х	Х	Х	Х	Х	Х	18	36	39	36	20	22	29	40	240	22%
Kamar Aiken	X	62	45	9	1	14	Х	Х	Х	Х	Х	Χ	Х	Х	Х	Х	131	12%
DeAndre Carter	53	19	PS	0	0	2	3	6	Х	Х	Х	Х	Х	Х	Х	Х	83	8%
Mike Wallace	66	7	IR	IR	IR	IR	IR	IR	IR	IR	IR	IR	IR	IR	IR	IR	73	7%
Shelton Gibson	4	35	1	3	9	4	2	2	1	0	0	3	0	0	0	IA	64	6%
Markus Wheaton	2	Х	Х	Х	Х	Х	Х	Х	Х	Х	Х	Χ	Х	Х	Х	Х	2	1%
Mack Hollins	IR	IR	IR	IR	IR	IR	IR	IR	IR	IR	IR	IR	IR	IR	IR	IR	0	0%
Zach Ertz	70	74	81	76	57	71	65	57	62	47	52	59	44	59	73	53	1000	92%
Dallas Goedert	17	17	55	31	35	32	37	30	18	16	36	39	31	39	48	44	525	48%
	4	26	31	8	1	11	7	7	0	IR	IR	IR	IR	IR	IR	IR	95	9%
Richard Rodgers	IR	IR	IR	IR	IR	IR	IR	IR	IR	0	8	10	2	4	13	5	42	4%
Gannon Sinclair	IR	Х	Х	Х	Х	Х	Х	Х	Х	Х	Х	Χ	Х	Х	Х	Х	0	0%
Brandon Brooks	72	79	82	77	59	71	67	62	62	51	61	75	52	64	82	71	1087	99%
Jason Kelce	71	79	82	78	59	71	67	61	62	6	65	75	49	64	82	66	1037	95%
Lane Johnson	72	79	82	78	59	58	67	7	IA	51	65	75	52	64	82	71	962	88%
Jason Peters	71	8	82	78	55	38	61	43	62	51	65	70	52	61	5	66	868	79%
Stefen Wisniewski	72	79	82	78	0	13	0	21	1	45	3	2	30	64	82	71	643	59%
Isaac Seumalo	5	4	2	2	59	71	67	62	62	51	65	73	25	IA	IA	IA	548	50%
Jason Peters Stefen Wisniewski Isaac Seumalo Halapoulivaati Vaitai Chance Warmack	1	71	0	0	9	34	7	55	62	1	0	6	1	3	77	7	334	31%
Chance Warmack	IA	IA	IA	IA	IΑ	1	0	0	0	IA	1	IA	0	0	0	5	7	1%
Jordan Mailata	IA	IA	IA	IA	IΑ	IA	DNP	IA	DNP	IA	DNP	IA	IA	IR	IR	IR	0	0%
Matt Pryor	IA	IA	IA	IA	IA	IA	IΑ	IA	IΑ	IA	IA	IA	IA	IA	IΑ	DNP	0	0%
Toby Weathersby	IR	IR	IR	IR	Х	Х	Х	Х	Х	Х	Х	Χ	Х	Х	Х	Х	0	0%

	DEFENSE	Atl	@TB	Ind	@Ten	Min	@NYG	Car	@Jax	Dal	@NO	NYG	Was	@Dal	@LAR	Hou	@Was	Snaps	Pct
	TOTAL PLAYS	70	58	59	71	62	65	59	64	69	70	62	45	99	76	65	45	1039	
	Fletcher Cox	65	46	52	60	53	45	45	53	56	49	49	40	79	57	49	32	830	80%
	Brandon Graham	46	39	34	41	52	39	39	51	55	42	49	37	83	57	54	35	753	72%
	Michael Bennett	45	24	35	36	49	47	32	55	50	42	36	37	74	61	52	41	716	69%
ш	Chris Long	39	25	36	29	29	47	29	40	46	39	40	33	58	51	39	34	614	59%
LINE	Haloti Ngata	17	36	27	37	IΑ	IA	IΑ	26	38	33	25	15	46	32	24	14	370	36%
	Derek Barnett	40	35	38	54	IA	31	37	IR	IR	IR	IR	IR	IR	IR	IR	IR	235	23%
DEFENSIVE	Treyvon Hester	Х	PS	PS	PS	11	15	34	15	11	23	15	11	32	26	21	12	226	22%
ä	Destiny Vaeao	27	23	13	21	46	28	IR	Х	Х	Х	Х	Х	Χ	Х	Х	Х	158	15%
6	Bruce Hector	7	3	2	6	PS	PS	21	12	PS	PS	PS	PS	20	11	IΑ	IA	82	8%
-	Josh Sweat	IA	IA	DNP	IA	8	7	0	4	6	20	11	6	6	IR	IR	IR	68	7%
	Tim Jernigan	NFI	NFI	NFI	NFI	NFI	NFI	NFI	NFI	NFI	NFI	20	DNP	IA	IA	17	9	46	4%
	T.Y. McGill	Х	Х	Х	Х	Х	Х	Χ	Χ	15	30	Χ	Х	Χ	Х	Χ	X	45	4%
	Daeshon Hall	Х	Х	Х	Х	Х	Х	Х	Х	Х	Х	Х	Х	Х	9	4	3	16	2%
	Nigel Bradham	SUSP	47	41	57	59	64	59	62	69	70	62	45	99	76	65	45	920	89%
İ	Jordan Hicks	70	58	59	71	62	65	59	64	69	64	IA	IA	IA	IA	43	21	705	68%
	Kamu Grugier-Hill	28	22	9	18	20	15	9	6	20	29	34	23	64	27	5	1	330	32%
9	Nathan Gerry	26	4	0	1	0	IA	IΑ	IA	2	8	33	11	29	20	0	0	134	13%
	LaRoy Reynolds	1	0	0	0	1	0	1	1	0	0	0	0	1	0	0	0	5	1%
	D.J. Alexander	0	0	0	0	0	IA	IΑ	0	0	0	0	0	0	0	IA	IA	0	0%
	B.J. Bello	X	Х	Х	Х	Х	Х	PS	PS	PS	PS	PS	PS	PS	0	0	0	0	0%
ĺ	Paul Worrilow	IR	IR	IR	IR	IR	IR	IR	IR	IR	IR	IR	IR	IR	IR	IR	IR	0	0%
	Malcolm Jenkins	70	58	59	71	62	65	59	64	69	70	62	45	99	76	65	45	1039	100%
	Corey Graham	40	16	47	71	3	IA	IΑ	IA	28	61	60	45	99	76	65	45	656	63%
	Rasul Douglas	2	1	3	0	3	42	0	42	67	51	2	45	99	76	65	45	543	52%
	Ronald Darby	65	54	59	70	60	65	58	62	49	IR	IR	IR	IR	IR	IR	IR	542	52%
	Avonte Maddox	0	0	0	20	62	65	58	64	68	17	IΑ	IA	IA	76	65	45	540	52%
S	Jalen Mills	67	58	55	71	62	63	58	23	IΑ	IA	IΑ	IA	IR	IR	IR	IR	457	44%
BACKS	Cre'Von LeBlanc	Х	Х	Х	Х	Х	Х	Х	Χ	0	44	45	34	71	74	41	42	351	34%
8	Sidney Jones	45	31	46	48	40	8	IΑ	IA	IΑ	22	IA	45	37	IA	IΑ	IA	322	31%
DEFENSIVE	Tre Sullivan	0	PS	PS	PS	PS	3	3	2	22	6	32	23	31	30	41	26	219	21%
S	Rodney McLeod	70	58	34	IR	IR	IR	IR	IR	IR	IR	IR	IR	IR	IR	IR	IR	162	16%
	De'Vante Bausby	Х	Х	Х	Х	Х	Х	Χ	Χ	PS	24	61	0	61	1	0	Χ	147	14%
8	Dexter McDougle	Х	Х	Х	Х	Х	Х	48	58	Х	Х	Χ	Х	Χ	Х	Χ	Χ	106	10%
	Chandon Sullivan	PS	PS	PS	PS	PS	PS	PS	0	19	26	42	DNP	IA	0	IΑ	PS	87	8%
	Deiondre' Hall	SUSP	0	0	0	0	1	0	0	IΑ	IA	4	0	1	0	0	0	6	1%
	Elie Bouka	IR	IR	IR	IR	IR	IR	IR	IR	IR	IR	IR	IR	IR	IR	IR	IR	0	0%
	Josh Hawkins	X	Х	Х	Х	Х	Х	Х	Х	Х	Х	Х	Х	Х	PS	PS	0	0	0%
	Chris Maragos	PUP	PUP	PUP	PUP	PUP	PUP	PUP	PUP	PUP	PUP	PUP	PUP	PUP	PUP	PUP	PUP	0	0%

2018 SNAP COUNTS



Reynolds, LaRoy Grugier-Hill, Kamu Gerry, Nathan Alexander, D.J. Smallwood, Wendell Sullivan, Tre Goedert, Dallas Hall, Deiondre' Perkins, Joshua Gibson, Shelton Maddox, Avonte Elliott, Jake Jenkins, Malcolm Johnston, Cameron Lovato, Rick Clement, Corey Douglas, Rasul Hester, Treyvon LeBlanc, Cre'Von Rodgers, Richard Graham, Brandon Brooks, Brandon Vaitai, Halapoulivaati Wisniewski, Stefen 22 23 24 25 26 27 27 27 27 28 29 29 20 20 21 21 22 23 24 25 26 27 27 27 28 29 20 20 21 21 22 23 24 25 26 27 27 28 29 20 20 21 21 22 23 24 25 26 27 27 28 29 20 20 20 20 20 20 20 20 20	22 2022 2022 2022 2022 1997 1953 PS 66 9 9 9 9 9 9 9 9 9 9 12 20 9 12 X PS K X X R I I R	23 19 19 19 18 6 PS 10 6 19 13 23 10 8 8 8	31 26 26 22 22 19 PS 11 11 24 17 20 10 8 11 11 11	27 24 24 13 24 9 PS 9 11 20 11 11 8 11 7	32 25 25 IA IA 9 19 16 16 28 17 6 14	18 18 1A 1A 7 16 11 13 20 12 6 8	24 20 18 1A 16 9 16 14 13 12	28 24 24 18 18 18 13 18 12 IA	28 27 27 18 18 16 18 15 IA	27 24 24 19 19 13 19 13 15	25 21 21 21 18 11 18 10 18	29 25 25 25 24 18 19 15	23 14 23 18 15 18 15 17	28 22 22 22 IA 12 17 13	19 15 15 15 16 17 18 19 19 11 19 11 19 11 19 11 19 11 19 11 19 11 11	434 359 344 257 237 214 206 187 175	83% 79% 59% 55% 49% 47%
Grugier-Hill, Kamu 22 Gerry, Nathan 22 Alexander, D.J. 22 Smallwood, Wendell 11 Sullivan, Tre 13 Goedert, Dallas 6 Hall, Deiondre' 0 Perkins, Joshua 22 Gibson, Shelton 22 Gibson, Shelton 22 Gibson, Shelton 7 Johnston, Cameron 10 Lovato, Rick 11 Clement, Corey 18 Douglas, Rasul 10 Hester, Treyvon X Rodgers, Richard 15 Graham, Brandon 20 Vaitai, Halapoulivaati 22 Vaitai, Halapoulivaati 22	22 2022 2022 1997 1998 122 990 1928 122 2022 2022 1999 1999 1999 1999 1999	19 19 19 19 18 8 10 6 19 13 23 10 8 8 8 8 11	26 22 22 19 PS 11 11 24 17 20 10 8 11 11	24 13 24 9 PS 9 11 20 11 11 8 11 7	25 IA IA 9 19 16 16 28 17 6 14	18 IA IA 7 16 11 13 20 12 6	18 IA 16 9 16 14 13 12 10	24 18 18 13 18 12 IA	27 18 18 16 18 15 IA	24 19 19 13 19 13 15	21 21 18 11 18 10 18	25 25 24 18 19 15	14 23 18 15 18 15 17	22 22 IA 12 17 13	15 15 IA 9 15 8 13	344 257 237 214 206 187 175	79% 59% 55% 49% 47%
Grugier-Hill, Kamu 22 Gerry, Nathan 22 Alexander, D.J. 22 Smallwood, Wendell 11 Sullivan, Tre 13 Goedert, Dallas 6 Hall, Deiondre' 0 Perkins, Joshua 22 Gibson, Shelton 22 Gibson, Shelton 22 Maddox, Avonte 23 Elliott, Jake 6 Jenkins, Malcolm 7 Johnston, Cameron 10 Lovato, Rick 11 Clement, Corey 18 Douglas, Rasul 10 Hester, Treyvon X Rodgers, Richard 15 Graham, Brandon 3 Brooks, Brandon 2 Vaitai, Halapoulivaati 2	22 2022 2022 1997 1998 122 990 1928 122 2022 2022 1999 1999 1999 1999 1999	19 19 19 19 18 8 10 6 19 13 23 10 8 8 8 8 11	26 22 22 19 PS 11 11 24 17 20 10 8 11 11	24 13 24 9 PS 9 11 20 11 11 8 11 7	25 IA IA 9 19 16 16 28 17 6 14	18 IA IA 7 16 11 13 20 12 6	18 IA 16 9 16 14 13 12 10	24 18 18 13 18 12 IA	27 18 18 16 18 15 IA	24 19 19 13 19 13 15	21 21 18 11 18 10 18	25 25 24 18 19 15	14 23 18 15 18 15 17	22 22 IA 12 17 13	15 15 IA 9 15 8 13	344 257 237 214 206 187 175	79% 59% 55% 49% 47%
Gerry, Nathan 22 Alexander, D.J. 23 Smallwood, Wendell 17 Sullivan, Tre 13 Goedert, Dallas 6 Hall, Deiondre' 00 Perkins, Joshua 22 Gibson, Shelton 22 Maddox, Avonte 23 Elliott, Jake 6 Jenkins, Malcolm 77 Johnston, Cameron 10 Lovato, Rick 11 Clement, Corey 18 Douglas, Rasul 10 Hester, Treyvon X Rodgers, Richard 15 Graham, Brandon 3 Brooks, Brandon 2 Vaitai, Halapoulivaati 2	22 1977 1973 PS 1974 P	19 18 18 19 10 6 19 13 23 10 8 8 8 6 11	22 19 PS 11 11 24 17 20 10 8 11 11	24 9 PS 9 11 20 11 11 8 11 7	1A 9 19 16 16 28 17 6 14	1A 7 16 11 13 20 12 6	16 9 16 14 13 12	18 13 18 12 IA 15	18 16 18 15 IA	19 13 19 13 15	18 11 18 10 18	24 18 19 15 19	18 15 18 15 17	1A 12 17 13 17	1A 9 15 8 13	237 214 206 187 175	55% 49% 47%
Alexander, D.J. 22 Smallwood, Wendell 11 Sullivan, Tre 13 Goedert, Dallas 6 Hall, Deiondre' 00 Perkins, Joshua 22 Gibson, Shelton 22 Gibson, Shelton 77 Johnston, Cameron 16 Lovato, Rick 11 Clement, Corey 18 Douglas, Rasul 10 Hester, Treyvon X Rodgers, Richard 15 Graham, Brandon 20 Vaitai, Halapoulivaati 22	22 1977 1973 PS 1974 P	18 PS 10 6 19 13 23 10 8 8 8 6 111	22 19 PS 11 11 24 17 20 10 8 11 11	9 PS 9 11 20 11 11 8 11 7	9 19 16 16 28 17 6 14	7 16 11 13 20 12 6	9 16 14 13 12 10	13 18 12 IA 15	16 18 15 IA	13 19 13 15	18 11 18 10 18	18 19 15 19	18 15 18 15 17	1A 12 17 13 17	9 15 8 13	214 206 187 175	55% 49% 47%
Sullivan, Tre Goedert, Dallas Hall, Deiondre' Perkins, Joshua Gibson, Shelton Zibson,	3 PS 66 90 66 2 162 92 92 93 24 66 86 86 86 7 8 90 90 9 90 92 88 12 0 12 XX PS XX XX XX RR IR	10 6 19 13 23 10 8 8 8 8	PS 11 11 24 17 20 10 8 11 11 1A	PS 9 11 20 11 11 8 11 7	19 16 16 28 17 6 14	16 11 13 20 12 6	16 14 13 12 10	18 12 IA 15	18 15 IA	19 13 15	18 10 18	19 15 19	18 15 17	17 13 17	15 8 13	206 187 175	47%
Sullivan, Tre Goedert, Dallas Hall, Deiondre' Perkins, Joshua Gibson, Shelton Maddox, Avonte Elliott, Jake Jenkins, Malcolm Johnston, Cameron Lovato, Rick Clement, Corey Douglas, Rasul Hester, Treyvon LeBlanc, Cre'Von Rodgers, Richard Graham, Brandon Brooks, Brandon Vaitai, Halapoulivaati	66 99 66 9 66 9 66 9 66 9 66 9 66 9 66	10 6 19 13 23 10 8 8 8	11 11 24 17 20 10 8 11 11	9 11 20 11 11 8 11	16 16 28 17 6 14 9	11 13 20 12 6	14 13 12 10	12 IA 15	15 IA	13 15	10 18	15 19	15 17	13 17	8 13	187 175	
Goedert, Dallas Hall, Deiondre' Perkins, Joshua Gibson, Shelton Maddox, Avonte Elliott, Jake Jenkins, Malcolm Johnston, Cameron Lovato, Rick Clement, Corey Douglas, Rasul Hester, Treyvon LeBlanc, Cre'Von Rodgers, Richard Graham, Brandon Brooks, Brandon Vaitai, Halapoulivaati	0 6 6 2 16 2 16 2 9 16 2 9 17 3 2 4 16 6 8 17 8 17 8 17 8 17 8 17 8 17 8 17	6 19 13 23 10 8 8 8 6	11 24 17 20 10 8 11 11	11 20 11 11 8 11 7	16 28 17 6 14 9	13 20 12 6	13 12 10	1A 15	IA	15	18	19	17	17	13	175	
Perkins, Joshua 22 Gibson, Shelton 22 Maddox, Avonte 23 Elliott, Jake 6 Jenkins, Malcolm 7 Johnston, Cameron 10 Lovato, Rick 10 Clement, Corey 18 Douglas, Rasul 10 Hester, Treyvon X LeBlanc, Cre'Von X Rodgers, Richard 15 Graham, Brandon 3 Brooks, Brandon 2 Vaitai, Halapoulivaati 2	2 162 9 9 9 13 24 15 16 16 16 16 16 16 16 16 16 16 16 16 16	19 13 23 10 8 8 8 8	24 17 20 10 8 11 11	20 11 11 8 11 7	28 17 6 14 9	20 12 6	12 10	15									43%
Gibson, Shelton 22 Maddox, Avonte 23 Elliott, Jake 6 Jenkins, Malcolm 7 Johnston, Cameron 10 Lovato, Rick 10 Clement, Corey 18 Douglas, Rasul 10 Hester, Treyvon X LeBlanc, Cre'Von X Rodgers, Richard 15 Graham, Brandon 3 Brooks, Brandon 2 Vaitai, Halapoulivaati 2	22 9 33 24 6 8 7 8 7 8 0 9 0 9 0 9 8 12 0 12 X PS X X R	13 23 10 8 8 8 6 11	17 20 10 8 11 11 1A	11 11 8 11 7	17 6 14 9	12 6	10		IR	ID			15	ID	ID	_	40%
Gibson, Shelton Maddox, Avonte Elliott, Jake Jenkins, Malcolm Johnston, Cameron Lovato, Rick Clement, Corey Douglas, Rasul Hester, Treyvon LeBlanc, Cre'Von Rodgers, Richard Graham, Brandon Brooks, Brandon Vaitai, Halapoulivaati	3 246 887 87 887 0 99 0 99 0 122 X PS X X X R IR	23 10 8 8 8 6 11	20 10 8 11 11 1A	11 8 11 7	6 14 9	6				IR	IR	IR	IR	IR	IR	156	36%
Elliott, Jake 6 Jenkins, Malcolm 7 Johnston, Cameron 10 Lovato, Rick 10 Clement, Corey 18 Douglas, Rasul 10 Hester, Treyvon X LeBlanc, Cre'Von X Rodgers, Richard 11 Graham, Brandon 3 Brooks, Brandon 2 Vaitai, Halapoulivaati 2	6 8 7 8 0 9 0 9 8 12 0 12 X PS X X	10 8 8 8 8 6 11	10 8 11 11 11	8 11 7	14 9		0	2	5	8	6	11	6	2	IA	151	35%
Jenkins, Malcolm Johnston, Cameron Lovato, Rick Clement, Corey Douglas, Rasul Hester, Treyvon LeBlanc, Cre'Von Rodgers, Richard Graham, Brandon Brooks, Brandon Vaitai, Halapoulivaati 7 10 11 11 12 13 14 15 16 17 17 18 18 18 18 18 18 18 18	7 8 0 9 0 9 8 12 0 12 X PS X X R IR	8 8 8 6 11	8 11 11 1A	11 7	9	8	9	11	1	IΑ	IA	IA	1	9	6	150	35%
Johnston, Cameron 10 Lovato, Rick 10 Clement, Corey 18 Douglas, Rasul 10 Hester, Treyvon X LeBlanc, Cre'Von X Rodgers, Richard IF Graham, Brandon 3 Brooks, Brandon 2 Vaitai, Halapoulivaati 2	0 9 0 9 8 12 0 12 X PS X X	8 8 6 11	11 11 IA	7			9	9	3	9	10	10	14	11	9	148	34%
Lovato, Rick 10 Clement, Corey 18 Douglas, Rasul 10 Hester, Treyvon X LeBlanc, Cre'Von X Rodgers, Richard IF Graham, Brandon 3 Brooks, Brandon 2 Vaitai, Halapoulivaati 2	0 9 8 12 0 12 X PS X X	8 6 11	11 IA	-		2	6	8	10	10	7	12	14	12	5	137	32%
Clement, Corey 18 Douglas, Rasul 10 Hester, Treyvon X LeBlanc, Cre'Von X Rodgers, Richard IF Graham, Brandon 3 Brooks, Brandon 2 Vaitai, Halapoulivaati 2	8 12 0 12 X PS X X	6	IA	7	12	7	7	6	6	7	6	10	10	7	7	130	30%
Douglas, Rasul 10 Hester, Treyvon X LeBlanc, Cre'Von X Rodgers, Richard IF Graham, Brandon 3 Brooks, Brandon 2 Vaitai, Halapoulivaati 2	0 12 X PS X X R IR	11	_	1	12	7	7	6	6	7	6	10	10	7	7	130	30%
Hester, Treyvon X LeBlanc, Cre'Von X Rodgers, Richard IF Graham, Brandon 3 Brooks, Brandon 2 Vaitai, Halapoulivaati 2	X PS X X R IR		1.1	DNP	5	7	14	16	13	15	15	3	IR	IR	IR	124	29%
Hester, Treyvon X LeBlanc, Cre'Von X Rodgers, Richard IF Graham, Brandon 3 Brooks, Brandon 2 Vaitai, Halapoulivaati 2	X X	PS	11	13	16	13	15	9	7	1	0	0	1	1	0	120	28%
Rodgers, Richard IF Graham, Brandon 3 Brooks, Brandon 2 Vaitai, Halapoulivaati 2	R IR		PS	6	4	6	8	10	9	8	7	10	12	11	4	95	22%
Graham, Brandon 3 Brooks, Brandon 2 Vaitai, Halapoulivaati 2		Х	Х	Х	Х	Х	Χ	6	2	15	15	14	13	12	11	88	20%
Brooks, Brandon 2 Vaitai, Halapoulivaati 2	2 /	IR	IR	IR	IR	IR	IR	IR	10	9	14	15	11	13	5	77	18%
Vaitai, Halapoulivaati 2	3 4	5	3	7	4	2	4	6	9	5	4	6	6	6	2	76	18%
, I	2 4	5	5	3	7	4	4	4	1	3	4	4	7	6	4	67	15%
Wisniewski, Stefen 2	2 4	5	5	3	7	4	4	4	1	3	4	4	7	5	4	66	15%
	2 4	5	5	3	7	4	4	4	1	3	4	4	7	5	4	66	15%
Graham, Corey 12	2 9	10	6	4	IA	IA	IA	5	2	6	2	0	2	2	0	60	14%
Aiken, Kamar 0) 8	5	16	14	16	Χ	Х	Χ	Х	Χ	Х	Χ	Χ	Χ	Х	59	14%
Ngata, Haloti 3	3 4	4	4	IΑ	IA	IA	4	6	9	5	3	6	5	5	0	58	13%
Sullivan, Chandon PS	S PS	PS	PS	PS	PS	PS	2	17	25	6	DNP	IA	4	IA	PS	54	12%
Mills, Jalen 4	4 4	8	6	9	11	6	5	IA	IA	IA	IA	IR	IR	IR	IR	53	12%
Vaeao, Destiny 5	5 8	9	9	10	11	IR	Χ	Χ	Χ	Χ	Х	Χ	Χ	Χ	Χ	52	12%
Adams, Josh PS	S PS	0	0	3	16	9	3	6	9	2	0	0	0	0	0	48	11%
Carter, DeAndre 0	0 0	PS	5	8	9	15	11	Χ	Χ	Χ	X	Χ	Х	Χ	Х	48	11%
Long, Chris 3	3 4	0	0	0	0	0	0	6	9	5	3	6	6	6	0	48	11%
Hicks, Jordan 3	3 4	4	4	7	4	2	4	6	8	IA	IA	IA	IA	1	0	47	11%
Seumalo, Isaac 2	2 4	5	5	3	7	5	4	4	1	3	4	0	IA	IA	IA	47	11%
Bello, B.J. X	X X	X	Х	Х	Х	PS	PS	PS	PS	PS	PS	PS	14	16	15	45	10%
Bausby, De'Vante X	X X	X	Х	Х	Х	Х	Χ	PS	8	5	9	8	10	4	Χ	44	10%
Johnson, Lane 2	2 4	4	6	3	0	0	0	IA	0	0	4	4	7	5	4	43	10%
Warmack, Chance		IA	IA	IA	7	4	4	4	IA	3	IA	4	7	5	4	42	10%
Hall, Daeshon X	X X	X	Х	Х	Х	Х	Χ	Χ	Х	Х	Х	Χ	14	17	8	39	9%
Sproles, Darren 6	6 0	IA	IA	IA	IA	IA	IA	IA	IA	IA	6	2	5	4	6	29	7%
Sweat, Josh			IA	7	4	1	4	0	0	3	4	1	IR	IR	IR	24	6%
Jones, Sidney 0		6	5	3	2	IA	IA	IA	0	IA	0	0	IA	IA	IA	22	5%
Barnett, Derek 3		4	4	IA	4	2	IR	IR	IR	IR	IR	IR	IR	IR	IR	21	5%
Bennett, Michael 3			0	1	0	0	0	5	9	2	0	0	1	0	0	21	5%
McLeod, Rodney 9		4	IR	IR	IR	IR	IR	IR	IR	IR	IR	IR	IR	IR	IR	21	5%
Hector, Bruce 0		4	4	PS	PS	2	4	PS	PS	PS	PS	0	1	IA	IA	19	4%
Scott, Boston X		_	X	X	X	X	X	Х	X	X	X	X	IA	9	5	14	3%
Matthews, Jordan X			0	0	3	5	0	0	0	0	0	5	0	0	0	13	3%
Tate, Golden X	_	_	X	X	X	X	X	5	2	3	0	0	0	0	0	10	2%
Bradham, Nigel SUS			0	0	0	0	0	0	1	5	0	0	1	1	0	9	2%
Hawkins, Josh X			X	X	X	X	X	X	X	X	X	X	PS	PS	9	9	2%
McDougle, Dexter X	_		X	X	X	6	0	X	X	X	X	X	X	X	X	6	1%
Cox, Fletcher 0		0	0	0	0	0	0	0	0	0	0	0	1	1	0	2	1%
Ertz, Zach 0		0	0	1	0	0	0	0	0	0	0	0	1	0	0	2	1%
Agholor, Nelson 0		0	0	0	0	0	0	0	0	0	0	0	0	0	0	1	1%
Jernigan, Tim NF		_	NFI	NFI	NFI	NFI	NFI	NFI	NFI	1	DNP	IA	IA	0	0	1	1%
McGill, T.Y. X Wheaton, Markus 1			X	X	X	X	X	0	1	X	X	Χ	X	Χ	Χ	1	1%

2018 SNAP COUNTS



PLAYOFF SNAP COUNTS

OFFENSE

	OFFENSE	@Chi	@NO	Cnono	Pct
	TOTAL PLAYS	@Cni 68	⊕NU 51	Snaps 119	PCT
	Nick Foles	68	51 51	119	100%
					10070
8	Nate Sudfeld	DNP	DNP	0	0%
	Carson Wentz	IA	IA	0	0%
	Darren Sproles	38	27	65	55%
2	Wendell Smallwood	28	23	51	43%
	Boston Scott	1	2	3	3%
	Josh Adams	1	DNP	1	1%
	Alshon Jeffery	66	45	111	93%
	Nelson Agholor	61	46	107	90%
W.	Golden Tate	42	24	66	55%
>	Jordan Matthews	11	18	29	24%
	Shelton Gibson	0	0	0	0%
	Mike Wallace	IA	IA	0	0%
	Zach Ertz	61	46	107	90%
ш	Dallas Goedert	30	20	50	42%
	Richard Rodgers	1	2	3	3%
	Lane Johnson	68	51	119	100%
	Jason Kelce	68	51	119	100%
뿔	Isaac Seumalo	68	51	119	100%
Ħ	Jason Peters	68	37	105	88%
SIV	Brandon Brooks	68	14	82	69%
OFFENSIVE LINE	Stefen Wisniewski	0	37	37	31%
-	Halapoulivaati Vaitai	0	16	16	13%
	Matt Pryor	IA	IA	0	0%
	Chance Warmack	IA	IA	0	0%

DEFENSE

	OFFENSE	@Chi	@NO	Snaps	Pct
	TOTAL PLAYS	64	77	141	
	Brandon Graham	58	65	123	87%
	Michael Bennett	54	62	116	82%
发	Fletcher Cox	54	42	96	68%
	Chris Long	38	36	74	52%
DEFENSIVE LINE	Tim Jernigan	22	36	58	41%
	Haloti Ngata	17	35	52	37%
	Treyvon Hester	12	24	36	26%
	Daeshon Hall	0	7	7	5%
	Bruce Hector	IA	IA	0	0%
	Nigel Bradham	64	71	135	96%
	Jordan Hicks	23	49	72	51%
	Kamu Grugier-Hill	7	15	22	16%
9	Nathan Gerry	0	5	5	4%
	LaRoy Reynolds	0	4	4	3%
	D.J. Alexander	IA	0	0	0%
	B.J. Bello	0	IA	0	0%
	Corey Graham	64	77	141	100%
	Malcolm Jenkins	64	77	141	100%
X	Avonte Maddox	64	71	135	96%
BAC	Rasul Douglas	64	54	118	84%
IVE	Cre'Von LeBlanc	51	57	108	77%
DEFENSIVE BACKS	Tre Sullivan	48	39	87	62%
HE I	Josh Hawkins	0	21	21	15%
	Deiondre' Hall	0	0	0	0%
	Sidney Jones	IA	IA	0	0%

SPECIAL TEAMS

SPECIAL TEAMS	@Chi	@NO	Snaps	Pct
TOTAL PLAYS	26	24	50	
Gerry, Nathan	20	21	41	82%
Grugier-Hill, Kamu	20	21	41	82%
Reynolds, LaRoy	20	21	41	82%
Hall, Deiondre'	16	16	32	64%
Sullivan, Tre	16	16	32	64%
Smallwood, Wendell	13	13	26	52%
Hall, Daeshon	12	13	25	50%
Goedert, Dallas	11	12	23	46%
LeBlanc, Cre'von	11	11	22	44%
Jenkins, Malcolm	12	9	21	42%
Maddox, Avonte	11	9	20	40%
Alexander, D.J.	IA	17	17	34%
Bello, B.J.	15	IA	15	30%
Scott, Boston	7	8	15	30%
Graham, Brandon	8	6	14	28%
Hester, Treyvon	7	7	14	28%
Johnston, Cameron	7	7	14	28%
Lovato, Rick	7	7	14	28%
Rodgers, Richard	6	7	13	26%
Long, Chris	7	5	12	24%
Elliott, Jake	6	5	11	22%
Ngata, Haloti	5	6	11	22%
Sproles, Darren	7	4	11	22%
Gibson, Shelton	5	5	10	20%
Hawkins, Josh	3	4	7	14%
Hicks, Jordan	5	1	6	12%
Bennett, Michael	4	1	5	10%
Bradham, Nigel	4	1	5	10%
Graham, Corey	4	1	5	10%
Cox, Fletcher	3	1	4	8%
Douglas, Rasul	4	0	4	8%
Johnson, Lane	2	2	4	8%
Seumalo, Isaac	2	2	4	8%
Vaitai, Halapoulivaati	2	2	4	8%
Wisniewski, Stefen	2	2	4	8%
Brooks, Brandon	2	1	3	6%

ALL-TIME SERVICE

A		E 2	Hill	IGE							
M	OST SEASONS P	LAYED		_		WI	Rs/TEs	Pos	Years	Seasons	<u>GP</u>
	<u>Name</u>			<u>Seasons</u>		1.	Harold Carmichael	WR	1971-1983	13	180
	Chuck Bednarik (194			14		2.	Brent Celek	TE	2007-2017	11	175
2t.	Brian Dawkins (1996			13		3.	Bobby Walston	K/WR	1951-1962	12	148
	Harold Carmichael (13		4.	Pete Retzlaff	Е	1956-1966	11	132
	Frank (Bucko) Kilroy		55)	13		5.	Charles Smith	WR	1974-1981	8	118
	Vic Sears (1941-1953			13							
6t.	David Akers (1999-20	010)		12		Ru	<u>ınning Backs</u>	<u>Pos</u>		<u>Seasons</u>	<u>GP</u>
	Jerry Sisemore (1973	3-1984)		12		1.	Tom Woodeshick	В	1963-1971	9	111
	Bobby Walston (1951	-1962)		12		2.	Brian Westbrook	RB	2002-2009	8	107
	SET CONCEOUT	VE 0 4 1	456 DI 414	E D		3.	Keith Byars	RB	1986-1992	7	105
M	OST CONSECUTI	VE GAI	MES PLAY			4.	Wilbert Montgomery	RB	1977-1984	8	100
4.	Name (000)	0047)		<u>Games</u>		5.	Duce Staley	RB	1997-2003	7	98
Ίt.	Jon Dorenbos (2006-		-)	162							
	Harold Carmichael (3)	162		<u>De</u>	fensive Linemen	Pos	<u>Years</u>	<u>Seasons</u>	<u>GP</u>
	Randy Logan (1973-1			159		1.	Trent Cole	DE/LB	2005-2014	10	155
4.	Bobby Walston (1951			148		2.	Ken Clarke	DT	1978-1987	10	148
5.	Jon Runyan (2000-20			144		3.	Vic Sears	DT	1941-1953	12	131
6.	Ken Clarke (1977-198			139		4.	Brandon Graham	DE	2010-2018	9	127
	Herman Edwards (19			135		5.	Hollis Thomas	DT	1996-2005	10	126
	Frank LeMaster (197			129							
	Sheldon Brown (2002			128		Lir	nebackers	Pos	Years	Seasons	GP
10.	Jerry Sisemore (1974	4-1982)		127		1.		C/LB	1949-1962	14	169
140	OCT DECUL AD C	FACON	OAMEC D	LAVED		2.		LB	1991-1999	9	140
MU	OST REGULAR S				CD	3.	John Bunting	LB	1972-1982	11	132
1	Name	<u>Pos</u>		<u>Seasons</u>	<u>GP</u>	4.	•	LB	1974-1982	9	129
	David Akers	K	1999-2010	12	188		Seth Joyner	LB	1986-1993	8	120
	Brian Dawkins	FS	1996-2008	13	183	٠.	Setti Soyilei	LD	1700 1770	O	120
	Harold Carmichael	WR	1971-1983	13	180	م ا	condary	Pos	Years	Seasons	GP
4.	Brent Celek	TE	2007-2017	11	175	1.		FS	1996-2008	13	183
5.	Chuck Bednarik	C/LB	1949-1962	14	169	2.		S	1973-1983	11	159
	Tra Thomas	T	1998-2008	11	166	ı	Andre Waters	SS	1984-1993	10	137
7.	Jon Dorenbos	LS	2006-2016	11	162	31.	Wes Hopkins	FS	1983-1993	10	137
8.	Randy Logan	S	1973-1983	11	159		Herman Edwards	DB	1977-1985	9	137
9.	Guy Morriss	C	1973-1983	11	158	ı		DB	1963-1972	10	134
	Jerry Sisemore	T	1973-1984	12	156	0.	Nate Ramsey		2002-2009		
	Trent Cole	DE/LB	2005-2014	10	155	/.	Sheldon Brown	СВ		8	128
12t	.Donovan McNabb	QB	1999-2009	11	148	8.	Quintin Mikell	S	2003-2010	8	123
	Ken Clarke	DT	1978-1987	10	148	9.	Bobby Taylor	СВ	1995-2003	9	119
	Bobby Walston	K/WR	1951-1962	12	148	101	t.Troy Vincent	СВ	1996-2003	8	118
15.	Jon Runyan	Τ	2000-2008	9	144		Brenard Wilson	S	1979-1986	8	118
16.	Ron Jaworski	QB	1977-1986	10	142	١		_		_	
17.	William Thomas	LB	1991-1999	9	140		<u>ckers</u>	<u>Pos</u>	· · · · · · · · · · · · · · · · · · ·	<u>Seasons</u>	<u>GP</u>
18t	.Andre Waters	SS	1984-1993	10	137	1.		K	1999-2010	12	188
	Wes Hopkins	FS	1983-1993	10	137	2.	Bobby Walston	K/WR	1951-1962	12	148
20.	Herman Edwards	DB	1977-1985	9	135	3.	Sam Baker	K	1964-1969	6	82
	OCT 041450 5: :	VED =-	/ Deci=::::			4.	Tony Franklin	K	1979-1983	5	73
	OST GAMES PLA				65	5.	Paul McFadden	K	1984-1987	4	60
	arterbacks	<u>Pos</u>		<u>Seasons</u>	<u>GP</u>						
1.	Donovan McNabb	QB	1999-2009	11	148	. —	<u>nters</u>	<u>Pos</u>		<u>Seasons</u>	<u>GP</u>
	Ron Jaworski	QB	1977-1986	10	142	1.		Р	2013-2017	5	80
	Randall Cunningham		1985-1995	11	122	2.	J		1979-83, 1989	6	72
/,	Norm Spead	ΩR	1964-1970	7	85	l၁	Cooplandata	D .	1000 02 2005		4 5

1964-1970

1957-1963

1949-1962

1998-2008

1973-1983

1973-1984

2000-2008

Years Seasons

QΒ

QΒ

<u>Pos</u>

Τ

С

Τ

Τ

C/LB

Norm Snead

Offensive Linemen

1. Chuck Bednarik

Guy Morriss

4. Jerry Sisemore

2. Tra Thomas

5. Jon Runyan

5. Sonny Jurgensen

7

7

14

11

11

12

9

85

83

<u>GP</u>

169

166

158

156

144

3. Sean Landeta

Jeff Feagles

Tom Hutton

4t. Sav Rocca

P 1999-02, 2005

2007-2010

1990-1993

1995-1998

Ρ

Ρ

5

4

4

4

65

64

64

64

ALL-TIME SCORING



ALL-TIME LEADING SCORERS

~.	L THIL LEADING S	OUNLING								
	<u>Player</u>	<u>Years</u>	<u>Games</u>	<u>TDs</u>	<u>XPM</u>	<u>XPA</u>	<u>FGM</u>	<u>FGA</u>	2pt	<u>Pts</u>
1.	David Akers	1999-2010 (12)	188	0	441	447	294	357	0	1323
2.	Bobby Walston (WR/K)	1951-1962 (12)	148	46	365	383	80	157	0	881
3.	Sam Baker	1964-1969 (6)	82	0	205	213	90	153	0	475
4.	Harold Carmichael (WR)	1971-1983 (13)	180	79	0	0	0	0	0	474
5.	Steve Van Buren (B)	1944-1951 (8)	83	77	2	2	0	0	0	464
6.	Tony Franklin	1979-1983 (5)	73	0	172	182	80	128	0	412
7.	Brian Westbrook (RB)	2002-2009 (8)	107	68	0	0	0	0	1	410
8.	Tommy McDonald (FL)	1957-1963 (7)	88	67	0	0	0	0	0	402
9.	Paul McFadden	1984-1987 (4)	60	0	117	119	91	124	0	390
10.	Roger Ruzek	1989-1993 (5)	58	0	139	151	81	108	0	382
11.	Pete Pihos (E)	1947-1955 (9)	107	63	0	0	0	0	0	378
12.	Timmy Brown (B)	1960-1967 (8)	96	62	0	0	0	0	0	372
13.	Mike Quick (WR)	1982-1990 (9)	101	61	0	0	0	0	0	366
14.	Wilbert Montgomery (RB)	1977-1984 (8)	100	58	0	0	0	0	0	348
15.	Alex Henery	2011-2013 (3)	48	0	116	117	74	86	0	338
16.	LeSean McCoy (RB)	2009-2014 (6)	90	54	0	0	0	0	1	326
17t	.Tom Dempsey	1971-1974 (4)	47	0	84	90	66	108	0	282
	Pete Retzlaff (E)	1956-1966 (11)	132	47	0	0	0	0	0	282
19.	Cliff Patton	1946-1950 (5)	52	0	160	166	28	61	0	244
20.	DeSean Jackson (WR)	2008-2013 (6)	87	39	0	0	0	0	0	234

MOST POINTS. SEASON

	1051 I Olivis, SEASON								
	Player	<u>Year</u>	<u>TDs</u>	<u>XPM</u>	<u>XPA</u>	FGM	FGA	2pt	<u>Pts</u>
1.	Cody Parkey	2014	0	54	54	32	36	0	150
2.	David Akers	2008	0	45	45	33	40	0	144
3.	David Akers	2010	0	47	47	32	38	0	143
4.	David Akers	2009	0	43	45	32	37	0	139
5.	Caleb Sturgis	2016	0	30	31	35	41	0	135
6.	David Akers	2002	0	43	43	30	34	0	133
7.	David Akers	2004	0	41	42	27	32	0	122
8.	David Akers	2000	0	34	36	29	33	0	121
9.	LeSean McCoy (RB)	2011	20	0	0	0	0	0	120
10.	Alex Henery	2011	0	46	46	24	27	0	118



Led Conference

LONGEST FIELD GOALS

	<u>PLAYER</u>	<u>GAME</u>	<u>LG</u>
1.	Jake Elliott	9/24/17 vs. Giants	61
2.	Tony Franklin	11/12/79 at Cowboys	59
3.	David Akers	9/14/03 vs. Patriots	57
4.	Jake Elliott	11/11/18 vs. Cowboys	56
5.	Caleb Sturgis	10/30/16 at Cowboys	55
6t.	Cody Parkey	10/26/14 at Cardinals	54
	Tom Dempsey	12/12/71 vs. StL Cardinals	54
8t.	Jake Elliott	10/1/17 at LA Chargers	53
	Caleb Sturgis	9/19/16 at Bears	53
	Caleb Sturgis	11/8/15 at Cowboys	53
	David Akers	9/30/07 at Giants	53
	David Akers	10/24/99 at Dolphins	53
	Roger Ruzek	12/9/90 at Dolphins	53

ALL-TIME SCORING

TDs by rushing 1,035
TDs by reception 1,635
TDs by INT return 99
TDs by kickoff return 29
TDs by punt return 32
TDs by fumble return 80
TDs by blocked punt 11
FGs made 1,332

	SCT TOUGHDOUNG O	
MC	OST TOUCHDOWNS, Ca PLAYER	reer TDS
1.	Harold Carmichael (WR)	
2.	Steve Van Buren (B)	
3.	Brian Westbrook (RB)	68
4.	Tommy McDonald (FL)	
5. 6.	Pete Pihos (E)	63
7.	Mike Quick (WR)	oz 61
8.	Wilbert Montgomery (RB).	
9.	LeSean McCoy (RB)	54
10.	Pete Retzlaff (E)	47
мс	OST FGs MADE, Career	,
1-10	PLAYER	FGM
1.	David Akers	
2.	Paul McFadden	
3.	Sam Baker Roger Ruzek	90
5t.	Tony Franklin	o i 80
01.	Bobby Walston (WR/K)	80
7.	Alex Henery	74
8.	Tom Dempsey	
9. 10.	Caleb Sturgis	
10.	Jake Ettiott	32
MC	OST FGAs, Career	
1	PLAYER D. : I A I	FGA
1.	Bohby Walston (WR/K)	. 357 157
3.	David Akers	. 153
4.	Tony Franklin	. 128
5.	Paul McFadden	. 124
6t.	Roger Ruzek	. 108
		100
a	Tom Dempsey	. 108
8. 9.	Alex Henery	. 108
		. 108
9. 10.	Alex Henery	. 108 86 66
9. 10.	Alex Henery	. 108 86 66 62
9. 10.	Alex Henery	. 108 86 66 62 er XPM . 441
9. 10. MC 1. 2.	Alex Henery	. 108 86 66 62 Pr XPM . 441 . 365
9. 10. MC 1. 2. 3.	Alex Henery	. 108 86 66 62 Pr XPM . 441 . 365 205
9. 10. MC 1. 2. 3. 4.	Alex Henery Caleb Sturgis Jake Elliott DST PATS MADE, Caree PLAYER David Akers Bobby Walston (WR/K) Sam Baker Tony Franklin	. 108 86 66 62 Pr XPM . 441 . 365 205 172
9. 10. MC 1. 2. 3.	Alex Henery Caleb Sturgis Jake Elliott DST PATS MADE, Caree PLAYER David Akers Bobby Walston (WR/K) Sam Baker Tony Franklin Cliff Patton	. 108 86 66 62 Pr XPM . 441 . 365 . 205 . 172 . 160
9. 10. MC 1. 2. 3. 4. 5. 6. 7.	Alex Henery Caleb Sturgis Jake Elliott DST PATS MADE, Caree PLAYER David Akers Bobby Walston (WR/K) Sam Baker Tony Franklin Cliff Patton Roger Ruzek Paul McFadden	. 108 86 62 62 62 441 365 205 172 160 139 117
9. MC 1. 2. 3. 4. 5. 6. 7. 8.	Alex Henery Caleb Sturgis Jake Elliott DST PATS MADE, Caree PLAYER David Akers Bobby Walston (WR/K) Sam Baker Tony Franklin Cliff Patton Roger Ruzek Paul McFadden Alex Henery	. 108 86 62 62 62 441 . 365 205 172 160 139 117 116
9. 10. MC 1. 2. 3. 4. 5. 6. 7. 8. 9.	Alex Henery Caleb Sturgis Jake Elliott DST PATS MADE, Caree PLAYER David Akers Bobby Walston (WR/K) Sam Baker Tony Franklin Cliff Patton Roger Ruzek Paul McFadden Alex Henery Roy Zimmerman	. 108 86 62 62 62 62 72 160 139 117 116 89
9. MC 1. 2. 3. 4. 5. 6. 7. 8.	Alex Henery Caleb Sturgis Jake Elliott DST PATS MADE, Caree PLAYER David Akers Bobby Walston (WR/K) Sam Baker Tony Franklin Cliff Patton Roger Ruzek Paul McFadden Alex Henery	. 108 86 62 62 62 62 72 160 139 117 116 89
9. 10. MC 1. 2. 3. 4. 5. 6. 7. 8. 9. 10.	Alex Henery Caleb Sturgis Jake Elliott DST PATS MADE, Caree PLAYER David Akers Bobby Walston (WR/K) Sam Baker Tony Franklin Cliff Patton Roger Ruzek Paul McFadden Alex Henery Roy Zimmerman Tom Dempsey DST PATS ATT., Career	. 108 86 62 62 62 65 205 172 160 139 117 116 89 84
9. 10. MC 1. 2. 3. 4. 5. 6. 7. 8. 9. 10.	Alex Henery Caleb Sturgis Jake Elliott DST PATS MADE, Caree PLAYER David Akers Bobby Walston (WR/K) Sam Baker Tony Franklin Cliff Patton Roger Ruzek Paul McFadden Alex Henery Roy Zimmerman Tom Dempsey DST PATS ATT., Career PLAYER	. 108 86 66 62 Pr XPM . 441 . 365 . 205 . 172 . 160 . 139 . 117 . 116 89 84
9. 10. MC 1. 2. 3. 4. 5. 6. 7. 8. 9. 10. MC 1.	Alex Henery Caleb Sturgis Jake Elliott DST PATS MADE, Caree PLAYER David Akers Bobby Walston (WR/K) Sam Baker Tony Franklin Cliff Patton Roger Ruzek Paul McFadden Alex Henery Roy Zimmerman Tom Dempsey DST PATS ATT., Career PLAYER David Akers	. 108 86 66 62 Pr XPM . 441 . 365 . 205 . 172 . 160 . 139 . 117 . 116 89 84
9. 10. MC 1. 2. 3. 4. 5. 6. 7. 8. 9. 10.	Alex Henery Caleb Sturgis Jake Elliott DST PATS MADE, Caree PLAYER David Akers Bobby Walston (WR/K) Sam Baker Tony Franklin Cliff Patton Roger Ruzek Paul McFadden Alex Henery Roy Zimmerman Tom Dempsey DST PATS ATT., Career PLAYER David Akers Bobby Walston (WR/K)	. 108 86 66 62 Pr XPM . 441 . 365 . 205 . 172 . 160 . 139 . 117 . 116 89 84 XPA . 447 . 383
9. 10. MC 1. 2. 3. 4. 5. 6. 7. 8. 9. 10. MC 1. 2. 3. 4.	Alex Henery Caleb Sturgis Jake Elliott DST PATS MADE, Caree PLAYER David Akers Bobby Walston (WR/K) Sam Baker Tony Franklin Cliff Patton Roger Ruzek Paul McFadden Alex Henery Roy Zimmerman Tom Dempsey DST PATS ATT., Career PLAYER David Akers Bobby Walston (WR/K) Sam Baker Tony Franklin	. 108 86 66 62 Pr XPM . 441 . 365 . 205 . 172 . 160 . 139 . 117 . 116 89 84 84
9. 10. MC 1. 2. 3. 4. 5. 6. 7. 8. 9. 10. MC 1. 2. 3. 4. 5.	Alex Henery Caleb Sturgis Jake Elliott DST PATS MADE, Caree PLAYER David Akers Bobby Walston (WR/K) Sam Baker Tony Franklin Cliff Patton Roger Ruzek Paul McFadden Alex Henery Roy Zimmerman Tom Dempsey DST PATS ATT., Career PLAYER David Akers Bobby Walston (WR/K) Sam Baker Tony Franklin Cliff Patton Cliff Patton Cliff Patton	. 108 86 62 62 62 62 64 441 . 365 205 172 160 139 117 116 89 84
9. 10. MC 1. 2. 3. 4. 5. 6. 7. 8. 9. 10. MC 1. 2. 3. 4. 5. 6.	Alex Henery Caleb Sturgis Jake Elliott DST PATS MADE, Caree PLAYER David Akers Bobby Walston (WR/K) Sam Baker Tony Franklin Cliff Patton Roger Ruzek Paul McFadden Alex Henery Roy Zimmerman Tom Dempsey DST PATS ATT., Career PLAYER David Akers Bobby Walston (WR/K) Sam Baker Tony Franklin Cliff Patton Roger Ruzek	. 108 86 62 62 62 62 64 365 172 160 139 117 116 89 84
9. 10. MC 1. 2. 3. 4. 5. 6. 7. 8. 9. 10. MC 1. 2. 3. 4. 5. 6. 7.	Alex Henery Caleb Sturgis Jake Elliott DST PATS MADE, Caree PLAYER David Akers Bobby Walston (WR/K) Sam Baker Tony Franklin Cliff Patton Roger Ruzek Paul McFadden Alex Henery Roy Zimmerman Tom Dempsey DST PATS ATT., Career PLAYER David Akers Bobby Walston (WR/K) Sam Baker Tony Franklin Cliff Patton Roger Ruzek Paul McFadden	. 108 86 62 62 62 62 64 441 365 172 160 139 117 116 89 84
9. 10. 1. 2. 3. 4. 5. 6. 7. 8. 9. 10. MC 1. 2. 3. 4. 5. 6. 7. 8. 9. 10.	Alex Henery Caleb Sturgis Jake Elliott DST PATS MADE, Caree PLAYER David Akers Bobby Walston (WR/K) Sam Baker Tony Franklin Cliff Patton Roger Ruzek Paul McFadden Alex Henery Roy Zimmerman Tom Dempsey DST PATS ATT., Career PLAYER David Akers Bobby Walston (WR/K) Sam Baker Tony Franklin Cliff Patton Roger Ruzek Paul McFadden Alex Henery Roy Zimmerman Cliff Patton Roger Ruzek Paul McFadden Alex Henery Roy Zimmerman	. 108 86 62 62 62 62 64 441 365 205 172 160 139 117 84
9. 10. MC 1. 2. 3. 4. 5. 6. 7. 8. 9. 10. MC 1. 2. 3. 4. 5. 6. 7. 8. 8.	Alex Henery Caleb Sturgis Jake Elliott DST PATS MADE, Caree PLAYER David Akers Bobby Walston (WR/K) Sam Baker Tony Franklin Cliff Patton Roger Ruzek Paul McFadden Alex Henery Roy Zimmerman Tom Dempsey DST PATS ATT., Career PLAYER David Akers Bobby Walston (WR/K) Sam Baker Tony Franklin Cliff Patton Roger Ruzek Bobby Walston (WR/K) Sam Baker Tony Franklin Cliff Patton Roger Ruzek Paul McFadden Alex Henery	. 108 86 62 62 62 62 64 441 365 205 172 160 139 117 84
9. 10. 1. 2. 3. 4. 5. 6. 7. 8. 9. 10. MC 1. 2. 3. 4. 5. 6. 7. 8. 9. 10.	Alex Henery Caleb Sturgis Jake Elliott DST PATS MADE, Caree PLAYER David Akers Bobby Walston (WR/K) Sam Baker Tony Franklin Cliff Patton Roger Ruzek Paul McFadden Alex Henery Roy Zimmerman Tom Dempsey DST PATS ATT., Career PLAYER David Akers Bobby Walston (WR/K) Sam Baker Tony Franklin Cliff Patton Roger Ruzek Paul McFadden Alex Henery Roy Zimmerman Cliff Patton Roger Ruzek Paul McFadden Alex Henery Roy Zimmerman	. 108 86 62 62 62 62 64 441 365 205 172 160 139 117 84

ALL-TIME SCORING



TOP SINGLE-GAME SCORING PERFORMANCES

TOP SINGLE-GAME SCORING PERFORMANCES				
MO	ST POINTS, Game			
4	PLAYER (MP/M)	GAME	PTS	
1.	Bobby Walston (WR/K)	10/17/1954 at Redskins	25	
2t.	Brian Westbrook (RB)	11/27/2008 vs. Cardinals	24	
	Irving Fryar (WR)	10/20/1996 vs. Dolphins	24	
	Wills and Manufacture (RB)	10/7/1979 vs. Redskins	24	
	Wilbert Montgomery (RB)	9/10/1978 at Redskins	24	
	Ben Hawkins (FL)	9/28/1969 vs. Steelers 10/4/1959 vs. Giants	24 24	
	Tommy McDonald (FL) Clarence Peaks (B)	11/16/1958 vs. Chi. Cardinals	24 24	
	Clarence Peaks (B)	11/16/1936 VS. Chi. Cardinats	24	
MO	ST TOUCHDOWNS, Game			
	<u>PLAYER</u>	<u>GAME</u>	<u>TDS</u>	
1t.	Brian Westbrook (RB)	11/27/2008 vs. Cardinals	4	
	Irving Fryar (WR)	10/20/1996 vs. Dolphins	4	
	Wilbert Montgomery (RB)	10/7/1979 vs. Redskins	4	
	Wilbert Montgomery (RB)	9/10/1978 at Redskins	4	
	Ben Hawkins (FL)	9/28/1969 vs. Steelers	4	
	Tommy McDonald (FL)	10/4/1959 vs. Giants	4	
	Clarence Peaks (B)	11/16/1958 vs. Chi. Cardinals	4	
MO	ST FIELD GOALS MADE, Ga	me		
	PLAYER	GAME	FGM	
1.	Tom Dempsey	11/12/1972 at Houston Oilers	6	
2t.		11/23/2014 vs. Titans	5	
	Alex Henery	10/6/2013 at Giants	5	
	David Akers	11/18/2001 at Cowboys	5	
	Gary Anderson	12/22/1996 vs. Ari. Cardinals	5	
	Gary Anderson	10/1/1995 at Saints	5	
MO	ST FIELD GOALS ATTEMPT	ED Come		
MU	PLAYER	GAME	FGA	
1t.		11/12/1972 at Houston Oilers	7	
	Sam Baker	12/5/1965 vs. Cowboys	7	
3t.		11/23/2014 vs. Titans	6	
	David Akers	10/3/2004 at Bears	6	
	Tom Dempsey	10/7/1973 at Bills	6	
M	IOST CONSECUTIVE	FIELD GOALS MADE	ECc	

M	OST CONSECUTIVE FIELD GOALS MADE
	PLAYER (YEARS) FGs
1.	Alex Henery (2012)
2.	Caleb Sturgis (2016)
3t.	Cody Parkey (2014)
	Alex Henery (2011-12) (16 in 2011, 1 in 2012)
	David Akers (2009)
	David Akers (2001)
7t.	David Akers (2008)
	David Akers (2004)
9t.	Jake Elliott (2018)
	David Akers (2003)
	David Akers (1999-2000) (1 in 1999, 12 in 2000) 13

PLAYER (YEA	
	/ (2011)
3t. Brian Westbro Terrell Owens Wilbert Montg	ook (2008)
MOST FGs MA	ADE, Season
PLAYER (YEA 1. Caleb Sturgis 2. David Akers (2 3t. Cody Parkey (David Akers (2	
MOST FGA, S	eason
	R) FGA (2016) 41 (908) 40
Tom Dempsey 4. David Akers (2	(1973)
	n (1984)
	TTEMPTED, Season
PLAYER (YEA 1. Cody Parkey (R) 2014)54
2. Cliff Patton (1	948)50
3. (4 times) last	by David Akers (2006) 48
MOST PATS M PLAYER (YEA	
1. Cody Parkey (2014)
2. Cliff Patton (1	948]50
	(1006)
	(1780)
	CUTIVE GAMES WITH A TD
PLAYER (YEA 1. LeSean McCo	R) GAMES / (2011)
2. Steve Van Bur	en (1947)

M	OST CONSECUTIVE PATS MADE
	PLAYER (YEARS) XPM
1.	David Akers (2004-2009)
2.	David Akers (2001-04)
3.	Cliff Patton (1947-49)84

ALL-TIME PASSING



ALL-TIME LEADING PASSERS

QB INT											INT
<u>Player</u>	<u>Years</u>	<u>Gm</u>	<u>Att</u>	<u>Cmp</u>	<u>Pct</u>	<u>Yds</u>	<u>TD</u>	<u>INT</u>	<u>Lg</u>	Rat	Pct
 Donovan McNabb 	1999-2009 (11)	148	4,746	2,801	59.0	32,873	216	100	91t	86.5	2.1
2. Ron Jaworski	1977-86 (10)	142	3,918	2,088	53.3	26,963	175	151	99t	74.0	3.9
3. Randall Cunningham	1985-95 (11)	122	3,362	1,874	55.7	22,877	150	105	95t	78.7	3.1
4. Norm Snead	1964-70 (7)	85	2,236	1,154	51.6	15,672	111	124	87t	67.7	5.5
5. Tommy Thompson	1941-50 (8)	88	1,396	723	51.8	10,240	90	100	75t	67.4	7.2
6. Carson Wentz	2016-18 (3)	40	1,448	923	63.7	10,152	70	28	73t	92.5	1.9
7. Michael Vick	2009-13 (5)	54	1,300	773	59.5	9,984	57	33	91t	87.7	2.5
8. Sonny Jurgensen	1957-63 (7)	83	1,107	602	54.4	9,639	76	73	84	79.1	6.6
9. Nick Foles	2012-14, 17-18 (5)	40	1,189	748	62.9	8,703	58	23	83t	93.2	1.9
10. Bobby Thomason	1952-57 (6)	68	1,113	556	50.0	8,124	57	80	67t	61.2	7.2
11. Norm Van Brocklin	1958-60 (3)	36	998	542	54.3	7,497	55	51	91t	75.7	5.1
12. Roman Gabriel	1973-77 (5)	53	1,185	661	55.8	7,221	47	37	80t	74.2	3.1
13. Adrian Burk	1951-56 (6)	70	960	457	47.6	6,203	55	77	84t	54.4	8.0
14. Rodney Peete	1995-98 (4)	30	756	434	57.4	4,945	17	27	62	69.8	3.6
15. Ty Detmer	1996-97 (2)	21	645	372	57.7	4,478	22	19	57	78.2	2.9
16. King Hill	1961-68 (8)	71	635	325	51.2	4,308	29	51	92t	54.8	8.0
17. Sam Bradford	2015 (1)	14	532	346	65.0	3,725	19	14	78t	86.4	2.6
18. Roy Zimmerman	1943-46 (4)	41	435	190	43.7	3,219	30	43	75t	52.7	9.9
19. Mark Sanchez	2014-15 (2)	13	400	257	64.3	3,034	18	15	72	86.6	3.8
20. Pete Liske	1971-72 (2)	28	407	214	52.6	2,930	14	22	69t	64.8	5.4

M	OST TD PASSES, Career					
	PLAYER TDs					
1.	Donovan McNabb 216					
2.	Ron Jaworski					
3.	Randall Cunningham 150					
4.	Norm Snead					
5.	Tommy Thompson90					
6.	Sonny Jurgensen					
7.	Carson Wentz 70					
8.	Nick Foles					
9t.	Michael Vick 57					
	Bobby Thomason 57					
M	MOST ATTEMPTS, Career					

MU	ISTATIEMPTS, Career
	PLAYER ATTS
1.	Donovan McNabb4,746
	Ron Jaworski
3.	Randall Cunningham3,362
4.	Norm Snead
5.	Carson Wentz
6.	Tommy Thompson
7.	Michael Vick
8.	Nick Foles
9.	Roman Gabriel
10.	Bobby Thomason1,113

MOST COMPLETIONS, Career PLAYER

1.	Donovan McNabb 2,801
2.	Ron Jaworski
3.	Randall Cunningham 1,874
4.	Norm Snead
5.	Carson Wentz
6.	Michael Vick
7.	Nick Foles
8.	Tommy Thompson723
9.	Roman Gabriel661
10.	Sonny Jurgensen602

BEST COMP. PCT., Career

	PLAYER	COMP%
1.	Sam Bradford	65.0
2.	Carson Wentz	63.7
3.	Nick Foles	62.9
4.	Michael Vick	59.5
5.	Donovan McNabb	59.0
6.	Ty Detmer	57.7
7.	Rodney Peete	57.4
8.	Roman Gabriel	55.8
9.	Randall Cunningham	55.7
10.	Sonny Jurgensen	54.4
	(min. 500 attempts)	

BEST QB RATING, Career PLAYER

	PLAYER QB RATING	ì
1.	Nick Foles93.2)
2.	Carson Wentz	j
3.	Michael Vick87.7	7
4.	Donovan McNabb86.5	,
5.	Sam Bradford86.4	ŀ
6.	Sonny Jurgensen79.1	
7.	Randall Cunningham78.7	7
8.	Ty Detmer)
9.	Norm Van Brocklin	1
10.	Roman Gabriel74.2)
	(min. 500 attempts)	

MOST INTs, Career

	<u>PLAYER</u>	<u>INTs</u>
1.	Ron Jaworski	. 151
2.	Norm Snead	. 124
3.	Randall Cunningham	. 105
4t.	Donovan McNabb	. 100
	Tommy Thompson	. 100
6.	Bobby Thomason	80
7.	Adrian Burk	77
8.	Sonny Jurgensen	73
9t.	King Hill	51
	Norm Van Brocklin	51

ALL-TIME PASSING



QB

INT

MOST PASSING YARDS, SEASON

<u>Player</u>	<u>Year</u>	<u>Att</u>	<u>Cmp</u>	<u>Pct</u>	<u>Yds</u>	<u>TD</u>	<u>INT</u>	<u>Lg</u>	<u>Rat</u>	<u>Pct</u>
1. Donovan McNabb	2008	571	345	60.4	3,916	23	11	90t	86.4	1.9
2. Donovan McNabb	2004	469	300	64.0	3,875	31	8	80	104.7	1.7
3. Randall Cunningham	1988	560	301	53.8	3,808	24	16	80t	77.6	2.9
4. Carson Wentz (rookie)	2016	607	379	62.4	3,782	16	14	73t	79.3	2.3
5. Sam Bradford	2015	532	346	65.0	3,725	19	14	78t	86.4	2.6
6. Sonny Jurgensen	1961	416	235	56.5	3,723	32	24	69	88.1	5.8
7. Donovan McNabb	2009	443	267	60.3	3,553	22	10	60t	92.9	2.3
8. Ron Jaworski	1980	451	257	57.0	3,529	27	12	56t	91.0	2.7
9. Randall Cunningham	1990	465	271	58.3	3,466	30	13	95t	91.6	2.8
10. Ron Jaworski	1985	484	255	52.7	3,450	17	20	99t	70.2	4.1

(Led NFL)

Led Conference

(Led NFL) Led Conference	
MOST ATTEMPTS, Season	BEST QB RATING, Season
PLAYER (YEAR) ATT	DI AVED (VEAD) OR DATING
1. Carson Wentz (2016)	1. Nick Foles (2013)
2. Donovan McNabb (2008)571	2. Donovan McNabb (2004)
3. Donovan McNabb (2000)	3. Carson Wentz (2018)
4. Randall Cunningham (1988)	4. Carson Wentz (2017)
5t. Sam Bradford (2015)	5. Michael Vick (2010)
Randall Cunningham (1989)	6. Donovan McNabb (2006)95.5
MOST COMPLETIONS, Season	7. Donovan McNabb (2009)
PLAYER (YEAR) COMP	(min. 250 attempts)
1. Carson Wentz (2016)	
2. Sam Bradford (2015)	FEWEST INTERCEPTIONS, Season
3. Donovan McNabb (2008)	PLAYER (YEAR) INTs
4. Donovan McNabb (2000)	1. Nick Foles (2013, 317)
5. Randall Cunningham (1988)301	2t. Nick Foles (2012, 265)
	Bubby Brister (1993, 309)
MOST TD PASSES, Season	4t. Michael Vick (2010, 372)
PLAYER (YEAR) TDs	Donovan McNabb (2002, 361)
1. Carson Wentz (2017)	Donovan McNabb (2006, 316)6 (min. 250 attempts)
2. Sonny Jurgensen (1961)32	(min. 250 attempts)
3. Donovan McNabb (2004)	
4. Randall Cunningham (1990)30	LOWEST INT PERCENTAGE, Season
5. Norm Snead (1967)29	PLAYER (YEAR) PCT
	1. Nick Foles (2013, 2-317)
BEST COMPLETION PERCENTAGE, Season	2. Donovan McNabb (2007, 7-473)
PLAYER (YEAR) COMP% 1. Carson Wentz (2018)	3. Carson Wentz (2017, 7-440)
	4. Michael Vick (2010, 6-372)
2. Sam Bradford (2015). 65.03 3. Mark Sanchez (2014) 64.08	5. Bubby Brister (1993, 5-309)
4. Nick Foles (2013)	(min. 250 attempts)
5. Donovan McNabb (2004) 63.97	(IIIII. 250 attempts)
6. Michael Vick (2010)	MOST INTERCEPTIONS, Season
(min. 250 attempts)	PLAYER (YEAR) INTS
,,	1. Sonny Jurgensen (1962)
	2t. Norm Snead (1967)
	Sonny Jurgenson (1961)
	4t. Norm Snead (1969)23
	Adrian Burk (1951)

ALL-TIME PASSING



TOP SINGLE-GAME PASSING PERFORMANCES

MO	MOST YARDS, Game							
	<u>PLAYER</u>	GAME	<u>YARDS</u>					
1.	Nick Foles	12/23/18 vs. Texans	471					
2.	Donovan McNabb	12/5/2004 vs. Packers	464					
3.	Donovan McNabb	11/15/2009 at Chargers	450					
4.	Randall Cunningham	9/17/1989 vs. at Redskins	447					
5.	Bobby Thomason	11/8/1953 vs. Giants	437					
6.	Sonny Jurgensen	10/29/1961 at Redskins	436					
7t.	Nick Foles	12/15/2013 at Vikings	428					
	Michael Vick	9/15/2013 vs. Chargers	428					
9.	Sonny Jurgensen	12/16/1962 at StL Cardinal	ls 419					

10/2/2011 vs. 49ers

MOST TD PASSES, Game

10. Michael Vick

	PLAYER	<u>GAME</u>	<u>TDs</u>
1t.	Nick Foles	11/3/2013 at Raiders	*7
	Adrian Burk	10/17/1954 at Redskins	*7
3t.	Donovan McNabb	9/18/2005 vs. 49ers	5
	Donovan McNabb	12/5/2004 vs. Packers	5
	Randall Cunningham	9/17/1989 vs. at Redskins	5
	Norm Snead	9/28/1969 vs. Steelers	5
	Sonny Jurgensen	12/16/1962 at StL Cardinals	5
	Sonny Jurgensen	11/26/1961 vs. Cowboys	5
	Adrian Burk	11/28/1954 vs. Redskins	5

* NFL Record

	<u>PLAYER</u>	<u>GAME</u>	<u>ATT</u>
1t	. Nick Foles	10/26/2014 at Cardinals	62
	Randall Cunningham	10/2/1989 at Bears	62
3t	. Carson Wentz	12/4/2016 at Bengals	60
	Davey O'Brien	12/1/1940 at Redskins	60
5.	Donovan McNabb	11/16/2008 at Bengals	58

MOST COMPLETIONS, Game

MO	MUST COMPLETIONS, Gaine						
	<u>PLAYER</u>	GAME	COMP				
1t.	Sam Bradford	12/26/2015 vs Redskins	37				
	Mark Sanchez	12/20/2014 at Redskins	37				
3t.	Carson Wentz	12/4/2016 at Bengals	36				
	Sam Bradford	9/14/2015 at Falcons	36				
	Nick Foles	10/26/2014 at Cardinals	36				

BEST COMPLETION PERCENTAGE, Game

	<u>PLAYER</u>	<u>GAME</u>	COMP-ATT	<u>PCT</u>
1.	Nick Foles	12/30/2018 at Redskins	28-33	84.8
2.	Nick Foles	12/22/2013 vs. Bears	21-25	84.0
3.	Rodney Peete	9/15/1996 vs. Lions	25-30	83.3
4t.	Nate Sudfeld	12/31/2017 vs. Cowboys	19-23	82.6
	Jeff Garcia	11/26/2006 at Colts	19-23	82.6
6.	Carson Wentz	10/21/2018 vs. Panthers	30-37	81.1

MOST INTERCEPTIONS, Game

	<u>PLAYER</u>	<u>GAME</u>	<u>INTs</u>
1t.	Pete Liske	9/26/1971 vs. Cowboys	6
	Bobby Thomason	10/21/1956 vs. Chi. Cardinals	6

MOST CONSECUTIVE COMPLETIONS

<u>PLAYER</u>	GAME(S)	<u>COMP</u>
1. Nick Foles	12/30/2018 at Redskins	*25
2. Donovan McNabb	last 10, 11/28/2004 at NYG	24
	& first 14, 12/5/2004 vs. Pa	ckers
3. Donovan McNabb	9/23/2007 vs. Lions	18
4t.Carson Wentz	10/21/2018 vs. Panthers	15
Donovan McNabb	9/21/2008 vs. Steelers	^15

^{*}NFL Record (tied with two others)

[^]Most consecutive pass completions to start a game

ALL-TIME RUSHING



ALL-TIME LEADING RUSHERS

	PLAYER	<u>YEARS</u>	<u>GM</u>	<u>ATT</u>	YARDS	<u>AVG</u>	LG	<u>TDs</u>
1.	LeSean McCoy	2009-2014 (6)	90	1,461	6,792	4.6	66t	44
2.	Wilbert Montgomery	1977-1984 (8)	100	1,465	6,538	4.5	90t	45
3.	Brian Westbrook	2002-2009 (8)	107	1,308	5,995	4.6	71t	37
4.	Steve Van Buren	1944-1951 (8)	83	1,320	5,860	4.4	70t	69
5.	Duce Staley	1997-2003 (7)	98	1,200	4,807	4.0	64t	22
6.	Randall Cunningham (QB)	1985-1995 (11)	122	677	4,482	6.6	52t	32
7.	Ricky Watters	1995-1997 (3)	48	975	3,794	3.9	57	31
8.	Timmy Brown	1960-1967 (8)	96	850	3,703	4.4	61t	29
9.	Tom Woodeshick	1963-1971 (9)	111	831	3,563	4.3	57t	21
10.	Donovan McNabb (QB)	1999-2009 (11)	148	573	3,249	5.7	54	28
11.	Tom Sullivan	1972-1977 (6)	80	871	3,135	3.6	37	17
12.	Clarence Peaks	1957-1963 (7)	83	786	2,927	3.7	57	19
13.	Keith Byars	1986-1992 (7)	105	750	2,672	3.6	52	17
14.	Billy Barnes	1957-1961 (5)	60	689	2,391	3.5	70t	20
15.	Herschel Walker	1992-1994 (3)	48	554	2,344	4.2	91t	14
16.	Anthony Toney (FB)	1986-1990 (5)	67	639	2,294	3.6	44	14
17.	Charlie Garner	1994-1998 (5)	66	495	2,261	4.6	55t	17
18.	Correll Buckhalter	2001-2008 (8)	74	476	2,155	4.5	64t	18
19.	Heath Sherman	1989-1993 (5)	76	537	2,130	4.0	37	10
20.	Michael Vick	2009-2013 (5)	54	298	1,998	6.7	61	15

MOST RUSHING YARDS, SEASON

	<u>PLAYER</u>	<u>YEAR</u>	<u>ATT</u>	<u>YARDS</u>	<u>AVG</u>	<u>LG</u>	<u>TDs</u>
1	. LeSean McCoy	2013	(314)	1,607	5.1	57t	9
2	. Wilbert Montgomery	1979	338	1,512	4.5	62t	9
3	. Ricky Watters	1996	353	1,411	4.0	56t	13
4	. Wilbert Montgomery	1981	286	1,402	4.9	41	8
5	. Brian Westbrook	2007	278	1,333	4.8	36	7
6	. LeSean McCoy	2014	312	1,319	4.2	53	5
7	. LeSean McCoy	2011	273	1,309	4.8	60	$\boxed{17}$
8	t. Duce Staley	1999	325	1,273	3.9	29	4
	Ricky Watters	1995	337	1,273	3.8	57	11
1	0. Wilbert Montgomery	1978	259	1,220	4.7	47	9
1	1. Brian Westbrook	2006	240	1,217	5.1	71t	7
1	2. Steve Van Buren	1949	263	1,146	4.4	41	11
1	3. Ricky Watters	1997	285	1,110	3.9	28	7
1	4. LeSean McCoy	2010	207	1,080	5.2	62	7
1	5. Herschel Walker	1992	267	1,070	4.0	38	8
1	6. Duce Staley	1998	258	1,065	4.1	64t	5
1	7. Duce Staley	2002	269	1,029	3.8	57	5
1	8. Earnest Jackson	1985	282	1,028	3.6	59	5
1	9. Steve Van Buren	1947	(217)	(1,008)	4.6	45	$\overline{13}$

(Led NFL)

Led Conference

MC	OST ATTEMPTS, Career	
	PLAYER AT	Т
1.	Wilbert Montgomery 1,46	55
2.	LeSean McCoy	51
3.	Steve Van Buren	20
4.	Brian Westbrook 1,30	8(
5.	Duce Staley	00
6.	Ricky Watters 97	75
7.	Tom Sullivan 87	
8.	Timmy Brown 85	
9.	Tom Woodeshick83	
10.	Clarence Peaks 78	36
MC	OST TOUCHDOWNS, Careei	
		<u>Ds</u>
1.	Steve Van Buren	
2.	Wilbert Montgomery	
3.	LeSean McCoy	
4.	Brian Westbrook	
5.	Randall Cunningham (QB)	
6. 7.	Ricky Watters	
7. 8.	Timmy Brown	
9.	Duce Staley	
10.	Tom Woodeshick	22
10.	Tom Woodesmer	۱ ک
RE	ST RUSHING AVG, Career	
DL	PLAYER AV	'G
1.	Randall Cunningham (QB) 6.6	_
2.	Donovan McNabb (QB) 5.6	
3.	LeSean McCoy4.6	
4.	Brian Westbrook 4.5	
5.	Charlie Garner 4.5	
6.	Correll Buckhalter 4.5	
7.	Wilbert Montgomery 4.4	
8.	Steve Van Buren	
9.	Timmy Brown4.3	36
10.	Tom Woodeshick4.2	
	(min. 400 attempts)	

LONGEST RUSHING PLAYS							
	PLAYER (GAME)	YARDS					
1.	Herschel Walker (11/27/94 at Falcons)	91t					
2.	Wilbert Montgomery (12/19/82 vs. Oilers).	90t					
3.	Brian Mitchell (10/1/00 vs. Falcons)						
4.	Swede Hanson (9/16/34 at Packers)						
5.	Leroy Harris (11/25/79 at Packers)	80					
6.	Bosh Pritchard (10/23/49 vs. Redskins)	77t					
7.	Herman Hunter (11/24/85 at Cowboys)						
8.	Wilbert Montgomery (9/14/80 at Vikings) .						
9t.	Jay Ajayi (11/19/17 at Cowboys)	71					
	Brian Westbrook (9/24/06 at 49ers)	71t					
	John Brewer (10/4/52 vs. Giants)	71t					

ALL-TIME RUSHING



only)

TOP SINGLE-GAME RUSHING PERFORMANCES

MΩ	ST YARDS, Game		
1-10	PLAYER	GAME	YARDS
1.	LeSean McCoy	12/8/2013 vs. Lions	217
2.	Steve Van Buren	11/27/1949 vs. Steelers	205
3.	Duce Staley	9/3/2000 at Cowboys	201
4.	Wilbert Montgomery	11/4/1979 vs. Browns	197
5.	Steve Van Buren	12/18/1949 at Rams	196
6.	Wilbert Montgomery	1/11/1981 vs. Cowboys	194
7.	Swede Hanson	11/6/1934 vs. Cin. Reds	190
8.	Timmy Brown	11/7/1965 at Browns	186
9.	LeSean McCoy	10/30/2011 vs. Cowboys	185
10.	LeSean McCoy	9/9/2013 at Redskins	184
MΩ	ST ATTEMPTS, Game		
МО	PLAYER	GAME	ATT
1t.	Heath Sherman	10/6/1991 at Buccaneers	35
	Heath Sherman	11/12/1990 vs. Redskins	35
	Steve Van Buren	11/20/1949 vs. NY Bulldogs	35
4.	Earnest Jackson	11/17/1985 at StL Cardinals	34
5t.	Brian Westbrook	12/7/2008 at Giants	33
	Ricky Watters	12/10/1995 vs. Cowboys	33
	Steve Van Buren	10/3/1949 at Lions	33
МО	ST TOUCHDOWNS, Game		
	PLAYER	GAME	<u>TDs</u>
1t.	LeSean McCoy	12/18/2011 vs. Jets	3
	LeSean McCoy	9/19/2010 at Lions	3
	Charlie Garner	10/8/1995 vs. Redskins	3
	Wilbert Montgomery	12/19/1982 vs. Houston Oiler	
	Wilbert Montgomery	10/7/1979 vs. Redskins	3
	Wilbert Montgomery	9/10/1978 at Redskins	3
	Tom Sullivan	10/13/1974 vs. Giants	3
	Clarence Peaks	11/16/1958 vs. Chi. Cardinals	
	Steve Van Buren	10/17/1948 at Redskins	3
	Steve Van Buren	12/14/1947 vs. Packers	3

12/9/1945 vs. Boston Yanks

Steve Van Buren

M	OST ATTEMPTS, Season PLAYER (YEAR) ATT
1.	Ricky Watters (1996)
2.	Wilbert Montgomery (1979)
3.	Ricky Watters (1995)
٠.	
4.	Duce Staley (1999)
5.	LeSean McCoy (2013)
M	OST TOUCHDOWNS, Season
1	PLAYER (YEAR) TDs
1.	LeSean McCoy (2011)
2.	Steve Van Buren (1945)
3t.	Ricky Watters (1996)
St.	Steve Van Buren (1947)
_	(three times) last by Ricky Watters (1995)
5.	(three times) last by Ricky Watters (1995) 11
CC	INSECUTIVE GAMES WITH RUSHING TD
	PLAYER (YEAR) TDs
1.	Steve Van Buren (1947)
2.	Ricky Watters (1995)
3t.	Steve Van Buren (1948)
Jt.	LeSean McCoy (2011)
5.	(many times) last by Michael Vick (2010)
່ວ.	(many times) last by Michael Vick (2010) 4
M	OST 100-YARD GAMES, Season
'	PLAYER (YEAR) GAMES
1.	Wilbert Montgomery (1981)
2t.	LeSean McCoy (2013)
	Wilbert Montgomery (1979)
4t.	LeSean McCoy (2011)
40.	Brian Westbrook (2007)
	Brian Westbrook (2006)
	Ricky Watters (1996)
	Wilbert Montgomery (1978) 6
	(regular season
	(regular season
CO	NSECUTIVE 100-YARD RUSHING GAMES
	PLAYER (YEAR) GAMES
1.	Steve Van Buren (1948)
2t.	Brian Westbrook (2006)
	Wilbert Montgomery (1981)
	Wilbert Montgomery (1979)
	Wilbert Montgomery (1978)

ALL-TIME RECEIVING



ALL-TIME LEADING RECEIVERS

ALL THIL LLADING KLOLIVEKS									
		<u>PLAYER</u>	<u>YEARS</u>	<u>GM</u>	REC Y	<u>YARDS</u>	<u>AVG</u>	<u>LG</u>	<u>TDs</u>
	1.	Harold Carmichael	1971-1983 (13)	180	589	8,978	15.2	85t	79
	2.	Pete Retzlaff (TE)	1956-1966 (11)	132	452	7,412	16.4	84	47
	3.	Zach Ertz (TE)	2013-2018 (6)	91	437	4,827	11.0	60	29
	4.	Brian Westbrook (RB)	2002-2009 (8)	107	426	3,790	8.9	62	29
	5.	Brent Celek (TE)	2007-2017 (11)	175	398	4,998	12.6	73	31
	6.	Pete Pihos (E)	1947-1955 (9)	107	373	5,619	15.1	66t	61
	7.	Keith Byars (RB)	1986-1992 (7)	105	371	3,532	9.5	60	13
	8.	Mike Quick	1982-1990 (9)	101	363	6,464	17.8	99t	61
	9.	DeSean Jackson	2008-2013 (6)	87	356	6,117	17.2	91t	32
	10.	Jeremy Maclin	2009-2014 (6)	75	343	4,771	13.9	83t	36
	11.	Bobby Walston (WR/K)	1951-1962 (12)	148	311	5,363	17.2	75t	46
	12.	Fred Barnett	1990-1995 (6)	81	308	4,634	15.0	95t	28
	13.	LeSean McCoy (RB)	2009-2014 (6)	90	300	2,282	7.6	70	10
	14.	Jason Avant	2006-2013 (8)	116	297	3,646	12.3	58	12
	15.	Calvin Williams	1990-1996 (7)	93	295	3,840	13.0	80t	34
	16.	Tommy McDonald (FL)	1957-1963 (7)	88	287	5,499	19.2	91t	66
	17.	Duce Staley (RB)	1997-2003 (7)	98	275	2,498	9.1	52t	10
	18.	Wilbert Montgomery (RB)	1977-1984 (8)	100	266	2,447	9.2	53t	12
	19.	Ben Hawkins (FL)	1966-1973 (8)	102	261	4,764	18.3	92t	32
	20.	Jordan Matthews (WR)	2014-16, 2018 (4)	60	245	2,973	12.1	78t	21

MC	ST RECEIVING YARDS,	Careei
	PLAYER	YARDS
1.	Harold Carmichael	8,978
2.	Pete Retzlaff (E)	
3.	Mike Quick	
4.	DeSean Jackson	6,117
5.	Pete Pihos (E)	
6.	Tommy McDonald (FL)	
7.	Bobby Walston (WR/K)	5,363
8.	Brent Celek	4,998
9.	Zach Ertz	
10.	Jeremy Maclin	
11.	Ben Hawkins (FL)	
12.	Fred Barnett	
13.	Calvin Williams	3,840
14.	Brian Westbrook	3,790
15.	Jason Avant	3,646
16.	Keith Byars	3,532
17.	Harold Jackson	3,493
18.	Charlie Smith	3,349
19.	Timmy Brown	3,346
20.	Irving Fryar	3,067
M	OCT TOUCHDOWNS C-	
M	OST TOUCHDOWNS, Ca	reer

Harold Carmichael 79 Tommy McDonald (FL) 66

Pete Pihos (E) 61 Pete Retzlaff (E). 47 6. Bobby Walston (WR/K) 46 Ben Hawkins (FL) 32

MOST RECEIVING YARDS, Season

	PLAYER (YEAR)	<u>YARDS</u>
1.	Mike Quick (1983)	1,409
2.	DeSean Jackson (2013)	. 1,332
3.	Jeremy Maclin (2014)	1,318
4.	Irving Fryar (1997)	1,316
5.	Ben Hawkins (1967)	1,265
6.	Mike Quick (1985)	
7.	Terrell Owens (2004)	1,200
8.	Irving Fryar (1996)	
9.	Pete Retzlaff (1965)	1,190
	Zach Ertz (2018)	
11.	DeSean Jackson (2009)	1,156
	Tommy McDonald (1962)	
	Tommy McDonald (1961)	
	Fred Barnett (1994)	
15t	. Harold Carmichael (1973)	
	Harold Jackson (1969)	
	Kevin Curtis (2007)	
	Fred Barnett (1992)	
	Harold Carmichael (1978)	
	DeSean Jackson (2010)	
21.	Mike Quick (1984)	1,052
22.	Pete Pihos (1953)	1,049
	Harold Jackson (1972)	
24.	Harold Carmichael (1981)	1,028

MOST RECEPTIONS, SEASON

<u> </u>	PLAYER	YEAR	REC	YDS	<u>AVG</u>	<u>LG</u>	<u>TDs</u>
1.	Zach Ertz (TE)	2018	116	1,163	10.0	34	8
2.	Brian Westbrook (RB)	2007	90	771	8.6	57t	5
3.	Irving Fryar	1996	88	1,195	13.6	42	11
4.	Irving Fryar	1997	86	1,316	15.3	72t	6
5t.	Jordan Matthews	2015	85	997	11.7	78t	8
	Jeremy Maclin	2014	85	1,318	15.5	72	10
7.	DeSean Jackson	2013	82	1,332	16.2	61t	9
8t.	Keith Byars (RB)	1990	81	819	10.1	54	3
	Keith Jackson (TE)	1988	81	869	10.7	41	6
10t.	Zach Ertz (TE)	2016	78	816	10.5	30	4
	LeSean McCoy (RB)	2010	78	592	7.6	40	2
	Fred Barnett	1994	78	1,127	14.4	54	5

PLAYER

(Led NFL)

Led Conference

ALL-TIME RECEIVING



TOP SINGLE-GAME RECEIVING PERFORMANCES

М0	ST YARDS, Game		
	PLAYER	GAME	<u>YARDS</u>
1.	Tommy McDonald (FL)	12/10/1961 vs. Giants	237
2.	Kevin Curtis (WR)	9/23/2007 vs. Lions	221
3.	DeSean Jackson (WR)	12/12/2010 at Cowboys	210
4.	Pete Retzlaff (E)	11/14/1965 vs. Redskins	204
5.	Bud Grant (E)	12/7/1952 vs. Dallas Texans	
6.	Timmy Brown (B)	12/16/1962 at StL Cardinals	
7.	Ben Hawkins (FL)	10/22/1967 at StL Cardinals	
8.	DeSean Jackson (WR)	12/15/2013 at Vikings	195
9.	Harold Jackson (WR)	10/11/1970 at Giants	194
10t	. DeSean Jackson (WR)	9/15/2013 vs. Chargers	193
	Fred Barnett (WR)	9/13/1992 at Pho. Cardinals	193
МО	ST RECEPTIONS, Game		
МО	PLAYER	GAME	REC
1.	Zach Ertz (TE)	12/20/2014 at Redskins	15
	Zach Ertz (TE)	11/11/2018 vs. Cowboys	14
21.	Brian Westbrook (RB)	11/4/2007 vs. Cowboys	14
	Don Looney (E)	12/1/1940 at Redskins	14
5t	Zach Ertz (TE)	1/1/17 vs. Cowboys	13
• • •	Zach Ertz (TE)	12/26/2015 vs. Redskins	13
	Jeremy Maclin (WR)	9/18/2011 at Falcons	13
8t.	*	12/23/2018 vs. Texans	12
• • • • • • • • • • • • • • • • • • • •	Jeremy Maclin (WR)	10/26/2014 at Cardinals	12
	LeSean McCoy (RB)	10/3/2010 vs. Redskins	12
	Brian Westbrook (RB)	11/19/2006 vs. Titans	12
	Keith Byars (RB)	9/30/1990 vs. Colts	12
	Keith Jackson (TE)	11/19/1989 vs. Vikings	12
	Keith Jackson (TE)	9/17/1989 at Redkins	12
	John Spagnola (TE)	10/6/1985 at Saints	12
	Harold Carmichael (WR)	10/14/1973 at StL Cardinals	12
	, ,		
MO	ST TOUCHDOWNS, Game		
4 :	PLAYER	GAME	<u>TDS</u>
1t.	5 ,	10/20/1996 vs. Dolphins	4
	Ben Hawkins (FL)	9/28/1969 vs. Steelers	4
3.	(23 times) last by Riley Coo	oper on 11/3/2013 at Raiders	3

M	OST TOUCHDOWNS, Season
	PLAYER (YEAR) TDs
	Terrell Owens (2004)
2t.	Mike Quick (1983)
	Tommy McDonald (1961)
	Tommy McDonald (1960)
5.	(seven times) last by Irving Fryar (1996)11
CC	INSECUTIVE GAMES WITH REC. TD
	PLAYER (YEAR) GAMES
1t.	Mike Quick (1985)
	Pete Pihos (1947-48)6
3.	(five times) last by DeSean Jackson (2009) 5
M	OST 100-YD RECEIVING GAMES, Season
	PLAYER (YEAR) GAMES
1.	Terrell Owens (2004)
	Irving Fryar (1997)6
	Mike Quick (1983)
4.	(10 times) last by Zach Ertz (2018) 5
CC	NICECUTIVE 100 VD DECEIVING GAMEC
CO	NSECUTIVE 100-YD RECEIVING GAMES
	PLAYER (YEAR) GAMES
	PLAYER (YEAR) GAMES Terrell Owens (2004) 5
1t.	PLAYER (YEAR)GAMESTerrell Owens (2004)Harold Jackson (last 2 in 1971, first 3 in 1972)
	PLAYER (YEAR)GAMESTerrell Owens (2004)Harold Jackson (last 2 in 1971, first 3 in 1972)

ALL-TIME SCRIMMAGE YARDS



ALL-TIME LEADERS IN TOTAL YARDS FROM SCRIMMAGE									
	<u>PLAYER</u>	<u>YEARS</u>	<u>GM</u>	TOUCHES	<u>YARDS</u>	<u>AVG</u>	YDS/G	<u>TDs</u>	
1.	Brian Westbrook (RB)	2002-2009 (8)	107	1,734	9,785	5.6	91.4	66	
2.	LeSean McCoy (RB)	2009-2014 (6)	90	1,761	9,074	5.2	100.8	54	
3.	Harold Carmichael (WR)	1971-1983 (13)	180	598	9,042	15.1	50.2	79	
4.	Wilbert Montgomery (RB)	1977-1984 (8)	100	1,731	8,985	5.2	89.9	57	
5.	Pete Retzlaff (E)	1956-1966 (11)	132	458	7,408	16.2	56.1	47	
6.	Duce Staley (RB)	1997-2003 (7)	98	1,475	7,305	5.0	74.5	32	
7.	Timmy Brown (RB)	1960-1967 (8)	96	1,081	7,049	6.5	73.4	55	
8.	DeSean Jackson (WR)	2008-2013 (6)	87	413	6,490	15.7	74.6	35	
9.	Mike Quick (WR)	1982-1990 (9)	101	364	6,459	17.7	64.0	61	
10.	Steve Van Buren (B)	1944-1951 (8)	83	1,365	6,383	4.7	76.9	72	
11.	Keith Byars (RB)	1986-1992 (7)	105	1,121	6,204	5.5	59.1	30	
12.	Pete Pihos (E)	1947-1955 (9)	107	382	5,615	14.7	52.5	61	
13.	Tommy McDonald (FL)	1957-1963 (7)	88	304	5,521	18.2	62.7	66	
14.	Bobby Walston (WR/K)	1951-1962 (12)	148	315	5,375	17.1	36.3	46	
15.	Ricky Watters (RB)	1995-1997 (3)	48	1,136	5,112	4.5	106.5	32	
16.	Brent Celek (TE)	2007-2017 (11)	175	398	4,998	12.6	28.6	31	
17 .	Zach Ertz (TE)	2013-2018 (6)	91	437	4,827	11.0	53.0	29	
18.	Jeremy Maclin (WR)	2009-2014 (6)	75	349	4,801	13.8	64.0	36	
19.	Ben Hawkins (FL)	1966-1973 (8)	102	271	4,772	17.6	46.8	32	
20.	Tom Woodeshick (B)	1963-1971 (9)	111	956	4,736	5.0	42.7	27	

M	OST TOUCHES, Car	eer
1. 2.	PLAYER LeSean McCoy Brian Westbrook	TOUCHES 1,761 1,734
3. 4. 5.	Wilbert Montgomery Duce Staley Steve Van Buren	1,731
6. 7.	Ricky Watters Keith Byars	1,136
8. 9. 10.	Timmy Brown	1,032
BE	ST YARDS/TOUCH	
	PLAYER Timmy Brown Brian Westbrook Keith Byars Wilbert Montgomery LeSean McCoy Tom Woodeshick Duce Staley Clarence Peaks Steve Van Buren Billy Barnes (min. 750 touc)	5.64 5.53 5.19 5.15 4.95 4.95 4.77 4.68 4.53
1.	PLAYER (YEAR) Ricky Watters (1996)	<u>TOUCHES</u>
2.	Ricky Watters (1995) Wilbert Montgomery (19	779) 379
4. 5t.	Brian Westbrook (2007) LeSean McCoy (2013) Duce Staley (1999)	366
BE	ST YARDS/TOUCH	l, Season AVG
1. 2.	Timmy Brown (1965) Timmy Brown (1962)	7.42
3.	Herschel Walker (1994) Steve Van Buren (1945).	6.31
5. 6.	Brian Westbrook (2003) Keith Byars (1991)	6.14

MOST TOTAL YARDS FROM SCRIMMAGE, SEASON

<u>PLAYER</u>	<u>YEAR</u>	TOUCHES	YARDS	<u>AVG</u>	YDS/GM	<u>TDs</u>
LeSean McCoy	2013	366	2,146	5.9	134.1	11
Brian Westbrook	2007	368	2,104	5.7	140.3	12
Wilbert Montgomery	1979	379	2,006	5.3	125.4	14
Wilbert Montgomery	1981	335	1,923	5.7	128.2	10
Brian Westbrook	2006	317	1,916	6.0	127.7	11
Ricky Watters	1996	404	1,855	4.6	115.9	13
Ricky Watters	1995	399	1,707	4.3	106.7	12
LeSean McCoy	2010	285	1,672	5.9	111.5	9
LeSean McCoy	2011	321	1,624	5.1	108.3	20
. Duce Staley	2002	320	1,570	4.9	98.1	8
	LeSean McCoy Brian Westbrook Wilbert Montgomery Wilbert Montgomery Brian Westbrook Ricky Watters Ricky Watters LeSean McCoy	LeSean McCoy 2013 Brian Westbrook 2007 Wilbert Montgomery 1979 Wilbert Montgomery 1981 Brian Westbrook 2006 Ricky Watters 1996 Ricky Watters 1995 LeSean McCoy 2010 LeSean McCoy 2011	LeSean McCoy 2013 366 Brian Westbrook 2007 368 Wilbert Montgomery 1979 379 Wilbert Montgomery 1981 335 Brian Westbrook 2006 317 Ricky Watters 1996 404 Ricky Watters 1995 399 LeSean McCoy 2010 285 LeSean McCoy 2011 321	LeSean McCoy 2013 366 2,146 Brian Westbrook 2007 368 2,104 Wilbert Montgomery 1979 379 2,006 Wilbert Montgomery 1981 335 1,923 Brian Westbrook 2006 317 1,916 Ricky Watters 1996 404 1,855 Ricky Watters 1995 399 1,707 LeSean McCoy 2010 285 1,672 LeSean McCoy 2011 321 1,624	LeSean McCoy 2013 366 2,146 5.9 Brian Westbrook 2007 368 2,104 5.7 Wilbert Montgomery 1979 379 2,006 5.3 Wilbert Montgomery 1981 335 1,923 5.7 Brian Westbrook 2006 317 1,916 6.0 Ricky Watters 1996 404 1,855 4.6 Ricky Watters 1995 399 1,707 4.3 LeSean McCoy 2010 285 1,672 5.9 LeSean McCoy 2011 321 1,624 5.1	LeSean McCoy 2013 366 2,146 5.9 134.1 Brian Westbrook 2007 368 2,104 5.7 140.3 Wilbert Montgomery 1979 379 2,006 5.3 125.4 Wilbert Montgomery 1981 335 1,923 5.7 128.2 Brian Westbrook 2006 317 1,916 6.0 127.7 Ricky Watters 1996 404 1,855 4.6 115.9 Ricky Watters 1995 399 1,707 4.3 106.7 LeSean McCoy 2010 285 1,672 5.9 111.5 LeSean McCoy 2011 321 1,624 5.1 108.3

TOP SINGLE-GAME SCRIMMAGE YARD TOTALS

MO	ST YARDS, Game PLAYER	<u>GAME</u>	YARDS	МО	ST TOUCHES, Game PLAYER	<u>GAME</u>	<u>T0</u>	<u>UCHES</u>
1.	Duce Staley	9/3/2000 at Cowboys	262	1t.	Brian Westbrook	12/7/2008 at Gia	nts	39
2.	Timmy Brown	12/16/1962 at Cardinals	249		Ricky Watters	12/10/1995 vs. C	owboys	39
3t.	Wilbert Montgomery	11/4/1979 vs. Browns	237		Heath Sherman	11/12/1990 vs. R	edskins	39
	Tommy McDonald	12/10/1961 vs. Giants	237	4.	Heath Sherman	10/6/1991 at Bud	caneers	37
5.	Duce Staley	11/11/2001 vs. Vikings	231	5.	Ricky Watters	10/8/1995 vs. Re	dskins (ot) 36

ALL-TIME INTERCEPTIONS



ALL-TIME INTER							M	IOST INT RETURN YDS, Career		
<u>PLAYER</u>	YEARS		YARDS	AVG				PLAYER YARDS		
1t. Brian Dawkins	1996-2008 (13)	34	515	15.1		2	1.	•		
Eric Allen	1988-94 (7)	34	482	14.2		5	3.			
Bill Bradley	1969-76 (8)	34	536	15.8		1	4.			
4. Herman Edwards	1977-85 (9)	33	98	3.0		1		Ernie Steele404		
5. Wes Hopkins	1983-93 (10)	30	241	8.0		1	М	IOST INTO DETUDNED EOD TO Caroor		
6. Don Burroughs	1960-64 (5)	29	351	12.1		0	IAI	IOST INTS RETURNED FOR TD, Career PLAYER TDS		
7. Troy Vincent	1996-2003 (8)	28	341	12.2		1	1.			
8t. Joe Scarpati	1964-69 (6)	24	402	16.8		3	2.			
Ernie Steele	1942-48 (6)	24	404	16.8		0	3t.	. Sheldon Brown		
10t.Asante Samuel	2008-11 (4)	23	304	13.2		2		Lito Sheppard3		
Roynell Young	1980-88 (9)	23	106	4.6	33	0		Joe Scarpati3		
							M	IOST INT RETURN YDS, Season		
MOST INTERCEP			VADDO	41/6		TD		PLAYER (INTs, YEAR) YARDS		
<u>PLAYER</u>	YEAR		YARDS	AVG		<u>TDs</u>	1.			
1. Bill Bradley	1971	11	248	22.5		0	2.			
2t. Asante Samuel	2009	9	117	13.0		0	3.	•		
Bill Bradley	1972	9	73	8.1		0	4. 5.			
Don Burroughs	1960	9	124	13.8		0	٥.	Lu Bibbles Bawel (7, 1733)		
Ed "Bibbles" Bawe		9	168	18.7		2	M	IOST INTs RETURNED FOR TD, Season		
6t. Eric Allen	1989	8	38	4.8		0		PLAYER (YEAR) TDs		
Terry Hoage	1988	8	116	14.5	5 38	0		Eric Allen (1993)		
Joe Scarpati	1966	8	182	22.8	32	0	2t	. Malcolm Jenkins (2016)		
Bob Hudson	1954	8	89	11.1	1 32	0		Lito Sheppard (2004)		
Tom Brookshier	1953	8	41	5.1	1 22	0		Seth Joyner (1992) 2 Ed Bawel (1955) 2		
Ed "Bibbles" Bawe	l 1952	8	121	15.1	1 35	0		* NFL record		
TOD CINCLE CAL	ME INT DEDE	ODM	ANCEC				М	IOST INTs BY A NON-DB, Season		
TOP SINGLE-GAI	ME IN I PERF	UKM	ANCES				141	PLAYER (YEAR) INTS		
MOST INTERCEPTIONS	S, Game						1.	William Thomas, LB (1995)		
<u>PLAYER</u>	GAME		<u>IN</u>				2t.	. Chuck Weber, LB (1960)6		
1. Russ Craft	9/24/1950 at Chi.		als	*4				Chuck Bednarik, LB (1953) 6		
2t. Kurt Coleman Joe Scarpati	10/16/2011 at Re 10/23/1966 at Gia			3			4.	Jordan Hicks, LB (2016)5		
Jim Nettles	12/12/1965 at Ste			2 🗆	ONO	гст і	NIT	EDOEDTION DETUDNIC		
Nate Ramsey	11/28/1965 at StL		nals	3				TERCEPTION RETURNS		
Don Burroughs	12/3/1961 at Stee			3 1		ER (G		E) YARDS htercepted pass 4 yds. deep in the end zone and		
Chuck Weber	9/30/1960 at Cow			٥				yds. before lateralling to Troy Vincent, who ran		
Joe Sutton Gil Steinke	9/24/1950 at Chi. 11/10/1946 at Gia		als	3				996 at Cowboys - QB Troy Aikman) 104t		
Roy Zimmerman	12/9/1945 vs. Bos		nks					(10/8/2006 vs. Cowboys - QB Drew Bledsoe) 102t		
Roy Zimmerman	12/10/1944 vs. Cl							(11/15/2004 at Cowboys - QB V. Testaverde) 101t		
* NFL record	, ,				t. Malc	olm J	enki	ins (12/6/2015 at Patriots - QB Tom Brady) 99t		
MOST INTEROFRED	DETUDNI VADDO	•						10/5/1957 vs. Giants - QB Charlie Conerly,		
MOST INTERCEPTION PLAYER	GAME	Game	VI	<u>os</u> 6				oal post)		
1. Frank LeMaster	12/21/1975 at Re	dskins		14 6				3/1993 at Jets - QB Boomer Esiason)		
2. Lito Sheppard	10/8/2006 vs. Cov							5/1964 at Steelers - QB Terry Nofsinger)94t 0/9/1943 vs. Giants - QB Tuffy Leemans)91		
3. Lito Sheppard	11/15/2004 at Co			01 🖺). Jack	ППКС	2 (10	0/7/1743 VS. Glants - QD Turry Leernans;		
	12/6/2015 at Pat			99						
Jerry Norton	10/5/1957 vs. Gia	nts	,	99						
MOST INTERCEPTION	S RETURNED FOR	R TD, G	ame							
<u>PLAYER</u>	GAME			<u>DS</u>						
1. Eric Allen	12/26/1993 vs. Sa	aints		2						

ALL-TIME SACKS

5	

TDs

TDs

ALL-TIME LEADERS IN SACKS

	<u>PLAYER</u>	<u>YEARS</u>	SACKS
1.	Reggie White (DE)	1985-92	124.0
2.	Trent Cole (DE/LB)	2005-14	85.5
3.	Clyde Simmons (DE)	1986-93	76.0
4.	Hugh Douglas (DE)	1998-2002, 200	04 54.5
5.	Greg Brown (DE)	1982-86	50.5
6.	Fletcher Cox (DT)	2012-18	44.5
7.	Brandon Graham (DE/LB)	2010-18	42.5
8.	Andy Harmon (DT)	1991-97	39.5
9.	Seth Joyner (LB)	1986-93	37.0
10.	Wiliam Fuller (DE)	1994-96	35.5
11.	Dennis Harrison (DE)	1978-84	34.0
12.	William Thomas (LB)	1991-99	33.0
13.	Ken Clarke (DT)	1982-87	32.5
14.	Corey Simon (DT)	2000-04	32.0
15t.	Connor Barwin (DE/LB)	2013-16	31.5
	Juqua Parker (DE)	2005-11	31.5
	Mike Mamula (DE)	1995-2000	31.5
18.	Jerome Brown (DT)	1987-91	29.5
19.	Darwin Walker (DT)	2000-06	27.5
20.	Jason Babin (DE)	2009, 2011-12	26.0

Note: only includes figures since 1982 when sacks first became an official NFL statistic

MOST SACKS, SEASON

	PLAYER	YEAR	SACKS
1.	Reggie White (DE)	.1987	21.0
2.	Clyde Simmons (DE)	.1992	19.0
3t.	Jason Babin (DE)	.2011	18.0
	Reggie White (DE)	.1988	18.0
	Reggie White (DE)	.1986	18.0
6.	Greg Brown (DE)	.1984	16.0
7.	Clyde Simmons (DE)	.1989	15.5
8t.	Hugh Douglas (DE)	.2000	15.0
	Reggie White (DE)	.1991	15.0
10.	Connor Barwin (LB)	.2014	14.5

MOST SACKS, GAME

	PLAYER	GAME	SACKS
1t.	Hugh Douglas (DE)	. 10/18/1998 at Chargers	4.5
	Clyde Simmons (DE)	.9/15/1991 at Cowboys .	4.5
3t.	Reggie White (DE)	.9/25/1988 at Vikings	4.0
	Reggie White (DE)	.11/30/1986 at LA Raide	rs4.0
	Reggie White (DE)	.11/2/1986 at StL Cardin	als .4.0
	Garry Cobb (LB)	. 10/5/1986 at Falcons	4.0
	Greg Brown (DE)	.12/16/1984 at Falcons .	4.0

MOST CONSECUTIVE GAMES WITH A SACK

	PLATER	IEAR		UAMES	2
1t.	Reggie White (last 4	4 games in 1986	and first 4	in '87) 8	3
	Reggie White (last 7	7 games in 1987	and first in	'88)8	3
3t.	William Fuller	1994			7
	Dennis Harrison	1982		7	7
5.	Clyde Simmons	1992		6	5

LONGEST FUMBLE RETURN FOR A TD

	PLAYER	GAME	YARDS
1.	Mike Patterson	9/24/2006 at 49ers	98t
2t.	Joselio Hanson	12/28/2008 vs. Cowboys	96t
	Joe Lavender	9/23/1974 vs. Cowboys	96t
4.	Joe Carter	9/25/1938 vs. NY Giants	92t
5.	Bob Pylman	9/25/1938 vs. NY Giants	88t
6.	Will Wynn	12/1/1974 vs. Packers	87t
7.	Walter Thurmond	1/3/2016 at Giants	83t
8.	Sheldon Brown	10/9/2005 at Cowboys	80t
9.	Chris Clemons	12/28/2008 vs. Cowboys	73t
10.	Reggie White	9/13/1987 at Redskins	70t

MOST FUMBLE RETURNS FOR TD, CAREER

<u>PLAYER</u>	<u>YEARS</u>	<u>TDs</u>
 Seth Joyner 	1986-93	3
2t. Fletcher Cox	2012-18	2
Juqua Parker	2005-11	2
Sheldon Brown	2002-09	2
Kevin Curtis	2007-09	2
William Thomas	1991-97	2
Reggie White	1985-92	2
Clyde Simmons	1986-90	2
Greg Brown	1981-84	2
Will Wynn	1973-76	2

MOST BLOCKED PUNTS RETURNED FOR TD

1t. (11 times) last Najee Goode (12/6/15 at Patriots) (24 yards) 1

MOST BLOCKED FGs RETURNED FOR TD

1t. (2 times) last Matt Ware (10/23/05 vs. Chargers) (65 yards) 1

LONGEST RETURN AFTER MISSED FIELD GOAL

	<u>PLAYER</u>	<u>GAME</u>	YARDS
1.	Al Nelson	9/26/1971 vs. Cowboys	101t
2.	Al Nelson	12/11/1966 vs. Browns	100t
3.	Timmy Brown	9/16/1962 vs. StL Cardinals	99

ALL-TIME PUNTING



ALL-TIME LEADING PUNTERS, GROSS AVERAGE (min. 100 punts) MOST PUNTS, Career

	<u>Player</u>	<u>Years</u>	<u>Punts</u>	<u>Yards</u>	<u>Gross</u>	<u>Net</u>	<u>In20</u>	Lg	<u>Blk</u>
1.	Donnie Jones	2013-2017 (5)	374	16,971	45.37	40.5	138	72	4
2.	Joe Muha	1946-1950(5)	179	7,688	42.95	NA	NA	82	2
3.	Sav Rocca	2007-2010 (4)	299	12,817	42.87	37.6	102	65	1
4.	Sean Landeta	1999-2002, 2005 (5)	376	16,092	42.80	35.9	96	64	1
5.	King Hill	1961-1968(8)	254	10,765	42.38	NA	NA	80	0

BEST GROSS PUNTING AVERAGE, SEASON (min. 40 punts)

	<u>Name</u>	<u>Year</u>	<u>Punts</u>	<u>Yards</u>	<u>Gross</u>	Net	<u>In20</u>	Lg	<u>Blk</u>
1.	Cameron Johnston	2018	61	2,937	48.15	42.7	24	68	0
2.	Joe Muha	1948	57	2,694	47.26)	NA	NA	82	0
3.	Donnie Jones	2015	86	4,038	46.95	41.6	29	64	2
4.	Mat McBriar	2012	55	2,560	46.55	36.5	13	66	1
5.	Donnie Jones	2016	63	2,888	45.84	40.7	21	72	0
6.	Donnie Jones	2017	67	3,033	45.27	40.6	21	61	1

ALL-TIME LEADING PUNTERS, NET AVERAGE (min. 100 punts)

	<u>Player</u>	<u>Years</u>	<u>Punts</u>	<u>Yards</u>	<u>Gross</u>	<u>Net</u>	<u>In20</u>	<u>Lg</u>	<u>Blk</u>
1.	Donnie Jones	2013-2017 (5)	374	16,971	45.37	40.5	138	72	4
2.	Sav Rocca	2007-2010 (4)	299	12,817	42.87	37.6	102	65	1
3.	Dirk Johnson	2003-2006(4)	268	11,180	41.72	36.0	79	62	0
4.	Sean Landeta	1999-2002, 2005 (5)	376	16,092	42.80	35.9	96	64	1
5.	Jeff Feagles	1990-1993(3)	324	13,448	41.51	35.4	106	77	3

BEST NET PUNTING AVERAGE, SEASON (min. 40 punts)

	<u>Name</u>	<u>Year</u>	<u>Punts</u>	<u>Yards</u>	<u>Gross</u>	<u>Net</u>	<u>In20</u>	Lg	<u>Blk</u>
1.	Cameron Johnston	2018	61	2,937	48.2	42.7	24	68	0
2.	Donnie Jones	2015	86	4,038	47.0	41.6	29	64	2
3.	Donnie Jones	2016	63	2,888	45.8	40.7	21	72	0
4.	Donnie Jones	2017	67	3,033		40.6	_		
5.	Donnie Jones	2013	82	3,681	44.9	40.5	(33)	70	1
6.	Sav Rocca	2010	73	3,195	43.8	39.0	28	63	0

Note: net average became an official stat in 1976



Led Conference

PLAYER PUNTS 5. Max Runager......332

MOST PUNTS INSIDE 20, Career

	PLAYER IN20	
1.	Donnie Jones	
2.	Jeff Feagles	
3.	Sav Rocca102	
4.	Sean Landeta96	
5.	Dirk Johnson	
In	side-the-20 became official stat in 1976	

MOST PUNTS, Season

	PLAYER (YEAR)	PUNIS
1.	John Teltschik (1986)	108
2.	Sean Landeta (1999)	107
3.	Tom Hutton (1998)	104
4.	John Teltschik (1988)	98
5.	Sean Landeta (2001)	97

MOST PUNTS INSIDE 20, Season PLAYER (YEAR)

1.	Donnie Jones (2014)	34
2.	Donnie Jones (2013)	33
3.	Jeff Feagles (1993)	31
4t.	Donnie Jones (2015)	29
	Jeff Feagles (1991)	29
In	side-the-20 became official stat in	

punts)

AVG. 56.6

> 56.0 55.0

54.3

53.8

TOP SINGLE-GAME PUNTING PERFORMANCES

LONGEST PUNT PLAYER	GAME	YARDS	BEST GROSS PUNTING AV	/ERAGE, Game (min. 4 punts)
				
 Randall Cunningham 	12/3/1989 at Giants	91	1. Mat McBriar	10/14/2012 vs. Lions
2. Joe Muha	10/10/1948 vs. Giants	82	2. Cameron Johnston	9/16/18 at Buccaneers
3t. Randall Cunningham	10/16/1994 at Cowboys	80	3. Chas Henry	9/9/2012 at Browns
King Hill	11/11/1962 vs. Packers	80	4. Donnie Jones	10/19/2015 vs. Giants
5. Jeff Feagles	9/15/1991 at Cowboys	77	5. Donnie Jones	9/15/2014 at Colts
MOST PUNTS, Game			BEST NET PUNTING AVER	RAGE, Game (min. 4 punts, si

MOST PUNTS, Game				BEST NET PUNTING AVERAGE, Game (min. 4 punts, since 1976)					
	PLAYER	GAME	PUNTS		PLAYER	<u>GAME</u>	AVG.		
1.	John Teltschik	12/6/1987 at NY Giants	15	1.	Donnie Jones	11/17/2013 vs. Redskins	50.7		
2t	. Adrian Burk	12/12/1954 vs. Giants	12	2t.	Donnie Jones	10/19/2015 vs. Giants	49.0		

1.	John Teltschik	12/6/1987 at NY Giants	15	1.	Donnie Jones	11/17/2013 vs. Redskins	50.7
2t.	Adrian Burk	12/12/1954 vs. Giants	12	2t.	Donnie Jones	10/19/2015 vs. Giants	49.0
	Adrian Burk	11/2/1952 at Packers	12		Sean Landeta	9/23/2001 at Seahawks	49.0
	Len Barnum	10/4/1942 vs. Redskins	12	4.	Jeff Feagles	10/5/1992 vs. Cowboys	48.8
	Emmett Mortell	10/10/1937 at Redskins	12	5.	Cameron Johnston	10/11/2018 at Giants	48.0

ALL-TIME PUNT RETURNS



ALL-TIME LEADING PUNT RETURNERS (min. 20 returns)

	<u>Player</u>	<u>Years</u>	<u>PR</u>	<u>FC</u>	<u>Yds</u>	<u>Avg</u>	<u>Lg</u>	<u>TDs</u>
1.	Ernie Steele	1942-48 (6)	44	NA	737	16.75	80t	1
2.	Steve Van Buren	1944-51 (8)	34	NA	473	13.91	55t	2
3.	Pat McHugh	1947-51 (5)	31	NA	402	12.97	69t	1
4.	Brian Westbrook	2002-09 (8)	39	21	498	12.77	84t	2
5.	Darren Sproles	2014-18 (5)	105	59	1,269	12.09	89t	4
6.	Brian Mitchell	2000-02 (3)	117	66	1,369	11.70	76t	2
7.	Frank Reagan	1949-51 (3)	27	NA	304	11.26	42	1
8.	Bosh Pritchard	1942, 1947-51 (6)	91	NA	975	10.71	55t	1
9.	Vai Sikahema	1992-93 (2)	73	30	778	10.66	87t	1
10.	Larry Marshall	1974-77 (4)	104	16	1,086	10.44	48	0

BEST PUNT RETURN AVERAGE, SEASON (min. 15 returns)

	<u>Player</u>	<u>Year</u>	PR	<u>FC</u>	<u>Yds</u>	Avg	Lg	<u>TDs</u>
1.	Steve Van Buren	1944	15	NA	230	(15.33)	55	1
2.	Brian Westbook	2003	20	16	306	15.30	84t	2
3.	DeSean Jackson	2009	29	15	441	15.21	85t	2
4.	Alvin Haymond	1968	15	6	201	13.40	54t	1
5.	Darren Sproles	2016	17	13	224	13.18	66	0
6.	Darren Sproles	2014	39	16	506	12.97	82t	2
7.	Reno Mahe	2005	21	9	269	12.81	44	0
8.	Frank Reagan	1949	21	NA	266	12.67	42	1
9.	Kelvin Martin	1995	17	10	214	12.59	38	0
10.	Vai Sikahema	1992	40	10	503	12.58	87t	1
11.	Brian Mitchell	2002	46	11	567	12.32	76t	1

(Led NFL)

Led Conference

TOP SINGLE-GAME PUNT RETURN PERFORMANCES

MOST PUNT RETURN YARDS, Game

	<u>PLAYER</u>	<u>GAME</u>	<u>YARDS</u>
1.	Alvin Haymond	10/6/1968 at Redskins	140
2.	Darren Sproles	12/6/2015 at Patriots	115
3.	Vai Sikahema	11/22/1992 at NY Giants	111
4.	Kenjon Barner	10/8/2017 vs. Cardinals	110
5.	Reno Mahe	12/5/2005 vs. Seahawks	108

MOST PUNT RETURNS, Game

	PLAYER	GAME	PF
1.	Larry Marshall	9/18/1977 vs. Buccaneers	9
2t.	DeSean Jackson	9/7/2008 vs. Rams	8
	Evan Cooper	10/26/1986 vs. Chargers	8
	Vai Sikahema	12/13/1992 at Seahawks	8
5.	(7 times) last by Re	no Mahe 12/5/2005 vs. Seahawks	7

BEST PUNT RETURN AVERAGE. Game (min. 3 punt returns)

	best four Reform Avenage, came (min. o paint retains)							
	<u>PLAYER</u>	GAME	AVG.					
1.	Kenjon Barner	10/8/2017 vs. Cardinals	36.7					
2.	Brian Mitchell	11/25/2002 at 49ers	33.0					
3.	Darren Sproles	9/27/2015 at NY Jets	29.7					
4.	Darren Sproles	9/18/2014 at 49ers	28.7					
5t.	Darren Sproles	11/10/2014 vs. Panthers	28.3					
	Clyde Scott	10/30/1949 at Steelers	28.3					

M	OST PUNT RETURNS,	Career
	PLAYER	<u>RETURNS</u>
1.	Wally Henry	148
2.	DeSean Jackson	
Зt.	Brian Mitchell	
_	John Sciarra	
5.	Bill Bradley	
M	OST PUNT RETURN Y	ARDS. Career
	PLAYER	YARDS
1.	Brian Mitchell	
2.	DeSean Jackson	
3.	Darren Sproles	
4.	Wally Henry	1,231
5.	Larry Marshall	1,086
Μſ	OST PUNT RETURN T	Ds Career
1-1	PLAYER	TDS
1t.	Darren Sproles	
•••	DeSean Jackson	
3t.	Brian Westbrook	
• • •	Brian Mitchell	
	Steve Van Buren	
	OCT DUNT DETUDNE	C
MU	OST PUNT RETURNS,	
4	PLAYER (YEAR) Wally Henry (1981)	<u>RETURNS</u>
1. 2.	Rod Harris (1991)	54
∠. 3.	DeSean Jackson (2008)	
4t.	Brian Mitchell (2002)	46
- c.	Larry Marshall (1977)	
	•	
M	OST PUNT RETURN YA	
	PLAYER (YEAR)	YARDS
1.	Brian Mitchell (2002)	
2.	Darren Sproles (2014)	
3. 4.	Vai Sikahema (1992) Larry Marshall (1977)	/00
4. 5.	Brian Mitchell (2001)	407
•		
M	OST PUNT RETURN T	Ds, Season
	PLAYER (YEAR)	TDS
1t.	Darren Sproles (2015)	
	Darren Sproles (2014)	2
	DeSean Jackson (2009)	
	Brian Westbrook (2003)	2

LONGEST PUNT RETURNS PLAYER (GAME) YARDS 1. Damaris Johnson (12/2/2012 at Cowboys) 98t 2. Darren Sproles (9/27/2015 at Jets) 89t 3. Vai Sikahema (11/22/1992 at Giants) 87t 4. DeSean Jackson (9/13/2009 at Panthers) 85t 5. Brian Westbrook (10/19/2003 at Giants) 84t 6. Darren Sproles (12/6/2015 at Patriots) 83t 7. Darren Sproles (9/28/2014 at 49ers) 82t 8t. Brian Westbrook (12/21/2003 vs. 49ers) 81t Tommy McDonald (10/4/1959 vs. Giants) 81t 10. Ernie Steele (10/25/1942 at Bears) (lateral) 80t

ALL-TIME KICKOFF RETURNS



ALL-TIME LEADING KICKOFF RETURNERS (min. 25 returns)

<u>Player</u>	<u>Years</u>	<u>KOR</u>	<u>Yds</u>	<u>Avg</u>	<u>Lg</u>	<u>TDs</u>
Josh Huff	2014-16 (3)	42	1,165	27.74	107t	2
Steve Van Buren	1944-51 (8)	76	2,030	26.71	98t	3
Irv Cross	1961-69 (6)	28	745	26.61	74	0
Timmy Brown	1960-67 (8)	169	4,483	26.53	105t	5
Al Nelson	1965-73 (9)	101	2,625	25.99	78	0
Wilbert Montgomery	1977-84 (8)	32	814	25.44	99t	1
Quintin Demps	2008-09 (2)	58	1,469	25.33	100t	1
Brian Mitchell	2000-02 (3)	131	3,311	25.27	94t	2
Allen Rossum	1998-99 (2)	98	2,427	24.77	89t	1
Billy Walik	1970-72 (3)	67	1,640	24.48	82	0
Alvin Haymond	1968 (1)	28	677	24.18	98t	1
	Josh Huff Steve Van Buren Irv Cross Timmy Brown Al Nelson Wilbert Montgomery Quintin Demps Brian Mitchell	Josh Huff 2014-16 (3) Steve Van Buren 1944-51 (8) Irv Cross 1961-69 (6) Timmy Brown 1960-67 (8) Al Nelson 1965-73 (9) Wilbert Montgomery 1977-84 (8) Quintin Demps 2008-09 (2) Brian Mitchell 2000-02 (3) Allen Rossum 1998-99 (2) Billy Walik 1970-72 (3)	Josh Huff 2014-16 (3) 42 Steve Van Buren 1944-51 (8) 76 Irv Cross 1961-69 (6) 28 Timmy Brown 1960-67 (8) 169 Al Nelson 1965-73 (9) 101 Wilbert Montgomery 1977-84 (8) 32 Quintin Demps 2008-09 (2) 58 Brian Mitchell 2000-02 (3) 131 Allen Rossum 1998-99 (2) 98 Billy Walik 1970-72 (3) 67	Josh Huff 2014-16 (3) 42 1,165 Steve Van Buren 1944-51 (8) 76 2,030 Irv Cross 1961-69 (6) 28 745 Timmy Brown 1960-67 (8) 169 4,483 Al Nelson 1965-73 (9) 101 2,625 Wilbert Montgomery 1977-84 (8) 32 814 Quintin Demps 2008-09 (2) 58 1,469 Brian Mitchell 2000-02 (3) 131 3,311 Allen Rossum 1998-99 (2) 98 2,427 Billy Walik 1970-72 (3) 67 1,640	Josh Huff 2014-16 (3) 42 1,165 27.74 Steve Van Buren 1944-51 (8) 76 2,030 26.71 Irv Cross 1961-69 (6) 28 745 26.61 Timmy Brown 1960-67 (8) 169 4,483 26.53 Al Nelson 1965-73 (9) 101 2,625 25.99 Wilbert Montgomery 1977-84 (8) 32 814 25.44 Quintin Demps 2008-09 (2) 58 1,469 25.33 Brian Mitchell 2000-02 (3) 131 3,311 25.27 Allen Rossum 1998-99 (2) 98 2,427 24.77 Billy Walik 1970-72 (3) 67 1,640 24.48	Josh Huff 2014-16 (3) 42 1,165 27.74 107t Steve Van Buren 1944-51 (8) 76 2,030 26.71 98t Irv Cross 1961-69 (6) 28 745 26.61 74 Timmy Brown 1960-67 (8) 169 4,483 26.53 105t Al Nelson 1965-73 (9) 101 2,625 25.99 78 Wilbert Montgomery 1977-84 (8) 32 814 25.44 99t Quintin Demps 2008-09 (2) 58 1,469 25.33 100t Brian Mitchell 2000-02 (3) 131 3,311 25.27 94t Allen Rossum 1998-99 (2) 98 2,427 24.77 89t Billy Walik 1970-72 (3) 67 1,640 24.48 82

BEST KICKOFF RETURN AVERAGE, SEASON (min. 1.25 ret/gm)

	<u>Player</u>	<u>Years</u>	KOR	<u>Yds</u>	<u>Avg</u>	<u>Lg</u>	<u>TDs</u>
1.	Al Nelson	1972	25	728	29.12	78	0
2.	Steve Van Buren	1945	13	373	28.69	98t	(1)
3.	Timmy Brown	1963	33	945	28.64	100t	1
4.	Timmy Brown	1966	20	562	28.10	93t	2
5.	Timmy Brown	1961	29	811	27.97	(105t)	1
6.	Timmy Brown	1962	30	831	27.70	99t	1
7.	Hershel Walker	1994	21	581	27.67	94t	1
8.	Don Stevens	1952	16	433	27.06	51	0
9.	Brian Mitchell	2002	43	1,162	27.02	57	0
10.	Wilbert Montgomery	1977	23	619	26.91	99t	1



Led Conference

TOP SINGLE-GAME KICKOFF RETURN PERFORMANCES

MOST KICKOFF RETURN YARDS, Game

	<u>PLAYER</u>	GAME	YARDS
1.	Derrick Witherspoon	11/24/1996 at Ari. Cardinals	253
2.	Timmy Brown	11/6/1966 vs. Cowboys	247
3.	Allen Rossum	11/14/1999 vs. Redskins	222
4.	Quintin Demps	11/9/2008 vs. Giants	220
5.	Duce Staley	11/30/1997 vs. Bengals	195

MOST KICKOFF RETURNS, Game

	<u>PLAYER</u>	<u>GAME</u>	<u>KOR</u>
1t.	Quintin Demps	11/9/2008 vs. Giants	8
	Allen Rossum	11/21/1999 vs. Colts	8
	Derrick Witherspoon	11/24/1996 at Ari. Cardinals	8
4t.	(5 times) last by Ellis I	Hobbs 9/20/2009 vs. Saints	7

BEST KICKOFF RETURN AVERAGE, Game (min. 3 kickoff returns)

	<u>PLAYER</u>	GAME	AVG	
1.	Timmy Brown	9/22/1963 vs. Cardinals	59.0	
2.	Alvin Haymond	9/22/1968 vs. NY Giants	51.0	
3.	Timmy Brown	11/6/1966 vs. Cowboys	49.4	
4.	Derrick Witherspoon	9/22/1996 at Falcons	48.0	
5.	Allen Rossum	11/14/1999 vs. Redskins	44.4	

MOST KICKOFF RETURNS FOR A TD, Game PLAYER GAME

	<u>PLAYER</u>	GAME	<u>TDs</u>
1.	Timmy Brown	11/6/1966, 93 & 90 yards vs. Cowboys	2*
	* NICI D I		

* NFL Record

M	OST KICKOFF RETURNS, Career PLAYER RETURNS
1. 2. 3. 4. 5.	Timmy Brown 169 Brian Mitchell 131 Al Nelson 101 Allen Rossum 98 Larry Marshall 88
MC	OST KICKOFF RETURN YARDS, Career PLAYER YARDS
1. 2. 3. 4. 5.	PLATER TARDS Timmy Brown 4,483 Brian Mitchell 3,311 Al Nelson 2,625 Allen Rossum 2,427 Larry Marshall 2,075
M	OST KICKOFF RETURN TDs, Career
1. 2t. 4t.	PLAYERTDSTimmy Brown.5Derrick Witherspoon.3Steve Van Buren.3Josh Huff.2Brian Mitchell.2
1. 2. 3. 4. 5t.	OST KICKOFF RETURNS, Season PLAYER (YEAR) PLAYER (YEAR) RETURNS Allen Rossum (1999) .54 Derrick Witherspoon (1996) .53 Quintin Demps (2008) .52 Herman Hunter (1985) .48 Brian Mitchell (2000) .47 Duce Staley (1997) .47
M	OST KICKOFF RETURN YARDS, Season
1. 2. 3. 4. 5.	PLAYER (YEAR) YARDS Allen Rossum (1999) 1,347 Quintin Demps (2008) 1,314 Derrick Witherspoon (1996) 1,271 Brian Mitchell (2002) 1,162 Duce Staley (1997) 1,139
M	OST KICKOFF RETURN TDs, Season PLAYER (YEAR) TDS
1.	Derrick Witherspoon (1996)2

LONGEST KICKOFF RETURNS PLAYER (GAME) YARDS 1. Josh Huff (11/23/2014 vs. Titans) 107t 2. Timmy Brown (9/17/1961 vs. Browns) 105t 3. Russ Craft (10/7/1950 vs. LA Rams) 103t 4. Chris Polk (9/21/2014 vs. Redskins) 102t 5t. Quintin Demps (11/23/2008 at Ravens) 100t Timmy Brown (9/22/1963 vs. StL. Cardinals) 100t Dave Smukler (11/13/1938 at Brooklyn Dodgers) 100t

STARTING QB RECORDS / NFL RECORDS

STARTING QUARTERBACK RECORDS

Year Quarterbacks (Record as a starter)

- 1956 Bobby Thomason (3-5-1), Adrian Burk (0-3)
- 1957 Thomason (2-5), Sonny Jurgensen (2-3)
- 1958 Norm Van Brocklin (2-9-1)
- 1959 Van Brocklin (7-5)
- 1960 Van Brocklin (10-2)
- 1961 Jurgensen (10-4)
- 1962 Jurgensen (3-9-1), King Hill (0-1)
- 1963 Jurgensen (2-6-1), Hill (0-4-1)
- 1964 Norm Snead (4-6), Hill (1-1), Jack Concannon (1-1)
- 1965 Snead (4-5), Hill (1-4)
- 1966 Snead (5-5), Hill (2-0), Concannon (2-0)
- 1967 Snead (6-7-1)
- 1968 Snead (2-9), Hill (0-2), John Huarte (0-1)
- 1969 Snead (4-8-1), George Mira (0-1)
- 1970 Snead (3-9-1), Rick Arrington (0-1)
- 1971 Pete Liske (5-5), Arrington (1-2-1)
- 1972 John Reaves (0-7), Liske (2-4-1)
- 1973 Roman Gabriel (5-8-1)
- 1974 Gabriel (4-7), Mike Boryla (3-0)
- 1975 Gabriel (2-7), Boryla (2-3)
- 1976 Boryla (3-7), Gabriel (1-3)
- 1977 Ron Jaworski (5-9)
- 1978 Jaworski (9-7)
- 1979 Jaworski (11-5)
- 1980 Jaworski (12-4)
- 1981 Jaworski (10-6)
- 1982 Jaworski (3-6)
- 1983 Jaworski (5-11)
- 1984 Jaworski (5-7-1), Joe Pisarcik (1-2)
- 1985 Jaworski (6-6), Randall Cunningham (1-3)
- 1986 Jaworski (3-6), Cunningham (1-3-1), Matt Cavanaugh (1-1)
- 1987 Cunningham (7-5), Scott Tinsley (0-3)
- 1988 Cunningham (10-6)
- 1989 Cunningham (11-5)
- 1990 Cunningham (10-6)
- 1991 Jim McMahon (8-3), Cunningham (1-0), Jeff Kemp (1-1), Brad Goebel (0-2)
- 1992 Cunningham (10-5), McMahon (1-0)
- 1993 Bubby Brister (4-4), Cunningham (4-0), Ken O'Brien (0-4)
- 1994 Cunningham (7-7), Brister (0-2)
- 1995 Rodney Peete (9-3), Cunningham (1-3)
- 1996 Ty Detmer (7-4), Peete (3-2)
- 1997 T. Detmer (2-5), Bobby Hoying (2-3-1), Peete (2-1)
- 1998 Hoying (1-6), Koy Detmer (1-4), Peete (1-3)
- 1999 Doug Pederson (2-7), Donovan McNabb (2-4), K. Detmer (1-0)
- 2000 McNabb (11-5)
- 2001 McNabb (11-5)
- 2002 McNabb (7-3), A.J. Feeley (4-1), K.Detmer (1-0)
- 2003 McNabb (12-4)
- 2004 McNabb (13-2), K.Detmer (0-1)
- 2005 McNabb (4-5), Mike McMahon (2-5)
- 2006 McNabb (5-5), Jeff Garcia (5-1)
- 2007 McNabb (8-6), Feeley (0-2)
- 2008 McNabb (9-6-1)
- 2009 McNabb (10-4), Kevin Kolb (1-1)
- 2010 Vick (8-3), Kolb (2-3)
- 2011 Vick (7-6), Vince Young (1-2)

- 2012 Vick (3-7), Nick Foles (1-5)
- 2013 Vick (2-4), Foles (8-2)
- 2014 Foles (6-2), Mark Sanchez (4-4)
- 2015 Sam Bradford (7-7), Sanchez (0-2)
- 2016 Carson Wentz (7-9)
- **2017 Wentz (11-2)**, Foles (2-1)
- **2018 Wentz (5-6)**, Foles (4-1)

NFL RECORDS HELD BY AN EAGLE

Most Touchdown Passes, Game

7 Nick Foles (11/3/2013 at Raiders) and Adrian Burk (10/17/1954 at Redskins); tied with Sid Luckman, Bears (1943); George Blanda, Hou. Oilers (1961); Y.A. Tittle, Giants (1962); Joe Kapp, Vikings (1969); Peyton Manning, Broncos (2013) and Drew Brees, Saints (2015)

Consecutive Completions

25 Nick Foles (12/30/2018 at Redskins); tied with Philip Rivers (25 vs. Cardinals, 11/25/2018) and Ryan Tannehill (7 at Titans, 10/18/2015 and 18 vs. Texans, 10/25/2015)

Longest Touchdown Pass

99 Ron Jaworski to Mike Quick, (11/10/1985 vs. Falcons) (OT); tied with many others

Most Interception Returns for TDs, Season

4 Eric Allen, 1993; tied with Jim Kearney, Chiefs (1972) and Ken Houston, Oilers (1971)

Most Interceptions, Game

4 Russ Craft (9/24/1950 at Cardinals); tied with 17 others

Most Kickoff Return TDs, Game

Timmy Brown (11/6/1966 vs. Cowboys), 93 and 90 yards; tied with Travis Williams, Packers (1967); Ron Brown, LA Rams (1985); Tyrone Hughes, Saints (1994); Chad Morton, Jets (2002); Devin Hester, Bears (2006); Andre Davis, Texans (2007); and Josh Cribbs, Browns (2009)

Most 50-Plus-Yard Touchdowns, Season

8 DeSean Jackson (2009); tied with Elroy "Crazy Legs" Hirsch, LA Rams (1951) and Devin Hester, Bears (2007)

ALL-TIME ROOKIE RECORDS



PASSING				
MOST ATTEMPTS, Season				
1. Carson Wentz, 2016	607			
2. Nick Foles, 2012	265			
3. John Reaves, 1972	224			
4. Donovan McNabb, 1999	216			
5. Davey O'Brien, 1939	201			
6. Mike Boryla, 1974	102			
7. Foster Watkins, 1940	85			
8. Randall Cunningham, 1985	81			
9t. Rick Arrington, 1970	73			
Red Kirkman, 1933	73			
MOST COMPLETIONS, Season				
1. Carson Wentz, 2016	379			
2. Nick Foles, 2012	161			
3. John Reaves, 1972	108			
4. Donovan McNabb, 1999	106			
5. Davey O'Brien, 1939	99			
6. Mike Boryla, 1974	60			
7. Rick Arrington, 1970	37			
8. Randall Cunningham, 1985	34			
9. Sonny Jurgensen, 1957	33			
10t.Matt Barkley, 2013	30			
Brad Goebel, 1991	30			
MOST YARDS, Season				
1. Carson Wentz, 2016	3,782			
2. Nick Foles, 2012	1,699			
3. John Reaves, 1972	1,508			
4. Davey O'Brien, 1939	1,324			
5. Donovan McNabb, 1999	948			
	580			
6. Mike Boryla, 1974	565			
7. Foster Watkins, 19408. Randall Cunningham, 1985	548			
9. Sonny Jurgensen, 1957	470			
10. Red Kirkman, 1933	354			
	334			
MOST TD PASSES, Season 1. Carson Wentz, 2016	16			
0 0 11 11 1000				
	8 7			
3. John Reaves, 19724t. Nick Foles, 2012	6			
Davey O'Brien, 1939	6			
6t. Mike Boryla, 1974	5			
Sonny Jurgensen, 1957	5			
, -	_			
BEST COMP. PCT., SEASON (min 1. Carson Wentz. 2016	. /5 atts.J 62.4			
,				
2. Nick Foles, 2012	60.8			
3. Mike Boryla, 1974	58.8			
4. Davey O'Brien, 1939 5. Donovan McNabb. 1999	49.3			
•	49.1			
BEST QB RATING, SEASON (min. 75 atts.)				
1. Carson Wentz, 2016	79.3			
2. Nick Foles, 2012	79.1			
3. Mike Boryla, 1974	78.9			
4. Donovan McNabb, 1999 5. John Reaves, 1972	60.1 58.4			
5. John Reaves, 1972	J0.4			

-		
D.	ICHINO	
	JSHING	
	ST ATTEMPTS, Season	400
	Po James (FB), 1972	182
	Keith Byars (FB), 1986	177
	Lee Bouggess (FB), 1970	159
	LeSean McCoy, 2009	155
	Billy Barnes, 1957	143
	James Joseph, 1991	135
7.	Correll Buckhalter, 2001	129
8.	Clarence Peaks, 1957	125
9.	Mike Hogan, 1976	123
10.	Leroy Keys, 1969	121
MΩ	ST YARDS, Season	
1.	LeSean McCoy, 2009	637
	Correll Buckhalter, 2001	586
	Keith Byars (FB) 1986	577
	Po James (FB), 1972	565
		564
	Bryce Brown, 2012	
	Mike Hogan (FB), 1976	561
	Billy Barnes, 1957	529
8.	Josh Adams, 2018	511
	Clarence Peaks, 1957	495
10.	Steve Van Buren, 1944	444
MΩ	ST TOUCHDOWNS, Season	
	Steve Van Buren, 1944	5
	Don Johnson, 1953	5
3t.	Corey Clement	4
٠	Bryce Brown, 2012	4
	LeSean McCoy, 2009	4
	Ken Keller, 1956	4
	Mel Bleeker, 1944	4
ΟŦ	Jim Castiglia (FB), 1941 Josh Adams, 2018	4
71.	•	3
	Ryan Moats, 2005	3
	Charlie Garner, 1994	3
DE	Many others ECEIVING	3
	ST RECEPTIONS, Season	
1.	Keith Jackson (TE), 1988	81
2.	Jordan Matthews, 2014	67
		6 2
	DeSean Jackson, 2008	58
	Don Looney (E), 1940	
	Jeremy Maclin, 2009	56
	Charle Young (TE), 1973	55
	Lee Bouggess (RB), 1970	50
8.	Reggie Brown, 2005	43
9t.	Victor Bailey, 1993	41
	Junior Tautalasati (RB), 1986	41
	ST YARDS, Season	040
1.	DeSean Jackson, 2008	912
2.	Jordan Matthews, 2014	872
3.	Keith Jackson (TE), 1988	869
	Charle Young (TE), 1973	854
5.	Jeremy Maclin, 2009	773
	Fred Barnett, 1990	721
7.	Don Looney (E), 1940	707
8.	Calvin Williams, 1990	602

RECEIVING (Cont.)

MO	MOST TOUCHDOWNS, Season			
1.	Calvin Williams, 1990	9		
2t.	Jordan Matthews, 2014	8		
	Fred Barnett, 1990	8		
	Bobby Walston (E), 1951	8		
5.	Pete Pihos (E), 1947	7		
6t.	Keith Jackson (TE), 1988	6		
	Charle Young (TE), 1973	6		
8.	Hal Giancanelli (B), 1953	5		
9t.	Zach Ertz (TE), 2013	4		
	Dallas Goedert (TE), 2018	4		
	Jeremy Maclin (WR), 2009	4		
	Many others	4		

TOTAL OFFENSE			
МО	ST SCRIMMAGE YARDS, Seas	on	
1.	DeSean Jackson (WR), 2008	1,008	
2.	LeSean McCoy (RB), 2009	945	
3.	Charle Young (TE), 1973	878	
4.	Jordan Matthews (WR), 2014	872	
5.	Keith Jackson (TE), 1988	869	
6.	Lee Bouggess (RB), 1970	802	
7.	Jeremy Maclin (WR), 2009	766	
8.	Billy Barnes (RB), 1957	741	
9.	Fred Barnett (WR), 1990	734	
10.	Po James (FB), 1972	721	
MOST TOUCHDOWNS, Season			
1.	Calvin Williams (WR), 1990	9	
2t.	Jordan Matthews (WR), 2014	8	

Fred Barnett (WR), 1990 8 8 Bobby Walston (E), 1951 Pete Pihos (E), 1947 8 Mel Bleeker (RB), 1944 8 7 7t. Charle Young (TE), 1973 Don Johnson (RB), 1953 7 7 Steve Van Buren (RB), 1944 10t. Corey Clement (RB), 2017 6

6

Keith Jackson (TE), 1988

Hal Giancanelli (B), 1953

571

545

9. Reggie Brown, 2005

10. Victor Bailey, 1993

ALL-TIME ROOKIE RECORDS



KICKING SACKS (since 1982) BEST PUNT RETURN AVERAGE, Season MOST SACKS, Season MOST FIELD GOALS MADE, Season 1. Pat McHugh, 1947 (10 returns) 15.69 1. Corey Simon (DT), 2000 9.5 1. Cody Parkey, 2014 32 Steve Van Buren, 1944 (15) 15.33 Derrick Burgess (DE), 2001 6.0 2. Paul McFadden, 1984 30 Damaris Johnson, 2012 (22) 11.19 3t. Fletcher Cox (DT), 2012 5.5 3. Jake Elliott, 2017 26 Dexter Wynn, 2004 (18) 10.78 Mike Mamula (DE), 1995 5.5 Alex Henery, 2011 24 10.75 5.0 Don Stevens, 1952 (16) 5t. Derek Barnett (DE), 2017 5. Tony Franklin, 1979 23 6. Jorrick Calvin, 2010 (12) 10.42 Trent Cole (DE), 2005 5.0 7t. Ken Keller, 1956 (15) 9.73 MOST FIELD GOAL ATTEMPTS, Season 7. Jerome Brown (DT), 1987 4.0 Bosh Pritchard, 1942 (11) 9.73 1. Paul McFadden, 1984 8. Mike Patterson (DT), 2005 3.5 36 8.80 2. Cody Parkey, 2014 DeSean Jackson, 2008 (50) 9. Brandon Graham (DE), 2010 3.0 3t. Jake Elliott, 2017 31 10. Allen Rossum, 1998 (22) 8.50 10t. Destiny Vaeao (DT), 2016 2.0 11. Art Powell, 1959 (15) Tony Franklin, 1979 31 8.27 Five others 2.0 5. Alex Henery, 2011 27 minimum 10 returns, since 1941 INTERCEPTIONS (since 1940) BEST FIELD GOAL PERCENTAGE, Season KICKOFF RETURNS MOST INTERCEPTIONS. Season 1t. Cody Parkey, 2014, 32-36 MOST KICKOFF RETURNS, Season 1t. Tom Brookshier (DB), 1953 8 Alex Henery, 2011, 24-27 88.9 1. Quintin Demps, 2008 52 Bibbles Bawel (B), 1952 8 Jake Elliott, 2017, 26-31 83.7 Herman Hunter, 1985 48 3. Herman Edwards (DB), 1977 6 Paul McFadden, 1984, 30-37 81.1 Duce Staley, 1997 47 4t. Eric Allen (DB), 1988 5 5. Tony Franklin, 1979, 23-31 74.2 5 Brandon Boykin, 2012 45 Randy Logan (S), 1973 MOST KICKING POINTS, Season Allen Rossum, 1998 44 Jerry Norton (DB), 1954 5 1. Cody Parkey, 2014 150 6. J.R. Reed, 2004 33 5 Steve Van Buren (B), 1944 2. Alex Henery, 2011 118 7t. Jorrick Calvin, 2010 32 8t. Roynell Young (CB), 1980 4 3. Paul McFadden, 1984 116 Billy Walik, 1970 32 Brenard Wilson (S), 1979 4 4. Jake Elliott, 2017 110 9. Dion Lewis, 2011 31 10. Nate Allen (S), 2010, others with 3 5. Tony Franklin, 1979 105 26 10t.Ted Dean, 1960 **PUNT RETURNS** 26 Al Nelson, 1965 **PUNTING** MOST KICKOFF RETURN YARDS. Season MOST PUNT RETURNS. Season MOST PUNTS, Season 1. DeSean Jackson, 2008 50 Quintin Demps, 2008 108 1. John Teltschik, 1986 Evan Cooper, 1984 40 Duce Staley, 1997 1,139 2. Tom Hutton, 1995 85 34 Allen Rossum, 1998 1,080 Bibbles Bawel, 1952 82 3. Merritt Kersey, 1974 28 Bill Bradley, 1969 Herman Hunter, 1985 1,047 74 4t. Max Runager, 1979 Brandon Boykin, 2012 1,037 5t. Damaris Johnson, 2012 26 74 Bill Bradley, 1969 Tommy McDonald, 1957 26 Billy Walik, 1970 805 761 7. Allen Rossum, 1998 22 J.R. Reed, 2004 MOST PUNTING YARDS, Season Jerry Norton, 1954 21 Jorrick Calvin, 2010 692 4,493 1. John Teltschik, 1986 20 683 9t. Bobby Morse, 1987 Al Nelson, 1965 2. Tom Hutton, 1995 3,682 Billy Walik, 1970 20 10. Dion Lewis, 2011 669 3. Sav Rocca, 2007 3,066 2,959 BEST KICKOFF RETURN AVG, Season 4. Merritt Kersey, 1974 MOST PUNT RETURN YARDS, Season 1. Josh Huff, 2014, 14 returns 29.64 5. Bill Bradley, 1969 2,942 1. DeSean Jackson, 2008 440

Tommy McDonald, 1957, 11

Wilbert Montgomery, 1977, 23

minimum 10 returns, since 1941

Israel Lang, 1964, 13

Art Powell, 1959, 14

Al Nelson, 1965, 26

Billy Walik, 1970, 32

10. Allen Rossum, 1998, 44

Don Stevens, 1952, 16

Quintin Demps, 2008, 52

291

261

250

230

194

187

184

181

172

Damaris Johnson, 2012

Bibbles Bawel, 1952

Steve Van Buren, 1944

Dexter Wynn, 2004

Allen Rossum, 1998

Ernie Steele, 1942

Bill Bradley, 1969

10. Don Stevens, 1952

4. Evan Cooper, 1984

27.64

27.08

27.07

27.06

26.91

26.27

25.27

25.16

24.55

BEST GROSS PUNTING AVERAGE, Season

43.32

42.88

42.00

41.60

39.76

1. Tom Hutton, 1995, 85

2. Chas Henry, 2011, 66

5. Bill Bradley, 1969, 74

4. John Teltschik, 1986, 108

3. Sav Rocca, 2007, 73

SUPERLATIVE ROOKIE PERFORMANCES

IE PERFORMANCES

LONGEST KICKOFF RETURNS, ROOKIES

100-YARD RUSHING PERFORMANCES, ROOKIES

		,	
	PLAYER (GAME)	<u>DATE</u>	YDS (ATT-LG-TD)
1.	Bryce Brown vs. Panthers (L)	11/26/2012	178 (19-65t-2)
2.	Bryce Brown at Cowboys (L)	12/2/2012	169 (24-39-2)
3.	Correll Buckhalter vs. Cardinals (L)	10/7/2001	134 (21-37-0)
4.	Steve Van Buren at Bk. Tigers (W)	11/5/1944	129 (12-70t-2)
5.	Keith Byars vs. StL Cardinals (T) OT	12/7/1986	127 (24-32-0)
6.	Charlie Garner vs. Redskins (W)	10/9/1994	122 (28-12-0)
7.	Don Johnson at Giants (L)	11/29/1953	121 (13-63t-1)
8.	Ryan Moats vs. Giants (L) OT	12/11/2005	114 (11-40t-2)
9.	Charlie Garner at 49ers (W)	10/2/1994	111 (16-28t-2)
10.	Toy Ledbetter at Bal. Colts (W)	10/15/1950	107 (23-14-1)
11t	. Mike Hogan vs. Seahawks (W)	12/12/1976	104 (19-18-0)
	Bosh Pritchard at Bk. Dodgers (W)	11/15/1942	104 (14-26-0)
13.	Wilbert Montgomery vs. Jets (W)	12/18/1977	103 (22-27-2)
14t	. Mike Hogan vs. Redskins (L) OT	9/27/1976	100 (22-32-0)
	Don Johnson vs. Bal.Colts (W)	11/15/1953	100 (11-66t-2)

100-YARD RECEIVING PERFORMANCES, ROOKIES

IU	100-TARD RECEIVING PERFURMANCES, ROURIES				
	PLAYER (GAME)	<u>DATE</u> <u>YDS</u>	(REC, TD)		
1.	Don Looney at Redskins (L)	12/1/1940	180 (14, 0)		
2.	Hank Baskett vs. Falcons (W)	12/31/2006	177 (7, 1)		
3.	Jeremy Maclin at Cowboys (L)	1/9/2010 - NFC-WC	146 (7,1)		
4t.	Jeremy Maclin vs. Buccaneers (W)	10/11/2009	142 (6,2)		
	Keith Jackson at Bears (L)	12/31/1988 - NFC-D	142 (7,0)		
6.	Jordan Matthews vs. Panthers (W)	11/10/2014	138 (7, 2)		
7.	Don Looney at Cle. Rams (L)	9/22/1940	129 (8, 2)		
8.	Clyde Scott at Redskins (W)	11/13/1949	127 (4,1)		
9.	Herman Hunter vs. LA Rams (W)	10/13/1985	120 (6,1)		
10.	Fred Meyer at Redskins (L)	11/1/1942	119 (4, 0)		
11.	Bobby Walston at Giants (L)	10/21/1951	118 (6, 2)		
12.	Don Looney at Packers (L)	9/15/1940	115 (8, 1)		
13.	Fred Barnett vs. Vikings (W)	10/15/1990	114 (4, 1)		
14.	Charle Young (TE) at Cowboys (L)	11/18/1973	113 (4, 1)		
	Hank Baskett vs. Cowboys (W)	10/8/2006	112 (3, 1)		
	Fred Barnett at Bills (L)	12/2/1990	112 (2, 1)		
	Charle Young (TE) at 49ers (L)	12/2/1973	112 (6, 1)		
18.	DeSean Jackson at Cowboys (L)	9/15/2008	110 (6, 0)		
19t.	Fred Barnett vs. Packers (W)	12/16/1990	108 (5, 0)		
	Charle Young (TE) vs. Patriots (W)	11/4/1973	108 (8, 2)		
	Pete Pihos vs. Packers (W)	12/14/1947	108 (4, 1)		
22.	Jordan Matthews at Packers (L)	11/16/2014	107 (5, 1)		
23.	DeSean Jackson vs. Rams (W)	9/7/2008	106 (6, 0)		
24.	Jordan Matthews at Giants (W)	12/28/2014	105 (8, 1)		
25.	Charle Young (TE) at Redskins (L)	12/16/1973	104 (5, 1)		
	Corev Clement vs. Patriots (W)	2/4/2018 - SB LII	100 (4.1)		

LONGEST RUSHING TDs, ROOKIES PLAYER (GAME) YARDS 1. Herman Hunter (11/24/1985 at Cowboys) .74t 2. John Brewer (10/4/1952 vs. Giants) .71t 3t. Steve Van Buren (11/5/1944 at Brooklyn Tigers) .70t John Kusko (11/22/1936 vs. Bears) .70t 5t. LeSean McCoy (11/1/2009 vs. Giants) .66t Don Johnson (11/15/1953 vs. Baltimore Colts) .66t 7. Bryce Brown (12/26/2012 vs. Panthers) .65t 8. Don Johnson (11/29/1953 at Giants) .63t 9. Ryan Moats (12/18/2005 at Rams) .59t 10. Ken Keller (10/14/1956 at Steelers) .51t

	<u>PLAYER</u>	<u>DATE</u>	<u>YARDS</u>
1.	Josh Huff vs. Titans (W)	11/23/2014	107t
2.	Quintin Demps at Ravens (L)	11/23/2008	100t
3.	Wilbert Montgomery vs. Giants (W)	12/11/1977	99t
4t.	Steve Van Buren vs. Giants (T)	11/12/1944	97t
	2. 3.	PLAYER 1. Josh Huff vs. Titans (W) 2. Quintin Demps at Ravens (L) 3. Wilbert Montgomery vs. Giants (W) 4t. Steve Van Buren vs. Giants (T)	 Quintin Demps at Ravens (L) 11/23/2008 Wilbert Montgomery vs. Giants (W) 12/11/1977

Wilbert Montgomery vs. Giants (W) 12/11/19/7
 Steve Van Buren vs. Giants (T) 11/12/1944 97t
 Bosh Pritchard at Redskins (L) 11/1/1942 97t
 Art Powell vs. Giants (W) 10/4/1959 95
 Andre Waters vs. Redskins (W) 11/18/1984 89t
 Wendell Smallwood at Redskins (L) 10/16/2016 86t
 Billy Walik at Packers (L) 10/25/1970 82

10/19/1941

72

381

2

COMPLETIONS

LONGEST PUNT RETURNS, ROOKIES

10. Jim Castiglia vs. Redskins (L)

	PLAYER	DATE	YARDS
1.	Damaris Johnson at Cowboys (L)	12/2/2012	98t
2.	Clyde Scott at Steelers (W)	10/30/1949	70t
3.	Pat McHugh at Boston Yanks (L)	11/23/1947	69t
4.	DeSean Jackson vs. Redskins (L)	10/5/2008	68t
5.	Bob Shann vs. Lions (L)	12/19/1965	63t
6.	Ernie Steele at NY Giants (L)	10/11/1942	62
7.	DeSean Jackson vs. Rams (W)	9/7/2008	60
8.	Art Powell vs. Steelers (W)	10/11/1959	58t
9.	Don Stevens vs. Redskins (W)	11/9/1952	56t
10.	Steve Van Buren vs. Boston Yanks (W	/)10/22/1944	55t

TOP PASSING PERFORMANCES, ROOKIES PLAYER (GAME) YARDS

1. Nick Foles (12/9/2012 at Buccaneers)

PLAYER (GAME)

2.	Carson Wentz (11/6/2016 at Giants)	364
3.	Nick Foles (12/23/2012 vs. Redskins)	345
4.	Carson Wentz (12/11/2016 vs. Redskins)	314
5.	Carson Wentz (12/4/2016 at Bengals)	308
6.	Carson Wentz (9/25/2016 vs. Steelers)	301
7.	Davey O'Brien (11/12/1939 vs. Packers)	289
8.	Carson Wentz (9/11/2016 vs. Browns) - first start	278

TEATER (GAME)
1. Carson Wentz (12/4/2016 at Bengals)
2t. Carson Wentz (12/11/2016 vs. Redskins)
Carson Wentz (10/30/2016 at Cowboys)
Nick Foles (12/23/2012 vs. Redskins)
Nick Foles (12/9/2012 at Buccaneers)
DI AVED (OAME) TOUGUDOWNIC

PLATER (GAME) IOUCHDOWNS 1t. Donovan McNabb (1/2/2000 vs. StL Rams) 3 Sonny Jurgensen (11/24/1957 vs. Redskins) 3

	Sonny Jurgensen (11/24/1957 vs. Redskins)
Зt.	many times

LONGEST RECEIVING TDs, ROOKIES

	PLAYER (GAME)	YARUS
1.	Fred Barnett (12/2/1990 at Bills)	95t
2.	Hank Baskett (12/31/2006 vs. Falcons)	89t
3.	Hank Baskett (10/8/2006 vs. Cowboys)	87t
4.	Kenny Jackson (10/21/1984 vs. NY Giants)	83t
5.	Charle Young (11/18/1973 at Cowboys)	80t
6.	Mel Bleeker (10/22/1944 vs. Boston Yanks)	75t
7.	Glen Young (11/6/1983 vs. Cowboys)	71t
0	Claric Coott (11/12/10/0 at Dodala)	70+

ALL-TIME 300-YARD PASSING GAMES

<u>Date</u>	Player/Opponent/Result	Att-Cmp-Yd-TD-INT	12/4/06	Jeff Garcia vs. Panthers (W)	39-21-312-3-0
12/23/18	Nick Foles vs. Texans (W)	49-35-471-4-1	10/22/06	Donovan McNabb at Buccaneers (L)	35-22-302-3-3
12/3/18	Carson Wentz vs. Redskins (W)	39-27-306-2-1	10/8/06	Donovan McNabb vs. Cowboys (W)	33-18-354-2-0
11/11/18		44-32-369-2-1	9/17/06	Donovan McNabb vs. Giants (L) OT	45-27-350-2-0
10/21/18	Carson Wentz vs. Panthers (L)	37-30-310-2-0	9/10/06	Donovan McNabb at Texans (W)	35-24-314-3-1
10/7/18	Carson Wentz vs. Vikings (L)	35-24-311-2-0	11/6/05	Donovan McNabb at Redskins (L)	35-22-304-1-1
9/30/18	Carson Wentz at Titans (L)	50-33-348-2-0	10/2/05	Donovan McNabb at Chiefs (W)	48-33-369-3-1
9/16/18	Nick Foles at Buccaneers (L)	48-35-334-1-0	9/25/05	Donovan McNabb vs. Raiders (W)	52-30-365-2-1
2/4/18	Nick Foles vs. Patriots (W)	43-28-373-3-1	9/18/05	Donovan McNabb vs. 49ers (W)	29-23-342-5-0
1/21/18	Nick Foles vs. Vikings (W)	33-26-352-3-0	2/6/05	Donovan McNabb vs. Patriots (L)	51-30-357-3-3
12/3/17	Carson Wentz at Seahawks (L)	45-29-348-1-1	12/5/04	Donovan McNabb vs. Packers (W)	43-32-464-5-0
10/8/17	Carson Wentz vs. Cardinals (W)	30-21-304-4-1	11/15/04	Donovan McNabb at Cowboys (W)	27-15-345-4-0
9/17/17	Carson Wentz at Chiefs (L)	46-25-333-2-1	10/24/04	Donovan McNabb at Browns (W) OT	43-28-376-4-1
9/10/17	Carson Wentz at Redskins (W)	39-26-307-2-1	9/26/04	Donovan McNabb at Lions (W)	42-29-356-2-0
12/11/16	Carson Wentz* vs. Redskins (L)	46-32-314-1-1	9/12/04	Donovan McNabb vs. Giants (W)	36-26-330-4-0
12/4/16	Carson Wentz* at Bengals (L)	60-36-308-1-3	11/16/03	Donovan McNabb vs. Giants (W)	30-24-314-2-0
11/6/16	Carson Wentz* at Giants (L) Carson Wentz* vs. Steelers (W)	47-27-364-0-2 31-23-301-2-0	11/2/03	Donovan McNabb at Falcons (W) Donovan McNabb vs. Rams (L)	33-21-312-1-0
9/25/16 1/3/16	Sam Bradford at Giants (W)	38-30-320-2-1	9/9/01 12/10/00	Donovan McNabb vs. Rams (L) Donovan McNabb at Browns (W)	48-32-312-2-1 36-23-390-4-0
12/26/15	Sam Bradford vs. Redskins (L)	56-37-380-1-0	10/1/00	Donovan McNabb vs. Falcons (W)	44-30-311-2-1
12/20/15	Sam Bradford vs. Redskins (L)	41-28-361-2-2	11/30/97	Bobby Hoying vs. Bengals (W)	42-26-313-4-1
10/11/15	Sam Bradford vs. Saints (W)	45-32-333-2-2	11/24/96	Ty Detmer at Cardinals (L)	38-21-322-0-1
9/14/15	Sam Bradford at Falcons (L)	52-36-336-1-2	11/10/96	Ty Detmer vs. Bills (L)	44-26-315-2-1
12/20/14	Mark Sanchez at Redskins (L)	50-37-374-2-1	10/27/96	Ty Detmer vs. Panthers (W)	38-23-342-1-1
11/23/14	Mark Sanchez vs. Titans (W)	43-30-307-1-2	12/24/94	Bubby Brister at Bengals (L)	37-26-325-1-0
11/16/14	Mark Sanchez at Packers (L)	44-26-346-2-2	12/4/94	R. Cunningham vs. Cowboys (L)	46-29-327-2-1
11/10/14	Mark Sanchez vs. Panthers (W)	37-20-332-2-0	10/24/94	R. Cunningham vs. Oilers (W)	24-13-310-2-1
10/26/14	Nick Foles at Cardinals (L)	62-36-411-2-2	9/12/94	R. Cunningham vs. Bears (W)	36-24-311-3-0
9/21/14	Nick Foles vs. Redskins (W)	41-27-325-3-0	9/4/94	R. Cunningham at Giants (L)	39-20-344-2-0
9/15/14	Nick Foles at Colts (W)	37-21-331-1-1	1/3/94	Bubby Brister at 49ers (W) OT	43-26-350-3-1
9/7/14	Nick Foles vs. Jaguars (W)	45-27-322-2-1	9/19/93	R. Cunningham vs. Redskins (W)	39-25-360-3-2
12/15/13	Nick Foles at Vikings (L)	48-30-428-3-1	12/13/92	R. Cunningham at Seahawks (W) OT	44-27-365-0-1
11/3/13	Nick Foles at Raiders (W)	28-22-406-7-0	11/10/91	Jim McMahon at Browns (W)	43-26-341-3-1
9/15/13	Michael Vick vs. Chargers (L)	36-23-428-2-0	12/18/89	R. Cunningham at Saints (L)	39-19-306-2-2
12/23/12	Nick Foles* vs. Redskins (L)	48-32-345-1-1	10/2/89	R. Cunningham at Bears (L)	62-32-401-1-4
12/9/12	Nick Foles* at Buccaneers (W)	51-32-381-2-0	9/17/89	R. Cunningham at Redskins (W)	46-34-447-5-1
10/14/12	Michael Vick vs. Lions (L)	46-28-311-2-2	12/31/88	R. Cunningham at Bears (L)	54-27-407-0-3
9/16/12	Michael Vick vs. Ravens (W)	32-23-371-1-2	11/6/88	R. Cunningham vs. Rams (W)	39-22-323-3-0
9/9/12	Michael Vick at Browns (W)	56-29-317-2-4	10/10/88	R. Cunningham vs. Giants (W)	41-31-369-3-0
1/1/12	Michael Vick vs. Redskins (W)	39-24-335-3-1	11/29/87	R. Cunningham at Patriots (W) OT	31-18-314-2-1
11/27/11 10/9/11	Vince Young vs. Patriots (L)	48-26-400-1-1 40-26-315-2-4	10/11/87	Scott Tinsley at Cowboys (L)	34-24-338-3-0
10/3/11	Michael Vick at Bills (L) Michael Vick vs. 49ers (L)	46-30-416-2-1	12/13/65	Ron Jaworski at Chargers (L) Ron Jaworski vs. Vikings (L)	48-29-334-1-3 42-23-320-2-1
12/2/11	Michael Vick vs. 47ers (L) Michael Vick vs. Texans (W)	33-22-302-2-1	11/3/85	Ron Jaworski at 49ers (L)	48-24-394-1-3
11/28/10	Michael Vick at Bears (L)	44-29-333-2-1	10/20/85	Ron Jaworski vs. Cowboys (W)	35-22-380-1-0
11/25/10	Michael Vick at Redskins (W)	28-20-333-4-0	12/16/84	Joe Pisarcik at Falcons (L)	46-24-334-1-0
10/17/10	Kevin Kolb vs. Falcons (W)	29-23-326-3-1	10/28/84	Ron Jaworski vs. Cardinals (L)	38-22-340-2-3
12/27/09	Donovan McNabb vs. Broncos (W)		11/27/83	Ron Jaworski at Redskins (L)	36-19-333-3-1
12/20/09	Donovan McNabb vs. 49ers (W)	36-21-306-1-2	9/11/83	Ron Jaworski vs. Redskins (L)	37-24-326-1-2
11/15/09	Donovan McNabb at Chargers (L)	55-35-450-2-1	9/19/82	Ron Jaworski at Browns (W)	41-25-334-2-1
9/27/09	Kevin Kolb vs. Chiefs (W)	34-24-327-2-0	9/12/82	Ron Jaworski vs. Redskins (L) OT	38-27-371-2-0
9/20/09	Kevin Kolb vs. Saints (L)	51-31-391-2-3	10/18/81	Ron Jaworski at Vikings (L)	44-29-330-2-2
1/18/09	Donovan McNabb at Cardinals (L)		12/21/80	Ron Jaworski at Cowboys (L)	30-18-331-1-0
1/4/09	Donovan McNabb at Vikings (W)	34-23-300-1-1	11/9/80	Ron Jaworski at Saints (W)	32-21-323-3-0
11/16/08	Donovan NcNabb at Bengals (T) C		12/16/73	Roman Gabriel at Redskins (L)	39-22-302-1-1
11/2/08	Donovan McNabb at Seahawks (W		12/2/73	Roman Gabriel at 49ers (L)	55-28-322-2-1
9/7/08	Donovan McNabb vs. Rams (W)	33-21-361-3-0	10/14/73	Roman Gabriel at Cardinals (W)	45-29-379-3-0
12/30/07	Donovan McNabb vs. Bills (W)	41-29-345-1-1	9/19/71	Pete Liske at Bengals (L)	40-20-301-2-3
11/25/07	A.J. Feeley at Patriots (L)	42-27-345-3-3	9/28/69	Norm Snead vs. Steelers (W)	30-22-335-5-1
10/28/07	Donovan McNabb at Vikings (W)	36-23-333-1-0	11/19/67	Norm Snead vs. Saints (W)	27-19-309-4-2
9/23/07	Donovan McNabb vs. Lions (W)	26-21-381-4-0	10/22/67	Norm Speed at Cardinals (L)	32-16-321-2-2
12/31/06	A.J. Feeley vs. Falcons (W)	33-22-321-3-0	9/17/67	Norm Snead vs. Redskins (W)	27-18-301-2-0
			1	* - denotes rookie	j

ALL-TIME 300-YARD PASSING GAMES

Data	Diaver/Opponent/Decult	Att Comp Vd TD INT
<u>Date</u>	Player/Opponent/Result	Att-Cmp-Yd-TD-INT
12/5/65	Norm Snead vs. Cowboys (L)	43-20-320-0-1
11/14/65	Norm Snead vs. Redskins (W)	28-21-311-0-1
11/7/65	Norm Snead at Browns (L)	36-18-362-3-2
10/17/65	King Hill at Giants (L)	41-23-321-3-4
12/13/64	Norm Snead at Cardinals (L)	31-15-301-3-2
10/13/63	Sonny Jurgensen at Redskins (W)	29-17-315-4-2
9/15/63	Sonny Jurgensen vs. Steelers (T)	26-16-322-3-2
12/16/62	Sonny Jurgensen at Cardinals (L)	34-15-419-5-3
11/25/62	Sonny Jurgensen vs. Cowboys (W)	21-13-342-1-2
12/17/61	Sonny Jurgensen at Lions (W)	42-27-403-3-2
12/10/61	Sonny Jurgensen vs. Giants (L)	31-16-367-3-2
11/26/61	Sonny Jurgensen vs. Cowboys (W)	23-16-351-5-2
10/29/61	Sonny Jurgensen at Redskins (W)	41-27-436-3-2
10/1/61	Sonny Jurgensen vs. Cardinals (L)	36-24-399-3-2
9/23/62	Sonny Jurgensen vs. Giants (L)57-	
Norm Van		29-19-318-2-1
10/1/55	Bobby Thomason vs. Redskins (L)	37-25-349-4-0
11/28/54	Adrian Burk vs. Redskins (W)	28-17-345-5-1
12/13/53	Bobby Thomason vs. Browns (W)	35-23-331-3-0
11/15/53	Bobby Thomason vs. Colts (W)	37-18-329-3-5
11/8/53	Bobby Thomason vs. Giants (W)	44-22-437-4-1
12/1/40	Davey O'Brien at Redskins (L)	60-33-316-1-
* -	,	

^{* -} denotes rookie

<u>Underline</u> - denotes playoff game

М	OST 300-YARD PASSING GAMES, Career
1.	Donovan McNabb
2t.	Carson Wentz
	Randall Cunningham
4t.	
	Ron Jaworski12
6t.	
	Sonny Jurgensen
	*includes playoff games
м	OST 300-YARD PASSING GAMES, Season
1t	Carson Wentz (2018)
	Sam Bradford (2015)
	Donovan McNabb (2004)
	Sonny Jurgensen (1961)
5t.	Carson Wentz (2017)
	Carson Wentz (2016) - rookie 4
	Mark Sanchez (2014)
	Nick Foles (2014)
	Donovan McNabb (2006 and 2005) 4
	Randall Cunningham (1994)4
	Ron Jaworski (1985)
	*regular season only
C	ONSECUTIVE 300-YARD PASSING GAMES
1t.	Sam Bradford (2015)
	Mark Sanchez (2014)
	Nick Foles (2014)
	Michael Vick (2011-12)
	Donovan McNabb (2005)
м	OST 400-YARD PASSING GAMES, Career
1.	Nick Foles 4
2t.	
	Randall Cunningham
	Sonny Jurgensen
5.	Donovan McNabb
	*includes playoff games
М	OST 400-YARD PASSING GAMES, Season
1t.	
11.	Randall Cunningham (1989)
	Sonny Jurgensen (1961)
	*regular season only
	5

100-100-300 PERFORMANCES IN SAME GAME

<u>Date</u>	100-yd. Rusher (yards)	100-yd. Receiver (yards)	300-yd. Passer (yards)
9/23/07 vs. Det.	Brian Westbrook (110)	Kevin Curtis (221), Brian Westbrook (111)	Donovan McNabb (381)
10/22/06 at TB	Brian Westbrook (101)	Brian Westbrook (113)	Donovan McNabb (302)
10/1/00 vs. Atl.	Brian Mitchell (105)	Torrance Small (122)	Donovan McNabb (311)
12/13/92 at Sea.	Herschel Walker (111)	Fred Barnett (161)	Randall Cunningham (365)
11/29/87 at NE	Anthony Toney (123)	Mike Quick (121)	Randall Cunningham (314)
11/7/65 at Cle.	Timmy Brown (186)	Pete Retzlaff (151)	Norm Snead (362)
11/25/62 vs. Dal.	Timmy Brown (107)	Pete Retzlaff (113), Tommy McDonald (108)	Sonny Jurgensen (342)
11/15/53 vs. Bal.	Don Johnson (100)	Pete Pihos (118), Bobby Walston (110)	Bobby Thomason (329)

ALL-TIME 100-YARD RUSHING GAMES

19/11/19 LeSarrette Bluout at LA Chargers IVI	Date	Player/Opponent/Result	Att-Yds-LG-TD	 10/28/02	Donovan McNabb vs. Giants (W)	8-107-40t-1
12/18/16 Ryan Mathews at Ravens ILI 20-128-19-1 10/5/02 Donovan McNabba t Jaguars ILI 21-102-26-1 10/19/15 DeMarco Murrayva, Giants (W) 21-112-21-1 11/19/10 Duce Stoley x Covoboys IW 21-102-37-1 11/19/10 Duce Stoley x, Wikings IWI 21-143-43-0 21-143-43-0 21-143-43-1 11/19/10 Duce Stoley x, Wikings IWI 21-143-43-0 21-143-43-1 11/19/10 Duce Stoley x, Wikings IWI 21-143-43-0 21-143-43-1 11/19/10 Duce Stoley x, Wikings IWI 21-143-43-0 21-143-43-1 11/19/10 Duce Stoley x, Redskins IWI 11-125-4-1 11/19/10 Duce Stoley x, Redskins IWI 11-125-4-1 11/19/10 Duce Stoley x, Redskins IWI 22-13-13-0-1 11/19/10 Duce Stoley x, Redskins IWI 22-13-13-0-1 11/19/10 Duce Stoley x, Redskins IWI 22-13-13-0-1 11/19/10 Duce Stoley x, Redskins IWI 22-13-13-0-1 11/19/10 Duce Stoley x, Redskins IWI 22-13-13-0-1 11/19/10 Duce Stoley x, Redskins IWI 22-13-13-0-1 11/19/10 Duce Stoley x, Redskins IWI 22-13-13-0-1 11/19/10 Duce Stoley x, Redskins IWI 22-13-13-0-1 11/19/10 Duce Stoley x, Redskins IWI 22-13-13-0-1 11/19/10 Duce Stoley x, Redskins IWI 22-13-13-10-1 11/19/10 Duce Stoley x, Redskins IWI 22-13-13-10-1 11/19/10 Duce Stoley x, Redskins IWI 22-13-13-10-1 11/19/10 Duce Stoley x, Redskins IWI 22-13-13-10-1 11/19/10 Duce Stoley x, Develope X, D				1	Duce Staley vs. Buccaneers (W)	
10/19/15 DeMarco Murray vs. Giants (W)	12/18/16	Ryan Mathews at Ravens (L)	20-128-19-1	10/6/02		12-100-26-1
9/27/15 Ryam Mathews at Jets [W] 24-108-27-0 107/701 Cornell Buckhalter* vs. Cardinals [L] 21-134-37-0 117/27/4 LeSeam McCoy vs. Titans [W] 21-139-53-1 17/26/90 Briam Mitchell vs. Falcons [W] 21-139-53-1 17/26/90 Briam Mitchell vs. Falcons [W] 21-139-53-1 17/26/90 Briam Mitchell vs. Falcons [W] 22-108-201-011/17/90 Briam Mitchell vs. Falcons [W] 22-108-201-011/17/90 Briam Mitchell vs. Falcons [W] 22-107-201-17/27/91 LeSeam McCoy vs. Diants [W] 22-107-201-17/27/91 LeSeam McCoy vs. Diants [W] 29-175-57-2 97/279 Briam Mitchell vs. Falcons [W] 23-101-26-1 17/26-92-1	11/13/16	Ryan Mathews vs. Falcons (W)	19-109-21-2	11/18/01	Duce Staley at Cowboys (W)	26-102-18-0
11/23/14 LeSeam McCoys at Clark (1724) 2-105-85-1 11/26/00 10/10/10	10/19/15				Duce Staley vs. Vikings (W)	
17/27/1 LeSean McCoys Isans IW				1		
11/2/14 LeSeam McCoy at Einsta Is						
10/12/14 Lescam McCoy vs. Giants IW 27-131-200 11/1/99 Duce Staley vs. Redskins IW 28-122-201-1 12/22/13 Lescam McCoy vs. Losns IW 27-131-201 11/1/99 Duce Staley at Bears IW 27-101-26-0 12/21/39 Lescam McCoy vs. Losns IW 29-217-57t-2 9/1/299 Duce Staley vs. Cardinals IL 21-111-24-1 10/1/37 Lescam McCoy at Express IW 25-155-300 12/1/398 Duce Staley vs. Cardinals IL 21-111-24-1 10/1/37 Lescam McCoy at Express IW 25-155-300 12/1/398 Duce Staley vs. Cardinals IL 30-141-30-1 10/1/371 Lescam McCoy at Express IW 31-184-34-1 12/21/79 Totalic Garner at Redskins IW 31-184-34-1 12/21/79 Rose Prown's vs. Parthers IL - Irist start 17-186-51-2 17/39/12 Lescam McCoy at Stants IL 21-111-24-1 17/39/12 Lescam McCoy at Stants IL 21-111-24-1 17/39/12 Lescam McCoy at Stants IL 21-111-24-1 17/39/12 Lescam McCoy at Stants IL 21-111-24-1 17/39/12 Lescam McCoy at Stants IL 21-111-24-1 17/39/12 Lescam McCoy vs. Losts IW 21-101-24-1 17/39/14 Lescam McCoy vs. Losts IW 21-101-24-1 17/39/14 Lescam McCoy vs. Losts IW 21-101-24-1 17/39/14 Lescam McCoy vs. Losts IW 21-101-24-1 17/39/14 Lescam McCoy vs. Losts IW 21-101-24-1 17/39/14 Lescam McCoy vs. Losts IW 21-101-24-1 17/39/14 Lescam McCoy vs. Losts IW 21-101-24-1 17/39/14 Lescam McCoy vs. Cardinals IW 21-101-24-1 17/39/14 Lescam McCoy vs. Cardinals IW 21-101-24-1 17/39/14 Lescam McCoy vs. Cardinals IW 21-101-24-1 17/39/14 Lescam McCoy vs. Cardinals IW 21-101-24-1 17/39/14 Lescam McCoy vs. Cardinals IW 21-101-24-1 17/39/14 Lescam McCoy vs. Cardinals IW 21-101-24-1 17/39/14 Lescam McCoy vs. Cardinals IW 21-10						
12/29/13 LeSean McCoy va Bears W						
12/22/13 LeSean McCoy vs. Esers [W] 9-115-65-1 10/10/99 Dues Staley vs. Cowboys [W] 22-110-12-0 12/28/13 LeSean McCoy vs. Lions [W] 29-175-77-2 9/12/99 Dues Staley vs. Cowboys [W] 22-110-12-0 12/28/13 LeSean McCoy vs. Expers [W] 25-155-30-0 12/13/96 Dues Staley vs. Cordinals [L] 21-111-24-1 10/13/13 LeSean McCoy vs. Expers [W] 25-155-30-0 12/13/96 Dues Staley vs. Cardinals [L] 21-111-24-1 10/13/13 LeSean McCoy vs. Expers [W] 20-158-41-1 12/21/97 Dues Staley vs. Cardinals [L] 18-115-62-0 11/26/14 LeSean McCoy vs. Expers [W] 21-110-24-1 12/21/98 Dues Staley vs. Cardinals [L] 18-115-62-0 11/26/14 LeSean McCoy vs. Expers [W] 21-110-24-1 12/21/98 Dues Staley vs. Cardinals [W] 22-110-24-1 12/21/98 Dues Staley vs. Cardinals [W] 22-110-24-1 12/21/94 Dues Staley vs. Cardinals [W] 22-110-24-1 12/21/94 Dues Staley vs. Cardinals [W] 22-110-24-1 Dues Staley vs. Cardinals [W] 22-110-		•			•	
12/27/13 Bryce Brown vs. Bears [W] 9-115-651-1 10/10/99 Dues Staley vs. Cowboys [W] 22-110-19-01 11/10/13 LeSean McCoy at Packers [W] 25-155-30-0 10/13/13 LeSean McCoy at Buccaneers [W] 25-115-19-0 11/10/13 LeSean McCoy at Buccaneers [W] 25-115-19-0 11/10/13 LeSean McCoy at Buccaneers [W] 25-115-19-0 11/10/13 LeSean McCoy at Buccaneers [W] 25-115-19-0 11/10/13 LeSean McCoy at Buccaneers [W] 25-115-19-0 11/10/13 LeSean McCoy at Buccaneers [W] 31-184-30-1 11/10/13 LeSean McCoy at State [L] 22-115-19-1 11/10/13 LeSean McCoy at State [L] 22-115-19-1 11/10/14 LeSean McCoy at Sants [L] 19-119-34-0 11/10/14 LeSean McCoy at Sants [L] 19-119-34-0 11/10/14 LeSean McCoy at Sants [L] 19-119-34-0 11/10/14 LeSean McCoy at Sants [L] 22-112-19-10/13/9 Ricky Watters at Cowboys [W] 22-116-17-1 11/10/14 LeSean McCoy at Sants [L] 23-113-60-0 91/15/9 Ricky Watters at Cowboys [W] 22-116-17-1 11/10/14 LeSean McCoy at Sants [L] 23-113-60-0 91/15/9 Ricky Watters at Cowboys [W] 22-116-17-1 11/10/14 LeSean McCoy at Sants [L] 23-113-60-0 91/15/9 Ricky Watters at Cowboys [W] 27-115-52-1 10/10/9 Ricky Watters at Cowboys [W] 27-115-52-1 10/10/9 Ricky Watters at Cowboys [W] 27-115-52-1 10/10/9 Ricky Watters at Claints [W] 27-115-52-1 10/10/9 Ricky Watters at Claints [W] 27-115-52-1 10/10/9 Ricky Watters at Claints [W] 27-115-52-1 10/10/9 Ricky Watters at Claints [W] 27-115-52-1 10/10/9 Ricky Watters at Claints [W] 27-115-52-1 10/10/9 Ricky Watters at Claints [W] 27-115-52-1 10/10/9 Ricky Watters at Claints [W] 27-115-52-1 10/10/9 Ricky Watters at Falcons [W] 27-115-52-1 10/10/9 Ricky Watters at Falcons [W] 27-115-52-1 10/10/9 Ricky Watters at Falcons [W] 27-115-52-1 10/10/9 Ricky Watters at Falcons [W] 27-115-52-1 10/10/9 Ricky Watters at Claints [W] 27-115-52-1 10/10/9 Ricky Watters at Claints [W] 27-115-52-1 10/10/9 Rick				1		
1/28/13 LeSean McCoy vs. Lions [W] 25-155-30 27/13/98 Duce Staley vs. Cardinals [L] 21-111-24-1 10/13/13 LeSean McCoy vs. Diefs [L] 20-158-41-1 12/21/91 Charlie Garner vs. Lions [W] 16-129-40-1 19/13/3 LeSean McCoy vs. Diefs [L] 20-158-41-1 12/21/91 Charlie Garner vs. Lions [W] 18-13-2-1 11/27/91 LeSean McCoy vs. Dients [W] 21-16-29-2 91/57/91 Ricky Watters vs. Redskins [W] 21-16-2-1 11/27/91 Ricky Batters vs. Redskins [W] 21-16-2-1 11/27/91 Ricky Batters vs. Glants [W] 22-104-1-1 12/27/92 Ricky Watters vs. Glants [W] 22-104-1-1 12/27/93 Ricky Watters vs. Glants [W] 22-104-1-1 12/27/94 Ricky Watters vs. Glants [W] 22-104-1-1 12/27/94 Ricky Watters vs. Glants [W] 22-104-1-1 12/27/94 Ricky Watters vs. Glants [W] 22-104-1-1 12/27/94 Ricky Watters vs. Glants [W] 22-104-1-1 12/27/94 Ricky Watters vs. Glants [W] 22-104-1-1 12/27/94 Ricky Watters vs. Glants [W] 22-104-1-1 12/27/94 Ricky Watters vs. Glants [W] 22-104-1-1 12/27/94 Ricky Watters vs. Clants [W] 22-113-24-1 12/27/94 Ricky Watters vs. Clants [W] 22-113-24-1 12/27/94 Ricky Watters vs. Clants [W] 22-113-24-1 12/27/94 Ricky Watters vs. Clants [W] 22-113-24-1 12/27/94 Ricky Watters vs. Clants [W] 22-113-24-1 12/27/94 Ricky Watters vs. Clants [W] 22-113-24-1 12/27/94 Ricky Watters vs. Clants [W] 22-113-24-1 12/27/94 Ricky Watters vs. Clants [W] 22-113-24-1 12/27/94 Ricky Watters vs. Clants [W] 22-113-24-1 12/27/94 Ricky Watters vs. Clants [W] 22-113-24-1 12/27/94 Ricky Watters vs. Clants [W] 22-113-24-1 12/27/94 Ricky Watters vs. Clants [W] 22-113-24-1 12/27/94 Ricky Watters vs. Clants [W] 22-113-24-1 12/27/94 Ricky Watters vs. Clants [W] 22-113-24-1 12/27/94 Ricky Watters vs. Clants [W] 22-113-24-1 Ricky Watters vs. Clants [W] 22-113-24-1 Ricky Watters vs. Clants [W] Ricky Watters vs. Clants [W] Ricky Watters vs. Clants [W] Ricky Watters vs. Clants						
1710/13 LeSean McCoy at Buckener W 25-155-30-0 2713/98 Clean McCoy at Buckeners W 25-155-30-1 2713/95 Clean McCoy at Redskins W 31-184-30-1 12/21/97 Clean McCoy at Redskins W 31-184-30-1 12/21/97 Clean McCoy at Redskins W 31-184-30-1 12/21/97 Clean McCoy at Saints LI Time 12/21/97 Clean McCoy at Saints LI Time 17/21/97 Clean McCoy at Saints W 20-110-2-1 17/21/97 Clean McCoy at Gints W 20-110-2-1 17/21/97 Clean McCoy at Gints W 20-110-2-1 17/21/97 Clean McCoy at Gints W 23-113-40-0 Time 17/21/97 Clean McCoy at Gints W 23-113-40-0 Time 17/21/97 Clean McCoy at Gints W 28-112-1-1 17/21/97 Clean McCoy at Gints W 28-112-11 17/21/97 Clean McCoy at Gints W 28-112-11 17/21/97 Clean McCoy at Gints W 28-112-1-1 17/21/97 Clean McCoy at Gints W 28-112-1-1 17/21/97 Clean McCoy at Gints W 28-112-1-1 17/21/97 Clean McCoy at Gints W 28-112-1-1 17/21/97 Clean McCoy at Gints W 28-112-1-1 17/21/97 Clean McCoy at Gints W 28-112-1-1 17/21/97 Clean McCoy at Gints W 28-112-1-1 17/21/97 Clean McCoy at Gints W 28-112-1-1 17/21/97 Clean McCoy at Gints W 28-112-1-1 17/21/97 Clean McCoy at Gints W 28-112-1-1 17/21/97 Clean McCoy at Gints W 28-112-1-1 17/21/97 Clean McCoy at Gints W 28-112-1-1 17/21/97 Clean McCoy at Gints W 28-112-1-1 17/21/97 Clean McCoy at Gints W 28-112-1-1 17/21/97 Clean McCoy at Gints W 28-112-1-1 17/21/97 Clean McCoy at Gints W 28-112-1-1 17/21/97 Clean McCoy at Gints W 28-112						
10/13/13 LeSean McCoyx or, Chiefs (L) 20-154-01-10 17/8/78 Charle Garner vs. Lions (W) 16-129-40-11 17/979 LeSean McCoyx or, Chiefs (L) 20-154-01-10 17/978 Charle Garner vs. Lions (W) 31-186-36-2 17/978 Charle Garner vs. Lions (W) 31-181-56-2 17/978 Charle Garner vs. Lions (W) 31-181-56-2 17/978 Charle Garner vs. Lions (W) 31-181-56-2 17/978 Charle Garner vs. Lions (W) 31-181-56-2 17/978 Charle Garner vs. Lions (W) 31-181-56-2 17/978 Charle Garner vs. Lions (W) 31-181-56-2 17/978 Charle Garner vs. Lions (W) 31-181-56-2 17/978 Charle Garner vs. Lions (W) 31-181-36-10 17/978 Charle Garner vs. Comboys (W) 32-13-34-10 17/978 Charle Garner vs. Comboys (W) 32-13-34-10 17/978 Charle Garner vs. Lions (W) 32-13-34-10 17/978 Charle Garner vs. Lions (W) 32-13-34-10 17/978 Charle Garner vs. Lions (W) 32-13-34-10 17/978 Charle Garner vs. Lions (W) 32-13-34-10 17/978 Charle Garner vs. Lions (W) 32-13-34-10 17/978 Charle Garner vs. Lions (W) 32-13-34-10 17/978 Charle Garner vs. Lions (W) 32-13-34-10 17/978 Charle Garner vs. Comboys (W) 32-13-34-10 17/978 Charle Garner vs. Comboys (W) 32-13-34-10 17/978 Charle Garner vs. Comboys (W) 32-13-34-10 17/978 Charle Garner vs. Comboys (W) 32-13-34-10 17/978 Charle Garner vs. Comboys (W) 32-13-34-10 17/978 Charle Garner vs. Comboys (W) 32-13-34-10 17/978 Charle Garner vs. Redskins (W) 32-12-42-51 17/978 Charle Garner vs. Comboys (W) 32-12-42-51 17/978 Charle Garner vs. Comboys (W) 32-12-42-51 17/978 Charle Garner vs. Comboys (W) 32-12-12-10 17/978 Charle Garner vs. Comboys (W) 32-13-34-10 17/978 Charle Garner vs. Comboys (W) 32-13-34-10 17/978 Charle Garner vs. Comboys (W) 32-13-34-10 17/978 Charle Garner vs. Comboys (W) 32-13-34-10 17/978 Charle Garner vs. Comboys (W) 32-13-34-10 17/978 Charle Garner vs. Comboys (W) 32-13-34-10 17/978 Charle Garner vs. Comboys (W						
9/19/13 LeSean M.Coy at Redskins IW 31-184-34-11 19/19-34-1 1					The state of the s	
9/9/13 LeSean McCoy at Redskins W 31-184-34-1 10/5/97 Ricky Watters vs. Redskins W 31-104-13-2 11/2/212 Byce Brown*1 vs. Panthers (I.) - first start 19-178-65-2 21/1/96 Ricky Watters at Cowboys I. 29-104-11-0 11/2/212 11/5/12 LeSean McCoy at Saints (I.) 19-178-65-2 12/1/96 Ricky Watters vs. Combus W 29-104-11-0 11/2/210 11/2/211 LeSean McCoy at Saints (II) 29-110-22-0 10/13/96 Ricky Watters at Comboys W 25-173-69-1 11/2/211 LeSean McCoy at Giants W 23-113-60-0 10/13/96 Ricky Watters at Gomboys W 27-110-11-0 11/2/211 LeSean McCoy at Giants W 23-113-60-0 9/15/96 Ricky Watters at Falcons W 27-110-11-0 11/2/211 LeSean McCoy at Giants W 23-113-60-0 9/15/96 Ricky Watters vs. Cowboys W 27-153-52-1 11/2/211 LeSean McCoy at Giants W 28-124-21-1 11/2/210 LeSean McCoy at Giants W 28-124-21-1 11/2/210 LeSean McCoy at Giants W 10-130-35-1 10/8/95 Ricky Watters vs. Cowboys W 30-185-24-2 21/19/96 Ricky Watters vs. Cowboys W 30-185-24-2 11/2/249-1 10/8/95 Ricky Watters vs. Cowboys W 30-185-24-2 11/2/249-1 10/8/95 Ricky Watters vs. Cowboys W 30-185-34-2 21/19/96 Ricky Watters vs. Cowboys W 30-185-34-2 21/19/96 Ricky Watters vs. Cowboys W 30-185-34-2 21/19/96 Ricky Watters vs. Cowboys W 30-185-34-2 21/19/96 Ricky Watters vs. Cowboys W 30-185-34-2 21/19/96 Ricky Watters vs. Cowboys W 30-185-34-2 21/19/96 Ricky Watters vs. Cowboys W 30-185-34-2 21/19/96 Ricky Watters vs. Cowboys W 30-185-34-2 21/19/96 Ricky Watters vs. Redskins W 30-12-42-20 11/2/96 Ricky Watters vs. Redskins W 30-12-42-20 11/2/96 Ricky Watters vs. Redskins W 30-12-42-20 11/2/96 Ricky Watters vs. Redskins W 30-12-42-20 11/2/96 Ricky Watters vs. Redskins W 30-12-42-20 11/2/96 Ricky Watters vs. Redskins W 30-12-42-20 11/2/96 Ricky Watters vs. Redskins W 30-12-42-20 11/2/96 Ricky Watters						
12/2/12 Byce Brown* at Cowboys L 24-169-39-2 915/97 Ricky Watters w. Giants W 29-106-11-0 11/26/12 LeSean McCoy vs. Giants W 23-123-34-0 97/91/2 LeSean McCoy vs. Giants W 23-123-34-0 97/91/2 LeSean McCoy vs. Giants W 23-123-34-0 17/20/11 LeSean McCoy vs. Giants W 23-123-34-0 17/20/11 LeSean McCoy vs. Jets W 23-112-34-0 17/20/11 LeSean McCoy vs. Jets W 23-113-60-0 17/20/11 LeSean McCoy vs. Giants W 23-113-60-0 17/20/11 LeSean McCoy vs. Goards W 23-113-60-0 17/20/11 LeSean McCoy vs. Goards W 23-113-60-0 17/20/11 LeSean McCoy vs. Goards W 24-112-61-1 17/20/11 LeSean McCoy vs. Goards W 24-112-61-1 17/20/11 LeSean McCoy vs. Goards W 24-112-61-1 17/20/11 LeSean McCoy vs. Giants L 24-128-21-1 17/20/10 LeSean McCoy vs. Giants W 15-122-49-1 17/21/10 LeSean McCoy vs. Giants W 15-122-49-1 17/21/10 LeSean McCoy vs. Giants W 15-124-91-1 17/21/10 LeSean McCoy vs. Giants W 15-101-03-03-1 17/21/10 LeSean McCoy vs. Giants W 15-101-03-03-1 17/21/10 LeSean McCoy vs. Giants W 16-110-30-31-1 17/21/10 LeSean McCoy vs. Giants W 16-110-30-31-1 17/21/10 LeSean McCoy vs. Giants W 16-110-30-31-1 17/21/10 LeSean McCoy vs. Giants W 16-110-30-31-1 17/21/10 LeSean McCoy vs. Giants W 16-110-30-31-1 17/21/10 LeSean McCoy vs. Giants W 16-110-30-31-1 17/21/10 LeSean McCoy vs. Giants W 16-110-30-31-1 17/21/10 LeSean McCoy vs. Giants W 16-110-30-31-1 17/21/10 LeSean McCoy vs. Giants W 16-110-30-31-1 17/21/10 LeSean McCoy vs. Giants W 16-110-30-31-1 17/21/10 LeSean McCoy vs. Giants W 16-110-30-31-1 17/21/10 LeSean McCoy vs. Giants W 16-110-30-31-1 17/21/10 LeSean McCoy vs. Giants W 16-110-30-31-1 17/21/10 LeSean McCoy vs. Giants W 16-110-30-31-1 17/21/10 LeSean McCoy vs. Giants						
11/26/12 Byce Brown*ys Panthers (L) - first start 19-178-651-2 12/1/96 Ricky Watters st. Giants (W) 29-104-11-0 17/1/97 12-5ean McCoy vs. Giants (W) 23-123-34-0 10/2095 Ricky Watters at Giants (W) 27-110-11-0 17/1/97 12-5ean McCoy vs. Jets (W) 18-102-33-3 9/22/96 Ricky Watters at Giants (W) 27-110-11-0 17/1/97 12-5ean McCoy vs. Jets (W) 18-102-33-3 9/22/96 Ricky Watters at Giants (W) 27-110-11-0 17/1/97 12-5ean McCoy vs. Jets (W) 30-185-34-2 17/1/97 17/1/97 12-5ean McCoy vs. Jets (W) 30-185-34-2 17/1/97 17/1/97 12-5ean McCoy vs. Giants (L) 24-128-11 17/1/97 12-5ean McCoy vs. Giants (W) 15-122-69+1 17/1/97 12-5ean McCoy vs. Giants (W) 15-122-69+1 17/1/97 12-5ean McCoy vs. Giants (W) 15-122-69+1 10/8/95 Ricky Watters at Giants (W) 25-132-25-2 17/1/97 12-5ean McCoy vs. Giants (W) 15-122-69+1 10/8/95 Ricky Watters at Giants (W) 25-132-25-2 17/1/97 12-5ean McCoy vs. Giants (W) 15-122-69+1 10/8/95 Ricky Watters at Giants (W) 25-132-25-2 17/1/97 17/1/10 12-5ean McCoy vs. Giants (W) 15-122-69+1 10/8/95 Ricky Watters at Giants (W) 25-132-25-2 17/1/97 17/1/10 12-5ean McCoy vs. Giants (W) 15-122-69+1 10/8/95 Ricky Watters at Giants (W) 25-132-25-2 17/1/97 17/						
9/30/12 LeSean McCoy vs. Giants [W] 23-123-34-0 10/20/96 Ricky Watters vs. Dolphins [W] 27-110-11-12/18/11 LeSean McCoy vs. Jets (W] 18-102-331-3 9/22/96 Ricky Watters at Falcons (W] 27-110-11/18/11 LeSean McCoy vs. Jets (W] 18-102-331-3 9/22/96 Ricky Watters at Falcons (W] 27-110-11/18/11 LeSean McCoy vs. Cowboys (W] 32-113-60-0 9/15/96 Ricky Watters vs. Lions (W] 27-113-61-1 27-110/16/11 LeSean McCoy vs. Cowboys (W] 33-112-15-1 10/16/11 LeSean McCoy vs. Cowboys (W] 33-112-15-1 10/16/11 LeSean McCoy vs. Giants (L] 24-128-21-1 10/16/11 LeSean McCoy vs. Giants (L] 24-128-21-1 10/16/11 LeSean McCoy vs. Giants (W] 15-122-491-1 10/16/95 Ricky Watters vs. Cowboys (W] 33-112-15-1 10/16/11 LeSean McCoy vs. Giants (W] 15-122-491-1 10/16/95 Ricky Watters vs. Redskins (W] 30-122-14-1 10/16/95 Ricky Watters vs. Redskins (W] 30-122-14-1 10/16/95 Ricky Watters vs. Redskins (W] 30-122-14-1 10/16/95 Ricky Watters vs. Redskins (W] 30-122-14-1 10/16/95 Ricky Watters vs. Redskins (W] 30-122-14-1 10/16/95 Ricky Watters vs. Redskins (W] 30-122-14-1 10/16/95 Ricky Watters vs. Redskins (W] 30-122-14-1 10/16/95 Ricky Watters vs. Redskins (W] 30-122-14-1 10/16/95 Ricky Watters vs. Redskins (W] 30-122-14-1 10/16/95 Ricky Watters vs. Redskins (W] 31-13-301-1 10/16/95 Ricky Watters vs. Redskins (W] 31-13-301-1 10/16/95 Ricky Watters vs. Redskins (W] 31-13-301-1 10/16/95 Ricky Watters vs. Redskins (W] 31-13-301-1 10/16/95 Ricky Watters vs. Redskins (W] 31-13-301-1 10/16/95 Ricky Watters vs. Saints (W] 31-13-301-1 10/16/95 Ricky Watters vs. Saints (W] 31-13-301-1 10/16/95 Ricky Watters vs. Saints (W] 31-13-301-1 10/16/95 Ricky Watters vs. Saints (W] 31-13-301-1 10/16/95 Ricky Watters vs. Redskins (W] 31-13-301-1 10/16/95 Ricky Watters vs. Redskins (W] 31-13-301-1 10/16/95 Ricky Watters vs. Redskins (W] 31-13-13-10-1 10/16/95 Rick	11/26/12	Bryce Brown* vs. Panthers (L) - first start	19-178-65t-2	12/1/96		29-104-11-0
19/712 LeSean McCoy at Browns W 20-110-22-0 10/13/95 Ricky Watters at Giants W 27-110-11-0 10/13/11 LeSean McCoy at Giants W 23-113-60-0 9/15/96 Ricky Watters at Giants W 25-121-52-1 10/20/11 LeSean McCoy at Giants W 23-113-60-0 9/15/96 Ricky Watters at Giants W 27-153-52-1 32-11 32-	11/5/12	LeSean McCoy at Saints (L)	19-119-34-0	11/3/96		24-116-17-1
12/18/11 LeSean McCoy vs. Jets [W] 23-113-60-0 9/15/96 Ricky Watters vs. Lions [W] 27-153-52-1 10/20/11 LeSean McCoy vs. Cowboys [W] 23-113-60-0 9/15/96 Ricky Watters vs. Lions [W] 27-153-52-1 10/30/11 LeSean McCoy vs. Cowboys [W] 23-113-60-0 9/15/96 Ricky Watters vs. Lions [W] 27-153-52-1 10/30/11 LeSean McCoy vs. Giants [L] 24-128-21-1 11/26/95 Ricky Watters at Redskins [W] 23-124-25-2 10/30/51 Ricky Watters at Redskins [W] 23-124-25-2 10/30/55		LeSean McCoy vs. Giants (W)		10/20/96		25-173-49t-1
11/20/11 LeSean McCoy at Giants [W] 33-113-60-0 9/15/9k Ricky Watters vs. Lions [M] 32-112-15-1 10/30/11 LeSean McCoy vs. Cowboys [W] 33-112-15-1 10/16/11 LeSean McCoy vs. Giants [L] 28-126-21-1 11/26/95 Ricky Watters at Redskins [W] 25-124-25-2 17/27/10 LeSean McCoy vs. Giants [L] 26-128-21-1 10/16/95 Ricky Watters at Redskins [W] 30-122-14-1 10/16/95 Ricky Watters at Redskins [W] 30-122-14-1 10/16/95 Ricky Watters at Redskins [W] 30-122-14-1 10/16/95 Ricky Watters at Redskins [W] 30-122-14-1 10/16/95 Ricky Watters at Redskins [W] 30-122-14-1 10/16/95 Ricky Watters at Redskins [W] 30-122-14-1 10/16/95 Ricky Watters at Redskins [W] 30-122-14-1 10/16/95 Ricky Watters at Redskins [W] 30-122-14-1 10/16/95 Ricky Watters at Redskins [W] 30-122-14-1 10/16/95 Ricky Watters at Redskins [W] 30-122-14-1 10/16/95 Ricky Watters at Redskins [W] 30-122-14-1 10/16/95 Ricky Watters at Redskins [W] 30-122-14-1 10/16/95 Ricky Watters at Redskins [W] 30-122-14-1 10/16/95 Ricky Watters at Redskins [W] 30-122-14-1 10/16/95 Ricky Watters at Redskins [W] 30-122-14-1 10/16/95 Ricky Watters at Giants [W] 30-122-14-1 10/16/95 Ricky Watters at Redskins [W] 30-122-14-1 10/16/95 Ricky Watters at Redskins [W] 30-122-14-1 10/16/95 Ricky Watters at Redskins [W] 30-122-14-1 10/16/95 Ricky Watters at Redskins [W] 30-122-14-1 10/16/95 Ricky Watters at Redskins [W] 30-122-14-1 10/16/95 Ricky Watters at Giants [W] 30-122-14-1 10/16/95 Ricky Watters at Giants [W] 30-122-14-1 10/16/96 Ricky Watters at Redskins [W] 30-122-14-1 10/16/96 Ricky Watters at Redskins [W] 30-122-14-1 10/16/96 Ricky Watters at Redskins [W] 30-122-12-1 10/16/96 Ricky Watters at Redskins [W] 30-122-12-1 10/16/96 Ricky Watters at Redskins [W] 30-122-12-1 10/16/96 Ricky Watters at Redskins [W] 30-122-12-1 10/16/96 Ricky Watters at Giants [W] 30-122-12-1 10/16/96						
10/30/11 LeSean McCoy vs. Cowboys [W] 30-185-34-2 21/10/5 Ricky Watters vs. Cowboys [W] 33-112-15-10/16/11 LeSean McCoy at Redskins [W] 28-128-21-1 10/16/95 Ricky Watters at Glants [W] 30-122-14-1 10/16/95 Ricky Watters at Glants [W] 30-122-14-1 10/16/95 Ricky Watters at Glants [W] 30-122-14-1 10/16/95 Ricky Watters at Glants [W] 30-122-14-1 10/16/95 Ricky Watters at Glants [W] 30-122-14-1 10/16/95 Ricky Watters at Glants [W] 30-122-14-1 10/16/95 Ricky Watters vs. Redskins [W] 79-120-55t-3 12/12/10 LeSean McCoy at Cowboys [W] 16-19-66-0 10/16/94 Charlie Garner* vs. Redskins [W] 91-120-55t-3 12/16/10 LeSean McCoy at Cowboys [W] 16-119-56-1 17/16/91 LeSean McCoy at Lions [W] 11-109-50t-1 17/16/91 LeSean McCoy a						
10/14/11 LeSean McCoy at Redskins (W) 28-126-21-1 11/26/95 Ricky Watters at Redskins (W) 30-122-14-1 9/11/11 LeSean McCoy at Rams (W) 15-122-491-1 10/8/95 Ricky Watters at Giants (W) 30-122-14-1 9/11/11 LeSean McCoy at Rams (W) 15-122-491-1 10/8/95 Ricky Watters at Giants (W) 30-122-14-1 10/8/95 Ricky Watters at Giants (W) 30-122-14-1 10/8/95 Ricky Watters at Giants (W) 30-122-14-1 10/8/95 Ricky Watters at Giants (W) 30-122-14-1 10/8/95 Ricky Watters at Giants (W) 31-129-24-1 10/8/95 Ricky Watters at Giants (W) 31-129-24-1 10/8/95 Ricky Watters at Giants (W) 31-129-24-1 10/8/95 Ricky Watters at Giants (W) 31-129-24-1 10/8/95 Ricky Watters at Giants (W) 31-129-24-1 10/8/95 Ricky Watters at Giants (W) 31-129-24-1 10/8/95 Ricky Watters at Giants (W) 31-129-24-1 10/8/95 Ricky Watters at Giants (W) 31-129-24-1 10/8/95 Ricky Watters at Giants (W) 31-129-24-1 10/8/95 Ricky Watters at Giants (W) 31-129-24-1 10/8/95 Ricky Watters at Giants (W) 31-129-24-1 10/8/95 Ricky Watters at Giants (W) 31-129-24-1 10/8/95 Ricky Watters at Giants (W) 31-129-24-1 10/8/95 Ricky Watters at Giants (W) 31-129-24-1 10/8/95 Ricky Watters at Giants (W) 31-129-24-1 10/8/95 Ricky Watters at Giants (W) 31-129-24-1 10/8/95 Ricky Watters at Giants (W) 31-129-24-1 10/8/95 Ricky Watters at Giants (W) 31-129-24-1 10/9/94 Ricky Watters at Giants (W) 31-129-24-1 10/9/94 Ricky Watters at Giants (W) 31-129-24-1 10/9/94 Ricky Watters at Giants (W) 31-129-24-1 10/9/94 Ricky Watters at Giants (W) 31-129-24-1 10/9/94 Ricky Watters at Giants (W) 31-129-24-1 10/9/94 Ricky Watters at Giants (W) 31-129-24-1 10/9/94 Ricky Watters at Giants (W) 31-129-24-1 10/9/94 Ricky Watters at Redskins (W) 31-129-24-1 10/9/94 Ricky Watters at Redskins (W) 31-129-24-1 10/9/94 Ricky Watters at Redskins (W) 31-129-24-1 10/9/94 Ricky Watters at Redskins (W)						
9/25/11 LeSean McCoy vs. Giants (L) 24-128-21-1 10/15/95 Ricky Watters at Giants (W) 30-122-14-1 9/11/11 LeSean McCoy at Rams (W) 15-122-49t.1 10/8/95 Ricky Watters vs. Redskins (W) 72-139-24-0 12/12/10 LeSean McCoy at Cowboys (W) 16-149-56-0 10/8/95 Charlie Garner vs. Redskins (W) 79-120-55t-3 11/21/10 LeSean McCoy at Cowboys (W) 16-149-56-0 10/8/95 Charlie Garner vs. Redskins (W) 28-122-12-0 11/21/10 LeSean McCoy at Lions (W) 11-109-50t-1 10/2/94 Charlie Garner at 4'gers (W) 16-111-28t-21-0 19/13/10 Jerome Harrison at Redskins (W) 11-103-31-0 12/13/92 Herschel Walker vs. Giants (W) 21-105-16-1 19/13/10 Michael Vick (OBI vs. Packers (L) 11-103-31-0 12/6/92 Herschel Walker vs. Giants (W) 23-111-18-1 11/27/08 Brian Westbrook at Ediants (W) 22-167-39t-2 11/22/92 Herschel Walker at Seahawks (W) OT 23-111-18-1 12/29/07 Brian Westbrook vs. Giants (W) 22-16-39t-2 11/22/92 Herschel Walker vs. Giants (W) 26-12-30-2 11/11/107 <td></td> <td></td> <td></td> <td>1</td> <td></td> <td></td>				1		
12/19/10 LeSean McCoy at Cowboys (W) 16-149-56-0 10/8/95 Chartie Garner vs. Redskins (W) 0T 9-120-55t-3 12/19/10 LeSean McCoy at Cowboys (W) 16-149-56-0 10/8/95 Chartie Garner* vs. Redskins (W) 18-111-50t-1 10/2/94 Chartie Garner* at 4/9ers (W) 16-111-28t-2 11/19/10 LeSean McCoy at Lions (W) 16-120-46t-3 12/2/92 Heath Sherman at Saints (W) 21-105-16-1 12/9/10 Michael Vick (BB) vs. Packers (L) 11-103-31-0 12/19/92 Herschel Walker vs. Giants (W) 16-104-38-0 12/19/92 Herschel Walker vs. Giants (W) 16-104-38-0 12/19/92 Herschel Walker at Seahawks (W) 0T 23-111-18-1 12/2/98 Brian Westbrook vs. Cardinals (W) 22-110-17-2 11/2/98 Brian Westbrook vs. Falcons (W) 22-167-39t-2 10/25/92 Herschel Walker at Seahawks (W) 0T 23-111-30-1 12/19/10 Herschel Walker vs. Cardinals (W) 17-109-30t-1 19/2/90 Herschel Walker vs. Cardinals (W) 20-112-36-0 19/3/92 Herschel Walker vs. Cardinals (W) 20-112-36-0 19/3/92 Herschel Walker vs. Cardinals (W) 20-112-36-0 19/3/92 Herschel Walker vs. Cardinals (W) 28-115-20-0 19/3/92 Herschel Walker vs. Cardinals (W) 28-115-20-0 11/4/90 Herschel Walker vs. Cardinals (W) 28-115-20-0 11/4/90 Herschel Walker vs. Cardinals (W) 28-115-20-0 11/4/90 Herschel Walker vs. Cardinals (W) 28-115-20-0 11/4/90 Herschel Walker vs. Cardinals (W) 28-115-20-0 11/4/90 Herschel Walker vs. Cardinals (W) 28-115-20-0 11/4/90 Herschel Walker vs. Cardinals (W) 28-115-20-0 11/4/90 Herschel Walker vs. Cardinals (W) 28-115-20-0 11/4/90 Herschel Walker vs. Cardinals (W) 28-115-20-0 11/4/90 Herschel Walker vs. Cardinals (W) 28-115-20-0 11/4/90 Herschel Walker vs. Cardinals (W) 28-115-20-0 11/4/90 Herschel Walker vs. Cardinals (W) 28-112-30-0 11/4/90 Herschel Walker vs. Cardinals (W) 28-112-30-0 11/4/90 Herschel Walker vs. Cardinals (W) 28-112-30-0 11/4/90 Herschel Walker vs. Cardinals (W) 28-124-32-0 11/4/90 Herschel Walker v						
LeSean McCoy at Cowboys [W]					The state of the s	
11/12/10						
11/15/10						
9/19/10 LeSean McCoy at Lions [W] 16-120-46t-3 12/27/92 Herschel Walker vs. Giants [W] 16-104-38-0 9/12/10 Michael Vick (QBI vs. Packers [L] 11-103-31-0 12/13/92 Herschel Walker at Seahawks [W] OT 23-111-18-1 12/7/08 Brian Westbrook at Giants [W] 33-131-30t-1 12/6/92 Hadall Cunningham vs. Vikings [W] 12-121-30-2 10/26/08 Brian Westbrook vs. Falcons [W] 22-167-39t-2 10/25/92 Herschel Walker vs. Cardinals [W] 20-112-36-0 12/9/07 Brian Westbrook vs. Giants [L] 17-100-21-0 9/6/92 Herschel Walker at Cardinals [W] 28-115-20-0 11/18/07 Brian Westbrook vs. Dolphins [W] 32-148-36-0 11/12/90 Herschel Walker vs. Saints [W] 26-112-32-0 11/14/07 Brian Westbrook at Redskins [W] 20-100-13-1 11/4/90 Heath Sherman vs. Redskins [W] 35-124-22-0 11/13/07 Brian Westbrook at Saints [L] 17-103-17-0 9/23/90 Anthony Toney at Rams [W] 24-103-20-0 9/23/07 Brian Westbrook at Saints [L] 13-116-62t-2 11/27/86 Keith Byars* vs. Cardinals [W] 23-102-22-0 <t< td=""><td></td><td>The state of the s</td><td></td><td></td><td></td><td></td></t<>		The state of the s				
12/7/08		LeSean McCoy at Lions (W)				16-104-38-0
11/27/08	9/12/10	Michael Vick (QB) vs. Packers (L)	11-103-31-0	12/13/92	Herschel Walker at Seahawks (W) 0T	23-111-18-1
10/26/08				1		
12/23/07 Brian Westbrook vs. Giants (W) 17-100-21-0 9/13/92 Herschel Walker at Cardinals (W) 28-115-20-0 12/9/07 Brian Westbrook vs. Giants (L) 20-116-21-0 9/6/92 Herschel Walker vs. Saints (W) 26-112-32-0 11/18/07 Brian Westbrook vs. Dolphins (W) 32-148-36-0 11/12/90 Heath Sherman vs. Redskins (W) 35-124-22-0 11/14/07 Brian Westbrook at Bedskins (W) 20-100-13-1 11/14/90 Randall Cunningham vs. Patriots (W) 24-113-17-0 9/33/07 Brian Westbrook at Giants (L) 17-103-17-0 9/23/90 Anthony Toney at Rams (W) 24-103-20-0 1/13/07 Brian Westbrook at Saints (L) 13-116-62t-2 11/2/96 Keith Byars vs. Bills (W) 23-102-22-0 1/13/07 Brian Westbrook at Cowboys (W) 26-122-16-0 11/16/86 Randall Cunningham vs. Lions (L) 24-103-20-0 11/19/06 Brian Westbrook at Cotts (L) 12-14-9-1 12/7/86 Keith Byars vs. Cardinals (T) OT 24-123-36-1 11/19/06 Brian Westbrook at Cotts (L) 20-124-21-1 11/16/86 Randall Cunningham vs. Lions (W) 36-122-102-10 11/19/0						
12/9/07						
11/18/07 Brian Westbrook vs. Dolphins (W) 32-148-36-0 11/12/90 Heath Sherman vs. Redskins (W) 35-124-22-0 11/11/07 Brian Westbrook at Redskins (W) 20-100-13-1 11/14/90 Randall Cunningham vs. Patriots (W) 8-124-52t-1 19/30/07 Correll Buckhalter at Giants (L) 17-103-17-0 9/23/90 Anthony Toney at Rams (W) 24-103-20-0 9/23/07 Brian Westbrook at Saints (L) 13-116-62t-2 12/27/87 Keith Byars vs. Bills (W) 23-102-22-0 1/13/07 Brian Westbrook at Saints (L) 13-116-62t-2 12/27/87 Keith Byars vs. Bills (W) 23-102-22-0 1/7/07 Brian Westbrook at Cowboys (W) 26-122-16-0 11/12/86 Randall Cunningham vs. Lions (L) 14-110-20-0 11/26/06 Brian Westbrook at Cotts (L) 20-124-21-1 12/22/85 Earnest Jackson at Vikings (W) 25-106-59-2 11/19/06 Brian Westbrook at Buccaneers (L) 13-101-23-0 10/13/85 Earnest Jackson vs. Cardinals (W) 27-103-13-0 10/22/06 Brian Westbrook at 49ers (W) 8-117-71t-2 12/19/82 Wilbert Montgomery vs. Diters (W) 17-147-90t-3						
11/11/07 Brian Westbrook at Redskins (W) 20-100-13-1 11/4/90 Randall Cunningham vs. Patriots (W) 8-124-52t-1 10/14/07 Brian Westbrook at Jets (W) 20-120-22-0 11/4/90 Heath Sherman vs. Patriots (W) 24-113-17-0 9/30/07 Correll Buckhalter at Giants (L) 17-103-17-0 9/23/90 Anthony Toney at Rams (W) 24-103-20-0 1/13/07 Brian Westbrook vs. Lions (W) 14-110-25t-2 12/27/87 Keith Byars vs. Bills (W) 23-102-22-0 1/7/07 Brian Westbrook vs. Giants (W) 20-141-49-1 12/7/86 Keith Byars vs. Cardinals (T) OT 24-123-36-1 1/7/07 Brian Westbrook at Cowboys (W) 26-122-16-0 11/16/86 Randall Cunningham vs. Lions (W) OT 24-123-36-1 11/19/06 Brian Westbrook at Cowboys (W) 26-122-16-0 11/16/86 Randall Cunningham vs. Lions (W) OT 24-123-36-1 11/19/06 Brian Westbrook at Cotts (L) 20-124-1-1 12/2/85 Earnest Jackson at Vikings (W) 25-106-59-2 11/19/06 Brian Westbrook at Buccaneers (L) 13-101-23-0 11/17/85 Earnest Jackson at Vikings (W) 27-103-13-0 10						
10/14/07 Brian Westbrook at Jets (W) 20-120-22-0 11/4/90 Heath Sherman vs. Patriots (W) 24-113-17-0 9/30/07 Correll Buckhalter at Giants (L) 17-103-17-0 9/23/90 Anthony Toney at Rams (W) 24-103-20-0 9/23/07 Brian Westbrook vs. Lions (W) 14-110-25t-2 12/27/87 Keith Byars vs. Bills (W) 23-102-22-0 11/10/07 Brian Westbrook at Saints (L) 13-116-62t-2 11/29/87 Anthony Toney at Patriots (W) 0T 24-123-36-1 11/20/08 Brian Westbrook at Cowboys (W) 26-122-16-0 11/16/86 Brian Westbrook vs. Giants (L) 20-124-21-1 12/22/85 Earnest Jackson at Vikings (W) 25-106-59-2 11/19/06 Brian Westbrook vs. Redskins (W) 22-113-21-0 10/13/85 Earnest Jackson at Cardinals (W) 34-162-51t-1 11/27/05 Brian Westbrook at Buccaneers (L) 13-101-23-0 12/9/84 Wilbert Montgomery vs. Patriots (W) 17-147-90t-3 12/10/304 Brian Westbrook vs. Rackers (W) 20-120-27t-1 12/6/81 Wilbert Montgomery vs. Giants (L) 27-116-13-0 11/19/40 Brian Westbrook vs. Giants (W) 17-117-50-0 11/19/08 Brian Westbrook vs. Giants (W) 17-119-50-0 11/19/80 Brian Westbrook vs. Giants (W) 17-119-50-0 11/19/80 Brian Westbrook vs. Giants (W) 17-119-50-0 11/19/80 Brian Westbrook vs. Giants (W) 17-119-50-0 11/19/80 Brian Westbrook vs. Giants (W) 17-119-50-0 11/19/80 Brian Westbrook vs. Giants (W) 17-119-50-0 11/8/81 Wilbert Montgomery vs. Giants (W) 22-119-21-1 10/26/03 Correll Buckhalter vs. Cowboys (W) 13-115-64t-1 10/25/81 Wilbert Montgomery vs. Buccaneers (W) 22-119-12-1 10/26/03 Duce Staley vs. Cardinals (W) 31-135-13-0 1/11/81 Wilbert Montgomery vs. Patriots (W) 22-119-12-1 10/28/02 Duce Staley vs. Cardinals (W) 31-135-13-0 1/11/81 Wilbert Montgomery vs. Patriots (W) 22-119-12-1 10/28/02 Duce Staley vs. Cardinals (W) 31-135-13-0 1/11/81 Wilbert Montgomery vs. Patriots (W) 22-194-55-1 10/28/02 Duce Staley vs. Giants (W) 31-135-13-0 1/11/81 Wilbert Montgomery vs. Vs. Cowboys (W)		· · · · · · · · · · · · · · · · · · ·				
9/30/07 Correll Buckhalter at Giants (L) 17-103-17-0 9/23/90 Anthony Toney at Rams (W) 24-103-20-0 9/23/07 Brian Westbrook vs. Lions (W) 14-110-25t-2 12/27/87 Keith Byars vs. Bills (W) 23-102-22-0 1/13/07 Brian Westbrook at Saints (L) 13-116-62t-2 11/29/87 Anthony Toney at Patriots (W) OT 24-123-36-1 1/7/07 Brian Westbrook vs. Giants (W) 20-141-49-1 12/7/86 Keith Byars vs. Bills (W) 7 11/25/06 Brian Westbrook vs. Cardinals (W) 26-122-16-0 11/16/86 Randall Cunningham vs. Lions (L) 14-110-20-0 11/19/06 Brian Westbrook at Cotts (L) 20-124-21-1 12/22/85 Earnest Jackson at Vikings (W) 25-106-59-2 11/19/06 Brian Westbrook vs. Redskins (W) 22-113-21-0 10/13/85 Earnest Jackson vs. Cardinals (W) 34-162-51t-1 11/12/06 Brian Westbrook at 49ers (W) 8-117-71t-2 12/9/84 Wilbert Montgomery vs. Dilers (W) 17-147-90t-3 12/11/05 Ryan Moats* vs. Giants (L) OT 11-14-40t-2 12/20/81 Wilbert Montgomery vs. Cardinals (W) 13-108-41-1 11/27/05 <td></td> <td></td> <td></td> <td>1</td> <td></td> <td></td>				1		
9/23/07 Brian Westbrook vs. Lions (W) 14-110-25t-2 12/27/87 Keith Byars vs. Bills (W) 23-102-22-0 1/13/07 Brian Westbrook at Saints (L) 13-116-62t-2 11/29/87 Anthony Toney at Patriots (W) OT 24-123-36-1 1/7/07 Brian Westbrook at Cowboys (W) 20-141-49-1 12/27/86 Keith Byars* vs. Cardinals (T) OT 24-127-32-0 11/26/06 Brian Westbrook at Cotts (L) 20-124-21-1 11/16/86 Randall Cunningham vs. Lions (L) 14-110-20-0 11/19/06 Brian Westbrook at Cotts (L) 20-124-21-1 12/22/85 Earnest Jackson at Vikings (W) 25-106-59-2 11/19/06 Brian Westbrook vs. Redskins (W) 22-113-21-0 10/13/85 Earnest Jackson at Cardinals (W) 34-162-51t-1 10/22/06 Brian Westbrook at Buccaneers (L) 13-101-23-0 10/13/85 Earnest Jackson vs. Cardinals (W) 27-103-13-0 10/22/06 Brian Westbrook at 49ers (W) 8-117-71t-2 12/9/84 Wilbert Montgomery vs. Dilers (W) 17-147-90t-3 11/12/05 Ryan Moats* vs. Giants (L) OT 11-114-40t-2 12/20/81 Wilbert Montgomery vs. Cardinals (W) 13-108-41-1 <tr< td=""><td></td><td></td><td></td><td></td><td></td><td></td></tr<>						
1/13/07 Brian Westbrook at Saints (L) 13-116-62t-2 11/29/87 Anthony Toney at Patriots (W) 0T 24-123-36-1 1/7/07 Brian Westbrook vs. Giants (W) 20-141-49-1 12/7/86 Keith Byars* vs. Cardinals (T) 0T 24-127-32-0 12/25/06 Brian Westbrook at Cowboys (W) 26-122-16-0 11/16/86 Randall Cunningham vs. Lions (L) 14-110-20-0 11/19/06 Brian Westbrook vs. Titans (L) 22-102-27-0 11/17/85 Earnest Jackson at Vikings (W) 25-106-59-2 11/12/06 Brian Westbrook vs. Redskins (W) 22-113-21-0 10/13/85 Earnest Jackson vs. Cardinals (W) 27-103-13-0 10/22/06 Brian Westbrook at Buccaneers (L) 13-101-23-0 12/9/84 Wilbert Montgomery vs. Patriots (W) 19-100-14-1 9/24/06 Brian Westbrook at 49ers (W) 8-117-71t-2 12/19/82 Wilbert Montgomery vs. Oilers (W) 17-147-90t-3 11/27/05 Brian Westbrook vs. Packers (W) 20-120-27t-1 12/6/81 Wilbert Montgomery vs. Gaints (L) 27-116-13-0 10/3/04 Brian Westbrook vs. Giants (W) 17-119-50-0 11/15/81 Wilbert Montgomery vs. Cotts (W) 22-115-13-2 <td></td> <td></td> <td></td> <td></td> <td></td> <td></td>						
1/7/07 Brian Westbrook vs. Giants (W) 20-141-49-1 12/7/86 Keith Byars* vs. Cardinals (T) OT 24-127-32-0 12/25/06 Brian Westbrook at Cowboys (W) 26-122-16-0 11/16/86 Randall Cunningham vs. Lions (L) 14-110-20-0 11/26/06 Brian Westbrook at Colts (L) 20-124-21-1 12/22/85 Earnest Jackson at Vikings (W) 25-106-59-2 11/19/06 Brian Westbrook vs. Redskins (L) 22-102-27-0 11/17/85 Earnest Jackson at Cardinals (W) 34-162-51t-1 11/12/06 Brian Westbrook vs. Redskins (W) 22-113-21-0 10/13/85 Earnest Jackson vs. Cardinals (W) 27-103-13-0 10/22/06 Brian Westbrook at Buccaneers (L) 13-101-23-0 12/9/84 Wilbert Montgomery vs. Patriots (W) 19-100-14-1 9/24/06 Brian Westbrook at 49ers (W) 8-117-71t-2 12/19/82 Wilbert Montgomery vs. Oilers (W) 17-147-90t-3 11/27/05 Ryan Moats* vs. Giants (L) OT 11-114-40t-2 12/20/81 Wilbert Montgomery vs. Cardinals (W) 13-108-41-1 11/27/05 Brian Westbrook vs. Packers (W) 20-120-27t-1 11/26/81 Wilbert Montgomery vs. Giants (L) 27-116-13-0				1	•	
11/26/06 Brian Westbrook at Colts (L) 20-124-21-1 12/22/85 Earnest Jackson at Vikings (W) 25-106-59-2 11/19/06 Brian Westbrook vs. Titans (L) 22-102-27-0 11/17/85 Earnest Jackson at Cardinals (W) 34-162-51t-1 11/12/06 Brian Westbrook vs. Redskins (W) 22-113-21-0 10/13/85 Earnest Jackson vs. Cardinals (W) 27-103-13-0 10/22/06 Brian Westbrook at Buccaneers (L) 13-101-23-0 12/9/84 Wilbert Montgomery vs. Patriots (W) 19-100-14-1 9/24/06 Brian Westbrook at 49ers (W) 8-117-71t-2 12/19/82 Wilbert Montgomery vs. Oilers (W) 17-147-90t-3 12/11/05 Ryan Moats* vs. Giants (L) OT 11-114-40t-2 12/20/81 Wilbert Montgomery vs. Cardinals (W) 13-108-41-1 11/27/05 Brian Westbrook vs. Packers (W) 20-120-27t-1 12/6/81 Wilbert Montgomery vs. Giants (L) 27-116-13-0 10/3/04 Brian Westbrook vs. Giants (W) 17-119-50-0 11/12/81 Wilbert Montgomery vs. Colts (W) 22-115-13-2 1/11/04 Donovan McNabb vs. Packers (W) 11-107-41-0 11/8/81 Wilbert Montgomery vs. Colts (W) 22-119-12-1 10/26/03 Correll Buckhalter vs. Jets (W) 15		Brian Westbrook vs. Giants (W)	20-141-49-1			
11/19/06 Brian Westbrook vs. Titans (L) 22-102-27-0 11/17/85 Earnest Jackson at Cardinals (W) 34-162-51t-1 11/12/06 Brian Westbrook vs. Redskins (W) 22-113-21-0 10/13/85 Earnest Jackson vs. Cardinals (W) 27-103-13-0 10/22/06 Brian Westbrook at Buccaneers (L) 13-101-23-0 12/9/84 Wilbert Montgomery vs. Patriots (W) 19-100-14-1 9/24/06 Brian Westbrook at 49ers (W) 8-117-71t-2 12/19/82 Wilbert Montgomery vs. Oilers (W) 17-147-90t-3 12/11/05 Ryan Moats* vs. Giants (L) OT 11-114-40t-2 12/20/81 Wilbert Montgomery vs. Cardinals (W) 13-108-41-1 11/27/05 Brian Westbrook vs. Packers (W) 20-120-27t-1 12/6/81 Wilbert Montgomery vs. Giants (L) 27-116-13-0 10/3/04 Brian Westbrook vs. Giants (W) 17-119-50-0 11/12/81 Wilbert Montgomery vs. Giants (L) 25-102-24-0 9/12/04 Brian Westbrook vs. Giants (W) 17-119-50-0 11/15/81 Wilbert Montgomery vs. Colts (W) 22-115-13-2 1/11/04 Donovan McNabb vs. Packers (W) 11-107-41-0 11/8/81 Wilbert Montgomery at Cardinals (W) 20-118-23-0 12/8/03 Correll Buckhalter vs. Jets (W)	12/25/06	Brian Westbrook at Cowboys (W)	26-122-16-0	11/16/86	Randall Cunningham vs. Lions (L)	14-110-20-0
11/12/06 Brian Westbrook vs. Redskins (W) 22-113-21-0 10/13/85 Earnest Jackson vs. Cardinals (W) 27-103-13-0 10/22/06 Brian Westbrook at Buccaneers (L) 13-101-23-0 12/9/84 Wilbert Montgomery vs. Patriots (W) 19-100-14-1 9/24/06 Brian Westbrook at 49ers (W) 8-117-71t-2 12/19/82 Wilbert Montgomery vs. Oilers (W) 17-147-90t-3 12/11/05 Ryan Moats* vs. Giants (L) OT 11-114-40t-2 12/20/81 Wilbert Montgomery vs. Cardinals (W) 13-108-41-1 11/27/05 Brian Westbrook vs. Packers (W) 20-120-27t-1 12/6/81 Wilbert Montgomery vs. Cardinals (W) 13-108-41-1 10/3/04 Brian Westbrook vs. Giants (W) 22-119-29-0 11/22/81 Wilbert Montgomery vs. Giants (L) 25-102-24-0 9/12/04 Brian Westbrook vs. Giants (W) 17-119-50-0 11/15/81 Wilbert Montgomery vs. Colts (W) 22-115-13-2 1/11/04 Donovan McNabb vs. Packers (W) 11-107-41-0 11/8/81 Wilbert Montgomery vs. Colts (W) 20-118-23-0 12/7/03 Correll Buckhalter vs. Cowboys (W) 13-115-64t-1 10/25/81 Wilbert Montgomery vs. Buccaneers (W) 22-119-12-1 10/26/03 Correll Buckhalter vs. Jets (W) <td></td> <td></td> <td>20-124-21-1</td> <td></td> <td>Earnest Jackson at Vikings (W)</td> <td>25-106-59-2</td>			20-124-21-1		Earnest Jackson at Vikings (W)	25-106-59-2
10/22/06 Brian Westbrook at Buccaneers (L) 13-101-23-0 12/9/84 Wilbert Montgomery vs. Patriots (W) 19-100-14-1 9/24/06 Brian Westbrook at 49ers (W) 8-117-71t-2 12/19/82 Wilbert Montgomery vs. Oilers (W) 17-147-90t-3 12/11/05 Ryan Moats* vs. Giants (L) OT 11-114-40t-2 12/20/81 Wilbert Montgomery vs. Cardinals (W) 13-108-41-1 11/27/05 Brian Westbrook vs. Packers (W) 20-120-27t-1 12/6/81 Wilbert Montgomery vs. Giants (L) 27-116-13-0 10/3/04 Brian Westbrook vs. Giants (W) 22-119-29-0 11/22/81 Wilbert Montgomery vs. Giants (L) 25-102-24-0 9/12/04 Brian Westbrook vs. Giants (W) 17-119-50-0 11/15/81 Wilbert Montgomery vs. Colts (W) 22-115-13-2 1/11/04 Donovan McNabb vs. Packers (W) 11-107-41-0 11/8/81 Wilbert Montgomery vs. Colts (W) 20-118-23-0 12/7/03 Correll Buckhalter vs. Cowboys (W) 13-115-64t-1 10/25/81 Wilbert Montgomery vs. Buccaneers (W) 22-119-12-1 10/26/03 Correll Buckhalter vs. Jets (W) 15-100-21-2 9/17/81 Wilbert Montgomery vs. Patriots (W) 27-125-15-0 11/17/02 Duce Staley vs. Cardinals (W)				1		
9/24/06 Brian Westbrook at 49ers (W) 8-117-71t-2 12/19/82 Wilbert Montgomery vs. Oilers (W) 17-147-90t-3 12/11/05 Ryan Moats* vs. Giants (L) OT 11-114-40t-2 12/20/81 Wilbert Montgomery vs. Cardinals (W) 13-108-41-1 11/27/05 Brian Westbrook vs. Packers (W) 20-120-27t-1 12/6/81 Wilbert Montgomery vs. Giants (L) 27-116-13-0 10/3/04 Brian Westbrook at Bears (W) 22-119-29-0 11/22/81 Wilbert Montgomery vs. Giants (L) 25-102-24-0 9/12/04 Brian Westbrook vs. Giants (W) 17-119-50-0 11/15/81 Wilbert Montgomery vs. Colts (W) 22-115-13-2 1/11/04 Donovan McNabb vs. Packers (W) 11-107-41-0 11/8/81 Wilbert Montgomery vs. Colts (W) 20-118-23-0 12/7/03 Correll Buckhalter vs. Cowboys (W) 13-115-64t-1 10/25/81 Wilbert Montgomery vs. Buccaneers (W) 22-119-12-1 10/26/03 Correll Buckhalter vs. Jets (W) 15-100-21-2 9/17/81 Wilbert Montgomery at Bills (W) 27-125-15-0 11/17/02 Duce Staley at Seahawks (W) 21-100-21t-1 9/13/81 Wilbert Montgomery vs. Cowboys (W) 18-137-41-0						
12/11/05 Ryan Moats* vs. Giants (L) OT 11-114-40t-2 12/20/81 Wilbert Montgomery vs. Cardinals (W) 13-108-41-1 11/27/05 Brian Westbrook vs. Packers (W) 20-120-27t-1 12/6/81 Wilbert Montgomery vs. Giants (L) 27-116-13-0 10/3/04 Brian Westbrook at Bears (W) 22-119-29-0 11/22/81 Wilbert Montgomery vs. Giants (L) 25-102-24-0 9/12/04 Brian Westbrook vs. Giants (W) 17-119-50-0 11/15/81 Wilbert Montgomery vs. Colts (W) 22-115-13-2 1/11/04 Donovan McNabb vs. Packers (W) 11-107-41-0 11/8/81 Wilbert Montgomery at Cardinals (W) 20-118-23-0 12/7/03 Correll Buckhalter vs. Cowboys (W) 13-115-64t-1 10/25/81 Wilbert Montgomery vs. Buccaneers (W) 22-119-12-1 10/26/03 Correll Buckhalter vs. Jets (W) 15-100-21-2 9/17/81 Wilbert Montgomery at Bills (W) 27-125-15-0 12/8/02 Duce Staley at Seahawks (W) 21-100-21t-1 9/13/81 Wilbert Montgomery vs. Patriots (W) 18-137-41-0 11/17/02 Duce Staley vs. Giants (W) 31-135-13-0 1/11/81 Wilbert Montgomery vs. Cowboys (W) 26-194-55-1 10/28/02 Duce Staley vs. Giants (W) 24-126						
11/27/05 Brian Westbrook vs. Packers (W) 20-120-27t-1 12/6/81 Wilbert Montgomery at Redskins (L) 27-116-13-0 10/3/04 Brian Westbrook at Bears (W) 22-119-29-0 11/22/81 Wilbert Montgomery vs. Giants (L) 25-102-24-0 9/12/04 Brian Westbrook vs. Giants (W) 17-119-50-0 11/15/81 Wilbert Montgomery vs. Colts (W) 22-115-13-2 1/11/04 Donovan McNabb vs. Packers (W) 11-107-41-0 11/8/81 Wilbert Montgomery at Cardinals (W) 20-118-23-0 12/7/03 Correll Buckhalter vs. Cowboys (W) 13-115-64t-1 10/25/81 Wilbert Montgomery vs. Buccaneers (W) 22-119-12-1 10/26/03 Correll Buckhalter vs. Jets (W) 15-100-21-2 9/17/81 Wilbert Montgomery at Bills (W) 27-125-15-0 12/8/02 Duce Staley at Seahawks (W) 21-100-21t-1 9/13/81 Wilbert Montgomery vs. Patriots (W) 18-137-41-0 11/17/02 Duce Staley vs. Cardinals (W) 31-135-13-0 1/11/81 Wilbert Montgomery vs. Cowboys (W) 26-194-55-1 10/28/02 Duce Staley vs. Giants (W) 24-126-23-0 9/14/80 Wilbert Montgomery at Vikings (W) 20-169-72t-2						
10/3/04 Brian Westbrook at Bears (W) 22-119-29-0 11/22/81 Wilbert Montgomery vs. Giants (L) 25-102-24-0 9/12/04 Brian Westbrook vs. Giants (W) 17-119-50-0 11/15/81 Wilbert Montgomery vs. Colts (W) 22-115-13-2 1/11/04 Donovan McNabb vs. Packers (W) 11-107-41-0 11/8/81 Wilbert Montgomery at Cardinals (W) 20-118-23-0 12/7/03 Correll Buckhalter vs. Cowboys (W) 13-115-64t-1 10/25/81 Wilbert Montgomery vs. Buccaneers (W) 22-119-12-1 10/26/03 Correll Buckhalter vs. Jets (W) 15-100-21-2 9/17/81 Wilbert Montgomery at Bills (W) 27-125-15-0 12/8/02 Duce Staley at Seahawks (W) 21-100-21t-1 9/13/81 Wilbert Montgomery vs. Patriots (W) 18-137-41-0 11/17/02 Duce Staley vs. Cardinals (W) 31-135-13-0 1/11/81 Wilbert Montgomery vs. Cowboys (W) 26-194-55-1 10/28/02 Duce Staley vs. Giants (W) 24-126-23-0 9/14/80 Wilbert Montgomery at Vikings (W) 20-169-72t-2		The state of the s				
9/12/04 Brian Westbrook vs. Giants (W) 17-119-50-0 11/15/81 Wilbert Montgomery vs. Colts (W) 22-115-13-2 1/11/04 Donovan McNabb vs. Packers (W) 11-107-41-0 11/8/81 Wilbert Montgomery at Cardinals (W) 20-118-23-0 12/7/03 Correll Buckhalter vs. Cowboys (W) 13-115-64t-1 10/25/81 Wilbert Montgomery vs. Buccaneers (W) 22-119-12-1 10/26/03 Correll Buckhalter vs. Jets (W) 15-100-21-2 9/17/81 Wilbert Montgomery at Bills (W) 27-125-15-0 12/8/02 Duce Staley at Seahawks (W) 21-100-21t-1 9/13/81 Wilbert Montgomery vs. Patriots (W) 18-137-41-0 11/17/02 Duce Staley vs. Cardinals (W) 31-135-13-0 1/11/81 Wilbert Montgomery vs. Cowboys (W) 26-194-55-1 10/28/02 Duce Staley vs. Giants (W) 24-126-23-0 9/14/80 Wilbert Montgomery vs. Cowboys (W) 20-169-72t-2				1		
1/11/04 Donovan McNabb vs. Packers (W) 11-107-41-0 11/8/81 Wilbert Montgomery at Cardinals (W) 20-118-23-0 12/7/03 Correll Buckhalter vs. Cowboys (W) 13-115-64t-1 10/25/81 Wilbert Montgomery vs. Buccaneers (W) 22-119-12-1 10/26/03 Correll Buckhalter vs. Jets (W) 15-100-21-2 9/17/81 Wilbert Montgomery at Bills (W) 27-125-15-0 12/8/02 Duce Staley at Seahawks (W) 21-100-21t-1 9/13/81 Wilbert Montgomery vs. Patriots (W) 18-137-41-0 11/17/02 Duce Staley vs. Cardinals (W) 31-135-13-0 1/11/81 Wilbert Montgomery vs. Cowboys (W) 26-194-55-1 10/28/02 Duce Staley vs. Giants (W) 24-126-23-0 9/14/80 Wilbert Montgomery at Vikings (W) 20-169-72t-2						
12/7/03 Correll Buckhalter vs. Cowboys (W) 13-115-64t-1 10/25/81 Wilbert Montgomery vs. Buccaneers (W) 22-119-12-1 10/26/03 Correll Buckhalter vs. Jets (W) 15-100-21-2 9/17/81 Wilbert Montgomery at Bills (W) 27-125-15-0 12/8/02 Duce Staley at Seahawks (W) 21-100-21t-1 9/13/81 Wilbert Montgomery vs. Patriots (W) 18-137-41-0 11/17/02 Duce Staley vs. Cardinals (W) 31-135-13-0 1/11/81 Wilbert Montgomery vs. Cowboys (W) 26-194-55-1 10/28/02 Duce Staley vs. Giants (W) 24-126-23-0 9/14/80 Wilbert Montgomery at Vikings (W) 20-169-72t-2						
10/26/03 Correll Buckhalter vs. Jets (W) 15-100-21-2 9/17/81 Wilbert Montgomery at Bills (W) 27-125-15-0 12/8/02 Duce Staley at Seahawks (W) 21-100-21t-1 9/13/81 Wilbert Montgomery vs. Patriots (W) 18-137-41-0 11/17/02 Duce Staley vs. Cardinals (W) 31-135-13-0 1/11/81 Wilbert Montgomery vs. Cowboys (W) 26-194-55-1 10/28/02 Duce Staley vs. Giants (W) 24-126-23-0 9/14/80 Wilbert Montgomery at Vikings (W) 20-169-72t-2						
12/8/02 Duce Staley at Seahawks (W) 21-100-21t-1 9/13/81 Wilbert Montgomery vs. Patriots (W) 18-137-41-0 11/17/02 Duce Staley vs. Cardinals (W) 31-135-13-0 1/11/81 Wilbert Montgomery vs. Cowboys (W) 26-194-55-1 10/28/02 Duce Staley vs. Giants (W) 24-126-23-0 9/14/80 Wilbert Montgomery at Vikings (W) 20-169-72t-2						
11/17/02 Duce Staley vs. Cardinals (W) 31-135-13-0 1/11/81 Wilbert Montgomery vs. Cowboys (W) 26-194-55-1 10/28/02 Duce Staley vs. Giants (W) 24-126-23-0 9/14/80 Wilbert Montgomery at Vikings (W) 20-169-72t-2				1		
	11/17/02					26-194-55-1
* - denotes rookie <u>; Underline</u> - denotes playoff game	10/28/02	Duce Staley vs. Giants (W)	24-126-23-0	9/14/80	Wilbert Montgomery at Vikings (W)	20-169-72t-2
					* - denotes rookie <u>; Underline</u> - denote	s playoff game

ALL-TIME 100-YARD RUSHING GAMES

	-	
<u>Date</u>	Player/Opponent/Result	Att-Yds-LG-TD
12/2/79	Wilbert Montgomery vs. Lions (W)	22-108-20-1 9-137-80-0
11/25/79	Leroy Harris at Packers (W) Wilbert Montgomery vs. Cardinals (W)	26-118-52-0
11/18/79 11/12/79	Wilbert Montgomery at Cowboys (W)	25-127-37t-1
11/4/79	Wilbert Montgomery vs. Browns (L)	30-197-62t-1
10/14/79	Wilbert Montgomery at Cardinals (W)	25-117-13-1
10/7/79	Wilbert Montgomery vs. Redskins (W)	22-127-24-3
9/23/79	Wilbert Montgomery at Giants (W)	29-126-12-0
12/17/78	Wilbert Montgomery vs. Giants (W)	25-130-47-2
12/17/78	Mike Hogan vs. Giants (W)	22-100-18-0
12/3/78	Wilbert Montgomery at Vikings (L)	24-115-36-1
10/15/78	Wilbert Montgomery vs. Redskins (W)	25-125-24-1
10/1/78	Wilbert Montgomery at Colts (W)	25-144-14-1
9/24/78	Wilbert Montgomery vs. Dolphins (W)	25-111-12-0
9/17/78	Wilbert Montgomery at Saints (W)	18-104-19-0
12/18/77	Wilbert Montgomery* vs. Jets (W)	22-103-27-2
10/9/77	Herb Lusk at Giants (W)	17-117-70-2
12/12/76	Tom Sullivan vs. Seahawks (W)	23-121-26-2
12/12/76	Mike Hogan* vs. Seahawks (W)	19-104-18-0
9/27/76	Mike Hogan* vs. Redskins (L) OT	22-100-32-0
11/25/73	Tom Sullivan vs. Giants (W)	32-156-27-1
10/7/73	Tom Sullivan at Bills (L)	26-155-30-0
10/7/73 9/23/73	Norm Bulaich at Bills (L) Tom Sullivan at Giants (T)	13-104-20-0
12/21/69	Cyril Pinder at 49ers (L)	18-100-14-1 25-128-29-1
12/21/69	Tom Woodeshick vs. Redskins (L)	20-102-21-0
11/16/69	Tom Woodeshick vs. Rams (L)	25-130-21-1
12/8/68	Tom Woodeshick vs. Saints (W)	18-122-30-1
9/22/68	Tom Woodeshick vs. Giants (L)	15-129-54-1
10/29/67	Tom Woodeshick vs. Cowboys (W)	20-101-26-1
10/8/67	Tom Woodeshick at Falcons (W)	20-129-41-1
12/18/66	Tom Woodeshick at Redskins (W)	27-105-21-2
12/4/66	Jack Concannon vs. Steelers (W)	15-129-29-1
10/23/66	Timmy Brown at Giants (W)	21-100-24-0
9/18/66	Izzy Lang vs. Falcons (W)	16-114-39-1
11/28/65	Timmy Brown at Cardinals (W)	18-180-43-1
11/7/65	Timmy Brown at Browns (L)	16-186-54-1
11/22/64	Earl Gros vs. Cardinals (L)	21-103-22-0
11/15/64	Earl Gros at Cowboys (W)	16-118-47-0
10/18/64	Ollie Matson at Giants (W)	19-100-54-2
10/11/64	Timmy Brown at Redskins (L)	14-101-36-2
10/4/64 10/4/64	Timmy Brown vs. Steelers (W) Earl Gros vs. Steelers (W)	16-116-33-0 19-129-47-0
11/25/62	Timmy Brown vs. Cowboys (W)	17-127-47-0
10/23/60	Clarence Peaks at Browns (W)	13-102-57-0
11/1/59	Bill Barnes vs. Redskins (W)	13-163-61-1
10/25/59	Bill Barnes at Cardinals (W)	23-111-22-2
11/29/53	Don Johnson* at Giants (L)	13-121-63-1
11/15/53	Don Johnson* vs. Colts (W)	11-100-66-2
12/2/51	Frank Ziegler at Redskins (W)	20-136-28-0
11/19/50	Frank Ziegler vs. Cardinals (L)	18-113-52-0
11/12/50	Steve Van Buren at Redskins (W)	23-108-23-1
10/15/50	Toy Ledbetter* at Colts (W)	23-107-14-1
10/7/50	Frank Ziegler vs. Rams (W)	17-106-38-1
12/18/49	Steve Van Buren at Rams (W)	31-196-49-0
11/27/49	Steve Van Buren vs. Steelers (W)	27-205-41-0
11/20/49	Steve Van Buren vs. NY Bulldogs (W)	35-174-38-2
10/30/49	Steve Van Buren at Steelers (W)	17-103-31-2
10/23/49	Bosh Pritchard vs. Redskins (W) Steve Van Buren at Lions (W)	11-128-77-1
10/3/49 11/21/48	Steve Van Buren at Lions (W) Steve Van Buren vs. Redskins (W)	33-135-12-2 29-171-21-1
11/41/40	Steve vali buleli vs. Neuskilis (VV)	Z/-1/1-Z1-1

11/14/48 11/7/48	Steve Van Buren vs. Boston Yanks (W) Steve Van Buren at Giants (W)	16-137-28-0 25-143-20-2 22-109-21-1
10/31/48	Steve Van Buren at Steelers (W)	
11/2/47	Steve Van Buren at Redskins (W)	17-138-37-2
10/19/47	Steve Van Buren at Steelers (L)	21-133-45-0
10/5/47	Steve Van Buren vs. Giants (W)	16-105-28-0
11/24/46	Steve Van Buren vs. Redskins (L)	25-130-58-0
12/9/45	Steve Van Buren vs. Boston Yanks (W)	22-100-29-3
12/2/45	Steve Van Buren at Giants (L)	19-100-32-2
11/18/45	Steve Van Buren vs. Steelers (W)	19-107-24-2
11/11/45	Steve Van Buren vs. Giants (W)	19-129-28-2
11/5/44	Steve Van Buren* at Tigers (W)	12-129-70-2
11/28/43	Jack Hinkle at Redskins (W)	26-117-14-1
11/21/43	Jack Hinkle vs. Lions (W)	13-132-56-1
11/15/42	Bosh Pritchard* at Dodgers (W)	14-104-26-0
9/13/36	Swede Hanson vs. Giants (W)	15-107-NA-0
11/11/34	Swede Hanson vs. Dodgers (L)	17-118-NA-0
11/6/34	Swede Hanson vs. Reds (W)	18-190-NA-2
9/16/34	Swede Hanson at Packers (L)	13-116-NA-1

^{* -} denotes rookie<u>: Underline</u> - denotes playoff game

MOST 100-YARD RUSHING GAMES, Career *includes playoff games MOST 200-YARD RUSHING GAMES, Career 1t. LeSean McCoy, Duce Staley and Steve Van Buren . . 1 MOST 100-YARD RUSHING GAMES, Season 4. LeSean McCoy (2011) 6 Brian Westbrook (2007) 6 Brian Westbrook (2006) 6 Wilbert Montgomery (1978) 6 *regular season only

ALL-TIME 100 YARD RECEIVING GAMES

Palayer/Deponent/Result Yds. (Rec., TD) 7/24/10 DoSoan Jackson at Japuars (W) 133 (4, 1) 12/23/18 Zach Ertz v. Erans (W) 110 (12, 2) 1/9/10 DoSoan Jackson at Japuars (W) 135 (4, 1) 1/9/10 DoSoan Jackson at Japuars (W) 135 (4, 1) 1/9/10 DoSoan Jackson at Japuars (W) 136 (4, 1) 1/9/10 DoSoan Jackson at Japuars (W) 140 (6, 1) 1/9/1							
12/23/18 Zach Ertz vs. Tavans [W]							
127/6/18 Ashon Jeffery at LA Rams (W) 160 (8, 0) 127/7/9 Brent Celek ItEU vs. Broncos (W) 121 (4, 1) 10/21/18 Zach Ertz vs. Vikings (L) 138 (9, 0) 12/13/9 DeSoan Jackson vs. Avers (W) 178 (4, 1) 10/13/18 Zach Ertz vs. Titans (L) 128 (10, 0) 11/13/9 DeSoan Jackson at Giants (W) 178 (4, 1) 10/13/9 Zach Ertz vs. Titans (L) 112 (10, 0) 11/13/9 DeSoan Jackson at Bears (W) 10/16, 1) 11/13/9 DeSoan Jackson at Bears (W) 14/2 (6, 2) 21/14/17 Zach Ertz (Ert Rams (L) 100 (6, 0) 9/27/9 DeSoan Jackson vs. Chiefs (W) 14/2 (6, 2) 21/14/17 Zach Ertz (ETt LVS. Cowboys (W) 139 (13, 2) 11/13/9 Desoan Jackson vs. Saints (L) 10/4 (8, 1) 11/13/9 Desoan Jackson vs. Saints (L) 12/2 (4, 2) 11/13/9 Desoan Jackson vs. Saints (L) 10/4 (8, 1) 11/13/9 Desoan Jackson vs. Saints (L) 10/4 (8, 1) 11/13/9 Desoan Jackson vs. Saints (L) 10/4 (8, 1) 11/13/9 Desoan Jackson vs. Saints (L) 10/4 (8, 1) 11/13/9 Desoan Jackson vs. Saints (L) 10/4 (8, 1) 11/13/9 Desoan Jackson vs. Saints (L) 10/4 (8, 1) 11/13/9 Desoan Jackson vs. Saints (L) 10/4 (8, 1) 11/13/9 Desoan Jackson vs. Saints (L) 11/13/9 Desoan Jackson vs. Saints (L) 11/13/9 Desoan Jackson vs. Saints (L) 11/13/9 Desoan Jackson vs. Saints (L) 11/13/9 Desoan Jackson vs. Chiefs (W) 11/14/9 Desoan Matthews vs. Redoktins (L) 15/4 (8, 1) 11/13/9 Desoan Jackson vs. Cherbody (L) 11/14/9 Desoan Matthews vs. Redoktins (L) 15/4 (8, 1) 11/13/9 Desoan Jackson vs. Cherbody (L) 11/14/9 Desoan Matthews vs. Cardinais (L) 15/4 (8, 1) 11/13/9 Desoan Jackson vs. Cardinais (L) 15/4 (8, 1) 11/13/9 Desoan Jackson vs. Cardinais (L) 15/4 (8, 1) 11/13/9 Desoan Jackson vs. Cardinais (L) 15/4 (8, 1) 15/4 (8, 1) 15/4 (8, 1) 15/4 (8, 1) 15/4 (8, 1) 15/4 (8, 1) 15/4 (8, 1) 15/4 (8, 1) 15/4 (8, 1) 15/4 (8, 1) 15/4 (8, 1) 15/4 (8, 1) 15/4 (8, 1) 15/4 (8, 1) 15/4 (8, 1) 15/4 (8, 1) 15/4 (8, 1) 15/4 (8, 1) 1							
1711/18 Zach Ertz v.S. Cowboys (L) 145 (14, 2) 1728/09 DeSean Jackson vs. Glainst (W) 178 (6, 1) 107/18 Zach Ertz vs. Vikings (L) 110 (10, 1) 1172/09 DeSean Jackson at Bloars (W) 178 (6, 1) 179/19 Zach Ertz vs. Vikings (L) 110 (10, 1) 1172/09 DeSean Jackson at Bloars (W) 178 (6, 1) 179/19 279/19 DeSean Jackson vs. Chiefs (W) 156 (8, 0) 179/19							
19/2/11/8 Zach Ertz vs. Panthers (LI 138 (Pt.) 11/2/2079 DeSean Jackson at Glants (WI 179 (A) 19/30/18 Zach Ertz at Titans (LI 110 (In) 11/2/2079 DeSean Jackson at Glants (WI 179 (A) 19/30/18 Zach Ertz at Titans (LI 105 (B, I) 10/11/09 Jason Avant at Chargers (LI 14/2 (C.) 10/11/07 Jason Avant at Chargers (LI 14/2 (C.) 10/11/07 Jason Avant at Chargers (LI 14/2 (C.) 10/11/07 Jason Avant at Chargers (LI 14/2 (C.) 10/11/07 Jason Avant at Chargers (LI 14/2 (C.) 10/11/07 Jason Avant at Chargers (LI 14/2 (C.) 10/11/07 Jason Avant at Chargers (LI 14/2 (C.) 10/11/07 Jason Avant at Chargers (LI 14/2 (C.) 10/11/07 Jason Avant at Chargers (LI 14/2 (C.) 10/11/07 Jason Avant at Chargers (LI 14/2 (C.) 10/11/07 Jason Avant at Chargers (LI 10/2 (C.) 10/11/07 Jason Avant at Chargers (LI 10/2 (C.)							
10/7/18 Zach Ertz st. Vikings (L) 110 (10,1) 11/22/09 SeSan Jackson at Bears (W) 1078, 11 17/20/09 17/15/09 39/30/18 Alshon Jeffery at Titans (L) 12 (10,0) 17/15/09 Jersemy Maclin* vs. Buccaneers (W) 142 (6, 2) 24/18 Corey Clement* vs. Patriots 100 (6, 0) 9/27/09 Brent Cleck (TEI vs. Chiefs (W) 147 (6, 1) 17/27/17 Torrey Smith at LA Rams (W) 100 (6, 0) 9/27/09 Brent Cleck (TEI vs. Shints (L) 10 (8, 0) 17/27/09 Per met Cleck (TEI vs. Shints (L) 10 (6, 1) 17/27/09 Per met Cleck (TEI vs. Shints (L) 10 (6, 1) 17/27/09 Per met Cleck (TEI vs. Shints (L) 10 (6, 1) 17/27/09 Per met Cleck (TEI vs. Shints (L) 10 (6, 1) 17/27/09 Per met Cleck (TEI vs. Shints (L) 10 (6, 1) 17/27/09 Per met Cleck (TEI vs. Shints (L) 10 (6, 1) 17/27/09 Per met Cleck (TEI vs. Shints (L) 10 (6, 1) 17/27/09 Per met Cleck (TEI vs. Shints (L) 12 (10, 1) 17/27/09 Per met Cleck (TEI vs. Shints (L) 12 (10, 1) 17/27/09 Per met Cleck (TEI vs. Shints (L) 12 (10, 1) 17/27/09 Per met Cleck (TEI vs. Shints (L) 12 (10, 1) 17/27/09 Per met Cleck (TEI vs. Shints (L) 12 (10, 1) 17/27/09 Per met Cleck (TEI vs. Shints (L) 12 (10, 1) 17/27/09 Per met Cleck (TEI vs. Shints (L) 12 (10, 1) 17/27/09 Per met Cleck (TEI vs. Shints (L) 12 (10, 1) 17/27/09 Per met Cleck (TEI vs. Shints (L) 12 (10, 1) 17/27/09 Per met Cleck (TEI vs. Shints (L) 12 (10, 1) 17/27/09 Per met Cleck (TEI vs. Shints (L) 12 (10, 1) 17/27/09 Per met Cleck (TEI vs. Shints (L) 12 (10, 1) 17/27/09 Per met Cleck (TEI vs. Shints (L) 12 (10, 1) 17/27/09 Per met Cleck (TEI vs. Shints (L) 12 (10, 1) 17/27/09 Per met Cleck (TEI vs. Shints (L) 12 (10, 1) 17/27/09 Per met Cleck (TEI vs. Shints (L) 12 (10, 1) 17/27/09 Per met Cleck (TEI vs. Shints (L) 12 (10, 1) 17/27/09 Per met Cleck (TEI vs. Shints (L) 12 (10, 1) 17/27/09 Per met Cleck (TEI vs. Shints (L) 12 (10, 1) 17/27/09 Per met Cleck (TEI vs.							
9/30/18 Zach Ertz at Titans IL 105 (8, 1) 1071/97 3-son Avant at Chargers (L) 156 (8, 0) 10/11/97 24/19 27/197 100 (4, 1) 10/11/97 27/199 27/199 27/199 10/11/97 27/199		-					
9/30/18 Alshon Jeffery at Titlans (L.) 105 (8,1) 107/19 Jersemy Maclin *v.s. Buccaneers (W) 142 (6,2) 12/10/17 Torrey Smith at LA Rams (W) 100 (6,0) 9/27/99 Brent Cetek (TE) vs. Chiefs (W) 104 (8,1) 12/3/17 Nelson Apholor at Seehawks (L.) 141 (7,1) 9/27/99 Brent Cetek (TE) vs. Shiris (L.) 104 (8,0) 11/3/3/17 Zach Ertz (TE) vs. Cowboys (W) 139 (13,2) 17/3/98 Brent Cetek (TE) vs. Shiris (L.) 104 (8,0) 12/11/10 Zach Ertz (TE) vs. Cowboys (W) 139 (13,2) 17/3/98 Brent Cetek (TE) vs. Shiris (L.) 102 (10,0) 12/11/10 Zach Ertz (TE) vs. Cowboys (W) 139 (13,2) 17/3/98 Brent Cetek (TE) vs. Shiris (L.) 12/2 (4,0) 12/11/10 Zach Ertz (TE) vs. Redskins (L.) 12/10,0 12/10/98 Brent Cetek (TE) vs. Shiris (L.) 12/2 (4,0) 12/2/11 Zach Ertz (TE) vs. Redskins (L.) 12/10,0 12/10/98 Bernt Cetek (TE) vs. Shiris (L.) 12/2 (4,0) 11/2/98 Brent Cetek (TE) vs. Shiris (L.) 12/2 (4,0) 11/2/98 Brent Cetek (TE) vs. Shiris (L.) 12/2 (4,0) 11/2/98 Brent Cetek (TE) vs. Shiris (L.) 12/2 (4,0) 11/2/98 Brent Cetek (TE) vs. Shiris (L.) 12/2 (4,0) 11/2/98 Brent Cetek (TE) vs. Shiris (L.) 12/2 (4,0) 11/2/98 Brent Cetek (TE) vs. Shiris (L.) 12/2 (4,0) 11/2/98 Brent Cetek (TE) vs. Shiris (L.) 11/2/98 Brent Cetek (TE) vs. Shiris (L.) 11/2/98 Brent Cetek (TE) vs. Shiris (L.) 11/2/98 Brent Cetek (TE) vs. Shiris (L.) 11/2/98 Brent Cetek (TE) vs. Chirals (L.) 11/2/99 11/2/98 Brent Cetek (TE) vs. Shiris (L.) 11/2/99 11/2/98 Brent Cetek (TE) vs. Chirals (L.) 11/2/99							
24/18 Corey Clement**s, Patriots 100 (4, nt 9/27/09 BoSaan Jackson vs. Chiefs (W) 104 (8, nt 12/3/17 Nelson Agholor at Seahawks (L) 141 (17, nt 9/20/09 Brent Celek (TEI vs. Schiefs (L) 104 (8, nt 17/14) 24ch Ertz (TEI vs. Readskins (L) 131 (10, nt 17/14) 24ch Ertz (TEI vs. Readskins (L) 121 (10, nt 17/14) 24ch Ertz (TEI vs. Readskins (L) 121 (10, nt 17/14) 24ch Ertz (TEI vs. Readskins (L) 121 (10, nt 17/14) 24ch Ertz (TEI vs. Readskins (L) 121 (10, nt 17/14) 24ch Ertz (TEI vs. Readskins (L) 121 (10, nt 17/14) 24ch Ertz (TEI vs. Readskins (L) 122 (13, nt 17/14) 24ch Ertz (TEI vs. Readskins (L) 122 (13, nt 17/14) 24ch Ertz (TEI vs. Readskins (L) 122 (13, nt 17/14) 24ch Ertz (TEI vs. Readskins (L) 122 (13, nt 17/14) 24ch Ertz (TEI vs. Readskins (L) 122 (13, nt 17/14) 24ch Ertz (TEI vs. Readskins (L) 122 (13, nt 17/14) 24ch Ertz (TEI vs. Readskins (L) 122 (13, nt 17/14) 24ch Ertz (TEI vs. Readskins (L) 122 (13, nt 17/14) 24ch Ertz (TEI vs. Readskins (L) 122 (13, nt 17/14) 24ch Ertz (TEI vs. Readskins (L) 122 (13, nt 17/14) 24ch Ertz (TEI vs. Readskins (L) 122 (13, nt 17/14) 24ch Ertz (TEI vs. Readskins (L) 126 (13, nt 17/14) 24ch Ertz (TEI vs. Readskins (L) 126 (13, nt 17/14) 24ch Ertz (TEI vs. Readskins (L) 126 (13, nt 17/14) 24ch Ertz (TEI vs. Readskins (L) 126 (13, nt 17/14) 24ch Ertz (TEI vs. Readskins (L) 126 (13, nt 17/14) 24ch Ertz (TEI vs. Readskins (L) 126 (13, nt 17/14) 24ch Ertz (TEI vs. Readskins (L) 126 (13, nt 17/14) 24ch Ertz (TEI vs. Readskins (L) 126 (13, nt 17/14) 24ch Ertz (TEI vs. Readskins (L) 126 (13, nt 17/14) 24ch Ertz (TEI vs. Readskins (L) 126 (13, nt 17/14) 24ch Ertz (TEI vs. Readskins (L) 126 (13, nt 17/14) 24ch Ertz (TEI vs. Readskins (L) 126 (13, nt 17/14) 24ch Ertz (TEI vs. Readskins (L) 126 (13, nt 17/14) 24ch Ertz (TEI vs. Readskins (L) 126 (13, nt 17/14) 24ch Ertz (TEI vs							
12/3/17 Nelson Agholor at Seahawks [L] 14.1 (7, 11 7/20/09 Breent Celek (TEL) vs. Seahars [L] 101 (4, 0, 1) 17/20/09 Desan Jackson vs. Saints [L] 101 (4, 0, 1) 17/20/19 Desan Jackson vs. Saints [L] 101 (4, 0, 1) 17/20/19 Desan Jackson vs. Saints [L] 102 (4, 0, 0, 0, 0, 0, 0, 0, 0, 0, 0, 0, 0, 0,	2/4/18	8			9/27/09	DeSean Jackson vs. Chiefs (W)	
1/26/17 Zach Ertz (TEI vs. Redskins I.) 139 10, 11 9/20/09 Seean Jackson vs. Saints II.) 101 16, 10 17/17 Zach Ertz (TEI vs. Redskins II.) 121 10, 01 12/15/08 Jach Ertz (TEI vs. Redskins II.) 12 11/16/10 Jach Ertz (TEI vs. Redskins II.) 15, 01 Jack Prz (TEI at Gainst (W) 15, 01 Jack Prz (TEI at Gainst (W) 15, 01 Jack Prz (TEI at Gainst (W) 15, 01 Jack Prz (TEI at Gainst (W) 15, 01 Jack Prz (TEI at Gainst (W) 15, 01 Jack Prz (TEI at Gainst (W) 15, 01 Jack Prz (TEI at Gainst (W) 15, 01 Jack Prz (TEI at Gainst (W) 15, 01 Jack Prz (TEI at Gainst (W) 15, 01 Jack Prz (TEI at Gainst (W) 15, 01 Jack Prz (TEI at Gainst (W) 15, 01 Jack Prz (TEI at Gainst (W) 15, 01 Jack Prz (TEI at Gainst (W) 15, 01 Jack Prz (TEI at Gainst (W) 15, 01 Jack Prz (TEI at Gainst (W) 15, 01 Jack Prz (TEI at Gainst (W) 16, 01 Jack Prz (TEI at Gainst (W) 13, 01 Jack Prz (TEI at Gainst (W) 13, 01 Jack Prz (TEI at Gainst (W) 10, 01 Jack Prz (TEI at Gainst (W) Jack Prz (TEI at Gainst (W) Jack Prz (TEI at Gainst (W)					9/27/09	Brent Celek (TE) vs. Chiefs (W)	
17/17/17 Zach Ertz (TEI vs. Cowboys (W) 139 (13, 2) 17/16/19 Jach Ertz (TEI vs. Redskins (L) 122 (4, 0) 127/16/19 Jach Ertz (TEI vs. Redskins (L) 126 (4, 1) 117/208 Jacon Avant vs. Browns (W) 101 (5, 0) 17/16/10 Jach Matthews vs. Browns (W) 114 (7, 1) 97/508 Desan Jackson **a Cowboys (L) 110 (6, 0) 17/26/15 Jordan Matthews vs. Redskins (L) 122 (1) 10/26/15 Jordan Matthews vs. Cardinals (L) 159 (8, 1) 17/208 Desan Jackson vs. Rams (W) 102 (2, 1) 17/208 Jordan Matthews vs. Cardinals (L) 159 (8, 1) 17/208 Desan Jackson vs. Rams (W) 104 (5, 0) 102 (8, 1) 17/208 Jordan Matthews vs. Cardinals (L) 136 (8, 1) 17/208 Jordan Matthews at Falcons (L) 102 (10, 0) 9/23/07 Kevin Curtis vs. Lions (W) 121 (5, 1) 17/207 Jordan Matthews at Cowboys (W) 133 (9, 1) 107/407 Jordan Matthews at Telcans (L) 105 (8, 1) 17/207 Jordan Matthews at Cowboys (W) 130 (8, 1) 17/207 Jordan Matthews at Telcans (L) 17/208 Jordan Matthews at Telcans (L) 17/208 Jordan Matthews at Packers (
12/11/16 2ach Ertz [TE] vs. Redskins [L] 112 [10, 0] 12/15/08 2aron Ayant vs. Browns [W] 101 [5, 0] 11/16/16 13/16 1							
9/25/16 Darren Sprolos (RB) vs. Steelers (W)							
19/11/16 Jordan Matthews vs. Browns W 122 13,01 9/708 DeSean Jackson* at Cowboys L 10 6,0 0 12/21/15 Zach Ertz ITEI st Glaints W 122 13,01 9/708 Dank Bathews vs. Redskins L 122 13,01 9/708 Dank Matthews vs. Redskins L 156 8,11 12/26/15 Jordan Matthews vs. Cardinals L 156 8,11 12/26/15 Jordan Matthews vs. Cardinals L 156 8,11 12/26/15 Jordan Matthews vs. Cardinals L 156 8,11 12/26/17 Kewin Curtis vs. Seahawks L 111 16,11 10/14/07 Kewin Curtis vs. Seahawks L 111 16,11 10/14/07 Kewin Curtis vs. Seahawks L 111 16,11 10/14/07 Kewin Curtis vs. Lons W 221 13,11							
1/2/26/15 Jordan Matthews vs. Redskins (L) 10k (6.1) 10k (6.1) 1/2/26/15 Jordan Matthews vs. Redskins (L) 10k (6.1) 1/2/26/15 Jordan Matthews vs. Redskins (L) 10k (6.1) 1/2/26/15 Jordan Matthews vs. Redskins (L) 10k (6.1) 1/2/26/15 Jordan Matthews vs. Redskins (L) 10k (6.1) 1/2/26/15 Jordan Matthews vs. Redskins (L) 159 (8.1) 1/2/26/17 Jordan Matthews at Cowboys (W) 133 (9.1) 1/2/26/17 Regige Brown at Vikings (W) 105 (8.0) 1/2/26/17 Regige Brown at Vikings (W) 121 (5.1) 1/2/26/17 Regige Brown at Vikings (W) 121 (5.1) 1/2/26/17 Regige Brown at Vikings (W) 121 (5.1) 1/2/26/17 Regige Brown at Vikings (W) 121 (5.1) 1/2/26/17 Regige Brown at Vikings (W) 121 (5.1) 1/2/26/17 Regige Brown at Vikings (W) 121 (5.1) 1/2/26/17 Regige Brown at Vikings (W) 121 (5.1) 1/2/26/17 Regige Brown at Vikings (W) 121 (5.1) 1/2/26/17 Regige Brown at Vikings (W) 121 (5.1) 1/2/26/17 Regige Brown at Vikings (W) 121 (5.1) 1/2/26/17 Regige Brown at Vikings (W) 121 (5.1) 1/2/26/17 Regige Brown at Vikings (W) 121 (5.1) 1/2/26/17 Regige Brown at Vikings (W) 121 (5.1) 1/2/26/17 Regige Brown at Saints (W) 121 (5.1) 1/2/26/17 Regige Brown at Saints (W) 121 (5.1) 1/2/26/17 Regige Brown at Saints (W) 121 (5.1) 1/2/26/17 Regige Brown at Saints (W) 121 (5.1) 1/2/26/17 Regige Brown at Saints (W) 121 (5.1) 1/2/26/17 Regige Brown at Saints (W) 121 (5.1) 1/2/26/17 Regige Brown at Saints (W) 121 (5.1) 1/2/26/17 Regige Brown at Saints (W) 121 (5.1) 1/2/26/17 Regige Brown at Saints (W) 121 (5.1) 1/2/26/17 Regige Brown at Saints (W) 121 (5.1) 1/2/26/17 Regige Brown at Saints (W) 121 (5.1) 1/2/26/17 Regige Brown at Saints (W) 121 (5.1) 1/2/26/17 Regige Brown at Saints (W) 121 (5.1) 1/2/26/17 Regige Brown at Saints (W) 121 (5.1) 1/2/26/17 Regige Brown at Saints (W) 121 (5.1) 1/2/26/17 Regige Brown at Saints (W) 121 (5.1) 1/2/26/17 Regig			-				
12/26/15 Zach Ertz (TEI vs. Redskins (L) 12/2 (13,0) 97/08 DeSean Jackson *vs. Rams (W) - first start 106 (6, 0) 12/20/15 Jordan Matthews vs. Redskins (L) 15/8 (8, 1) 12/20/17 Regige Brown at Vikings (W) 105 (8, 0) 101/18/15 Jordan Matthews at Cowboys (W) 133 (9, 1) 101/14/07 Regige Brown at Vikings (W) 121 (5, 1) 101/14/07 Regige Brown at Vikings (W) 121 (5, 1) 101/14/07 Regige Brown at Vikings (W) 121 (5, 1) 101/14/07 Regige Brown at Vikings (W) 121 (5, 1) 101/14/07 Regige Brown at Vikings (W) 121 (5, 1) 12/20/14 Zach Ertz (TE) at Redskins (L) 115 (15, 0) 9/23/07 Regige Brown at Vikings (W) 121 (5, 1) 12/20/14 Zach Ertz (TE) at Redskins (L) 115 (15, 0) 11/20/14 Jordan Matthews* at Packers (L) 107 (5, 1) 12/31/06 Matthews* at Packers (L) 107 (5, 1) 12/31/06 Matthews* at Packers (L) 107 (5, 1) 12/31/06 Matthews* at Packers (L) 107 (5, 1) 12/31/06 Matthews* at Packers (L) 107 (5, 1) 12/31/06 Matthews* at Packers (W) 156 (6, 2) 10/22/06 Stallworth vs. Redskins (W) 177 (7, 1) 11/20/14 Jeremy Maclin at Cardinals (L) 156 (8, 2) 10/22/06 Matthews* at Packers (W) 156 (8, 2) 10/22/06 Matthews* at Packers (W) 121 (3, 1) 11/20/14 Jeremy Maclin at Cardinals (L) 157 (10, 1) 10/20/06 Matthews* (RB) at Date (RB) at D							
12/26/15 Jordan Matthews vs. Redskins ILI 19/7/08 Greg Lewis vs. Rams IW 104 (6, 0) 17/20/15 Jordan Matthews vs. Cardinals ILI 134 (4, 0) 10/28/07 Regige Brown at Vikings IW 105 (8, 0) 11/3/15 Jordan Matthews at Cowboys (W 1331 91, 1) 10/14/07 Regige Brown at Vikings IW 121 (5, 1) 12/28/14 Jordan Matthews at Falcons ILI 101 (10, 0) 9/23/07 Revin Curtis vs. Lions IW 121 (5, 1) 12/28/14 Jordan Matthews at Falcons ILI 105 (8, 1) 17/27/14 Jeremy Maclin at Cowboys IW 105 (8, 1) 17/27/14 Jeremy Maclin at Cowboys IW 105 (8, 1) 17/20/14 Jordan Matthews* at Packers ILI 107 (5, 1) 17/20/14 Jordan Matthews* at Packers ILI 107 (5, 1) 17/20/14 Jordan Matthews* at Packers ILI 107 (5, 1) 17/20/14 Jordan Matthews* at Packers ILI 107 (5, 1) 17/20/14 Jordan Matthews* at Packers ILI 107 (5, 1) 17/20/16 Jordan Matthews* at Packers ILI 107 (5, 1) 17/20/14 Jordan Matthews* at Packers ILI 107 (5, 1) 17/20/16 Jordan Matthews* at Packers ILI 107 (5, 1) 17/20/16 Jordan Matthews* at Packers ILI 107 (5, 1) 17/20/16 Jordan Matthews* at Packers ILI 107 (5, 1) 17/20/16 Jordan Matthews* at Packers ILI 107 (5, 1) 17/20/16 Jordan Matthews* at Packers ILI 107 (5, 1) 17/20/16 Jordan Matthews* at Packers ILI 107 (5, 1) 17/20/16 Jordan Matthews* at Packers ILI 107 (5, 1) 17/20/16 Jordan Matthews* at Packers ILI 107 (5, 1) 17/20/16 Jordan Matthews* at Packers ILI 107 (5, 1) 17/20/16 Jordan Matthews* at Packers ILI 107 (5, 1) 17/20/16 Jordan Matthews* at Packers ILI 107 (5, 1) 17/20/16 Jordan Matthews* at Packers ILI 107 (2, 1) 107/20/16 Jordan Matthews* at Packers ILI 107 (2, 1) 107/20/16 Jordan Matthews* at Packers ILI 107 (2, 1) 107/20/16 Jordan Matthews* at Packers ILI 107 (2, 1) 107/20/16 Jordan Matthews* at Packers ILI 107 (2, 1) 107/20/16 Jordan Matthews* at Packers ILI 107 (2, 1) 107/20/16 Jordan Matthews* at Packers ILI 107 (2							
12/20/15 Jordan Matthews vs. Cardinals [L] 159 8,11 12/20/07 Revin Curtis vs. Seahawks [L] 111 6,11 11/15/15 Bernet Celek (TE Is vs. Dolphins It.] 133 9,1 10/14/07 Revin Curtis vs. Lions [W] 121 15,11 12/20/14 Jordan Matthews at Cowboys [W] 133 9,1 19/2/14/15 Jordan Matthews at Giants [W] 105 8,1 19/2/20/14 Jordan Matthews* at Giants [W] 115 15,11 12/20/14 Jordan Matthews* at Giants [W] 115 15,11 12/20/14 Jordan Matthews* at Cowboys [W] 188 0.1 11/3/07 Jordan Matthews* at Packers [U] 107 5,1 12/31/06 Jordan Matthews* vs. Panthers [W] 188 0.1 11/3/07 Jordan Matthews* vs. Panthers [W] 188 7.2 12/31/06 Jordan Matthews* vs. Panthers [W] 188 7.2 12/31/06 Jordan Matthews* vs. Panthers [W] 188 7.2 12/31/06 Jordan Matthews* vs. Panthers [W] 188 7.2 12/31/06 Jordan Matthews* vs. Panthers [W] 188 7.2 12/31/06 Jordan Matthews* vs. Panthers [W] 188 7.2 12/31/06 Jordan Matthews* vs. Panthers [W] 188 7.2 12/31/06 Jordan Matthews* vs. Panthers [W] 186 7.2 Jordan Matthews* vs. Panthers [W] 186 7.2 Jordan Matthews* vs. Panthers [W] 187 12/20 Jordan Matthews* vs. Panthers [W] 11/4/06 Jordan Matthews* vs. Panthers [W] 11/4/06 Jordan Matthews* vs. Panthers [W] 11/4/06 Jordan Matthews* vs. Panthers [W] 11/4/06 Jordan Matthews* vs. Panthers [W] 11/4/06 Jordan Matthews* vs. Panthers [W] 11/4/06 Jordan Matthews* vs. Panthers [W] 11/4/06 Jordan Matthews* vs. Panthers [W] 11/4/06 Jordan Matthews* vs. Panthers [W] 11/4/06 Jordan Matthews* vs. Panthers [W] 11/4/06 Jordan Matthews* vs. Panthers [W] 11/4/06 Jordan Matthews* vs. Panthers [W] 11/4/06 Jordan Matthews* vs. Panthers [W] 11/4/06 Jordan Matthews* vs. Panthers [W] 11/4/06 Jordan Matthews* vs. Panthers [W] 11/4/06 Jordan Matthews* vs. Panthers [W] 11/4/06 Jordan Matthews* vs. Panthers [W] 11/4/06 Jordan Matthews* vs. Panthers [W] 11/4/06 Jordan Matt							
11/8/15	12/20/	/15	Jordan Matthews vs. Cardinals (L)			· ·	111 (6, 1)
9/14/15	11/15/	/15	Brent Celek (TE) vs. Dolphins (L)		10/28/07	Reggie Brown at Vikings (W)	
12/28/14 Jordan Matthews* at Giants [W] 105 [8, 1] 11/28/14 Jeremy Maclin at Cowboys [W] 108 [8, 0] 1/13/07 Westbrook also 14-110-2TDs rushing 100 [3, 1] 11/16/14 Jordan Matthews* at Packers [L] 107 [5, 1] 12/31/06 Hank Baskett* vs. Falcons [W] 117 [7, 1] 11/10/14 Brent Celek [TE] vs. Panthers [W] 116 [5, 0] 11/12/06 Donté Stallworth vs. Panthers [W] 118 [6, 1] 11/12/14 Jeremy Maclin at Texans [W] 188 [6, 2] 10/22/06 Brian Westbrook (RB] at Bucs [L] 11/12/14 Jeremy Maclin at Texans [W] 188 [6, 2] 10/22/06 Brian Westbrook (RB] at Bucs [L] 13/17, 1] Westbrook (RB] at Bucs [L] 13/17, 1] Westbrook (RB] at Bucs [L] 13/18, 1] 13/18/18 13/18			Jordan Matthews at Cowboys (W)				
12/20/14 Zach Ertz (TE) at Redskins (L) 115 (15, 0) 108 (8, 0) 11/27/14 Jordan Matthews* at Packers (L) 107 (5, 1) 12/31/06 Hank Baskett* vs. Falcons (W) 177 (7, 1) 11/10/14 Jordan Matthews* vs. Panthers (W) 138 (7, 2) 11/12/06 Doné Statlworth vs. Panthers (W) 111 (4, 1) 11/20/14 Jordan Matthews* vs. Panthers (W) 138 (7, 2) 11/20/16 Doné Statlworth vs. Panthers (W) 111 (4, 1) 11/20/16 Doné Statlworth vs. Panthers (W) 111 (4, 1) 11/20/16 Doné Statlworth vs. Panthers (W) 111 (4, 1) 11/20/16 Doné Statlworth vs. Panthers (W) 111 (4, 1) 11/20/16 Doné Statlworth vs. Panthers (W) 111 (4, 1) 11/20/16 Doné Statlworth vs. Panthers (W) 113 (7, 1) Westbrook (RB) at Bucs (L) 113 (7, 1) Westbrook (RB) at Bucs (L) 113 (7, 1) Westbrook also 13-101-0TDs rushing (M) 120 (1, 1) 11/20/16 Doné Statlworth vs. Panthers (W) 113 (7, 1) Westbrook also 13-101-0TDs rushing (M) 121 (6, 1) 11/20/16 Doné Statlworth vs. Panthers (W) 121 (6, 1) 11/20/16 Doné Statlworth vs. Panthers (W) 121 (6, 1) 11/20/16 Doné Statlworth vs. Panthers (W) 121 (6, 1) 11/20/16 Doné Statlworth vs. Panthers (W) 121 (6, 1) 11/20/16 Poné Statlworth vs. Panthers (W) 121 (6, 1) 11/20/16 Doné Statlworth vs. Panthers (W) 121 (6, 1) 11/20/16 Poné Statlworth vs. Panthers (W) 11/20/16 Poné Statlworth vs. Panthers (W) 11/20/16 Poné Statlworth vs. Panthers (W) 11/20/16 Poné Statlworth vs. Panthers (W) 11/20/16 Poné Statlworth vs. Panthers (W) 11/20/16 Poné Statlworth vs. Panthers (W) 11/20/16 Poné Statlworth vs. Panthers (W) 11/20/16 Poné Statlworth vs. Panthers (W) 11/20/16 Poné Statlworth vs. Panthers (W) 11/20/16 Poné Statlworth vs. Panthers (W) 11/20/16 Poné Statlworth vs. Panthers (W) 11/20/16 Poné Statlworth vs. Panthers (W) 11/20/16 Poné Statlworth vs. Panthers (W) 11/20/16 Poné Statlworth vs. Panthers (W) 11/20/16 Poné Statlworth vs. Panthers (W) 11/20/16 Poné Statlworth vs.							
11/27/14 Jeremy Maclin at Cowboys [W] 108 [8, 0] 1/13/07 Dontés Stallworth at Saints [L] 100 [3, 1] 11/16/14 Jordan Matthews* at Packers [L] 107 [5, 1] 12/31/06 Hank Baskett* vs. Falcons [W] 177 [7, 1] 11/10/14 Jordan Matthews* vs. Panthers [W] 118 [7, 2] 12/41/06 Dontés Stallworth vs. Panthers [W] 111 [4, 1] 11/10/14 Jordan Matthews* vs. Panthers [W] 116 [5, 0] 11/12/06 Donté Stallworth vs. Panthers [W] 111 [4, 1] 11/12/14 Jeremy Maclin at Texans [W] 158 [6, 2] 10/22/06 Brian Westbrook [RB] at Bucs [L] 113 [7, 1] 10/26/14 Jeremy Maclin at Cardinals [L] 187 [12, 2] Westbrook also 13-101-0TDs rushing 121 [6, 1] 10/15/06 Brian Westbrook [RB] at Bucs [L] 113 [7, 1] Westbrook also 13-101-0TDs rushing 121 [6, 1] 12/15/13 DeSean Jackson at Vikings [L] 158 [1, 1] 10/15/06 Reggie Brown at Saints [W] 121 [3, 1] 12/15/13 DeSean Jackson at Raiders [W] 102 [3, 2] 9/17/06 L.J. Smith [TE] vs. Giants (L] OT 111 [7, 0] 113/13 Riley Cooper at Buiccaneers [W] 120 [4, 1] 10/22/05 Brian Westbrook [RB] vs. Giants (L] OT 111 [7, 0] 111 [7, 0] 111 [7, 0] 112 [9/23/07		111 (5, 1)
11/16/14					1/10/07	_	100 (0.1)
11/10/14							
11/10/14 Brent Celek (TE) vs. Panthers (W) 158 (6, 2) 10/22/06 Brian Westbrook (RB) at Bucs (L) 113 (7, 1) 10/26/14 Jeremy Maclin at Cardinals (L) 187 (12, 2) Westbrook (RB) at Bucs (L) 113 (7, 1) 17/15/14 Jeremy Maclin vs. Redskins (W) 154 (8, 1) 10/15/06 Reggie Brown at Saints (W) 121 (6, 1) 17/15/14 Jeremy Maclin at Cardinals (L) 155 (10, 1) 19/24/06 Reggie Brown at Saints (W) 121 (6, 1) 11/15/13 Jesem Mackson at Nikings (L) 155 (10, 1) 19/24/06 Reggie Brown at Saints (L) 116 (6, 1) 11/3/13 Riley Cooper at Packers (W) 120 (3, 2) 9/17/06 L.J. Smith (TE) vs. Giants (L) 07 111 (7, 0) 111 (7, 0) 111 (7, 0) 111 (7, 0) 112 (8, 1) 114							
11/2/14 Jeremy Maclin at Texans [W] 188 [6, 2] 10/22/06 Brian Westbrook [RB] at Bucs [L] 113 [7, 1] 10/25/14 Jeremy Maclin vs. Redskins [W] 154 [8, 1] 10/15/06 Reggie Brown at Saints [W] 121 [6, 1] 12/15/13 DeSean Jackson at Vikings [L] 195 [10, 1] 19/24/06 Reggie Brown at Saints [W] 112 [3, 1] 10/15/06 Reggie Brown at Saints [W] 112 [3, 1] 10/15/14 DeSean Jackson at Vikings [L] 195 [10, 1] 19/24/06 Reggie Brown at Saints [W] 116 [5, 1] 10/15/06 Reggie Brown at Saints [W] 116 [5, 1] 10/15/06 Reggie Brown at Saints [W] 116 [5, 1] 10/15/06 Reggie Brown at Saints [W] 116 [5, 1] 10/15/06 Reggie Brown at Saints [W] 116 [5, 1] 10/15/06 Reggie Brown at Saints [W] 116 [5, 1] 10/15/13 Riley Cooper at Raiders [W] 139 [5, 3] 10/30/05 Terrelt Owens at Broncos [L] 154 [3, 1] 10/13/13 Riley Cooper at Raiders [W] 132 [7, 1] 9/25/05 Brian Westbrook [RB] vs. Raiders [W] 171 [11, 1] 10/15/13 DeSean Jackson vs. Chargers [L] 193 [9, 1] 9/18/05 Terrelt Owens at Chiefs [W] 171 [11, 1] 171 [11,							
					10,22,00		110 (7, 1)
9/15/14 Darren Sproles (RB) at Colts (W) 152 (7, 0) 10/8/06 Hank Baskett* vs. Cowboys (W) 112 (3, 1) 12/15/13 DeSean Jackson at Vikings (L) 195 (10, 1) 9/24/06 Reggie Benson at 49ers (W) 106 (5, 0) 11/13/13 Riley Cooper at Raiders (W) 150 (5, 1) 9/10/06 Donté Stallworth at Texans (W) 141 (6, 1) 11/3/13 Riley Cooper at Buccaneers (W) 120 (4, 1) 10/2/05 Terrell Owens at Chiefs (W) 171 (11, 1) 10/13/13 Riley Cooper at Buccaneers (W) 120 (4, 1) 10/2/05 Terrell Owens at Chiefs (W) 171 (11, 1) 10/13/13 Riley Cooper at Buccaneers (W) 132 (7, 1) 9/25/05 Brian Westbrook (RB) vs. Raiders (W) 171 (11, 1) 9/15/13 DeSean Jackson at Giants (W) 132 (7, 1) 9/18/05 L.J. Smith (TE) vs. 49ers (W) 140 (6, 1) 1/5/13 Jeremy Mactin vs. Redskins (L) 114 (5, 0) 9/18/05 Terrell Owens vs. 49ers (W) 119 (9, 1) 1/2/9/12 Jeremy Mactin vs. Redskins (L) 133 (7, 0) 12/5/04 Terrell Owens vs. Packers (W) 161 (8, 1) 12/5/04 Brian Westbrook (RB) vs. Packers (10/15/06		121 (6, 1)
175/13 DeSean Jackson at Vikings (L) 195 (10, 1) 7/24/06 Reggie Brown at 49ers (W) 106 (5, 0)							
11/3/13	12/15	/13	DeSean Jackson at Vikings (L)	195 (10, 1)	9/24/06	Reggie Brown at 49ers (W)	106 (5, 0)
11/3/13 Riley Cooper at Raiders (W) 139 (5, 3) 10/30/05 Terrell Owens at Broncos (L) 154 (3, 1) 10/13/13 Riley Cooper at Buccaneers (W) 120 (4, 1) 10/2/05 Terrell Owens at Chiefs (W) 171 (11, 1) 171 (11, 1) 172 (71, 1) 172 (71, 1) 172 (71, 1) 173 (71, 1) 174 (11, 1) 174 (
10/13/13							
106/13 DeSean Jackson at Giants (W) 132 (7, 1) 9/25/05 Brian Westbrook (RB) vs. Raiders (W) 140 (6, 1) 9/15/13 DeSean Jackson vs. Chargers (L) 193 (9, 1) 9/18/05 Terrell Owens vs. 49ers (W) 119 (9, 1) 143 (5, 2) 114 (5, 0) 9/18/05 Terrell Owens at Redskins (W) 143 (5, 2) 14 (5, 0) 9/18/05 Terrell Owens at Falcons (L) 112 (7, 0) 12/23/12 Jeremy Maclin vs. Redskins (L) 116 (8, 1) 2/6/05 Terrell Owens at Falcons (L) 112 (7, 0) 12/9/12 Jason Avant at Buccaneers (W) 133 (7, 0) 12/5/04 Terrell Owens vs. Patriots (L) 122 (9, 0) 12/9/12 Jeremy Maclin at Buccaneers (W) 104 (9, 1) 12/5/04 Brian Westbrook (RB) vs. Packers (W) 165 (5, 0) 10/14/12 Jeremy Maclin vs. Lions (L) 100 (3, 1) 11/21/04 Todd Pinkston vs. Redskins (W) 106 (5, 0) 10/14/12 Jeremy Maclin vs. Lions (L) 130 (6, 1) 11/15/04 Terrell Owens at Cowboys (W) 134 (6, 3) 10/34/04 Terrell Owens at Cowboys (W) 134 (6, 3) 10/24/04 Terrell Owens at Cowboys (W) 107 (8, 3) 10/24/04 Terrell Owens at Browns (W) 107 (8, 3) 10/24/04 Terrell Owens at Browns (W) 107 (8, 3) 10/24/04 Terrell Owens at Browns (W) 107 (8, 3) 10/24/04 Terrell Owens at Browns (W) 107 (6, 4) 10/9/11 Jason Avant vs. Patriots (L) 110 (8, 1) 10/3/04 Terrell Owens vs. Panthers (W) 123 (4, 0) 11/27/11 Jason Avant vs. Patriots (L) 110 (8, 1) 10/3/04 Terrell Owens vs. Panthers (W) 123 (4, 0) 11/27/11 Jason Avant vs. Patriots (L) 110 (8, 1) 10/3/04 Terrell Owens at Browns (W) 107 (6, 1) 10/9/11 Jason Avant vs. Patriots (L) 117 (8, 0) 12/21/03 Todd Pinkston at Browns (W) 110 (8, 1) 10/9/11 Jeremy Maclin at Redskins (W) 101 (5, 0) 12/21/03 Todd Pinkston vs. 49ers (L) 07 (6, 1) 11/21/10 Jeremy Maclin at Redskins (W) 100 (6, 0) 12/21/03 James Thrash at Redskins (W) 107 (6, 1) 11/21/10 Jeremy Maclin vs. Giants (W) 120 (6, 1) 12/20/10 James Thrash at Seahawks (W) 165 (10, 2) 11/7/10 Jeremy Ma							
9/15/13 DeSean Jackson vs. Chargers (L) 193 (9, 1) 9/18/05 L.J. Smith (TE) vs. 49ers (W) 119 (9, 1) 9/15/13 LeSean McCoy (RB) vs. Chargers (L) 114 (5, 0) 9/18/05 Terrell Owens vs. 49ers (W) 143 (5, 2) 9/9/13 DeSean Jackson at Redskins (W) 104 (7, 1) 19/12/06/05 Terrell Owens vs. 49ers (W) 112 (7, 0) 12/29/12 Jason Avant at Buccaneers (W) 133 (7, 0) 12/5/04 Terrell Owens vs. Patriots (L) 122 (9, 0) 12/9/12 Jeremy Maclin vs. Edskins (L) 104 (9, 1) 12/5/04 Brian Westbrook (RB) vs. Packers (W) 161 (8, 1) 10/14/12 Jeremy Maclin vs. Lions (L) 130 (6, 1) 11/12/104 Todd Pinkston vs. Redskins (W) 106 (5, 0) 10/14/12 Jeremy Maclin vs. Lions (L) 130 (6, 1) 11/15/04 Terrell Owens vs. Ravens (W) 134 (6, 3) 9/16/12 Brent Celek (TE) vs. Ravens (W) 157 (8, 0) 10/24/04 Terrell Owens at Browns (W) OT 109 (4, 2) 11/17/12 Jeremy Maclin vs. Redskins (W) 105 (8, 0) 10/24/04 Terrell Owens at Browns (W) OT 100 (6, 0) 11/2/18/11 <th< td=""><td></td><td></td><td>,</td><td></td><td></td><td>• •</td><td></td></th<>			,			• •	
9/15/13			• •				
9/9/13 DeSean Jackson at Redskins (W) 104 (7, 1) 9/12/05 Terrell Owens at Falcons (L) 112 (7, 0) 12/23/12 Jeremy Maclin vs. Redskins (L) 116 (8, 1) 2/6/05 Terrell Owens vs. Patriots (L) 122 (9, 0) 12/9/12 Jason Avant at Buccaneers (W) 104 (9, 1) 12/5/04 Brian Westbrook (RB) vs. Packers (W) 156 (11, 3) 11/5/12 DeSean Jackson at Saints (L) 100 (3, 1) 11/21/04 Todd Pinkston vs. Redskins (W) 106 (5, 0) 10/14/12 Jeremy Maclin vs. Lions (L) 130 (6, 1) 11/15/04 Terrell Owens at Cowboys (W) 134 (6, 3) 9/16/12 Brent Celek (TE) vs. Ravens (W) 157 (8, 0) 10/31/04 Terrell Owens at Cowboys (W) 134 (6, 3) 9/16/12 Jeremy Maclin vs. Redskins (W) 105 (8, 0) 10/24/04 Terrell Owens at Browns (W) OT 109 (4, 2) 1/1/12 Jeremy Maclin vs. Redskins (W) 105 (8, 0) 10/24/04 Terrell Owens at Browns (W) OT 100 (6, 0) 12/18/11 Brent Celek (TE) vs. Jets (W) 156 (5, 1) 10/17/04 Terrell Owens at Browns (W) OT 100 (6, 0) 12/18/11 Jason A							
12/23/12 Jeremy Maclin vs. Redskins (L) 116 (8, 1) 2/6/05 Terrell Owens vs. Patriots (L) 122 (9, 0) 12/9/12 Jason Avant at Buccaneers (W) 133 (7, 0) 12/5/04 Terrell Owens vs. Packers (W) 161 (8, 1) 12/9/12 Jeremy Maclin at Buccaneers (W) 104 (9, 1) 12/5/04 Brian Westbrook (RB) vs. Packers (W) 156 (11, 3) 11/5/12 DeSean Jackson at Saints (L) 100 (3, 1) 11/12/104 Todd Pinkston vs. Redskins (W) 106 (5, 0) 10/14/12 Jeremy Maclin vs. Lions (L) 130 (6, 1) 11/15/04 Terrell Owens at Cowboys (W) 134 (6, 3) 9/16/12 Brent Celek (TE) vs. Ravens (W) 157 (8, 0) 10/24/04 Terrell Owens vs. Ravens (W) 101 (8, 1) 9/16/12 Jeremy Maclin vs. Redskins (W) 105 (8, 0) 10/24/04 Terrell Owens at Browns (W) OT 109 (4, 2) 11/17/10 Jeremy Maclin vs. Redskins (W) 105 (8, 0) 10/24/04 Todd Pinkston at Browns (W) OT 100 (6, 0) 12/18/11 Jeremy Maclin at Redskins (W) 101 (8, 1) 10/3/04 Terrell Owens at Bears (W) 100 (6, 0) 10/19/11 Jason Avant at Bills (L) 110 (8, 1) 10/3/04 Terrell Owens at Be			,				
12/9/12 Jason Avant at Buccaneers (W) 133 (7, 0) 12/5/04 Terrell Owens vs. Packers (W) 161 (8, 1) 12/9/12 Jeremy Maclin at Buccaneers (W) 104 (9, 1) 12/5/04 Brian Westbrook (RB) vs. Packers (W) 156 (11, 3) 11/5/12 DeSean Jackson at Saints (L) 100 (3, 1) 11/21/04 Todd Pinkston vs. Redskins (W) 106 (5, 0) 10/14/12 Jeremy Maclin vs. Lions (L) 130 (6, 1) 11/15/04 Terrell Owens at Cowboys (W) 134 (6, 3) 9/16/12 Brent Celek (TE) vs. Ravens (W) 157 (8, 0) 10/31/04 Terrell Owens vs. Ravens (W) 101 (8, 1) 9/16/12 Jeremy Maclin vs. Redskins (W) 105 (8, 0) 10/24/04 Terrell Owens at Browns (W) 0T 109 (4, 2) 1/1/12 Jeremy Maclin vs. Redskins (W) 105 (8, 0) 10/24/04 Todd Pinkston at Browns (W) 0T 100 (6, 0) 12/18/11 Brent Celek (TE) vs. Jets (W) 156 (5, 1) 10/17/04 Terrell Owens at Browns (W) 0T 100 (6, 0) 11/27/11 Jason Avant vs. Patriots (L) 110 (8, 1) 10/3/04 Terrell Owens at Bears (W) 110 (8, 1) 10/9/11 Jason Avant at Bills (L) 139 (9, 0) 12/21/03 Todd Pinkston vs. 49er							
12/9/12 Jeremy Maclin at Buccaneers (W) 104 (9, 1) 12/5/04 Brian Westbrook (RB) vs. Packers (W) 156 (11, 3) 11/5/12 DeSean Jackson at Saints (L) 100 (3, 1) 11/21/04 Todd Pinkston vs. Redskins (W) 106 (5, 0) 10/14/12 Jeremy Maclin vs. Lions (L) 130 (6, 1) 11/15/04 Terrell Owens at Cowboys (W) 134 (6, 3) 9/16/12 Brent Celek (TE) vs. Ravens (W) 157 (8, 0) 10/31/04 Terrell Owens vs. Ravens (W) 101 (8, 1) 9/16/12 DeSean Jackson vs. Ravens (W) 114 (7, 0) 10/24/04 Terrell Owens at Browns (W) OT 109 (4, 2) 1//11 Jeremy Maclin vs. Patriots (L) 156 (5, 1) 10/17/04 Terrell Owens at Browns (W) OT 100 (6, 0) 11/27/11 Jason Avant vs. Patriots (L) 110 (8, 1) 10/3/04 Terrell Owens vs. Panthers (W) 123 (4, 0) 10/9/11 Jason Avant at Bills (L) 139 (9, 0) 12/21/03 Todd Pinkston vs. 49ers (L) OT 110 (8, 1) 10/9/11 DeSean Jackson vs. 49ers (L) 171 (6, 0) 9/22/02 Antonio Freeman vs. Cowboys (W) 118 (6, 1) 11/1/10 DeSean Jackson at Rams (W) 102 (6, 1) 12/30/01 James Thrash at Seahawk							
11/5/12 DeSean Jackson at Saints (L) 100 (3, 1) 11/21/04 Todd Pinkston vs. Redskins (W) 106 (5, 0) 10/14/12 Jeremy Maclin vs. Lions (L) 130 (6, 1) 11/15/04 Terrell Owens at Cowboys (W) 134 (6, 3) 9/16/12 Brent Celek (TE) vs. Ravens (W) 157 (8, 0) 10/31/04 Terrell Owens vs. Ravens (W) 101 (8, 1) 9/16/12 DeSean Jackson vs. Ravens (W) 114 (7, 0) 10/24/04 Terrell Owens vs. Ravens (W) 101 (8, 1) 1/1/12 Jeremy Maclin vs. Redskins (W) 105 (8, 0) 10/24/04 Terrell Owens at Browns (W) 0T 109 (4, 2) 1/1/12 Jeremy Maclin vs. Sedskins (W) 105 (8, 0) 10/24/04 Todd Pinkston at Browns (W) 0T 100 (6, 0) 12/18/11 Brent Celek (TE) vs. Jets (W) 156 (5, 1) 10/17/04 Terrell Owens at Browns (W) 0T 100 (6, 0) 11/27/11 Jason Avant vs. Patriots (L) 110 (8, 1) 10/3/04 Terrell Owens vs. Panthers (W) 123 (4, 0) 10/9/11 Jeremy Maclin at Redskins (W) 101 (5, 0) 12/21/03 Todd Pinkston vs. 49ers (L) OT 121 (5, 1) 10/2/11 DeSean Jackson vs. 49ers (L) 171 (6, 0) 9/22/02 Antonio Freeman vs. Cowb							
10/14/12 Jeremy Maclin vs. Lions (L) 130 (6, 1) 11/15/04 Terrell Owens at Cowboys (W) 134 (6, 3) 9/16/12 Brent Celek (TE) vs. Ravens (W) 157 (8, 0) 10/31/04 Terrell Owens vs. Ravens (W) 101 (8, 1) 9/16/12 DeSean Jackson vs. Ravens (W) 114 (7, 0) 10/24/04 Terrell Owens at Browns (W) OT 109 (4, 2) 1/1/12 Jeremy Maclin vs. Redskins (W) 105 (8, 0) 10/24/04 Todd Pinkston at Browns (W) OT 100 (6, 0) 12/18/11 Brent Celek (TE) vs. Jets (W) 156 (5, 1) 10/17/04 Terrell Owens at Browns (W) OT 100 (6, 0) 11/27/11 Jason Avant vs. Patriots (L) 110 (8, 1) 10/3/04 Terrell Owens at Browns (W) OT 123 (4, 0) 10/9/11 Jason Avant vs. Patriots (L) 110 (8, 1) 10/3/04 Terrell Owens at Bears (W) 110 (8, 1) 10/9/11 Jason Avant at Bills (L) 139 (9, 0) 9/26/04 Terrell Owens at Lions (W) 107 (6, 1) 10/2/11 DeSean Jackson vs. 49ers (L) 171 (6, 0) 9/22/02 Antonio Freeman vs. Cowboys (W) 118 (6, 1) 9/11/11 DeSean Jackson at Rams (W) 102 (6, 1) 12/30/01 James Thrash at Seahawks (W)			DeSean Jackson at Saints (L)				
9/16/12 DeSean Jackson vs. Ravens (W) 114 (7, 0) 10/24/04 Terrell Owens at Browns (W) OT 109 (4, 2) 1/1/12 Jeremy Maclin vs. Redskins (W) 105 (8, 0) 10/24/04 Todd Pinkston at Browns (W) OT 100 (6, 0) 12/18/11 Brent Celek (TE) vs. Jets (W) 156 (5, 1) 10/17/04 Terrell Owens vs. Panthers (W) 123 (4, 0) 11/27/11 Jason Avant vs. Patriots (L) 110 (8, 1) 10/3/04 Terrell Owens at Bears (W) 110 (8, 1) 10/16/11 Jeremy Maclin at Redskins (W) 101 (5, 0) 9/26/04 Terrell Owens at Lions (W) 107 (6, 1) 10/9/11 Jason Avant at Bills (L) 139 (9, 0) 12/21/03 Todd Pinkston vs. 49ers (L) OT 121 (5, 1) 10/2/11 DeSean Jackson vs. 49ers (L) 171 (6, 0) 9/22/02 Antonio Freeman vs. Cowboys (W) 118 (6, 1) 9/18/11 Jeremy Maclin at Falcons (L) 171 (13, 2) 9/16/02 James Thrash at Redskins (W) 107 (6, 1) 12/12/10 DeSean Jackson at Cowboys (W) 102 (6, 1) 12/23/01 James Thrash at Seahawks (W) 143 (7, 1) 12/12/10 DeSean Jackson vs. Colts (10/14/	/12	Jeremy Maclin vs. Lions (L)	130 (6, 1)	11/15/04	Terrell Owens at Cowboys (W)	134 (6, 3)
1/1/12 Jeremy Maclin vs. Redskins (W) 105 (8, 0) 10/24/04 Todd Pinkston at Browns (W) OT 100 (6, 0) 12/18/11 Brent Celek (TE) vs. Jets (W) 156 (5, 1) 10/17/04 Terrell Owens vs. Panthers (W) 123 (4, 0) 11/27/11 Jason Avant vs. Patriots (L) 110 (8, 1) 10/3/04 Terrell Owens at Bears (W) 110 (8, 1) 10/16/11 Jeremy Maclin at Redskins (W) 101 (5, 0) 9/26/04 Terrell Owens at Lions (W) 107 (6, 1) 10/9/11 Jason Avant at Bills (L) 139 (9, 0) 12/21/03 Todd Pinkston vs. 49ers (L) OT 121 (5, 1) 10/2/11 DeSean Jackson vs. 49ers (L) 171 (6, 0) 9/22/02 Antonio Freeman vs. Cowboys (W) 118 (6, 1) 9/18/11 Jeremy Maclin at Falcons (L) 171 (13, 2) 9/16/02 James Thrash at Redskins (W) 107 (6, 1) 9/11/11 DeSean Jackson at Rams (W) 102 (6, 1) 12/30/01 James Thrash vs. Giants (W) 143 (7, 1) 12/12/10 DeSean Jackson vs. Colts (W) 120 (9, 0) 9/23/01 James Thrash at Seahawks (W) 165 (10, 2) 11/7/10 DeSean Jackson vs. Colts (W) 109 (7, 1) 12/10/00 Chad Lewis (TE) at Browns (W) <							
12/18/11 Brent Celek (TE) vs. Jets (W) 156 (5, 1) 10/17/04 Terrell Owens vs. Panthers (W) 123 (4, 0) 11/27/11 Jason Avant vs. Patriots (L) 110 (8, 1) 10/3/04 Terrell Owens at Bears (W) 110 (8, 1) 10/16/11 Jeremy Maclin at Redskins (W) 101 (5, 0) 9/26/04 Terrell Owens at Lions (W) 107 (6, 1) 10/9/11 Jason Avant at Bills (L) 139 (9, 0) 12/21/03 Todd Pinkston vs. 49ers (L) OT 121 (5, 1) 10/2/11 DeSean Jackson vs. 49ers (L) 171 (6, 0) 9/22/02 Antonio Freeman vs. Cowboys (W) 118 (6, 1) 9/18/11 Jeremy Maclin at Falcons (L) 171 (13, 2) 9/16/02 James Thrash at Redskins (W) 107 (6, 1) 11/11 DeSean Jackson at Rams (W) 102 (6, 1) 12/30/01 James Thrash vs. Giants (W) 143 (7, 1) 12/12/10 DeSean Jackson at Cowboys (W) 120 (9, 0) 9/23/01 James Thrash at Seahawks (W) 165 (10, 2) 11/7/10 DeSean Jackson vs. Colts (W) 109 (7, 1) 12/10/00 Chad Lewis (TE) at Browns (W) 100 (5, 0) 10/17/10 Jeremy Maclin vs. Falcons (W) 159 (7, 2) 10/1/00 Torrance Small vs. Giants (L) OT				·		· · ·	
11/27/11 Jason Avant vs. Patriots (L) 110 (8, 1) 10/3/04 Terrell Owens at Bears (W) 110 (8, 1) 10/16/11 Jeremy Maclin at Redskins (W) 101 (5, 0) 9/26/04 Terrell Owens at Lions (W) 107 (6, 1) 10/9/11 Jason Avant at Bills (L) 139 (9, 0) 12/21/03 Todd Pinkston vs. 49ers (L) OT 121 (5, 1) 10/2/11 DeSean Jackson vs. 49ers (L) 171 (6, 0) 9/22/02 Antonio Freeman vs. Cowboys (W) 118 (6, 1) 9/18/11 Jeremy Maclin at Falcons (L) 171 (13, 2) 9/16/02 James Thrash at Redskins (W) 107 (6, 1) 9/11/11 DeSean Jackson at Rams (W) 102 (6, 1) 12/30/01 James Thrash vs. Giants (W) 143 (7, 1) 12/12/10 DeSean Jackson at Cowboys (W) 210 (4, 1) 12/22/01 Duce Staley (RB) at 49ers (L) 103 (9, 0) 11/21/10 Jeremy Maclin vs. Giants (W) 120 (9, 0) 9/23/01 James Thrash at Seahawks (W) 165 (10, 2) 11/7/10 DeSean Jackson vs. Colts (W) 109 (7, 1) 12/10/00 Chad Lewis (TE) at Browns (W) 100 (5, 0) 10/17/10 Jeremy Maclin vs. Falcons (W) 159 (7, 2) 10/1/00 Torrance Small vs. Giants (L) OT							
10/16/11 Jeremy Maclin at Redskins (W) 101 (5, 0) 9/26/04 Terrell Owens at Lions (W) 107 (6, 1) 10/9/11 Jason Avant at Bills (L) 139 (9, 0) 12/21/03 Todd Pinkston vs. 49ers (L) OT 121 (5, 1) 10/2/11 DeSean Jackson vs. 49ers (L) 171 (6, 0) 9/22/02 Antonio Freeman vs. Cowboys (W) 118 (6, 1) 9/18/11 Jeremy Maclin at Falcons (L) 171 (13, 2) 9/16/02 James Thrash at Redskins (W) 107 (6, 1) 9/11/11 DeSean Jackson at Rams (W) 102 (6, 1) 12/30/01 James Thrash vs. Giants (W) 143 (7, 1) 12/12/10 DeSean Jackson at Cowboys (W) 210 (4, 1) 12/22/01 Duce Staley (RB) at 49ers (L) 103 (9, 0) 11/21/10 Jeremy Maclin vs. Giants (W) 120 (9, 0) 9/23/01 James Thrash at Seahawks (W) 165 (10, 2) 11/7/10 DeSean Jackson vs. Colts (W) 109 (7, 1) 12/10/00 Chad Lewis (TE) at Browns (W) 100 (5, 0) 10/17/10 Jeremy Maclin vs. Falcons (W) 159 (7, 2) 10/1/00 Torrance Small vs. Falcons (W) 122 (4, 1) 10/3/10 LeSean McCoy (RB) vs. Redskins (L) 110 (12, 0) 10/31/99 Torrance Small vs. Giants (L) OT<							
10/9/11 Jason Avant at Bills (L) 139 (9, 0) 12/21/03 Todd Pinkston vs. 49ers (L) OT 121 (5, 1) 10/2/11 DeSean Jackson vs. 49ers (L) 171 (6, 0) 9/22/02 Antonio Freeman vs. Cowboys (W) 118 (6, 1) 9/18/11 Jeremy Maclin at Falcons (L) 171 (13, 2) 9/16/02 James Thrash at Redskins (W) 107 (6, 1) 9/11/11 DeSean Jackson at Rams (W) 102 (6, 1) 12/30/01 James Thrash vs. Giants (W) 143 (7, 1) 12/12/10 DeSean Jackson at Cowboys (W) 210 (4, 1) 12/22/01 Duce Staley (RB) at 49ers (L) 103 (9, 0) 11/21/10 Jeremy Maclin vs. Giants (W) 120 (9, 0) 9/23/01 James Thrash at Seahawks (W) 165 (10, 2) 11/7/10 DeSean Jackson vs. Colts (W) 109 (7, 1) 12/10/00 Chad Lewis (TE) at Browns (W) 100 (5, 0) 10/17/10 Jeremy Maclin vs. Falcons (W) 159 (7, 2) 10/1/00 Torrance Small vs. Falcons (W) 122 (4, 1) 10/3/10 LeSean McCoy (RB) vs. Redskins (L) 110 (12, 0) 10/31/99 Torrance Small vs. Giants (L) OT 119 (4, 1)							
10/2/11 DeSean Jackson vs. 49ers (L) 171 (6, 0) 9/22/02 Antonio Freeman vs. Cowboys (W) 118 (6, 1) 9/18/11 Jeremy Maclin at Falcons (L) 171 (13, 2) 9/16/02 James Thrash at Redskins (W) 107 (6, 1) 9/11/11 DeSean Jackson at Rams (W) 102 (6, 1) 12/30/01 James Thrash vs. Giants (W) 143 (7, 1) 12/12/10 DeSean Jackson at Cowboys (W) 210 (4, 1) 12/22/01 Duce Staley (RB) at 49ers (L) 103 (9, 0) 11/21/10 Jeremy Maclin vs. Giants (W) 120 (9, 0) 9/23/01 James Thrash at Seahawks (W) 165 (10, 2) 11/7/10 DeSean Jackson vs. Colts (W) 109 (7, 1) 12/10/00 Chad Lewis (TE) at Browns (W) 100 (5, 0) 10/17/10 Jeremy Maclin vs. Falcons (W) 159 (7, 2) 10/1/00 Torrance Small vs. Falcons (W) 122 (4, 1) 10/3/10 LeSean McCoy (RB) vs. Redskins (L) 110 (12, 0) 10/31/99 Torrance Small vs. Giants (L) OT 119 (4, 1)			The state of the s				
9/18/11 Jeremy Maclin at Falcons (L) 171 (13, 2) 9/16/02 James Thrash at Redskins (W) 107 (6, 1) 9/11/11 DeSean Jackson at Rams (W) 102 (6, 1) 12/30/01 James Thrash vs. Giants (W) 143 (7, 1) 12/12/10 DeSean Jackson at Cowboys (W) 210 (4, 1) 12/22/01 Duce Staley (RB) at 49ers (L) 103 (9, 0) 11/21/10 Jeremy Maclin vs. Giants (W) 120 (9, 0) 9/23/01 James Thrash at Seahawks (W) 165 (10, 2) 11/7/10 DeSean Jackson vs. Colts (W) 109 (7, 1) 12/10/00 Chad Lewis (TE) at Browns (W) 100 (5, 0) 10/17/10 Jeremy Maclin vs. Falcons (W) 159 (7, 2) 10/1/00 Torrance Small vs. Falcons (W) 122 (4, 1) 10/3/10 LeSean McCoy (RB) vs. Redskins (L) 110 (12, 0) 10/31/99 Torrance Small vs. Giants (L) OT 119 (4, 1)							
9/11/11 DeSean Jackson at Rams (W) 102 (6, 1) 12/30/01 James Thrash vs. Giants (W) 143 (7, 1) 12/12/10 DeSean Jackson at Cowboys (W) 210 (4, 1) 12/22/01 Duce Staley (RB) at 49ers (L) 103 (9, 0) 11/21/10 Jeremy Maclin vs. Giants (W) 120 (9, 0) 9/23/01 James Thrash at Seahawks (W) 165 (10, 2) 11/7/10 DeSean Jackson vs. Colts (W) 109 (7, 1) 12/10/00 Chad Lewis (TE) at Browns (W) 100 (5, 0) 10/17/10 Jeremy Maclin vs. Falcons (W) 159 (7, 2) 10/1/00 Torrance Small vs. Falcons (W) 122 (4, 1) 10/3/10 LeSean McCoy (RB) vs. Redskins (L) 110 (12, 0) 10/31/99 Torrance Small vs. Giants (L) OT 119 (4, 1)							
12/12/10 DeSean Jackson at Cowboys (W) 210 (4, 1) 12/22/01 Duce Staley (RB) at 49ers (L) 103 (9, 0) 11/21/10 Jeremy Maclin vs. Giants (W) 120 (9, 0) 9/23/01 James Thrash at Seahawks (W) 165 (10, 2) 11/7/10 DeSean Jackson vs. Colts (W) 109 (7, 1) 12/10/00 Chad Lewis (TE) at Browns (W) 100 (5, 0) 10/17/10 Jeremy Maclin vs. Falcons (W) 159 (7, 2) 10/1/00 Torrance Small vs. Falcons (W) 122 (4, 1) 10/3/10 LeSean McCoy (RB) vs. Redskins (L) 110 (12, 0) 10/31/99 Torrance Small vs. Giants (L) OT 119 (4, 1)							
11/21/10 Jeremy Maclin vs. Giants (W) 120 (9, 0) 9/23/01 James Thrash at Seahawks (W) 165 (10, 2) 11/7/10 DeSean Jackson vs. Colts (W) 109 (7, 1) 12/10/00 Chad Lewis (TE) at Browns (W) 100 (5, 0) 10/17/10 Jeremy Maclin vs. Falcons (W) 159 (7, 2) 10/1/00 Torrance Small vs. Falcons (W) 122 (4, 1) 10/3/10 LeSean McCoy (RB) vs. Redskins (L) 110 (12, 0) 10/31/99 Torrance Small vs. Giants (L) OT 119 (4, 1)							
11/7/10 DeSean Jackson vs. Colts (W) 109 (7, 1) 12/10/00 Chad Lewis (TE) at Browns (W) 100 (5, 0) 10/17/10 Jeremy Maclin vs. Falcons (W) 159 (7, 2) 10/1/00 Torrance Small vs. Falcons (W) 122 (4, 1) 10/3/10 LeSean McCoy (RB) vs. Redskins (L) 110 (12, 0) 10/31/99 Torrance Small vs. Giants (L) OT 119 (4, 1)			the state of the s			The state of the s	
10/17/10 Jeremy Maclin vs. Falcons (W) 159 (7, 2) 10/1/00 Torrance Small vs. Falcons (W) 122 (4, 1) 10/3/10 LeSean McCoy (RB) vs. Redskins (L) 110 (12, 0) 10/31/99 Torrance Small vs. Giants (L) OT 119 (4, 1)			•				
10/3/10 LeSean McCoy (RB) vs. Redskins (L) 110 (12, 0) 10/31/99 Torrance Small vs. Giants (L) 0T 119 (4, 1)							
* - denotes rookie <u>; Underline</u> - denotes playoff game	10/3/1	10			10/31/99		119 (4, 1)
						* - denotes rookie <u>; Underline</u> - denotes pl	ayoff game

ALL-TIME 100-YARD RECEIVING GAMES

<u>Date</u>	Player/Opponent/Result	Yds (Rec, TD)	10/20/85	Kenny Jackson vs. Cowboys (W)	134 (6, 1)
11/30/97	Irving Fryar vs. Bengals (W)	122 (7, 0)	10/13/85	Herman Hunter* (RB) vs. Cardinals (W)	120 (6, 1)
11/23/97	Irving Fryar vs. Steelers (W)	116 (7, 1)	10/6/85	John Spagnola (TE) at Saints (L)	124 (12, 2)
11/10/97	Irving Fryar vs. 49ers (L)	138 (9, 0)	12/16/84	Mike Quick at Falcons (L)	135 (7, 1)
10/12/97	Irving Fryar at Jaguars (L)	124 (10, 3)	12/2/84	John Spagnola (TE) vs. Cowboys (L)	114 (11, 0)
9/28/97	Irving Fryar at Vikings (L)	120 (9, 1)	11/25/84	Mike Quick at Cardinals (L)	107 (8, 1)
9/7/97	Irving Fryar vs. Packers (W)	125 (8, 0)	11/4/84	Mike Quick at Lions (T) OT	110 (5, 1)
8/31/97	Michael Timpson at Giants (L)	125 (9, 0)	10/28/84	Mike Quick vs. Cardinals (L)	170 (6, 1)
11/24/96	Irving Fryar at Cardinals (L)	131 (7, 0)	9/2/84	Mike Quick at Giants (L)	147 (8, 1)
11/17/96	Chris T. Jones vs. Redskins (L)	103 (7, 1)	12/18/83	Harold Carmichael at Cardinals (L)	102 (5, 0)
11/3/96 10/27/96	Irving Fryar at Cowboys (W)	120 (9, 1)	11/27/83 11/27/83	Melvin Hoover at Redskins (L) Mike Quick at Redskins (L)	128 (4,0)
10/27/76	Irving Fryar vs. Panthers (W) Irving Fryar vs. Dolphins (W)	143 (7, 0) 116 (8, 4)	11/6/83		104 (5, 2) 120 (7, 1)
9/15/96	Chris T. Jones vs. Lions (W)	121 (9, 1)	10/2/83	Mike Quick vs. Cowboys (L) Mike Quick at Falcons (W)	120 (7, 1)
12/30/95	Fred Barnett vs. Lions (W)	109 (8, 1)	9/25/83	Mike Quick vs. Cardinals (L)	133 (6, 0)
12/30/75	Calvin Williams vs. Cardinals (W)	105 (7, 1)	9/18/83	Mike Quick at Broncos (W)	152 (6, 1)
	Fred Barnett vs. Broncos (W)	105 (7, 1)	9/11/83	Mike Quick vs. Redskins (L)	106 (4, 1)
12/24/94	Calvin Williams at Bengals (L)	122 (6, 0)	9/11/83	Harold Carmichael vs. Redskins (L)	108 (9, 0)
11/6/94	Fred Barnett vs. Cardinals (W)	173 (11, 2)	11/28/82	Harold Carmichael at Redskins (L)	109 (6, 1)
10/24/94	Fred Barnett vs. Oilers (W)	187 (5, 1)	9/19/82	Harold Carmichael at Browns (W)	100 (6, 0)
10/2/94	Calvin Williams at 49ers (W)	122 (9, 0)	11/8/81	Harold Carmichael at Cardinals (W)	103 (5, 2)
9/12/94	Fred Barnett vs. Bears (W)	102 (8, 0)	11/1/81	Harold Carmichael vs. Cowboys (L)	151 (5, 1)
1/3/94	James Joseph (RB) at 49ers (W) 0T	109 (6, 0)	10/18/81	Harold Carmichael at Vikings (L)	109 (8, 1)
12/19/93	Calvin Williams at Colts (W)	105 (6, 1)	10/18/81	Wilbert Montgomery (RB) at Vikings (L)	143 (10, 1)
12/12/93	Herschel Walker (RB) vs. Bills (L)	109 (11, 0)	12/14/80	Charles Smith vs. Cardinals (W)	134 (7, 0)
11/28/93	Herschel Walker (RB) at Redskins (W)	103 (10, 0)	11/9/80	Charles Smith at Saints (W)	137 (9, 0)
9/19/93	Calvin Williams vs. Redskins (W)	181 (8, 3)	11/2/80	Charles Smith at Seahawks (W)	109 (5, 1)
1/3/93	Fred Barnett at Saints (W)	102 (4, 2)	9/28/80	Harold Carmichael at Cardinals (L)	108 (5, 0)
12/13/92	Fred Barnett at Seahawks (W) 0T	161 (9, 0)	9/7/80	Harold Carmiachel vs. Broncos (W)	135 (3, 1)
9/20/92	Fred Barnett vs. Broncos (W)	102 (5, 1)	12/23/79	Harold Carmichael vs. Bears (W)	111 (6, 2)
9/20/92	Calvin Williams vs. Broncos (W)	108 (5, 2)	9/10/79	Harold Carmichael vs. Falcons (L)	127 (9, 0)
9/13/92	Fred Barnett at Cardinals (W)	193 (8, 2)	12/24/78	Charlie Smith at Falcons (L)	108 (7,0)
11/17/91	Fred Barnett vs. Bengals (W)	108 (6, 0)	12/3/78	Harold Carmichael at Vikings (L)	115 (4, 2)
11/10/91	Fred Barnett at Browns (W)	146 (8, 1)	11/19/78	Harold Carmichael at Giants (W)	105 (5, 0)
9/22/91	Roy Green vs. Steelers (W)	114 (6, 0)	10/29/78	Harold Carmichael vs. Cardinals (L)	126 (7, 1)
9/15/91 9/1/91	Fred Barnett at Cowboys (W)	111 (7, 1)	10/22/78 10/30/77	Keith Krepfle (TE) at Cowboys (L)	100 (4, 1) 116 (4, 1)
1/5/91	Keith Byars (RB) at Packers (W) Keith Jackson (TE) vs. Redskins (L)	111 (8, 1) 116 (5, 0)	11/9/75	Harold Carmichael at Redskins (L) Charles Smith vs. Cardinals (L)	102 (7, 0)
1/3/71	Fred Barnett* vs. Packers (W)	108 (5, 0)	12/8/74	Charles Similitys. Cardinats (E) Charle Young (TE) at Giants (W)	102 (7, 0)
12/10/70	Fred Barnett* at Bills (L)	112 (2, 1)	11/17/74		103 (7, 1)
11/25/90	Keith Byars (RB) vs. Giants (W)	128 (8, 0)	12/16/73	Harold Carmichael at Redskins (L)	111 (4, 0)
10/15/90	Fred Barnett* vs. Vikings (W)	114 (4, 1)	12/16/73	Charle Young* (TE) at Redskins (L)	104 (5, 1)
9/30/90	Keith Byars (RB) vs. Colts (L)	133 (12, 0)	12/9/73	Harold Carmichael vs. Jets (W)	146 (5, 1)
12/18/89	Keith Byars (RB) at Saints (L)	109 (6, 0)	12/2/73	Charle Young* (TE) at 49ers (L)	112 (6, 1)
10/2/89	Cris Carter at Bears (L)	113 (8, 0)	11/18/73	Charle Young* (TE) at Cowboys (L)	113 (4, 1)
9/17/89	Keith Byars (RB) at Redskins (W)	130 (8, 0)	11/11/73	Harold Carmichael vs. Falcons (L)	105 (6, 1)
9/17/89	Keith Jackson (TE) at Redskins (W)	126 (12, 3)	11/4/73	Charle Young* (TE) vs. Patriots (W)	108 (8, 2)
9/10/89	Mike Quick vs. Seahawks (W)	140 (6, 1)	10/14/73	Harold Carmichael at Cardinals (W)	187 (12, 2)
12/31/88	Keith Byars (RB) at Bears (L)	103 (9, 0)	9/30/73	Norm Bulaich vs. Redskins (L)	109 (6, 1)
12/31/88	Keith Jackson* (TE) at Bears (L)	142 (7, 0)	9/23/73	Harold Carmichael at Giants (T)	103 (5, 1)
10/10/88	Cris Carter vs. Giants (W)	162 (5, 1)	12/17/72	Harold Carmichael at Cardinals (L)	100 (5, 1)
9/18/88	Mike Quick at Redskins (L)	105 (4, 1)	11/26/72	Harold Jackson at Giants (L)	152 (5, 1)
12/20/87	Mike Quick at Jets (W)	148 (6, 2)	10/2/72	Harold Jackson vs. Giants (L)	138 (9, 0)
11/29/87	Mike Quick at Patriots (W) OT	121 (5, 2)	9/24/72	Harold Jackson vs. Browns (L)	131 (7, 1)
10/18/87	Otis Grant at Packers (L) OT	135 (7, 0)	9/17/72	Harold Jackson at Cowboys (L)	161 (9, 0)
10/11/87	Kevin Bowman at Cowboys (L)	123 (5, 1)	12/19/71	Harold Jackson at Giants (W)	145 (7, 1)
12/7/86	Mike Quick vs. Cardinals (T) OT	127 (5, 0)	12/12/71	Harold Jackson vs. Cardinals (W)	109 (4, 1)
11/30/86	Mike Quick at Raiders (W) OT	145 (8, 3)	11/28/71	Ben Hawkins vs. Redskins (L)	126 (7, 0)
9/21/86	Kenny Jackson vs. Broncos (L)	127 (5, 1)	11/21/71	Harold Jackson at Cardinals (W)	117 (8, 1)
12/1/85	Mike Quick vs. Vikings (L)	127 (8, 1)	9/19/71	Ben Hawkins at Bengals (L)	118 (7, 2)
11/10/85 11/3/85	Mike Quick vs. Falcons (W) Mike Quick at 49ers (L)	145 (3, 1) 146 (6, 1)	11/1/70 10/11/70	Ben Hawkins at Cowboys (L) Harold Jackson at Giants (L)	105 (2, 1) 194 (7, 2)
10/27/85	Mike Quick at 49ers (L) Mike Quick vs. Bills (W)		12/7/69	Ben Hawkins vs. Redskins (L)	194 (7, 2)
10/2//03	MINE QUICK VS. DILLS (VV)	117 (0, 1)	1 14///07		
				* - denotes rookie <u>; Underline</u> - denotes	playon game

ALL-TIME 100-YARD RECEIVING GAMES

<u>Date</u>	Player/Opponent/Result	Yds (Rec, TD)	10/29/61	Pete Retzlaff at Redskins (W)	125 (7, 2)
11/30/69	Gary Ballman at Saints (L)	119 (4, 1)	10/1/61	Tommy McDonald vs. Cardinals (L)	187 (11, 0)
11/23/69	Harold Jackson at Cardinals (W)	127 (8, 0)	10/1/61	Bobby Walston vs. Cardinals (L)	127 (2, 0)
11/9/69	Harold Jackson at Redskins (T)	112 (8, 0)	12/18/60	Tommy McDonald at Redskins (W)	116 (2, 2)
10/26/69	Harold Jackson vs. Saints (W)	105 (6, 0)	12/18/60	Timmy Brown (RB) at Redskins (W)	128 (5, 1)
10/19/69	Harold Jackson at Cowboys (L)	107 (3, 1)	12/18/60	Pete Retzlaff at Redskins (W)	110 (5, 1)
10/13/69	Harold Jackson at Colts (L)	138 (8, 1)	12/11/60	Timmy Brown (RB) at Steelers (L)	112 (3, 1)
10/5/69	Gary Ballman vs. Cowboys (L)	108 (5, 0)	12/4/60	Pete Retzlaff at Cardinals (W)	123 (5, 1)
9/28/69	Ben Hawkins vs. Steelers (W)	145 (7, 4)	11/20/60	Bobby Walston at Giants (W)	119 (6, 0)
11/10/68	Fred Hill (TE) vs. Redskins (L)	114 (9, 0)	11/6/60	Tommy McDonald vs. Steelers (W)	141 (8, 3)
10/27/68	Ben Hawkins at Steelers (L)	108 (7, 0)	10/9/60	Pete Retzlaff vs. Cardinals (W)	132 (7, 2)
10/6/68	Ben Hawkins at Redskins (L)	105 (6, 1)	12/6/59	Tommy McDonald at Redskins (W)	153 (9, 3)
9/29/68	Ben Hawkins vs. Cowboys (L)	103 (6, 0)	11/15/59	Pete Retzlaff vs. Cardinals (W)	137 (5, 1)
12/3/67	Ben Hawkins at Redskins (T)	151 (5, 2)	10/25/59	Tommy McDonald at Cardinals (W)	122 (3, 2)
10/22/67	Ben Hawkins at Cardinals (L)	197 (6, 1)	10/4/59	Tommy McDonald vs. Giants (W)	133 (6, 3)
10/15/67	Ben Hawkins vs. 49ers (L)	150 (6, 1)	12/14/58	Tommy McDonald at Redskins (L)	148 (4, 0)
10/1/67	Ben Hawkins vs. Steelers (W)	187 (8, 2)	11/16/58	Bill Barnes (RB) vs. Cardinals (W)	109 (7, 0)
9/17/67	Gary Ballman vs. Redskins (W)	105 (4, 2)	10/26/58	Pete Retzlaff at Packers (L)	121 (6, 0)
9/17/67	Ben Hawkins vs. Redskins (W)	100 (5, 0)	10/14/56	Bobby Walston at Steelers (W)	108 (4, 1)
9/25/66	Pete Retzlaff (TE) vs. Giants (W)	120 (5, 1)	9/30/56	Bobby Walston at Rams (L)	115 (5, 0)
12/5/65	Ray Poage vs. Cowboys (L)	142 (5, 1)	12/11/55	Pete Pihos at Bears (L)	114 (11, 0)
12/5/65	Pete Retzlaff (TE) vs. Cowboys (L)	118 (6, 0)	12/4/55	Pete Pihos vs. Cardinals (W)	127 (10, 1)
11/28/65	Pete Retzlaff (TE) at Cardinals (W)	148 (9, 3)	11/27/55	Pete Pihos vs. Rams (L)	103 (6, 1)
11/14/65	Pete Retzlaff (TE) vs. Redskins (W)	204 (7, 0)	11/13/55	Bill Stribling vs. Browns (W)	123 (6, 2)
11/7/65	Pete Retzlaff (TE) at Browns (L)	151 (7, 3)	11/6/55	Pete Pihos at Redskins (L)	119 (8, 1)
10/17/65	Pete Retzlaff (TE) at Giants (L)	133 (6, 1)	12/12/54	Pete Pihos vs. Giants (W)	119 (8, 1)
9/26/65	Timmy Brown (RB) vs. Giants (L)	106 (8, 0)	11/28/54	Jerry Williams (RB) vs. Redskins (W)	163 (6, 1)
9/19/65	Timmy Brown (RB) vs. Cardinals (W)	129 (7, 1)	11/7/54	Dom Moselle (RB) vs. Cardinals (W)	100 (7, 1)
12/13/64		106 (6, 1)	10/23/54	Pete Pihos at Steelers (L)	111 (7, 1)
11/29/64		100 (5, 1)	10/17/54 10/3/54	Pete Pihos at Redskins (W)	132 (9, 3)
11/8/64 10/25/64	Pete Retzlaff (TE) at Rams (L) Bill Mack at Steelers (W)	105 (6, 0) 104 (3, 1)	10/3/54	Jerry Williams (RB) at Cardinals (W) Bobby Walston at Cardinals (W)	166 (5, 1) 110 (5, 3)
10/23/64	Timmy Brown (RB) vs. Steelers (W)	110 (2, 2)	11/21/53	Pete Pihos vs. Cardinals (W)	113 (7, 0)
10/4/04	Brown also 16-116-0TDs rushing	110 (2, 2)	11/15/53	Pete Pihos vs. Colts (W)	118 (7, 1)
9/20/64	Pete Retzlaff (TE) vs. 49ers (L)	121 (8, 1)	11/15/53	Bobby Walston vs. Colts (W)	110 (7, 1)
9/13/64	Pete Retzlaff (TE) vs. Giants (W)	139 (6, 1)	11/8/53	Bobby Walston vs. Giants (W)	176 (7, 6)
10/13/63	Tommy McDonald at Redskins (W)	137 (8, 1)	11/8/53	Pete Pihos vs. Giants (W)	145 (7, 2)
10/6/63	Pete Retzlaff (TE) vs. Cowboys (W)	107 (4, 0)	10/25/53	Pete Pihos at Cardinals (W)	156 (8, 1)
9/15/63	Tommy McDonald vs. Steelers (T)	179 (7, 2)	10/10/53	Bobby Walston at Browns (L)	110 (4, 0)
12/16/62	The state of the s	162 (4, 3)	12/7/52	Bud Grant vs. Dallas Texans (W)	203 (11, 2)
	Timmy Brown (RB) at Cardinals (L)	199 (5, 2)			186 (8, 1)
12/9/62	Pete Retzlaff (TE) vs. Steelers (L)	122 (7, 2)	11/23/52	Bobby Walston at Browns (W)	121 (4, 1)
12/2/62	Pete Retzlaff (TE) at Redskins (W)	135 (8, 1)	10/12/52	Bud Grant vs. Steelers (W)	111 (5, 1)
11/25/62	Tommy McDonald vs. Cowboys (W)	108 (3, 1)	9/28/52	Bud Grant at Steelers (W)	135 (4, 1)
11/25/62	Pete Retzlaff (TE) vs. Cowboys (W)	113 (4, 0)	10/21/51	Bobby Walston* at Giants (L)	118 (6, 2)
10/28/62	Timmy Brown (RB) at Vikings (L)	174 (5, 1)	10/22/50	Jack Ferrante at Steelers (W)	118 (5, 0)
10/21/62	Howard Cassady vs. Redskins (L)	133 (8, 2)	10/15/50	Jack Ferrante at Colts (W)	103 (6, 0)
10/14/62	Tommy McDonald at Cowboys (L)	131 (7, 0)	10/7/50	Jack Ferrante vs. Rams (W)	101 (4, 2)
9/30/62	Tommy McDonald vs. Browns (W)	140 (6, 1)	11/13/49	Clyde Scott* (RB) at Redskins (W)	127 (4, 1)
9/23/62	Timmy Brown (RB) vs. Giants (L)	160 (9, 1)	12/12/48	Jack Ferrante vs. Lions (W)	184 (7, 3)
9/16/62	Pete Retzlaff (TE) vs. Cardinals (L)	126 (4, 0)	11/28/48	Pete Pihos vs. Steelers (W)	112 (7, 1)
12/17/61	Pete Retzlaff at Lions (W)	105 (9, 1)	11/7/48	Pete Pihos at Giants (W)	128 (5, 2)
12/10/61	Tommy McDonald vs. Giants (L)	237 (7, 2)	12/14/47	Pete Pihos* vs. Packers (W)	108 (4, 1)
11/26/61	Tommy McDonald vs. Cowboys (W)	131 (5, 3)	11/11/45	Jack Ferrante vs. Giants (W)	135 (5, 2)
11/5/61	Tommy McDonald vs. Bears (W)	109 (6, 1)	10/28/45	Jack Ferrante vs. Browns (W)	101 (5,1)
10/29/61	Tommy McDonald at Redskins (W)	141 (7, 1)			

ALL-TIME 100-YARD RECEIVING GAMES

<u>Date</u>	Player/Opponent/Result	Yds (Rec, TD)
12/5/43	Tony Bova vs. Packers (L)	106 (3, 2)
11/1/42	Fred Meyer* at Redskins (L)	119 (4, 0)
12/1/40	Don Looney* at Redskins (L)	180 (14, 0)
10/26/40	Lester McDonald vs. Brook. Dodg. (L)	102 (6, 0)
9/22/40	Don Looney* at Rams (L)	129 (8, 2)
9/15/40	Don Looney* at Packers (L)	115 (8, 1)
11/19/39	Herschel Ramsey at Bears (L)	131 (8, 1)
9/11/38	Joe Carter vs. Redskins (L)	116 (6, 2)
11/14/37	Joe Carter at Packers (L)	139 (6, 1)

r			
	M(OST 100-YARD RECEIVING GAMES, Careei	
	1.	Pete Retzlaff	
	2t.	Harold Carmichael	
	_	Mike Quick	
	4.	DeSean Jackson	
	5.	Tommy McDonald	
	6. 7t.	Fred Barnett	
	/ι.	Pete Pihos	
	9t.	Ben Hawkins	
	,	Harold Jackson	
		*includes playoff games	
	M	OST 150-YARD RECEIVING GAMES, Careei	r
	1.	DeSean Jackson	,
	2t.	Jeremy Maclin5	
		Tommy McDonald5	
	4t.		
		Fred Barnett	
- 1	M	TO I SOUL AND IN THE CHINNEY CARMED CORRES	
		OST 200-YARD RECEIVING GAMES, Career	
	1t.	DeSean Jackson	
		DeSean Jackson1Kevin Curtis1	
		DeSean Jackson1Kevin Curtis1Pete Retzlaff1	
		DeSean Jackson1Kevin Curtis1Pete Retzlaff1Tommy McDonald1	
		DeSean Jackson1Kevin Curtis1Pete Retzlaff1	
	1t.	DeSean Jackson 1 Kevin Curtis 1 Pete Retzlaff 1 Tommy McDonald 1 Bud Grant 1	
	1t.	DeSean Jackson 1 Kevin Curtis 1 Pete Retzlaff 1 Tommy McDonald 1 Bud Grant 1 OST 100-YARD RECEIVING GAMES, Season	n
	1t.	DeSean Jackson 1 Kevin Curtis 1 Pete Retzlaff 1 Tommy McDonald 1 Bud Grant 1	n
	1t. M(DeSean Jackson 1 Kevin Curtis 1 Pete Retzlaff 1 Tommy McDonald 1 Bud Grant 1 DST 100-YARD RECEIVING GAMES, Season Terrell Owens (2004) 7 Irving Fryar (1997) 6	n
	1t. M(DeSean Jackson 1 Kevin Curtis 1 Pete Retzlaff 1 Tommy McDonald 1 Bud Grant 1 OST 100-YARD RECEIVING GAMES, Season Terrell Owens (2004) 7 Irving Fryar (1997) 6 Mike Quick (1983) 6	n
	1t. M(1. 2t.	DeSean Jackson 1 Kevin Curtis 1 Pete Retzlaff 1 Tommy McDonald 1 Bud Grant 1 DST 100-YARD RECEIVING GAMES, Season Terrell Owens (2004) 7 Irving Fryar (1997) 6 Mike Quick (1983) 6	n
	1t. M(1. 2t.	DeSean Jackson 1 Kevin Curtis 1 Pete Retzlaff 1 Tommy McDonald 1 Bud Grant 1 DST 100-YARD RECEIVING GAMES, Season 1 Terrell Owens (2004) 7 Irving Fryar (1997) 6 Mike Quick (1983) 6 (10 times) last by Zach Ertz (2018) 5	n
	1t. M(1. 2t. 4t.	DeSean Jackson 1 Kevin Curtis 1 Pete Retzlaff 1 Tommy McDonald 1 Bud Grant 1 DST 100-YARD RECEIVING GAMES, Season 1 Terrell Owens (2004) 7 Irving Fryar (1997) 6 Mike Quick (1983) 6 (10 times) last by Zach Ertz (2018) 5	n
	1t. M(1. 2t. 4t.	DeSean Jackson 1 Kevin Curtis 1 Pete Retzlaff 1 Tommy McDonald 1 Bud Grant 1 DST 100-YARD RECEIVING GAMES, Season Terrell Owens (2004) 7 Irving Fryar (1997) 6 Mike Quick (1983) 6 (10 times) last by Zach Ertz (2018) 5 *regular season only DNSECUTIVE 100-YD RECEIVING GAMES PLAYER (YEAR)	n
	1t. M(1. 2t. 4t.	DeSean Jackson 1 Kevin Curtis 1 Pete Retzlaff 1 Tommy McDonald 1 Bud Grant 1 DST 100-YARD RECEIVING GAMES, Season Terrell Owens (2004) 7 Irving Fryar (1997) 6 Mike Quick (1983) 6 (10 times) last by Zach Ertz (2018) 5 *regular season only DNSECUTIVE 100-YD RECEIVING GAMES PLAYER (YEAR) GAMES Terrell Owens (2004) 5	n
	1t. M(1. 2t. 4t.	DeSean Jackson 1 Kevin Curtis 1 Pete Retzlaff 1 Tommy McDonald 1 Bud Grant 1 DST 100-YARD RECEIVING GAMES, Season Terrell Owens (2004) 7 Irving Fryar (1997) 6 Mike Quick (1983) 6 (10 times) last by Zach Ertz (2018) 5 *regular season only PNSECUTIVE 100-YD RECEIVING GAMES PLAYER (YEAR) GAMES Terrell Owens (2004) 5 Harold Jackson (last 2 in 1971, first 3 in 1972) 5	n
	1t. M(1. 2t. 4t.	DeSean Jackson 1 Kevin Curtis 1 Pete Retzlaff 1 Tommy McDonald 1 Bud Grant 1 DST 100-YARD RECEIVING GAMES, Season Terrell Owens (2004) 7 Irving Fryar (1997) 6 Mike Quick (1983) 6 (10 times) last by Zach Ertz (2018) 5 *regular season only DNSECUTIVE 100-YD RECEIVING GAMES PLAYER (YEAR) GAMES Terrell Owens (2004) 5	n

^{* -} denotes rookie; <u>Underline</u> - denotes playoff game

ALL-TIME MULTI-SACK GAMES

<u>Date</u>	Player/Opponent/Result	<u>Sacks</u>	9/21/08	Omar Gaither vs. Steelers (W)	1.5
	Fletcher Cox at Redskins (W)	3.0	12/9/07	Trent Cole vs. Giants (L)	2.0
	Chris Long vs. Texans (W)	2.0	10/28/07	Trent Cole at Vikings (W)	2.0
12/9/18	Michael Bennett at Cowboys (L)	1.5	9/23/07	Trent Cole vs. Lions (W)	3.5
12/9/18	Fletcher Cox at Cowboys (L)	1.5	9/23/07	Brodrick Bunkley vs. Lions (W)	2.0
	Michael Bennett vs. Cowboys (L)	2.0	9/23/07	Juqua Parker vs. Lions (W)	2.0
	Brandon Graham vs. Cowboys (L)	1.5	9/9/07	Trent Cole at Packers (L)	1.5
	Chris Long at Jaguars (W)	2.0	1/13/07	Darwin Walker at Saints (L)	2.0
10/28/18	Jordan Hicks at Jaguars (W)	1.5 1. 5	12/31/06	Matt McCoy vs. Falcons (W)	2.0
9/23/18 9/6/18	Derek Barnett vs. Colts (W) Fletcher Cox vs. Falcons (W)	1.5 1.5	12/31/06 11/19/06	Juqua Parker vs. Falcons (W) Trent Cole vs. Titans (L)	2.0 1.5
9/6/18	Jordan Hicks vs. Falcons (W)	1. 5 1.5	10/8/06	Darwin Walker vs. Cowboys (W)	3.0
	Brandon Graham at Seahawks (L)	1.5 1.5	10/8/06	Darren Howard vs. Cowboys (W)	2.0
	Derek Barnett* at Cowboys (W)	2.0	9/17/06	Jevon Kearse vs. Giants (L)	2.5
	Derek Barnett* vs. Redskins (W)	2.0	9/17/06	Trent Cole vs. Giants (L)	2.0
	Brandon Graham at Redskins (W)	2.0	9/17/06	Mike Patterson vs. Giants (L)	1.5
	Fletcher Cox vs. Redskins (L)	1.5	9/10/06	Trent Cole at Texans (W)	2.0
	Fletcher Cox vs. Steelers (W)	2.0	11/20/05	Jevon Kearse at Giants (L)	2.5
	Fletcher Cox vs. Redskins (L)	2.0	11/20/05	Trent Cole* at Giants (L)	2.0
	Brandon Graham at Patriots (W)	2.0	11/14/05	Trent Cole* vs. Cowboys (L)	2.0
	Connor Barwin at Patriots (W)	2.0	9/12/05	Brian Dawkins at Falcons (L)	1.5
	Vinny Curry at Lions (L)	2.0	9/12/05	Darwin Walker at Falcons (L)	1.5
	Brandon Graham at Cobwoys (W)	2.0	1/23/05	Derrick Burgess vs. Falcons (W)	2.0
	Fletcher Cox vs. Saints (W)	3.0	12/5/04	Corey Simon vs. Packers (W)	2.0
	Connor Barwin vs. Titans (W)	2.0	12/5/04	Darwin Walker vs. Packers (W)	2.0
	Trent Cole vs. Titans (W)	2.0	11/28/04	Corey Simon at Giants (W)	2.0
	Brandon Graham vs. Panthers (W)	1.5	11/7/04	Sam Rayburn at Steelers (L)	2.0
	Connor Barwin vs. Panthers (W)	3.5	10/31/04	Jevon Kearse vs. Ravens (W)	2.0
	Vinny Curry vs. Giants (W)	2.0	9/26/04	Jevon Kearse at Lions (W)	3.0
	Connor Barwin vs. Giants (W)	3.0	11/16/03	Darwin Walker vs. Giants (W)	1.5
	Connor Barwin vs. Rams (W)	2.0		N.D. Kalu at Cowboys (W)	2.0
	Trent Cole vs. Bears (W)	3.0	12/8/02	Brandon Whiting at Seahawks (W)	2.0
	Mychal Kendricks vs. Bears (W)	2.0	12/1/02	N.D. Kalu vs. Rams (W)	3.0
12/1/13	Brandon Graham vs. Cardinals (W)	2.0	12/1/02	Hugh Douglas vs. Rams (W)	2.0
12/1/13	Trent Cole vs. Cardinals (W)	2.0	11/3/02	Hugh Douglas at Bears (W)	2.0
	Trent Cole vs. Redskins (W)	2.0	10/20/02	Carlos Emmons vs. Buccaneers (W)	2.0
12/13/12	Brandon Graham vs. Bengals (L)	2.5	12/9/01	Derrick Burgess at Chargers (W)	2.0
12/13/12	Fletcher Cox* vs. Bengals (L)	1.5	11/29/01	Corey Simon at Chiefs (W)	2.0
12/2/12	Brandon Graham at Cowboys (L)	1.5	11/25/01	Corey Simon vs. Redskins (L)	2.0
9/23/12	Jason Babin at Cardinals (L)	1.5	11/18/01	Troy Vincent at Cowboys (W)	1.5
12/18/11	Jason Babin vs. Jets (W)	3.0	11/11/01	Hugh Douglas vs. Vikings (W)	2.5
12/11/11	Jason Babin at Dolphins (W)	3.0	11/4/01	Hugh Douglas vs. Cardinals (W)	2.0
12/11/11	Trent Cole at Dolphins (W)	3.0	9/23/01	Brandon Whiting at Seahawks (W)	2.0
12/1/11	Jason Babin at Seahawks (L)	2.0	12/31/00	Hugh Douglas vs. Buccaneers (W)	2.0
10/30/11	Jason Babin vs. Cowboys (W)	2.0	11/19/00	Brian Dawkins vs. Cardinals (W)	2.0
10/2/11	Jason Babin vs. 49ers (L)	3.0	11/19/00	Jeremiah Trotter vs. Cardinals (W)	2.0
9/18/11	Cullen Jenkins at Falcons (L)	2.0	11/19/00	Corey Simon* vs. Cardinals (W)	1.5
9/11/11	Jason Babin at Rams (W)	2.0	11/5/00	Brandon Whiting vs. Cowboys (W)	1.5
11/28/10	Trent Cole at Bears (L)	2.0	10/22/00	Hugh Douglas vs. Bears (W)	1.5
10/17/10	Trent Cole vs. Falcons (W)	2.0	10/8/00	Hugh Douglas vs. Redskins (L)	2.0
9/26/10	Trent Cole at Jaguars (W)	2.0	9/24/00	Corey Simon* at Saints (W)	2.0
9/26/10	Trevor Laws at Jaguars (W)	2.0	9/17/00	Hugh Douglas at Packers (L)	2.5
9/12/10	Juqua Parker vs. Packers (L)	2.0	9/3/00	Hugh Douglas at Cowboys (W)	2.0
12/20/09	Trent Cole vs. 49ers (W)	2.0	1/2/00	Tyrone Williams vs. Rams (W)	2.0
12/13/09	Darren Howard at Giants (W)	2.0	12/19/99	Mike Mamula vs. Patriots (W)	3.0
10/26/09	Trent Cole at Redskins (W)	2.0	10/31/99	Greg Jefferson vs. Giants (L)	1.5
9/13/09	Darren Howard at Panthers (W)	2.0	11/22/98	Bill Johnson at Giants (L)	1.5
12/28/08	Chris Clemons vs. Cowboys (W)	2.0	11/15/98	Hugh Douglas at Redskins (L)	1.5
11/16/08	Trent Cole at Bengals (T)	2.0	11/8/98	Hugh Douglas vs. Lions (W)	2.5
11/16/08	Darren Howard at Bengals (T)	2.0	10/18/98	Hugh Douglas at Chargers (L)	4.5
11/2/08 9/21/08	Darren Howard at Seahawks (W)	1.5 2.5	10/11/98	Hollis Thomas vs. Redskins (W)	2.0
9/21/08 9/21/08	Juqua Parker vs. Steelers (W) Darren Howard vs. Steelers (W)		10/11/98	Hugh Douglas vs. Redskins (W)	1.5 1.5
9/21/08	Darreit Huwaru vs. Steeters (W)	2.0	10/11/98	Al Wallace vs. Redskins (W)	
				* - denotes rookie <u>; Underline</u> - deno	ites playon game

ALL-TIME MULTI-SACK GAMES

	FILME MULII-9				
<u>Date</u>	Player/Opponent/Result	<u>Sacks</u>	9/15/91	Mike Golic at Cowboys (W)	2.0
12/14/97		2.0	9/1/91	Reggie White at Packers (W)	3.0
11/2/97	Hollis Thomas at Cardinals (L)	1.5	12/29/90	Seth Joyner at Phoenix Cardinals (W)	2.0
10/26/97	•	3.5	12/16/90	Clyde Simmons vs. Packers (W)	1.5
	William Thomas vs. Cowboys (W)	2.0	12/16/90	Reggie White vs. Packers (W)	1.5
9/15/97		2.0	11/18/90	Clyde Simmons at Falcons (W)	2.0
	William Fuller vs. Cardinals (W)	3.0	11/12/90	Reggie White vs. Redskins (W)	2.0
12/1/96	William Fuller vs. Giants (W)	2.0	11/4/90	Seth Joyner vs. Patriots (W)	2.0
	William Thomas at Cardinals (L)	2.0	10/15/90	Jessie Small vs. Vikings (W)	2.0
	Mike Mamula at Giants (W)	2.5	9/30/90	Reggie White vs. Colts (L)	3.0
	William Fuller at Giants (W)	2.0	9/16/90	Mike Pitts vs. Phoenix Cardinals (L)	2.0
	Rhett Hall at Giants (W)	1.5	9/16/90	Reggie White vs. Phoenix Cardinals (L)	2.0
	William Thomas at Giants (W)	1.5	12/18/89	Jerome Brown at Saints (L)	2.0
9/22/96	William Fuller at Falcons (W)	2.0	10/29/89	Clyde Simmons at Broncos (W)	3.5
9/1/96	Mike Mamula at Redskins (W)	2.0	10/29/89	Reggie White at Broncos (W)	1.5
	William Fuller vs. Cardinals (L)	2.0	10/22/89	Seth Joyner vs. Los Angeles Raiders (W)	2.0
	William Fuller vs. Cowboys (W)	1.5	10/15/89	Jerome Brown at Phoenix Cardinals (W)	2.5
12/3/95	William Fuller at Seahawks (L)	2.0	10/8/89	Reggie White vs. Giants (W)	2.0
12/3/95		2.0	9/24/89	Reggie White vs. 49ers (L)	2.5
11/19/95		3.0	9/24/89	Mike Pitts vs. 49ers (L)	2.0
	5 Andy Harmon vs. Giants (W)	2.0	9/24/89	Clyde Simmons vs. 49ers (L)	2.0
	5 William Fuller vs. Rams (W) 5 Andy Harmon vs. Rams (W)	2.0 2.0	9/17/89 9/10/89	Jerome Brown at Redskins (W)	2.0 2.0
	5 Andy Harmon at Giants (W)	2.0	12/18/88	Clyde Simmons vs. Seahawks (W) Reggie White at Cowboys (W)	2.0
10/15/95		2.0	12/10/88	Reggie White at Phoenix Cardinals (W)	2.0
10/13/75	Andy Harmon vs. Redskins (W)	3.0	11/27/88	Clyde Simmons vs. Phoenix Cardinals (W)	2.5
10/1/95	Mike Mamula at Saints (W)	2.0	11/6/88	Reggie White vs. Los Angeles Rams (W)	2.0
12/18/94		2.0	10/30/88	Reggie White vs. Falcons (L)	2.0
12/4/94	William Fuller at Cowboys (L)	1.5	10/10/88	Reggie White vs. Giants (W)	2.5
11/6/94	Andy Harmon vs. Cardinals (W)	2.0	10/2/88	Clyde Simmons vs. Oilers (W)	2.0
	William Thomas vs. Oilers (W)	2.0	9/25/88	Reggie White at Vikings (L)	4.0
9/18/94	Bill Romanowski vs. Packers (W)	1.5	12/27/87	Reggie White vs. Bills (W)	2.0
9/12/94	William Fuller vs. Bears (W)	2.0	12/20/87	Reggie White at Jets (W)	2.0
1/3/94	Andy Harmon vs. 49ers (W)	3.0	12/6/87	Reggie White at Giants (L)	2.0
	B Clyde Simmons vs. Saints (W)	2.0	11/29/87	Mike Pitts at Patriots (W)	2.0
12/6/93	Andy Harmon at Cowboys (L)	2.5	11/29/87	Reggie White at Patriots (W)	2.0
	B Mike Flores at Redskins (W)	2.0	11/22/87	Reggie White vs. St. Louis Rams (L)	2.0
	Andy Harmon vs. Cowboys (L)	2.0	11/15/87		3.0
9/19/93	Clyde Simmons vs. Redskins (W)	2.0	11/1/87	Jerome Brown at St. Louis Rams (W)	2.0
	2 Clyde Simmons vs. Giants (W)	1.5	11/1/87	Reggie White at St. Louis Rams (W)	2.0
	2 Clyde Simmons at Seahawks (W)	2.0	10/25/87	Reggie White vs. Cowboys (W)	2.5
12/13/92		2.0	10/18/87	Fred Smalls at Packers (L)	2.5
12/6/92	Andy Harmon vs. Vikings (W)	2.5	10/18/87	Ray Phillips at Packers (L)	1.5
11/29/92		2.0	9/20/87	Clyde Simmons vs. Saints (W)	1.5
11/22/92	2 Reggie White at Giants (W) 2 Clyde Simmons at Giants (W)	3.5 3.0	9/20/87	Reggie White vs. Saints (W)	1.5 3.0
11/22/72	•	1.5	12/14/86	Reggie White at Cowboys (W)	
11/8/92	Clyde Simmons vs. Los Angeles Raiders (W) Reggie White vs. Los Angeles Raiders (W)	1.5	12/7/86 11/30/86	Reggie White vs. St. Louis Rams (T) Reggie White at Los Angeles Raiders (W)	2.0 4.0
10/11/92		2.0	11/23/86	Ken Clarke at Seahawks (L)	2.0
10/5/92	Reggie White vs. Cowboys (W)	2.0	11/9/86	Greg Brown vs. Giants (L)	2.0
9/20/92	Clyde Simmons vs. Broncos (W)	1.5	11/2/86	Reggie White at St. Louis Rams (L)	4.0
9/13/92	Clyde Simmons at Phoenix Cardinals (W)	3.0	10/5/86	Garry Cobb at Falcons (W)	4.0
12/22/9		2.0	9/7/86	Ken Clarke at Redskins (L)	2.0
12/8/91	Clyde Simmons at Giants (W)	2.0	12/22/85	Garry Cobb at Vikings (W)	2.0
12/2/91	Seth Joyner at Oilers (W)	2.0	12/22/85	Reggie White at Vikings (W)	2.0
11/17/9	Clyde Simmons vs. Bengals (W)	2.0	12/22/85	Reggie Wilkes at Vikings (W)	2.0
11/17/97		2.0	12/8/85	Ray Ellis vs. Redskins (L)	2.0
11///01	Cluda Cimmona va Cianta (M)	1 5	11/17/05		2.0

* - denotes rookie: <u>Underline</u> - denotes playoff game

3.0

2.0

2.0

3.0

1.5

1.5

1.5

1.5

2.0

2.0

4.5

11/10/85

10/13/85

10/6/85

2.5 10/6/85

11/17/85 Reggie White at St. Louis Rams (W)

Greg Brown at Saints (L)

Ken Clarke at Saints (L)

Reggie White vs. Falcons (W)

Greg Brown vs. St. Louis Rams (W)

11/10/85 Ken Clarke vs. Falcons (W)

Clyde Simmons vs. Giants (W)

Wes Hopkins at Buccaneers (L)

Clyde Simmons vs. Steelers (W)

Clyde Simmons at Cowboys (W)

Jerome Brown at Cowboys (W)

Reggie White vs. Giants (W)

11/4/91

11/4/91

10/6/91

9/22/91

9/15/91

9/15/91

ALL-TIME MULTI-SACK GAMES



<u>Date</u>	Player/Opponent/Result	Sacks
9/29/85	Reggie White vs. Giants (L)	2.5
9/29/85	Ken Clarke vs. Giants (L)	1.5
12/16/84	Greg Brown at Falcons (L)	4.0
12/16/84	Ken Clarke at Falcons (L)	2.0
12/16/84	Byron Darby at Falcons (L)	2.0
12/9/84	Byron Darby vs. Patriots (W)	1.5
12/9/84	Dennis Harrison vs. Patriots (W)	1.5
12/2/84	Greg Brown vs. Cowboys (L)	1.5
11/25/84	Dennis Harrison at St. Louis Rams (L)	1.5
11/4/84	Ken Clarke at Lions (T)	3.0
10/21/84	Dennis Harrison vs. Giants (W)	2.0
10/21/84	Greg Brown vs. Giants (W)	1.5
10/14/84	Ken Clarke vs. Colts (W)	2.0
10/14/84	Dennis Harrison vs. Colts (W)	2.0
9/30/84	Greg Brown at Redskins (L)	2.0
12/18/83	Greg Brown at St. Louis Rams (L)	2.5
11/20/83	Greg Brown vs. Giants (L)	2.0
11/13/83	Dennis Harrison at Bears (L)	3.0
10/9/83	Dennis Harrison at Giants (W)	2.0
10/2/83	Dennis Harrison at Falcons (W)	3.0
9/25/83	Carl Hairston at St. Louis Rams (L)	2.0
9/25/83	Joel Williams at St. Louis Rams (L)	1.5
12/26/82	Greg Brown at Cowboys (W)	2.0
12/26/82	Dennis Harrison at Cowboys (W)	1.5
12/19/82	Carl Hairston vs. Oilers (W)	2.0
12/11/82	Dennis Harrison at Giants (L)	2.0
12/5/82	Dennis Harrison vs. St. Louis Rams (L)	2.0
11/28/82	Dennis Harrison at Redskins (L)	2.0

MOST MULTI-SACK GAMES, Career
1. Reggie White 38 2. Clyde Simmons 22 3. Trent Cole 20 4. Hugh Douglas 13 5. Dennis Harrison 11 *includes playoff games
MOST MULTI-SACK GAMES, Season
1. Reggie White (1987) 9 2. Clyde Simmons (1992) 7 3t. Jason Babin (2011) 6 Reggie White (1988) 6 5t. Hugh Douglas (2000) 5 Clyde Simmons (1991) 5 *regular season only
MOST 3-SACK GAMES, Career
1. Reggie White
MOST 3-SACK GAMES, Season
1t. Jason Babin (2011) 3 Reggie White (1986) 3 3t. Connor Barwin (2014) 2 Dennis Harrison (1983) 2 Clyde Simmons (1992) 2 *regular season only
MOST CONSECUTIVE MULTI-SACK GAMES
1. Reggie White (1987) 4 2t. Jason Babin (2011) 3 William Fuller (1995) 3 Andy Harmon (1995) 3 Dennis Harrison (1982) 3 Reggie White (1986) 3

^{* -} denotes rookie: <u>Underline</u> - denotes playoff game

MULTI-INTERCEPTION GAMES SINCE 1960

- .	DI 10 11 11	
<u>Date</u>	Player/Opponent/Result	<u>INTs</u>
1/1/17	Jordan Hicks (LB) vs. Cowboys (W)	2
12/22/16		2
9/9/12	Dominique Rodgers-Cromartie at Browns (W)	2
9/9/12	Kurt Coleman at Browns (W)	2
10/16/11	Kurt Coleman at Redskins (W)	3
11/21/10	Asante Samuel vs. Giants (W)	2
11/15/10	Dimitri Patterson at Redskins (W)	2
11/7/10	Asante Samuel vs. Colts (W)	2
11/29/09	Asante Samuel vs. Redskins (W)	2
10/11/09	Asante Samuel vs. Buccaneers (W)	2
9/13/09	Sheldon Brown at Panthers (W)	2
10/8/06	Lito Sheppard vs. Cowboys (W)	2
10/2/05	Sheldon Brown at Chiefs (W)	2
10/17/04	Lito Sheppard vs. Panthers (W)	2
12/8/02	Bobby Taylor at Seahawks (W)	2
1/12/02	Damon Moore vs. Buccaneers (W)	2
12/16/01	Brian Dawkins at Redskins (W)	2
9/24/00	Troy Vincent at Saints (W)	2
12/19/99	Troy Vincent vs. Patriots (W)	2
12/14/96	Michael Zordich at Jets (W)	2
9/22/96	William Thomas at Falcons (W)	2
12/17/95	William Thomas vs. Cardinals (W)	2
10/15/95	William Thomas at Giants (W)	2
12/26/93	• • •	2
10/17/93	Mark McMillian at Giants (L)	2
1/3/93	Eric Allen at Saints (W)	2
11/8/92	Eric Allen vs. Los Angeles Raiders (W)	2
11/17/91	Wes Hopkins vs. Bengals (W)	2
9/15/91	Rich Miano at Cowboys (W)	2
12/23/90	Eric Allen vs. Cowboys (W)	2
12/18/88	Wes Hopkins at Cowboys (W)	2
11/20/88	Terry Hoage at Giants (W)	2
9/4/88	Terry Hoage at Buccaneers (W)	2
9/20/87		2
	Elbert Foules vs. Saints (W)	
12/21/86	Roynell Young vs. Redskins (L)	2
9/14/86	Andre Waters at Bears (L)	2
10/20/85	Wes Hopkins vs. Cowboys (W)	
12/2/84	Wes Hopkins vs. Cowboys (L)	2
12/19/82	Roynell Young vs. Oilers (W)	2
12/20/81	Herman Edwards vs. St. Louis Rams (W)	2
9/17/81	Brenard Wilson at Bills (W)	2
1/3/81	Herman Edwards vs. Vikings (W)	2
1/3/81	Roynell Young vs. Vikings (W)	2
9/22/80	Herman Edwards vs. Giants (W)	2
11/4/79	Herman Edwards vs. Browns (L)	2
10/14/79	Randy Logan at St. Louis Rams (W)	2
12/17/78	Herman Edwards vs. Giants (W)	2
9/17/78	Deac Sanders at Saints (W)	2
12/4/77	Randy Logan at Cowboys (L)	2
11/6/77	Deac Sanders vs. Saints (W)	2
10/9/77	Deac Sanders at Giants (W)	2
12/21/75	Frank LeMaster at Redskins (W)	2
12/21/75	Artimus Parker at Redskins (W)	2
11/30/75	Bill Bergey vs. 49ers (W)	2
10/5/75	Bill Bradley vs. Redskins (W)	2
11/5/72	Bill Bradley vs. St. Louis Rams (T)	2
10/8/72	Bill Bradley at Redskins (L)	2

<u>i</u>	12/12/71	Leroy Keyes vs. St. Louis Rams (W)	
	11/21/71	Bill Bradley at St. Louis Rams (W)	
	11/7/71	Bill Bradley at Redskins (T)	
	10/31/71	Bill Bradley vs. Broncos (W)	
2	9/26/71	Bill Bradley vs. Cowboys (L)	
}	11/8/70	Adrian Young vs. Dolphins (W)	
2	12/21/69	Joe Scarpati at 49ers (L)	
2	10/13/69	·	
2	11/17/68		
2	10/29/67	Ron Medved vs. Cowboys (W)	
2	10/23/66	Joe Scarpati at Giants (W)	
2	9/18/66	Joe Scarpati vs. Falcons (W)	
	12/12/65	Jim Nettles at Steelers (W)	
	12/12/65	Joe Scarpati at Steelers (W)	
	11/28/65	Nate Ramsey at St. Louis Rams (W)	
	11/28/65	Al Nelson at St. Louis Rams (W)	
	12/13/64	Nate Ramsey at St. Louis Rams (L)	
	12/1/63	Dave Lloyd at Steelers (T)	
	10/13/63	Don Burroughs at Redskins (W)	
	12/9/62	Ben Scotti vs. Steelers (L)	
	10/6/62	Don Burroughs at Steelers (L)	
	12/3/61	Don Burroughs at Steelers (W)	
	12/3/61	Chuck Bednarik at Steelers (W)	
	11/27/60	Don Burroughs vs. Giants (W)	
	10/16/60	Gene Johnson vs. Lions (W)	
	10/9/60	Don Burroughs vs. St. Louis Rams (W)	
	9/30/60	Chuck Weber at Cowboys (W)	
2			

* - denotes rookie; <u>Underline</u> - denotes playoff game

M	OST MULTI-INT GAMES, Career
1.	Bill Bradley
2t.	Don Burroughs
	Herman Edwards
4t.	Asante Samuel, Eric Allen 4
	Wes Hopkins, Joe Scarpati4
	*includes playoff games
м	OST MULTI-INT GAMES, Season
1.	· · · · · · · · · · · · · · · · · · ·
2t.	
۷۱.	*regular season only
	regular season only
M	OST 3-INT GAMES, Career
1t.	Kurt Coleman
	Don Burroughs
	Jim Nettles
	Nate Ramsey 1
	Joe Scarpati
	Chuck Weber1
	*includes playoffs
C	DNSECUTIVE MULTI-INT GAMES
1.	Bill Bradley (1971)
	Dict Diagram (1771)

ALL-TIME INTERCEPTION RETURNS FOR TDS

<u>Date</u>	Player/Opponent/Result	<u>Yards</u>	10/15/78	John Sanders vs. Washington (W)	19
1/21/18	Patrick Robinson vs. Vikings (W)	50	12/21/75	Frank LeMaster at Redskins (W)	89
	Jalen Mills vs. 49ers (W)	37	12/21/75	Joe Lavender at Redskins (W)	36
	Malcolm Jenkins vs. Giants (W) Leodis McKelvin vs. Redskins (L)	34 29	9/29/74 12/9/73	Joe Lavender vs. Baltimore Colts (W) John Outlaw vs. Jets (W)	37 45
	Malcolm Jenkins at Redskins (L)	64	12/1//3	Al Nelson at Giants (W)	19
12/6/15	Malcolm Jenkins at Patriots (W)	99	10/19/69	Bill Bradley* at Cowboys (L)	56
11/8/15	Jordan Hicks* at Cowboys (W)	67	10/13/69	Nate Ramsey at Baltimore Colts (L)	26
10/19/15		17	9/21/69	Joe Scarpati vs. Browns (L)	34
11/10/14	Bradley Fletcher vs. Panthers (W)	34	12/10/67	Joe Scarpati at Cowboys (L)	67
9/28/14	Malcolm Jenkins at 49ers (L)	53	10/8/67	Don Hultz at Falcons (W)	16
	Brandon Boykin vs. Bears (W)	54	11/20/66	Jim Nettles at 49ers (W)	34
11/13/11	Asante Samuel vs. Cardinals (L) Dimitri Patterson at Redskins (W)	20 40	12/12/65 12/12/65	Jim Nettles* at Steelers (W) George Tarasovic at Steelers (W)	56 40
12/6/09	Sheldon Brown at Falcons (W)	83	12/12/65	Maxie Baughan at Steelers (W)	33
10/26/09		9	12/6/64	Joe Scarpati* vs. Cowboys (W)	24
1/4/09	Asante Samuel at Vikings (W)	44	10/25/64	Irv Cross at Steelers (W)	94
12/15/08		50	11/10/63	Lee Roy Caffey* at Giants (L)	87
10/12/08	Juqua Parker at 49ers (W)	55	10/13/57	Jimmy Harris* at Browns (L)	65
	Trent Cole at Giants (W)	19	10/5/57	Jerry Norton vs. Giants (L)	99
12/10/06 11/12/06	Michael Lewis at Redskins (W)	84 70	10/14/56 11/13/55	Eddie Bell at Steelers (W) Bibbles Bawel vs. Browns (W)	28 40
10/8/06	Sheldon Brown vs. Redskins (W) Lito Sheppard vs. Cowboys (W)	102	1 ' '	Bibbles Bawel at Steelers (L)	40
10/2/05	Sheldon Brown at Chiefs (W)	40	12/12/54	Jerry Norton* vs. Giants (W)	69
11/15/04	Lito Sheppard at Cowboys (W)	101	11/15/53	Chuck Bednarik vs. Baltimore Colts (W)	26
10/17/04	Lito Sheppard vs. Panthers (W)	64	12/14/52		45
10/5/03	ND Kalu vs. Redskins (W)	15	12/7/52	Vic Sears vs. Dallas Texans (W)	9
1/11/03	Bobby Taylor vs. Falcons (W)	39	11/2/52	Russ Craft at Packers (L)	32
12/21/02		80	10/29/50	Joe Muha vs. Redskins (W)	19
12/1/02 1/12/02	Bobby Taylor vs Rams (W) Damon Moore vs. Buccaneers (W)	23 59	10/22/50 9/24/50	Norm Willey* at Steelers (W) Frank Reagan at Chicago Cardinals (W)	41 46 (lateral)
11/18/01	Jeremiah Trotter at Cowboys (W)	50	12/4/49	Joe Muha at Giants (W)	28
11/18/01	William Hampton at Cowboys (W)	33	11/20/49	Pat McHugh vs. NY Bulldogs (W)	21
11/19/00	Mike Caldwell vs. Cardinals (W)	26	11/10/46	Gil Steinke at Giants (L)	52
9/3/00	Jeremiah Trotter at Cowboys (W)	27	12/3/44	Vic Lindskog* vs. Brooklyn Tigers (W)	65
1/2/00	Mike Mamula vs. Rams (W)	41	11/26/44	Tom Miller vs. Bears (L)	35
1/2/00	Al Harris vs. Rams (W)	17	11/19/44 11/7/43	Jack Hinkle at Redskins (W)	50
11/21/99 10/24/99	Brandon Whiting vs. Colts (L) Brian Dawkins at Dolphins (L)	22 67	10/31/43	Larry Cabrelli vs. Redskins (T) Ben Kish vs. Chicago Cardinals (W)	24 86
10/24/77	Bobby Taylor at Giants (L)	18	9/16/38	Jay Arnold at Pittsburgh Pirates (W)	22
12/7/97	Brian Dawkins vs. Giants (L)	64	10/10/37	Maurice Harper* at Redskins (W)	20
11/3/96	Troy Vincent at Cowboys (W)	90 (lateral)	11/6/34	Swede Hanson vs. Cincinnati Reds (W)	N/A
12/30/95	William Thomas vs. Lions (W)	30	1	Lee Woodruff vs. Cincinnati Reds (W)	55
12/30/95	Barry Wilburn vs. Lions (W)	24	* - denote		
9/10/95	William Thomas at Cardinals (W) Mike Zordich at Bengals (L)	37 18	<u> Underline</u>	e - denotes playoff game	
12/24/94 10/30/94	Greg Jackson at Redskins (W)	55	MOS.	T INT-TDs, Career (includes play	offs)
12/26/93	Eric Allen vs. Saints (W)	33		ic Allen	
12/26/93	Eric Allen vs. Saints (W)	25		alcolm Jenkins	
10/3/93	Eric Allen at Jets (W)	94		eldon Brown, Asante Samuel, Lito Sheppa	
9/19/93	Eric Allen vs. Redskins (W)	29		ylor, Joe Scarpati	
1/3/93	Eric Allen at Saints (W)	18			
12/6/92	Seth Joyner vs. Vikings (W)	24	MOS'	T INT-TDs, Season (regular seas	on only)
11/22/92		43 74	1. Er	ic Allen (1993)	4
12/22/91 12/23/90	Otis Smith vs. Washington (W) Eric Allen vs. Cowboys (W)	74 35	2t. M a	alcolm Jenkins (2016), Lito Sheppard (200	4), Seth
11/25/90	Byron Evans vs. Giants (W)	23	Jo	yner (1992), Bibbles Bawel (1955)	2
11/12/90	William Frizzell vs. Redskins (W)	30			
12/3/89	Clyde Simmons at Giants (W)	60		T INT-TDs, Game	
9/10/89	Eric Everett vs. Seahawks (W)	30	1. Er	ic Allen (12/26/93 vs. N0)	2
10/27/85	Wes Hopkins vs. Bills (W)	24			
9/29/85	Herman Edwards vs. Giants (L)	3		SECUTIVE GAMES WITH AN INT-1	
	Richard Blackmore vs. Oilers (W) Frank LeMaster vs. Giants (W)	20 9	1. Er	ic Allen (1993)	2
14/11/10	Trank Lemaster vs. Olalits (VV)	7			

ALL-TIME FUMBLE RECOVERIES FOR TDS

Data	Diavar/Onnanant/Daguit	Vanda
<u>Date</u>	Player/Opponent/Result	<u>Yards</u>
12/25/17	Derek Barnett* vs. Raiders	23
12/10/17		16
11/26/17	-	0
11/19/17	Nigel Bradham at Cowboys (W)	37
9/10/17	Fletcher Cox at Redskins (W) Walter Thurmond at Giants (W)	20 83
1/3/16		
10/5/14	Cedric Thornton vs. Rams (W)	0 17
9/7/14	Fletcher Cox vs. Jaguars (W)	
10/27/13 12/18/11	Najee Goode vs. Giants (L)	2 47
	Juqua Parker vs. Jets (W) Brian Rolle vs. Bears (L)	22
11/7/11		56
9/11/11	Juqua Parker at Rams (W) Quintin Mikell at 49ers (W)	52
10/10/10	Sheldon Brown at Giants (W)	60
12/13/09 9/13/09	Victor Abiamiri at Panthers (W)	2
12/28/08		96
12/28/08	Joselio Hanson vs. Cowboys (W)	73
9/15/08	Chris Cosona at Cowboys (V)	73
12/30/07	Chris Gocong at Cowboys (L) Kevin Curtis vs. Bills (W)	0
12/30/07	Kevin Curtis vs. Bitts (W) Kevin Curtis at Saints (W)	0
9/24/06	Mike Patterson at 49ers (W)	98
10/9/05	Sheldon Brown at Cowboys (L)	80
1/16/05	Freddie Mitchell vs. Vikings (W)	0
12/15/02	Carlos Emmons vs. Redskins (W)	44
12/9/01	Brian Dawkins vs. Chargers (W)	49
9/30/01	Damon Moore vs. Cowboys (W)	10
9/15/97	William Thomas at Cowboys (L)	37
12/22/96	Mike Mamula vs. Cardinals (W)	4
10/13/96	William Thomas at Giants (W)	23
9/30/96	Rhett Hall vs. Cowboys (L)	32
12/24/95	Jerome Henderson at Bears (L)	0
10/29/95	Kevin Johnson vs. St. Louis Rams (W)	37
10/15/95	Mike Zordich at Giants (W)	58
9/24/95	Greg Jackson at Raiders (L)	45
1/3/94	Byron Evans at 49ers (W)	30
9/13/92	Reggie White at Phoenix Cardinals (W)	37
11/24/91	Seth Joyner at Phoenix Cardinals (W)	34
11/24/91	Clyde Simmons at Phoenix Cardinals (W)	0
10/6/91	Seth Joyner at Buccaneers (L)	0
11/12/90	Clyde Simmons vs. Redskins (W)	18
12/3/89	Andre Waters at Giants (W)	3
11/20/88	Cris Carter at Giants (W)	0
9/20/87	Seth Joyner vs. Saints (W)	18
9/13/87	Reggie White at Redskins (L)	70
12/15/85	Dave Little at Chargers (L)	0
12/26/82	Greg Brown at Cowboys (W)	0
10/11/81	Frank LeMaster at Saints (W)	47
9/27/81	Greg Brown* vs. Redskins (W)	7
11/16/80	Jerry Robinson at Redskins (W)	59 26
11/19/78 12/1/74	Herman Edwards at Giants (W) Will Wynn vs. Packers (W)	87
10/6/74	Bill Dunstan at Chargers (W)	46
9/23/74	Joe Lavender vs. Cowboys (W)	96
11/4/73	Will Wynn* vs. Patriots (W)	24
11/4//3	Steve Smith at St. Louis Cardinals (W)	5
11/21/71	Ben Hawkins at St. Louis Cardinals (W)	5
11/15/70	Steve Preece vs. Falcons (T)	21
12/18/66	Harold Wells at Redskins (W)	60
10/10/65	George Tarasovic at Cowboys (W)	62

ds	11/22/64	Mike Morgan* vs. St. Louis Cardinals (L)	0
23	11/27/60	J.D. Smith vs. Giants (W)	0
16	11/20/60	Jimmy Carr at Giants (W)	38
0	12/13/59	Don Owens vs. Browns (L)	3
37	11/22/59	Jerry Huth vs. Los Angeles Rams (W)	0
20	10/4/59	Chuck Weber vs. Giants (W)	0
83	12/12/54	Norm Willey vs. Giants (W)	0
0	10/25/53	Tom Scott* at Chicago Cardinals (W)	0
17	12/7/52	Ebert Van Buren vs. Dallas Texans (W)	0
2	11/16/52	Pete Pihos vs. Chicago Cardinals (W)	12
47	11/9/52	Mike Jarmoluk vs. Redskins (W)	16
22	11/4/51	Gerry Cowhig at Steelers (W)	25
56	10/29/50	John Green vs. Redskins (W)	2
52	11/6/49	Russ Craft vs. Los Angeles Rams (W)	21
60	10/31/48	Bosh Pritchard at Steelers (W)	18
2	10/5/47	Joe Muha vs. Giants (W)	2
96	10/8/44	Jack Banta vs. Redskins (T)	0
73	10/31/43	Jack Hinkle vs. Chicago Cardinals (W)	0
0	10/24/43	Al Wukits* at Giants (L)	2
0	11/1/42	Rupert Pate at Redskins (L)	53
0	9/20/42	Vic Sears at Cleveland Rams (L)	25
98	9/15/40	Don Looney* at Packers (L)	44
80	10/15/39	Theodore Schmitt at Giants (L)	63
0	9/25/38	Bob Pylman* vs. Giants (W)	88
44	9/25/38	Joe Carter vs. Giants (W)	92
49	9/16/38	Jay Arnold at Pittsburgh Pirates (W)	18
10	10/31/37	Joe Pilconis at Pittsburgh Pirates (L)	22
37			

* - denotes rookie

<u>Underline</u> - denotes playoff game

MOST FR-TDs, Career
1. Seth Joyner
2t. 9 players, last Fletcher Cox
*includes playoff games
MOST FR-TDs, Season
1t. Kevin Curtis (2007)
Seth Joyner (1991)
Juqua Parker (2011)
*regular season only
CONSECUTIVE GAMES WITH A FR-TD
1. Kevin Curtis (2007)

ALL-TIME KICK RETURNS FOR TDS

PUNT RETURNS FOR TOUCHDOWNS

TONT RETORNS FOR TOOCHBOWNS				
<u>Date</u>	Player/Opponent/Result	<u>Yards</u>		
12/2/12	Damaris Johnson* at Cowboys (L)	98		
9/27/15	Darren Sproles at Jets (W)	89		
11/22/92	Vai Sikahema at Giants (W)	87		
9/13/09	DeSean Jackson at Panthers (W)	85		
10/19/03	Brian Westbrook at Giants (W)	84		
12/6/15	Darren Sproles at Patriots (W)	83		
9/28/14	Darren Sproles at 49ers (L)	82		
12/21/03	Brian Westbrook vs. 49ers (L)	81		
10/4/59	Tommy McDonald vs. Giants (W)	81		
10/25/42	Ernie Steele* at Bears (L)	80 (lateral)		
12/21/47	Bosh Pritchard at Steelers (W)	79		
11/25/02	Brian Mitchell at 49ers (W)	76		
11/30/86	Greg Garrity at Los Angeles Raiders (W)	76		
12/13/09	DeSean Jackson at Giants (W)	72		
9/24/00	Brian Mitchell at Saints (W)	72		
10/30/49	Clyde Scott* at Steelers (W)	70		
11/23/47	Pat McHugh* at Boston Yanks (L)	69		
10/5/08	DeSean Jackson* vs. Redskins (L)	68		
11/6/66	Aaron Martin vs. Cowboys (W)	67		
12/3/61	Timmy Brown at Steelers (W)	66		
11/10/14	Darren Sproles vs. Panthers (W)	65		
12/19/10	DeSean Jackson at Giants (W)	65		
12/19/65	Bob Shann* vs. Lions (L)	63		
10/11/59	Art Powell* vs. Steelers (W)	58		
9/3/78	Wally Henry vs. Los Angeles Rams (L)	57		
11/9/52	Don Stevens* vs. Redskins (W)	56		
10/31/48	Bosh Pritchard at Steelers (W)	55		
10/22/44	Steve Van Buren* vs. Boston Yanks (W)	55		
10/6/68	Alvin Haymond at Redskins (L)	54		
10/26/52	Bibbles Bawel* at Giants (W)	52		
12/8/46	Steve Van Buren at Boston Yanks (W)	50		
12/4/49	Frank Reagan at Giants (W)	41		
11/2/47	Pete Pihos* at Redskins (W)	26		
10/18/36	Stumpy Thomason at Boston Redskins (L)	15		

KICKOFF RETURNS FOR TOUCHDOWNS

KICKOFF KETOKINS FOR TOUCHDOWINS			
<u>Date</u>	Player/Opponent/Result	<u>Yards</u>	
11/23/14	Josh Huff* vs. Titans (W)	107	
9/17/61	Timmy Brown vs. Browns (W)	105	
10/7/50	Russ Craft vs. Los Angeles Rams (W)	103	
9/21/14	Chris Polk vs. Redskins (W)	102	
11/13/38	Dave Smukler at Brooklyn Dodgers (L)	100	
11/23/08	Quintin Demps* at Ravens (L)	100	
9/22/63	Timmy Brown vs. Cardinals (L)	100	
12/2/62	Timmy Brown at Redskins (W)	99	
12/11/77	Wilbert Montgomery* vs. Giants (W)	99	
10/23/16	Josh Huff vs. Vikings (W)	98	
9/22/68	Alvin Haymond vs. Giants (L)	98	
12/2/45	Steve Van Buren at Giants (L)	98	
11/1/42	Bosh Pritchard* at Redskins (L)	97	
9/22/96	Derrick Witherspoon at Falcons (W)	97	
11/12/44	Steve Van Buren* vs. Giants (T)	97	
9/24/55	Jerry Norton vs. Giants (W)	96	
11/24/96	Derrick Witherspoon at Cardinals (L)	95	
9/28/47	Steve Van Buren vs. Redskins (W)	95	
11/4/01	Brian Mitchell at Cardinals (W)	94	
12/24/94	Herschel Walker at Bengals (L)	94	
11/6/66	Timmy Brown vs. Cowboys (W)	93	
12/2/79	Billy Campfield vs. Lions (W)	92	
11/6/66	Timmy Brown vs. Cowboys (W)	90	
11/14/99	Allen Rossum vs. Redskins (W)	89	
11/18/84	Andre Waters* vs. Redskins (W)	89	
10/1/00	Brian Mitchell vs. Falcons (W)	89	
10/16/16	Wendell Smallwood* at Redskins (L)	86	
12/17/95	Derrick Witherspoon vs. Cardinals (W)	86	
11/2/97	Willie Clark at Cardinals (L)	39	
* - denote	es rookie		

^{* -} denotes rookie

<u>Underline</u> - denotes playoff game

BLOCKED PUNT RETURNS FOR TOUCHDOWNS

<u>Date</u>	Player/Opponent/Result	<u>Yards</u>		
12/6/15	Najee Goode at Patriots (W)	24		
12/28/14	Trey Burton* at Giants (W)	27		
10/5/14	Chris Maragos vs. Rams (W)	10		
9/28/14	Brad Smith at 49ers (L)	0		
11/22/92	Ken Rose at Giants (W)	3		
9/2/84	Rich Kraynak at Giants (L)	8		
10/31/71	Bill Hobbs vs. Broncos (W)	0		
12/20/70	Mike Dirks vs. Steelers (W)	0		
11/12/67	Jim Nettles at Los Angeles Rams (L)	0		
12/18/49	Leo Skladany* at Los Angeles Rams (W)	2		
11/3/46	Augie Lio vs. Giants (W)	0		

^{* -} denotes rookie

<u>Underline</u> - denotes playoff game

MISSED FIELD GOAL RETURNS FOR TOUCHDOWNS

<u>Date</u>	Player/Opponent/Result	<u>Yards</u>
9/26/71	Al Nelson vs. Cowboys (L)	101
12/11/66	Al Nelson vs. Browns (W)	100
9/16/62	Timmy Brown vs. St. Louis Cardinals (L)	99

BLOCKED FIELD GOAL RETURNS FOR TOUCHDOWNS

Date	Player/Opponent/Result	<u>Yards</u>
10/23/05	Matt Ware vs. Chargers (W)	65
11/20/88	Clyde Simmons at Giants (W)	15

^{* -} denotes rookie

BEST PERFORMANCES VS. EAGLES



SCORING

Most Touchdowns Scored

- 5 James Stewart, Jaguars (10/12/97 at Jax.) (all rushing)
- 4 Joseph Addai, Colts (11/26/06 at Ind.); Larry Brown, Redskins (12/16/73 at Was.); Ron Johnson, Giants (10/2/72 at Phi.); MacArthur Lane, Cardinals (10/18/70 at Phi.); John David Crow, Cardinals (12/16/62 at StL); Jim Taylor, Packers (11/11/62 at Phi.); Jim Brown, Browns (11/19/61 at Cle.)

Most Field Goals

5 (7 times) last by Josh Brown, Giants (10/27/13 at Phi., 5 att) and Al Del Greco, Titans (12/3/00 at Phi., 5 att)

Longest Field Goal

- 62 Brett Maher, Cowboys (12/9/18 at Dal.)
- 62 Matt Bryant, Buccaneers (10/22/06 at TB)
- 56 Justin Tucker, Ravens (9/16/12 at Phi.)
- 56 Mason Crosby, Packers (9/12/10 at Phi.)
- 56 Morten Andersen, Saints (12/26/93 at Phi.)

RUSHING

Most Rushing Attempts

43 Butch Woolfolk, Giants (11/20/83 at Phi.)

Most Yards Rushing

- 237 Emmitt Smith, Cowboys (10/31/93 at Phi.) 30 att.
- 237 Jim Brown, Browns (11/19/61 at Cle.) 34 att.
- 235 Doug Martin, Buccaneers (11/22/15 vs. TB) 27 att.
- 223 Jim Brown, Browns (11/3/63 at Phi.) 28 att.
- 221 Gerald Riggs, Redskins (9/17/89 at Was.) 29 att.

Most Touchdowns Rushing

- 5 James Stewart, Jaguars (10/12/97 at Jax.)
- 4 Joseph Addai, Colts (11/26/06 at Ind.); Jim Taylor, Packers (11/11/62 at Phi.); Jim Brown, Browns (11/19/61 at Cle.)

Longest Run From Scrimmage

- 90t Adrian Peterson, Redskins (12/3/18 at Phi.)
- 87t John Henry Johnson, Steelers (12/11/60 at Pit.)
- 85t Reggie Brooks, Redskins (9/19/93 at Phi.)
- 84t Herschel Walker, Cowboys (12/14/86 at Dal.)
- 84 Doug Martin, Buccaneers (11/22/15 at Phi.)

PASSING

Most Passes Attempted

- 63 Eli Manning, Giants (12/22/16 at Phi.)
- 58 Ryan Fitzpatrick, Jets (9/27/15 at NYJ
- 57 Eli Manning, Giants (12/17/17 at NYG))
- 56 Tom Brady, Patriots (12/6/15 at NE)
- 56 Fran Tarkenton, Vikings (12/3/78 at Min.)

Most Passes Completed

- 42 Dak Prescott, Cowboys (12/9/18 at Dal.)
- 38 Eli Manning, Giants (12/22/16 at Phi.
- 37 Eli Manning, Giants (12/17/17 at NYG))
- 37 Daunte Culpepper, Vikings (9/20/04 at Phi.)
- 36 Philip Rivers, Chargers (9/15/13 at Phi.)

Most Yards Gained Passing

- 455 Dak Prescott (12/9/18 at Dal.)
- 446 Jon Kitna, Lions (9/23/07 at Phi.)
- 434 Eli Manning, Giants (12/17/17 at NYG)
- 429 Eli Manning, Giants (9/28/14 at NYG)
- 428 Joe Montana, 49ers (9/24/89 at Phi.)

Most Touchdown Passes

5 Matthew Stafford, Lions (11/26/15 at Det.); Jameis Winston, Buccaneers (11/22/15 vs. TB); Eli Manning, Giants (12/30/12 at NYG); Joe Montana, 49ers (9/24/89 at Phi.); Craig Morton, Cowboys (10/19/69 at Dal.); Don Meredith, Cowboys (10/9/66 at Dal.); Don Meredith, Cowboys (9/29/68 at Phi.); Sonny Jurgensen, Redskins (10/11/64 at Was.); Sammy Baugh, Redskins (9/28/47 at Phi.); Frank Filchock, Redskins (10/8/44 at Phi.)

Longest Pass Play

- 96 Bill Kilmer to Walter Roberts, Saints (11/19/67 at Phi.)
- 93t Neil Lomax to Ernie Jones, Cardinals (12/10/88 at Pho.)
- 91t Jon Kitna to Roy Williams, Lions (9/23/07 at Phi.)
- 90t Seneca Wallace to Koren Robinson (11/2/08 at Sea.)
- 90t Virgil Carter to Speedy Thomas, Bengals (9/19/71 at Cin.)

RECEIVING

Most Passes Caught

- 13 Wes Welker, Patriots (11/25/07 at NE)
- 13 Terrell Owens, 49ers (11/25/02 at SF)
- 12 (8 times) last by Ezekiel Elliott, Cowboys (12/9/18 at Dal.)

Most Yards Gained Receiving

- 225 Kenny Britt, Titans (10/24/10 at Ten.) 7 rec.
- 217 Amari Cooper, Cowboys (12/9/18 at Dal.) 10 rec.
- 213 Tony Hill, Cowboys (11/12/79 at Dal.) 7 rec.
- 212 Hugh Taylor, Redskins (9/28/47 at Phi.) 8 rec.
- 204 Roy Williams, Lions (9/23/07 at Phi.) 9 rec.

Most Touchdown Passes Caught

3 (18 times) last by Amari Cooper, Cowboys (12/9/18 at Dal.)

INTERCEPTIONS

Most Interceptions

3 (14 times) last by Lofa Tatupu, Seahawks (12/2/07 at Phi.)

Longest Interception Return

- 107t Ed Reed, Ravens (11/23/08 at Bal.)
- 100t Mike Gaechter, Cowboys (10/14/62 at Dal.)
- 99t Patrick Robinson, Saints (11/5/12 at NO)
- 98 Brandon McDonald (12/15/08 vs. Cle.)
- 97t Darren Sharper, Saints (9/20/09 at Phi.)

MISCELLANEOUS

Most Punts

14 Sammy Baugh, Redskins (11/5/39 at Was.)

Longest Punt

- 85 Sammy Baugh, Redskins (12/1/40 at Was.) 80 Parker Hall, Cleveland Rams (12/3/39 at Phi.)

Longest Kickoff Return

- 105t Trindon Holliday, Broncos (9/29/13 at Den.)
- 104t Buddy Young, Colts (11/15/53 at Phi.)
- 103t George Hoey, Cardinals (11/21/71 at StL)
- 102t Larry Jones, Redskins (11/24/74 at Was.)
- 101t Wallace Francis, Bills (10/7/73 at Buf.)
- 101t Amos March, Cowboys (10/14/62 at Dal.)

Longest Punt Return

- 90t Adam Jones, Titans (11/19/06 at Phi.)
- 90t Jacquez Green, Redskins (9/16/02 at Was.)
- 88t Andre Coleman, Chargers (9/17/95 at Phi.)
- 88t George Grosvenor, Cardinals (11/8/36 at Chi.)
- 87t Ted Ginn Jr., Dolphins (11/18/07 at Phi.)
- 86t Johnny Roland, Cardinals (10/2/66 at Phi.)

Longest Fumble Return

- 93t James Sanders, Cardinals (9/23/12 at Arz.)
- 74t Bull Karcis, Giants (10/16/38 at NYG)
- 69t DeMarcus Ware, Cowboys (10/8/06 at Phi.)
- 65t Willie Teal, Vikings (12/1/85 at Phi.) 64t Linval Joseph, Vikings (10/7/18 at Phi.)

64 Ray Edwards, Falcons (9/18/11 at Atl.) Longest Return With Intercepted Lateral

93t Dick Poillon, Redskins (11/21/48 at Phi.)

SINGLE-SEASON TEAM RECORDS



SCORING

Most Points Scored

474 (2014, 16 games) 457 (2017, 16 games(

442 (2013, 16 games)

439 (2010, 16 games)

429 (2009, 16 games)

Fewest Scored

51 (1936, 12 games) 60 (1935, 11 games)

77 (1933, 9 games)

Most Allowed

444 (2012, 16 games) 430 (2015, 16 games)

409 (1967, 14 games)

400 (2014, 16 games)

393 (1973, 14 games)

Fewest Allowed

85 (1934, 11 games)

131 (1944, 10 games)

133 (1945, 10 games)

TOUCHDOWNS

Most Scored

54 (2014, 16 games)

53 (2017, 16 games)

53 (2013, 16 games)

50 (1948, 12 games)

49 (3x - 2010, 16 games)

Fewest Scored

6 (1936, 12 games)

Most Allowed

52 (2012, 16 games)

52 (1967, 14 games)

50 (2015, 16 games)

48 (2014, 16 games)

Fewest Allowed

10 (1934, 11 games)

17 (1950, 12 games)

17 (1949, 12 games)

18 (1945, 10 games)

Most by Rushing

25 (1949, 12 games)

25 (1945, 10 games)

23 (2003, 16 games)

Most by Passing

38 (2017, 16 games)

34 (1990, 16 games)

34 (1961, 14 games)

33 (1954, 12 games)

32 (2x - 2013, 16 games)

Most Field Goals Made

35 (2016, 16 games)

33 (2008, 16 games)

32 (2014, 16 games)

32 (2010, 16 games)

32 (2009, 16 games)

Most PATs Made

54 (2014, 16 games)

50 (1948, 12 games)

48 (2006, 16 games)

48 (1980, 16 games)

47 (2x - 2010, 16 games)

RUSHING

Most Attempts

632 (1949, 12 games) 587 (1978, 16 games) 581 (1950, 12 games)

Most Yards Gained

2,607 (1949, 12 games) 2,566 (2013, 16 games)

2,556 (1990, 16 games)

2,509 (1981, 16 games) 2,456 (1978, 16 games)

PASSING

Most Attempts

623 (2015, 16 games)

621 (2014, 16 games) 620 (2005, 16 games)

618 (2012, 16 games)

609 (2016, 16 games)

Most Completions

422 (2018, 16 games)

405 (2015, 16 games)

384 (2014, 16 games)

380 (2016, 16 games) 367 (2012, 16 games)

Most Yards Gained (Gross)

4,581 (2014, 16 games)

4,524 (2018, 16 games)

4,406 (2013, 16 games) 4,380 (2009, 16 games)

4,341 (2015, 16 games)

TOTAL NET YARDS

Most Gained

6,676 (2013, 16 games) 6,386 (2011, 16 games)

6,348 (2014, 16 games)

6,230 (2010, 16 games)

6,103 (2006, 16 games)

FIRST DOWNS

Most First Downs

356 (2014, 16 games)

356 (2011, 16 games)

355 (2013, 16 games)

346 (2018, 16 games)

339 (2015, 16 games)

Most by Rushing

157 (1981, 16 games)

143 (1978, 16 games)

143 (1949, 12 games)

142 (1950, 12 games)

138 (1992, 16 games)

Most by Passing

221 (2018, 16 games)

218 (2014, 16 games)

204 (2008, 16 games)

203 (1997, 16 games)

197 (2013, 16 games)

Most by Penalty

41 (2003, 16 games)

37 (2017, 16 games)

36 (2015, 16 games)

34 (1988, 16 games) 32 (1998, 16 games)

Most Opponents' Fumbles Recovered

27 (1987, 15 games)

26 (1989, 16 games)

22 (1991, 16 games)

22 (2002, 16 games)

22 (1954, 12 games)

INTERCEPTIONS

36 (1936, 12 games)

31 (1963, 14 games)

31 (1962, 14 games)

31 (1953, 12 games)

Most Intercepted

33 (1944, 10 games)

32 (1988, 16 games)

31 (1950, 12 games)

PENALTIES

138 (1994, 16 games)

134 (2005, 16 games)

124 (2004, 16 games)

1,130 (2005, 16 games)

1,107 (1994, 16 games) 1,101 (2010, 16 games)

Most Sacks Made

62 (1989, 16 games)

57 (1987, 15 games)

55 (1992, 16 games)

Most Sacks Allowed 104 (1986, 16 games)

64 (1997, 16 games)

60 (1984, 16 games)

Fewest Sacks Allowed

22 (1981, 16 games)

23 (1970, 14 games)

26 (1971, 14 games) 26 (1968, 14 games)

Best Season, win percentage

1949 Won 11, Lost 1 (.917)

Best Season, win total

2017 13 wins, 3 losses

2004 13 wins, 3 losses

Worst Season

1936 Won 1, Lost 11 (.083)

Longest Winning Streak

9 (9/24/17 - 11/26/17)

9 (10/19/03 - 12/15/03)

9 (9/30/60 - 12/4/60)

Longest Home Winning Streak

13 (12/14/47 - 12/11/49) Longest Home Losing Streak

10 (10/14/12 - 10/27/13)

Longest Road Winning Streak

9 (10/19/03 - 10/24/04)

9 (11/12/00 - 12/16/01)

Longest Road Losing Streak

12 (12/14/97 - 10/3/99) 12 (10/15/39 - 12/1/40)

Longest Losing Streak

14 (9/20/36 - 9/21/37) Most Consecutive Wins - Start of

Season

7 in 2004 Most Consecutive Wins - End of

8 in 1949 (Reg. Season) Most Consecutive Losses - Start

of Season 11 in 1968

Most Consecutive Losses - End

of Season 11 in 1936

Total Shutouts by Eagles

37 last at Was., 12/30/18 Most Shutouts in a Season

4 in 1934 and 1948 Most Consecutive Games Scored

Points

120 (11/18/62 - 10/3/71) Most Consecutive Games Scored

Touchdown

92 (10/2/77 - 10/16/83)

Largest Comeback Victory 28-24 vs. Chicago Cardinals at Metropolitan Stadium, October 25, 1959 (came back from 24-0 deficit in

3rd atr.) 28-24 vs. Washington Redskins at Griffith Stadium, October 27, 1946 (came back from 24-0 deficit at half-

time) Largest Comeback vs. Eagles

28-23 vs. Minnesota Vikings at Veterans Stadium, December 1, 1985 (came back from 23-0 deficit in 4th qtr.)

FUMBLES

25 (1971, 14 games)

Most Thrown

34 (1933, 9 games)

30 (1960, 12 games)

30 (1989, 16 games)

Most Penalties

129 (2010, 16 games)

120 (1990, 16 games)

Most Yards Penalized

995 (2014, 16 games) 983 (2006, 16 games)

QUARTERBACK SACKS

60 (1984, 16 games)

56 (2002, 16 games)

55 (1991, 16 games)

72 (1987, 15 games)

64 (1992, 16 games)

23 (2008, 16 games)

SINGLE-GAME TEAM RECORDS



SCORING

Most Scored

- 64 vs. Cincinnati Reds, 11/6/34
- 59 at Washington Redskins, 11/15/10
- 56 vs. Detroit Lions, 9/23/07
- 56 at Chicago Cardinals, 10/25/53
- 56 vs. Los Angeles Rams, 10/7/50

Most Allowed

- 62 at Giants, 11/26/72
- 56 at Cowboys, 10/9/66
- 56 at Giants, 10/15/33

Most, Both Teams

- 87 Eagles 59, Redskins 28, (at Was.) 11/15/10
- 87 Eagles 45, Redskins 42, (at Phil.) 9/28/47
- 86 Eagles, 44, Bengals 42, (at Phil.) 11/30/97

Fewest, Both Teams

0 Eagles 0, Brooklyn Dodgers 0, (at Phil.), 10/1/39

Most, Both Teams — One Quarter

47 Eagles 20, Cardinals 27, (at StL), 12/13/64

Most Scored in 1st Quarter

- 28 at Redskins, 11/15/2010
- 27 at Steelers, 12/12/1965
- 26 vs. Cincinnati Reds, 11/6/1934
- 24 at Falcons, 10/8/1967

Most Allowed in 1st Quarter

- 28 at Broncos, 10/4/1998
- 28 at Cowboys, 10/19/1969
- 24 at Bills, 12/2/1990
- 21 (eight times) last at Broncos, 9/29/13

Most Scored Both Teams in 1st Quarter

- 35 at Saints, 12/23/2007, (E-21, NO-14)
- 35 at Cowboys, 10/19/1969, (E-7, C-28)
- 28 (four times) last at Redskins, 11/15/2010 (E-28, R-0)

Most Scored in 2nd Quarter

- 31 vs. Lions. 12/30/1995
- 28 vs. Panthers, 9/13/09
- 28 vs. Packers, 12/5/2004
- 28 at Cowboys, 11/15/2004
- 28 vs. Saints, 11/19/1967

Most Allowed in 2nd Quarter

- 28 vs. Bears, 10/4/1987
- 28 vs. St. Louis Cardinals, 10/18/1970
- 28 vs. Packers, 11/11/1962
- 28 at Bears, 10/17/1943

Most Total Both Teams in 2nd Quarter

- 47 at St. Louis Cardinals, 12/13/1964, (E-20, C-27)
- 42 at Cowboys, 11/15/2004, (E-28, D-14)
- 42 at Redskins, 11/27/1983, (E-21, W-21)
- 38 at St.Louis Cardinals, 12/16/1962, (E-21, C-17)

Most Scored in 1st Half

- 45 at Redskins, 11/15/2010
- 42 vs. Lions, 9/23/2007
- 38 vs. Lions, 12/30/1995
- 35 (three times) last vs. Packers, 12/5/2004

Most Allowed in 1st Half

- 42 at Cowboys, 10/19/1969
- 38 at Giants, 11/26/1972
- 35 (six times) last at Giants, 12/30/2012

Most Scored Both Teams 1st Half

- 63 vs. Lions, 9/23/2007, (E-42, D-21)
- 59 at Redskins, 11/15/2010, (E-45, R-14)
- 59 at St. Louis Cardinals, 12/16/1962, (E-28, C-31)
- 57 at St. Louis Cardinals, 12/13/1964, (E-27, C-30)
- 54 at Cowboys, 9/15/2008, (E-30, D-24)

Most Scored in 3rd Quarter

- 21 vs. Steelers, 9/25/16
- 21 at Raiders, 11/3/13
- 21 at Falcons, 9/18/11
- 21 vs. Redskins, 11/12/1990
- 21 vs. Patriots, 11/4/1973
- 21 at Redskins, 12/3/1967
- 21 vs. Chi. Cardinals (at Minneapolis), 10/25/1959
- 21 vs. NY Giants, 10/4/1959
- 21 vs. Redskins, 11/28/1954
- 21 vs. NY Bulldogs, 11/20/1949

Most Allowed in 3rd Quarter

- 28 vs. Redskins, 10/1/1955
- 23 at Giants, 10/21/1951

Most Scored Both Teams 3rd Quarter

- 42 vs. Redskins, 10/1/1955, (E-14, R-28)
- 35 at Redskins, 12/3/1967, (E-21, R-14)
- 34 at Redskins, 11/1/1942, (E-14, R-20)

Most Scored in 4th Quarter

- 28 at NY Giants, 12/19/2010
- 28 vs. Lions, 12/8/2013
- 26 at Saints, 1/3/1993
- 24 vs. Baltimore Colts, 11/15/1953
- 23 at 49ers, 10/12/2008

Most Allowed in 4th Quarter

- 28 vs. 49ers, 9/24/1989
- 28 vs. Vikings, 12/1/1985
- 28 vs. Chicago Cardinals, 12/7/1947
- 28 vs. Bears, 11/30/1941

Most Scored Both Teams 4th Quarter

- 42 vs. Chicago Cardinals, 12/7/1947, (E-14, C-28)
- 38 vs. 49ers, 9/24/1989, (E-10, S-28)
- 37 vs. NY Giants, 9/27/2017, (E-13, G-24)
- 37 at Arizona Cardinals, 11/24/1996, (E-17, A-20)

Most Scored in 2nd Half

- 35 at NY Giants, 12/19/2010
- 35 at St. Louis Cardinals, 11/8/1981
- 34 vs. Jaguars, 9/7/2014
- 34 vs. Lions, 12/8/2013
- 32 (three times) last vs. Falcons, 10/1/2000

Most Allowed in 2nd Half

- 49 vs. Bears, 11/30/1941
- 42 vs. Chicago Cardinals, 12/7/1947
- 34 at Oakland Raiders, 10/17/1971
- 31 (seven times) last at Broncos 9/29/13

Most Scored Both Teams 2nd Half

- 56 vs. Chicago Cardinals, 12/7/1947, (E-14, C-42)
- 52 at Vikings, 12/15/2013, (E-21, V-31)
- 52 vs. Redskins, 10/1/1955, (E-21, R-31)
- 50 vs. Lions, 12/30/1995, (E-20, D-30) 49 vs. Bears, 11/30/1941, (E-0, B-49)
- 49 vs. Redskins, 9/28/47, (E-21, R-28)

Most Decisive Victory

- 64 Eagles 64, Cincinnati Reds 0, 11/6/34
- 45 (three times) last vs. Boston Yanks (E-45, Y-0), 11/14/48

Most Decisive Loss

- 56 Giants 56, Eagles 0, 10/15/33
- 52 Giants 62, Eagles 10, 11/26/72

TOUCHDOWNS

Most Scored

- 10 vs. Cincinnati Reds, 11/6/34
- 8 at Redskins, 11/15/10
- 8 vs. Lions, 9/23/07

SINGLE-GAME TEAM RECORDS



- 8 at Cardinals, 10/25/53
- 8 vs. Rams, 10/7/50

Most Allowed

8 (three times) last at Giants, 11/26/72

Most Scored by Rushing

- 5 at Cowboys, 10/22/61
- 5 vs. Redskins, 10/23/49
- 5 at Redskins, 10/17/48
- 5 vs. Boston Yanks, 12/9/45

Most Allowed by Rushing

6 Packers, 11/11/62

Most by Passing

- 7 at Raiders, 11/3/13
- 7 at Redskins, 10/17/54

Most Allowed by Passing

5 (12 times) last at Lions, 11/26/15

KICKING

Most Field Goals Made

- 6 at Oilers, 11/12/72
- 5 (five times) last vs. Titans, 11/23/14

Most Field Goals Allowed

5 (seven times) last vs. Giants, 10/27/13

TOTAL YARDS

Most Yards Gained

- 592 at Redskins, 11/15/10 (332 passing, 260 rushing)
- 583 vs. 49ers, 9/18/05 (443 passing, 140 rushing)
- 582 at Browns, 11/7/65 (352 passing, 230 rushing)
- 575 vs. Redskins, 11/21/48 (199 passing, 376 rushing)
- 574 vs. Colts, 11/15/81 (339 passing, 235 rushing)

Fewest Yards Gained

- 23 at Lions, 9/20/35
- 54 vs. Packers, 11/11/62

Most Yards Allowed

652 at Cowboys, 10/9/66 (440 passing, 212 rushing)

Fewest Yards Allowed

29 vs. Brooklyn Dodgers, 12/3/44

FIRST DOWNS

Most, Total

- 34 vs. Saints 10/11/15
- 34 vs. Colts, 11/15/81
- 33 vs. Vikings, 11/11/01
- 32 vs. Cardinals, 11/27/08; at Redskins, 9/17/89; at Chicago Cardinals, 10/25/53; and at Redskins, 12/2/51

Most Allowed, Total

37 vs. Packers, 11/11/62

Fewest Allowed, Total

- 1 at NY Bulldogs, 9/22/49; vs. Brooklyn Dodgers, 10/1/39; at Browns, 12/3/50
- 2 vs. Brooklyn Dodgers, 11/11/34

Most by Rushing

25 at Redskins, 12/2/51

Most Allowed by Rushing

21 vs. Packers, 11/11/62 and vs. Browns, 12/13/59

Fewest Allowed by Rushing

0 (7 times) last vs. Cardinals, 11/27/08

Most by Passing

- 24 at Redskins, 9/17/89
- 22 at Redskins, 12/20/14
- 22 at Chargers, 11/15/09

22 at Chiefs, 10/2/05 **Most Allowed by Passing**

23 at Cowboys, 12/9/18

- 22 vs. Chargers, 9/15/13
- 22 at Cardinals, 12/13/64

Fewest Allowed by Passing

0 (8 times) last at Browns, 12/3/50

Most by Penalty

- 8 at Bears, 11/3/02
- 8 vs. Lions, 12/2/79

Most Allowed by Penalty

6 (seven times) last at Cowboys, 11/8/15

RUSHING

Most Attempts

- 64 at Redskins, 12/2/51
- 64 at Baltimore Colts, 10/15/50
- 64 vs. Los Angeles Rams, 11/6/49
- 64 at Redskins, 11/28/43

Most Attempts Allowed

67 at Lions, 9/20/35

Most Yards Gained

376 vs. Redskins, 11/21/48

Fewest Yards Gained

- -36 at Bears, 11/19/39
- -23 vs. Lions. 11/17/40

Most Yards Allowed

370 at Lions, 9/20/35

Fewest Yards Allowed

- -33 vs. Brooklyn Dodgers, 10/2/43
- -26 at Boston Yanks, 12/8/46
- 6 vs. Chicago Bears, 11/26/17
- 10 vs. Boston Yanks, 10/22/44
- 13 vs. Brooklyn Tigers, 12/3/44

PASSING

Most Attempts

- 62 at Cardinals, 10/26/14
- 62 at Bears, 10/2/89
- 61 vs. Titans, 11/19/06
- 60 at Bengals, 12/4/16
- 60 at Redskins, 12/1/40

Fewest Attempts

3 vs. Steelers, 12/1/46

Most Attempts Allowed

- 63 vs. Giants, 12/22/16 63 at 49ers, 11/25/02
- 58 at Jets, 9/27/15
- 57 at Giants, 12/17/17
- 57 at Patriots, 12/6/15

Fewest Attempts Allowed

- 0 at Browns, 12/3/50
- 1 at NY Bulldogs, 9/22/49; at Cardinals, 11/8/36

Most Completions

- 37 vs. Redskins, 12/26/15
- 37 at Redskins, 12/20/14
- 36 at Bengals, 12/4/16
- 36 at Falcons, 9/14/15
- 36 at Cardinals, 10/26/14

Fewest Completions

0 at Redskins, 10/18/36

Most Completions Allowed

- 42 at Cowboys, 12/9/18
- 38 vs. Giants, 12/22/16
- 37 at Giants, 12/17/17) 37 vs. Vikings, 9/20/04
- 36 at 49ers, 11/25/02

SINGLE-GAME TEAM RECORDS



Fewest Completions Allowed

- 0 at Browns, 12/3/50
- 0 vs. NY Bulldogs, 9/22/49
- 0 at Chicago Cardinals, 11/8/36
- 0 vs. Brooklyn Dodgers, 11/29/36
- 0 vs. Cincinnati Reds, 11/6/34

Most Yards Gained (gross)

486 vs. Giants, 11/8/53

471 vs. Texans, 12/23/18

Fewest Yards Gained (gross)

0 at Boston Redskins, 10/18/36

Most Yards Allowed (gross)

455 at Cowboys, 12/9/18

447 at Cowboys, 10/9/66

446 vs. Lions, 9/23/07

Fewest Yards Allowed (gross)

0 at Browns, 12/3/50, at NY Bulldogs, 9/22/49, at Cardinals, 11/8/36, and vs. Cincinnati Reds, 11/6/34

PENALTIES

Most Penalties

- 19 vs. Oilers, 10/2/88
- 16 at Seahawks, 12/13/92
- 16 at Giants, 12/3/89

Fewest Penalties

0 many times; last vs. Cowboys, 11/11/18

Most Penalties by Opponent

22 vs. Bears, 11/26/44

Fewest Penalties by Opponent

0 many times; last at Jets, 10/14/07

Most Yards Penalized

191 at Seahawks, 12/13/92

171 vs. Saints. 11/23/03

Fewest Yards Penalized

0 many times; last vs. Cowboys, 11/11/18

Most Yards Opponent Penalized

170 vs. Bears, 11/26/44

Fewest Yards Opponent Penalized

0 many times; last at Jets, 10/14/07

Most Penalties, Both Teams

- 31 Eagles 19, Houston Oilers 12 (at Phil.), 10/2/88
- 28 Eagles 13, St. Louis Rams 15 (at StL), 12/18/05

Fewest Penalties, Both Teams

- 1 Eagles 1, Brooklyn Dodgers 0 (at Phil.), 10/1/39
- 1 Eagles 1, Chicago Cardinals 0 (at Chi.), 11/10/35
- 1 Eagles 1, Brooklyn Dodgers 0 (at Phil.), 11/11/34

Most Yards Penalized, Both Teams

- 272 Eagles 171, Saints 101 (at Phil.), 11/23/03
- 262 Eagles 157, Chicago Cardinals 105 (at Chi.), 11/30/52

Fewest Yards Penalized, Both Teams

- 5 Eagles 5, Pittsburgh Steelers 0 (at Phil.), 10/24/65
- 5 Eagles 5, Brooklyn Dodgers 0 (at Phil.), 10/1/39
- 5 Eagles 5, Chicago Cardinals 0 (at Chi.), 11/10/35
- 5 Eagles 5, Brooklyn Dodgers 0 (at Phil.), 11/11/34

FUMBLES

Most Committed

10 vs. Giants, 10/9/43

Most Lost

- 6 at Redskins, 11/6/55
- 6 at Boston Yanks, 12/8/46
- 6 vs. Steelers, 10/7/34

Most Committed by Opponent

- 8 Packers (at Phil.), 12/1/74
- 7 (six times) last by Giants (at NY), 12/28/02

Most Fumbles Lost by Opponent

- 6 Giants (at NY), 11/17/68
- 6 NY Bulldogs (at Phil.), 11/20/49
- 5 (six times) last by Oilers (at Hou.), 12/2/91

INTERCEPTIONS

Most Thrown

- 7 vs. Cowboys, 9/26/71
- 7 at Boston Redskins, 11/3/35
- 6 (six times) last vs. Cardinals, 10/21/56

Most Intercepted

- 9 at Steelers, 12/12/65
- 8 at Cardinals, 9/24/50
- 7 at Redskins, 12/21/75

TOTAL TURNOVERS

Most Committed

9 at Bears, 10/12/47

Most Forced by Defense

- 12 at Steelers, 12/12/65 (9 INTs, 3 fumble rec.)
- 12 at Cardinals, 9/24/50 (8 INTs, 4 fumble rec.)

PUNTS

Most Punts

- 15 at Giants, 12/6/87
- 12 vs. Giants, 12/12/54. at Packers, 11/2/52. vs. Redskins, 10/4/42

Fewest Punts

0 (four times) last vs. Colts, 11/15/81

PUNT RETURNS

Most Punt Returns

12 at Browns, 12/3/50

Most Punt Returns by Opponent

9 (five times) last at Cardinals, 12/24/05

Most Yards Punt Returns

148 at Boston Yanks, 12/8/46

Most Yards Punt Returns Allowed

147 vs. Cardinals, 10/2/66

KICKOFF RETURNS

Most Kickoff Returns

- 9 at Giants, 11/26/72
- 9 at Giants, 11/10/46

Most Kickoff Returns Allowed

9 (six times) last vs. Cardinals, 11/27/08

Most Yards Kickoff Returns

- 261 vs. Cowboys, 11/6/66
- 253 at Cardinals, 11/24/96
- 235 vs. Cardinals, 9/19/65

Most Yards Kickoff Returns by Opponent

256 at Browns, 11/7/65

SACKS

Most Sacks Recorded

- 11 at Cowboys, 9/15/91
- 10 vs. Lions, 9/23/07
- 9 vs. Panthers, 11/10/14
- 9 at Dolphins, 12/11/11
- 9 vs. Steelers, 9/21/08
- 9 at Falcons, 12/16/84

Most Sacks Allowed

- 12 at Giants, 9/30/07
- 11 vs. Bears, 10/4/87
- 11 at Raiders, 11/30/86
- 11 vs. Lions, 11/16/86 11 at Cardinals, 12/18/83

ALL-TIME TEAM HIGHS AND LOWS

	EAGLES HIGHS		CATEGORY		EAGLES LOWS	
64	vs. Cin.	11/6/34	POINTS	0	last vs. Dal.	12/31/17
10	vs. Cin.	11/6/34	TOUCHDOWNS	0	last vs. Dal.	12/31/17
5	(4x) last at Dal.	10/22/61	RUSHING TDS	0	last at Was.	12/31/17
7	(2x) last at Oak.	11/3/13	PASSING TDS	0	last at LAR	12/36/18
7	(2x) last at Hou.	11/12/72	FIELD GOALS ATTEMPTED	0	last at NO	11/18/18
6	at Hou.	11/12/72	FIELD GOALS MADE	0	last at NO	11/18/18
34	(2x) last vs. NO	10/11/15	TOTAL FIRST DOWNS	2	(5x) last vs. Was.	10/24/37
25	at Was.	12/2/51	RUSHING FIRST DOWNS	0	(7x) last at Dal.	10/24/37
24	at Was.	9/17/89	PASSING FIRST DOWNS	0	(2x) last vs. NYG	10/5/57
592	at Was.	11/15/10	TOTAL NET YARDS	23	at Det.	9/20/35
64	(3x) last at Was.	12/2/51	RUSHING ATTEMPTS	9	(4x) last at Dal.	10/9/05
376	vs. Was.	11/21/48	NET YARDS RUSHING	-36	at Chi.	11/19/39
462	vs. Was. vs. Hou.	12/23/18	NET YARDS PASSING	-36 -13	vs. NYG	12/11/77
12	at NYG	9/30/07	QB SACKS ALLOWED	-13 0	last at LAR	12/11/77
486	vs. NYG	11/8/53	GROSS YARDS PASSING	0	at Boston Redskins	10/18/36
62	(2x) last at Ari.	10/26/14	PASS ATTEMPTS	3	vs. Pit.	12/1/46
37	last vs. Was.	12/26/14	PASS COMPLETIONS	0	at Bos.	10/18/36
3 <i>1</i> 7	(2x) last vs. Dal.	9/26/71	INTERCEPTIONS THROWN	0	last at Dal.	12/9/18
9	at Chi.	10/12/47	TOTAL TURNOVERS	0	last vs. NYG	11/25/18
10	vs. NYG	10/12/47	FUMBLES BY	0	last at LAR	12/16/18
6	(3x) last at Was.	11/6/55	FUMBLES LOST	0	last at Was.	12/16/18
15	at NYG	12/6/87		0	last vs. Bal.	11/15/81
60.0	(2x) last at Min.	10/28/62	PUNTS PUNTING AVERAGE	0.0	last vs. Bal.	11/15/81
19	vs. Hou.	10/28/82	PENALTIES	0.0	(17x) last vs. Dal.	11/11/18
191	at Sea.	12/13/92	YARDS PENALIZED	0	(17x) last vs. Dal.	11/11/18
171	at Sea.	12/13/72	TARDS PENALIZED	U	(17x) tast vs. Dat.	11/11/10
	OPPONENTS HIGHS	44/0//50	CATEGORY		OPPONENTS LOWS	10/00/10
62	at NYG	11/26/72	POINTS	0	last at Was.	12/30/18
8	at NYG (3x) last at NYG	11/26/72	POINTS TOUCHDOWNS	0	last at Was. last at Was.	12/30/18
8	at NYG (3x) last at NYG vs. GB	11/26/72 11/11/62	POINTS TOUCHDOWNS RUSHING TDS	0	last at Was. last at Was. last at Was.	12/30/18 12/30/18
8 6 5	at NYG (3x) last at NYG vs. GB (12x) last last at Det.	11/26/72 11/11/62 11/26/15	POINTS TOUCHDOWNS RUSHING TDS PASSING TDS	0 0	last at Was. last at Was. last at Was. last at Was.	12/30/18 12/30/18 12/30/18
8 6 5 7	at NYG (3x) last at NYG vs. GB (12x) last last at Det. at NO	11/26/72 11/11/62 11/26/15 11/30/69	POINTS TOUCHDOWNS RUSHING TDS PASSING TDS FIELD GOALS ATTEMPTED	0 0 0 0	last at Was. last at Was. last at Was. last at Was. last at Was.	12/30/18 12/30/18 12/30/18 12/30/18
8 6 5 7 5	at NYG (3x) last at NYG vs. GB (12x) last last at Det. at NO (7x) last vs. NYG	11/26/72 11/11/62 11/26/15 11/30/69 10/27/13	POINTS TOUCHDOWNS RUSHING TDS PASSING TDS FIELD GOALS ATTEMPTED FIELD GOALS MADE	0 0 0 0	last at Was. last at Was. last at Was. last at Was. last at Was. last vs. Car.	12/30/18 12/30/18 12/30/18 12/30/18 10/21/18
8 6 5 7 5 37	at NYG (3x) last at NYG vs. GB (12x) last last at Det. at NO (7x) last vs. NYG vs. GB	11/26/72 11/11/62 11/26/15 11/30/69 10/27/13 11/11/62	POINTS TOUCHDOWNS RUSHING TDS PASSING TDS FIELD GOALS ATTEMPTED FIELD GOALS MADE TOTAL FIRST DOWNS	0 0 0 0 0	last at Was. last at Was. last at Was. last at Was. last at Was. last vs. Car. (3x) last at Cle.	12/30/18 12/30/18 12/30/18 12/30/18 10/21/18 12/3/50
8 6 5 7 5 37 21	at NYG (3x) last at NYG vs. GB (12x) last last at Det. at NO (7x) last vs. NYG vs. GB (2x) last vs. GB	11/26/72 11/11/62 11/26/15 11/30/69 10/27/13 11/11/62 11/11/62	POINTS TOUCHDOWNS RUSHING TDS PASSING TDS FIELD GOALS ATTEMPTED FIELD GOALS MADE TOTAL FIRST DOWNS RUSHING FIRST DOWNS	0 0 0 0 0 0	last at Was. last at Was. last at Was. last at Was. last at Was. last vs. Car. (3x) last at Cle. (6x) last vs. Ari.	12/30/18 12/30/18 12/30/18 12/30/18 10/21/18 12/3/50 11/27/08
8 6 5 7 5 37 21 23	at NYG (3x) last at NYG vs. GB (12x) last last at Det. at NO (7x) last vs. NYG vs. GB (2x) last vs. GB at Dal	11/26/72 11/11/62 11/26/15 11/30/69 10/27/13 11/11/62 11/11/62 12/9/18	POINTS TOUCHDOWNS RUSHING TDS PASSING TDS FIELD GOALS ATTEMPTED FIELD GOALS MADE TOTAL FIRST DOWNS RUSHING FIRST DOWNS PASSING FIRST DOWNS	0 0 0 0 0 0	last at Was. last at Was. last at Was. last at Was. last at Was. last vs. Car. (3x) last at Cle. (6x) last vs. Ari. (8x) last at Cle.	12/30/18 12/30/18 12/30/18 12/30/18 10/21/18 12/3/50 11/27/08 12/3/50
8 6 5 7 5 37 21 23 652	at NYG (3x) last at NYG vs. GB (12x) last last at Det. at NO (7x) last vs. NYG vs. GB (2x) last vs. GB at Dal at Dal.	11/26/72 11/11/62 11/26/15 11/30/69 10/27/13 11/11/62 11/11/62 12/9/18 10/9/66	POINTS TOUCHDOWNS RUSHING TDS PASSING TDS FIELD GOALS ATTEMPTED FIELD GOALS MADE TOTAL FIRST DOWNS RUSHING FIRST DOWNS PASSING FIRST DOWNS TOTAL NET YARDS	0 0 0 0 0 1 0 0 29	last at Was. last at Was. last at Was. last at Was. last at Was. last vs. Car. (3x) last at Cle. (6x) last vs. Ari. (8x) last at Cle. vs. Brooklyn	12/30/18 12/30/18 12/30/18 12/30/18 10/21/18 12/3/50 11/27/08 12/3/50 12/3/44
8 6 5 7 5 37 21 23 652 67	at NYG (3x) last at NYG vs. GB (12x) last last at Det. at NO (7x) last vs. NYG vs. GB (2x) last vs. GB at Dal at Dal. at Det.	11/26/72 11/11/62 11/26/15 11/30/69 10/27/13 11/11/62 11/11/62 12/9/18 10/9/66 9/20/35	POINTS TOUCHDOWNS RUSHING TDS PASSING TDS FIELD GOALS ATTEMPTED FIELD GOALS MADE TOTAL FIRST DOWNS RUSHING FIRST DOWNS PASSING FIRST DOWNS TOTAL NET YARDS RUSHING ATTEMPTS	0 0 0 0 0 0 1 0 0 29	last at Was. last at Was. last at Was. last at Was. last at Was. last at Was. last vs. Car. (3x) last at Cle. (6x) last vs. Ari. (8x) last at Cle. vs. Brooklyn (2x) last vs. Ari.	12/30/18 12/30/18 12/30/18 12/30/18 10/21/18 12/3/50 11/27/08 12/3/50 12/3/44 11/27/08
8 6 5 7 5 37 21 23 652 67 370	at NYG (3x) last at NYG vs. GB (12x) last last at Det. at NO (7x) last vs. NYG vs. GB (2x) last vs. GB at Dal at Dal. at Det. at Det.	11/26/72 11/11/62 11/26/15 11/30/69 10/27/13 11/11/62 11/11/62 12/9/18 10/9/66 9/20/35 9/20/35	POINTS TOUCHDOWNS RUSHING TDS PASSING TDS FIELD GOALS ATTEMPTED FIELD GOALS MADE TOTAL FIRST DOWNS RUSHING FIRST DOWNS PASSING FIRST DOWNS TOTAL NET YARDS RUSHING ATTEMPTS NET YARDS RUSHING	0 0 0 0 0 1 0 0 29	last at Was. last at Was. last at Was. last at Was. last at Was. last vs. Car. (3x) last at Cle. (6x) last vs. Ari. (8x) last at Cle. vs. Brooklyn (2x) last vs. Ari. vs. Brooklyn	12/30/18 12/30/18 12/30/18 12/30/18 10/21/18 12/3/50 11/27/08 12/3/50 12/3/44
8 6 5 7 5 37 21 23 652 67 370 440	at NYG (3x) last at NYG vs. GB (12x) last last at Det. at NO (7x) last vs. NYG vs. GB (2x) last vs. GB at Dal at Dal. at Det. at Det. at Dal.	11/26/72 11/11/62 11/26/15 11/30/69 10/27/13 11/11/62 11/11/62 12/9/18 10/9/66 9/20/35 9/20/35 10/9/66	POINTS TOUCHDOWNS RUSHING TDS PASSING TDS FIELD GOALS ATTEMPTED FIELD GOALS MADE TOTAL FIRST DOWNS RUSHING FIRST DOWNS PASSING FIRST DOWNS TOTAL NET YARDS RUSHING ATTEMPTS NET YARDS RUSHING NET YARDS PASSING	0 0 0 0 0 1 0 0 29 10 -33	last at Was. last at Was. last at Was. last at Was. last at Was. last vs. Car. (3x) last at Cle. (6x) last vs. Ari. (8x) last at Cle. vs. Brooklyn (2x) last vs. Ari. vs. Brooklyn	12/30/18 12/30/18 12/30/18 12/30/18 10/21/18 12/3/50 11/27/08 12/3/50 12/3/44 11/27/08 10/2/43
8 6 5 7 5 37 21 23 652 67 370 440	at NYG (3x) last at NYG vs. GB (12x) last last at Det. at NO (7x) last vs. NYG vs. GB (2x) last vs. GB at Dal at Dal. at Det. at Det. at Dal. at Dal. at Dal.	11/26/72 11/11/62 11/26/15 11/30/69 10/27/13 11/11/62 11/11/62 12/9/18 10/9/66 9/20/35 9/20/35 10/9/66 9/15/91	POINTS TOUCHDOWNS RUSHING TDS PASSING TDS FIELD GOALS ATTEMPTED FIELD GOALS MADE TOTAL FIRST DOWNS RUSHING FIRST DOWNS PASSING FIRST DOWNS TOTAL NET YARDS RUSHING ATTEMPTS NET YARDS RUSHING NET YARDS PASSING QB SACKS ALLOWED	0 0 0 0 0 0 1 0 0 29 10 -33	last at Was. last at Was. last at Was. last at Was. last at Was. last vs. Car. (3x) last at Cle. (6x) last vs. Ari. (8x) last at Cle. vs. Brooklyn (2x) last vs. Ari. vs. Brooklyn NA last vs. NYG	12/30/18 12/30/18 12/30/18 12/30/18 10/21/18 12/3/50 11/27/08 12/3/50 12/3/44 11/27/08 10/2/43
8 6 5 7 5 37 21 23 652 67 370 440 11	at NYG (3x) last at NYG vs. GB (12x) last last at Det. at NO (7x) last vs. NYG vs. GB (2x) last vs. GB at Dal at Dal. at Det. at Det. at Dal. at Dal. at Dal. at Dal.	11/26/72 11/11/62 11/26/15 11/30/69 10/27/13 11/11/62 11/11/62 12/9/18 10/9/66 9/20/35 9/20/35 10/9/66 9/15/91 12/9/18	POINTS TOUCHDOWNS RUSHING TDS PASSING TDS FIELD GOALS ATTEMPTED FIELD GOALS MADE TOTAL FIRST DOWNS RUSHING FIRST DOWNS PASSING FIRST DOWNS TOTAL NET YARDS RUSHING ATTEMPTS NET YARDS RUSHING NET YARDS PASSING QB SACKS ALLOWED GROSS YARDS PASSING	0 0 0 0 0 0 1 0 0 29 10 -33	last at Was. last at Was. last at Was. last at Was. last at Was. last vs. Car. (3x) last at Cle. (6x) last vs. Ari. (8x) last at Cle. vs. Brooklyn (2x) last vs. Ari. vs. Brooklyn NA last vs. NYG (4x) last at Cle.	12/30/18 12/30/18 12/30/18 12/30/18 10/21/18 12/3/50 11/27/08 12/3/50 12/3/44 11/27/08 10/2/43 9/24/17 12/3/50
8 6 5 7 5 37 21 23 652 67 370 440 11 455 63	at NYG (3x) last at NYG vs. GB (12x) last last at Det. at NO (7x) last vs. NYG vs. GB (2x) last vs. GB at Dal at Dal. at Det. at Det. at Dal. at Dal. at Dal. at Dal. at Dal. at Dal. at Dal. at SF	11/26/72 11/11/62 11/26/15 11/30/69 10/27/13 11/11/62 11/11/62 12/9/18 10/9/66 9/20/35 9/20/35 10/9/66 9/15/91 12/9/18	POINTS TOUCHDOWNS RUSHING TDS PASSING TDS FIELD GOALS ATTEMPTED FIELD GOALS MADE TOTAL FIRST DOWNS RUSHING FIRST DOWNS PASSING FIRST DOWNS TOTAL NET YARDS RUSHING ATTEMPTS NET YARDS RUSHING NET YARDS PASSING QB SACKS ALLOWED GROSS YARDS PASSING PASS ATTEMPTS	0 0 0 0 0 0 1 0 0 29 10 -33	last at Was. last at Was. last at Was. last at Was. last at Was. last vs. Car. (3x) last at Cle. (6x) last vs. Ari. (8x) last at Cle. vs. Brooklyn (2x) last vs. Ari. vs. Brooklyn NA last vs. NYG (4x) last at Cle. at Cle.	12/30/18 12/30/18 12/30/18 12/30/18 10/21/18 12/3/50 11/27/08 12/3/50 12/3/44 11/27/08 10/2/43 9/24/17 12/3/50 12/3/50
8 6 5 7 5 37 21 23 652 67 370 440 11 455 63	at NYG (3x) last at NYG vs. GB (12x) last last at Det. at NO (7x) last vs. NYG vs. GB (2x) last vs. GB at Dal at Dal. at Det. at Det. at Dal. at Dal. at Dal. at Dal. at Dal. at Dal. at Dal. at Dal. at Dal. at Dal.	11/26/72 11/11/62 11/26/15 11/30/69 10/27/13 11/11/62 11/11/62 12/9/18 10/9/66 9/20/35 9/20/35 10/9/66 9/15/91 12/9/18 11/25/02 12/9/18	POINTS TOUCHDOWNS RUSHING TDS PASSING TDS FIELD GOALS ATTEMPTED FIELD GOALS MADE TOTAL FIRST DOWNS RUSHING FIRST DOWNS PASSING FIRST DOWNS TOTAL NET YARDS RUSHING ATTEMPTS NET YARDS RUSHING NET YARDS PASSING QB SACKS ALLOWED GROSS YARDS PASSING PASS ATTEMPTS PASS COMPLETIONS	0 0 0 0 0 1 0 0 29 10 -33	last at Was. last at Was. last at Was. last at Was. last at Was. last vs. Car. (3x) last at Cle. (6x) last vs. Ari. (8x) last at Cle. vs. Brooklyn (2x) last vs. Ari. vs. Brooklyn NA last vs. NYG (4x) last at Cle. at Cle. (5x) last at Cle.	12/30/18 12/30/18 12/30/18 12/30/18 10/21/18 12/3/50 11/27/08 12/3/50 12/3/44 11/27/08 10/2/43 9/24/17 12/3/50 12/3/50 12/3/50
8 6 5 7 5 37 21 23 652 67 370 440 11 455 63 42 9	at NYG (3x) last at NYG vs. GB (12x) last last at Det. at NO (7x) last vs. NYG vs. GB (2x) last vs. GB at Dal at Dal. at Det. at Det. at Dal. at Dal. at Dal. at Dal. at Dal. at Dal. at Dal. at Dal. at Dal. at Dal. at Dal.	11/26/72 11/11/62 11/26/15 11/30/69 10/27/13 11/11/62 11/11/62 12/9/18 10/9/66 9/20/35 9/20/35 10/9/66 9/15/91 12/9/18 11/25/02 12/9/18	POINTS TOUCHDOWNS RUSHING TDS PASSING TDS FIELD GOALS ATTEMPTED FIELD GOALS MADE TOTAL FIRST DOWNS RUSHING FIRST DOWNS PASSING FIRST DOWNS TOTAL NET YARDS RUSHING ATTEMPTS NET YARDS RUSHING NET YARDS PASSING QB SACKS ALLOWED GROSS YARDS PASSING PASS ATTEMPTS PASS COMPLETIONS INTERCEPTIONS THROWN	0 0 0 0 0 1 0 0 29 10 -33	last at Was. last at Was. last at Was. last at Was. last at Was. last vs. Car. (3x) last at Cle. (6x) last vs. Ari. (8x) last at Cle. vs. Brooklyn (2x) last vs. Ari. vs. Brooklyn NA last vs. NYG (4x) last at Cle. at Cle. (5x) last at Cle. last vs. Hou.	12/30/18 12/30/18 12/30/18 12/30/18 10/21/18 12/3/50 11/27/08 12/3/50 12/3/44 11/27/08 10/2/43 9/24/17 12/3/50 12/3/50 12/3/50 12/3/50
8 6 5 7 5 37 21 23 652 67 370 440 11 455 63 42 9	at NYG (3x) last at NYG vs. GB (12x) last last at Det. at NO (7x) last vs. NYG vs. GB (2x) last vs. GB at Dal at Dal. at Det. at Det. at Dal. at Dal. at Dal. at Dal. at Dal. at Dal. at Dal. at Diet. at Dal. at Dal. at Dal. at Dal. at Dal. at Dal. at Dal. at Dal. at Dal. at Dal. at Dal.	11/26/72 11/11/62 11/26/15 11/30/69 10/27/13 11/11/62 11/11/62 12/9/18 10/9/66 9/20/35 9/20/35 10/9/66 9/15/91 12/9/18 11/25/02 12/9/18 12/12/65	POINTS TOUCHDOWNS RUSHING TDS PASSING TDS FIELD GOALS ATTEMPTED FIELD GOALS MADE TOTAL FIRST DOWNS RUSHING FIRST DOWNS PASSING FIRST DOWNS TOTAL NET YARDS RUSHING ATTEMPTS NET YARDS RUSHING NET YARDS PASSING QB SACKS ALLOWED GROSS YARDS PASSING PASS ATTEMPTS PASS COMPLETIONS INTERCEPTIONS THROWN TOTAL TURNOVERS	0 0 0 0 0 1 0 0 29 10 -33	last at Was. last at Was. last at Was. last at Was. last at Was. last vs. Car. (3x) last at Cle. (6x) last vs. Ari. (8x) last at Cle. vs. Brooklyn (2x) last vs. Ari. vs. Brooklyn NA last vs. NYG (4x) last at Cle. at Cle. (5x) last at Cle. last vs. Hou. last at NO	12/30/18 12/30/18 12/30/18 12/30/18 10/21/18 12/3/50 11/27/08 12/3/50 12/3/44 11/27/08 10/2/43 9/24/17 12/3/50 12/3/50 12/3/50 12/3/50 12/3/18 11/18/18
8 6 5 7 5 37 21 23 652 67 370 440 11 455 63 42 9	at NYG (3x) last at NYG vs. GB (12x) last last at Det. at NO (7x) last vs. NYG vs. GB (2x) last vs. GB at Dal at Dal. at Det. at Det. at Dal. at Dal. at Dal. at Dal. at Dal. at Dal. at Dal. at Dal. at Dal. at Dal. at Dal. at Dal. at SF at Dal. at Pit. (2x) last at Pit. vs. GB	11/26/72 11/11/62 11/26/15 11/30/69 10/27/13 11/11/62 11/11/62 12/9/18 10/9/66 9/20/35 9/20/35 10/9/66 9/15/91 12/9/18 11/25/02 12/9/18 12/12/65 12/12/65	POINTS TOUCHDOWNS RUSHING TDS PASSING TDS FIELD GOALS ATTEMPTED FIELD GOALS MADE TOTAL FIRST DOWNS RUSHING FIRST DOWNS PASSING FIRST DOWNS TOTAL NET YARDS RUSHING ATTEMPTS NET YARDS RUSHING NET YARDS PASSING QB SACKS ALLOWED GROSS YARDS PASSING PASS ATTEMPTS PASS COMPLETIONS INTERCEPTIONS THROWN TOTAL TURNOVERS FUMBLES BY	0 0 0 0 0 1 0 0 29 10 -33	last at Was. last at Was. last at Was. last at Was. last at Was. last vs. Car. (3x) last at Cle. (6x) last vs. Ari. (8x) last at Cle. vs. Brooklyn (2x) last vs. Ari. vs. Brooklyn NA last vs. NYG (4x) last at Cle. at Cle. (5x) last at Cle. last vs. Hou. last at NO last at NO	12/30/18 12/30/18 12/30/18 12/30/18 10/21/18 12/3/50 11/27/08 12/3/50 12/3/44 11/27/08 10/2/43 9/24/17 12/3/50 12/3/50 12/3/50 12/3/50 12/3/18 11/18/18
8 6 5 7 5 37 21 23 652 67 370 440 11 455 63 42 9	at NYG (3x) last at NYG vs. GB (12x) last last at Det. at NO (7x) last vs. NYG vs. GB (2x) last vs. GB at Dal. at Det. at Det. at Dal. at Dal. at Dal. at Dal. at Dal. at Dal. at Dal. at Dal. at Cal. at Cal. at Cal. at Cal. at Cal. at SF at Dal. at Pit. (2x) last at Pit. vs. GB (2x) last at NYG	11/26/72 11/11/62 11/26/15 11/30/69 10/27/13 11/11/62 11/11/62 12/9/18 10/9/66 9/20/35 9/20/35 10/9/66 9/15/91 12/9/18 11/25/02 12/9/18 12/12/65 12/12/65 12/12/65	POINTS TOUCHDOWNS RUSHING TDS PASSING TDS FIELD GOALS ATTEMPTED FIELD GOALS MADE TOTAL FIRST DOWNS RUSHING FIRST DOWNS PASSING FIRST DOWNS TOTAL NET YARDS RUSHING ATTEMPTS NET YARDS RUSHING NET YARDS PASSING QB SACKS ALLOWED GROSS YARDS PASSING PASS ATTEMPTS PASS COMPLETIONS INTERCEPTIONS THROWN TOTAL TURNOVERS FUMBLES BY FUMBLES LOST	0 0 0 0 0 1 0 0 29 10 -33	last at Was. last at Was. last at Was. last at Was. last at Was. last vs. Car. (3x) last at Cle. (6x) last vs. Ari. (8x) last at Cle. vs. Brooklyn (2x) last vs. Ari. vs. Brooklyn NA last vs. NYG (4x) last at Cle. at Cle. (5x) last at Cle. last vs. Hou. last at NO last at NO last at Was.	12/30/18 12/30/18 12/30/18 12/30/18 10/21/18 12/3/50 11/27/08 12/3/50 12/3/44 11/27/08 10/2/43 9/24/17 12/3/50 12/3/50 12/3/50 12/3/50 12/23/18 11/18/18 11/18/18
8 6 5 7 5 37 21 23 652 67 370 440 11 455 63 42 9 12 8 6	at NYG (3x) last at NYG vs. GB (12x) last last at Det. at NO (7x) last vs. NYG vs. GB (2x) last vs. GB at Dal. at Det. at Det. at Dal. at Dal. at Dal. at Dal. at Dal. at Dal. at Dal. at SF at Dal. at Pit. (2x) last at Pit. vs. GB (2x) last at NYG at Was.	11/26/72 11/11/62 11/26/15 11/30/69 10/27/13 11/11/62 11/11/62 12/9/18 10/9/66 9/20/35 9/20/35 10/9/66 9/15/91 12/9/18 11/25/02 12/9/18 12/12/65 12/12/65 12/12/65 12/17/4 11/17/68 11/5/39	POINTS TOUCHDOWNS RUSHING TDS PASSING TDS FIELD GOALS ATTEMPTED FIELD GOALS MADE TOTAL FIRST DOWNS RUSHING FIRST DOWNS PASSING FIRST DOWNS TOTAL NET YARDS RUSHING ATTEMPTS NET YARDS RUSHING NET YARDS PASSING QB SACKS ALLOWED GROSS YARDS PASSING PASS ATTEMPTS PASS COMPLETIONS INTERCEPTIONS THROWN TOTAL TURNOVERS FUMBLES BY FUMBLES LOST PUNTS	0 0 0 0 0 1 0 0 29 10 -33	last at Was. last at Was. last at Was. last at Was. last at Was. last vs. Car. (3x) last at Cle. (6x) last vs. Ari. (8x) last at Cle. vs. Brooklyn (2x) last vs. Ari. vs. Brooklyn NA last vs. NYG (4x) last at Cle. at Cle. (5x) last at Cle. last vs. Hou. last at NO last at NO last at Was. last at Pit.	12/30/18 12/30/18 12/30/18 12/30/18 10/21/18 12/3/50 11/27/08 12/3/50 12/3/44 11/27/08 10/2/43 9/24/17 12/3/50 12/3/50 12/3/50 12/3/50 12/3/18 11/18/18
8 6 5 7 5 37 21 23 652 67 370 440 11 455 63 42 9 12 8 6	at NYG (3x) last at NYG vs. GB (12x) last last at Det. at NO (7x) last vs. NYG vs. GB (2x) last vs. GB at Dal. at Dal. at Det. at Det. at Dal. at Dal. at Dal. at Dal. at Dal. at Dal. at SF at Dal. at Pit. (2x) last at Pit. vs. GB (2x) last at NYG at Was. at Was.	11/26/72 11/11/62 11/26/15 11/30/69 10/27/13 11/11/62 11/11/62 12/9/18 10/9/66 9/20/35 9/20/35 10/9/66 9/15/91 12/9/18 11/25/02 12/9/18 12/12/65 12/12/65 12/12/65 12/174 11/17/68 11/5/39 12/27/03	POINTS TOUCHDOWNS RUSHING TDS PASSING TDS FIELD GOALS ATTEMPTED FIELD GOALS MADE TOTAL FIRST DOWNS RUSHING FIRST DOWNS PASSING FIRST DOWNS TOTAL NET YARDS RUSHING ATTEMPTS NET YARDS RUSHING NET YARDS PASSING QB SACKS ALLOWED GROSS YARDS PASSING PASS ATTEMPTS PASS COMPLETIONS INTERCEPTIONS THROWN TOTAL TURNOVERS FUMBLES BY FUMBLES LOST PUNTS PUNTING AVERAGE	0 0 0 0 0 1 0 0 29 10 -33	last at Was. last at Was. last at Was. last at Was. last at Was. last vs. Car. (3x) last at Cle. (6x) last vs. Ari. (8x) last at Cle. vs. Brooklyn (2x) last vs. Ari. vs. Brooklyn NA last vs. NYG (4x) last at Cle. at Cle. (5x) last at Cle. last vs. Hou. last at NO last at NO last at Was. last at Pit.	12/30/18 12/30/18 12/30/18 12/30/18 10/21/18 12/3/50 11/27/08 12/3/50 12/3/44 11/27/08 10/2/43 9/24/17 12/3/50 12/3/50 12/3/50 12/3/50 12/23/18 11/18/18 11/18/18 11/7/04
8 6 5 7 5 37 21 23 652 67 370 440 11 455 63 42 9 12 8 6	at NYG (3x) last at NYG vs. GB (12x) last last at Det. at NO (7x) last vs. NYG vs. GB (2x) last vs. GB at Dal. at Det. at Det. at Dal. at Dal. at Dal. at Dal. at Dal. at Dal. at Dal. at SF at Dal. at Pit. (2x) last at Pit. vs. GB (2x) last at NYG at Was.	11/26/72 11/11/62 11/26/15 11/30/69 10/27/13 11/11/62 11/11/62 12/9/18 10/9/66 9/20/35 9/20/35 10/9/66 9/15/91 12/9/18 11/25/02 12/9/18 12/12/65 12/12/65 12/12/65 12/17/4 11/17/68 11/5/39	POINTS TOUCHDOWNS RUSHING TDS PASSING TDS FIELD GOALS ATTEMPTED FIELD GOALS MADE TOTAL FIRST DOWNS RUSHING FIRST DOWNS PASSING FIRST DOWNS TOTAL NET YARDS RUSHING ATTEMPTS NET YARDS RUSHING NET YARDS PASSING QB SACKS ALLOWED GROSS YARDS PASSING PASS ATTEMPTS PASS COMPLETIONS INTERCEPTIONS THROWN TOTAL TURNOVERS FUMBLES BY FUMBLES LOST PUNTS	0 0 0 0 0 1 0 0 29 10 -33	last at Was. last at Was. last at Was. last at Was. last at Was. last vs. Car. (3x) last at Cle. (6x) last vs. Ari. (8x) last at Cle. vs. Brooklyn (2x) last vs. Ari. vs. Brooklyn NA last vs. NYG (4x) last at Cle. at Cle. (5x) last at Cle. last vs. Hou. last at NO last at NO last at Was. last at Pit.	12/30/18 12/30/18 12/30/18 12/30/18 10/21/18 12/3/50 11/27/08 12/3/50 12/3/44 11/27/08 10/2/43 9/24/17 12/3/50 12/3/50 12/3/50 12/3/50 12/23/18 11/18/18 11/18/18

ALL-TIM

IĘ	PLAYO	FF RESULTS	

Sun, Dec. 21, 1947 NFL Divisional Sun, Dec. 28, 1947 NFL Championship Chicago Cardinals W 7-0 Philadelphia Agong Chicago Chicago Cardinals X 7-0 Philadelphia Agong Chicago Cardinals X 7-0 Philadelphia Agong Chicago Cardinals X 7-0 Philadelphia Agong Chicago Cardinals X 7-0 Philadelphia Agong Chicago Chicago Cardinals X 7-0 Philadelphia Agong Chicago Chicago Chicago Chicago Cardinals X 7-0 Philadelphia Agong Chicago Chic	<u>Date</u>	<u>Playoff</u>	<u>Opponent</u>	Res	<u>sult</u>		<u>tendance</u>	Head Coach
Sun., Dec. 18, 1949 NFL Championship Chicago Cardinals W 7-0 Philadelphia 36,309 Greasy Neale Sun., Dec. 26, 1960 NFL Championship Los Angeles Rams W 14-0 Los Angeles 27,980 Greavy Neale Sun., Dec. 24, 1978 NFC Wild Card Atlanta Falcons L 13-14 Atlanta 47,447 Dick Vermell Sun., Dec. 29, 1979 NFC Wild Card Atlanta Falcons L 13-14 Atlanta 69,397 Dick Vermell Sat., Jan. 3, 1981 NFC Divisional Minosota Vikings W 27-17 Philadelphia 69,397 Dick Vermell Sun., Jan. 51, 1981 NFC Divisional Minosota Vikings W 21-17 Philadelphia 69,30 Dick Vermell Sun., Dec. 27, 1981 NFC Wild Card New York Giants L 21-27 Philadelphia 71,611 Dick Vermeil Sun., Dan. 3, 1993 NFC Wild Card New York Giants L 21-27 Philadelphia 71,611 Dick Vermeil Sun, Dan. 3, 1993 NFC Wild Card				W				
Sun, Dec. 18, 1949 NFL Championship Mon, Dec. 26, 1960 NFL Championship Green Bay Packers W 17-13 Philadelphia 67,325 Buck Shaw Sun, Dec. 24, 1978 NFC Wild Card Atlanta Falcons L 13-14 Atlanta 47,447 Dick Vermeil Sat, Dec. 29, 1979 NFC Divisional Tampa Bay Buccaneers L 17-24 Tampa Bay Dick Vermeil Sat, Jan. 3, 1981 NFC Divisional Minnesota Vikings W 27-17 Philadelphia 67,325 Dick Vermeil Sun, Jan. 11, 1981 NFC Championship Dallas Cowboys W 20-7 Philadelphia 70,60 Dick Vermeil Sun, Jan. 25, 1981 Super Bowl 15 Oakland Raiders L 10-27 New Orleans 75,500 Dick Vermeil Sun, Dec. 31, 1988 NFC Wild Card New York Giants L 12-20 Chicago 65,534 Buddy Ryan Sun, Jan. 5, 1991 NFC Wild Card Washington Redskins L 7-21 Philadelphia 65,287 Buddy Ryan Sun, Jan. 1, 1993 NFC Wild Card Washington Redskins L 7-21 Philadelphia 65,834 Buddy Ryan </td <td>Sun., Dec. 28, 1947</td> <td></td> <td></td> <td>L</td> <td></td> <td></td> <td></td> <td></td>	Sun., Dec. 28, 1947			L				
Mon., Dec. 24, 1978 NFL Championship Green Bay Packers W 17-13 Philadelphia 67,325 Buck Shaw Sun., Dec. 23, 1979 NFC Wild Card Chicago Bears W 27-17 Philadelphia 67,325 Dick Vermeil Sat., Dec. 29, 1979 NFC Divisional Minnesota Vikings W 31-13 Philadelphia 68,347 Dick Vermeil Sat., Dan. 3, 1981 NFC Divisional Minnesota Vikings W 31-14 Philadelphia 68,347 Dick Vermeil Sun., Jan. 11, 1981 NFC Divisional Minnesota Vikings W 31-14 Philadelphia 68,434 Dick Vermeil Sun., Jan. 25, 1981 Super Bowl 15 Oakland Raiders L 10-27 New Orleans 70,696 Dick Vermeil Sun., Dec. 27, 1981 NFC Wild Card New York Giants L 21-27 Philadelphia 71,611 Dick Vermeil Sat., Dec. 31, 1988 NFC Divisional Chicago Bears L 12-20 Chicago Sessa Buddy Ryan Sat., Jan. 5, 1991 NFC Wild Card Los Angeles Rams L 7-21 Philadelphia 57,869 Buddy Ryan Sat., Jan. 5, 1991 NFC Wild Card New Orleans Saints W 36-20 New Orleans 68,897 Rich Kotite Sat., Dec. 30, 1995 NFC Wild Card New Orleans Saints W 36-20 New Orleans 68,897 Rich Kotite Sat., Dec. 30, 1995 NFC Wild Card New Orleans Saints W 36-20 New Orleans 68,897 Rich Kotite Sat., Dec. 29, 1996 NFC Wild Card Datrott Lions W 36-37 Dataledphia 64,371 Ray Rhodes Sun., Dan. 7, 1996 NFC Wild Card Tampa Bay Buccaneers W 21-3 Philadelphia 65,813 Andy Reid Sat., Jan. 19, 2002 NFC Wild Card Tampa Bay Buccaneers W 31-9 Philadelphia 66,807 Andy Reid Sat., Jan. 19, 2002 NFC Wild Card Tampa Bay Buccaneers W 31-9 Philadelphia 66,807 Andy Reid Sat., Jan. 19, 2002 NFC Wild Card Tampa Bay Buccaneers W 31-9 Philadelphia 66,807 Andy Reid Sat., Jan. 19, 2002 NFC Wild Card Tampa Bay Buccaneers W 31-9 Philadelphia 66,807 Andy Reid Sun., Jan. 18, 2004 NFC Divisional New York Giants W 24-14 Philadelphia 66,807 Andy Reid Sun., Jan. 18, 20	Sun., Dec. 19, 1948	NFL Championship	Chicago Cardinals	W		Philadelphia		Greasy Neale
Sun, Dec. 24, 1978 NFC Wild Card Atlanta Falcons L 13-14 Atlanta Allatata 49,447 Dick Vermeil Sun, Dec. 29, 1979 NFC Divisional Tampa Bay Buccaneers L 17-24 Tampa Bay 71,402 Dick Vermeil Sat, Jan. 3, 1981 NFC Divisional Minnesota Vikings W 31-16 Philadelphia 70,499 Dick Vermeil Sun, Jan. 25, 1981 Super Bowl 15 Oakland Raiders L 10-27 New Orleans 75,500 Dick Vermeil Sun, Dec. 27, 1981 NFC Divisional Chicago Bears L 10-27 New Orleans 75,500 Dick Vermeil Sat, Dec. 31, 1988 NFC Divisional Chicago Bears L 12-20 Chicago 65,534 Buddy Ryan Sun, Jan. 1987 NFC Wild Card Washington Redskins L -20 Philadelphia 52,87 Buddy Ryan Sun, Jan. 1, 1993 NFC Wild Card Mew Orleans Saints W 36-20 New Orleans 68,893 Rich Kotite Sun, Jan. 7, 1996 NFC Divisional Dal		NFL Championship	Los Angeles Rams	W		Los Angeles		
Sun, Dec. 23, 1979 NFC Witd Card Chicago Bears W 27-17 Philadelphia 69,397 Dick Vermeil Sat., Jan. 3, 1981 NFC Divisional Minnesota Vikings W 31-16 Philadelphia 68,434 Dick Vermeil Sun., Jan. 55, 1981 Super Bowl 15 Oakland Raiders L 10-27 New Chreas 70,696 Dick Vermeil Sun., Dec. 27, 1981 NFC Divisional New York Giants L 21-27 Philadelphia 70,696 Dick Vermeil Sun., Dec. 27, 1981 NFC Wild Card New York Giants L 21-27 Philadelphia 71,611 Dick Vermeil Sun., Dec. 31, 1989 NFC Wild Card Los Angeles Rams L 7-21 Philadelphia 77,869 Buddy Ryan Sun., Jan. 3, 1993 NFC Wild Card New Orleans Saints W 86-20 New Orleans 8893 Rich Kotite Sun., Dec. 30, 1995 NFC Wild Card Detroit Lions W 58-37 Philadelphia 65,287 Buddy Ryan Sun., Dec. 31, 1994 NFC Wild Card <		NFL Championship	Green Bay Packers	W		Philadelphia		Buck Shaw
Sat., Dec. 29, 1979 NFC Divisional Tampa Bay Buccaneers L 17-24 Tampa Bay 71,402 Dick Vermeil Sun., Jan. 31, 1981 NFC Divisional Minnesota Vikings W 20-7 Philadelphia 70,698 Dick Vermeil Sun., Dac. 27, 1981 Super Bowl 15 Oakland Raiders L 10-27 New Orleans 75,500 Dick Vermeil Sun., Dec. 27, 1981 NFC Divisional Chicago Bears L 12-27 Philadelphia 71,611 Dick Vermeil Sat., Jan. 5, 1989 NFC Divisional Chicago Bears L 12-20 Chicago 65,534 Buddy Ryan Sun., Jan. 3, 1993 NFC Wild Card Washington Redskins L -6-20 Philadelphia 52,89 Buddy Ryan Sun., Jan. 10, 1993 NFC Wild Card New Orleans Saints W 36-20 New Orleans 68,893 Rich Kotite Sun., Dec. 29, 1996 NFC Wild Card Detroit Lions W 58-37 Philadelphia 66,099 Ray Rhodes Sun., Dec. 29, 1996 NFC Wild Card San Francisco		NFC Wild Card	Atlanta Falcons	L				Dick Vermeil
Sat., Jan., 3, 1981 NFC Divisional NFC Championship Minnesota Vikings W 31-16 Philadelphia 68,434 Dick Vermeil Sun., Jan. 25, 1981 Super Bowl 15 Oakland Raiders L 10-27 New Orleans 75,500 Dick Vermeil Sun., Dec. 27, 1981 NFC Wild Card New York Giants L 21-27 Philadelphia 71,611 Dick Vermeil Sun., Dec. 31, 1989 NFC Wild Card Los Angeles Rams L 7-21 Philadelphia 55,34 Buddy Ryan Sun., Jan. 5, 1991 NFC Wild Card Los Angeles Rams L 7-21 Philadelphia 57,869 Buddy Ryan Sun., Jan. 10, 1993 NFC Wild Card Washington Redskins L 6-20 Philadelphia 65,287 Buddy Ryan Sun., Jan. 10, 1993 NFC Wild Card NFC Wild Card Daltas Cowboys L 10-34 Daltas 60,99 Ray Rhodes Sun., Dec. 31, 2000 NFC Wild Card Daltas Cowboys L 11-30 Daltas 64,371 Ray Rhodes Sun., Jan. 19, 2002 NFC Wild Card Tampa Bay Buccaneers L 0-14 San Francisco 56,4	Sun., Dec. 23, 1979		Chicago Bears	W	27-17	Philadelphia		Dick Vermeil
Sun., Jan. 11, 1981 NFC Championship Dallas Cowboys W 20-7 Philadelphia 70,696 Dick Vermeil Sun., Jan. 25, 1981 Super Bowl 15 Oakland Raiders L 10-27 New Orleans 75,500 Dick Vermeil Sun., Dec. 31, 1988 NFC Wild Card New York Giants L 2-120 Chicago 65,534 Buddy Ryan Sat., Dec. 31, 1989 NFC Wild Card Los Angeles Rams L 7-21 Philadelphia 65,534 Buddy Ryan Sat., Jan. 5, 1991 NFC Wild Card Washington Redskins L 6-20 Philadelphia 65,287 Buddy Ryan Sun., Jan. 10, 1993 NFC Wild Card New Orleans Saints W 36-20 New Orleans 86,893 Rich Kotite Sat., Dec. 30, 1995 NFC Wild Card Dallas Cowboys L 10-34 Dallas 64,371 Ray Rhodes Sun., Jan. 7, 1996 NFC Wild Card Dallas Cowboys L 1-30 Dallas 64,371 Ray Rhodes Sun., Jan. 7, 2000 NFC Wild Card Tampa Bay Buccaneers W 21-3 Philadelphia 65,813 Andy Reid	Sat., Dec. 29, 1979	NFC Divisional	Tampa Bay Buccaneers	L	17-24	Tampa Bay	71,402	Dick Vermeil
Sun., Jan. 25, 1981 Super Bowl 15 Oakland Raiders L 10-27 New Orleans 75,500 Dick Vermeit Sun., Dec. 27, 1981 NFC Wild Card New York Giants L 21-27 Philadelphia 75,500 Dick Vermeit Sun., Dec. 31, 1988 NFC Wild Card Los Angeles Rams L 7-21 Philadelphia 57,869 Buddy Ryan Sun., Jan. 3, 1993 NFC Wild Card New Orleans Saints L 6-20 Philadelphia 65,287 Buddy Ryan Sun., Jan. 10, 1993 NFC Wild Card New Orleans Saints W 36-20 New Orleans 66,997 Buddy Ryan Sun., Dec. 30, 1995 NFC Wild Card Detroit Lions W 88-37 Philadelphia 66,099 Ray Rhodes Sun., Dec. 31, 2000 NFC Wild Card Dallas Cowboys L 11-30 Dallas 64,371 Ray Rhodes Sun., Dec. 31, 2000 NFC Wild Card Tampa Bay Buccaneers V 21-3 Philadelphia 65,814 Andy Reid Sun., Jan. 19, 2002 NFC Divisional NF	Sat., Jan. 3, 1981	NFC Divisional	Minnesota Vikings	W	31-16	Philadelphia	68,434	Dick Vermeil
Sun., Dec. 27, 1981 NFC Wild Card New York Giants L 21-27 Philadelphia 71, 611 Dick Vermeil Sat., Dec. 31, 1988 NFC Divisional Chicago Bears L 12-20 Chicago 65,534 Buddy Ryan Sat., Jan. 5, 1991 NFC Wild Card Washington Redskins L 6-20 Philadelphia 65,287 Buddy Ryan Sun., Jan. 10, 1993 NFC Wild Card New Orleans Saints W 36-20 New Orleans 68,893 Rich Kotite Sat., Dec. 30, 1995 NFC Wild Card Detroit Lions W 58-37 Philadelphia 66,099 Ray Rhodes Sun., Dec. 29, 1996 NFC Wild Card Dallas Cowboys L 11-30 Dallas 64,371 Ray Rhodes Sun., Dec. 21, 1996 NFC Wild Card Tampa Bay Buccaneers W 21-3 Philadelphia 65,813 Andy Reid Sun., Dac. 31, 2000 NFC Wild Card Tampa Bay Buccaneers W 21-3 Philadelphia 65,847 Andy Reid Sat., Jan. 19, 2002 NFC Wild Card Tamp	Sun., Jan. 11, 1981	NFC Championship	Dallas Cowboys	W		Philadelphia		
Sat., Dec. 31, 1988 NFC Divisional NFC Wild Card Chicago Bears L 12-20 Chicago 65,534 Buddy Ryan Sat., Jan. 5, 1991 NFC Wild Card Washington Redskins L 6-20 Philadelphia 52,827 Buddy Ryan Sun., Jan. 3, 1993 NFC Wild Card New Orleans Saints W 36-20 New Orleans 68,893 Rich Kotite Sun., Jan. 10, 1993 NFC Wild Card Detroit Lions W 58-37 Philadelphia 66,099 Ray Rhodes Sun., Jan. 7, 1996 NFC Divisional Dallas Cowboys L 11-30 Dallas 64,371 Ray Rhodes Sun., Dec. 29, 1996 NFC Wild Card San Francisco 49ers L 0-14 San Francisco 56,460 Ray Rhodes Sun., Dec. 31, 2000 NFC Wild Card Tampa Bay Buccaneers W 21-3 Philadelphia 65,813 Andy Reid Sun., Jan. 12, 2002 NFC Divisional NEV Orleans Saints L 10-20 New York 78,765 Andy Reid Sun., Jan. 12, 2002 NFC Championship	Sun., Jan. 25, 1981		Oakland Raiders	L	10-27	New Orleans	75,500	Dick Vermeil
Sun., Dec. 31, 1989 NFC Wild Card Mashington Redskins L 7-21 Philadelphia 57,869 Buddy Ryan Buddy Ryan Buddy Ryan MFC Wild Card Washington Redskins L 6-20 Philadelphia 65,287 Buddy Ryan Buddy Ryan Bundy Ryan	Sun., Dec. 27, 1981	NFC Wild Card	New York Giants	L	21-27	Philadelphia	71,611	Dick Vermeil
Sat., Jan. 5, 1991 NFC Wild Card Washington Redskins L 6-20 Philadelphia 65,287 Buddy Ryan Sun., Jan. 3, 1993 NFC Wild Card New Orleans Saints W 36-20 New Orleans 68,893 Rich Kotite Sun., Jan. 10, 1993 NFC Divisional Daltas Cowboys L 10-34 Daltas 63,721 Rich Kotite Sun., Dec. 30, 1995 NFC Divisional Detroit Lions W 58-37 Philadelphia 66,099 Ray Rhodes Sun., Dec. 29, 1996 NFC Divisional Daltas Cowboys L 11-30 Daltas 64,371 Ray Rhodes Sun., Dec. 31, 2000 NFC Wild Card Tampa Bay Buccaneers L 0-10-20 New York 78,765 Andy Reid Sun., Jan. 17, 2001 NFC Wild Card Tampa Bay Buccaneers W 31-9 Philadelphia 65,813 Andy Reid Sun., Jan. 19, 2002 NFC Championship St. Louis Rams L 24-29 St. Louis 66,502 Andy Reid Sun., Jan. 13, 2003 NFC Divisional Atlanta	Sat., Dec. 31, 1988	NFC Divisional	Chicago Bears	L	12-20	Chicago	65,534	Buddy Ryan
Sun., Jan. 3, 1993 NFC Wild Card New Orleans Saints W 36-20 New Orleans 68,893 Rich Kotite Sun., Jan. 10, 1993 NFC Divisional Dallas Cowboys L 10-34 Dallas 63,721 Rich Kotite Sat, Dec. 30, 1995 NFC Divisional Dallas Cowboys L 11-30 Dallas 64,371 Ray Rhodes Sun., Dec. 29, 1996 NFC Wild Card San Francisco 49ers L 0-14 San Francisco 56,460 Ray Rhodes Sun., Dec. 31, 2000 NFC Wild Card Tampa Bay Buccaneers W 21-3 Philadelphia 65,813 Andy Reid Sun., Jan. 12, 2001 NFC Divisional New York Giants L 10-20 New York 78,765 Andy Reid Sat., Jan. 12, 2002 NFC Divisional NFC Divisional NFC Divisional St. Louis Rams L 24-29 St. Louis 66,502 Andy Reid Sun., Jan. 19, 2003 NFC Divisional Atlanta Falcons W 20-6 Philadelphia 66,552 Andy Reid Sun., Jan. 18, 2004	Sun., Dec. 31, 1989	NFC Wild Card	Los Angeles Rams	L	7-21	Philadelphia	57,869	Buddy Ryan
Sun., Jan. 10, 1993 NFC Divisional Sat., Dec. 30, 1995 NFC Wild Card Detroit Lions W 58-37 Philadelphia 66,099 Ray Rhodes Agy Rhodes Sun., Jan. 7, 1996 NFC Divisional NFC Wild Card San Francisco 49ers L 11-30 Daltas 64,371 Ray Rhodes Sun., Dec. 29, 1996 NFC Wild Card San Francisco 49ers L 10-14 San Francisco 56,460 Ray Rhodes Sun., Dec. 31, 2000 NFC Wild Card Tampa Bay Buccaneers W 21-3 Philadelphia 65,813 Andy Reid Sun., Jan. 12, 2002 NFC Divisional New York Giants L 10-20 New York 78,765 Andy Reid Sat., Jan. 19, 2002 NFC Divisional Chicago Bears W 31-9 Philadelphia 65,847 Andy Reid Sat., Jan. 11, 2003 NFC Championship St. Louis Rams L 24-29 St. Louis 66,502 Andy Reid Sun., Jan. 18, 2004 NFC Divisional Tampa Bay Buccaneers L 10-27 Philadelphia 66,713 Andy Reid Sun., Jan. 16, 2005 NFC Divisional Green Bay Packers W 20-6 Philadelphia 67,707 Andy Reid	Sat., Jan. 5, 1991	NFC Wild Card	Washington Redskins	L	6-20	Philadelphia	65,287	Buddy Ryan
Sat., Dec. 30, 1995 Sun., Jan. 7, 1996 Sun., Dec. 29, 1996 NFC Wild Card Sun., Dec. 29, 1996 NFC Wild Card Sun., Dec. 31, 2000 NFC Wild Card Sun., Dec. 31, 2000 NFC Wild Card Sun., Dec. 31, 2000 NFC Wild Card Sun., Dec. 31, 2000 NFC Wild Card Sun., Dec. 31, 2000 NFC Wild Card Sun., Dec. 31, 2000 NFC Wild Card Sun., Jan. 7, 2001 NFC Wild Card Tampa Bay Buccaneers Sun., Dec. 31, 2000 NFC Wild Card Tampa Bay Buccaneers Sun., Dec. 31, 2000 NFC Wild Card Tampa Bay Buccaneers Sun., Dec. 31, 2000 NFC Wild Card Tampa Bay Buccaneers Sun., Jan. 12, 2002 NFC Wild Card Tampa Bay Buccaneers Sun., Jan. 12, 2002 NFC Wild Card Tampa Bay Buccaneers Sun., Jan. 19, 2002 NFC Divisional Sun., Jan. 19, 2002 NFC Championship Sun., Jan. 19, 2003 NFC Championship Sun., Jan. 19, 2003 NFC Championship Sun., Jan. 19, 2003 NFC Championship Sun., Jan. 18, 2004 NFC Divisional Sun., Jan. 18, 2004 NFC Divisional Sun., Jan. 18, 2005 NFC Divisional Minnesota Wikings Sun., Jan. 16, 2005 NFC Championship Sun., Jan. 7, 2007 NFC Wild Card NFC Wild	Sun., Jan. 3, 1993	NFC Wild Card	New Orleans Saints	W	36-20	New Orleans	68,893	Rich Kotite
Sun., Jan. 7, 1996NFC Divisional Sun., Dec. 29, 1996Dallas Cowboys Sun. Pec. 29, 1996L11-30 San Francisco 49ers LL11-30 O-14 San Francisco San Francisco 56,460 San Francisco 49ers Ray RhodesSun., Dec. 31, 2000NFC Wild Card NFC Divisional Sat., Jan. 7, 2001Tampa Bay Buccaneers NFC Wild CardW 21-3 Tampa Bay Buccaneers W 31-9Philadelphia Philadelphia Chicago Bears W 33-19 Chicago Bears W 33-19 Chicago Bears W 33-19 Chicago Bears W 20-6Heidelphia Philadelphia Chicago Bears W 33-19 Chicago Bears W 20-6 Philadelphia Carolina Panthers Daniel Sun., Jan. 11, 2003 NFC Divisional Sun., Jan. 11, 2003 NFC Divisional NFC Divisional NFC Divisional NFC Divisional Orgen Bay Packers NFC Divisional Carolina Panthers Sun., Jan. 16, 2005 NFC Championship Sun., Jan. 16, 2005 NFC Divisional NFC Divisional NFC Divisional NFC Divisional NFC Divisional Minnesota Vikings NFC Divisional NFC Wild Card NFC Wild Card NFC Wild Card NFC Wild Card NFC Wild Card NFC Wild Card NFC Wild Card NFC Wild Card NFC Wild Card NFC Wild C	Sun., Jan. 10, 1993	NFC Divisional	Dallas Cowboys	L	10-34	Dallas	63,721	Rich Kotite
Sun., Dec. 29, 1996 NFC Wild Card San Francisco 49ers L 0-14 San Francisco 56,460 Ray Rhodes Sun., Dec. 31, 2000 NFC Wild Card Tampa Bay Buccaneers W 21-3 Philadelphia 65,813 Andy Reid Sun., Jan. 12, 2002 NFC Wild Card Tampa Bay Buccaneers W 31-9 Philadelphia 65,847 Andy Reid Sat., Jan. 19, 2002 NFC Divisional Chicago Bears W 33-19 Chicago 66,944 Andy Reid Sun., Jan. 27, 2002 NFC Divisional Chicago Bears W 33-19 Chicago 66,944 Andy Reid Sun., Jan. 17, 2003 NFC Championship St. Louis Rams L 24-29 St. Louis 66,502 Andy Reid Sun., Jan. 19, 2003 NFC Championship Tampa Bay Buccaneers L 10-27 Philadelphia 66,713 Andy Reid Sun., Jan. 18, 2004 NFC Divisional Green Bay Packers W 20-17 ot Philadelphia 67,707 Andy Reid Sun., Jan. 18, 2005 NFC Divisional	Sat., Dec. 30, 1995	NFC Wild Card	Detroit Lions	W	58-37	Philadelphia	66,099	Ray Rhodes
Sun., Dec. 31, 2000 NFC Wild Card New York Giants L 10-20 New York 78,765 Andy Reid Sat., Jan. 12, 2002 NFC Wild Card Tampa Bay Buccaneers W 31-9 Philadelphia 65,847 Andy Reid Sat., Jan. 19, 2002 NFC Wild Card Chicago Bears W 33-19 Chicago 66,944 Andy Reid Sat., Jan. 19, 2002 NFC Championship St. Louis Rams L 24-29 St. Louis 66,502 Andy Reid NFC Divisional NFC Divisional Atlanta Falcons W 20-6 Philadelphia 66,452 Andy Reid Sun., Jan. 19, 2003 NFC Championship Tampa Bay Buccaneers L 10-27 Philadelphia 66,452 Andy Reid Sun., Jan. 11, 2004 NFC Divisional Green Bay Packers W 20-17 ot Philadelphia 66,713 Andy Reid Sun., Jan. 18, 2004 NFC Championship Carolina Panthers L 3-14 Philadelphia 67,707 Andy Reid Sun., Jan. 23, 2005 NFC Championship Atlanta Falcons W 27-10 Philadelphia 67,722 Andy Reid Sun., Jan. 23, 2005 NFC Championship Atlanta Falcons W 27-10 Philadelphia 67,722 Andy Reid Sun., Feb. 6, 2005 Super Bowl 39 New England Patriots L 21-24 Jacksonville 78,125 Andy Reid Sun., Jan. 13, 2007 NFC Wild Card New York Giants W 23-20 Philadelphia 69,094 Andy Reid Sun., Jan. 4, 2009 NFC Wild Card Minnesota Vikings W 27-10 Philadelphia 69,094 Andy Reid Sun., Jan. 4, 2009 NFC Wild Card Minnesota Vikings W 26-14 Minneapolis 61,746 Andy Reid Sun., Jan. 14, 2009 NFC Wild Card Minnesota Vikings W 26-14 Minneapolis 61,746 Andy Reid Sun., Jan. 19, 2011 NFC Wild Card Minnesota Vikings W 26-14 Minneapolis 61,746 Andy Reid Sun., Jan. 19, 2011 NFC Wild Card Green Bay Packers L 16-21 Philadelphia 69,144 Chip Kelly Sat., Jan. 4, 2019 NFC Wild Card Green Bay Packers L 16-21 Philadelphia 69,144 Chip Kelly Sat., Jan. 13, 2018 NFC Championship Minnesota Vikings W 38-7 Philadelphia 69,596 Doug Pederson Sun., Jan. 21, 2018 NFC Divisional New Orleans Saints L 24-26 Philadelphia 69,596 Doug Pederson Sun., Jan. 21, 2018 NFC Championship Minnesota Vikings W 38-7 Philadelphia 69,596 Doug Pederson Sun., Jan. 2014 NFC Wild Card New Orleans Saints L 24-26 Philadelphia 69,596 Doug Pederson Sun., Jan. 2014 NFC Wild Card New Orleans Saints L 24-26 Phi	Sun., Jan. 7, 1996	NFC Divisional	Dallas Cowboys	L	11-30	Dallas	64,371	Ray Rhodes
Sun., Dec. 31, 2000 NFC Wild Card New York Giants L 10-20 New York 78,765 Andy Reid Sat., Jan. 12, 2002 NFC Wild Card Tampa Bay Buccaneers W 31-9 Philadelphia 65,813 Andy Reid Sat., Jan. 19, 2002 NFC Wild Card Tampa Bay Buccaneers W 31-9 Philadelphia 65,847 Andy Reid Sat., Jan. 19, 2002 NFC Championship St. Louis Rams L 24-29 St. Louis 66,502 Andy Reid NFC Divisional Atlanta Falcons W 20-6 Philadelphia 66,452 Andy Reid Sun., Jan. 19, 2003 NFC Championship Tampa Bay Buccaneers L 10-27 Philadelphia 66,452 Andy Reid Sun., Jan. 11, 2004 NFC Divisional Green Bay Packers W 20-17 ot Philadelphia 66,713 Andy Reid Sun., Jan. 18, 2004 NFC Championship Carolina Panthers L 3-14 Philadelphia 67,707 Andy Reid Sun., Jan. 23, 2005 NFC Championship Atlanta Falcons W 27-10 Philadelphia 67,722 Andy Reid Sun., Jan. 23, 2005 NFC Championship Atlanta Falcons W 27-10 Philadelphia 67,722 Andy Reid Sun., Jan. 23, 2005 Super Bowl 39 New England Patriots L 21-24 Jacksonville 78,125 Andy Reid Sun., Jan. 3, 2007 NFC Wild Card New York Giants W 23-20 Philadelphia 69,094 Andy Reid Sun., Jan. 3, 2007 NFC Wild Card Minnesota Vikings W 27-10 Philadelphia 69,094 Andy Reid New York Giants W 23-20 Philadelphia 69,094 Andy Reid New York Giants W 23-20 Philadelphia 69,094 Andy Reid New York Giants W 23-20 Philadelphia 69,094 Andy Reid New Orleans Saints L 24-27 New Orleans 70,001 Andy Reid Sun., Jan. 14, 2009 NFC Wild Card Minnesota Vikings W 26-14 Minneapolis 61,746 Andy Reid Sun., Jan. 19, 2011 NFC Wild Card Minnesota Vikings W 26-14 Minneapolis 61,746 Andy Reid Sun., Jan. 19, 2011 NFC Wild Card Green Bay Packers L 16-21 Philadelphia 69,144 Chip Kelly Sat., Jan. 4, 2014 NFC Wild Card Green Bay Packers L 16-21 Philadelphia 69,596 Doug Pederson Sun., Jan. 12, 2018 NFC Championship Minnesota Vikings W 38-7 Philadelphia 69,596 Doug Pederson Sun., Jan. 21, 2018 NFC Divisional New Orleans Saints L 24-26 Philadelphia 69,596 Doug Pederson Sun., Jan. 2014 NFC Wild Card New Green Bay Packers W 16-15 Chicago 62,462 Doug Pederson Sun., Jan. 6, 2019 Pederson		NFC Wild Card	San Francisco 49ers	L	0-14	San Francisco	56,460	Ray Rhodes
Sun., Jan. 7, 2001 NFC Divisional New York Giants L 10-20 New York 78,765 Andy Reid Sat., Jan. 12, 2002 NFC Wild Card Tampa Bay Buccaneers W 31-9 Philadelphia 65,847 Andy Reid Sat., Jan. 19, 2002 NFC Divisional Chicago Bears W 33-19 Chicago 66,944 Andy Reid Sun., Jan. 27, 2002 NFC Championship St. Louis Rams L 24-29 St. Louis 66,502 Andy Reid Sun., Jan. 11, 2003 NFC Divisional Atlanta Falcons W 20-6 Philadelphia 66,452 Andy Reid Sun., Jan. 11, 2004 NFC Divisional NFC Championship NFC Championship Carolina Panthers L 3-14 Philadelphia 67,707 Andy Reid Sun., Jan. 18, 2004 NFC Divisional Minnesota Vikings W 27-14 Philadelphia 67,862 Andy Reid Sun., Jan. 23, 2005 NFC Championship Atlanta Falcons W 27-10 Philadelphia 67,707 Andy Reid Sun., Jan. 23, 2005 Super Bowl 39 New England Patriots L 21-24 Jacksonville 78,125 Andy Reid Sun., Jan. 13, 2007 NFC Wild Card New York Giants W 23-20 Philadelphia 69,094 Andy Reid Sun., Jan. 14, 2009 NFC Divisional New Orleans Saints L 24-27 New Orleans 70,001 Andy Reid Sun., Jan. 14, 2009 NFC Divisional New York Giants W 23-11 New York 79,193 Andy Reid Sun., Jan. 18, 2009 NFC Wild Card Minnesota Vikings W 26-14 Minneapolis 61,746 Andy Reid Sun., Jan. 18, 2009 NFC Wild Card Minnesota Vikings W 26-14 Minneapolis 61,746 Andy Reid Sun., Jan. 18, 2009 NFC Wild Card Minnesota Vikings W 26-14 Minneapolis 61,746 Andy Reid Sun., Jan. 18, 2009 NFC Wild Card Dallas Cowboys L 14-34 Dallas 92,951 Andy Reid Sun., Jan. 9, 2011 NFC Wild Card Green Bay Packers L 16-21 Philadelphia 69,144 Chip Kelly Sat., Jan. 9, 2011 NFC Wild Card Green Bay Packers L 16-21 Philadelphia 69,144 Chip Kelly Sat., Jan. 13, 2018 NFC Championship Minnesota Vikings W 38-7 Philadelphia 69,596 Doug Pederson Sun., Jan. 21, 2018 NFC Championship Minnesota Vikings W 38-7 Philadelphia 69,596 Doug Pederson Sun., Jan. 6, 2019 NFC Wild Card New Orleans Saints W 41-33 Minneapolis 67,612 Doug Pederson Sun., Jan. 6, 2019 NFC Wild Card New Greens Saints W 41-33 Minneapolis 67,612 Doug Pederson Sun., Jan. 6, 2019 NFC Wild Card New Greens S		NFC Wild Card	Tampa Bay Buccaneers	W	21-3	Philadelphia	65,813	Andy Reid
Sat., Jan. 12, 2002NFC Wild CardTampa Bay BuccaneersW31-9Philadelphia65,847Andy ReidSat., Jan. 19, 2002NFC DivisionalChicago BearsW33-19Chicago66,944Andy ReidSun., Jan. 27, 2002NFC ChampionshipSt. Louis RamsL24-29St. Louis66,502Andy ReidSat., Jan. 11, 2003NFC DivisionalAtlanta FalconsW20-6Philadelphia66,452Andy ReidSun., Jan. 19, 2003NFC ChampionshipTampa Bay BuccaneersL10-27Philadelphia66,713Andy ReidSun., Jan. 11, 2004NFC DivisionalGreen Bay PackersW20-17 otPhiladelphia67,707Andy ReidSun., Jan. 18, 2004NFC ChampionshipCarolina PanthersL3-14Philadelphia67,862Andy ReidSun., Jan. 23, 2005NFC ChampionshipAtlanta FalconsW27-14Philadelphia67,717Andy ReidSun., Jan. 23, 2005NFC Wild CardNew England PatriotsL21-24Jacksonville78,125Andy ReidSun., Jan. 13, 2007NFC Wild CardNew Orleans SaintsL24-27New Orleans70,001Andy ReidSun., Jan. 4, 2009NFC Wild CardMinnesota VikingsW23-20Philadelphia61,746Andy ReidSun., Jan. 18, 2009NFC ChampionshipNFC GinatsW23-11New York GinatsW26-14Minneapolis61,746Andy ReidSun., Jan. 2010NFC	Sun., Jan. 7, 2001	NFC Divisional			10-20	New York	78,765	Andy Reid
Sun., Jan. 27, 2002NFC ChampionshipSt. Louis RamsL24-29St. Louis66,502Andy ReidSat., Jan. 11, 2003NFC DivisionalAtlanta FalconsW20-6Philadelphia66,452Andy ReidSun., Jan. 19, 2003NFC ChampionshipTampa Bay BuccaneersL10-27Philadelphia66,713Andy ReidSun., Jan. 11, 2004NFC DivisionalGreen Bay PackersW20-17 otPhiladelphia67,707Andy ReidSun., Jan. 18, 2004NFC ChampionshipCarolina PanthersL3-14Philadelphia67,707Andy ReidSun., Jan. 16, 2005NFC DivisionalMinnesota VikingsW27-14Philadelphia67,717Andy ReidSun., Jan. 23, 2005NFC ChampionshipAtlanta FalconsW27-10Philadelphia67,717Andy ReidSun., Jan. 7, 2007NFC Wild CardNew England PatriotsL21-24Jacksonville78,125Andy ReidSun., Jan. 13, 2007NFC Wild CardNew Orleans SaintsL24-27New Orleans70,001Andy ReidSun., Jan. 4, 2009NFC Wild CardMinnesota VikingsW23-11New Orleans70,001Andy ReidSun., Jan. 18, 2009NFC DivisionalNew Orleans SaintsL25-32Glendale70,650Andy ReidSun., Jan. 9, 2010NFC Wild CardDallas CowboysL14-34Dallas92,951Andy ReidSun., Jan. 9, 2011NFC Wild CardNew Orleans SaintsL	Sat., Jan. 12, 2002	NFC Wild Card	Tampa Bay Buccaneers	W	31-9	Philadelphia	65,847	Andy Reid
Sun., Jan. 27, 2002NFC ChampionshipSt. Louis RamsL24-29St. Louis66,502Andy ReidSat., Jan. 11, 2003NFC DivisionalAtlanta FalconsW20-6Philadelphia66,452Andy ReidSun., Jan. 19, 2003NFC ChampionshipTampa Bay BuccaneersL10-27Philadelphia66,713Andy ReidSun., Jan. 11, 2004NFC DivisionalGreen Bay PackersW20-17 otPhiladelphia67,707Andy ReidSun., Jan. 18, 2004NFC ChampionshipCarolina PanthersL3-14Philadelphia67,862Andy ReidSun., Jan. 16, 2005NFC DivisionalMinnesota VikingsW27-14Philadelphia67,717Andy ReidSun., Jan. 23, 2005NFC ChampionshipAtlanta FalconsW27-10Philadelphia67,717Andy ReidSun., Jan. 7, 2007NFC Wild CardNew England PatriotsL21-24Jacksonville78,125Andy ReidSun., Jan. 13, 2007NFC Wild CardNew Orleans SaintsW23-20Philadelphia69,094Andy ReidSun., Jan. 4, 2009NFC Wild CardMinnesota VikingsW26-14Minneapolis61,746Andy ReidSun., Jan. 18, 2009NFC DivisionalNew Orleans SaintsL25-32Glendale70,650Andy ReidSun., Jan. 19, 2011NFC Wild CardDallas CowboysL14-34Dallas92,951Andy ReidSun., Jan. 2, 2011NFC Wild CardNew Orleans Saints <td< td=""><td>Sat., Jan. 19, 2002</td><td>NFC Divisional</td><td>Chicago Bears</td><td>W</td><td>33-19</td><td>Chicago .</td><td>66,944</td><td>Andy Reid</td></td<>	Sat., Jan. 19, 2002	NFC Divisional	Chicago Bears	W	33-19	Chicago .	66,944	Andy Reid
Sat., Jan. 11, 2003NFC DivisionalAtlanta FalconsW20-6Philadelphia66,452Andy ReidSun., Jan. 19, 2003NFC ChampionshipTampa Bay BuccaneersL10-27Philadelphia66, 713Andy ReidSun., Jan. 11, 2004NFC DivisionalGreen Bay PackersW20-17 otPhiladelphia67,707Andy ReidSun., Jan. 18, 2004NFC ChampionshipCarolina PanthersL3-14Philadelphia67,862Andy ReidSun., Jan. 16, 2005NFC DivisionalMinnesota VikingsW27-10Philadelphia67,717Andy ReidSun., Jan. 23, 2005NFC ChampionshipAtlanta FalconsW27-10Philadelphia67,717Andy ReidSun., Jan. 7, 2007NFC Wild CardNew England PatriotsL21-24Jacksonville78,125Andy ReidSun., Jan. 13, 2007NFC DivisionalNew York GiantsW23-20Philadelphia69,094Andy ReidSun., Jan. 4, 2009NFC Wild CardMinnesota VikingsW26-14Minneapolis61,746Andy ReidSun., Jan. 18, 2009NFC DivisionalNew York GiantsW23-11New York79,193Andy ReidSun., Jan. 18, 2009NFC ChampionshipArizona CardinalsL25-32Glendale70,650Andy ReidSun., Jan. 9, 2010NFC Wild CardDallas CowboysL14-34Dallas92,951Andy ReidSat., Jan. 4, 2014NFC Wild CardNew Orleans SaintsL<		NFC Championship		L	24-29		66,502	•
Sun., Jan. 19, 2003NFC Championship Oren Bay PackersTampa Bay Buccaneers Green Bay PackersL 20-17 otPhiladelphia Philadelphia66, 713 67,707Andy ReidSun., Jan. 18, 2004NFC Championship NFC ChampionshipCarolina Panthers Carolina PanthersL 21-243-14 21-24Philadelphia 27-1467,862 27-14Andy ReidSun., Jan. 23, 2005NFC Championship NFC ChampionshipAtlanta Falcons New England Patriots Sun., Jan. 7, 2007W 27-10Philadelphia 21-2467,717 27-10Andy ReidSun., Jan. 7, 2007 Sat., Jan. 13, 2007 Sun., Jan. 13, 2007NFC Wild Card NFC Wild CardNew Orleans Saints Mew Orleans Saints New York GiantsL 24-27 24-2724-27 New Orleans New Orleans 25-32Andy Reid 26-14Sun., Jan. 11, 2009 Sun., Jan. 18, 2009NFC Divisional NFC Divisional NFC Wild CardNew York Giants New York GiantsW 23-11 Wey Tork W 23-11New York 23-1179,193 New YorkAndy ReidSat., Jan. 9, 2010 Sat., Jan. 9, 2011 Sat., Jan. 4, 2014 NFC Wild CardNFC Wild Card Oreen Bay Packers Oreen Bay Packers Atlanta Falcons New Orleans Saints U New Orleans Saints U New Orleans Saints U 16-15L 16-21 Philadelphia Orliadelphia 		NFC Divisional	Atlanta Falcons	W	20-6	Philadelphia	66,452	Andy Reid
Sun., Jan. 11, 2004 NFC Divisional Green Bay Packers Unique Sun., Jan. 18, 2004 NFC Championship Carolina Panthers L 3-14 Philadelphia 67,862 Andy Reid Sun., Jan. 16, 2005 NFC Divisional Minnesota Vikings W 27-14 Philadelphia 67,722 Andy Reid Sun., Jan. 23, 2005 NFC Championship Atlanta Falcons W 27-10 Philadelphia 67,717 Andy Reid Sun., Jan. 23, 2005 Super Bowl 39 New England Patriots L 21-24 Jacksonville 78,125 Andy Reid Sun., Jan. 7, 2007 NFC Wild Card New York Giants W 23-20 Philadelphia 69,094 Andy Reid New Orleans Saints L 24-27 New Orleans 70,001 Andy Reid Minnesota Vikings W 26-14 Minneapolis 61,746 Andy Reid Sun., Jan. 11, 2009 NFC Divisional New York Giants W 23-11 New York 79,193 Andy Reid Sun., Jan. 18, 2009 NFC Championship Arizona Cardinals L 25-32 Glendale 70,650 Andy Reid Sun., Jan. 9, 2010 NFC Wild Card Dallas Cowboys L 14-34 Dallas 92,951 Andy Reid Sun., Jan. 9, 2011 NFC Wild Card New Orleans Saints L 24-26 Philadelphia 69,144 Andy Reid Sat., Jan. 9, 2014 NFC Wild Card New Orleans Saints L 24-26 Philadelphia 69,144 Chip Kelly Sat., Jan. 13, 2018 NFC Divisional Atlanta Falcons W 15-10 Philadelphia 69,596 Doug Pederson Sun., Jan. 21, 2018 Super Bowl New England Patriots W 41-33 Minneapolis 67,612 Doug Pederson Sun., Jan. 6, 2019 NFC Wild Card Chicago Bears W 16-15 Chicago 62,462 Doug Pederson Doug Pederson Sun., Jan. 6, 2019 NFC Wild Card Chicago Bears	Sun., Jan. 19, 2003	NFC Championship	Tampa Bay Buccaneers	L	10-27		66, 713	Andy Reid
Sun., Jan. 18, 2004 Sun., Jan. 16, 2005NFC Championship NFC DivisionalCarolina Panthers Minnesota VikingsL3-14 PhiladelphiaPhiladelphia 67,722Andy ReidSun., Jan. 23, 2005 Sun., Jan. 23, 2005 Sun., Feb. 6, 2005 Sun., Jan. 7, 2007NFC Championship Super Bowl 39 NFC Wild Card NFC Wild CardAtlanta Falcons New England Patriots New Orleans Saints New Orleans Saints New Orleans Saints Sun., Jan. 13, 2007 Sun., Jan. 4, 2009 Sun., Jan. 4, 2009 NFC Divisional NFC Wild CardNew Orleans Saints Minnesota Vikings New York Giants Minnesota VikingsL24-27 Vew Orleans Verbard Verbard Verbard New York Giants New York Giants New York Giants WW26-14 Winneapolis Verbard WMinneapolis Verbard <br< td=""><td></td><td></td><td>Green Bay Packers</td><td>W</td><td>20-17 ot</td><td>Philadelphia</td><td>67,707</td><td>Andy Reid</td></br<>			Green Bay Packers	W	20-17 ot	Philadelphia	67,707	Andy Reid
Sun., Jan. 23, 2005NFC ChampionshipAtlanta FalconsW27-10Philadelphia67,717Andy ReidSun., Feb. 6, 2005Super Bowl 39New England PatriotsL21-24Jacksonville78,125Andy ReidSun., Jan. 7, 2007NFC Wild CardNew York GiantsW23-20Philadelphia69,094Andy ReidSat., Jan. 13, 2007NFC DivisionalNew Orleans SaintsL24-27New Orleans70,001Andy ReidSun., Jan. 4, 2009NFC Wild CardMinnesota VikingsW26-14Minneapolis61,746Andy ReidSun., Jan. 11, 2009NFC DivisionalNew York GiantsW23-11New York79,193Andy ReidSun., Jan. 18, 2009NFC ChampionshipArizona CardinalsL25-32Glendale70,650Andy ReidSat., Jan. 9, 2010NFC Wild CardDallas CowboysL14-34Dallas92,951Andy ReidSun., Jan. 9, 2011NFC Wild CardGreen Bay PackersL16-21Philadelphia69,144Andy ReidSat., Jan. 13, 2018NFC DivisionalNew Orleans SaintsL24-26Philadelphia69,144Chip KellySat., Jan. 13, 2018NFC DivisionalAtlanta FalconsW15-10Philadelphia69,596Doug PedersonSun., Jan. 21, 2018NFC ChampionshipMinnesota VikingsW38-7Philadelphia69,596Doug PedersonSun., Jan. 6, 2019NFC Wild CardNew England PatriotsW<	Sun., Jan. 18, 2004	NFC Championship	Carolina Panthers	L	3-14	Philadelphia	67,862	Andy Reid
Sun., Jan. 23, 2005NFC Championship Sun., Feb. 6, 2005Atlanta FalconsW27-10Philadelphia Philadelphia67,717Andy ReidSun., Feb. 6, 2005Super Bowl 39New England PatriotsL21-24Jacksonville78,125Andy ReidSun., Jan. 7, 2007NFC Wild CardNew York GiantsW23-20Philadelphia69,094Andy ReidSat., Jan. 13, 2007NFC DivisionalNew Orleans SaintsL24-27New Orleans70,001Andy ReidSun., Jan. 4, 2009NFC Wild CardMinnesota VikingsW26-14Minneapolis61,746Andy ReidSun., Jan. 11, 2009NFC DivisionalNew York GiantsW23-11New York79,193Andy ReidSun., Jan. 18, 2009NFC ChampionshipArizona CardinalsL25-32Glendale70,650Andy ReidSat., Jan. 9, 2010NFC Wild CardDallas CowboysL14-34Dallas92,951Andy ReidSun., Jan. 9, 2011NFC Wild CardGreen Bay PackersL16-21Philadelphia69,144Andy ReidSat., Jan. 13, 2018NFC DivisionalNew Orleans SaintsL24-26Philadelphia69,596Doug PedersonSun., Jan. 21, 2018NFC ChampionshipMinnesota VikingsW38-7Philadelphia69,596Doug PedersonSun., Feb. 4, 2018Super BowlNew England PatriotsW41-33Minneapolis67,612Doug PedersonSun., Jan. 6, 2019NFC Wild Ca	Sun., Jan. 16, 2005	NFC Divisional	Minnesota Vikings	W	27-14	Philadelphia	67,722	Andy Reid
Sun., Jan. 7, 2007 NFC Wild Card New York Giants W 23-20 Philadelphia 69,094 Andy Reid New Orleans Saints L 24-27 New Orleans 70,001 Andy Reid New, Jan. 4, 2009 NFC Wild Card Minnesota Vikings W 26-14 Minneapolis 61,746 Andy Reid New York Giants W 23-11 New York 79,193 Andy Reid New, Jan. 11, 2009 NFC Divisional New York Giants W 23-11 New York 79,193 Andy Reid Sat., Jan. 18, 2009 NFC Championship Arizona Cardinals L 25-32 Glendale 70,650 Andy Reid Sat., Jan. 9, 2010 NFC Wild Card Dallas Cowboys L 14-34 Dallas 92,951 Andy Reid Sat., Jan. 9, 2011 NFC Wild Card Green Bay Packers L 16-21 Philadelphia 69,144 Andy Reid Sat., Jan. 4, 2014 NFC Wild Card New Orleans Saints L 24-26 Philadelphia 69,144 Chip Kelly Sat., Jan. 13, 2018 NFC Divisional Atlanta Falcons W 15-10 Philadelphia 69,596 Doug Pederson Sun., Jan. 21, 2018 Super Bowl New England Patriots W 41-33 Minneapolis 67,612 Doug Pederson Sun., Jan. 6, 2019 NFC Wild Card Chicago Bears W 16-15 Chicago 62,462 Doug Pederson	Sun., Jan. 23, 2005	NFC Championship	Atlanta Falcons	W	27-10	Philadelphia	67,717	Andy Reid
Sat., Jan. 13, 2007 NFC Divisional New Orleans Saints L 24-27 New Orleans 70,001 Andy Reid Minnesota Vikings W 26-14 Minneapolis 61,746 Andy Reid Sun., Jan. 11, 2009 NFC Divisional New York Giants W 23-11 New York 79,193 Andy Reid Sun., Jan. 18, 2009 NFC Championship Arizona Cardinals L 25-32 Glendale 70,650 Andy Reid Sat., Jan. 9, 2010 NFC Wild Card Dallas Cowboys L 14-34 Dallas 92,951 Andy Reid Sun., Jan. 9, 2011 NFC Wild Card Green Bay Packers L 16-21 Philadelphia 69,144 Andy Reid Sat., Jan. 4, 2014 NFC Wild Card New Orleans Saints L 24-26 Philadelphia 69,144 Chip Kelly Sat., Jan. 13, 2018 NFC Divisional Atlanta Falcons W 15-10 Philadelphia 69,596 Doug Pederson Sun., Jan. 21, 2018 Super Bowl New England Patriots W 41-33 Minneapolis 67,612 Doug Pederson Sun., Jan. 6, 2019 NFC Wild Card Chicago Bears W 16-15 Chicago 62,462 Doug Pederson	Sun., Feb. 6, 2005	Super Bowl 39	New England Patriots	L	21-24	Jacksonville	78,125	Andy Reid
Sun., Jan. 4, 2009 NFC Wild Card Minnesota Vikings W 26-14 Minneapolis 61,746 Andy Reid Sun., Jan. 11, 2009 NFC Divisional New York Giants W 23-11 New York 79,193 Andy Reid Sun., Jan. 18, 2009 NFC Championship Arizona Cardinals L 25-32 Glendale 70,650 Andy Reid Dallas Cowboys L 14-34 Dallas 92,951 Andy Reid Sun., Jan. 9, 2011 NFC Wild Card Green Bay Packers L 16-21 Philadelphia 69,144 Andy Reid Sat., Jan. 4, 2014 NFC Wild Card New Orleans Saints L 24-26 Philadelphia 69,144 Chip Kelly Sat., Jan. 13, 2018 NFC Divisional Atlanta Falcons W 15-10 Philadelphia 69,596 Doug Pederson Sun., Jan. 21, 2018 Super Bowl New England Patriots W 41-33 Minneapolis 67,612 Doug Pederson Sun., Jan. 6, 2019 NFC Wild Card Chicago Bears W 16-15 Chicago 62,462 Doug Pederson	Sun., Jan. 7, 2007	NFC Wild Card	New York Giants	W	23-20	Philadelphia	69,094	Andy Reid
Sun., Jan. 11, 2009 NFC Divisional New York Giants W 23-11 New York 79,193 Andy Reid Sun., Jan. 18, 2009 NFC Championship Arizona Cardinals L 25-32 Glendale 70,650 Andy Reid Sat., Jan. 9, 2010 NFC Wild Card Dallas Cowboys L 14-34 Dallas 92,951 Andy Reid Sun., Jan. 9, 2011 NFC Wild Card Green Bay Packers L 16-21 Philadelphia 69,144 Andy Reid Sat., Jan. 4, 2014 NFC Wild Card New Orleans Saints L 24-26 Philadelphia 69,144 Chip Kelly Sat., Jan. 13, 2018 NFC Divisional Atlanta Falcons W 15-10 Philadelphia 69,596 Doug Pederson Sun., Jan. 21, 2018 NFC Championship Minnesota Vikings W 38-7 Philadelphia 69,596 Doug Pederson Sun., Feb. 4, 2018 Super Bowl New England Patriots W 41-33 Minneapolis 67,612 Doug Pederson Sun., Jan. 6, 2019 NFC Wild Card Chicago Bears W 16-15 Chicago 62,462 Doug Pederson	Sat., Jan. 13, 2007	NFC Divisional	New Orleans Saints	L	24-27	New Orleans	70,001	Andy Reid
Sun., Jan. 18, 2009 NFC Championship Arizona Cardinals L 25-32 Glendale 70,650 Andy Reid Sat., Jan. 9, 2010 NFC Wild Card Dallas Cowboys L 14-34 Dallas 92,951 Andy Reid Sun., Jan. 9, 2011 NFC Wild Card Green Bay Packers L 16-21 Philadelphia 69,144 Andy Reid Sat., Jan. 4, 2014 NFC Wild Card New Orleans Saints L 24-26 Philadelphia 69,144 Chip Kelly Sat., Jan. 13, 2018 NFC Divisional Atlanta Falcons W 15-10 Philadelphia 69,596 Doug Pederson Sun., Jan. 21, 2018 NFC Championship Minnesota Vikings W 38-7 Philadelphia 69,596 Doug Pederson Sun., Feb. 4, 2018 Super Bowl New England Patriots W 41-33 Minneapolis 67,612 Doug Pederson Sun., Jan. 6, 2019 NFC Wild Card Chicago Bears W 16-15 Chicago 62,462 Doug Pederson	Sun., Jan. 4, 2009	NFC Wild Card	Minnesota Vikings	W	26-14	Minneapolis	61,746	Andy Reid
Sat., Jan. 9, 2010 NFC Wild Card Dallas Cowboys L 14-34 Dallas 92,951 Andy Reid Sun., Jan. 9, 2011 NFC Wild Card Green Bay Packers L 16-21 Philadelphia 69,144 Andy Reid Sat., Jan. 4, 2014 NFC Wild Card New Orleans Saints L 24-26 Philadelphia 69,144 Chip Kelly Sat., Jan. 13, 2018 NFC Divisional Atlanta Falcons W 15-10 Philadelphia 69,596 Doug Pederson Sun., Jan. 21, 2018 NFC Championship Minnesota Vikings W 38-7 Philadelphia 69,596 Doug Pederson Sun., Feb. 4, 2018 Super Bowl New England Patriots W 41-33 Minneapolis 67,612 Doug Pederson Sun., Jan. 6, 2019 NFC Wild Card Chicago Bears W 16-15 Chicago 62,462 Doug Pederson	Sun., Jan. 11, 2009	NFC Divisional	New York Giants	W	23-11	New York	79,193	Andy Reid
Sun., Jan. 9, 2011 NFC Wild Card Green Bay Packers L 16-21 Philadelphia 69,144 Andy Reid Sat., Jan. 4, 2014 NFC Wild Card New Orleans Saints L 24-26 Philadelphia 69,144 Chip Kelly Sat., Jan. 13, 2018 NFC Divisional Atlanta Falcons W 15-10 Philadelphia 69,596 Doug Pederson Sun., Jan. 21, 2018 NFC Championship Minnesota Vikings W 38-7 Philadelphia 69,596 Doug Pederson Sun., Feb. 4, 2018 Super Bowl New England Patriots W 41-33 Minneapolis 67,612 Doug Pederson Sun., Jan. 6, 2019 NFC Wild Card Chicago Bears W 16-15 Chicago 62,462 Doug Pederson	Sun., Jan. 18, 2009	NFC Championship	Arizona Cardinals	L	25-32	Glendale	70,650	Andy Reid
Sat., Jan. 4, 2014 NFC Wild Card New Orleans Saints L 24-26 Philadelphia 69,144 Chip Kelly Sat., Jan. 13, 2018 NFC Divisional Atlanta Falcons W 15-10 Philadelphia 69,596 Doug Pederson Sun., Jan. 21, 2018 NFC Championship Minnesota Vikings W 38-7 Philadelphia 69,596 Doug Pederson Sun., Feb. 4, 2018 Super Bowl New England Patriots W 41-33 Minneapolis 67,612 Doug Pederson Sun., Jan. 6, 2019 NFC Wild Card Chicago Bears W 16-15 Chicago 62,462 Doug Pederson	Sat., Jan. 9, 2010	NFC Wild Card	Dallas Cowboys	L	14-34	Dallas	92,951	Andy Reid
Sat., Jan. 13, 2018 NFC Divisional Atlanta Falcons W 15-10 Philadelphia 69,596 Doug Pederson Sun., Jan. 21, 2018 NFC Championship Minnesota Vikings W 38-7 Philadelphia 69,596 Doug Pederson Sun., Feb. 4, 2018 Super Bowl New England Patriots W 41-33 Minneapolis 67,612 Doug Pederson Sun., Jan. 6, 2019 NFC Wild Card Chicago Bears W 16-15 Chicago 62,462 Doug Pederson	Sun., Jan. 9, 2011	NFC Wild Card	Green Bay Packers	L	16-21	Philadelphia	69,144	Andy Reid
Sun., Jan. 21, 2018 NFC Championship Minnesota Vikings W 38-7 Philadelphia 69,596 Doug Pederson Sun., Feb. 4, 2018 Super Bowl New England Patriots W 41-33 Minneapolis 67,612 Doug Pederson Sun., Jan. 6, 2019 NFC Wild Card Chicago Bears W 16-15 Chicago 62,462 Doug Pederson	Sat., Jan. 4, 2014	NFC Wild Card	New Orleans Saints	L	24-26	Philadelphia	69,144	Chip Kelly
Sun., Jan. 21, 2018 NFC Championship Minnesota Vikings W 38-7 Philadelphia 69,596 Doug Pederson Sun., Feb. 4, 2018 Super Bowl New England Patriots W 41-33 Minneapolis 67,612 Doug Pederson Sun., Jan. 6, 2019 NFC Wild Card Chicago Bears W 16-15 Chicago 62,462 Doug Pederson	Sat., Jan. 13, 2018	NFC Divisional	Atlanta Falcons	W	15-10	Philadelphia	69,596	Doug Pederson
Sun., Jan. 6, 2019 NFC Wild Card Chicago Bears W 16-15 Chicago 62,462 Doug Pederson	Sun., Jan. 21, 2018	NFC Championship	Minnesota Vikings	W		Philadelphia	69,596	Doug Pederson
Sun., Jan. 6, 2019 NFC Wild Card Chicago Bears W 16-15 Chicago 62,462 Doug Pederson	Sun., Feb. 4, 2018	Super Bowl	New England Patriots	W	41-33	Minneapolis	67,612	
	Sun., Jan. 6, 2019	NFC Wild Card	Chicago Bears	W		Chicago		Doug Pederson
	Sun., Jan. 13, 2019	NFC Divisional	New Orleans Saints	L	14-20	New Orleans	73,027	

PLAYOFF GAME BREAKDOWN

Overall Record 23-22
Home15-7
Road
Super Bowl1-2
NFL Championship 3-1
NFC Championship 3-4
NFC Divisional 8-7
NFC Wild Card 8-8
Overtime1-0
Points Scored-Allowed 905-831

ALL-TIME INDIVIDUAL PLAYOFF RECORDS



SERVICE

Most Games Played (Starts), Career
1. David Akers
2. Brian Dawkins
3t. Jon Runyan
Tra Thomas
5. Donovan McNabb
6t. Koy Detmer13 [0]
Sheldon Brown
8t. Quintin Mikell12 (5)
Mike Bartrum12 [0]
Todd Pinkston
Corey Simon
Bobby Taylor
Darwin Walker
14t. Jeremiah Trotter
Brian Westbrook
Chad Lewis
Jermane Mayberry
18t. Correll Buckhalter10 (0)
Hugh Douglas10 (7)
Hank Fraley
Freddie Mitchell

SCORING

Most Points, Career

- 134 David Akers (19 games)
- 36 Brian Westbrook (11 games)
- 36 Harold Carmichael (7 games)
- 36 Tony Franklin (6 games)
- 36 Wilbert Montgomery (7 games)

Most Points, Game

- 16 Gary Anderson (12/30/95 vs. Lions) NFC-WC
- 15 David Akers (1/19/02 at Bears) NFC-D
- 14 David Akers (1/4/09 at Vikings) NFC-WC
- 12 (11 times) last by Alshon Jeffery (1/21/18 vs. Vikings) NFC-C

Most Touchdowns, Career

- 6 Brian Westbrook (11 games)
- 6 Harold Carmichael (7 games)
- 6 Wilbert Montgomery (7 games)
- 5 Duce Staley (7 games)
- 4 Donovan McNabb (16 games)
- 3 Alshon Jeffery (5 games), LeGarrette Blount (3 games), Steve Van Buren (4 games), Fred Barnett (5 games), Brent Celek (9 games), Chad Lewis (11 games)

Most Touchdowns, Game

2 (10 times) last by Alshon Jeffery (1/21/18 vs. Vikings) NFC-C

Most Points After Touchdown, Career

- 41 David Akers (19 games)
- 15 Tony Franklin (6 games)

Most Points After Touchdown, Game

- 7 Gary Anderson (12/30/95 vs. Lions) NFC-WC
- 5 Jake Elliott (1/21/18 vs. Vikings) NFC-C
- 4 (3 times) last by David Akers (1/12/02 vs. Bucs) NFC-WC

Most Field Goals, Career

- 31 David Akers (19 games)
- 8 Jake Elliott (5 games)
- 7 Tony Franklin (6 games)
- 5 Roger Ruzek (4 games)

Most Field Goals, Game

- 4 David Akers (1/4/09 at Vikings) NFC-WC
- 4 David Akers (1/19/02 at Bears) NFC-D
- 4 Luis Zendejas (12/31/88 at Bears) NFC-D
- 3 Jake Elliott (2/4/18 vs. Patriots) SB52
- 3 Jake Elliott (1/13/18 vs. Falcons) NFC-D
- 3 David Akers (1/11/09 at Giants) NFC-D
- 3 David Akers (1/7/07 vs. Giants) NFC-WC
- 3 Gary Anderson (12/30/95 vs. Lions) NFC-WC

Longest Field Goals

- 53 Jake Elliott (1/13/18 vs. Falcons) NFC-D
- 51 David Akers (1/4/09 at Vikings) NFC-WC
- 48 David Akers (1/7/07 vs. Giants) NFC-WC
- 46 Jake Elliott (2/4/18 vs. Patriots) SB52
- 46 David Akers (1/27/02 at Rams) NFC-C
- 46 David Akers (1/19/02 at Bears) NFC-D
- 45 David Akers (1/18/09 at Cardinals) NFC-C
- 45 David Akers (1/4/09 at Vikings) NFC-WC

PASSING

Most Passes Attempted, Career

- 577 Donovan McNabb (16 games)
- 226 Ron Jaworski (7 games)
- 214 Randall Cunningham (7 games)
- 210 Nick Foles (6 games)

Most Passes Attempted, Game

- 54 Randall Cunningham (12/31/88 at Bears) NFC-D
- 51 Donovan McNabb (2/6/05 vs. Patriots) SB39
- 49 Donovan McNabb (1/19/03 vs. Buccaneers) NFC-C
- 47 Donovan McNabb (1/18/09 at Cardinals) NFC-C

Most Passes Completed, Career

- 341 Donovan McNabb (16 games)
- 143 Nick Foles (6 games)
- 113 Randall Cunningham (7 games)
- 103 Ron Jaworski (7 games)

Most Passes Completed, Game

- 30 Donovan McNabb (2/6/05 vs. Patriots) SB39
- 28 Nick Foles (2/4/18 vs. Patriots) SB52
- 28 Donovan McNabb (1/18/09 at Cardinals) NFC-CG
- 27 Randall Cunningham (12/31/88 at Bears) NFC-D
- 27 Tommy Thompson (12/28/47 at Chicago Cardinals) NFL-CG

Most Yards Gained, Career

- 3,752 Donovan McNabb (16 games)
- 1,633 Nick Foles (6 games)
- 1,390 Randall Cunningham (7 games)
- 1,319 Ron Jaworski (7 games)

Most Yards Gained, Game

- 407 Randall Cunningham (12/31/88 at Bears) NFC-D
- 375 Donovan McNabb (1/18/09 at Cardinals) NFC-CG
- 373 Nick Foles (2/4/18 vs. Patriots) SB52
- 357 Donovan McNabb (2/6/05 vs. Patriots) SB39
- 352 Nick Foles (1/21/18 vs. Vikings) NFC-CG

Most Touchdown Passes, Career

- 24 Donovan McNabb (16 games)
- 11 Nick Foles (6 games)
- 9 Ron Jaworski (7 games)
- 4 Tommy Thompson (4 games)

ALL-TIME INDIVIDUAL PLAYOFF RECORDS



Most Touchdown Passes, Game

- 3 Nick Foles (2/4/18 vs. Patriots) SB52
- 3 Nick Foles (1/21/18 vs. Vikings) NFC-CG
- 3 Donovan McNabb (1/18/09 at Cardinals) NFC-CG
- 3 Donovan McNabb (2/6/05 vs. Patriots) SB39
- 3 Rodney Peete (12/30/95 vs. Lions) NFC-WC
- 3 Ron Jaworski (12/23/79 vs. Bears) NFC-WC

Longest Pass Play

- 76t Michael Vick to Jeremy Maclin (1/9/10 at Cowboys) NFC-WC
- 75t Jeff Garcia to Donté Stallworth (1/13/07 at Saints) NFC-D
- 71t Donovan McNabb to Brian Westbrook (1/4/09 at Vikings) NFC-WC
- 66 Randall Cunningham to Keith Jackson (1/5/91 vs. Redskins) NFC-WC
- 65 Randall Cunningham to Keith Jackson (12/31/88 at Bears) NFC-D

RUSHING

Most Attempts, Career

- 141 Wilbert Montgomery (7 games)
- 129 Brian Westbrook (11 games)
- 93 Duce Staley (7 games)
- 93 Steve Van Buren (4 games)
- 72 Donovan McNabb (16 games)

Most Attempts, Game

- 31 Steve Van Buren (12/18/49 at LA Rams) NFL-CG
- 26 (4 times) last by Montgomery (1/11/81 vs. Cowboys) NFC-CG
- 22 Chris Warren (12/31/00 vs. Buccaneers) NFC-WC

Longest Run From Scrimmage

- 62t Brian Westbrook (1/13/07 at Saints) NFC-D
- 55 Wilbert Montgomery (1/11/81 vs. Cowboys) NFC-CG
- 49t Brian Westbrook (1/7/07 vs. Giants) NFC-WC
- 49 Steve Van Buren (12/18/49 at LA Rams) NFL-CG
- 42 Wilbert Montgomery (1/11/81 vs. Cowboys) NFC-CG

Most Yards Gained, Career

- 591 Brian Westbrook (11 games)
- 518 Wilbert Montgomery (7 games)
- 422 Donovan McNabb (16 games)
- 384 Duce Staley (7 games)
- 365 Steve Van Buren (4 games)

Most Yards Gained, Game (includes all 100-yard performances)

- 196 Steve Van Buren (12/18/49 at LA Rams) NFL-CG
- 194 Wilbert Montgomery (1/11/81 vs. Cowboys) NFC-CG
- 141 Brian Westbrook (1/7/07 vs. Giants) NFC-WC
- 116 Brian Westbrook (1/13/07 at Saints) NFC-D
- 107 Donovan McNabb (1/11/04 vs. Packers) NFC-D
- 105 Heath Sherman (1/3/93 at Saints) NFC-WC

Most Touchdowns Rushing, Career

- 6 Wilbert Montgomery (7 games)
- 4 Donovan McNabb (16 games)
- 3 LeGarrette Blount (3 games)
- 3 Brian Westbrook (11 games)
- 2 Steve Van Buren (4 games)
- 2 Duce Staley (7 games)

Most Touchdowns, Game

- 2 Brian Westbrook (1/13/07 at Saints) NFC-D
- 2 Wilbert Montgomery (12/27/81 vs. Giants) NFC WC
- 2 Wilbert Montgomery (1/3/81 vs. Vikings) NFC-D

RECEIVING

Most Receptions, Career

- 38 Chad Lewis (11 games)
- 35 Duce Staley (7 games)
- 33 Brian Westbrook (11 games)
- 32 Todd Pinkston (12 games)
- 31 Zach Ertz (6 games)

Most Receptions, Game

- 10 Brent Celek (1/18/09 at Cardinals) NFC-CG
- 9 Nelson Agholor (2/4/18 vs. Patriots) SB52
- 9 Terrell Owens (2/6/05 vs. Patriots) SB39
- 9 Keith Byars (12/31/89 vs. LA Rams) NFC-WC and (12/31/88 at Bears) NFC-D
- 8 Zach Ertz (1/21/18 vs. Vikings) NFC-CG
- 8 Duce Staley (1/27/02 at Rams) NFC-CG
- 8 Fred Barnett (12/30/95 vs. Lions) NFC-WC
- 8 Jack Ferrante (12/28/47 at Chicago Cardinals) NFL-CG

Most Yards Gained, Career

- 465 Harold Carmichael (7 games)
- 433 Todd Pinkston (12 games)
- 409 Chad Lewis (11 games)
- 364 Alshon Jeffery (5 games)
- 334 Brian Westbrook (11 games)

Most Yards Gained, Game (includes all 100-yard performances)

- 146 Jeremy Maclin (1/9/10 at Cowboys) NFC WC
- 142 Keith Jackson (12/31/88 at Bears) NFC-D
- 122 Kevin Curtis (1/18/09 at Cardinals) NFC-C

100 Corey Clement (2/4/18 vs. Patriots) SB52

- 122 Terrell Owens (2/6/05 vs. Patriots) SB39
- 116 Keith Jackson (1/5/91 vs. Redskins) NFC-WC
- 111 Harold Carmichael (12/23/79 vs. Bears) NFC-WC

Most Touchdowns, Career

- 6 Harold Carmichael (7 games)
- 3 Alshon Jeffery (5 games)
- 3 Brent Celek (9 games)
- 3 Brian Westbrook (11 games)
- 3 Fred Barnett (5 games)
- 3 Chad Lewis (11 games)
- 3 Duce Staley (7 games)

Most Touchdowns, Game

- 2 Alshon Jeffery (1/21/18 vs. Vikings) NFC-CG
- 2 Brent Celek (1/18/09 at Cardinals) NFC-CG
- 2 Chad Lewis (1/23/05 vs. Falcons) NFC-C
- 2 Fred Barnett (1/3/93 at Saints) NFC-WC
- 2 Harold Carmichael (12/23/79 vs. Bears) NFC-WC

ALL-TIME INDIVIDUAL PLAYOFF RECORDS



INTERCEPTIONS

Most Interceptions, Career

- 5 Herman Edwards (7 games)
- 4 Brian Dawkins (18 games)
- 3 Damon Moore (5 games), Eric Allen (5 games), Seth Joyner (5 games), Roynell Young (5 games)

Most Interceptions, Game

- 2 Damon Moore (1/12/02 vs. Buccaneers) NFC-WC
- 2 Eric Allen (1/3/93 at Saints) NFC-WC
- 2 Herman Edwards (1/3/81 vs. Vikings) NFC-D
- 2 Roynell Young (1/3/81 vs. Vikings) NFC-D

Longest Interception Return

- 59t Damon Moore (1/12/02 vs. Buccaneers) NFC-WC
- 50t Patrick Robinson (1/21/18 vs. Vikings) NFC-CG
- 44t Asante Samuel (1/4/09 at Vikings) NFC-WC
- 39t Bobby Taylor (1/11/03 vs. Falcons) NFC-D
- 37 Jerry Robinson (12/29/79 at Buccaneers) NFC-D

Most Interception Return Yards, Career

- 77 Damon Moore (5 games)
- 75 Brian Dawkins (18 games)
- 69 Asante Samuel (5 games)

Most Interception Return Yards, Game

- 59 Damon Moore (1/12/02 vs. Buccaneers) NFC-WC
- 50 Patrick Robinson (1/21/18 vs. Vikings) NFC-CG
- 44 Asante Samuel (1/4/09 at Vikings) NFC-WC
- 39 Bobby Taylor (1/11/03 vs. Falcons) NFC-D

SACKS

Most Sacks, Career

- 4.0 Derrick Burgess (6 games)
- 4.0 Hugh Douglas (10 games)
- 4.0 Reggie White (5 games)
- 3.5 Brandon Graham (6 games)

Most Sacks, Game

- 2.0 Darwin Walker (1/13/07 at Saints) NFC-D
- 2.0 Derrick Burgess (1/23/05 vs. Falcons) NFC-C
- 2.0 Hugh Douglas (12/31/00 vs. Buccaneers) NFC-WC

NFC-WC: NFC Wild Card, NFC-D: NFC Divisional Playoff, NFL-D: NFL Divisional Playoff, NFL-CG: NFL Championship, NFC-CG: NFC Championship, SB: Super Bowl,

* denotes NFL playoff record

denotes ties NFL playoff record

PUNT RETURNS

Most Punt Returns, Career

- 16 Brian Mitchell (7 games)
- 13 John Sciarra (7 games)

Most Punt Returns, Game

- 6 John Sciarra (1/11/81 vs. Cowboys) NFC-CG
- 5 DeSean Jackson (1/4/09 at Vikings) NFC-WC
- 4 (7 times) last by Reno Mahe (1/11/04 vs. Packers) NFC-D

Most Yards on Punt Returns, Career

- 174 DeSean Jackson (6 games)
- 135 Brian Mitchell (7 games)
- 130 John Sciarra (7 games)

Most Yards on Punt Returns, Game

- 109 DeSean Jackson (1/4/09 at Vikings) NFC-WC
- 101 Bosh Pritchard (12/21/47 at Steelers) NFL-D
- 69 John Sciarra (1/11/81 vs. Cowboys) NFC-CG

Longest Punt Return

- 79t Bosh Pritchard (12/21/47 at Steelers) NFL-D
- 62 DeSean Jackson (1/4/09 at Vikings) NFC-WC
- 34 Wally Henry (12/23/79 vs. Bears) NFC-WC

KICKOFF RETURNS

Most Kickoff Returns, Career

- 22 Brian Mitchell (7 games)
- 11 Billy Campfield (7 games)

Most Kickoff Returns, Game

- 6 Brian Mitchell (1/27/02 at StL Rams) NFC-CG
- 5 (seven times) last by Brad Smith (1/4/14 vs. Saints) NFC-WC

Most Yards, Career

- 522 Brian Mitchell (7 games)
- 201 Billy Campfield (7 games)

Most Yards, Game

- 128 Brian Mitchell (1/27/02 at StL Rams) NFC-CG
- 125 (three times) last by James Thrash (1/11/04 vs. Packers) NFC-D

Longest Kickoff Return

- 70 Brian Mitchell (1/19/03 vs. Buccaneers) NFC-CG
- 58 Ted Dean (12/26/60 vs. Packers) NFL-CG

ALL-TIME TEAM PLAYOFF RECORDS



SCORING

Most Points, Game

- 58 vs. Lions (12/30/95) NFC-WC
- 41 vs. Patriots (2/4/18) SB52
- 38 vs. Vikings (1/21/18) NFC-CG
- 36 at Saints (1/3/93) NFC-WC

Most Points, Both Teams, Game

- 95 vs. Lions (12/30/95) NFC-WC; Eagles 58, Lions 37
- 74 vs. Patriots (2/4/18) SB52; Eagles 41, Patriots 33
- 57 at Cardinals (1/18/09) NFC-CG; Eagles 25, Cardinals 32
- 56 at Saints (1/3/93) NFC-WC; Eagles 36, Saints 20

Fewest Points, Both Teams, Game

- 7 vs. Chicago Cardinals (12/19/48) NFL-CG; Eagles 7, Cardi-
- 14 at 49ers (12/29/96) NFC-WC; 49ers 14, Eagles 0
- 14 at LA Rams (12/18/49) NFL-CG: Eagles 14. Rams 0

Largest Margin of Victory, Game

- 31 vs. Vikings (1/21/18) NFC-CG; Eagles 38, Vikings 7
- 22 vs. Buccaneers (1/12/02) NFC-WC; Eagles 31, Buccaneers 9
- 21 (twice) vs. Lions (12/30/95) NFC-WC; Eagles 58, Lions 37 & at Steelers (12/21/47) NFL-D; Eagles 21, Steelers 0

TOUCHDOWNS

Most Touchdowns, Game

- 7 vs. Lions (12/30/95) NFC-WC
- 5 vs. Patriots (2/4/18) SB52
- 5 vs. Vikings (1/21/18) NFC-CG
- 4 (three times) last vs. Bucs (1/12/02) NFC-WC

Most Touchdowns, Both Teams, Game

- 12 vs. Lions (12/30/95) NFC-WC; Eagles 7, Lions 5
- 9 vs. Patriots (2/4/18) SB52; Eagles 5, Patriots 4
- 7 (three times) last at Cardinals (1/18/09) NFC-C; Cardinals 4, Eagles 3

Fewest Touchdowns, Both Teams, Game

- 1 vs. Chicago Cardinals (12/19/48) NFL-CG; Eagles 1, Cardi-
- 2 (8 times) last vs. Falcons (1/13/18) NFC-D; Eagles 1, Fal-

FIELD GOALS

Most Field Goals, Game

- 4 at Vikings (1/4/09) NFC-WC
- 4 at Bears (1/19/02) NFC-D
- 4 at Bears (12/31/88) NFC-D

Most Field Goals, Both Teams, Game

- 6 at Giants (1/11/09) NFC-D
- 6 at Bears (12/31/88) NFC-D; Eagles 4, Bears 2
- 5 vs. Patriots (2/4/18) SB52; Eagles 3, Patriots 2
- 5 vs. Saints (1/4/14) NFC-WC; Eagles 1, Saints 4
- 5 vs. Giants (1/7/07) NFC-WC; Eagles 3, Giants 2
- 5 at Bears (1/19/02) NFC-D; Eagles 4, Bears 1

Most Field Goals Attempted, Game

- 5 at Bears (12/31/88) NFC-D
- 4 at Vikings (1/4/09) NFC-WC
- 4 at Bears (1/19/02) NFC-D
- 4 vs. Lions (12/30/95) NFC-WC

Most FGs Attempted, Both Teams, Game

- 9 at Bears (12/31/88) NFC-D; Eagles 5, Bears 4
- 8 at Giants (1/11/09) NFC-D; Eagles 3, Giants 5
- 6 vs. Patriots (2/4/18) SB52; Eagles 3, Patriots 3
- 6 vs. Saints (1/4/14) NFC-WC; Eagles 2, Saints 4
- 6 vs. Falcons (1/11/03) NFC-D; Eagles 3, Falcons 3

FIRST DOWNS

Most First Downs, Game

- 27 vs. Vikings (1/21/18) NFC-CG
- 25 vs. Patriots (2/4/18) SB52
- 24 vs. Patriots (2/6/05) SB39
- 24 vs. Vikings (1/3/81) NFL-D
- 23 vs. Vikings (1/16/05) NFC-D

Fewest First Downs, Game

- 11 at Giants (1/7/01) NFC-D
- 12 at Cowboys (1/10/93) NFC-D

Most First Downs, Both Teams, Game

- 54 vs. Patriots (2/4/18) SB52; Patriots 29, Eagles 25
- 49 vs. Vikings (1/21/18) NFC-CG; Eagles 27, Vikings 22
- 48 vs. Lions (12/30/95) NFC-WC; Lions 26, Eagles 22
- 45 vs. Patriots (2/6/05) SB39; Eagles 24, Patriots 21

Fewest First Downs, Both Teams, Game

24 (three times) last at LA Rams (12/18/49) NFL-CG: Eagles 17. Rams 7

Most First Downs, Rushing, Game

- 16 vs. Chicago Cardinals (12/19/48) NFL-CG
- 13 vs. Cowboys (1/11/81) NFC-CG

Fewest First Downs, Rushing, Game

- 0 at Cowboys (1/9/10) NFC-WC
- 1 at Bears (12/31/88) NFC-D
- 2 (three times) last at Saints (1/13/19) NFC-D

Most First Downs, Passing, Game

- 21 at Bears (12/31/88) NFC-D
- 19 vs. Patriots (2/4/18) SB52
- 19 vs. Vikings (1/21/18) NFC-CG
- 18 vs. Patriots (2/6/05) SB39

Fewest First Downs, Passing, Game

- 0 vs. Chicgao Cardinals (12/19/48) NFL-CG
- 4 at LA Rams (12/18/49) NFL-CG

TOTAL NET YARDS

Most Yards Gained, Game

- 538 vs. Patriots (2/4/18) SB52
- 456 vs. Vikings (1/21/18) NFC-CG
- 454 at Cardinals (1/18/09) NFC-CG
- 452 vs. Lions (12/30/95) NFC-WC
- 430 at Bears (12/31/88) NFC-D

Fewest Yards Gained, Game

- 178 at Cowboys (1/10/93) NFC-D
- 186 at Giants (1/7/01) NFC-D

RUSHING

Most Attempts, Game

- 61 at LA Rams [12/18/49] NFL-CG
- 57 vs. Chicago Cardinals (12/19/48) NFL-CG
- 52 at Steelers (12/21/47) NFL-D

Fewest Attempts, Game

- 13 at Cowboys (1/9/10) NFC-WC
- 14 at Giants (1/7/01) NFC-D
- 16 at Bears (12/31/88) NFC-D
- 16 at Saints (1/13/19) NFC-D

Most Yards Gained, Game

- 274 at LA Rams (12/18/49) NFL-CG
- 263 vs. Cowboys (1/11/81) NFC-CG
- 225 vs. Chicago Cardinals (12/19/48) NFL-CG

Fewest Yards Gained, Game

- 42 at Bears [1/6/19] NFC-WC
- 45 vs. Patriots (2/6/05) SB39

Most Touchdowns, Game

- 3 vs. Vikings (1/3/81) NFC-D
- 2 (six times) last at Saints (1/13/07) NFC-D

ALL-TIME TEAM PLAYOFF RECORDS



PASSING

Most Attempts, Game

- 55 at Bears (12/31/88) NFC-D
- 51 vs. Patriots (2/6/05) SB39

Fewest Attempts, Game

- 9 at LA Rams (12/18/49) NFL-CG
- 12 vs. Chicago Cardinals (12/19/48) NFL-CG

Most Completions, Game

- 30 vs. Patriots (2/6/05) SB39
- 29 vs. Patriots (2/4/18) SB52
- 28 at Cardinals (1/18/09) NFC-CG
- 27 at Bears (12/31/88) NFC-CG
- 27 at Chicago Cardinals (12/28/47) NFL-CG

Fewest Completions, Game

- 2 vs. Chicago Cardinals (12/19/48) NFL-CG
- 5 at LA Rams (12/18/49) NFL-CG

Most Yards Gained, Game

- 378 at Bears (12/31/88) NFC-D
- 374 vs. Patriots (2/4/18) SB52
- 357 at Cardinals (1/18/09) NFC-CG

Fewest Yards Gained, Game

- 7 vs. Chicago Cardinals (12/19/48) NFL-CG
- 68 at LA Rams (12/18/49) NFL-CG

Most Times Sacked, Game

- 8 vs. Packers (1/11/04) NFC-D
- 6 at Giants (1/7/01) NFC-D

Most Touchdowns, Game

- 4 vs. Patriots (2/4/18) SB52
- 3 vs. Vikings (1/21/18) NFC-CG
- 3 at Cardinals (1/18/09) NFC-CG
- 3 vs. Patriots (2/6/05) SB39
- 3 vs. Lions (12/30/95) NFC-WC
- 3 vs. Bears (12/23/79) NFC-WC

INTERCEPTIONS

Most Interceptions By, Game

- 6 vs. Lions (12/30/95) NFC-WC
- 5 vs. Vikings (1/3/81) NFC-D
- 4 vs. Buccaneers (1/12/02) NFC-WC

PUNTING

Most Punts. Game

- 9 vs. LA Rams (12/31/89) NFC-WC
- 9 at Falcons (12/24/78) NFC-WC

Fewest Punts, Game

- 1 vs. Patriots (2/4/18) SB52
- 1 at Cardinals (1/18/09) NFC-CG
- 3 (three times) last vs. Falcons (1/23/05) NFC-C

High\est Average, Punting, Game

- 58.0 at Cardinals (1/18/09) NFC-CG
- 51.2 at Saints (1/3/93) NFC-WC
- 50.6 at Cowboys (1/9/10) NFC-WC
- 48.8 vs. Saints (1/4/14) NFC-WC
- 48.2 at Saints (1/13/19) NFC-D

Lowest Average, Punting, Game

32.5 at Bears (12/31/88) NFC-D

PENALTIES

Most Penalties, Game

- 9 at Cowboys (1/9/10) NFC-WC
- 8 at Giants (1/11/09) NFC-D
- 8 vs. Lions (12/30/95) NFC-WC
- 8 at Buccaneers (12/29/79) NFC-D

Fewest Penalties, Game

- 0 vs. Packers (12/26/60) NFL-CG
- 2 at StL Rams (1/27/02) NFC-CG
- 2 vs. Buccaneers (12/31/00) NFC-WC

Most Yards Penalized, Game

- 116 at Cowboys (1/9/10) NFC-WC
- 80 vs. Lions (12/30/95) NFC-WC
- 77 vs. Giants (1/7/07) NFC-WC
- 76 at Cowboys (1/10/93) NFC-D

Fewest Yards Penalized, Game

- 0 vs. Packers (12/26/60) NFL-CG
- 15 at StL Rams (1/27/02) NFC-CG

FUMBLES

Most Fumbles, Game

- 6 vs. LA Rams (12/31/89) NFC-WC
- 5 vs. Giants (12/27/81) NFC-WC

Most Fumbles Lost, Game

- 3 at Cowboys (1/9/10) NFC-WC
- 2 (12 times) last vs. Falcons (1/13/18) NFC-D

Most Fumbles Committed by Opponent, Game

- 5 vs. Cowboys (1/11/81) NFC-CG
- 4 vs. Packers (1/9/11) NFC-WC
- 3 (five times) last at Giants (1/7/01) NFC-D

Most Fumbles Lost by Opponent

3 (four times) last at Giants (1/7/01) NFC-D

TURNOVERS

Most Turnovers, Game

4 (four times) last at Dallas (1/9/10) NFC-WC

Fewest Turnovers, Game

- 0 vs. Saints (1/4/14) NFC-WC
- 0 at Saints (1/13/07) NFC-D
- 0 vs. Giants (1/7/07) NFC-WC
- 0 vs. Falcons (1/23/05) NFC-C
- 0 vs. Falcons (1/11/03) NFC-D

NFC-WC: NFC Wild Card, NFC-D: NFC Divisional Playoff,

NFL-D: NFL Divisional Playoff, NFL-CG: NFL Championship,

NFC-CG: NFC Championship, SB: Super Bowl,

* denotes NFL playoff record

ALL-TIME RESULTS



DECORDS VS. OTHER ME			-
RECORDS VS. OTHER NF		EAM	15
<u>Opponent</u>	W	L	T
Arizona Cardinals (a)	56	59 .	5
Atlanta Falcons	. 20	14 .	1
Baltimore Ravens	. 2	2 .	1
Boston Yanks	. 7	2 .	0
Brooklyn Dodgers	. 6	15 .	1
Buffalo Bills	. 7	6 .	0
Carolina Panthers	. 7	5 .	0
Chicago Bears	15	30 .	1
Cincinnati Bengals	. 3	9 .	1
Cincinnati Reds	. 3	0.	0
Cleveland Browns	17	31 .	1
Dallas Cowboys	52	68 .	
Dallas Texans	. 1		
Denver Broncos			
Detroit Lions (b)			
Green Bay Packers	16		
Houston Texans	5	0	o
Indianapolis Colts (c)	10	10	o
Jacksonville Jaguars	3	3	o
Kansas City Chiefs	/1		o
Los Angeles Chargers (d)			
Los Angeles Rams (e)			
Miami Dolphins			
Minnesota Vikings	1/.	1/.	o
New England Patriots	. 14	4.	u
New Orleans Saints	17	15	u
New York Bulldogs	. 17	0 .	
New York Giants	04		
New York Jets			
Oakland Raiders (f)	. 10	6 .	u
Pittsburgh Steelers			
San Francisco 49ers			
			I
Seattle Seahawks			
Tampa Bay Buccaneers	7	9.	U
Tennessee Titans (g)	70	5.	U
Washington Redskins (h)	. 78	86 .	6

Note: Records include postseason games **Note:** Records include games from the 1943 season when Philadelphia and Pittsburgh merged to play as the Steagles

- (a) Franchise in Chicago prior to 1960 and in St. Louis from 1960-1987; changed their name from Phoenix to Arizona in 1994
- (b) Franchise in Portsmouth prior to 1934 and known as the Spartans
- (c) Franchise in Baltimore prior to 1984
- (d) Franchise in San Diego prior to 2017
- (e) Franchise in Cleveland prior to 1946, in Los Angeles prior to 1995 and in St. Louis prior to 2016
- (f) Franchise in Los Angeles from 1982 to 1994
- (g) Franchise in Houston prior to 1997 and known as the Oilers prior to 1999
- (h) Franchise in Boston prior to 1937

ALL-TIME RECORD

Regular Season: 577-601-26 **Playoffs:** 23-22 **Overall:** 600-623-26

* includes 1943 record when Eagles and Steelers combined as the "Steagles"

HOME RECORD BY STADIUM

<u>Venue</u>	Record	<u>Playoffs</u>
Baker Bowl (1933-35)	3-11-1 .	0-0
Temple Stadium (1934-35)	1-1-0	0-0
Point Stadium (Johnstown, PA - 1936)	0-1-0	0-0
Laidley Field (Charleston, WV - 1938)	1-0-0	0-0
War Memorial Stadium (Charleston, WV - 1942)	0-1-0	0-0
Forbes Field (Pittsburgh, PA - 1943)	2-0-0	0-0
Municipal Stadium (1936-39, 1941, 1947, 1950, 1954)	5-14-2 .	0-0
Shibe Park/Connie Mack Stadium (1940-57)	.57-35-6	1-0
Franklin Field (1958-70)	.41-45-2	1-0
Veterans Stadium (1971-2002)1	44-111-2	7-4
Lincoln Financial Field (2003-pres.)	.82-55-0	6-3
TOTALS 33	6-274-13 .	15-7

^{*} Record includes playoff games

RECORD AT CURRENT NFL STADIUMS

<u>Venue</u>	Record	<u>Playoffs</u>
State Farm Stadium, Arizona	0-3	0-1
Mercedes-Benz Stadium, Atlanta	0-0	0-0
M&T Bank Stadium, Baltimore	0-2	0-0
New Era Field, Buffalo	3-4	0-0
Bank of America Stadium, Carolina	3-2	0-0
Soldier Field, Chicago	5-8	2-1
Paul Brown Stadium, Cincinnati		
FirstEnergy Stadium, Cleveland	3-0	0-0
AT&T Stadium, Dallas		
Broncos Stadium at Mile High, Denver	0-2	0-0
Ford Field, Detroit	2-2	0-0
Lambeau Field, Green Bay	5-9	0-0
NRG Stadium, Houston	2-0	0-0
Lucas Oil Stadium, Indianapolis	1-0	0-0
TIAA Bank Field, Jacksonville	1-3	^0-1
Arrowhead Stadium, Kansas City	3-2	0-0
Dignity Health Sports Park, Los Angeles Chargers	1-0	0-0
Los Angeles Memorial Coliseum, Los Angeles Rams	3-5	0-0
Hard Rock Stadium, Miami		
U.S. Bank Stadium, Minnesota	0-0	^1-0
Gillette Stadium, New England	1-1	0-0
Mercedes-Benz Superdome, New Orleans	8-8	^1-3
MetLife Stadium, NY Giants and NY Jets	8-2	0-0
O.Co Coliseum, Oakland		
Heinz Field, Pittsburgh	0-2	0-0
Levi's Stadium, San Francisco		
CenturyLink Field, Seattle		
Nissan Stadium, Tennessee		
Raymond James Stadium, Tampa Bay		
FedExField, Washington		
* D		1

^{*} Record includes playoff games

[^] Record includes Super Bowl appearances at stadium

ALL-TIME RESULTS



OVERTIME RESU					
<u>Date</u>	<u>Opponent</u>	<u>Result</u>			
Sept. 27, 1976 (MNF)	Washington	L, 17-20			
Sept. 12, 1982	Washington	L, 34-37			
Dec. 11, 1983	New Orleans	L, 17-20			
Nov. 4, 1984	at Detroit	T, 23-23			
Sept. 29, 1985	NY Giants	L, 10-16			
Nov. 10, 1985	Atlanta	W, 23-17			
Sept. 14, 1986	at Chicago	L, 10-13			
Nov. 30, 1986	at LA Raiders	W, 33-27			
Dec. 7, 1986	StL Cardinals	T, 10-10			
Oct. 18, 1987	at Green Bay	L, 10-16			
Nov. 29, 1987	at New England	W, 34-31			
Dec. 6, 1987	at NY Giants	L, 20-23			
Nov. 20, 1988	at NY Giants	W, 23-17			
Dec. 9, 1990	at Miami	L, 20-23			
Dec. 13, 1992	at Seattle	W, 20-17			
Jan. 3, 1994 (MNF)	at San Francisco	W, 37-34			
Oct. 8, 1995	Washington	W, 37-34			
Oct. 19, 1997	Arizona	W, 13-10			
Nov. 16, 1997	at Baltimore	T, 10-10			
Dec. 13, 1998	Arizona	L, 17-20			
Oct. 31, 1999	NY Giants	L, 17-23			
Nov. 28, 1999	at Washington	L, 17-20			
Nov. 5, 2000	Dallas	W, 16-13			
Nov. 12, 2000	at Pittsburgh	W, 26-23			
Sept. 9, 2001	StL Rams	L, 17-20			
Dec. 28, 2002	at NY Giants	L, 7-10			
Dec. 21, 2003	San Francisco	L, 28-31			
Jan. 11, 2004 (NFCD)	Green Bay	W, 20-17			
Oct. 24, 2004	at Clevelend	W, 34-31			
Dec. 11, 2005	NY Giants	L, 23-26			
Sept. 17, 2006	NY Giants	L, 24-30			
Nov. 16, 2008	at Cincinnati	T, 13-13			
Oct. 14, 2012	vs. Detroit	L, 23-26			
Nov. 8, 2015	at Dallas	W, 33-27			
Oct. 30, 2016	at Dallas	L, 23-29			
Sept. 30, 2018	at Tennessee	L, 23-26			
Dec. 9, 2018	at Dallas	L, 23-29			
OVERTIME RECORD:	13-20-4				
(MNF) - Monday Night					

(NFCD) - NFC Divisional Playoff game

THANKSGIVING	DAY GAMES	
<u>Date</u>	<u>Opponent</u>	<u>Result</u>
Nov. 23, 1939	Pittsburgh	W, 17-14
Nov. 28, 1940	Pittsburgh	W, 7-0
Nov. 28, 1968	at Detroit	W, 12-0
Nov. 23, 1989	at Dallas	W, 27-0
Nov. 27, 2008	Arizona	W, 48-20
Nov. 27, 2014	at Dallas	W, 33-10
Nov. 26, 2015	at Detroit	L, 14-45

RECORD BY HEAD COACH

Head Coach	Record Playoffs
Lud Wray (1933-35)	9-21-1 0-0
Bert Bell (1936-40)	10-44-2 0-0
Greasy Neale (1941-50)	
Walt Kiesling (a) (1943)	
Bo McMillin (b) (1951)	2-0-0 0-0
Wayne Millner (c) (1951)	2-8-0 0-0
Jim Trimble (1952-55)	
Hugh Devore (1956-57)	7-16-1 0-0
Buck Shaw (1958-60)	20-16-1 1-0
Nick Skorich (d) (1961-63)	
Joe Kuharich (d) (1964-68)	28-41-1 0-0
Jerry Williams (1969-71)	7-22-2 0-0
Ed Khayat (e) (1971-72)	8-15-2 0-0
Mike McCormack (1973-75)	16-25-1 0-0
Dick Vermeil (1976-82)	
Marion Campbell (1983-85)	
Fred Bruney (f) (1985)	
Buddy Ryan (1986-90)	43-38-1 0-3
Rich Kotite (1991-94)	37-29-0 1-1
Ray Rhodes (1995-98)	30-36-1 1-2
Andy Reid (1999-2012)	
Chip Kelly (2013-15)	26-22-0 0-1
Pat Shurmur (g) (2015)	1-0 0-0
Doug Pederson (2016-present)	
* Record includes playoff games	
(a) Neale and Kiesling co-coached the Steagles in 194 reflected in Neale's totals	3 and their 5-4-1 record is

(b) retired due to illness after second game in 1951

(c) suceeded McMillin for last 10 games in 1951

(d) record includes one loss in Playoff Bowl

(e) suceeded Williams after first three games in 1971

(f) suceeded Campbell for last game in 1985

(g) suceeded Kelly for last game in 2015

RECORD BY OWNERSHIP

Head Coach	Record Playoffs
Bert Bell/Lud Wray (1933-40)	19-65-3 0-0
Alexis Thompson (1941-48)	48-37-5 2-1
James P. Clark (1949-63)	2-0
Jerry Wolman (1964-68)	28-41-1 0-0
Leonard Tose (1969-84)	99-133-6 3-4
Norman Braman (1985-94)	87-76-1 1-4
Jeffrey Lurie (1995-present)	230-180-2 15-13
* Record includes playoff games	

INTERNATIONAL GAMES

mpico)
bley Stadium)
bley Stadium)
me)
bley Stadium)

PRIMETIME GAMES

3	

Mon., Nov. 23, 1970 W Giants W. 25 20 ABC Mon., Sept. 12, 1972 W Giants W. 12 - 10 ABC Sun., Sept. 23, 2007 Mon., Sept. 17, 207 W Abrillagen W. 13 - 10 ABC Sun., Nov. 23, 2007 M N Giants U. 17 - 20 GTA Mon., Sept. 17, 207 W Abrillagen W. 25 - 10 Mon., Sept. 27, 1970 W Abrillagen W. 25 - 10 Mon., Sept. 27, 1970 W Abrillagen W. 25 - 10 Mon., Sept. 27, 1970 W Abrillagen W. 25 - 10 Mon., Sept. 27, 1970 W Abrillagen W. 25 - 10 Mon., Sept. 27, 1970 W Abrillagen W. 25 - 10 Mon., Sept. 27, 1970 W Abrillagen W. 25 - 10 Mon., Sept. 27, 1970 W Abrillagen W. 25 - 10 Mon., Sept. 27, 1970 W Abrillagen W. 25 - 10 Mon., Sept. 22, 1980 W Abrillagen W. 25 - 10 Mon., Sept. 22, 1980 W Abrillagen W. 25 - 10 Mon., Sept. 22, 1980 W Abrillagen W. 25 - 10 Mon., Sept. 22, 1980 W Abrillagen W. 25 - 10 Mon., Sept. 20, 2008 W Abrillagen W. 25 - 10 Mon., Sept. 20, 2008 W Abrillagen W. 25 - 10 Mon., Sept. 20, 2008 W Abrillagen W. 25 - 10 Mon., Sept. 20, 2009 W Abrillagen W. 25 - 10 Mon., Sept. 20, 2009 W Abrillagen W. 25 - 10 Mon., Sept. 20, 2009 W Abrillagen W. 25 - 10 Mon., Sept. 20, 2009 W Abrillagen W Abril	Date	Opponent	Result	Network	Date	Opponent	Result	Network
Mon., Sept. 23, 1974 Dallas W. 13-10 ABC Sun., Sept. 32, 2007 Sun., Nov. 42, 2007 Dallas L. 17-20 Cont. Nov. 17, 1979 Abc. Mon., Sept. 17, 1976 Mon., Sept. 12, 1979 Abc. Mon., Sept. 12, 1970 Mon., Nov. 12, 1979 Abc. Mon., Sept. 12, 2000 N. Glants W. 31-21 ABC Sun., Sept. 28, 2008 Abc. Sun., Sept. 28, 2008 Abc. Sun., Sept. 28, 2008 Abc. Mon., Sept. 12, 200 N. Glants W. 31-21 ABC Sun., Sept. 28, 2008 Abc. Mon., Sept. 12, 200 N. Glants W. 20-1.1 ABC Sun., Sept. 28, 2008 Abc. Mon., Sept. 12, 200 N. Glants W. 20-1.1 ABC Sun., Sept. 28, 2008 Abc. Mon., Sept. 12, 2009 Abc. Mon., Sept. 12, 2009 Abc. Mon., Sept. 12, 2009 Abc. Mon., Sept. 12, 2009 Abc. Mon., Sept. 12, 2009 Abc. Mon., Sept. 12, 2009 Abc. Mon., Sept. 12, 2009 Abc. Mon., Sept. 28, 2009 Abc. Mon., Sept. 28, 2009 Abc. Mon., Sept. 28, 2009 Abc. Mon., Sept. 28, 2009 Abc. Mon., Sept. 28, 2009 Abc. Mon., Sept. 28, 2009 Abc. Mon., Sept. 28, 2009 Abc. Mon., Sept. 28, 2009 Abc. Mon., Sept. 28, 2009 Abc. Mon., Sept. 28, 2009 Abc. Mon., Sept. 28, 2009 Abc. Mon., Sept. 28, 2009 Abc. Mon., Sept. 28, 2009 Abc. Mon., Sept. 28, 2009 Abc. Mon., Sept. 29, 2009 Abc.					Sat., Jan. 13, 2007	at N. Orleans (NFC)) L, 24-27	FOX
Mon., Sop. 12, 1776	· · · · · · · · · · · · · · · · · · ·	NY Giants				3		
Mon., Sept. 12, 1979 Machington L. 17-20 OTT ABC Sun, Nov. 25, 2000 Mon., Sept. 12, 1979 Mon., Nov. 12, 1979 Mon., Nov. 12, 1979 Mon., Nov. 12, 1979 Mon., Nov. 12, 1970 Mon., Nov. 12, 1970 Mon., Sept. 12, 2000 Mon., Sept. 12, 2000 Mon., Sept. 12, 2000 Mon., Sept. 12, 2000 Mon., Sept. 12, 1980 Mon., Mov. 12, 1980 Mon., Mov. 12, 1989 Mon., Mov. 12, 1989 Mon., Mov. 12, 1989 Mon., Mov. 12, 1989 Mon., Dec. 13, 1990 Mon., Oct. 15, 1990 Mon., Nov. 12, 1990 Mon., Mov. 12, 1990								
Mon., Sept. 12, 1979 Atlanta L., 19-14 ABC Mon., Sept. 15, 2008 at Dallas L., 37-41 ESPN Mon., Sept. 22, 1988 Thurs., Sept. 17, 1981 Atlanta W., 16-13 ABC Mon., Nov. 9, 2008 Nr. Giants W., 30-53 ABC Sun., Sept. 28, 2009 at Cleveland W., 30-10 Cleveland								
Mon., Nov. 12, 1979 Mon., Sept. 12, 1980 Mon., Sept. 12, 1980 Mon., Sept. 12, 1980 Mon., Dect. 198		•						
Mon., Sept. 22, 1980 NY Giants W. 35-3 ABC Sun., Nov. 9, 2008 NY Giants C. 31-36 NBC Mon., Oct. 5, 1981 Mon., Oct. 5, 1981 Milmin L. 10-13 ABC Mon., Dec. 15, 2008 Cleveland W. 30-10 ESPN Mon., Oct. 10, 1988 Milmin L. 10-13 ABC Mon., Dec. 16, 2009 Mon., Oct. 26, 2009 Mon., Oct. 1991 St. Oct. 10, 1980 Mon., Oct. 19, 1980 Mon., Oct. 19, 1980 Mon., Oct. 19, 1980 Mon., Oct. 19, 1980 Mon., Oct. 19, 1990 Mon., Oct. 19, 1990 Mon., Oct. 19, 1990 Mon., Oct. 19, 1990 Mon., Oct. 19, 1990 Mon., Oct. 19, 1990 Mon., Oct. 19, 1990 Mon., Oct. 19, 1990 Mon., Oct. 19, 1990 Mon., Oct. 19, 1990 Mon., Oct. 19, 1990 Mon., Oct. 19, 1990 Mon., Oct. 19, 1990 Mon., Oct. 19, 1990 Mon., Oct. 19, 1990 Mon., Oct. 19, 1990 Mon., Oct. 20, 1991					•			
Thurs., Sept. 17, 1981 at Buffelo W, 20-14 ABC Mon., Dect. 18, 2008 Arizona W, 48-20 NFLN Mon., Oct. 1981 Mon., Oct. 1981 at Maint U, 10-13 ABC Mon., Dect. 18, 2008 at Mon., Dect. 18, 2008 at Mon., Dect. 18, 2009 at Mon., Dect. 18, 2009 at Mon., Dect. 18, 2009 at Mon., Dect. 18, 2009 at Mon., Dect. 18, 2009 at Mon., Dect. 18, 2009 at Mon., Dect. 18, 2009 at Mon., Dect. 18, 2009 at Mon., Dect. 18, 2009 at Mon., Dect. 18, 2009 at Mon., Dect. 18, 2009 at Mon., Dect. 19, 2001 at Mon., Dect. 2000 at Mon.,								
Mon., Nov. 30, 1981 Mon., Oct. 2, 1989 Mon., Oct. 2, 1989 Mon., Oct. 2, 1989 Mon., Oct. 2, 1989 Mon., Oct. 2, 1989 Mon., Oct. 2, 1989 Mon., Oct. 2, 1989 Mon., Oct. 2, 1989 Mon., Oct. 2, 1989 Mon., Oct. 2, 1990 Mon., Nov. 12, 1990 Mon., Nov. 12, 1990 Mon., Nov. 12, 1990 Mon., Nov. 12, 1990 Mon., Nov. 12, 1990 Mon., Nov. 12, 1990 Mon., Nov. 12, 1990 Mon., Nov. 12, 1990 Mon., Nov. 12, 1990 Mon., Nov. 12, 1990 Mon., Nov. 12, 1990 Mon., Nov. 12, 1990 Mon., Nov. 12, 1990 Mon., Nov. 12, 1991 Mon., Nov. 12, 1991 Mon., Nov. 12, 1991 Mon., Nov. 12, 1991 Mon., Nov. 12, 1991 Mon., Nov. 13, 1992 Mon., Nov. 12, 1991 Mon., Nov. 13, 1992 Mon., Nov. 14, 1991 Mon., Nov. 14, 1991 Mon., Nov. 14, 1991 Mon., Nov. 14, 1991 Mon., Nov. 15, 1991 Mon., No		at Buffalo	W, 20-14	ABC		Arizona		
Mon., Oct. 19.98 NY Ciants W, 24-13 ABC Sun, Nov. 8, 2009 Dallas L, 16-20 NBC Mon., Oct. 18, 1989 at New Orieans L, 20-30 ABC Sun, Dec. 19, 1990 ABC Sun, Dec. 19, 1990 ABC Sun, Dec. 19, 1990 ABC Sun, Dec. 19, 1990 ABC Sun, Dec. 19, 1991 ABC Sun, Dec. 19, 1991 ABC Sun, Dec. 19, 1991 ABC Sun, Dec. 19, 1992 ABC Sun, Dec. 19, 1991 ABC Sun, Dec. 19, 1993 ABC Sun, Dec. 19, 1993 ABC Sun, Dec. 19, 1994 ABC Sun, Dec. 19, 1995 ABC Sun, Dec. 19, 1995 ABC Sun, Dec. 19, 1995 ABC Sun, Dec. 19, 1995 ABC Sun, Dec. 19, 1995 ABC Sun, Dec. 19, 1995 ABC Sun, Dec. 19, 1995 ABC Sun, Dec. 19, 1995 ABC Sun, Dec. 19, 1995 ABC Sun,	, ,							
Mon., Dec. 18, 1899 A thickage L., 13-27 ABC Sun, Nov. 22, 2009 at Chicage W, 24-20 NBC Mon., Dec. 18, 1990 at NY Giants L., 20-27 TNT Sat., Jan., 9, 2010 at Daltas L., 14-34 NBC Mon., Nov. 12, 1990 Mon., Nov. 12, 1990 Mon., Nov. 12, 1990 at Washington W, 28-14 ABC Sun., Dec. 2, 1991 at Washington L., 0-23 ABC Sun., Dec. 2, 2010 ABC Mon., Nov. 12, 2010 ABC Mon., Nov., 12, 2010								
Mon., Dec. 18, 1989	· ·							
Sun., Sept. 9, 1990		•						
Mon., Nov. 1, 1990								
Sun, Dec. 9, 1990 As Mismin L, 20-22 ESPN Sun, Nov. 2, 2010 Nov. 4, 1991 Mon., Nov. 4, 1991 My Giants W, 30-7 ABC Sun, Dec. 12, 2010 Abushington W, 31-4 NBC Sun, Dec. 12, 2010 Abushington W, 31-4 NBC Sun, Dec. 12, 2010 Abushington W, 31-4 NBC Sun, Dec. 12, 2010 Abushington W, 31-4 NBC Sun, Dec. 12, 2010 Abushington W, 31-4 NBC Sun, Dec. 19, 2011 Abc Mon., Oct. 5, 1992 Abc Mon., Nov. 7, 2011 Abc Mon., Sept. 12, 1994 Abc Mon., Sept. 12, 1994 Abc Mon., Sept. 12, 1994 Abc Mon., Sept. 12, 1994 Abc Mon., Nov. 7, 2011 Abc Mon., Sept. 12, 1994 Abc Mon., Nov. 10, 1995 Abc Mo						at San Francisco	W, 27-24	
Mon., Nov. 4, 1991 Afficiants Mon., Nov. 4, 1991 Morginats Mon., Nov. 4, 1991 Mon., Dec. 2, 1991 At Houston Ollers Mon., Nov. 4, 1991 At Houston Ollers Mon., Nov. 6, 1992 ABC Tucs., Dec. 28, 2010 At Dallas Mon., 2022 NBC NBC Mon., Dec. 1, 2014 ABC Tucs., Dec. 28, 2010 At Dallas Mon., 2022 NBC Mon., Dec. 1, 2014 ABC Mon., Nov. 2, 2011 At Allanta L. 31-35 NBC Mon., Dec. 1, 2014 ABC Mon., Nov. 2, 2011 ABC Mon., Nov. 2, 2011 ABC Mon., Nov. 2, 2011 ABC Mon., Nov. 2, 2011 ABC Mon., Nov. 2, 2011 ABC Mon., Nov. 2, 2011 ABC Mon., Nov. 2, 2011 ABC Mon., Nov. 2, 2011 ABC Mon., Nov. 2, 2011 ABC Mon., Nov. 2, 2012 ABC Mon., Nov. 2, 2013 ABC Mon., Nov. 2, 2013 ABC Mon., Nov. 2, 2012 ABC Mon., Nov. 2, 2013 ABC Mon., Nov. 2, 2014 ABC Mon., Nov. 2, 2014 ABC Mon., No	Mon., Nov. 12, 1990	Washington	W, 28-14					
Mon., Dec. 2, 1991 Mon., Dec. 2, 1991 Mon., Dec. 6, 1993 Mon., Dec. 6, 1993 Mon., Dec. 6, 1993 Mon., Dec. 6, 1993 Mon., Dec. 6, 1993 Mon., Dec. 19, 1994 Mon., Dec. 19, 1994 Mon., Dec. 19, 1994 Mon., Dec. 19, 1995 Mon., Dec. 19, 1995 Mon., Dec. 19, 1995 Mon., Dec. 19, 1995 Mon., Dec. 19, 1995 Mon., Dec. 19, 1995 Mon., Dec. 19, 1995 Mon., Dec. 19, 1995 Mon., Dec. 19, 1995 Mon., Dec. 19, 1995 Mon., Dec. 19, 1995 Mon., Sept. 10, 1995 Mo	· · · · · · · · · · · · · · · · · · ·							
Mon., Dec. 2, 1991 Alt Houston Oilers W. 31-14 TNT Sun., Sept. 13, 1992 Alt Houston Oilers W. 31-14 TNT Sun., Dec. 19, 1993 Alt Holishop Oilers W. 31-14 ABC Sun., Oct. 30, 2011 Alt Holishop Oilers W. 34-17 ABC Sun., Oct. 30, 2011 Alt Holishop Oilers W. 34-17 ABC Sun., Oct. 30, 2011 Alt Holishop Oilers W. 34-17 ABC Sun., Oct. 30, 2011 Alt Holishop Oilers W. 34-17 ABC Sun., Oct. 30, 2011 Alt Holishop Oilers W. 34-17 ABC Sun., Sept. 12, 1994 ABC Sun., Sept. 30, 2012		-						
Sun, Sept. 13, 1992 at Phoenix W, 31-14 TNT Sun, Sep. 18, 2011 at Atlanta L, 31-35 NBC Mon., Dec. 6, 1993 at Indianapolis L, 17-23 ABC Sun, Oct. 30, 2011 Dallas W, 34-7 NBC Mon., Dec. 6, 1993 at Indianapolis L, 17-23 ABC Sun, Sep. 10, 2011 ABC Sun, Sep. 10, 2011 ABC Sun, Sep. 12, 2011 ABC Sun, Sep. 12, 2011 ABC Sun, Sep. 12, 2011 ABC Sun, Sep. 12, 2011 ABC Sun, Sep. 12, 2011 ABC Sun, Sep. 12, 2011 ABC Sun, Sep. 12, 2011 ABC Sun, Sep. 13, 2011 ABC Sun, Sep. 13, 2011 ABC Sun, Sep. 13, 2011 ABC Sun, Sep. 13, 2011 ABC Sun, Sep. 13, 2011 ABC Sun, Sep. 13, 2011 ABC Sun, Sep. 13, 2011 ABC Sun, Sep. 13, 2011 ABC Sun, Sep. 13, 2012 ABC Sun, Sep. 13, 2013 ABC Sun, Sep. 13, 2013 ABC Sun, Sep. 13, 2013 ABC Sun, Sep. 13, 2013 ABC Sun, Sep. 13, 2013 ABC Sun, Sep. 13, 2013 ABC Sun, Sep. 13, 2013 ABC Sun, Sep. 13, 2013 ABC Sun, Sep. 13, 2013 ABC Sun, Sep. 13, 2013 ABC Sun, Sep. 13, 2013 ABC Sun, Sep. 13, 2013 ABC Sun, Sep. 13, 2013 ABC Sun, Sep. 13, 2013 ABC Sun, Sep. 13, 2013 ABC Sun, Sep. 13, 2013 ABC Sun, Sep. 13, 2013 ABC Sun, Sep. 13, 2013 ABC Sun, Sep. 13, 2013 ABC S								
Mon., Dec. 1, 1994 Annual Content of the Content of								
Mon., Dec. 6, 1993 at Dallas L. 17-23 ABC Mon., Nov. 7, 2011 Chicago L. 24-30 ESPN Mon., Jan. 3, 1994 at San Fran. W, 37-34 (0T] ABC Mon., Sept. 12, 1994 Mon., Sept. 12, 1994 Mon., Sept. 10, 1995 At Arizona L. 12-34 ABC Mon., Nov. 6, 2012 ABC Mon., Nov. 6, 1995 At Arizona L. 12-34 ABC Mon., Nov. 6, 2012 ABC Mon., Nov. 6, 1995 ABC Mon., Nov. 6, 2012 ABC Mon., Nov. 6, 2012 ABC Mon., Nov. 6, 2012 ABC Mon., Nov. 6, 2012 ABC Mon., Nov. 6, 2012 ABC Mon., Nov. 6, 2012 ABC Mon., Nov. 6, 2012 ABC Mon., Nov. 6, 2012 ABC Mon., Nov. 6, 2012 ABC Mon., Nov. 6, 2012 ABC Mon., Nov. 6, 2012 ABC Mon., Nov. 6, 2012 ABC Mon., Nov. 6, 2012 ABC Mon., Nov. 6, 2012 ABC Mon., Nov. 6, 2012 ABC Mon., Nov. 6, 2012 ABC Mon., Nov. 6, 2012 ABC Mon., Sept. 2013 ABC Mon., Sept. 2013 ABC Mon., Sept. 2013 ABC Mon., Sept. 2013 ABC Mon., Sept. 2013 ABC Mon., Sept. 2013 ABC Mon., Sept. 2013 ABC Mon., Sept. 2013 ABC Mon., Sept. 2013 ABC Mon., Sept. 15, 1997 ABC Mon., Sept. 2013 ABC Mon., Sept. 2013 ABC Mon., Sept. 2013 ABC Mon., Sept. 2013 ABC Mon., Sept. 2013 ABC Mon., Sept. 2013 ABC Mon., Sept. 2013 ABC Mon., Sept. 2013 ABC Mon., Sept. 2013 ABC Mon., Sept. 2013 ABC Mon., Sept. 2013 ABC Mon., Sept. 2013 ABC Mon., Sept. 2013 ABC Mon., Sept. 2013 ABC Mon., Sept. 2013 ABC Mon., Sept. 2013 ABC Mon., Sept. 2013 ABC Mon., Sept. 2013 ABC Mon., Sept. 2014 ABC Mon., Sept. 2014 ABC Mon., Sept. 2014 ABC Mon., Sept. 2014 ABC Mon., Sept. 2014 ABC Mon., Sept. 2014 ABC Mon., Sept. 2014 ABC Mon., Sept. 2015 ABC Mon., Sept. 2015 ABC Mon., Sept. 2015 ABC Mon., Sept. 2015 ABC Mon., Sept. 2015 ABC Mon., Sept. 2015 ABC Mon., Sept. 2015 ABC Mon., Sept. 2015 ABC Mon., Sept. 2015 ABC Mon., Sept. 2015 ABC Mon., Sept. 2015 ABC Mon., Sept. 2015 ABC Mon., Sept. 2015					•			
Sun, Dec. 19, 1993 at Indianapolis W, 20-10 SERN Mon., Jan. 1994 Mon., Sept. 12, 1994 Mon., Sept. 12, 1994 Mon., Oct. 24, 1994 Mon., Oct. 24, 1994 Mon., Oct. 24, 1994 Mon., Oct. 24, 1994 Mon., Oct. 24, 1994 Mon., Oct. 24, 1994 Mon., Oct. 24, 1994 Mon., Oct. 24, 1994 Mon., Oct. 24, 1994 Mon., Oct. 24, 1994 Mon., Oct. 25, 1995 Mon., Oct. 26, 1995 Mon., Oct. 26, 1995 Mon., Oct. 26, 1995 Mon., Oct. 26, 1995 Mon., Oct. 26, 1995 Mon., Oct. 26, 1995 Mon., Oct. 27, 1996 Mon., Oct. 28, 2012 Mon., Oct								
Mon., Jan. 3, 1994								
Mon., Sept. 12, 1994 Washington W, 21-17 TNT Mon., Nov. 5, 2012 ABC Mon., Nov. 24, 2012 Mon., Nov. 6, 1995 Mon., Nov. 6, 1995 Mon., Nov. 6, 1995 Mon., Nov. 1995 Mon., Nov. 1995 Mon., Nov. 1995 Mon., Sept. 10, 1996 Mon., Sept. 1994 Mon., Nov. 1996 Mon., Sept. 21, 1994 Mon., Sept. 21, 1994 Mon., Sept. 21, 1994 Mon., Sept. 30, 1996 Mon., Sept. 30, 1996 Mon., Sept. 15, 1997 Mon., Sept. 15, 1997 Mon., Sept. 15, 1997 Mon., Sept. 30, 1996 Mon., Sept. 30, 2001 Mon., Sept. 30, 2								
Sun., Oct. 9, 1994 Houston Oilers W, 21-17 TNT Mon., Nov. 5, 2012 at New Orleans L, 22-30 ESPN Mon., Nov. 6, 1995 at Arizona L, 12-34 ABC Thu., Dec. 13, 2012 at Dallas L, 23-34 SPN Mon., Sept. 10, 1995 Mon., Sept. 10, 1995 Mon., Sept. 10, 1996 Mon., Sept. 21, 1996 Mon., Sept. 21, 1996 Mon., Sept. 21, 1996 Mon., Sept. 30, 1996 Thurs., Dec. 5, 1996 Mon., Sept. 19, 1996 Mon., Sept. 19, 1996 Mon., Sept. 19, 1996 Mon., Sept. 19, 1996 Mon., Sept. 19, 1996 Mon., Sept. 19, 1997 Mon., Sept. 19, 1997 Mon., Sept. 19, 1997 Mon., Sept. 19, 1998 Mon., Sept. 19, 1998 Mon., Sept. 19, 1998 Mon., Sept. 19, 1998 Mon., Sept. 19, 1998 Mon., Sept. 19, 1998 Mon., Sept. 19, 1998 Mon., Sept. 19, 1998 Mon., Mon., Sept. 19, 1998 Mon., Mo						NY Giants		
Sun., Sept. 10, 1995 at Arizona M., 31-19 TNT Sun., Dec. 2, 2012 at Dallas L., 13-34 NBC Mon., Nov. 6, 1995 at Dallas L., 12-34 ABC Thu., Dec. 13, 2012 st. Cincinnati L., 13-34 NFLN Mon., Sept. 9, 2013 at Washington W., 33-27 SPN Mon., Sept. 20, 1996 Mon., Sept. 30, 1996 Thurs., Dec. 5, 1996 Mon., Sept. 15, 1997 Sun., Sept. 28, 1997 Sun., Sept. 28, 1997 Sun., Sept. 20, 1998 Mon., Sept. 10, 1997 Sun., Sept. 20, 1998 Mon., Sept. 10, 1999 Sun., Sept. 20, 1998 Mon., Sept. 10, 1999 Sun., Sept. 20, 1998 Mon., Sept. 20, 1998 Mon., Sept. 20, 1998 Mon., Sept. 30, 2001 Mon					Mon., Nov. 5, 2012	at New Orleans	L, 13-28	ESPN
Mon., Nov. 6, 1995 Sun., Nov. 12, 1995 Sun., Nov. 12, 1995 Sun., Nov. 12, 1995 Sun., Nov. 12, 1995 Sun., Sept. 9, 1996 Sun., Sept. 9, 1996 Sun., Sept. 22, 1996 Sun., Sept. 22, 1996 Sun., Sept. 30, 1996 Dallas L., 19-23 ABC Sun., Dec. 22, 2013 Sun., Sept. 30, 1996 Dallas L., 19-23 ABC Sun., Dec. 22, 2013 Sun., Dec. 29, 2014 Sun., Dec. 29, 2015 Sun., Dec. 29, 2015 Sun., Dec. 29, 2015 Sun., Dec. 29, 2015 Sun., Dec. 29, 2015 Sun., Dec. 29, 2015 Sun., Dec. 29, 2015 Sun., Dec. 29, 2015 Sun., Dec. 29, 2015 Sun., Dec. 29, 2015 Sun., Dec. 29, 2015 Sun., Dec. 29, 2015 Sun., Dec. 29, 2015 Sun., Dec. 29, 2015 Sun., Dec. 29, 2015 Sun., Dec. 29, 2015 Sun., Dec. 29, 2015 Sun., Sept. 19, 2016	Mon., Oct. 24, 1994	Houston Oilers						
Sun., Nov. 12, 1995 Denver W, 31-13 ESPN Mon., Sept. 9, 2013 at Washington W, 33-27 ESPN Mon., Sept. 19, 1996 at Atlanta W, 33-18 TNT Sun., Dec. 22, 2013 Sun., Sept. 22, 1996 at Atlanta W, 33-18 TNT Sun., Dec. 29, 2013 Sun., Dec. 29, 2013 Sun., Sept. 22, 1996 Sun. Sept. 22, 1996 Sun. Sept. 22, 1996 Sun. Sept. 22, 1996 Sun. Sept. 22, 1996 Sun. Sept. 22, 1996 Sun. Sept. 28, 1997 Sun. Sept. 28, 1997 Sun. Sept. 28, 1997 Sun. Sept. 28, 1997 Sun. Sept. 28, 1997 Sun. Sept. 28, 1997 Sun. Sept. 28, 1997 Sun. Sept. 20, 1998 Sun. Sept. 20, 1998 Sun. Sept. 20, 1998 Sun. Sept. 20, 1998 Sun. Sept. 30, 2001 Sun. S	•							
Mon., Sept. 9, 1996 Sun., Sept. 22, 1996 Mon., Sept. 30, 1996 Dallas L, 19-23 ABC Sun., Dec. 22, 2013 Sun., Dec. 29, 2013 Sun., Dec. 29, 2013 Sun., Dec. 29, 2013 Sun., Dec. 29, 2014 Sun., Dec. 29, 2015 Sun., Dec. 29, 2015 Sun., Dec. 29, 2015 Sun., Dec. 29, 2016 Sun., Dec. 29, 2016 Sun., Dec. 29, 2016 Sun., Dec. 29, 2016 Sun., Dec. 29, 2016 Sun., Dec. 29, 2016 Sun., Dec. 29, 2016 Sun., Dec. 29, 2016 Sun., Dec. 29, 2016 Sun., Dec. 29, 2016 Sun., Dec. 29, 2016 Sun., Dec. 29, 2016 Sun., Dec. 29, 2016 Sun., Dec. 29, 2016 Sun., Dec. 29, 2016 Sun., Dec. 29, 2016 Sun., Dec. 29, 2016 Sun., Dec. 29, 2016 Sun., Dec. 29, 2016 Sun., Dec. 20, 2017 Sun., Sept. 20, 2018 Sun., Dec. 20, 2018 Sun., Dec. 20, 2018 Sun., Dec. 20, 2018 Sun., Dec. 20, 2018 Sun., Dec. 20, 2018 Sun., Dec. 20, 2018 Sun., Dec. 20, 2018 Sun., Dec. 20, 2018 Sun., Dec. 20, 2018 Sun., Dec. 20, 2018 Sun., Dec. 20, 2018 Sun., Dec. 20, 2018 Sun., Dec. 20, 2018 Sun., Dec. 20, 2018 Sun., Dec. 20, 2018 Sun., Dec. 20, 2018 Sun., Dec. 20, 2018 Sun., Dec. 20, 2016 Sun., Sept. 30, 2001 Sun., Sept. 30, 2002 Sun., Sept. 30, 2002 Sun., Sept. 30, 2002 Sun., Sept. 30, 2002 Sun., Sept. 30, 2002 Sun., Sept. 30, 2002 Sun., Sept. 30, 2002 Sun., Sept. 30, 2002 Sun., Sept. 30, 2002 Sun., Sept. 30, 2002 Sun., Sept. 30, 2002 Sun., Sept. 30, 2002 Sun., Sept. 30, 2002 Sun., Sept. 30, 20								
Sun., Sept. 22, 1996 Mon., Sept. 30, 1996 Thurs., Dec. 5, 1996 Mon., Sept. 15, 1997 Sun., Sept. 28, 1997 Mon., Nov. 10, 1997 Sun., Sept. 28, 1997 Mon., Nov. 10, 1997 Sun., Sept. 28, 1997 Mon., Nov. 10, 1997 Sun., Sept. 20, 1998 Mon., Sept. 20, 1998 Mon., Nov. 2, 1998 Thurs., Dec. 3, 1998 Thurs., Dec. 3, 1998 Thurs., Dec. 3, 1998 Sun., Oct. 1, 2000 Sun., Sept. 20, 1998 Thurs., Dec. 3, 1998 Sun., Oct. 1, 2001 Mon., Oct. 12, 2011 Mon., Oct. 12, 2011 Mon., Oct. 12, 2011 Mon., Oct. 22, 2011 Thurs., Nov. 29, 2001 Mon., Sept. 28, 2002 Mon., Sept. 16, 2002 Mon., Sept. 16, 2002 Mon., Sept. 16, 2002 Mon., Nov. 25, 2002 Sat., Dec. 21, 2002 Sat., Dec. 21, 2002 Sat., Dec. 21, 2002 Sat., Dec. 21, 2003 Mon., Nov. 10, 2003 Mon., Nov. 10, 2004 Mon., Nov. 10, 2003 Mon., Sept. 8, 2003 Mon., Sept. 8, 2003 Mon., Sept. 8, 2003 Mon., Sept. 8, 2003 Mon., Sept. 8, 2003 Mon., Sept. 8, 2003 Mon., Sept. 8, 2003 Sat., Dec. 27, 2004 Mon., Sept. 12, 2005 Mon., Sept. 2005 Mon., Sept. 20, 2004 Mon., Sept. 22, 2005 Mon., Sept. 22, 2005 Mon., Sept. 22, 2005 Mon., Sept. 22, 2005 Mon., Sept. 22, 2005 Mon., Sept. 22, 2005 Mon., Sept. 22, 2005 Mon., Sept. 22, 2005 Mon., Sept. 22, 2005 Mon., Sept. 22, 2005 Mon., Sept. 22, 2005								
Mon., Sept. 30, 1996 Dallas L, 19-23 ABC Sun., Dec. 29, 2013 at Dallas L, 20-26 NBC						,		
Thur's, Dec. 5, 1996 Mon., Sept. 15, 1997 Mon., Sept. 18, 1997 Mon., Sept. 28, 1997 Mon., Nov. 10, 1997 Mon., Nov. 10, 1997 Mon., Nov. 10, 1997 Mon., Nov. 10, 1998 Mon., Nov. 20, 1								
Mon., Sept. 15, 1997								
Sun., Sept. 28, 1997		•						
Sun., Sept. 20, 1998 Arizona L, 3-17 ESPN Sun., Dec. 14, 2015 Atlanta L, 24-26 ESPN Sun., Oct. 1, 2000 Atlanta W, 38-10 ESPN Sun., Oct. 19, 2015 Atlanta L, 24-26 ESPN Sun., Oct. 1, 2000 Atlanta W, 38-10 ESPN Sun., Oct. 25, 2015 At Carolina L, 16-27 NBC Sun., Sept. 30, 2001 Atlanta W, 38-10 ESPN Sun., Oct. 25, 2015 At Carolina L, 16-27 NBC Sun., Sept. 30, 2001 Atlanta W, 38-10 ESPN Sun., Nov. 8, 2015 Atlanta L, 24-38 NFLN Sun., Jen. 20, 2015 Atlanta L, 24-38 NFLN Sun., Jen. 26, 2015 Atlanta L, 24-38 NFLN Sun., Jen. 26, 2015 Atlanta L, 24-38 NFLN Sun., Jen. 26, 2015 Atlanta L, 24-38 NFLN Sun., Jen. 26, 2015 Atlanta L, 24-38 NFLN Sun., Jen. 26, 2015 Atlanta L, 24-38 NFLN Sun., Jen. 26, 2015 Atlanta L, 24-38 NFLN Sun., Jen. 26, 2015 Atlanta L, 24-38 NFLN Sun., Jen. 26, 2015 Atlanta L, 24-38 NFLN Sun., Jen. 26, 2015 Atlanta L, 24-38 NFLN Sun., Jen. 26, 2015 Atlanta L, 24-38 NFLN Sun., Jen. 26, 2015 Atlanta L, 24-38 NFLN Sun., Jen. 26, 2015 Atlanta L, 24-38 NFLN Sun., Jen. 26, 2015 Atlanta L, 24-38 NFLN Sun., Jen. 27, 2900 Atlanta NFLN Sun., Jen. 27, 2900 Atlanta NFLN Sun., Jen. 27, 2900 Atlanta NFLN Sun., Jen. 28, 2910 Atlanta NFLN Sun., Jen. 28, 2910 Atlanta NFLN Sun., Jen. 28, 2910 Atlanta NFLN Sun., Jen. 29, 2016 Atlanta NFLN Sun., Jen. 29, 2016 Atlanta NFLN Sun., Jen. 29, 2016 Atlanta NFLN Sun., Jen. 29, 2016 Atlanta NFLN Sun., Jen. 29, 2016 Atlanta NFLN Sun., Jen. 29, 2016 Atlanta NFLN Sun., Jen. 29, 2016 Atlanta NFLN Sun., Jen. 29, 2016 Atlanta NFLN Sun., Jen. 29, 2016 Atlanta NFLN Sun., Jen. 29, 2016 Atlanta NFLN Sun., Jen. 29, 2016 Atlanta NFLN Sun., Jen. 29, 2016 Atlanta NFLN Sun., Jen. 29, 2016 Atlanta NFLN Sun., Jen. 29, 2016 Atlanta NFLN Sun., Jen. 29, 2016 Atlanta NFLN Sun., Jen. 29, 2016					Sun., Oct. 12, 2014	NY Giants	W, 27-0	NBC
Mon., Nov. 2, 1998 Dallas	Mon., Nov. 10, 1997	San Francisco	L, 12-24					
Thurs., Dec. 3, 1998 St. Louis Rams W, 17-14 ESPN Sun., Oct. 19, 2015 NY Giants W, 27-7 ESPN Sun., Oct. 12, 2015 Sun., Sept. 30, 2001 Dallas W, 40-18 ESPN Sun., Nov. 8, 2015 at Carolina L, 16-27 NBC N								
Sun., Oct. 1, 2000 Atlanta W, 38-10 ESPN Sun., Oct. 25, 2015 at Carolina L, 16-27 NBC Sun., Sept. 30, 2001 Dallas W, 40-18 ESPN Sun., Nov. 8, 2015 at Dallas W, 33-27 (DT] NBC N								
Sun., Sept. 30, 2001 Dallas M, 40-18 ESPN Sun., Nov. 8, 2015 at Dallas M, 33-27 (OT) NBC N								
Mon., Oct. 22, 2001 at NY Giants W, 10-9 ABC Sun., Dec. 20, 2015 Arizona L, 17-40 NBC Thurs., Nov. 29, 2001 at Kansas City W, 23-10 ESPN Sat., Dec. 26, 2015 Washington L, 24-38 NFLN Sun., Jan. 6, 2002 at Washington W, 37-7 ABC Mon., Oct. 30, 2016 at Chicago W, 29-14 ESPN Mon., Oct. 28, 2002 NY Giants W, 17-3 ABC Mon., Nov. 28, 2016 Green Bay L, 23-29 (0T) NBC Mon., Nov. 25, 2002 NY Giants W, 17-3 ABC Mon., Nov. 28, 2016 Green Bay L, 13-27 ESPN Mon., Nov. 25, 2002 at San Francisco W, 38-17 ABC Thu., Dec. 22, 2016 NY Giants W, 24-19 NFLN Sat., Dec. 21, 2002 Atlanta (NFCD) W, 20-6 FOX Mon., Oct. 23, 2017 Washington W, 28-23 NFLN Mon., Sept. 8, 2003 Tampa Bay L, 0-17 ABC Sun., Nov. 19, 2017 at Dallas W, 37-9 NBC Mon., Dec. 15, 2003 Atlanta W, 31-79								
Thurs., Nov. 29, 2001 at Kansas City Sun., Jan. 6, 2002 at Tampa Bay At Washington At San., Jan. 6, 2002 at Washington At San. Paracisco Mon., Sept. 16, 2002 at San. Francisco W, 38-17 ABC Sun., Oct. 30, 2016 at Dallas L, 23-29 [OT] NBC Mon., Nov. 25, 2002 at San. Francisco W, 38-17 ABC Mon., Nov. 28, 2016 Green Bay L, 13-27 ESPN Mon., Nov. 25, 2002 at Dallas W, 27-3 ESPN Thu., Oct. 12, 2017 at Carolina W, 28-23 NFLN Mon., Sept. 8, 2003 Atlanta (NFCD) W, 20-6 FOX Mon., Oct. 23, 2017 Washington W, 34-24 ESPN Mon., Nov. 10, 2003 at Green Bay W, 17-14 ABC Sun., Nov. 19, 2003 at Miami W, 34-27 ABC Sun., Nov. 19, 2017 at Dallas W, 37-9 NBC Mon., Sept. 20, 2004 Minnesota W, 27-16 ABC Mon., Dec. 15, 2004 at Dallas W, 27-16 ABC Sun., Dec. 12, 2004 at Washington W, 31-7 ESPN Thu., Oct. 11, 2018 NY Giants W, 34-13 NFLN Mon., Dec. 27, 2004 at Washington W, 17-14 ABC Sun., Dec. 12, 2004 at Washington W, 17-14 ESPN Mon., Dec. 27, 2004 at Washington W, 17-14 ESPN Mon., Dec. 27, 2004 at Washington W, 17-14 ABC Sun., Nov. 19, 2005 at Washington W, 17-14 ABC Sun., Nov. 19, 2006 at Washington W, 17-14 ESPN Mon., Dec. 27, 2004 at Washington W, 17-14 ESPN Mon., Dec. 27, 2004 at Washington W, 17-14 ESPN Mon., Dec. 27, 2004 at Washington W, 17-14 ESPN Mon., Dec. 27, 2005 at Atlanta L, 10-14 ABC Sun., Nov. 14, 2005 Dallas L, 20-27 ABC Mon., Dec. 32, 2005 Seattle L, 0-42 ABC Mon., Dec. 5, 2005 Mon., Oct. 2, 2006 Green Bay W, 31-9 ESPN Mon., Dec. 5, 2005 Mon., Oct. 2, 2006 Green Bay W, 31-9 ESPN NBC NBC 15-18, NFL Network 5-4								
Sun., Jan. 6, 2002 at Tampa Bay W, 17-13 ESPN Mon., Sep. 19, 2016 at Chicago W, 29-14 ESPN Mon., Sept. 16, 2002 Mon., Oct. 28, 2002 Mon., Oct. 28, 2002 Mon., Oct. 28, 2002 Mon., Oct. 28, 2002 Mon., Nov. 28, 2016 Green Bay L, 13-27 ESPN Mon., Nov. 25, 2002 Sat., Dec. 21, 2002 at San Francisco W, 38-17 ABC Mon., Nov. 28, 2016 NY Giants W, 24-19 NFLN Sat., Dec. 21, 2002 at Dallas W, 27-3 ESPN Thu., Dec. 22, 2016 NY Giants W, 24-19 NFLN Sat., Jan. 11, 2003 Atlanta (NFCD) W, 20-6 FOX Mon., Oct. 23, 2017 at Carolina W, 28-23 NFLN Mon., Sept. 8, 2003 Tampa Bay L, 0-17 ABC Sun., Nov. 19, 2017 at Dallas W, 37-9 NBC Mon., Dec. 15, 2003 At Miami W, 34-27 ABC Sun., Dec. 3, 2017 at Seattle L, 10-24 NBC Mon., Sept. 20, 2004 Mon., Sept. 20, 2004 Minnesota W, 27-16 ABC Thu., Sep. 6, 2018 Atlanta								
Mon., Sept. 16, 2002 at Washington W, 37-7 ABC Sun., Oct. 30, 2016 at Dallas L, 23-29 (OT) NBC Mon., Oct. 28, 2002 NY Giants W, 17-3 ABC Mon., Nov. 28, 2016 Green Bay L, 13-27 ESPN Mon., Nov. 25, 2002 at San Francisco W, 38-17 ABC Thu., Dec. 22, 2016 NY Giants W, 24-19 NFLN Sat., Dec. 21, 2002 at Dallas W, 27-3 ESPN Thu., Oct. 12, 2017 at Carolina W, 28-23 NFLN Mon., Sept. 8, 2003 Tampa Bay L, 0-17 ABC Sun., Nov. 19, 2017 at Dallas W, 37-9 NBC Mon., Nov. 10, 2003 At Green Bay W, 17-14 ABC Sun., Nov. 19, 2017 at Dallas W, 37-9 NBC Mon., Dec. 27, 2003 At Miami W, 34-27 ABC Mon., Dec. 3, 2017 at Seattle L, 10-24 NBC Mon., Sept. 20, 2004 Minnesota W, 27-16 ABC Thu., Oct. 11, 2018 NY Giants W, 34-13 NFLN Sun., Dec. 12, 2004 At Washington W, 17-								
Mon., Oct. 28, 2002 NY Giants W, 17-3 ABC Mon., Nov. 28, 2016 Green Bay L, 13-27 ESPN Mon., Nov. 25, 2002 at San Francisco w, 38-17 ABC Thu., Dec. 22, 2016 NY Giants W, 24-19 NFLN Sat., Dec. 21, 2002 at Dallas w, 27-3 ESPN Thu., Oct. 12, 2017 at Carolina w, 28-23 NFLN Sat., Jan. 11, 2003 Atlanta (NFCD) W, 20-6 FOX Mon., Oct. 23, 2017 Washington W, 34-24 ESPN Mon., Sept. 8, 2003 Tampa Bay L, 0-17 ABC Sun., Nov. 19, 2017 at Dallas W, 37-9 NBC Mon., Dec. 15, 2003 at Green Bay W, 17-14 ABC Sun., Dec. 3, 2017 at Seattle L, 10-24 NBC Mon., Sept. 20, 2004 Mininesota W, 34-27 ABC Mon., Dec. 25, 2017 Oakland W, 19-10 ESPN Mon., Poc. 12, 2004 Minnesota W, 27-16 ABC Thu., Oct. 11, 2018 Atlanta W, 34-13 NFLN Mon., Dec. 27, 2004 Mon., Sept. 12, 2005 At			W, 37-7		Sun., Oct. 30, 2016	at Dallas L,	23-29 (OT)	NBC
Sat., Dec. 21, 2002 at Dallas W, 27-3 ESPN Thu., Oct. 12, 2017 at Carolina W, 28-23 NFLN Sat., Jan. 11, 2003 Atlanta (NFCD) W, 20-6 FOX Mon., Oct. 23, 2017 Washington W, 34-24 ESPN Mon., Sept. 8, 2003 Tampa Bay L, 0-17 ABC Sun., Nov. 19, 2017 at Dallas W, 37-9 NBC Mon., Nov. 10, 2003 at Green Bay W, 17-14 ABC Sun., Dec. 3, 2017 at Seattle L, 10-24 NBC Mon., Dec. 15, 2003 at Miami W, 34-27 ABC Mon., Dec. 25, 2017 Oakland W, 19-10 ESPN Sat., Dec. 27, 2003 at Washington W, 31-7 ESPN Thu., Sep. 6, 2018 Atlanta W, 18-12 NBC Mon., Sept. 20, 2004 Minnesota W, 27-16 ABC Thu., Oct. 11, 2018 NY Giants W, 34-13 NFLN Mon., Dec. 12, 2004 at Washington W, 17-14 ESPN Mon., Nov. 11, 2018 Dallas L, 20-27 NBC Sun., Nov. 26, 2005 at Atlanta L, 10-14	Mon., Oct. 28, 2002		W, 17-3	ABC		•		
Sat., Jan. 11, 2003 Atlanta (NFCD) W, 20-6 FOX Mon., Oct. 23, 2017 Washington at Dallas W, 34-24 ESPN Mon., Sept. 8, 2003 Tampa Bay L, 0-17 ABC Sun., Nov. 19, 2017 at Dallas W, 37-9 NBC Mon., Dec. 15, 2003 at Green Bay W, 17-14 ABC Sun., Dec. 3, 2017 at Seattle L, 10-24 NBC Mon., Dec. 15, 2003 at Miami W, 34-27 ABC Mon., Dec. 25, 2017 Oakland W, 19-10 ESPN Sat., Dec. 27, 2003 at Washington W, 31-7 ESPN Thu., Sep. 6, 2018 Atlanta W, 18-12 NBC Mon., Sept. 20, 2004 Minnesota W, 27-16 ABC Thu., Oct. 11, 2018 NY Giants W, 34-13 NFLN Mon., Nov. 15, 2004 at Dallas W, 49-21 ABC Sun., Nov. 11, 2018 Dallas L, 20-27 NBC Sun., Dec. 12, 2004 at St. Louis L, 7-20 ABC Sun., Dec. 3, 2018 Washington W, 28-13 ESPN Mon., Sept. 12, 2005 at Atlanta L, 10-14 <td></td> <td></td> <td></td> <td></td> <td></td> <td></td> <td></td> <td></td>								
Mon., Sept. 8, 2003 Tampa Bay L, 0-17 ABC Sun., Nov. 19, 2017 at Dallas W, 37-9 NBC Mon., Nov. 10, 2003 at Green Bay W, 17-14 ABC Sun., Dec. 3, 2017 at Seattle L, 10-24 NBC Mon., Dec. 15, 2003 at Miami W, 34-27 ABC Mon., Dec. 25, 2017 Oakland W, 19-10 ESPN Sat., Dec. 27, 2003 at Washington W, 31-7 ESPN Thu., Sep. 6, 2018 Atlanta W, 18-12 NBC Mon., Sept. 20, 2004 Minnesota W, 27-16 ABC Thu., Oct. 11, 2018 NY Giants W, 34-13 NFLN Mon., Dec. 12, 2004 at Dallas W, 49-21 ABC Sun., Nov. 11, 2018 Dallas L, 20-27 NBC Sun., Dec. 12, 2004 at Washington W, 17-14 ESPN Mon., Dec. 3, 2018 Washington W, 28-13 ESPN Mon., Dec. 27, 2004 at Atlanta L, 10-14 ABC Sun., Dec. 16, 2018 at LA Rams W, 30-23 NBC Sun., Nov. 44, 2005 Dallas L, 20-21 A								
Mon., Nov. 10, 2003 at Green Bay W, 17-14 ABC Sun., Dec. 3, 2017 at Seattle L, 10-24 NBC Mon., Dec. 15, 2003 at Miami W, 34-27 ABC Mon., Dec. 25, 2017 Oakland W, 19-10 ESPN Sat., Dec. 27, 2003 at Washington W, 31-7 ESPN Thu., Sep. 6, 2018 Atlanta W, 18-12 NBC Mon., Sept. 20, 2004 Minnesota W, 27-16 ABC Thu., Oct. 11, 2018 NY Giants W, 34-13 NFLN Mon., Nov. 15, 2004 at Dallas W, 49-21 ABC Sun., Nov. 11, 2018 Dallas L, 20-27 NBC Sun., Dec. 12, 2004 at Washington W, 17-14 ESPN Mon., Dec. 3, 2018 Washington W, 28-13 ESPN Mon., Dec. 27, 2004 at St. Louis L, 7-20 ABC Sun., Dec. 16, 2018 at LA Rams W, 30-23 NBC Sun., Nov. 6, 2005 at Atlanta L, 10-14 ABC Regular Season: 70-53, Playoffs: 1-2 (NFCD) - NFC Divisional Playoff game (NFCW) - NFC Wild Card Playoff game (NFCW) - NFC Wild Card Playoff game R								
Mon., Dec. 15, 2003 at Miami W, 34-27 ABC Mon., Dec. 25, 2017 Oakland W, 19-10 ESPN Sat., Dec. 27, 2003 at Washington W, 31-7 ESPN Thu., Sep. 6, 2018 Atlanta W, 18-12 NBC Mon., Sept. 20, 2004 Minnesota W, 27-16 ABC Thu., Oct. 11, 2018 NY Giants W, 34-13 NFLN Mon., Dec. 12, 2004 at Dallas W, 49-21 ABC Sun., Nov. 11, 2018 Dallas L, 20-27 NBC Sun., Dec. 12, 2004 at Washington W, 17-14 ESPN Mon., Dec. 3, 2018 Washington W, 28-13 ESPN Mon., Sept. 12, 2005 at Atlanta L, 7-20 ABC Sun., Dec. 16, 2018 at LA Rams W, 30-23 NBC Sun., Nov. 6, 2005 at Washington L, 10-14 ABC Regular Season: 70-53, Playoffs: 1-2 (NFCD) - NFC Divisional Playoff game (NFCW) - NFC Wild Card Playoff game (NFCW) - NFC Wild Card Playoff game (NFCW) - NFC Wild Card Playoff game Record By Network: ABC 23-20, ESPN 23-11, TNT 4-2, FOX 1-1, NBC 15-18, NFL Network 5-4 NBC NBC		, ,						
Sat., Dec. 27, 2003 at Washington W, 31-7 ESPN Thu., Sep. 6, 2018 Atlanta W, 18-12 NBC Mon., Sept. 20, 2004 Minnesota W, 27-16 ABC Thu., Oct. 11, 2018 NY Giants W, 34-13 NFLN Mon., Nov. 15, 2004 at Dallas W, 49-21 ABC Sun., Nov. 11, 2018 Dallas L, 20-27 NBC Sun., Dec. 12, 2004 at Washington W, 17-14 ESPN Mon., Dec. 3, 2018 Washington W, 28-13 ESPN Mon., Dec. 27, 2004 at St. Louis L, 7-20 ABC Sun., Dec. 16, 2018 at LA Rams W, 30-23 NBC Sun., Nov. 6, 2005 at Atlanta L, 10-14 ABC Sun., Dec. 16, 2018 at LA Rams W, 30-23 NBC Mon., Nov. 14, 2005 Dallas L, 20-21 ABC (NFCD) - NFC Divisional Playoffs: 1-2 (NFCD) - NFC Wild Card Playoff game (NFCW) - NFC Wild Card Playoff game (NFCW) - NFC Wild Card Playoff game Record By Network: ABC 23-20, ESPN 23-11, TNT 4-2, FOX 1-1, NBC 15-18, NFL Network 5-4 NBC NBC								
Mon., Sept. 20, 2004 Minnesota W, 27-16 ABC Thu., Oct. 11, 2018 NY Giants W, 34-13 NFLN Mon., Nov. 15, 2004 at Dallas W, 49-21 ABC Sun., Nov. 11, 2018 Dallas L, 20-27 NBC Sun., Dec. 12, 2004 at Washington W, 17-14 ESPN Mon., Dec. 3, 2018 Washington W, 28-13 ESPN Mon., Sept. 12, 2005 at Atlanta L, 10-14 ABC Sun., Dec. 16, 2018 at LA Rams W, 30-23 NBC Sun., Nov. 6, 2005 at Washington L, 10-17 ESPN Regular Season: 70-53, Playoffs: 1-2 (NFCD) - NFC Divisional Playoff game (NFCW) - NFC Wild Card Playoff game Mon., Oct. 2, 2006 Green Bay W, 31-9 ESPN Record By Network: ABC 23-20, ESPN 23-11, TNT 4-2, FOX 1-1, NBC 15-18, NFL Network 5-4								
Mon., Nov. 15, 2004 at Dallas W, 49-21 ABC Sun., Nov. 11, 2018 Dallas L, 20-27 NBC Sun., Dec. 12, 2004 at Washington W, 17-14 ESPN Mon., Dec. 3, 2018 Washington W, 28-13 ESPN Mon., Dec. 27, 2004 at St. Louis L, 7-20 ABC Sun., Dec. 16, 2018 at LA Rams W, 30-23 NBC Mon., Sept. 12, 2005 at Atlanta L, 10-14 ABC Sun., Dec. 16, 2018 at LA Rams W, 30-23 NBC Sun., Nov. 14, 2005 Dallas L, 10-17 ESPN Regular Season: 70-53, Playoffs: 1-2 (NFCD) - NFC Divisional Playoff game (NFCW) - NFC Wild Card Playoff game (NFCW) - NFC Wild Card Playoff game (NFCW) - NFC Wild Card Playoff game Record By Network: ABC 23-20, ESPN 23-11, TNT 4-2, FOX 1-1, NBC 15-18, NFL Network 5-4 NBC 15-18, NFL Network 5-4		•				NY Giants		
Sun., Dec. 12, 2004 at Washington W, 17-14 ESPN Mon., Dec. 3, 2018 Washington W, 28-13 ESPN Mon., Dec. 27, 2004 at St. Louis L, 7-20 ABC Sun., Dec. 16, 2018 at LA Rams W, 30-23 NBC Mon., Sept. 12, 2005 at Atlanta L, 10-14 ABC Regular Season: 70-53, Playoffs: 1-2 [NFCD] - NFC Divisional Playoff game Mon., Dec. 5, 2005 Seattle L, 0-42 ABC [NFCW] - NFC Wild Card Playoff game Mon., Oct. 2, 2006 Green Bay W, 31-9 ESPN Sun., Nov. 26, 2006 at Indianapolis L, 21-45 NBC						Dallas	L, 20-27	NBC
Mon., Sept. 12, 2005 at Atlanta L, 10-14 ABC Sun., Nov. 6, 2005 at Washington L, 10-17 ESPN Regular Season: 70-53, Playoffs: 1-2 Mon., Nov. 14, 2005 Dallas L, 20-21 ABC (NFCD) - NFC Divisional Playoff game Mon., Oct. 2, 2006 Seattle L, 0-42 ABC (NFCW) - NFC Wild Card Playoff game Mon., Oct. 2, 2006 Green Bay W, 31-9 ESPN Record By Network: ABC 23-20, ESPN 23-11, TNT 4-2, FOX 1-1, NBC 15-18, NFL Network 5-4			W, 17-14			· ·		
Sun., Nov. 6, 2005 at Washington L, 10-17 ESPN Regular Season: 70-53, Playoffs: 1-2 Mon., Nov. 14, 2005 Dallas L, 20-21 ABC (NFCD) - NFC Divisional Playoff game Mon., Dec. 5, 2005 Seattle L, 0-42 ABC (NFCW) - NFC Wild Card Playoff game Mon., Oct. 2, 2006 Green Bay W, 31-9 ESPN Record By Network: ABC 23-20, ESPN 23-11, TNT 4-2, FOX 1-1, NBC 15-18, NFL Network 5-4					Sun., Dec. 16, 2018	at LA Rams	W, 30-23	NBC
Mon., Nov. 14, 2005 Dallas L, 20-21 ABC (NFCD) - NFC Divisional Playoff game Mon., Dec. 5, 2005 Seattle L, 0-42 ABC (NFCW) - NFC Wild Card Playoff game Mon., Oct. 2, 2006 Green Bay W, 31-9 ESPN Record By Network: ABC 23-20, ESPN 23-11, TNT 4-2, FOX 1-1, NBC 15-18, NFL Network 5-4					Danielan C 50 5	10 Diamett 4 0		
Mon., Dec. 5, 2005 Seattle L, 0-42 ABC (NFCW) - NFC Wild Card Playoff game Mon., Oct. 2, 2006 Green Bay W, 31-9 ESPN Sun., Nov. 26, 2006 at Indianapolis L, 21-45 NBC (NFCW) - NFC Wild Card Playoff game Record By Network: ABC 23-20, ESPN 23-11, TNT 4-2, FOX 1-1, NBC 15-18, NFL Network 5-4		-						
Mon., Oct. 2, 2006 Green Bay W, 31-9 ESPN Sun., Nov. 26, 2006 at Indianapolis L, 21-45 NBC Record By Network: ABC 23-20, ESPN 23-11, TNT 4-2, FOX 1-1, NBC 15-18, NFL Network 5-4								
Sun., Nov. 26, 2006 at Indianapolis L, 21-45 NBC NBC NBC 15-18, NFL Network 5-4							11. TNT 4-2	F0X 1-1
3dn., 110v. 20, 2000 dt malanapotis E, 21 40 1100					NBC 15-18, NFL Netw	ork 5-4	, 7 2,	



2018Record: 10-8 2nd in NFC East Head Coach: Doug Pederson

<u>Date</u>	W/L	<u>Score</u>	<u>Opponent</u>	Att.
S-6	W	18-12	Atlanta	69,696
S-16	L	21-27	at Tampa Bay	56,552
S-23	W	20-16	Indianapolis	69,696
S-30	L	23-26	at Tennessee	69,013
0-7	L	21-23	Minnesota	69,696
0-11	W	34-13	at New York Giants	77,167
0-21	L	17-21	Carolina	69,696
0-28	W	24-18	at Jacksonville	85,870
N-11	L	20-27	Dallas	69,696
N-18	L	48-7	at New Orleans	73,042
N-25		25-22	New York Giants	69,696
D-3	W	28-13	Washington	69,696
D-9	L	23-29	at Dallas	93,127
D-16	W	30-23	at LA Rams	74,210
D-23	W	32-30	Houston	69,696
D-30	W	24-0	at Washington	63,188
NFC '	WILD	CARD		
J-06	W	16-15		62,462
	DIVISI		LAY0FF	
J-13	L	14-20	at New Orleans	73,027

2017 Super Bowl Champions Record: 16-3 1st in NFC East Head Coach: Doug Pederson

Date S-10 S-17 S-24 0-01 0-08 0-12 0-23 0-29 N-05 N-19 N-26 D-03	W/L W W W W W W W W L	Score 30-17 20-27 27-24 26-24 34-7 28-23 34-24 33-10 51-23 37-9 31-3 10-24	Opponent at Washington at Kansas City NY Giants at LA Chargers Arizona at Carolina Washington San Francisco Denver at Dallas Chicago at Seattle	Att. 78,685 74,971 69,596 25,374 69,596 74,373 69,596 69,596 69,596 93,247 69,596 69,596
	W		at NY Giants Oakland	76,896 69.596
D-31	Ĺ	0-6	Dallas	69,596
			LAY0FF	
J-13	W	15-10	Atlanta	69,596
		PIONSH	• • •	
J-21		38-7	Minnesota	69,596
SUPE	R BO	WL LII		
F-4	W	41-33	at New England	67,612

2016Record: 7-9 4th in NFC East Head Coach: Doug Pederson

Date S-11 S-19 S-25 O-9 O-16 O-23 O-30 N-6 N-13 N-20 N-28 D-4	W/L W W L L W L L	Score 29-10 29-14 34-3 23-24 20-27 21-10 23-29 23-28 24-15 15-26 13-27 14-32	Opponent Cleveland at Chicago Pittsburgh at Detroit at Washington Minnesota at Dallas (OT) at New York Giants Atlanta at Seattle Green Bay at Cincinnati	Att. 69,596 62,268 69,596 58,047 78,934 69,590 69,596 69,100 69,596 69,596 69,596 55,456
N-28	Ĺ	13-27	Green Bay	69,596

2015

Record: 7-9 2nd in NFC East HC: Chip Kelly (15), Pat Shurmur (1)

Date S-14 S-20 S-27	W/L L L W	Score 24-26 10-20 24-17	Opponent at Atlanta Dallas at New York Jets	Att. 70,516 69,596 78,160
0-4	L	20-23	at Washington	74,767
0-11	W	39-17	New Orleans	69.596
0-19	W	27-7	New York Giants	69,596
0-25	L	16-27	at Carolina	74,194
N-8	W	33-27	at Dallas (OT)	91,827
N-15	L	19-20	Miami	69,596
N-22		17-45	Tampa Bay	69.596
N-26	Ĺ	14-45	at Detroit	64,445
D-6	W	35-28	at New England	66,829
D-13	W	23-20	Buffalo	69,596
D-20	L	17-40	Arizona	69,596
D-26		24-38	Washington	69,596
J-3	W	35-30	at New York Giants	78,023

2014

Record: 10-6 2nd in NFC East Head Coach: Chip Kelly

. .	14//	_		
<u>Date</u>	W/L	<u>Score</u>	<u>Opponent</u>	Att.
S-07	W	34-17	Jacksonville	69,596
S-15	W	30-27	at Indianapolis	64,871
S-21	W	37-34	Washington	69,596
S-28	L	21-26	at San Francisco	70,799
0-05	W	34-28	St. Louis	69,596
0-12	W	27-0	NY Giants	69,596
0-26	L	20-24	at Arizona	61,789
N-02	W	31-21	at Houston	71,780
N-10	W	45-21	Carolina	69,596
N-16	L	20-53	at Green Bay	78,270
N-23	W	43-24	Tennessee	69,596
N-27	W	33-10	at Dallas	91,379
D-07	L	14-24	Seattle	69,596
D-14	L	27-38	Dallas	69,596
D-20	L	24-27	at Washington	78,897
D-28	W	34-26	at NY Giants	79,150

2013

Record: 10-6 1st in NFC East Head Coach: Chip Kelly

Date	W/L	Score	Opponent	Att.
S-9	W	33-27	at Washington	82,743
S-15	L	30-33	San Diego	69,144
S-19	L	16-26	Kansas City	69,144
S-29	L	20-52	at Denver	77,002
0-6	W	36-21	at NY Giants	80,738
0-13	W	31-20	at Tampa Bay	62,505
0-20	L	3-17	Dallas	69,144
0-27	L	7-15	NY Giants	69,144
N-3	W	49-20	at Oakland	51,751
N-10	W	27-13	at Green Bay	78,011
N-17	W	24-16	Washington [*]	69,144
D-1	W	24-21	Arizona	69,144
D-8	W	34-20	Detroit	69,144
D-15	L	30-48	at Minnesota	64,087
D-22	W	54-11	Chicago	69,144
D-29	W	24-22	at Dalľas	91,166
NFC \	WILD	CARD		
J-04	L	24-26	New Orleans	69,144

2012

Record: 4-12 4th in NFC East Head Coach: Andy Reid

<u>Date</u>	W/L	<u>Score</u>	<u>Opponent</u>	<u>Att.</u>
S-9	W	17-16	at Cleveland	68,693
S-16	W	24-23	Baltimore	69,144
S-23	L	6-27	at Arizona	60,436
S-30	W	19-17	New York Giants	69,144
0-7	L	14-16	at Pittsburgh	64,737
0-14	L	23-26	Detroit (OT)	69,144
0-28	L	17-30	Atlanta	69,144
N-5	L	13-28	at New Orleans	73,099
N-11	L	23-38	Dallas	69,144
N-18	L	6-31	at Washington	79,327
N-26	L	22-30	Carolina	69,144
D-2	L	33-38	at Dallas	81,851
D-9	W	23-21	at Tampa Bay	69,941
D-13	L	13-34	Cincinnati	69,144
D-23	L	20-27	Washington	69,144
D-30	L	7-42	at New York Giants	80,657

2011

Record: 8-8 2nd in NFC East Head Coach: Andy Reid

<u>Date</u>	W/L	Score	Opponent	Att.
S-11	W	31-13	at St. Louis	56,722
S-18	L	31-35	at Atlanta	69,608
S-25	L	16-29	NY Giants	69,144
0-02	L	23-24	San Francisco	69,144
0-09	L	24-31	at Buffalo	69,803
0-16	W	20-13	at Washington	80,447
0-30	W	34-7	Dallas	69,144
N-07	L	24-30	Chicago	69,144
N-13	L	17-21	Arizona	69,144
N-20	W	17-10	at NY Giants	79,743
N-27	L	20-38	New England	69,144
D-01	L	14-31	at Seattle	67,039
D-11	W	26-10	at Miami	67,823
D-18	W	45-19	NY Jets	69,144
D-24	W	20-7	at Dallas	84,834
J-01	W	34-10	Washington	69,144



2010Record: 10-6 1st in NFC East Head Coach: Andy Reid

<u>Date</u>	W/L	<u>Score</u>	<u>Opponent</u>	Att.
S-12	L	20-27	Green Bay	69,144
S-19	W	35-32	at Detroit	56,688
S-26	W	28-3	at Jacksonville	63,256
0-03	L	12-17	Washington	69,144
0-10	W	27-24	at San Francisco	69,732
0-17	W	31-17	Atlanta	69,144
0-24	L	19-37	at Tennessee	69,143
N-07	W	26-24	Indianapolis	69,144
N-15	W	59-28	at Washington	84,912
N-21	W	27-17	NY Giants	69,144
N-28	L	26-31	at Chicago	62,147
D-02	W	34-24	Houston	69,144
D-12	W	30-27	at Dallas	85,673
D-19	W	38-31	at NY Giants	81,223
D-28	L	14-24	Minnesota	69,144
J-02	L	13-14	Dallas	69,144
NFC \	WILD	CARD		
J-09	L	16-21	Green Bay	69,144

2009Record: 11-5 2nd in NFC East Head Coach: Andy Reid

<u>Date</u>	W/L	Score	<u>Opponent</u>	Att.
S-13	W	38-10	at Carolina	73,599
S-20	L	22-48	New Orleans	69,144
S-27	W	34-14	Kansas City	69,144
0-11	W	33-14	Tampa Bay	69,144
0-18	L	9-13	at Oakland	49,642
0-26	W	27-17	at Washington	88,241
N-01	W	40-17	NY Giants	69,144
N-08	L	16-20	Dallas	69,144
N-15	L	23-31	at San Diego	68,879
N-22	W	24-20	at Chicago	62,421
N-29	W	27-24	Washington	69,144
D-06	W	34-7	at Atlanta	69,650
D-13	W	45-38	at NY Giants	78,780
D-20	W	27-13	San Francisco	69,144
D-27	W	30-27	Denver	69,144
J-03	L	0-24	at Dallas	100,621
NFC \	WILD	CARD		
J-09	L	14-34	at Dallas	92,951

2008Record: 9-6-1 2nd in NFC East Head Coach: Andy Reid

Date S-07 S-15 S-21 S-28 O-05 O-12 O-26 N-02 N-09 N-16 N-23 N-27 D-15 D-21 D-28 NFC N	W L W WILD	38-3 37-41 15-6 20-24 17-23 40-26 27-14 26-7 31-36 13-13 7-36 48-20 20-14 30-10 3-10 44-6 CARD	at Cincinnati (OT) at Baltimore Arizona at NY Giants Cleveland at Washington Dallas	Att. 69,144 63,472 69,144 62,099 69,144 67,640 69,144 64,633 71,379 64,144 79,003 69,144 82,412 69,144
			at Minnasata	117//
J-04	W		at Minnesota	61,746
			PLAYOFF	E0 100
J-11			at NY Giants	79,193
		PIONSH		F0 / F0
J-18	L	25-32	at Arizona	70,650

2007 Record: 8-8 4th in NFC East Head Coach: Andy Reid

<u>Date</u>	W/L	<u>Score</u>	<u>Opponent</u>	Att.
S-09	L	13-16	at Green Bay	70,598
S-17	L	12-20	Washington	67,726
S-23	W	56-21	Detroit	67,570
S-30	L	3-16	at NY Giants	78,862
0-14	W	16-9	at NY Jets	77,189
0-21	L	16-19	Chicago	67,806
0-28	W	23-16	at Minnesota	63,019
N-04	L	17-38	Dallas	67,688
N-11	W	33-25	at Washington	90,218
N-18	W	17-7	Miami	68,934
N-25	L	28-31	at New England	68,756
D-02	L	24-28	Seattle	68,445
D-09	L	13-16	NY Giants	68,594
D-16	W	10-6	at Dallas	63,777
D-23	W	38-23	at New Orleans	70,011
D-30	W	17-9	Buffalo	68,594

2006Record: 10-6 1st in NFC East Head Coach: Andy Reid

Date W/L Score Opponent Att. S-10 W 24-10 at Houston 70,180 S-17 L 24-30 NY Giants (OT) 69,241 S-24 W 38-24 at San Francisco 68,166 O-02 W 31-9 Green Bay 69,222 O-08 W 38-24 Dallas 69,268 O-15 L 24-27 at New Orleans 68,269 O-22 L 21-23 at Tampa Bay 65,808 O-22 L 21-23 at Tampa Bay 65,808 O-29 L 6-13 Jacksonville 69,249 N-12 W 27-3 Washington 69,143 N-19 L 13-31 Tennessee 69,232 N-26 L 21-45 at Indianapolis 57,296 D-04 W 27-24 Carolina 69,098 D-10 W 21-19 at Washington 84,164					
D-31 W 24-17 Atlanta 69,341 NFC WILD CARD J-07 W 23-20 NY Giants 69,094 NFC DIVISIONAL PLAYOFF	S-10 S-17 S-24 0-02 0-08 0-15 0-22 0-29 N-12 N-19 N-26 D-04 D-10 D-17	W L W W L L W W W W	24-10 24-30 38-24 31-9 38-24-27 21-23 6-13 27-3 13-31 21-45 27-24 21-19 36-22	at Houston NY Giants (OT) at San Francisco Green Bay Dallas at New Orleans at Tampa Bay Jacksonville Washington Tennessee at Indianapolis Carolina at Washington at NY Giants	70,180 69,241 68,166 69,222 69,268 68,269 65,808 69,249 69,143 69,232 57,296 67,098 84,164 78,657
J-07 W 23-20 NY Giants 69,094 NFC DIVISIONAL PLAYOFF	D-10 D-17 D-25	W W W	21-19 36-22 23-7	at Washington at NY Giants at Dallas	84,164 78,657 62,839
	NFC V J-07 NFC I	WILD W DIVISI	CARD 23-20 ONAL P	NY Giants	69,094

2005 Record: 6-10 4th in NFC East Head Coach: Andy Reid

Date	W/L	Score	Opponent	Att.
S-12	L	10-14	at Atlanta	70,806
S-18	W	42-3	San Francisco	67,727
S-25	W	23-20	Oakland	67,735
0-02	W	37-31	at Kansas City	78,742
0-09	L	10-33	at Dallas	63,199
0-23	W	20-17	San Diego	67,747
0-30	L	21-49	at Denver	76,530
N-06	L	10-17	at Washington	90,298
N-14	L	20-21	Dallas	67,739
N-20	L	17-27	at NY Giants	78,626
N-27	W	19-14	Green Bay	67,665
D-05	L	0-42	Seattle	67,637
D-11	L	23-26	NY Giants (OT)	67,443
D-18	W	17-16	at St. Louis	65,382
D-24	L	21-27	at Arizona	44,723
J-01	L	20-31	Washington	67,700



2004 NFC CHAMPIONS Record: 13-3 1st in NFC East Head Coach: Andy Reid

<u>Date</u>	W/L	Score	Opponent	Att.
S-12	W	31-17	NY Giants	67,532
S-20	W	27-16	Minnesota	67,676
S-26	W	30-13	at Detroit at Chicago Carolina at Cleveland (OT)	62,472
0-03	W	19-9	at Chicago	61,894
0-17	W	30-8	Carolina	67,707
0-24	W	34-31		
0-31	W	15-10	Baltimore	67,715
N-07	L	3-27	at Pittsburgh at Dallas	64,975
N-15	W	49-21		64,190
N-21	W	28-6	Washington	67,720
N-28	W	27-6	at NY Giants	
D-05				67,723
D-12		17-14		
D-19		12-7		67,723
D-27		7-20		66,129
J-02	_ L		Cincinnati	67,074
			LAY0FF	/ = ===
J-16			Minnesota	67,722
		PIONSH		/ 🗆 🗖 4 🗇
			Atlanta	67,717
			at Jacksonville)	70 105
F-06	L	21-24	New England	78,125

2003Record: 12-4 1st in NFC East Head Coach: Andy Reid

Date	W/I	Score	Opponent	Att.
S-08		0-17	Tampa Bay	67 <u>,772</u>
S-14	Ē	10-31	New England	67.624
S-28	W	23-13	at Buffalo	73.305
0-05	W	27-25	Washington	67.792
0-12	L	21-23	at Dallas	63,648
0-19	W	14-10	at NY Giants	78,883
0-26	W	24-17	NY Jets	67,853
N-02	W	23-16	at Atlanta	70,064
N-10	W	17-14	at Green Bay	70,291
N-16	W	28-10	NY Giants	67,867
N-23	W	33-20	New Orleans	67,802
N-30	W	25-16	at Carolina	72,977
D-07	W	36-10	Dallas	69,773
D-15	W			73,780
D-21	L		San Francisco (OT)	67,866
D-27	W	31-7		76,766
			LAY0FF	
			Green Bay (OT)	67,707
		PIONSH	•••	
J-18	L	3-14	Carolina	67,862

2002Record: 12-4 1st in NFC East Head Coach: Andy Reid

<u>Date</u>	W/L	<u>Score</u>	<u>Opponent</u>	Att.
S-08	L	24-27	at Tennessee	68,804
S-16	W	37-7	at Washington	84,982
S-22	W	44-13	Dallas	65,537
S-29	W	35-17	Houston	64,867
0-06	L	25-28	at Jacksonville	65,005
0-20	W	20-10	Tampa Bay	65,523
0-28	W	17-3	NY Giants	65,791
N-03	W	19-13	at Chicago (Champaign, IL	54,049
N-10	L	13-35	Indianapolis	65,660
N-17	W	38-14	Arizona	64,990
N-25	W	38-17	at San Francisco	67,919
D-01	W	10-3	St. Louis	65,552
D-08	W	27-20	at Seattle	59,862
D-15	W	34-21	Washington	65,615
D-21	W	27-3	at Dallas	63,209
D-28	L	7-10	at NY Giants (OT)	78,782
NFC I	DIVISI	ONAL P	LAY0FF	
J-11	W	20-6	Atlanta	66,452
NFC (PIONSH		
J-19	L	10-27	Tampa Bay	66,713

2001Record: 11-5 1st in NFC East Head Coach: Andy Reid

<u>Att.</u>						
66,243						
62,826						
66,621						
66,360						
78,821						
65,342						
33,430						
65,638						
63,204						
65,666						
77,087						
65,438						
84,936						
68,124						
65,885						
65,541						
65,847						
66,944						
NFC CHAMPIONSHIP J-27 L 24-29 at St. Louis 66.502						
66,502						
000000000000000000000000000000000000000						

2000Record: 11-5 2nd in NFC East Head Coach: Andy Reid

Date	W/L	Score	Opponent	Att.
S-03	W	41-14	at Dallas	62,872
S-10	L	18-33	NY Giants	65,530
S-17	L	3-6	at Green Bay	59,869
S-24	W	21-7	at New Orleans	64,900
0-01	W	38-10	Atlanta	65,424
0-08	L	14-17	Washington	65,491
0-15	W	33-14	at Arizona	38,293
0-22	W	13-9	Chicago	65,553
0-29	L	7-24	at NY Giants	78,087
N-05	W	16-13	Dallas (OT)	65,636
N-12	W	26-23	at Pittsburgh (OT)	56,702
N-19	W	34-9	Arizona	65,356
N-26	W	23-20	at Washington	83,284
D-03	L	13-15	Tennessee	65,639
D-10	W	35-24	at Cleveland	72,318
D-24	W	16-7	Cincinnati	64,902
		CARD		
	W	21-3		65,813
NFC I	DIVISI	ONAL P	LAYOFF	
J-07	L	10-20	at NY Giants	78,765

1999 Record: 5-11 5th in NFC East Head Coach: Andy Reid

<u>Date</u>	W/L	<u>Score</u>	<u>Opponent</u>	Att.
S-12	L	24-25	Arizona	64,113
S-19	L	5-19	Tampa Bay	64,285
S-26	L	0-26	at Buffalo	70,872
0-03	L	15-16	at NY Giants	77,959
0-10	W	13-10	Dallas	66,669
0-17	W	20-16	at Chicago	66,944
0-24	L	13-16	at Miami	73,975
0-31	L	17-23	NY Giants (OT)	66,481
N-07	L	7-33	at Carolina	62,569
N-14	W	35-28	Washington	66,591
N-21	L	17-44	Indianapolis	65,521
N-28	L	17-20	at Washington (OT)	74,741
D-05	L	17-21	at Arizona	46,550
D-12	L	10-20	at Dallas	64,086
D-19	W	24-9	New England	65,475
J-02	W	38-31	St. Louis	60,700

1998 Record: 3-13 5th in NFC East Head Coach: Ray Rhodes

Date S-06 S-13 S-20 S-27 O-04 O-11 O-18 N-02 N-08 N-15 N-22 N-29 D-03	W/L L L L W L L W L W W U W	9-38 12-17 3-17 21-24 16-41 17-12 10-13 0-34 10-9 3-28 0-20 16-24 17-14	Opponent Seattle at Atlanta at Arizona Kansas City at Denver Washington at San Diego Dallas Detroit at Washington at NY Giants at Green Bay St. Louis	Att. 66,418 46,456 36,717 66,675 73,218 66,183 56,967 67,002 66,785 67,704 65,763 59,862 66,155
N-22	Ē	0-20	at NY Giants	65,763
N-29	L	16-24	at Green Bay	



1997 Record: 6-9-1 3rd in NFC East **Head Coach: Ray Rhodes**

<u>Date</u>	W/L	<u>Score</u>	<u>Opponent</u>	Att.
A-31	L	17-31	at NY Giants	70,296
S-07	W	10-9	Green Bay	66,803
S-15	L	20-21	at Dallas ´	63,942
S-28	L	19-28	at Minnesota	55,149
0-05	W	24-10	Washington	67,008
0-12	L	21-38	at Jacksonville	69,150
0-19	W	13-10	Arizona (OT)	66,860
0-26	W	13-12	Dallas	67,106
N-02	L	21-31	at Arizona	39,549
N-10	L	12-24	San Francisco	67,133
N-16	Τ	10-10	at Baltimore (OT)	63,546
N-23	W	23-20	Pittsburgh	67,166
N-30	W	44-42	Cincinnati	66,623
D-07	L	21-31	NY Giants	67,084
D-14	L	17-20	at Atlanta	42,866
D-21	L	32-35	at Washington	75,939

1994

Record: 7-9 4th in NFC East **Head Coach: Rich Kotite**

<u>Date</u>	W/L	<u>Score</u>	<u>Opponent</u>	Att.
S-04	L	23-28	at NY Giants	76,130
S-12	W	30-22	Chicago	64,890
S-18	W	13-7	Green Bay	63,922
0-02	W	40-8	at San Francisco	64,843
0-09	W	21-17	Washington	63,947
0-16	L	13-24	at Dallas	64,703
0-24	W	21-6	Houston	65,233
0-30	W	31-29	at Washington	53,530
N-06	W	17- 7	Arizona	64,952
N-13	L	7-26	Cleveland	65,233
N-20	L	6-12	at Arizona	62,779
N-27	L	21-28	at Atlanta	60,008
D-04	L	19-31	Dallas	65,974
D-11	L	3-14	at Pittsburgh	55,474
D-18	L	13-16	NY Giants	64,540
D-24	L	30-33	at Cincinnati	39,923

1991 Record: 10-6 3rd in NFC East Head Coach: Rich Kotite

Date S-01 S-08 S-15 S-22 S-30 0-06 0-13 0-27 N-04 N-10 N-17 N-24 D-08 D-15	W/L W W L L L L W W W W W W	\$\frac{\text{Score}}{20-3}\$ 10-26 24-0 23-14 0-23 13-14 6-13 7-23 30-7 32-30 17-10 34-14 13-6 19-14 13-25	at Green Bay Phoenix at Dallas Pittsburgh at Washington at Tampa Bay New Orleans San Francisco NY Giants at Cleveland Cincinnati at Phoenix at Houston at NY Giants	Att. 58,991 63,818 62,656 65,511 55,198 41,219 64,224 65,796 65,816 72,086 63,189 37,307 62,141 76,099 65,854
		19-14 13-25 24-22	at NY Giants Dallas Washington	76,099 65,854 58,988

1996

1995

S-17

N-06

D-03 L

D-24 L

Record: 10-6 2nd in NFC East **Head Coach: Ray Rhodes**

Date	W/L	Score	Opponent	Att.		
S-01	W	17-14	at Washington	53,415		
S-09	L	13-39	at Green Bay	60,666		
S-15	W	24-17	Detroit	66,007		
S-22	W	33-18	at Atlanta	40,107		
S-30	L	19-23	Dallas	67,201		
0-13	W	19-10	at NY Giants	72,729		
0-20	W	35-28	Miami	66,240		
0-27	W	20- 9	Carolina	65,982		
N-03	W	31-21	at Dallas	64,952		
N-10	L	17-24	Buffalo	66,613		
N-17	L	21-26	Washington	66,834		
N-24	L	30-36	at Arizona	36,175		
D-01	W	24- 0	NY Giants	51,468		
D-05	L	10-37	at Indianapolis	52,689		
D-14	W	21-20	at NY Jets	29,178		
D-22	W	29-19	Arizona	63,658		
NFC \	NFC WILD CARD					
D-29	L	0-14	at San Francisco	56,460		

Record: 10-6 2nd in NFC East

21-27 San Diego

12-34 at Dallas

14-26 at Seattle

14-20 at Chicago

S-24 L 17-48 at Oakland O-01 W 15-10 at New Orleans O-08 W 37-34 Washington (OT)

0-15 W 17-14 at NY Giants

N-12 W 31-13 Denver

D-10 W 20-17 Dallas

D-17 W 21-20 Arizona

N-19 W 28-19 NY Giants

O-29 W 20-9

N-26 W 14-7

Tampa Bay

St. Louis

at Washington

66,266

45,004

63.081

48,875 43,938 65,498

74.252

62,172

64,876

60,842

63,562

50.539

39,893

66,198 62,076

52.391

Head Coach: Ray Rhodes

Date W/L Score Opponent S-03 L 6-21 Tampa Bay S-10 W 31-19 at Arizona

1993

3rd in NFC East Record: 8-8 **Head Coach: Rich Kotite**

Date	W/L	Score	Opponent	Att.
S-05	W	23-17	Phoenix	59,831
S-12	W	20-17	at Green Bay	59,061
S-19	W	34-31	Washington	65,435
0-03	W	35-30	at NY Jets	72,593
0-10	L	6-17	Chicago	63,601
0-17	L	10-21	at NY Giants	76,050
0-31	L	10-23	Dallas	61,912
N-07	L	3-16	at Phoenix	46,663
N-14	L	14-19	Miami	64,213
N-21	L	3-7	NY Giants	62,928
N-28	W	17-14	at Washington	46,663
D-06	L	17-23	at Dallas	64,521
D-12	L	7-10	Buffalo	60,769
D-19	W	20-10	at Indianapolis	44,952
D-26	W	37-26	New Orleans	50,085
J-03	W	37-34	at San Francisco (ot)	61,653

Record: 11-5 2nd in NFC East **Head Coach: Rich Kotite**

<u>Date</u>	W/L	Score	Opponent	Att.
S-06	W	15-13	New Orleans	65,513
S-13	W	31-14	at Phoenix	42,533
S-20	W	30-0	Denver	65,833
0-05	W	31-7	Dallas	66,572
0-11	L	17-24	at Kansas City	76,626
0-18	L	12-16	at Washington	56,380
0-25	W	7-3	Phoenix	64,676
N-01	L	10-20	at Dallas	65,012
N-08	W	31-10	L.A. Raiders	65,388
N-15	L	24-27	at Green Bay (Mil)	52,689
N-22	W	47-34	at NY Giants	68,153
N-29	L	14-20	at San Francisco	64,374
D-06	W	28-17	Minnesota	65,280
D-13	W	20-17	at Seattle (OT)	47,492
D-20	W	17-13	Washington	65,841
D-27	W	20-10	NY Giants	64,266
NFC \	WILD	CARD		
J-03	W	36-20	at New Orleans	68,893
NFC I	DIVISI	ONAL P	LAY0FF	
J-10	L	10-34	at Dallas	63,721

1990

Record: 10-6 2nd in NFC East Head Coach: Buddy Ryan

<u>Date</u>	W/L	Score	Opponent	Att.
S-09	L	20-27	at NY Giants	76,202
S-16	L	21-23	Phoenix	64,396
S-23	W	27-21	at LA Rams	63,644
S-30	L	23-24	Indianapolis	62,067
0-15	W	32-24	Minnesota	66,296
0-21	L	7-13	at Washington	53,567
0-28	W	21-20	at Dallas 🌷	62,605
N-04	W	48-20	New England	65,514
N-12	W	28-14	Washington	65,857
N-18	W	24-23	at Atlanta	53,755
N-25	W	31-13	NY Giants	66,706
D-02	L	23-30	at Buffalo	79,320
D-09	L	20-23	at Miami (OT)	67,034
D-16	W	31-0	Green Bay	65,627
D-23	W	17-3	Dallas	63,895
D-29	W	23-21	at Phoenix	31,796
NFC \	NILD	CARD		,
J-05	L	6-20	Washington	65,287

Record: 11-5 2nd in NFC East Head Coach: Buddy Ryan

Date	W/L	Score	Opponent	Att.
S-10	W	31-7	Seattle	$64,\overline{287}$
S-17	W	42-37	at Washington	53,493
S-24	i	28-38	San Francisco	66.042
0-02	ī	13-27	at Chicago	66.625
0-08	W	21-19	NY Giants	65,688
0-15	W	17-5	at Phoenix	42.620
0-22	W	10-7	LA Raiders	64.019
0-29	W	28-24	at Denver	75.065
N-05	Ë	17-20	at San Diego	47.019
N-12	Ĺ	3-10	Washington	65.443
N-19	W	10-9	Minnesota	65.944
N-23	W	27-0	at Dallas	54.444
D-03	W	24-17	at NY Giants	74.809
D-10	W	20-10	Dallas	59.842
D-18	Ľ	20-10	at New Orleans	59.218
D-18	W	31-14	Phoenix	43.287
		CARD	I IIUEIIIX	43,207
			I A Dama	E7 0/0
D-31	L	7-21	LA Rams	57,869

NFC WILD CARD D-30 W 58-37 Detroit 66,492 **NFC DIVISIONAL PLAYOFF** 64,371 L 11-30 at Dallas



1988Record: 10-6 1st in NFC East Head Coach: Buddy Ryan

<u>Date</u>	W/L	Score	Opponent	Att.		
S-04	W	41-14	at Tampa Bay	43,502		
S-11	L	24-28	Cincinnati	43,502		
S-19	L	10-17	at Washington	53,920		
S-25	L	21-23	at Minnesota	56,012		
0-02	W	32-23	Houston	64,692		
0-10	W	24-13	NY Giants	63,736		
0-16	L	3-19	at Cleveland	78,787		
0-23	W	24-23	Dallas	66,309		
0-30	L	24-27	Atlanta	60,091		
N-06	W	30-24	LA Rams	65,624		
N-13	W	27-26	at Pittsburgh	46,026		
N-20	W	23-17	at NY Giants (OT)	43,621		
N-27	W	31-21	Phoenix	57,918		
D-04	L	19-20	Washington	65,947		
D-10	W	23-17	at Phoenix	54,832		
D-18	W	23-7	at Dallas	46,131		
NFC	NFC DIVISIONAL PLAYOFF					
D-31	L	12-20	at Chicago	65,534		

1987 Record: 7-8 4th in NFC East Head Coach: Buddy Ryan

<u>Date</u>	W/L	Score	Opponent	Att.
S-13	L	24-34	at Washington	52,188
S-20	W	27-17	New Orleans	57,485
0-04	L	3-35	Chicago	4,074
0-11	L	22-41	at Dallas	40,622
0-18	L	10-16	at Green Bay (OT)	35,842
0-25	W	37-20	Dallas	61,630
N-01	W	28-23	at St. Louis	24,586
N-08	W	31-27	Washington	63,609
N-15	L	17-20	NY Giants	66,172
N-22	L	19-31	St. Louis	55,592
N-29	W	34-31	at New England (OT)	54,198
D-06	L	20-23	at NY Giants (OT)	65,874
D-13	L	10-28	Miami	63,841
D-20	W	38-27	at NY Jets	30,572
D-27	W	17-7	Buffalo	57,547

Note: Sept.27 game at San Francisco canceled due to the NFL players' strike ... games from Oct.4 - Oct.18 were played with replacement players during strike.

1986 Record: 5-10-1 4th in NFC East Head Coach: Buddy Ryan

Date S-07 S-14 S-21 S-28 O-05 O-12 O-19 O-26 N-02 N-09 N-16 N-23	L W W L W L	5core 14-41 10-13 7-33 34-20 16-0 3-35 14-17 23-7 10-13 14-17 11-13 20-24	at Washington at Chicago (OT) Denver LA Rams at Atlanta at NY Giants Dallas San Diego at St. Louis NY Giants Detroit at Seattle	Att. 53,982 65,130 63,839 65,646 57,104 74,221 68,572 41,469 33,051 60,601 54,568 55,786
N-16	Ĺ	11-13	Detroit	54,568
D-07 D-14 D-21	T W L	10-10 23-21 14-21	St. Louis (OT) at Dallas Washington	50,148 46,117 61,816

1985

Record: 7-9 4th in NFC East Marion Campbell (15), Fred Bruney (1)

<u>Date</u>	W/L	Score	<u>Opponent</u>	Att.
S-08	L	0-21	at NY Giants	76,141
S-15	L	6-17	LA Rams	60,920
S-22	W	19-6	at Washington	53,748
S-29	L	10-16	NY Giants (OT)	66,696
0-06	L	21-23	at New Orleans	56,364
0-13	W	30-7	St. Louis	48,186
0-20	W	16-14	Dallas	70,114
0-27	W	21-17	Buffalo	60,987
N-03	L	13-24	at San Francisco	58,383
N-10	W	23-17	Atlanta (OT)	63,691
N-17	W	24-14	at St. Louis	39,032
N-24	L	17-34	at Dallas	54,047
D-01	L	23-28	Minnesota	54,688
D-08	L	12-17	Washington	60,737
D-15	L	14-20	at San Ďiego	45,569
D-22	W	37-35	at Minnesota	49,722

1984

Record: 6-9-1 5th in NFC East Head Coach: Marion Campbell

<u>Date</u>	W/L	Score	<u>Opponent</u>	Att.
S-02	L	27-28	at NY Giants	71,520
S-09	W	19-17	Minnesota	55,942
S-16	L	17-23	at Dallas	64,521
S-23	L	9-21	San Francisco	62,771
S-30	L	0-20	at Washington	53,064
0-07	W	27-17	at Buffalo	37,555
0-14	W	16-7	Indianapolis	50,277
0-21	W	24-10	NY Giants	64,677
0-28	L	14-34	St. Louis	54,310
N-04	Τ	23-23	at Detroit (OT)	59,141
N-11	L	23-24	at Miami	70,227
N-18	W	16-10	Washington	63,117
N-25	L	16-17	at St. Louis	39,858
D-02	L	10-26	Dallas	66,322
D-09	W	27-17	New England	41,581
D-16	L	10-26	at Atlanta	15,582

1983

Record: 5-11 4th in NFC East Head Coach: Marion Campbell

Date S-03 S-11 S-18 S-25 O-02 O-09 O-16 O-23 O-30 N-06 N-13 N-20 N-27	W/L W L W W L L L L L L L W	22-17 13-23 13-10 11-14 28-24 17-13 7-37 6-7 21-22 20-27 14-17 0-23 24-28	at San Francisco Washington at Denver St. Louis at Atlanta at NY Giants at Dallas Chicago Baltimore Dallas at Chicago NY Giants at Washington	Att. 55,775 69,542 74,202 64,465 50,621 73,291 63,070 45,263 59,150 71,236 47,524 57,977 54,324
N-20	Ĺ	0-23	NY Giants	57,977

1982

Record: 3-6 13th in NFC Head Coach: Dick Vermeil

Date	W/L	Score	Opponent	Att.		
S-12	L	34-37	Washington (OT)	68,885		
S-19	W	24-21	at Cleveland	78,830		
N-21	L	14-18	Cincinnati	65,172		
N-28	L	9-13	at Washington	48,313		
D-05	L	20-23	St. Louis	63,622		
D-11	L	7-23	at NY Giants	66,053		
D-19	W	35-14	Houston	44,119		
D-26	W	24-20	at Dallas	46,199		
J-02	L	24-26		55,797		
Note: A 57-day strike by the players reduced						
the so	chedu	le from	16 weeks to nine.			

1981

Record: 10-6 2nd in NFC East Head Coach: Dick Vermeil

<u>Date</u>	W/L	Score	Opponent .	Att.
S-06	W	24-10	at NY Giants	72,459
S-13	W	13-3	New England	71,089
S-17	W	20-14	at Buffalo	78,331
S-27	W	36-13	Washington	70,664
0-05	W	16-13	Atlanta	71,488
0-11	W	31-14	at New Orleans	52,728
0-18	L	23-35	at Minnesota	45,459
0-25	W	20-10	Tampa Bay	70,714
N-01	L	14-17	Dallas	72,111
N-08	W	52-10	at St. Louis	48,421
N-15	W	38-13	Baltimore	68,613
N-22	L	10-20	NY Giants	66,327
N-30	L	10-13	at Miami	67,797
D-06	L	13-15	at Washington	52,206
D-13	L	10-21	at Dallas	64,955
D-20	W	38-0	St. Louis	56,636
NFC \	WILD	CARD		
D-27	L	21-27	NY Giants	71,611

1980 NFC CHAMPIONS Record: 12-4 1st in NFC East Head Coach: Dick Vermeil

<u>Date</u>		Score		Att.
S-07		27-6		70,307
S-14	W	42-7		46,460
S-22	W	35-3	NY Giants	70,767
S-28	L	14-24	at St. Louis	49,079
0-05	W	24-14	Washington	69,044
0-12	W	31-16		71,051
0-19		17-10		70,696
0-26	W	17-14		68,752
N-02	W	27-20	at Seattle	61,046
N-09	W	34-21	at New Orleans	44,340
N-16	W	24-0	at Washington	51,897
N-23	W	10-7	Oakland	68,585
N-30	L	21-22	at San Diego	51,760
D-07	L	17-20	Atlanta	70,205
D-14	W	17-3	St. Louis	68,969
D-21	L	27-35	at Dallas	62,548
NFC I	DIVISI	ONAL F	PLAY0FF	
J-03	W	31-16	Minnesota	68,434
NFC (CHAM	PIONS	HIP GAME	
J-11	W	20-7	Dallas	70,696
			(at New Orleans)	
J-25	L	10-27	Oakland	75.500



1979Record: 11-5 2nd in NFC East Head Coach: Dick Vermeil

<u>Date</u>	W/L	Score	Opponent	Att.
S-02	W	23-17	NY Giants	67,366
S-10	L	10-14	Atlanta	66,935
S-16	W	26-14	at New Orleans	54,212
S-23	W	17-13	at NY Giants	74,265
S-30	W	17-14	Pittsburgh	70,352
0-07	W	28-17	Washington	69,142
0-14	W	24-20	at St. Louis	48,367
0-21	L	7-17	at Washington	54,442
0-28	L	13-37	at Cincinnati	42,036
N-04	L	19-24	Cleveland	69,019
N-12	W	31-21	at Dallas	62,417
N-18	W	16-13	St. Louis	70,235
N-25	W	21-10	at Green Bay	50,023
D-02	W	44-7	Detroit	66,128
D-08	L	17-24	Dallas	71,434
D-16	W	26-20	at Houston	49,407
NFC \	WILD	CARD		
D-23	W		Chicago	69,397
NFC	DIVISI		LAY0FF	
D-29	L	17-24	at Tampa Bay	71,402

1978 Record: 9-7 2nd in NFC East Head Coach: Dick Vermeil

<u>Date</u>	W/L	Score	Opponent	Att.
S-03	L	14-16	LA Rams	64,721
S-10	L	30-35	at Washington	54,380
S-17	W	24-17	at New Orleans	49,242
S-24	W	17-3	Miami	62,998
0-01	W	17-14	at Baltimore	47,639
0-08	L	14-24	at New England	61,016
0-15	W	17-10	Washington	65,722
0-22	L	7-14	at Dallas	60,525
0-29	L	10-16	St. Louis	62,989
N-05	W	10-3	Green Bay	64,214
N-12	W	17-9	NY Jets	60,249
N-19	W	19-17	at NY Giants	70,318
N-26	W	14-10	at St. Louis	39,693
D-03	L	27-28	at Minnesota	38,722
D-10	L	13-31	Dallas	64,667
D-17	W	20-3	NY Giants	56,396
NFC V	WILD	CARD		ŕ
D-24	L	13-14	at Atlanta	49,447

1977 Record: 5-9 4th in NE(

Record: 5-9 4th in NFC East Head Coach: Dick Vermeil

<u>Date</u>	W/L	Score	<u>Opponent</u>	<u>Att.</u>
S-18	W	13-3	Tampa Bay	61,549
S-25	L	0-20	at LA Rams	46,031
0-02	L	13-17	at Detroit	57,236
0-09	W	28-10	at NY Giants	48,824
0-16	L	17-21	St. Louis	60,535
0-23	L	10-16	Dallas	65,507
0-30	L	17-23	at Washington	55,031
N-06	W	28-7	New Orleans	53,482
N-13	L	14-17	Washington	60,702
N-20	L	16-21	at St. Louis	48,768
N-27	L	6-14	at New England	57,893
D-04	L	14-24	at Dallas	60,289
D-11	W	17-14	NY Giants	47,731
D-18	W	27-0	NY Jets	19,241

1976

Record: 4-10 4th in NFC East Head Coach: Dick Vermeil

Date	W/L	Score	Opponent	Att.
S-12	L	7-27	at Dallas	55,530
S-19	W	20-7	NY Giants	60,643
S-27	L	17-20	Washington (OT)	60,131
0-03	W	14-13	at Atlanta	45,535
0-10	L	14-33	St. Louis	44,933
0-17	L	13-28	at Green Bay	55,398
0-24	L	12-31	Minnesota	56,233
0-31	W	10-0	at NY Giants	68,690
N-07	L	14-17	at St. Louis	60,760
N-14	L	3-24	at Cleveland	62,120
N-21	L	7-26	Oakland	62,133
N-28	L	0-24	at Washington	54,292
D-05	L	7-26	Dallas	55,072
D-12	W	27-10	Seattle	37,949

1975

Record: 4-10 5th in NFC East Head Coach: Mike McCormack

Date S-21 S-28 0-05 0-12 0-19 0-26 N-03 N-09 N-16 N-23 N-30 D-07 D-14	W/L L W L L L W L W L W L W L W L W L W L	\$\frac{14-23}{14-23}\$ 13-15 26-10 16-24 20-31 17-20 3-42 23-24 13-10 17-27 27-17 0-31 10-25	Opponent NY Giants at Chicago Washington at Miami at St. Louis Dallas LA Rams St. Louis at NY Giants at Dallas San Francisco Cincinnati at Denver	Att. 60,798 54,392 64,397 60,127 45,242 64,889 64,601 60,277 53,434 57,893 56,694 37,080
D-14	L	10-25	at Denver	37,080
D-21	W	26-3	at Washington	49,385

1974

Record: 7-7 4th in NFC East Head Coach: Mike McCormack

<u>Date</u>	W/L	Score	Opponent	Att.
S-15	L	3-7	at St. Louis	40,322
S-23	W	13-10	Dallas	64,088
S-29	W	30-10	Baltimore	64,205
0-06	W	13-7	at San Diego	36,124
0-13	W	35-7	NY Giants	64,801
0-20	L	24-31	at Dallas	43,586
0-27	L	10-14	at New Orleans	64,257
N-03	L	0-27	at Pittsburgh	47,996
N-10	L	20-27	Washington	65,947
N-17	L	3-13	St. Louis	61,982
N-24	L	7-26	at Washington	54,395
D-01	W	36-14	Green Bay	42,030
D-08	W	20-7	at NY Giants	46,889
D-15	W	28-17	Detroit	57,157

1973

Record: 5-8-1 3rd in NFC East Head Coach: Mike McCormack

Date	W/L	Score	<u>Opponent</u>	Att.
S-16	L	23-34	St. Louis	61,103
S-23	Τ	23-23	at NY Giants	62,289
S-30	L	7-28	Washington	64,147
0-07	L	26-27	at Buffalo	72,364
0-14	W	27-24	at St. Louis	44,400
0-21	L	21-28	at Minnesota	47,478
0-28	W	30-16	Dallas	63,300
N-04	W	24-23	New England	65,070
N-11	L	27-44	Atlanta	63,114
N-18	L	10-31	at Dallas	59,375
N-25	W	20-16	NY Giants	63,086
D-02	L	28-38	at San Francisco	51,155
D-09	W	24-23	NY Jets	34,621
D-16	L	20-38	at Washington	49,484

1972

Record: 2-11-1 5th in NFC East Head Coach: Ed Khayat

<u>Date</u>	W/L	Score	<u>Opponent</u>	Att.
S-17	L	6-28	at Dallas	58,850
S-24	L	17-27	Cleveland	65,720
0-02	L	12-27	NY Giants	65,720
0-08	L	0-14	at Washington	53,039
0-15	L	3-34	LA Rams	65,720
0-22	W	21-20	at Kansas City	78,389
0-29	L	3-21	at New Orleans	65,664
N-05	Τ	6-6	St. Louis	65,720
N-12	W	18-17	at Houston	34,175
N-19	L	7-28	Dallas	65,720
N-26	L	10-62	at NY Giants	62,586
D-03	L	7-23	Washington	65,720
D-10	L	12-21	Chicago	65,720
D-17	L	23-24	at St. Ľouis	34,827



1971Record: 6-7-1 3rd in NFC East <u>Jerry Williams (3)</u> & Ed Khayat (11)

Date	W/L	<u>Score</u>	<u>Opponent</u>	Att.
S-19	L	14-37	at Cincinnati	55,880
S-26	L	7-42	Dallas	65,358
0-03	L	3-31	San Francisco	65,358
0-10	L	0-13	Minnesota	65,358
0-17	L	10-34	at Oakland	54,615
0-24	W	23-7	NY Giants	65,358
0-31	W	17-16	Denver	65,358
N-07	Τ	7-7	at Washington	53,041
N-14	L	7-20	at Dallas	60,178
N-21	W	37-20	at St. Louis	48,658
N-28	L	13-20	Washington	65,358
D-05	W	23-20	at Detroit	54,418
D-12	W	19-7	St. Louis	65,358
D-19	W	41-28	at NY Giants	62,774

1970Record: 3-10-1 5th in NFC East

Head Coach: Jerry Williams

Date	W/L	Score	Opponent	Att.
S-20	L	7-17	Dallas	59,728
S-27	L	16-20	at Chicago	53,643
0-04	L	21-33	Washington	60,658
0-11	L	23-30	at NY Giants	62,820
0-18	L	20-35	St. Louis	59,002
0-25	L	17-30	at Green Bay (Mil)	48,022
N-01	L	17-21	at Dallas	55,736
N-08	W	24-17	Miami	58,171
N-15	Τ	13-13	Atlanta	55,425
N-23	W	23-20	NY Giants	59,117
N-29	L	14-23	at St. Louis	46,581
D-06	L	10-29	at Baltimore	60,240
D-13	L	6-24	at Washington	50,415
D-20	W	30-20	Pittsburgh	55,252

1969Record: 4-9-1 4th in Capitol Head Coach: Jerry Williams

<u>Date</u>	W/L	<u>Score</u>	Opponent	Att.
S-21	L	20-27	Cleveland	60,658
S-28	W	41-27	Pittsburgh	60,658
0-05	L	7-38	Dallas	60,658
0-13	L	20-24	at Baltimore	56,864
0-19	L	14-49	at Dallas	71,509
0-26	W	13-10	New Orleans	60,658
N-02	W	23-20	at NY Giants	62,912
N-09	Τ	28-28	at Washington	50,502
N-16	L	17-23	LA Rams	60,658
N-23	W	34-30	at St. Louis	45,512
N-30	L	17-26	at New Orleans	72,805
D-07	L	29-34	Washington	60,658
D-14	L	3-27	Atlanta	60,658
D-21	L	13-14	at San Francisco	25,391

1968 Record: 2-12 4th in Capitol Head Coach: Joe Kuharich

<u>Date</u>	W/L	<u>Score</u>	<u>Opponent</u>	Att.
S-15	L	13-30	at Green Bay	50,861
S-22	L	25-34	NY Giants	60,858
S-29	L	13-45	Dallas	60,858
0-06	L	14-17	at Washington	50,816
0-13	L	14-34	at Dallas	72,083
0-20	L	16-29	Chicago	60,858
0-27	L	3-6	at Pittsburgh	26,908
N-03	L	17-45	St. Louis	59,208
N-10	L	10-16	Washington	59,133
N-17	L	6-7	at NY Giants	62,896
N-24	L	13-47	at Cleveland	62,338
N-28	W	12-0	at Detroit	47,909
D-08	W	29-17	New Orleans	57,128
D-15	L	17-24	Minnesota	54,530

1967Record: 6-7-1 2nd in Capitol Head Coach: Joe Kuharich

W/L	Score	<u>Opponent</u>	Att.
W	35-24	Washington	60,709
L	6-38	Baltimore	60,755
W	34-24	Pittsburgh	60,335
W	38-7	at Atlanta	53,868
L	27-28	San Francisco	60,825
L	14-48	at St. Louis	46,562
W	21-14	Dallas	60,740
L	24-31	at New Orleans	59,596
L	17-33	at LA Rams	57,628
W	48-21	New Orleans	60,751
L	7-44	at NY Giants	63,027
Τ	35-35	at Washington	50,451
L	17-38	at Dallas	55,834
W	28-24	Cleveland	60,658
	W	W 35-24 L 6-38 W 34-24 W 38-7 L 27-28 L 14-48 W 21-14 L 24-31 L 17-33 W 48-21 L 7-44 T 35-35 L 17-38	W 35-24 Washington L 6-38 Baltimore W 34-24 Pittsburgh W 38-7 at Atlanta L 27-28 San Francisco L 14-48 at St. Louis W 21-14 Dallas L 24-31 at New Orleans L 17-33 at LA Rams W 48-21 New Orleans L 7-44 at NY Giants T 35-35 at Washington L 17-38 at Dallas

1966Record: 9-5 T-2nd in Eastern Head Coach: Joe Kuharich

Date	W/L	Score	Opponent	Att.
S-11		13-16	at St. Louis	39. <u>066</u>
S-18	W	23-10	Atlanta	54.049
S-25	W	35-17	NY Giants	60,177
0-02	L	10-41	St. Louis	59,305
0-09	L	7-56	at Dallas	69,372
0-16	W	31-14	at Pittsburgh	28,233
0-23	W	31-3	at NY Giants	63,018
0-30	L	13-27	Washington	60,652
N-06	W	24-23	Dallas	60,658
N-13	L	7-27	at Cleveland	77,968
N-20	W	35-34	at San Francisco	31,993
D-04	W	27-23	Pittsburgh	54,275
D-11	W	33-21	Cleveland	58,074
D-18	W	37-28	at Washington	50,405
PLAY	OFF B	OWL (a	t Miami)	
J-08	L	14-20	Baltimore	58,088

1965Record: 5-9 T-5th in Eastern Head Coach: Joe Kuharich

<u>Date</u>	W/L	Score	Opponent	Att.
S-19	W	34-27	St. Louis	54,260
S-26	L	14-16	NY Giants	57,154
0-03	L	17-35	Cleveland	60,759
0-10	W	35-24	at Dallas	56,249
0-17	L	27-35	at NY Giants	62,815
0-24	L	14-20	Pittsburgh	56,515
0-31	L	21-23	at Washington	50,301
N-07	L	34-38	at Cleveland	72,807
N-14	W	21-14	Washington	60,444
N-21	L	24-34	at Baltimore	60,238
N-28	W	28-24	at St. Louis	28,706
D-05	L	19-21	Dallas	54,714
D-12	W	47-13	at Pittsburgh	22,002
D-19	L	28-35	Detroit	56,718

1964Record: 6-8 T-3rd in Eastern Head Coach: Joe Kuharich

Date	W/L	Score	Opponent	Att.
S-13	W	38-7	NY Giants	60,671
S-20	L	24-28	San Francisco	57,353
S-27	L	20-28	Cleveland	60,671
0-04	W	21-7	Pittsburgh	59,354
0-11	L	20-35	at Washington	49,219
0-18	W	23-17	at NY Giants	62,978
0-25	W	34-10	at Pittsburgh	38,393
N-01	L	10-21	Washington	60,671
N-08	L	10-20	at LA Rams	53,994
N-15	W	17-14	at Dallas	55,972
N-22	L	13-38	St. Louis	60,671
N-29	L	24-38	at Cleveland	79,289
D-06	W	24-14	Dallas	60,671
D-13	L	34-36	at St. Louis	24,636

1963Record: 2-10-2 7th in Eastern Head Coach: Nick Skorich

<u>Date</u>	W/L	Score	<u>Opponent</u>	Att.
S-15	Ť	21-21	Pittsburgh	58,205
S-22	L	24-28	St. Louis	60,671
S-29	L	14-37	NY Giants	60,671
0-06	W	24-21	Dallas	60,671
0-13	W	37-24	at Washington	49,219
0-20	L	7-37	at Cleveland	75,174
0-27	L	7-16	at Chicago	48,514
N-03	L	17-23	Cleveland	60,671
N-10	L	14-42	at NY Giants	62,936
N-17	L	20-27	at Dallas	23,694
N-24	L	10-13	Washington	60,671
D-01	Τ	20-20	at Pittsburgh	16,721
D-08	L	14-38	at St. Louis	15,979
D-15	L	13-34	Minnesota	57,403



1962Record: 3-10-1 7th in Eastern Head Coach: Nick Skorich

<u>Date</u>	W/L	<u>Score</u>	<u>Opponent</u>	Att.
S-16	L	21-27	St. Louis	60,671
S-23	L	13-29	NY Giants	60,671
S-30	W	35-7	Cleveland	60,671
0-06	L	7-13	at Pittsburgh	23,164
0-14	L	19-41	at Dallas	18,645
0-21	L	21-27	Washington	60,671
0-28	L	21-31	at Minnesota	30,071
N-04	Τ	14-14	at Cleveland	63,848
N-11	L	0-49	Green Bay	60,671
N-18	L	14-19	at NY Giants	62,705
N-25	W	28-14	Dallas	58,070
D-02	W	37-14	at Washington	32,229
D-09	L	17-26	Pittsburgh	60,671
D-16	L	35-45	at St. Louis	14,989

1961

Record: 10-4 2nd in Eastern Head Coach: Nick Skorich

Date	W/L	Score	Opponent	Att.
S-17	W	27-20	Cleveland	60,671
S-24	W	14-7	Washington	50,108
0-01	L	27-30	St. Louis	59,399
0-08	W	21-16	Pittsburgh	60,671
0-15	W	20-7	at St. Louis	20,262
0-22	W	43-7	at Dallas	25,000
0-29	W	27-24	at Washington	31,066
N-05	W	16-14	Chicago	60,671
N-12	L	21-38	at NY Giants	62,800
N-19	L	24-45	at Cleveland	68,399
N-26	W	35-13	Dallas	60,127
D-03	W	35-24	at Pittsburgh	21,653
D-10	L	24-28	NY Giants	60,671
D-17	W	27-24	at Detroit	44,231
PLAY	OFF B	80WL (a	t Miami)	
J-06	L	10-38	Detroit	25,612

1960 NFL CHAMPIONSRecord: 10-2 1st in Eastern

Record: 10-2 1st in Eastern Head Coach: Buck Shaw

Date	W/L	Score	Opponent	Att.			
S-25	L	24-41	Cleveland	56,303			
S-30	W	27-25	at Dallas	18.500			
0-09	W	31-27	St. Louis	33,701			
0-16	W	28-10	Detroit	38.065			
0-23	W	31-29	at Cleveland	64.850			
N-06	W	34-7	Pittsburgh	58,324			
N-13	W	19-13	Washington	39,361			
N-20	W	17-10	at New York	63,571			
N-27	W	31-23	New York	60,547			
D-04	W	20-6	at St. Louis	21,358			
D-11	L	21-27	at Pittsburgh	22,101			
D-18	W	38-28	at Washington	20,558			
NFL (NFL CHAMPIONSHIP						
D-26	W	17-13	Green Bay	67,325			

1959

Record: 7-5 T-2nd in Eastern Head Coach: Buck Shaw

<u>Date</u>	W/L	<u>Score</u>	<u>Opponent</u>	Att.
S-27	L	14-24	at San Francisco	41,697
0-04	W	49-21	New York	27,023
0-11	W	28-24	Pittsburgh	27,343
0-18	L	7-24	at New York	68,783
0-25	W	28-24	at Chi. Cardinals	20,112
N-01	W	30-23	Washington	39,854
N-08	L	7-28	at Cleveland	58,275
N-15	W	27-17	Chi. Cardinals	28,887
N-22	W	23-20	Los Angeles	47,425
N-29	L	0-31	at Pittsburgh	22,191
D-06	W	34-14	at Washington	24,325
D-13	L	21-28	Cleveland	45,952

1958

Record: 2-9-1 T-5th in Eastern Head Coach: Buck Shaw

<u>Date</u>	W/L	<u>Score</u>	<u>Opponent</u>	Att.
S-28	L	14-24	Washington	36,850
0-05	W	27-24	New York	23,178
0-12	L	3-24	at Pittsburgh	23,153
0-19	L	24-30	San Francisco	33,110
0-26	L	35-38	at Green Bay	31,043
N-02	Τ	21-21	at Chi. Cardinals	17,486
N-09	L	24-31	Pittsburgh	26,306
N-16	W	49-21	Chi. Cardinals	18,315
N-23	L	14-28	at Cleveland	51,319
N-30	L	10-24	at New York	35,438
D-07	L	14-21	Cleveland	36,773
D-14	L	0-20	at Washington	22,621

1957

Record: 4-8 5th in Eastern Head Coach: Hugh Devore

W/L	<u>Score</u>	<u>Opponent</u>	<u>Att.</u>
L	13-17	at Los Angeles	62,506
L	20-24	New York	28,342
L	7-24	at Cleveland	53,493
W	17-7	Cleveland	22,443
L	0-6	at Pittsburgh	27,016
W	38-21	at Chi. Cardinals	18,718
L	16-27	Detroit	29,320
L	0-13	at New York	42,845
W	21-12	Washington	20,730
W	7-6	Pittsburgh	16,364
L	7-42	at Washington	21,304
L	27-31	Chicago Cardinals	12,555
	L W L W L W W L	L 13-17 L 20-24 L 7-24 W 17-7 L 0-6 W 38-21 L 16-27 L 0-13 W 21-12 W 7-6 L 7-42	L 13-17 at Los Angeles L 20-24 New York L 7-24 at Cleveland W 17-7 Cleveland L 0-6 at Pittsburgh W 38-21 at Chi. Cardinals L 16-27 Detroit L 0-13 at New York W 21-12 Washington W 7-6 Pittsburgh L 7-42 at Washington

1956

Record: 3-8-1 6th in Eastern Head Coach: Hugh Devore

<u>Date</u>	W/L	Score	<u>Opponent</u>	Att.
S-30	L	7-27	at Los Angeles	54,412
0-06	W	13-9	Washington	26,607
0-14	W	35-21	at Pittsburgh	31,375
0-21	L	6-20	Chi. Cardinals	36,545
0-28	L	3-20	at New York	40,960
N-04	L	17-28	at Chi. Cardinals	27,609
N-11	W	14-7	Pittsburgh	22,652
N-18	L	0-16	Cleveland	25,894
N-25	Τ	10-10	San Francisco	19,326
D-02	L	14-17	at Cleveland	20,654
D-09	L	17-19	at Washington	22,333
D-15	L	7-21	New York	16,562

1955

Record: 4-7-1 T-4th in Eastern Head Coach: Jim Trimble

Date	W/L	Score	Opponent	Att.
S-24	W	27-17	New York	29,597
0-01	L	30-31	Washington	31,891
0-09	L	17-21	at Cleveland	43,974
0-15	L	7-13	at Pittsburgh	33,413
0-23	Τ	24-24	at Chi. Cardinals	24,620
0-30	W	24-0	Pittsburgh	31,164
N-06	L	21-34	at Washington	25,741
N-13	W	33-17	Cleveland	39,303
N-20	L	7-31	at New York	22,075
N-27	L	21-23	Los Angeles	31,648
D-04	W	27-3	Chi. Cardinals	19,478
D-11	L	10-17	at Chicago Bears	34,783

1954

Record: 7-4-1 2nd in Eastern Head Coach: Jim Trimble

Date	W/L	Score	Opponent	Att.
S-26	W	28-10	Cleveland	26,546
0-03	W	35-16	at Chi. Cardinals	17,084
0-09	W	24-22	Pittsburgh	37,322
0-17	W	49-21	at Washington	22,051
0-23	L	7-17	at Pittsburgh	39,075
0-30	L	14-37	Green Bay	25,378
N-07	W	30-14	Chi. Cardinals	21,963
N-14	L	14-27	at New York	46,565
N-21	L	0-6	at Cleveland	41,537
N-28	W	41-33	Washington	18,517
D-05	Τ	13-13	at Detroit	54,939
D-12	W	29-14	New York	28,449



1953 Record: 7-4-1 2nd in Eastern Head Coach: Jim Trimble

<u>Date</u>	W/L	Score	Opponent	Att.
S-27	L	21-31	at San Francisco	27,819
0-02	Τ	21-21	Washington	19,099
0-10	L	13-37	at Cleveland	45,802
0-17	W	23-7	Pittsburgh	18,681
0-25	W	56-17	at Chi. Cardinals	22,064
N-01	W	35-7	at Pittsburgh	27,547
N-08	W	30-7	New York	24,331
N-15	W	45-14	Baltimore	27,813
N-21	W	38-0	Chi. Cardinals	19,402
N-29	L	28-37	at New York	20,294
D-06	L	0-10	at Washington	21,579
D-13	W	42-27	Cleveland	38,654

1952

Record: 7-5 T-2nd in American Head Coach: Jim Trimble

Date	W/L	Score	Opponent	Att.
S-28	W	31-25	at Pittsburgh	22,501
0-04	L	7-31	New York	22,512
0-12	W	26-21	Pittsburgh	18,648
0-19	L	7-49	Cleveland	27,874
0-26	W	14-10	at New York	21,458
N-02	L	10-12	at Green Bay	10,149
N-09	W	38-20	Washington	16,932
N-16	W	10-7	Chi. Cardinals	18,406
N-23	W	28-20	at Cleveland	28,948
N-30	L	22-28	at Chi. Cardinals	13,577
D-07	W	38-21	Dallas Texans	18,376
D-14	L	21-27	at Washington	22,468

1951 Record: 4-8 5th in American Bo McMillan (2) & Wayne Millner (10)

Date	W/L	Score	Opponent	Att.
S-30	W	17-14	at Chi. Cardinals	16,129
0-06	W	21-14	San Francisco	23,432
0-14	L	24-37	at Green Bay	18,489
0-21	L	24-26	at NY Giants	28,656
0-28	L	23-27	Washington	20,437
N-04	W	34-13	at Pittsburgh	19,649
N-11	L	17-20	at Cleveland	36,571
N-18	L	10-28	Detroit	25,350
N-25	L	13-17	Pittsburgh	15,537
D-02	W	35-21	at Washington	23,738
D-09	L	7-23	New York Ğiants	19,322
D-16	L	9-24	Cleveland	16,263

1950

Record: 6-6 T-3rd in American Head Coach: Greasy Neale

<u>Date</u>	W/L	Score	<u>Opponent</u>	Att.
S-16	L	10-35	Cleveland	71,237
S-24	W	45-7	at Chi. Cardinals	24,914
0-07	W	56-20	Los Angeles	24,134
0-15	W	24-14	at Baltimore	14,413
0-22	W	17-10	at Pittsburgh	35,662
0-29	W	35-3	Washington	33,707
N-05	L	7-9	Pittsburgh	24,629
N-12	W	33-0	at Washington	29,407
N-19	L	10-14	Chi. Cardinals	28,368
N-26	L	3-7	at NY Giants	24,093
D-03	L	7-13	at Cleveland	37,490
D-10	L	7-9	New York Giants	26,440

1949 NFL CHAMPIONS Record: 11-1 1st in Eastern Head Coach: Greasy Neale

Date	W/L	Score	Opponent	Att.
S-22	W	7-0	at NY Bulldogs	4,355
0-03	W	22-14	at Detroit	20,163
0-08	W	28-3	Chi. Cardinals	33,716
0-16	L	21-38	at Chicago Bears	47,248
0-23	W	49-14	Washington	28,602
0-30	W	38-7	at Pittsburgh	37,840
N-06	W	38-14	LA Rams	38,230
N-13	W	44-21	at Washington	31,170
N-20	W	42-0	NY Bulldogs	22,165
N-27	W	34-17	Pittsburgh	22,191
D-04	W	24-3	at NY Giants	25,446
D-11	W	17-3	New York Giants	21,022
NFL (MAH	PIONSH	IP	
D-18	W	14-0	at LA Rams	22,245

1948 NFL CHAMPIONS Pocordy 9-2-1 1st in Fastorn

Record: 9-2-1 1st in Eastern Head Coach: Greasy Neale

<u>Date</u>	W/L	<u>Score</u>	<u>Opponent</u>	Att.		
S-24	L	14-21	at Chi. Cardinals	24,159		
0-03	Τ	28-28	at LA Rams	24,597		
0-10	W	45-0	New York Giants	22,804		
0-17	W	45-0	at Washington	35,580		
0-24	W	12-7	Chicago Bears	36,227		
0-31	W	34-7	at Pittsburgh	32,859		
N-07	W	35-14	at NY Giants	24,983		
N-14	W	45-0	Boston Yanks	22,958		
N-21	W	42-21	Washington	36,254		
N-28	W	17-0	Pittsburgh	22,001		
D-05	L	14-37	at Boston	9,652		
D-12	W	45-21	Detroit	15,322		
NFL CHAMPIONSHIP						
D-19	W	7-0	Chicago Cardinals	28,864		

1947Record: 8-4 1st in Eastern Head Coach: Greasy Neale

			•				
<u>Date</u>	W/L	Score	<u>Opponent</u>	Att.			
S-28	W	45-42	Washington	35,406			
0-05	W	23-0	NY Giants	29,823			
0-12	L	7-40	at Chicago Bears	34,338			
0-19	L	24-35	at Pittsburgh	33,538			
0-26	W	14-7	LA Rams	36,364			
N-02	W	38-14	at Washington	36,591			
N-09	W	41-24	at NY Giants	29,016			
N-16	W	32-0	Boston Yanks	26,498			
N-23	L	14-21	at Boston Yanks	15,628			
N-30	W	21-0	Pittsburgh	37,218			
D-07	L	21-45	Chicago Cardinals	32,322			
D-14	W	28-14	Green Bay	24,216			
NFC I	DIVISI	ONAL P	LAYOFF (
D-21	W	21-0	at Pittsburgh	35,729			
NFL (NFL CHAMPIONSHIP						
D-28	L	21-28	at Chicago Cardinal	s 30,759			

1946Record: 6-5 2nd in Eastern Head Coach: Greasy Neale

Date	W/L	Score	Opponent	Att.
S-29	W	25-14	at LA Rams	$30,\overline{500}$
0-06	W	49-25	Boston Yanks	33,986
0-13	L	7-19	Green Bay	36,127
0-20	L	14-21	at Chicago Bears	41,221
0-27	W	28-24	at Washington	33,691
N-03	W	24-14	NY Giants	40,059
N-10	L	17-45	at NY Giants	60,874
N-17	L	7-10	at Pittsburgh	38,882
N-24	L	10-27	Washington	36,633
D-01	W	10-7	Pittsburgh	29,943
D-08	W	40-14	at Boston Yanks	29,555

1945Record: 7-3 2nd in Eastern Head Coach: Greasy Neale

<u>Date</u>	W/L	<u>Score</u>	<u>Opponent</u>	<u>Att.</u>
0-07	W	21-6	Chicago Cardinals	25,581
0-14	L	24-28	at Detroit	22,580
0-21	L	14-24	at Washington	35,550
0-28	W	28-14	Cleveland Rams	38,149
N-04	W	45-3	at Pittsburgh	23,018
N-11	W	38-17	NY Giants	30,047
N-18	W	30-6	Pittsburgh	23,838
N-24	W	16-0	Washington	37,306
D-02	L	21-28	at NY Giants	45,372
D-09	W	35-7	Boston Yanks	27,905



1944Record: 7-1-2 2nd in Eastern Head Coach: Greasy Neale

<u>/L Score</u>	<u>Opponent</u>	Att.
V 28-7	at Boston Yanks	25,061
Γ 31-31	Washington	32,549
V 38-0	Boston Yanks	24,638
V 24-17	at NY Giants	42,639
V 21-7	at Brooklyn Dodgers	15,289
Γ 21-21	NY Giants	33,248
V 37-7	at Washington	35,540
7-28	Chicago Bears	34,035
V 34-0	Brooklyn Dodgers	13,467
V 26-13	Cleveland Rams	24,123
֡	V 28-7 T 31-31 V 38-0 V 24-17 V 21-7 T 21-21 V 37-7 7-28 V 34-0	V 28-7 at Boston Yanks T 31-31 Washington V 38-0 Boston Yanks V 24-17 at NY Giants at Brooklyn Dodgers T 21-21 NY Giants V 37-7 at Washington T-28 Chicago Bears V 34-0 Brooklyn Dodgers

1943 "STEAGLES"

Record: 5-4-1 3rd in Eastern Greasy Neale & Walt Kiesling

<u>Date</u>	W/L	Score	<u>Opponent</u>	Att.
0-02	W	17-0	Brooklyn Dodgers	11,131
0-09	W	28-14	NY Giants	15,340
0-17	L	21-48	at Chicago Bears	21,744
0-24	L	14-42	at NY Giants	42,681
0-31	W	34-13	Chi. Cardinals (Pitt)	16,351
N-07	Τ	14-14	Washington	28,893
N-14	L	7-13	at Brooklyn Dodgers	7,614
N-21	W	35-34	Detroit (Pitt.)	23,338
N-28	W	27-14	at Washington	35,826
D-05	L	28-38	Green Bay	34,294

1942 Record: 2-9 5th in l

Record: 2-9 5th in Eastern Head Coach: Greasy Neale

<u>Date</u>	W/L	Score	Opponent	Att.
S-13	W	24-14	at Pittsburgh	13,349
S-20	L	14-24	at Cleveland Rams (Akron, OH)	6,434
S-27	L	14-35	Brooklyn Dodgers (Buffalo, NY)	5,286
0-04	L	10-14	Washington	15,500
0-11	L	17-35	at NY Giants	28,264
0-18	L	0-14	Pittsburgh	12,500
0-25	L	14-45	at Chicago Bears	15,372
N-01	L	27-30	at Washington	32,658
N-08	L	0-14	NY Giants	13,600
N-15	W	14-7	at Brooklyn Dodgers	3,858
N-29	L	0-7	Green Bay	13,700

1941

Record: 2-8-1 4th in Eastern Head Coach: Greasy Neale

Date	W/L	Score	Opponent	Att.
S-13	L	0-24	NY Giants	25,478
S -21	W	10-7	at Pittsburgh	12,893
S-27	L	13-24	Brooklyn Dodgers	16,341
0-12	L	0-16	at NY Giants	30,842
0-19	L	17-21	Washington	19,071
0-26	W	21-14	Chicago Cardinals	12,683
N-02	L	6-15	at Brooklyn Dodgers	15,899
N-09	Τ	7-7	Pittsburgh	15,601
N-16	L	17-21	at Detroit	16,306
N-30	L	14-49	Chicago Bears	32,608
D-07	L	14-20	at Washington	27,102

1940

Record: 1-10 5th in Eastern Head Coach: Bert Bell

<u>Date</u>	W/L	Score	<u>Opponent</u>	Att.
S-15	L	20-27	at Green Bay	11,657
S-22	L	13-21	at Cleveland Rams	15,941
S-28	L	14-20	NY Giants	26,431
0-04	L	17-30	at Brooklyn Dodgers	24,008
0-13	L	7-17	at NY Giants	30,317
0-20	L	17-34	Washington	25,062
0-26	L	7-21	Brooklyn Dodgers	6,500
N-10	L	3-7	at Pittsburgh	9,556
N-17	L	0-21	Detroit	6,327
N-28	W	7-0	Pittsburgh	4,200
D-01	L	6-13	at Washington	25,838

1939

Record: 1-9-1 T-4th in Eastern Head Coach: Bert Bell

Date	W/L	Score	<u>Opponent</u>	Att.
S-17	L	0-7	Washington	33,258
S-24	L	3-13	NY Giants	30,600
0-01	Τ	0-0	Brooklyn Dodgers	1,880
0-15	L	10-27	at NY Giants	34,471
0-22	L	14-23	at Brooklyn Dodgers	13,057
N-05	L	6-7	at Washington	20,444
N-12	L	16-23	Green Bay	23,000
N-19	L	14-27	at Chicago Bears	21,398
N-23	W	17-14	Pittsburgh	20,000
N-26	L	12-24	at Pittsburgh	8,788
D-03	L	13-35	at Cleveland Rams	9,189
			(Col. Springs, CO)	

1938

Record: 5-6 4th in Eastern Head Coach: Bert Bell

Date	W/L	Score	Opponent	Att.
S-11	L	23-26	Washington	20,000
S-16	W	27-7	at Pittsburgh	19,749
			(Buffalo, NŸ)	
S-25	W	14-10	NY Giants	20,000
0-02	L	6-28	Chicago Bears	NA
0-16	L	7-17	at NY Giants	33,187
0-23	L	14-20	at Washington	3,000
0-26	W	7-0	at Chicago Cardinals	s 15,000
			(Erie, PA)	
N-06	L	7-10	Brooklyn Dodgers	12,000
N-13	L	14-32	at Brooklyn Dodgers	
N-20	W	14-7	Pittsburgh Pirates	6,500
			(Charleston, WV)	
D-04	W	21-7	at Detroit	19,000

1937

Record: 2-8-1 5th in Eastern Head Coach: Bert Bell

<u>Date</u>	W/L	Score	Opponent	Att.
S-05	L	14-27	at Pittsburgh	8,588
S-10	L	7-13	Brooklyn Dodgers	5,221
S-21	L	3-21	Cleveland Rams	3,107
S-28	Τ	6-6	Chicago Cardinals	3,912
0-03	L	7-16	NY Giants	4,878
0-10	W	14-0	at Washington	7,320
0-17	L	0-21	at NY Giants	20,089
0-24	L	7-10	Washington	6,580
0-31	L	7-16	at Pittsburgh Pirates	2,772
N-07	W	14-10	at Brooklyn Dodgers	8,373
N-14	L	7-37	at Green Bay	13,340

1936

Record: 1-11 5th in Eastern Head Coach: Bert Bell

Date	W/L	Score	<u>Opponent</u>	Att.
S-13	W	10-7	NY Giants	20,000
S-20	L	3-26	Boston Redskins	20,000
S-27	L	0-17	Chicago Bears	25,000
0-04	L	0-18	at Brooklyn Dodgers	NA
0-11	L	0-23	Detroit	15,000
0-14	L	0-17	at Pittsburgh	10,042
0-18	L	7-17	at Boston Ředskins	4,000
0-25	L	17-21	at NY Giants	15,000
N-05	L	0-6	Pittsburgh	NA
			(Johnstown, PA)	
N-08	L	0-13	at Chicago Cardinals	1,500
N-22	L	7-28	Chicago Bears	NA
N-29	L	7-13	Brooklyn Dodgers	NA

1935

Record: 2-9 5th in Eastern Head Coach: Lud Wray

Date	W/L	Score	Opponent	Att.
S-13	L	7-17	Pittsburgh	NA
S-20	L	0-35	at Detroit	12,000
0-09	W	17-6	at Pittsburgh	6,271
0-13	L	0-39	Chicago Bears	NA
0-27	L	6-17	at Brooklyn Dodgers	NA
N-03	W	7-6	at Boston Redskins	10,000
N-05	L	0-3	Brooklyn Dodgers	NA
N-10	L	3-12	at Chicago Cardinals	6,000
N-24	L	0-10	at NY Giants	NA
D-01	L	14-21	NY Giants	NA
D-08	L	6-13	Green Bay	4,000

1934

Record: 4-7 T-3rd in Eastern Head Coach: Lud Wray

Date	W/L	Score	<u>Opponent</u>	Att.
S-16	L	6-19	at Green Bay	5,000
S-26	W	17-0	at Pittsburgh	NA
0-07	L	7-9	Pittsburgh	NA
0-14	L	0-10	Detroit	9,860
0-21	L	0-6	at Boston Redskins	10,344
0-28	L	0-17	at NY Giants	NA
N-06	W	64-0	Cincinnati Reds	NA
N-11	L	7-10	Brooklyn Dodgers	NA
N-18	L	7-14	Boston Redskins	8,500
N-25	W	13-0	at Brooklyn Dodgers	NA
D-03	W	6-0	NY Giants	12,471

1933

Record: 3-5-1 4th in Eastern Head Coach: Lud Wray

Date	W/L	Score	Opponent	Att.
0-15	L	0-56	at NY Giants	NA
0-18	L	0-25	Portsmouth Sparta	ns 1,750
0-29	L	9-35	at Green Bay .	3,007
N-05	W	6-0	at Cincinnati Reds	NA
N-12	Τ	3-3	Chicago Bears	17,850
N-19	W	25-6	Pittsburgh	6,000
N-26	W	20-3	Cincinnati Reds	NA
D-03	L	0-10	Green Bay	9,500
D-10	L	14-20	NY Giants	18,000

ALL-TIME PRESEASON RESULTS

2018 (1-3) A9 Pittsburgh	L, 14-31	2009 (1-3) A13 New England	L, 25-27	2000 (1-3) J30 at Cleveland L 22-33
A16 at New England A23 at Cleveland A30 NY Jets	L, 20-37 L, 0-5 W, 10-9	A20 at Indianapolis A27 Jacksonville S3 at NY Jets	L, 15-23 W, 33-32 L, 27-38	A5 at Baltimore L 13-16 A18 Tennessee W, 34-32 A24 Buffalo L, 12-16
2017 (2-2)		2008 (2-2)		1999 (1-3)
A10 at Green Bay	L, 9-24	A8 at Pittsburgh	L, 10-16	A 12 Baltimore L, 7-10
A17 Buffalo	W, 20-16	A14 Carolina	W, 24-13	A 20 at NY Jets L, 9-10
A24 Miami A31 at NY Jets	W, 38-31 L, 10-16	A22 at New England A28 NY Jets	W, 27-17 L, 20-27	A 26 at Minnesota L, 13-17 S 2 Cleveland W, 30-17
2016 (4-0)		2007 (1-3)		1998 (1-3)
A11 Tampa Bay	W, 17-9	A13 at Baltimore	L, 3-29	A6 NY Jets L, 15-29
A18 at Pittsburgh	W, 17-0	A17 Carolina	W, 27-10	A14 Pittsburgh W, 21-17
A27 at Indianapolis	W, 33-23	A26 at Pittsburgh	L, 13-27	A24 at Baltimore L, 6-23
S1 NY Jets	W, 14-6	A30 NY Jets	L, 11-13	A29 at New England L, 7-24
2015 (3-1)		2006 (2-3)		1997 (1-3)
A16 Indianapolis	W, 36-10	A6 Oakland	L, 10-16	A2 at NY Jets L, 17-31
A22 Baltimore	W, 40-17	(at Canton, OH)		A11 at Pittsburgh L, 26-42
A29 at Green Bay	W, 39-26	A10 Cleveland	W, 20-7	A16 Baltimore W, 24-13
S3 at NY Jets	L, 18-24	A17 at Baltimore A25 Pittsburgh	L, 10-20 W, 16-7	A21 New England L, 14-28
2014 (2-2)		S1 at NY Jets	L, 17-20	1996 (2-2)
A8 at Chicago	L, 28-34	01 4(11) 50(5	2, 17 20	A3 at Baltimore L, 9-17
A15 at New England	L, 35-42	2005 (2-2)		A8 NY Jets W, 30-16
A21 Pittsburgh	W, 31-21	A15 at Pittsburgh	L, 31-38	A18 at New England L, 10-37
A28 NY Jets	W, 37-7	A20 at Baltimore	W, 20-14	A23 Pittsburgh W, 20-19
2012 (2.2)		A26 Cincinnati	W, 27-17	1005 (/_0)
2013 (2-2) A9 New England	L, 22-31	S1 NY Jets	L, 14-37	1995 (4-0) A5 Atlanta W, 25-17
A15 Carolina	L, 22-31 W, 14-9	2004 (1-3)		A12 NY Jets W, 13-10
A24 at Jacksonville	W, 31-24	A13 at New England	L, 6-24	(at Jackson, MS)
A29 at NY Jets	L, 20-27	A20 Baltimore	W, 26-17	A17 New England W, 31-7
	,	A26 Pittsburgh	L, 21-27	A24 at Pittsburgh W, 16-6
2012 (4-0)		S3 at NY Jets	L, 27-28	
A9 Pittsburgh	W, 24-23	2002 (2. 2)		1994 (1-3)
A20 at New England A24 at Cleveland	W, 27-17 W, 27-10	2003 (2–2) A11 at New Orleans	W, 27-17	A5 at Chicago L, 6-12 A13 NY Jets L, 24-34
A30 NY Jets	W, 28-10	A16 at Pittsburgh	W, 21-16	A13 NY Jets L, 24-34 A20 Cincinnati W, 17-7
A30 111 3et3	VV, 20 10	A22 New England	L, 12-24	A26 at Atlanta L, 12-20
2011 (3-1)		A28 NY Jets	L, 9-17	,
A11 Baltimore	W, 13-6			1993 (3-2)
A18 at Pittsburgh	L, 14-24	2002 (1-3)		A1 New Orleans L, 16-28
A25 Cleveland	W,	A10 Green Bay	W, 20-13	(at Tokyo, Japan)
24-14 S1 at NY Jets	W, 24-14	A17 at New England	L, 15-16	A8 Chicago W, 13-9
SI at IVI Sets	VV, 24-14	A23 Baltimore A30 at NY Jets	L, 12-13 L, 16-23	A13 at NY Jets W, 24-13 A21 Atlanta W, 37-20
2010 (2-2)		AJO BUNI Jets	L, 10-25	A27 Attanta W, 37-20 A27 at Cincinnati L, 3-23
A13 Jacksonville	W, 28-27	2001 (2-1)		·
A20 at Cincinnati	L, 9-22	A13 Baltimore	Canceled	1992 (2-3)
A27 at Kansas City	W, 20-17	A18 at Buffalo	L, 3-6	A1 NY Jets (Canton, OH) L, 14-41
S2 NY Jets	L, 17-21	A23 at Tennessee	W, 20-14	A8 at Pittsburgh W, 35-33
		A30 NY Jets	W, 13-12	A15 Cincinnati W, 27-17 A23 at Atlanta L, 10-20
				A27 NY Jets L, 13-22
				MZ/ INI JEIS L, 13-22

ALL-TIME PRESEASON RESULTS

1991 (4-1)	1	198	5 (3-1)	1	197	9 (1-
	L, 13-17		at NY Jets	W, 37-17	A3	at Ba
(at London, Englan	· ·		at Cleveland	L, 14-28	A9	at Ka
			LA Rams	W, 14-12	A17	
	W, 29-24	AZO	(at Columbus, OH)			at M
		A29	Detroit	W, 20-16	7124	ut i-i
	W, 23-21			·	197	8 (4-
, teo maianapotio	, 20 2.	1984	4 (2-2)		J29	
1990 (2-2)		Α4	at Detroit	L, 14-17		(at C
	L, 6-17	A11	at Pittsburgh	L, 17-20	A5	New
	, W 23-14	A18	at Minnesota	W, 31-10		(at M
A27 at Indianapolis	W, 17-16	A23	Cleveland	W, 20-19	A14	at H
	L, 10-20				A19	at At
3	ŕ	1983	3 (3-1)		A25	NY J
1989 (4-1)			Detroit	W, 21-17		
A6 Cleveland	,		at San Diego	W, 21-20	197	7 (3-
(at London, Englan			at Green Bay	W, 27-14	A5	at N
A12 Atlanta	W, 23-17	A25	Pittsburgh	L, 3-10	A13	at LA
A20 NY Jets	L, 10-19	4004	2 (4 . 0)		A22	New
(at Raleigh, NC)			2 (1-3)			Denv
A26 Pittsburgh			at Tampa Bay	L, 7-35	S2	at Pi
S2 at Miami			New England	W, 14-7	S9	at Gr
			at Atlanta	L, 21-24		
1988 (2-2)		S4	at Pittsburgh	L, 24-27		6 (0-
	W, 23-12	400	. (0, 0)		J31	
9	L, 16-21		1 (2-2)		Α9	Pitts
3	L, Z 1 Z 4		at Houston	L, 10-13		at M
A25 at Detroit	**, -, ,		Pittsburgh	W, 36-20		Clev
		A23	New Orleans	W, 37-7		at M
1987 (1-3)		4.00	(at Syracuse, NY)		S5	at N
	_,	A29	at NY Jets	L, 3-14		
3	W, 19-13	1000	2 (2 4)			
	_, 0 00		0 (3-1)	W 0/ 0		
S3 Detroit	L, 0 00		at Buffalo	W, 24-9		
4007 (4.6)			NY Jets	W, 28-13		
1986 (1-3)			at New England at Oakland	W, 23-17 L, 23-24		
A8 at Detroit	W, 17-9	ASU	at UdKtdIIÜ	L, Z3-Z4		

A16 at San Diego

A23 Miami A28 NY Jets L, 38-45 L, 15-20

L, 30-37

197	9 (1-3)	
A3	at Baltimore	L, 14-17
Α9	at Kansas City	L, 21-24
A17	Baltimore	W, 31-17
A24	at Miami	L, 13-14
197	8 (4-1)	
J29	Miami	W, 17-3
	(at Canton, OH)	
A5	New Orleans	L, 7-14
	(at Mexico City)	
	at Houston	W, 28-10
	at Atlanta	W, 24-7
A25	NY Jets	W, 14-0
197	7 (3-3)	
A5	at NY Jets	W, 21-3
A13	at LA Rams	L, 3-20
	New England	W, 21-10
	Denver	W, 28-24
	at Pittsburgh	L, 13-21
S9	at Green Bay	L, 16-24
197	6 (0-6)	
J31	at San Diego	L, 7-20
	Pittsburgh	L, 7-14
	at Miami	L,16-24
	Cleveland	L,17-21
	at Minnesota	L,16-20
S5	at New England	L, 7-20

ALL-TIME PLAYOFF RESULTS



Date	Playoff	<u>Opponent</u>	Res	<u>sult</u>	Site Atte	<u>ndance</u>	Head Coach
Sun., Dec. 21, 1947	NFL Divisional	Pittsburgh Steelers	W	21-0	Pittsburgh	35,729	Greasy Neale
Sun., Dec. 28, 1947	NFL Championship	Chicago Cardinals	L	21-28	Chicago	30,759	Greasy Neale
Sun., Dec. 19, 1948	NFL Championship	Chicago Cardinals	W	7-0	Philadelphia	36,309	Greasy Neale
Sun., Dec. 18, 1949	NFL Championship	Los Angeles Rams	W	14-0	Los Angeles	27,980	Greasy Neale
Mon., Dec. 26, 1960	NFL Championship	Green Bay Packers	W	17-13	Philadelphia	67,325	Buck Shaw
Sun., Dec. 24, 1978	NFC Wild Card	Atlanta Falcons		13-14	Atlanta	49,447	Dick Vermeil
Sun., Dec. 23, 1979	NFC Wild Card	Chicago Bears	W	27-17	Philadelphia	69,397	Dick Vermeil
Sat., Dec. 29, 1979	NFC Divisional	Tampa Bay Buccaneers		17-24	Tampa Bay	71,402	Dick Vermeil
Sat., Jan. 3, 1981	NFC Divisional	Minnesota Vikings	W	31-16	Philadelphia Philadelphia	68,434	Dick Vermeil
Sun., Jan. 11, 1981	NFC Championship	Dallas Cowboys	W	20-7	Philadelphia	70,696	Dick Vermeil
Sun., Jan. 25, 1981	Super Bowl 15	Oakland Raiders	L	10-27	New Orleans	75,500	Dick Vermeil
Sun., Dec. 27, 1981	NFC Wild Card	New York Giants	L	21-27	Philadelphia Philadelphia	71,611	Dick Vermeil
Sat., Dec. 31, 1988	NFC Divisional	Chicago Bears	L	12-20	Chicago	65,534	Buddy Ryan
Sun., Dec. 31, 1989	NFC Wild Card	Los Angeles Rams	Ĺ	7-21	Philadelphia	57,869	Buddy Ryan
Sun., Jan. 5, 1991	NFC Wild Card	Washington Redskins		6-20	Philadelphia	65,287	Buddy Ryan
Sun., Jan. 3, 1993	NFC Wild Card	New Orleans Saints	W	36-20	New Orleans	68,893	Rich Kotite
Sun., Jan. 10, 1993	NFC Divisional	Dallas Cowboys	L	10-34	Dallas	63,721	Rich Kotite
Sat., Dec. 30, 1995	NFC Wild Card	Detroit Lions	W	58-37	Philadelphia	66,099	Ray Rhodes
Sun., Jan. 7, 1996	NFC Divisional	Dallas Cowboys	L	11-30	Dallas	64,371	Ray Rhodes
Sun., Dec. 29, 1996	NFC Wild Card	San Francisco 49ers	L	0-14	San Francisco	56,460	Ray Rhodes
Sun., Dec. 31, 2000	NFC Wild Card	Tampa Bay Buccaneers		21-3	Philadelphia	65,813	Andy Reid
Sun., Jan. 7, 2001	NFC Divisional	New York Giants	L	10-20	New York	78,765	Andy Reid
	NFC Wild Card	Tampa Bay Buccaneers		31-9		65,847	Andy Reid
Sat., Jan. 12, 2002		Chicago Bears		33-19	Philadelphia Chicago		•
Sat., Jan. 19, 2002	NFC Championship	_	W		Chicago	66,944	Andy Reid
Sun., Jan. 27, 2002	NFC Championship NFC Divisional	St. Louis Rams	W	24-29 20-6	St. Louis	66,502	Andy Reid
Sat., Jan. 11, 2003		Atlanta Falcons		20-6 10-27	Philadelphia Philadelphia	66,452	Andy Reid
Sun., Jan. 19, 2003	NFC Championship	Tampa Bay Buccaneers			Philadelphia	66, 713	Andy Reid
Sun., Jan. 11, 2004	NFC Characianahin	Green Bay Packers Carolina Panthers	W		Philadelphia	67,707	Andy Reid
Sun., Jan. 18, 2004	NFC Championship		L	3-14	Philadelphia	67,862	Andy Reid
Sun., Jan. 16, 2005	NFC Observational	Minnesota Vikings	W	27-14	Philadelphia	67,722	Andy Reid
Sun., Jan. 23, 2005	NFC Championship	Atlanta Falcons	W	27-10	Philadelphia	67,717	Andy Reid
Sun., Feb. 6, 2005	Super Bowl 39	New England Patriots		21-24	Jacksonville	78,125	Andy Reid
Sun., Jan. 7, 2007	NFC Wild Card	New York Giants	W	23-20	Philadelphia	69,094	Andy Reid
Sat., Jan. 13, 2007	NFC Divisional	New Orleans Saints	L	24-27	New Orleans	70,001	Andy Reid
Sun., Jan. 4, 2009	NFC Wild Card	Minnesota Vikings	W	26-14	Minneapolis	61,746	Andy Reid
Sun., Jan. 11, 2009	NFC Divisional	New York Giants	W	23-11	New York	79,193	Andy Reid
Sun., Jan. 18, 2009	NFC Championship	Arizona Cardinals	L	25-32	Glendale	70,650	Andy Reid
Sat., Jan. 9, 2010	NFC Wild Card	Dallas Cowboys	L	14-34	Dallas	92,951	Andy Reid
Sun., Jan. 9, 2011	NFC Wild Card	Green Bay Packers	L	16-21	Philadelphia	69,144	Andy Reid
Sat., Jan. 4, 2014	NFC Wild Card	New Orleans	L	24-26	Philadelphia	69,144	Chip Kelly
Sat., Jan. 13 2018	NFC Divisional	Atlanta Falcons	W	15-10	Philadelphia	69,596	Doug Pederson
Sun., Jan. 21 2018	NFC Championship	Minnesota Vikings	W	38-7	Philadelphia	69,596	Doug Pederson
Sun., Feb. 4 2018	Super Bowl 52	New England Patriots		41-33	Minnesota	67,612	Doug Pederson
Sun., Jan. 6, 2019	NFC Wild Card	Chicago Bears	W	16-15	Chicago	62,462	Doug Pederson
Sun, Jan. 13, 2019	NFC Divisional	New Orleans Saints	L	14-20	New Orleans	73,027	Doug Pederson



1		Arizo Cardi			Overall: 56-59-5 Home: 29-28-3 At Lincoln Financial Field: 3-2			Away: 27 At State I		-2 Playoffs: 1-2 m Stadium: 0-3		
<u>Date</u>	<u>Site</u>	Result	Score	<u>Date</u>	<u>Site</u>	Result	Score	<u>Date</u>	<u>Site</u>	Result	Score	
N-10-35	Chi	L	3-12	S-19-65	Phila	W	34-27	N-01-87	StL	W	28-23	
N-08-36	Chi	L	0-13	N-28-65	StL	W	28-24	N-22-87	Phila	L	19-31	
S-28-37	Phila	Τ	6-6	S-11-66	StL	L	13-16	N-27-88	Phila	W	31-21	
0-26-38	Erie, PA	W	7-0	0-02-66	Phila	L	10-41	D-10-88	Phx	W	23-17	
0-26-41	Phila	W	21-14	0-22-67	StL	L	14-48	0-15-89	Phx	W	17-5	
0-07-45	Phila	W	21-6	N-03-68	Phila	L	17-45	D-24-89	Phila	W	31-14	
D-07-47	Phila	L	21-45	N-23-69	StL	W	34-30	S-16-90	Phila	L	21-23	
D-28-47	c Chi	L	21-28	0-18-70	Phila	L	20-35	D-29-90	Phx	W	23-21	
S-24-48	Chi	L	14-21	N-29-70	StL	L	14-23	S-08-91	Phila	L	10-26	
D-19-48	c Phila	W	7-0	N-21-71	StL	W	37-20	N-24-91	Phx	W	34-14	
0-08-49	Phila	W	28-3	D-12-71	Phila	W	19-7	S-13-92	Phx	W	31-14	
S-24-50	Chi	W	45-7	N-05-72	Phila	Τ	6-6	0-25-92	Phila	W	7-3	
N-19-50	Phila	L	10-14	D-17-72	StL	L	23-24	S-05-93	Phila	W	23-17	
S-30-51	Chi	W	17-14	S-16-73	Phila	L	23-34	N-07-93	Phx	L	3-16	
N-16-52	Phila	W	10-7	0-14-73	StL	W	27-24	N-06-94	Phila	W	17-7	
N-30-52	Chi	L	22-28	S-15-74	StL	L	3-7	N-20-94	Arz	L	6-12	
0-25-53	Chi	W	56-17	N-17-74	Phila	L	3-13	S-10-95	Arz	W	31-19	
N-21-53	Phila	W	38-0	0-19-75	StL	L	20-31	D-17-95	Phila	W	21-20	
0-03-54	Chi	W	35-16	N-09-75	Phila	L	23-24	N-24-96	Arz	L	30-36	
N-07-54	Phila	W	30-14	0-10-76	StL	L	14-33	D-22-96	Phila	W	29-19	
0-23-55	Chi	Τ	24-24	N-07-76	Phila	L	14-17	0-19-97	Phila	W	(OT) 13-10	
D-04-55	Phila	W	27-3	0-16-77	Phila	L	17-21	N-02-97	Arz	L	21-31	
0-21-56	Phila	L	6-20	N-20-77	StL	L	16-21	S-20-98	Arz	L	3-17	
N-04-56	Chi	L	17-28	0-29-78	Phila	L	10-16	D-13-98	Phila	L	(OT) 17-20	
N-03-57	Chi	W	38-21	N-26-78	StL	W	14-10	S-12-99	Phila	L	24-25	
D-14-57	Phila	L	27-31	0-14-79	StL	W	24-20	D-05-99	Arz	L	17-21	
N-02-58	Chi	T	21-21	N-18-79	Phila	W	16-13	0-15-00	Arz	W	33-14	
N-16-58	Phila	W	49-21	S-28-80	StL	L	14-24	N-19-00	Phila	W	34-9	
0-25-59	Minn	W	28-24	D-14-80	Phila	W	17-3	0-07-01	Phila	L	20-21	
N-15-59	Phila	W	27-17	N-08-81	StL	W	52-10	N-04-01	Arz	W	21-7	
0-09-60	Phila	W	31-27	D-20-81	Phila	W	38-0	N-17-02	Phila	W	38-14	
D-04-60	StL	W	20-6	D-05-82	Phila	L	20-23	D-24-05	Arz	L	21-27	
0-01-61	Phila	L	27-30	S-25-83	Phila	L	11-14	N-27-08	Phila	W	48-20	
0-15-61	StL	W	20-7	D-18-83	StL	L	7-31	J-18-09		L	25-32	
S-16-62	Phila	L	21-27	0-28-84	Phila	L	14-34	N-13-11	Phila	L	17-21	
D-16-62	StL	L	35-45	N-25-84	StL	L	16-17	S-23-12	Arz	L	6-27	
S-22-63	Phila	L	24-28	0-13-85	Phila	W	30-7	D-01-13	Phila	W	24-21	
D-08-63	StL	L	14-38	N-17-85	StL	W	24-14	0-26-14	Arz	L	20-24	
N-22-64	Phila	L	13-38	N-02-86	StL	L	10-13	D-20-15	Phila	L	17-40	
D-13-64	StL	L	34-36	D-07-86	Phila	Т	(OT) 10-10	0-8-17	Phila	W	34-7	

Note: franchise in Chicago prior to 1960 and St. Louis from 1960-87; changed its name from Phoenix to Arizona in 1994. c - NFL Championship in 1947 and 1948, NFC Championship in 2009



Atlanta Falcons			Overall: 20-14-1 Home: 12-6-1 At Lincoln Financial Field: 7-1				Away: 8-8-0 Playoffs: 3-1 At Mercedes-Benz Stadium: 0-0				
Date	Site	<u>Result</u>	Score	<u>Date</u>	<u>Site</u>	<u>Result</u>	<u>Score</u>	<u>Date</u>	Site	<u>Result</u>	Score
S-18-66	Phila	W	23-10	D-16-84	Atl	L	10-26	N-02-03	Atl	W	23-16
0-08-67	Atl	W	38-7	N-10-85	Phila	W	(OT) 23-17	J-23-05	c Phila	W	27-10
D-14-69	Phila	L	3-27	0-05-86	Atl	W	16-0	S-12-05	Atl	L	10-14
N-15-70	Phila	Т	13-13	0-30-88	Phila	L	24-27	D-31-06	Phila	W	24-17
N-11-73	Phila	L	27-44	N-18-90	Atl	W	24-23	0-26-08	Phila	W	27-14
0-03-76	Atl	W	14-13	N-27-94	Atl	L	21-28	D-6-09	Atl	W	34-7
D-24-78	w Atl	L	13-14	S-22-96	Atl	W	33-18	0-17-10	Phila	W	31-17
S-10-79	Phila	L	10-14	D-14-97	Atl	L	17-20	S-18-11	Atl	L	31-35
D-07-80	Phila	L	17-20	S-13-98	Atl	L	12-17	0-28-12	Phila	L	17-30
0-05-81	Phila	W	16-13	0-01-00	Phila	W	38-10	S-14-15	Atl	L	24-26
0-02-83	Atl	W	28-24	J-11-03	d Phila	W	20-6	N-13-16	Phila	W	24-15
								J-13-17	Phila	W	15-10
				l				S-6-18	Phila	W	18-12
B	Baltimore Ravens			Overall: At Linco	2-2-1 ln Financ		e: 2-0-0 : 2-0	Away: 0-		Playoffs: dium: 0-2	0-0
Date	Site	Result	Score	<u>Date</u>	<u>Site</u>	Result	Score	<u>Date</u>	<u>Site</u>	<u>Result</u>	Score
N-16-97	Bal	T (0	T) 10-10	N-23-08	Bal	L	7-36	D-18-16	Bal	L	26-27
0-31-04	Phila	W	15-10	S-16-12	Phila	W	24-23				
				I				I			

Buffalo Bills		Overall: 7-6-0 Home: 4-2-0 At Lincoln Financial Field: 2-0				Away: 3-4-0 Playoffs: 0-0 At New Era Field: 3-4					
<u>Date</u>	<u>Site</u>	<u>Result</u>	Score	<u>Date</u>	<u>Site</u>	<u>Result</u>	Score	<u>Date</u>	<u>Site</u>	<u>Result</u>	Score
0-07-73	Buf	L	26-27	D-02-90	Buf	L	23-30	D-30-07	Phila	W	17-9
S-17-81	Buf	W	20-14	D-12-93	Phila	L	7-10	0-09-11	Buf	L	24-31
0-07-84	Buf	W	27-17	N-10-96	Phila	L	17-24	D-13-15	Phila	W	23-20
0-27-85	Phila	W	21-17	S-26-99	Buf	L	0-26				
D-27-87	Phila	W	17-7	S-28-03	Buf	W	23-13				

Carolina Panthers			Overall: 7-5-0 Home: 4-3-0 At Lincoln Financial Field: 3-3				Away: 3-2-0 Playoffs: 0-1 At Bank of America Stadium: 3-2				
<u>Date</u>	<u>Site</u>	Result	Score	<u>Date</u>	<u>Site</u>	<u>Result</u>	Score	<u>Date</u>	<u>Site</u>	<u>Result</u>	Score
0-27-96	Phila	W	20-9	0-17-04	Phila	W	30-8	N-10-14	Phila	W	45-21
N-07-99	Car	L	7-33	D-04-06	Phila	W	27-24	0-25-15	Car	L	16-27
N-30-03	Car	W	25-16	S-13-09	Car	W	38-10	0-12-17	Car	W	28-23
J-18-04	c Phila	L	3-14	N-26-12	Phila	L	22-30	0-21-18	Phila	L	17-21



		Chica Bea			15-30-1 ln Financ		e: 8-13-1 : 2-2	Away: 7- At Soldie	-17-0 er Field: (Playoffs: 6-8	3-1
<u>Date</u>	<u>Site</u>	Result	Score	<u>Date</u>	<u>Site</u>	<u>Result</u>	Score	<u>Date</u>	<u>Site</u>	<u>Result</u>	Score
N-12-33	Phila	Τ	3-3	N-05-61	Phila	W	16-14	S-12-94	Phila	W	30-22
0-13-35	Phila	L	0-39	0-27-63	Chi	L	7-16	D-24-95	Chi	L	14-20
S-27-36	Phila	L	0-17	0-20-68	Phila	L	16-29	0-17-99	Chi	W	20-16
N-22-36	Phila	L	7-28	S-27-70	Chi	L	16-20	0-22-00	Phila	W	13-9
0-02-38	Phila	L	6-28	D-10-72	Phila	L	12-21	J-19-02	d Chi	W	33-19
N-19-39	Chi	L	14-27	S-28-75	Chi	L	13-15	N-03-02	Chi*	W	19-13
N-30-41	Phila	L	14-49	D-23-79	f Phila	W	27-17	0-03-04	Chi	W	19-9
0-25-42	Chi	L	14-45	0-26-80	Phila	W	17-14	0-21-07	Phila	L	16-19
0-17-43	Chi	L	21-48	0-23-83	Phila	L	6-7	S-28-08	Chi	L	20-24
N-26-44	Phila	L	7-28	N-13-83	Chi	L	14-17	N-22-09	Chi	W	24-20
0-20-46	Chi	L	14-21	S-14-86	Chi	L	(OT) 10-13	N-28-10	Chi	L	26-31
0-12-47	Chi	L	7-40	0-04-87	Phila	L	3-35	N-07-11	Phila	L	24-30
0-24-48	Phila	W	12-7	D-31-88	d Chi	L	12-20	D-22-13	Phila	W	54-11
0-16-49	Chi	L	21-38	0-02-89	Chi	L	13-27	S-19-16	Chi	W	29-14
D-11-55	Chi	L	10-17	0-10-93	Phila	L	6-17	N-26-17	Phila	W	31-3
								J-06-19	Chi	W	16-15

*Game played in Champaign, IL

11	B	Cincin Beng		Overall: 3	· ·	Home: ial Field: 0		Away: 0-4		Playofi adium: 0	
<u>Date</u>	<u>Site</u>	<u>Result</u>	Score	<u>Date</u>	<u>Site</u>	<u>Result</u>	Score	<u>Date</u>	<u>Site</u>	Result	Score
S-19-71	Cin	L	14-37	N-17-91	Phila	W	17-10	N-16-08	Cin	Τ	(OT) 13-13
D-07-75	Phila	L	0-31	D-24-94	Cin	L	30-33	D-13-12	Phila	L	13-34
0-28-79	Cin	L	13-37	N-30-97	Phila	W	44-42	D-4-16	Cin	L	14-32
N-21-82	Phila	L	14-18	D-24-00	Phila	W	16-7				
S-11-88	Phila	L	24-28	J-02-05	Phila	L	10-38				

Cleveland Browns			verall: 17-31-1 Home: 10-13-0 t Lincoln Financial Field: 2-0			Away: 7-18-1 Playoffs: 0-0 At FirstEnergy Stadium: 3-0						
	<u>Date</u>	<u>Site</u>	<u>Result</u>	Score	<u>Date</u>	<u>Site</u>	<u>Result</u>	Score	<u>Date</u>	<u>Site</u>	<u>Result</u>	<u>Score</u>
	S-16-50	Phila	L	10-35	D-07-58	Phila	L	14-21	D-17-67	Phila	W	28-24
	D-03-50	Cle	L	7-13	N-08-59	Cle	L	7-28	N-24-68	Cle	L	13-47
	N-11-51	Cle	L	17-20	D-13-59	Phila	L	21-28	S-21-69	Phila	L	20-27
	D-16-51	Phila	L	9-24	S-25-60	Phila	L	24-41	S-24-72	Phila	L	17-27
	0-19-52	Phila	L	7-49	0-23-60	Cle	W	31-29	N-14-76	Cle	L	3-24
	N-23-52	Cle	W	28-20	S-17-61	Phila	W	27-20	N-04-79	Phila	L	19-24
	0-10-53	Cle	L	13-37	N-19-61	Cle	L	24-45	S-19-82	Cle	W	24-21
	D-13-53	Phila	W	42-27	S-30-62	Phila	W	35-7	0-16-88	Cle	L	3-19
	S-26-54	Phila	W	28-10	N-04-62	Cle	Τ	14-14	N-10-91	Cle	W	32-30
	N-21-54	Cle	L	0-6	0-20-63	Cle	L	7-37	N-13-94	Phila	L	7-26
	0-09-55	Cle	L	17-21	N-03-63	Phila	L	17-23	D-10-00	Cle	W	35-24
	N-13-55	Phila	W	33-17	S-27-64	Phila	L	20-28	0-24-04	Cle	W	(OT) 34-31
	N-18-56	Phila	L	0-16	N-29-64	Cle	L	24-38	D-15-08	Phila	W	30-10
	D-02-56	Cle	L	14-17	0-03-65	Phila	L	17-35	S-9-12	Cle	W	17-16
	0-13-57	Cle	L	7-24	N-07-65	Cle	L	34-38	S-11-16	Phila	W	29-10
	0-20-57	Phila	W	17-7	N-13-66	Cle	L	7-27				
	N-23-58	Cle	L	14-28	D-11-66	Phila	W	33-21				



		Dall Cowb		Overall: At Lincol		Home:	28-30-0 5-10	Away: 24		Playof : 6-5	fs: 1-3
Date	Site	Result	Score	Date	Site	Result	Score	Date	Site	Result	Score
S-30-60	—— Dal	W	27-25	J-11-81	c Phila	W	20-7	N-05-00	—— Phila	W	(OT) 16-13
0-22-61	Dal	W	43-7	N-01-81	Phila	L	14-17	S-30-01	Phila	W	40-18
N-26-61	Phila	W	35-13	D-13-81	Dal	L	10-21	N-18-01	Dal	W	36-3
0-14-62	Dal	L	19-41	D-26-82	Dal	W	24-20	S-22-02	Phila	W	44-13
N-25-62	Phila	W	28-14	0-16-83	Dal	L	7-37	D-21-02	Dal	W	27-3
0-06-63	Phila	W	24-21	N-06-83	Phila	L	20-27	0-12-03	Dal	L	21-23
N-17-63	Dal	L	20-27	S-16-84	Dal	L	17-23	D-07-03	Phila	W	36-10
N-15-64	Dal	W	17-14	D-02-84	Phila	L	10-26	N-15-04	Dal	W	49-21
D-06-64	Phila	W	24-14	0-20-85	Phila	W	16-14	D-19-04	Phila	W	12-7
0-10-65	Dal	W	35-24	N-24-85	Dal	L	17-34	0-09-05	Dal	L	10-33
D-05-65	Phila	L	19-21	0-19-86	Phila	L	14-17	N-14-05	Phila	L	20-21
0-09-66	Dal	L	7-56	D-14-86	Dal	W	23-21	0-08-06	Phila	W	38-24
D-06-66	Phila	W	24-23	0-11-87	Dal	L	22-41	D-25-06	Dal	W	23-7
0-29-67	Phila	W	21-14	0-25-87	Phila	W	37-20	N-04-07	Phila	L	17-38
D-10-67	Dal	L	17-38	0-23-88	Phila	W	24-23	D-16-07	Dal	W	10-6
S-29-68	Phila	L	13-45	D-18-88	Dal	W	23-7	S-15-08	Dal	L	37-41
0-13-68	Dal	L	14-34	N-23-89	Dal	W	27-0	D-28-08	Phila	W	44-6
0-05-69	Phila	L	7-38	D-10-89	Phila	W	20-10	N-08-09	Phila	L	16-20
0-19-69	Dal	L	14-49	0-28-90	Dal	W	21-20	J-03-10	Dal	L	0-24
S-20-70	Phila	L	7-17	D-23-90	Phila	W	17-3	I	w Dal	L	14-34
N-01-70	Dal	L	17-21	S-15-91	Dal	W	24-0	D-12-10	Dal	W	30-27
S-26-71	Phila	L	7-42	D-15-91	Phila	L	13-25	J-02-11	Phila	L	13-14
N-14-71	Dal	L	7-20	0-05-92	Phila	W	31-7	0-30-11	Phila	W	34-7
S-17-72	Dal	L	6-28	N-01-92	Dal	L	10-20	D-24-11	Dal	W	20-7
N-19-72	Phila	L	7-28	J-10-93	d Dal	L	10-34	N-11-12	Phila	L	23-38
0-28-73	Phila	W	30-16	0-31-93	Phila	L	10-23	D-2-12	Dal	L	33-38
N-18-73	Dal	L	10-31	D-06-93	Dal	L	17-23	0-20-13	Phila	L	3-17
S-23-74	Phila	W	13-10	0-16-94	Dal	L	13-24	D-29-13	Dal	W	24-22
0-20-74	Dal	L	24-31	D-04-94	Phila	L	19-31	N-27-14	Dal	W	33-10
0-26-75	Phila	L	17-20	N-06-95	Dal	L	12-34	D-14-14	Phila	L	27-38
N-23-75	Dal	L	17-27	D-10-95	Phila	W	20-17	S-20-15	Phila	L	10-20
S-12-76	Dal	L	7-27	J-07-96	d Dal	L	11-30	N-8-15	Dal	W	(OT) 33-27
D-05-76	Phila	L	7-26	S-30-96	Phila	L	19-23	0-30-16	Dal	L	(OT) 23-29
0-23-77	Phila	L	10-16	N-03-96	Dal	W	31-21	J-1-17	Phila	W	27-13
D-04-77	Dal	L	14-24	S-15-97	Dal	L	20-21	N-19-17	Dal	W	37-9
0-22-78	Dal	L	7-14	0-26-97	Phila	W	13-12	D-31-17	Phila	L	0-6
D-10-78	Phila	L	13-31	N-02-98	Phila	L	0-34	N-11-18	Phila	L	20-27
N-12-79	Dal	W	31-21	D-20-98	Dal	L	9-13	D-9-18	Dal	L	(OT) 23-29
D-08-79	Phila	L	17-24	0-10-99	Phila	W	13-10				
0-19-80	Phila	W	17-10	D-12-99	Dal	L	10-20				
D-21-80	Dal	L	27-35	S-03-00	Dal	W	41-14				
		Denv	/Ar	0	0		/ 1 0	A 0	/ 0	DI (1	f- 0 0
	C.S.	Bron		Overall: At Lincol		Home: ial Field: 2		Away: 2- At Bronc		Playoff ım at Mil	e High: 0-2
Date	Site	Result	Score	Date	Site	Result	Score	Date	Site	Result	Score
 0-31-71	—— Phila	W	17-16	0-29-89	Den	W	28-24	D-27-09	—— Phila	W	30-27
D-14-75	Den	L	10-25	S-20-92	Phila	W	30-0	S-29-13	Den	L	20-52
S-07-80	Phila	W	27-6	N-12-95	Phila	W	31-13	N-5-17	Phila	W	51-23
S-18-83	Den	W	13-10	0-04-98	Den	L	16-41			÷ •	- : - :
S-21-86	Phila	L	7-33	0-30-05	Den	L	21-49				
				I				I			



		Detr	oit	Overall:			e: 10-9-0	Away: 7		Playoff	s: 1-0
153		Lior	าร	At Linco	ln Financ	ial Field	: 2-1	At Ford	Field: 2-2		
<u>Date</u>	Site	Result	Score	<u>Date</u>	<u>Site</u>	Result	Score	<u>Date</u>	<u>Site</u>	Result	Score
0-18-33	Phila	L	0-25	D-05-54	Det	Т	13-13	D-30-95		W	58-37
0-14-34	Phila	L	0-10	N-10-57	Phila	L	16-27	S-15-96	Phila	W	24-17
S-20-35	Det	L	0-35	0-16-60	Phila	W	28-10	N-08-98	Phila	W	10-9
0-11-36	Phila	L	0-23	D-17-61	Det	W	27-24	S-26-04	Det	W	30-13
D-04-38	Det	W	21-7	D-19-65	Phila	L	28-35	S-23-07	Phila	W	56-21
N-17-40	Phila	L	0-21	N-28-68	Det	W	12-0	S-19-10	Det	W	35-32
N-16-41	Det	L	17-21	D-05-71	Det	W	23-20	0-14-12	Phila	L	(OT) 23-26
N-21-43	Pit	W	35-34	D-15-74	Phila	W	28-17	D-8-13	Phila	W	34-20
0-14-45	Det	L	24-28	0-02-77	Det	L	13-17	N-26-15	Det	L	14-45
D-12-48	Phila	W	45-21	D-02-79	Phila	W	44-7	0-9-16	Det	L	23-24
0-03-49	Det	W	22-14	N-04-84	Det	Τ	(OT) 23-23				
N-18-51	Phila	L	10-28	N-16-86	Phila	L	11-13				
Note: fran	ichise in l	Portsmouth	orior to 193	4 and known	as the Sp	artans					
		Green	Bay	Overall:	16-28-0	Hom	e: 11-11-0	Away: 5	-17-0	Playoff	s: 2-1
	フト	Pack	_	At Linco	ln Financ	ial Field	: 4-3	-	oeau Field	_	
<u>Date</u>	Site	<u>Result</u>	Score	<u>Date</u>	Site	Result	Score	<u>Date</u>	<u>Site</u>	Result	Score
0-29-33	GB	L	9-35	D-26-60	c Phila	W	17-13	S-07-97	Phila	W	10-9
D-03-33	Phila	L	0-10	N-11-62	Phila	L	0-49	N-29-98	GB	L	16-24
S-16-34	GB	L	6-19	S-15-68	GB	L	13-30	S-17-00	GB	L	3-6
D-08-35	Phila	L	6-13	0-25-70	Mil	L	17-30	N-10-03	GB	W	17-14
N-14-37	Mil	L	7-37	D-01-74	Phila	W	36-14	J-11-04	d Phila	W (OT) 20-17
N-12-39	Phila	L	16-23	0-17-76	GB	L	13-28	D-05-04	Phila	W	47-17
S-15-40	GB	L	20-27	N-05-78	Phila	W	10-3	N-27-05	Phila	W	19-14
N-29-42	Phila	L	0-7	N-25-79	GB	W	21-10	0-02-06	Phila	W	31-9
D-05-43	Phila	L	28-38	0-18-87	GB	L	(OT) 10-16	S-09-07	GB	L	13-16
0-13-46	Phila	L	7-19	D-16-90	Phila	W	31-0	S-12-10	Phila	L	20-27
D-14-47	Phila	W	28-14	S-01-91	GB	W	20-3	J-9-11	w Phila	L	16-21
0-14-51	GB	L	24-37	N-15-92	Mil	L	24-27	N-10-13	GB	W	27-13
N-02-52	Mil	L	10-12	S-12-93	GB	W	20-17	N-16-14	GB	L	20-53
0-30-54	Phila	L	14-37	S-18-94	Phila	W	13-7	N-28-16	Phila	L	13-27
0-26-58	GB	L	35-38	S-09-96	GB	L	13-39				
		Hous	ton	Overall:	F 0 0	Ham	- 2 0 0	A	0.0	Dlaweff	- 0 0
*		Texa			ln Financ		e: 3-0-0 : 2-0	Away: 2 At NRG	Stadium:	Playoff 2-0	5: 0-0
Date	Site	Result	Score	Date	Site	Result	Score	Date	Site	Result	Score
S-29-02	<u>Dite</u> Phila	W	35-17	D-02-10	<u>Bite</u> Phila	W	34-24	D-23-18	<u>BKC</u> Phila	W	32-30
S-10-06	Hou	W	24-10	N-02-14	Hou	W	31-21				02 00
7		Indiana	nolis -	Overall:	10 10 0	Usus	o. / F.O.	Away: 4	5.0	Diagraff	6. 0 0
		Coli			ln Financ		e: 6-5-0 : 2-0		-ວ-ບ s Oil Stadi	Playoff um: 1-0	5: U-U
Date	Site	<u>Result</u>	Score	Date	Site	Result	Score	Date Date	Site	Result	Score
0-15-50	Bal	W	24-14	0-01-78	<u>Bal</u>	W	17-14	N-21-99	<u>onto</u> Phila	L	17-44
N-15-53	Phila	W	45-14	N-15-81	Phila	W	38-13	N-10-02	Phila	L	13-35
N-21-65	Bal	L	24-34	0-30-83	Phila	L	21-22	N-26-06	Ind	L	21-45
S-24-67	Phila	L	6-38	0-14-84	Phila	W	16-7	N-07-10	Phila	W	26-24
0-13-69	Bal	L	20-24	S-30-90	Phila	L	23-24	S-15-14	Ind	W	30-27
D-06-70	Bal	L	10-29	D-13-93	Ind	W	20-10	S-23-18	Phila	W	20-16
S-29-74	Phila	W	30-10	D-05-96	Ind	L	10-37	2 20 10		••	20 10
, , -		•••	20 10	1 - 00 /0			10 07	1			

Note: franchise in Baltimore prior to 1984





Jacksonville Jaguars

Overall: 3-3-0 **Home:** 1-1-0 At Lincoln Financial Field: 1-1

Away: 2-2-0

Playoffs: 0-0 At TIAA Bank Field: 1-2

<u>Date</u>	Site	Result	Score
0-12-97	Jax	L	21-38
0-06-02	lax	1	25-28

<u>Date</u>	<u>Site</u>	<u>Result</u>	Score
0-29-06	Phila	L	6-13
S_26_10	lav	\٨/	28-3

Date Site **Result** Score S-7-14 Phila 34-17 W 0-28-18 Jax W 24-18



Kansas City Chiefs

Overall: 4-4-0 Home: 1-2-0 At Lincoln Financial Field: 1-2

Away: 3-2-0 Playoffs: 0-0 At Arrowhead Stadium: 3-2

Daguila Cita

<u>Date</u>	<u>Site</u>	<u>Result</u>	Score
0-22-72	KC	W	21-20
0-11-92	KC	L	17-24
S-27-98	Phila	L	21-24

<u>Site</u>	<u>Result</u>	<u>Score</u>
KC	W	23-10
KC	W	37-31
Phila	W	34-14
	KC KC	KC W

-0

24-14

<u>.</u>	Date	Site	Resutt	<u> 3001 e</u>
)	S-19-13	Phila	L	16-26
	S-17-17	KC	L	20-27



Los Angeles Chargers

Overall: 5-7-0	Home: 3-2
At Lincoln Financial	Field: 1-1

Away: 2-5-0	Playoffs: 0-0
At Dignity Health	n Sports Park: 1-0

<u>Site</u>	<u>Result</u>	<u>Score</u>
SD	W	13-7
SD	L	21-22
SD	L	14-20
Phila	W	23-7
	SD SD SD	SD W SD L SD L

Score **Date** Site Result N-05-89 SD L 17-20 S-17-95 Phila L 21-27 10-13 0 - 18 - 98SD L

W

Date	Site	Result	<u>Score</u>
0-23-05	Phila	W	20-17
N-15-09	SD	L	23-31
S-15-13	Phila	L	30-33
0-1-17	LA	W	26-24



Los Angeles

Overall: 22-19-1 Home: 15-8-0 At Lincoln Financial Field: 2-0

Phila

Playoffs: 1-2 **Away:** 7-11-1

At I A Memorial Coliseum: 2-5

Rams			At Lincoth	rmand	cial Field: Z	-0	At L.A. Memoriat Cotiseum: 2-5					
<u>Date</u>	<u>Site</u>	<u>Result</u>	<u>Score</u>	<u>Date</u>	<u>Site</u>	<u>Result</u>	<u>Score</u>	<u>Date</u>	<u>Site</u>	<u>Result</u>	<u>Score</u>	
S-21-37	Phila	L	3-21	S-29-57	LA	L	13-17	S-23-90	LA	W	27-21	
D-03-39	Col. Spring	gs,CO L	13-35	N-22-59	Phila	W	23-20	0-29-95	Phila	W	20-9	
S-22-40	Clev	L	13-21	N-08-64	LA	L	10-20	D-03-98	Phila	W	17-14	
S-20-42	Akron	L	14-24	N-12-67	LA	L	17-33	J-02-00	Phila	W	38-31	
D-10-44	Phila	W	26-13	N-16-69	Phila	L	17-23	S-09-01	Phila	L	(OT) 17-20	
0-28-45	Phila	W	28-14	0-15-72	Phila	L	3-34	J-27-02	c StL	L	24-29	
S-29-46	LA	W	25-14	N-03-75	Phila	L	3-42	D-01-02	Phila	W	10-3	
0-26-47	Phila	W	14-7	S-25-77	LA	L	0-20	D-27-04	StL	L	7-20	
0-03-48	LA	T	28-28	S-03-78	Phila	L	14-16	D-18-05	StL	W	17-16	
N-06-49	Phila	W	38-14	D-04-83	Phila	W	13-9	S-07-08	Phila	W	38-3	
D-18-49	c LA	W	14-0	S-15-85	Phila	L	6-17	S-11-11	StL	W	31-13	
0-07-50	Phila	W	56-20	S-28-86	Phila	W	34-20	0-05-14	Phila	W	34-28	
N-27-55	Phila	L	21-23	N-06-88	Phila	W	30-24	D-11-17	LA	W	43-35	
S-30-56	LA	L	7-27	D-31-89 w	Phila	L	7-21	D-16-18	LA	W	30-23	

Note: franchise in Cleveland prior to 1946, Los Angeles from 1946-94 and St. Louis from 1995-2015 c - NFL Championship in 1949, NFC Championship in 2002

D-09-01

1	
7	
200	

Miami **Dolphins**

Overall: 6-8-0 Home: 4-3-0 At Lincoln Financial Field: 1-1

Away: 2-5-0	Playoffs: 0-0
At Hard Rock St	adium· 2-2

<u>Date</u>	Site	Result	Score	Date	<u>Site</u>	<u>Result</u>	Score	<u>Date</u>	<u>Site</u>	Result	Score
N-08-70	Phila	W	24-17	D-13-87	Phila	L	10-28	D-15-03	Mia	W	34-27
0-12-75	Mia	L	16-24	D-09-90	Mia	L	(OT) 20-23	N-18-07	Phila	W	17-7
S-24-78	Phila	W	17-3	N-14-93	Phila	L	14-19	D-11-11	Mia	W	26-10
N-30-81	Mia	L	10-13	0-20-96	Phila	W	35-28	N-15-15	Phila	L	19-20
N-11-84	Mia	L	23-24	0-24-99	Mia	L	13-16				



		Minne: Vikin			verall: 14-14-0 Home: 10-7-0 t Lincoln Financial Field: 4-2				Away: 4-7-0 Playoffs: 4-0 At U.S. Bank Stadium: 0-0			
<u>Date</u>	<u>Site</u>	Result	Score	Date	<u>Site</u>	Result	Score	<u>Date</u>	<u>Site</u>	Result	Score	
0-28-62	Min	L	21-31	0-18-81	Min	L	23-35	N-11-01	Phila	W	48-17	
D-16-63	Phila	L	13-34	S-09-84	Phila	W	19-17	S-20-04	Phila	W	27-16	
D-15-68	Phila	L	17-24	D-01-85	Phila	L	23-28	J-16-05	d Phila	W	27-14	
0-10-71	Phila	L	0-13	D-22-85	Min	W	37-35	0-28-07	Min	W	23-16	
0-21-73	Min	L	21-28	S-25-88	Min	L	21-23	J-04-09	w Min	W	26-14	
0-24-76	Phila	L	12-31	N-19-89	Phila	W	10-9	D-28-10	Phila	L	14-24	
D-03-78	Min	L	27-28	0-15-90	Phila	W	32-24	D-15-13	Min	L	30-48	
S-14-80	Min	W	42-7	D-06-92	Phila	W	28-17	0-23-16	Phila	W	21-10	
J-03-81	d Phila	W	31-16	S-28-97	Min	L	19-28	J-21-18	Phila	W	38-7	
				I				0-07-18	Phila	L	21-23	
New England Patriots Overall: 8-6-0 At Lincoln Fina						Home:		Away: 3- At Gillett		Playoffs: m: 1-1	1-1	
Date	<u>Site</u>	Result	Score	Date	<u>Site</u>	Result	Score	<u>Date</u>	<u>Site</u>	Result	Score	
N-04-73	Phila	W	24-23	N-29-87	NE	W ((OT) 34-31	N-25-07	NE	L	28-31	
N-27-77	NE	L	6-14	N-04-90	Phila	W	48-20	N-27-11	Phila	L	20-38	
0-08-78	NE	L	14-24	D-19-99	Phila	W	24-9	D-06-15	NE	W	35-28	
S-13-81	Phila	W	13-3	S-14-03	Phila	L	10-31	F-04-18	s Min	W	41-33	
D-09-84	Phila	W	27-17	F-06-05	s Jax	L	21-24					

	Saints				: 17-15-0 oln Financ		e: 9-4-0 : 2-2	Away: 8-11-0 Playoffs: 1-2 At Mercedes-Benz Superdome: 8-7			
<u>Date</u>	<u>Site</u>	Result	<u>Score</u>	Date	<u>Site</u>	<u>Result</u>	Score	<u>Date</u>	<u>Site</u>	<u>Result</u>	<u>Score</u>
N-05-67	NO	L	24-31	N-09-80	NO	W	34-21	0-01-95	NO	W	15-10
N-19-67	Phila	W	48-21	0-11-81	NO	W	31-14	S-24-00	NO	W	21-7
D-08-68	Phila	W	29-17	D-11-83	Phila	L	(OT) 17-20	N-23-03	Phila	W	33-20
0-26-69	Phila	W	13-10	0-06-85	NO	L	21-23	0-16-06	NO	L	24-27
N-30-69	NO	L	17-26	S-20-87	Phila	W	27-17	J-13-07	d NO	L	24-27
0-29-72	NO	L	3-21	D-18-89	NO	L	20-30	D-23-07	NO	W	38-23
0-27-74	NO	L	10-14	0-13-91	Phila	L	6-13	S-20-09	Phila	L	22-48
N-06-77	Phila	W	28-7	S-06-92	Phila	W	15-13	N-05-12	NO	L	13-28
S-17-78	NO	W	24-17	J-03-93	w NO	W	36-20	J-04-14	w Phila	L	24-26
S-16-79	NO	W	26-14	D-26-93	Phila	W	37-26	0-11-15	Phila	W	39-17
								N-18-18	NO	L	48-7
				•			'	J-13-19	NO	L	14-20



П
п
 п
п
п
п

New York Giants

Overall: 86-86-2 **Home:** 47-38-1 **At Lincoln Financial Field:** 11-6

Away: 39-48-1 Playoffs: 2-2 At MetLife Stadium: 7-2

		Gian	ts	At Lilico	uii Filialic	iat Fiett	1: 11-0	At Meth	ie Staulu	111: /-2	
Date	Site	Result	Score	ı Date	Site	Result	Score) Date	Site	Result	Score
0-15-33	NY		0-56	0-18-64	NY	W	23-17	D-01-96	<u>Phila</u>	W	24-0
D-10-33	Phila	Ĺ	14-20	S-26-65	Phila	Ë	14-16	A-31-97	NY	Ë	17-31
0-28-34	NY	Ĺ	0-17	0-17-65	NY	Ĺ	27-35	D-07-97	Phila	Ĺ	21-31
D-03-34	Phila	W	6-0	S-25-66	Phila	W	35-17	N-22-98	NY	Ĺ	0-20
N-24-35	NY	Ë	0-10	0-23-66	NY	W	31-3	D-27-98	Phila	Ĺ	10-21
D-01-35	Phila	Ĺ	14-21	N-26-67	NY	Ľ	7-44	0-03-99	NY	Ĺ	15-16
S-13-36	Phila	W	10-7	S-22-68	Phila	Ĺ	25-34	0-31-99	Phila	Ĺ	(OT) 17-23
0-25-36	NY	Ë	17-21	N-17-68	NY	Ĺ	6-7	S-10-00	Phila	Ĺ	18-33
0-03-37	Phila	Ĺ	7-16	N-02-69	NY	W	23-20	0-29-00	NY	Ĺ	7-24
0-17-37	NY	Ĺ	0-21	0-11-70	NY	Ĺ	23-30	J-07-01	d NY	Ē	10-20
S-25-38	Phila	W	14-10	N-23-70	Phila	W	23-20	0-22-01	NY	W	10-9
0-16-38	NY	L	7-17	0-24-71	Phila	W	23-7	D-30-01	Phila	W	24-21
S-24-39	Phila	L	3-13	D-19-71	NY	W	41-28	0-28-02	Phila	W	17-3
0-15-39	NY	L	10-27	0-02-72	Phila	L	12-27	D-28-02	NY	L	(OT) 7-10
S-28-40	Phila	L	14-20	N-26-72	NY	L	10-62	0-19-03	NY	W	14-10
0-13-40	NY	L	7-17	S-23-73	NY	Τ	23-23	N-16-03	Phila	W	28-10
S-13-41	Phila	L	0-24	N-25-73	Phila	W	20-16	S-12-04	Phila	W	31-17
0-12-41	NY	L	0-16	0-13-74	Phila	W	35-7	N-28-04	NY	W	27-6
0-11-42	NY	L	17-35	D-08-74	New Ha	aven W	20-7	N-20-05	NY	L	17-27
N-08-42	Phila	L	0-14	S-21-75	Phila	L	14-23	D-11-05	Phila	L	(OT) 23-26
0-09-43	Phila	W	28-14	N-16-75	NY	W	13-10	S-17-06	Phila	L	(OT) 23-30
0-24-43	NY	L	14-42	S-19-76	Phila	W	20-7	D-17-06	NY	W	36-22
0-29-44	NY	W	24-17	0-31-76	NY	W	10-0	J-07-07		W	23-20
N-12-44	Phila	T	21-21	0-09-77	NY	W	28-10	S-30-07	NY	L	3-16
N-11-45	Phila	W	38-17	D-11-77	Phila	W	17-14	D-09-07	Phila	Ļ	13-16
D-02-45	NY	L	21-28	N-19-78	NY	W	19-17	N-09-08	Phila	L	31-36
N-03-46	Phila	W	24-14	D-17-78	Phila	W	20-3	D-07-08	NY	W	20-14
N-10-46 O-05-47	NY	L \^/	17-45	S-02-79 S-23-79	Phila	W	23-17 17-13	J-11-09	d NY	W	23-11
N-09-47	Phila NY	W W	23-0 41-24	S-23-79 S-22-80	NY Phila	W W	35-3	N-1-09 D-13-09	Phila NY	W W	40-17 45-38
0-10-48	Phila	W	41-24	0-12-80	NY	W	31-16	N-21-10	Phila	W	27-17
N-07-48	NY	W	35-14	S-06-81	NY	W	24-10	D-19-10	NY	W	38-31
D-04-49	NY	W	24-3	N-22-81	Phila	L	10-20	S-25-11	Phila	L	16-29
D-11-49	Phila	W	17-3	D-27-81		ī	21-27	N-20-11	NY	W	17-10
N-26-50	NY	Ë	3-7	D-11-82	NY	Ĺ	7-23	S-30-12	Phila	W	19-17
D-10-50	Phila	Ē	7-9	J-22-83	Phila	Ĺ	24-26	D-30-12	NY	Ĺ	7-42
0-21-51	NY	L	24-26	0-09-83	NY	W	17-13	0-06-13	NY	W	36-21
D-09-51	Phila	L	7-23	N-20-83	Phila	L	0-23	0-27-13	Phila	L	7-15
0-04-52	Phila	L	7-31	S-02-84	NY	L	27-28	0-12-14	Phila	W	27-0
0-26-52	NY	W	14-10	0-21-84	Phila	W	24-10	D-28-14	NY	W	34-26
N-08-53	Phila	W	30-7	S-08-85	NY	L	0-21	0-19-15	Phila	W	27-7
N-29-53	NY	L	28-37	S-29-85	Phila	L	(OT) 10-16	J-3-16	NY	W	35-30
N-14-54	NY	L	14-27	0-12-86	NY	L	3-35	N-6-16	NY	L	23-28
D-12-54	Phila	W	29-14	N-09-86	Phila	L	14-17	D-22-16	Phila	W	24-19
S-24-55	Phila	W	27-17	N-15-87	Phila	L	17-20	S-24-17	Phila	W	27-24
N-20-55	NY	L	7-31	D-06-87	NY	L	(OT) 20-23	D-17-17	NY	W	34-29
0-28-56	NY	L	3-20	0-10-88	Phila	W	24-13	0-11-18	NY District	W	34-13
D-15-56	Phila	L	7-21	N-20-88	NY	W	(OT) 23-17	N-25-18	Phila	W	25-22
0-05-57 N-17-57	Phila NY	L L	20-24 0-13	0-08-89 D-03-89	Phila NY	W W	21-19 24-17				
0-05-58	Phila	W	27-24	S-09-90	NY	L	20-27				
N-30-58	NY	L	10-24	N-25-90	Phila	W	31-13				
0-04-59	Phila	W	49-21	N-04-91	Phila	W	30-7				
0-18-59	NY	Ľ	7-24	D-08-91	NY	W	19-14				
N-20-60	NY	W	17-10	N-22-92	NY	W	47-34				
N-27-60	Phila	W	31-23	D-27-92	Phila	W	20-10				
N-12-61	NY	L	21-38	0-17-93	NY	L	10-21				
D-10-61	Phila	L	24-28	N-21-93	Phila	L	3-7				
S-23-62	Phila	L	13-29	S-04-94	NY	L	23-28				
N-18-62	NY	L	14-19	D-18-94	Phila	L	13-16				
S-29-63	Phila	L	14-37	0-15-95	NY	W	17-14				
N-10-63	NY	L	14-42	N-19-95	Phila	W	28-19				
S-13-64	Phila	W	38-7	0-13-96	NY	W	19-10				



	_													
NEW 1		New Y	'ork	Overall:	10-0	Home	· : 5-0	Away: 5-	0	Playoffs:	: 0-0			
		Jet	S	At Lincol	n Financ	ial Field:	2-0	At MetLif	e Stadiu	ı m: 1-0				
Date	Site	Result	Score	Date	Site	Result	Score	Date	Site	Result	Score			
D-09-73	Phila	W	24-23	0-03-93	NY	W	35-30	D-18-11	Phila	W	45-19			
D-18-77	Phila	W	27-0	D-14-96	NY	W	21-20	S-27-15	NY	W	24-17			
N-12-78	Phila	W	17-9	0-26-03	Phila	W	24-17							
D-20-87	NY	W	38-27	0-14-07	NY	W	16-9							
RAID	and a													
RAID O.	W.	0akla	and	Overall:			: 5-2-0	Away: 2-4	4-0	Playoffs:	0-1			
		Raide	ers	At Lincol	At Lincoln Financial Field: 2-0				At O.Co Coliseum: 1-3					
Date	Site	Result	Score	ı <u>Date</u>	Site	Result	Score	Date	Site	Result	Score			
0-17-71	Oak	L	10-34	N-30-86	LA	W	(OT) 33-27	0-28-01	Phila	L	10-20			
N-21-76	Phila	L	7-26	0-22-89	Phila	W	10-7	S-25-05	Phila	W	23-20			
N-23-80	Phila	W	10-7	N-08-92	Phila	W	31-10	0-18-09	Oak	L	9-13			
J-25-81	s NO	L	10-27	S-24-95	0ak	L	17-48	N-03-13	Oak	W	49-20			
								D-25-17	Phila	W	19-10			
Note: fra	nchise in (Dakland prio	r to 1982 an	d Los Angel	es from 19	982-95								
		Dittch	ırab	0	/0.00.0		0/ 0 0	A	00.4	DI	1.0			
Steelers		Pittsbu		Overall:			: 26-8-2	Away: 22		Playoffs:	1-0			
		Steel	ers	At Lincol	n Financ	ial Field:	2-0	At Heinz	Field: U-	2				
<u>Date</u>	<u>Site</u>	<u>Result</u>	<u>Score</u>	<u>Date</u>	<u>Site</u>	<u>Result</u>	<u>Score</u>	<u>Date</u>	<u>Site</u>	<u>Result</u>	Score			
N-19-33	Phila	W	25-6	N-28-48	Phila	W	17-0	0-06-62	Pit	L	7-13			
S-26-34	Pit	W	17-0	0-30-49	Pit	W	38-7	D-09-62	Phila	L	17-26			
0-07-34	Phila	L	7-9	N-27-49	Phila	W	34-17	S-15-63	Phila	T	21-21			
S-13-35	Phila	L	7-17	0-22-50	Pit	W	17-10	D-01-63	Pit	T	20-20			

Steelers	Steelers				n Financ	ial Field: 2		At Heinz Field: 0-2				
<u>Date</u>	Site R	<u>Result</u>	Score	<u>Date</u>	<u>Site</u>	<u>Result</u>	<u>Score</u>	<u>Date</u>	<u>Site</u>	<u>Result</u>	Score	
N-19-33	Phila	W	25-6	N-28-48	Phila	W	17-0	0-06-62	Pit	L	7-13	
S-26-34	Pit	W	17-0	0-30-49	Pit	W	38-7	D-09-62	Phila	L	17-26	
0-07-34	Phila	L	7-9	N-27-49	Phila	W	34-17	S-15-63	Phila	T	21-21	
S-13-35	Phila	L	7-17	0-22-50	Pit	W	17-10	D-01-63	Pit	T	20-20	
0-09-35	Pit	W	17-6	N-05-50	Phila	L	7-9	0-04-64	Phila	W	21-7	
0-14-36	Pit	L	0-17	N-04-51	Pit	W	34-13	0-25-64	Pit	W	34-10	
N-05-36	Johnstown,PA	L	0-6	N-25-51	Phila	L	13-17	0-24-65	Phila	L	14-20	
S-05-37	Pit	L	14-27	S-28-52	Pit	W	31-25	D-12-65	Pit	W	47-13	
0-31-37	Pit	L	7-16	0-12-52	Phila	W	26-21	0-16-66	Pit	W	31-14	
S-16-38	Buffalo	W	27-7	0-17-53	Phila	W	23-17	D-04-66	Phila	W	27-23	
N-20-38	Charleston,WV	W	14-7	N-01-53	Pit	W	35-7	0-01-67	Phila	W	34-24	
N-23-39	Phila	W	17-14	0-09-54	Phila	W	24-22	0-27-68	Pit	L	3-6	
N-26-39	Pit	L	12-24	0-23-54	Pit	L	7-17	S-28-69	Phila	W	41-27	
N-10-40	Pit	L	3-7	0-15-55	Pit	L	7-13	D-20-70	Phila	W	30-20	
N-28-40	Phila	W	7-0	0-30-55	Phila	W	24-0	N-03-74	Pit	L	0-27	
S-21-41	Pit	W	10-7	0-14-56	Pit	W	35-21	S-30-79	Phila	W	17-14	
N-09-41	Phila	Т	7-7	N-11-56	Phila	W	14-7	N-13-88	Pit	W	27-26	
S-13-42	Pit	W	24-14	0-27-57	Pit	L	0-6	S-22-91	Phila	W	23-14	
0-18-42	Phila	L	0-14	D-01-57	Phila	W	7-6	D-11-94	Pit	L	3-14	
N-04-45	Pit	W	45-3	0-12-58	Pit	L	3-24	N-23-97	Phila	W	23-20	
N-18-45	Phila	W	30-6	N-09-58	Phila	L	24-31	N-12-00	Pit	W	(OT) 26-23	
N-17-46	Pit	L	7-10	0-11-59	Phila	W	28-24	N-07-04	Pit	L	3-27	
D-01-46	Phila	W	10-7	N-29-59	Pit	L	0-31	S-21-08	Phila	W	15-6	
0-19-47	Pit	L	24-35	N-06-60	Phila	W	34-7	0-7-12	Pit	L	14-16	
N-30-47	Phila	W	21-0	D-11-60	Pit	L	21-27	S-25-16	Phila	W	34-3	
D-21-47	d Pit	W	21-0	0-08-61	Phila	W	21-16					
0-31-48	Pit	W	34-7	D-03-61	Pit	W	35-24					

Note: Steelers known as Pirates prior to 1941

Note: franchise in Houston prior to 1997 and known as the Oilers prior to 1999



		San Fra 49e			: 13-19-1 oln Financ		e: 5-10-1 : 3-2	Away: 8-9-0 Playoffs: 0-1 At Levi's Stadium: 0-1			
Date	Site	Result	Score	<u>Date</u>	<u>Site</u>	Result	Score	<u>Date</u>	Site	Result	Score
0-06-51	Phila	W	21-14	N-30-75	Phila	W	27-17	D-22-01	SF	L	3-13
S-27-53	SF	L	21-31	S-03-83	SF	W	22-17	N-25-02	SF	W	38-17
N-25-56	Phila	Т	10-10	S-23-84	Phila	L	9-21	D-21-03	Phila		(OT) 28-31
0-19-58	Phila	L	24-30	N-03-85	SF	L	13-24	S-18-05	Phila	W	42-3
S-27-59	SF	L	14-24	S-24-89	Phila	L	28-38	S-24-06	SF	W	38-24
S-20-64	Phila	L	24-28	0-27-91	Phila	L	7-23	0-12-08	SF	W	40-26
N-20-66	SF	W	35-34	N-29-92	SF	L	14-20	D-20-09	Phila	W	27-13
0-15-67	Phila	L	27-28	J-03-94	SF	W	(OT) 37-34	0-10-10	SF	W	27-24
D-21-69	SF	L	13-14	0-02-94	SF	W	40-8	0-02-11	Phila	L	23-24
0-03-71	Phila	L	3-31	D-29-96		L	0-14	S-28-14	SF	L	21-26
D-02-73	SF	L	28-38	N-10-97	Phila	L	14-24	0-29-17	Phila	W	33-10
		Seat	tle	Overall:	7_9_0	Home	2: 2-4-0	Δway: 5-	5_N	Playoff	c. N_N
					ln Financ			Away: 5-5-0 Playoffs: 0-0 At CenturyLink Field: 2-3			
		Seaha	IWKS	At Lines		iat i iota		At outla	. <i>y</i> =	ota: 2 0	
<u>Date</u>	<u>Site</u>	Result	<u>Score</u>	<u>Date</u>	<u>Site</u>	Result	<u>Score</u>	<u>Date</u>	<u>Site</u>	<u>Result</u>	<u>Score</u>
D-12-76	Phila	W	27-10	D-03-95	Sea	L	14-26	D-02-07	Phila	L	24-28
N-02-80	Sea	W	27-20	S-06-98	Phila	L	0-38	N-02-08	Sea	W	26-7
N-23-86	Sea	L	20-24	S-23-01	Sea	W	27-3	D-01-11	Sea	L	14-31
S-10-89	Phila	W	31-7	D-08-02	Sea	W	27-20	D-07-14	Phila	L	14-24
D-13-92	Sea	W ((OT) 20-17	D-05-05	Phila	L	0-42	N-20-16	Sea	L	15-26
								D-03-17	Sea	L	10-24
516		Tampa	a Bav	Overall	10-9-0	Home	e: 6-5-0	Away: 4-	4 -0	Playoff	s: 2-2
		Buccar	_		oln Financ			Away: 4-4-0 Playoffs: 2-2 At Raymond James Stadium: 3-2			
Date	Site	<u>Result</u>	Score	<u>Date</u>	<u>Site</u>	Result	Score	<u>Date</u>	<u>Site</u>	<u>Result</u>	Score
S-18-77	Phila	W	13-3	D-31-00	w Phila	W	21-3	0-11-09	Phila	W	33-14
D-29-79	d TB	L	17-24	J-06-02	TB	W	17-13	D-09-12	TB	W	23-21
0-25-81	Phila	W	20-10	J-12-02	w Phila	W	31-9	0-13-13	TB	W	31-20
S-04-88	TB	W	41-14	0-20-02	Phila	W	20-10	N-22-15	Phila	L	17-45
0-06-91	TB	L	13-14	J-19-03	c Phila	L	10-27	S-16-18	TB	L	21-27
S-03-95	Phila	L	6-21	S-08-03	Phila	L	0-17				
S-19-99	Phila	L	5-19	0-22-06	TB	L	21-23				
	5	-									
		Tenne		Overall			e: 4-2-0	Away: 3-		Playoff	s: 0-0
4		Tita	ns	At Linco	oln Financ	ial Field	: 1-1	At Nissa	n Stadiur	n: 0-3	
Date	<u>Site</u>	Result	Score	<u>Date</u>	Site	Result	Score	<u>Date</u>	Site	Result	Score
N-12-72	Hou	W	18-17	D-02-91	Hou	W	13-6	N-19-06	Phila	L	13-31
D-16-79	Hou	W	26-20	0-24-94	Phila	W	21-6	0-24-10	Ten	L	19-37
D-19-82	Phila	W	35-14	D-03-00	Phila	L	13-15	N-23-14	Phila	W	43-24
0-02-88	Phila	W	32-23	S-08-02	Ten	L	24-27	S-30-18	Ten	L	(OT) 23-26



Washington		ngton	Overall:	78-86-6	Home	e: 40-42-3	Away: 38	-44-3	Playoffs: 0-1		
4		Redsl	kins	At Linco	ln Financ	ial Field	: 9-7	At FedEx	Field: 13	1-9	
Date	Site	Result	Score	<u>Date</u>	Site	Result	Score	Date	Site	Result	Score
0-21-34	Bos	L	0-6	0-13-63	Was	W	37-24	S-30-91	Was	L	0-23
N-18-34	Phila	L	7-14	N-24-63	Phila	L	10-13	D-22-91	Phila	W	24-22
N-03-35	Bos	W	7-6	0-11-64	Was	L	20-35	0-18-92	Was	L	12-16
S-20-36	Phila	L	3-26	N-01-64	Phila	L	10-21	D-20-92	Phila	W	17-13
0-18-36 0-10-37	Bos Was	L W	7-17 14-0	0-31-65 N-14-65	Was Phila	L W	21-23 21-14	S-19-93 N-28-93	Phila Was	W W	34-31 17-14
0-10-37	vvas Phila	L	7-10	0-30-66	Phila	VV L	13-27	0-09-94	vvas Phila	W	21-17
S-11-38	Phila	L	23-26	D-18-66	Was	W	37-28	0-30-94	Was	W	31-29
0-23-38	Was	Ĺ	14-20	S-17-67	Phila	W	35-24	0-08-95	Phila	W	(OT) 37-34
S-17-39	Phila	L	0-7	D-03-67	Was	Т	35-35	N-26-95	Was	W	14-7
N-05-39	Was	L	6-7	0-06-68	Was	L	14-17	S-01-96	Was	W	17-14
0-20-40	Phila	L	17-34	N-10-68	Phila	L	10-16	N-17-96	Phila	L	21-26
D-01-40	Was	L	6-13	N-09-69	Was	Т	28-28	0-05-97	Phila	W	24-10
0-19-41	Phila	L	17-21	D-07-69	Phila	L	29-34	D-21-97	Was	L	32-35
D-07-41	Was	L	14-20	0-04-70	Phila	L	21-33	0-11-98	Phila	W	17-12
0-04-42	Phila	L	10-14	D-13-70	Was	L	6-24	N-15-98	Was	L	3-28
N-01-42 N-07-43	Was Phila	L T	27-30 14-14	N-07-71 N-28-71	Was Phila	T L	7-7 13-20	N-14-99 N-28-99	Phila Was	W L	35-28 (OT) 17-20
N-28-43	Was	W	27-14	0-08-72	Was	L	0-14	0-08-00	Phila	L	14-17
0-08-44	Phila	T	31-31	D-03-72	Phila	L	7-23	N-26-00	Was	W	23-20
N-19-44	Was	W	37-7	S-30-73	Phila	L	7-28	N-25-01	Phila	L	3-13
0-21-45	Was	Ĺ	14-24	D-16-73	Was	L	20-38	D-16-01	Was	W	20-6
N-24-45	Phila	W	16-0	N-10-74	Phila	L	20-27	S-16-02	Was	W	37-7
0-27-46	Was	W	28-24	N-24-74	Was	L	7-26	D-15-02	Phila	W	34-21
N-24-46	Phila	L	10-27	0-05-75	Phila	W	26-10	0-05-03	Phila	W	27-25
S-28-47	Phila	W	45-42	D-21-75	Was	W	26-3	D-27-03	Was	W	31-7
N-02-47	Was	W	38-14	S-27-76	Phila	L	(OT) 17-20	N-21-04	Phila	W	28-6
0-17-48	Was	W	45-0	N-28-76	Was	L	0-24	D-12-04	Was	W	17-14
N-21-48	Phila	W	42-21	0-30-77	Was	L	17-23	N-06-05	Was	L	10-17
0-23-49 N-13-49	Phila Was	W W	49-14 44-21	N-13-77 S-10-78	Phila Was	L L	14-17 30-35	J-01-06 N-12-06	Phila Phila	L W	20-31 27-3
0-29-50	Phila	W	35-3	0-15-78	Phila	W	17-10	D-10-06	Was	W	21-19
N-12-50	Was	W	33-0	0-13-76	Phila	W	28-17	S-17-07	Phila	L	12-20
0-28-51	Phila	Ľ	23-27	0-21-79	Was	Ľ	7-17	N-11-07	Was	W	33-25
D-02-51	Was	W	35-21	0-05-80	Phila	W	24-14	0-5-08	Phila	L	17-23
N-09-52	Phila	W	38-20	N-16-80	Was	W	24-0	D-21-08	Was	L	3-10
D-14-52	Was	L	21-27	S-27-81	Phila	W	36-13	0-26-09	Was	W	27-17
0-02-53	Phila	T	21-21	D-06-81	Was	L	13-15	N-29-09	Phila	W	27-24
D-06-53	Was	L	0-10	S-12-82	Phila	L	(OT) 34-37	0-3-10	Phila	L	12-17
0-17-54	Was	W	49-21	N-28-82	Was	L	9-13	N-15-10	Was	W	59-28
N-28-54	Phila	W	41-33	S-11-83	Phila	L	13-23	0-16-11	Was	W	20-13
0-01-55 N 0/ 55	Phila	L	30-31	N-27-83	Was	L	24-28	J-01-12	Phila	W	34-10 6-31
N-06-55 O-06-56	Was Phila	L W	21-34 13-9	S-30-84 N-18-84	Was Phila	L W	0-20 16-10	N-18-12 D-23-12	Was Phila	L	20-27
D-09-56	Was	L	17-19	S-22-85	Was	W	19-6	S-09-13	Was	L W	33-27
N-24-57	Phila	W	21-12	D-08-85	Phila	L	12-17	N-17-13	Phila	W	24-16
D-08-57	Was	Ľ	7-42	S-07-86	Was	Ĺ	14-41	S-21-14	Phila	W	37-34
S-28-58	Phila	Ĺ	14-24	D-21-86	Phila	L	14-21	D-20-14	Was	L	24-27
D-14-58	Was	Ĺ	0-20	S-13-87	Was	Ĺ	24-34	0-4-15	Was	Ĺ	20-23
N-01-59	Phila	W	30-23	N-08-87	Phila	W	31-27	D-26-15	Phila	L	24-38
D-06-59	Was	W	34-14	S-19-88	Was	L	10-17	0-16-16	Was	L	20-27
N-13-60	Phila	W	19-13	D-04-88	Phila	L	19-20	D-11-16	Phila	L	22-27
D-18-60	Was	W	38-28	S-17-89	Was	W	42-37	S-10-17	Was	W	30-17
S-24-61	Phila	W	14-7	N-12-89	Phila	L	3-10	0-23-17	Phila	W	34-24
0-29-61	Was	W	27-24	0-21-90	Was	L	7-13	D-03-18	Phila	W	28-13
0-21-62	Phila	L \\/	21-27	N-12-90	Phila f Phila	W	28-14	D-30-18	Was	W	24-0
D-02-62	Was	W	37-14	J-05-91	f Phila	L	6-20	l			

Note: franchise in Boston prior to 1937

1933 EAGLES STATISTICS



Q1 Q2 Q3 Q4 OT Pts 6 14 28 29 0 77

38 29 19 72 0 158

Record: 3-5-1 4th in Eastern Head Coach: Lud Wray									
0-15	L	0-56	at NY Giants	NA					
0-18	L	0-25	Portsmouth Spartans	1,750					
0-29	L	9-35	at Green Bay	3,007					
N-05	W	6-0	at Cincinnati Reds	NA					
N-12	Τ	3-3	Chicago Bears	17,850					
N-19	W	25-6	Pittsburgh	6,000					
N-26	W	20-3	Cincinnati Reds	NA					
D-03	L	0-10	Green Bay	9,500					
D-10	L	14-20	NY Giants	18,000					

D 10 L 14 20 111	Oldino	10,000
TEAM STATS	EAGLES	<u>OPP</u>
Total First Downs	76	86
Rushing	na	na
Passing	na	na
Penalty	na	na
3rd Down: Made/Att	na	na
3rd Down Pct.	na	na
4th Down: Made/Att	na	na
4th Down Pct.	na	na
Possession Avg.	na	na
Total Net Yards	1781	2314
Avg. Per Game	197.9	257.1
Total Plays	503	484
Avg. Per Play	3.5	4.8
Net Yards Rushing	1103	1083
Avg. Per Game	122.6	120.3
Total Rushes	354	308
Net Yards Passing	657	1223
Avg. Per Game	73.0	135.9
Sacked/Yards Lost	na	na
Gross Yards	na	na
Att./Completions	149/40	176/63
Completion Pct.	26.8	35.8
Had Intercepted	34	19
Punts/Average	na	na
Net Punting Avg.	na	na
Penalties/Yards	na	na
Fumbles/Ball Lost	na	na
Touchdowns	11	21
Rushing	6	11
Passing	4	8
Returns	1	2

Rushing	No.	<u>Yds</u>	Avg	Lg	TD
Hanson	133	475	3.6	na	3
Roberts	91	261	2.9	na	1
Russell	32	96	3.0	na	0
Woodruff	22	74	3.4	na	1
Lackman	17	59	3.5	na	0
Davis	15	57	3.8	na	1
Kirkman	22	43	2.0	na	0
Thornton	5	14	2.8	na	0
Whire	8	14	1.8	na	0
Prisco	7	6	0.9	na	0
O'Boyle	2	4	2.0	na	0
Eagles	354	1103	3.1	na	6
Opponents	308	1083	3.5	na	11

Receiving	No.	Yds	Avg	<u>Lg</u>	TD
Hanson	10	186	18.6	na	1
Carter	5	109	21.8	na	2
Kirkman	4	84	21.0	na	1
Davis	4	50	12.5	na	0
Woodruff	3	57	19.0	na	0
Kenneally	2	37	18.5	na	0
Thornton	2	14	7.0	na	0
Prisco	2	7	3.5	na	0
Fencl	1	20	20.0	20	0
Lainhart	1	20	20.0	20	0
Whire	1	15	15.0	15	0
Rowan	1	12	12.0	12	0
Felber	1	8	8.0	8	0
Roberts	1	6	6.0	6	0
Steinbach	1	5	5.0	5	0
Eagles	40	657	16.4	na	4
Opponents	63	1223	19.4	na	8

	<u>Scoring</u> Hanson	<u>TD</u> 4	Ru 3	<u>Pa</u>	<u>Rt</u> 0	PAT	10	2Pt 0	<u>Pts</u> 24
	Carter	2	0	2	0	1/1	0/0	0	13
	Woodruff	2	1	0	1			0	12
	Davis	1	1	0	0	3/3	0/0	0	9
	Kirkman	1	0	1	0	2/2	0/0	0	8
-	Roberts	1	1	0	0			0	6
	Turnbow	0	0	0	0	0/0	1/1	0	3
	Team (safety)	0	0	0	0			0	2
	Eagles	11	6	4	1	6/11	1/1	0	77
	Onnononte	21	11	Ω	2	14/20	5/5	n	15Ω

Score By Periods
Eagles

Opponents

Passing	Att	Cmp	Yds	Cmp%	Yds/Att	TD	TD%	Int	Int%	Lg	Sk/Lost	Rat
Kirkman	73	22	354	30.1	4.85	2	2.7	13	17.8	na	na	17.0
Hanson	28	7	50	25.0	1.79	0	0.0	4	14.3	na	na	0.0
Thornton	13	2	52	15.4	4.00	0	0.0	4	30.8	na	na	4.2
Roberts	10	4	97	40.0	9.70	1	10.0	3	30.0	na	na	69.6
Russell	8	2	32	25.0	4.00	0	0.0	2	25.0	na	na	4.2
Davis	6	2	62	33.3	10.33	1	16.7	3	50.0	na	na	72.9
Whire	5	1	10	20.0	2.00	0	0.0	2	40.0	10	na	0.0
O'Boyle	2	0	0	0.0	0.00	0	0.0	1	50.0	0	na	0.0
Prisco	2	0	0	0.0	0.00	0	0.0	0	0.0	0	na	39.6
Lackman	1	0	0	0.0	0.00	0	0.0	1	100.0	0	na	0.0
Woodruff	1	0	0	0.0	0.00	0	0.0	1	100.0	0	na	0.0
Eagles	149	40	657	26.8	4.41	4	2.7	34	22.8	na	na	14.8
Opponents	176	63	1223	35.8	6.95	8	4.5	19	10.8	na	na	36.4



			3rd in Eastern d Wray	
S-16	L	6-19	at Green Bay	5,000
S-26	W	17-0	at Pittsburgh	NA
0-07	L	7-9	Pittsburgh	NA
0-14	L	0-10	Detroit	9,860
0-21	L	0-6	at Boston Redskins	10,344
0-28	L	0-17	at NY Giants	NA
N-06	W	64-0	Cincinnati Reds	NA
N-11	L	7-10	Brooklyn Dodgers	NA
N-18	L	7-14	Boston Redskins	8,500
N-25	W	13-0	at Brooklyn Dodgers	NA
D-02	W	6-0	NY Giants	12,471

TEAM STATS	EAGLES	OPP
Total First Downs	85	72
Rushing	na	na
Passing	na	na
Penalty	na	na
3rd Down: Made/Att	na	na
3rd Down Pct.	na	na
4th Down: Made/Att	na	na
4th Down Pct.	na	na
Possession Avg.	na	na
Total Net Yards	2482	2223
Avg. Per Game	225.6	202.1
Total Plays	623	546
Avg. Per Play	4.0	4.1
Net Yards Rushing	1876	1658
Avg. Per Game	170.5	150.7
Total Rushes	460	411
Net Yards Passing	576	545
Avg. Per Game	52.4	49.5
Sacked/Yards Lost	na	na
Gross Yards	na	na
Att./Completions	163/48	135/41
Completion Pct.	29.4	30.4
Had Intercepted	23	22
Punts/Average	na	na
Net Punting Avg.	na	na
Penalties/Yards	na	na
Fumbles/Ball Lost	na	na
Touchdowns	19	10
Rushing	11	9
Passing	7	1
Returns	1	0

Rushing	No.	Yds	Avg	Lg	TD
Hanson	146	805	5.5	na	7
Ellstrom	72	287	4.0	na	1
Storm	81	281	3.5	na	2
Leonard	55	207	3.8	na	1
Matesic	63	181	2.9	na	0
Weiner	9	37	4.1	na	0
Roberts	10	28	2.8	na	0
Knapper	10	19	1.9	na	0
Kirkman	6	12	2.0	na	0
Lackman	4	9	2.3	na	0
Kavel	2	5	2.5	na	0
Pilconis	1	5	5.0	5	0
Johnson	1	0	0.0	0	0
Eagles	460	1876	4.1	na	11
Opponents	411	1658	4.0	na	9

Receiving	No.	<u>Yds</u>	Avg	<u>Lg</u>	TD
Carter	16	238	14.9	na	4
Kirkman	8	114	14.3	na	1
Storm	5	34	6.8	na	0
Hanson	5	22	4.4	na	0
Lackman	4	83	20.8	na	0
Matesic	3	38	12.7	na	1
Leonard	3	7	2.3	na	0
Ellstrom	1	18	18.0	18	0
Kenneally	1	12	12.0	12	0
Gonya	1	4	4.0	4t	1
Pilconis	1	3	3.0	3	0
Eagles	48	576	12.0	na	7
Opponents	38	547	14.4	na	1

Score By Peri Eagles Opponents	<u>ods</u>		Q1 26 16	33 34	38	Q4 30 26		Pts 127 85
Scoring	TD	Ru	Pa	Rt	PAT	F	2Pt	Pts
Hanson	-8	7	0	1	2/2	0/0		50
Carter	4	0	4	0			0	24
Storm	2	2	0	0			0	12
Kirkman	1	0	1	0	5/6	0/	1 0	11
Ellstrom	1	1	0	0	0/1	0/0	0 (6
Gonya	1	0	1	0			0	6
Leonard	1	1	0	0			0	6
_ Matesic	1	0	1	0	0/1	0/0	0 (6
Weiner	0	0	0	0	3/4	1/2	2 0	6
Clark	0	0	0	0	0/1	0/0	0 0	0
Hajek	0	0	0	0	0/0	0/	1 0	0
Eagles	19	11	7	1	10/19	1/4		127
Opponents	10	9	1	0	7/10	6/9	9 0	85

<u>Passing</u>	<u>Att</u>	<u>Cmp</u>	<u>Yds</u>	Cmp%	Yds/Att	TD	TD%	<u>Int</u>	Int%	Lg	Sk/Lost	Rat
Matesic	60	20	278	33.3	4.63	2	3.3	5	8.3	na	na	25.6
Storm	30	8	97	26.7	3.23	0	0.0	6	20.0	na	na	1.0
Kirkman	23	7	38	30.4	1.65	1	4.3	2	8.7	na	na	18.2
Ellstrom	14	3	40	21.4	2.86	1	7.1	5	35.7	na	na	23.8
Hanson	12	4	28	33.3	2.33	0	0.0	2	16.7	na	na	2.8
Leonard	10	2	29	20.0	2.90	0	0.0	0	0.0	na	na	39.6
Knapper	7	0	0	0.0	0.00	0	0.0	3	42.9	0	na	0.0
Weiner	6	3	40	50.0	6.67	2	33.3	0	0.0	na	na	111.1
Barnhart	1	1	4	100.0	4.00	1	100.0	0	0.0	4t	na	122.9
Eagles	163	48	576	29.4	3.53	7	4.3	23	14.1	na	na	16.5
Opponents	135	41	545	30.4	4.04	1	0.7	22	16.3	na	na	7.1



			h in Eastern d Wray	
S-13	L	7-17	Pittsburgh	NA
S-20	L	0-35	at Detroit	12,000
0-09	W	17-6	at Pittsburgh	6,271
0-13	L	0-39	Chicago Bears	NA
0-27	L	6-17	at Brooklyn Dodgers	NA
N-03	W	7-6	at Boston Redskins	10,000
N-05	L	0-3	Brooklyn Dodgers	NA
N-10	L	3-12	at Chicago Cardinals	6,000
N-24	L	0-10	at NY Giants	NA
D-01	L	14-21	NY Giants	NA
D-08	L	6-13	Green Bay	4,000

TEAM STATS	EAGLES	OPP
Total First Downs	82	117
Rushing	na	na
Passing	na	na
Penalty	na	na
3rd Down: Made/Att	na	na
3rd Down Pct.	na	na
4th Down: Made/Att	na	na
4th Down Pct.	na	na
Possession Avg.	na	na
Total Net Yards	2003	2667
Avg. Per Game	182.1	242.5
Total Plays	580	611
Avg. Per Play	3.5	4.4
Net Yards Rushing	1054	1697
Avg. Per Game	95.8	154.3
Total Rushes	411	443
Net Yards Passing	823	871
Avg. Per Game	74.8	79.2
Sacked/Yards Lost	na	na
Gross Yards	na	na
Att./Completions	169/46	168/59
Completion Pct.	27.2	35.1
Had Intercepted	30	23
Punts/Average	na	na
Net Punting Avg.	na	na
Penalties/Yards	na	na
Fumbles/Ball Lost	na	na
Touchdowns	8	24
Rushing	2	15
Passing	6	6
Returns	0	3

Rushing	No.	<u>Yds</u>	<u>Avg</u>	<u>Lg</u>	TD
S.Hanson	77	209	2.7	na	0
Weinstock	58	176	3.0	na	0
Leonard	74	171	2.3	na	1
Storm	84	164	2.0	na	0
Matesic	50	138	2.8	na	1
Sebastian	17	76	4.5	na	0
Lackman	22	56	2.5	na	0
Rowe	7	21	3.0	na	0
Carter	7	19	2.7	na	0
Thomason	3	14	4.7	na	0
Manske	3	9	3.0	na	0
Banas	5	3	0.6	na	0
Brian	1	2	2.0	2	0
Kenneally	3	-4	-1.3	na	0
Eagles	411	1054	2.6	na	2
Opponents	443	1697	3.8	na	15

Receiving	No.	Yds	Avg	<u>Lg</u>	TD
Carter	11	260	23.6	na	2
Manske	9	205	22.8	na	4
Weinstock	8	107	13.4	na	0
Lackman	5	49	9.8	na	0
S.Hanson	4	82	20.5	na	0
Storm	3	44	14.7	na	0
Pitts	2	21	10.5	na	0
Sebastian	1	19	19.0	19	0
Robison	1	18	18.0	18	0
Thomason	1	16	16.0	16	0
Campbell	1	2	2.0	2	0
Eagles	46	823	17.9	na	6
Opponents	59	871	14.8	na	6

Opponents	24	15	6	3	17/24	6/7	0	179
Eagles	8	2	6	0	6/8	2/3	0	60
Kirkman	0	0	0	0	1/1	0/0	0	1
Jorgensen	0	0	0	0	1/1	1/1	0	4
Matesic	1	1	0	0			0	6
Leonard	1	1	0	0			0	6
Reese	0	0	0	0	4/5	1/2	0	7
Carter	2	0	2	0			0	12
Manske	4	0	4	0			0	24
Scoring	<u>TD</u>	<u>Ru</u>	<u>Pa</u>	<u>Rt</u>	<u>PAT</u>	FG	2Pt	<u>Pts</u>
Opponents			23	58	30	68	0	179

Score By Periods Eagles

<u>Passing</u>	Att	<u>Cmp</u>	Yds	Cmp%	Yds/Att	TD	TD%	Int	Int%	Lg	Sk/Lost	Rat
Matesic	64	15	284	23.4	4.44	2	3.1	13	20.3	na	na	16.4
Storm	44	15	372	34.1	8.45	3	6.8	10	22.7	na	na	48.9
Leonard	32	11	119	34.4	3.72	0	0.0	3	9.4	na	na	7.2
Rowe	11	1	6	9.1	0.55	0	0.0	2	18.2	6	na	0.0
Kupcinet	5	1	6	20.0	1.20	0	0.0	0	0.0	6	na	39.6
Weinstock	5	1	12	20.0	2.40	0	0.0	1	20.0	12	na	0.0
Sebastian	4	0	0	0.0	0.00	0	0.0	1	25.0	0	na	0.0
Banas	2	0	0	0.0	0.00	0	0.0	0	0.0	0	na	39.6
S.Hanson	1	1	23	100.0	23.00	0	0.0	0	0.0	23	na	118.8
Kirkman	1	1	1	100.0	1.00	1	100.0	0	0.0	1t	na	118.8
Eagles	169	46	823	27.2	4.87	6	3.6	30	17.8	na	na	19.6
Opponents	168	59	871	35.1	5.18	6	3.6	23	13.7	na	na	25.3



			th in Eastern rt Bell	
S-13	W	10-7	NY Giants	20,000
S-20	L	3-26	Boston Redskins	20,000
S-27	L	0-17	Chicago Bears	25,000
0-04	L	0-18	at Brooklyn Dodgers	10,000
0-11	L	0-23	Detroit	15,000
0-14	L	0-17	at Pittsburgh	10,042
0-18	L	7-17	at Boston Redskins	4,000
0-25	L	17-21	at NY Giants	15,000
N-05	L	0-6	Pittsburgh	7,891
			(Johnstown, PA)	
N-08	L	0-13	at Chicago Cardinals	1,500
N-22	L	7-28	Chicago Bears	10,000
N-29	L	7-13	Brooklyn Dodgers	5,000

	, ,	,
TEAM STATS	EAGLES	0PP
Total First Downs	99	132
Rushing	na	na
Passing		na
3	na	
Penalty 3rd Down: Made/Att	na na	na na
3rd Down Pct.		
4th Down: Made/Att	na na	na na
4th Down Pct.		
=	na	na
Possession Avg. Total Net Yards	na 2068	na 2857
	172.3	
Avg. Per Game	643	238.1 615
Total Plays		
Avg. Per Play	3.2 1415	4.6 1973
Net Yards Rushing	1 415 117.9	
Avg. Per Game		164.4
Total Rushes	473	468
Net Yards Passing	603	853
Avg. Per Game	50.3	71.1
Sacked/Yards Lost	na	na
Gross Yards	na 170/20	na 1/7//1
Att./Completions	170/39	147/61
Completion Pct.	22.9	41.5
Had Intercepted	36	15
Punts/Average	na	na
Net Punting Avg.	na	na
Penalties/Yards	na	na
Fumbles/Ball Lost	na	na
Touchdowns	6	26
Rushing	2 3	12
Passing		10
Returns	1	4

	Rushing	No.	Yds	Avg	Lg	TD	Score By Perio	ıds		<u>Q1</u>	Q	2 Q3	Q4	OT	Pts
	Hanson	119	359	3.0	na	1	Eagles	<u> </u>		17	1		17	0	51
	Thomason	109	333	3.1	na	0	Opponents			23	7		52	0	206
)	Smukler	99	321	3.2	na	0									
)	Kusko	49	209	4.3	na	1									
)	Jackson	46	76	1.7	na	0	Scoring	TD	Ru	Pa	Rt	PAT	F	2Pt	Pts
)	Leonard	33	72	2.2	na	0	Reese	0	0	0	0	3/3	2/2		
)	Bassman	4	19	4.8	na	0	Thomason	1	0	0	1	1/1	0/0		
2	Masters	7	18	2.6	na	0	Carter	1	0	1	0	., .	-,	0	
)	Frey	7	8	1.1	na	0	Hanson	1	1	0	0			0	
ן נ	Eagles	473	1415	3.0	na	2	Kusko	1	1	0	0			0	
1	Opponents	468	1973	4.2	na	12	Leonard	1	0	1	0			0	6
2							Pilconis	1	0	1	0			0	1 6
ว ว							Smukler	0	0	0	0	2/2	1/	1 0	
า า	Receiving	No.	Yds	Avg	<u>Lg</u>	TD	Eagles	6	2	3	1	6/6	3/3		
J	Manske	17	325	19.1	na	0	Opponents	26	12	10	4	20/26	10/13	3 0	206
,	Leonard	5	46	9.2	na	1									
	Pilconis	4	51	12.8	na	1									
	Carter	4	42	10.5	na	1									
	Frey	3	65	21.7	na	0									
	Hanson	3	33	11.0	na	0									
	Bassman	2	38	19.0	na	0									
	Mulligan	1	3	3.0	3	0									
ı	Eagles	39	603	15.5	na	3									
	Opponents	61	853	14.0	na	10									

<u>Passing</u>	Att	<u>Cmp</u>	Yds	Cmp%	Yds/Att	TD	TD%	<u>Int</u>	Int%	Lg	Sk/Lost	Rat
Smukler	68	21	345	30.9	5.07	3	4.4	6	8.8	na	na	26.9
Jackson	35	7	80	20.0	2.29	0	0.0	11	31.4	na	na	0.0
Kusko	27	6	108	22.2	4.00	0	0.0	8	29.6	na	na	4.2
Hanson	15	0	0	0.0	0.00	0	0.0	4	26.7	0	na	0.0
Thomason	10	1	11	10.0	1.10	0	0.0	3	30.0	11	na	0.0
Leonard	6	2	45	33.3	7.50	0	0.0	2	33.3	na	na	21.5
Masters	6	1	11	16.7	1.83	0	0.0	1	16.7	11	na	0.0
Bassman	3	1	3	33.3	1.00	0	0.0	1	33.3	3	na	2.8
Manske	0	0	0			0		0		0	na	
Eagles	170	39	603	22.9	3.55	3	1.8	36	21.2	na	na	8.2
Opponents	147	61	853	41.5	5.80	10	6.8	15	10.2	na	na	43.9



			5th in Eastern ert Bell	
S-05	L	14-27	at Pittsburgh	8,588
S-10	L	7-13	Brooklyn Dodgers	5,221
S-21	L	3-21	Cleveland Rams	3,107
S-28	Τ	6-6	Chicago Cardinals	3,912
0-03	L	7-16	NY Giants	4,878
0-10	W	14-0	at Washington	7,320
0-17	L	0-21	at NY Giants	20,089
0-24	L	7-10	Washington	6,580
0-31	L	7-16	at Pittsburgh Pirates	2,772
N-07	W	14-10	at Brooklyn Dodgers	8,373
N-14	L	7-37	at Green Bay	13,340

Rushing	No.	Yds	Avg	<u>Lg</u>	<u>TD</u>
Mortell	100	312	3.1	na	0
Smukler	92	247	2.7	na	1
Keen	34	154	4.5	na	0
Hanson	18	59	3.3	na	1
Masters	9	32	3.6	na	0
Kusko	17	27	1.6	na	0
Pilconis	2	21	10.5	na	0
Baze	3	14	4.7	na	0
Frey	5	11	2.2	na	0
Arnold	5	7	1.4	na	0
Eagles	285	884	3.1	na	2
Opponents	502	1812	3.6	na	6

Score By Perio Eagles Opponents	ods.		Q1 21 35	3 4:	1 0	Q4 34 71	0	Pts 86 177
Scoring	TD	Ru	Pa	Rt	PAT	F	G 2Pt	Pts
Hewitt	5	0	5	0		_	0	30
Carter	3	0	3	0			0	18
Smukler	1	1	0	0	8/9	1/	1 0	17
Hanson	1	1	0	0			0	6
Harper	1	0	0	1			0	6
Pilconis	1	0	0	1			0	6
Reese	0	0	0	0	3/3	0/	0 0	3
Eagles	12	2	8	2	11/12	1/	1 0	86
Opponents	24	6	15	3	18/24	5/	7 0	177

IN-14 L /-3	/ at Green Day	13,340
TEAM STATS Total First Downs	EAGLES 67	<u>OPP</u> 130
Rushing	na	na
Passing Penalty	na	na
3rd Down: Made/At	na • na	na
3rd Down Pct.	t na na	na
4th Down: Made/At		na na
4th Down Pct.	na na	na
Possession Avg.	na	na
Total Net Yards	1766	3150
Avg. Per Game	160.5	286.4
Total Plays	492	698
Avg. Per Play	3.6	4.5
Net Yards Rushing	884	1812
Avg. Per Game	80.4	164.7
Total Rushes	285	502
Net Yards Passing	849	1315
Avg. Per Game	77.2	119.5
Sacked/Yards Los	st na	na
Gross Yards	na	na
Att./Completions	207/63	196/79
Completion Pct.	30.4	40.3
Had Intercepted	24	19
Punts/Average	na	na
Net Punting Avg.	na	na
Penalties/Yards	na	na
Fumbles/Ball Lost	na	na
Touchdowns	12	24
Rushing	2	6
Passing	8	15
Returns	2	3

Receiving	No.	<u>Yds</u>	Avg	<u>Lg</u>	TD
Hewitt	16	197	12.3	na	5
Carter	15	282	18.8	na	3
Arnold	8	142	17.8	na	0
Pilconis	6	59	9.8	na	0
Keen	5	45	9.0	na	0
Masters	4	60	15.0	na	0
Frey	4	19	4.8	na	0
Kusko	2	47	23.5	na	0
Baze	1	2	2.0	2	0
Mortell	1	0	0.0	0	0
Smukler	1	-4	-4.0	-4	0
Eagles	63	849	13.5	na	8
Opponents	79	1315	16.6	na	15

Passing	Att	Cmp	Yds	Cmp%	Yds/Att	TD	TD%	Int	Int%	Lg	Sk/Lost	Rat
Smukler	118	42	432	35.6	3.66	5	4.2	14	11.9	na	na	21.5
Mortell	71	18	320	25.4	4.51	2	2.8	8	11.3	na	na	15.7
Kusko	7	2	11	28.6	1.57	0	0.0	2	28.6	na	na	0.0
Keen	5	1	86	20.0	17.20	1	20.0	0	0.0	na	na	118.8
Baze	3	0	0	0.0	0.00	0	0.0	0	0.0	na	na	39.6
Hanson	2	0	0	0.0	0.00	0	0.0	0	0.0	na	na	39.6
Frey	1	0	0	0.0	0.00	0	0.0	0	0.0	na	na	39.6
Eagles	207	63	849	30.4	4.10	8	3.9	24	11.6	na	na	17.8
Opponents	196	79	1315	40.3	6.71	15	7.7	19	9.7	na	na	49.6

Rushing

Smukler

Mortell

Bukant

Eagles

Opponents

Riffle

102

57

31

1

191

197

42

12

64

97

524

201

178

14

917

1396

41.2

21.1

29.0

100.0

33.5

49.2

No.

<u>Yds</u>

<u>Avg</u>

<u>Lg</u>



			h in Eastern ert Bell	
S-11	L	23-26	Washington	20,000
S-16	W	27-7	at Pittsburgh (Buffalo, NY)	19,749
S-25	W	14-10	NY Giants	20,000
0-02	L	6-28	Chicago Bears	22,245
0-16	L	7-17	at NY Giants	33,187
0-23	L	14-20	at Washington	3,000
0-26	W	7-0	at Chicago Cardinals (Erie, PA)	15,000
N-06	L	7-10	Brooklyn Dodgers	12,000
N-13	L	14-32	at Brooklyn Dodgers	13,052
N-20	W	14-7	Pittsburgh Pirates (Charleston, WV)	6,500
D-04	W	21-7	at Detroit	19,000

TEAM STATS	EAGLES	OPP
Total First Downs	86	146
Rushing	47	89
Passing	30	46
Penalty	9	11
3rd Down: Made/Att	na	na
3rd Down Pct.	na	na
4th Down: Made/Att	na	na
4th Down Pct.	na	na
Possession Avg.	na	na
Total Net Yards	1927	3270
Avg. Per Game	175.2	297.3
Total Plays	537	660
Avg. Per Play	3.6	5.0
Net Yards Rushing	1011	1855
Avg. Per Game	91.9	168.6
Total Rushes	346	463
Net Yards Passing	917	1396
Avg. Per Game	83.4	126.9
Sacked/Yards Lost	na	na
Gross Yards	na	na
Att./Completions	191/64	197/97
Completion Pct.	33.5	49.2
Had Intercepted	19	16
Punts/Average	na	na
Net Punting Avg.	na	na
Penalties/Yards	na	na
Fumbles/Ball Lost	na	na
Touchdowns	22	22
Rushing	2	12
Passing	15	7
Returns	5	3

Smukler	96	313	3.3	na	1	Eagles			31	4	0 56	27	0	154
Mortell	110	296	2.7	na	0	Opponents			28	6	5 39	32	0	164
Riffle	65	227	3.5	na	1									
Bukant	48	119	2.5	na	0	Scoring	TD	Ru	Pa	Rt	PAT	FG	2Pt	Pts
Arnold	19	22	1.2	na	0	Carter	8	0	7	1		<u></u>	0	48
Dow	4	20	5.0	na	0	Arnold	4	0	2	2	3/3	0/1	0	
Keen	3	10	3.3	na	0	Hewitt	4	0	4	0	0,0	0/1	0	24
Cole	1	4	4.0	4	0	Smukler	2	1	0	1	6/6	0/2	-	
Eagles	346	1011	2.9	na	2	Reese	0	0	0	0	10/13		0	
Opponents	463	1855	4.0	na	12	Dow	1	0	1	0	. 0, . 0	., 0	0	6
						Pylman	1	0	0	1			0	6
						Ramsey	1	0	1	0			0	6
Receiving	No.	Yds	Avg	<u>Lg</u>	TD	Riffle	1	1	0	0			0	6
Carter	27	386	14.3	na	7	Burnette LG	0	0	0	0	0/0	0/1	0	0
Hewitt	18	237	13.2	na	4	Eagles	22	2	15	5	19/22	1/9	0	154
Arnold	6	74	12.3	na	2	Opponents	22	12	7	3	17/21	4/4	0	164
Ramsey	5	122	24.4	na	1			* Ор	pon	ents	regist	ered one	safe	ety
Dow	5	88	17.6	na	1									
Cole	2	9	4.5	na	0									
Pylman	1	1	1.0	1	0									
Eagles	64	917	14.3	na	15									
Opponents	97	1396	14.4	na	7									
<u>Passing</u>	Att C	mp Y	ds Cn	n <u>p%</u> Y	'ds/At	t TD TD%	<u>Int</u>		Int ^o	<u>%</u>	<u>Lg</u>	Sk/Lost	<u>(</u>	Rat
<u> </u>	100			/10	г 1		_			0				F1 0

5.14 8

3.53

5.74

14.00

4.80 15

7.09

6

1

7.8

10.5

3.2

0.0

7.9

3.6 16

8

7

4

0

19

7.8

12.3

12.9

0.0

9.9

8.1

na

na

na

na

na

51.3

37.3

22.2

118.8

36.6

50.6

na

na

na

na

na

TD Score By Periods



			T-4th in Eastern ert Bell	
S-17	L	0-7	Washington	33,258
S-24	L	3-13	NY Giants	30,600
0-01	Τ	0-0	Brooklyn Dodgers	1,880
0-15	L	10-27	at NY Giants	34,471
0-22	L	14-23	at Brooklyn Dodgers	13,057
N-05	L	6-7	at Washington	20,444
N-12	L	16-23	Green Bay	23,000
N-19	L	14-27	at Chicago Bears	21,398
N-23	W	17-14	Pittsburgh	20,000
N-26	L	12-24	at Pittsburgh	8,788
D-03	L	13-35	at Cleveland Rams	9,189
			(Col. Springs, CO)	

D-03 L 13-35	at Pittsburgh at Cleveland Rams (Col. Springs, CO)	9,189
TEAM STATS	EAGLES	<u>0PP</u>
Total First Downs	97	107
Rushing	43	63
Passing	44	38
Penalty	10	6
3rd Down: Made/Att	na	na
3rd Down Pct.	na	na
4th Down: Made/Att	na	na
4th Down Pct.	na	na
Possession Avg.	na	na
Total Net Yards	2165	2954
Avg. Per Game	196.8	268.5
Total Plays	596	665
Avg. Per Play	3.6	4.4
Net Yards Rushing	631	1661
Avg. Per Game	57.4	151.0
Total Rushes	329	455
Net Yards Passing	1516	1290
Avg. Per Game	137.8	117.3
Sacked/Yards Lost	na	na
Gross Yards	na	na
Att./Completions	267/119	210/98
Completion Pct.	44.6	46.7
Had Intercepted	22	17

88/39.9

88/34.6

na

14

5

7

28/15

73/39.6

73/34.5

na

25

11

11

3

24/13

Punts/Average

Touchdowns

Rushing

Passing

Returns

Net Punting Avg. Penalties/Yards

Fumbles/Ball Lost

Rushing	No.	<u>Yds</u>	Avg	<u>Lg</u>	TD	Score B	By Peri	ods		<u>Q1</u>	<u>Q2</u>	Q3	<u>Q4</u>)T	<u>Pts</u>
Smukler	45	218	4.8	na	0	Eagles				9	34	16	46	0	105
Murray	49	137	2.8	na	1	Oppone	nts			37	54	48	61	0	200
Bukant	59	136	2.3	na	3										
Mortell	37	88	2.4	na	0	Scoring	l		Ru			<u>AT</u>		2Pt	_
Riffle	18	61	3.4	na	0	Murray		2	1			12	2/4		
Ellis	1	6	6.0	6	0	Bukant		3	3	-	0			0	
Carter	1	4	4.0	4	0	Arnold		2	0		1			0	
Arnold	8	1	0.1	na	0	Carter		2	0		0			0	. –
Hewitt	1	1	1.0	1	0	Reese		0	0			1/1	2/4		
Newton	1	0	0.0	0	0	Hewitt		1	0		0			0	-
Dow	1	-7	-7.0	-7	0	Newton		1	0		0			0	-
O'Brien	108	-14	-0.1	na	1	0'Brien		1	1	-	0			0	
Eagles	329	631	1.9	na	5	Ramsey		1	0		0			0	_
Opponents	455	1661	3.7	na	11	Schmitt	t	1	0	-	1			0	_
-						Eagles		14	5			13	4/8	0	
Receiving	No.	<u>Yds</u>	Avg	Lo	ı TD	Oppone	ents	25	11	11	3 23/	25	9/18	0	200
Ramsey	31	359	11.6	na	1										
Carter	24	292	12.2	na	2	Punting	-		<u>Yds</u>	Av		<u>let</u>	<u>TB</u>	<u>Lg</u>	<u>B</u>
Hewitt	15	243	16.2	na	1	Murray			220	37.		7.0	0	54	0
Arnold	13	207	15.9	na	1	Mortell			907	39.		9.4	0	62	1
Murray	13	144	11.1	na	1	Riffle			683	40.		0.2	0	49	0
Newton	9	123	13.7	na	1	Smukle			483	48.		8.3	0	62	0
Riffle	6	57	9.5	na	0	0'Brien		3	120	40.		0.0	0	64	0
Dow	5	58	11.6	na	0	Arnold		1	42	42.		2.0	0	42	0
Kolberg	3	33	11.0	na	0	<u>Bukant</u>		1	54	54.		4.0	0	54	0
Eagles	119	1516	12.7	na	7	Eagles			509	39.	-	4.6	0	64	1
Opponents	98	1290	13.2	na	11	Oppone	ents	73 2	890	39.	6 3	4.5	0	80	2
Passing	Att (Cmp \	/ds C	mp%	Yds/Att	TD	TD%	Int		Int%	Lg	S	k/Lost		Rat
O'Brien	201	99 13	324	49.3	6.59	6	3.0	17		8.5	na		na		45.3
Mortell	41	12	134	29.3	3.27	1	2.4	0		0.0	na		na		48.8
Smukler	20	7	56	35.0	2.80	0	0.0	4		20.0	na		na		4.2
Riffle	4	1	2	25.0	0.50	0	0.0	1		25.0	na		na		0.0
Bukant	1	0	0	0.0	0.00	0	0.0	0		0.0	na		na		39.6
Hewitt	0	0	0			•		0			na		na		
Eagles	267		516	44.6	5.68		2.6	22		8.2	na		na		37.3
Opponents	210	98 12	290	46.7	6.14	11	5.2	17		8.1	na		na	1	50.3



Q2 Q3 Q4 OT 54 0

6/11

1 211

64 36 0 <u>Pts</u>

111

211

			th in Eastern ert Bell	
S-15	L	20-27	at Green Bay	11,657
S-22	L	13-21	at Cleveland Rams	15,941
S-28	L	14-20	NY Giants	26,431
0-04	L	17-30	at Brooklyn Dodgers	24,008
0-13	L	7-17	at NY Giants	30,317
0-20	L	17-34	Washington	25,062
0-26	L	7-21	Brooklyn Dodgers	6,500
N-10	L	3-7	at Pittsburgh	9,556
N-17	L	0-21	Detroit	6,327
N-28	W	7-0	Pittsburgh	4,200
D-01	L	6-13	at Washington	25,838

2 0 1 2 0 10	at macinington	20,000
TEAM STATS	EAGLES	<u>0PP</u>
Total First Downs	122	115
Rushing	40	77
Passing	72	35
Penalty	10	3
3rd Down: Made/Att	na	na
3rd Down Pct.	na	na
4th Down: Made/Att	na	na
4th Down Pct.	na	na
Possession Avg.	na	na
Total Net Yards	2153	2790
Avg. Per Game	195.7	253.6
Total Plays	679	611
Avg. Per Play	3.2	4.6
Net Yards Rushing	298	1778
Avg. Per Game	27.1	161.6
Total Rushes	317	460
Net Yards Passing	1855	1012
Avg. Per Game	168.6	92.0
Sacked/Yards Lost	na	na
Gross Yards	na	na
Att./Completions	362/152	151/80
Completion Pct.	42.0	53.0
Had Intercepted	20	12
Punts/Average	87/36.5	74/37.6
Net Punting Avg.	87/29.1	76/32.3
Penalties/Yards	na	na
Fumbles/Ball Lost	na	na
Touchdowns	15	28
Rushing	8	18
Passing	6	9
Returns	1	1

Passing

0'Brien

Watkins

Eagles Opponents Att

277

85

362

151

Cmp

124

28

152

Yds

1290

565

1855

1012

Rushing	No.	<u>Yds</u>	Avg	<u>Lg</u>	TD
Riffle	81	238	2.9	na	4
Hackney	32	101	3.2	na	1
Emmons	29	77	2.7	na	1
Cole	26	75	2.9	na	0
Bukant	18	50	2.8	na	1
Arnold	3	9	3.0	na	0
Murray	8	7	0.9	na	0
Schmitt	1	6	6.0	6	0
McDonald	2	-2	-1.0	na	0
Carter	1	-3	-3.0	-3	0
Looney	2	-4	-2.0	na	0
Watkins	14	-76	-5.4	na	0
O'Brien	100	-180	-1.8	na	1
Eagles	317	298	0.9	na	8
Opponents	460	1778	3.9	na	18

No.	Yds	Avg	Lg	TD
58	707	12.2	na	4
17	143	8.4	na	0
14	289	20.6	na	0
12	201	16.8	na	0
12	125	10.4	na	0
8	67	8.4	na	0
8	58	7.3	na	1
7	145	20.7	na	0
6	43	7.2	na	0
3	19	6.3	na	1
2	11	5.5	na	0
	4	2.0	na	0
1	22	22.0	22	0
1	13	13.0	13	0
1	8	8.0	8	0
152	1855	12.2	na	6
80	1012	12.7	na	9
No.	Yds	Avg	Lg	TD
4	92	23.0	51	0
2	10	5.0	6	0
1	15	15.0	15	0
1	12	12.0	12	0
	58 17 14 12 12 8 8 7 6 3 2 2 1 1 1 1 152 80 Mo.	58 707 17 143 14 289 12 201 12 125 8 67 8 58 7 145 6 43 3 19 2 11 2 4 1 22 1 13 1 8 152 1855 80 1012 No. Yds 4 92 2 10 1 15	58 707 12.2 17 143 8.4 14 289 20.6 12 201 16.8 12 125 10.4 8 67 8.4 8 58 7.3 7 145 20.7 6 43 7.2 3 19 6.3 2 11 5.5 2 4 2.0 1 12 22.0 1 13 13.0 1 8 8.0 152 1855 12.2 80 1012 12.7 No. Yds Avg 4 92 23.0 2 10 5.0 1 15.0 15.0	58 707 12.2 na 17 143 8.4 na 14 289 20.6 na 12 201 16.8 na 12 125 10.4 na 8 67 8.4 na 8 58 7.3 na 7 145 20.7 na 6 43 7.2 na 3 19 6.3 na 2 11 5.5 na 2 4 2.0 na 1 22 22.0 22 1 13 13.0 13 1 8 8.0 8 152 1855 12.2 na 80 1012 12.7 na No. 4 92 23.0 51 2 10 5.0 6 1 15 15.0 15

Cmp%	Yds/Att	TD	TD%	Int	Int%	Lg	Sk/Lost	Rat
44.8	4.66	5	1.8	17	6.1	na	na	39.2
32.9	6.65	1	1.2	3	3.5	na	na	46.4
42.0	5.12	6	1.7	20	5.5	na	na	40.9
53.0	6.70	9	6.0	12	7.9	na	na	60.9

10

5

4

0

148

142

1

1

12

20

Bukant

Ramsey

Arnold

Eagles

Cherundolo

Opponents

10.0

5.0

4.0

0.0

12.3

7.1

10 0

5 0

4 0

0 0

0

51 0

45

Scoring	TD	Ru	Pa	Rt	PAT	FG	2Pt	<u>Pts</u>
Looney	5	0	4	1			0	30
Riffle	5	4	1	0			0	30
Emmons	2	1	1	0			0	12
Somers	0	0	0	0	1/1	2/9	0	7
Bukant	1	1	0	0			0	6
Cole	0	0	0	0	3/4	1/1	0	6
Hackney	1	1	0	0			0	6
Murray	0	0	0	0	6/8	0/1	0	6
O'Brien	1	1	0	0			0	6
Watkins	0	0	0	0	2/2	0/0	0	2
Eagles	15	8	6	1	12/15	3/11	0	111

28 18 9 1 23/28

<u>Q1</u>

16

65 46

Score By Periods

Eagles

Opponents

Opponents

Punting	No	Yds	Avq	Net	ТВ	Lg	В
Murray	30	1098	36.6	36.6	0	50	0
Bukant	15	568	37.9	37.9	0	52	0
Riffle	14	479	34.2	34.2	0	48	0
Cole	10	336	33.6	33.6	0	66	0
Kolberg	10	401	40.1	40.1	0	50	0
O'Brien	6	246	41.0	41.0	0	56	0
Watkins	2	45	22.5	22.5	0	35	0
Eagles	87	3173	36.5	29.1	0	66	0
Opponents	74	2781	37.6	32.3	0	85	2



Record: 2-8-1, 4 Head Coach: Gro			Rushing Castiglia	No. 60	<u>Yds</u> 183	<u>Avg</u> 3.1	Lg 47t	<u>TD</u>	Castiglia	TD Ru 4	0 0	PAT		0 24
S-13 L 0-24	NY Giants	25,478	DeSantis Fox	45 21	125 97	2.8 4.6	26 13	0	Basca Humbert	1 1 3 0	0 0 3 0	9/9	., =	0 18 0 18
S -21 W 10-7	at Pittsburgh	12,893	Banta	27	92	3.4	31	1	Krieger	2 0	2 0			0 10
S-27 L 13-24	Brooklyn Dodgers	16,341	Bartholomew	21	69	3.3	10	0	Barnum	0 0	0 0	2/2		0 8
0-12 L 0-16	at NY Giants	30,842	Landsberg	23	69	3.0	33	0	McAfee	1 0	1 0	2/2		0 8
0-19 L 17-21	Washington	19,071	Barnum	35	64	1.8	20	0	Banta	1 1	0 0	,		0 6
0-26 W 21-14	Chicago Cardinals	12,683	Gloden	22	55	2.5	10	0	Cabrelli	1 0	1 0			0 6
N-02 L 6-15	at Brooklyn Dodgers	15,899	Basca	15	44	2.9	18	1	Piro	1 0	1 0		(0 6
N-09 T 7-7	Pittsburgh	15,601	Tomasetti	10	37	3.7	11	0	Thompson	1 0	1 0			0 6
N-16 L 17-21	at Detroit	16,306	Watkins	15	11	0.7	8	0	Tomasetti	1 0	1 0		(0 6
N-30 L 14-49	Chicago Bears	32,608	McAfee	9	6	0.7	3	0	DeSantis	0 0	0 0	1/1		0 1
D-07 L 14-20	at Washington	27,102	Ghecas	2	0	0.0	3	0	Eagles	16 6	10 0	14/14	-, -	0 119
			Conti	1	-1	-1.0	-1	0	Opponents			-	-,	0 218
TEAM STATS	EAGLES	<u>OPP</u>	Thompson	54	-2	-0.0	14	0		* 0pp	onents	registere	d one sa	fety
Total First Downs	128	126	Eagles	360	849	2.4	47t	6						
Rushing	60	72	Opponents	435	1485	3.4	46	12	<u>INTs</u>	No.	Yds	Avg	<u>Lg</u>	TD
Passing	59	47							Basca	3	27	9.0	na	0
Penalty	9	7							Thompson	3	24	8.0	na	0
3rd Down: Made/Att	na	na	Receiving	No.	Yds		<u>Lg</u>	TD	Landsberg	2	45	22.5	na	0
3rd Down Pct.	na	na	Humbert	29	332	11.4	33	3	Graham	2	39	19.5	na	0
4th Down: Made/Att 4th Down Pct.	na	na	Krieger	19	240	12.6	33	2	DeSantis	2 2	37 20	18.5 10.0	na	0 0
Possession Avg.	na	na	Piro	10	141	14.1	26	1	Barnum Feibish	1	9	9.0	na 9	0
Total Net Yards	na 2313	na 2887	Fox	6	71	11.8	21	0	Cemore	1	6	6.0	6	0
Avg. Per Game	210.3	262.5	Tomasetti	5	54	10.8	40t	1	Bartholomew	1	5	5.0	5	0
Total Plays	609	673	Shonk	5 5	52	10.4	14	0	Shonk	1	1	1.0	1	0
Avg. Per Play	3.8	4.3	Landsberg Cabrelli	5 4	51 90	10.2 22.5	19 50	1	Castiglia	1	0	0.0	0	0
Net Yards Rushing	849	1485	DeSantis	4	53	13.3	19	0	Humbert	1	0	0.0	0	0
Avg. Per Game	77.2	135.0	Watkins	4	36	9.0	16	0	Piro	1	0	0.0	0	0
Total Rushes	360	435	Thompson	4	30	7.5	13	1	Eagles	21	213	10.1	na	
Net Yards Passing	1363	1369	Castiglia	4	24	6.0	11	0	Opponents	27	522	19.3	na	2
Avg. Per Game	123.9	124.5	McAfee	3	30	10.0	13	1	••					
Sacked/Yards Lost	na	na			15	5.0	7	0						
Sackeu/Talus Lust	na	Hu	Bartholomew	.1										
Gross Yards	na	na	Bartholomew Basca	3				0	Kickoff Returns	<u>N</u>	lo.	Yds Av	g <u>Lg</u>	TD
			Basca	2	45	22.5	25	0	Kickoff Returns Castiglia	<u>N</u>		Yds Ave 199 28.		TD 0
Gross Yards	na 249/115 46.2	na 238/100 42.0		2 2			25 37			<u> </u>	7		4 72	
Gross Yards Att./Completions Completion Pct. Had Intercepted	na 249/115 46.2 27	na 238/100 42.0 21	Basca Banta	2	45 42	22.5 21.0	25	0	Castiglia	<u> </u>	7 6 3	199 28.4 144 24.1 58 19.3	4 72 0 30 3 24	0 0 0
Gross Yards Att./Completions Completion Pct. Had Intercepted Punts/Average	na 249/115 46.2 27 69/41.0	na 238/100 42.0 21 66/37.0	Basca Banta Ferrante	2 2 2	45 42 22	22.5 21.0 11.0	25 37 12	0	Castiglia DeSantis Barnum Bartholomew	<u>s</u> <u>N</u>	7 6 3 2	199 28.4 144 24.1 58 19.3 56 28.1	4 72 0 30 3 24 0 45	0 0 0 0
Gross Yards Att./Completions Completion Pct. Had Intercepted Punts/Average Net Punting Avg.	na 249/115 46.2 27 69/41.0 69/33.1	na 238/100 42.0 21 66/37.0 68/33.6	Basca Banta Ferrante Gloden	2 2 2 2 1 1	45 42 22 13 11	22.5 21.0 11.0 6.5 11.0 11.0	25 37 12 11 11	0 0 0	Castiglia DeSantis Barnum Bartholomew Landsberg	<u>s N</u>	7 6 3 2 2	199 28.4 144 24.1 58 19.3 56 28.4 49 24.1	4 72 0 30 3 24 0 45 5 38	0 0 0 0
Gross Yards Att./Completions Completion Pct. Had Intercepted Punts/Average Net Punting Avg. Penalties/Yards	na 249/115 46.2 27 69/41.0 69/33.1 54/407	na 238/100 42.0 21 66/37.0 68/33.6 52/495	Basca Banta Ferrante Gloden Barnum	2 2 2 2 1	45 42 22 13 11	22.5 21.0 11.0 6.5 11.0	25 37 12 11 11 11 50	0 0 0 0	Castiglia DeSantis Barnum Bartholomew Landsberg McAfee	<u>s</u> <u>N</u>	7 6 3 2 2 2	199 28.4 144 24.1 58 19.3 56 28.1 49 24.1 64 32.1	4 72 0 30 3 24 0 45 5 38 0 39	0 0 0 0 0
Gross Yards Att./Completions Completion Pct. Had Intercepted Punts/Average Net Punting Avg. Penalties/Yards Fumbles/Ball Lost	na 249/115 46.2 27 69/41.0 69/33.1 54/407 24/15	na 238/100 42.0 21 66/37.0 68/33.6 52/495 21/10	Basca Banta Ferrante Gloden Barnum Hershey	2 2 2 2 1 1	45 42 22 13 11	22.5 21.0 11.0 6.5 11.0 11.0	25 37 12 11 11	0 0 0 0	Castiglia DeSantis Barnum Bartholomew Landsberg McAfee Basca	<u>s</u> <u>N</u>	7 6 3 2 2	199 28.4 144 24.1 58 19.3 56 28.1 49 24.1 64 32.1 22 22.1	4 72 0 30 3 24 0 45 5 38 0 39 0 22	0 0 0 0 0
Gross Yards Att./Completions Completion Pct. Had Intercepted Punts/Average Net Punting Avg. Penalties/Yards Fumbles/Ball Lost Touchdowns	na 249/115 46.2 27 69/41.0 69/33.1 54/407 24/15	na 238/100 42.0 21 66/37.0 68/33.6 52/495 21/10 29	Basca Banta Ferrante Gloden Barnum Hershey Eagles	2 2 2 2 1 1 1	45 42 22 13 11 11 1363	22.5 21.0 11.0 6.5 11.0 11.0	25 37 12 11 11 11 50	0 0 0 0 0	Castiglia DeSantis Barnum Bartholomew Landsberg McAfee Basca Fox	<u>s</u> <u>N</u>	7 6 3 2 2 2 1	199 28.4 144 24.1 58 19.3 56 28.1 49 24.1 64 32.1 22 22.1 16 16.1	4 72 0 30 3 24 0 45 5 38 0 39 0 22 0 16	0 0 0 0 0 0
Gross Yards Att./Completions Completion Pct. Had Intercepted Punts/Average Net Punting Avg. Penalties/Yards Fumbles/Ball Lost Touchdowns Rushing	na 249/115 46.2 27 69/41.0 69/33.1 54/407 24/15 16 6	na 238/100 42.0 21 66/37.0 68/33.6 52/495 21/10 29	Basca Banta Ferrante Gloden Barnum Hershey Eagles	2 2 2 2 1 1 1	45 42 22 13 11 11 1363	22.5 21.0 11.0 6.5 11.0 11.0	25 37 12 11 11 11 50	0 0 0 0 0	Castiglia DeSantis Barnum Bartholomew Landsberg McAfee Basca Fox Ghecas	<u>s</u> <u>N</u>	7 6 3 2 2 2 1 1	199 28. 144 24.1 58 19.3 56 28.1 49 24.1 64 32.1 22 22.1 16 16.1 17 17.1	4 72 0 30 3 24 0 45 5 38 0 39 0 22 0 16 0 17	0 0 0 0 0 0 0
Gross Yards Att./Completions Completion Pct. Had Intercepted Punts/Average Net Punting Avg. Penalties/Yards Fumbles/Ball Lost Touchdowns Rushing Passing	na 249/115 46.2 27 69/41.0 69/33.1 54/407 24/15 16 6 10	na 238/100 42.0 21 66/37.0 68/33.6 52/495 21/10 29 12 14	Basca Banta Ferrante Gloden Barnum Hershey Eagles Opponents	2 2 2 2 1 1 1 115 100	45 42 22 13 11 11 1363 1369	22.5 21.0 11.0 6.5 11.0 11.0	25 37 12 11 11 11 50 71t	0 0 0 0 0 0 10 14	Castiglia DeSantis Barnum Bartholomew Landsberg McAfee Basca Fox Ghecas Hinkle	<u> </u>	7 6 3 2 2 2 2 1 1 1	199 28.4 144 24.1 58 19.3 56 28.1 49 24.1 64 32.1 22 22.1 16 16.1 17 17.1 5 5.1	4 72 0 30 3 24 0 45 5 38 0 39 0 22 0 16 0 17 0 5	0 0 0 0 0 0 0
Gross Yards Att./Completions Completion Pct. Had Intercepted Punts/Average Net Punting Avg. Penalties/Yards Fumbles/Ball Lost Touchdowns Rushing	na 249/115 46.2 27 69/41.0 69/33.1 54/407 24/15 16 6	na 238/100 42.0 21 66/37.0 68/33.6 52/495 21/10 29	Basca Banta Ferrante Gloden Barnum Hershey Eagles Opponents	2 2 2 1 1 115 100	45 42 22 13 11 11 1363 1369	22.5 21.0 11.0 6.5 11.0 11.0 11.9 13.7	25 37 12 11 11 11 50 71t	0 0 0 0 0 10 14	Castiglia DeSantis Barnum Bartholomew Landsberg McAfee Basca Fox Ghecas Hinkle Humbert	<u> </u>	7 6 3 2 2 2 2 1 1 1 1	199 28.4 144 24.1 58 19.3 56 28.1 49 24.1 64 32.1 22 22.1 16 16.1 17 17.1 5 5.1 15 15.1	4 72 0 30 3 24 0 45 5 38 0 39 0 22 0 16 0 17 0 5	0 0 0 0 0 0 0 0
Gross Yards Att./Completions Completion Pct. Had Intercepted Punts/Average Net Punting Avg. Penalties/Yards Fumbles/Ball Lost Touchdowns Rushing Passing	na 249/115 46.2 27 69/41.0 69/33.1 54/407 24/15 16 6 10	na 238/100 42.0 21 66/37.0 68/33.6 52/495 21/10 29 12 14	Basca Banta Ferrante Gloden Barnum Hershey Eagles Opponents Punting Barnum 41	2 2 2 2 1 1 1 115 100 Yds 1788	45 42 22 13 11 11 1363 1369	22.5 21.0 11.0 6.5 11.0 11.0 11.9 13.7	25 37 12 11 11 11 50 71t	0 0 0 0 0 10 14	Castiglia DeSantis Barnum Bartholomew Landsberg McAfee Basca Fox Ghecas Hinkle Humbert Piro	<u> </u>	7 6 3 2 2 2 1 1 1 1 1	199 28.4 144 24.1 58 19.3 56 28.1 49 24.1 64 32.1 22 22.1 16 16.1 17 17.1 5 5.1 15 15.3 33 33.1	4 72 0 30 3 24 0 45 5 38 0 39 0 22 0 16 0 17 0 5 0 15 0 33	0 0 0 0 0 0 0 0
Gross Yards Att./Completions Completion Pct. Had Intercepted Punts/Average Net Punting Avg. Penalties/Yards Fumbles/Ball Lost Touchdowns Rushing Passing	na 249/115 46.2 27 69/41.0 69/33.1 54/407 24/15 16 6 10	na 238/100 42.0 21 66/37.0 68/33.6 52/495 21/10 29 12 14	Basca Banta Ferrante Gloden Barnum Hershey Eagles Opponents Punting Barnum 41 Basca 10	2 2 2 2 1 1 15 100 Yds 1788 348	45 42 22 13 11 11 1363 1369 Avg 43.6 34.8	22.5 21.0 11.0 6.5 11.0 11.9 13.7	25 37 12 11 11 11 50 71t	0 0 0 0 10 14	Castiglia DeSantis Barnum Bartholomew Landsberg McAfee Basca Fox Ghecas Hinkle Humbert Piro Shonk	<u>s</u> <u>N</u>	7 6 3 2 2 2 1 1 1 1 1 1 1	199 28.4 144 24.1 58 19.3 56 28.1 49 24.1 64 32.1 22 22.1 16 16.1 17 17.1 5 5.1 15 15.1 33 33.1 16 16.1	4 72 0 30 3 24 0 45 5 38 0 39 0 22 0 16 0 17 0 5 0 15 0 33 0 16	0 0 0 0 0 0 0 0 0
Gross Yards Att./Completions Completion Pct. Had Intercepted Punts/Average Net Punting Avg. Penalties/Yards Fumbles/Ball Lost Touchdowns Rushing Passing	na 249/115 46.2 27 69/41.0 69/33.1 54/407 24/15 16 6 10	na 238/100 42.0 21 66/37.0 68/33.6 52/495 21/10 29 12 14	Basca Banta Ferrante Gloden Barnum Hershey Eagles Opponents Punting Barnum 41 Basca 10 Banta 9	2 2 2 2 1 1 115 100 Yds 1788 348 412	45 42 22 13 11 11 1363 1369 Avg 43.6 34.8 45.8	22.5 21.0 11.0 6.5 11.0 11.0 11.9 13.7	25 37 12 11 11 11 50 71t	0 0 0 0 10 14	Castiglia DeSantis Barnum Bartholomew Landsberg McAfee Basca Fox Ghecas Hinkle Humbert Piro Shonk Thompson	<u>s</u> <u>N</u>	7 6 3 2 2 2 1 1 1 1 1 1 1 1	199 28.4 144 24.1 58 19.3 56 28.1 49 24.1 64 32.1 22 22.1 16 16.1 17 17.1 5 5.1 15 15.1 33 33.1 16 16.2 23 23.1	4 72 0 30 3 24 0 45 5 38 0 39 0 22 0 16 0 17 0 5 0 15 0 33 0 16 0 23	0 0 0 0 0 0 0 0 0
Gross Yards Att./Completions Completion Pct. Had Intercepted Punts/Average Net Punting Avg. Penalties/Yards Fumbles/Ball Lost Touchdowns Rushing Passing	na 249/115 46.2 27 69/41.0 69/33.1 54/407 24/15 16 6 10	na 238/100 42.0 21 66/37.0 68/33.6 52/495 21/10 29 12 14	Basca Banta Ferrante Gloden Barnum Hershey Eagles Opponents Punting Barnum 41 Basca 10 Banta 9 DeSantis 7	2 2 2 1 1 115 100 Yds 1788 348 412 206	45 42 22 13 11 11 1363 1369 Avg 43.6 34.8 45.8 29.4	22.5 21.0 11.0 6.5 11.0 11.9 13.7 Net TE 42.6 29.6 45.8 29.4	25 37 12 11 11 11 50 71t 3 Lg 2 68 0 45 0 67 0 45	0 0 0 0 0 10 14	Castiglia DeSantis Barnum Bartholomew Landsberg McAfee Basca Fox Ghecas Hinkle Humbert Piro Shonk Thompson Watkins		7 6 3 2 2 2 2 1 1 1 1 1 1 1 1 1 1	199 28.4 144 24.1 58 19.3 56 28.1 49 24.1 64 32.1 22 22.1 16 16.1 17 17.1 5 5.1 15 15.1 33 33.1 16 16.1 23 23.1 17 17.1	4 72 0 30 3 24 0 45 5 38 0 39 0 22 0 16 0 17 0 5 0 15 0 33 0 16 0 23 0 17	0 0 0 0 0 0 0 0 0
Gross Yards Att./Completions Completion Pct. Had Intercepted Punts/Average Net Punting Avg. Penalties/Yards Fumbles/Ball Lost Touchdowns Rushing Passing	na 249/115 46.2 27 69/41.0 69/33.1 54/407 24/15 16 6 10	na 238/100 42.0 21 66/37.0 68/33.6 52/495 21/10 29 12 14 3	Basca Banta Ferrante Gloden Barnum Hershey Eagles Opponents Punting Barnum 41 Basca 10 Banta 9 DeSantis 7 McAfee 1	2 2 2 2 1 1 115 100 Yds 1788 348 412	45 42 22 13 11 11 1363 1369 Avg 43.6 34.8 45.8	22.5 21.0 11.0 6.5 11.0 11.0 11.9 13.7	25 37 12 11 11 11 50 71t 3 2 68 0 45 0 67 0 45	0 0 0 0 10 14	Castiglia DeSantis Barnum Bartholomew Landsberg McAfee Basca Fox Ghecas Hinkle Humbert Piro Shonk Thompson Watkins Eagles		7 6 3 2 2 2 2 1 1 1 1 1 1 1 1 1 1 1 1	199 28.4 144 24.1 58 19.3 56 28.1 49 24.1 64 32.1 22 22.1 16 16.1 17 17.1 5 5.1 15 15.1 33 33.1 16 16.1 23 23.1 17 17.1 734 23.1	4 72 0 30 3 24 0 45 5 38 0 39 0 22 0 16 0 17 0 5 0 5 0 15 0 23 0 17 7 72	0 0 0 0 0 0 0 0 0 0 0
Gross Yards Att./Completions Completion Pct. Had Intercepted Punts/Average Net Punting Avg. Penalties/Yards Fumbles/Ball Lost Touchdowns Rushing Passing Returns	na 249/115 46.2 27 69/41.0 69/33.1 54/407 24/15 16 6 10 0	na 238/100 42.0 21 66/37.0 68/33.6 52/495 21/10 29 12 14 3	Basca Banta Ferrante Gloden Barnum Hershey Eagles Opponents Punting Barnum 41 Basca 10 Banta 9 DeSantis 7 McAfee 1	2 2 2 1 1 115 100 Yds 1788 348 412 206 32	45 42 22 13 11 1363 1369 Avg 43.6 34.8 45.8 29.4 32.0 43.0	22.5 21.0 11.0 6.5 11.0 11.9 13.7 Net TE 42.6 29.6 45.8 29.4 32.0 43.0	25 37 12 11 11 11 50 71t 8 Lg 2 68 0 45 0 67 0 45 0 32	0 0 0 0 0 10 14 <u>B</u> 0 0 0	Castiglia DeSantis Barnum Bartholomew Landsberg McAfee Basca Fox Ghecas Hinkle Humbert Piro Shonk Thompson Watkins		7 6 3 2 2 2 2 1 1 1 1 1 1 1 1 1 1 1 1	199 28.4 144 24.1 58 19.3 56 28.1 49 24.1 64 32.1 22 22.1 16 16.1 17 17.1 5 5.1 15 15.1 33 33.1 16 16.1 23 23.1 17 17.1	4 72 0 30 3 24 0 45 5 38 0 39 0 22 0 16 0 17 0 5 0 5 0 15 0 23 0 17 7 72	0 0 0 0 0 0 0 0 0 0 0 0
Gross Yards Att./Completions Completion Pct. Had Intercepted Punts/Average Net Punting Avg. Penalties/Yards Fumbles/Ball Lost Touchdowns Rushing Passing Returns Score By Periods	na 249/115 46.2 27 69/41.0 69/33.1 54/407 24/15 16 6 10 0	na 238/100 42.0 21 66/37.0 68/33.6 52/495 21/10 29 12 14 3	Basca Banta Ferrante Gloden Barnum Hershey Eagles Opponents Punting Barnum 41 Basca 10 Banta 9 DeSantis 7 McAfee 1 Thompson 1	2 2 2 1 1 115 100 Yds 1788 348 412 206 32 43	45 42 22 13 11 1363 1369 Avg 43.6 34.8 45.8 29.4 32.0 43.0 41.0	22.5 21.0 6.5 11.0 11.0 11.9 13.7 Net TF 42.6 29.6 45.8 29.4 43.0 43.0 43.0	25 37 12 11 11 11 50 71t 3 Lg 2 68 0 45 0 67 0 45 0 32 0 43	0 0 0 0 10 14 <u>B</u> 0 0 0 0	Castiglia DeSantis Barnum Bartholomew Landsberg McAfee Basca Fox Ghecas Hinkle Humbert Piro Shonk Thompson Watkins Eagles		7 6 3 2 2 2 2 1 1 1 1 1 1 1 1 1 1 1 1	199 28.4 144 24.1 58 19.3 56 28.1 49 24.1 64 32.1 22 22.1 16 16.1 17 17.1 5 5.1 15 15.1 33 33.1 16 16.1 23 23.1 17 17.1 734 23.1	4 72 0 30 3 24 0 45 5 38 0 39 0 22 0 16 0 17 0 5 0 5 0 15 0 23 0 17 7 72	0 0 0 0 0 0 0 0 0 0 0
Gross Yards Att./Completions Completion Pct. Had Intercepted Punts/Average Net Punting Avg. Penalties/Yards Fumbles/Ball Lost Touchdowns Rushing Passing Returns Score By Periods Eagles	10 0 0 0 0 0 0 0 0 0 0 0 0 0 0 0 0 0 0	na 238/100 42.0 21 66/37.0 68/33.6 52/495 21/10 29 12 14 3	Basca Banta Ferrante Gloden Barnum Hershey Eagles Opponents Punting Barnum 41 Basca 10 Banta 9 DeSantis 7 McAfee 1 Thompson 1 Eagles 69	2 2 2 2 1 1 1 1 1 1 1 5 1 1 0 0	45 42 22 13 11 1363 1369 Avg 43.6 34.8 45.8 29.4 32.0 43.0	22.5 21.0 6.5 11.0 11.0 11.9 13.7 Net TF 42.6 29.6 45.8 29.4 43.0 43.0 43.0	25 37 12 11 11 11 50 71t 3 Lg 2 68 0 45 0 67 0 45 0 32 0 43 2 68	0 0 0 0 10 14 <u>B</u> 0 0 0 0	Castiglia DeSantis Barnum Bartholomew Landsberg McAfee Basca Fox Ghecas Hinkle Humbert Piro Shonk Thompson Watkins Eagles		7 6 3 2 2 2 1 1 1 1 1 1 1 1 1 1 1 1 1 1 1 2 2 8 8 8 8	199 28. 144 24. 58 19. 56 28. 49 24. 64 32. 22 22. 16 16. 17 17. 5 5. 15 15. 33 33. 16 16. 23 23. 17 17. 734 23. 502 19.	4 72 0 30 3 24 0 45 5 38 0 39 0 22 0 16 0 17 0 5 0 5 0 15 0 23 0 17 7 72	0 0 0 0 0 0 0 0 0 0 0 0
Gross Yards Att./Completions Completion Pct. Had Intercepted Punts/Average Net Punting Avg. Penalties/Yards Fumbles/Ball Lost Touchdowns Rushing Passing Returns Score By Periods Eagles	249/115 46.2 27 69/41.0 69/33.1 54/407 24/15 16 6 10 0 0 0 0 0 0 0 0 0 0 0 0	na 238/100 42.0 21 66/37.0 68/33.6 52/495 21/10 29 12 14 3	Basca Banta Ferrante Gloden Barnum Hershey Eagles Opponents Punting Barnum 41 Basca 10 Banta 9 DeSantis 7 McAfee 1 Thompson 1 Eagles 69 Opponents 66	2 2 2 1 1 115 100 Yds 1788 348 412 206 32 43 2829 2445	45 42 22 13 11 11 1363 1369 Avg 43.6 34.8 45.8 29.4 32.0 43.0 41.0 37.0	22.5 21.0 6.5 11.0 11.0 11.9 13.7 Net TF 42.6 29.6 45.8 29.4 43.0 43.0 43.0	25 37 12 11 11 11 50 71t 3 2 68 0 45 0 45 0 45 0 43 0 43 1 70	0 0 0 0 10 14 <u>B</u> 0 0 0 0	Castiglia DeSantis Barnum Bartholomew Landsberg McAfee Basca Fox Ghecas Hinkle Humbert Piro Shonk Thompson Watkins Eagles Opponents	;	7 6 3 2 2 2 1 1 1 1 1 1 1 1 1 1 1 1 1 2 5 6 6 7 7 8 7 8 7 8 7 8 7 8 7 8 7 8 7 8 8 7 8 7 8 8 7 8 8 7 8 8 7 8 8 7 8 8 8 8 8 7 8	199 28.4 144 24.1 58 19.3 56 28.1 49 24.1 64 32.1 22 22.1 16 16.1 17 17.1 5 5.1 15 15.1 33 33.1 16 16.1 23 23.1 17 17.7 734 23.1 502 19.3	4 72 0 30 3 24 0 45 5 38 0 39 0 22 0 16 0 17 0 5 0 15 0 33 0 16 0 23 0 17 7 72 3 53	0 0 0 0 0 0 0 0 0 0 0 0 0
Gross Yards Att./Completions Completion Pct. Had Intercepted Punts/Average Net Punting Avg. Penalties/Yards Fumbles/Ball Lost Touchdowns Rushing Passing Returns Score By Periods Eagles Opponents	249/115 46.2 27 69/41.0 69/33.1 54/407 24/15 16 6 10 0 0 0 0 0 0 0 0 0 0 0 0	na 238/100 42.0 21 66/37.0 68/33.6 52/495 21/10 29 12 14 3	Basca Banta Ferrante Gloden Barnum Hershey Eagles Opponents Punting Barnum 41 Basca 10 Banta 9 DeSantis 7 McAfee 1 Thompson 1 Eagles 69 Opponents 66	2 2 2 1 1 115 100 Yds 1788 348 412 206 32 43 2829 2445	45 42 22 13 11 1363 1369 Avg 43.6 34.8 45.8 29.4 32.0 43.0 41.0 37.0	22.5 21.0 11.0 6.5 11.0 11.9 13.7 Net 142.6 29.6 45.8 29.4 32.0 43.0 33.1 33.6	25 37 12 11 11 11 50 71t 3 2 68 0 45 0 45 0 45 0 43 0 43 1 70	0 0 0 0 0 10 14 <u>B</u> 0 0 0 0 0	Castiglia DeSantis Barnum Bartholomew Landsberg McAfee Basca Fox Ghecas Hinkle Humbert Piro Shonk Thompson Watkins Eagles Opponents	Ret	7 6 3 2 2 2 1 1 1 1 1 1 1 1 1 1 1 1 1 2 5 6 6 7 7 8 7 8 7 8 7 8 7 8 7 8 7 8 7 8 8 7 8 7 8 8 7 8 8 7 8 8 7 8 8 7 8 8 8 8 8 7 8	199 28.4 144 24.1 58 19.3 56 28.1 49 24.1 64 32.1 22 22.1 16 16.1 17 17.1 5 5.1 15 15.1 33 33.1 16 16.1 23 23.1 17 17.7 734 23.1 502 19.3	4 72 0 30 3 24 0 45 5 38 0 39 0 22 0 16 0 17 0 5 0 15 0 33 0 16 0 23 0 17 7 72 3 53	0 0 0 0 0 0 0 0 0 0 0 0 0 0 0 0 0 0 0
Gross Yards Att./Completions Completion Pct. Had Intercepted Punts/Average Net Punting Avg. Penalties/Yards Fumbles/Ball Lost Touchdowns Rushing Passing Returns Score By Periods Eagles Opponents Passing Att	01	na 238/100 42.0 21 66/37.0 68/33.6 52/495 21/10 29 12 14 3	Basca Banta Ferrante Gloden Barnum Hershey Eagles Opponents Punting Barnum 41 Basca 10 Banta 9 DeSantis 7 McAfee 1 Thompson 1 Eagles 69 Opponents 66	2 2 2 2 1 1 1 1 1 1 1 1 1 5 1 1 0 0 1 1 1 1 5 1 1 0 0 1 1 1 1	45 42 22 13 11 1363 1369 Avg 43.6 34.8 45.8 29.4 32.0 43.0 41.0 37.0	22.5 21.0 11.0 6.5 11.0 11.9 13.7 Net 18 42.6 29.6 45.8 29.4 32.0 43.0 33.1 33.6 Sk/I	25 37 12 11 11 11 50 71t 3 Lg 2 68 0 45 0 45 0 45 0 43 2 68 1 70	0 0 0 0 0 10 14 8 8 0 0 0 0 0 0 0	Castiglia DeSantis Barnum Bartholomew Landsberg McAfee Basca Fox Ghecas Hinkle Humbert Piro Shonk Thompson Watkins Eagles Opponents Punt Returns DeSantis	<u>Ret</u> 9	7 6 3 2 2 2 1 1 1 1 1 1 1 1 1 1 1 1 2 6 6 7 7 8 7 8 9 9 9 9 9 9 9 9 9 9 9 9 9 9 9	199 28.4 144 24.1 58 19.3 56 28.1 49 24.1 64 32.1 22 22.1 16 16.1 17 17.1 5 5.1 15 15.1 33 33.1 16 16.1 23 23.1 17 17.1 734 23.1 734 23.1 80 27 21	4 72 0 30 3 24 0 45 5 38 0 39 0 22 0 16 0 17 0 5 0 15 0 33 0 16 0 23 0 17 7 72 7 72 3 53	0 0 0 0 0 0 0 0 0 0 0 0 0 0 0 0 0 0 0
Gross Yards Att./Completions Completion Pct. Had Intercepted Punts/Average Net Punting Avg. Penalties/Yards Fumbles/Ball Lost Touchdowns Rushing Passing Returns Score By Periods Eagles Opponents Passing Att Thompson Att	na 249/115 46.2 27 69/41.0 69/33.1 54/407 24/15 16 6 10 0	na 238/100 42.0 21 66/37.0 68/33.6 52/495 21/10 29 12 14 3 3	Basca Banta Ferrante Gloden Barnum Hershey Eagles Opponents Punting Barnum 41 Basca 10 Banta 9 DeSantis 7 McAfee 1 Thompson 1 Eagles 69 Opponents 66	2 2 2 2 1 1 1 1 1 1 1 1 1 1 1 1 1 1 1 1	45 42 22 13 11 1363 1369 Avg 43.6 34.8 45.8 29.4 32.0 43.0 41.0 37.0	22.5 21.0 11.0 6.5 11.0 11.9 13.7 Net 142.6 29.6 45.8 29.4 43.0 43.0 33.1 33.6 Sk/I	25 37 12 11 11 11 50 71t 3 Lg 2 68 0 45 0 45 0 45 0 43 2 68 1 70	0 0 0 0 0 10 14 8 8 0 0 0 0 0 0 0 2 8 8 8 8 8 8 9 9 9 9 9 9 9 9 9 9 9 9 9	Castiglia DeSantis Barnum Bartholomew Landsberg McAfee Basca Fox Ghecas Hinkle Humbert Piro Shonk Thompson Watkins Eagles Opponents Punt Returns DeSantis Thompson	Ret 9 5	7 6 3 2 2 2 1 1 1 1 1 1 1 1 1 1 1 1 2 6 6 7 7 8 7 8 9 8 9 9 9 9 9 9 9 9 9 9 9 9 9	199 28.4 144 24.1 58 19.3 56 28.1 49 24.1 64 32.1 22 22.1 16 16.1 17 17.1 5 5.1 15 15.1 33 33.1 16 16.1 23 23.1 17 17.1 734 23.1 734 23.1 80 27 21	4 72 0 30 3 24 0 45 5 38 0 39 0 22 0 16 0 17 0 5 0 15 0 33 0 16 0 23 0 17 7 72 3 53	0 0 0 0 0 0 0 0 0 0 0 0 0 0 0 0 0 0 0
Gross Yards Att./Completions Completion Pct. Had Intercepted Punts/Average Net Punting Avg. Penalties/Yards Fumbles/Ball Lost Touchdowns Rushing Passing Returns Score By Periods Eagles Opponents Passing Thompson 162 Barnum 55 DeSantis 7 Watkins 10	Na 249/115 46.2 27 69/41.0 69/33.1 54/407 24/15 16 6 10 0 Q1	na 238/100 42.0 21 66/37.0 68/33.6 52/495 21/10 29 12 14 3 3 0 119 0 218 218 245 4.7 2.9 11.1 0.0 6.2	Basca Banta Ferrante Gloden Barnum Hershey Eagles Opponents Punting Barnum 41 Basca 10 Banta 9 DeSantis 7 McAfee 1 Thompson 1 Eagles 69 Opponents 66 tt TD TD% 2 8 4.9 3 0 0.0 4 1 14.3	2 2 2 2 1 1 1 1 1 1 1 1 1 1 1 1 1 1 1 1	45 42 22 13 11 1363 1369 Avg 43.6 34.8 45.8 29.4 32.0 43.0 41.0 37.0	22.5 21.0 11.0 6.5 11.0 11.9 13.7 Net 42.6 29.6 45.8 29.4 43.0 43.0 33.1 33.6 Sk/I	25 37 12 11 11 11 50 71t 3 Lg 2 68 0 45 0 45 0 45 0 45 0 45 0 45 0 45 0 45	0 0 0 0 0 114	Castiglia DeSantis Barnum Bartholomew Landsberg McAfee Basca Fox Ghecas Hinkle Humbert Piro Shonk Thompson Watkins Eagles Opponents Punt Returns DeSantis Thompson McAfee	Ret 9 5 3 3 3 2	7 6 3 2 2 1 1 1 1 1 1 1 1 1 1 26 FC 0 0 0 0 0 0	199 28.4 144 24.1 58 19.3 56 28.1 49 24.1 64 32.1 22 22.1 16 16.1 17 17.1 5 5.1 15 15.1 33 33.1 16 16.1 23 23.1 734 23.1 734 23.1 502 19.3	4 72 0 30 3 24 0 45 5 38 0 39 0 22 0 16 0 17 0 5 0 15 0 15 0 23 0 16 0 23 0 17 7 72 3 53	0 0 0 0 0 0 0 0 0 0 0 0 0 0 0 0 0 0 0
Gross Yards Att./Completions Completion Pct. Had Intercepted Punts/Average Net Punting Avg. Penalties/Yards Fumbles/Ball Lost Touchdowns Rushing Passing Returns Score By Periods Eagles Opponents Passing Att Thompson 162 Barnum 55 DeSantis 7 Watkins 10 McAfee 4	Na 249/115 46.2 27 69/41.0 69/33.1 54/407 24/15 16 6 10 0 Q1	na 238/100 42.0 21 66/37.0 68/33.6 52/495 21/10 29 12 14 3 3 0 119 0 218 pw 45/495 21/10 29 12 14 3	Basca Banta Ferrante Gloden Barnum Hershey Eagles Opponents Punting Barnum 41 Basca 10 Banta 9 DeSantis 7 McAfee 1 Thompson 1 Eagles 69 Opponents 66 tt TD TD% 2 8 4.9 3 0 0.0 4 1 14.3 0 1 10.0	2 2 2 2 1 1 1 1 1 1 1 1 1 1 1 1 1 1 1 1	45 42 22 13 11 1363 1369 Avg 43.6 34.8 45.8 29.4 32.0 43.0 41.0 37.0	22.5 21.0 11.0 6.5 11.0 11.9 13.7 Net 42.6 29.6 45.8 42.9 43.0 43.0 633.1 33.6 Sk/I	25 37 12 11 11 11 50 71t 3 Lg 2 68 0 45 0 45 0 45 0 45 0 45 0 45 0 45 0 45	0 0 0 0 0 114	Castiglia DeSantis Barnum Bartholomew Landsberg McAfee Basca Fox Ghecas Hinkle Humbert Piro Shonk Thompson Watkins Eagles Opponents Punt Returns DeSantis Thompson McAfee Watkins Landsberg Tomasetti	Ret 9 5 3 3 2 2 2	7 6 3 2 2 1 1 1 1 1 1 1 1 1 1 2 6 0 0 0 0 0 0 0	199 28.4 144 24.1 58 19.3 56 28.1 49 24.1 64 32.1 22 22.1 16 16.1 17 17.1 5 5.1 15 15.1 33 33.1 16 16.1 23 23.1 17 17.1 734 23.1 734 23.1 80 27 21 17 15 30 1	4 72 0 30 3 24 0 45 5 38 0 39 0 22 0 16 0 17 0 5 0 15 0 15 0 23 0 16 0 23 0 17 7 72 3 53 Avg Lc 11 7.0 13 5.7 8 7.5 9 5.0 15 9.10 1.5 9 1	0 0 0 0 0 0 0 0 0 0 0 0 0 0 0 0 0 0 0
Gross Yards Att./Completions Completion Pct. Had Intercepted Punts/Average Net Punting Avg. Penalties/Yards Fumbles/Ball Lost Touchdowns Rushing Passing Returns Score By Periods Eagles Opponents Passing Thompson 162 Barnum 55 DeSantis 7 Watkins 10 McAfee 4 Castiglia 7	Na 249/115 46.2 27 69/41.0 69/33.1 54/407 24/15 16 6 10 0 0 Q1	na 238/100 42.0 21 66/37.0 68/33.6 52/495 21/10 29 12 14 3 3 0 119 0 218 218 245/495 21/10 29 12 14 3 3 119 0 1218 149 0 119 0 1218 149 159 169 179 179 189 189 189 189 189 189 189 18	Basca Banta Ferrante Gloden Barnum Hershey Eagles Opponents Punting Basca 10 Banta 9 DeSantis 7 McAfee 1 Thompson 1 Eagles 69 Opponents 66 tt TD TD% 2 8 4.9 3 0 0.0 4 1 14.3 0 1 10.0 0 0.0 0 0.0 0 0.0 0	2 2 2 2 1 1 1 1 1 1 1 5 1 1 1 0 1 1 0 0 1 1 1 1	45 42 22 13 11 11 1363 1369 Avg 43.6 34.8 45.8 29.4 32.0 43.0 41.0 37.0 Introduction in the second of the second	22.5 21.0 11.0 6.5 11.0 11.9 13.7 Net 42.6 29.6 45.8 29.4 43.0 43.0 633.1 33.6 Sk/I	25 37 12 11 11 11 50 71t 3 Lg 2 68 0 45 0 45 0 45 0 45 0 45 0 45 0 47 0 45 0 43 1 70	0 0 0 0 10 14 8 0 0 0 0 0 0 0 2 Rat 11.0 84.2 111.3 39.6 0.0	Castiglia DeSantis Barnum Bartholomew Landsberg McAfee Basca Fox Ghecas Hinkle Humbert Piro Shonk Thompson Watkins Eagles Opponents Punt Returns DeSantis Thompson McAfee Watkins Landsberg Tomasetti Ghecas	Ret 9 5 3 3 2 2	7 6 3 2 2 1 1 1 1 1 1 1 1 1 1 1 0 0 0 0 0 0 0	199 28.4 144 24.1 58 19.3 56 28.1 49 24.1 64 32.1 22 22.1 16 16.1 17 17.1 5 5.1 15 15.1 33 33.1 16 16.1 23 23.1 17 17.1 734 23.1 502 19.3 Yds 80 27 21 17 15 30 1 11 15 30 1 11 1	4 72 0 30 3 24 0 45 5 38 0 39 0 22 0 16 0 5 0 15 0 33 0 16 0 23 0 17 7 72 3 53 4vg Lc 8.9 18 7.7.0 13 5.7 7.5 9 5.0 18 1.0 11	0 0 0 0 0 0 0 0 0 0 0 0 0 0 0 0 0 0 0
Gross Yards Att./Completions Completion Pct. Had Intercepted Punts/Average Net Punting Avg. Penalties/Yards Fumbles/Ball Lost Touchdowns Rushing Passing Returns Score By Periods Eagles Opponents Passing Thompson 162 Barnum 55 DeSantis 7 Watkins 10 McAfee 4 Castiglia 7 Basca 4	Na 249/115 46.2 27 69/41.0 69/33.1 54/407 24/15 16 6 10 0 0 Q1	na 238/100 42.0 21 66/37.0 68/33.6 52/495 21/10 29 12 14 3 3 0 119 0 218 pw 4.5 4.7 2.9 11.1 0.0 6.2 5.0 1.0 0.0 0.0	Basca Banta Ferrante Gloden Barnum Hershey Eagles Opponents Punting Barnum 41 Basca 10 Banta 9 DeSantis 7 McAfee 1 Thompson 1 Eagles 69 Opponents 66 tt TD TD% 2 8 4.9 3 0 0.0 0 1 10.0 0 0 0.0 0 0.0 0 0.0 0	2 2 2 2 1 1 1 1 1 1 1 1 1 1 1 1 1 1 1 1	45 42 22 13 11 11 1363 1369 Avg 43.6 34.8 45.8 29.4 32.0 43.0 41.0 37.0 Else 18.2 18.2 18.2 18.3 18.2 18.3 18	22.5 21.0 11.0 6.5 11.0 11.9 13.7 Net 42.6 29.6 45.8 29.4 32.0 43.0 33.1 33.6 Sk/I	25 37 12 11 11 11 50 71t 3 Lg 2 68 0 45 0 45 0 45 0 45 0 45 0 45 0 47 0 45 0 43 1 70	0 0 0 0 10 14 8 0 0 0 0 0 0 0 2 84.2 111.3 39.6 0.0 0.0	Castiglia DeSantis Barnum Bartholomew Landsberg McAfee Basca Fox Ghecas Hinkle Humbert Piro Shonk Thompson Watkins Eagles Opponents Punt Returns DeSantis Thompson McAfee Watkins Landsberg Tomasetti Ghecas Basca	Ret 9 5 3 3 2 2 2 1	7 6 3 2 2 1 1 1 1 1 1 1 1 1 1 2 6 0 0 0 0 0 0 0 0 0 0	199 28.4 144 24.1 58 19.3 56 28.1 49 24.1 64 32.1 22 22.1 16 16.1 17 17.1 5 5.1 15 15.1 33 33.1 16 16.1 23 23.1 17 17.1 734 23.1 502 19.3 Yds 80 27 21 17 15 30 1 11 15 30 1 11 1 8	4 72 0 30 3 24 0 45 5 38 0 39 0 22 0 16 0 5 0 15 0 33 0 16 0 23 0 17 7 72 3 53 4vg Lc 8.9 18 5.4 18 7.0 13 8.9 18	0 0 0 0 0 0 0 0 0 0 0 0 0 0 0 0 0 0 0
Gross Yards Att./Completions Completion Pct. Had Intercepted Punts/Average Net Punting Avg. Penalties/Yards Fumbles/Ball Lost Touchdowns Rushing Passing Returns Score By Periods Eagles Opponents Passing Thompson 162 Barnum 55 DeSantis 7 Watkins 10 McAfee 4 Castiglia 7 Basca 4 Eagles 249	Na 249/115 46.2 27 69/41.0 69/33.1 54/407 24/15 16 6 10 0 0	na 238/100 42.0 21 66/37.0 68/33.6 52/495 21/10 29 12 14 3 3 0 119 0 218 pw 4.5 4.7 2.9 11.1 0.0 6.2 5.0 0.0 0.0 0.0 6.2 5.4	Basca Banta Ferrante Gloden Barnum Hershey Eagles Opponents Punting Barnum 41 Basca 10 Banta 9 DeSantis 7 McAfee 1 Thompson 1 Eagles 69 Opponents 66 tt TD TD% 2 8 4.9 3 0 0.0 0 0 0.0 0 0 0.0 0	2 2 2 2 1 1 1 1 1 1 1 5 1 1 1 0 0 0 1 1 1 2 7	45 42 22 13 11 11 1363 1369 Avg 43.6 34.8 45.8 29.4 32.0 43.0 41.0 37.0 Else 18.2 14.3 25.0 10.8	22.5 21.0 11.0 6.5 11.0 11.9 13.7 Net 42.6 29.6 45.8 29.4 43.0 33.1 33.6 Sk/I 50 0 50	25 37 12 11 11 11 50 71t 3 2 68 0 45 0 47 0 45 0 43 2 68 1 70 0 43 1 70	0 0 0 0 10 14 8 0 0 0 0 0 0 0 2 Rat 11.0 11.0 11.0 11.0 11.0 11.0 11.0 11.	Castiglia DeSantis Barnum Bartholomew Landsberg McAfee Basca Fox Ghecas Hinkle Humbert Piro Shonk Thompson Watkins Eagles Opponents Punt Returns DeSantis Thompson McAfee Watkins Landsberg Tomasetti Ghecas Basca Bartholomew	Ret 9 5 3 3 2 2 2 1 1 1 1 1	7 6 3 2 2 2 1 1 1 1 1 1 1 1 1 1 1 1 1 2 6 0 0 0 0 0 0 0 0 0 0 0 0 0 0 0 0 0 0	199 28.4 144 24.1 58 19.3 56 28.1 49 24.1 64 32.1 22 22.1 16 16.1 17 17.1 5 5.1 15 15.1 33 33.1 16 16.1 23 23.1 17 17.1 734 23.1 502 19.3 Yds 80 27 21 17 15 30 1 11 1 1 8 1 1 1 8 1 1 1 1 1 1 1 1 1 1	4 72 0 30 3 24 0 45 5 38 0 39 0 22 0 16 0 17 0 5 0 15 0 33 0 16 0 23 0 17 7 72 3 53 Avg L 4 15 7 70 13 5 5 1 10 11 8 0 8	0 0 0 0 0 0 0 0 0 0 0 0 0 0 0 0 0 0 0
Gross Yards Att./Completions Completion Pct. Had Intercepted Punts/Average Net Punting Avg. Penalties/Yards Fumbles/Ball Lost Touchdowns Rushing Passing Returns Score By Periods Eagles Opponents Passing Thompson 162 Barnum 55 DeSantis 7 Watkins 10 McAfee 4 Castiglia 7 Basca 4	Na 249/115 46.2 27 69/41.0 69/33.1 54/407 24/15 16 6 10 0 0 Q1	na 238/100 42.0 21 66/37.0 68/33.6 52/495 21/10 29 12 14 3 3 0 119 0 218 pw 4.5 4.7 2.9 11.1 0.0 6.2 5.0 1.0 0.0 0.0	Basca Banta Ferrante Gloden Barnum Hershey Eagles Opponents Punting Barnum 41 Basca 10 Banta 9 DeSantis 7 McAfee 1 Thompson 1 Eagles 69 Opponents 66 tt TD TD% 2 8 4.9 3 0 0.0 0 0 0.0 0 0 0.0 0	2 2 2 2 1 1 1 1 1 1 1 1 1 1 1 1 1 1 1 1	45 42 22 13 11 11 1363 1369 Avg 43.6 34.8 45.8 29.4 32.0 43.0 41.0 37.0 Else 18.2 14.3 25.0 10.8	22.5 21.0 11.0 6.5 11.0 11.9 13.7 Net 42.6 29.6 45.8 29.4 32.0 43.0 33.1 33.6 Sk/I	25 37 12 11 11 11 50 71t 3 2 68 0 45 0 45 0 45 0 43 2 68 1 70 0 43 1 70	0 0 0 0 10 14 8 0 0 0 0 0 0 0 2 84.2 111.3 39.6 0.0 0.0	Castiglia DeSantis Barnum Bartholomew Landsberg McAfee Basca Fox Ghecas Hinkle Humbert Piro Shonk Thompson Watkins Eagles Opponents Punt Returns DeSantis Thompson McAfee Watkins Landsberg Tomasetti Ghecas Basca Bartholomew Eagles	Ret 9 5 3 3 2 2 1 1 1 1 27	7 6 3 2 2 2 1 1 1 1 1 1 1 1 1 1 1 1 1 2 6 0 0 0 0 0 0 0 0 0 0 0 0 0 0 0 0 0 0	199 28.4 144 24.1 58 19.3 56 28.1 49 24.1 64 32.1 22 22.1 16 16.1 17 17.1 5 5.1 15 15.1 33 33.1 16 16.1 23 23.1 17 17.1 734 23.2 502 19.3 Yds 80 27 21 17 15 30 1 11 1 8 8 1 210	4 72 0 30 3 24 0 45 5 38 0 39 0 22 0 16 0 17 0 5 0 15 0 33 0 16 0 23 0 17 7 72 3 53 Avg L 5.7 8 9 18 5.7 8 18 8 9 18 10 11 10 11 8 10 11 8 11 8	0 0 0 0 0 0 0 0 0 0 0 0 0 0 0 0 0 0 0
Gross Yards Att./Completions Completion Pct. Had Intercepted Punts/Average Net Punting Avg. Penalties/Yards Fumbles/Ball Lost Touchdowns Rushing Passing Returns Score By Periods Eagles Opponents Passing Thompson 162 Barnum 55 DeSantis 7 Watkins 10 McAfee 4 Castiglia 7 Basca 4 Eagles 249	Na 249/115 46.2 27 69/41.0 69/33.1 54/407 24/15 16 6 10 0 0	na 238/100 42.0 21 66/37.0 68/33.6 52/495 21/10 29 12 14 3 3 0 119 0 218 pw 4.5 4.7 2.9 11.1 0.0 6.2 5.0 0.0 0.0 0.0 6.2 5.4	Basca Banta Ferrante Gloden Barnum Hershey Eagles Opponents Punting Barnum 41 Basca 10 Banta 9 DeSantis 7 McAfee 1 Thompson 1 Eagles 69 Opponents 66 tt TD TD% 2 8 4.9 3 0 0.0 0 0 0.0 0 0 0.0 0	2 2 2 2 1 1 1 1 1 1 1 5 1 1 1 0 0 0 1 1 1 2 7	45 42 22 13 11 11 1363 1369 Avg 43.6 34.8 45.8 29.4 32.0 43.0 41.0 37.0 Else 18.2 14.3 25.0 10.8	22.5 21.0 11.0 6.5 11.0 11.9 13.7 Net 42.6 29.6 45.8 29.4 43.0 33.1 33.6 Sk/I 50 0 50	25 37 12 11 11 11 50 71t 3 2 68 0 45 0 47 0 45 0 43 2 68 1 70 0 43 1 70	0 0 0 0 10 14 8 0 0 0 0 0 0 0 2 Rat 11.0 11.0 11.0 11.0 11.0 11.0 11.0 11.	Castiglia DeSantis Barnum Bartholomew Landsberg McAfee Basca Fox Ghecas Hinkle Humbert Piro Shonk Thompson Watkins Eagles Opponents Punt Returns DeSantis Thompson McAfee Watkins Landsberg Tomasetti Ghecas Basca Bartholomew	Ret 9 5 3 3 2 2 2 1 1 1 1 1	7 6 3 2 2 2 1 1 1 1 1 1 1 1 1 1 1 1 1 2 6 0 0 0 0 0 0 0 0 0 0 0 0 0 0 0 0 0 0	199 28.4 144 24.1 58 19.3 56 28.1 49 24.1 64 32.1 22 22.1 16 16.1 17 17.1 5 5.1 15 15.1 33 33.1 16 16.1 23 23.1 17 17.1 734 23.2 502 19.3 Yds 80 27 21 17 15 30 1 11 1 8 8 1 210	4 72 0 30 3 24 0 45 5 38 0 39 0 22 0 16 0 17 0 5 0 15 0 33 0 16 0 23 0 17 7 72 3 53 Avg L 4 15 7 70 13 5 5 1 10 11 8 0 8	0 0 0 0 0 0 0 0 0 0 0 0 0 0 0 0 0 0 0



S-20 L 14 S-27 L 14 O-04 L 10 O-11 L 17 O-18 L 0 O-25 L 14 N-01 L 27 N-08 L 0 N-15 W 14		at Pitts at Clev (Akron Brookl (Buffal Washii at NY (Pittsbu at Chic at Was NY Gia	Neale sburgh veland Ra I, OH) I, OH) Ington Giants Jurgh Jago Bear Shington Ints oklyn Doo	ers	13,349 6,434 5,286 15,500 28,264 12,500 15,372 32,658 13,600 3,858 13,700	Rushing Davis Pritchard Ted William Steele Tomasetti Erdlitz Barnum Jefferson Johnson Stackpool Hall Meyer Masters Supulski Binotto Thompson	S	No. 43 35 50 24 45 21 30 11 27 15 8 2 1 1 1 92		7 3 3 4 2 9 4 7 4 7 4 3 3 1 0	Avg 4.8 5.5 3.7 5.2 2.3 3.3 2.1 5.2 2.0 3.1 1.8 6.5 3.0 1.0 -10.0 -0.3	Lg 44 36 33t 55 14 17 7 13 13 9 11 10 3 1 -10 22	TD 2 0 2 0 0 1 0 0 0 0 0 0 0 1	Scoring Davis Barnum Erdlitz Steele Johnson Ted Williams Cabrelli Combs Meyer Pate Pritchard Sears Supulski Thompson Graves Kasky	TD Ru 3 2 0 0 1 1 2 0 2 2 2 1 0 1 0 1 0 1 0 1 0 1 0 1 0 0	Pa Rt 1 0 0 0 0 0 1 1 1 2 0 0 0 1 1 0 1 0 1 1 0 0 0 0	PAT 7/8 8/8 1/1 1/1 0/0	9/0 0/0 0/0 0/0		Pts 18 16 14 13 12 12 6 6 6 6 6 6 6 1 0
TEAM STATS Total First Down	nc		EAGLES 124		<u>OPP</u> 131	Eagles		406	108	9	2.7	55	6	Eagles	18 6	8 4	17/18	3/8	3 0	134
Rushing	115		66		78	Opponents		464	171	7	3.7	63	15	Opponents	33 15	12 6	32/33	3/14	. 0	239
Passing			50		40															
Penalty			8		13															
3rd Down: Made	-		na		na	Receiving		<u>No.</u>	<u>Y</u> 0	<u>ds</u>	Avg 20.3	<u>Lg</u> 60	<u>TD</u> 1	Punting No		Avg	Net	TB	Lg	<u>B</u>
3rd Down Pct. 4th Down: Made			na na		na na	Meyer Cabrelli		16 15	22		15.3	29	1	Barnum 50		42.1	37.5	0	65	1
4th Down Pct.	-		na		na	Johnson		9	12		13.7	65t	2	Pritchard 17 Steele 2		35.0 30.5	35.0 30.5	0 0	45 51	0 1
Possession Avg.			na		na	Ted William	S	9	5	8	6.4	15	0	Hall 1		36.0	36.0	0	36	0
Total Net Yards			2535		3010	Supulski		8	14		18.6	41t	1	Jefferson 1		50.0	50.0	0	50	0
Avg. Per Game	e		230.5		273.6	Steele		7	11		16.3	36	1	Eagles 71		40.1	33.8	0	65	2
Total Plays			619		642	Davis		6	9.		15.5	48	1	Opponents 65	2627	40.4	31.2	0	63	0
Avg. Per Play			4.1		4.7 1717	Erdlitz Priestley		5 4	7 4		15.6 11.8	42 15	0 0							
Net Yards Rushi Avg. Per Game	-		1089 99.0		1717 156.1	Combs		4	4		11.0	19t	1	W. L. W.D.						
Total Rushes			406		464	Tomasetti		4	2		5.5	8	0	Kickoff Returns Davis	<u>N</u>	<u>0.</u> 9		Avg	<u>Lg</u> 28	<u>TD</u> 0
Net Yards Passi	ing		1416		1241	Barnum		3	5		18.0	32	0	Steele		6		15.6 23.3	26 36	0
Avg. Per Game	ie		128.7		112.8	Stackpool		2	5	9	29.5	39	0	Thompson		5		15.2	22	0
Sacked/Yards	Lost		na		na	Hall		2	1		9.0	14	0	Pritchard		3		44.7	97t	1
Gross Yards			na na na		na 170/70	Pritchard		2		4	2.0	4	0	Tomasetti		4		22.5	31	0
Att./Completion			213/96 45.1		178/79 44.4	Eagles Opponents		96 79	141 124		14.8 15.7	65t 53t	8 12	Jefferson		3		24.7	22	0
Completion Po			45.1		18	opponents		11	124		13.7	331	12	Ted Williams		3		19.3	22	0
Punts/Average	·cu		71/40.1		65/40.4									Johnson Barnum		2		20.0 16.0	20 16	0
Net Punting Avg	j.		73/33.8		65/31.2	INTs		do.	Yds		Ava	l a	TD	Erdlitz		1		25.0	25	0
Penalties/Yards			47/392		51/452	Thompson	<u>r</u>	<u>No.</u> 4	28		Avg 7.0	<u>Lg</u> 22	<u>TD</u> 0	Hall		1		22.0	22	0
Fumbles/Ball Lo	ost		26/11		20/10	Pritchard		3	23		7.7	10	0	Hrabetin		1	7	7.0	7	0
Touchdowns			18		33 15	Steele		2	49	:	24.5	29	0	Meyer		1		14.0	14	0
Rushing Passing			8		12	Davis		2	35		17.5	35	0	Smith		1		13.0	13	0
Returns			3		5	Tomasetti		1	23		23.0	23	0	Stackpool Eagles				13.0 21.4	13 97 t	<u> </u>
						Barnum		1 1	11 5		11.0 5.0	11 5	0	Opponents				24.3	95t	1
						Hayden Supulski		1	5		5.0	5	0	оррононие	_				,	•
						Erdlitz		1	0		0.0	0	0							
						Gerber		1	0		0.0	0	0	Punt Returns	Ret	FC	Yds	Avg	<u>Lg</u>	TD
Score By Period	<u>ls</u>		<u>Q2</u> <u>Q3</u>	<u>Q4</u> (Graves		1	0		0.0	0	0	Pritchard	11	na	107	9.7	19	0
Eagles Opponents			41 24 38 76	49 52	0 134 0 239	Eagles		18	179		9.9	35	0	Davis	10	na	84	8.4	16	0
Ohhousilis		13	50 /0	JZ	U ZJ7	Opponents		17	224	,	13.2	34	0	Steele	9	na	264	20.4	80t	1
Passing	<u>Att</u>	Cmp	Yds	Cmp	<u>% Yds/At</u>	t TD TD	<u>% Int</u>	- 1	nt%	Lg	Sk/L	ost	Rat	Thompson	8	na	60	7.5	12	0
Thompson	203	95	1410	46.			.9 16		7.9	65t		na	50.3	Tomasetti	3	na	37	12.3	20	0
Barnum	9	1	6	11.			.0 1		11.1	6		na	0.0	Barnum Eagles	1 42	na na	596	44.0 14.2	44 80t	<u>0</u>
Jefferson	1	0	0	0.			.0 0		0.0	0		na	39.6	Opponents	31	na	445	14.4	51	0
	213 178	96 79	1416 1241	45. 44.			.8 17 .7 18	,	8.0 10.1	65t 53t		na na	46.6 51.0	rr						-



Record: 5-4-1,	3rd in Easter <u>n</u>		Rushing	<u>No.</u>	<u>Yds</u>	Avg	<u>Lg</u>	TD	1943 STEAGLES
	easy Neale & Wa	lt	Hinkle	116	571	4.9	56	3	With the shortage of manpower due to World
0-02 W 17-0			Steele	85	409	4.8	47t	4	War II, the Eagles and Steelers merged for the
0-02 W 17-0 0-09 W 28-14	Brooklyn Dodgers NY Giants	11,131	Butler	87	362	4.2	69	3	1943 football season to become the Steagles.
		15,340	Thurbon	71	291	4.1	25	5	The Steagles, who finished their only season
0-17 L 21-48 0-24 L 14-42	at Chicago Bears at NY Giants	21,744	Gauer	12	69	5.8	25	0	5-4-1, split their home games between Phila-
0-24 L 14-42 0-31 W 34-13	Chi. Cardinals (Pitt.)	42,681	Kish	22	50	2.3	11	0	delphia's Shibe Park and Pittsburgh's Forbes
	, ,	16,351	Laux	9	23	2.6	12	0	Field.
	Washington	28,893	Bova	1	11	11.0	11	0	
N-14 L 7-13 N-21 W 35-34	at Brooklyn Dodgers	7,614	Masters	2	6	3.0	7	0	Scoring TD Ru Pa Rt PAT FG 2Pt Pts
	Detroit (Pitt.)	23,338	Sader	3	5	1.7	16	0	Steele 6 4 2 0 0 36
N-28 W 27-14	at Washington	35,826	Steward	1	-6	-6.0	-6	0	Thurbon 6 5 1 0 0 36
D-05 L 28-38	Green Bay	34,294	Sherman	17	-20	-1.2	5	1	Zimmerman 1 1 0 0 26/28 1/7 0 35
			Zimmerman	33	-41	-1.2	12	1	Bova 5 0 5 0 0 30
TEAM STATS	STEAGLES	<u>0PP</u>	Steagles	459	1730	3.8	69	17	Hinkle 4 3 0 1 0 24
Total First Downs	138	96	Opponents	312	793	2.5	59	10	Butler 3 3 0 0 0 18
Rushing	96	42							Cabrelli 2 0 1 1 0 12
Passing	32	41							Kish 2 0 1 1 0 12
Penalty	10	13	Receiving	No.	Yds	Avg	Lq	TD	Miller 1 0 1 0 0 6
3rd Down: Made/Att	na	na	Bova	17	419	24.6	51t	5	Sherman 1 1 0 0 0 6
3rd Down Pct.	na	na	Cabrelli	12	199	16.6	49	1	Wukits 1 0 0 1 0 6
4th Down: Made/Att	na	na	Steele	9	168	18.7	60t	2	Laux 0 0 0 0 2/2 0/0 0 2
4th Down Pct.	na	na	Kish	8	67	8.4	17	1	Paschka 0 0 0 0 2/2 0/0 0 2
Possession Avg.	na	na	Thurbon	6	100	16.7	43	1	Steagles 32 17 11 4 30/32 1/7 0 225
Total Net Yards	2878	2301	Butler	3	63	21.0	37	0	Opponents 33 10 15 8 29/33 1/11 0 230
Avg. Per Game	287.8	230.1	Miller	3	60	20.0	32	1	opponente de 10 10 0 27,00 1,111 0 200
Total Plays	634	533	Hewitt	2	22	11.0	11	0	
Avg. Per Play	4.5	4.3	Laux	2	19	9.5	15	0	
Net Yards Rushing	1730	793	Gauer	2	18	9.0	14	0	Punting No Yds Avg Net TB Lg B
Avg. Per Game	173.0	79.3	Hinkle	1	3	3.0	3	0	Zimmerman 44 1521 34.6 31.7 0 53 2
Total Rushes	459	312	Steagles	65	1138	17.5	60t	11	Butler 11 407 37.0 37.0 0 45 0
Net Yards Passing	1138	1393	Opponents	102	1393	13.7	72t	15	Hinkle 4 78 19.5 19.5 0 45 1
Avg. Per Game	113.8	139.3	орронения		1070	1017	,		Steward 2 84 42.0 42.0 0 47 0
Sacked/Yards Lost		na							Kish 1 42 42.0 42.0 0 42 0
Gross Yards	na 485/45	na	<u>INTs</u>	No.	<u>Yds</u>	Avg	<u>Lg</u>	TD	Steagles 62 2132 34.4 28.8 0 53 3
Att./Completions	175/65	221/102	Kish	5	114	22.8	86t	1	Opponents 60 2398 40.0 34.4 0 74 2
Completion Pct.	37.1	46.2	Zimmerman	5	19	3.8	10	0	-FF
Had Intercepted	20	22	Hinkle	4	98	24.5	91	0	
Punts/Average	62/34.4	60/40.0	Cabrelli	1	24	24.0	24t	1	Wielest Detumber No. Wie Aug 1: TD
Net Punting Avg.	65/28.8	62/34.4	Laux	1	24	24.0	24	0	Kickoff Returns No. Yds Avg Lg TD Hinkle 11 217 19.7 30 0
Penalties/Yards	54/484	59/466	Graves	1	15	15.0	15	0	Hinkle 11 217 19.7 30 0

nice i uniting Arg.		-	, 20.0	,	02/	UT.T	Luux			24.0	2-	-					_	
Penalties/Yards		54	4/484		59	/466	Graves	1	15	15.0	15	0	Hinkle	11	217	19.7	30	0
Fumbles/Ball Lost		;	37/15	5		20/8	Wukits	1	7	7.0	7	0	Steele	11	236	21.5	28	0
Touchdowns			32	2		33	Thurbon	1	3	3.0	3	0	Butler	6	92	15.3	22	0
Rushing			17	7		10	Conti	1	0	0.0	0	0	Thurbon	6	150	25.0	35	0
Passing			11			15	Gauer	1	0	0.0	0	0	Zimmerman	3	55	18.3	20	0
Returns				, +		7	Miller	1	0	0.0	0	0	Masters	2	37	18.5	19	0
							Steagles	22	304	13.8	91	2	Sears	1	15	15.0	15	0
							Opponents	20	268	13.4	45	1	Steagles	40	802	20.1	35	0
Score By Periods	Q1	Q2	Q3	Q4	<u>0T</u>	<u>Pts</u>							Opponents	34	828	24.4	98t	2
Steagles	73	28	14	110	0	225												
Opponents	49	85	48	48	0	230												

Opponents	221	102	1393	46.2	6.30	15	6.8	22	10.0	72t	0/0	49.8	Oppo
Steagles	175	65	1138	37.1	6.50	11	6.3	20	11.4	60t	0/0	41.5	Stea
Steele	1	0	0	0.0	0.00	0	0.0	1	100.0	0	0/0	0.0	Laux
Butler	13	6	84	46.2	6.46	0	0.0	1	7.7	26	0/0	35.4	Thur
Sherman	37	16	208	43.2	5.62	2	5.4	1	2.7	49	0/0	68.3	Hink
Zimmerman	124	43	846	34.7	6.82	9	7.3	17	13.7	60t	0/0	44.0	Steel
Passing	<u>Att</u>	<u>Cmp</u>	Yds	Cmp%	Yds/Att	<u>TD</u>	TD%	<u>Int</u>	Int%	<u>Lg</u>	Sk/Lost	Rat	Butle

Punt Returns	Ret	FC	<u>Yds</u>	Avg	Lg	<u>TD</u>
Butler	13	na	108	8.3	15	0
Steele	12	na	152	12.7	30	0
Hinkle	4	na	45	11.3	14	0
Thurbon	2	na	19	9.5	14	0
Laux	1	na	11	11.0	11	0
Steagles	32	na	335	10.5	30	0
Opponents	28	na	347	12.4	34	0



Record: 7-1-2 2nd in Eastern Head Coach: Greasy Neale S-26 W 28-7 at Boston Yanks 0-08 T 31-31 Washington 0-22 W 38-0 Boston Yanks 0-29 W 24-17 at NY Giants N-05 W 21-7 at Brooklyn Dodg N-12 T 21-21 NY Giants N-19 W 37-7 at Washington N-26 L 7-28 Chicago Bears D-03 W 34-0 Brooklyn Tigers D-10 W 26-13 Cleveland Rams	25,061 32,549 24,638 42,639 15,289 33,248 35,540 34,035 13,467 24,123	Rushing Van Buren Hinkle Bleeker Steele Banta Kish Macioszczyk Jarvi Laux Cabrelli Miller Sherman Zimmerman	No. 80 92 60 59 38 22 16 5 2 1 1	Yds 444 421 315 247 198 96 55 16 -1 -2 -2 -42	5.6 4.6 5.3 7 4.2 8 5.2 4.4 5.3 7 4.2 7 8 9 9 9 9 9 9 9 9 9 9 9 9 9 9 9 9 9 9	26 37 56t 60t 20 12 4 0 -2 -2 9 5	5 2 4 5 2 0 0 0 0 0	Scoring TD Zimmerman 3 Bleeker 8 Van Buren 7 Steele 5 Banta 3 Hinkle 3 Kish 1 Cabrelli 1 Durko 1 Ferrante 1 Lindskog 1 McDonald 1 Miller 1	Ru Pa Rt Py 2 0 1 32/3 4 4 0 0 5 0 2 0 2 0 1 0 2 0 1 0 0 1 0 1 0 1 0 0 0 0 1 0 0 0 1 0 0 0 1 0 0 0 1 0	
TEAM STATS EAGLES Total First Downs 110	<u>OPP</u> 86	Eagles	424	1661		70t	21	Sherman 1	1 0 0	0 6
Rushing 73	43	Opponents	321	558	3 1.7	68t	6	Eagles 37 Opponents 19	21 9 7 33/3 6 12 1 14/3	•
Passing 27	35							opponents 17	0 12 1 14/	10 1/3 0 131
Penalty 10	8	Receiving Cabrelli	<u>No.</u> 14	Yd 169		<u>Lg</u> 30t	<u>TD</u> 1			
3rd Down: Made/Att na 3rd Down Pct. na	na	Bleeker	8	299		75t	4			
3rd Down Pct. na 4th Down: Made/Att na	na na	Miller	8	135		49	0			et <u>TB</u> Lg B
4th Down Pct.	na	Kish	5	73	14.6	45t	1		531 39.3 37 398 44.2 44	
Possession Avg. na	na	McDonald	4	26		9	1		182 45.5 45	
Total Net Yards 2621	1943	Ferrante	3	66		45t	1	Laux 1	18 18.0 18	
Avg. Per Game 262.1	194.3	Macioszczyk Gauer	3 2	28 35		21 18	0	Sherman 1	27 27.0 27	
Total Plays 560	552	Hinkle	2	34		22	0	Van Buren 1	35 35.0 35	
Avg. Per Play 4.7 Net Yards Rushing 1661	3.5 558	Durko	2	31		23t	1	. -	191 39.8 33	
Avg. Per Game 166.1	55.8	Steele	1	22		22	0	Opponents 71 2	826 39.8 30	.7 4 76 2
Total Rushes 424	321	Jarvi	1	9		9	0			
Net Yards Passing 941	1379	Banta	1	8		8	0	Kickoff Returns	No. Yds	Avg Lg TD
Avg. Per Game 94.1	137.9	Laux	55	6		6	9	Van Buren	8 266	33.3 97t 1
Sacked/Yards Lost na	na	Eagles Opponents	105	941 1379		75t 70t	12	Hinkle	6 134	22.3 30 0
Gross Yards na Att./Completions 136/55	na 231/105	орронента	100	1077	10.1	700	'-	Steele	5 128	25.6 51 0
Completion Pct. 40.4	45.5	INTs	No.	Yds	Avg	<u>Lg</u>	TD	Banta Kish	3 54 2 36	18.0 25 0 18.0 27 0
Had Intercepted 12	33	Steele	6	113	18.8	62	0	Macioszczyk	1 4	4.0 4 0
Punts/Average 55/39.8	71/39.8	Van Buren	5	47	9.4	13	0	Miller	1 8	8.0 8 0
Net Punting Avg. 56/33.6	73/30.7	Kish	4	52	13.0	15	0	Eagles	26 630	24.2 97t 1
Penalties/Yards 66/523	79/570	Zimmerman	4	36	9.0	14	0	Opponents	46 828	18.0 41 0
Fumbles/Ball Lost 36/20 Touchdowns 37	29/4 19	Hinkle	2	62	31.0	50t	1			
Rushing 21	6	Sherman Lindskog	2 1	34 65	17.0 65.0	29 65t	0 1	Dunt Date	Det FO V	la Ava La TD
Passing 9	12	Miller	1	35	35.0	35t	1	<u>Punt Returns</u> Van Buren	Ret FC You	
Returns 6	1	Banta	1	34	34.0	34	0	Steele	11 na 18	
		Maronic	1	32	32.0	32	0	Banta		31 11.6 19 0
		Manzini	1	16	16.0	16	0	Hinkle	4 na 3	32 8.0 14 0
		McDonald	1 1	14	14.0	14	0	Jarvi		22 11.0 15 0
		Friedman Gauer	1 1	2	2.0 2.0	2	0	Bleeker	1 na	3 3.0 3 0
	Q4 OT Pts	Bleeker	1	0	0.0	0	0	Macioszczyk Eagles	1 na 7	4 14.0 14 0 3 13.7 55t 1
•	62 0 267	Jarvi	1	0	0.0	0	0	Opponents	26 na 26	
Opponents 41 29 19	42 0 131	Eagles	33	544	16.5	65t	3	- hhousing		
		Opponents	12	160	13.3	34	0			
Desains Att Occ. M.	O	u TD TD*	las !	10/	1		D-1			
Passing Att Cmp Yds Zimmerman 105 39 785	Cmp% Yds/A 37.1 7.4		<u>Int</u> <u>I</u> 10	<u>nt%</u> 9.5	Lg Sk/l 75t	<u>-ost</u> na	Rat 50.0			
Sherman 31 16 156	51.6 5.0		2		23t	na na	49.9			
Eagles 136 55 941	40.4 6.9		12		75t	na	49.9			
Opponents 231 105 1379	45.5 5.9	7 12 5.2	33	14.3	70t	na	42.6			



Record: 7-3, 2n Head Coach: Gr			Rushing Van Buren Steele	No. 143 20	<u>Yds</u> 832 212	Avg 5.8 10.6	Lg 69t 46	TD 15	Scoring Van Buren Zimmerman	TD Ru F	Pa Rt 2 1 0 0	PAT 2/2 29/34	FG 0/0 4/8	2Pt 0 0	Pts 110 47
0-07 W 21-6	Chicago Cardinals	25,581	Bleeker	50	167	3.3	20	2	Ferrante	7 0	7 0			0	42
0-14 L 24-28	at Detroit	22,580	Karnofsky	41	134	3.3	19t	2	Bleeker	2 2	0 0			0	12
0-21 L 14-24	at Washington	35,550	Kish	9	82	9.1	22	0	Karnofsky	2 2	0 0			0	12
0-28 W 28-14	Cleveland Rams	38,149	Butler	21	61	2.9	18	1	Steele	2 1	0 1			0	12
N-04 W 45-3	at Pittsburgh	23,018	Banta	15	49	3.3	22t	1	Banta	1 1	0 0			0	6
N-11 W 38-17	NY Giants	30,047	Steinke	7	46	6.6	18	1	Butler	1 1	0 0			0	6
N-18 W 30-6	Pittsburgh	23,838	Hinkle	11	40	3.6	14	0	McDonald	1 0	1 0			0	6
N-24 W 16-0	Washington	37,306	Castiglia	13	29	2.2	6	0	Meyer	1 0	1 0			0	6
D-02 L 21-28	at NY Giants	45,372	Erdlitz	6	24	4.0	16	0	Sherman	1 1	0 0			0	6
D-09 W 35-7	Boston Yanks	27,905	Rogalla	2	2	1.0	6	0	Steinke	1 1	0 0			0	6
		,	Sherman	16	-7	-0.4	8	1	Rogalla	0 0	0 0			0	1
TEAM STATS	EAGLES	<u> 0PP</u>	Warren	1	-7	-7.0	-7	0	Sanders	0 0	0 0	0/1	0/0		0
Total First Downs	131	104	Zimmerman	29	-11	-0.4	9	1	Eagles				4/8	0	272
Rushing	74	52	Thompson	8	-13	-1.6	7	0	Opponents			16/18	3/5	Ö	133
Passing	47	39	Eagles	392	1640	4.2	69t	25	орронения	10 /		10, 10	0,0	٠	100
Penalty	10	13	Opponents	328	817	2.5	49	7							
3rd Down: Made/Att	na	na	Opponents	320	017	2.5	٠,	,							
3rd Down Pct.	na	na	Receiving	Na	Yds	A	1	TD	INTs	No.	Yds	Avg		Lg	TD
4th Down: Made/Att	na	na		<u>No.</u> 21	464	<u>Avg</u> 22.1	<u>Lg</u> 74t	7	Zimmerman	7	90	12.9		23	0
4th Down Pct.	na	na	Ferrante			9.3	74t 19	0	Thompson	2	33	16.5		25	0
Possession Avg.	na	na	Cabrelli	15	140				Butler	1	32	32.0		32	0
Total Net Yards	3009	2073	Meyer	11	135	12.3	27	1	Karnofsky	1	27	27.0		27	0
Avg. Per Game	300.9	207.3	Van Buren	10	123	12.3	44t	2	,	1	22				0
Total Plays	579	533	Kish	8	78	9.8	18	0	Lindskog	1		22.0		22	
Avg. Per Play	5.2	3.9	McDonald	8	75	9.4	21t	1	Hinkle	1	17	17.0		17	0
Net Yards Rushing	1640	817	Humbert	6	53	8.8	12	0	Ferrante	•	15	15.0		15	0
Avg. Per Game	164.0	81.7	Karnofsky	5	113	22.6	38	0	Steele	1 1	15	15.0		15	0
Total Rushes	392	328	Steele	3	42	14.0	31	0	Erdlitz		3	3.0		3	0
Net Yards Passing	1321	1243	Bleeker	3	32	10.7	15	0	Van Buren	1	2	2.0		2	0
Avg. Per Game	132.1	124.3	Rogalla	2	22	11.0	17	0	Cabrelli	1	1	1.0		1	0
Sacked/Yards Lost	na	na	Butler	2	14	7.0	9	0	Kish	1	0	0.0		0	0
Gross Yards	na	na	Steinke	2	12	6.0	9	0	Eagles	19	257	13.5		32	0
Att./Completions	187/98	205/90	Banta	1	10	10.0	10	0	Opponents	14	127	9.1		31	0
Completion Pct.	52.4	43.9	Hinkle	1	8	8.0	8	0							
Had Intercepted	14	19	Eagles	98	1321	13.5	74t	11							
Punts/Average	47/37.8	63/37.5	Opponents	90	1243	13.8	70	10	Punting N	o Yds	Avg	Net	<u>TB</u>	La	D
Net Punting Avg.	48/30.4	67/30.0							Zimmerman 4		37.8	30.4	3	<u>Lg</u> 64	<u>B</u> 1
Penalties/Yards	61/529	56/422	Kickoff Returns	No		Avg	<u>Lg</u>	TD			37.8	30.4	3	64	1
Fumbles/Ball Lost	26/9	22/7	Van Buren	13		28.7	98t	1			37.5	30.4	ა 1	68	4
Touchdowns	38	18	Karnofsky		164	27.3	57	0	Opponents 6	3 2300	37.3	30.0	1	00	4
Rushing	25	7	Steele		3 72	24.0	27	0							
•	11	10	Banta		2 37	18.5	19	0	Punt Returns	Ret	FC	Yds	Avg	Lg	TD
Passing Returns	1	10	Cabrelli		2 25	12.5	17	0	Van Buren	14	na	154	11.0	24	0
Returns	ı	ı	Butler		1 21	21.0	21	0	Karnofsky	7	na	103	14.7	32	0
			Hinkle		1 17	17.0	17	0	Banta	4	na	74	18.5	20	0
			Kilroy		1 7	7.0	7	0	Bleeker	4	na	37	9.3	18	0
Score By Periods	<u>Q1</u> <u>Q2</u> <u>Q3</u> <u>Q</u>	14 <u>OT</u> Pts	Steinke			18.0	18	0	Hinkle	3	na	28	9.3	14	0
Eagles	41 75 57	99 0 272	Eagles	30	734	24.5	98t	1	Steele	2	na	22	11.0	12	0
Opponents	22 28 35 4	48 0 133	Opponents	39	9 823	21.1	47	0	Steinke	2	na		13.5	15	0
•									Zimmerman	1	na	7	7.0	7	0
Passing Att	Cmp Yds (mp% Yds/A	tt <u>TD TD% lı</u>	<u>nt Ir</u>	nt% Lg	Sk/L	.ost	Rat	Eagles	37	na		12.2	32	0
Zimmerman 127	67 991	52.8 7.8			6.3 74t		na	75.9	Opponents	28	na		10.4	27	1
Sherman 29	15 172	51.7 5.9			0.3 26t		na	53.3	LL			_, -			-
Thompson 28	15 146	53.6 5.2		2	7.1 27		na	38.7							
Steele 2	1 12	50.0 6.0			50.0 12		na	29.2							
Van Buren 1	0 0	0.0 0.0			0.0 0		na	39.6							
Eagles 187	98 1321	52.4 7.0			7.5 74t		na	63.6							
Opponents 205	90 1243	43.9 6.0			9.3 70		na	41.6							



Record: 6-5, 2nd Head Coach: Gre			Rushing Van Buren Pritchard	<u>No.</u> 116 42	<u>Yds</u> 529 218	4.6	Lg 58 68t	<u>TD</u> 5	Scoring Lio Pritchard	TD Ru 1 0 6 3	Pa Rt 0 1 3 0	PAT 27/27	-,	<u>t</u> <u>Pts</u> 0 51
S-29 W 25-14	at LA Rams	30,500	Steinke	38	154		40	ა 1	Van Buren	6 5	0 1			0 36
0-06 W 49-25	Boston Yanks	33,986	Craft	27	108		24	0	Ferrante	4 0	4 0		,	0 24
	Green Bay	36,127					43	1						0 24
	at Chicago Bears	41,221	Steele	31	108				Steinke		2 1		,	
			Castiglia	39	87		14	1	Humbert	3 0	3 0	0.10		0 18
	at Washington	33,691	Zimmerman	23	43		12	1	Zimmerman	1 1	0 0	2/2		0 14
N-03 W 24-14	NY Giants	40,059	Muha	12	41		16	0	Cabrelli	1 0	1 0			0 6
N-10 L 17-45	at NY Giants	60,874	Hinkle	18	33		8	0	Castiglia	1 1	0 0			0 6
N-17 L 7-10	at Pittsburgh	38,882	Kmetovic	5	30		27	0	Kuczynski	1 0	1 0		,	0 6
	Washington	36,633	Kish	6	13		4	0	Steele	1 1	0 0			0 6
D-01 W 10-7	Pittsburgh	29,943	Ormsbee	4	12		11	0	McDowell (safe		0 0			0 2
D-08 W 40-14	at Boston Yanks	29,555	Sherman	21	8		12	0	Murtha (safet		0 0			0 2
TEAM CTATC	FACLEC	ODD	Humbert	1	2		2	0	Eagles			29/29	•	0 231
TEAM STATS	EAGLES	<u>0PP</u>	Bleeker	6	-7		6	0	Opponents	30 16		26/28		0 220
Total First Downs	154	145	Thompson	34	-116		6	0		* 0pp	onents	register	ed one sa	fety
Rushing	73	71	Eagles	423	1263	3.0	68t	12						
Passing	69	56	Opponents	418	1123	2.7	72	16	INTs	No.	Yds	<u>Avg</u>	<u>Lg</u>	TD
Penalty	12	18							Steinke	6	72	12.0	52t	1
3rd Down: Made/Att	na	na	Receiving	No.	Yd	s Avg	Lg	TD	Craft	3	105	35.0	49	0
3rd Down Pct.	na	na	Ferrante	28	451		48t	4	Steele	3	69	23.0	30	0
4th Down: Made/Att	na	na	Humbert	18	191		22	3	Zimmerman	3	58	19.3	31	0
4th Down Pct.	na	na	Pritchard	14	309		59t	3	Pritchard	3	7	2.3	4	0
Possession Avg.	na	na		11	51		23	0	Hinkle	2	37	18.5	34	0
Total Net Yards	2917	2490	Castiglia					-	Wistert	1	27	27.0	27	0
Avg. Per Game	265.2	226.4	Cabrelli	8	98		38t	1	Kish	1	13	13.0	13	0
Total Plays	640	638	Van Buren	6	75		33	0	Lindskog	1	10	10.0	10	0
Avg. Per Play	4.6	3.9	Steinke	5	107		32	2	Muha	1	8	8.0	8	0
Net Yards Rushing	1263	1123	Steele	5	69		24	0		1	7	7.0	7	0
Avg. Per Game	114.8	102.1	Kmetovic	4	68		38	0	Maronic					
Total Rushes	423	418	Craft	4	48		35	0	Kilroy	1	0	0.0	0	0
Net Yards Passing	1641	1360	Smeja	3	45		17	0	Eagles	26	413	15.9	52t	1
Avg. Per Game	149.2	123.6	Bleeker	3	29		20	0	Opponents	20	380	19.0	44	1
Sacked/Yards Lost	na	na	Kish	3	16		7	0						
Gross Yards	na	na	Krieger	2	47	23.5	35	0						
Att./Completions	217/116	220/95	McDowell	1	28	28.0	28	0						
Completion Pct.	53.5	43.2	Kuczynski	1	9	9.0	9t	1		No Yds	Avg	Net	TB Lg	
Had Intercepted	20	26	Eagles	116	1641	14.1	59t	14	Zimmerman :		38.7	38.7	0 52	
Punts/Average	57/38.2	64/40.3	Opponents	95	1360	14.3	62t	11		22 843	38.3	37.8	0 64	
•	57/38.2 57/32.0	65/31.5							Pritchard	7 242	34.6	34.6	0 64	
Net Punting Avg. Penalties/Yards	86/769	91/817	Punt Returns	Ret	FC	Yds Av	n I	g TD	Kish	4 163	40.8	40.8	0 50	
Fumbles/Ball Lost	54/27	36/18	Pritchard Pritchard	12	na	166 13			Van Buren	1 41	41.0	41.0	0 41	0
•	-	30/18	Steele	9	na	82 9			Eagles !	57 2179	38.2	32.0	0 64	0
Touchdowns	29		Steinke	8	na	116 14			Opponents	64 2577	40.3	31.5	3 69	1
Rushing	12	16	Van Buren	5	na	89 17								
Passing	14	11	Craft											
Returns	3	3		4	na				Kickoff Retur	ns N	0.	Yds Av	/g Lg	TD
			Hinkle	1	na			4 0 It 1	Van Buren			319 29		0
Score By Periods	<u>Q1</u> <u>Q2</u> <u>Q3</u> <u>Q</u>		Eagles	39	na	504 12			Pritchard			164 20		0
Eagles		8 0 231	Opponents	30	na	356 11	.9 3	8 0	Steele			120 15		0
Opponents	57 59 48 5	6 0 220							Craft		4	86 21		0
									Steinke		3	92 30		0
Passing Att	Cmp Yds C	mp% Yds/At	t TD TD%	<u>Int</u> <u>I</u>	nt%	Lg Sk/L	<u>ost</u>	Rat	Castiglia		1	17 17		0
	57 745	55.3 7.23		9		45t	na	61.3	Gude		1		.0 0	0
Thompson 103	/4 505	51.9 7.5	6 4 5.1	8	10.1	59t	na	54.1	Hinkle		1	25 25		0
Thompson 103 Zimmerman 79	41 597		0 / 101	3	9.1	53	na	80.1	Humbert		1			0
	41 597 17 264	51.5 8.00	0 4 12.1										n 10	
Zimmerman 79		51.5 8.00 0.0 0.00		0	0.0	0	na	39.6			•	18 18		
Zimmerman 79 Sherman 33	17 264 0 0		0.0		0.0		na	39.6 118.8	Muha		1	23 23	.0 23	0
Zimmerman 79 Sherman 33 Pritchard 1 Van Buren 1	17 264 0 0 1 35	0.0 0.00 100.0 35.0	0 0 0.0 0 0 0.0	0	0.0	0	na	118.8	Muha Ormsbee		1 1	23 23 5 5	.0 23 .0 5	0 0
Zimmerman 79 Sherman 33 Pritchard 1 Van Buren 1 Eagles 217	17 264 0 0 1 35	0.0 0.00 100.0 35.00 53.5 7.5 6	0 0 0.0 0 0 0.0 6 14 6.5	0 0 20	0.0 0.0 9.2	0 35	na na	118.8 61.2	Muha Ormsbee Smeja		1 1 1	23 23 5 5 12 12	.0 23 .0 5 .0 12	0 0 0
Zimmerman 79 Sherman 33 Pritchard 1 Van Buren 1 Eagles 217	17 264 0 0 1 35 116 1641	0.0 0.00 100.0 35.00 53.5 7.5 6	0 0 0.0 0 0 0.0 6 14 6.5	0 0 20	0.0 0.0 9.2	0 35 59t	na na na	118.8	Muha Ormsbee Smeja Eagles		1 1 1 1 41	23 23 5 5 12 12 881 21	.0 23 .0 5 .0 12	0 0 0
Zimmerman 79 Sherman 33 Pritchard 1 Van Buren 1 Eagles 217	17 264 0 0 1 35 116 1641	0.0 0.00 100.0 35.00 53.5 7.5 6	0 0 0.0 0 0 0.0 6 14 6.5	0 0 20	0.0 0.0 9.2	0 35 59t	na na na	118.8 61.2	Muha Ormsbee Smeja		1 1 1 1 41	23 23 5 5 12 12	.0 23 .0 5 .0 12	0 0 0

Mackrides

Sherman

Opponents

Eagles

47.1

40.0

52.0

45.2

3.41

4.60

7.90

7.22

17.6

20.0

8.5 69t

6.9 74t

na

na

na/135

na/190

11.8

0.0

8.1



Muha

Steele

Kish

Pihos

Steinke

Eagles

Opponents

Macioszczyk

55.1

15.0

69.7

10.0

2.0

18.3

18.0

8.5

17.0

19.4

20.2

95t

94t

Record: 8-4, t-1 Head Coach: Gre	st in Eastern easy Neale		Rushing Van Buren Pritchard	<u>No.</u> 217 69	<u>Yds</u> 1008 294	Avg 4.6 4.3	Lg 45 31	<u>TD</u> 13	Score By Perio Eagles	<u>ds</u>	Q1 88 27	Q2 66 63	82	Q4 72 105		Pts 308 242
S-28 W 45-42	Washington	35,406	McHugh	22	171	7.8	41	1	Opponents		21	03	47	103	U	242
0-05 W 23-0	NY Giants	29,823	Steele	26	138	5.3	49	1	Scoring	TD Ru	Pa	Rt	PAT	E	3 2Pt	Pts
0-12 L 7-40	at Chicago Bears	34,338	Muha	27	107	4.0	28t	1	Van Buren	14 13		1	FAI	<u> </u>	<u>2 2 7 1</u> 0	
0-19 L 24-35	at Pittsburgh	33,538	Macioszczyk	30	104	3.5	11	0	Pihos	8 0		1			0	
0-26 W 14-7	LA Rams	36,364	Thompson	23	52	2.3	16	2	Patton	0 0			36/40	3/14		
N-02 W 38-14	at Washington	36,591	Steinke	16	50	3.1	15	0	Ferrante			0	30/40	3/14	4 0 0	
N-09 W 41-24	at NY Giants	29,016	Doss	11	45	4.1	20	0							0	
N-16 W 32-0	Boston Yanks	26,498	Sherman	17	17	1.0	16	1	Pritchard	4 1 2 1		0 1	0/0	1/5	_	
N-23 L 14-21	at Boston Yanks	15,628	Hinkle	17	2	2.0	2	0	Muha				0/0	1/3	o o	
N-30 W 21-0	Pittsburgh	37,218	Craft	5	-1	-0.2	4	0	Armstrong			0			_	
D-07 L 21-45	Chicago Cardinals	32,322	Kish	3	-1 -1	-0.2	1	0	McHugh	2 1		1			0	
D-14 W 28-14	Green Bay	24,216	Mackrides	3 7	-15	-0.3 -2.1	2t	1	Thompson	2 2		0			0	
NFC DIVISIONAL PLA	YOFF '	ŕ	Eagles	474	1971	4.2	49	21	Craft	1 0		0			0	-
D-21 W 21-0	at Pittsburgh	35,729	-	380	1329	3.5	47	12	Mackrides	1 1	0	0			0	
NFL CHAMPIONSHIP	•	,	Opponents	300	1327	3.5	47	12	Sherman	1 1	0	0			0	
D-28 L 21-28	at Chicago Cardina	ls 30,759							Steele	1 1	0	0			0	-
		,							Steinke	1 0		0	0.10	0.11	0	
TEAM STATS	EAGLES	<u>OPP</u>	Receiving	No.	Yds	Avg	<u>Lg</u>	TD	Kekeris	0 0 43 21		0 4 ;	2/3 38/43	0/ ²		
Total First Downs	203	188	Pihos	23	382	16.6	66t	7	Eagles Opponents	34 12			30/43 32/34	2/10		
Rushing	109	75	Ferrante	18	341	18.9	54t	4	Opponents	34 12	. 17	ъ,	32/34	2/10	, ,	242
Passing	68	86	Armstrong	17	197	11.6	46	2								
Penalty	26	27	Pritchard	16	315	19.7	69t	3								
3rd Down: Made/Att	na	na	Humbert	13	139	10.7	19	0								
3rd Down Pct.	na	na	Van Buren	9	79	8.8	35	0	<u>INTs</u>	No.		<u>rds</u>	Avg		<u>Lg</u>	<u>TD</u>
4th Down: Made/Att	na	na	Steinke	4	90	22.5	60t	1	Steele	6	1	103	17.2		42	0
4th Down Pct.	na	na	Steele	4	62	15.5	44	0	McHugh	3		52	17.3		48	0
Possession Avg.	na	na	Macioszczyk	3	20	6.7	8	0	Prescott	3		5	1.7		5	0
Total Net Yards	3625	3579	Craft	2	66	33.0	34	1	Doss	2		31	15.5		23	0
Avg. Per Game	302.1	298.3	Doss	2	17	8.5	19	0	Humbert	2		12	6.0		12	0
Total Plays	697	714	McHugh	2	16	8.0	10	0	Kish	1		37	37.0		37	0
Avg. Per Play	5.2	5.0	Prescott	1	15	15.0	15	0	Steinke	1		17	17.0		17	0
Net Yards Rushing	1971	1329	Kish	1	12	12.0	12	0	Lindskog	1		15	15.0		15	0
Avg. Per Game	164.3	110.8	Muha	1	10	10.0	10	0	Pritchard	1		12	12.0		12	0
Total Rushes	474	380	Eagles	116	1761	15.2	69t	18	Wojciechowicz	1		3	3.0)	3	0
Net Yards Passing	1626	2220	Opponents	151	2410	16.0	74t	19	Craft	1		0	0.0		0	0
Avg. Per Game	135.5	185.0	орронения			1010	, 44	.,	Van Buren	1		0	0.0		0	0
Sacked/Yards Lost	na/135	na/190							Eagles	23		287	12.5	5	48	0
Gross Yards	1761	2410							Opponents	19	2	236	12.4	4	59t	2
Att./Completions	223/116	334/151	Punt Returns	Ret	FC		vg Lo									
Completion Pct.	52.0	45.2	Pritchard	24	na	271 1	1.3 30	0 0								
Had Intercepted	19	23	Steele	11	na	183 1	5.6 42	2 0	Punting No	<u>Yd</u>	c /	Δvg	Net	ТВ	<u>Lg</u>	<u>B</u>
Punts/Average	63/42.3	70/38.4	McHugh	10	na		5.6 69		Muha 53			3.5	38.2	2	75	0
Net Punting Avg.	63/36.2	70/38.4	Steinke	6	na	69 1	1.5 30	0 0		3 230 8 30		17.6	37.6	0	47	0
			Craft	1	na	5 !	5.0	5 0		2 6		2.0	32.0	0	36	0
Penalties/Yards Fumbles/Ball Lost	92/848 37/14	110/1017 28/13	Pihos	1	na	26 20	5.0 26	t 1	Eagles 63			2.3	36.2	2	75	0
Touchdowns			Sears	1	na	6	6.0 <i>(</i>	6 0	Opponents 70			8.4	27.9	1	74	1
	43 21	34	Eagles	54	na	716 13	3.3 69	t 2	Opponents /	U 207	U 3	0.4	27.7		/4	'
Rushing	18	12	Opponents	32	na	350 10	0.9 23	3 0								
Passing Returns	18 4	19 3							Kickoff Return	<u>s</u>	No.			vg	Lg	TD
Returns	4	3							Van Buren		13	3	82 2	9.4	95t	1
									Pritchard		8	1	48 18	8.5	27	0
									Ferrante		7		99 1	4.1	34	0
Passing Att	Cmp Yds Ci	mp% Yds/At	tt TD TD%	Int Ir	nt% L	Lg Sk/	Lost	Rat	Armstrong		3		38 1	2.7	15	0
Thompson 201	106 1680	52.7 8.3				9t	na	76.3	McHugh		3		50 1	6.7	30	0



Record: 9-2-1, 1s Head Coach: Grea S-24 L 14-21 a		24,159	Rushing Van Buren Pritchard Doss		No. 201 117 62	<u>Yds</u> 945 517 193	Av 4. 4. 4. 4. 4. 4. 4. 4. 4. 4. 4. 4. 4. 4	7 2 4 65	9 it	10 4 0	Score By Periods Eagles Opponents	<u>5</u>	Q1 83 17	02 12 5	1 73	99	OT 0 0	<u>Pts</u> 376 156
0-10 W 45-0 N 0-17 W 45-0 a	at LA Rams New York Giants at Washington Chicago Bears	24,597 22,804 35,580 36,227	Parmer Myers Kish Steele		30 21 10 13	167 118 106 99	5. 5. 10. 7.	5 29 5 66	t t	3 1 1	Patton Pihos	D Ru 0 0 11 0	0 11	Rt 0 0 0	PAT 50/50		EG 2P 1	74
N-07 W 35-14 a N-14 W 45-0 B	at Pittsburgh at NY Giants Boston Yanks Washington	32,859 24,983 22,958 36,254	Muha Craft Thompson Steinke		25 13 12 5	90 67 46 17	3.4 5.2 3.4 3.4	2 2 3 1	3	0 0 1 0	Pritchard Ferrante Armstrong	10 10 8 4 7 0 3 0	2 7 3	2 0 0) () ()	48 42 18
D-05 L 14-37 a	Pittsburgh at Boston Detroit	22,001 9,652 15,322	McHugh Mackrides Pihos Eagles		4 7 8 528	12 4 -3 2378	3.l 0.d) 's '4	5 9 5	0 0 0 0	Parmer Craft Steele Kish	3 3 2 0 2 1 1 1	2 1 0	0 0 0 0	0.40		() () ()	12 12 6
D-19 W 7-0 C	Chicago Cardinals	28,864	Opponents		376	1209	3.	2 4	0	5	Muha Myers Thompson	1 0 1 1 1 1	1 0 0	0 0 0	0/0	0)/5 () () ()) 6
TEAM STATS Total First Downs	<u>EAGLES</u> 241	<u>OPP</u> 158	Receiving Pihos		<u>No.</u> 46	<u>Yds</u> 766	<u>5 Av</u> 16.'	_		<u>ΓD</u> 11	Barnes (safety)	0 0		0			C	-
Rushing	119	62	Ferrante		28	444	15.			7	. •	50 21 22 5			50/50 21/21	8/	17 0 /5 0	
Passing	99	83	Pritchard		27	252	9.3			2	Opponents 2	22 3	14	3	21/21	'	/5 (1 130
Penalty 3rd Down: Made/Att	23	13	Armstrong		24	325	13.			3	INT	Ma	,	/-l -			1	TD
3rd Down Pct.	na na	na na	Van Buren Doss		10 8	96 96	9. 12.			0	<u>INTs</u> Steele	<u>No.</u> 6		<u>/ds</u> 55		vg 2.2	<u>Lg</u> 33	TD 0
4th Down: Made/Att	na	na	Myers		7	57	8.			0	Humbert	4		35		3.8	20	0
4th Down Pct.	na	na	Craft		4	138	34.	5 70)t	2	Kish	3		32	10	1.7	22	0
Possession Avg.	na	na	Steele		2	43	21.			1	Van Buren	2		32		.0	20	0
Total Net Yards	4577 381.4	2967 247.3	Muha		2	22	11.			1	Armstrong	2		30 27		i.0 I.5	19 15	0 0
Avg. Per Game Total Plays	829	714	Humbert Eagles		159	2 2241	2.1 14. 1		2	0 27	McHugh Myers	2		9		5	8	0
Avg. Per Play	5.5	4.2	Opponents		139	1951	14.0			14	Parmer	1		6		.0	6	0
Net Yards Rushing	2378	1209							_	-	Wojciechowicz	1		2		2.0	2	0
Avg. Per Game	198.2	100.8	Punting	No	Yds	Ava	Not	<u>TB</u>	l a	D	Eagles	23		228		.9	33	0
Total Rushes	528	376	Muha	<u>No</u> 57	2694	<u>Avg</u> 47.3	<u>Net</u> 40.2		<u>Lg</u> 82	B 0	Opponents	16	2	257	16	.1	89t	2
Net Yards Passing	2167 180.6	1749 145.8	Palmer	4	148	37.0	37.0		47	0								
Avg. Per Game Sacked/Yards Lost	74	202	Johnson	1	5	5.0	5.0	0	5	1								
Gross Yards				62 2	2847	45.9	38.0		82	1								TD
	2241	1951	Eagles								Vielroff Deturne		M.	٠,	/4 -			TD
Att./Completions			Eagles Opponents		3412	38.8	31.3	5	66	0	Van Buren		<u>No.</u>	_	<u>(ds</u>	Avg 20.9	<u>Lg</u>	
Att./Completions Completion Pct.	2241 301/159 52.8	1951 338/139 41.1	. •				31.3	5	66	0	Van Buren		14	2	292	20.9	34	0
Completion Pct. Had Intercepted	2241 301/159 52.8 16	1951 338/139 41.1 23	. •	88 3			31.3 <u>Yds</u>	5 <u>Avg</u>		0 <u>D</u>				2	292 249			
Completion Pct. Had Intercepted Punts/Average	2241 301/159 52.8 16 62/45.9	1951 338/139 41.1 23 88/38.8	Opponents Punt Return Pritchard	88 3	3412 <u>Ret</u> 24	38.8	<u>Yds</u> 282	<u>Avg</u> 11.8	<u>Lg</u>] 55t	<u>rD</u>	Van Buren Pritchard		14 9	2	292 249 24 30	20.9 27.7	34 50	0 0 0 0
Completion Pct. Had Intercepted Punts/Average Net Punting Avg.	2241 301/159 52.8 16 62/45.9 62/38.0	1951 338/139 41.1 23 88/38.8 88/31.3	Opponents Punt Return Pritchard McHugh	88 3	Ret 24 18	FC na na	<u>Yds</u> 282 220	<u>Avg</u> 11.8 12.2	Lg 1 55t 55	1 0	Van Buren Pritchard Green Steele Doss		14 9 2 2 1	2	292 249 24 30 26	20.9 27.7 12.0 15.0 26.0	34 50 21 20 26	0 0 0 0
Completion Pct. Had Intercepted Punts/Average Net Punting Avg. Penalties/Yards	2241 301/159 52.8 16 62/45.9 62/38.0 86/773	1951 338/139 41.1 23 88/38.8 88/31.3 87/860	Opponents Punt Return Pritchard McHugh Craft	88 3	Ret 24 18 3	FC na na na	Yds 282 220 32	<u>Avg</u> 11.8 12.2 10.7	Lg] 55t 55 17	1 0 0	Van Buren Pritchard Green Steele Doss Palmer		14 9 2 2 1 1	2	292 249 24 30 26 20	20.9 27.7 12.0 15.0 26.0 20.0	34 50 21 20 26 20	0 0 0 0 0
Completion Pct. Had Intercepted Punts/Average Net Punting Avg.	2241 301/159 52.8 16 62/45.9 62/38.0	1951 338/139 41.1 23 88/38.8 88/31.3	Punt Return Pritchard McHugh Craft Humbert	88 3	Ret 24 18 3 2	FC na na na na	Yds 282 220 32 7	Avg 11.8 12.2 10.7 3.5	Lg 1 55t 55 17	1 0 0 0	Van Buren Pritchard Green Steele Doss Palmer Parmer		14 9 2 2 1	2	292 249 24 30 26 20 14	20.9 27.7 12.0 15.0 26.0 20.0 14.0	34 50 21 20 26 20 14	0 0 0 0 0 0
Completion Pct. Had Intercepted Punts/Average Net Punting Avg. Penalties/Yards Fumbles/Ball Lost Touchdowns Rushing	2241 301/159 52.8 16 62/45.9 62/38.0 86/773 35/18 50 21	1951 338/139 41.1 23 88/38.8 88/31.3 87/860 33/16	Punt Return Pritchard McHugh Craft Humbert Doss	88 3	Ret 24 18 3	FC na na na	Yds 282 220 32	<u>Avg</u> 11.8 12.2 10.7	Lg] 55t 55 17	1 0 0	Van Buren Pritchard Green Steele Doss Palmer Parmer Pihos		14 9 2 2 1 1	2	292 249 24 30 26 20 14	20.9 27.7 12.0 15.0 26.0 20.0 14.0 9.0	34 50 21 20 26 20 14 9	0 0 0 0 0 0
Completion Pct. Had Intercepted Punts/Average Net Punting Avg. Penalties/Yards Fumbles/Ball Lost Touchdowns Rushing Passing	2241 301/159 52.8 16 62/45.9 62/38.0 86/773 35/18 50 21 27	1951 338/139 41.1 23 88/38.8 88/31.3 87/860 33/16 22 5 14	Punt Return Pritchard McHugh Craft Humbert	88 3	Ret 24 18 3 2 1	FC na na na na na	Yds 282 220 32 7 0	Avg 11.8 12.2 10.7 3.5 0.0	Lg] 55t 55 17 7 0	1 0 0 0	Van Buren Pritchard Green Steele Doss Palmer Parmer Pihos Steinke		14 9 2 2 1 1	2	292 249 24 30 26 20 14 9	20.9 27.7 12.0 15.0 26.0 20.0 14.0	34 50 21 20 26 20 14	0 0 0 0 0 0
Completion Pct. Had Intercepted Punts/Average Net Punting Avg. Penalties/Yards Fumbles/Ball Lost Touchdowns Rushing	2241 301/159 52.8 16 62/45.9 62/38.0 86/773 35/18 50 21	1951 338/139 41.1 23 88/38.8 88/31.3 87/860 33/16 22 5	Punt Return Pritchard McHugh Craft Humbert Doss Kish Palmer Steele	88 3	Ret 24 18 3 2 1 1 1 1 1	FC na na na na na na	Yds 282 220 32 7 0 0 8 5	Avg 11.8 12.2 10.7 3.5 0.0 0.0 8.0 5.0	Lg 1 55t 55 17 7 0 0 8	1 0 0 0 0 0	Van Buren Pritchard Green Steele Doss Palmer Parmer Pihos		14 9 2 2 1 1 1 1	2 2	292 249 24 30 26 20 14 9	20.9 27.7 12.0 15.0 26.0 20.0 14.0 9.0 17.0	34 50 21 20 26 20 14 9	0 0 0 0 0 0
Completion Pct. Had Intercepted Punts/Average Net Punting Avg. Penalties/Yards Fumbles/Ball Lost Touchdowns Rushing Passing	2241 301/159 52.8 16 62/45.9 62/38.0 86/773 35/18 50 21 27	1951 338/139 41.1 23 88/38.8 88/31.3 87/860 33/16 22 5 14	Punt Return Pritchard McHugh Craft Humbert Doss Kish Palmer Steele Eagles	88 3	Ret 24 18 3 2 1 1 1 1 51	FC na na na na na na na na	Yds 282 220 32 7 0 0 8 5	Avg 11.8 12.2 10.7 3.5 0.0 0.0 8.0 5.0	Lg] 55t 55 17 7 0 0 8 5	1 0 0 0 0 0 0 0 0 1	Van Buren Pritchard Green Steele Doss Palmer Parmer Pihos Steinke Eagles		14 9 2 2 1 1 1 1 1 32	2 2	292 249 24 30 26 20 14 9	20.9 27.7 12.0 15.0 26.0 20.0 14.0 9.0 17.0	34 50 21 20 26 20 14 9 17	0 0 0 0 0 0 0 0
Completion Pct. Had Intercepted Punts/Average Net Punting Avg. Penalties/Yards Fumbles/Ball Lost Touchdowns Rushing Passing	2241 301/159 52.8 16 62/45.9 62/38.0 86/773 35/18 50 21 27	1951 338/139 41.1 23 88/38.8 88/31.3 87/860 33/16 22 5 14	Punt Return Pritchard McHugh Craft Humbert Doss Kish Palmer Steele	88 3	Ret 24 18 3 2 1 1 1 1 1	FC na na na na na na na na	Yds 282 220 32 7 0 0 8 5	Avg 11.8 12.2 10.7 3.5 0.0 0.0 8.0 5.0	Lg 1 55t 55 17 7 0 0 8	1 0 0 0 0 0	Van Buren Pritchard Green Steele Doss Palmer Parmer Pihos Steinke Eagles		14 9 2 2 1 1 1 1 1 32	2 2	292 249 24 30 26 20 14 9	20.9 27.7 12.0 15.0 26.0 20.0 14.0 9.0 17.0	34 50 21 20 26 20 14 9 17	0 0 0 0 0 0 0 0
Completion Pct. Had Intercepted Punts/Average Net Punting Avg. Penalties/Yards Fumbles/Ball Lost Touchdowns Rushing Passing Returns Passing Returns Passing Thompson Att Thompson Mackrides S3 Steele 1	2241 301/159 52.8 16 62/45.9 62/38.0 86/773 35/18 50 21 27 2 Cmp Yds Cm 141 1965 18 276 3 0 0	1951 338/139 41.1 23 88/38.8 88/31.3 87/860 33/16 22 5 14 3 3 99% Yds/At 7.99 4.0 5.22 0.0 0.00	Punt Return Pritchard McHugh Craft Humbert Doss Kish Palmer Steele Eagles Opponents t TD TD9 25 10. 2 3. 0 0 0.	88 3 ns lnt 2 11 8 4 0 1	Ret 24 18 3 2 1 1 1 1 1 1 38 L	38.8 FC na na na na na na na na na 4.5	Yds 282 220 32 7 0 0 8 5 554 411 Lg Si 70t 28 0	Avg 11.8 12.2 10.7 3.5 0.0 0.0 8.0 5.0 10.9 10.8 v/Lost na/74 0/0 0/0	Lg 555t 555 17 7 0 0 8 5 555t 38	FD 1 0 0 0 0 0 0 0 1 0 1 0 0 0 0 0 0 0 0	Van Buren Pritchard Green Steele Doss Palmer Parmer Pihos Steinke Eagles		14 9 2 2 1 1 1 1 1 32	2 2	292 249 24 30 26 20 14 9	20.9 27.7 12.0 15.0 26.0 20.0 14.0 9.0 17.0	34 50 21 20 26 20 14 9 17	0 0 0 0 0 0 0 0
Completion Pct. Had Intercepted Punts/Average Net Punting Avg. Penalties/Yards Fumbles/Ball Lost Touchdowns Rushing Passing Returns Passing Att Thompson Adt Mackrides 53 Steele 1 Van Buren 1	2241 301/159 52.8 16 62/45.9 62/38.0 86/773 35/18 50 21 27 2 Cmp Yds Cm 141 1965 18 276 3 0 0 0	1951 338/139 41.1 23 88/38.8 88/31.3 87/860 33/16 22 5 14 3 3 90% 4.0 7.99 4.0 5.2° 0.0 0.00	Punt Return Pritchard McHugh Craft Humbert Doss Kish Palmer Steele Eagles Opponents	88 3 ns Ms Ms Ms Ms Ms Ms Ms Ms Ms Ms Ms Ms Ms	Ret 24 18 3 2 1 1 1 1 1 1 38 LI	38.8 FC na na na na na na na na 7.5 00.0 0.0	Yds 282 220 32 7 0 0 8 5 554 411 Lg S	Avg 11.8 12.2 10.7 3.5 0.0 0.0 8.0 5.0 10.9 10.8 (/Lost 0/0 0/0 0/0	Lg 1 555t 55 17 7 0 0 8 5 555t 38 E 99 22 1 3	1 0 0 0 0 0 0 0 0 0 0 0 0 0 0 0 0 0 0 0	Van Buren Pritchard Green Steele Doss Palmer Parmer Pihos Steinke Eagles		14 9 2 2 1 1 1 1 1 32	2 2	292 249 24 30 26 20 14 9	20.9 27.7 12.0 15.0 26.0 20.0 14.0 9.0 17.0	34 50 21 20 26 20 14 9 17	0 0 0 0 0 0 0 0
Completion Pct. Had Intercepted Punts/Average Net Punting Avg. Penalties/Yards Fumbles/Ball Lost Touchdowns Rushing Passing Returns Passing Att Thompson 246 Mackrides 53 Steele 1 Van Buren 1 Eagles 301	2241 301/159 52.8 16 62/45.9 62/38.0 86/773 35/18 50 21 27 2 Cmp Yds Cmj 141 1965 5 18 276 3 0 0 0 0 0 159 2241 5	1951 338/139 41.1 23 88/38.8 88/31.3 87/860 33/16 22 5 14 3 3 99% Yds/At 7.99 4.0 5.22 0.0 0.00	Punt Return Pritchard McHugh Craft Humbert Doss Kish Palmer Steele Eagles Opponents t TD TD9 25 10. 2 3. 0 0 0. 0 0 0. 5 27 9.	88 3 ns 2 111 8 4 0 1 0 0 0 16	Ret 24 18 3 2 1 1 1 1 1 1 38 II	38.8 FC na na na na na na na na na n	Yds 282 220 32 7 0 0 8 5 554 411 Lg Si 70t 28 0 0	Avg 11.8 12.2 10.7 3.5 0.0 0.0 8.0 5.0 10.9 10.8 v/Lost na/74 0/0 0/0	Lg 555t 555 17 7 0 0 8 5 5 55t 38 F 9 9 2 1 3 3 8 6 8 6 8 6 8 6 8 6 8 6 8 6 8 6 8 6	FD 1 0 0 0 0 0 0 0 1 0 1 0 0 0 0 0 0 0 0	Van Buren Pritchard Green Steele Doss Palmer Parmer Pihos Steinke Eagles		14 9 2 2 1 1 1 1 1 32	2 2	292 249 24 30 26 20 14 9	20.9 27.7 12.0 15.0 26.0 20.0 14.0 9.0 17.0	34 50 21 20 26 20 14 9 17	0 0 0 0 0 0 0 0



 Q1
 Q2
 Q3
 Q4
 QT
 Pts

 72
 122
 98
 72
 0
 364

 48
 24
 31
 31
 0
 134

			st in Eastern easy Neale		Rushing Van Buren Pritchard	No. 263 84	<u>Yds</u> 1146 506	Avg 4.4	<u>Lg</u> 41 77t	<u>TD</u> 11	Score By Perio	ods
S-22	W	7-0	at NY Bulldogs	4,355	Ziegler	84 84	283	6.0 3.4	77t 41	ა 1	Opponents	
0-03	W	22-14	at Detroit	20,163	Parmer	66	234	3.5	34	5		
0-08	W	28-3	Chicago Cardinals	33,716	Scott	40	195	4.9	39	1	<u>Scoring</u>	TD F
0-16	Ľ	21-38	at Chicago Bears	47,248	Myers	48	182	3.8	12	1	Van Buren	12 ′
0-23	W	49-14	Washington	28,602	Muha	3	19	6.3	13	Ô	Patton	0
0-30	W	38-7	at Pittsburgh	37,840	Mackrides	14	17	1.2	17	1	Armstrong	5
N-06	W	38-14	LA Rams	38,230	Thompson	15	17	1.1	5	2	Ferrante	5
N-13	W	44-21	at Washington	31,170	Craft	11	5	0.5	6	0	Parmer	5
N-20	W	42-0	NY Bulldogs	22,165	McHugh	2	5	2.5	5	0	Pritchard	5
N-27	W	34-17	Pittsburgh	22,191	Kish	2	-2	-1.0	0	0	Pihos	4
D-04	W	24-3	at NY Giants	25,446	Eagles	632	2607	4.1	77t	25	Scott	3
D-11	W	17-3	New York Giants	21,022	Opponents	353	1217	3.4	54t	5	Thompson	2
NFL C	HAMF	PIONSHIE	•	,						_	Muha	1
D-18	W	14-0	at LA Rams	22,245							Craft	1
					Deseiving	Ma	Vala	Arra	1	TD	Mackrides	1
TEAM S	TATS	;	EAGLES	0PP	Receiving Ferrante	<u>No.</u> 34	<u>Yds</u> 508	<u>Avg</u> 14.9	Lg 64t	<u>TD</u> 5	McHugh Myers	1
Total Fi		-	243	148	Pihos	34	484	14.9	64t 49	5 4	Reagan	1
Rush	ina		143	60	Armstrong	24	271	11.3	45t	5	Ziegler	1
Pass	9		87	68	Pritchard	8	185	23.1	75t	2	Gianelli (safet)	v) 0
Pena	9		13	20	Scott	8	148	18.5	70t	1	Eagles	48 :
	,	ade/Att	na	na	Myers	7	98	14.0	26	0	Opponents	17
3rd D	own l	Pct.	na	na	Parmer	5	33	6.6	30	0	Opponents	17
4th Dov	vn: Ma	ade/Att	na	na	Van Buren	4	88	22.0	50t	1		
4th D	own l	Pct.	na	na	Ziegler	3	33	11.0	24	0	Punt Returns	
Posses	sion A	lvg.	na	na	Craft	1	37	37.0	37	0	Reagan	
Total N	et Yaı	ds	4448	2467	Humbert	1	14	14.0	14	0	Pritchard	
Avg.	Per G	ame	370.7	205.6	Muha	1	10	10.0	10	0	Scott	
Total	Plays	5	883	656	Eagles	130	1909	14.7	75t	18	Craft	
Α			го	2.0	Lagics	150	1707	14.7	/50	10	Ciait	

Rusilliy	145	00	
Passing	87	68	
Penalty	13	20	
3rd Down: Made/Att	na	na	
3rd Down Pct.	na	na	
4th Down: Made/Att	na	na	,
4th Down Pct.	na	na	
Possession Avg.	na	na	
Total Net Yards	4448	2467	
Avg. Per Game	370.7	205.6	
Total Plays	883	656	
Avg. Per Play	5.0	3.8	
Net Yards Rushing	2607	1217	
Avg. Per Game	217.3	101.4	
Total Rushes	632	353	
Net Yards Passing	1824	1248	
Avg. Per Game	152.0	104.0	
Sacked/Yards Lost	85	359	
Gross Yards	1909	1607	
Att./Completions	251/130	303/121	
Completion Pct.	51.8	39.9	
Had Intercepted	14	29	
Punts/Average	53/40.8	81/38.6	
Net Punting Avg.	53/31.3	81/30.5	
Penalties/Yards	81/729	62/533	
Fumbles/Ball Lost	29/12	30/14	
Touchdowns	48	17	
Rushing	25	5	
Passing	18	11	
Returns	5	1	

Humbert		1	14	14	.0	14	0
Muha		1	10	10	.0	10	0
Eagles		130	1909	14.	.7	75t	18
Opponents		121	1607	13.	.3	63t	11
<u>INTs</u>		No.	Yds	Avg	l	Lg	TD
Reagan		7	146	20.9)	52	0
Humbert		7	69	9.9)	37	0
McHugh		6	89	14.8	}	36	1
Muha		2	31	15.5)	28t	1
Wojciechow	icz	2	26	13.0)	16	0
Parmer		2	12	6.0)	12	0
Craft		1	17	17.0)	17	0
Ziegler		1	16	16.0)	16	0
Jarmoluk LO	3	1	3	3.0)	3	0
Jarmoluk TI	М	1	3	3.0)	3	0
Eagles		29	409	14.1		52	2
Opponents		14	241	17.2	2	54t	1
<u>Punting</u>	No	Yds	Avg	Net	<u>TB</u>	Lg	<u>B</u>
Muha	45	1800	40.0	31.2	6	59	0
Reagan	8	362	45.3	37.6	0	63	0
Eagles	53	2162	40.8	31.3	6	63	0
Opponents	81	3127	38.6	30.5	4	64	5

Passing Thompson	<u>Att</u> 214	<u>Cmp</u>	<u>Yds</u> 1727	Cmp% 54.2	Yds/Att 8 07	<u>TD</u>	TD% 7.5	<u>Int</u>	<u>Int%</u> 5.1	<u>Lg</u> 75t	Sk/Lost na/73	<u>Rat</u> 84.4
					0.07	10	,	11				
Mackrides	36	14	182	38.9	5.06	2	5.6	2	5.6	37	na/12	34.5
Pritchard	1	0	0	0.0	0.00	0	0.0	1	100.0	0	0/0	0.0
Eagles	251	130	1909	51.8	7.61	18	7.2	14	5.6	75t	na/85	77.6
Opponents	303	121	1607	39.9	5.30	11	3.6	29	9.6	63t	na/359	30.0

Scoring	<u>TD</u>	<u>Ru</u>	<u>Pa</u>	Rt	PAT	<u>FG</u>	2Pt	<u>Pts</u>
Van Buren	12	11	1	0			0	72
Patton	0	0	0	0	42/43	9/18	0	69
Armstrong	5	0	5	0			0	30
Ferrante	5	0	5	0			0	30
Parmer	5	5	0	0			0	30
Pritchard	5	3	2	0			0	30
Pihos	4	0	4	0			0	24
Scott	3	1	1	1			0	18
Thompson	2	2	0	0			0	12
Muha	1	0	0	1	5/5	0/1	0	11
Craft	1	0	0	1			0	6
Mackrides	1	1	0	0			0	6
McHugh	1	0	0	1			0	6
Myers	1	1	0	0			0	6
Reagan	1	0	0	1			0	6
Ziegler	1	1	0	0			0	6
Gianelli (safety)	0	0	0	0			0	2
Eagles	48	25	18	5	47/48	9/19	0	364
Opponents	17	5	11	1	17/17	5/8	0	134

Punt Returns	Ret	FC	Yds	Avg	Lg	TD
Reagan	21	na	266	12.7	42	1
Pritchard	13	na	99	7.6	23	0
Scott	5	na	114	22.8	70t	1
Craft	3	na	50	16.7	19	0
McHugh	3	na	26	8.7	20	0
Ziegler	2	na	20	10.0	10	0
Muha	1	na	2	2.0	2	0
Eagles	48	na	577	12.0	70t	2
Opponents	36	na	384	10.7	49	0
Ziegler Muha Eagles	2 1 48	na na	20 2 577	10.0 2.0	10 2 70t	0 0

Kickoff Returns	No.	<u>Yds</u>	Avg	Lg	TD
Van Buren	12	288	24.0	35	0
Pritchard	5	99	19.8	36	0
Green	2	33	16.5	18	0
Myers	2	27	13.5	21	0
Muha	1	20	20.0	20	0
Pihos	1	0	0.0	0	0
Scott	1	54	54.0	54	0
Ziegler	1	21	21.0	21	0
Eagles	25	542	21.7	54	0
Opponents	53	1087	20.5	40	0



Record: 6 Head Coa				can			Rushing Ziegler Van Bure	an an	<u>No.</u> 172 188	Yds 733 629	3	Avg 4.3 3.3	Lg 52 41	<u>TD</u> 1 4	Scoring Patton Parmer	TD 0 8		Pa Rt 0 0 1 0	PA1 32/33		<u>3</u> <u>2Pt</u> 7 0	56
S-16 L	10-35	Clevel	and		71	,237	Ledbette		67	320		4.8	23	1	Pihos	6	0	6 0			0	
S-24 W	45-7	at Chic	cago Caro	dinals	24	,914	Parmer		60	203		3.4	27	7	Van Buren	4	4	0 0			0	
0-07 W	56-20	Los Ar	ngeles		24	,134	Myers		29	159)	5.5	42	0	Ferrante	3	0	3 0			0	18
0-15 W	24-14	at Balt				,413	Mackrid	es	21	82	-	3.9	18	0	Ledbetter	3	1	2 0			0	18
0-22 W	17-10	at Pitt	sburgh			,662	Reagan		3	55	5 1	8.3	40	0	Ziegler	3	1	2 0			0	18
0-29 W	35-3	Washi	-			3,707	Craft		8	52		6.5	19	0	Armstrong	1	-	1 0			0	-
N-05 L	7-9	Pittsb	-			,629	Scott		13	46		3.5	22	0	Craft	1		0 1			0	6
N-12 W	33-0		shington			,407	Thomps		15	34		2.3	7	0	Green	1		0 1			0	
N-19 L	10-14		go Cardin	als		3,368	Boedeke	r LG	8	16		2.0	8	0	Muha	1		0 1	0/0	0/		
N-26 L	3-7	at NY (,093	McHugh		4	14		3.5	5	0	Reagan	1	-	0 1			0	-
D-03 L	7-13	at Cle				,490	Sandifer	LG	1	3		3.0	3	0	Willey	1		0 1			0	
D-10 L	7-9	New Y	ork Giant	S	26	,440	Sutton		1	1		1.0	1	0	Eagles	33		5 5	-	-		
TEAM STATS			E401 E6			200	Eagles		581	2328		4.0	52	13	Opponents	17	5 1	0 2	15/16	8/1	8 0	141
TEAM STATS			EAGLES			<u> </u>	Opponer	nts	391	1603	3	4.1	74	5								
Total First Do	wns		231			141																
Rushing			142			66																
Passing			79			65									Punt Returns		Ret	FC	Yds	Avg	Lg	TD
Penalty			10			10	Receivin	α	No.	Yd	s	Avg	Lg	TD	Craft		19	na	113		13	
3rd Down: Ma	•		na			na	Pihos	3.	38	447		1.8	43	6	Sandifer LG		15	na	155		39	
3rd Down P			na			na	Ferrante	2	35	588		6.8	75	3	Sandifer TM		15	na	155		39	
4th Down: Ma	•		na			na	Ziegler	•	13	216		6.6	48t	2	Sutton		9	na	75		14	
4th Down P			na			na	Myers		12	204		7.0	39	0	Reagan		6	na	38		12	
Possession A	-		na			na	Armstro	na	8	124		5.5	36	1	Boedeker LG		5	na	49		12	
Total Net Yar			4014			049	Parmer	9	6	103		7.2	59	1	Ziegler		3	na	20		12	
Avg. Per Ga			334.5		2	54.1	Ledbette	r	4	81		0.3	29	2	Eagles		52	na	401		39	
Total Plays			866			668	Van Bure		2	34		7.0	29	0	Opponents		32	na	392		82t	
Avg. Per Pla	,		4.6			4.6	Hix	211	2	25		2.5	20	0	opponents		32	IId	372	12.3	021	
Net Yards Rus			2328			603	Craft		1	14		4.0	14	0								
Avg. Per Ga			194.0			33.6	Boedeke	r I G	1	10		0.0	10	0								
Total Rushe			581			391	Eagles		121	1836		5.2	75	15	Kickoff Return	S	No	<u>).</u>	<u>Yds</u>	Avg	Lg	TD
Net Yards Pas	-		1686			446	Opponer	nts	102	1621		5.9	69t	10	Craft		1	0	327		103t	1
Avg. Per Ga			140.5			20.5	орроно.					,	• , .		Ziegler		1		204	20.4	28	0
Sacked/Yar			150			175									Sandifer LG			5	108	21.6	36	0
Gross Yard:			1836			621									Sandifer TM			4	89	22.3	36	0
Att./Comple			285/121		277/		INTs		No.	Yds	A۱	/g	Lg	TD	Van Buren			5	110	22.0	26	0
Completion			42.5		,	36.8	Sutton		8	67		.4	32	0	McHugh			2	45	22.5	28	0
Had Interce			28		77/	31	Craft		7	70	10	.0	29	0	Muha			2	28	14.0	19	0
Punts/Averag			56/41.4 56/33.0		77/3		Reagan		4	132	33	.0	47	1	Myers			2	25	12.5	14	0
Net Punting A			63/612		77/3	590	McHugh		4	34	8	.5	27	0	Boedeker LG			1	20	20.0	20	0
Penalties/Yar Fumbles/Ball			32/15		-	2/17	Armstro	ng	3	4	1	.3	4	0	Green			1	14	14.0	14	0
Touchdowns	LUSI		32/13		32	17	Muha		2	40	20	.0	21	1	Maronic			1	4	4.0	4	0
			13			5	Sandifer	LG	2	27	13	.5	27	0	Sutton			1	21	21.0	21	0
Rushing			15			10	Willey		1	41	41	.0	41t	1	Eagles		3		867		103t	1
Passing Returns			5			2	Bednaril	<	1	9	9	.0	9	0	Opponents		3	8	834	21.9	58	0
Returns			J			2	Wojciech	nowicz	1	4	4	.0	4	0								
							Eagles		31	401	12	.9	47	3								
							Opponer	nts	28	289	10	.3	36	1	Pro Bowl Selec	ction	e. G \	Mal+ F	2arnac	I B Chi	ıck Bo	od-
															narik, E John G					•		-u-
															nain, L Joill C	/ CCI	, L I t	ce i li	103, 17	-1. MAIDE		
Score By Peri	ods	Q1	Q2 Q3	Q4	OT.	Pts	Punting	No	Yds	Avg	Net	TB	Lg	В								
Eagles			80 48	79	0	254	Reagan	54	2270	42.0	34.2	3	68	0								
Opponents		43	20 57	21	0	141	Muha	2	48	24.0	24.0	0	48	1								
							Eagles	56		41.4	33.0	4	68	1								
							Opponer	nts 77	2995	38.9	33.2	2	60	1								
Passing	Att	Cmp	Yds	Cmr	۱ %ر	/ds/Att	TD	TD%	Int	Int%	Lg	Sk/Lo	st	Rat								
Thompson	239	107	1608		4.8	6.73			22	9.2	75	na/1		44.4								
Mackrides	46	14	228		0.4	4.96		8.7		13.0	59	na		37.5								
Eagles	285	121	1836		2.5	6.44			28	9.8	75	na/1		42.3								
Opponents	277	102	1621		5.8	5.85				11.2	69t	na/1		29.6								



Record: 4-8, ! Head Coach: I Millner (10)				Rushing Ziegler S. Van Buren Parmer	<u>No.</u> 113 112 92	327	3.7 2.9	Lg 34 17 15t	TD 2 6 2	Score By Periods Eagles Opponents	Q ′ 44	4 75	5 53		0	Pts 234 264
S-30 W 17-1	4 at Chicag	ın Cardi	nals 16,129	Scott	45	161		40	1	Scoring T	D Ru Pa	a Rt	PAT	FG	2Pt	Pts
	J	•		Pollard LG					0	Walston			28/31	6/11	0	94
0-06 W 21-1			23,432		26	121		28		S. Van Buren		0	20/31	0/11	0	36
0-14 L 24-3		,	18,489	Pollard TM	24	119		28	0						-	
0-21 L 24-2			28,656	Sandifer	35	113		13	1	Pihos		5 0			0	30
0-28 L 23-2	7 Washingt	ton	20,437	E. Van Buren	16	60	3.8	11	0	Scott		3 0			0	24
N-04 W 34-1	3 at Pittsbι	urgh	19,649	Rauch LG	7	26	3.7	11	0	Parmer		0 0			0	12
N-11 L 17-2	0 at Clevela	and	36,571	Rauch TM	6	21	3.5	11	0	Sandifer	2 1	1 0			0	12
N-18 L 10-2	8 Detroit		25,350	Burk	28	12	0.4	11	1	Ziegler	2 2 0	0 0			0	12
N-25 L 13-1	7 Pittsburg	ıh	15,537	Mackrides	7	9	1.3	3	0	Burk	1 1 (0 0			0	6
D-02 W 35-2	J	·	23,738	Pritchard TM	31	6		9	0	Cowhia	1 0 0	0 1			0	6
D-09 L 7-2		_		Eagles	509	1562		40	13	Stickel (safety)	0 0 0	0 0			0	2
				_	462	1816		80t	1		31 13 1		28/31	6/11	0	
D-16 L 9-2	4 Cleveland	a 	16,263	Opponents	462	1816	3.9	801	- 1	-	32 12 1		31/32	-	_	264
										opponents 3			-	-		
TEAM STATS	<u>E</u> /	<u>AGLES</u>	<u>0PP</u>								Орро	nents	registi	ered one	Sale	ety
Total First Downs		200	183	B	NI.	V			TD							
Rushing		111	92	Receiving	No.			<u>Lg</u>	<u>TD</u>	Punt Returns	Ret	FC	Yds	Avg	Lg	TD
Passing		73	77	Pihos	35			38t	5	Pollard LG	18	na	148	8.2	23	0
Penalty		16	14	Walston	31	512		43t	8	Pollard TM	15	na	114	7.6	23	0
3rd Down: Made/A	+	na	na	Parmer	13	80	6.2	16	0	Sandifer	14	na	137	9.8	26	0
3rd Down Pct.		na	na	Scott	10	212	21.2	53t	3		7		50	7.0	21	0
				Pritchard TM	8	103	12.9	38	0	Pritchard TM		na				
4th Down: Made/At	τ	na	na	Ziegler	8	59		19	0	Scott	4	na	72	18.0	30	0
4th Down Pct.		na	na	S. Van Buren	4			18	0	Craft	2	na	0	0.0	0	0
Possession Avg.		na	na	O'Quinn TM	3			34	0	Grant	1	na	9	9.0	9	0
Total Net Yards		3052	3294		3			18	0	Eagles	43	na	382	8.9	30	0
Avg. Per Game		254.3	274.5	Armstrong				18		Opponents	34	na	261	7.7	71t	1
Total Plays		793	749	Pollard LG	3				0							
Avg. Per Play		3.8	4.4	Pollard TM	3			9	0							
Net Yards Rushing		1562	1816	Sandifer	2			30t	1							
Avg. Per Game		130.2	151.3	Lindskog	0	21		21	0	Kickoff Returns	No.			Avg	Lg	TD
Total Rushes		509	462	Magee	0	7		7	0	Pollard LG	19			24.4	45	0
Net Yards Passing		1490	1478	Eagles	120	1713	14.3	53t	17	Pollard TM	14	. 3	326	23.3	36	0
-				Opponents	119	1748	14.7	53t	17	Sandifer	8	3 1	47	18.4	40	0
Avg. Per Game		124.2	123.2							Scott	8	1	71	21.4	30	0
Sacked/Yards Lo	st	223	270							Pritchard TM	5	,	81	16.2	20	0
Gross Yards		1713	1748							Walston	5			11.4	17	0
Att./Completions	28	84/120	287/119	<u>INTs</u>	<u>No.</u>	<u>Yds</u>	Avg	<u>Lg</u>	<u>TD</u>	Pihos	3			13.3	20	0
Completion Pct.		42.3	41.5	Reagan	4	60	15.0	44	0	Craft	2			26.5	38	0
Had Intercepted		29	18	Armstrong	4	18	4.5	18	0		1				30 15	0
Punts/Average	7	7/39.1	70/44.4	Craft	2	61	30.5	26	0	Barnes				15.0		
Net Punting Avg.	7	7/35.5	70/36.1	Pihos	2	30	15.0	30	0	Cowhig	1			12.0	12	0
Penalties/Yards		51/428	53/458	Sutton	2	8	4.0	8	0	Kilroy	1			18.0	18	0
-		36/18	28/19	Sandifer	1	28	28.0	28	0	Eagles	48			19.2	40	0
		-	-	E. Van Buren	1	23	23.0	23	0	Opponents	42	9	23 2	22.0	38	0
-				r van buren	ı				-							
Touchdowns		31	32		1	10										
Touchdowns Rushing		13	12	McHugh	1	19	19.0	19	0							
Touchdowns Rushing Passing		13 17	12 17	McHugh Jarmoluk	1	9	9.0	9	0							
Touchdowns Rushing		13	12	McHugh Jarmoluk Eagles	1 18	9 256	9.0 14.2	9 49	0	Pro Bowl Selecti	ons: LB	Chuck	Bedn	arik, HE	Rus:	S
Touchdowns Rushing Passing		13 17	12 17	McHugh Jarmoluk	1	9	9.0	9	0	Pro Bowl Selecti Craft, T Mike Jar				arik, HE	Rus:	S
Touchdowns Rushing Passing		13 17	12 17	McHugh Jarmoluk Eagles	1 18	9 256	9.0 14.2	9 49	0	Craft, T Mike Jar	moluk, E	Pete I	Pihos	·		
Touchdowns Rushing Passing Returns	it Cmn	13 17 1	12 17 3	McHugh Jarmoluk Eagles Opponents	1 18 29	9 256 475	9.0 14.2 16.4	9 49 88 t	0 0 2	Craft, T Mike Jar Punting No	moluk, E <u>Yds</u>	Pete l	Pihos <u>Net</u>	<u>TB</u>	<u>Lg</u>	<u>B</u>
Touchdowns Rushing Passing Returns Passing A		13 17 1	12 17 3 Cmp% Yds/A	McHugh Jarmoluk Eagles Opponents	1 18 29	9 256 475 Int%	9.0 14.2 16.4 Lg Sk/	9 49 88t Lost	0 0 2	Craft, T Mike Jan Punting No Burk 67	moluk, E <u>Yds</u> 2646	Pete I <u>Avg</u> 39.5	Pihos <u>Net</u> 36.3	<u>TB</u>	<u>Lg</u> 60	<u>B</u>
Touchdowns Rushing Passing Returns Passing A Burk 21	8 92	13 17 1 1 Yds 1329	12 17 3 2 2mp% Yds/A 42.2 6.1	McHugh Jarmoluk Eagles Opponents tt TD TD% 0 14 6.4	1 18 29 <u>Int</u> 23	9 256 475 Int% 10.6	9.0 14.2 16.4 Lg Sk/ 53t na	9 49 88t Lost /179	0 2 Rat 44.5	Craft, T Mike Jan Punting No Burk 67 Reagan 10	moluk, E <u>Yds</u> 2646 367	Pete I <u>Avg</u> 39.5 36.7	Net 36.3 36.7	TB 1 0	Lg 60 48	B 0 0
Touchdowns Rushing Passing Returns Passing Burk Rauch LG 9	8 92 4 30	13 17 1 1 Yds 1329 288	12 17 3 Cmp% Yds/A 42.2 6.1 31.9 3.0	McHugh Jarmoluk Eagles Opponents tt TD TD% 0 14 6.4 16 1 1.1	1 18 29 Int 23 4	9 256 475 Int% 10.6 4.3	9.0 14.2 16.4 Lg Sk/ 53t na, 39t n.	9 49 88t Lost /179 a/87	0 2 <u>Rat</u> 44.5 27.3	Punting No Burk 67 Reagan 10 Eagles 77	moluk, E <u>Yds</u> 2646 367 3013	Avg 39.5 36.7 39.1	Net 36.3 36.7 35.5	TB 1 0 1	Lg 60 48	B 0 0 0
Touchdowns Rushing Passing Returns Passing Burk Rauch LG Rauch TM Aushing Passing A B A B A B A B A B A B A B A B A B A	8 92 4 30 2 5	13 17 1 1 Yds 1329 288 51	12 17 3 Cmp% Yds/A 42.2 6.1 31.9 3.0 41.7 4.2	McHugh	1 18 29 <u>Int</u> 23 4	9 256 475 Int% 10.6 4.3 8.3	9.0 14.2 16.4 Lg Sk// 53t na 39t n. 18 n.	9 88t Lost /179 a/87 a/33	0 2 Rat 44.5 27.3 19.8	Craft, T Mike Jan Punting No Burk 67 Reagan 10	moluk, E <u>Yds</u> 2646 367 3013	Pete I <u>Avg</u> 39.5 36.7	Net 36.3 36.7	TB 1 0 1	Lg 60 48	B 0 0
Touchdowns Rushing Passing Returns Passing Burk Rauch LG Rauch TM Mackrides Aushing A B B B B B B B B B B B B B B B B B B	8 92 4 30 2 5 4 23	13 17 1 1 Yds 1329 288 51 333	12 17 3 Cmp% Yds/A 42.2 6.1 31.9 3.0 41.7 4.2 42.6 6.1	McHugh Jarmoluk Eagles Opponents tt TD TD% 0 14 6.4 16 1 1.1 15 0 0.0 7 3 5.6	1 18 29 <u>Int</u> 23 4 1 5	9 256 475 Int% 10.6 4.3 8.3 9.3	9.0 14.2 16.4 Lg Sk/ 53t na, 39t n. 18 n. 43t n.	9 49 88t Lost /179 a/87 a/33 a/11	0 2 Rat 44.5 27.3 19.8 43.2	Punting No Burk 67 Reagan 10 Eagles 77	moluk, E <u>Yds</u> 2646 367 3013	Avg 39.5 36.7 39.1	Net 36.3 36.7 35.5	TB 1 0 1	Lg 60 48	B 0 0 0
Passing Returns Passing A Burk 21 Rauch LG 9 Rauch TM 1	8 92 4 30 2 5 4 23	13 17 1 1 Yds 1329 288 51	12 17 3 Cmp% Yds/A 42.2 6.1 31.9 3.0 41.7 4.2	McHugh Jarmoluk Eagles Opponents tt TD TD% 0 14 6.4 16 1 1.1 15 0 0.0 7 3 5.6 3 17 6.0	1 18 29 <u>Int</u> 23 4 1 5	9 256 475 Int% 10.6 4.3 8.3 9.3	9.0 14.2 16.4 Lg Sk/l 53t na, 39t n. 18 n. 43t n. 53t na,	9 88t Lost /179 a/87 a/33	0 2 Rat 44.5 27.3 19.8	Punting No Burk 67 Reagan 10 Eagles 77	moluk, E <u>Yds</u> 2646 367 3013	Avg 39.5 36.7 39.1	Net 36.3 36.7 35.5	TB 1 0 1	Lg 60 48	B 0 0 0



Record: '	ich: Jir	n Trin	nble	can	00 504	Rushin Huzvar Goldsto	n	<u>No.</u> 105 65	Yd: 349 210	9 0	Avg 3.3 3.2	Lg 26 20	<u>TD</u> 2 3	Scoring Walston Grant		3 0 7 0	3 7	Rt P/ 0 31/3		1	0 82 0 42
S-28 W	31-25		sburgh		22,501	Brewer		50	188			71t	2	Ziegler		4 2		0			0 24
0-04 L 0-12 W	7-31	New Y			22,512	Pollard		55	186		3.4	23	1	Goldston		3 3	-	0			0 18
0-12 W 0-19 L	26-21 7-49	Pittsbu	5		18,648 27,874	Ziegler		67	172		2.6	12	2	Brewer		2 2	-	0			0 12
	14-10	Clevel at Nev				Stevens		33	95		2.9	36	0	Huzvar		2 2		0			0 12
	10-12				21,458	Thomas	son	17	88		5.2	23	0	Jarmoluk		2 0		2			0 12
N-02 L N-09 W	38-20	at Gre	,		10,149 16,932	Burk		7	28		4.0	12	0	Pihos		2 0	1	1			0 12
N-16 W	30-20 10-7	Washi	5	ola	18,406	Enke		14	25		1.8	12	0	Van Buren (sa	, .		0	1			0 8
N-23 W	28-20	at Cle	go Cardina Kaland	dlS	28,948	Parmer		12			1.9	8	0 1	Bawel		1 0	•	1			0 6
N-30 L	22-28		cago Card	linale	13,577	Ferris I		11	22			11t		Craft		1 0	-	1			0 6
D-07 W	38-21		Texans	IIIIats	18,376	Stringe		2			2.5	3	0	Ferris LG		1 1		0			0 6
D-07 VV	21-27		shington		22,468	Van Bu	ren	7			0.1 3.2	6	10	Pollard			0	0			D 6
D-14 L	21-27	at was	silligion		22,400	Eagles		434 408	1370 139 <i>0</i>		3.2 3.4	71t 40		Sears				1			
TEAM STATS	:		EAGLES		OPP	Oppone	ents	408	1390	0	3.4	40	10	Stevens					01 11/		0 6 0 252
Total First D	_		181		187									Eagles				8 31/3 9 31/3	-		0 252 0 271
Rushing	OWIIS		72		81									Opponents	3	0 10	17	7 31/	38 4/	14	J 2/1
Passing			98		93																
Penalty			11		13	Receivi	ng	No	. <u>Y</u> c	ds /	Avg	Lg	TD								
3rd Down: M	ade/Att		na		na	Grant		56	997	7 1	7.8	84t	7								
3rd Down	-		na		na	Walsto	n	26	469	9 1	8.0	65	3	Punting	No	Yds	A۱	va N	et TB	Lg	<u>B</u>
4th Down: M			na		na	Stevens	5	13	174	4 1	3.4	39	0	Burk	83	3335	40				
4th Down I	-		na		na	Huzvar		13	3	7	2.8	12	0	Eagles	83	3335	40	.2 33	3.1 1	68	
Possession A			na		na	Pihos		12	219	9 1	8.3	47	1	Opponents	88	3630	41	.3 35	5.0 5	63	
Total Net Ya	-		3335		3150	Ziegler		8	120	0 1	5.0	37	2	••							
Avg. Per G			277.9		262.5	Pollard		8	59	9	7.4	14	0								
Total Plays			795		751	Brewer		5	19	9	3.8	12	0	Punt Return	<u>15</u>	Ret	F	C Yo	ls Av	<u>L</u>	<u>TD</u>
Avg. Per P			4.2		4.2	Van Bu	ren	4	73		8.3	38	0	Bawel		34	n	a 26	51 7.	7 52	t 1
Net Yards Ru	,		1370		1396	Bawel		2			0.0	52	0	Stevens		16	n	a 17	72 10.8	3 56	t 1
Avg. Per G	-		114.2		116.3	Enke		2		9	9.5	18	0	Ferris LG		2	n	a 1	11 5.	5 1 <i>′</i>	1 0
Total Rush			434		408	Goldsto	n	2	12	2	6.0	8	0	Walston		2	n	a 1	13 6.	5 13	3 0
Net Yards Pa			1965		1754	Parmer	-	2	10		5.0	8	0	Van Buren		1	n	а	0 0.0) (0 0
Avg. Per G			163.8		146.2	Ferris l	_G	1			8.0	8	0	Eagles		53	n	a 44	6 8.	¥ 56	t 2
Sacked/Ya			307		410	Stringe	r	1			4.0	4	0	Opponents		55	n	a 57	71 10.4	74	t 1
Gross Yard			2272		2164	Eagles		154	2272			84t	13								
Att./Comp	letions		361/154	3	43/157	Oppone	ents	157	2164	4 1	3.8	63t	19								
Completio			42.7		45.8									Kickoff Retu	ırne	N	lo.	Yds	Ava	l a	TD
Had Interc	epted		19		20									Pollard	111112	_	21	528	<u>Avg</u> 25.1	<u>Lg</u> 66	TD 0
Punts/Avera	ge		83/40.2	8	8/41.3									Stevens			16	433	27.1	51	0
Net Punting	Āvg.		83/33.1	8	8/35.0	INTs		No.	Yds	A۱	να	Lg	TD	Ziegler			4	82	20.5	27	0
Penalties/Ya	rds		80/747	7	74/699	Bawel		8	121	15		35	0	Ferris LG			3	76	25.3	30	0
Fumbles/Ba	ll Lost		43/22		36/19	Sutton		3	54	18		30	0	Parmer			2	33	16.5	17	0
Touchdowns			31		38	Jarmol	ıık	2	48	24		45t	1	Craft			1	18	18.0	18	0
Rushing			10		10	Bednar		2	14		'.0	12	0	Sears			1	45	45.0	45	0
Passing			13		19	Craft		1	32	32		32t	1	Stringer			1	22	22.0	22	0
Returns			8		9	Sears		1	9		.0	9t	1	Van Buren			1	12	12.0	12	0
						Stringe	r	1	9		.0	9	0	Eagles			47	1173	25.0	66	
						Scott T		1	0		1.0	0	0	Opponents			44	1111	25.3	93t	
						Willey		1	0		1.0	0	0	орронена					20.0	700	-
						Ferris I	G	0	3			3	0								
Score By Per	inds	Q1	Q2 Q3	Q4 01	Pts	Ferris		0	3			3	0								
Eagles	1045		68 40	65 (Eagles		20	290	14	.5	45t	3	Pro Bowl Se	lectio	nns- I	R Ch	uck Re	dnarik I	HR Ru	SS
Opponents			85 72	70 (Oppone	ents	19	187		.8	38t	1	Craft, T Fran					unank,	ID IXu	33
эрропепта			00 12	, , ,	, 411	1 1				•			-	Jiuit, I I I al	in mil	. ∪y, ∟ !	CIE	1 11103			
Passing	Att	Cmp	Yds	Cmn ⁰ /	Yds/At	t TD	TD%	Int	Int%	Lg	Sk/Los	cŧ	Rat								
Thomason	212	<u>cmp</u> 95	1334	44.8			3.8	9	4.2	<u>Lg</u> 44	na/17		60.5								
Burk	82	37	561	44.8 45.1			4.9	5		84t	na/1/ na/10		59.0								
Enke	62 67	22	377	32.8			1.5	5 5	7.5	65	na/10		26.8								
Eagles	361	154	2272	32.8 42.7			3.6	19		84t	na/2		53.9								
Opponents	343	157	2164	42.7 45.8			5.5	20		63t	na/41		60.7								
obbougues	343	137	2104	40.0	0.3	. 17	5.5	20	5.0	001	11a/4 l		55.7								



Record: 7-4-1, 2 Head Coach: Jin S-27 L 21-31 0-02 T 21-21 0-10 L 13-37 0-17 W 23-7 0-25 W 56-17 N-01 W 35-7 N-08 W 30-7 N-15 W 45-14 N-21 W 38-0 N-29 L 28-37 D-06 L 0-10 D-13 W 42-27		27,819 19,099 45,802 18,681 22,064 27,547 24,331 27,813 19,402 20,294 21,579 38,654	Rushing Johnson Williams Ziegler Parmer Giancanelli Ledbetter Brewer Burk Pollard Thomason Stringer Gambold Eagles Opponents	No. 83 61 83 38 44 41 17 8 23 9 1 2	Yds 439 345 320 158 131 120 85 54 44 23 5 -2 1722 1117	Avg 5.3 5.7 3.9 4.2 3.0 2.9 5.0 6.8 1.9 2.6 5.0 -1.0	Lg 66t 48t 52 45 30 32 19 32t 11 20 5 0	TD 5 3 5 2 1 1 1 3 0 1 0 0 0 22 6	Scoring Walston Pihos Johnson Giancanelli Ziegler Williams Burk Ledbetter Parmer Bednarik Brewer Scott Thomason Pollard Eagles	7 5 6 1 5 5 4 3 3 3 1 2 2 1 0 1 1 1 0 1 1 0 0	Pa Rtt 5 0 110 0 0 0 0 0 0 0 0 0 0 0 0 0 0 0 0	45/48	FG 4/13		Pts 87 60 42 36 30 24 18 12 6 6 6 1 3352
TEAM STATS Total First Downs	EAGLES 256	<u>OPP</u> 186							Opponents	27 6		26/27	9/18		215
Rushing	97	69													
Passing	144 15	98 19	<u>Receiving</u> Pihos	<u>No.</u> 63	<u>Yds</u> 1049	<u>Avg</u> 16.7	<u>Lg</u> 59	TD 10							
Penalty 3rd Down: Made/Att	n a	na	Walston	41	750	18.3	62t	5	Punt Returns	Det	FC	Vda	A	1	TD
3rd Down Pct.	na	na	Williams	31	438	14.1	40	1	Punt Returns Pollard	<u>Ret</u> 20	FC na		Avg 5.3	Lg 20	TD 0
4th Down: Made/Att	na	na	Giancanelli Ziegler	20 15	346 211	17.3 14.1	47t 43	5 0	Williams	15	na		1.7	8	0
4th Down Pct. Possession Avg.	na na	na na	Parmer	14	89	6.4	43 15	0	Johnson	5	na		2.8	14	0
Total Net Yards	4811	2998	Ledbetter	13	137	10.5	34t	2	Giancanelli Hudson	4	na na		2.8 5.0	11 10	0
Avg. Per Game	400.9	249.8	Johnson	12	227	18.9	41	2	Eagles	46	na		3.6	20	0
Total Plays	848	705	Pollard Brewer	7 4	33 43	4.7 10.8	24 16	0	Opponents	45	na		5.7	54	0
Avg. Per Play Net Yards Rushing	5.7 1722	4.3 1117	Schnelker	4	34	8.5	12	0							
Avg. Per Game	143.5	93.1	Eagles	224	3357	15.0	62t	25							
Total Rushes	410	331	Opponents	167	2289	13.7	66t	17	Kickoff Returns	5 No	n	Yds	Avg	<u>Lg</u>	<u>TD</u>
Net Yards Passing Avg. Per Game	3089 257.4	1881 156.8							Williams		4		24.5	62	0
Sacked/Yards Lost	268	408							Pollard		3		23.2	49	0
Gross Yards	3357	2289	INT	N.	V-I -	A	1	TD	Johnson Giancanelli		4 2		17.3 22.5	26 38	0
Att./Completions	438/224	374/167	<u>INTs</u> Brookshier	<u>No.</u> 8	<u>Yds</u> 41	<u>Avg</u> 5.1	<u>Lg</u> 22	TD 0	Hudson		1	0	0.0	0	0
Completion Pct. Had Intercepted	51.1 31	44.7 24	Bednarik	6	116	19.3	41	1	Parmer		1	18	18.0	18	0
Punts/Average	53/42.4	79/42.5	Craft	4	46	11.5	27	0	Scott		1	0	0.0	0	0
Net Punting Avg.	53/37.2	79/38.6	Hudson Van Buren	3 1	74 13	24.7 13.0	42 13	0	Stringer Eagles		1 7		11.0 21.3	11 62	0 0
Penalties/Yards	84/779	63/606	Stringer	1	7	7.0	7	0	Opponents					04t	1
Fumbles/Ball Lost Touchdowns	37/15 49	27/17 27	Jarmoluk	1	2	2.0	2	0	••						
Rushing	22	6	Eagles	24	299	12.5	42	1							
Passing	25	17	Opponents	31	351	11.3	39	1	Pro Bowl Selec	tions. F	R Chu	ck Redn	arik C.k	(en Fa	ar-
Returns	2	4							ragut, T Frank I						
									Bobby Thomaso	on					
			Punting No	<u>Yds</u>		Net TB		<u>B</u>							
Score By Periods	<u>Q1</u> <u>Q2</u> <u>Q3</u> <u>Q4</u>	OT Pts	Burk 41 Bednarik 12	1765 483		39.3 0 38.1 0		0 0							
Eagles	72 94 68 118	0 352	Eagles 53	2248		37.2 1		0							
Opponents	54 41 48 72	0 215	Opponents 79	3354	42.5	38.6 7	64	0							
								_							
Passing Att Thomason 304	Cmp Yds Cmp 162 2462 5	9% Yds/A 3.3 8.1		<u>nt</u> <u>I</u> 20	<u>nt%</u> <u>L</u> 6.6 62			<u>Rat</u> 75.9							
Thomason 304 Burk 119		3.3 6.1 7.1 6.6		9	7.6 6			48.6							
Gambold 14	6 107 4	2.9 7.6			14.3 4	1 na	/19	30.1							
Ziegler 1		0.0 0.0		0			0/0	39.6							
Eagles 438 Opponents 374		1.1 7.6 4.7 6.1		31 24	7.1 62 6.4 66	-		66.2 53.2							
-pp-11-11-11-11-11-11-11-11-11-11-11-11-	220/ 4	0.1			30	IIu/'									



Record: 7-4-1, 2 Head Coach: Jin			Rushing Parmer Ledbetter	<u>No.</u> 119 81	<u>Yds</u> 408 241	3.4	<u>Lg</u> 24 14	TD 0 1	Scoring Walston Pihos	TD Ru Pa 11 0 11 10 0 10	Rt PAT 0 36/39 0		2Pt 0 0	Pts 114 60
S-26 W 28-10	Cleveland	26,546	Williams	47	183		33	1	Giancanelli	4 0 4	0		0	24
0-03 W 35-16	at Chicago Cardinals	17,084	Worden	58	128		12	1	Ledbetter	4 1 3	0		0	24
0-09 W 24-22	Pittsburgh	37,322	Moselle	29	114		14	1	Williams	4 1 3	0		0	24
0-17 W 49-21	at Washington	22,051	Giancanelli	33	47		11	0	Moselle	3 1 2	0		0	18
0-23 L 7-17	at Pittsburgh	39,075	Thomason	10	45		19	0	Norton	1 0 0	1		0	6
0-30 L 14-37	Green Bay	25,378	Burk	15	18		15	0	Willey	1 0 0	1		0	6
N-07 W 30-14	Chicago Cardinals	21,963	Johnson	7	16		11	0	Worden	1 1 0	0		0	6
N-14 L 14-27	at New York	46,565	Pihos	1	-1		-1	0	Team (safety)	0 0 0	0		0	2
N-21 L 0-6	at Cleveland	41,537	Norton	1	-3		-3	0	Eagles	39 4 33	2 36/39	9 4/10		
N-28 W 41-33	Washington	18,517	Eagles	401	1196		33	4	Opponents	27 8 13	6 25/27	-		230
D-05 T 13-13	at Detroit	54,939	Opponents	354	1063		50t	8	оррононие		nts regis	-		
D-12 W 29-14	New York	28,449	орроношь							орроне	e , eg.e		0 04.0	
TEAM STATS	EAGLES	<u>OPP</u>							Punt Returns	Ret I	C Yds	Avg	<u>Lg</u>	<u>TD</u>
Total First Downs	221	171	Receiving	No.	Yds	s Avg	Lg	TD	Williams	23	na 153	6.7	25	0
Rushing	66	64	Pihos	60	872		34	10	Norton	21	na 89	4.2	18	0
Passing	139	84	Williams	44	668		84t	3	Bednarik	2	na 26	13.0	24	0
Penalty	16	23	Walston	31	581		75t	11	Barni	1	na C	0.0	0	0
3rd Down: Made/Att	na	na	Moselle	17	242		38t	2	Cifelli TM	1	na C	0.0	0	0
3rd Down Pct.	na	na	Ledbetter	15	192		48t	3	Sharkey	1	na 5	5.0	5	0
4th Down: Made/Att	na	na	Giancanelli	14	195		50t	4	Eagles	49	na 273		25	0
4th Down Pct.	na	na	Parmer	12	40		16	0	Opponents	49	na 304	6.2	59t	1
Possession Avg.	na	na	Worden	7	63		23	0						
Total Net Yards	3803	2747	Luft	3	59		30	0						
Avg. Per Game	316.9	228.9	Willey	2	50		37	0						
Total Plays	802	699	Johnson	1	20		20	0	Kickoff Returns	s No.	Yds	Avg	Lg	<u>TD</u>
Avg. Per Play	4.7	3.9	Eagles	206	2982		84t	33	Giancanelli	17	387	22.8	33	0
Net Yards Rushing	1196	1063	Opponents	143	2030		72t	13	Ledbetter	8	175	21.9	38	0
Avg. Per Game	99.7	88.6							Moselle	7	149	21.3	27	0
Total Rushes	401	354							Johnson	6	152	25.3	34	0
Net Yards Passing	2607	1684							Bednarik	3	40	13.3	21	0
Avg. Per Game	217.3	140.3	INTs	No.	Yds	Avg	Lg	TD	Snyder	2	18	9.0	13	0
Sacked/Yards Lost	375	346	Hudson	8	89	11.1	32	0	Roffler	1	19	19.0	19	0
Gross Yards	2982	2030	Norton	5	110	22.0	69t	1	Stevens	1	6	6.0	6	0
Att./Completions	401/206	345/143	Robinson	4	41	10.3	18	0	Eagles	45	946	21.0	38	0
Completion Pct.	51.4	41.4	Kilroy	4	29	7.3	19	0	Opponents	52	1235	23.8	99t	2
Had Intercepted	30	28	Dowda	2	34	17.0	34	0						
Punts/Average	73/40.0	71/42.3	Barni	2	0	0.0	0	0						
Net Punting Avg.	73/34.7	71/38.2	Richardson	1	10	10.0	10	0						
Penalties/Yards	85/874	58/589	Bednarik	1	9	9.0	9	0	Pro Bowl Selec	tions: LB C	nuck Redi	narik OF	R Adri	an
Fumbles/Ball Lost	38/22	32/22	Sharkey	1	4	4.0	4	0	Burk, T Frank k					
Touchdowns	39	27	Eagles	28	326	11.6	69t	1	son, T Lum Sny			,		
Rushing	4	8	Opponents	30	476	15.9	59t	2	,		,			
Passing	33	13												
Returns	2	6						_						
			Punting No	<u>Yds</u>	Avg	Net TB		B 0						
Score By Periods	Q1 Q2 Q3 Q4	OT Pts	Burk 73	2918	40.0	34.7 4								
Eagles	51 93 69 71	0 284	Eagles 73	2918	40.0	34.7 4		0						
•	52 43 95 40	0 230	Opponents 71	3006	42.3	38.2 1	72	0						
Opponents	JZ 43 70 4U	U Z3U												
Passing Att		% Yds/At				Lg Sk/L		Rat						
Burk 231	123 1740 53			17		84t na/		80.4						
Thomason 170	83 1242 48			13		63 na/		60.9						
Eagles 401	206 2982 51			30		84t na/3		72.1						
Opponents 345	143 2030 41	.4 5.8	8 13 3.8 2	28	8.1 7	72t na/3	346	39.9						



Record: 4 Head Coa				ern		Rushing Giancane Goode LO		<u>No.</u> 97 83	Yds 385 297	5	Avg 4.0 3.6	Lg 20 36	<u>TD</u> 2 0	Scoring Bielski Pihos	TD 1 7		Pa Rt 0 0 7 0	23/2			
S-24 W	27-17	New Yo	nrk		29,597	Goode TI		76	277		3.6	36	0	Stribling	6		6 0			0	
0-01 L	30-31	Washir			31,891	Norton	٧I	36	144		4.0	23t	1	Walston	3		3 0		7 2/	-	
0-09 L	17-21	at Clev	5		43.974	Burk		36	132		3.7	30	2	Giancanelli	3		1 0		, 2,		
0-15 L	7-13	at Pitts			33,413	Parmer		34	129		3.8	36	1	Norton	3		1 1			0	
0-23 T	24-24		ago Caro	dinals	24,620	Wegert		26	120		4.6	38	2	Bawel	2		0 2			0	
0-30 W	24-0	Pittsbu	9	amats	31,164	Bielski		28	67		2.4	8	1	Burk	2		0 0			0	–
N-06 L	21-34		hington		25,741	Ledbette	r	21	48		2.4	7	0	Wegert	2		0 0			0	
N-13 W	33-17	Clevela	-		39,303	Thomaso		17	29		2.3 1.7	20	0	Ledbetter	1		1 0			0	
N-20 L	7-31	at New			22,075	Johnson)[]	3	27 1		0.3	4	0	Parmer	1		0 0			0	
N-27 L	21-23	Los An			31,648		_	3	-2		0.7	0		-		-			1 11/2		248
D-04 W	27-3		o Cardin	alc	19,478	Taliaferr	0						0	Eagles	31				-		
D-04 W	10-17		ago Bea		34,783	Walston		1	-3		3.0	-3	0	Opponents	28	12 1	2 4	27/2	8 12/2	3 U	231
D-II L	10-17	at Cilic	ауо реа	15	34,703	Goldston		14	-7		0.5	7	0								
TEAM STATS			FACLEC		ODD	Eagles		392	1317		3.4	38	9								
TEAM STATS	_		EAGLES	-	<u>0PP</u>	Opponer	its	455	1637	/	3.6	51	12	Don't Datoma		D-4	FC	VJ			TD
Total First Do	owns		219		174									Punt Returns		Ret	FC	<u>Yd</u>		<u>Lg</u>	
Rushing			71		89									Norton		20	na	3		13	
Passing			128		69									Bawel		15	na	3:		17	
Penalty			20	l	16	Receivin	9	No.			Avg	Lg	TD	Giancanelli		5	na	31		15	
3rd Down: M	-		na	1	na	Pihos		62			3.9	40t	7	Hudson		1	na		0.0	0	-
3rd Down I			na		na	Stribling		38	568		4.9	56	6	Eagles		41	na	9		17	
4th Down: Ma	ade/Att		na	1	na	Walston		27	443		6.4	63t	3	Opponents		36	na	20	6 5.7	66t	1
4th Down F	Pct.		na		na	Giancane	elli	25	379	9 1	5.2	59	1								
Possession A	۸vg.		na	1	na	Goode LO	3	11	152	2 1	3.8	50	0								
Total Net Yar	rds		3789)	3231	Goode TI	И	10	137	7 1	3.7	50	0	Kickoff Return	ıs	No).	Yds	Avg	Lg	TD
Avg. Per G	ame		315.8	}	269.3	Norton		11	125	5 1	1.4	36t	1	Giancanelli		1		267	24.3	29	0
Total Plays	5		792)	727	Bielski		8	48	3	6.0	19	0	Bawel			8	169	21.1	41	0
Avg. Per P			4.8	}	4.4	Ledbette	r	7	88	3 1	2.6	37t	1	Norton			8	281	35.1	96t	1
Net Yards Ru	,		1317	,	1637	Taliaferr	0	3	17	7	5.7	14	0	Wegert			4	87	21.8	28	0
Avg. Per G	-		109.8		136.4	Wegert		3	17	7	5.7	12	0	Snyder			3	34	11.3	14	0
Total Rush			392		455	Goldston		2	8	3	4.0	9	0	Goode LG			2	36	18.0	20	0
Net Yards Pa			2472		1594	Bawel		1	6	5	6.0	6	0	Goode TM			2	36	18.0	20	0
Avg. Per G	-		206.0		132.8	Parmer		1	-4		4.0	-4	0				1				
Sacked/Ya			224		216	Eagles		198	2696		3.6	63t	19	Ledbetter			1	21	21.0	21	0
Gross Yard			2696		1810	Opponen	te	124	1810			72t	12	Sharkey TM			1	11	11.0	11	0
Att./Compl			400/198		272/124	opponen		124	1010		7.0	, 20	12	Taliaferro			1	16	16.0	16	0
Completion			49.5		45.6									Eagles		3		922	23.6	96t	1
Had Interc			24		16	INTs		No.	Yds	A۱	/g	Lg	TD	Opponents		4	0	987	24.7	61	0
Punts/Avera			61/42.9		74/39.1	Bawel		9	168	18	-	42t	2								
	-		-		-	Hudson		3	48	16	.0	25	0								
Net Punting	-		61/39.2		74/37.5	Bednarik		1	36	36	.0	36	0								
Penalties/Ya			61/542		57/463	Ricca LG		1	33	33		33	0	Pro Bowl Sele							os,
Fumbles/Bal			35/21		27/20	Bell		1	30	30		30	n	LB Wayne Rob				y Thom	nason, T	Jim	
Touchdowns			31		28	Robinsor	1	1	20	20		20	0	Weatherall, E I	Norn	nan W	illey				
Rushing			9		12	Carrocci		1	7		.0	7	-								
Passing			19		12	Norton	0 20	1	0		.0	0	0								
Returns			3	1	3	Eagles		16	302	18		42t	2								
						Opponer	te	24	228		.5	53	0								
						opponen		24	220	,	.0	55	·								
Score By Per	riods		Q2 Q3		T Pts	<u>Punting</u>	No		Avg	Net		Lg	В								
Eagles		23		103	0 248	Burk	61		42.9	39.2		75	0								
Opponents		69	54 72	36	0 231	Eagles	61		42.9	39.2	1	75	0								
						Opponen	ts 74	2890	39.1	37.5	1	54	1								
Passing	Att	Cmp	Yds	Cmn ⁰ /	4 Yds/At	TD '	TD%	Int	Int%	<u>Lg</u>	Sk/Lo	st	Rat								
Burk	228	110	1359	48.2			3.9	<u>17</u>	7.5	59	na/19		49.2								
Thomason	171	88	1337	51.			5.8	7		63t	na/(80.0								
Norton	1/1	0	0	0.0			0.0	0	0.0	0		/0	39.6								
Eagles	400	198	2696	49.			4.8	24		63t	na/22		62.3	-							
Opponents	272	124	1810	45.6			4.4	16		72t	na/2		58.0								
Ohhousius	212	124	1010	45.0	0.00	, 12	4.4	10	J.7	, 21	iid/ Z	10	50.0								



Record: 3-8-1, Head Coach: Hu S-30 L 7-27 0-06 W 13-9 0-14 W 35-21 0-21 L 6-20 0-28 L 3-20 N-04 L 17-28 N-11 W 14-7 N-18 L 0-16 N-25 T 10-10 D-02 L 14-17 D-09 L 17-19 D-15 L 7-21	at Los Angeles 54 Washington 26 at Pittsburgh 37 Chicago Cardinals at New York 46 at Chicago Cardinals 27 Pittsburgh 22 Cleveland 25 San Francisco 15 at Cleveland 26 at Washington 22	Rushing Keller Schaefer Schaefer Bielski Giancanelli 1,375 Wegert 6,545 Berzinski 0,960 Thomason 2,652 B. Smith LG 5,894 B. Smith TN 7,326 Parmer Eagles 0,950 Opponents		Yds 433 320 162 148 127 72 61 48 18 8 -2 1377 1893	Avg 3.9 3.1 3.5 2.7 4.8 3.6 2.3 1.6 0.9 -2.0 3.3 3.7	Lg 51t 11 15 21 19 20 11 19 7 5 -2 51t 46	TD 4 2 1 1 0 0 2 0 0 0 1 1 1 1 1 1 1 1 1 1 1 1 1	Walston Keller Burnine LG Burnine TM Schaefer Thomason Bell Bielski Bredice Giancanelli Wegert Eagles 1	4 4 0 2 0 2 2 0 2 2 2 0 2 2 0 1 0 0 1 1 0 1 1 1 0 1 1 0 1 1 0	Rt PAT 17/18 0 17/18 0 0 0 0 0 0 1 0 0 0/0 0 0 1 17/18 0 23/25	6/13 0/1	0 0 0 0 0 0 0 0	53 24 12 12 12 12 6 6 6 6
TEAM STATS Total First Downs Rushing Passing Penalty 3rd Down: Made/Att 3rd Down: Made/Att 4th Down: Made/Att 4th Down Pct.	EAGLES 160 73 74 13 na na na	OPP 200 Receiving 110 Walston 69 Schaefer 21 Retzlaff na Burnine LG na Burnine TM na Bredice na Giancanelli	No. 39 13 12 10 10 10	Yds 590 117 159 208 208 146 104	4 Avg 15.1 9.0 13.3 20.8 20.8 14.6 10.4	Lg 51t 27 20 52 52 40t 18	TD 3 0 0 2 2 1 0	Punt Returns Riley Keller Giancanelli Eagles Opponents	Ret FC 17 na 15 na 4 na 36 na 50 na	73 146 22 241	Avg 4.3 9.7 5.5 6.7 5.7	Lg 35 40 18 40 29	TD 0 0 0
Possession Avg. Total Net Yards Avg. Per Game Total Plays Avg. Per Play Net Yards Rushing Avg. Per Game Total Rushes Net Yards Passing	221.2 2 667 4.0 1377 1 114.8 1 418	na Bielski 3226 Keller 68.8 Wegert 756 Berzinski 4.3 Stribling 1893 Rocky Ryan 57.8 Riley 513 Eagles 1333 Opponents	8 7 6 3 2 1 1 1 122 114	63 36 46 35 11 31 10 1556 1506	7.9 5.1 7.7 11.7 5.5 31.0 10.0 12.8 13.2	17 13 19 17 7 31 10 52 64t	0 0 0 0 0 0 0 0	Kickoff Returns Keller Riley Giancanelli Pellegrini Willey Bawel Bednarik Norton	No. 15 15 8 2 2 1 1 1	353 381 187 47 32 25 17	Avg 23.5 25.4 23.4 23.5 16.0 25.0 17.0 31.0	Lg 32 59 31 26 20 25 17 31	TD 0 0 0 0 0 0
Avg. Per Game Sacked/Yards Lost Gross Yards Att./Completions Completion Pct. Had Intercepted Punts/Average Net Punting Avg. Penalties/Yards Fumbles/Ball Lost Touchdowns Rushing Passing Returns	279 1556 1 249/122 243, 49.0 27 68/41.8 68/4 68/37.6 68/5	11.1 173 1506 /114 46.9 16 8ell 41.0 Norton Bednarik Bawel Brookshier Rocky Ryan Scott Campbell Eagles Opponents	No. 4 3 2 2 1 1 1 1 1 1 16 27	Yds 61 57 34 0 33 31 17 12 1 246 365	Avg 15.3 19.0 17.0 0.0 33.0 31.0 17.0 12.0 1.0	Lg 33 31 23 0 33 31 17 12 1 33 42	TD 1 0 0 0 0 0 0 0 0	B. Smith LG Eagles Opponents Pro Bowl Selectic Lansford, QB Bob		1073 666 uck Bedr			0 0
Score By Periods Eagles Opponents Passing Att Thomason 164 Burk 82 Schaefer 3 Eagles 249 Opponents 243	Q1 Q2 Q3 Q4 OT 44 34 31 34 0 31 56 59 69 0 Cmp Yds Cmp% Yds Cmp% Yds 82 1119 50.0 47.6 47.6 1 11 33.3 122 1556 49.0 46.9 46.9	5.20 1 1 3.67 1 33 6.25 6 2	% Int 1 .4 21 .2 6 .3 0	41.8 41.0 nt% L 12.8 5 7.3 4 0.0 1 10.8 5	Net 37.6 0 37.6 0 36.0 5	62 64 0st 166 113 0/0	B 1 0 Rat 40.7 36.9 84.7 37.4 60.1						



Record: 4-8, 5t Head Coach: Hu S-29 L 13-17 0-05 L 20-24		62,506 28,342	Rushing Barnes Peaks Keller Worden	No. 143 125 57 42	<u>Yds</u> 529 495 195 133	Avg 3.7 4.0 3.4 3.2	Lg 41 35 15	TD 1 1 0 0	Score By Periods Q1 Q2 Q3 Q4 OT Pts Eagles 37 36 27 73 0 173 Opponents 34 94 51 51 0 230
0-13 L 7-24 0-20 W 17-7 0-27 L 0-6 N-03 W 38-21 N-10 L 16-27	at Cleveland Cleveland at Pittsburgh at Chicago Cardinals Detroit	53,493 22,443 27,016 18,718 29,320	Norton Thomason Dorow McDonald Walston	2 15 17 12 1	73 62 52 36 7	36.5 4.1 3.1 3.0 7.0	61 19 14 22 7	0 3 2 0 0	Scoring TD Ru Pa Rt PAT FG 2Pt Pts Walston 1 0 1 0 20/21 9/12 0 53 McDonald 3 0 3 0 0 0 0 18 Thomason 3 3 0 0 0 0 12 Barnes 2 1 1 0 0 0 12
N-17 L 0-13 N-24 W 21-12	at New York Washington	42,845 20,730	Youngelman Jurgensen	0 10	3 -3	-0.3	3 8	0 2	Bielski 2 0 2 0 0/0 0/2 0 12 Dorow 2 2 0 0 0 0 0 12
D-01 W 7-6 D-08 L 7-42 D-14 L 27-31	Pittsburgh at Washington Chicago Cardinals	16,364 21,304 12,555	Eagles Opponents	424 451	1582 1714	3.7 3.8	61 64t	9 15	Jurgensen 2 2 0 0 12 Rocky Ryan 2 0 2 0 0 12 Ji. Harris 1 0 0 1 0 6
TEAM STATS	EAGLES	<u>0PP</u>							Norton 1 0 0 1 0 6 Peaks 1 1 0 0 0 6
Total First Downs	149 80	199	Receiving	No.	<u>Yds</u>	Avg	Lg	TD	Stribling 1 0 1 0 0 6
Rushing Passing	51	83 94	Barnes	19	212	11.2	67t	1	Eagles 21 9 10 2 20/21 9/14 0 173 Opponents 27 15 10 2 26/27 14/29 0 230
Penalty	18	22	Stribling Walston	14 11	194 266	13.9 24.2	58t 49	1 1	Opponents 27 15 10 2 26/27 14/29 0 230
3rd Down: Made/Att	na	na	Peaks	11	99	9.0	53	0	
3rd Down Pct.	na	na	Retzlaff	10	120	12.0	28	0	
4th Down: Made/Att 4th Down Pct.	na na	na na	McDonald	9	228	25.3	61t	3	Punt Returns Ret FC Yds Avg Lg TD
Possession Avg.	na	na	Bielski Burnine	8 7	81 63	10.1 9.0	19 16	2	McDonald 26 na 127 4.9 28 0 Keller 9 na 59 6.6 38 0
Total Net Yards	2737	3683	Rocky Ryan	4	91	22.8	46t	2	Ji. Harris 1 na 0 0.0 0 0
Avg. Per Game	228.1	306.9	Keller	4	31	7.8	30	0	Norton 1 na 13 13.0 13 0
Total Plays Avg. Per Play	628 4.4	708 5.2	Worden	1	3	3.0	3	0	Eagles 37 na 199 5.4 38 0
Net Yards Rushing	1582	1714	Gaona	1	-9	-9.0	-9	0	Opponents 45 na 351 7.8 36 0
Avg. Per Game	131.8	142.8	Eagles Opponents	99 133	1379 2083	13.9 15.7	67t 64	10 10	
Total Rushes	424	451	орронента	100	2003	13.7	04	10	
Net Yards Passing	1155	1969							Kickoff Returns No. Yds Avg Lg TD
Avg. Per Game Sacked/Yards Lost	96.3 224	164.1 114	INTs	No.	Yds	Avg	Lg	TD	Keller 15 320 21.3 37 0 McDonald 11 304 27.6 50 0
Gross Yards	1379	2083	Norton	4	155	38.8	99t	1	Peaks 5 98 19.6 27 0
Att./Completions	204/99	257/133	Brookshier	4	74	18.5	40	0	Worden 4 63 15.8 19 0
Completion Pct.	48.5	51.8	Ji. Harris Bednarik	3 3	99 51	33.0 17.0	65t 37	1 0	Bielski 2 11 5.5 10 0
Had Intercepted Punts/Average	23 68/41.1	17 58/42.8	Bell	2	38	17.0	38	0	Norton 2 33 16.5 18 0 Bell 1 7 7.0 7 0
Net Punting Avg.	68/35.4	58/37.6	Wydo	1	25	25.0	25	0	Wydo 1 2 2.0 2 0
Penalties/Yards	75/654	65/642	Eagles	17	442	26.0	99t	2	Eagles 41 838 20.4 50 0
Fumbles/Ball Lost	25/16	26/19	Opponents	23	340	14.8	55	1	Opponents 31 737 23.8 42 0
Touchdowns	21 9	27 15							
Rushing Passing	10	10	Punting No	Yds	Avg	Net TB	<u>Lg</u>	<u>B</u>	
Returns	2	2	Norton 68	2798	41.1	35.4 2		1	Pro Bowl Selections: FB Bill Barnes, LB Chuck Bed-
			Eagles 68 Opponents 58	2798 2481		35.4 2 37.6 5		1	narik, S Jerry Norton, E Tom Scott
Passing Att	Cmp Yds Cm	o% Yds/A				<u>_g Sk/L</u>		Rat	
Thomason 92		0.0 6.8					/46	47.2	
Jurgensen 70 Dorow 36		7.1 6.7 7.2 5.8					/88 /90	53.6 35.6	
Dorow 36 Peaks 3		7.2 5.8 6.7 18.6					0/0	35.6 70.1	
McDonald 1		0.0 11.0		0				112.5	
Barnes 1		0.0 0.0		0		0	0/0	39.6	
Norton 1		0.0 0.0		0			0/0	39.6	
Eagles 204 Opponents 257		8.5 6.7 1.8 8.1		3 ′ 7		7t na/2 54 na/		47.4 64.4	
opposition 207	100 2000 0	0.1	. 10 0.7 1	•	3.0	-→ 11d/		J-7	



Record: 2-9-1, 1 Head Coach: Bu S-28 L 14-24	t-5th in Eastern ick Shaw Washington	36,850	Rushing Barnes Peaks Wells	No. 156 115 24	Yds 551 386 92	Avg 3.5 3.4 3.8	Lg 70t 23 12	TD 7 3 1	Score By Periods Eagles Opponents	Q1 65 75	Q2 Q3 69 38 117 62	63	OT Pts 0 235 0 306
0-05 W 27-24 0-12 L 3-24 0-19 L 24-30 0-26 L 35-38 N-02 T 21-21	New York at Pittsburgh San Francisco at Green Bay at Chicago Cardinals	23,178 23,153 33,110 31,043 17,486	Kowalczyk Myers Van Brocklin Jurgensen McDonald	17 9 8 1 3	43 23 5 1 -4	2.5 2.6 0.6 1.0 -1.3	17 15 2 1 5	1 0 1 0 0	Walston McDonald	D Ru Pa 3 0 3 9 0 9 7 7 0	Rt PAT 0 31/31 0		G 2Pt Pts 4 0 67 0 54 0 42
N-09 L 24-31 N-16 W 49-21 N-23 L 14-28 N-30 L 10-24 D-07 L 14-21 D-14 L 0-20	Pittsburgh Chicago Cardinals at Cleveland at New York Cleveland at Washington	26,306 18,315 51,319 35,438 36,773 22,621	Retzlaff Eagles Opponents	334 488	1093 1929	-4.0 3.3 4.0	-4 70t 55t	13 15	Retzlaff Bielski Kowalczyk Mitcham	5 3 2 2 0 2 1 0 1 1 1 0 1 0 1 1 1 0	0 0 0 0 0		0 30 0 12 0 6 0 6 0 6
TEAM STATS Total First Downs Rushing	EAGLES 222 72 125	OPP 225 101 100	Receiving Retzlaff Barnes McDonald	No. 56 35 29	Yds 766 423 603	Avg 13.7 12.1 20.8	Lg 49 33 91t	<u>TD</u> 2 0 9	Wells Eagles 3	1 1 0 1 13 18 9 15 22	0 0 31/31 2 39/39	-	0 6 4 0 235
Passing Penalty 3rd Down: Made/Att 3rd Down Pct. 4th Down: Made/Att	25 na na na	24 na na na	Peaks Bielski Walston Kowalczyk	29 23 21 8	248 234 298 72	8.6 10.2 14.2 9.0	33t 30 71t 15	2 1 3 0	Punt Returns Wells		<u>FC</u> <u>Yds</u> na 158		<u>Lg</u> <u>TD</u> 65 0
4th Down Pct. Possession Avg. Total Net Yards Avg. Per Game	na na 3790 315.8	na na 4047 337.3	Wells Myers Mitcham Nacrelli Eagles	4 4 3 2 214	49 25 39 15 2772	12.3 6.3 13.0 7.5	21 13 20 11 91t	0 0 1 0	McDonald Riley Koman Norton	18 i 7 i 1 i	na 135 na 27 na 5 na 8	7.5 3.9 5.0 8.0	35 0 10 0 5 0 8 0
Total Plays Avg. Per Play Net Yards Rushing Avg. Per Game Total Rushes	736 5.1 1093 91.1 334	777 5.2 1929 160.8 488	Opponents	138	2244	16.3	71t	22	Ryan TM Eagles Opponents	47 i	na 0 na 333 na 363	7.1	0 0 65 0 68t 1
Net Yards Passing Avg. Per Game Sacked/Yards Lost Gross Yards Att./Completions	2697 224.8 75 2772 402/214 53.2	2118 176.5 126 2244 289/138 47.8	INTS Pellegrini Bell Scott Ryan TM Hudson	No. 4 2 2 1 1 1	90 33 15 38 15	Avg 22.5 16.5 7.5 38.0 15.0	Lg 40 33 10 38 15	0 0 0 0 0	Kickoff Returns McDonald Wells Riley	No. 14 14 9	Yds 262 336 205	Avg 18.7 24.0 22.8	Lg TD 32 0 44 0 35 0
Completion Pct. Had Intercepted Punts/Average Net Punting Avg. Penalties/Yards Fumbles/Ball Lost	21 54/41.2	15 53/43.1 53/36.1 74/722 18/12	Riley Koman Kowalczyk Brookshier Norton	1 1 1 1	8 5 2 0	8.0 5.0 2.0 0.0 0.0	8 5 2 0	0 0 0 0	Bielski Jacobs Koman Eagles Opponents	5 2 1 45 40	66 24 7 900 961	13.2 12.0 7.0 20.0 24.0	18 0 20 0 7 0 44 0 98t 1
Touchdowns Rushing Passing Returns	31 13 18 0	39 15 22 2	Eagles Opponents Punting No	15 21 <u>Yds</u>	206 242 Avg	13.7 11.5 Net TB	40 39 <u>Lg</u>	0 0	Pro Bowl Selection	orton, E P			
			Van Brocklin 54 Eagles 54	2225 2225 2285	41.2 41.2 43.1	33.4 3 33.4 3 36.1 2	58 58	1 0	QB Norman Van E	3rocklin			
PassingAttVan Brocklin374Jurgensen22Barnes6Eagles402	Cmp Yds Cmp9 198 2409 52. 12 259 54. 4 104 66. 214 2772 53.	5 11.7° 7 17.3°	4 15 4.0 20 7 0 0.0 7 3 3 50.0 0) 1)	5.3 9 4.5 6 0.0 7	61 na,	/46 /29 0/0 1	Rat 64.1 77.6 149.3 68.3					
Opponents 289	138 2244 47.8					1t na/1		78.0					



Record: 7-5, t-2 Head Coach: Bu S-27 L 14-24 0-04 W 49-21 0-11 W 28-24 0-18 L 7-24 0-25 W 28-24 N-01 W 30-23 N-08 L 7-28 N-15 W 27-17 N-22 W 23-20 N-29 L 0-31 D-06 W 34-14 D-13 L 21-28		41,697 27,023 27,343 68,783 20,112 39,854 58,275 28,887 47,425 22,191 24,325 45,952	Rushing Barnes Peaks Sapp Kowalczyk Van Brocklin Walston Pagliei McDonald Retzlaff Eagles Opponents	No. 181 124 41 26 11 2 2 2 2 2 391 429	Yds 687 451 145 37 13 8 -5 -10 -11 1315 2068	Avg 3.8 3.6 3.5 1.4 1.2 4.0 -2.5 -5.0 -5.5	Lg 61t 34 17 6 12 7 1 -4 -5 61t 80t	TD 7 3 1 0 2 0 0 0 0 13 15	Score By Perio Eagles Opponents Scoring McDonald Barnes Walston Cothren Peaks Van Brocklin Bielski Huth Owens	TD Ru	2a Rt P 00 1 2 0 3 0 33/ 0 0 0 0 0	34 0 /1 8/	OT Pts 0 268 0 278 FG 2Pt Pts 0 66 0 54 /1 0 51 18 0 25 0 18 0 12 /5 0 6 0 6 0 6
TEAM STATS Total First Downs Rushing	EAGLES 211 78	OPP 220 103	Receiving McDonald Retzlaff	<u>No.</u> 47 34	Yds 846 595	18.0 17.5	<u>Lg</u> 71 45	TD 10 1	Powell Retzlaff Sapp Weber	1 0 1 0 1 1 1 0	0 1 1 0 0 0 0 1		0 6 0 6 0 6 0 6
Passing	120	101	Barnes	32	314	9.8	47t	2	Eagles		7 5 34/	35 8/2	
Penalty 3rd Down: Made/Att	13 na	16 na	Peaks Walston	28 16	209 279	7.5 17.4	23 40	0	Opponents	36 15 1		36 9/2	20 0 278
3rd Down Pct.	na	na	Bielski	15	264	17.6	57	1					
4th Down: Made/Att	na	na	Kowalczyk	9	33	3.7	13	0					
4th Down Pct.	na	na	Sapp	6	47	7.8	13	0					
Possession Avg. Total Net Yards	na 3887	na 3938	MacAfee TM	5 2	48 9	9.6 4.5	14 11	0	Punt Returns	Ret	FC Y	ds Avo	g Lg TD
Avg. Per Game	323.9	328.2	Pagliei Eagles	194	2644	13.6	71	17	McDonald	21		15 5.5	
Total Plays	743	721	Opponents	144	2074	14.4	51	17	Powell	15	na 1	24 8.3	3 58t 1
Avg. Per Play	5.2	5.5	••						Eagles	36		39 6.6	
Net Yards Rushing	1315	2068							Opponents	40	na 3	12 7.8	3 65 1
Avg. Per Game	109.6	172.3	<u>INTs</u>	No.	Yds	Avg	<u>Lg</u>	TD					
Total Rushes	391	429	Carr	5	65	13.0	26	0					
Net Yards Passing Avg. Per Game	2572 214.3	1870 155.8	Pellegrini	3	42	14.0	39	0	Kickoff Return	s <u>N</u> o	o. Yds	Avg	Lg TD
Sacked/Yards Lost	na/72	na/204	Powell Brookshier	3 3	17 13	5.7 4.3	17 8	0	McDonald	2	4 444	18.5	36 0
Gross Yards	2644	2074	Weber	2	8	4.0	8	0	Powell		4 379	27.1	95 0
Att./Completions	352/194	292/144	Johnson	1	22	22.0	22	0	Wilson		2 4 1 0	2.0	4 0
Completion Pct.	55.1	49.3	M. Campbell	1	0	0.0	0	0	DeLucca Nocera		1 0 1 15	0.0 15.0	0 0 15 0
Had Intercepted	16	20	Khayat	1	0	0.0	0	0	Eagles	4	2 842	20.0	95 O
Punts/Average Net Punting Avg.	54/42.7 54/36.2	48/41.1 48/34.9	Riley	1	0	0.0	0	0	Opponents		7 819	22.1	34 0
Penalties/Yards	52/501	47/457	Eagles Opponents	20 16	167 360	8.4 22.5	39 70t	0					
Fumbles/Ball Lost	26/8	28/20	Opponents	10	300	22.5	701	2					
Touchdowns	35	36						_					
Rushing	13	15	Punting No Van Brocklin 53	<u>Yds</u> 2263	<u>Avg</u>	Net TE 36.2	Lg 5 9	<u>В</u> 1	Pro Bowl Selec				
Passing	17	17	Pagliei 1	2263 45	42.7 45.0	45.0		0	shier, T Marion Jess Richardso				onald, I
Returns	5	4	Eagles 54	2308	42.7		2 59	1	Jess Richardso	iii, QD Noi	IIIdii Vdii I	DIOCKIII	
			Opponents 48	1975	41.1	34.9	3 60	0					
Passing Att	Cmp Yds Cmp					Lg Sk/L		Rat					
Van Brocklin 340		5.2 7.70		4			/72	79.5					
Barnes 7 Jurgensen 5		0.0		2 :	28.6 nn 1		0/0	0.0 114.2					
Jurgensen 5 Eagles 352		0.0 5.4 5.1 7.5		6				76.5	-				
Opponents 292		7.3 7.3 7.10		20		51 na/:	-	63.6					
						•							



			st in Eastern ck Shaw	
S-25	L	24-41	Cleveland	56,303
S-30	W	27-25	at Dallas	18,500
0-09	W	31-27	St. Louis	33,701
0-16	W	28-10	Detroit	38,065
0-23	W	31-29	at Cleveland	64,850
N-06	W	34-7	Pittsburgh	58,324
N-13	W	19-13	Washington	39,361
N-20	W	17-10	at New York	63,571
N-27	W	31-23	New York	60,547
D-04	W	20-6	at St. Louis	21,358
D-11	L	21-27	at Pittsburgh	22,101
D-18	W	38-28	at Washington	20,558
NFL C	HAMF	PIONSHIE		
D-26	W	17-13	Green Bay	67,325

TEAM STATS	EAGLES	<u>OPP</u>
Total First Downs	190	205
Rushing	54	117
Passing	121	81
Penalty	15	7
3rd Down: Made/Att	na	na
3rd Down Pct.	na	na
4th Down: Made/Att	na	na
4th Down Pct.	na	na
Possession Avg.	na	na
Total Net Yards	3950	4027
Avg. Per Game	329.2	335.6
Total Plays	na	na
Avg. Per Play	na	na
Net Yards Rushing	1134	2200
Avg. Per Game	94.5	183.3
Total Rushes	351	449
Net Yards Passing	2816	1827
Avg. Per Game	234.7	152.3
Sacked/Yards Lost	na/141	na/157
Gross Yards	2957	1984
Att./Completions	331/177	283/139
Completion Pct.	53.5	49.1
Had Intercepted	20	30
Punts/Average	60/43.1	48/43.6
Net Punting Avg.	na/na	na/na
Penalties/Yards	57/544	54/597
Fumbles/Ball Lost	24/10	31/15
Touchdowns	40	29
Rushing	9	14
Passing	29	14
Returns	2	1

Rushing	No.	<u>Yds</u>	Av	g	<u>Lg</u>	<u>TD</u>
Peaks	86	465		.4	57	3
Barnes	117	315		.7	23t	4
Dean	113	304		.7	32	0
Brown	9	35		.9	13	2
Sapp	9	20		.2 .3	7 9	0
Jurgensen Retzlaff	4 2	5 3		.s .5	7	0
Van Brocklin	11	-13	-1		1	0
Eagles	351	1134	3		57	9
Opponents	449	2200	4		87t	14
			-	-		
Description	M-	V-I -			1	TD
Receiving Retzlaff	<u>No.</u> 46	<u>Yds</u> 826	18	vg ∩	<u>Lg</u> 57t	TD 5
McDonald	39	801	20		64t	13
Walston	30	563	18		49t	4
Barnes	19	132		.9	16	2
Dean	15	218	14		49t	3
Peaks	14	116		.3	34	0
Brown	9	247	27	.4	71	2
Lucas	3	34	11	.3	19	0
Sapp	2	20	10	.0	14	0
Eagles	177	2957	16.		71	29
Opponents	139	1984	14.	.3	86t	14
<u>INTs</u>	No.	Yds	Avg	l	Lg	TD
Burroughs	9	124	13.8		46	0
Weber	6	48	8.0		13	0
Freeman	4	67	16.8		48	0
Baughan	3	50	16.7		18	0
Johnson	3	34	11.3		33	0
Carr Bednarik	2	4 0	2.0 0.0		4 0	0
Brookshier	1	14	14.0		14	0
Eagles	30	341	11.4		48	0
Opponents	20	277	13.9		37	1
Punting No	Yds	Ava	Net	ТВ	Lg	В
Van Brocklin 60	2585	43.1	na	na	70	0
Eagles 60	2585	43.1	na	na	70	0
Opponents 48	2094	43.6	na	na	62	0
Punt Returns	Ret	FC	Yds	Avg	Lq	TD
Dean	16	na	65	4.1	15	0
Brown	10	na	47	4.7		0
Jackson	1	na	5	5.0	5	0
McDonald	1	na	2	2.0		0
Eagles	28	na	119	4.3		0
Opponents	34	na	166	4.9	24	0

Rushing Peaks Barnes Dean	No. 86 117 113	Yds 465 315 304	Av 5. 2.	.4 .7	Lg 57 23t 32	TD 3 4 0	Sco Ea Op
Brown Sapp	9 9	35 20	3. 2.	.9 .2	13 7	2	Sco Wa
Jurgensen Retzlaff Van Brocklin	4 2 11	5 3 -13	1. 1. -1.		9 7 1	0 0 0	Mc Ba
Eagles Opponents	351 449	1134 2200	3. 4.	2	57 87t	9	Re Bro De Pe
Receiving Retzlaff	<u>No.</u> 46	<u>Yds</u> 826	<u>Av</u> 18.	⁄g ∩	<u>Lg</u> 57t	<u>TD</u> 5	Ca Sm Wi
McDonald Walston	39 30	801 563	20. 18.	.5 .8	64t 49t	13 4	Ea Op
Barnes Dean Peaks	19 15 14	132 218 116	6. 14. 8.	.5	16 49t 34	2 3 0	
Brown Lucas	9	247 34	27. 11.	.4 .3	71 19	2 0	<u>Kid</u> De
Sapp Eagles Opponents	177 139	20 2957 1984	10. 16. 14.	.7	14 71 86t	0 29 14	Bro Re Ro
							Ba Mc Ca
<u>INTs</u>	No.	Yds	Avg	l	Lg	TD	Lu
Burroughs	9	124	13.8		46	0	Wi
Weber	6	48	8.0		13	0	Ea
Freeman	4 3	67 50	16.8		48 18	0	0p
Baughan Johnson	3	34	16.7 11.3		33	0	
Carr	2	4	2.0		4	0	
Bednarik	2	0	0.0		0	0	Wa
Brookshier	1	14	14.0		14	0	(21
Eagles Opponents	30 20	341 277	11.4 13.9		48 37	0 1	(23 Wi
Punting No	Vda	A	Nat	TD	1	В	0p (N,
Punting No Van Brocklin 60	<u>Yds</u> 2585	<u>Avg</u> 43.1	Net na	TB na	<u>Lg</u> 70	<u>B</u> 0	(26
Eagles 60	2585	43.1	na	na	70	0	
Opponents 48	2094	43.6	na	na	62	0	Pr Be
Punt Returns	Ret	FC	Yds	Avg		<u>TD</u>	To
Dean	16	na	65	4.1	15	0	Br
Brown	10	na	47	4.7	12	0	
Jackson McDonald	1 1	na na	5 2	5.0 2.0	5 2	0	
Eagles	28	na na	119	4.3	15	0	
Opponents	34	na	166	4.9	24	0	

Score By Peri	<u>ods</u>		Q1	G	2	$\mathbf{Q}3$	Q4	01	Pts
Eagles			51	7	8	44	148	0	321
Opponents			74	6	2	53	57	0	246
<u>Scoring</u>	<u>TD</u>	Ru	Pa	Rt		PAT	<u>F</u>	G 2P	t Pt
Walston	4	0	4	0	39	9/40	14/2	0 (10!

Scoring	TD	Ru	Pa	Rt	PAT	FG	2Pt	Pts
Walston	4	0	4	0	39/40	14/20	0	105
McDonald	13	0	13	0			0	78
Barnes	6	4	2	0			0	36
Retzlaff	5	0	5	0			0	30
Brown	4	2	2	0			0	24
Dean	3	0	3	0			0	18
Peaks	3	3	0	0			0	18
Carr	1	0	0	1			0	6
Smith	1	0	0	1			0	6
Wittenborn LG	0	0	0	0	0/0	0/3	0	0
Eagles	40	9	29	2	39/40	14/20	0	321
Opponents	29	14	14	1	24/28	16/28	0	246

Kickoff Returns	No.	<u>Yds</u>	<u>Avg</u>	<u>Lg</u>	TD
Dean	26	533	20.5	30	0
Brown	11	295	26.8	79	0
Reichow	4	28	7.0	12	0
Robb	4	44	11.0	15	0
Baughan	2	18	9.0	17	0
McDonald	2	45	22.5	26	0
Carr	1	5	5.0	5	0
Lucas	1	5	5.0	5	0
Wilson	1	0	0.0	0	0
Eagles	52	973	18.7	79	0
Opponents	53	1076	20.3	37	0

Yalston: (N,21G) (21G,27G) (N, N,27G) () (N,38G) 1G,32N,11G) (22G,10G) (17B,12G) (15G) (32G,39G) ()

(ittenborn, S.F.-Phi.: () () () () (33N,45N,19N0) ()

pponents: (N,36G,15G) (31G,45G) (18G,12G) I,33G) (N,12G,23G,44G) (42N) (N, N,18G,17G) 6G,36N,45N,46N) (35G,31G,15G) (N) () (38N,37N)

ro Bowl Selections: LB Maxie Baughan, LB Chuck ednarik, CB Tom Brookshier, T Marion Campbell, WR ommy McDonald, E Pete Retzlaff, QB Norman Van rocklin, E/K Bobby Walston

<u>Passing</u> Van Brocklin	<u>Att</u> 284	<u>Стр</u> 153	<u>Yds</u> 2471	<u>Cmp%</u> 53.9	Yds/Att 8.70	<u>TD</u> 24	TD% 8.5	<u>Int</u> 17	<u>Int%</u> 6.0	Lg 64t	Sk/Lost na/96	<u>Rat</u> 86.5
Jurgensen	44	24	486	54.5	11.05	5	11.4	1	2.3	71	na/45	122.0
Barnes	3	0	0	0.0	0.00	0	0.0	2	66.7	0	0/0	0.0
Eagles	331	177	2957	53.5	8.93	29	8.8	20	6.0	71	na/141	87.9
Opponents	283	139	1984	49.1	7.01	14	4.9	30	10.6	86t	na/157	49.1



			nd in Eastern								
Head	Coa	ich: Ni	ck Skorich								
S-17	W	27-20	Cleveland	60,671							
S-24	W	14-7	Washington	50,108							
0-01	L	27-30	St. Louis	59,399							
0-08	W	21-16	Pittsburgh	60,671							
0-15	W	20-7	at St. Louis	20,262							
0-22	W	43-7	at Dallas	25,000							
0-29	W	27-24	at Washington	31,066							
N-05	W	16-14	Chicago	60,671							
N-12	L	21-38	at NY Giants	62,800							
N-19	L	24-45	at Cleveland	68,399							
N-26	W	35-13	Dallas	60,127							
D-03	W	35-24	at Pittsburgh	21,653							
D-10	L	24-28	NY Giants	60,671							
D-17	W	27-24	at Detroit	44,231							
PLAYO	PLAYOFF BOWL (at Miami)										
J-06	L	10-38	Detroit	25,612							

0-01	L	27-30	St. Louis	59,399	Jur					
0-08 \	Ν	21-16	Pittsburgh	60,671	Sap					
0-15 \	Ν	20-7	at St. Louis	20,262	Hill					
0-22	Ν	43-7	at Dallas	25,000	Ret					
0-29	Ν	27-24	at Washington	31,066	Eag					
N-05 \	Ν	16-14	Chicago	60,671	Орр					
N-12	L	21-38	at NY Giants	62,800	• • •					
N-19	L	24-45	at Cleveland	68,399						
N-26 \	Ν	35-13	Dallas	60,127	Rec					
D-03 \	Ν	35-24	at Pittsburgh	21,653	Mc[
D-10	L	24-28	NY Giants	60,671	Ret					
D-17 \	Ν	27-24	at Detroit	44,231	Wal					
PLAYOFF	BC	WL (at I	Miami)		Pea					
J-06	L	10-38	Detroit	25,612	Dea					
					Bar					
TEAM STA	<u>\TS</u>		EAGLES	<u> 0PP</u>	Bro					
Total Firs	t Do	wns	252	267	Luc					
Rushing	3		78	116	Sap					
Passing	ı		158	145	Eag					
Penalty			16	6	0pp					
3rd Down	: Ma	de/Att	na	na						
3rd Dov	vn F	ct.	na	na						
4th Down:	Ma	de/Att	na	na	INT					
4th Dov	vn P	ct.	na na							

Rushing	78	116
Passing	158	145
Penalty	16	6
3rd Down: Made/Att	na	na
3rd Down Pct.	na	na
4th Down: Made/Att	na	na
4th Down Pct.	na	na
Possession Avg.	na	na
Total Net Yards	5112	4927
Avg. Per Game	365.1	351.9
Total Plays	na	na
Avg. Per Play	na	na
Net Yards Rushing	1507	2007
Avg. Per Game	107.6	143.4
Total Rushes	373	474
Net Yards Passing	3605	2920
Avg. Per Game	257.5	208.6
Sacked/Yards Lost	na/219	na/263
Gross Yards	3824	3183
Att./Completions	429/241	383/224
Completion Pct.	56.2	58.5
Had Intercepted	26	17
Punts/Average	55/43.7	64/41.8
Net Punting Avg.	na/na	na/na
Penalties/Yards	42/500	62/684
Fumbles/Ball Lost	25/14	27/16
Touchdowns	46	38
Rushing	10	12
Passing	34	23
Returns	2	3

Rushing		No.	Yds	Avg	Lg	<u>TD</u>
Peaks		135	471	3.5	33	5
Brown		50	338	6.8	47	1
Dean		66	321	4.9	44	2
Barnes		92	309	3.4	43	1
Jurgensen		20 7	27 24	1.4 3.4	14 8	0 1
Sapp Hill		2	9	3.4 4.5	7	0
Retzlaff		1	8	8.0	8	0
Eagles		373	1507	4.0	47	10
Opponents		474	2007	4.2	54t	12
• •						
Receiving		<u>No.</u>	<u>Yds</u>		<u>Lg</u>	<u>TD</u>
McDonald Retzlaff		64 50	1144 769	17.9 15.4	66 61t	13 8
Walston		34	769 569	16.7	68	2
Peaks		32	472	14.8	48	0
Dean		21	335	16.0	60t	1
Barnes		15	194	12.9	59t	3
Brown		14	264	18.9	65	2
Lucas		8	67	8.4	18	5
Sapp		3	10	3.3	8	0
Eagles		241	3824	15.9	69	34
Opponents		224	3183	14.2	84t	23
<u>INTs</u>		No.	Yds	Avg	Lg	TD
Burroughs		7	90	12.9	42	0
Cross		2	36	18.0	36	0
Bednarik		2	33	16.5	33	0
Brookshier		2	20	10.0	20	0
Carr		2	20	10.0	20	0
Baughan		1 1	22 15	22.0 15.0	22 15	0
Taseff LG Weber		1	15 15	15.0	15 15	0
Nocera		0	3	0.0	3	0
Eagles		17				
-		17	239	14.1	42	0
Opponents		26	239 294	14.1 11.3	42 65t	1
Opponents						-
	No	26	294	11.3	65t	1
<u>Punting</u>	<u>No</u>	26 Yds	294 <u>Avg</u>	11.3	65t	1 <u>B</u>
	No 55 55	26	294	11.3	65t B Lg a 64	1
Punting Hill	55	26 <u>Yds</u> 2403	Avg 43.7	11.3 <u>Net</u> <u>T</u> na n	65t B Lg a 64 a 64	1 <u>B</u> 0
Punting Hill Eagles Opponents	55 55 64	26 <u>Yds</u> 2403 2403	294 Avg 43.7 43.7	Net T na n na n	65t B Lg a 64 a 64	1 B 0
Punting Hill Eagles Opponents	55 55 64	26 Yds 2403 2403 2675 Ret	Avg 43.7 43.7 41.8	Net T na n na n na n	65t B Lg a 64 a 64 a 69	1 <u>B</u> 0 0 1
Punting Hill Eagles Opponents Punt Return Dean	55 55 64	26 Yds 2403 2403 2675 Ret 18	Avg 43.7 43.7 41.8 FC na	11.3 Net T na n na n na n 140 7	65t B Lg a 64 a 64 a 69 /g Lg .8 28	1 <u>B</u> 0 0 1 <u>TD</u>
Punting Hill Eagles Opponents Punt Return Dean Brown	55 55 64	26 Yds 2403 2403 2675 Ret 18 8	Avg 43.7 43.7 41.8 FC na na	Net T na n na n na n na n 140 7 125 15	65t B	1 B 0 0 1 TD 0
Punting Hill Eagles Opponents Punt Return Dean Brown Cross	55 55 64	26 Yds 2403 2403 2675 Ret 18 8 7	Avg 43.7 41.8 FC na na na	11.3 Net T na n na n na n na n n 125 15 77 11	65t B Lg a 64 a 64 a 69 /g Lg .8 28 .6 66t .0 21	1 B 0 0 1 TD 0 1 0
Punting Hill Eagles Opponents Punt Return Dean Brown Cross Taseff LG	55 55 64	26 Yds 2403 2403 2675 Ret 18 8 7 5	Avg 43.7 41.8 FC na na na na	Net na n na n na na n na na n na n na n n	65t B Lg a 64 a 64 a 69 /g Lg .8 28 .6 66t .0 21 .8 23	1 B 0 0 1 TD 0 1 0 0
Punting Hill Eagles Opponents Punt Return Dean Brown Cross Taseff LG Baughan	55 55 64	26 Yds 2403 2403 2675 Ret 18 8 7 5 1	Avg 43.7 41.8 FC na na na na na na	Net na n na na na na na na na na na na na n	65t B Lg a 64 a 64 a 69 rg Lg 8 28 .6 66t .0 21 .8 23 .0 11	1 0 0 1 TD 0 1 0 0 0
Punting Hill Eagles Opponents Punt Return Dean Brown Cross Taseff LG	55 55 64	26 Yds 2403 2403 2675 Ret 18 8 7 5	Avg 43.7 41.8 FC na na na na	Net na n na na na na na na na na na na na n	65t B Lg a 64 a 64 a 69 rg Lg 8 28 .6 66t .0 21 .8 23 .0 11	1 B 0 0 1 TD 0 1 0 0

Passing	<u>Att</u> 416	<u>Cmp</u> 235	<u>Yds</u> 3723	<u>Cmp%</u> 56.5	Yds/Att 8 95	<u>TD</u>	<u>TD%</u>	<u>Int</u> 24	<u>Int%</u> 5.8	<u>Lg</u> 69	Sk/Lost	<u>Rat</u> 88.1
Jurgensen Hill	12	235	101	50.0	8.42	2	16.7	24	16.7	23	na/211 na/8	78.8
Peaks	1	0	0	0.0	0.00	0	0.0	0	0.0	0	na/0	39.6
Eagles	429	241	3824	56.2	8.91	34	7.9	26	6.1	69	na/219	87.2
Opponents	383	224	3183	58.5	8.31	23	6.0	17	4.4	84t	na/263	87.0

Score By Periods	<u>Q1</u>	Q2	Q3	Q4	OT.	Pts
Eagles	94	89	92	86	0	361
Opponents	61	72	78	86	0	297

Scoring	TD	Ru	Pa	Rt	PAT	FG	2Pt	<u>Pts</u>
Walston	2	0	2	0	43/45	14/25	0	97
McDonald	13	0	13	0			0	78
Retzlaff	8	0	8	0			0	48
Brown	5	1	2	2			0	30
Lucas	5	0	5	0			0	30
Peaks	5	5	0	0			0	30
Barnes	4	1	3	0			0	24
Dean	3	2	1	0			0	18
Sapp	1	1	0	0			0	6
Eagles	46	10	34	2	43/45	14/25	0	361
Opponents	38	12	23	3	36/38	11/24	0	297

Kickoff Returns	No.	<u>Yds</u>	Avg	<u>Lg</u>	TD
Brown	29	811	28.0	105t	1
Dean	21	462	22.0	34	0
Peaks	2	29	14.5	17	0
Cross	1	11	11.0	11	0
Eagles	53	1313	24.8	105t	1
Opponents	58	1224	21.1	91t	1

Walston: (22G,18G,12N) () (19G,16G, N) () (19G, 42G) [20G,26N] [N,13G,33G] [B, N,12G] [42N, 43N] [34G] [] (31N) (26G,45N,44N) (21G,10G)

Opponents: (20G,21G) (N,35N) (27G) (49N,23G) (N) (54N) (46N,48N,52G) (B, N) (11G) (54N,17G) (42G,32G) (36G) (23N,33B) (49G,41N)

Pro Bowl Selections: LB Maxie Baughan, HB Ted Dean, WR Tommy McDonald, E/K Bobby Walston (QB Sonny Jurgensen and T J. D. Smith also selected but did not play because of injury)

WHAT WAS THE PLAYOFF BOWL?

Following the 1961 and 1966 seasons, the Eagles participated in the Playoff Bowl. If case you never heard of the Playoff Bowl, here's the scoop. From 1960-1969, the National Football League took each conference's runner-up and matched them up in a consolation game at the Orange Bowl in Miami. The Eagles, by the way, lost both of their Playoff Bowl appearances (38-10 to Detroit in 1962 and 20-14 to Baltimore in 1967).



			, 7th in Eastern ck Skorich	
S-16	L	21-27	St. Louis	60,671
S-23	L	13-29	NY Giants	60,671
S-30	W	35-7	Cleveland	60,671
0-06	L	7-13	at Pittsburgh	23,164
0-14	L	19-41	at Dallas	18,645
0-21	L	21-27	Washington	60,671
0-28	L	21-31	at Minnesota	30,071
N-04	Τ	14-14	at Cleveland	63,848
N-11	L	0-49	Green Bay	60,671
N-18	L	14-19	at NY Giants	62,705
N-25	W	28-14	Dallas	58,070
D-02	W	37-14	at Washington	32,229
D-09	L	17-26	Pittsburgh	60,671
D-16	L	35-45	at St. Louis	14,989

TEAM STATS	EAGLES	OPP
Total First Downs	235	275
Rushing	76	128
Passing	146	129
Penalty	13	18
3rd Down: Made/Att	na	na
3rd Down Pct.	na	na
4th Down: Made/Att	na	na
4th Down Pct.	na	na
Possession Avg.	na	na
Total Net Yards	4540	5046
Avg. Per Game	324.3	360.4
Total Plays	na	na
Avg. Per Play	na	na
Net Yards Rushing	1155	2126
Avg. Per Game	82.5	151.9
Total Rushes	324	526
Net Yards Passing	3385	2920
Avg. Per Game	241.8	208.6
Sacked/Yards Lost	na/247	na/103
Gross Yards	3632	3023
Att./Completions	428/228	363/198
Completion Pct.	53.3	54.5
Had Intercepted	31	26
Punts/Average	64/42.9	42/38.2
Net Punting Avg.	na/na	na/na
Penalties/Yards	58/619	48/479
Fumbles/Ball Lost	25/13	22/13
Touchdowns	38	43
Rushing	13	23
Passing	23	16
Returns	2	4

Rushing Brown Peaks Sapp	No. 137 137 23	<u>Yds</u> 545 447 53	Avg 4.0 3.3 2.3	Lg 61t 48 17	TD 5 3 2	Score By Per Eagles Opponents	<u>riods</u>
Jurgensen Hill R.Smith	17 4 1	44 40 13	2.6 10.0 13.0	30 22 13	2 1 0	Scoring Brown McDonald	TD 13 10
Douglas Cassady LG Cassady TM	4 1 1	7 6 6	1.8 6.0 6.0	6 6 6	0 0 0	Walston Peaks Retzlaff	0 3
Eagles Opponents	324 526	1155 2126	3.6 4.0	61t 39	13 23	Cassady LG Cassady TM Jurgensen	2 2 2
Receiving McDonald Brown	<u>No.</u> 58 52	<u>Yds</u> 1146 849	Avg 19.8 16.3	Lg 60t 82t	TD 10 6	Sapp Budd Hill	2 1 1
Peaks Retzlaff	39 30 19	347 584 236	8.9 19.5 12.4	27 84 24	0 3 1	Lucas Wittenborn Eagles	1 0 38
Lucas Cassady LG Cassady TM	14 14	188 188	13.4 13.4	47t 47t 47t 34	2 2 0	Opponents	43
Sapp Budd Walston R.Smith	6 5 4 1	80 130 43 29	13.3 26.0 10.8 29.0	49t 16 29	1 0 0	<u>Punting</u> Hill	<u>No</u> 64
Eagles Opponents	228 198	3632 3023	15.9 15.3	84 77t	23 16	Eagles Opponents	64 42
<u>INTs</u>	<u>No.</u>	Yds	Avg	<u>Lg</u>	<u>TD</u>	Punt Return	<u>s</u>
Burroughs Cross Scotti	7 5 4	96 46 72	13.7 9.2 18.0	28 22 39	0 0 0	Cassady LG Cassady TM Brown	
Carr McClellan Harrison	3 3 2	59 2 14	19.7 0.7 7.0	25 2 12	0 0 0	McDonald Cross R.Smith	
Baughan Nocera Eagles	1 1 26	0 0 289	0.0 0.0 11.1	0 0 39	0 0 0	Jonas Eagles Opponents	
Opponents	31	555	17.9	100t	2		
Kickoff Returns Brown	<u>No.</u>			<u>Lg</u> 99t	<u>TD</u>	Walston: (N) () (34N,47N) () ()	
Cassady LG Cassady TM Douglas	24 14 6	249 136	17.8 22.7	34 34 40	0 0 0	Wittenborn: (45N,18G) () Opponents:	
Dean Baughan Cross	4 3 2	9 2 72	3.0	28 7 37	0 0 0	(14G,10G,46I (47N,42G,14I 20G,37G,26G	N,14B) N,33N)
Woulfe Eagles	61	1385	22.7	99t	1	D D 16	

ng n	No. 137 137 23	<u>Yds</u> 545 447 53	4.0 3.3 2.3	Lg 61t 48 17	TD 5 3 2	Score By Pe Eagles Opponents	riods	i	Q1 83 65	0: 6: 16:	9 66	Q4 Q 64 73	0	<u>Pts</u> 282 356	
th as dy LG dy TM	17 4 1 4 1 1 324	44 40 13 7 6 6	2.6 10.0 13.0 1.8 6.0 6.0	30 22 13 6 6 6	2 1 0 0 0 0	Scoring Brown McDonald Walston Peaks Retzlaff	1	D Ru 3 5 0 0 0 0 3 3 3 0	Pa 6 10 0 0 3	Rt 2 0 0 0 0 0	PAT 36/38	<u>FG</u> 4/15	2Pt 0 0 0 0 0	Pts 78 60 48 18	
nents ving	526 No.	2126 Yds	4.0 Avg	39 <u>Lg</u>	23 TD	Cassady LG Cassady TM Jurgensen Sapp		2 0 2 0 2 2 2 2	2 2 0 0	0 0 0 0			0 0 0	12 12 12 12	
nald of off ody LG ody TM	58 52 39 30 19 14	1146 849 347 584 236 188	19.8 16.3 8.9 19.5 12.4 13.4	60t 82t 27 84 24 47t 47t	10 6 0 3 1 2	Budd Hill Lucas Wittenborn Eagles Opponents	3	1 0 1 1 1 0 0 0 8 13 3 23	1 0 1 0 23 16		0/0 36/38 41/43	2/4 6/19 19/37	0	6 6 6 282 356	
on th	6 5 4	80 130 43 29	13.3 26.0 10.8 29.0	34 49t 16 29	0 1 0 0	Punting Hill	<u>No</u>	<u>Yds</u> 2747	-	<u>Avg</u> 2.9	Net	<u>TB</u>	<u>Lg</u> 80	<u>B</u>	
s nents	228 198	3632 3023	15.9 15.3	84 77t	23 16	Eagles Opponents	64 42	2747 1603	4	2.7 2.9 8.2	na na 1	na na O	80 65	0	
ughs 	No. 7 5 4	Yds 96 46 72 59	Avg 13.7 9.2 18.0 19.7	Lg 28 22 39 25	TD 0 0 0	Punt Return Cassady LG Cassady TM Brown McDonald		Re:	} 	FC 7 4 1 1 1 2	Yds 49 2 81 8	Avg 6.1 2.0 13.5 1.6	Lg 13 2 38 6	TD 0 0 0	
ellan son	3	2 14	0.7 7.0	2 12	0	Cross R.Smith		1		3	2	2.0	2	0	

Walston: (N) (N, N, N, 18G, 29G) () () (36G, 9G)] (34N,47N) (26N,41N) () () (32N,35N,16N) ()](] (45N,18G) () Opponents: (N, N) (48G,27G,16G) (42N,47N) (14G,10G,46N,14B) (40G,50N,11G) (N,28G, 9G) (47N,42G,14N,33N) (11B,41N,45N) (25N) (43N,28G, 20G,37G,26G) (34N) (N) (21G,46G,28G,29G) (42G)

Pro Bowl Selections: HB Tim Brown, WR Tommy McDonald

0 2

24 18

11

0 0.0

95

174

6.8

7.3

0 0

38 0

60

Passing	Att	Cmp	Yds	Cmp%	Yds/Att	TD	TD%	<u>Int</u>	Int%	Lg	Sk/Lost	Rat
Jurgensen	366	196	3261	53.6	8.91	22	6.0	26	7.1	84	na/212	74.3
Hill	61	31	361	50.8	5.92	0	0.0	5	8.2	37	na/35	34.9
McDonald	1	1	10	100.0	10.00	1	100.0	0	0.0	10t	na/0	147.9
Eagles	428	228	3632	53.3	8.49	23	5.4	31	7.2	84	na/247	69.6
Opponents	363	198	3023	54.5	8.33	16	4.4	26	7.2	77t	na/103	67.1

Opponents

1459

26.1 101t



<u>Q2</u> <u>Q3</u> <u>Q4</u> <u>OT</u>

 $\underline{\text{Net}} \quad \underline{\text{TB}} \quad \underline{\text{Lg}}$

Pts

			, 7th in Eastern ck Skorich	
S-15	Т	21-21	Pittsburgh	58,205
S-22	L	24-28	St. Louis	60,671
S-29	L	14-37	NY Giants	60,671
0-06	W	24-21	Dallas	60,671
0-13	W	37-24	at Washington	49,219
0-20	L	7-37	at Cleveland	75,174
0-27	L	7-16	at Chicago	48,514
N-03	L	17-23	Cleveland	60,671
N-10	L	14-42	at NY Giants	62,936
N-17	L	20-27	at Dallas	23,694
N-24	L	10-13	Washington	60,671
D-01	Τ	20-20	at Pittsburgh	16,721
D-08	L	14-38	at St. Louis	15,979
D-15	L	13-34	Minnesota	57,403

TEAM STATS	EAGLES	OPP
Total First Downs	203	266
Rushing	78	125
Passing	114	131
Penalty	11	10
3rd Down: Made/Att	na	na
3rd Down Pct.	na	na
4th Down: Made/Att	na	na
4th Down Pct.	na	na
Possession Avg.	na	na
Total Net Yards	3852	4821
Avg. Per Game	275.1	344.4
Total Plays	783	870
Avg. Per Play	4.9	5.5
Net Yards Rushing	1438	1985
Avg. Per Game	102.7	141.8
Total Rushes	376	466
Net Yards Passing	2414	2836
Avg. Per Game	172.4	202.6
Sacked/Yards Lost	27/252	29/270
Gross Yards	2666	3108
Att./Completions	380/193	375/211
Completion Pct.	50.8	56.3
Had Intercepted	31	15
Punts/Average	69/43.1	57/39.1
Net Punting Avg.	na/na	na/na
Penalties/Yards	53/558	54/598
Fumbles/Ball Lost	30/16	23/15
Touchdowns	32	47
Rushing	8	17
Passing	22	28
Returns	2	2

Rushing	No.	Yds	Avg	Lg	TD
Brown	192	841	4.4	34	6
Dean	79	268	3.4	26	0
Peaks	64	212	3.3	26	1
Jurgensen	13	38	2.9	13	1
Guglielmi LG	4	23	5.8	20	0
Guglielmi TM	1	20	20.0	20	0
Dudley	11	21	1.9	6	0
Sapp TM	8	21	2.6	9	0
Woodeshick	5	18	3.6	11	0
Hill	3	-1	-0.3	6	0
Eagles	376	1438	3.8	34	8
Opponents	466	1985	4.3	70t	17
••					
Receiving	No.	Yds	Avg	Lq	TD
Retzlaff	<u>57</u>	895	15.7	46	4
McDonald	41	731	17.8	75t	8
Brown	36	487	13.5	80t	4
Peaks	22	167	7.6	23	1
Goodwin	15	215	14.3	35t	4
Dean	14	108	7.7	20	0
R.Smith	5	63	12.6	16	1
Dudley	1	8	8.0	8	0
Woodeshick	1	-3	-3.0	-3	0
Sapp TM	1	-5	-5.0	-5	0
Eagles	193	2666	13.8	80t	22
Opponents	211	3106	14.7	78t	28
<u>INTs</u>	No.	Yds	Avg	<u>Lg</u>	<u>TD</u>
Burroughs	4	36	9.0	21	0
Lloyd	3	30	10.0	14	0
Cross	2	6	3.0	3	0
Caffey	1	87	87.0	87t	1
Carr	1	25	25.0	15	0
Scotti	1	17	17.0	17	0
Baughan	1	9	9.0	9	0
McClellan	1	0	0.0	0	0
Ramsey	1	0	0.0	0	0
Eagles	15	210	14.0	87t	1
Opponents	31	516	16.6	75	1
Kickoff Returns	No	. <u>Yd</u> :	<u>Avg</u>	<u>Lg</u>	TD
Brown	3			100t	1
Dean	1.	6 /21	5 26.6	79	Λ

Kickoff Returns	No.	<u>Yds</u>	Avg	<u>Lg</u>	TD
Brown	33	945	28.6	100t	1
Dean	16	425	26.6	79	0
Henson	3	21	7.0	10	0
Sapp TM	3	40	13.3	23	0
Woodeshick	3	72	24.0	31	0
R.Smith	2	18	9.0	9	0
Caffey	1	6	6.0	6	0
Eagles	61	1527	25.0	100t	1
Opponents	31	727	23.5	65	0

<u>Passing</u>	Att	<u>Cmp</u>	<u>Yds</u>	Cmp%	Yds/Att	<u>TD</u>	<u>TD%</u>	<u>Int</u>	Int%	Lg	Sk/Lost	Rat
Hill	186	91	1213	48.9	6.52	10	5.4	17	9.1	80t	9/104	49.9
Jurgensen	184	99	1413	53.8	7.68	11	6.0	13	7.1	75t	13/111	69.4
Guglielmi LG	24	7	118	29.2	4.92	0	0.0	3	12.5	32	11/94	8.0
Guglielmi TM	7	2	29	28.6	4.14	0	0.0	0	0.0	19	4/27	44.3
Brown	3	1	11	33.3	3.67	1	33.3	1	33.3	11t	0/0	45.1
Dudley	0	0	0	0.0	0.0	0	0.0	0	0.0	0	1/10	0.0
Eagles	380	193	2666	50.8	7.02	22	5.8	31	8.2	80t	27/252	58.9
Opponents	375	211	3106	56.3	8.28	28	7.5	15	4.0	78t	29/270	91.7

Opponents	47	17	28	2	42/46	19/31	0	381
Eagles	32	8	22		29/32	7/15	0	242
R.Smith	1	0	1	0			0	6
Jurgensen	1	1	0	0			0	6
Caffey	1	0	0	1			0	6
Peaks	2	1	1	0			0	12
Retzlaff	4	0	4	0			0	24
Goodwin	4	0	4	0			0	24
McDonald	8	0	8	0			0	48
Clark	0	0	0	0	29/32	7/15	0	50
Brown	11	6	4	1			0	66
Scoring	<u>TD</u>	<u>Ru</u>	<u>Pa</u>	Rt	PAT	FG	2Pt	Pts
Opponents			43	15	2 78	108	0 3	381
Eagles			32	8	6 69	55	0 2	242

<u>Q1</u>

Score By Periods

Punting

Hill	69	2972	43.1	na	na	62	0
Eagles	69	2972	43.1	na	na	62	0
Opponents	57	2228	39.1	na	na	61	0
Punt Return	15	Ret	FC	Yds	Avg	<u>Lg</u>	<u>TD</u>
Brown		16	5	152	9.5	22	0
Dean		10	4	74	7.4	26	0
Eagles		26	9	226	8.7	26	0
Opponents		34	13	451	13.3	83	0

Avg

<u>Yds</u>

Field Goals	<u>1-19</u>	20-29	30-39	<u>40-49</u>	<u>50+</u>
Clark	1/2	3/5	0/5	3/3	0/0
Eagles	1/2	3/5	0/5	3/3	0/0
Opponents	na	na	na	na	na

Clark: () (28G) () (28B,12G,29N) (35N,42G) () () (36N,22G) () (39N) (45G,16N) (23G,40G) (39B) (34N)
Opponents: (38G,50G,50N, N,17G) (24B,32N) (12G) () (34G) (43G) (45G,41N,44N,46N)
[9G,22G,34G,45N, 30N) () (56N,33G,27G) (37G,22G) (10G,43N,24G) (23G, 47N) (43G,39G)

Sacks: Eagles 29.0, Opponents 27.0

Pro Bowl Selections: LB Maxie Baughan, HB Tim Brown, E Pete Retzlaff

Rushing



OT. Pts

			3rd in Easterr e Kuharich	1
S-13	W	38-7	NY Giants	60,671
S-20	L	24-28	San Francisco	57,353
S-27	L	20-28	Cleveland	60,671
0-04	W	21-7	Pittsburgh	59,354
0-11	L	20-35	at Washington	49,219
0-18	W	23-17	at NY Giants	62,978
0-25	W	34-10	at Pittsburgh	38,393
N-01	L	10-21	Washington	60,671
N-08	L	10-20	at LA Rams	53,994
N-15	W	17-14	at Dallas	55,972
N-22	L	13-38	St. Louis	60,671
N-29	L	24-38	at Cleveland	79,289
D-06	W	24-14	Dallas	60,671
D-13	L	34-36	at St. Louis	24,636

"		
	60,671 57,353 60,671 59,354 49,219 62,978 38,393	
	55,972 60,671 79,289 60,671 24,636	
	0PP 234	

0 19
0
0
0
0
1
5
1
3
0
1
8
<u>TD</u>
15
16
0
0
0
2
1
2
5
4
2

No.

<u>Yds</u>

Avg

<u>Lg</u>

<u>TD</u>

Score By Periods

Eagles

Punting

Baker

Eagles

Opponents

Hill

18

66t

No

49

73 3041

80

<u>Yds</u>

968

2073

3237

Avg

42.3

40.3

41.7

40.5

Net <u>TB</u> Lg

na na

na

61 na na

> 56 0

61

63 0

1

Opponents

Scoring	TD	Ru	Pa	Rt	PAT	FG	2Pt	Pts
Baker	0	0	0	0	36/37	16/26	0	84
T.Brown	10	5	5	0			0	60
Retzlaff	8	0	8	0			0	48
Matson	5	4	1	0			0	30
Goodwin	3	0	3	0			0	18
Gros	2	2	0	0			0	12
Snead	2	2	0	0			0	12
Woodeshick	2	2	0	0			0	12
Concannon	1	1	0	0			0	6
Cross	1	0	0	1			0	6
Mack	1	0	1	0			0	6
Morgan	1	0	0	1			0	6
Poage	1	0	1	0			0	6
Scarpati	1	0	0	1			0	6
Eagles	38	16	19	3	36/37	16/26	0	312
Opponents	40	15	18	7	40/40	11/26	0	313

Q1 **Q2 Q3** Q4

61

79

72 83

64 108 0 312

89 69 0 313

TEAM STATS	EAGLES	<u>0PP</u>
Total First Downs	243	234
Rushing	100	93
Passing	126	128
Penalty	17	13
3rd Down: Made/Att	na	na
3rd Down Pct.	na	na
4th Down: Made/Att	na	na
4th Down Pct.	na	na
Possession Avg.	na	na
Total Net Yards	4400	4317
Avg. Per Game	314.3	308.4
Total Plays	862	898
Avg. Per Play	5.1	4.8
Net Yards Rushing	1922	1746
Avg. Per Game	137.3	124.7
Total Rushes	430	445
Net Yards Passing	2478	2571
Avg. Per Game	177.0	183.6
Sacked/Yards Lost	35/268	47/379
Gross Yards	2746	2950
Att./Completions	397/199	406/202
Completion Pct.	50.1	49.8
Had Intercepted	18	17
Punts/Average	73/41.7	80/40.5
Net Punting Avg.	na/na	na/na
Penalties/Yards	42/450	71/748
Fumbles/Ball Lost	33/22	27/12
Touchdowns	38	40
Rushing	16	15
Passing	19	18
Returns	3	7

• •					
INTs	No.	Yds	Avg	<u>Lg</u>	TD
Ramsey	5	31	6.2	17	0
Cross	3	109	36.3	94t	1
Lloyd	3	68	22.7	27	0
Scarpati	3	41	13.7	24t	1
Burroughs	2	5	2.5	3	0
Glass	1	18	18.0	18	0
Eagles	17	272	16.0	94t	2
Opponents	18	273	15.2	64	3

2950

14.6

202

Punt Returns	Ret	FC	<u>Yds</u>	Avg	Lg	<u>TD</u>
T.Brown	10	6	96	9.6	53	0
Gill	6	5	61	10.2	29	0
Lang	6	7	26	4.3	8	0
Matson	2	0	10	5.0	9	0
Glass	1	1	0	0.0	0	0
Hultz	1	0	2	2.0	2	0
Mack	1	0	0	0.0	0	0
Scarpati	1	1	6	6.0	6	0
Eagles	28	20	201	7.2	53	0
Opponents	35	18	333	9.5	68	0

			Onnonents	55	1319	24 N	47	n
			Eagles	59	1365	23.1	51	0
			Thompson	1	0	0.0	0	0
	3	7	Glass	1	12	12.0	12	0
	19	18	Morgan	2	0	0.0	0	0
	16	15	Gros	2	38	19.0	20	0
	38	40	Matson	3	104	34.7	43	0
ll Lost	33/22	27/12	Gill	7	167	23.9	37	0
rds	42/450	71/748	Lang	13	352	27.1	49	0
Avg.	na/na	na/na	T.Brown	30	692	23.1	51	0
ge	73/41.7	80/40.5	Kickoff Returns	No.	<u>Yds</u>	<u>Avg</u>	<u>Lg</u>	TD
epted	18	17						

Opponents

Field Goals	1-19	20-29	30-39	40-49	<u>50+</u>
Baker	5/5	2/5	1/1	8/14	0/1
Eagles	5/5	2/5	1/1	8/14	0/1
Opponents	3/6	3/4	4/6	1/9	0/1

<u>Cmp</u> Sk/Lost Rat **Passing** Att Yds Cmp% Yds/Att TD TD% Int Int% Lg Snead 283 138 1906 48.8 6.73 14 4.9 12 4.2 87t 20/160 69.6 88 71.3 Hill 49 641 55.7 7.28 3 3.4 4 4.5 38t 8/61 23 12 199 52.2 2 8.7 1 38 7/47 92.5 Concannon 8.65 4.3 T. Brown 2 0 0 0.0 0.00 0 0.0 50.0 0 0/0 0.0 0 0.00 Λ 0 0/0 39.6 N 0.0 0.0 0.0 N Gros 397 199 87t Eagles 2746 50.1 6.92 19 4.8 18 4.5 35/268 Opponents 202 2950 49.8 7.27 17 4.2 47/379

Baker: (24B,47N,30G) (26B,47G,57N) (12G,42G) (21N) () (45G,10G,46G) (14G,47G) (26G) (47B,40G) (43G) (21G, 9G) (42N,14G,49N,48N) (42N,48G) ()

Opponents: (39N) () () (42N) (11N) (42G,43N) (13G) (34B,46N) (12G,27G) (47N,16N,48N) (29G,18B,42N, 48B,42N) (29N,37G) [] (35G,37G,27G,32G,53N,19G)

Sacks: Eagles 47.0, Opponents 35.0

Pro Bowl Selections: K Sam Baker, LB Maxie Baughan, DB Irv Cross, T Floyd Peters, E Pete Retzlaff, 71.2 C Jim Ringo



Q4 Q3

86

9/23 0 65 0 60

1/2 0 10

10/25 8 44/47 11/26

Avg

5.6

3.3

8.7 63t 1

7.1

Avg

26.3

26.5

15.3

12.0

2/6

OT. Pts

> 0 359

FG 2Pt

0 54

0 54

0 30

0 18

0 18

0 12

0 12

0 6

0 6

Lg TD

16 7

14

63t

47 0

Lg TD

70 N

74 0

22

14 N

0

2/8 0/0

U

Pts

Q2

81 91 84 0 363

102

75

PAT

7/7

5 45/47

Yds

79

13

28 14.0

63 63.0

183

263

<u>Yds</u>

683

662

46

36

38/40 0

Record: 5-9, T-			Rushing T.Brown		<u>No.</u> 158	<u>Yds</u> 861	<u>Avg</u> 5.4	<u>Lg</u> 54t	<u>TD</u>	Score By Peri Eagles	ods		Q1 107	Q :
Head Coach: Jo	e Kuharich		Gros		145	479	3.3	33	7	Opponents			96	10
S-19 W 34-27	St. Louis	54,260	Woodeshick		28	145	5.2	14	0					
S-26 L 14-16	NY Giants	57,154	Concannon		9	104	11.6	38	0	<u>Scoring</u>			<u>Pa</u>	_
0-03 L 17-35	Cleveland	60,759	Matson		22	103	4.7	22	2	Baker	0	0	0	0
0-10 W 35-24	at Dallas	56,249	Snead		24	81	3.4	20	3	Retzlaff	10	0	10	0
0-17 L 27-35	at NY Giants	62,815	Lang		10	25	2.5	8t	1	T.Brown	9	6	3	0
0-24 L 14-20	Pittsburgh	56,515	K.Hill		7	20	2.9	7	2	Gros	9	7	2	0
0-31 L 21-23	at Washington	50,301	Scarpati		1	6	6.0	6	0	Poage	5	0	5	0
N-07 L 34-38	at Cleveland	72,807	Eagles		404	1824	4.5	54t	21	Matson	3	2	1	0
N-14 W 21-14	Washington	60,444	Opponents		419	1582	3.8	35	11	Snead	3	3	0	0
N-21 L 24-34	at Baltimore	60,238	''							K.Hill	2	2	0	0
N-28 W 28-24	at St. Louis	28,706								Tarasovic	2	0	0	2
D-05 L 19-21	Dallas	54,714	D		NI.	VI			TD	Lloyd	0	0	0	0
D-12 W 47-13	at Pittsburgh	22,002	Receiving		No.	<u>Yds</u>		<u>Lg</u>	<u>TD</u>	Baughan	1	0	0	1
D-19 L 28-35	Detroit	56,718	Retzlaff		66	1190	18.0	78	10	Goodwin	1	0	1	0
2 ., 2 20 00	2011011	33,7.13	T.Brown		50	682	13.6	45t	3	Lang	1	1	0	0
TEAM STATS	EAGLES	0PP	Poage		31	612	19.7	63t	5	Nettles	1	0	0	1
Total First Downs	267	243	Gros		29	271	9.3	37	2	Shann	1	0	0	1
Rushing	94	100	Goodwin		18	252	14.0	35	1	Eagles	48	21	22	5
Passing	149	129	Glass		15	201	13.4	41	0	Opponents	47	11	28	8
Penalty	24	14	Woodeshick		6	86	14.3	60	0					
3rd Down: Made/Att	na	na	Crabb		2	41	20.5	27	0					
3rd Down Pct.	na	na	Lang		2	30	15.0	24	0					
4th Down: Made/Att	na	na	Matson		2	29	14.5	20	1	Punt Returns		Re		FC
4th Down Pct.	na	na	Gill		1	27	27.0	27	0	Cross		14		4
Possession Avg.	na	na	F.Hill		1	21	21.0	21	0	T.Brown			4	6
Total Net Yards	5012	4418	Eagles		223	3442	15.4	78	22	Gill			2	2
Avg. Per Game	358.0	315.6	Opponents		215	3123	14.5	89t	28	Shann				1
Total Plays	871	849								Eagles		2′		13
Avg. Per Play	5.8	5.2								Opponents		37	7	9
Net Yards Rushing	1824	1582												
Avg. Per Game	130.3	113.0	<u>INTs</u>		No.	<u>Yds</u>	Avg	<u>Lg</u>	TD	Kickoff Retur	nc		No.	,
Total Rushes	404	419	Ramsey		6	74	12.3	24	0	Nelson	115		26	-
Net Yards Passing	3188	2836	Nettles		3	84	28.0	56t	1	Cross			25	
Avg. Per Game	227.7	202.6	Scarpati		3	4	1.3	3	0	T.Brown			3	(
Sacked/Yards Lost	33/254	37/287	Cross		3	1	0.3	1	0				3	
Gross Yards	3442	3123	Lloyd		2	35	17.5	21	0	Lang Gill			ა 1	
Att./Completions	434/223	393/215	Nelson		2	23	11.5	16	0				1	
Completion Pct.	51.4	54.7	Meyers		2	12	6.0	10	0	Morgan Wells			1	
Had Intercepted	26	25	Tarasovic		1	40	40.0	40t	1				60	14
Punts/Average	56/42.2	54/41.8	Baughan		1	33	33.0	33t	1	Eagles				
Net Punting Avg.	na/na	na/na	Hultz		1	6	6.0	6	0	Opponents			58	15
Penalties/Yards	61/686	66/653	Morgan		1	1	1.0	1	0					
Fumbles/Ball Lost	21/10	32/11	Eagles		25	313	12.5	56t	3	Field Goals	1-1	9	20-	29
Fouchdowns	48	32/11	Opponents		26	476	18.3	82t	6	Baker	<u>1-1</u>			na
	21	11								Lloyd	0/			0/0
Rushing	22	28								Eagles	0/ n			na
Passing	22 5	28 8								Opponents	2/			11a 5/9
Returns	Э	В	Punting	No	Yds	Avq	Net TB	Lq	В	opponents	4/	J		1 7

Baker

K.Hill

<u>Passing</u>

Snead

K. Hill

Gros

Concannon

T. Brown

Poage

Eagles

Opponents

Att

288

113

29

434

393

2

<u>Cmp</u>

150

60

12

1

0

0

223

215

Yds

2346

857

176

63

0

0

3442

3123

Cmp%

52.1

53.1

41.4

50.0

0.0

0.0

51.4

54.7

Yds/Att

8.15 15

7.58

6.07

31.50

0.00

0.00

7.93 22

7.95

Eagles

<u>TD</u>

5

1

1

0

0

Opponents

37

19

56 2364

54 2257

<u>Int</u>

13

3

0

0

26

TD%

5.2

4.4 10

3.4

50.0

0.0

0.0 0

5.1

7.1

1551

813

41.9

42.8

42.2

41.8

Int%

4.5

8.8

10.3

0.0 63t

0.0

0.0

6.0

6.4

na na

na na

na na

na na

Lg

78

50

34

0

0

78

60 0

55

60 0

72 0

Rat

78.0

55.8

33.8

39.6

39.6

135.4

Sk/Lost

26/191

4/21

3/42

0/0

0/0

0/0

33/254

37/287

Morgan		1	3	3.0	3	0
Wells		1	8	8.0	8	0
Eagles		60	1438	24.0	74	0
Opponents		58	1531	26.4	88	0
Field Goals	<u>1-19</u>	20-2	29 3	<u>0-39</u>	<u>40-49</u>	<u>50+</u>
Baker	na	1	na	na	na	na
Lloyd	0/0	0	/0	0/0	1/1	0/0
Eagles	na	-	na	na	na	na

Baker: (28G,23G,50N) (43N,25B) () () (46N) (21B, 54N) (46N) (12G,27N,39G) () (42N,37G) (37N,23B) (33G,19G, N, 27G,37B,20G,19B)()()

Lloyd:()()(42G)(31B)()()()()()()()()()() Opponents: (22G,20G) (41N,24G,20G,11G) (49N) (42N,35G) (30N,40N,29B) (27N) (28G) (42N,49G) (36N) (38N,46G,13G) (36G) (19B,41N) () (22N,37N,29B)

Sacks: Eagles 37.0, Opponents 33.0

Pro Bowl Selections: LB Maxie Baughan, T Bob Brown, HB Tim Brown, DB Irv Cross, E Pete Retzlaff, C Jim Ringo, QB Norman Snead



			2nd in Eastern e Kuharich	
				20.077
S-11	L	13-16	at St. Louis	39,066
S-18	W	23-10	Atlanta	54,049
S-25	W	35-17	NY Giants	60,177
0-02	L	10-41	St. Louis	59,305
0-09	L	7-56	at Dallas	69,372
0-16	W	31-14	at Pittsburgh	28,233
0-23	W	31-3	at NY Giants	63,018
0-30	L	13-27	Washington	60,652
N-06	W	24-23	Dallas	60,658
N-13	L	7-27	at Cleveland	77,968
N-20	W	35-34	at San Francisco	31,993
D-04	W	27-23	Pittsburgh	54,275
D-11	W	33-21	Cleveland	58,074
D-18	W	37-28	at Washington	50,405
PLAYO	FF B	OWL (at I	Miami)	
J-08	L	14-20	Baltimore	58,088

TEAM STATS	EAGLES	OPP
Total First Downs	231	249
Rushing	112	90
Passing	104	139
Penalty	15	20
3rd Down: Made/Att	na	na
3rd Down Pct.	na	na
4th Down: Made/Att	na	na
4th Down Pct.	na	na
Possession Avg.	na	na
Total Net Yards	3759	4370
Avg. Per Game	268.5	312.1
Total Plays	891	870
Avg. Per Play	4.2	5.0
Net Yards Rushing	1859	1693
Avg. Per Game	132.8	120.9
Total Rushes	478	390
Net Yards Passing	1900	2677
Avg. Per Game	135.7	191.2
Sacked/Yards Lost	35/259	34/287
Gross Yards	2159	2964
Att./Completions	378/179	446/226
Completion Pct.	47.4	50.7
Had Intercepted	22	20
Punts/Average	65/39.8	60/39.9
Net Punting Avg.	na/na	na/na
Penalties/Yards	63/666	63/703
Fumbles/Ball Lost	32/17	30/15
Touchdowns	39	40
Rushing	19	13
Passing	14	23
Returns	6	4

Rushing	No.	Yds	Ave	1	Lg	TD
T.Brown	161	548	3.4		24	3
Gros	102	396	3.9		26	7
Woodeshick	85	330	3.0		21	4
Lang	52	239	4.6		39	1
•	25	195	7.8		29	2
Concannon						
Matson	29	101	3.		28	1
Snead	15	32	2.		17	1
Baker	1	15	15.0		15	0
F.Hill	1	5	5.0)	5	0
K.Hill	7	-2	-0.3	3	2	0
Eagles	478	1859	3.9	9	39	19
Opponents	390	1693	4.3	3	68	13
Receiving	No.	Yds	Av	a	Lg	TD
Retzlaff	40	653	16.3	_	40	6
T.Brown	33	371	11.		39	3
	29		10.	_		0
F.Hill		304			36	-
Gros	18	214	11.9		48	2
Goodwin	16	212	13.3		30	1
Hawkins	14	143	10.2		23	0
Lang	12	107	8.9	9	24	0
Woodeshick	10	118	11.8	3	44t	1
Matson	6	30	5.0)	11	1
Concannon	1	7	7.0)	7	0
Eagles	179	2159	12.	1	48	14
•						
Opponents	226	2964	13.		58	23
•						
Opponents	226	2964	13.		58	23
Opponents INTs	226	2964 <u>Yds</u>	13.′ <u>Avg</u>		58 <u>Lg</u>	23 TD
Opponents INTs Scarpati	226 No. 8	2964 <u>Yds</u> 182	Avg 22.8		Lg 32	23 TD 0
Opponents INTs Scarpati Nettles	226 No. 8 3	2964 <u>Yds</u> 182 57	Avg 22.8 19.0		Lg 32 34t	23 TD 0 1
Opponents INTs Scarpati Nettles Lloyd	226 No. 8 3 3	Yds 182 57 46	Avg 22.8 19.0 15.3		Lg 32 34t 24	23 TD 0 1 0
INTS Scarpati Nettles Lloyd Martin	226 No. 8 3 1	2964 Yds 182 57 46 47	Avg 22.8 19.0 15.3 47.0		58 Lg 32 34t 24 47	TD 0 1 0 0
Opponents INTs Scarpati Nettles Lloyd Martin Wells	226 No. 8 3 1 1	2964 Yds 182 57 46 47 8	Avg 22.8 19.0 15.3 47.0 8.0		58 Lg 32 34t 24 47 8	23 TD 0 1 0 0 0
INTS Scarpati Nettles Lloyd Martin Wells Morgan	226 No. 8 3 1 1 1	2964 Yds 182 57 46 47 8 5	Avg 22.8 19.0 15.3 47.0 8.0 5.0		Lg 32 34t 24 47 8 5	23 TD 0 1 0 0 0
Opponents INTS Scarpati Nettles Lloyd Martin Wells Morgan Nelson	No. 8 3 1 1 1 1 1 1	2964 Yds 182 57 46 47 8 5 0	Avg 22.8 19.0 15.3 47.0 8.0 5.0		58 Lg 32 34t 24 47 8 5 0	23 TD 0 1 0 0 0 0
Opponents INTS Scarpati Nettles Lloyd Martin Wells Morgan Nelson Ramsey	No. 8 3 1 1 1 1 1 1 1 1	2964 Yds 182 57 46 47 8 5 0 0	Avg 22.8 19.0 15.3 47.0 8.0 5.0		58 Lg 32 34t 24 47 8 5 0 0	23 TD 0 1 0 0 0 0 0 0
Opponents INTS Scarpati Nettles Lloyd Martin Wells Morgan Nelson	No. 8 3 3 1 1 1 1 1 1 1 1 1 1	Yds 182 57 46 47 8 5 0 0	Avg 22.8 19.0 15.3 47.0 8.0 5.0		Lg 32 34t 24 47 8 5 0 0	23 TD 0 1 0 0 0 0
Opponents INTS Scarpati Nettles Lloyd Martin Wells Morgan Nelson Ramsey	No. 8 3 1 1 1 1 1 1 1 1	2964 Yds 182 57 46 47 8 5 0 0	Avg 22.8 19.0 15.3 47.0 8.0 5.0 0.0		58 Lg 32 34t 24 47 8 5 0 0	23 TD 0 1 0 0 0 0 0 0
INTS Scarpati Nettles Lloyd Martin Wells Morgan Nelson Ramsey Whittingham	No. 8 3 3 1 1 1 1 1 1 1 1 1 1	Yds 182 57 46 47 8 5 0 0	Avg 22.8 19.0 15.3 47.0 8.0 5.0 0.0 0.0		Lg 32 34t 24 47 8 5 0 0	23 TD 0 1 0 0 0 0 0 0
Opponents INTs Scarpati Nettles Lloyd Martin Wells Morgan Nelson Ramsey Whittingham Eagles	No. 8 3 1 1 1 1 20	Yds 182 57 46 47 8 5 0 0	Avg 22.8 19.0 15.3 47.0 8.0 5.0 0.0 0.0		58 Lg 32 34t 24 47 8 5 0 0 0	23 TD 0 1 0 0 0 0 0 0 0
Opponents INTS Scarpati Nettles Lloyd Martin Wells Morgan Nelson Ramsey Whittingham Eagles Opponents	No. 8 3 3 1 1 1 1 20 22	Yds 182 57 46 47 8 5 0 0 345 380	Avg 22.8 19.0 15.3 47.0 8.0 5.0 0.0 17.3	1	58 Lg 32 34t 24 47 8 5 0 0 47 91t	23 TD 0 1 0 0 0 0 0 0 0 1 3
Opponents INTS Scarpati Nettles Lloyd Martin Wells Morgan Nelson Ramsey Whittingham Eagles Opponents Punt Returns	No. 8 3 3 1 1 1 1 20 22	2964 Yds 182 57 46 47 8 5 0 0 345 380	13. Avg 22.8 19.0 15.3 47.0 8.0 0.0 0.0 17.3 17.3	Avg	58 Lg 32 34 47 8 5 0 0 0 47 91t Lg	23 TD 0 1 0 0 0 0 0 0 0 1 3
Opponents INTS Scarpati Nettles Lloyd Martin Wells Morgan Nelson Ramsey Whittingham Eagles Opponents Punt Returns Martin	No. 8 3 1 1 1 1 20 22	2964 Yds 182 57 46 47 8 5 0 0 The state of the state of	Avg 22.8 19.0 15.3 47.0 8.0 5.0 0.0 0.0 17.3 17.3	Avg 10.7	58 Lg 32 34t 47 8 5 0 0 7 91t	23 TD 0 1 0 0 0 0 0 0 1 3 TD 1
Opponents INTS Scarpati Nettles Lloyd Martin Wells Morgan Nelson Ramsey Whittingham Eagles Opponents Punt Returns Martin Hawkins	No. 8 3 3 1 1 1 1 1 1 20 22 Ret 11 9	2964 Yds 182 57 46 47 8 5 0 0 The state of the state of	13. Avg 22.8 19.0 15.3 47.0 8.0 0.0 0.0 17.3 17.3	Avg 10.7 5.2	58 Lg 32 34t 47 8 5 0 0 7 91t	23 TD 0 1 0 0 0 0 0 0 0 1 3
Opponents INTS Scarpati Nettles Lloyd Martin Wells Morgan Nelson Ramsey Whittingham Eagles Opponents Punt Returns Martin	No. 8 3 3 1 1 1 1 1 1 20 22 Ret 11 9 5	2964 Yds 182 57 46 47 8 5 0 0 The state of the state of	Avg 22.8 19.0 15.3 47.0 8.0 5.0 0.0 0.0 17.3 17.3 Yds 118 47 -1	Avg 10.7 5.2 2	58 Lg 32 34t 47 8 5 0 0 7 91t Lg 67t 38 2	23 TD 0 1 0 0 0 0 0 0 1 3 TD 1
Opponents INTS Scarpati Nettles Lloyd Martin Wells Morgan Nelson Ramsey Whittingham Eagles Opponents Punt Returns Martin Hawkins	No. 8 3 3 1 1 1 1 1 1 20 22 Ret 11 9	2964 Yds 182 57 46 47 8 5 0 0 The state of the state of	Avg 22.8 19.0 15.3 47.0 8.0 5.0 0.0 0.0 17.3 17.3 17.3	Avg 10.7 5.2	58 Lg 32 34t 47 8 5 0 0 7 91t	23 TD 0 1 0 0 0 0 0 0 0 1 3
Opponents INTS Scarpati Nettles Lloyd Martin Wells Morgan Nelson Ramsey Whittingham Eagles Opponents Punt Returns Martin Hawkins W. Brown Concannon	No. 8 3 3 1 1 1 1 1 1 20 22 Ret 11 9 5	2964 Yds 182 57 46 47 8 5 0 0 The state of the state of	Avg 22.8 19.0 15.3 47.0 8.0 5.0 0.0 0.0 17.3 17.3 Yds 118 47 -1	Avg 10.7 5.2 2	58 Lg 32 34t 47 8 5 0 0 7 91t Lg 67t 38 2	23 TD 0 1 0 0 0 0 0 0 0 1 3 TD 1 0 0 0 0 0 0 0 0 0 0 0 0 0 0 0 0 0 0
INTs Scarpati Nettles Lloyd Martin Wells Morgan Nelson Ramsey Whitingham Eagles Opponents Punt Returns Martin Hawkins W. Brown Concannon Scarpati	No. 8 3 3 1 1 1 1 20 22 Ret 11 9 5 2 2	2964 Yds 182 57 46 47 8 5 0 0 345 380 FC 6 2 4 1 0	13.: Avg 22.8 19.0 15.3 47.0 8.0 5.0 0.0 0.0 17.3 17.3 Yds 47 -1 3 -8	Avg 10.7 5.2 2 1.5 -4.0	58 Lg 32 34t 24 47 8 5 0 0 0 47 91t Lg 67t 38 2 3 -3	23 TD 0 1 0 0 0 0 0 0 1 3 TD 1 0 0 0 0 0 0 0 0 0 0 0 0 0 0 0 0 0 0
INTs Scarpati Nettles Lloyd Martin Wells Morgan Nelson Ramsey Whittingham Eagles Opponents Punt Returns Martin Hawkins W. Brown Concannon Scarpati T.Brown	226 No. 8 3 3 1 1 1 1 1 20 22 Ret 11 9 5 2 2 1	2964 Yds 182 57 46 47 8 5 0 0 345 380 FC 6 2 4 1 0 0	13.· Avg 22.8 19.0 15.3 47.0 8.0 0.0 0.0 17.3 17.3 Yds 118 47 -1 3 -8 0	Avg 10.7 5.2 2 1.5 -4.0	58 Lg 32 34t 24 47 8 5 0 0 7 91t Lg 67t 38 2 3 -3 0	23 TD 0 1 0 0 0 0 0 0 1 3 TD 1 0 0 0 0 0 0 0 0 0 0 0 0 0 0 0 0 0 0
INTs Scarpati Nettles Lloyd Martin Wells Morgan Nelson Ramsey Whitingham Eagles Opponents Punt Returns Martin Hawkins W. Brown Concannon Scarpati	No. 8 3 3 1 1 1 1 20 22 Ret 11 9 5 2 2	2964 Yds 182 57 46 47 8 5 0 0 345 380 FC 6 2 4 1 0	13.: Avg 22.8 19.0 15.3 47.0 8.0 5.0 0.0 0.0 17.3 17.3 Yds 47 -1 3 -8	Avg 10.7 5.2 2 1.5 -4.0	58 Lg 32 34t 24 47 8 5 0 0 0 47 91t Lg 67t 38 2 3 -3	23 TD 0 1 0 0 0 0 0 0 1 3 TD 1 0 0 0 0 0 0 0 0 0 0 0 0 0 0 0 0 0 0

Opponents	446	226	2964	50.7	6.65	23	5.2	20	4.5	58	34/287	70.5
Eagles	378	179	2159	47.4	5.71	14	3.7	22	5.8	48	35/259	53.4
Gros	1	0	0	0.0	0.00	0	0.0	0	0.0	0	1/5	39.6
Lang	3	2	51	66.7	17.00	0	0.0	0	0.0	36	0/0	109.7
Concannon	51	21	262	41.2	5.14	1	2.0	4	7.8	44t	3/22	31.7
K.Hill	97	53	571	54.6	5.89	5	5.2	7	7.2	30	6/42	59.3
Snead	226	103	1275	45.6	5.64	8	3.5	11	4.9	48	25/190	55.1
Passing	Att	<u>Cmp</u>	Yds	Cmp%	Yds/Att	TD	TD%	Int	Int%	Lg	Sk/Lost	Rat

Opponents

Score By Perio Eagles Opponents	<u>ds</u>		Q1 39 68	13	12 Q3 37 45 11 85	105	0	Pts 326 340
Scoring	TD	Ru	Pa	Rt	PAT	F	Pt 2Pt	Pts
Baker	0	0	0	0	38/39	18/25	5 0	92
Gros	9	7	2	0			0	54
T.Brown	8	3	3	2			0	48
Retzlaff	6	0	6	0			0	36
Woodeshick	5	4	1	0			0	30
Concannon	2	2	0	0			0	12
Matson	2	1	1	0			0	12
Goodwin	1	0	1	0			0	6
Lang	1	1	0	0			0	6
Martin	1	0	0	1			0	6
Nelson	1	0	0	1			0	6
Nettles	1	0	0	1			0	6
Snead	1	1	0	0			0	6
Wells	1	0	0	1			0	6
Eagles	39	19	14	6	38/39	18/2	5 0	326
Opponents	40	13	23	4	40/40	20/30	0 0	340

Kickoff Returns	No.	Yds	Avg	Lg	TD
Matson	26	544	20.9	31	0
T.Brown	20	562	28.1	93t	2
W.Brown	4	58	14.5	17	0
Martin	4	132	33.0	58	0
Medved	2	10	5.0	10	0
Nelson	2	34	17.0	18	0
Whittingham	2	33	16.5	19	0
Beisler	1	17	17.0	17	0
Hawkins	1	0	0.0	0	0
Jackson	1	16	16.0	16	0
Lince	1	13	13.0	13	0
Eagles	64	1419	22.2	93t	2
Opponents	65	1330	20.5	56	0

Punting	No	Yds	Avg	Net	TB	Lg	В
Baker	42	1726	41.1	na	na	63	0
K.Hill	23	862	37.5	na	na	51	0
Eagles	65	2588	39.8	na	na	63	0
Opponents	60	2394	39.9	na	na	54	0

Field Goals	<u>1-19</u>	20-29	30-39	40-49	50+
Baker	4/4	2/2	8/8	3/7	1/4
Eagles	4/4	2/2	8/8	3/7	1/4
Opponents	5/6	7/8	5/9	3/7	0/0

Baker: (46N,23G,33G) (13G,41G,12G) () (52N,44N, 32G) () (51G) (15G) (15G,37G) (31G,49N) (52N) (49N, 58N) (35G,22G) (37G,38G,42G,30G) (47G)

Opponents: (9G,47G,27G) (12N,22G) (32N,18G) (44G,34G) (45N) (37N) (29G) (17G,28G) (21G,14G,28N, 42G) (22G,29G) (30G,15G,43N,42N) (31N,37G,32G, 35G) (47N,33N) ()

Sacks: Eagles 34.0, Opponents 35.0

Pro Bowl Selections: T Bob Brown, T Floyd Peters

31

15

300

9.7 86t 1



			2nd in Capitol e Kuharich	
S-17	W	35-24	Washington	60,709
S-24	L	6-38	Baltimore	60,755
0-01	W	34-24	Pittsburgh	60,335
0-08	W	38-7	at Atlanta	53,868
0-15	L	27-28	San Francisco	60,825
0-22	L	14-48	at St. Louis	46,562
0-29	W	21-14	Dallas	60,740
N-05	L	24-31	at New Orleans	59,596
N-12	L	17-33	at LA Rams	57,628
N-19	W	48-21	New Orleans	60,751
N-26	L	7-44	at NY Giants	63,027
D-03	Τ	35-35	at Washington	50,451
D-10	L	17-38	at Dallas	55,834
D-17	W	28-24	Cleveland	60,658

D-17	W	28-24	Cleveland	60,658
TEAM S	TATS		EAGLES	OPP
Total Fi	rst D	owns	239	286
Rush	ing		69	105
Passi	ing		146	161
Pena	lty		24	20
3rd Dov	vn: M	ade/Att	na	na
3rd D			na	na
4th Dow			na	na
4th D			na	na
Possess		-	na	na
Total No			4344	4972
Avg. l			310.3	355.1
Total	,		822	937
Avg. l		,	5.3	5.3
Net Yar		-	1250	1741
Avg. I			89.3	124.4
Total			328	434
Net Yar		-	3094 221.0	3231 230.8
Avg. I		rds Lost	49/369	23/151
Gross			3463	3382
		etions	445/244	480/255
Comp			54.8	53.1
		epted	24	21
Punts/A			61/38.3	50/38.8
Net Pun		-	na/na	na/na
Penaltie	-	-	77/830	67/715
Fumble			22/16	28/14
Touchd	owns		45	52
Rush	ing		12	16
Passi	ing		30	29
Retur	ns		3	7

Rushing Woodeshick Lang T.Brown Snead Ballman Jones Goodwin Eagles Opponents	No. 155 101 53 9 1 8 1 328 434	Yds 670 336 179 30 17 17 1 1 1250 1741	Avg 4.3 3.3 3.4 3.3 17.0 2.1 1.0 3.8 4.0	Lg 41 21 13t 21 17t 6 1	TD 6 2 1 2 1 0 0
Receiving Hawkins Ballman Woodeshick Ditka Lang T.Brown Kelly F.Hill Goodwin Jones Wilson Eagles Opponents	No. 59 36 34 26 22 21 9 6 3 2 244 255	Yds 1265 524 391 274 201 202 345 144 65 32 20 3463 3382	Avg 21.4 14.6 11.5 10.5 7.7 9.2 16.4 16.0 10.8 10.7 10.0 14.2 13.3	Lg 87t 67t 43t 25 19 41 59 57 23 23 12 87t 96	TD 10 6 4 2 3 1 4 0 0 0 0 0
INTS Scarpati Nettles F.Brown Medved Martin Kelley Wells	No. 4 4 2 2 1 1	Yds 99 52 29 23 8 18	Avg 24.8 13.0 14.5 11.5 4.0 18.0	Lg 67t 34 17 23 8 18	TD 1 0 0 0 0
Hultz Shann Peters Lloyd Morgan Eagles Opponents	1 1 1 1 1 21 24	17 16 8 3 1 0 274 429	17.0 16.0 8.0 3.0 1.0 0.0 13.0 17.9	17 16t 8 3 1 0 67t 69t	0 1 0 0 0 0 2 3

<u>Att</u>	<u>Cmp</u>	Yds	Cmp%	Yds/Att	TD	TD%	<u>Int</u>	Int%	Lg	Sk/Lost	Rat
434	240	3399	55.3	7.83	29	6.7	24	5.5	87t	48/351	80.0
7	2	33	28.6	4.71	1	14.3	0	0.0	18	0/0	86.3
3	1	5	33.3	1.67	0	0.0	0	0.0	5	1/18	42.4
1	1	26	100.0	26.00	0	0.0	0	0.0	26	0/0	118.8
445 480	244 255	3463 3382	54.8 53.1	7.78 7.05	30 29	6.7 6.0	24 21	5.4 4.4	87t 96	49/369 23/151	80.2 77.6
	434 7 3 1	434 240 7 2 3 1 1 1 445 244	434 240 3399 7 2 33 3 1 5 1 1 26 445 244 3463	434 240 3399 55.3 7 2 33 28.6 3 1 5 33.3 1 1 26 100.0 445 244 3463 54.8	434 240 3399 55.3 7.83 7 2 33 28.6 4.71 3 1 5 33.3 1.67 1 1 26 100.0 26.00 445 244 3463 54.8 7.78	434 240 3399 55.3 7.83 29 7 2 33 28.6 4.71 1 3 1 5 33.3 1.67 0 1 1 26 100.0 26.00 0 445 244 3463 54.8 7.78 30	434 240 3399 55.3 7.83 29 6.7 7 2 33 28.6 4.71 1 14.3 3 1 5 33.3 1.67 0 0.0 1 1 26 100.0 26.00 0 0.0 445 244 3463 54.8 7.78 30 6.7	434 240 3399 55.3 7.83 29 6.7 24 7 2 33 28.6 4.71 1 14.3 0 3 1 5 33.3 1.67 0 0.0 0 1 1 26 100.0 26.00 0 0.0 0 445 244 3463 54.8 7.78 30 6.7 24	434 240 3399 55.3 7.83 29 6.7 24 5.5 7 2 33 28.6 4.71 1 14.3 0 0.0 3 1 5 33.3 1.67 0 0.0 0 0.0 1 1 26 100.0 26.00 0 0.0 0 0.0 445 244 3463 54.8 7.78 30 6.7 24 5.4	434 240 3399 55.3 7.83 29 6.7 24 5.5 87t 7 2 33 28.6 4.71 1 14.3 0 0.0 18 3 1 5 33.3 1.67 0 0.0 0 0.0 5 1 1 26 100.0 26.00 0 0.0 0 0.0 26 445 244 3463 54.8 7.78 30 6.7 24 5.4 87t	434 240 3399 55.3 7.83 29 6.7 24 5.5 87t 48/351 7 2 33 28.6 4.71 1 14.3 0 0.0 18 0/0 3 1 5 33.3 1.67 0 0.0 0 0.0 5 1/18 1 1 26 100.0 26.00 0 0.0 0 0.0 26 0/0 445 244 3463 54.8 7.78 30 6.7 24 5.4 87t 49/369

Score By Perio Eagles Opponents	ods.		Q1 82 71	12 14		Q4 Q 83 101	0 :	Pts 351 409
Scoring	TD	Ru	Pa	Rt	PAT	FG	2Pt	Pts
Baker	0	0	0	0	45/45	12/19	0	81
Hawkins	10	0	10	0			0	60
Woodeshick	10	6	4	0			0	60
Ballman	7	1	6	0			0	42
Lang	5	2	3	0			0	30
Kelly	4	0	4	0			0	24
T.Brown	2	1	1	0			0	12
Ditka	2	0	2	0			0	12
Snead	2	2	0	0			0	12
Hultz	1	0	0	1			0	6
Nettles	1	0	0	1			0	6
Scarpati	1	0	0	1			0	6
Eagles	45	12	30	3	45/45	12/19	0	351
Opponents	52	16	29	7	52/52	15/32	0	409

Kickoff Returns	No.	Yds	Avg	Lg	TD
T.Brown	13	301	23.2	41	0
Hawkins	10	250	25.0	46	0
Hughes	7	126	18.0	23	0
Wilson	7	150	21.4	33	0
Shann	6	133	22.2	42	0
Reed	5	111	22.2	31	0
Lince	3	46	15.3	22	0
Ballman	2	43	21.5	27	0
Jones	2	32	16.0	17	0
Beisler	1	0	0.0	0	0
F.Brown	1	17	17.0	17	0
Gray	1	30	30.0	30	0
Kelley	1	0	0.0	0	0
Medved	1	7	7.0	7	0
Ramsey	1	0	0.0	0	0
Vasys	1	0	0.0	0	0
Eagles	62	1246	20.1	46	0
Opponents	59	1466	24.8	96t	2

Punting	NO	tus	Avg	net	<u>I D</u>	Lg	<u>D</u>
Baker	61	2335	38.3	na	na	53	1
Eagles	61	2335	38.3	na	na	53	1
Opponents	50	1941	38.8	na	na	53	1
Field Goals	1	<u>-19</u>	20-29	30-39	40	-49	<u>50+</u>
Baker	_	2/2	2/3	7/9	<u>40</u>	-49 1/4	0/1
	_				40		
Baker		2/2	2/3	7/9		1/4	0/1

Baker: () (9G,35G) (36G,35G) (46N,45N,34G) (54N, 32G,33G) () (37B) (41G) (37B, 9G) (21G,37G) () (45N) (25G) (27B)

Opponents: (15N,37N,19B,25B,30G) (37N,52G) (52N, 43N,24G) (36N) (45N) (32G,47G) (9B) (33N,12G) (21G, 12G,27G,31G) (20N) (17G,15G,40G) (47N,29N,36N) (19N,22G) (41N,32G)

Sacks: Eagles 23.0, Opponents 49.0

Pro Bowl Selections: T Floyd Peters, C Jim Ringo

Rushing

No.

<u>Yds</u>

Avg



<u>Q4</u> <u>OT</u>

<u>Pts</u>

Reco	rd: 2	2-12, 4	th in Capitol	
Head	Coa	ich: Jo	e Kuharich	
S-15	L	13-30	at Green Bay	50,861
S-22	L	25-34	NY Giants	60,858
S-29	L	13-45	Dallas	60,858
0-06	L	14-17	at Washington	50,816
0-13	L	14-34	at Dallas	72,083
0-20	L	16-29	Chicago	60,858
0-27	L	3-6	at Pittsburgh	26,908
N-03	L	17-45	St. Louis	59,208
N-10	L	10-16	Washington	59,133
N-17	L	6-7	at NY Giants	62,896
N-24	L	13-47	at Cleveland	62,338
N-28	W	12-0	at Detroit	47,909
D-08	W	29-17	New Orleans	57,128
D-15	L	17-24	Minnesota	54,530
TEAM C	тлтс		EACL EC	ODD

D-08 W 29-17 D-15 L 17-24	Minnesota	54,530
TEAM STATS	EAGLES	<u>0PP</u>
Total First Downs	197	256
Rushing	78	128
Passing	100	111
Penalty	19	17
3rd Down: Made/Att	na	na
3rd Down Pct.	na	na
4th Down: Made/Att	na	na
4th Down Pct.	na	na
Possession Avg.	na	na
Total Net Yards	3561	4514
Avg. Per Game	254.4	322.4
Total Plays	775	863
Avg. Per Play	4.6	5.2
Net Yards Rushing	1411	2141
Avg. Per Game	100.8	152.9
Total Rushes	369	515
Net Yards Passing	2150	2373
Avg. Per Game	153.6	169.5
Sacked/Yards Lost	26/207	21/184
Gross Yards	2357	2557
Att./Completions	380/194	327/182
Completion Pct.	51.1	55.7
Had Intercepted	29	13
Punts/Average	60/41.3	55/38.9
Net Punting Avg. Penalties/Yards	na/na 63/666	na/na 75/828
Fumbles/Ball Lost	19/13	18/7
Touchdowns	19/13	40
TOUCHUOWIIS	21	40

3

16

2

Rushing

Passing

Returns

Passing	Att	Cmp	Yds	Cmp%	Yds/Att	TD	TD%	Int	Int%	Lg	Sk/Lost	Rat
Snead	291	152	1655	52.2	5.69	11	3.8	21	7.2	55t	20/154	51.8
K.Hill TM	71	33	531	46.5	7.48	3	4.2	6	8.5	92t	4/36	50.9
Huarte	15	7	110	46.7	7.33	1	6.7	2	13.3	48	2/17	54.2
Scarpati	2	1	3	50.0	1.50	0	0.0	0	0.0	3	0/0	56.3
Baker	1	1	58	100.0	58.00	1	100.0	0	0.0	58t	0/0	158.3
Eagles	380	194	2357	51.1	6.20	16	4.2	29	7.6	92t	26/207	52.7
Opponents	327	182	2557	55.7	7.82	20	6.1	13	4.0	87	21/184	84.9

18

20

Punt Returns

Haymond

Scarpati Mallory

Hawkins

Eagles

Opponents

<u>Ret</u>

15

5

4

0

24

Woodeshick		217	947	4.4	54t	3
Lang		69	235	3.4	17	0
Pinder		40	117	2.9	21	0
Ballman		1	30	30.0	30	0
Snead		9	27	3.0	9	0
Jones		22	24	1.1	10	0
Conjar		8	21	2.6	6	0
Huarte		2	9	4.5	11	0
K.Hill TM		1	1	1.0	1	0
Eagles		369	1411	3.8	54t	3
Opponents		515	2141	4.2	42	18
Receiving		No.	<u>Yds</u>	Avg	<u>Lg</u>	<u>TD</u>
Hawkins		42	707	16.8	92t	5
Woodeshick		36	328	9.1	55	0
F.Hill		30	370	12.3	31t	3
Ballman		30	341	11.4	55t	4
Lang		17	147	8.6	25	1
Pinder		16	166	10.4	48	0
Ditka		13	111	8.5	18	2
Jones		5	87	17.4	48	0
Hughes		3	39	13.0	18	0
Mallory		1	58	58.0	58t	1
Baker		107	3	3.0	3	0
Eagles		194	2357	12.1	92t	16
		-				
Eagles Opponents		194 182	2357 2557	12.1 14.0	92t 87	16 20
Eagles Opponents INTs		194 182 <u>No.</u>	2357 2557 Yds	12.1 14.0 <u>Avg</u>	92t 87 <u>Lg</u>	16 20 <u>TD</u>
Eagles Opponents INTs Nelson		194 182 No.	2357 2557 Yds 7	12.1 14.0 Avg 2.3	92t 87 <u>Lg</u> 7	16 20 TD 0
Eagles Opponents INTs Nelson Scarpati		194 182 No. 3 2	2357 2557 Yds 7 22	12.1 14.0 Avg 2.3 11.0	92t 87 <u>Lg</u> 7 17	16 20 TD 0
Eagles Opponents INTs Nelson Scarpati Ramsey		194 182 No. 3 2 2	2357 2557 Yds 7 22 0	12.1 14.0 Avg 2.3 11.0 0.0	92t 87 <u>Lg</u> 7 17	16 20 TD 0 0
Eagles Opponents INTs Nelson Scarpati Ramsey Wells		194 182 No. 3 2 2 2	2357 2557 Yds 7 22 0 0	12.1 14.0 Avg 2.3 11.0 0.0 0.0	92t 87 Lg 7 17 0	16 20 TD 0 0 0
Eagles Opponents INTs Nelson Scarpati Ramsey Wells Beisler		194 182 No. 3 2 2 2 2	2357 2557 Yds 7 22 0 0 0	12.1 14.0 Avg 2.3 11.0 0.0 0.0	92t 87 Lg 7 17 0 0 12	16 20 TD 0 0 0 0
Eagles Opponents INTS Nelson Scarpati Ramsey Wells Beisler Haymond		194 182 No. 3 2 2 2 1 1	2357 2557 Yds 7 22 0 0 0 12 10	12.1 14.0 Avg 2.3 11.0 0.0 0.0 12.0 10.0	92t 87 2 7 17 0 0 12 10	16 20 TD 0 0 0 0
Eagles Opponents INTs Nelson Scarpati Ramsey Wells Beisler Haymond Medved		194 182 No. 3 2 2 2 1 1 1	2357 2557 Yds 7 22 0 0 12 10 0	12.1 14.0 Avg 2.3 11.0 0.0 0.0 12.0 10.0 0.0	92t 87 7 17 0 0 12 10 0	16 20 TD 0 0 0 0 0
Eagles Opponents INTs Nelson Scarpati Ramsey Wells Beisler Haymond Medved Peters		194 182 No. 3 2 2 2 1 1 1 1	2357 2557 Yds 7 22 0 0 12 10 0	12.1 14.0 Avg 2.3 11.0 0.0 12.0 10.0 0.0 0.0	92t 87 Lg 7 17 0 0 12 10 0	16 20 0 0 0 0 0 0
Eagles Opponents INTs Nelson Scarpati Ramsey Wells Beisler Haymond Medved Peters Eagles		194 182 No. 3 2 2 2 1 1 1 1 1	2357 2557 2557 Yds 7 22 0 0 12 10 0 0 51	Avg 2.3 11.0 0.0 0.0 12.0 10.0 0.0 0.0 3.9	92t 87 7 17 0 0 12 10 0 0	16 20 0 0 0 0 0 0 0
Eagles Opponents INTs Nelson Scarpati Ramsey Wells Beisler Haymond Medved Peters		194 182 No. 3 2 2 2 1 1 1 1	2357 2557 Yds 7 22 0 0 12 10 0	12.1 14.0 Avg 2.3 11.0 0.0 12.0 10.0 0.0 0.0	92t 87 Lg 7 17 0 0 12 10 0	16 20 0 0 0 0 0 0
Eagles Opponents INTs Nelson Scarpati Ramsey Wells Beisler Haymond Medved Peters Eagles Opponents	No	No. 3 2 2 2 1 1 1 1 1 13 29	2357 2557 Yds 7 22 0 0 12 10 0 0 51 408	Avg 2.3 11.0 0.0 0.0 12.0 10.0 0.0 0.0 3.9	92t 87 27 17 0 0 12 10 0 0 17 96t	16 20 TD 0 0 0 0 0 0 0 0
Eagles Opponents INTs Nelson Scarpati Ramsey Wells Beisler Haymond Medved Peters Eagles Opponents Punting	<u>No</u> 55	No. 3 2 2 2 1 1 1 1 1 13 29	2357 2557 Yds 7 22 0 0 12 10 0 0 51 408	12.1 14.0 Avg 2.3 11.0 0.0 0.0 12.0 10.0 0.0 0.0 3.9 14.1	92t 87 7 17 0 0 12 10 0 0 17 96t	16 20 TD 0 0 0 0 0 0 0 0
Eagles Opponents INTs Nelson Scarpati Ramsey Wells Beisler Haymond Medved Peters Eagles Opponents Punting Baker	55	No. 3 2 2 2 1 1 1 1 1 1 1 29	2357 2557 Yds 7 22 0 0 12 10 0 0 51 408	12.1 14.0 Avg 2.3 11.0 0.0 0.0 12.0 10.0 0.0 0.0 3.9 14.1	92t 87 Lg 7 17 0 0 12 10 0 0 7 96t	16 20 TD 0 0 0 0 0 0 0 0 0
Eagles Opponents INTs Nelson Scarpati Ramsey Wells Beisler Haymond Medved Peters Eagles Opponents Punting Baker Duncan		No. 3 2 2 2 1 1 1 1 1 1 1 29 Yds 228	2357 2557 2557 Yds 7 22 0 0 12 10 0 0 51 408 Avg 40.9 45.6	12.1 14.0 Avg 2.3 11.0 0.0 0.0 12.0 10.0 0.0 0.0 3.9 14.1 Net TB na na	92t 87 7 17 0 0 12 10 0 0 17 96t Lg 57 55	16 20 TD 0 0 0 0 0 0 0 0
Eagles Opponents INTs Nelson Scarpati Ramsey Wells Beisler Haymond Medved Peters Eagles Opponents Punting Baker	55 5	No. 3 2 2 2 1 1 1 1 1 1 1 29	2357 2557 Yds 7 22 0 0 12 10 0 0 51 408	12.1 14.0 Avg 2.3 11.0 0.0 0.0 12.0 10.0 0.0 0.0 3.9 14.1	92t 87 7 17 0 0 12 10 0 0 17 96t Lg 57 55	16 20 TD 0 0 0 0 0 0 0 0 0 2

						_
FC	<u> Y</u>	ds /	<u>Avg</u>	Lg	<u>TD</u>	To
6	5 2	01 1	3.4	54t	1	
,	1	17	3.4	7	0	W
3	3	46 1	1.5	28	0	ï
,	1	0	0.0	0	0	1
1′	1 2	64 1	1.0	54t	1	C
11	1 2	70	8.2	43	0	R
						R

Eagles			27	7	1 32	72	0 :	202
Opponents			62	9	8 92	99	0 :	351
<u>Scoring</u>	<u>TD</u>	<u>Ru</u>	<u>Pa</u>	Rt	PAT	<u>FG</u>	2Pt	<u>Pts</u>
Baker	0	0	0	0	17/21	19/30	0	74
Hawkins	5	0	5	0			0	30
Ballman	4	0	4	0			0	24
F.Hill	3	0	3	0			0	18
Woodeshick	3	3	0	0			0	18
Ditka	2	0	2	0			0	12
Haymond	2	0	0	2			0	12
Lang	1	0	1	0			0	6
Mallory	1	0	1	0			0	6
Conjar (safety)	0	0	0	0			0	2
Eagles	21	3	16	2	17/21	19/30	0	202
Opponents	40	18	20	2	39/39	24/35	0	351

<u>Q1</u> <u>Q2</u> <u>Q3</u>

Score By Periods

Kickoff Returns	No.	<u>Yds</u>	Avg	<u>Lg</u>	TD
Haymond	28	677	24.2	98t	1
Hawkins	12	254	21.2	46	0
Nelson	11	308	28.0	69	0
Mallory	6	94	15.7	23	0
Rossovich	2	20	10.0	11	0
Graham	1	8	8.0	8	0
Jones	1	18	18.0	18	0
Eagles	61	1379	22.6	98t	1
Opponents	45	1030	22.9	75	0

Field Goals	1-19	20-29	30-39	40-49	<u>50+</u>
Baker	7/8	4/5	7/12	1/5	0/0
Eagles	7/8	4/5	7/12	1/5	0/0
Opponents	8/8	10/11	5/7	1/7	0/2

Baker: {276,176} () {236,136} {45N} {47N} {306,376, 446} {47N,44N,38N,386} {39N,126} {32N,20N,376} {33N,196,196} {34N,186,256} {366,186,326,356} {18N} {256}

Opponents: (176,22G,35G) (20G,30G) (26G) (24G) (35N,26G,21G) (39G,31G,28G,15G,14G) (22N,40B, 34G,15G) (51N,47G) (47N,15G,25G, 9G) (47N,47N) (34N,28G,26G) () (49N,10G) (48N,51N,17G)

Sacks: Eagles 21.0, Opponents 26.0

Pro Bowl Selections: K Sam Baker, T Bob Brown, RB Tom Woodeshick

	USUAL STARTERS								
WR	Gary Ballman	LE	Tim Rossovich						
LT	Lane Howell	LT	Floyd Peters (5)						
LG	Dick Hart		Frank Molden (5)						
С	Gene Ceppetelli	RT	Gary Pettigrew						
RG	Mark Nordquist	RE	Mel Tom						
RT	Bob Brown	LLB	Ron Medved (5)						
TE	Fred Hill (8)	MLB	Dave Lloyd						
	Mike Ditka (5)	RLB	Harold Wells						
WR	Ben Hawkins	LCB	Al Nelson						
QB	Norm Snead	RCB	Alvin Haymond						
RB	Tom Woodeshick	LS	Nate Ramsey						
FB	Israel Lang (6)	RS	Joe Scarpati						
	Cyril Pinder (5)								



	, 4th in Capito		Rushing Woodeshick	_	<u>No.</u> 86	<u>Yds</u> 831	<u>Avg</u> 4.5	<u>Lg</u> 21	<u>TD</u>	<u>Scoring</u> Baker	<u>TD</u>
Head Coach: J	erry Williams		Keyes	1	21	361	3.0	28	3	Jackson	9
S-21 L 20-2	7 Cleveland	60,658	Pinder		60	309	5.2	50	1	Hawkins	8
S-28 W 41-2	9	60,658	Blye		8	25	3.1	11	0	Woodeshick	4
0-05 L 7-3		60,658	Mira		3	16	5.3	6	0	Keyes	3
0-13 L 20-2		56,864	Jackson		2	10	5.0	6	0	Ballman	2
0-19 L 14-4		71,509	Wilson		4	7	1.8	4	0	Snead	2
0-26 W 13-1		60,658	Bradley		1	5	5.0	5	0	Bradley	1
N-02 W 23-2		62,912	Snead		8	2	0.3	5t	2	Hill	1
N-09 T 28-2	3	50,502	Jones		1	0	0.0	0	0	Pinder	1
N-16 L 17-2		60,658	Hawkins		1	-3	-3.0	-3	0	Ramsey	1
N-23 W 34-3 N-30 L 17-2		45,512	Eagles			563	4.0	50	10	Scarpati	1
D-07 L 29-3		72,805 60,658	Opponents	4	67 1	909	4.1	53t	15	Tom (safety)	33
D-14 L 3-2	3	60,658	Dessiring		N.	Vala	A	سا	TD	Eagles Oppoports	33 44
D-21 L 13-1			Receiving Jackson		No.	<u>Yds</u> 1116	<u>Avg</u> 17.2	<u>Lg</u> 65t	<u>TD</u> 9	Opponents	44
D 21 L 10 1	4 at Sull I TullelSe	20,071	Hawkins		65 43	761	17.2	58	8		
TEAM STATS	EAGLES	OPP	Ballman		31	492	15.9	80t	2		
Total First Downs	231		Keyes		29	276	9.5	35	0	Kickoff Retur	'ns
Rushing	83	111	Woodeshick		22	177	8.0	15	0	Bradley	
Passing	132		Pinder		12	77	6.4	20	0	Blye	
Penalty	16		Hill		6	64	10.7	23	1	Keyes	
3rd Down: Made/At			Hughes		3	29	9.7	15	0	Lawrence	
3rd Down Pct.	na		Blye		2	-6	-3.0	1	0	Pinder	
4th Down: Made/At			Brown		1	20	20.0	20	0	Nelson	
4th Down Pct.	na		Lawrence		1	10	10.0	10	0	Graham	
Possession Avg.	na	na	Wilson		1	6	6.0	6	0	Eagles	
Total Net Yards	4345	4978	Eagles	2	16 3	3022	14.0	80t	20	Opponents	
Avg. Per Game	310.4	355.6	Opponents	2	243 3	3250	13.4	71t	23		
Total Plays	882									Field Goals	1-1
Avg. Per Play	4.9		INTs	No		'ds	Avg	Lg	TD	Baker	4,
Net Yards Rushing	1563		Scarpati		4	54	13.5	34t	1	Eagles	4/
Avg. Per Game	111.6		Nelson		3	10	3.3	10	0	Opponents	7/
Total Rushes	395		Ramsey		2	26	13.0	26t	1		
Net Yards Passing	2782		Lloyd		2	22	11.0	14	0	Baker: [19N,4	45N) (4
Avg. Per Game Sacked/Yards Lo	198.7 st 29/240		Bradley		1	56	56.0	56t	1	(52N) (34N,47	7N,451
Gross Yards	3022		Colman TM		1	11	11.0	11	0	(44G) (50N,15	G,40G
Att./Completions			Cross		1	0	0.0	0	0	46N,47N)	
Completion Pct.	47.2		Young		1	0	0.0	0	0	Opponents: (2	
Had Intercepted	28		Eagles	1		79	11.9	56t	3	32B,20G) (53N	
Punts/Average	74/39.8		Opponents	2	8 3	43	12.3	38	3	19G,39G,16G)	
Net Punting Avg.	na/na	-								26G,17G) (39N	N, I Z G
Penalties/Yards	80/843										
Fumbles/Ball Lost	18/11	31/14	<u>Punting</u>				Net TB		<u>B</u>	Sacks: Eagle	s 25.0
Touchdowns	33	44	Bradley			9.8	na na		0	Pro Bowl Sel	ection
Rushing	10		Eagles	74 29		9.8	na na		0	Lloyd, LB Tim	
Passing	20		Opponents	69 28	19 4	0.9	na na	55	2		
Returns	3	6									USI
			Punt Return	<u>ıs F</u>	Ret I	<u>-C</u>	Yds Avo	<u>Lg</u>	TD	WR Ben Ha	wkins
			Bradley		28	5	181 6.5		0	LT Lane H	owell
			Scarpati		4	1	6 1.5	5 2	0	LG Dick Ha	art
			Lawrence		2	2	26 13.0			C Mike Ev	
			Hawkins		1	2	6 6.0			RG Jim Sca	
Score By Periods	<u>Q1</u> <u>Q2</u> <u>Q3</u>	Q4 OT Pts	Hughes		1	0	0 0.0			Don Ch	
Eagles	43 90 61	85 0 279	Eagles				219 6.1			RT Joe Car	
Opponents	87 77 114	99 0 377	Opponents		21	24	93 4.4	4 30	0	TE Gary Ba	
										WR Harold	
Passing At	t Cmp Yds	Cmp% Yds/At	tt TD TD%	<u>6 Int</u>	Int9	<u>6 L</u>	g Sk/Lo	ost	Rat	QB Norm S	
Snead 37	-	50.1 7.3			6.				65.7	RB Tom W	
Mira 7	6 25 240	32.9 3.1	6 1 1.	3 5	6.	6 3!	5 8,	/70	19.6	FB Leroy M	reyes
Keyes	2 1 14	50.0 7.0	0 0 0.	0 0	0.	0 14	4 (0/0	72.9		
	1 0 0	0.0 0.0			0.			0/0	39.6		
Eagles 45		47.2 6.6			6.		-		58.0		
Opponents 44	4 243 3250	54.7 7.3	2 23 5.	2 15	3.	4 71	t 25/1	81	81.4		

<u>Scoring</u>	TD	<u>Ru</u>	<u>Pa</u>	Rt	PAT	FG	2Pt	<u>Pts</u>
Baker	0	0	0	0	31/31	16/30	0	79
Jackson	9	0	9	0			0	54
Hawkins	8	0	8	0			0	48
Woodeshick	4	4	0	0			0	24
Keyes	3	3	0	0			0	18
Ballman	2	0	2	0			0	12
Snead	2	2	0	0			0	12
Bradley	1	0	0	1			0	6
Hill	1	0	1	0			0	6
Pinder	1	1	0	0			0	6
Ramsey	1	0	0	1			0	6
Scarpati	1	0	0	1			0	6
Tom (safety)	0	0	0	0			0	2
Eagles	33	10	20	3	31/31	16/30	0	279
Opponents	44	15	23	6	44/44	23/37	0	377

Kickoff Returns	No.	Yds	Avg	Lg	TD
Bradley	21	467	22.2	42	0
Blye	19	370	19.5	35	0
Keyes	9	200	22.2	34	0
Lawrence	5	97	19.4	24	0
Pinder	4	56	14.0	19	0
Nelson	3	63	21.0	27	0
Graham	2	5	2.5	5	0
Eagles	63	1258	20.0	42	0
Opponents	51	1043	20.5	54	0

Field Goals	<u>1-19</u>	20-29	30-39	40-49	<u>50+</u>
Baker	4/6	2/3	4/6	6/13	0/2
Eagles	4/6	2/3	4/6	6/13	0/2
Opponents	7/9	6/7	5/9	5/9	0/3

Baker: (19N,45N) [44N,35G,41G] (42B) [24G,18G] (52N) (34N,47N,45N,12G,40G) (45G,32G,38G) (28N) (44G) (50N,15G,40G) (30G) (39N,19G,47G) (20G) (19N,46N,47N)

Opponents: [226,376] [366,156] [47N,146] [37N, 32B,206] [53N,17N] [18N,226] [406,336] [] [49N,42N, 196,396,166] [196,466,466] [27N,56N,37N,276,406, 266,176] [39N,126,436] [47N,286,306] [51N]

Sacks: Eagles 25.0, Opponents 29.0

Pro Bowl Selections: WR Harold Jackson, LB Dave Lloyd, LB Tim Rossovich

	USUAL STARTERS								
WR	Ben Hawkins	LE	Tim Rossovich						
LT	Lane Howell	LT	Floyd Peters						
LG	Dick Hart	RT	Ernie Calloway (7)						
С	Mike Evans		Gary Pettigrew (6)						
RG	Jim Scaggs (7)	RE	Mel Tom						
	Don Chuy (6)	LLB	Tony Guillory (8)						
RT	Joe Carollo		Adrian Young (5)						
TE	Gary Ballman	MLB	Dave Lloyd						
WR	Harold Jackson	RLB	Ron Porter						
QB	Norm Snead	LCB	Al Nelson						
RB	Tom Woodeshick	RCB	Irv Cross						
FB	Leroy Keyes	LS	Nate Ramsey						
		RS	Joe Scarpati						



Record: 3-10-1, Head Coach: Je		ast	Rushing Pinder		<u>No.</u> 166	<u>Yds</u>			Lg :0t	<u>TD</u> 2
			Bouggess		159	401	2.	.5 2	20t	2
S-20 L 7-17	Dallas	59,728	Woodeshick		52	254	4.	.9 5	7t	2
S-27 L 16-20	at Chicago	53,643	Watkins		32	96	3.	.0	11	1
0-04 L 21-33	Washington	60,658	H.Jones		13	44	3.	.4	16	0
0-11 L 23-30	at NY Giants	62,820	Snead		18	35			16	3
0-18 L 20-35	St. Louis	59,002	Arrington		4	33			15	1
0-25 L 17-30	at Green Bay (M		-		1	14			14	0
N-01 L 17-21	at Dallas	55,736	Bradley							
N-08 W 24-17	Miami	58,171	Keyes		2	7			5	0
			Hawkins		2	3		.5	4	0
N-15 T 13-13	Atlanta	55,425	Jackson		1	-5			-5	0
N-23 W 23-20	NY Giants	59,117	Eagles		450	1539	3.	.4 5	7t	11
N-29 L 14-23	at St. Louis	46,581	Opponents		457	2064	4.	.5	na	16
D-06 L 10-29	at Baltimore	60,240								
D-13 L 6-24	at Washington	50,415								
D-20 W 30-20	Pittsburgh	55,252	Receiving		No.	Yd	s A	/g	Lg	TD
			Bouggess		50	401		_	34	2
TEAM STATS	EAGLES	<u>OPP</u>	Ballman		47	601			26	3
Total First Downs	229	213	Jackson		41	613			20 '9t	5
Rushing	81	102	Hawkins		30	612			71 8t	4
Passing	126	95								
Penalty	22	16	Pinder		28	249			27	0
3rd Down: Made/Att	na	na	Zabel		8	119			25	1
3rd Down Pct.			Woodeshick		6	28			10	0
	na	na	H.Jones		3	12			12	0
4th Down: Made/Att	na	na	Hill		3	10	3.	.3	9	1
4th Down Pct.	na	na	Watkins		3	6	2.	.0	5	0
Possession Avg.	na	na	Walik		1	0	0.	.0	0	0
Total Net Yards	3990	3953	Eagles		218	2651	12.	.2 7	'9t	16
Avg. Per Game	285.0	282.4	Opponents		161	2176	13.	.5	na	16
Total Plays	883	1019	••							
Avg. Per Play	4.5	4.9								
Net Yards Rushing	1539	2064	INTs	N	0.	Yds	Avg	ı	Lg	TD
Avg. Per Game	109.9	147.4	Nelson	- 14	2	45	22.5		45	0
Total Rushes	450	457	Preece		2	19	9.5		19	0
Net Yards Passing	2451	1889	Young		2	19	9.5		13	0
Avg. Per Game	175.1	134.9	R.Jones		2	17	8.5		17	0
Sacked/Yards Lost	23/200	34/287			1	2			2	0
Gross Yards	2651	2176	Hayes				2.0			
Att./Completions	410/218	313/161	Ramsey		1	0	0.0		0 45	<u>0</u>
Completion Pct.	53.2	51.4	Eagles		10	102	10.2			_
Had Intercepted	23	10	Opponents	4	23	na	na	l	na	na
Punts/Average	71/36.5	61/39.4								
Net Punting Avg.	na	na	Punting	No '	Yds	Avg	Net	ТВ	Lg	<u>B</u>
Penalties/Yards	73/779	90/991			244	36.8	na	na	57	0
Fumbles/Ball Lost	26/16	25/18	Moseley		350	35.0	na	na	56	0
Touchdowns	29	36			5 94	36.5	na	na	57	0
Rushing	11	16	•		403	39.4	na	na	na	na
Passing	16	16	opponents	01 2	400	57.4	IIG	IIu	IIG	IIG
Returns	2	4	Punt Returns	=	Ret	FC	Yds	Avg	Ιa	TD
recuins	2	+	Walik	=	20	8	78	3.9	16	
			Hawkins		10	2	16	1.6	8	
						0			8 6	
			Hayes		2	-	100	3.0	-	-
			Eagles		32	10	100	3.1	16	
			Opponents		22	na	163	7.4	na	na
Passing Att	Cmp Yds	Cmp% Yds/At	t TD TD%	Int	le.	ıt%	Lg S	k/Los	ŧ	Rat
Snead 335	181 2323	42.2 6.93						21/18	_	66.1
								2/19		50.5
5						4.1	23			
Ballman 1 Bouggess 1	0 0	0.0 0.00				0.0	0	0/0 0/0		39.6 39.6
Bouggess 1 Eagles 410	0 0 218 2651	0.0 0.00 53.2 6.47				0.0 5.6	0 79t	23/20		63.0
Opponents 313	161 2176	51.4 6.95				5.6 3.2		23/201 34/28'		63.U 77.6
opponents 313	101 21/0	51.4 0.7	, io 3.1	10		J.Z	ııa	J4/ Z0	,	//.0

Score By Perio Eagles Opponents	<u>ods</u>		Q1 45 70	_	1 2 15	Q3 55 73	Q4 66 63	0 0		Pts 241 332
Scoring	TD	Ru	Pa	Rt		PAT	F	G 2	Pt	Pts
Moseley	0	0	0	0	25	5/28	14/2	25	0	67
Jackson	5	0	5	0					0	30
Bouggess	4	2	2	0					0	24
Hawkins	4	0	4	0					0	24
Ballman	3	0	3	0					0	18
Snead	3	3	0	0					0	18
Pinder	2	2	0	0					0	12
Woodeshick	2	2	0	0					0	12
Arrington	1	1	0	0					0	6
Dirks	1	0	0	1					0	6
Hill	1	0	1	0					0	6
Preese	1	0	0	1					0	6
Watkins	1	1	0	0					0	6
Zabel	1	0	1	0					0	6
Eagles	29	11	16	2	25	/28	14/2	25	0	241
Opponents	36	16	16	4		na	27/r	ıa	na	332

Kickoff Returns	No.	Yds	Avg	Lg	TD
Walik	32	805	25.2	82	0
Nelson	10	187	18.7	27	0
R.Jones	8	120	15.0	30	0
Hayes	6	107	17.8	23	0
Rossovich	1	22	22.0	22	0
Pettigrew	1	11	11.0	11	0
Hawkins	1	0	0.0	0	0
Eagles	59	1252	21.2	82	0
Opponents	50	1030	20.6	na	na

Sacks: Eagles 34.0, Opponents 23.0

Pro Bowl Selections: none

	USUAL S	TAR	TERS
WR	Ben Hawkins	LE	Ernie Calloway
LT	Wade Key	LT	Don Holtz
LG	Dick Hart	RT	Gary Pettigrew
С	Mike Evans	RE	Mel Tom
RG	Jim Scaggs	LLB	Adrian Young
RT	Joe Carollo	MLB	Tim Rossovich (8)
TE	Gary Ballman (8)		Dave Lloyd (5)
	Steve Zabel (6)	RLB	Ron Porter
WR	Harold Jackson	LCB	Ray Jones
QB	Norm Snead	RCB	Al Nelson
RB	Lee Bouggess	S	Nate Ramsey (9)
RB	Cyril Pinder (7)	S	Steve Preece (8)
	Tom Woodeshick (6)		Ron Medved (6)



		in NFC East	Ed Vhavet	Rushing Bull	<u>No.</u> 94	<u>Yds</u> 351	<u>Avg</u> 3.7			<u>TD</u> 0	Score By Pe Eagles	eriod	<u>s</u>		Q1 51	
		Williams (3) and		Bouggess	97	262	2.7			2	Opponents				16	
S-19 L	14-37	at Cincinnati	55,880	Woodeshick	66	188	2.8			0	C:		FD 1	n	D-	
S-26 L	7-42	Dallas	65,358	A.Davis	47	163	3.5			1	Scoring Damana	-	<u>[D</u> [<u>Pa</u>	<u>r</u>
0-03 L	3-31	San Francisco	65,358	Watkins	35	98	2.8			1	Dempsey		0	0	0	
0-10 L	0-13	Minnesota	65,358	Baker	17	49	2.9	1:	3	0	Hawkins		5	0	4	
0-17 L	10-34	at Oakland	54,615	Jackson	5	41	8.2	1	8	0	Feller		0	0	0	
0-24 W	23-7	NY Giants	65,358	Bailey	23	41	1.8	'	7	1	Bouggess		3	2	1	
0-31 W	17-16	Denver	65,358	Liske	13	29	1.9	'	9	1	Jackson		3	0	3	
N-07 T	7-7	at Washington	53,041	Arrington	5	23	4.6	1	1	0	Nelson		2	0	0	
N-14 L	7-20	at Dallas	60,178	Hawkins	4	8	2.0			0	Zabel		2	0	2	
N-21 W	37-20	at St. Louis	48,658	Zabel	1	-5	-5.0			0	Bailey		1	1	0	
N-28 L	13-20	Washington	65,358	Eagles	407	1248	3.1		-	6	Bull		1	0	1	
D-05 W	23-20	at Detroit	54,418	Opponents	450	1962	4.3	68	t	16	A.Davis		1	1	0	
D-12 W	19-7	St. Louis	65,358								Hobbs		1	0	0	
D-19 W	41-28	at NY Giants	62,774								Kramer		1	0	1	
				Receiving	No.	Yds	. Avo	, 1	_g	TD	Liske		1	1	0	
TEAM STATS	_	EAGLES	<u>0PP</u>	Jackson	47	716	15.2		_	3	S.Smith		1	0	0	
Total First D	owns	201	251	Hawkins	37	650	17.6			4	Watkins		1	1	0	
Rushing		65	104	Bouggess	24	170	7.1		-	1	Woodeshick		1	0	1	
Passing		119	129	Carmichael	20	288	14.4			0	Eagles		24	6	13	
Penalty		17	18	Ballman	13	238	18.3			0	Opponents		36	16	16	
3rd Down: M	-	na	na	A.Davis	11	46	4.2			0						
3rd Down		na	na	Bull	9	75	8.3			1						
4th Down: M	-	na	na	Hill	7	92	13.1			0	Donation	NI.	,	V-I -		۸.
4th Down		na	na	Bailey	7	55	7.9			0	Punting	No	_	Yds		<u> </u>
Possession A	-	na	na	Kramer	6	65	10.8			1	McNeil	73	31	063		42
Total Net Ya		3571	4622	Watkins	6	40	6.7			0	Bradley	2		76		38
Avg. Per G	iame	255.1	330.1	Woodeshick	6	36	6.0			1	Eagles	75		139		¥1.
Total Plays		823	889	Baker	4	36	9.0			0	Opponents	57	2;	308	4	40
Avg. Per P		4.3	5.2	Zabel	2	4	2.0		4 It	2	W. L. W.D.					
Net Yards Ru	ıshing	1248	1962	Whalen	1	41	41.0			0	Kickoff Ret	urns			<u>lo.</u>	
Avg. Per G	ame	89.1	140.1	Eagles	200	2552	12.8			13	Nelson				13	
Total Rush	nes	407	450	•	220	2971	13.5			16	Walik				14	
Net Yards Pa	assing	2323	2660	Opponents	220	27/1	13.5	70		10	Thrower				12	
Avg. Per G	ame	165.9	190.0								Pettigrew				2	
Sacked/Ya	ırds Lost	26/229	32/311								Jackson				2	
Gross Yard	ds	2552	2971	INTs	No.	Yds	Avg	- 1	_g	TD	A.Davis				2	
Att./Comp	letions	534/282	407/220	Bradley	11	248	22.5		- 9 51	0	Harris				2	
Completio	n Pct.	51.3	54.1	Keyes	6	31	5.2		17	0	Kramer				1	
Had Interd	epted	20	22	Nelson	2	63	31.5		44	1	Zabel				1	
Punts/Avera	ge	75/41.9	57/40.4	Rossovich	1	24	24.0		24	0	Eagles				49	
Net Punting	Avg.	na	na	Hultz	1	4	4.0	4	4	0	Opponents				48	
Penalties/Ya	ırds	81/838	94/908	Zabel	1	4	4.0		4	0	Sacks: Eagl	رد عر	2.0	Onn	oon	٦n
Fumbles/Ba	ll Lost	21/15	34/25	Eagles	22	374	17.0		51	1	Jacks: Layi	.65 34	2.0,	Opp	JUITE	211
Touchdowns	i	24	36	Opponents	20	359	12.9		46	1	Pro Bowl S	elect	ions	. ς	Rill	ΙF
Rushing		6	16	Opponents	20	337	12.7	•	+0	•					D.(.	
Passing		13	16									U	SU	ΙΔI	LS	ī
Returns		5	4	Punt Returns	Ret	FC	Yds	Avg	Lg	<u>TD</u>	WR Hard					
				Bradley	18	11		6.6	33	0				UII		
				Walik	5	4		10.0	50	0	LT Wad					!
				Hawkins	1	0		6.0	6	0	LG Harr					
				Eagles	24	15		7.2	50	0	C Mike					
				Opponents	40	11	372	9.3	36	0	RG Mark	(Nor	dqu	ist		
				Opponents	40	11	372	9.3	36	0	RG Mark			iist		l
				Opponents	40	11	372	9.3	36	0		e Sm	ith)	

Passing Liske Arrington Bull Ward A.Davis	Att 269 118 1	Cmp 143 55 1 1	Yds 1957 576 15 4	53.2 46.6 100.0 100.0 0.0	Yds/Att 7.28 4.88 15.00 4.00 0.00	TD 11 2 0 0	TD% 4.1 1.7 0.0 0.0 0.0	Int 15 5 0 0	Int% 5.6 4.2 0.0 0.0 0.0	Lg 69t 65 15 4	Sk/Lost 13/134 13/95 0/0 0/0 0/0	Rat 67.1 49.3 118.8 83.3 39.6
Eagles	390	200	2552	51.3	6.54	13	3.3	20	5.1	69t	26/229	61.8
Opponents	407	220	2971	54.1	7.30	16	3.9	22	5.4	90t	32/311	

Score By Perio Eagles Opponents	<u>ds</u>		Q1 51 16	<u>Q</u> 6 11	6	Q3 42 77	Q4 62 96	0 0 0	2	Pts 221 302
Scoring	TD	<u>Ru</u>	<u>Pa</u>	Rt		PAT	E	G 2	Pt	<u>Pts</u>
Dempsey	0	0	0	0	13	3/14	12/1	17	0	49
Hawkins	5	0	4	1					0	30
Feller	0	0	0	0	10	0/10	6/2	20	0	28
Bouggess	3	2	1	0					0	18
Jackson	3	0	3	0					0	18
Nelson	2	0	0	2					0	12
Zabel	2	0	2	0					0	12
Bailey	1	1	0	0					0	6
Bull	1	0	1	0					0	6
A.Davis	1	1	0	0					0	6
Hobbs	1	0	0	1					0	6
Kramer	1	0	1	0					0	6
Liske	1	1	0	0					0	6
S.Smith	1	0	0	1					0	6
Watkins	1	1	0	0					0	6
Woodeshick	1	0	1	0					0	6
Eagles	24	6	13	5	23	3/24	18/3	37	0	221
Opponents	36	16	16	4	35	5/36	17/3	30	0	302

Punting	No	Yds	Avg	Net	TB	Lg	В
McNeil	73	3063	42.0	na	na	64	1
Bradley	2	76	38.0	na	na	45	0
Eagles	75	3139	41.9	na	na	64	1
Opponents	57	2308	40.4	na	na	57	1

Kickoff Returns	No.	Yds	Avg	Lg	TD
Nelson	13	358	27.5	51	0
Walik	14	369	26.4	52	0
Thrower	12	299	24.9	45	0
Pettigrew	2	37	28.5	21	0
Jackson	2	48	24.0	28	0
A.Davis	2	44	22.0	25	0
Harris	2	28	14.0	21	0
Kramer	1	0	0.0	0	0
Zabel	1	0	0.0	0	0
Eagles	49	1183	24.1	52	0
Opponents	48	1103	22.9	103t	1

ents 26.0

Bradley

PIUD	owi Selections: 5 Bill	Diaute	ey .
	USUAL S	TAR	ΓERS
WR	Harold Jackson	LDE	Richard Harris
LT	Wade Key	LDT	Don Hultz
LG	Harry Allison	RDT	Ernie Calloway (8)
С	Mike Evans		Gary Pettigrew (6)
RG	Mark Nordquist	RDE	Mel Tom
RT	Steve Smith	LLB	Steve Zabel
TE	Gary Ballman (6)	MLB	Tim Rossovich
	Harold Carmichael (3)	RLB	Ron Porter
	Kent Kramer (3)	LCB	Al Nelson
WR	Ben Hawkins	RCB	Nate Ramsey
QB	Pete Liske	LS	Leroy Keyes
RB	Ron Bull (9)	RS	Bill Bradley
RB	Lee Bouggess (7)		,
	Al Davis (6)		
	Tom Woodeshick (5)		



Record: 2				ast		Rushir James	_		<u>No.</u> 182	Yd : 56!		Avg 3.1	<u>Lg</u> 22	<u>TD</u>
Head Coa	icn: Ea	Knaya	at			Baker			90	322	2	3.6	14	0
S-17 L	6-28	at Dall	as		58,850	Watkin	ıs		67	262	2	3.9	28	1
S-24 L	17-27	Clevela	and		65,720	Reaves	5		18	109		6.3	16	1
0-02 L	12-27	NY Gia			65,720	Jackso			9	7		8.4	34	0
0-08 L	0-14		hington		53,039	Bailey			7	2		3.1	5	0
0-15 L	3-34	LA Rar	5		65,720	Liske			7	20		2.9	9	0
0-22 W	21-20		sas City		78,389	Sulliva	n		13	13		1.0	4	0
0-22 VV 0-29 L	3-21		Orleans			Crowe	11		13		2	2.0	2	0
N-05 T	6-6	St. Lou			65,664 65,720		ton		1		2	2.0	2	0
						Arring					2 D		12	
N-12 W	18-17	at Hou	ston		34,175	Hawkii			3		-	0.0		0
N-19 L	7-28	Dallas			65,720	Eagles			398	1393		3.5	34	2
N-26 L	10-62	at NY 0			62,586	Oppon	ents		543	226	6	4.2	43	22
D-03 L	7-23	Washir			65,720									
D-10 L	12-21	Chicag			65,720	Receiv	ing		No.	Yo	<u>ls</u>	Avg	Lg	TD
D-17 L	23-24	at St. L	ouis		34,827	Jackso	n		62	1048	8 1	6.9	77	4
						Hawkir	าร		30	513	2 1	7.1	67	1
TEAM STATS	<u>.</u>		EAGLES		<u>OPP</u>	Carmio	chael		20	27	6 1	3.8	54	2
Total First D	owns		201		268	James			20	15	6	7.8	35	1
Rushing			78		137	Baker			16	114	4	7.1	14	0
Passing			110		117	Krame	r		11	1'		6.0	29	1
Penalty			13		14	Ballma			9	183		20.3	43	0
3rd Down: M	ade/Att		na		na	Watkin			6	-/		0.3	4	0
3rd Down	-		na		na	Bailey	15		5	3		6.4	9	0
4th Down: Ma			na		na	Sulliva	n		4	1'		4.3	7	0
4th Down F			na		na	Walik	11		1	1!		5.0	, 15t	1
Possession A			na		na	Eagles			184	252		3.8	77	10
Total Net Yar	-		3463		4738	Oppon			175	261		4.9	65	20
Avg. Per G			247.4		338.5	Oppon	ents		1/5	201	י נ	4.7	00	20
Total Plays			826		878									
,			4.2		5.4	<u>INTs</u>			No.	Yds	A	vg	Lg	TD
Avg. Per P	,					Bradle	У		9	73	8	3.1	21	0
Net Yards Ru	-		1393		2266	Ramse	٧		3	14	4	7	10	0
Avg. Per G			99.5		161.9	Porter	,		2	10		5.0	7	0
Total Rush			398		543	Keyes			2	0		0.0	0	0
Net Yards Pa	•		2070		2472	Buntin	a		1	45		5.0	45	0
Avg. Per G			147.9		176.6	Allen	9		1	15		5.0	15	0
Sacked/Ya			53/457	1	17/143	Absher	-		1	7		7.0	7	0
Gross Yard			2527		2615	Eagles			19	158		1.6	33	0
Att./Compl			375/184	31	18/175	Oppon			18	319		.7	70t	2
Completio	n Pct.		49.1		55.0	oppon				017	.,	.,	,	_
Had Interc			20		19									_
Punts/Avera	ge		63/40.3	54	4/40.5	Puntin		No	<u>Yds</u>	Avg	Net		Lg	<u>B</u>
Net Punting A	Avg.		na		na	Bradle	,	56	2250	40.2	na	na na	60	0
Penalties/Ya	rds		76/690	7	2/637	McNei		7	290	41.4	na		51	0
Fumbles/Bal	ll Lost		35/18		29/8	Eagles		63	2540	40.3	na		60	0
Touchdowns			12		43	Oppon	ents	54	2189	40.5	na	na na	67	2
Rushing			2		22	Punt R	oturn	_	Ret	FC	Yds	Avg	l a	TD
Passing			10		20	Bradle		<u> </u>	22		155		60	
Returns			0		1	Walik	у		3		4		10	
						Winfiel	٦		1	0	12		12	
							lu							
						Gibbs			1	0 	8		8	
						Eagles			27		179			
						Oppon	ents		26	28	137	5.3	48	0
<u>Passing</u>	<u>Att</u>	<u>Cmp</u>	<u>Yds</u>	Cmp%	Yds/Att		TD%			Int%	<u>Lg</u>	Sk/Lo	st	Rat
Reaves	224	108	1508	48.2	6.73		3.		2	5.4	77	38/32		58.4
Liske	138	71	973	51.5	7.05		2.2	2	7	5.1	67	11/10)7	60.4
Arrington	13	5	46	38.5	3.54	. 0	0.0)	1	7.7	16	4/2	28	16.8
Eagles	375	184	2527	49.1	6.74	10	2.7	7 2	0	5.3	77	53/45	7	57.7
Opponents	318	175	2615	55.0	8.22	20	6.3	3 1	9	6.0	65	17/14	3	78.3

Score By Perio Eagles Opponents	<u>ids</u>		Q1 46 60	<u>Q</u> 5 10	6	Q3 16 100	Q4 27 84	•	,	Pts 145 352
Scoring	TD	Ru	<u>Pa</u>	Rt		PAT	E	G	2Pt	Pts
Dempsey	0	0	0	0	11	1/12	20/3	35	0	71
Jackson	4	0	4	0					0	24
Carmichael	2	0	2	0					0	12
Hawkins	1	0	1	0					0	6
Kramer	1	0	1	0					0	6
James	1	0	1	0					0	6
Reaves	1	1	0	0					0	6
Walik	1	0	1	0					0	6
Watkins	1	1	0	0					0	6
Bunting/Coleman (saf	ety) O	0	0	0					0	2
Eagles	12	2	10	0	11	/12	20/3	15	0	145
Opponents	43	22	20	1	42	2/43	16/2	25	0	352
		* Ор	pone	ents	re	giste	red t	NO.	safe	ties

Kickoff Returns	No.	Yds	Avg	Lg	TD
Nelson	25	728	29.1	78	0
Walik	21	466	22.2	35	0
Sullivan	3	72	24.0	34	0
Gibbs	3	61	20.3	23	0
Winfield	3	9	3.0	9	0
Bradley	1	20	20.0	20	0
Pettigrew	1	17	17.0	17	0
Bailey	1	2	2.0	2	0
Overmyer	1	0	0.0	0	0
Eagles	59	1339	22.7	78	0
Opponents	41	886	21.6	48	0

Sacks: Eagles 17.0, Opponents 53.0

Pro Bowl Selections: S Bill Bradley, WR Harold Jack-

	USUAL S	TAR	TERS
WR	Harold Jackson	LDE	Richard Harris
LT	Wade Key	LDT	Don Hultz
LG	Tom Luken (8)	RDT	Houston Antwine
	Jim Skaggs (6)	RDE	Mel Tom
С	Mike Evans	LLB	Ron Porter
RG	Mark Nordquist	MLB	Chuck Allen (8)
RT	Steve Smith		Steve Zabel (6)
TE	Kent Kramer (8)	RLB	Bob Creech
	Gary Ballman (4)	LCB	Al Nelson
WR	Ben Hawkins	RCB	Nate Ramsey
QB	Pete Liske (7)	LS	Leroy Keyes
	John Reaves (7)	RS	Bill Bradley
RB	Ron James		•
RB	Larry Watkins (8)		
	Tony Baker (6)		



			3rd in NFC East ke McCormack	
S-16	L	23-34	St. Louis	61,103
S-23	Τ	23-23	at NY Giants	62,289
S-30	L	7-28	Washington	64,147
0-07	L	26-27	at Buffalo	72,364
0-14	W	27-24	at St. Louis	44,400
0-21	L	21-28	at Minnesota	47,478
0-28	W	30-16	Dallas	63,300
N-04	W	24-23	New England	65,070
N-11	L	27-44	Atlanta	63,114
N-18	L	10-31	at Dallas	59,375
N-25	W	20-16	NY Giants	63,086
D-02	L	28-38	at San Francisco	51,155
D-09	W	24-23	NY Jets	34,621
D-16	L	20-38	at Washington	49,484
TEAM C	TATC		FACLES	ODD

		,
TEAM STATS	<u>EAGLES</u>	<u>0PP</u>
Total First Downs	267	286
Rushing	103	136
Passing	147	135
Penalty	17	15
3rd Down: Made/Att	na	na
3rd Down Pct.	na	na
4th Down: Made/Att	na	na
4th Down Pct.	na	na
Possession Avg.	na	na
Total Net Yards	4798	5062
Avg. Per Game	342.1	361.2
Total Plays	930	903
Avg. Per Play	5.1	5.6
Net Yards Rushing	1791	2423
Avg. Per Game	127.9	172.7
Total Rushes	417	512
Net Yards Passing	2998	2639
Avg. Per Game	214.1	188.5
Sacked/Yards Lost	34/238	21/150
Gross Yards	3236	2789
Att./Completions	479/275	370/219
Completion Pct.	57.4	59.2
Had Intercepted	13	15
Punts/Average	64/40.8	49/39.9
Net Punting Avg.	na	na
Penalties/Yards	61/566	73/692
Fumbles/Ball Lost	41/15	31/15
Touchdowns	34	47
Rushing	9	22
Passing	23	22
Returns	2	3

Cmp

5

275

219

460

19

479

370

Passing

Gabriel

Reaves

Eagles **Opponents** <u>Yds</u>

3219

3236

2789

17

Cmp% Yds/Att TD

7.00 23

8.95

6.76 23

7.54

0

58.7

26.3

57.4

59.2

Rushing Sullivan Bulaich James Bailey Carmichael Bouggess Young Gabriel Oliver Reaves Bradley		No. 217 106 36 20 3 15 4 12 1	Yds 968 436 178 91 42 34 24 10 6	2 2 14 2 6 0 6	vg 5 1 9 5 0 3 0 3 0 8 0	Lg 37 20 24 15 23 11 17t 5 6 3	TD 4 1 1 0 0 1 1 1 0 0 0 0 0 0
Eagles Opponents		417 512	1791 2423	4		37 54	9 22
Opponents		312	2423	4	/	34	22
Receiving Carmichael Young Sullivan Bulaich Zimmerman James Bailey Hawkins Bouggess Oliver Davis Eagles Opponents		No. 67 55 50 42 22 17 10 6 4 1 1	Yds 1116 854 322 403 220 94 80 114 18 9 6	16 15 6 9 10 5 8 19 4	5.6 5.5 5.4 7.6 7.0 5.5 7.0 6.5 7.0 7.0 7.0 7.0 7.0 7.0 7.0 7.0 7.0 7.0	Lg 73 80t 29 80t 30t 13 19 37 6 9 6 80t 65t	TD 9 6 1 3 3 0 1 0 0 0 0 23 22
INTs Logan Bradley Outlaw Zabel Sodaski Wirgowski Eagles Opponents		No. 5 4 2 2 1 1 1 15 13	Yds 38 21 48 13 0 0	Av. 7. 5. 24. 6. 0. 0. 8. 22.	6 2 0 5 0 0	Lg 30 18 45t 7 0 0 45t 56	TD 0 0 1 0 0 0 1 1
Punting McNeill Bradley Eagles Opponents	No 46 18 64 49	Yds 1881 735 2616 1957	Avg 40.9 40.8 40.8 39.9	Net na na na na	TB na na na	Lg 66 61 66 62	0 0 0 0
Punt Returns Bradley Alexander Davis Eagles Opponents	5	Ret 8 5 2 15 35	FC 12 5 0 17 16	Yds 106 10 0 116 376	Avg 13.3 2.0 0.0 7.7 10.7	43 5 4 43	TD 0 0 0

hing		No.	Yds	A	vg	Lg	<u>TD</u>	Sco
ivan		217	968	4	.5	37	4	Eag
aich		106	436	4	.1	20	1	Opp
nes		36	178	4	.9	24	1	
.ey		20	91	4	.5	15	0	Sco
michael		3	42		.0	23	0	Der
ggess		15	34	2	2.3	11	1	Car
ng		4	24	6	0.0	17t	1	You
riel		12	10	0	1.8	5	1	Sul
er		1	6	6	0.0	6	0	Bul
ves		2	2		.0	3	0	Zim
dley		1	0		1.0	0	0	Bai
les		417	1791		.3	37	9	Βοι
onents		512	2423	4	.7	54	22	Gab
								Jan
								Out
eiving		No.	Yds		vg	Lg	<u>TD</u>	Wyr
michael		67	1116		.6	73	9	Eag
ng		55	854		5.5	80t	6	Opp
ivan		50	322		.4	29	1	
aich		42	403		.6	80t	3	
mermar	1	22	220		1.0	30t	3	Kic
nes		17	94		5.5	13	0	Jan
ey		10	80		3.0	19	1	Sul
/kins		6	114		0.0	37	0	Nel
ggess		4	18		.5	6	0	Dav
er :-		1 1	9		0.0	9 6	0	Ale
is les		275	3236	11	ο.0	80t	23	Col
onents		219	2789	12		65t	22	Bai
onemo		,	2,0,					Oliv
								Eag
5		No.	<u>Yds</u>	Av	9	Lg	<u>TD</u>	0pp
an		5	38	7.		30	0	
dley		4	21	5.:		18	0	Sac
law		2	48	24.		45t	1	
el		2	13	6.		7	0	Pro
aski		1	0	0.		0	0	cha
gowski •		1	0	0.1		0	0	
les		15 13	120	8.0		45t 56	1	
onents		13	287	22.	1	36	- 1	WF
tina	M-	٧٩٠	A	Mat	TD	1	D	LT
ting Veill	<u>No</u> 46	<u>Yds</u> 1881	<u>Avg</u>	Net	<u>TB</u>	<u>Lg</u>	<u>B</u>	LG
dley	18	735	40.9 40.8	na na	na	66 61	0	
les	64	2616	40.8	na	na na	66	0	C
onents	49	1957	39.9	na	na	62	0	D0
onents	47	1737	37.7	IIa	IIa	02	U	RG RT
t Return	าร	Ret	FC	Yds	Avg	Lg	TD	TE
dley		8	12	106	13.3		0	WF
kander		5	5	10	2.0		0	QB
is		2	0	0	0.0		0	RB
les		15	17	116	7.7	43	0	RB
onents		35	16	376	10.7	57	0	

1	na	66	0	
1	na	62	0	RG
				RT
	Avg	<u>Lg</u>	<u>TD</u>	TE
	13.3	43	0	WR
	2.0	5	0	QB
	0.0	4	0	RB
	7.7	43	0	RB
	10.7	57	0	
5	k/Los	<u>t</u>	<u>Rat</u>	

85.9

17.7

82.8

85.7

31/219

34/238

21/150

3/19

Score By Perion Eagles Opponents	<u>ods</u>		Q1 55 90	7 12	7 103	Q4 75 121	0 3	Pts 310 393
Scoring	TD	Ru	Pa	Rt	PAT	F	G 2Pt	Pts
Dempsey	0	0	0	0	34/34	24/4	0 0	106
Carmichael	9	0	9	0			0	54
Young	7	1	6	0			0	42
Sullivan	5	4	1	0			0	30
Bulaich	4	1	3	0			0	24
Zimmerman	3	0	3	0			0	18
Bailey	1	0	1	0			0	6
Bouggess	1	1	0	0			0	6
Gabriel	1	1	0	0			0	6
James	1	1	0	0			0	6
Outlaw	1	0	0	1			0	6
Wynn	1	0	0	1			0	6
Eagles	34	9	23	2	34/34	24/4	0 0	310
Opponents	47	22	22	3	45/47	22/4	0 0	393

Kickoff Returns	No.	<u>Yds</u>	Avg	<u>Lg</u>	TD
James	16	413	25.8	36	0
Sullivan	12	280	23.3	32	0
Nelson	11	264	24.0	53	0
Davis	10	236	23.6	28	0
Alexander	9	189	21.0	25	0
Coleman	2	24	12.0	19	0
Bailey	2	18	9.0	18	0
Oliver	1	17	17.0	17	0
Eagles	63	1441	22.9	53	0
Opponents	55	1246	22.6	101t	1

ı**cks:** Eagles 21.0, Opponents 34.0

o Bowl Selections: S Bill Bradley, WR Harold Carmiael, QB Roman Gabriel, TE Charles Young

	USUAL S	TART	rers
WR	Don Zimmerman	LDE	Dennis Wirgowski (8)
LT	Steve Smith		Jerry Philbin (6)
LG	Wade Key (9)	LDT	Gary Pettigrew
	Vern Winfield (5)	RDT	Richard Harris
С	Guy Morriss (9)	RDE	Will Wynn
	Mike Evans (5)	LLB	Steve Zabel
RG	Mark Nordquist	MLB	Marlin McKeever
RT	Jerry Sisemore	RLB	John Sodaski (9)
TE	Charles Young		John Bunting (5)
WR	Harold Carmichael	LCB	John Outlaw
QB	Roman Gabriel	RCB	Joe Lavender
RB	Tom Sullivan	LS	Randy Logan
RB	Norm Bulaich	RS	Bill Bradley

Int%

2.6 80t

5.3

2.7 80t

4.1 65t

TD%

5.0 12

0.0

4.8

5.9 15

<u>Int</u>

13



 Q2
 Q3
 Q4
 OT
 Pts

 88
 75
 30
 0
 242

_				
Reco	rd: '	7-7, 4tl	h in NFC East	
Head	Coa	ach: Mi	ke McCormack	
S-15	1	3-7	at St. Louis	40,322
S-23	W	13-10	Dallas	64,088
S-29	W	30-10	Baltimore	64,205
0-06	W	13-7	at San Diego	36,124
0-13	W	35-7	NY Giants	64,801
0-20	L	24-31	at Dallas	43,586
0-27	L	10-14	at New Orleans	64,257
N-03	L	0-27	at Pittsburgh	47,996
N-10	L	20-27	Washington	65,947
N-17	L	3-13	St. Louis	61,982
N-24	L	7-26	at Washington	54,395
D-01	W	36-14	Green Bay	42,030
D-08	W	20-7	at NY Giants	46,889
D-15	W	28-17	Detroit	57,157
TEAM	TATC		FAOLES	ODD
TEAM S		-	EAGLES	<u>0PP</u>
Total Fi		owns	244	248
Rush	ing		79	105
Pass	ing		141	129

TEAM STATS	EAGLES	<u> 0PP</u>
Total First Downs	244	248
Rushing	79	105
Passing	141	129
Penalty	24	14
3rd Down: Made/Att	na	na
3rd Down Pct.	na	na
4th Down: Made/Att	na	na
4th Down Pct.	na	na
Possession Avg.	na	na
Total Net Yards	3597	4270
Avg. Per Game	256.9	305.0
Total Plays	917	922
Avg. Per Play	3.9	4.6
Net Yards Rushing	1385	1797
Avg. Per Game	98.9	128.3
Total Rushes	415	460
Net Yards Passing	2212	2473
Avg. Per Game	158.0	176.6
Sacked/Yards Lost	42/319	28/211
Gross Yards	2531	2684
Att./Completions	461/258	434/230
Completion Pct.	55.9	52.9
Had Intercepted	17	18
Punts/Average	84/36.0	73/39.0
Net Punting Avg.	na	na
Penalties/Yards	76/722	86/722
Fumbles/Ball Lost	32/12	36/16
Touchdowns	31	26
Rushing	13	14
Passing	14	9
Returns	4	3

Rushing		No.	Yds	Avg	Lg	<u>TD</u>
Sullivan		244	760	3.1	28t	11
James		67	276	4.1	15	2
Bulaich		50	152	3.0	13	0
Gabriel		14	76	5.4	11	0
Young		6	38	6.3	14	0
Bailey		10	32	3.2	11	0
Boryla		6	25	4.2	11	0
Oliver		7	19	2.7	7	0
Reaves		1	8	8.0	8	0
Jackson		7	3	0.4	2	0
Eagles		412	1389	3.3	28t	13
Opponents		460	1797	3.9	34	14
Receiving		No.	Yds	Avg	<u>Lg</u>	<u>TD</u>
Young		63	696	11.0	29	3
Carmichael		56	649	11.6	39	8
Sullivan		39	312	8.0	23	1
James		33	230	6.9	34	0
Zimmerman		30	368	12.3	64t	2
Bulaich		28	204	7.2	26	0
Bailey		6	27	4.5	15	0
Jackson		2	17	8.5	9	0
C.Smith		1	28	28.0	28	0
Eagles		258	2531	9.8	64t	14
Opponents		230	2684	11.6	57	9
<u>INTs</u>		No.	<u>Yds</u>	Avg	<u>Lg</u>	<u>TD</u>
Bergey		5	57	11.4	27	0
Bergey Bunting		5 2	57 23	11.4 11.5	27 12	0
Bergey Bunting Outlaw		5 2 2	57 23 22	11.4 11.5 11.0	27 12 22	0 0
Bergey Bunting Outlaw Bradley		5 2 2 2	57 23 22 19	11.4 11.5 11.0 9.5	27 12 22 10	0 0 0 0
Bergey Bunting Outlaw Bradley Zabel		5 2 2 2 2	57 23 22 19 12	11.4 11.5 11.0 9.5 6.0	27 12 22 10 7	0 0 0 0
Bergey Bunting Outlaw Bradley Zabel Logan		5 2 2 2 2 2 2	57 23 22 19 12 2	11.4 11.5 11.0 9.5 6.0 1.0	27 12 22 10 7 2	0 0 0 0 0
Bergey Bunting Outlaw Bradley Zabel Logan Lavender		5 2 2 2 2 2 2 2	57 23 22 19 12 2 37	11.4 11.5 11.0 9.5 6.0 1.0 37.0	27 12 22 10 7 2 37t	0 0 0 0 0 0
Bergey Bunting Outlaw Bradley Zabel Logan Lavender Patton		5 2 2 2 2 2 2 1 1	57 23 22 19 12 2 37 4	11.4 11.5 11.0 9.5 6.0 1.0 37.0 4.0	27 12 22 10 7 2 37t 4	0 0 0 0 0 0 1
Bergey Bunting Outlaw Bradley Zabel Logan Lavender Patton Halverson		5 2 2 2 2 2 2 1 1	57 23 22 19 12 2 37 4	11.4 11.5 11.0 9.5 6.0 1.0 37.0 4.0 0.0	27 12 22 10 7 2 37t 4	0 0 0 0 0 0 0
Bergey Bunting Outlaw Bradley Zabel Logan Lavender Patton Halverson Eagles		5 2 2 2 2 2 2 1 1 1 1	57 23 22 19 12 2 37 4 0	11.4 11.5 11.0 9.5 6.0 1.0 37.0 4.0 0.0	27 12 22 10 7 2 37t 4 0	0 0 0 0 0 0 1 0
Bergey Bunting Outlaw Bradley Zabel Logan Lavender Patton Halverson		5 2 2 2 2 2 2 1 1	57 23 22 19 12 2 37 4	11.4 11.5 11.0 9.5 6.0 1.0 37.0 4.0 0.0	27 12 22 10 7 2 37t 4	0 0 0 0 0 0 0
Bergey Bunting Outlaw Bradley Zabel Logan Lavender Patton Halverson Eagles Opponents	No	5 2 2 2 2 2 2 1 1 1 1	57 23 22 19 12 2 37 4 0 176 362	11.4 11.5 11.0 9.5 6.0 1.0 37.0 4.0 0.0	27 12 22 10 7 2 37t 4 0 37t 54	0 0 0 0 0 0 1 0
Bergey Bunting Outlaw Bradley Zabel Logan Lavender Patton Halverson Eagles Opponents	<u>No</u> 82	5 2 2 2 2 2 1 1 1 1 18 17	57 23 22 19 12 2 37 4 0	11.4 11.5 11.0 9.5 6.0 1.0 37.0 4.0 0.0 9.8 21.3	27 12 22 10 7 2 37t 4 0	0 0 0 0 0 0 1 0 0
Bergey Bunting Outlaw Bradley Zabel Logan Lavender Patton Halverson Eagles Opponents		5 2 2 2 2 2 1 1 1 1 18 17	57 23 22 19 12 2 37 4 0 176 362	11.4 11.5 11.0 9.5 6.0 1.0 37.0 4.0 0.0 9.8 21.3	27 12 22 10 7 2 37t 4 0 37t 54	0 0 0 0 0 0 1 0 0
Bergey Bunting Outlaw Bradley Zabel Logan Lavender Patton Halverson Eagles Opponents Punting Kersey	82	5 2 2 2 2 2 1 1 1 18 17	57 23 22 19 12 2 37 4 0 176 362	11.4 11.5 11.0 9.5 6.0 1.0 37.0 4.0 0.0 9.8 21.3	27 12 22 10 7 2 37t 4 0 37t 54	0 0 0 0 0 0 1 0 0 1
Bergey Bunting Outlaw Bradley Zabel Logan Lavender Patton Halverson Eagles Opponents Punting Kersey Bradley	82 2	5 2 2 2 2 2 2 1 1 1 1 18 17 Yds 2959 67	57 23 22 19 12 2 37 4 0 176 362 Avg 36.1 33.5	11.4 11.5 11.0 9.5 6.0 1.0 37.0 4.0 0.0 9.8 21.3 Net TB na na	27 12 22 10 7 2 37t 4 0 37t 54	0 0 0 0 0 0 1 0 0 1 1
Bergey Bunting Outlaw Bradley Zabel Logan Lavender Patton Halverson Eagles Opponents Punting Kersey Bradley Eagles	82 2 84 73	5 2 2 2 2 2 1 1 1 1 1 18 17 Yds 2959 67	57 23 22 19 12 2 37 4 0 176 362 Avg 36.1 33.5 36.0	11.4 11.5 11.0 9.5 6.0 1.0 37.0 4.0 0.0 9.8 21.3 Net TB na na	27 12 22 10 7 2 37t 4 0 37t 54 Lg 59 35	0 0 0 0 0 0 0 1 1 0 0 0 1 1

Punt Returns	Ret	FC	Yds	Avg	Lg	TD
Bradley	22	5	248	11.3	22	0
Marshall	8	0	72	9.0	21	0
C.Smith	4	0	7	1.8	11	0
Reeves	3	0	12	4.0	9	0
Eagles	37	5	339	9.2	22	0
Opponents	37	14	252	6.8	19	0

<u>Passing</u> Gabriel	<u>Att</u> 338	<u>Стр</u> 193	<u>Yds</u> 1867	<u>Cmp%</u> 57.1	Yds/Att 5.52	<u>TD</u>	TD% 2.7	<u>Int</u> 12	<u>Int%</u> 3.6	Lg 64t	Sk/Lost 35/259	<u>Rat</u> 66.8
Boryla	102	60	580	58.8	5.69	5	4.9	3	2.9	29	4/39	78.9
Reaves	20	5	84	25.0	4.20	0	0.0	2	10.0	29	3/21	5.0
Eagles	460	258	2531	56.1	5.50	14	3.0	17	3.7	64t	42/319	66.5
Opponents	434	230	2684	53.0	6.18	9	2.1	18	4.1	57	28/211	61.6

Opponents	26	14	9	3	25/	26	12/25	0	217
Eagles	31	13	14		26/		10/16		242
Wynn	1	0	0	1				0	6
Dunstan	1	0	0	1				0	6
Zimmerman	2	0	2	0				0	12
Lavender	2	0	0	2				0	12
James	2	2	0	0				0	12
Young	3	0	3	0				0	18
Carmichael	8	0	8	0				0	48
Dempsey	0	0	0	0	26/	30	10/16	0	56
Sullivan	12	11	1	0				0	72
Scoring	TD	Ru	Pa	Rt	P	ΔT	FG	2Pt	Pts
Opponents			34	6	5	65	53	0	217
^			\sim /	,		/ F	F0	^	010

Q1 49

Score By Periods
Eagles

Kickoff Returns	No.	Yds	Avq	Lg	TD
Marshall	16	412	25.8	44	0
Jackson	14	339	24.2	52	0
James	12	238	19.8	29	0
Kramer	2	39	19.5	23	0
Kirksey	1	19	19.0	19	0
Bailey	1	14	14.0	14	0
Chesson	1	1	1.0	1	0
Zimmerman	1	0	0.0	0	0
Eagles	48	1062	22.1	52	0
Opponents	46	1030	22.4	102t	1

Sacks: Eagles 28.0, Opponents 42.0

Pro Bowl Selections: LB Bill Bergey, TE Charles Young

	USUAL S	TAR	TERS
WR	Harold Carmichael	LDE	Will Wynn
LT	Steve Smith	LDT	Bill Dunstan
LG	Wade Key	RDT	Jerry Patton
С	Guy Morriss	RDE	Joe Jones
RG	Mark Nordquist	LLB	Steve Zabel
RT	Jerry Sisemore	MLB	Bill Bergey
TE	Charles Young	RLB	John Bunting
WR	Don Zimmerman	LCB	John Outlaw
QB	Roman Gabriel	RCB	Joe Lavender
RB	Tom Sullivan	LS	Randy Logan
RB	Norm Bulaich (8)	RS	Bill Bradley
	Po James (5)		,



				th in NFC East ke McCormack	
	S-21	L	14-23	NY Giants	60,798
	S-28	L	13-15	at Chicago	54,392
	0-05	W	26-10	Washington	64,397
	0-12	L	16-24	at Miami	60,127
	0-19	L	20-31	at St. Louis	45,242
	0-26	L	17-20	Dallas	64,889
	N-03	L	3-42	LA Rams	64,601
	N-09	L	23-24	St. Louis	60,277
	N-16	W	13-10	at NY Giants	53,434
	N-23	L	17-27	at Dallas	57,893
	N-30	W	27-17	San Francisco	56,694
	D-07	L	0-31	Cincinnati	56,984
	D-14	L	10-25	at Denver	37,080
	D-21	W	26-3	at Washington	49,385
-	TEAM STATS Total First Downs			EAGLES 237	<u>OPP</u> 275

	Kus
	Sul
	McA
60,798	Mal
54,392	Jan
64,397	Sm
60,127	Gab
45,242	Bor
64,889	Tar
64,601	Car
60,277	You
53,434	S.J
57,893	Eag
56,694	Орр
56,984	
37,080	
49,385	Dar
	Rec

	Rushing	No.	Yds	Avg	Lg	TD
	Sullivan	173	632	3.7	28	0
	McAlister	103	335	3.3	18	1
3	Malone	101	325	3.2	18	0
2	James	43	196	4.6	51	1
7	Smith	9	85	9.4	36	0
7	Gabriel	13	70	5.4	39	1
2	Boryla	8	33	4.1	11	0
7	Tarver	7	20	2.8	9	0
1	Carmichael	1	6	6.0	6	0
7	Young	2	1	0.5	3	0
4	S.Jones	1	-1	-1.0	-1	0
3	Eagles	461	1702	3.7	51	3
4	Opponents	529	2233	4.2	32	20
4						
1						

Score By Perion Eagles Opponents	ods.		Q1 52 43	_	1 <u>2</u> 16 18	Q3 33 50	Q4 74 101	0T 0 0	Pts 225 302
Scoring	TD	Ru	Pa	Rt		PAT	F	G 2P	Pts
Muhlmann	0	0	0	0	21	1/24	20/2	29 (81
Carmichael	7	0	7	0				(42
C.Smith	6	0	6	0				(36
McAlister	3	1	2	0				(18
Young	3	0	3	0				(18
James	2	1	1	0				(12
Gabriel	1	1	0	0				() 6
Lavender	1	0	0	1				() 6
LeMaster	1	0	0	1				() 6
Eagles	24	3	19	2	21	/24	20/2	9 (225
Opponents	36	20	13	3	32	2/36	18/2	27 (302

TEAM STATS	EAGLES	OPP
Total First Downs	237	275
Rushing	84	130
Passing	134	123
Penalty	19	22
3rd Down: Made/Att	na	na
3rd Down Pct.	na	na
4th Down: Made/Att	na	na
4th Down Pct.	na	na
Possession Avg.	na	na
Total Net Yards	4142	4771
Avg. Per Game	295.9	340.8
Total Plays	949	970
Avg. Per Play	4.4	4.9
Net Yards Rushing	1702	2233
Avg. Per Game	121.6	159.5
Total Rushes	461	529
Net Yards Passing	2440	2538
Avg. Per Game	174.3	181.3
Sacked/Yards Lost	30/200	17/120
Gross Yards	2640	2658
Att./Completions	458/238	424/226
Completion Pct.	52.0	53.3
Had Intercepted	23	26
Punts/Average	83/38.9	65/37.0
Net Punting Avg.	na	na
Penalties/Yards	81/744	96/769
Fumbles/Ball Lost	29/12	30/18
Touchdowns	24	36
Rushing	3	20
Passing	19	13
Returns	2	3

Receiving	No.	Yds	Avg	<u>Lg</u>	TD
Young	49	659	13.4	47	3
Carmichael	49	639	13.0	62t	7
C.Smith	37	515	13.9	46	6
James	32	267	8.3	47t	1
Sullivan	28	276	9.9	35	0
Malone	20	120	6.0	15	0
McAlister	17	134	7.8	39t	2
Tarver	5	14	2.8	8	0
Krepfle	1	16	16.0	16	0
Eagles	238	2640	11.1	62t	19
Opponents	226	2658	11.8	66t	13

Kickoff Returns	No.	<u>Yds</u>	<u>Avg</u>	Lg	TD
Marshall	22	557	25.3	33	0
James	13	311	23.9	38	0
McAlister	12	278	23.2	42	0
Morgan	7	170	24.3	33	0
Sullivan	3	42	14.0	23	0
Opperman	1	15	15.0	15	0
Sisemore	1	15	15.0	15	0
Eagles	59	1388	23.5	42	0
Opponents	51	1149	22.5	50	0

Pro Bowl Selections: QB Mike Boryla, TE Charles

Sacks: Eagles 17.0, Opponents 30.0

INTs	No.	Yds	Avg	<u>Lg</u>	TI
Bradley	5	56	11.2	20	-
Outlaw	5	23	4.6	23	-
LeMaster	4	133	33.3	89t	
Parker	4	15	3.8	11	1
Lavender	3	59	19.7	36t	
Bergey	3	48	16.0	20	1
Bunting	1	6	6.0	6	-
Logan	1	4	4.0	4	-
Eagles	26	344	13.2	89t	
Opponents	23	411	17.9	76t	:

	No.	Yds	Avg	<u>Lg</u>	TD
	5	56	11.2	20	0
	5	23	4.6	23	0
	4	133	33.3	89t	1
	4	15	3.8	11	0
	3	59	19.7	36t	1
	3	48	16.0	20	0
	1	6	6.0	6	0
	1	4	4.0	4	0
	26	344	13.2	89t	2
s	23	411	17.9	76t	2

WK	Harold Carmichael	LDF	Will Wynn
LT	Stan Walters	LDT	Rich Glover
LG	John Niland	RDT	Bill Dunstan
С	Guy Morriss	RDE	Blenda Gay (8)
RG	Bill Lueck		Joe Jones (5)
RT	Jerry Sisemore	LLB	Frank LeMaster
TE	Charles Young	MLB	Bill Bergey
WR	Charles Smith	RLB	John Bunting
QB	Roman Gabriel (9)	LCB	John Outlaw
	Mike Boryla (5)	RCB	Joe Lavender
RB	Tom Sullivan	LS	Randy Logan
RB	Art Malone	RS	Bill Bradley

USUAL STARTERS

Kersey	15	489	32.6	na	na	50	0
Eagles	83	3231	38.9	na	na	64	0
Opponents	65	2406	37.0	na	na	54	0
Punt Return	15	Ret	FC	Yds	Avg	Lg	<u>TD</u>
Marshall		23	2	235	10.2	39	0

Avg

40.3

Net

na na 64

Lg В 0

Punt Returns	Ret	FC	Yds	Avg	Lg	<u>ID</u>
Marshall	23	2	235	10.2	39	0
Morgan	8	0	60	7.5	13	0
Bradley	4	3	4	1.0	6	0
Eagles	35	5	299	8.5	39	0
Opponents	58	6	530	9.1	51	1

<u>Passing</u> Gabriel	<u>Att</u> 292	<u>Cmp</u> 151	<u>Yds</u> 1644	Cmp% 51.7	Yds/Att 5.63	<u>TD</u> 13	TD% 4.5	<u>Int</u> 11	<u>Int%</u> 3.8	Lg 62t	Sk/Lost 18/131	<u>Rat</u> 67.8
Boryla	166	87	996	52.4	6.00	6	3.6	12	7.2	46	12/69	52.7
Eagles	458	238	2640	52.0	5.76	19	4.1	23	5.0	62t	30/200	62.3
Opponents	424	226	2658	53.3	6.27	13	3.1	26	6.1	66t	17/120	57.

Punting

S.Jones

No

68 2742

<u>Yds</u>



Record: 4-	10. 4	th in N	IFC Eas	it		Rushing		No.	<u>Yds</u>				_	Score By Periods	<u>Q1</u>				<u>0T</u>	Pts 115
Head Coach						Hogan		123	561	4.			0	Eagles	34				0	165
				_	F F00	Sullivan		99	399	4.			2	Opponents	41	10	0 69	73	3	286
	7-27	at Dalla			5,530	Hampton		71	267	3.			1	Cooring TD D	. D.	Di	DAT		3 2P	. Die
	0-7	NY Giar			0,643	McAlister		68	265	3.			0	Scoring TD R			PAT			
	7-20		igton (OT		0,131	Lusk		61	254	4.			0		0 0		18/19	11/1		
	4-13	at Atlar			5,535	Boryla		29	166	5.			2		0 5				(
	4-33	St. Lou			4,933	Olds		36	120	3.		-	1		1 4				(
	3-28	at Gree	en Bay		5,398	C.Smith		9	25	2.			1		2 1				(
	2-31	Minnes			66,233	Malone		2	14				1	,	2 0				(
0-31 W 1	0-0	at NY G		6	8,690	Young		1	6	6.			0	Hampton 1	1 0				(
	4-17	at St. L			0,760	Gabriel		14	2				0		0 1				(
	3-24	at Clev		6	2,120	Walton		2	1		-		0	Malone 1	1 0				(
	7-26	Oaklan	d		2,133	Eagles		515	2080				8	Olds 1	1 0					
	0-24	at Wasl	hington		4,292	Opponent	S	532	2050	3.	3 4	5 1	6	•	8 11		18/19	-		
D-05 L	7-26	Dallas			5,072									Opponents 35 1			-	13/2		286
D-12 W 2	7-10	Seattle	:	3	37,949									* ()ppor	nents	regis	tered tw	o sat	eties
						Receiving	Į.	No.	Yds	s <u>Av</u>	<u>g L</u>	.g T	D							
TEAM STATS			EAGLES		<u>OPP</u>	Carmicha	el	42	503	12.) 2	4	5	Kickoff Returns	No.		<u>Yds</u>	Avg	<u>Lg</u>	TD
Total First Dow	ns		220		262	Young		30	374	12.	5 2	9	0	Marshall	30		651	21.7	41	0
Rushing			109		113	C.Smith		27	412	15.	3 48	t	4	McAlister	9		172	19.1	28	0
Passing			91		129	Hogan		15	89	6.) 1:	2	0	Lusk	7		155	22.1	27	0
Penalty			20		20	Sullivan		14	116				1	Sullivan	5		108	21.6	26	0
3rd Down: Made	e/Att		na		na	Lusk		13	119	9.			0	Hampton	3		46	15.3	23	0
3rd Down Pct			na		na	McAlister		12	72				0	Olds	1		11	11.0	11	0
4th Down: Made	e/Att		na		na	Hampton		12	57	4.			0	Ehlers	1		8	8.0	8	0
4th Down Pct			na		na	Olds		9	29	3.			0	C.Smith	1		3	3.0	3	0
Possession Avg			na		na	Krepfle		6	80	13.			1	Bleamer	1		0	0.0	0	0
Total Net Yards			3572		4600	Malone		1	-3				0	Eagles	58	1	154	19.8	41	0
Avg. Per Gam	ie		255.1	(328.6	LeMaster		1	-4				0	Opponents	44		902	20.5	53	0
Total Plays			915		954	Eagles		182	1794			•	-							
Avg. Per Play			3.9		4.8	Opponent	-	237	2688				7							
Net Yards Rush			2080		2050	орронен	.5	207	2000		, ,		•	Punt Returns R	et	FC	Yds	Avg	Lg	TD
Avg. Per Gam	-		148.6		146.4										27	9	290		29	
Total Rushes			505		532	INTs		No	Yds	Avg		g T	n	Bradley	9	5	64		23	
Net Yards Passi	ina		1492		2550	Bradley		<u>No.</u> 2	63	31.5		_	0	Clark	4	0	57		24	
Avg. Per Gam	-		106.6		182.1	Bergey		2	48	24.0			0	Burke	1	0	14		14	
Sacked/Yards			43/352		7/138	Outlaw		2	19	9.5			0		41	14	425		29	
Gross Yards			1844		2688			1	38	38.0			0	•	53	10	405		55	
Att./Completi	ons		369/182	404	4/237	Logan Ehlers		1					0	Opponents	33	10	405	7.0	33	
Completion P			49.3		58.7			1 1	27	27.0	4		U n							
Had Intercept			18		9	Clark		9	0 195	0.0 21.7		0 52	0	Sacks: Eagles 19.0, 0	ppon	ents	43.0			
Punts/Average			97/35.5	86	/37.9	Eagles	_	18	189			-	1							
Net Punting Avo	ı.		29.9		31.1	Opponent	.5	10	107	10.5	•) /	1	Pro Bowl Selections:	LB E	Bill B	ergey			
Penalties/Yards	•		91/722	105	/927												,			
Fumbles/Ball L			33/14		31/15	Punting	No	Yds	Avg	Net	TB	Lg	В	USU	ΔΙ	STA	RTEF	25		
Touchdowns			19		35	Jones	94	3445	36.6	29.9			3	WR Harold Carmich				nda Gay		
Rushing			8		16	Eagles	97	3445	35.5	29.9	na		3	LT Stan Walters	iaei					
Passing			11		17	Opponent		3260	37.9	31.1		58 n	a	LG Wade Key				nny Sist I Hairst		
Returns			0		2									C Guy Morriss				e Lazeti		
			_											RG Jerry Sisemore		DL		e Lazeti I Wynn	CII (J	,
														RT Ed George				i wynn nk LeMi	actor	
Passing	Att	<u>Cmp</u>	<u>Yds</u>	Cmp%	Yds/Att	TD T	D% Ι	nt <u>I</u>	nt%	Lg S	c/Lost	R	at	TE Charles Young				Bergey		
Boryla	246	123	1247	50.0	5.07			14			29/235	53	.3	WR Charles Smith				n Buntii		
Gabriel	92	46	476	50.0	5.17		2.2	2	2.2		13/111	63						n Buntii n Outla	_	
Walton	28	12	125	42.9	4.46		0.0	2	7.1	33	1/6	26		,					W	
Carmichael	2	0	0	0.0	0.00		0.0	0	0.0	0	0/0	39					B Al C		. n	
Jones	1	1	-4	100.0	-4.00		0.0	0	0.0	0	0/0	79		RB Mike Hogan		LS		ndy Loga		
Eagles	369	182	1844	49.3	5.00			18		48 4	3/352	53				RS	BILL	Bradley	/	
Opponents	404	237	2688	58.7	6.65		4.2	9			9/138	83								



			h in NFC East ck Vermeil	
S-18	W	13-3	Tampa Bay	61,549
S-25	L	0-20	at LA Rams	46,031
0-02	L	13-17	at Detroit	57,236
0-09	W	28-10	at NY Giants	48,824
0-16	L	17-21	St. Louis	60,535
0-23	L	10-16	Dallas	65,507
0-30	L	17-23	at Washington	55,031
N-06	W	28-7	New Orleans	53,482
N-13	L	14-17	Washington	60,702
N-20	L	16-21	at St. Louis	48,768
N-27	L	6-14	at New England	57,893
D-04	L	14-24	at Dallas	60,289
D-11	W	17-14	NY Giants	47,731
D-18	W	27-0	NY Jets	19,241

TEAM STATS	EAGLES	OPP
Total First Downs	211	216
Rushing	98	95
Passing	100	106
Penalty	13	15
3rd Down: Made/Att	na	na
3rd Down Pct.	na	na
4th Down: Made/Att	na	na
4th Down Pct.	na	na
Possession Avg.	na	na
Total Net Yards	3575	3793
Avg. Per Game	255.4	270.9
Total Plays	880	925
Avg. Per Play	4.1	4.1
Net Yards Rushing	1719	1917
Avg. Per Game	122.7	136.9
Total Rushes	484	520
Net Yards Passing	1856	1876
Avg. Per Game	132.5	134.0
Sacked/Yards Lost	47/342	47/316
Gross Yards	2198	2192
Att./Completions	349/167	358/183
Completion Pct.	47.9	51.1
Had Intercepted	21	21
Punts/Average	95/36.5	91/38.7
		31.0
•		85/703
•	-	26/13
		25
Rushing		10
5		14
Returns	1	1
Net Punting Avg. Penalties/Yards Fumbles/Ball Lost Touchdowns Rushing Passing Returns	32.8 78/642 30/16 29 10 18	85/70 26/1 2 1

Rushing	No.	Yds	A۱	/q	Lg	TD
Hogan	155	546		.5	19	0
Sullivan	125	363	2	.9	14	0
Betterson	62	233	3	.8	17t	1
Lusk	52	229	4	.4	70t	2
Montgomery	45	183	4	.1	27t	2
Jaworski	40	124	3	.1	44	5
LeMaster	1	30	30	.0	30	0
Smith	2	13	6	.5	8	0
Franklin	1	0	0	.0	0	0
Henry	1	-2	-2	.0	-2	0
Eagles	484	1719	3	.6	70t	10
Opponents	520	1917	3	.7	84t	10
Receiving	No.			vg	Lg	<u>TD</u>
Carmichael	46	665	14		50t	7
Smith	33	464	14		32	4
Krepfle	27	530	19		55t	3
Sullivan	26	223		.6	30	2
Hogan	19	118		.2	51t	1
Lusk	5	102	20		36t	1
Betterson	4	41	10		15	0
Montgomery	3	18		.0	8	0
Henry	2	16		.0	14	0
Papale	1	15	15		15	0
Osborne	1	6		.0	6	0
Eagles	167	2198	13		55t	18
Opponents	183	2192	11	.9	80t	14
<u>INTs</u>	No.	Yds	Avo		Lg	TD
Sanders	6	122	20.3		4 5	0
Edwards	6	9	1.5		6	0
Logan	5	124	24.8		45	0
Outlaw	2	41	20.5		38	0
Bergey	2	4	2.0		4	0
Eagles	21	300	14.3		45	0
Opponents	21	256	12.1		41	0
	lo Yds	Avg	Net	<u>TB</u>	<u>Lg</u>	<u>B</u>
	3463	37.2	32.8	na	68	2
	3463	36.5	32.8	na	68	2
Opponents 9	71 3523	38.7	31.0	na	56	na
Punt Returns	Ret	FC	Yds	Avg	Lg	TD
Marshall	46	5	489	10.6	_	0
Henry	2	0	25	12.5		0
Mitchell	2	0	4	2.0		0
Eagles	50	5	518	10.4	48	0

Score By Perio Eagles Opponents	<u>ds</u>		Q1 34 42	8	Q3 40 44 43	Q4 0 65 58	0 2	Pts 220 207
Scoring	TD	Ru	Pa	Rt	PAT	FG	2Pt	Pts
Carmichael	7	0	7	0			0	42
Jaworski	5	5	0	0			0	30
Muhlmann	0	0	0	0	17/19	3/8	0	26
Smith	4	0	4	0			0	24
Krepfle	3	0	3	0			0	18
Lusk	3	2	1	0			0	18
Mongomery	3	2	0	1			0	18
Mike-Mayer	0	0	0	0	7/7	3/3	0	16
Sullivan	2	0	2	0			0	12
Betterson	1	1	0	0			0	6
Hogan	1	0	1	0			0	6
Johansson	0	0	0	0	1/3	1/4	0	4
Eagles	29	10	18	1	25/29	7/15	0	220
Opponents	25	10	14	1	24/25	11/26	0	207

Kickoff Returns	No.	Yds	Avg	<u>Lg</u>	TD
Montgomery	23	619	26.9	99t	1
Marshall	20	455	22.8	44	0
Lusk	1	23	23.0	23	0
Betterson	1	13	13.0	13	0
Eagles	45	1110	24.7	99t	1
Opponents	47	940	20.0	43	0

Sacks: Eagles 47.0, Opponents 47.0

Pro Bowl Selections: LB Bill Bergey

	USUAL S	TART	TERS
WR	Harold Carmichael	LDE	Manny Sistrunk
LT	Stan Walters	NT	Charlie Johnson
LG	Wade Key	RDE	Carl Hairston
С	Guy Morriss	LLB	John Bunting
RG	Jerry Sisemore	ILB	Bill Bergey
RT	Ed George	ILB	Frank LeMaster
TE	Keith Krepfle	RLB	Drew Mahalic
WR	Charles Smith	LCB	John Outlaw
QB	Ron Jaworski	RCB	Herman Edwards
RB	Tom Sullivan	SS	Randy Logan
DR	Miko Hogan	EC	John Sandors

Passing	Att	Cmp	Yds	Cmp%	Yds/Att	TD	TD%	<u>Int</u>	Int%	Lg	Sk/Lost	Rat
Jaworski	346	166	2183	48.0	6.31	18	5.2	21	6.1	55t	47/342	60.4
Gabriel	3	1	15	33.3	5.00	0	0.0	0	0.0	15	0/0	50.7
Eagles	349	167	2198	47.9	6.30	18	5.2	21	6.0	55t	47/342	60.3
Opponents	358	183	2192	51.1	6.12	14	3.9	21	5.9	80t	47/316	58.8

Opponents



				FC East	t .		Rushing		No.			vg	<u>Lg</u>	<u>TD</u>
Head	Coa	ich: Dio	:k Ver	meil			Montgom	ery	259			4.7	47	9
S-03	L	14-16	LA Rar			64,721	Hogan		145			4.2	33	4
S-10		30-35					Campfield	d	61			4.1	50	0
	L			shington		54,380	Franklin		60			2.8	9	0
S-17	W	24-17		v Orleans		49,242	Jaworski		30			2.6	15	0
S-24	W	17-3	Miami			62,998	Bettersor	1	11	32	2	2.9	5	0
0-01	W	17-14	at Balt	imore		47,639	LeMaster		2	29	14	4.5	23	0
0-08	L	14-24	at New	v England		61,016	Carmicha	el	1	21	2	1.0	21	0
0-15	W	17-10	Washir	ngton		65,722	Payne		1	17	15	7.0	17	0
0-22	L	7-14	at Dall	as.		60,525	Engles		1			5.0	16	0
0-29	L	10-16	St. Lou	ıis		62,989	Sciarra		. 8			1.4	4	2
N-05	W	10-3	Green			64,214	Giammon		4			1.5	3	0
N-12	W	17-9	NY Jet	,		60,249		a						-
N-19	W	19-17	at NY (70,318	Barnes		1			4.0	4t	1
							Walton		2			0.0	0	0
N-26	W	14-10	at St. L			39,693	Michel		1			0.0	0	0
D-03	L	27-28		nesota		38,722	Eagles		587	2456		4.2	50	16
D-10	L	13-31	Dallas			64,667	Opponent	s	504	1862	: 3	3.7	24	11
D-17	W	20-3	NY Gia	ints		56,396								
NFC W	ILD C	CARD												
D-24	L	13-14	at Atla	nta		49,447	Receiving		No			۱vg	<u>Lg</u>	TD
						,	Carmicha	iel	55			9.5	56t	8
							Montgom	ery	34	195	5 5	5.7	23	1
TEAM S				EAGLES		<u>OPP</u>	Hogan		31	164		5.3	16	1
Total Fi	rst Do	owns		271		248	Krepfle		26	374	14	4.4	34t	3
Rushi	ing			143		92	Campfield	1	15	101		5.7	25	0
Passi	ing			112		136	Payne	-	13			5.9	50	1
Penal	-			16		20	Osborne		13			1.2	48	0
3rd Dow	,	ade/Att		na		na	Smith		11			2.9	27t	2
	lown F	-		na		na			7					0
4th Dow				na		na	Franklin					5.6	15	
						IId	Bettersor	1	2	8		4.0	5	0
	F													
	own F			na		na	Eagles		207			2.0	56t	16
Possess	sion A	lvg.		na		na	Eagles Opponent	ts	207 228			2.0 3.1	56t 58t	16 17
	sion A	lvg.		na 4653		na 4635	-	ts						
Possess Total No Avg. F	sion A et Yar Per Ga	lvg. ' ds ame		na		na	Opponent	ts	228	2986	13	3.1	58t	17
Possess Total Ne	sion A et Yar Per Ga	lvg. ' ds ame		na 4653		na 4635	Opponent	ts	228 <u>No.</u>	2986 <u>Yds</u>	13 <u>Av</u>	3.1 g	58t <u>Lg</u>	17 <u>TD</u>
Possess Total Ne Avg. F Total	sion A et Yar Per Ga Plays	lvg. r ds ame		na 4653 290.8		na 4635 289.7	Opponent INTs Edwards	ts	228 <u>No.</u> 7	2986 <u>Yds</u> 59	13 <u>Av</u> 8.	3.1 g 4	58t Lg 25	17 TD 0
Possess Total Ne Avg. F Total Avg. F	sion A et Yar Per Ga Plays Per Pl	lvg. r ds ame s lay		na 4653 290.8 1029 4.5		na 4635 289.7 1000 4.6	Opponent INTs Edwards Sanders	ts	228 <u>No.</u> 7 5	2986 <u>Yds</u> 59 43	. 13 <u>Av</u> 8. 8.	3.1 g 4 6	Lg 25 24	17 TD 0 1
Possess Total Ne Avg. F Total Avg. F Net Yar	sion A et Yar Per Ga Plays Per Pl	lvg. ds ame s lay ishing		na 4653 290.8 1029 4.5 2456		na 4635 289.7 1000 4.6 1862	Opponent INTs Edwards Sanders Bergey		228 <u>No.</u> 7 5 4	2986 <u>Yds</u> 59 43 70	Av 8. 8. 17.	3.1 9 4 6 5	Lg 25 24 50	17 TD 0 1 0
Possess Total Ne Avg. F Total Avg. F Net Yar Avg. F	sion A et Yar Per Ga Plays Per Pl ds Ru Per Ga	avg. rds ame s lay ushing ame		na 4653 290.8 1029 4.5 2456 153.5		na 4635 289.7 1000 4.6 1862 116.4	INTs Edwards Sanders Bergey LeMaster		228 <u>No.</u> 7 5 4 3	2986 Yds 59 43 70 22	Av 8. 8. 17. 7.	3.1 9 4 6 5 3	Lg 25 24 50 9t	17 TD 0 1 0 1
Possess Total Ne Avg. F Total Avg. F Net Yar Avg. F Total	sion A et Yar Per Ga Plays Per Pl ds Ru Per Ga	avg. rds ame s lay ashing ame es		na 4653 290.8 1029 4.5 2456 153.5 587		na 4635 289.7 1000 4.6 1862 116.4 504	Opponent INTs Edwards Sanders Bergey		228 <u>No.</u> 7 5 4 3 3	Yds 59 43 70 22 15	Av 8. 8. 17. 7. 5.	9 4 6 5 3 0	Lg 25 24 50 9t 15	17 TD 0 1 0 1 0
Possess Total No Avg. F Total Avg. F Net Yar Avg. F Total Net Yar	sion A et Yar Per Ga Plays Per Plads Ru Per Ga Rush	avg. ame s lay sshing ame es sssing		na 4653 290.8 1029 4.5 2456 153.5 587 2197		na 4635 289.7 1000 4.6 1862 116.4 504 2773	INTs Edwards Sanders Bergey LeMaster		228 <u>No.</u> 7 5 4 3	2986 Yds 59 43 70 22	Av 8. 8. 17. 7.	9 4 6 5 3 0	Lg 25 24 50 9t	17 TD 0 1 0 1
Possess Total Na Avg. F Total Avg. F Net Yar Avg. F Total Net Yar Avg. F	sion A et Yar Per Ga Per Pl ds Ru Per Ga Rush ds Pa Per Ga	avg. rds ame s lay ashing ame es essing ame		na 4653 290.8 1029 4.5 2456 153.5 587 2197 137.3		na 4635 289.7 1000 4.6 1862 116.4 504 2773 173.3	INTs Edwards Sanders Bergey LeMaster Howard		228 <u>No.</u> 7 5 4 3 3	Yds 59 43 70 22 15	Av 8. 8. 17. 7. 5.	3.1 9 4 6 5 3 0 5	Lg 25 24 50 9t 15	17 TD 0 1 0 1 0
Possess Total Ne Avg. F Total Avg. F Net Yar Avg. F Total Net Yar Avg. F Sacke	sion A et Yar Per Ga Plays Per Pl ds Ru Per Ga Rush ds Pa Per Ga ed/Ya	avg. rds ame s lay ushing ame es ssing ame rds Lost		na 4653 290.8 1029 4.5 2456 153.5 587 2197 137.3 41/288	2	na 4635 289.7 1000 4.6 1862 116.4 504 2773 173.3	INTS Edwards Sanders Bergey LeMaster Howard Logan		No. 7 5 4 3 3 2	Yds 59 43 70 22 15 15	Av 8. 8. 17. 7. 5.	3.1 9 4 6 5 3 0 5 0	Lg 25 24 50 9t 15 9	17 TD 0 1 0 1 0 0
Possess Total No Avg. F Total Avg. F Net Yar Avg. F Total Net Yar Avg. F Sacke Gross	sion A et Yar Per Ga Plays Per Pl ds Ru Per Ga Rush ds Pa Per Ga ed/Yar s Yard	Avg. rds ame s lay ishing ame es issing ame rds Lost		na 4653 290.8 1029 4.5 2456 153.5 587 2197 137.3 41/288 2485		na 4635 289.7 1000 4.6 1862 116.4 504 2773 173.3 9/213 2986	INTs Edwards Sanders Bergey LeMaster Howard Logan Sciarra Hairston		228 No. 7 5 4 3 3 2 1 1	2986 Yds 59 43 70 22 15 15 21 12	Av. 8. 8. 17. 7. 5. 7. 21. 12.	3.1 9 4 6 5 3 0 5 0 0	25 24 50 9t 15 9 21 12	17 TD 0 1 0 1 0 0 0 0
Possess Total No Avg. F Total Avg. F Net Yar Avg. F Total Net Yar Avg. F Sacke Gross	sion A et Yar Per Ga Plays Per Pl ds Ru Per Ga Rush ds Pa Per Ga ed/Yar s Yard	avg. rds ame s lay ushing ame es ssing ame rds Lost		na 4653 290.8 1029 4.5 2456 153.5 587 2197 137.3 41/288		na 4635 289.7 1000 4.6 1862 116.4 504 2773 173.3	INTs Edwards Sanders Bergey LeMaster Howard Logan Sciarra Hairston Bunting		No. 7 5 4 3 3 2 1 1 1 1	2986 <u>Yds</u> 59 43 70 22 15 15 21 12 9	Av. 8. 8. 17. 7. 5. 7. 21. 12. 9.	3.1 9 4 6 5 3 0 5 0 0	Lg 25 24 50 9t 15 9 21 12 9	17 TD 0 1 0 1 0 0 0 0 0
Possess Total No Avg. F Total Avg. F Net Yar Avg. F Total Net Yar Avg. F Sacke Gross Att./O	sion A et Yar Per Ga Plays Per Pl ds Ru Per Ga Rush ds Pa Per Ga ed/Yar s Yard	avg. rds ame s lay ashing ame es essing ame rds Lost ds letions		na 4653 290.8 1029 4.5 2456 153.5 587 2197 137.3 41/288 2485		na 4635 289.7 1000 4.6 1862 116.4 504 2773 173.3 29/213 2986 .8/228 50.9	INTs Edwards Sanders Bergey LeMaster Howard Logan Sciarra Hairston Bunting Mahalic		No. 7 5 4 3 3 2 1 1 1 1 1 1	Yds 59 43 70 22 15 15 21 12 9	Av 8. 8. 17. 7. 5. 7. 21. 12. 9. 5.	3.1 9 4 6 5 3 0 5 0 0 0	Lg 25 24 50 9t 15 9 21 12 9 5	17 TD 0 1 0 1 0 0 0 0 0 0
Possess Total No Avg. F Total Avg. F Net Yar Avg. F Total Net Yar Avg. G Sacke Gross Att./C Comp	sion A et Yar Per Ga Plays Per Pl ds Ru Per Ga Rush ds Pa Per Ga ed/Yar Sompl compl	avg. rds ame s lay ashing ame es essing ame rds Lost ds letions n Pct.		na 4653 290.8 1029 4.5 2456 153.5 587 2197 137.3 41/288 2485 401/207		na 4635 289.7 1000 4.6 1862 116.4 504 2773 173.3 29/213 2986 .8/228 50.9	INTs Edwards Sanders Bergey LeMaster Howard Logan Sciarra Hairston Bunting Mahalic Eagles		No. 7 5 4 3 3 2 1 1 1 1 1 28	2986 <u>Yds</u> 59 43 70 22 15 15 21 12 9 5	Av 8. 8. 17. 7. 5. 7. 21. 12. 9. 5.	3.1 9 4 6 5 3 0 5 0 0 0 0	58t Lg 25 24 50 9t 15 9 21 12 9 5	17 TD 0 1 0 1 0 0 0 0 0 0 0
Possess Total No Avg. F Total Avg. F Net Yar Avg. F Total Net Yar Avg. F Cotal Avg. F Cotal Avg. F Cotal Avg. F Avg. F Sacke Gross Att./C Comp Had I	sion A et Yar Per Ga Plays Per Pl ds Ru Per Ga Rush ds Pa Per Ga ed/Yar s Yard Compl oletion	avg. rds ame s lay sshing ame es sssing ame rds Lost is letions n Pct. epted		na 4653 290.8 1029 4.5 2456 153.5 587 2197 3137.3 41/288 2485 401/207 51.6	44	na 4635 289.7 1000 4.6 1862 116.4 504 2773 173.3 29/213 2986 8/228 50.9 28	INTs Edwards Sanders Bergey LeMaster Howard Logan Sciarra Hairston Bunting Mahalic		No. 7 5 4 3 3 2 1 1 1 1 1 1	Yds 59 43 70 22 15 15 21 12 9	Av 8. 8. 17. 7. 5. 7. 21. 12. 9. 5.	3.1 9 4 6 5 3 0 5 0 0 0 0	Lg 25 24 50 9t 15 9 21 12 9 5	17 TD 0 1 0 1 0 0 0 0 0 0
Possess Total No Avg. F Total Avg. F Net Yar Avg. F Total Net Yar Avg. F Code Gross Att./C Comp Had I Punts/A	sion A et Yar Per Ga Plays Per Pl ds Ru Per Ga Rush ds Pa Per Ga ed/Yar s Yard Compl oletion nterca	avg. rds ame s lay sshing ame les sssing ame rds Lost is letions n Pct. epted ge		na 4653 290.8 1029 4.5 2456 153.5 587 2197 137.3 41/288 2485 401/207 51.6 16 92/36.8	44	na 4635 289.7 1000 4.6 1862 116.4 504 2773 1173.3 19/213 2986 8/228 50.9 28	INTs Edwards Sanders Bergey LeMaster Howard Logan Sciarra Hairston Bunting Mahalic Eagles		No. 7 5 4 3 3 2 1 1 1 1 1 28	2986 <u>Yds</u> 59 43 70 22 15 15 21 12 9 5	Av 8. 8. 17. 7. 5. 7. 21. 12. 9. 5.	3.1 9 4 6 5 3 0 5 0 0 0 0	58t Lg 25 24 50 9t 15 9 21 12 9 5	17 TD 0 1 0 1 0 0 0 0 0 0 0
Possess Total No Avg. F Total Avg. F Net Yar Avg. F Total Net Yar Avg. F Code Gross Att./C Comp Had I Punts/A Net Pun Net Pun	sion A et Yar Per Ga Plays Per Pl ds Ru Per Ga Rush ds Par Gompl Compl tion nterca Averaga Atting A	avg. rds ame s slay sishing ame ses sissing ame rds Lost ds letions n Pct. epted ge Avg.		na 4653 290.8 1029 4.5 2456 153.5 587 2197 137.3 41/288 401/207 51.6 16 92/36.8 30.8	44 83	na 4635 289.7 1000 4.6 1862 116.4 504 2773 173.3 19/213 2986 8/228 50.9 28 8/39.1 31.7	INTs Edwards Sanders Bergey LeMaster Howard Logan Sciarra Hairston Bunting Mahalic Eagles		228 No. 7 5 4 3 3 2 1 1 1 28 16	2986 Yds 59 43 70 22 15 15 21 12 9 5 271 131	Av 8. 8. 17. 7. 5. 7. 21. 12. 9. 5.	3.1 9 4 6 5 3 0 5 0 0 0 0	58t Lg 25 24 50 9t 15 9 21 12 9 5 50 34	17 TD 0 1 0 1 0 0 0 0 0 0 0 0 0 0
Possess Total No Avg. F Total Avg. F Net Yarr Avg. F Total Net Yarr Avg. F Sacke Gross Att./C Comp Had I Punts/A Net Pun Penaltie	sion A set Yara He Yara Het Yara Het Yara Het Yara Het Yara He Yara Het Yara Het Yara He Yara Het Yara Het Yara Het Yara Het Yara He Yara He Yara H	avg. rds ame s slay sshing ame es sssing ame rds Lost els eletions n Pct. epted ge Avg. rds		na 4653 290.8 1029 4.5 2456 153.5 587 2197 137.3 41/288 401/207 51.6 92/36.8 30.8 91/800	44 83 10	na 4635 289.7 1000 4.6 1862 116.4 504 2773 173.3 19/213 2986 8/228 50.9 28 3/39.1 31.7 2/874	INTS Edwards Sanders Bergey LeMaster Howard Logan Sciarra Hairston Bunting Mahalic Eagles Opponent	ts.	No. 7 5 4 3 3 2 1 1 1 1 1 28 16 Yds	2986 Yds 59 43 70 22 15 15 21 12 9 5 271 131	Av 8. 8. 17. 7. 5. 7. 21. 12. 9. 5.	9 4 6 5 3 0 0 5 0 0 0 0 0 0 0 0 0 0 0 0 0 0 0	58t Lg 25 24 50 9t 15 9 21 12 9 5 50 34	17 TD 0 1 0 1 0 0 0 0 0 0 0
Possess Total No Avg. F Total Avg. F Net Yar Avg. F Total Net Yar Avg. F Sacke Gross Att./C Comp Had I Punts/A Net Pun Penaltie Fumble	sion A set Yara set Y	avg. rds ame s slay sishing ame ses sissing ame rds Lost ds letions n Pct. epted ge Avg. rds ll Lost		na 4653 290.8 1029 4.5 2456 153.5 587 2197 137.3 41/288 401/207 51.6 92/36.8 30.8 91/800 37/22	44 83 10	na 4635 289.7 1000 4.6 1862 116.4 504 2773 173.3 19/213 2986 8/228 50.9 28 8/39.1 31.7 2/874 40/22	INTs Edwards Sanders Bergey LeMaster Howard Logan Sciarra Hairston Bunting Mahalic Eagles Opponent	ts <u>No</u> 58	No. 7 5 4 3 3 2 1 1 1 1 28 16 Yds 2078	2986 Yds 59 43 70 22 15 15 21 12 9 5 271 131 Avg 35.8	Av 8. 8. 17. 7. 5. 7. 21. 12. 9. 5. 9. 8.	944665330055000007711	58t Lg 25 24 50 9t 15 9 21 12 9 5 50 34	17 TD 0 1 0 1 0 0 0 0 0 0 0 0 0 0 0 0 0 0 0
Possess Total No Avg. F Total Avg. F Net Yar Avg. F Total Net Yar Avg. F Sacke Gross Att./C Comp Had I Punts/A Net Pun Penaltie Fumble Touchdo	sion A et Yar et Yar Get Yar Get Plays Per Plays Per Plays Per Plays Per Get Rush ds Par Get Per Get P	avg. rds ame s slay sishing ame ses sissing ame rds Lost ds letions n Pct. epted ge Avg. rds ll Lost		na 4653 290.8 1029 4.5 2456 153.5 587 2197 137.3 41/288 401/207 51.6 92/36.8 30.8 91/800 37/22 36	44 83 10	na 4635 289.7 1000 4.6 1862 116.4 504 2773 173.3 2986 88/228 50.9 28 3/39.1 31.7 2/874 40/22 30	INTs Edwards Sanders Bergey LeMaster Howard Logan Sciarra Hairston Bunting Mahalic Eagles Opponent Punting Michel Engles	No. 58	228 No. 7 5 4 3 3 2 1 1 1 1 28 16 Yds 3 2078 3 1307	2986 Yds 59 43 70 22 15 15 21 12 9 5 271 131 Avg 35.8 39.6	Av 8. 8. 17. 7. 5. 7. 21. 12. 9. 5. Net 30.9 30.6	944665330055000007711	58t Lg 25 24 50 9t 15 9 21 12 9 5 50 34 Lg 52 53	17 TD 0 1 0 1 0 0 0 0 0 0 0 0 0 0 0 0 0
Possess Total No Avg. F Total Avg. F Net Yarr Avg. F Total Net Yarr Avg. F Sacke Gross Att./C Comp Had I Punts/A Net Pun Penaltie Fumble Touchdo Rushi	sion A et Yar Per Ga Playse Per Pl ds Rush ds Pa Eed/Yal See/Ya es/Ya es/Ya es/Ya es/Ya ing J	avg. rds ame s slay sishing ame ses sissing ame rds Lost ds letions n Pct. epted ge Avg. rds ll Lost		na 4653 290.8 1029 4.5 2456 153.5 587 2197 137.3 41/288 24/287 51.6 16 92/36.8 30.8 91/800 37/22 36 16	44 83 10	na 4635 289.7 1000 4.6 1862 116.4 504 2773 173.3 2986 88/228 50.9 28 3/39.1 31.7 2/874 40/22 30 11	INTs Edwards Sanders Bergey LeMaster Howard Logan Sciarra Hairston Bunting Mahalic Eagles Opponent Punting Michel Engles Eagles	No. 58 33 92	No. 7 5 4 3 3 2 1 1 1 1 28 16 Yds 2078 3385	2986 Yds 59 43 70 22 15 15 21 12 9 5 271 131 Avg 35.8 39.6 36.8	Av 8. 8. 8. 17. 7. 5. 7. 21. 12. 9. 5. Net 30.9 30.6	3.1 9 4 6 5 5 3 0 0 0 0 0 7 1 1 TB na na	58t Lg 25 24 50 9t 15 9 21 12 9 5 50 34 Lg 52 53	17 TD 0 1 0 1 0 0 0 0 0 0 0 0 0 0 0 0 0
Possess Total No Avg. F Total Avg. F Net Yarr Avg. F Total Net Yarr Avg. F Sacke Gross Att./C Comp Had I Punts/A Net Pun Penaltie Fumble Touchdo Rushi Passi	sion A Ret Yar Get Yar Get Yar Get Yar Get Plays Per Plays Per Plays Per Get Rush ds Pa Get Yard Get Y	avg. rds ame s slay sishing ame ses sissing ame rds Lost ds letions n Pct. epted ge Avg. rds ll Lost		na 4653 290.8 1029 4.5 2456 153.5 587 2197 137.3 41/288 2485 401/207 51.6 92/36.8 30.8 91/800 37/22 36 16	44 83 10	na 4635 289.7 1000 4.6 1862 116.4 504 2773 173.3 2986 50.9 28 3/39.1 31.7 2/874 40/22 30 11 17	INTs Edwards Sanders Bergey LeMaster Howard Logan Sciarra Hairston Bunting Mahalic Eagles Opponent Punting Michel Engles	No. 58 33 92	No. 7 5 4 3 3 2 1 1 1 1 28 16 Yds 2078 3385	2986 Yds 59 43 70 22 15 15 21 12 9 5 271 131 Avg 35.8 39.6 36.8	Av 8. 8. 17. 7. 5. 7. 21. 12. 9. 5. Net 30.9 30.6	944665330055000007711	58t Lg 25 24 50 9t 15 9 21 12 9 5 50 34 Lg 52 53	17 TD 0 1 0 1 0 0 0 0 0 0 0 0 0 0 0 0 0
Possess Total No Avg. F Total Avg. F Net Yarr Avg. F Total Net Yarr Avg. F Sacke Gross Att./C Comp Had I Punts/A Net Pun Penaltie Fumble Touchdo Rushi	sion A Ret Yar Get Yar Get Yar Get Yar Get Plays Per Plays Per Plays Per Get Rush ds Pa Get Yard Get Y	avg. rds ame s slay sishing ame ses sissing ame rds Lost ds letions n Pct. epted ge Avg. rds ll Lost		na 4653 290.8 1029 4.5 2456 153.5 587 2197 137.3 41/288 2401/207 51.6 92/36.8 30.8 91/800 37/22 36 16	44 83 10	na 4635 289.7 1000 4.6 1862 116.4 504 2773 173.3 2986 88/228 50.9 28 3/39.1 31.7 2/874 40/22 30 11	INTs Edwards Sanders Bergey LeMaster Howard Logan Sciarra Hairston Bunting Mahalic Eagles Opponent Punting Michel Engles Eagles	No. 58 33 92	No. 7 5 4 3 3 2 1 1 1 1 28 16 Yds 2078 3385	2986 Yds 59 43 70 22 15 15 21 12 9 5 271 131 Avg 35.8 39.6 36.8	Av 8. 8. 8. 17. 7. 5. 7. 21. 12. 9. 5. Net 30.9 30.6	3.1 9 4 6 5 5 3 0 0 0 0 0 7 1 1 TB na na	58t Lg 25 24 50 9t 15 9 21 12 9 5 50 34 Lg 52 53	17 TD 0 1 0 1 0 0 0 0 0 0 0 0 0 0 0 0 0
Possess Total No Avg. F Total Avg. F Net Yarr Avg. F Total Net Yarr Avg. F Sacke Gross Att./C Comp Had I Punts/A Net Pun Penaltie Fumble Touchdo Rushi Passi	sion A Ret Yar Get Yar Get Yar Get Yar Get Plays Per Plays Per Plays Per Get Rush ds Pa Get Yard Get Y	avg. rds ame s slay sishing ame ses sissing ame rds Lost ds letions n Pct. epted ge Avg. rds ll Lost		na 4653 290.8 1029 4.5 2456 153.5 587 2197 137.3 41/288 2485 401/207 51.6 92/36.8 30.8 91/800 37/22 36 16	44 83 10	na 4635 289.7 1000 4.6 1862 116.4 504 2773 173.3 2986 50.9 28 3/39.1 31.7 2/874 40/22 30 11 17	INTs Edwards Sanders Bergey LeMaster Howard Logan Sciarra Hairston Bunting Mahalic Eagles Opponent Punting Michel Engles Eagles	No. 58 33 92	No. 7 5 4 3 3 2 1 1 1 1 28 16 Yds 2078 3385	2986 Yds 59 43 70 22 15 15 21 12 9 5 271 131 Avg 35.8 39.6 36.8	Av 8. 8. 8. 17. 7. 5. 7. 21. 12. 9. 5. Net 30.9 30.6	3.1 9 4 6 5 5 3 0 0 0 0 0 7 1 1 TB na na	58t Lg 25 24 50 9t 15 9 21 12 9 5 50 34 Lg 52 53	17 TD 0 1 0 1 0 0 0 0 0 0 0 0 0 0 0 0 0
Possess Total No Avg. F Total Avg. F Net Yarr Avg. F Sacke Gross Att./C Comp Had I Punts/A Net Pun Penaltie Fumble Touchdo Rushi Passi Retur	sion A et Yar Per Garage Plays Per Plays Per Plays Per Plays Per Garage Per Per Garage Per Per Garage Per Garage Per Garage Per Per Per Per Per Per Per Pe	avg. rds ame s lay shing ame es sssing ame rds Lost ds etions n Pct. epted ge Avg. rds ll Lost	Стр	na 4653 290.8 1029 4.5 2456 153.5 587 2197 137.3 41/288 24/287 51.6 16 92/36.8 30.8 91/800 37/22 36 16 16 4	83 10	na 4635 289.7 1000 4.6 1862 116.4 504 2773 173.3 2986 50.9 28 3/39.1 31.7 2/874 40/22 30 11 17	INTS Edwards Sanders Bergey LeMaster Howard Logan Sciarra Hairston Bunting Mahalic Eagles Opponent Punting Michel Engles Eagles Opponent	No. 58 33 92 83	No. 7 5 4 3 3 2 1 1 1 1 28 16 2078 3385 33245	2986 Yds 59 43 70 22 15 15 21 12 9 5 271 131 Avg 35.8 39.6 36.8 39.1	Av 8. 8. 17. 7. 5. 7. 21. 12. 9. 5. 9. 8. Net 30.9 30.6 30.8 31.7	944665330055000007711 TB na na na na na	58t Lg 25 24 50 9t 15 9 21 12 9 5 50 34 Lg 52 53 66	17 TD 0 1 0 0 0 0 0 0 0 0 0 0 0 0 0
Possess Total No Avg. F Total Avg. F Net Yarr Avg. F Total Net Yarr Avg. F Sacke Gross Att./C Comp Had I Punts/A Net Pun Penaltie Fumble Touchdo Rushi Passin Retur	sion A et Yar et Yar Ger Plays Per Plays Per Plays Per Plays Per Plays Per Ger Ger Ger Ger Ger Ger Ger Ger Ger G	avg. rds ame s slay sshing ame es sssing ame rds Lost ds letions n Pct. epted ge Avg. rds ll Lost	<u>Cmp</u> 206	na 4653 290.8 1029 4.5 2456 153.5 587 2197 137.3 41/288 2485 401/207 51.6 92/36.8 30.8 91/800 37/22 36 16 4 Yds	83 10 Cmp%	na 4635 289.7 1000 4.6 1862 116.4 504 2773 173.3 2986 50.9 28 3/39.1 31.7 2/874 40/22 30 11 17 2 Yds/At	INTS Edwards Sanders Bergey LeMaster Howard Logan Sciarra Hairston Bunting Mahalic Eagles Opponent Punting Michel Engles Eagles Opponent	No. 58 33 92 83 83	No. 7 5 4 3 3 2 1 1 1 1 28 16 2078 3385 3385 33245	2986 Yds 59 43 70 22 15 15 21 12 9 5 271 131 Avg 35.8 39.6 36.8 39.1	Av 8. 8. 17. 7. 5. 7. 21. 12. 9. 5. 9. 8. Net 30.9 30.6 30.8 31.7	3.1 9 4 6 5 3 0 5 0 0 0 0 7 1 TB na na	58t Lg 25 24 50 9t 15 9 21 12 9 5 50 34 Lg 52 53 66	17 TD 0 1 0 1 0 0 0 0 0 0 0 0 0 0 0 1 1 na
Possess Total No Avg. F Total Avg. F Net Yarr Avg. F Total Net Yarr Avg. F Sacke Gross Att./C Comp Had I Punts/A Net Pun Penaltie Fumble Touchde Rushi Passing Jaworsk	sion A et Yar Get Yar Get Yar Get Yar Get Plays Per Plays Per Plays Per Get Rush ds Pa Get Yard Complete Syard November 1 kii	avg. rds ame s slay sshing ame es sssing ame rds Lost ds letions n Pct. eepted ge Avg. rds ll Lost	206	na 4653 290.8 1029 4.5 2456 153.5 587 2197 137.3 41/288 2485 401/207 51.6 92/36.8 30.8 91/800 37/22 36 16 4 Yds 2487	44 83 10 <u>Cmp%</u> 51.8	na 4635 289.7 1000 4.6 1862 116.4 504 2773 173.3 2986 88/228 50.9 28 3/39.1 31.7 2/874 40/22 30 11 17 2 Yds/At 6.25	INTS Edwards Sanders Bergey LeMaster Howard Logan Sciarra Hairston Bunting Mahalic Eagles Opponent Punting Michel Engles Eagles Opponent	No 58 33 92 83 83 65 D% 4.0	No. 7 5 4 3 3 2 1 1 1 1 28 16 2078 3385 33245	2986 Yds 59 43 70 22 15 15 21 12 9 5 271 131 Avg 35.8 39.6 36.8 39.1	Av 8.8.17.7.5.7.21.12.9.5. 9.30.9.30.6.30.8.31.7	3.1 9 4 6 5 3 0 5 0 0 0 0 7 1 TB na na na	58t Lg 25 24 50 9t 15 9 21 12 9 5 50 34 Lg 52 53 66	17 TD 0 1 0 1 0 0 0 0 0 0 0 0 0 0 0 0 0 0 0
Possess Total No Avg. F Total Avg. F Net Yarr Avg. F Total Net Yarr Avg. F Sacke Gross Att./O Comp Had I Punts/A Net Pun Penaltie Fumble Touchd Rush Passin Retur Passing Jaworsk Sciarra	sion A et Yar Get Yar Get Yar Get Yar Get Plays Per Plays Per Plays Per Get Rush ds Pa Get Yard Complete Syard November 1 kii	avg. rds ame s slay sshing ame es sssing ame rds Lost ds letions n Pct. eepted gge Avg. rds ll Lost	206 0	na 4653 290.8 1029 4.5 2456 153.5 587 2197 137.3 41/288 2485 401/207 51.6 92/36.8 91/800 37/22 36 16 4 Yds 2487 0	44 83 10 <u>Cmp%</u> 51.8 0.0	na 4635 289.7 1000 4.6 1862 116.4 504 2773 173.3 2986 50.9 28 3/9/213 31.7 2/874 40/22 30 11 17 2 Yds/At 6.29 0.00	INTS Edwards Sanders Bergey LeMaster Howard Logan Sciarra Hairston Bunting Mahalic Eagles Opponent Punting Michel Engles Eagles Opponent 1 16 1 0	No. 58 33 92 83 83 4.0 0.0	No. 7 5 4 3 3 2 1 1 1 1 28 16 2078 3385 3385 3345	2986 Yds 59 43 70 22 15 15 21 12 9 5 271 131 Avg 35.8 39.6 36.8 39.1	Av 8. 8. 17. 7. 5. 7. 21. 12. 9. 5. 9. 8. Net 30.9 30.6 30.8 31.7	9 4 4 6 5 3 0 0 5 0 0 0 0 7 1 1 TB na na na	58t Lg 25 24 50 9t 15 9 21 12 55 50 34 Lg 52 53 66	17 TD 0 1 0 1 0 0 0 0 0 0 0 0 0 0 0 0 0
Possess Total No Avg. F Total Avg. F Net Yarr Avg. F Total Net Yarr Avg. F Sacke Gross Att./C Comp Had I Punts/A Net Pun Penaltie Fumble Touchde Rushi Passing Jaworsk	sion A et Yar Get Yar Get Yar Get Yar Get Plays Per Plays Per Plays Per Get Rush ds Pa Get Yard Complete Syard November 1 kii	avg. rds ame s slay sshing ame es sssing ame rds Lost ds letions n Pct. eepted ge Avg. rds ll Lost	206	na 4653 290.8 1029 4.5 2456 153.5 587 2197 137.3 41/288 2485 401/207 51.6 92/36.8 30.8 91/800 37/22 36 16 4 Yds 2487	44 83 10 <u>Cmp%</u> 51.8	na 4635 289.7 1000 4.6 1862 116.4 504 2773 173.3 2986 88/228 50.9 28 3/39.1 31.7 2/874 40/22 30 11 17 2 Yds/At 6.25	INTS Edwards Sanders Bergey LeMaster Howard Logan Sciarra Hairston Bunting Mahalic Eagles Opponent Punting Michel Engles Eagles Opponent 1 16 0 0 0 0	No 58 33 92 83 83 65 D% 4.0	No. 7 5 4 3 3 2 1 1 1 1 28 16 2078 3385 33245	2986 Yds 59 43 70 22 15 15 21 12 9 5 271 131 Avg 35.8 39.6 36.8 39.1	Av 8.8.17.7.5.7.21.12.9.5. 9.30.9.30.6.30.8.31.7	3.1 g 4 4 6 5 5 3 0 0 5 5 0 0 0 0 0 7 7 1 TB na na na Sk/L ₁ (0 0 0 0 0 0 0 0 0 0 0 0 0 0 0 0 0 0	58t Lg 25 24 50 9t 15 9 21 12 9 5 50 34 Lg 52 53 66	17 TD 0 1 0 1 0 0 0 0 0 0 0 0 0 0 0 0 0 0 0

Eagles

Opponents

401

448

207

228

2485

2986

51.6

50.9

6.20 16

6.67 17

4.0 16

3.8 28

Score By Perio Eagles Opponents	ods.		Q1 41 81	8	Q3 36 1 54	04 109 44	0	Pts 270 250
Scoring	TD	Ru	<u>Pa</u>	Rt	PAT	FG	2Pt	Pts
Montgomery	10	9	1	0			0	60
Carmichael	8	0	8	0			0	48
Mike-Mayer	0	0	0	0	21/24	8/17	0	45
Hogan	5	4	1	0			0	30
Krepfle	3	0	3	0			0	18
Sciarra	2	2	0	0			0	12
C.Smith	2	0	2	0			0	12
Michel	0	0	0	0	9/12	0/0	0	9
Barnes	1	1	0	0			0	6
Edwards	1	0	0	1			0	6
Henry	1	0	0	1			0	6
LeMaster	1	0	0	1			0	6
Payne	1	0	1	0			0	6
Sanders	1	0	0	1			0	6
Eagles	36	16	16	4	30/36	8/17	0	270
Opponents	30	11	17	2	28/30	14/26	0	250

Ret	FC	<u>Yds</u>	Avg	Lg	<u>TD</u>
37	9	251	6.8	23	0
11	1	165	15.0	15t	1
0	1	0	0.0	0	0
48	11	416	8.7	57t	1
47	12	354	7.5	80t	1
	37 11 0 48	37 9 11 1 0 1 48 11	37 9 251 11 1 165 0 1 0 48 11 416	37 9 251 6.8 11 1 165 15.0 0 1 0 0.0 48 11 416 8.7	37 9 251 6.8 23 11 1 165 15.0 15t 0 1 0 0.0 0 48 11 416 8.7 57t

Kickoff Returns	No.	Yds	Avg	Lg	TD
Campfield	18	368	20.4	31	0
Giammona	12	245	20.4	31	0
Betterson	7	185	26.4	44	0
Montgomery	6	154	25.7	34	0
Lusk	3	61	20.3	24	0
Henry	3	54	18.0	24	0
Tautolo	3	45	15.0	24	0
Barnes	2	22	11.0	18	0
Sciarra	1	0	0.0	0	0
Eagles	55	1134	20.6	44	0
Opponents	56	1154	20.6	41	0

Sacks: Eagles 29.0, Opponents 41.0

Pro Bowl Selections: LB Bill Bergey, WR Harold Carmichael, RB Wilbert Montgomery, LT Stan Walters

	USUAL S	TART	ERS
WR	Harold Carmichael		
LT	Stan Walters	LDE	Manny Sistrunk
LG	Wade Key	NT	Charlie Johnson
С	Guy Morriss	RDE	Carl Hairston
RG	Woody Peoples	LLB	Reggie Wilkes
RT	Jerry Sisemore	ILB	Bill Bergey
TE	Keith Krepfle	ILB	Frank LeMaster
WR	Ken Payne (9)	RLB	Drew Mahalic
	Charles Smith (6)	LCB	John Outlaw (8)
QB	Ron Jaworski		Bob Howard (6)
RB	Wilbert Montgomery	RCB	Herman Edwards
RB	Mike Hogan	SS	Randy Logan

4.0 56t

6.3 58t

41/288

29/213

67.6

58.9



			nd in NFC East	
Head	Coa	ich: Die	ck Vermeil	
S-02	W	23-17	NY Giants	67,366
S-10	L	10-14	Atlanta	66,935
S-16	W	26-14	at New Orleans	54,212
S-23	W	17-13	at NY Giants	74,265
S-30	W	17-14	Pittsburgh	70,352
0-07	W	28-17	Washington	69,142
0-14	W	24-20	at St. Louis	48,367
0-21	L	7-17	at Washington	54,442
0-28	L	13-37	at Cincinnati	42,036
N-04	L	19-24	Cleveland	69,019
N-12	W	31-21	at Dallas	62,417
N-18	W	16-13	St. Louis	70,235
N-25	W	21-10	at Green Bay	50,023
D-02	W	44-7	Detroit	66,128
D-08	L	17-24	Dallas	71,434
D-16	W	26-20	at Houston	49,407
NFC W	/ILD C	CARD		
D-23	W	27-17	Chicago	69,397
	IVISIO	NAL PL	AY0FF	
D-29	L	17-24	at Tampa Bay	71,402

TEAM CTATC	FACLEC	ODD
TEAM STATS Total First Downs	<u>EAGLES</u> 292	<u>OPP</u> 273
Rushing	122	128
Passing	150	125
Penalty	20	20
3rd Down: Made/Att	na	na
3rd Down Pct.	na	na
4th Down: Made/Att	na	na na
4th Down Pct	na	na na
Possession Avg.	na	na na
Total Net Yards	5031	4745
Avg. Per Game	314.7	296.6
Total Plays	1011	1019
Avg. Per Play	5.0	4.7
Net Yards Rushing	2421	2271
Avg. Per Game	151.3	141.9
Total Rushes	567	515
Net Yards Passing	2610	2474
Avg. Per Game	163.4	154.6
Sacked/Yards Lost	34/272	45/324
Gross Yards	2882	2798
Att./Completions	410/209	459/243
Completion Pct.	51.0	52.9
Had Intercepted	13	22
Punts/Average	76/38.9	85/39.9
Net Punting Avg.	34.7	33.5
Penalties/Yards	90/689	86/641
Fumbles/Ball Lost	37/16	20/11
Touchdowns	37/18	34
Rushing	17	16
Passing	21	18
Returns	1	0
Retuins	I	U

Rushing		No.	Yds	Αv	g	Lg	TD
Montgomer	V	338	1512	4	.5	62t	9
Harris		107	504	4	.7	80	2
Campfield		30	165	5	.5	40	3
Jaworski		43	119	2	.8	21	2
Barnes		25	74	3	.0	21	1
Giammona		15	38	2	.5	9	0
LeMaster		1	15	15	.0	15	0
Carmichael		1	0	0	.0	0	0
Carr		1	-1	-1	.0	-1	0
Walton		6	-5	-0		2	0
Eagles		567	2421	4.	.3	80	17
Opponents		515	2271	4.	4	75	16
Desciving		Na	٧da			1	TD
Receiving		<u>No.</u> 52	<u>Yds</u>		∕g	<u>Lg</u>	<u>TD</u>
Carmichael		52 41	872 760	16 18		50 45	11 3
Krepfle							ა 5
Montgomery Smith	У	41 24	494 399	12		53t 39	5 1
		22	107	16	.0 .9	15	0
Harris		16	115		.9	17	0
Campfield Fitzkee		8	105	13		17	1
		2	24	12		14	0
Spagnola		1	6		.0	6	0
Barnes Carr		1	2		.0	2	0
McRae		1	-2	-2	-	-2	0
Eagles		209	2882	13		53t	21
Opponents		243	2798	11		78t	18
opponents		240	2770			700	10
INTe		No	Vdc	Ave		lπ	TD
<u>INTs</u> Wilson		<u>No.</u>	<u>Yds</u> 70	Avo	-	Lg 50	TD
Wilson		4	70	17.5)	50	0
Wilson Logan		3	70 57	17.5 19.0)	50 35	0
Wilson Logan Howard		4 3 3	70 57 34	17.5 19.0 11.3) }	50 35 34	0 0
Wilson Logan Howard Edwards		4 3 3 3	70 57 34 6	17.5 19.0 11.3 2.0) 	50 35 34 6	0 0 0 0
Wilson Logan Howard Edwards Sciarra		4 3 3 3 2	70 57 34 6 45	17.5 19.0 11.3 2.0 22.5		50 35 34 6 34	0 0 0 0
Wilson Logan Howard Edwards Sciarra Chesley		4 3 3 3 2 2	70 57 34 6 45 39	17.5 19.0 11.3 2.0 22.5 19.5		50 35 34 6 34 25	0 0 0 0
Wilson Logan Howard Edwards Sciarra Chesley Bunting		4 3 3 3 2	70 57 34 6 45	17.5 19.0 11.3 2.0 22.5 19.5 6.5		50 35 34 6 34	0 0 0 0 0
Wilson Logan Howard Edwards Sciarra Chesley Bunting Wilkes		4 3 3 3 2 2 2	70 57 34 6 45 39	17.5 19.0 11.3 2.0 22.5 19.5		50 35 34 6 34 25 13	0 0 0 0 0
Wilson Logan Howard Edwards Sciarra Chesley Bunting Wilkes Bergey		4 3 3 3 2 2 2 2	70 57 34 6 45 39 13	17.5 19.0 11.3 2.0 22.5 19.5 6.5		50 35 34 6 34 25 13 0	0 0 0 0 0 0
Wilson Logan Howard Edwards Sciarra Chesley Bunting Wilkes		3 3 3 2 2 2 2 2	70 57 34 6 45 39 13 0	17.5 19.0 11.3 2.0 22.5 19.5 6.5 0.0		50 35 34 6 34 25 13 0	0 0 0 0 0 0
Wilson Logan Howard Edwards Sciarra Chesley Bunting Wilkes Bergey Eagles Opponents		4 3 3 3 2 2 2 2 2 1 2 1 3	70 57 34 6 45 39 13 0 0	17.5 19.0 11.3 2.0 22.5 19.5 6.5 0.0 12.0		50 35 34 6 34 25 13 0 0	0 0 0 0 0 0 0 0
Wilson Logan Howard Edwards Sciarra Chesley Bunting Wilkes Bergey Eagles Opponents	No.	4 3 3 3 2 2 2 2 2 1 22 13	70 57 34 6 45 39 13 0 0 264 132	17.5 19.0 11.3 2.0 22.5 19.5 6.5 0.0 12.0 10.2	TB	50 35 34 6 34 25 13 0 0 50 23	0 0 0 0 0 0 0 0 0
Wilson Logan Howard Edwards Sciarra Chesley Bunting Wilkes Bergey Eagles Opponents Punting Runager	74	4 3 3 3 2 2 2 2 2 1 22 13 Yds 2927	70 57 34 6 45 39 13 0 0 264 132 Avg 39.6	17.5 19.0 11.3 2.0 22.5 19.5 6.5 0.0 12.0 10.2 Net 34.8		50 35 34 6 34 25 13 0 0 50 23 Lg 57	0 0 0 0 0 0 0 0 0 0
Wilson Logan Howard Edwards Sciarra Chesley Bunting Wilkes Bergey Eagles Opponents Punting Runager Franklin	74 1	4 3 3 3 2 2 2 2 2 1 22 13 Yds 2927 32	70 57 34 6 45 39 13 0 0 264 132 Avg 39.6 32.0	17.5 19.0 11.3 2.0 22.5 19.5 6.5 0.0 12.0 10.2 Net 34.8 32.0	TB na na	50 35 34 6 34 25 13 0 0 50 23 Lg 57 32	0 0 0 0 0 0 0 0 0 0
Wilson Logan Howard Edwards Sciarra Chesley Bunting Wilkes Bergey Eagles Opponents Punting Runager Franklin Eagles	74 1 76	4 3 3 3 2 2 2 2 2 1 1 22 13 2 2927 32 2927 32	70 57 34 6 45 39 13 0 0 264 132 Avg 39.6 32.0	17.5 19.0 11.3 2.0 22.5 19.5 6.5 0.0 12.0 10.2 Net 34.8 32.0	TB na na na	50 35 34 6 34 25 13 0 0 50 23 Lg 57	0 0 0 0 0 0 0 0 0 0 0 0
Wilson Logan Howard Edwards Sciarra Chesley Bunting Wilkes Bergey Eagles Opponents Punting Runager Franklin	74 1	4 3 3 3 2 2 2 2 2 1 22 13 Yds 2927 32	70 57 34 6 45 39 13 0 0 264 132 Avg 39.6 32.0	17.5 19.0 11.3 2.0 22.5 19.5 6.5 0.0 12.0 10.2 Net 34.8 32.0	TB na na	50 35 34 6 34 25 13 0 0 50 23 Lg 57 32	0 0 0 0 0 0 0 0 0 0
Wilson Logan Howard Edwards Sciarra Chesley Bunting Wilkes Bergey Eagles Opponents Punting Runager Franklin Eagles Opponents	74 1 76 85	4 3 3 3 2 2 2 2 1 2 13 Yds 2927 32 2959 3392	70 57 34 6 45 39 13 0 0 264 132 Avg 39.6 32.0 38.9	17.5 19.0 11.3 2.0 22.5 19.5 6.5 0.0 12.0 10.2 Net 34.8 32.0 34.7 33.5	TB na na na	50 35 34 6 34 25 13 0 0 50 23 Lg 57 32 57 62	0 0 0 0 0 0 0 0 0 0 0 0 0
Wilson Logan Howard Edwards Sciarra Chesley Bunting Wilkes Bergey Eagles Opponents Punting Runager Franklin Eagles Opponents Punt Return	74 1 76 85	4 3 3 3 2 2 2 2 1 2 13 Yds 2927 32 2959 3392	70 57 34 6 45 39 13 0 0 264 132 Avg 39.6 32.0 38.9 39.9	17.5 19.0 11.3 2.0 22.5 19.5 6.5 0.0 0.0 12.0 10.2 Net 34.8 32.0 34.7 33.5	TB na na na	50 35 34 6 34 25 13 0 0 50 23 Lg 57 32 57 62	0 0 0 0 0 0 0 0 0 0 0 0 0 0 0 0 0 0 0
Wilson Logan Howard Edwards Sciarra Chesley Bunting Wilkes Bergey Eagles Opponents Punting Runager Franklin Eagles Opponents Punt Return Henry	74 1 76 85	4 3 3 3 2 2 2 2 1 22 13 Yds 2927 32 2959 3392	70 57 34 6 45 39 13 0 0 264 132 Avg 39.6 32.0 38.9 39.9	17.5 19.0 11.3 2.0 22.5 19.5 6.5 0.0 0.0 12.0 10.2 Net 34.8 32.0 34.7 33.5	TB na na na Avg 9.1	50 35 34 6 34 25 13 0 0 50 23 57 32 57 62	0 0 0 0 0 0 0 0 0 0 0 0 0 0 0 0 0 0 0
Wilson Logan Howard Edwards Sciarra Chesley Bunting Wilkes Bergey Eagles Opponents Punting Runager Franklin Eagles Opponents Punt Return Henry Sciarra	74 1 76 85	4 3 3 3 2 2 2 2 2 1 1 22 13 2927 32 2959 3392 Ret 35 16	70 57 34 6 45 39 13 0 0 264 132 Avg 39.6 32.0 38.9 39.9	17.5 19.0 11.3 2.0 22.5 19.5 6.5 0.0 12.0 10.2 Net 34.8 32.0 34.7 33.5	TB na na na Avg 9.1	50 35 34 6 34 25 13 0 0 50 23 57 32 57 62 Lg 34 34 32 57 32 57 62	0 0 0 0 0 0 0 0 0 0 0 0 0 0 0 0 0 0 0
Wilson Logan Howard Edwards Sciarra Chesley Bunting Wilkes Bergey Eagles Opponents Punting Runager Franklin Eagles Opponents Punt Return Henry Sciarra Giammona	74 1 76 85	4 3 3 3 2 2 2 2 1 1 22 13 2927 32 2959 3392 Ret 5	70 57 34 6 45 39 13 0 0 264 132 Avg 39.6 32.0 38.9 39.9	17.5 19.0 11.3 2.0 22.5 19.5 6.5 0.0 10.2 Net 34.8 32.0 34.7 33.5 Yds 320 182 42	TB na na na Avg 9.1 11.4 8.4	50 35 34 6 34 25 13 0 0 0 50 23 57 32 57 62 Lg 34 83 84 84 87 87 87 87 87 87 87 87 87 87 87 87 87	0 0 0 0 0 0 0 0 0 0 0 1 na 1 0 0 0 0 0 0 0 0 0 0 0 0 0 0 0 0 0 0
Wilson Logan Howard Edwards Sciarra Chesley Bunting Wilkes Bergey Eagles Opponents Punting Runager Franklin Eagles Opponents Punt Return Henry Sciarra Giammona Blackmore	74 1 76 85	4 3 3 3 2 2 2 2 1 1 22 13 2927 32 2959 3392 Ret 5 16 5	70 57 34 6 45 39 13 0 0 264 132 Avg 39.6 32.0 38.9 39.9	17.5 19.0 11.3 2.0 22.5 19.5 6.5 0.0 10.2 Net 34.8 32.0 34.7 33.5 Yds 320 182 42	TB na na na na na 8.44 0.0	50 35 34 6 34 25 13 0 0 0 50 23 57 32 57 62 Lg 34 34 25 57 32	0 0 0 0 0 0 0 0 0 0 0 0 0 0 0 0 0 0 0
Wilson Logan Howard Edwards Sciarra Chesley Bunting Wilkes Bergey Eagles Opponents Punting Runager Franklin Eagles Opponents Punt Return Henry Sciarra Giammona	74 1 76 85	4 3 3 3 2 2 2 2 1 1 22 13 2927 32 2959 3392 Ret 5	70 57 34 6 45 39 13 0 0 264 132 Avg 39.6 32.0 38.9 39.9	17.5 19.0 11.3 2.0 22.5 19.5 6.5 0.0 10.2 Net 34.8 32.0 34.7 33.5 Yds 320 182 42	TB na na na Avg 9.1 11.4 8.4	50 35 34 6 34 25 13 0 0 50 23 57 32 57 62 Lg 34 38 34 25 57 62	0 0 0 0 0 0 0 0 0 0 0 1 na 1 0 0 0 0 0 0 0 0 0 0 0 0 0 0 0 0 0 0
Wilson Logan Howard Edwards Sciarra Chesley Bunting Wilkes Bergey Eagles Opponents Punting Runager Franklin Eagles Opponents Punt Return Henry Sciarra Giammona Blackmore Eagles	74 1 76 85	4 3 3 3 2 2 2 2 1 1 22 13 2 2927 32 2959 3392 Ret 5 16 5 1 1	70 57 34 6 45 39 13 0 0 264 132 Avg 39.6 32.0 38.9 39.9	17.5 19.0 11.3 2.0 22.5 19.5 6.5 0.0 10.2 Net 34.8 32.0 34.7 33.5 Yds 320 182 42 0	TB na na na na na na 9.111.4 8.4 0.0	50 35 34 6 34 25 13 0 0 50 23 57 32 57 62 Lg 34 38 34 25 57 62	0 0 0 0 0 0 0 0 0 0 0 0 0 0 0 0 0 0 0
Wilson Logan Howard Edwards Sciarra Chesley Bunting Wilkes Bergey Eagles Opponents Punting Runager Franklin Eagles Opponents Punt Return Henry Sciarra Giammona Blackmore Eagles	74 1 76 85	4 3 3 3 2 2 2 2 1 1 22 13 2927 32 2959 3392 Ret 5 16 5 1 1 57 34	70 57 34 6 45 39 13 0 0 264 132 Avg 39.6 32.0 38.9 39.9	17.5 19.0 11.3 2.0 22.5 19.5 6.5 0.0 10.2 Net 34.8 32.0 34.7 33.5 Yds 320 182 42 0	TB na na na na na na 9.111.4 8.4 0.0	50 35 34 6 34 25 13 0 0 50 23 57 32 57 62 4 9 9 14 0 0 38 14 0 0 0 0 0 0 0 0 0 0 0 0 0 0 0 0 0 0	0 0 0 0 0 0 0 0 0 0 0 0 0 0 0 0 0 0 0

<u>No.</u>	Yds 4540	Avg	<u>Lg</u>	<u>TD</u>	Score By Periods		<u>Q1</u>	Q:			<u>0T</u>	Pts
338	1512	4.5 4.7	62t	9 2	Eagles Opponents		58 53	12:			0	339 282
107 30	504 165	5.5	80 40	3	Opponents		JJ	0	/ 32	110	U	202
43	119	2.8	21	2	Scoring TD	Ru	Pa	Rt	PAT		FG 2Pt	Pts
25	74	3.0	21	1	Franklin 0		0	0	36/39	-		
15	38	2.5	9	0	Montgomery 14	_	5	0	00,07	201	0	
1	15	15.0	15	0	Carmichael 11		11	0			0	
1	0	0.0	0	0	Campfield 3	3	0	1			0	24
1	-1	-1.0	-1	0	Krepfle 3		3	0			0	
6	-5	-0.8	2	0	Harris 2		0	0			0	
567 515	2421 2271	4.3 4.4	80 75	17 16	Jaworski 2		0	0			0	
313	22/1	4.4	75	10	Barnes 1 Fitzkee 1	-	0 1	0			0	
No.	Yds	Avg	Lg	TD	Smith 1		1	0			0	
52	872	16.8	50	11	Eagles 39		21		36/39	23/		
41	760	18.5	45	3	Opponents 34		18		33/34	-		
41	494	12.0	53t	5								
24	399	16.6	39	1								
22	107	4.9	15	0	Kickoff Returns	N	lo.	,	/ds	Avg	Lg	TD
16	115	7.2	17	0	Henry	_	28	_	668	23.9	53	0
8 2	105 24	13.1 12.0	19 14	1 0	Giammona		15	2	294	19.6	31	0
1	6	6.0	6	0	Campfield		7	2	251	35.9	92t	1
1	2	2.0	2	0	Wilson		2		0	0.0	0	0
1	-2	-2.0	-2	0	Barnes		1		23	23.0	23	0
209	2882	13.8	53t	21	Latimer		1 1		18 6	18.0	18 6	0
243	2798	11.5	78t	18	Montgomery							
					Smith		- 1		1	1 N	1	n
					Smith Eagles		1 56	12	1 2 61	1.0 22.5	92t	<u>0</u>
<u>No.</u>	<u>Yds</u>	<u>Avg</u>	<u>Lg</u>	<u>TD</u>	Eagles Opponents							
4	70	17.5	50	<u>TD</u>	Eagles		56		261	22.5	92t	1
4	70 57	17.5 19.0	50 35	TD 0 0	Eagles		56		261	22.5	92t	1
4 3 3	70 57 34	17.5 19.0 11.3	50 35 34	TD 0 0 0	Eagles		56 69	12	261 267	22.5	92t	1
4 3 3 3	70 57 34 6	17.5 19.0 11.3 2.0	50 35 34 6	TD 0 0 0 0	Eagles Opponents Sacks: Eagles 45.0), Орр	56 69	12 ents	2 61 2 67 34.0	22.5 18.4	92t 38	1 0
3 3 3 2	70 57 34 6 45	17.5 19.0 11.3 2.0 22.5	50 35 34 6 34	TD 0 0 0 0	Eagles Opponents Sacks: Eagles 45.0 Pro Bowl Selection	I, Opp ns: W	56 69 oone	12 ents	261 267 34.0 d Carı	22.5 18.4 micha	92t 38 el, KR \	1 0
4 3 3 3 2 2	70 57 34 6 45 39	17.5 19.0 11.3 2.0	50 35 34 6	TD 0 0 0 0 0	Eagles Opponents Sacks: Eagles 45.0 Pro Bowl Selection Henry, NT Charlie	I, Opp ns: W John	56 69 oone /R H	12 ents larol , SS	261 2 67 34.0 d Carr Randy	22.5 18.4 micha	92t 38 el, KR \ n, RB V	1 0 Wally
3 3 3 2	70 57 34 6 45	17.5 19.0 11.3 2.0 22.5 19.5	50 35 34 6 34 25	TD 0 0 0 0 0	Eagles Opponents Sacks: Eagles 45.0 Pro Bowl Selection	I, Opp ns: W John	56 69 oone /R H	12 ents larol , SS	261 2 67 34.0 d Carr Randy	22.5 18.4 micha	92t 38 el, KR \ n, RB V	1 0 Wally
4 3 3 3 2 2 2 2 2	70 57 34 6 45 39 13 0	17.5 19.0 11.3 2.0 22.5 19.5 6.5 0.0	50 35 34 6 34 25 13 0	TD 0 0 0 0 0 0 0 0 0 0 0 0 0 0 0 0 0 0 0	Eagles Opponents Sacks: Eagles 45.0 Pro Bowl Selection Henry, NT Charlie bert Montgomery,	I, Opr ns: W John RT Je	56 69 Oone /R H son, erry	nts: larol , SS Sise	2 61 2 67 34.0 d Carr Randy emore	micha Loga	92t 38 el, KR \ n, RB V	1 0 Wally
4 3 3 3 2 2 2 2 2 2 1	70 57 34 6 45 39 13 0 0	17.5 19.0 11.3 2.0 22.5 19.5 6.5 0.0 0.0	50 35 34 6 34 25 13 0	TD 0 0 0 0 0 0 0 0 0 0 0 0 0 0 0 0 0 0 0	Eagles Opponents Sacks: Eagles 45.0 Pro Bowl Selection Henry, NT Charlie bert Montgomery, US	I, Opp ns: W John RT Je	56 69 oone /R H son, erry	nts: larol , SS Sise	261 267 34.0 d Carr Randy emore	micha Loga , LT Si	92t 38 el, KR \ n, RB V tan Wal	1 0 Wally Vil- Iters
4 3 3 3 2 2 2 2 2	70 57 34 6 45 39 13 0	17.5 19.0 11.3 2.0 22.5 19.5 6.5 0.0	50 35 34 6 34 25 13 0	TD 0 0 0 0 0 0 0 0 0 0 0 0 0 0 0 0 0 0 0	Eagles Opponents Sacks: Eagles 45.0 Pro Bowl Selection Henry, NT Charlie bert Montgomery, US WR Harold Car	ns: W John RT Je UA I mich	56 69 oone /R H son, erry	nts: larol , SS Sise	261 267 34.0 d Carr Randy emore	nicha Loga LT St	92t 38 el, KR \ n, RB V tan Wal	Nally Vil- ters
4 3 3 3 2 2 2 2 2 2 1 22 1	70 57 34 6 45 39 13 0 0	17.5 19.0 11.3 2.0 22.5 19.5 6.5 0.0 0.0	50 35 34 6 34 25 13 0 0 50 23	TD 0 0 0 0 0 0 0 0 0	Eagles Opponents Sacks: Eagles 45.0 Pro Bowl Selection Henry, NT Charlie bert Montgomery, US WR Harold Car LT Stan Walte	ns: W John RT Je UA I mich	56 69 oone /R H son, erry	12 ents larol , SS Sise LD NT	261 267 34.0 d Carr Randy emore RTE Ch	micha Loga , LT Staude F	92t 38 el, KR \ n, RB V tan Wal	Nally Vil- ters
4 3 3 3 2 2 2 2 2 1 22 13	70 57 34 6 45 39 13 0 0 264 132	17.5 19.0 11.3 2.0 22.5 19.5 6.5 0.0 0.0 12.0 10.2	50 35 34 6 34 25 13 0 0 50 23	TD 0 0 0 0 0 0 0 0 0 0 0 0 0 0 0 0 0 0 0	Eagles Opponents Sacks: Eagles 45.0 Pro Bowl Selection Henry, NT Charlie bert Montgomery, WR Harold Car LT Stan Walte LG Wade Key	ns: W John RT Je WAI mich	56 69 oone /R H son, erry	122 ents and aroll	261 267 34.0 d Carr Randy emore RTE Ch Ch	micha Loga LT Si RS aude Harlie	92t 38 el, KR \ n, RB V tan Wal Humphi Johnso rston	Nally Vil- ters
4 3 3 3 2 2 2 2 2 2 1 22 13 Yds 2927	70 57 34 6 45 39 13 0 0 264 132 Avg 39.6	17.5 19.0 11.3 2.0 22.5 19.5 6.5 0.0 0.0 12.0 10.2 Net 3	50 35 34 6 34 25 13 0 0 50 23	TD 0 0 0 0 0 0 0 0 0 0 0 0 0 0 0 0 0 0 0	Eagles Opponents Sacks: Eagles 45.0 Pro Bowl Selection Henry, NT Charlie bert Montgomery, WR Harold Car LT Stan Walte LG Wade Key	ns: W John RT Je UA mich rs	56 69 oone /R H son, erry	12 ents larol , SS Sise LD NT	261 267 34.0 d Carr Randy emore E Cl Ch E Ca B Jo	micha Loga LT Si RS aude Harlie rl Hai	92t 38 el, KR \ n, RB V tan Wal Humphi Johnso rston	Nally Vil-
4 3 3 3 2 2 2 2 2 1 22 13 Yds 2927 32	70 57 34 6 45 39 13 0 0 264 132 Avg 39.6 32.0	17.5 19.0 11.3 2.0 22.5 19.5 6.5 0.0 0.0 12.0 10.2 Net 3 34.8 1	50 35 34 6 34 25 13 0 0 50 23	TD 0 0 0 0 0 0 0 0 0 0 0 0 0 0 0 0 0 0 0	Eagles Opponents Sacks: Eagles 45.0 Pro Bowl Selection Henry, NT Charlie bert Montgomery, WR Harold Carl LT Stan Walte LG Wade Key C Guy Morris RG Woody Peo RT Jerry Sisen	ns: W John RT Je UAI mich rs s ples nore	56 69 oone /R H son, erry	12 ents larol , SS Sise TA LD NT RD LLI	261 267 34.0 d Carr Randy emore E Cl Ch E Ca B Jo	micha Loga LT Si RS aude Harlie . Irl Hai hn Bu	92t 38 el, KR \ n, RB V tan Wal Humphi Johnso rston nting	Wally Vil- lters
4 3 3 3 2 2 2 2 2 2 1 22 13 Yds 2927	70 57 34 6 45 39 13 0 0 264 132 Avg 39.6	17.5 19.0 11.3 2.0 22.5 19.5 6.5 0.0 0.0 12.0 10.2 Net 3 34.8 1 32.0 4	50 35 34 6 34 25 13 0 0 50 23	TD 0 0 0 0 0 0 0 0 0 0 0 0 0 0 0 0 0 0 0	Eagles Opponents Sacks: Eagles 45.0 Pro Bowl Selection Henry, NT Charlie bert Montgomery, WR Harold Carl LT Stan Walte LG Wade Key C Guy Morris RG Woody Peo RT Jerry Sisen TE Keith Krept	UAI mich rs s ples nore fle	56 69 oone /R H son, erry	12 ents and aroll	261 267 267 268 269 269 269 269 269 269 269 269 269 269	22.5 18.4 micha i Loga i, LT Si RS RS RS RS RS RS RS RS RS RS RS RS RS	92t 38 el, KR \ n, RB V tan Wal Johnso rston nting utolo (8 bbinson eMaste	Nally Vil-ters
4 3 3 3 2 2 2 2 2 1 22 13 Yds 2927 32 2959	70 57 34 6 45 39 13 0 0 264 132 Avg 39.6 32.0 38.9	17.5 19.0 11.3 2.0 22.5 19.5 6.5 0.0 12.0 10.2 Net 3 34.8 1 32.0 1	50 35 34 6 34 25 13 0 0 50 23 FB Lg na 57 na 32 na 57	TD 0 0 0 0 0 0 0 0 0 0 0 0 0 0 0 0 0 0 0	Eagles Opponents Sacks: Eagles 45.0 Pro Bowl Selection Henry, NT Charlie bert Montgomery, WR Harold Carl LT Stan Walte LG Wade Key C Guy Morris RG Woody Peo RT Jerry Sisen TE Keith Krept WR Charles Sm	ns: W John RT John mich rs s ples nore fle nith	56 69 oone /R H son, erry	12 ents larol , SS Sise TA LD NT RD LLI ILE ILE RL	261 267 268 269 269 269 269 269 269 269 269 269 269	22.5 18.4 micha Loga Loga Loga RS RS RS RI Haile Loga RI Haile RI RI RI RI RI RI RI RI RI RI RI RI RI	92t 38 el, KR \ n, RB V tan Wal Johnso rston nting jutolo ({ bbinson eMaste Vilkes	Nally Vil-ters
4 3 3 3 2 2 2 2 1 22 13 Yds 2927 32 2959 3392	70 57 34 6 45 39 13 0 0 264 132 Avg 39.6 32.0 38.9 39.9	17.5 19.0 11.3 2.0 22.5 19.5 6.5 0.0 0.0 12.0 10.2 Net 3 32.0 34.7 33.5	50 35 34 6 34 25 13 0 0 50 23 FB Lg na 57 na 32 62	TD 0 0 0 0 0 0 0 0 0 0 0 0 0 0 0 0 0 0 0	Eagles Opponents Sacks: Eagles 45.0 Pro Bowl Selection Henry, NT Charlie bert Montgomery, WR Harold Carl LT Stan Walte LG Wade Key C Guy Morris RG Woody Peo RT Jerry Sisen TE Keith Krept WR Charles Small Ron Jawors Ron Ron Jawors Ron Ron Jawors Ron Ron Jawors Ron Ron Ron Ron Ron Ron Ron Ron Ron Ron	UAI mich rs s ples nore fle nith	56 69 Opening	12 aroll aroll SS Sise TA LD NT RD LLL ILE RL LC	261 267 334.0 d Carri Randy emore RTE Ch E Ca 3 Jo Je Je Fr B Re B Bc	22.5 18.4 micha I Loga I LT Si RS arlie - arlie - arry Ro ank Le gggie V	92t 38 el, KR \ n, RB V tan Wal Johnso rston nting jutolo ({ bbinson eMaste Vilkes vard	Nally Vil-ters
4 3 3 3 2 2 2 2 2 1 22 13 Yds 2927 32 2959	70 57 34 6 45 39 13 0 0 264 132 Avg 39.6 32.0 38.9	17.5 19.0 11.3 2.0 22.5 19.5 6.5 0.0 0.0 12.0 10.2 Net 3 34.8 1 32.0 1	50 35 34 6 34 25 13 0 0 50 23 FB Lg na 57 na 32 na 57 na 62	TD 0 0 0 0 0 0 0 0 0 0 0 0 0 1 B 1 0 1 na	Eagles Opponents Sacks: Eagles 45.0 Pro Bowl Selection Henry, NT Charlie bert Montgomery, WR Harold Carl LT Stan Walte LG Wade Key C Guy Morris RG Woody Peo RT Jerry Sisen TE Keith Krepi WR Charles Sm QB Ron Jawors RB Wilbert Mon	UAI WAI WAI Tolor T	56 69 Opening	ILE RLL LC RC	261 267 34.0 d Carrian Randy emore RTE Ch Ch Ch Ch B Fr B Re B Bc B He B He	22.5 18.4 micha I Loga I LT S RS arlie I Loga I LT S RS arlie I Laga I LT S RS Baude I L ggie V b How	92t 38 el, KR \ n, RB \ tan Wal Johnso rston nting utolo {\ bbinson eMaste Wilkes vard Edwar	Nally Vil-ters
4 3 3 3 2 2 2 2 1 2 2 13 Yds 2927 32 2959 3392	70 57 34 6 45 39 13 0 0 264 132 Avg 39.6 32.0 38.9 39.9	17.5 19.0 11.3 2.0 22.5 19.5 6.5 0.0 0.0 12.0 10.2 Net 3 32.0 34.7 33.5	50 35 34 6 34 25 13 0 0 50 23 FB Lg na 57 na 32 na 62	TD 0 0 0 0 0 0 0 0 0 0 0 0 0 0 0 0 0 0 0	Eagles Opponents Sacks: Eagles 45.0 Pro Bowl Selection Henry, NT Charlie bert Montgomery, WR Harold Carl LT Stan Walte LG Wade Key C Guy Morris RG Woody Peo RT Jerry Sisen TE Keith Krept WR Charles Small Ron Jawors Ron Ron Jawors Ron Ron Jawors Ron Ron Jawors Ron Ron Ron Ron Ron Ron Ron Ron Ron Ron	UAI WAI WAI Tolor T	56 69 Opening	TA LD NT RD LLI ILE RL LC RC SS	RTE Characteristics Ch	22.5 18.4 micha I Loga I LT S RS arlie I Harlie I LT S RS RS Arry Ro arry Ro ank Le ggie V	92t 38 el, KR \ n, RB \ tan Wal Johnso rston nting jutolo {8 bbinson eMaste Wilkes vard Edwar ogan	Nally Vil-ters rey n (5)
4 3 3 3 2 2 2 2 1 22 13 Yds 2927 32 2959 3392 Ret 35 16 5	70 57 34 6 45 39 13 0 0 264 132 Avg 39.6 32.0 38.9 39.9	17.5 19.0 11.3 2.0 22.5 19.5 6.5 0.0 0.0 12.0 10.2 Net 1 34.8 32.0 34.7 33.5 Yds 320 182 42	50 35 34 6 34 25 13 0 0 50 23 50 23 50 23 50 23 50 23 50 23 50 62 50 62 62 62 63 64 64 64 65 64 64 64 64 64 64 64 64 64 64 64 64 64	TD 0 0 0 0 0 0 0 0 0 0 0 0 0 0 0 0 0 0 0	Eagles Opponents Sacks: Eagles 45.0 Pro Bowl Selection Henry, NT Charlie bert Montgomery, WR Harold Carl LT Stan Walte LG Wade Key C Guy Morris RG Woody Peo RT Jerry Sisen TE Keith Krepi WR Charles Sm QB Ron Jawors RB Wilbert Mon	UAI WAI WAI Tolor T	56 69 Opening	ILE RLL LC RC	RTE Characteristics Ch	22.5 18.4 micha I Loga I LT S RS arlie I Harlie I LT S RS RS Arry Ro arry Ro ank Le ggie V	92t 38 el, KR \ n, RB \ tan Wal Johnso rston nting utolo {\ bbinson eMaste Wilkes vard Edwar	Nally Vil-ters rey n (5)
4 3 3 3 2 2 2 2 1 22 13 Yds 2927 32 2959 3392 Ret 35 16 5 1	70 57 34 6 45 39 13 0 0 264 132 Avg 39.6 32.0 38.9 39.9	17.5 19.0 11.3 2.0 22.5 19.5 6.5 0.0 10.2 Net 1 34.8 32.0 34.7 33.5 Yds 320 182 42 0	50 35 34 6 34 25 13 0 0 50 23 50 23 50 23 50 23 62 62 62 62 63 64 64 63 64 64 64 64 64 64 64 64 64 64 64 64 64	TD 0 0 0 0 0 0 0 0 0 0 0 0 0 0 0 0 0 0 0	Eagles Opponents Sacks: Eagles 45.0 Pro Bowl Selection Henry, NT Charlie bert Montgomery, WR Harold Carl LT Stan Walte LG Wade Key C Guy Morris RG Woody Peo RT Jerry Sisen TE Keith Krepi WR Charles Sm QB Ron Jawors RB Wilbert Mon	UAI WAI WAI Tolor T	56 69 Opening	TA LD NT RD LLI ILE RL LC RC SS	RTE Characteristics Ch	22.5 18.4 micha I Loga I LT S RS arlie I Harlie I LT S RS RS Arry Ro arry Ro ank Le ggie V	92t 38 el, KR \ n, RB \ tan Wal Johnso rston nting jutolo {8 bbinson eMaste Wilkes vard Edwar ogan	Nally Vil-ters rey n (5)
4 3 3 3 2 2 2 2 1 22 13 Yds 2927 32 2959 3392 Ret 35 16 5 1	70 57 34 6 45 39 13 0 0 264 132 Avg 39.6 32.0 38.9 39.9 FC 7 0 0	17.5 19.0 11.3 2.0 22.5 19.5 6.5 0.0 0.0 12.0 10.2 Net 1 34.8 32.0 34.7 33.5 Yds 2 182 142 0 544	50 35 34 6 34 25 13 0 0 50 23 50 23 57 62 84 97.1 33 85 62 86 87 88 87 88 88 88 88 88 88 88	TD 0 0 0 0 0 0 0 0 0 0 0 0 0 0 0 0 0 0 0	Eagles Opponents Sacks: Eagles 45.0 Pro Bowl Selection Henry, NT Charlie bert Montgomery, WR Harold Carl LT Stan Walte LG Wade Key C Guy Morris RG Woody Peo RT Jerry Sisen TE Keith Krepi WR Charles Sm QB Ron Jawors RB Wilbert Mon	UAI WAI WAI Tolor T	56 69 Opening	TA LD NT RD LLI ILE RL LC RC SS	RTE Characteristics Ch	22.5 18.4 micha I Loga I LT S RS arlie I Harlie I LT S RS RS Arry Ro arry Ro ank Le ggie V	92t 38 el, KR \ n, RB \ tan Wal Johnso rston nting jutolo {8 bbinson eMaste Wilkes vard Edwar ogan	Nally Vil-ters rey n (5)
4 3 3 3 2 2 2 2 1 22 13 Yds 2927 32 2959 3392 Ret 35 16 5 1	70 57 34 6 45 39 13 0 0 264 132 Avg 39.6 32.0 38.9 39.9	17.5 19.0 11.3 2.0 22.5 19.5 6.5 0.0 0.0 12.0 10.2 Net 1 34.8 32.0 34.7 33.5 Yds 2 182 142 0 544	50 35 34 6 34 25 13 0 0 50 23 50 23 50 23 50 23 62 62 62 62 63 64 64 63 64 64 64 64 64 64 64 64 64 64 64 64 64	TD 0 0 0 0 0 0 0 0 0 0 0 0 0 0 0 0 0 0 0	Eagles Opponents Sacks: Eagles 45.0 Pro Bowl Selection Henry, NT Charlie bert Montgomery, WR Harold Carl LT Stan Walte LG Wade Key C Guy Morris RG Woody Peo RT Jerry Sisen TE Keith Krepi WR Charles Sm QB Ron Jawors RB Wilbert Mon	UAI WAI WAI Tolor T	56 69 Opening	TA LD NT RD LLI ILE RL LC RC SS	RTE Characteristics Ch	22.5 18.4 micha I Loga I LT S RS arlie I Harlie I LT S RS RS Arry Ro arry Ro ank Le ggie V	92t 38 el, KR \ n, RB \ tan Wal Johnso rston nting jutolo {8 bbinson eMaste Wilkes vard Edwar ogan	Nally Vil-ters rey n (5)

3.2

5.0 78

53t

34/272

45/324

77.7

63.8

374

36

410

459

190

19

209

2669

213

2882

243 2798

50.8

52.8

51.0

52.9

7.03 21

6.10 18

5.1 13

3.9 23

Jaworski

Walton

Eagles

Opponents



			st in NFC East ck Vermeil	
S-07	W	27-6	Denver	70,307
S-14	W	42-7	at Minnesota	46,460
S-22	W	35-3	NY Giants	70,767
S-28	Ĺ	14-24	at St. Louis	49,079
0-05	W	24-14	Washington	69,044
0-12	W	31-16	at NY Giants	71,051
0-19	W	17-10	Dallas	70,696
0-26	W	17-14	Chicago	68,752
N-02	W	27-20	•	61,046
N-09	W	34-21	at New Orleans	44,340
N-16	W	24-0	at Washington	51,897
N-23	W	10-7	Oakland	68,585
N-30	L	21-22	at San Diego	51,760
D-07	L	17-20	Atlanta	70,205
D-14	W	17-3	St. Louis	68,969
D-21	L	27-35	at Dallas	62,548
NFC D	IVISIO	NAL PL	AY0FF	
J-03	W	31-16	Minnesota	68,434
NFC C	HAM	PIONSHIP	P GAME	
J-11	W	20-7	Dallas	70,696
SUPER	BOV	VL XV (N	ew Orleans)	
J-25	L	10-27	Oakland	75,500

TEAM STATS	EAGLES	<u>0PP</u>
Total First Downs	326	270
Rushing	118	87
Passing	186	157
Penalty	22	26
3rd Down: Made/Att	89/217	84/245
3rd Down Pct.	41.0	34.3
4th Down: Made/Att	na	na
4th Down Pct.	na	na
Possession Avg.	na	na
Total Net Yards	5519	4428
Avg. Per Game	344.9	276.8
Total Plays	1037	1032
Avg. Per Play	5.3	4.3
Net Yards Rushing	1995	1603
Avg. Per Game	124.7	100.1
Total Rushes	528	445
Net Yards Passing	3524	2825
Avg. Per Game	220.3	176.6
Sacked/Yards Lost	33/247	44/355
Gross Yards	3771	3180
Att./Completions	477/275	543/265
Completion Pct.	57.7	48.8
Had Intercepted	12	25
Punts/Average	76/38.8	89/41.3
Net Punting Avg.	33.7	33.2
Penalties/Yards	96/809	87/749
Fumbles/Ball Lost	29/16	28/11
Touchdowns	48	26
Rushing	19	8
Passing	28	16
Returns	1	2
ricial 113		2

Rushing Montgomery Giammona L.Harris Harrington Campfield Jaworski Hogan C.Smith LeMaster Fitzkee Sciarra Dixon Culbreath Pisarcik Eagles Opponents		No. 193 98 104 32 44 27 12 5 2 1 3 2 1 3 3	Yds 778 361 330 166 120 95 44 33 21 15 11 8 3 -3 1995 1603	Avg 4.0 3.7 3.2 5.2 2.7 3.5 3.7 6.6 10.5 15.0 3.7 0.3 -1.0	Lg 72t 44 22 19t 19 19 12 16 11 15 9 0 3 -3 72t 37t	TD 8 4 3 2 1 1 1 0 0 0 0 0 0 0
Receiving Montgomery Carmichael C.Smith Krepfle Campfield Spagnola Giammona L.Harris Parker Fitzkee Henry Harrington Gilbert Dixon Eagles Opponents		No. 50 48 47 30 26 18 17 15 9 6 4 3 1 1 275 265	Yds 407 815 825 450 275 193 178 207 148 169 68 24 7 5	8.1 17.0 17.6 15.0 10.6 10.7 10.4 13.8 16.4 28.2 17.0 8.0 7.0 5.0	Lg 46 56t 31 27 50 20 30 51 30 45t 20 17 7 5 56t 86t	TD 2 9 3 4 2 3 1 1 1 2 0 0 0 0 28 16
INTs Wilson Young Edwards Johnson Robinson Blackmore Logan Bergey LeMaster Hairston Wilkes Eagles Opponents Punting Runager Eagles Onnonents	No. 75 76 89	No. 6 4 3 3 2 2 1 1 1 1 1 1 1 25 12 Yds 2947 2947 3673 3673 3	Yds 79 27 12 9 13 0 16 7 7 0 0 170 220	Avg 13.2 6.8 4.0 3.0 6.5 0.0 16.0 7.0 0.0 0.0 6.9 18.3 Net TB 33.7 na 33.7 na	58 58	TD 0 0 0 0 0 0 0 0 0 0 0 0 0 1 1 B 1 1 naan
Opponents Score By Per Eagles Opponents	89 riods	!	41.3 21 Q2 56 102 63 60	Q3 Q4 96 130 55 44	OT 0 0	Pts 384 222

76 nts 89	2947 3673	38.8 41.3	33.7 33.2	na	58 62	1	WR Charle	es Sm	nith		LC	B Ro	ynell Yo	ung	
, ,									10		1/1			1110011	
No 75	<u>Yds</u> 2947	Avg 39.3	<u>Net</u> 33.7	TB na	<u>Lg</u> 58	<u>В</u> 1	RT Jerry: TE Keith				ILE RL		ank LeN		
Ma	V-1-	A	Net	TD	1 -	В	RG Woody				ILE		ll Berge	,	
							C Guy M				LL		ohn Bun	_	
nts	12	220	10.3		/01	- 1	LG Pete F				RD		ırl Hairs		
at c	25 12	220	6.9 18.3		41 70t	U 1	LT Stan V		rs		NT		narlie Jo		n
	25	1 70			41	0	WR Harold			ael	1		ennis Ha		
l	1	0	0.0		0	0						RTE			
r	1	7	7.0		7 0	0									
	1 1	7	7.0		7	0	Jaworski, NT	Charl	ie J	ohns	on,	SS Rar	ndy Loga	an	
	1	16	16.0		16	0	Pro Bowl Sele								Ron
ore	2	0	0.0		0	0									
n	2	13	6.5		13	0	-								
	3	9	3.0		9	0	Sacks: Eagles	44.0	, Op _l	one	nts	33.0			
;	3	12	4.0		9	0									
	4	27	6.8		26	0	Ohhougura		36	•	,	224	0.4	41	U
	6	79	13.2		41	0	Opponents		35		9	224	6.4	21	0
	<u>No.</u>	<u>Yds</u>	<u>Avg</u>		<u>Lg</u>	<u>TD</u>	Eagles		63		2	560	8.9	32	0
	NI.	V.J -			1.0	T0	Henry Giammona		20		0	8	8.0	30 8	0
									26		1	222	9.Z 8.5	30	0
							Sciarra		36		<u> 1</u>	330	9.2	<u>Lg</u> 32	0
nts	265	3180	12.0		86t	16	Punt Returns		Re		FC_	Yds	Avg	۱a	TD
	275	3771	13.		56t	28									
	1	5	5.		5	0	Opponents			07	1.	307	10.7	41	U
on	3 1	24 7	8. 7.		7	0	Eagles Oppopents			53 69			18.0 18.9	39 41	0
on	3	24	8.		20 17	0	Spagnola			53	_			0 39	0
	6 4	68	28 17.		45t 20	0				1		0	0.0		(
	6	148	28.		30 45t	2	R.Baker Clarke			1 1		6 0	6.0 0.0	6 0	
	15 9	207 148	13.5 16.4		51 30	1	Blue			1			16.0	16	0
na	17 15	178	10.		30	1	Montgomery			1			23.0	23	(
a 	18	193	10.		20	3	Dixon			2			15.0	15	0
ld	26	275	10.		50	2	Harrington			6			17.3	30	0
	30	450	15.		27	4	Giammona			7			11.7	16	0
	47	825	17.		31	3	Henry			7			22.0	39	C
ael	48	815	17.		56t	9	Campfield			26			20.8	33	0
nery	50	407	8.		46	2	Kickoff Return	ns	1	No.			Avg	<u>Lg</u>	TD
g	No.	Yds		_	Lg	TD									
							= =								
	,	. 300	٥.,	_		Ū	Opponents	26	8	16		24/26	14/26		22
nts	445	1603	3.		37t	8	Eagles	48	19	28	1	48/48	16/31	0	38
	528	1995	3.8		72t	20	Robinson	1	0	0	1			0	
:h	1 3	3 -3	0.3 -1.1		3 -3	0	Jaworski Parker	1	1	0	0			0	
	2	8	0.3		0	0	Hogan	1	1	0	0			0	
	3	11	3.		9	0	Harrington	1	1	0	0			0	
	1	15	15.0		15	0	Fitzkee	2	0	2	0			0	1
r	2	21	10.	5	11	0	Spagnola	3	0	3	0			0	1
	5	33	6.		16	0	C.Smith	3	0	3	0			0	1
	12	44	3.		12	1	Campfield	3	1	2	0			0	1
ld i	44 27	120 95	2.' 3.!		19 19	1 1	L.Harris Krepfle	4	3	1 4	0			0	2
on	32	166	5.:		19t	2	Giammona	5	4	1	0			0	3
	104	330	3.:		22	3	Carmichael	9	0	9	0			0	5
na	98	361	3.		44	4	Montgomery	10	8	2	0			0	6
,	193	778	4.1		72t	8	Franklin	0	0	0	0	48/48	16/31	0	9
nery	400														

	USUAL S	TAR	TERS
WR	Harold Carmichael	LDE	Dennis Harrison
LT	Stan Walters	NT	Charlie Johnson
LG	Pete Perot	RDE	Carl Hairston
С	Guy Morriss	LLB	J ohn Bunting
RG	Woody Peoples	ILB	Bill Bergey
RT	Jerry Sisemore	ILB	Frank LeMaster
TE	Keith Krepfle	RLB	Jerry Robinson
WR	Charles Smith	LCB	Roynell Young
QB	Ron Jaworski	RCB	Herman Edwards
RB	Wilbert Montgomery	SS	Randy Logan
RB	Leroy Harris	FS	Brenard Wilson

Passing	Att	Cmp	Yds	Cmp%	Yds/Att	TD	TD%	Int	Int%	Lg	Sk/Lost	Rat
Jaworski	451	257	3529	57.0	7.82	27	6.0	12	2.7	56t	na	91.0
Pisarcik	22	15	187	68.2	8.50	0	0.0	0	0.0	46	na	94.3
Giammona	3	3	55	100.0	18.33	1	33.3	0	0.0	27	na	158.3
Montgomery	1	0	0	0.0	0.00	0	0.0	0	0.0	0	na	39.6
Eagles	477	275	3771	57.7	7.91	28	5.9	12	2.5	56t	33/247	92.1
Opponents	543	265	3180	48.8	5.86	16	2.9	25	4.6	86t	44/355	57.8



Record: 10-6, 2n Head Coach: Dick			Rushing Montgomery Oliver	<u>No.</u> 286 74	Yds 1402 329	Avg 4.9 4.4	<u>Lg</u> 41 39	TD 8 1	Scoring Franklin Montgomery	10 8	0 0 2 0	PAT 41/43	FG 20/31	0 101 0 60
	at NY Giants	72,459	Harrington	34	140	4.1	16	2	Carmichael		6 0			0 36
	New England	71,089	Murray	23	134	5.8	20	0	Krepfle	5 0	5 0			0 30
	at Buffalo	78,331	Jaworski	22	128	5.8	26	0	Campfield	4 1	3 0 0 0			0 24 0 24
	Washington	70,664	Russell	41	123	3.0	17	4 1	Russell C.Smith	4 4 4 0	4 0			0 24
	Atlanta	71,488	Campfield	31 33	115 98	3.7 3.0	13 9	1	Giamonna		1 0			0 12
	at New Orleans at Minnesota	52,728 45,459	Giammona Atkins	აა 1	21	21.0	21	0	Harrington		0 0			0 12
	Tampa Bay	70,714	LeMaster	1	7	7.0	7	0	Henry		0 0			0 12
	Dallas	72,111	R.Smith	1	7	7.0	7	0	Parker	2 0	2 0			0 12
	at St. Louis	48,421	C.Smith	2	5	2.5	5	0	G.Brown	1 0	0 1			0 6
	Baltimore	68,613	Carmichael	1	1	1.0	1	0	LeMaster	1 0	0 1			0 6
N-22 L 10-20 M	NY Giants	66,327	Pisarcik	7	1	0.1	10	0	Oliver	1 1	0 0			0 6
N-30 L 10-13 a	at Miami	67,797	Sciarra	1	0	0.0	0	0	Clarke (safety)		0 0			0 2
D-06 L 13-15 a	at Washington	52,206	Henry	1	-2	-2.0	-2	0	Wilkes		0 0	1/1	0/0	0 1
	at Dallas	64,955	Eagles	559	2509	4.5	41	17	Eagles	44 17 2		-	20/31	0 368
	St. Louis	56,636	Opponents	476	1751	3.7	73	11	Opponents	26 11 1	2 3	23/26	14/28	0 221
NFC WILD CARD	NIV 0' .	E4 (44												
D-27 L 21-27 N	NY Giants	71,611	Receiving	No.	Yds	Avg	Lg	TD	Field Goals		0-29	30-39		
			Carmichael	61	1028	16.9	85t	6	Franklin	0/0	5/5	7/9		
TEAM STATS	EAGLES	<u>OPP</u>	Montgomery	49	521	10.6	35t	2	Eagles	0/0	5/5	7/9	-	-
Total First Downs	332	266	C.Smith	38	564	14.8	32	4	Opponents	1/2	5/6	4/6	4/1	3 0/1
Rushing	157	102	Campfield	36	326	9.1	29t	3						
Passing	150	137	Krepfle	20	210	10.5	26 27	5	Kickoff Return					<u>g TD</u>
Penalty 3rd Down: Made/Att	25 95/214	27 101/236	Oliver	10 9	37 145	3.7 16.1	27 44t	0	Henry	2				43 0
3rd Down Pct.	44.4	42.9	Henry Harrington	9	27	3.0	12	2	Campfield	1				32 0
4th Down: Made/Att	na	na	Parker	8	168	21.0	55t	2	Russell		2			20 0
4th Down Pct.	na	na	Spagnola	6	83	13.8	28	0	Giammona Atkins		1 1			19 0 15 0
Possession Avg.	na	na	Giammona	6	54	9.0	19	1	Murray		1			15 U 14 O
Total Net Yards	5553	4447	R.Smith	4	84	21.0	42	0	Clarke		1		0.0	0 0
Avg. Per Game	347.1	277.9	Murray	1	7	7.0	7	0	Eagles		•			
					,					4	3	832 1	93 4	43 H
Total Plays	1058	1023	Russell	1	-5	-5.0	-5	0	-	4				43 0 57 0
Avg. Per Play	5.2	1023 4.3	,	1 258	-5 3249	-5.0 12.6	-5 85 t	25	Opponents	6	0 1	304 2	1.7	57 0
Avg. Per Play Net Yards Rushing	5.2 2509	1023 4.3 1751	Russell	1	-5	-5.0	-5		Opponents Punt Returns	6 <u>Ret</u>	0 1 <u>FC</u>	304 2 <u>Yds</u>	1.7 ! <u>Avg</u>	57 0 <u>Lg TD</u>
Avg. Per Play Net Yards Rushing Avg. Per Game	5.2 2509 156.8	1023 4.3 1751 109.4	Russell Eagles	1 258	-5 3249	-5.0 12.6	-5 85 t	25	Opponents Punt Returns Henry	Ret 54	0 1 <u>FC</u> 8	304 2 Yds 396	1.7 § Avg 7.3	57 0 Lg TD 52 0
Avg. Per Play Net Yards Rushing Avg. Per Game Total Rushes	5.2 2509 156.8 559	1023 4.3 1751 109.4 476	Russell Eagles Opponents	1 258	-5 3249	-5.0 12.6	-5 85 t	25	Opponents Punt Returns Henry Sciarra	Ret 54 4	0 1 FC 8 0	304 2 Yds 396 26	1.7 ! Avg 7.3 6.5	Lg TD 52 0 10 0
Avg. Per Play Net Yards Rushing Avg. Per Game Total Rushes Net Yards Passing	5.2 2509 156.8 559 3044	1023 4.3 1751 109.4 476 2696	Russell Eagles Opponents INTs Wilson	258 248 No. 5	-5 3249 3050 Yds 74	-5.0 12.6 12.3 Avg 14.8	-5 85t 50t <u>Lg</u> 26	25 12 <u>TD</u> 0	Opponents Punt Returns Henry Sciarra Eagles	8et 54 4 58	0 1 FC 8 0	304 2 Yds 396 26 422	Avg 7.3 6.5 7.3	Lg TD 52 0 10 52 0
Avg. Per Play Net Yards Rushing Avg. Per Game Total Rushes Net Yards Passing Avg. Per Game	5.2 2509 156.8 559 3044 190.3	1023 4.3 1751 109.4 476 2696 168.5	Russell Eagles Opponents INTs Wilson Young	1 258 248 No. 5 4	-5 3249 3050 Yds 74 35	-5.0 12.6 12.3 Avg 14.8 8.8	-5 85t 50t <u>Lg</u> 26 33	25 12 <u>TD</u> 0	Opponents Punt Returns Henry Sciarra	Ret 54 4	0 1 FC 8 0	304 2 Yds 396 26	1.7 ! Avg 7.3 6.5	Lg TD 52 0 10 0
Avg. Per Play Net Yards Rushing Avg. Per Game Total Rushes Net Yards Passing Avg. Per Game Sacked/Yards Lost	5.2 2509 156.8 559 3044 190.3 22/205	1023 4.3 1751 109.4 476 2696 168.5 40/354	Russell Eagles Opponents INTS Wilson Young Edwards	258 248 No. 5 4	-5 3249 3050 Yds 74 35 1	-5.0 12.6 12.3 Avg 14.8 8.8 0.3	-5 85t 50t Lg 26 33 1	25 12 <u>TD</u> 0 0	Opponents Punt Returns Henry Sciarra Eagles Opponents	8et 54 4 58 34	0 1 <u>FC</u> 8 0 8 1	Yds 396 26 422 246	Avg 7.3 6.5 7.3	Lg TD 52 0 10 52 0
Avg. Per Play Net Yards Rushing Avg. Per Game Total Rushes Net Yards Passing Avg. Per Game Sacked/Yards Lost Gross Yards	5.2 2509 156.8 559 3044 190.3 22/205 3249	1023 4.3 1751 109.4 476 2696 168.5 40/354 3050	Russell Eagles Opponents INTS Wilson Young Edwards Chesley	1 258 248 No. 5 4 3 2	-5 3249 3050 Yds 74 35 1 66	-5.0 12.6 12.3 Avg 14.8 8.8 0.3 33.0	-5 85t 50t Lg 26 33 1 35	25 12 TD 0 0 0	Opponents Punt Returns Henry Sciarra Eagles Opponents Sacks: Eagles	8et 54 4 58 34 40.0, Oppo	0 1 <u>FC</u> 8 0 8 1	Yds 396 26 422 246	1.7 § Avg 7.3 6.5 7.3 7.2	57 0 Lg TD 52 0 10 0 52 0 21 0
Avg. Per Play Net Yards Rushing Avg. Per Game Total Rushes Net Yards Passing Avg. Per Game Sacked/Yards Lost Gross Yards Att./Completions	5.2 2509 156.8 559 3044 190.3 22/205	1023 4.3 1751 109.4 476 2696 168.5 40/354	Russell Eagles Opponents INTS Wilson Young Edwards Chesley Blackmore	1 258 248 No. 5 4 3 2 2	-5 3249 3050 Yds 74 35 1 66 43	-5.0 12.6 12.3 Avg 14.8 8.8 0.3 33.0 21.5	-5 85t 50t Lg 26 33 1 35 25	25 12 TD 0 0 0 0	Opponents Punt Returns Henry Sciarra Eagles Opponents Sacks: Eagles Pro Bowl Sele	8 Ret 54 4 58 34 40.0, Oppo	0 1 FC 8 0 8 1	304 2 Yds 396 26 422 246 22.0 iie Johns	1.7 § Avg 7.3 6.5 7.3 7.2	57 0 Lg TD 52 0 10 0 52 0 21 0
Avg. Per Play Net Yards Rushing Avg. Per Game Total Rushes Net Yards Passing Avg. Per Game Sacked/Yards Lost Gross Yards	5.2 2509 156.8 559 3044 190.3 22/205 3249 476/258	1023 4.3 1751 109.4 476 2696 168.5 40/354 3050 507/248	Russell Eagles Opponents INTs Wilson Young Edwards Chesley Blackmore LeMaster	1 258 248 No. 5 4 3 2 2 2	-5 3249 3050 Yds 74 35 1 66 43 28	-5.0 12.6 12.3 Avg 14.8 8.8 0.3 33.0 21.5 14.0	-5 85t 50t Lg 26 33 1 35 25 22	25 12 TD 0 0 0 0 0	Punt Returns Henry Sciarra Eagles Opponents Sacks: Eagles Pro Bowl Sele LeMaster, LB	6 Ret 54 4 58 34 40.0, Oppo ctions: NT Jerry Robin	0 1 FC 8 0 8 1	304 2 Yds 396 26 422 246 22.0 iie Johns	1.7 § Avg 7.3 6.5 7.3 7.2	57 0 Lg TD 52 0 10 0 52 0 21 0
Avg. Per Play Net Yards Rushing Avg. Per Game Total Rushes Net Yards Passing Avg. Per Game Sacked/Yards Lost Gross Yards Att./Completions Completion Pct. Had Intercepted Punts/Average	5.2 2509 156.8 559 3044 190.3 22/205 3249 476/258 54.2	1023 4.3 1751 109.4 476 2696 168.5 40/354 3050 507/248 48.9	Russell Eagles Opponents INTs Wilson Young Edwards Chesley Blackmore LeMaster Wilkes	1 258 248 No. 5 4 3 2 2 2 2	-5 3249 3050 Yds 74 35 1 66 43 28 18	-5.0 12.6 12.3 Avg 14.8 8.8 0.3 33.0 21.5 14.0 9.0	-5 85t 50t Lg 26 33 1 35 25 22 11	25 12 TD 0 0 0 0 0	Opponents Punt Returns Henry Sciarra Eagles Opponents Sacks: Eagles Pro Bowl Sele	6 Ret 54 4 58 34 40.0, Oppo ctions: NT Jerry Robin	0 1 FC 8 0 8 1	304 2 Yds 396 26 422 246 22.0 iie Johns	1.7 § Avg 7.3 6.5 7.3 7.2	57 0 Lg TD 52 0 10 0 52 0 21 0
Avg. Per Play Net Yards Rushing Avg. Per Game Total Rushes Net Yards Passing Avg. Per Game Sacked/Yards Lost Gross Yards Att./Completions Completion Pct. Had Intercepted	5.2 2509 156.8 559 3044 190.3 22/205 3249 476/258 54.2 22 64/40.3 34.6	1023 4.3 1751 109.4 476 2696 168.5 40/354 3050 507/248 48.9 26 76/40.7 33.8	Russell Eagles Opponents INTS Wilson Young Edwards Chesley Blackmore LeMaster Wilkes Logan	1 258 248 No. 5 4 3 2 2 2	-5 3249 3050 Yds 74 35 1 66 43 28 18 -1	-5.0 12.6 12.3 Avg 14.8 8.8 0.3 33.0 21.5 14.0 9.0 -0.5	-5 85t 50t Lg 26 33 1 35 25 22 11 -1	25 12 TD 0 0 0 0 0 0	Punt Returns Henry Sciarra Eagles Opponents Sacks: Eagles Pro Bowl Sele LeMaster, LB	6 Ret 54 4 58 34 40.0, Oppo ctions: NT Jerry Robin ung	PC 8 0 8 1 nents Charleson,	Yds 396 26 422 246 22.0 21e Johns	1.7 § Avg 7.3 6.5 7.3 7.2 son, LB F	57 0 Lg TD 52 0 10 0 52 0 21 0
Avg. Per Play Net Yards Rushing Avg. Per Game Total Rushes Net Yards Passing Avg. Per Game Sacked/Yards Lost Gross Yards Att./Completions Completion Pct. Had Intercepted Punts/Average Net Punting Avg. Penalties/Yards	5.2 2509 156.8 559 3044 190.3 22/205 3249 476/258 54.2 22 64/40.3 34.6 113/855	1023 4.3 1751 109.4 476 2696 168.5 40/354 3050 507/248 48.9 26 76/40.7 33.8 90/798	Russell Eagles Opponents INTs Wilson Young Edwards Chesley Blackmore LeMaster Wilkes	1 258 248 No. 5 4 3 2 2 2 2	-5 3249 3050 Yds 74 35 1 66 43 28 18	-5.0 12.6 12.3 Avg 14.8 8.8 0.3 33.0 21.5 14.0 9.0	-5 85t 50t Lg 26 33 1 35 25 22 11	25 12 TD 0 0 0 0 0	Opponents Punt Returns Henry Sciarra Eagles Opponents Sacks: Eagles Pro Bowl Sele LeMaster, LB CB Roynell You	Ret 54 4 58 34 40.0, Oppo ctions: NT Jerry Robin ung	FC 8 0 8 1 nnents Charles	Yds 396 26 422 246 22.0 iie Johns RT Jerry	Avg 7.3 6.5 7.3 7.2 son, LB F	Erank re,
Avg. Per Play Net Yards Rushing Avg. Per Game Total Rushes Net Yards Passing Avg. Per Game Sacked/Yards Lost Gross Yards Att./Completions Completion Pct. Had Intercepted Punts/Average Net Punting Avg. Penalties/Yards Fumbles/Ball Lost	5.2 2509 156.8 559 3044 190.3 22/205 3249 476/258 54.2 22 64/40.3 34.6 113/855 33/17	1023 4.3 1751 109.4 476 2696 168.5 40/354 3050 507/248 48.9 26 76/40.7 33.8 90/798 40/21	Russell Eagles Opponents INTS Wilson Young Edwards Chesley Blackmore LeMaster Wilkes Logan Robinson	1 258 248 No. 5 4 3 2 2 2 2 2 2	-5 3249 3050 Yds 74 35 1 66 43 28 18 -1 3	-5.0 12.6 12.3 Avg 14.8 8.8 0.3 33.0 21.5 14.0 9.0 -0.5 3.0	-5 85t 50t Lg 26 33 1 35 25 22 11 -1 3	25 12 TD 0 0 0 0 0 0 0 0	Opponents Punt Returns Henry Sciarra Eagles Opponents Sacks: Eagles Pro Bowl Sele LeMaster, LB . CB Roynell You WR Harold	Ret 54 4 58 34 40.0, Oppo ctions: NT Jerry Robin ung USUAL Carmicha	FC 8 0 8 1 onents Charleson,	Yds 396 26 422 246 22.0 iie Johns RT Jerry	1.7 § Avg 7.3 6.5 7.3 7.2 Soon, LB F Sisemo	57 0 Lg TD 52 0 10 0 52 0 21 0
Avg. Per Play Net Yards Rushing Avg. Per Game Total Rushes Net Yards Passing Avg. Per Game Sacked/Yards Lost Gross Yards Att./Completions Completion Pct. Had Intercepted Punts/Average Net Punting Avg. Penalties/Yards Fumbles/Ball Lost Touchdowns	5.2 2509 156.8 559 3044 190.3 22/205 3249 476/258 54.2 22 64/40.3 34.6 113/855 33/17 44	1023 4.3 1751 109.4 476 2696 168.5 40/354 3050 507/248 48.9 26 76/40.7 33.8 90/798 40/21 26	Russell Eagles Opponents INTS Wilson Young Edwards Chesley Blackmore LeMaster Wilkes Logan Robinson Johnson	1 258 248 No. 5 4 3 2 2 2 2 2 2 1 1	-5 3249 3050 Yds 74 35 1 66 43 28 18 -1 3 0	-5.0 12.6 12.3 Avg 14.8 8.8 0.3 33.0 21.5 14.0 9.0 -0.5 3.0 0.0	-5 85t 50t Lg 26 33 1 35 25 22 11 -1 3 0 0 0	25 12 TD 0 0 0 0 0 0 0 0	Opponents Punt Returns Henry Sciarra Eagles Opponents Sacks: Eagles Pro Bowl Sele LeMaster, LB. CB Roynell You WR Harold LT Stan W.	Ret 54 4 58 34 40.0, Oppo ctions: NT Jerry Robin ung USUAL Carmicha alters	FC 8 0 8 1 nents Charleson,	745 396 26 422 246 22.0 iie Johns RT Jerry	Avg 7.3 6.5 7.3 7.2 son, LB F Sisemo	57 0 Lg TD 52 0 10 0 52 0 21 0
Avg. Per Play Net Yards Rushing Avg. Per Game Total Rushes Net Yards Passing Avg. Per Game Sacked/Yards Lost Gross Yards Att./Completions Completion Pct. Had Intercepted Punts/Average Net Punting Avg. Penalties/Yards Fumbles/Ball Lost Touchdowns Rushing	5.2 2509 156.8 559 3044 190.3 22/205 3249 476/258 54.2 22 64/40.3 34.6 113/855 33/17 44 17	1023 4.3 1751 109.4 476 2696 168.5 40/354 3050 507/248 48.9 26 76/40.7 33.8 90/798 40/21 26 11	Russell Eagles Opponents INTS Wilson Young Edwards Chesley Blackmore LeMaster Wilkes Logan Robinson Johnson Phillips Sciarra Eagles	1 258 248 No. 5 4 3 2 2 2 2 2 2 1 1 1 1	-5 3249 3050 Yds 74 35 1 66 43 28 18 -1 3 0 0 0	-5.0 12.6 12.3 Avg 14.8 8.8 0.3 33.0 21.5 14.0 9.0 -0.5 3.0 0.0 0.0 0.0	-5 85t 50t Lg 26 33 1 35 25 22 11 -1 3 0 0 0	25 12 TD 0 0 0 0 0 0 0 0 0 0 0 0 0	Opponents Punt Returns Henry Sciarra Eagles Opponents Sacks: Eagles Pro Bowl Sele LeMaster, LB. CB Roynell You WR Harold LT Stan W. LG Steve K	Ret 54 4 58 34 40.0, Oppo ctions: NT Jerry Robin ung USUAL Carmicha alters Genney	FC 8 0 8 1 1 STAA STAA REL LE NT REL	304 2	Avg 7.3 6.5 7.3 7.2 son, LB F Sisemo	Lg TD 52 0 10 0
Avg. Per Play Net Yards Rushing Avg. Per Game Total Rushes Net Yards Passing Avg. Per Game Sacked/Yards Lost Gross Yards Att./Completions Completion Pct. Had Intercepted Punts/Average Net Punting Avg. Penalties/Yards Fumbles/Ball Lost Touchdowns Rushing Passing	5.2 2509 156.8 559 3044 190.3 22/205 3249 476/258 54.2 22 64/40.3 34.6 113/855 33/17 44 17 25	1023 4.3 1751 109.4 476 2696 168.5 40/354 3050 507/248 48.9 26 76/40.7 33.8 90/798 40/21 26 11	Russell Eagles Opponents INTS Wilson Young Edwards Chesley Blackmore LeMaster Wilkes Logan Robinson Johnson Phillips Sciarra	1 258 248 No. 5 4 3 2 2 2 2 2 2 1 1 1	-5 3249 3050 Yds 74 35 1 66 43 28 18 -1 3 0 0	-5.0 12.6 12.3 Avg 14.8 8.8 0.3 33.0 21.5 14.0 9.0 -0.5 3.0 0.0 0.0	-5 85t 50t Lg 26 33 1 35 25 22 11 -1 3 0 0 0	25 12 0 0 0 0 0 0 0 0 0	Opponents Punt Returns Henry Sciarra Eagles Opponents Sacks: Eagles Pro Bowl Sele LeMaster, LB. CB Roynell You WR Harold LT Stan W. LG Steve K C Guy Mo	Ret 54 4 58 34 40.0, Oppo ctions: NT Jerry Robin ung USUAL Carmicha alters cenney	FC 8 0 8 1 nents Charleson,	304 2 Yds 396 26 422 246 22.0 iie Johns RT Jerry RTERS DE Den Cha DE Car B Joh	Avg 7.3 6.5 7.3 7.2 son, LB F Sisemo	57 0 Lg TD 52 0 10 0 52 0 21 0
Avg. Per Play Net Yards Rushing Avg. Per Game Total Rushes Net Yards Passing Avg. Per Game Sacked/Yards Lost Gross Yards Att./Completions Completion Pct. Had Intercepted Punts/Average Net Punting Avg. Penalties/Yards Fumbles/Ball Lost Touchdowns Rushing	5.2 2509 156.8 559 3044 190.3 22/205 3249 476/258 54.2 22 64/40.3 34.6 113/855 33/17 44 17	1023 4.3 1751 109.4 476 2696 168.5 40/354 3050 507/248 48.9 26 76/40.7 33.8 90/798 40/21 26 11	Russell Eagles Opponents INTS Wilson Young Edwards Chesley Blackmore LeMaster Wilkes Logan Robinson Johnson Phillips Sciarra Eagles	1 258 248 No. 5 4 3 2 2 2 2 2 2 1 1 1 1	-5 3249 3050 Yds 74 35 1 66 43 28 18 -1 3 0 0 0	-5.0 12.6 12.3 Avg 14.8 8.8 0.3 33.0 21.5 14.0 9.0 -0.5 3.0 0.0 0.0 0.0	-5 85t 50t Lg 26 33 1 35 25 22 11 -1 3 0 0 0	25 12 TD 0 0 0 0 0 0 0 0 0 0 0 0 0	Punt Returns Henry Sciarra Eagles Opponents Sacks: Eagles Pro Bowl Sele LeMaster, LB. CB Roynell You WR Harold LT Stan W. LG Steve K C Guy Mo RG Ron Ba	Ret 54 4 58 34 40.0, Oppo ctions: NT Jerry Robin ung USUAL Carmicha alters kenney	FC 8 0 8 1 1 STACHER LLL	Yds 396 26 422 246 22.0 iie Johns RT Jerry RTERS DE Den C Cha DE Car B Joh Reg	Avg 7.3 6.5 7.3 7.2 son, LB F Sisemo	57 0 Lg TD 52 0 10 0 52 0 21 0
Avg. Per Play Net Yards Rushing Avg. Per Game Total Rushes Net Yards Passing Avg. Per Game Sacked/Yards Lost Gross Yards Att./Completions Completion Pct. Had Intercepted Punts/Average Net Punting Avg. Penalties/Yards Fumbles/Ball Lost Touchdowns Rushing Passing	5.2 2509 156.8 559 3044 190.3 22/205 3249 476/258 54.2 22 64/40.3 34.6 113/855 33/17 44 17 25	1023 4.3 1751 109.4 476 2696 168.5 40/354 3050 507/248 48.9 26 76/40.7 33.8 90/798 40/21 26 11	Russell Eagles Opponents INTS Wilson Young Edwards Chesley Blackmore LeMaster Wilkes Logan Robinson Johnson Phillips Sciarra Eagles	1 258 248 248 No. 5 4 3 2 2 2 2 1 1 1 1 1 26	-5 3249 3050 Yds 74 35 1 66 43 28 18 -1 3 0 0 0	-5.0 12.6 12.3 Avg 14.8 8.8 0.3 33.0 21.5 14.0 9.0 -0.5 3.0 0.0 0.0 0.0	-5 85t 50t Lg 26 33 1 35 25 22 11 -1 3 0 0 0	25 12 TD 0 0 0 0 0 0 0 0 0 0 0 0 0	Punt Returns Henry Sciarra Eagles Opponents Sacks: Eagles Pro Bowl Sele LeMaster, LB. CB Roynell You WR Harold LT Stan W. LG Steve K C Guy Mo RG Ron Ba RT Jerry S	Ret 54 4 58 34 40.0, Oppo ctions: NT Jerry Robin ung USUAL Carmicha alters kenney erriss ker isemore	FC 8 0 0 8 1 1 STAN STAN RELLLILLILLILLILLILLILLILLILLILLILLILLILL	304 2 Yds 396 26 422 246 22.0 iie Johns RT Jerry RTERS DE Den Cha DE Car B Joh Reg B Al C	Avg 7.3 6.5 7.3 7.2 son, LB F Sisemo	Frank re, TD TD TD TD TD TD TD T
Avg. Per Play Net Yards Rushing Avg. Per Game Total Rushes Net Yards Passing Avg. Per Game Sacked/Yards Lost Gross Yards Att./Completions Completion Pct. Had Intercepted Punts/Average Net Punting Avg. Penalties/Yards Fumbles/Ball Lost Touchdowns Rushing Passing	5.2 2509 156.8 559 3044 190.3 22/205 3249 476/258 54.2 22 64/40.3 34.6 113/855 33/17 44 17 25	1023 4.3 1751 109.4 476 2696 168.5 40/354 3050 507/248 48.9 26 76/40.7 33.8 90/798 40/21 26 11	Russell Eagles Opponents INTS Wilson Young Edwards Chesley Blackmore LeMaster Wilkes Logan Robinson Johnson Phillips Sciarra Eagles Opponents	1 258 248 No. 5 4 3 2 2 2 2 2 2 1 1 1 1 1 1 26 22 No. Yds	-5 3249 3050 Yds 74 35 1 66 43 28 18 -1 3 0 0 0 270 357	-5.0 12.6 12.3 Avg 14.8 8.8 0.3 33.0 21.5 14.0 9.0 -0.5 3.0 0.0 0.0 10.4 16.2	-5 85t 50t 266 33 1 355 25 22 111 -1 3 0 0 0 0 35 52t	25 12 TD 0 0 0 0 0 0 0 0 0 0 0 0 0 0 0 0 0 0	Punt Returns Henry Sciarra Eagles Opponents Sacks: Eagles Pro Bowl Sele LeMaster, LB. CB Roynell You WR Harold LT Stan W. LG Steve K C Guy Mo RG Ron Ba RT Jerry S TE Keith K	Ret 54 4 58 34 40.0, Oppo ctions: NT Jerry Robin ung USUAL Carmicha alters kenney criss ker isemore irepfle	FC 8 0 0 8 1 1 STAR ILL ILL ILL ILL ILL ILL ILL ILL ILL IL	Yds 396 26 422 246 22.0 Lie Johns RT Jerry RTERS DE Den C Cha DE Car LB Joh Reg B Al C B Frai	Avg 7.3 6.5 7.3 7.2 son, LB F Sisemo his Harr rlie John Hairsto n Buntin gie Wilk chesley nk LeMa	57 0 Lg TD 52 0 10 0 52 0 21 0 Frank re, ison nson in g (8) es (8) ster
Avg. Per Play Net Yards Rushing Avg. Per Game Total Rushes Net Yards Passing Avg. Per Game Sacked/Yards Lost Gross Yards Att./Completions Completion Pct. Had Intercepted Punts/Average Net Punting Avg. Penalties/Yards Fumbles/Ball Lost Touchdowns Rushing Passing Returns	5.2 2509 156.8 559 3044 190.3 22/205 3249 476/258 54.2 22 64/40.3 34.6 113/855 33/17 44 17 25 2	1023 4.3 1751 109.4 476 2696 168.5 40/354 3050 507/248 48.9 26 76/40.7 33.8 90/798 40/21 26 11 12 3	Russell Eagles Opponents INTS Wilson Young Edwards Chesley Blackmore LeMaster Wilkes Logan Robinson Johnson Philtips Sciarra Eagles Opponents Punting Runager	1 258 248 No. 5 4 3 2 2 2 2 2 1 1 1 1 1 26 22 No. 63 2567	-5 3249 3050 Yds 74 35 1 66 43 28 18 -1 3 0 0 0 270 357	-5.0 12.6 12.3 Avg 14.8 8.8 0.3 33.0 21.5 14.0 9.0 -0.5 3.0 0.0 0.0 10.4 16.2	-5 85t 50t 266 33 1 355 25 22 2111 -1 3 0 0 0 0 35 52t 25 664	25 12 TD 0 0 0 0 0 0 0 0 0 0 0 0 0 0 0 0 0 0	Opponents Punt Returns Henry Sciarra Eagles Opponents Sacks: Eagles Pro Bowl Sele LeMaster, LB. CB Roynell You WR Harold LT Stan W. LG Steve K C Guy Mo RG Ron Ba RT Jerry S TE Keith K WR Charles	Ret 54 4 58 34 40.0, Oppo ctions: NT Jerry Robin ung USUAL Carmicha alters kenney erriss ker isemore isemore repfle s Smith	FC 8 0 0 8 1 1 STAN STAN RELLLILLILLILLILLILLILLILLILLILLILLILLILL	Yds 396 26 422 246 22.0	Avg 7.3 6.5 7.3 7.2 son, LB F r Sisemo Harr rlie John I Hairsto n Buntin gie Wilk thesley nk LeMa	57 0 Lg TD 52 0 10 0 52 0 21 0 Frank re,
Avg. Per Play Net Yards Rushing Avg. Per Game Total Rushes Net Yards Passing Avg. Per Game Sacked/Yards Lost Gross Yards Att./Completions Completion Pct. Had Intercepted Punts/Average Net Punting Avg. Penalties/Yards Fumbles/Ball Lost Touchdowns Rushing Passing Returns	5.2 2509 156.8 559 3044 190.3 22/205 3249 476/258 54.2 22 64/40.3 34.6 113/855 33/17 44 17 25 2	1023 4.3 1751 109.4 476 2696 168.5 40/354 3050 507/248 48.9 26 76/40.7 33.8 90/798 40/21 26 11 12 3	Russell Eagles Opponents INTS Wilson Young Edwards Chesley Blackmore LeMaster Wilkes Logan Robinson Johnson Phillips Sciarra Eagles Opponents Punting Runager Franklin	1 258 248 No. 5 4 3 2 2 2 2 2 1 1 1 1 1 26 22 No. 5 5 4 3 2567 1 13	-5 3249 3050 Yds 74 35 1 66 43 28 18 -1 3 0 0 0 270 357 Avg 40.7 13.0	-5.0 12.6 12.3 Avg 14.8 8.8 0.3 33.0 21.5 14.0 9.0 -0.5 3.0 0.0 0.0 10.4 16.2 Net 34.9 13.0 0	-5 85t 50t Lg 26 33 1 35 25 22 111 -1 3 0 0 0 35 52t Lg 6 64 13	25 12 TD 0 0 0 0 0 0 0 0 0 0 0 0 0 0 0 0 0 0 0	Opponents Punt Returns Henry Sciarra Eagles Opponents Sacks: Eagles Pro Bowl Sele LeMaster, LB. CB Roynell You WR Harold LT Stan W. LG Steve K C Guy Mo RG Ron Ba RT Jerry S TE Keith K WR Charles QB Ron Jav	Ret 54 4 58 34 40.0, Oppo ctions: NT Jerry Robin ung USUAL Carmicha alters kenney erriss ker isemore isemore repfle s Smith	0 1 FC 8 8 0 8 1 1 Charleson,	Yds 396 26 422 246 22.0 die Johns RT Jerry RTERS DE Den Cha DE Car B Joh Reg B Al C B Frai B Jerr CB Roy	Avg 7.3 6.5 7.3 7.2 son, LB F Sisemo inis Harr rlie John I Hairston gie Wilk thesley nk LeMa ry Robin: nell You	57 0 Lg TD 52 0 10 0 52 0 21 0 Frank re,
Avg. Per Play Net Yards Rushing Avg. Per Game Total Rushes Net Yards Passing Avg. Per Game Sacked/Yards Lost Gross Yards Att./Completions Completion Pct. Had Intercepted Punts/Average Net Punting Avg. Penalties/Yards Fumbles/Ball Lost Touchdowns Rushing Passing Returns Score By Periods Eagles	5.2 2509 156.8 559 3044 190.3 22/205 3249 476/258 54.2 22 64/40.3 34.6 113/855 33/17 44 17 25 2 01 02 03 04 71 125 82 90	1023 4.3 1751 109.4 476 2696 168.5 40/354 3050 507/248 48.9 26 76/40.7 33.8 90/798 40/21 26 11 12 3	Russell Eagles Opponents INTS Wilson Young Edwards Chesley Blackmore LeMaster Wilkes Logan Robinson Johnson Phillips Sciarra Eagles Opponents Punting Runager Franklin Eagles	1 258 248 No. 5 4 3 2 2 2 2 2 1 1 1 1 1 1 26 22 No	-5 3249 3050 Yds 74 35 1 66 43 28 18 -1 3 0 0 0 0 270 357 Avg 40.7 13.0 40.3	-5.0 12.6 12.3 Avg 14.8 8.8 0.3 33.0 21.5 14.0 9.0 -0.5 3.0 0.0 0.0 10.4 16.2 Net TE 34.9 34.6 6	-5 85t 50t Lg 26 33 1 35 25 22 111 -1 3 0 0 0 35 52t Lg 6 64 1 33 6 644	25 12 TD 0 0 0 0 0 0 0 0 0 0 0 0 0 0 0 0 0 0 0	Opponents Punt Returns Henry Sciarra Eagles Opponents Sacks: Eagles Pro Bowl Sele LeMaster, LB. CB Roynell You WR Harold LT Stan W. LG Steve K C Guy Mo RG Ron Ba RT Jerry S TE Keith K WR Charles QB Ron Jav	Ret 54 4 58 34 40.0, Oppo ctions: NT Jerry Robin ung USUAL Carmicha alters cenney verniss ker isemore repfle s Smith worski Montgome	FC 8 8 0 8 1 1 1 1 1 1 1 1 1	Yds 396 26 422 246 22.0 die Johns RT Jerry RTERS DE Den Cha DE Car B.B. Joh Reg B.B. Al C B.B. Face B.B. F	Avg 7.3 6.5 7.3 7.2 son, LB F r Sisemo Harr rlie John I Hairsto n Buntin gie Wilk thesley nk LeMa	57 0 Lg TD 52 0 10 0 52 0 21 0 Frank re, isison nson nn g [8] es [8] ster son ng wards
Avg. Per Play Net Yards Rushing Avg. Per Game Total Rushes Net Yards Passing Avg. Per Game Sacked/Yards Lost Gross Yards Att./Completions Completion Pct. Had Intercepted Punts/Average Net Punting Avg. Penalties/Yards Fumbles/Ball Lost Touchdowns Rushing Passing Returns Score By Periods Eagles	5.2 2509 156.8 559 3044 190.3 22/205 3249 476/258 54.2 22 64/40.3 34.6 113/855 33/17 44 17 25 2	1023 4.3 1751 109.4 476 2696 168.5 40/354 3050 507/248 48.9 26 76/40.7 33.8 90/798 40/21 26 11 12 3	Russell Eagles Opponents INTS Wilson Young Edwards Chesley Blackmore LeMaster Wilkes Logan Robinson Johnson Phillips Sciarra Eagles Opponents Punting Runager Franklin	1 258 248 No. 5 4 3 2 2 2 2 2 1 1 1 1 1 1 26 22 No	-5 3249 3050 Yds 74 35 1 66 43 28 18 -1 3 0 0 0 270 357 Avg 40.7 13.0	-5.0 12.6 12.3 Avg 14.8 8.8 0.3 33.0 21.5 14.0 9.0 -0.5 3.0 0.0 0.0 10.4 16.2 Net 34.9 13.0 0	-5 85t 50t Lg 26 33 1 35 25 22 11 -1 3 0 0 0 0 35 52t Lg 6 64 64 1 33 6 64	25 12 TD 0 0 0 0 0 0 0 0 0 0 0 0 0 0 0 0 0 0 0	Opponents Punt Returns Henry Sciarra Eagles Opponents Sacks: Eagles Pro Bowl Sele LeMaster, LB. CB Roynell You WR Harold LT Stan W. LG Steve K C Guy Mo RG Ron Ba RT Jerry S TE Keith K WR Charles QB Ron Jac RB Wilbert	Ret 54 4 58 34 40.0, Oppo ctions: NT Jerry Robin ung USUAL Carmicha alters cenney verniss ker isemore repfle s Smith worski Montgome	9 1 FC 8 8 0 0 8 1 1 STACH ILL ILL ILL ILL ILL ILL ILL ILL ILL IL	Yds 396 26 422 246 22.0 die Johns RT Jerry RTERS DE Den Cha DE Car B.B. Joh Reg B.B. Al C B.B. Face B.B. F	Avg 7.3 6.5 7.3 7.2 son, LB F Sisemo inis Harr rlie John I Hairston gie Wilk thesley nk LeMa ry Robin: nell You man Edv	57 0 Lg TD 52 0 10 0 52 0 21 0 Frank re, isison nson nn g [8] es [8] ster son ng wards n
Avg. Per Play Net Yards Rushing Avg. Per Game Total Rushes Net Yards Passing Avg. Per Game Sacked/Yards Lost Gross Yards Att./Completions Completion Pct. Had Intercepted Punts/Average Net Punting Avg. Penalties/Yards Fumbles/Ball Lost Touchdowns Rushing Passing Returns Score By Periods Eagles	5.2 2509 156.8 559 3044 190.3 22/205 3249 476/258 54.2 22 64/40.3 34.6 113/855 33/17 44 17 25 2 01 02 03 04 71 125 82 90	1023 4.3 1751 109.4 476 2696 168.5 40/354 3050 507/248 48.9 26 76/40.7 33.8 90/798 40/21 26 11 12 3	Russell Eagles Opponents INTS Wilson Young Edwards Chesley Blackmore LeMaster Wilkes Logan Robinson Johnson Phillips Sciarra Eagles Opponents Punting Runager Franklin Eagles Opponents	1 258 248 No. 5 4 3 2 2 2 2 2 1 1 1 1 1 26 22 No. 563 2567 1 13 64 2580 76 3092	-5 3249 3050 Yds 74 35 1 66 43 28 18 -1 3 0 0 0 270 357 Avg 40.7 13.0 40.3 40.7	-5.0 12.6 12.3 Avg 14.8 8.8 0.3 33.0 21.5 14.0 9.0 -0.5 3.0 0.0 0.0 10.4 16.2 Net 34.9 13.0 34.6 33.8 na	-5 85t 50t Lg 26 33 1 35 25 22 111 -1 3 0 0 0 35 52t L 26 64 4 75	25 12 TD 0 0 0 0 0 0 0 0 0 0 0 0 0 0 0 0 0 0 0	Punt Returns Henry Sciarra Eagles Opponents Sacks: Eagles Pro Bowl Sele LeMaster, LB. CB Roynell You WR Harold LT Stan W. LG Steve K. C. Guy Mo. RG Ron Ba. RT Jerry S. TE Keith K. WR Charles QB Ron Jan RB Wilbert RB Hubie C.	Ret 54 4 58 34 40.0, Oppo ctions: NT Jerry Robin ung USUAL Carmicha alters cenney veriss ker isemore repfle s Smith worski Montgome Oliver	FC	Yds 396 26 422 246 22.0 Lie Johns RT Jerry RTERS DE Den Cha DE Car B Joh Reg B Al C B Frai B Jerr CB Roy CB Her C Ran C Ran C Ran C Ran C Ran C Ran C Ran C Ran	Avg 7.3 6.5 7.3 7.2 son, LB F y Sisemo nis Harr rlie John I Hairsto n Buntin gie Wilk chesley nk LeMa ry Robin: nell You man Edv dy Loga nard Wil	TD TD TD TD TD TD TD TD
Avg. Per Play Net Yards Rushing Avg. Per Game Total Rushes Net Yards Passing Avg. Per Game Sacked/Yards Lost Gross Yards Att./Completions Completion Pct. Had Intercepted Punts/Average Net Punting Avg. Penalties/Yards Fumbles/Ball Lost Touchdowns Rushing Passing Returns Score By Periods Eagles	5.2 2509 156.8 559 3044 190.3 22/205 3249 476/258 54.2 22 64/40.3 34.6 113/855 33/17 44 17 25 2 01 02 03 04 71 125 82 90	1023 4.3 1751 109.4 476 2696 168.5 40/354 3050 507/248 48.9 26 76/40.7 33.8 90/798 40/21 26 11 12 3	Russell Eagles Opponents INTS Wilson Young Edwards Chesley Blackmore LeMaster Wilkes Logan Robinson Johnson Phillips Sciarra Eagles Opponents Punting Runager Franklin Eagles Opponents Passing	1 258 248 No. 5 4 3 2 2 2 2 2 1 1 1 1 1 26 22 No Yds 63 2567 1 13 64 2580 76 3092	-5 3249 3050 Yds 74 35 1 66 43 28 18 -1 3 0 0 0 0 270 357 Avg 40.7 13.0 40.3 40.7	-5.0 12.6 12.3 Avg 14.8 8.8 0.3 33.0 21.5 14.0 9.0 -0.5 3.0 0.0 0.0 10.4 16.2 Net TE 34.9 13.0 34.6 633.8 na Yds Cm	-5 85t 50t Lg 26 33 1 35 25 22 111 -1 3 0 0 0 35 52t L Lg 4 6 64 0 13 3 5 64 0 75	25 12 TD 0 0 0 0 0 0 0 0 0 0 0 0 0 0 0 0 0 0	Punt Returns Henry Sciarra Eagles Opponents Sacks: Eagles Pro Bowl Sele LeMaster, LB. CB Roynell You WR Harold LT Stan W. LG Steve K. C. Guy Mo. RG Ron Ba. RT Jerry S. TE Keith K. WR Charles QB Ron Jan RB Wilbert RB Hubie C.	Ret 54 4 58 34 40.0, Oppo ctions: NT Jerry Robin ung USUAL Carmicha alters cenney veriss ker isemore repfle s Smith worski Montgome Oliver	0 1 FC 8 0 8 1 1 minents Charlinson, STA 8 LL ILI ILI ILI ILI RI LC CSS FS	Yds 396 26 422 246 22.0 iie Johns RT Jerry RTERS DE Den Cha DE Car B Joh Reg B Al C B Frai B Jerr CB Roy CB Her CB Ran CB Ran CB Ran CB Ran CB Ran CB Ran CB Ran CB Ran CB Ran CB Ran CB Ran CB Ran	Avg 7.3 6.5 7.3 7.2 son, LB F Sisemo	57 0 Lg TD 52 0 10 0 52 0 21 0 Frank re, sison nson nn g (8) es (8) ster son ng wards n son Rat
Avg. Per Play Net Yards Rushing Avg. Per Game Total Rushes Net Yards Passing Avg. Per Game Sacked/Yards Lost Gross Yards Att./Completions Completion Pct. Had Intercepted Punts/Average Net Punting Avg. Penalties/Yards Fumbles/Ball Lost Touchdowns Rushing Passing Returns Score By Periods Eagles	5.2 2509 156.8 559 3044 190.3 22/205 3249 476/258 54.2 22 64/40.3 34.6 113/855 33/17 44 17 25 2 01 02 03 04 71 125 82 90	1023 4.3 1751 109.4 476 2696 168.5 40/354 3050 507/248 48.9 26 76/40.7 33.8 90/798 40/21 26 11 12 3	Russell Eagles Opponents INTS Wilson Young Edwards Chesley Blackmore LeMaster Wilkes Logan Robinson Johnson Phillips Sciarra Eagles Opponents Punting Runager Franklin Eagles Opponents	1 258 248 No. 5 4 3 2 2 2 2 2 1 1 1 1 1 26 22 No Yds 63 2567 1 13 64 2580 76 3092	-5 3249 3050 Yds 74 35 1 66 43 28 18 -1 3 0 0 0 0 270 357 Avg 40.7 13.0 40.3 40.7 250 3 3 3 3 3 3 3 4 4 3 4 3 5 4 6 4 6 4 7 4 8 6 8 7 8 7 8 7 8 7 8 7 8 7 8 7 8 7	-5.0 12.6 12.3 Avg 14.8 8.8 0.3 33.0 21.5 14.0 9.0 -0.5 3.0 0.0 0.0 10.4 16.2 Net 34.9 34.6 33.8 na Yds 095	-5 85t 50t Lg 26 33 1 35 25 22 111 -1 3 0 0 0 35 52t L 26 64 4 75	25 12 TD 0 0 0 0 0 0 0 0 0 0 0 0 0 0 0 0 0 0 0	Opponents Punt Returns Henry Sciarra Eagles Opponents Sacks: Eagles Pro Bowl Sele LeMaster, LB. CB Roynell You WR Harold LT Stan W. LG Steve K. C Guy More RG Ron Ba RT Jerry S TE Keith K. WR Charles QB Ron Jan RB Wilbert RB Hubie C. 1 ID% 23 5.0	Ret 54 4 58 34 40.0, Oppo ctions: NT Jerry Robin ung USUAL Carmicha alters ken elsemore repfle s Smith worski Montgome Oliver	FC	Yds 396 26 422 246 22.0 Lie Johns RT Jerry RTERS DE Den Cha DE Car B Joh Reg B Al C B Frai B Jerr CB Roy CB Her C Ran C Ran C Ran C Ran C Ran C Ran C Ran C Ran	Avg 7.3 6.5 7.3 7.2 son, LB F y Sisemo nis Harr rlie John I Hairsto n Buntin gie Wilk chesley nk LeMa ry Robin: nell You man Edv dy Loga nard Wil	TD TD TD TD TD TD TD TD
Avg. Per Play Net Yards Rushing Avg. Per Game Total Rushes Net Yards Passing Avg. Per Game Sacked/Yards Lost Gross Yards Att./Completions Completion Pct. Had Intercepted Punts/Average Net Punting Avg. Penalties/Yards Fumbles/Ball Lost Touchdowns Rushing Passing Returns Score By Periods Eagles	5.2 2509 156.8 559 3044 190.3 22/205 3249 476/258 54.2 22 64/40.3 34.6 113/855 33/17 44 17 25 2 01 02 03 04 71 125 82 90	1023 4.3 1751 109.4 476 2696 168.5 40/354 3050 507/248 48.9 26 76/40.7 33.8 90/798 40/21 26 11 12 3	Russell Eagles Opponents INTS Wilson Young Edwards Chesley Blackmore LeMaster Wilkes Logan Robinson Johnson Phillips Sciarra Eagles Opponents Punting Runager Franklin Eagles Opponents Passing Jaworski	1 258 248 No. 5 4 3 2 2 2 2 2 1 1 1 1 1 26 22 No Yds 63 2567 1 13 64 2580 76 3092 Att 661 15	-5 3249 3050 Yds 74 35 1 66 43 28 18 -1 3 0 0 0 270 357 -1 3 40.7 13.0 40.7 13.0 40.7 250 3 8	-5.0 12.6 12.3 Avg 14.8 8.8 0.3 33.0 21.5 14.0 9.0 -0.5 3.0 0.0 0.0 10.4 16.2 Net 34.9 13.0 34.6 33.8 na Yds 095 154	-5 85t 50t Lq 26 33 1 35 25 22 111 -1 3 0 0 0 35 52t L q 4 6 4 1 75 6 44 1 75 6 44 2 1 6 6 44 2 1 6 6 6 4 4 1 7 5 6 4 4 2 1 6 6 6 4 4 1 7 5 6 4 4 1 7 5 6 4 4 2 1 6 6 6 4 4 1 7 5 6 4 2 1 6 6 6 4 4 1 7 5 6 6 4 4 1 7 6 6 6 6 4 1 7 6 6 6 6 6 6 6 6 6 6 6 6 6 6 6 6 6 6	25 12 TD 0 0 0 0 0 0 0 0 0 0 0 0 0 0 0 0 0 0	Opponents Punt Returns Henry Sciarra Eagles Opponents Sacks: Eagles Pro Bowl Sele LeMaster, LB. CB Roynell You WR Harold LT Stan W. LG Steve K C Guy Mo RG Ron Ba RT Jerry S TE Keith K WR Charles QB Ron Jan RB Wilbert RB Hubie C 10 10 20 13.3	Ret 54 4 58 34 40.0, Oppo ctions: NT Jerry Robin ung USUAL Carmicha alters cenney versise ker isemore repfle s Smith worski Montgome Oliver Int 20 2 1	FC 8 0 8 1 1 1 1 1 1 1 1 1	Yds 396 26 422 246 22.0 tie Johns RT Jerry RTERS DE Den Cha DE Car B Joh Reg B Al C B Frai B Jerr B Roy CB Her CB Roy CB Her CB Ran CB	Avg 7.3 6.5 7.3 7.2 son, LB F 7 Sisemo sis Harr rlie John I Hairsto n Buntin gie Wilk chesley nk LeMa ry Robin: nell You man Edv dy Loga nard Wil sk/Lost na	57 0 Lg TD 52 0 10 0 52 0 21 0 Frank re, sison nson ng (8) es (8) ster son ng wards n son Rat 73.8
Avg. Per Play Net Yards Rushing Avg. Per Game Total Rushes Net Yards Passing Avg. Per Game Sacked/Yards Lost Gross Yards Att./Completions Completion Pct. Had Intercepted Punts/Average Net Punting Avg. Penalties/Yards Fumbles/Ball Lost Touchdowns Rushing Passing Returns Score By Periods Eagles	5.2 2509 156.8 559 3044 190.3 22/205 3249 476/258 54.2 22 64/40.3 34.6 113/855 33/17 44 17 25 2 01 02 03 04 71 125 82 90	1023 4.3 1751 109.4 476 2696 168.5 40/354 3050 507/248 48.9 26 76/40.7 33.8 90/798 40/21 26 11 12 3	Russell Eagles Opponents INTS Wilson Young Edwards Chesley Blackmore LeMaster Wilkes Logan Robinson Johnson Phillips Sciarra Eagles Opponents Punting Runager Franklin Eagles Opponents Passing Jaworski Pisarcik	1 258 248 No. 5 4 3 2 2 2 2 2 2 1 1 1 1 1 1 26 22 No Yds 63 2567 1 13 64 2580 76 3092 Att 461 15 476	-5 3249 3050 Yds 74 35 1 66 43 28 18 -1 3 0 0 0 270 357 -1 3 0 0 0 0 40.7 13.0 80.7 13.0 80.7 14.0 15.0 16.	-5.0 12.6 12.3 Avg 14.8 8.8 0.3 33.0 21.5 14.0 9.0 -0.5 3.0 0.0 0.0 10.4 16.2 Net 34.9 13.0 34.6 33.8 na Yds Cm 095 154 249	-5 85t 50t Lg 26 33 1 35 25 22 111 -1 3 0 0 0 35 52t Lg 4 64 4 6 1 3 6 64 7 5 54.2 53.3	25 12 0 0 0 0 0 0 0 0 0 0 0 0 0 0 0 0 0 0	Opponents Punt Returns Henry Sciarra Eagles Opponents Sacks: Eagles Pro Bowl Sele LeMaster, LB. CB Roynell You WR Harold LT Stan W. LG Steve K C Guy Mo RG Ron Ba RT Jerry S TE Keith K WR Charles QB Ron Jan RB Wilbert RB Hubie C 13.3 15.0 2 13.3	Ret 54 4 58 34 40.0, Oppo ctions: NT Jerry Robin ung USUAL Carmicha alters cenney striss ker isemore repfle s Smith worski Montgome Oliver Int 20 2 1 22	FC 8 0 8 1 1 1 1 1 1 1 1 1	Yds 396 26 422 246 22.0 die Johns RT Jerry RTERS DE Den Cha DE Car B Joh Reg B Al C B Frai B Jerr B Roy B Her C Ran C R	Avg 7.3 6.5 7.3 7.2 son, LB F Sisemo sinis Harr rlie John I Hairston Ge Wilk thesley nk LeMa ry Robin: nell You man Edv dy Loga nard Wil sk/Lost na na	57 0 Lg TD 52 0 10 0 52 0 21 0 Frank re, sison nson ng (8) es (8) ster son ng wards n son Rat 73.8 89.3

Rushing

Montgomery



			th in NFC ck Vermeil	
S-12	L	34-37	Washington (OT)	68,885
S-19	W	24-21	at Cleveland	78,830
N-21	L	14-18	Cincinnati	65,172
N-28	L	9-13	at Washington	48,313
D-05	L	20-23	St. Louis	63,622
D-11	L	7-23	at NY Giants	66,053
D-19	W	35-14	Houston	44,119
D-26	W	24-20	at Dallas	46,199
J-02	L	24-26	NY Giants	55,797
			57-day NFL players' s from 16 weeks to nine	

TEAM STATS	EAGLES	<u> 0PP</u>
Total First Downs	157	177
Rushing	48	68
Passing	100	100
Penalty	9	9
3rd Down: Made/Att	32/106	61/140
3rd Down Pct.	30.2	43.6
4th Down: Made/Att	7/11	2/4
4th Down Pct.	63.6	50.0
Possession Avg.	na	na
Total Net Yards	2685	2938
Avg. Per Game	298.3	326.4
Total Plays	531	614
Avg. Per Play	5.1	4.8
Net Yards Rushing	828	1031
Avg. Per Game	92.1	114.6
Total Rushes	211	299
Net Yards Passing	1856	1907
Avg. Per Game	206.2	211.9
Sacked/Yards Lost	31/244	30/229
Gross Yards	2100	2136
Att./Completions	288/168	285/168
Completion Pct.	58.3	58.9
Had Intercepted	13	15
Punts/Average	44/40.5	38/36.8
Net Punting Avg.	32.9	33.4
Penalties/Yards	38/253	45/341
Fumbles/Ball Lost	26/10	21/12
Touchdowns	25	19
Rushing	11	5
Passing	12	14
Returns	2	0
	_	_

Opponents	285	168	2136	58.9	7.50	14	4.9	15	5.3	78t	30/2	29	76.9
Eagles	288	168	2100	58.3	7.30	12	4.2	13	4.5	57	31/2		76.2
Giammona	1	0	0	0.0	0.00	0	0.0	1	100.0	0	0	/0	0.0
Pisarcik	1	1	24	100.0	24.00	0	0.0	0	0.0	24	0	/0	118.8
Jaworski	286	167	2076	58.4	7.30	12	4.2	12	4.2	57	31/2	44	77.5
<u>Passing</u>	<u>Att</u>	<u>Cmp</u>	<u>Yds</u>	Cmp%	Yds/Att	<u>TD</u>	<u>TD%</u>	<u>Int</u>	Int%	<u>Lg</u>	Sk/Lo	<u>st</u>	Rat
					(Oppon	ents		36	76	30 50	3	195
					I	Eagles	5		45	34	36 76	0	191

Score By Periods

I I a made a set a	y	г/	221	,	1	27	1
Harrington		56	231	4.		37	1
L.Harris		17	39	2.		14	2
Giammona		11	29		.6	8	1
Jaworski		10	9	0.		6	0
Hoover		1	5	5.		5	0
Campfield		1	2	2.		2	0
LeMaster		1	-2	-2.		-2	0
Eagles		211	828	3.	.9	90t	11
Opponents		299	1031	3.	4	32	5
Receiving		No.	Yds	A۱	/g	Lg	TD
Carmichael		35	540	15.		44t	4
R.Smith		34	475	14.		41t	1
Spagnola		26	313	12.		57	2
Montgomer	v	20	258	12.		42t	2
Campfield	J	14	141	10.		24	1
Harrington		13	74	5.		18	Ó
Quick		10	156	15.		49t	1
		8	67	8.		16	0
Giammona Kab		4	35	8.		13	1
		3				9	
L.Harris			17		.6		0
Sampleton		1	24	24.		24	0
Eagles		168	2100	12. 12.		57	12
		168	2136	17	7	78t	14
Opponents		100	2100			,	
opponents		100	2100			,	
INTs		<u>No.</u>	Yds			<u>Lg</u>	<u>TD</u>
				Avg 0.6	l		
INTs Edwards		<u>No.</u>	<u>Yds</u>	<u>Avg</u>	Į,	<u>Lg</u>	<u>TD</u>
INTs Edwards Young		<u>No.</u> 5	<u>Yds</u> 3	<u>Avg</u>	I 5	<u>Lg</u> 3	<u>TD</u>
INTs Edwards Young J.Robinson		No. 5 4	Yds 3 3 19	Avg 0.6 0.8 6.3	I	Lg 3 3 12	TD 0 0 0
INTs Edwards Young J.Robinson Blackmore		No. 5 4 3	<u>Yds</u> 3 3	Avg 0.6 0.8	I 3 3	Lg 3 3	TD 0 0
INTs Edwards Young J.Robinson Blackmore Bunting		No. 5 4 3 1	Yds 3 3 19 20	Avg 0.6 0.8 6.3 20.0	I 3 3	Lg 3 3 12 20t	TD 0 0 0 1
INTs Edwards Young J.Robinson Blackmore Bunting Wilson		No. 5 4 3 1 1 1	Yds 3 3 19 20 0	Avg 0.6 0.8 6.3 20.0 0.0	I 3 3 1	Lg 3 3 12 20t 0	TD 0 0 0 1
INTs Edwards Young J.Robinson Blackmore Bunting Wilson Eagles		No. 5 4 3 1 1	Yds 3 3 19 20 0	Avg 0.6 0.8 6.3 20.0	! ; ; ;	Lg 3 3 12 20t 0	TD 0 0 0 1 0 0 0
INTs Edwards Young J.Robinson Blackmore Bunting Wilson		No. 5 4 3 1 1 1	Yds 3 3 19 20 0 0	Avg 0.6 0.8 6.3 20.0 0.0 0.0	! ; ; ;	Lg 3 3 12 20t 0 0	TD 0 0 0 1 0 0 0 1
INTs Edwards Young J.Robinson Blackmore Bunting Wilson Eagles	No	No. 5 4 3 1 1 1 15 13	Yds 3 3 19 20 0 0	Avg 0.6 0.8 6.3 20.0 0.0 0.0	! ; ; ;	Lg 3 3 12 20t 0 0	TD 0 0 0 1 0 0 0 1
INTs Edwards Young J.Robinson Blackmore Bunting Wilson Eagles Opponents	No 44	No. 5 4 3 1 1 1	Yds 3 3 19 20 0 0 45 87	Avg 0.6 0.8 6.3 20.0 0.0 0.0 3.0 6.7	 	Lg 3 3 12 20t 0 0 20t 37	TD 0 0 0 1 0 0
INTs Edwards Young J.Robinson Blackmore Bunting Wilson Eagles Opponents Punting Runager		No. 5 4 3 1 1 1 15 13	Yds 3 3 19 20 0 0 45 87	Avg 0.6 0.8 6.3 20.0 0.0 0.0 3.0 6.7	TB	Lg 3 3 12 20t 0 0 20t 37	TD 0 0 0 1 0 0 0 0 0 0 0 0 0 0 0 0 0 0 0
INTs Edwards Young J.Robinson Blackmore Bunting Wilson Eagles Opponents Punting	44	No. 5 4 3 1 1 1 1 15 13 Yds 1784	Yds 3 3 19 20 0 0 0 45 87	Avg 0.6 0.8 6.3 20.0 0.0 0.0 6.7 Net 32.9	TB 1	Lg 3 3 12 20t 0 0 20t 37	TD 0 0 0 1 0 0 0 0 0 0 0 0 0 0 0 0 0 0 0
INTs Edwards Young J.Robinson Blackmore Bunting Wilson Eagles Opponents Punting Runager Eagles	44 44 38	No. 5 4 3 1 1 1 1 1 15 13 Yds 1784	Yds 3 3 19 20 0 0 45 87 Avg 40.5	Avg 0.6 0.8 6.3 20.0 0.0 0.0 6.7 Net 32.9	TB 1	Lg 3 3 12 20t 0 0 20t 37 Lg 53 55	TD 0 0 0 1 0 0 0 0 0 0 0 0 0 0 0 0 0 0 0
INTs Edwards Young J.Robinson Blackmore Bunting Wilson Eagles Opponents Punting Runager Eagles Opponents Punt Return	44 44 38	No. 5 4 3 1 1 1 1 1 1 1 1 1 1 1 1 1 1 1 1 1 1	Yds 3 3 19 20 0 0 45 87 Avg 40.5 36.8	Avg 0.6 0.8 6.3 20.0 0.0 0.0 3.0 6.7 Net 32.9 32.9 33.4	TB 1 1 1 1 Avg	Lg 3 3 12 20t 0 0 20t 37 Lg 53 55	TD 0 0 0 1 0 0 0 0 0 0 0 0 0 0 0 0 0 0 0
INTs Edwards Young J.Robinson Blackmore Bunting Wilson Eagles Opponents Punting Runager Eagles Opponents Punt Return Henry	44 44 38	No. 5 4 3 1 1 1 1 15 13 Yds 1784 1398 Ret	Yds 3 3 19 20 0 0 45 87 Avg 40.5 40.5 36.8 FC	Avg 0.6 0.8 6.3 20.0 0.0 0.0 3.0 6.7 Net 32.9 32.9 33.4 Yds	TB 1	Lg 3 3 3 12 20t 0 0 20t 37 Lg 53 55 Lg	TD 0 0 0 1 0 0 0 0 0 0 0 0 0 0 0 0 0 0 0
INTs Edwards Young J.Robinson Blackmore Bunting Wilson Eagles Opponents Punting Runager Eagles Opponents Punt Return Henry Sciarra	44 44 38	No. 5 4 3 1 1 1 15 13 Yds 1784 1398 Ret 20	Yds 3 3 19 20 0 0 45 87 Avg 40.5 40.5 36.8 FC 2	Avg 0.6 0.8 6.3 20.0 0.0 0.0 6.7 Net 32.9 32.9 33.4 Yds 103	TB 1 1 1 5.2	Lg 3 3 3 12 20t 0 0 20t 37	TD 0 0 0 1 0 0 0 0 0 0 0 0 0 0 0 0 0 0 0
INTs Edwards Young J.Robinson Blackmore Bunting Wilson Eagles Opponents Punting Runager Eagles Opponents Punt Return Henry Sciarra Giammona	44 44 38	No. 5 4 3 1 1 1 1 15 13 Yds 1784 1398 Ret 20 2	Yds 3 3 19 20 0 0 45 87 Avg 40.5 40.5 5 6 8 FC 2 2	Avg 0.6 0.8 6.3 20.0 0.0 0.0 6.7 Net 32.9 32.9 33.4 Yds 103 5	TB 1 1 1 Avg 5.2 2.5	Lg 3 3 3 12 20t 0 0 20t 37 53 55 Lg 11 5	TD 0 0 0 1 0 0 0 0 0 0 0 0 0 0 0 0 0 0 0
INTs Edwards Young J.Robinson Blackmore Bunting Wilson Eagles Opponents Punting Runager Eagles Opponents Punt Return Henry Sciarra	44 44 38	No. 5 4 3 1 1 1 1 15 13 Yds 1784 1398 Ret 20 2 0	Yds 3 3 19 20 0 0 45 87 Avg 40.5 40.5 5 6 2 2 1	Avg 0.6 0.8 6.3 20.0 0.0 0.0 3.0 6.7 Net 32.9 33.4 Yds 103 5 0	TB 1 1 1 1 1 2 2.5 0.0	Lg 3 3 3 12 20t 0 0 20t 37 53 55 Lg 11 5 0	TD 0 0 0 1 0 0 0 0 0 0 0 0 0 0 0 0 0 0 0

<u>Yds</u>

515

Avg

4.5

No.

114

Montgomery	9	7	2	0			0	54
Franklin	0	0	0	0	23/25	6/9	0	41
Carmichael	4	0	4	0			0	24
L.Harris	2	2	0	0			0	12
Spagnola	2	0	2	0			0	12
Blackmore	1	0	0	1			0	6
G.Brown	1	0	0	1			0	6
Campfield	1	0	1	0			0	6
Giammona	1	1	0	0			0	6
Harrington	1	1	0	0			0	6
Kab	1	0	1	0			0	6
Quick	1	0	1	0			0	6
R.Smith	1	0	1	0			0	6
Eagles	25	11	12	2	23/25	6/9	0	191
Opponents	19	5	14	0	19/19	20/22	0	195

<u>TD</u>

<u>Lg</u>

90t

<u>1-19</u>	<u> 20-29</u>	<u>30-39</u>	<u>40-49</u>	<u>50+</u>
0/0	1/1	1/2	4/5	0/1
0/0	1/1	1/2	4/5	0/1
2/2	6/6	7/8	5/6	0/0
	0/0	0/0 1/1 0/0 1/1	0/0 1/1 1/2 0/0 1/1 1/2	0/0 1/1 1/2 4/5 0/0 1/1 1/2 4/5

Franklin: (44G,44G) (47G) (44N) (52N,41G) (54N) () () (22G) (35G)

Kickoff Returns	No.	Yds	Avg	Lg	TD
Henry	24	541	22.5	44	0
Hoover	7	113	16.1	43	0
Murray	3	42	14.0	16	0
Campfield	2	30	15.0	16	0
Slater	2	30	15.0	15	0
Montgomery	1	12	12.0	12	0
Eagles	39	768	19.7	44	0
Opponents	39	885	22.7	58	0

Sacks: Harrison 10.5, Clarke 4.5, Hairston 4.0, G.Brown 4.0, Bunting 3.0, LeMaster 2.0, J.Robinson 1.0, Wilkes 1.0, Eagles 30.0, Opponents 31.0

Leading Tacklers: J.Robinson 95, Clarke 85, Harrison 66, LeMaster 62, Hairston 60, Bunting 55, Wilson 43, Wilkes 42, Logan 24, Young 21

Pro Bowl Selections: DE Dennis Harrison

	USUAL S	TART	ERS
WR	Harold Carmichael	LDE	Dennis Harrison
LT	Stan Walters	NT	Ken Clarke
LG	Steve Kenney	RDE	Carl Hairston
С	Guy Morriss	LLB	John Bunting
RG	Ron Baker	ILB	Jerry Robinson
RT	Jerry Sisemore	ILB	Frank LeMaster
TE	John Spagnola	RLB	Reggie Wilkes
WR	Ron Smith	LCB	Roynell Young
QB	Ron Jaworski	RCB	Herman Edwards
RB	Wilbert Montgomery	SS	Randy Logan
FB	Perry Harrington	FS	Brenard Wilson



Q2 Q3 Q4 OT Pts

			th in NFC East arion Campbell	
S-03	W	22-17	at San Francisco	55,775
S-11	L	13-23	Washington	69,542
S-18	W	13-10	at Denver	74,202
S-25	L	11-14	St. Louis	64,465
0-02	W	28-24	at Atlanta	50,621
0-09	W	17-13	at NY Giants	73,291
0-16	L	7-37	at Dallas	63,070
0-23	L	6-7	Chicago	45,263
0-30	L	21-22	Baltimore	59,150
N-06	L	20-27	Dallas	71,236
N-13	L	14-17	at Chicago	47,524
N-20	L	0-23	NY Giants	57,977
N-27	L	24-28	at Washington	54,324
D-04	W	13-9	LA Rams	32,867
D-11	L	17-20	New Orleans (OT)	45,182
D-18	L	7-31	at St. Louis	21,902
TEAM	TATC		FACLEC	ODD

D-18 L 7-31	at St. Louis	21,902
TEAM STATS	EAGLES	<u>0PP</u>
Total First Downs	253	310
Rushing	91	144
Passing	150	149
Penalty	12	17
3rd Down: Made/Att	68/203	101/245
3rd Down Pct.	33.5	41.2
4th Down: Made/Att	6/11	11/16
4th Down Pct.	54.5	68.8
Possession Avg.	na	na
Total Net Yards	4534	5447
Avg. Per Game	283.4	340.4
Total Plays	945	1108
Avg. Per Play	4.8	4.9
Net Yards Rushing	1417	2655
Avg. Per Game	88.6	165.9
Total Rushes	402	633
Net Yards Passing	3117	2792
Avg. Per Game	194.8	174.5
Sacked/Yards Lost	57/415	36/256
Gross Yards	3532	3048
Att./Completions	486/252	430/247
Completion Pct.	51.9	57.4
Had Intercepted	18	8
Punts/Average	86/40.9	80/37.8
Net Punting Avg.	33.4	33.5
Penalties/Yards	79/637	89/755
Fumbles/Ball Lost	37/18	30/15
Touchdowns	27	34
Rushing	5	14
Passing	22	20
Returns	0	0

Rushing Oliver M.Williams Haddix Montgomery Jaworski Harrington Everett Runager Pastorini Pisarcik Eagles Opponents	No. 121 103 91 29 25 23 5 1 1 3 402 633	Yds 434 385 220 139 129 98 7 6 0 -1 1417 2655	Av. 3. 3. 2. 4. 5. 4. 1. 6. 00. 3. 4.	6 7 4 8 2 3 4 0 0 3 5	Lg 24 32 11 32 29 35 7 6 0 0	10 2 0 1 1 0 0 0 0 0 0 5 14
Receiving Quick Oliver Carmichael Haddix Kab M.Willaims Hoover Montgomery Woodruff Dixon G.Young Sampleton Everett Harrington R.Smith Eagles Opponents	No. 69 49 38 23 18 17 10 9 6 4 3 2 2 2 1 1	Yds 1409 421 515 254 195 142 221 53 700 54 125 28 18 19 8	20. 8. 13. 11. 10. 8. 22. 5. 11. 13. 41. 14. 9. 19. 8.	4 6 6 6 0 8 4 1 1 9 7 7 5 7 0 0 0 0 0	Lg 83t 25 35 34 25 29 68 13 29t 22 71t 19 11 19 8 8 83t 73t	TD 13 2 3 0 1 0 0 0 2 0 1 0 0 0 0 0 0 2 0 0 0 0 0
INTS Griggs Ellis Edwards Foules Logan Young Eagles Opponents	No. 3 1 1 1 1 1 1 1 8 18	Yds 61 18 0 0 0 0 79 155	Avg 20.3 18.0 0.0 0.0 0.0 0.0 9.9 8.6		Lg 32 18 0 0 0 0 32 29	TD 0 0 0 0 0 0 0
Punting No Runager 59 Skladany 27 Eagles 86 Opponents 80	Yds 2459 1062 3521 3020	Avg 41.7 39.4 40.9 37.8	Net 34.2 31.5 33.4 33.5	TB 5 2 7 4	<u>Lg</u> 55 51 55 59	B 0 0 0
Punt Returns Sciarra G.Young Hoover Foules Logan Eagles Opponents	Ret 22 14 7 1 1 45 57	FC 3 3 4 0 0 10 4	Yds 115 93 44 7 0 259 511	Avg 5.2 6.6 6.3 7.0 0.0 5.8 9.0	Lg 14 23 13 7 0 23 25	TD 0 0 0 0 0 0

Passing	Att	Cmp	Yds	Cmp%	Yds/Att	TD	TD%	Int	Int%	Lg	Sk/Lost	Rat
Jaworski	446	235	3315	52.7	7.43	20	4.5	18	4.0	83t	53/385	75.1
Pisarcik	34	16	172	47.1	5.06	1	2.9	0	0.0	33	4/30	72.2
Carmichael	1	1	45	100.0	45.00	1	100.0	0	0.0	45t	0/0	158.3
Pastorini	5	0	0	0.0	0.00	0	0.0	0	0.0		0/0	39.6
Eagles	486	252	3532	51.9	7.27	22	4.5	18	3.7	83t	57/415	75.2
Opponents	430	247	3048	57.4	7.09	20	4.7	8	1.9	73t	36/256	87.2

Opponents	34	14	20	0	34/34	28/37	0	322
Eagles	27	5	22	0	24/27	15/26	0	233
Team (safety)	0	0	0	0			0	2
G.Young	1	0	1	0			0	6
Kab	1	0	1	0			0	6
Jaworski	1	1	0	0			0	6
Harrington	1	1	0	0			0	6
Woodruff	2	0	2	0			0	12
Haddix	2	2	0	0			0	12
Oliver	3	1	2	0			0	18
Carmichael	3	0	3	0			0	18
Franklin	0	0	0	0	24/27	15/26	0	69
Quick	13	0	13	0			0	78
Scoring	TD	Ru	Pa	Rt	PAT	FG	2Pt	Pts
Opponents			47	12	8 53	91	3 3	322
Eagles			58		4 61	60		233
				_				

Score By Periods

<u>Field Goals</u>	<u>1-19</u>	<u> 20-29</u>	<u>30-39</u>	<u>40-49</u>	<u>50+</u>
Franklin	1/1	5/5	6/9	2/8	1/3
Eagles	1/1	5/5	6/9	2/8	1/3
Opponents	0/0	12/14	10/13	4/6	2/4

Franklin: (44G,44G) (47G) (44N) (52N,41G) (54N) () () (22G) (35G)

Kickoff Returns	No.	Yds	Avg	Lg	TD
G.Young	27	565	20.9	52	0
Everett	14	275	19.6	46	0
Ellis	7	119	17.0	25	0
Harrington	4	79	19.8	26	0
M.Williams	3	59	19.7	26	0
Haddix	3	51	17.0	24	0
Fritzsche	2	17	8.5	15	0
Darby	2	3	1.5	3	0
Eagles	62	1168	18.8	52	0
Opponents	45	804	17.9	30	0

Sacks: Harrison 11.5, G.Brown 8.5, Hairston 5.0, Armstrong 3.5, J.Williams 2.5, Clarke 1.0, Darby 1.0, Griggs 1.0, Hopkins 1.0, J.Robinson 1.0, Eagles 36.0, Opponents 57.0

Leading Tacklers: J.Robinson 177, Griggs 129, Clarke 110, J.Williams 105, Hopkins 105, Harrison 102, G.Brown 74, Wilkes 66, R.Young 56, Logan 56

Pro Bowl Selections: WR Mike Quick

	USUAL STARTERS									
WR	Harold Carmichael	LDE	Dennis Harrison							
LT	Stan Walters	NT	Ken Clarke							
LG	Steve Kenney	RDE	Carl Hairston							
С	Guy Morriss	LLB	Reggie Wilkes							
RG	Ron Baker	ILB	Jerry Robinson							
RT	Jerry Sisemore	ILB	Anthony Griggs							
TE	Vito Kab	RLB	Joel Williams							
WR	Mike Quick	LCB	Roynell Young							
QB	Ron Jaworski	RCB	Herman Edwards							
RB	Michael Williams (9)	SS	Randy Logan							
	Michael Haddix (6)	FS	Wes Hopkins							
FB	Hubie Oliver		·							

Rushing

No.

Yds

Avg



<u>Q4</u> <u>OT</u>

			5th in NFC Eas Irion Campbell	
S-02	L	27-28	at NY Giants	71,520
S-09	W	19-17	Minnesota	55,942
S-16	L	17-23	at Dallas	64,521
S-23	L	9-21	San Francisco	62,771
S-30	L	0-20	at Washington	53,064
0-07	W	27-17	at Buffalo	37,555
0-14	W	16-7	Indianapolis	50,277
0-21	W	24-10	NY Giants	64,677
0-28	L	14-34	St. Louis	54,310
N-04	Τ	23-23	at Detroit (OT)	59,141
N-11	L	23-24	at Miami	70,227
N-18	W	16-10	Washington	63,117
N-25	L	16-17	at St. Louis	39,858
D-02	L	10-26	Dallas	66,322
D-09	W	27-17	New England	41,581
D-16	L	10-26	at Atlanta	15,582

TEAM STATS	EAGLES	OPP
Total First Downs	280	307
Rushing	83	123
Passing	176	171
Penalty	21	13
3rd Down: Made/Att	76/231	104/251
3rd Down Pct.	32.9	41.4
4th Down: Made/Att	9/17	6/11
4th Down Pct.	52.9	54.5
Possession Avg.	na	na
Total Net Yards	4698	5239
Avg. Per Game	293.6	327.4
Total Plays	1047	1109
Avg. Per Play	4.5	4.7
Net Yards Rushing	1338	2189
Avg. Per Game	83.6	136.8
Total Rushes	381	556
Net Yards Passing	3360	3050
Avg. Per Game	210.0	190.6
Sacked/Yards Lost	60/463	60/456
Gross Yards	3823	3506
Att./Completions	606/331	492/262
Completion Pct.	54.6	53.3
Had Intercepted	17	20
Punts/Average	92/42.2	89/39.3
Net Punting Avg.	35.6	33.6
Penalties/Yards	77/632	96/904
Fumbles/Ball Lost	23/16	32/11
Touchdowns	27	36
Rushing	6	12
Passing	19	22
Returns	2	2

Passing	Att	<u>Cmp</u>	Yds	Cmp%	Yds/Att	TD	TD%	<u>Int</u>	Int%	<u>Lg</u>	Sk/Lost	Rat
Jaworski	427	234	2754	54.8	6.45	16	3.7	14	3.3	90t	34/270	73.4
Pisarcik	176	96	1036	54.5	5.89	3	1.7	3	1.7	40	25/183	70.7
Montgomery	2	0	0	0.0	0.00	0	0.0	0	0.0	0	1/10	39.6
May	1	1	33	100.0	33.00	0	0.0	0	0.0	33	0/0	118.8
Eagles	606	331	3823	54.6	6.31	19	3.1	17	2.8	90t	60/463	72.6
Opponents	492	262	3506	53.3	7.13	22	4.5	20	4.1	68	60/456	74.1

Montgomery		201	789	3.9		2
Oliver		72	263	3.7		0
Haddix		48	130	2.7		1
M.Williams		33	83	2.5		0
Hardy		14	41	2.9		0
Pisarcik		7	19	2.7		2
Jaworski		5	18	3.6		1
Quick		1	-5	-5.0		0
Eagles		381	1338	3.5		6
Opponents		556	2189	3.9	34	12
Receiving		No.	<u>Yds</u>	Avg	<u>1 Lg</u>	<u>TD</u>
Spagnola		65	701	10.8		1
Quick		61	1052	17.2		9
Montgomery		60	501	8.4		0
Haddix		33	231	7.0		0
Oliver		32	142	4.4		0
Woodruff		30	484	16.1		3
K.Jackson		26	398	15.3		1
Kab		9	102	11.3		3
M.Williams		7	47	6.7		0
Hoover		6	143	23.8		2
Hardy		2	22	11.0		0
Eagles Opponents		331 262	3823 3506	11.5 13.4		19 22
орронения		202	0000	101-		
<u>INTs</u>		No.	Yds	Avg	Lg	TD
Ellis		7	119	17.0	31	0
Hopkins		5	107	21.4	33	0
Foules		4	27	6.8	20	0
Edwards		2	0	0.0	0	0
Wilson		1	28	28.0	28	0
Wilkes		1	6	6.0	6	0
Eagles		20	287	14.4	33	0
Opponents		17	211	12.4	43	1
						_
<u>Punting</u>	No	Yds	Avg		TB Lg	
Horan	92	3880	42.2	35.6	6 69	
Eagles	92	3880	42.2	35.6	6 69	0

. uniting		145	7119				-9	_
Horan	92	3880	42.2	35	5.6	6	69	0
Eagles	92	3880	42.2	35	.6	6	69	0
Opponents	89	3497	39.3	33	3.6	13	64	2
Kickoff Retu	ırns	No).	Yds	Αv	α	Lg	TD
Hayes		_	_	441	20.	_	44	0
Cooper		1	7	296	17.	4	48	0
Waters		1	3	319	24.	5	89t	1
Everett			3	40	13.	3	18	0
Ellis			2	25	12.	5	15	0
Hardy			1	20	20.	0	20	0
Strauthers			1	12	12.	0	12	0
Eagles		5	9 1	153	19.	5	89t	1
Opponents		6	9 1:	298	18.	8	51	0

* Opponents registered one safety										
Opponents	36	12	22	2	36-36	22-35	0	320		
Eagles	27	6	19	2	26-27	30-37	0	278		
Waters	1	0	0	1			0	6		
Spagnola	1	0	1	0			0	6		
Kraynak	1	0	0	1			0	6		
Jaworski	1	1	0	0			0	6		
K.Jackson	1	0	1	0			0	6		
Haddix	1	1	0	0			0	6		
Pisarcik	2	2	0	0			0	12		
Montgomery	2	2	0	0			0	12		
Hoover	2	0	2	0			0	12		
Woodruff	3	0	3	0			0	18		
Kab	3	0	3	0			0	18		
Quick	9	0	9	0			0	54		
McFadden	0	0	0	0	26-27	30-37	0	116		
Scoring	<u>TD</u>	<u>Ru</u>	<u>Pa</u>	Rt	PAT	FG	2Pt	Pts		
Opponents			61	10	12 74	83	0 :	320		
Eagles			64	7	6 53	85	0 :	278		

Score By Periods

Field Goals	<u>1-19</u>	20-29	<u>30-39</u>	<u>40-49</u>	<u>50+</u>
McFadden	0/0	4/5	13/16	10/12	3/4
Eagles	0/0	4/5	13/16	10/12	3/4
Opponents	2/2	6/8	10/14	3/7	1/4

McFadden: (476,37N,41G) (276,376,496,37G) (396,39N) (356,326,33G) () (366,22G) (346,326,33G) (456,52N) () (526,516,40G) (45G) (436,346,416,44N) (316,436,26N,32G) (23G) (506,46G,48N) (206,37N)

Punt Returns	Ret	<u>FC</u>	<u>Yds</u>	Avg	Lg	<u>TD</u>
Cooper	40	19	250	6.3	16	0
Eagles	40	19	250	6.3	16	0
Opponents	58	7	486	8.4	46	0

Sacks: G.Brown 16.0, D.Harrison 12.0, Clarke 10.5, Darby 5.0, Armstrong 3.0, Griggs 3.0, Strauthers 2.0, Wilkes 2.0, Hopkins 1.5, Schulz 1.5, J.Williams 1.5, J.Robinson 1.0, Team 1.0, Eagles 60.0, Opponents 60.0

Leading Tacklers: J.Robinson 143, G.Brown 128, Hopkins 128, Clarke 123, Ellis 107, Griggs 106, J.Williams 97, D.Harrison 93, Wilkes 50, Edwards 48

Pro Bowl Selections: WR Mike Quick

	USUAL STARTERS										
WF	R Kenny Jackson (9)	LDE	Dennis Harrison								
	Tony Woodruff (6)	NT	Ken Clarke								
LT	Dean Miraldi	RDE	Greg Brown								
LG	Steve Kenney	LLB	Reggie Wilkes								
С	Mark Dennard	ILB	Jerry Robinson								
RG	Ron Baker	ILB	Anthony Griggs								
RT	Leonard Mitchell	RLB	Joel Williams								
TE	John Spagnola	LCB	Elbert Foules								
WF	R Mike Quick	RCB	Herman Edwards								
QE	Ron Jaworski	SS	Ray Ellis								
RB	Wilbert Montgomery	FS	Wes Hopkins								
FB	Hubie Oliver		·								



Record: 7-9, 4th in Head Coach: Mario		I Frad Prupay	Rushing E.Jackson	<u>No.</u> 282	<u>Yds</u> 1028	Avg 3.6	<u>Lg</u> 59	TD 5	Score By Periods Q1 Q2 Q3 Q4 OT Pts Eagles 60 72 56 92 6 286
	<u> </u>		Haddix	67	213	3.2	12	0	Opponents 69 67 76 92 6 310
S-08 L 0-21	at NY Giants	76,141	Cunnigham	29	205	7.1	37	0	
S-15 L 6-17	LA Rams	60,920	Hunter	27	121	4.5	74t 31	1	Scoring TD Ru Pa Rt PAT FG 2Pt Pts
S-22 W 19-6	at Washington	53,748	Jaworski Everett	17 4	35 13	2.1 3.3	31 8	2 0	McFadden 0 0 0 0 29-29 25-30 0 104
S-29 L 10-16 0-06 L 21-23	NY Giants (OT) at New Orleans	66,696 56,364	Horan	1	12	12.0	12	0	Quick 11 0 11 0 0 66
0-06 L 21-23 0-13 W 30-7	St. Louis	48,186	Oliver	1	3	3.0	3	0	E.Jackson 6 5 1 0 0 36 Spagnola 5 0 5 0 0 30
0-13 W 30-7	Dallas	70,114	Eagles	428	1630	3.8	74t	8	-1-3
0-27 W 21-17	Buffalo	60,987	Opponents	526	2205	4.2	60	17	Hunter 2 1 1 0 0 12 Jaworski 2 2 0 0 12
N-03 L 13-24	at San Francisc		оррононие			•		• • •	Edwards 1 0 0 1 0 6
N-10 W 23-17	Atlanta (OT)	63,691							Hopkins 1 0 0 1 0 6
N-17 W 24-14	at St. Louis	39,032	Receiving	No.	Yds	Avg	Lg	TD	K.Jackson 1 0 1 0 0 6
N-24 L 17-34	at Dallas	54,047	Quick	73	1247	17.1	99t	11	Little 1 0 0 1 0 6
D-01 L 23-28	Minnesota	54,688	Spagnola	64	772	12.1	35	5	White (safety) 0 0 0 0 0 2
D-08 L 12-17	Washington	60,737	Haddix	43	330	7.7	17	0	Eagles 30 8 19 3 29-29 25-30 0 286
D-15 L 14-20	at San Diego	45,569	K.Jackson	40	692	17.3	54	1	Opponents 39 17 18 4 37-38 13-29 0 310
D-22 W 37-35	at Minnesota	49,722	Hunter	28	405	14.7	43	1	
			R.Johnson	11	186	16.9	37 25	0	
TEAM STATS	EAGLES	<u>0PP</u>	E.Jackson Garrity	10 7	126 142	12.6 20.3	25 34	1 0	Field Goals 1-19 20-29 30-39 40-49 50+
Total First Downs	292		Little	7	82	11.7	28	0	McFadden 0/0 6/6 11/11 6/8 2/5
Rushing	82		Everett	4	25	6.3	11	0	Eagles 0/0 6/6 11/11 6/8 2/5
Passing	188	160	K.Baker	2	25	12.5	20	0	Opponents 0/1 3/4 4/8 6/13 0/3
Penalty	22	25	Oliver	1	4	4.0	4	0	M-F-11- () (500 /50 50M) (/40 0/0 050 0/0)
3rd Down: Made/Att	82/232	-	Eagles	290	4036	13.9	99t	19	McFadden: () [506,456,53M] [416,366,376,346]
3rd Down Pct. 4th Down: Made/Att	35.3 7/13	38.9 4/7	Opponents	251	3289	13.1	46	18	[416,43M] [] [396,216,526] [396,336,366] [] [366,446] [306] [52M,206] [266] [296,336,256] [446] [43M,52M]
4th Down: Made/Att	53.8	4/ / 57.1							(306) (32M,206) (266) (276,336,236) (446) (43M,32M) (266,436,356)
Possession Avg.	na	na							(200,430,330)
Total Net Yards	5216	5135	INTs	No.	Yds	Avg	<u>Lg</u>	TD	Punting No Yds Avg Net TB Lg B
Avg. Per Game	326.0	320.9	Hopkins	6	36	6.0	24t	1	Punting No Yds Avg Net TB Lg B Horan 91 3777 41.5 34.2 10 75 0
Total Plays	1050	1058	Ellis	4	32	8.0	18	0	Eagles 91 3777 41.5 34.2 10 75 0
Avg. Per Play	5.0	4.9	Edwards	3	8	2.7	3t	1	Opponents 92 3918 42.6 36.6 8 68 2
Net Yards Rushing	1630	2205	Cooper	2	13	6.5	13	0	opponents /2 0/10 4210 0010 0 00 2
Avg. Per Game	101.9	137.8	Kraynak	1	26	26.0	26	0	Sacks: G.Brown 13.0, White 13.0, Clarke 7.0, Strau-
Total Rushes	428	526	Reichenbach	1	10	10.0	10	0	thers 5.5, Cobb 5.0, Ellis 2.0, Hopkins 2.0, Wilkes 2.0,
Net Yards Passing	3586	2930	Young	1	0	0.0	0	0	Darby 1.5, Cooper 1.0, Creswell 1.0, Eagles 53.0, Op-
Avg. Per Game	224.1	183.1	Eagles	18	125	6.9	26	2	ponents 55.0
Sacked/Yards Lost	55/450	53/359	Opponents	28	474	16.9	46	2	
Gross Yards	4036	3289							Leading Tacklers: Hopkins 136, G.Brown 124, Re-
Att./Completions Completion Pct.	567/290 51.1	478/251 52.5	Punt Returns	Ret	FC	Yds Av	g Lo	, TD	ichenbach 119, Clarke 112, Ellis 111, White 100, Cobb
Had Intercepted	28	18	Cooper	43	10	364 8.			97, Griggs 86, Wilkes 74, Edwards 38
Punts/Average	91/41.5	92/42.6	Waters	1	0	23 23.			, 33 , ,
Net Punting Avg.	34.2		Hunter	1	0	6 6.	0 6	5 0	Pro Bowl Selections: FS Wes Hopkins, WR Mike Quick
Penalties/Yards	98/736		Eagles	45		393 8.			•
Fumbles/Ball Lost	25/12		Opponents	41	16	462 11.	3 80	t 1	USUAL STARTERS
Touchdowns	30	39							WR Kenny Jackson LDE Reggie White
Rushing	8	17	Kickoff Returns				Lg	TD	LT Ken Reeves NT Ken Clarke
Passing	19	18	Hunter		8 104		51	0	LG Steve Kenney RDE Greg Brown
Returns	3	4	Waters			4 18.5	23	0	C Mark Dennard LLB Reggie Wilkes
			Cooper			2 10.7	13	0	RG Ron Baker ILB Mike Reichenbach
			Foules			7 7.0 0 20.7	7 51	0 0	RT Leonard Mitchell ILB Anthony Griggs
			Eagles Opponents	5	6 116 5 129		88	0	TE John Spagnola RLB Garry Cobb
			opponents	0	J 129	J 17.7	00	U	WR Mike Quick LCB Roynell Young
									QB Ron Jaworski RCB Herman Edwards RB Earnest Jackson SS Ray Ellis
Passing Att	Cmp Yds	Cmp% Yds/At	t <u>TD TD% l</u>	nt I	nt% L	<u>.g Sk/L</u>		Rat	,
Jaworski 484	255 3450	52.7 7.13		20		9t 34/2		70.2	FB Michael Haddix FS Wes Hopkins
Cunningham 81	34 548	42.0 6.7		8		59 20/		29.8	
Hunter 2	1 38	50.0 19.0		0	0.0 38			135.4	
Eagles 567	290 4036	51.1 7.13		28	4.9 99	-		65.0	
Eagles 567 Opponents 478	290 4036 251 3289	51.1 7.13 52.5 6.88		28 18		9t 55/4 46 53/3		65.0 71.4	



			, 4th in NFC East ddy Ryan	
S-07	L	14-41	at Washington	53,982
S-14	L	10-13	at Chicago (OT)	65,130
S-21	L	7-33	Denver	63,839
S-28	W	34-20	LA Rams	65,646
0-05	W	16-0	at Atlanta	57,104
0-12	L	3-35	at NY Giants	74,221
0-19	L	14-17	Dallas	68,572
0-26	W	23-7	San Diego	41,469
N-02	L	10-13	at St. Louis	33,051
N-09	L	14-17	NY Giants	60,601
N-16	L	11-13	Detroit	54,568
N-23	L	20-24	at Seattle	55,786
N-30	W	33-27	at LA Raiders (OT)	53,338
D-07	Τ	10-10	St. Louis (OT)	50,148
D-14	W	23-21	at Dallas	46,117
D-21	L	14-21	Washington	61,816
TEAM S	TATS		<u>EAGLES</u>	<u>OPP</u>

D-21 L 14-21	Washington	61,816
TEAM STATS	EAGLES	<u>0PP</u>
Total First Downs	287	278
Rushing	113	97
Passing	150	156
Penalty	24	25
3rd Down: Made/Att	105/273	79/230
3rd Down Pct.	38.5	34.3
4th Down: Made/Att	5/12	9/16
4th Down Pct.	41.7	56.3
Possession Avg.	31:57	28:03
Total Net Yards	4542	5224
Avg. Per Game	283.9	326.5
Total Plays	1117	1043
Avg. Per Play	4.1	5.0
Net Yards Rushing	2002	1989
Avg. Per Game	125.1	124.3
Total Rushes	499	458
Net Yards Passing	2540	3235
Avg. Per Game	158.8	202.2
Sacked/Yards Lost	104/708	53/406
Gross Yards	3248	3641
Att./Completions	514/268	532/260
Completion Pct.	52.1	48.9
Had Intercepted	17	23
Punts/Average	111/41.0	97/38.7
Net Punting Avg.	33.5	32.3
Penalties/Yards	102/901	115/884
Fumbles/Ball Lost	34/10	30/13
Touchdowns	28	39
Rushing	8	14
Passing	19	21
Returns	1	4

Cunningnam	00 / 0	34U 30E	0.Z / 1	ZU /2	1
Toney Haddix	69 79	285 276	4.1 3.5	43 18	1
Tautalatasi	51	163	3.2	50	0
Crawford	28	88	3.1	15	1
Jaworski	13	33	2.5	10	0
Cavanaugh	9	26	2.9	11	0
M.Waters	5	8	1.6	5	0
K.Jackson	1	6	6.0	6	0
Teltschik	1	0	0.0	0	0
Eagles	499	2002	4.0	50	8
Opponents	458	1989	4.3	84t	14
Dessiring	Na	Yds	A	l a	TD
Receiving Quick	<u>No.</u> 60	939	<u>Avg</u> 15.7	<u>Lg</u> 75t	9
Tautalatasi	41	325	7.9	75t 56	2
Spagnola	39	397	10.2	38	1
K.Jackson	30	506	16.9	49	6
Haddix	26	150	5.8	29	0
Little	14	132	9.4	26	0
Toney	13	177	13.6	47	0
Garrity	12	227	18.9	34	0
R.Johnson	11	207	18.8	39	1
Byars	11	44	4.0	17	0
P.Smith	6	94	15.7	36	0
M.Waters	2	27	13.5	19	0
Darby	2	16	8.0	13	0
Duckworth	1	7	7.0	7	0
Eagles Opponents	268 260	3248 3641	12.1 14.0	75t 84t	19 21
INTs	No.	Yds	Avg	Lg	TD
A.Waters	6	39	6.5	21	0
Young	6	9	1.5	9	0
Cooper	3	20	6.7	20	0
A.Johnson	3	6	2.0	9	0
Hoage	1	18	18.0	18	0
Foules	1	14	14.0	14	0
Schulz	1	11	11.0	11	0
Joyner	1	4	4.0	4	0
Cobb	1	3	3.0	3	0
Eagles	23	124	5.4	21	0
Opponents	17	192	11.3	32t	1
Kickoff Returns	No	. Yds	s Avg	Lg	TD
Crawford	2'			36	<u></u>

Kickoff Returns	No.	Yds	1	۱vg	Lg	TD
Crawford	27	497	1	8.4	36	0
Tautalatasi	18	344	1	9.1	51	0
Byars	2	47	2	3.5	31	0
Cooper	2	42	2	1.0	24	0
Quick	2	6		3.0	6	0
Schulz	1	9		9.0	9	0
Simmons	1	0		0.0	0	0
Eagles	53	945	1	7.8	51	0
Opponents	62	1261	2	0.3	40	0
Score By Periods	Q1	Q2	Q3	Q4	OT	Pts
Eagles	66	51	48	85	6	256
Opponents	50	75	86	98	3	312

Passing	Att	<u>Cmp</u>	Yds	<u>Cmp%</u>	Yds/Att	<u>TD</u>	<u>TD%</u>	<u>Int</u>	Int%	<u>Lg</u>	Sk/Lost	Rat
Jaworski	245	128	1405	52.2	5.73	8	3.3	6	2.4	56	22/156	70.2
Cunningham	209	111	1391	53.1	6.66	8	3.8	7	3.3	75t	72/489	72.9
Cavanaugh	58	28	397	48.3	6.84	2	3.4	4	6.9	49	9/56	53.6
Byars	2	1	55	50.0	27.50	1	50.0	0	0.0	55t	1/7	135.4
Eagles Opponents	514 532	268 260	3248 3641	52.1 48.9	6.32 6.84	19 21	3.7 3.9	17 23	3.3 4.3	75t 84t	104/708 53/406	70.4 66.5

Rushing	No.	Yds	Avg	<u>Lg</u>	TD	Scoring	TD	<u>Ru</u>	<u>Pa</u>	Rt	PAT	FG	<u> 2Pt</u>	<u>Pts</u>
Byars	177	577	3.3	32	1	McFadden	0	0	0	0	26-27	20-31	0	86
Cunningham	66	540	8.2	20	5	Quick	9	0	9	0			0	54
Toney	69	285	4.1	43	1	K.Jackson	6	0	6	0			0	36
Haddix	79	276	3.5	18	0	Cunningham	5	5	0	0			0	30
Tautalatasi	51	163	3.2	50	0	Tautalatasi	2	0	2	0			0	12
Crawford	28	88	3.1	15	1	Byars	1	1	0	0			0	6
Jaworski	13	33	2.5	10	0	Crawford	1	1	0	0			0	6
Cavanaugh	9	26	2.9	11	0	Garrity	1	0	0	1			0	6
M.Waters	5	8	1.6	5	0	R.Johnson	1	0	1	0			0	6
K.Jackson	1	6	6.0	6	0	Spagnola	1	0	1	0			0	6
Teltschik	1	0	0.0	0	0	Toney	1	1	0	0			0	6
Eagles	499	2002	4.0	50	8	Brown (safety)	0	0	0	0			0	2
Opponents	458	1989	4.3	84t	14	Eagles	28	8	19	1	26-27	20-31	0	256
						Opponents	39	14	21	4	37-39	13-26	0	312
								* 0p	pon	ents	registe	red one	safe	ty

Opponents

Field Goals	1-19	20-29	30-39	40-49	50+
McFadden	0/0	6/6	10/12	3/10	1/3
Eagles	0/0	6/6	10/12	3/10	1/3

5/6

5/9

1/8 1/2

Punting	No	Yds	Avg	Net	<u>TB</u>	Lg	<u>B</u>
Teltschik	108	4493	41.6	33.6	10	62	1
Cunninghar	m 2	54	27.0	25.5	0	39	0
Eagles	111	4547	41.0	33.5	10	62	1
Onnononte	97	2751	22.7	323	12	40	2

1/1

Punt Returns	Ret	FC	Yds	Avg	Lg	TD
Garrity	17	7	187	11.0	76t	1
Cooper	16	7	139	8.7	58	0
M.Waters	7	1	130	4.3	13	0
P.Smith	4	1	18	4.5	7	0
Eagles	44	16	374	8.5	76t	1
Opponents	63	13	634	10.1	75t	2

Sacks: White 18.0, Brown 9.0, Clarke 8.0, Cobb 6.0, Jiles 2.0, Joyner 2.0, Simmons 2.0, A.Waters 2.0, Cooper 1.0, Darby 1.0, A.Johnson 1.0, Singletary 1.0, Eagles 53.0, Opponents 104.0

Leading Tacklers: Reichenbach 129, A.Waters 129, Hoage 112, Cobb 102, White 98, Brown 88, Clarke 73, A.Johnson 71, Cooper 62, Young 52

Pro Bowl Selections: WR Mike Quick, DE Reggie White

	USUAL S	TAR'	TERS
WR	Mike Quick	LDE	Reggie White (9)
LT	Tom Jelesky (7)		Byron Darby (7)
	Ken Reeves (6)	LDT	Ken Clarke
LG	Ken Reeves (9)	RDT	Reggie White (7)
	Nick Haden (6)		Reggie Singletary (5)
С	Matt Darwin	RDE	Greg Brown
RG	Ron Baker	LLB	Garry Cobb
RT	Leonard Mitchell	MLB	Mike Reichenbach
TE	John Spagnola	RLB	Alonzo Johnson (9)
WR	Kenny Jackson		Seth Joyner (7)
QB	Ron Jaworski (9)	LCB	Roynell Young
	Randall Cunningham (5)	RCB	Evan Cooper
RB	Keith Byars (8)	SS	Andre Waters
	Charles Crawford (5)	FS	Terry Hoage
FB	Michael Haddix (9)		-
	Anthony Toney (5)		



Roynell Young

Elbert Foules (8)

William Frizzell (4)

Record: 7-	·8. 4tl	h in NI	FC Eas	t		Rushing		No.	<u>Yds</u>	_	<u>/g</u>	<u>Lg</u>	TD	Scoring	TD Ru		_	PAT	FG 2		Pts
Head Coac						Cunningha	m	76	505		.6	45	3	McFadden	0 (36/36	16/26	0	84
	24-34		-		52,188	Toney		127 116	473 426		.7 .7	36 30	5 3	Quick	11 (0 0	66 36
	24-34 27-17		hington rleans		57,485	Byars Haddix		59	165		.8	11	0	Toney Byars	6 5					0	24
0-04 L	3-35	Chicac			4,074	R.Brown		39	136		.5	23	0	Cunningham						n	18
	22-41	at Dall	•		40,622	Robinson		24	114		.8	18	0	Jackson	3 (0	18
	10-16		en Bay (0)T)	35,842	Tautalatasi		26	69		.7	17	0	Carter	2 (0	12
	37-20	Dallas	,	,	61,630	Ross		14	54		.9	12	1	Garrity	2 (0	12
	28-23	at St. I			24,586	Teltschik		3	32	10	.7	23	0	Spagnola	2 (0	12
	31-27	Washi	ngton		63,609	Jackson		6	27	4	.5	10	0	Jacobs	0 0			2/4	3/5	0	11
N-15 L	17-20	NY Gia	ints		66,172	Grant		1	20	20	.0	20	0	Bowman	1 () 1	0			0	6
N-22 L	19-31	St. Lou	is		55,592	Morse		6	14	. 2	.3	7	0	Clemons	1 () 1	0			0	6
N-29 W	34-31	at Nev	/ Englan	d (OT)	54,198	Tinsley		4	2		.5	2	0	Giles	1 () 1	0			0	6
	20-23	at NY (Giants (0	T)	65,874	Clemons		3	0	-	.0	0	0	Joyner	1 (0	6
	10-28	Miami			63,841	Horn		1	0		.0	0	0	Ross	1 1	1 0				0	6
	38-27	at NY .			30,572	Cavanaugh		1	-2			-2	0	Siano	1 (•			0	6
	17-7	Buffal			57,547	Merkens		3	-8			1	0	White	1 (-				0	6
Note: Game o						Eagles		509	2027		.0	45	12	Team (safety)				00//0	40/04	0	2
due to the NF						Opponents		428	1643	3	.8	62t	16	Eagles	40 12			38/40	19/31		337
4 - Oct. 18 we				played	with									Opponents	47 16			44/46	18/29		380
replacement p	olayers	auring	strike.			Receiving		No.	Yd	s A	vg	Lg	TD	Field Goals	<u>1-19</u>		-29	30-39			0+
TEAM STATS			EAGLES	5	OPP	Quick		46	790			61t	11	McFadden	1/1		3/4	6/10			0/2
Total First Dov	vns		289	7	301	Toney		39	341	8	.7	33	1	Jacobs	0/0		1/1	0/			0/0
Rushing			112	2	85	Spagnola		36	350	9	.7	22	2	Eagles	1/1 0/0		4/5 8/8	6/1 ⁷ 0/3	-		0/2 3/4
Passing			154		186	Tautalatas		25	176	7	.0	22	0	Opponents	-			-			
Penalty			23		30	Jackson		21	471	22	.4	70t	3	<u>INTs</u>	No.		Yds	<u>Av</u>	_		TD 0
3rd Down: Mad	-		75/241		59/216	Byars		21	177	8	.4	30	1	Foules	4		6 63	1. 21.		6	0
3rd Down Po			31.1		31.9	Grant		16	280			41	0	Waters Joyner	2		42	21.			0
4th Down: Mad	-		8/19		7/17	Garrity		12	242			41	2	Kullman	2		25	12.		3	0
4th Down Pc			42.1		41.2	Siano		9	137			34	1	Brown	2		7	3.		6	0
Possession Av	-		na		na	Bailey		8	69		.6	19	0	Hoage	2		3	1.		3	0
Total Net Yard			507 7		5249 349.9	R.Brown		8	53		.6	14	0	Cooper	2		0	0.		0	0
Avg. Per Gar Total Plays	ne		1101		1046	Giles		7	95			40t	1	Young	1		30	30.			0
Avg. Per Pla	.,		4.6		5.0	Haddix Bowman		7 6	58 127		.3	23 62t	0 1	Evans	1		12	12.	0 1	2	0
Net Yards Rusi	,		2027		1643	Carter		5	84			25	2	C.Brown	1		9	9.	0	9	0
Avg. Per Gar	-		135.1		109.5	Repko		5	46		.2	12	0	West	1		0	0	.0	0	0
Total Rushes			509		428	Ross		5	41		.2	17	0	Eagles	21		197	9.	4 6	3	0
Net Yards Pass			3050		3606	Robinson		2	9		.5	5	0	Opponents	16	•	68	4.	3 2	5	0
Avg. Per Gar	-		203.3	3	240.4	Clemons		1	13			13t	1	Kickoff Retu	rns	No.			Avg L	g	TD
Sacked/Yard	ls Lost		72/511	!	57/452	Little		1	8	8	.0	8	0	Morse		24			6.1 2		0
Gross Yards			3561		4058	Morse		1	8	8	.0	8	0	Carter		12			0.1 3		0
Att./Complet			520/283		61/305	Cunningha	m	1	-3	-3	.0	-3	0	Bowman		7				2	0
Completion			54.4		54.4	Singletary		1	-11			-11	0	Cooper		5				4	0
Had Intercep			16		21	Eagles		283	3561			70t	26	Reid		4			4.5 1		0
Punts/Average			102/37.0		8/37.1	Opponents		305	4058	13	.3	77t	29	Tautalatasi		3				2	0
Net Punting Av	-		31.4		33.4	Punting	No	Yds	Avg	Net	ТВ	Lg	В	Lavette Haddix		2				9	0
Penalties/Yard Fumbles/Ball			116/919 44/19)5/830 41/27	Teltschik	82	3131	38.2	32.0	4	_	_	Turrall		1			1.0 2		0
Touchdowns	LUSI		44/17		41/27	Jacobs	10	369	36.9	30.5	0			R.Brown		1				0	0
Rushing			12		16	Royals	5	209	41.8	30.6	1			C.Brown		1				3	0
Passing			26		29	Merkins	2	61	30.5	20.3	0			Siano		1				3	0
Returns				2	2	Eagles	102	3770	37.0	31.4	5			Ulmer		1				8	0
	1 0 0:-	anaa/				Opponents		3262	37.1	33.4	6	65	0	Alexander		1		6	6.0	6	0
Sacks: White 2 4.0, Smalls 2.5,														Reeves		0		1		1	0
Clarke 1.5, Jile						Score By P	eriods		<u>Q1</u> Q2			<u>0T</u>	Pts	Clemons		1		0		0	0
1.0, Frizzell 1.0						Eagles			46 118		84	3	337	Eagles		66			6.8 3		0
1.0, Frizzett 1.0	,		,	,		Opponents		;	38 133	8 65	85	9	380	Opponents		59	_ 12	276 2	1.6 5	4	0
Opponents 72.0		.,,,,,,,,,,,,,,,,,,,,,,,,,,,,,,,,,,,,,,	, Auci 0	, Lagici	,	Pro Bowl S	electi	ons: WF	R Mike G	Quick, D	E Re	ggie V	Vhite		USUA	\L S	STA	RTER	S		
Passing	Att	Cmp	Yds	Cmn%	Yds/Att	t TD TD	% I	nt I	nt%	Lg S	sk/Lo	st	Rat	WR Mike	Quick		LD		ggie Whit	е	
Cunningham	406	223	2786	54.9				12		19 1	54/3		83.0		Darwin		LD.	•	Clarke		
Tinsley	86	48	637	55.8			3.5	4		62t		55	71.7		n Schreib	er	RD	T Jer	ome Bro	wn	
Merkens	14	7	70	50.0			0.0	0		17	10/		64.6	C Gerr	y Feehery	1	RD	,	de Simm	ons	
Horn	11	5	68	45.5			0.0	0		23		1/7	65.7		Baker		LLI		h Joyner		
Carter	1	0	0	0.0			0.0	0	0.0)/0	39.6		Conwell		ML		e Reiche		:h
Grant	1	0	0	0.0			0.0	0	0.0			0/0	39.6		Spagnola		RL		ry Cobb (
Toney	1	0	0	0.0	0.0		0.0	0	0.0			0/0	39.6		ny Jackso				ayne Jile:		
Teltschik	0	0	0			- n -		N			1	1/7		QB Rand	all Cunnig	ham	LC	K Rov	nell Your	na	

3.1 70t

77t

0

5.0 16

5.2 21

Teltschik

Opponents

Eagles

0

520

0

283

305

0

54.4

3561

0

6.85 26

RB

79.8

1/7

72/511

57/452

Keith Byars

Anthony Toney

RCB



			st in NFC East ddy Ryan	
S-04	W	41-14	at Tampa Bay	43,502
S-11	L	24-28	Cincinnati	43,502
S-19	L	10-17	at Washington	53,920
S-25	L	21-23	at Minnesota	56,012
0-02	W	32-23	Houston	64,692
0-10	W	24-13	NY Giants	63,736
0-16	L	3-19	at Cleveland	78,787
0-23	W	24-23	Dallas	66,309
0-30	L	24-27	Atlanta	60,091
N-06	W	30-24	LA Rams	65,624
N-13	W	27-26	at Pittsburgh	46,026
N-20	W	23-17	at NY Giants (OT)	43,621
N-27	W	31-21	Phoenix	57,918
D-04	L	19-20	Washington	65,947
D-10	W	23-17	at Phoenix	54,832
D-18	W	23-7	at Dallas	46,131
NFC D	IVISIO	DNAL PL	AY0FF	
D-31	L	12-20	at Chicago	65,534

TEAM STATS	EAGLES	<u>0PP</u>
Total First Downs	318	311
Rushing	105	85
Passing	179	199
Penalty	34	27
3rd Down: Made/Att	92/246	75/225
3rd Down Pct.	37.4	33.3
4th Down: Made/Att	8/12	10/19
4th Down Pct.	66.7	52.6
Possession Avg.	na	na
Total Net Yards	5430	5799
Avg. Per Game	339.4	362.4
Total Plays	1102	1086
Avg. Per Play	4.9	5.3
Net Yards Rushing	1945	1652
Avg. Per Game	121.6	103.3
Total Rushes	464	466
Net Yards Passing	3485	4147
Avg. Per Game	217.8	259.2
Sacked/Yards Lost	57/442	42/296
Gross Yards	3927	4443
Att./Completions	581/309	578/309
Completion Pct.	53.2	53.5
Had Intercepted	17	32
Punts/Average	104/39.7	85/37.8
Net Punting Avg.	34.3	32.4
Penalties/Yards	115/907	115/897
Fumbles/Ball Lost	29/9	28/12
Touchdowns	44	37
Rushing	17	11
Passing	25	23
Returns	2	3

Rushing Cunningham	No. 93	<u>Yds</u> 624		.7	<u>Lg</u> 33t	<u>TD</u>
Byars	152	517		.4	52	6
Toney	139	502		.6	20	4
Haddix	57 1	185 38	38	.2	15 38t	0 1
Hoage Teltschik	2	36	30 18		301 23	0
Tautalatasi	14	28		.0	9	0
Abercrombie	5	14		.8	5	0
Carter	1	14		.0	1	0
Eagles	464	1945		.2	52	17
Opponents	466	1652		.5	65	11
Receiving	No.	Yds		vg	Lg	TD
Keith Jackson	81	869	10	_	<u>Ly</u> 41	6
Byars	72	705		.8	37t	4
Carter	39	761	19		80t	6
Toney	34	256		.5	24	1
Quick	22	508	23		55t	4
R.Johnson	19	417	21		54	2
Garrity	17	208	12	.2	20	1
Haddix	12	82	6	.8	14	0
Giles	6	57	9	.5	17	1
Tautalatasi	5	48	9	.6	21	0
Konecny	1	18	18		18	0
Abercrombie	1	-2	-2		-2	0
Eagles	309	3927	12		80t	25
Opponents	309	4443	14	.4	93t	23
INITe	Na	Vda	Ave	_	1	TD
INTs	<u>No.</u> 8	<u>Yds</u> 116	<u>Avg</u> 14.5	_	<u>Lg</u> 38	TD 0
Hoage Allen	o 5	76	15.2		21	0
Hopkins	5	21	4.2		11	0
Joyner	4	96	24.0		30	0
Frizzell	3	19	6.3		13	0
Waters	3	19	6.3		14	0
Young	2	5	2.5		5	0
Everett	1	0	0.0)	0	0
Brown	1	-5	-5.0)	-5	0
Bell	0	24		-	24	0
Eagles	32	371	11.6		38	0
Opponents	17	98	5.8	3	29	0
Punting No	<u>Yds</u>	<u>Avg</u>	Net	TB	<u>Lg</u>	<u>B</u>
Teltschik 98	3958	40.4	33.9	8	70	3
Cunningham 3	167	55.7	49.7	0	58	0
Eagles 104	4125	39.7	34.3	8	70	3
Opponents 85	3209	37.8	32.4	11	56	3
Punt Returns	Ret	FC	<u>Yds</u>	Avg	Lg	<u>TD</u>
Konecny	33	25	233	7.1	24	0
Eagles	33	25	233	7.1	24	0
Opponents	47	27	393	8.4	68	0

Punt Returns	Ret	FC	<u>Yds</u>	Avg	<u>Lg</u>	<u>TD</u>
Konecny	33	25	233	7.1	24	0
Eagles	33	25	233	7.1	24	0
Opponents	47	27	393	8.4	68	0
		.0/		n. /ı	_	_

<u>Passing</u>	Att	<u>Cmp</u>	Yds	Cmp%	Yds/Att	TD	TD%	<u>Int</u>	Int%	Lg	Sk/Lost	Rat
Cunningham	560	301	3808	53.8	6.80	24	4.3	16	2.9	80t	57/442	77.6
Cavanaugh	16	7	101	43.8	6.31	1	6.3	1	6.3	42	0/0	59.6
Teltschik	3	1	18	33.3	6.00	0	0.0	0	0.0	18	0/0	54.9
Byars	2	0	0	0.0	0.00	0	0.0	0	0.0		0/0	39.6
Eagles	581	309	3927	53.2	6.76	25	4.3	17	2.9	80t	57/442	76.7
Opponents	578	309	4443	53.5	7.69	23	4.0	32	5.5	93t	42/296	68.9

	No.	Yds	Avg	Lg	TD	Score By Perio	<u>ds</u>		<u>Q1</u>	Q	2 Q3	Q4	<u>0T</u>	Pts	<u>s</u>
nam	93	624	6.7	33t	6	Eagles			76	13	1 65	101	6	379	9
	152	517	3.4	52	6	Opponents			111	4	7 73	88	0	319	9
	139	502	3.6	20	4	Caratan	TD	D	D-	Di	DAT	-			
	57	185	3.2	15	0	Scoring	TD	_		Rt	PAT	<u>F(</u>			ts
	1	38	38.0	38t	1	Zendejas	0	0	0	0	30/31	19/2			87
	2	36	18.0	23	0	Byars	10	6	4	0					60
ısi	14	28	2.0	9	0	Carter	7	0	6	1					42
nbie	5	14	2.8	5	0	Cunningham	6	6	0	0					36
	1	1	1.0	1	0	Kei.Jackson	6	0	6	0					36
	464	1945	4.2	52	17	Toney	5	4	1	0					30
ts	466	1652	3.5	65	11	Quick	4	0	4	0					24
						Dorsey	0	0	0	0	9/9	4/			21
						Johnson	2	0	2	0					12
1	No.	Yds	Avg	<u>Lg</u>	TD	Simmons (safet	y) 1	0	0	1				0	8
kson	81	869	10.7	41	6	Garrity	1	0	1	0				0	6
	72	705	9.8	37t	4	Giles	1	0	1	0				0	6
	39	761	19.5	80t	6	Hoage	1	1	0	0				0	6
	34	256	7.5	24	1	Dawson	0	0	0	0	3/3	0/	1	0	3
	22	508	23.1	55t	4	Jenkins (safety) 0	0	0	0				0	2
n	19	417	21.9	54	2	Eagles	44	17	25	2	42/43	23/3	2	0 3'	79
	17	208	12.2	20	1	Opponents	37	11	23	3	35/37	20/29	9	0 3	19
	12	82	6.8	14	0			* 0p	pon	ents	registe	red or	ie sa	fety	
	6	57	9.5	17	1	Field Goals	1-1	9	20-	29	30-39	9 40	-49	50)+
ısi	5	48	9.6	21	0	Zendejas	2,	/2	(5/6	7/9	9	3/4	1/	/3
	1	18	18.0	18	0	Dorsey		0/		3/3	1/2		0/2	0/	
nbie	1	-2	-2.0	-2	0	Dawson	0,	0/)/1	0/0		0/0	0/	
	309	3927	12.7	80t	25	Eagles	2/	2		10	8/1		3/6		3

Opponents

Kickoff Returns	No.	Yds	Avg	Lg	TD
Beals	34	625	18.4	32	0
Konecny	17	276	16.2	25	0
Abercrombie	5	87	17.4	31	0
Byars	2	20	10.0	14	0
Jenkins	1	20	20.0	20	0
Bartlett	0	0	0.0	0	0
Eagles	59	1028	17.4	32	0
Opponents	63	1266	20.1	73	0

9/12

4/8

1/2

6/7

0/0

Sacks: White 18.0, Simmons 8.0, Brown 5.0, Joyner 3.5, Hoage 2.0, Pitts 1.5, Bartlett 1.0, Golic 1.0, Reichenbach 1.0, Bell 0.5, Waters 0.5,

Eagles 42.0, Opponents 57.0

Leading Tacklers: Waters 154, Hopkins 146, Joyner 136, White 133, Pitts 121, Brown 101, Bell 92, Simmons 89, Reichenbach 84, Allen 65

Pro Bowl Selections: QB Randall Cunningham, TE Keith Jackson, DE Reggie White

	USUAL S	TAR	TERS
WR	Mike Quick	LDE	Reggie White
LT	Matt Darwin	LDT	Mike Pitts
LG	David Alexander	RDT	Jerome Brown
С	Dave Rimington	RDE	Clyde Simmons
RG	Reggie Singletary (9)	LLB	Seth Joyner
	Ron Baker (7)	MLB	Mike Reichenbach
RT	Ron Heller	RLB	Todd Bell
TE	Keith Jackson	LCB	Roynell Young
WR	Cris Carter	RCB	Eric Allen
QB	Randall Cunningham	SS	Andre Waters
RB	Keith Byars	FS	Wes Hopkins
FB	Anthony Toney		



			nd in NFC East	
Head	l Coa	ich: Bu	ddy Ryan	
S-10	W	31-7	Seattle	64,287
S-17	W	42-37	at Washington	53,493
S-24	L	28-38	San Francisco	66,042
0-02	L	13-27	at Chicago	66,625
0-08	W	21-19	NY Giants	65,688
0-15	W	17-5	at Phoenix	42,620
0-22	W	10-7	LA Raiders	64,019
0-29	W	28-24	at Denver	75,065
N-05	L	17-20	at San Diego	47,019
N-12	L	3-10	Washington	65,443
N-19	W	10-9	Minnesota	65,944
N-23	W	27-0	at Dallas	54,444
D-03	W	24-17	at NY Giants	74,809
D-10	W	20-10	Dallas	59,842
D-18	L	20-30	at New Orleans	59,218
D-24	W	31-14	Phoenix	43,287
NFC W	/ILD (CARD		
D-31	L	7-21	LA Rams	57,869

TEAM STATS	EAGLES	<u>OPP</u>
Total First Downs	321	281
Rushing	120	81
Passing	171	171
Penalty	30	29
3rd Down: Made/Att	97/246	79/217
3rd Down Pct.	39.4	36.4
4th Down: Made/Att	6/13	5/15
4th Down Pct.	46.2	33.3
Possession Avg.	30:43	29:17
Total Net Yards	5320	4894
Avg. Per Game	332.5	305.9
Total Plays	1123	1017
Avg. Per Play	4.7	4.8
Net Yards Rushing	2208	1605
Avg. Per Game	138.0	100.3
Total Rushes	540	426
Net Yards Passing	3112	3289
Avg. Per Game	194.5	205.6
Sacked/Yards Lost	45/343	62/424
Gross Yards	3455	3713
Att./Completions	538/294	529/258
Completion Pct.	54.6	48.8
Had Intercepted	16	30
Punts/Average	87/39.0	85/42.0
Net Punting Avg.	35.3	35.5
Penalties/Yards	114/938	118/956
Fumbles/Ball Lost	43/16	44/26
Touchdowns	40	33
Rushing	14	6
Passing	23	26
Returns	3	1

Leading Tacklers: Evans 184, Hopkins 140, Waters 137, Simmons 135, Brown 132, White 123, Joyner 123, Pitts 110, Jenkins 82.

Pro Bowl Selections: CB Eric Allen, QB Randall Cunningham, TE Keith Jackson, DE Reggie White

Sacks: Simmons 15.5, White 11.0, Brown 10.5, Pitts 7.0, Joyner 5.0, Hopkins 3.5, Golic 3.0, A.Harris 2.0, Evans 2.0, Frizzell 1.5, Waters 1.0,

Eagles 62.0, Opponents 45.0

		_										_
<u>Passing</u>	<u>Att</u>	<u>Cmp</u>	<u>Yds</u>	<u>Cmp%</u>	Yds/Att	<u>TD</u>	<u>TD%</u>	<u>Int</u>	<u>Int%</u>	Lg	Sk/Lost	Rat
Cunningham	532	290	3400	54.5	6.39	21	3.9	15	2.8	66t	45/343	75.5
Cavanaugh	5	3	33	60.0	6.60	1	20.0	1	20.0	13t	0/0	79.6
Ruzek	1	1	22	100.0	22.00	1	100.0	0	0.0	22t	0/0	158.3
Eagles	538	294	3455	54.6	6.42	23	4.3	16	3.0	66t	45/343	76.2
Opponents	529	258	3713	48.8	7.02	26	4.9	30	5.7	80t	62/424	64.7

Rushing	No.	<u>Yds</u>	<u>Avg</u>	<u>Lg</u>	<u>TD</u>
Cunningham	104	621	6.0	51	4
Toney	172	582	3.4	44	3
Byars	133	452	3.4	16t	5
Higgs	49	184	3.8	13	0
Sherman	40	177	4.4	37	2
Drummond	32	127	4.0	16	0
Reichenbach	1 1	30 23	30.0 23.0	30 23	0
Teltschik Carter	2	16	8.0	23 11	0
Runager	2	5	2.5	5	0
R.Johnson	1	3	3.0	3	0
Cavanaugh	2	-3	-1.5	0	0
Carson 1	1	-9	-9.0	-9	0
Eagles	540	2208	4.1	51	14
Opponents	426	1605	3.8	58	6
Receiving	No.	Yds	Avg	<u>Lg</u>	TD
Byars	68	721	10.6	60	0
Kei.Jackson	63	648	10.3	33	3
Carter	45	605	13.4	42	11
R.Johnson	20	295	14.8	34	1
Toney	19	124	6.5	15	0
Drummond	17	180	10.6	21	1
Giles Quick	16 13	225 228	14.1 17.5	66t 40	2
Garrity	13	209	16.1	31	2
Sherman	8	85	10.1	31 17	0
H.Williams	4	32	8.0	11	0
Higgs	3	9	3.0	8	0
Edwards	2	74	37.0	66	0
Little	2	8	4.0	7	1
Carson	1	12	12.0	12	0
Eagles	294	3455	11.8	66t	23
Opponents	258	3713	14.4	80t	26
INTs	No.	<u>Yds</u>	Avg	<u>Lg</u>	<u>TD</u>
Allen	8	38	4.8	18	0
Everett	4	64	16.0	30t	1
Frizzell Jenkins	4 4	58 58	14.5 14.5	27 22	0
Evans	3	23	7.7	15	0
A.Harris	2	18	9.0	11	0
Simmons	1	60	60.0	60t	1
Golic	1	28	28.0	28	0
Waters	1	20	20.0	20	0
Bell	1	18	18.0	18	0
Joyner	1	0	0.0	0	0
Eagles	30	375	12.5	60t	2
					0
Opponents	16	147	9.2	37	•
Punting No	16 <u>Yds</u>	147 <u>Avg</u>	Net T	<u>B Lg</u>	<u>B</u>
Punting No. Teltschik 57	16 2 <u>Yds</u> 7 2246	Avg 39.4	<u>Net</u> <u>T</u> 35.3	B Lg 3 58	<u>B</u>
Punting No Teltschik 57 Runager 17	16 Yds 7 2246 7 568	Avg 39.4 33.4	Net T 35.3 30.5	B Lg 3 58 1 52	B 0 0
Punting No Teltschik 57 Runager 17 Tuten 7	16 2 Yds 7 2246 7 568 7 256	Avg 39.4 33.4 36.6	Net 35.3 30.5 33.6	B Lg 3 58 1 52 1 45	B 0 0 0
Punting No Teltschik 57 Runager 17 Tuten 7 Cunningham 8	16 2246 7 2246 7 568 7 256 3 319	Avg 39.4 33.4 36.6 53.2	Net 35.3 30.5 33.6 51.7	B Lg 3 58 1 52 1 45 0 91	B 0 0 0 0
Punting No Teltschik 57 Runager 17 Tuten 7	16 Yds 7 2246 7 568 7 256 6 319 7 3389	Avg 39.4 33.4 36.6	Net 35.3 30.5 33.6 51.7 35.3	B Lg 3 58 1 52 1 45	B 0 0 0

орронения об	0071	72.0	00.0	•••	′.	•
Punt Returns	Ret	FC	Yds	Avg	Lg	TD
H.Williams	30	7	267	8.9	24	0
Edwards	7	5	64	9.1	28	0
Eagles	37	12	331	8.9	28	0
Opponents	37	21	215	5.8	16	0

Score By Perio Eagles Opponents	ds		Q1 61 74	9	1 2 21 24	Q3 84 47	Q4 106 79	OT 0 0	;	Pts 342 274
Scoring	TD	Ru	Pa	Rt		PAT	F	G 2	Pt	Pts
Carter	11	0	11	0			_		0	66
Zendejas	0	0	0	0	23	3/23	9/1	15	0	50
Ruzek	0	0	0	0	14	4/14	8/1		0	38
Byars	5	5	0	0					0	30
Cunningham	4	4	0	0					0	24
Kei.Jackson	3	0	3	0					0	18
Toney	3	3	0	0					0	18
DeLine	0	0	0	0		3/3	3,	/7	0	12
Garrity	2	0	2	0					0	12
Giles	2	0	2	0					0	12
Quick	2	0	2	0					0	12
Sherman	2	2	0	0					0	12
Drummond	1	0	1	0					0	6
Everett	1	1	0	0					0	6
R.Johnson	1	0	1	0					0	6
Little	1	0	1	0					0	6
Simmons	1	0	0	1					0	6
Waters	1	0	0	1					0	6
A.Harris (safet		0	0	0					0	2
Eagles	40	14	23	3		/40	20/3		0	342
Opponents	33	6	26	1		/33	14/2		0	274
		,	•			_	red t			
Field Goals	<u>1-1</u>		<u>20-</u>		- 1	30-39		0-49		<u>50+</u>
Zendejas	1/			2/2		3/		3/7		0/0
Ruzek	1/			2/3		4/		1/1		0/0
DeLine	0/			0/0		1/:		2/5		0/0
Eagles	2/	2	7	↓/ 5		8/13	3	6/13		0/0

Ruzek: Dallas Weeks 1-9 - () () () (19G,53N,33G) (46N) (43N,48N) () (31N,37G) (35N,20G,43G) ... Phila. Weeks 12-16 - (36G,38G) (35G) (30N,29G,46G) (21G,19G,20N) (34N,39G)

3/8

6/11 0/1

Zendejas: Weeks 1-8 - (23G,33N) (33N) (35G,35G,44G,20G) (47G,45N,19G) () (40N,42G) (41N,34G) (41N)

DeLine: Weeks 9-11...[48N,43G] [49G]

(34G,45N,32N,46N)

Opponents

Opponents: () (25G) (32G) () (25G,41G,39N,45G,24G) (41G) (28N,42N) (18G) (33N,23G,49G) (34G,35N) (37N,49G) (45N) (47N,38G) (42N,47G) (55N) (39N,45N)

Kickoff Returns	No.	<u>Yds</u>	Avg	<u>Lg</u>	TD
Higgs	16	293	18.3	30	0
H.Williams	14	249	17.8	28	0
Sherman	13	222	17.1	45	0
Edwards	3	23	7.7	11	0
Little	2	14	7.0	12	0
Byars	1	27	27.0	27	0
Eagles	49	828	16.9	45	0
Opponents	60	1307	21.8	93t	1

	USUAL S	TAR	TERS
WR	Ron Johnson (9)	LDE	Reggie White
	Mike Quick (5)	LDT	Mike Pitts
LT	Matt Darwin	RDT	Jerome Brown
LG	Mike Schad	RDE	Clyde Simmons
С	David Alexander	LLB	Seth Joyner
RG	Ron Solt	MLB	Byron Evans
RT	Ron Heller	RLB	Al Harris
TE	Keith Jackson	LCB	Izel Jenkins
WR	Cris Carter	RCB	Eric Allen
QB	Randall Cunningham	SS	Andre Waters
RB	Keith Byars	FS	Wes Hopkins
FB	Anthony Toney		



EG 2D+ D+c

DAT

			nd in NFC East	
Head	l Coa	ich: Bu	ddy Ryan	
S-09	L	20-27	at NY Giants	76,202
S-16	L	21-23	Phoenix	64,396
S-23	W	27-21	at LA Rams	63,644
S-30	L	23-24	Indianapolis	62,067
0-15	W	32-24	Minnesota	66,296
0-21	L	7-13	at Washington	53,567
0-28	W	21-20	at Dallas	62,605
N-04	W	48-20	New England	65,514
N-12	W	28-14	Washington	65,857
N-18	W	24-23	at Atlanta	53,755
N-25	W	31-13	NY Giants	66,706
D-02	L	23-30	at Buffalo	79,320
D-09	L	20-23	at Miami (OT)	67,034
D-16	W	31-0	Green Bay	65,627
D-23	W	17-3	Dallas	63,895
D-29	W	23-21	at Phoenix	31,796
NFC W	/ILD (CARD		
J-05	L	6-20	Washington	65,287

TEAM STATS	EAGLES	OPP
Total First Downs	325	251
Rushing	132	59
Passing	170	169
Penalty	23	23
3rd Down: Made/Att	90/218	68/217
3rd Down Pct.	41.3	31.3
4th Down: Made/Att	9/12	8/18
4th Down Pct.	75.0	44.4
Possession Avg.	33:19	26:41
Total Net Yards	5700	4660
Avg. Per Game	356.3	291.3
Total Plays	1069	948
Avg. Per Play	5.3	4.9
Net Yards Rushing	2556	1169
Avg. Per Game	159.8	73.1
Total Rushes	540	337
Net Yards Passing	3144	3491
Avg. Per Game	196.5	218.2
Sacked/Yards Lost	50/438	45/280
Gross Yards	3582	3771
Att./Completions	479/281	566/273
Completion Pct.	58.7	48.2
Had Intercepted	13	19
Punts/Average	74/40.9	86/40.3
Net Punting Avg.	35.5	34.4
Penalties/Yards	120/981	94/706
Fumbles/Ball Lost	32/15	32/11
Touchdowns	48	33
Rushing	10	9
Passing	34	23
Returns	4	1

Sacks: White 14.0, Simmons 8.0, Joyner 7.5, Small 3.5, Pitts 3.0, Hopkins 2.0, Golic 2.0, J.Brown 1.0, Chapura 1.0, Evans 1.0, Frizzell 1.0, Hoage 1.0 Eagles 45.0, Opponents 50.0

Pro Bowl: DT Jerome Brown, QB Randall Cunningham, TE Keith Jackson, DE Reggie White

Score By Periods	<u>Q1</u>	<u>Q2</u>	<u>Q3</u>	<u>Q4</u>	<u>0T</u>	<u>Pts</u>
Eagles	84	104	67	141	0	396
Opponents	71	81	40	104	3	299

Rushing Cunningham Sherman Toney Sanders Byars Vick Drummond C.Williams Barnett	No. 118 164 132 56 37 16 8 2	Yds 942 685 452 208 141 58 33 20 13	8.0 4.2 3.4 3.7 3.8 3.6 4.1 10.0 6.5	Lg 52t 36 20 39 23 17 9 18	TD 5 1 1 1 0 0 1 1 0 0 0
Feagles McMahon	2	3	1.5 0.3	3 3	0 0
Eagles	540	2556	4.7	52t	10
Opponents	337	1169	3.5	51	9
Receiving	No.	Yds	Avg	<u>Lg</u>	TD
Byars	81	819	10.1	54	3
Kei.Jackson	50	670	13.4	37t	6
C.Williams	37	602	16.3	45t	9
Barnett Sherman	36 23	721 167	20.0 7.3	95t 26	8 3
Shuler	18	190	10.6	25	0
Toney	17	133	7.8	32	3
Quick	9	135	15.0	39	1
Drummond	5	39	7.8	29	0
Sanders	2	20	10.0	12	0
Ken.Jackson	1	43	43.0	43	0
Hargrove	1	34	34.0	34t 9	1
LeBel Eagles	281	9 3582	9.0 12.7	9 95t	<u>0</u> 34
Opponents	273	3771	13.8	78t	23
INTs	No.	Yds	Avg	Lg	TD
Hopkins	<u>140.</u> 5	45	9.0	21	0
Frizzell	3	91	30.3	37	1
Allen	3	37	12.3	35t	1
B.Smith	3	1	0.3	1	0
Evans	1	48	48.0	48	0
White	1 1	33 12	33.0	33 12	0
Golic Joyner	1	9	12.0 9.0	9	0
Hoage	1	0	0.0	0	0
Eagles	19	271	14.3	42	3
Opponents	13	88	6.8	38	0
Punt Returns	Ret	FC	Yds A	vg Lg	TD
R.Harris	16	2		9.4 30	0
Hargrove	12	2	83	5.9 13	0
Edwards	8	7		7.5 13	0
Bellamy	2	0		1.0 22	0
C.Williams	2 40	0 11		0.5 0	<u>0</u>
Eagles	37	19		7.9 30 7.1 68t	1
Opponents		.,	'		•
Opponents					
	No Yds	Avg	Net T	B Lg	В
Punting I	72 3026	<u>Avg</u> 42.0	35.5	3 60	2
Punting I Feagles Eagles	72 3026 74 3026	42.0 40.9	35.5 35.5	3 60 3 60	2
Punting I Feagles Eagles	72 3026	42.0	35.5 35.5	3 60	2

Leading Tacklers: Joyner 132, Evans 112, Simmons 109 J Brown 108 Waters 101 B Smith 91 White 83

Hopkins 77, Sn			,	. , , , , , , , , , , , , , , , , , , ,	c 00,
<u>Passing</u>	Att	Cmp	Yds	Cmp%	Yds/Att
0 . 1	//-	071	0///	F0 0	7 / 5

	Scoring	<u> 1 D</u>	<u>ĸu</u>	<u>Pa</u>	<u>κτ</u>	PAI	<u>F6</u>	<u> ZPt</u>	<u>Pts</u>
	Ruzek	0	0	0	0	45-48	21-29	0	108
	C.Williams	9	0	9	0			0	54
	Barnett	8	0	8	0			0	48
	Kei.Jackson	6	0	6	0			0	36
	Cunningham	5	5	0	0			0	30
	Sherman	4	1	3	0			0	24
	Toney	4	1	3	0			0	24
	Byars	3	0	3	0			0	18
	Allen	1	0	0	1			0	6
	Drummond	1	1	0	0			0	6
	Evans	1	0	0	1			0	6
_	Frizzell	1	0	0	1			0	6
	Hargrove	1	0	1	0			0	6
	Quick	1	0	1	0			0	6
	Sanders	1	1	0	0			0	6
	Simmons	1	0	0	1			0	6
	Vick	1	1	0	0			0	6
	Eagles	48	10	34	4	45-48	21-29	0	396
	Opponents	33	9	23	1	32-33	23-32	0	299

TD Dir Do Di

Scoring

i letu ovats	1-17	20-27	30-37	40-47	JUT
Ruzek	2/2	5/7	9/12	4/7	1/1
Eagles	2/2	5/7	9/12	4/7	1/1
Opponents	0/0	4/4	7/8	10/15	2/5

Ruzek: (37G,29G) () (43G,36N,18G) (22G,49N,44G,31G) (38G,30G,29G,19G) (28N,40N) () (27G,34G) () (46G) (39G) (32G) (39N,53G,33G) (22N,34G,37N) (47N,29G) (44G) **Opp:** (38G,46G) (25G,50G,42G) (48N) (41G) (33G) (51N,48N,41N,50N,33G,39G) (43G,43G, 51N) (39G,49N,44G) () (53G,46G,28G) () (43G, 21G,45G,36N) (24G,34G,39G) (47N) (46G) ()

Kickoff Returns	No.	<u>Yds</u>	Avg	Lg	TD
Hargrove	19	341	17.9	30	0
Sanders	15	299	19.9	37	0
Ken.Jackson	6	125	20.8	30	0
Barnett	4	65	16.3	22	0
R.Harris	1	44	44.0	44	0
Edwards	3	36	12.0	14	0
Vick	2	22	11.0	13	0
Bellamy	1	17	17.0	17	0
Jenkins	1	14	14.0	14	0
Allen	1	2	2.0	2	0
Hager	1	0	0.0	0	0
Eagles	54	965	17.9	44	0
Opponents	74	1408	19.0	40	0

	USUAL STARTERS									
WR	Fred Barnett	LDE	Reggie White							
LT	Ron Heller	LDT	Mike Golic							
LG	Mike Schad	RDT	Jerome Brown							
С	David Alexander	RDE	Clyde Simmons							
RG	Ron Solt	LLB	Seth Joyner							
RT	Reggie Singletary	MLB	Byron Evans							
TE	Keith Jackson	RLB	Jessie Small							
WR	Calvin Williams	LCB	Ben Smith							
QB	Randall Cunningham	RCB	Eric Allen							
RB	Keith Byars	SS	Andre Waters							
FB	Anthony Toney	FS	Wes Hopkins							

Passing	Att	<u>Cmp</u>	Yds	Cmp%	Yds/Att	TD	TD%	Int	Int%	<u>Lg</u>	Sk/Lost	Rat
Cunningham	465	271	3466	58.3	7.45	30	6.5	13	2.8	95t	49/431	91.6
McMahon	9	6	63	66.7	7.00	0	0.0	0	0.0	21	1/7	86.8
Byars	4	4	53	100.0	13.25	4	100.0	0	0.0	18t	0/0	158.3
Feagles	1	0	0	0.0	0.00	0	0.0	0	0.0	0	0/0	39.6
Eagles	479	281	3582	58.7	7.48	34	7.1	13	2.7	95t	50/438	94.5
Opponents	566	273	3771	48.2	6.66	23	4.1	19	3.4	78t	45/280	69.6



02 02 07 01

				rd in NFC East	
	Head	l Coa	ch: Ri	ch Kotite	
	S-01	W	20-3	at Green Bay	58,991
1	S-08	L	10-26	Phoenix	63,818
1	S-15	W	24-0	at Dallas	62,656
1	S-22	W	23-14	Pittsburgh	65,511
1	S-30	L	0-23	at Washington	55,198
1	0-06	L	13-14	at Tampa Bay	41,219
1	0-13	L	6-13	New Orleans	64,224
1	0-27	L	7-23	San Francisco	65,796
1	N-04	W	30-7	NY Giants	65,816
1	N-10	W	32-30	at Cleveland	72,086
1	N-17	W	17-10	Cincinnati	63,189
1	N-24	W	34-14	at Phoenix	37,307
1	D-02	W	13-6	at Houston	62,141
1	D-08	W	19-14	at NY Giants	76,099
	D-15	L	13-25	Dallas	65,854
	D-22	W	24-22	Washington	58,988

TEAM STATS	EAGLES	OPP
Total First Downs	249	206
Rushing	86	53
Passing	142	133
Penalty	21	20
3rd Down: Made/Att	73/223	62/208
3rd Down Pct.	32.7	29.8
4th Down: Made/Att	8/13	2/13
4th Down Pct.	61.5	15.4
Possession Avg.	33:25	26:35
Total Net Yards	4302	3549
Avg. Per Game	268.9	221.8
Total Plays	1004	905
Avg. Per Play	4.3	3.9
Net Yards Rushing	1396	1136
Avg. Per Game	87.3	71.0
Total Rushes	446	383
Net Yards Passing	2906	2413
Avg. Per Game	181.6	150.8
Sacked/Yards Lost	45/263	55/394
Gross Yards	3169	2807
Att./Completions	513/285	467/206
Completion Pct.	55.6	44.1
Had Intercepted	27	26
Punts/Average	88/41.4	86/42.7
Net Punting Avg.	34.0	37.4
Penalties/Yards	111/839	105/881
Fumbles/Ball Lost	34/16	43/22
Touchdowns	29	24
Rushing	8	4
Passing	17	16
Returns	4	4

Rushing	No.	<u>Yds</u>	Avg	<u>Lg</u>	<u>TD</u>
Joseph	135	440	3.3	24	3
Byars	94	383	4.1	28	1
Sherman	106	279	2.6	12	0
Kemp	16	73	4.6	18	0
Sanders	54	122	2.3	16	1
McMahon	22	55	2.5	12	1
Drummond	12	27	2.3	7	2
Ken.Jackson	1	18	18.0	18	0
Goebel	1	2	2.0	2	0
Barnett	1	0	0.0	0	0
Feagles	3	-1	-0.3	11	0
Ryan	1	-2	-2.0	-2	0
Eagles	446	1396	3.1	28	8
Opponents	383	1136	3.0	34	4
Receiving	No.	<u>Yds</u>	<u>Avg</u>	<u>Lg</u>	<u>TD</u>
Barnett	62	948	15.3	75t	4
Byars	62	564	9.1	37	3
Kei.Jackson	48	569	11.9	73t	5
Williams	33	326	9.9	30	3
Green	29	364	12.6	42	0
Sherman	14	59	4.2	11	0
Joseph	10	64	6.4	13	0
Sanders	8	62	7.8	14	0
Shuler	6	91	15.2	21	0
M.Johnson	6	70	11.7	31t	2
Ken.Jackson	4	29	7.3	9	0
Harris	2	28	14.0	22	0
McMahon	1	-5	-5.0	-5	0
Eagles	285	3169	11.1	75t	17
Opponents	206	2807	13.6	75	16
<u>INTs</u>	No.	Yds	<u>Avg</u>	<u>Lg</u>	<u>TD</u>
Hopkins	5	26	5.2	14	0
Allen	5	20	4.0	8	0
Joyner	3	41	13.7	41	0
Miano	3	30	10.0	18	0
0.Smith	2	74	37.0	74t	1
Evans	2	46	23.0	31	0
B.Smith	2	6	3.0	6	0
Booty	1	24	24.0	24	0
Golic	1	13	13.0	13	0
Waters	1	0	0.0	0	0
White	1	0	0.0	0	0
Eagles Opponents	26 27	280 432	10.8 16.0	74t 59	1
Punt Returns	Ret	FC 0	Yds Avg	_	<u>TD</u>
Harris	53	9	416 7.8		0
Eagles Opponents	53 42	9 11	416 7.8 431 10.3		0 1
Punting N	o <u>Yds</u>	<u>Avg</u>	Net <u>TB</u>	<u>Lg</u>	<u>B</u>

<u>Punting</u>	<u>No</u>	<u>Yds</u>	<u>Avg</u>	<u>Net</u>	<u>TB</u>	<u>Lg</u>	<u>B</u>
Feagles	87	3640	41.8	34.0	11	77	
Eagles	88	3640	41.4	34.0	11	77	1
Opponents	86	3670	42.7	37.4	2	65	1

Sacks: White 15.0, Simmons 13.0, Brown 9.0, Joyner 6.5, Golic 2.5, Hopkins 2.0, Pitts 2.0, W.Thomas 2.0, Booty 1.0, Jenkins 1.0, **Eagles 55.0, Opponents 45.0**

<u>Passing</u>	<u>Att</u>	<u>Cmp</u>	<u>Yds</u>	Cmp%	Yds/Att	TD	TD%	<u>Int</u>	Int%	Lg	Sk/Lost	Rat
McMahon	311	187	2239	60.1	7.20	12	3.9	11	3.5	75t	21/128	80.3
Kemp	114	57	546	50.0	4.79	5	4.4	5	4.4	57	12/61	60.1
Goebel	56	30	267	53.6	4.77	0	0.0	6	10.7	26	6/37	27.0
Ryan	26	10	98	38.5	3.77	0	0.0	4	15.4	32	4/21	10.3
Cunningham	4	1	19	25.0	4.8	0	0.0	0	0.0	19	2/16	46.9
Byars	2	0	0	0.0	0.0	0	0.0	1	50.0		0/0	0.0
Eagles	513	285	3169	55.6	6.18	17	3.3	27	5.3	75t	45/263	63.2
Opponents	467	206	2807	44.1	6.01	16	3.4	26	5.6	75	55/394	52.1

Score By Periods		<u>u1</u>	u	Z	Ų3	Ų4	UI		Pts	
Eagles			41	10	19	53	82	0	- 2	285
Opponents			72	7	1	38	63	0	1	244
<u>Scoring</u>	<u>TD</u>	<u>Ru</u>	<u>Pa</u>	Rt		<u>PAT</u>	<u> </u>	G 2	<u>Pt</u>	<u>Pts</u>
Ruzek	0	0	0	0	2'	7-29	28-3	33	0	111
Kei.Jackson	5	0	5	0					0	30
Barnett	4	0	4	0					0	24
Byars	4	1	3	0					0	24
Joseph	3	3	0	0					0	18
Williams	3	0	3	0					0	18
Drummond	2	2	0	0					0	12
M.Johnson	2	0	2	0					0	12
Joyner	2	0	0	2					0	12
McMahan	1	1	0	0					0	6
Senders	1	1	0	0					0	6
Simmons	1	0	0	1					0	6
0.Smith	1	0	0	1					0	6
Eagles	29	8	17	4	2	7-29	28-3	3	0	285
Opponents	24	4	16	4	23	3-24	25-3	3	0	244
		* Ор	pon	ents	re	giste	red o	ne s	afe	ty
						-				

Score By Dorindo

Field Goals

rietu ovats	1-17	20-27	30-37	40-47	<u> 30+</u>
Ruzek	2/2	8/8	9/10	8/10	1/3
Eagles	2/2	8/8	9/10	8/10	1/3
Opponents	0/0	7/7	8/10	6/11	4/5

Ruzek: (376,406) (476,47N) (426,55N) (276,346,206) (] (186,456) (486,416) (37N) (386,366,256) (216,376,246,196) (42N,376) (] (236,296) (466,216,516,366) (376,51N,476) (386) **Opponents:** (216) (526,286,226,426) (] (] (376,356,45N,276) (32N) (366,43N,266) (456,256,506) (] (506) (386) (43N) (426,476) (44N,32N) (506,55N,326,376) (216,476,476,386,49N,356)

Kickoff Returns	No.	Yds	Avg	Lg	TD
Harris	28	473	16.9	33	0
Sanders	10	160	16.0	31	0
Green	5	70	14.0	21	0
Sherman	4	61	15.3	20	0
Eagles	47	764	16.3	33	0
Opponents	60	1146	19.1	51	0

Leading Tacklers: Waters 156, Brown 150, Hopkins 138, Simmons 115, Evans 111, Joyner 110, White 100, Pitts 100, Golic 72, W.Thomas 40

Pro Bowl Selections: CB Eric Allen, DT Jerome Brown, LB Seth Joyner, DE Clyde Simmons, DE Reggie White

	USUAL STARTERS								
WR	Fred Barnett	LDE	Reggie White						
LT	Ron Heller	LDT	Mike Pitts						
LG	Dennis McKnight	RDT	Jerome Brown						
С	David Alexander	RDE	Clyde Simmons						
RG	Ron Solt	LLB	Seth Joyner						
RT	Antone Davis	MLB	Byron Evans						
TE	Keith Jackson	RLB	Jessie Small (8)						
WR	Calvin Williams		William Thomas (7)						
QB	Jim McMahon	LCB	Ben Smith						
RB	Heath Sherman (5)	RCB	Eric Allen						
	James Joseph (3)	SS	Andre Waters						
	Thomas Sanders (3)	FS	Wes Hopkins						
FB	Keith Byars								



			2nd in NFC East	
Head	Co	ach: R	ich Kotite	
S-06	W	15-13	New Orleans	65,513
S-13	W	31-14	at Phoenix	42,533
S-20	W	30-0	Denver	65,833
0-05	W	31-7	Dallas	66,572
0-11	L	17-24	at Kansas City	76,626
0-18	L	12-16	at Washington	56,380
0-25	W	7-3	Phoenix	64,676
N-01	L	10-20	at Dallas	65,012
N-08	W	31-10	L.A. Raiders	65,388
N-15	L	24-27	at Green Bay (Mil)	52,689
N-22	W	47-34	at NY Giants	68,153
N-29	L	14-20	at San Francisco	64,374
D-06	W	28-17	Minnesota	65,280
D-13	W	20-17	at Seattle (OT)	47,492
D-20	W	17-13	Washington	65,841
D-27	W	20-10	NY Giants	64,266
NFC W	/ILD C	CARD		
J-03	W	36-20	at New Orleans	68,893
NFC D	IVISIO	NAL PL	AY0FF	
J-10	L	10-34	at Dallas	63,721

J-10 L 10-34	at Dattas	03,721		
TEAM STATS	EAGLES	OPP		
Total First Downs	292	242		
Rushing	138	73		
Passing	138	146		
Penalty	16	23		
3rd Down: Made/Att	80/208	74/222		
3rd Down Pct.	38.5	33.3		
4th Down: Made/Att	7/14	13/20		
4th Down Pct.	50.0	65.0		
Possession Avg.	31:47	28:13		
Total Net Yards	4980	4402		
Avg. Per Game	311.3	275.1		
Total Plays	1009	959		
Avg. Per Play	4.9	4.6		
Net Yards Rushing	2388	1481		
Avg. Per Game	149.3	92.6		
Total Rushes	516	386		
Net Yards Passing	2592	2921		
Avg. Per Game	162.0	182.6		
Sacked/Yards Lost	64/462	55/395		
Gross Yards	3054	3316		
Att./Completions	429/255	517/263		
Completion Pct.	59.4	50.9		
Had Intercepted	13	24		
Punts/Average	82/42.2 36.9	85/41.5 34.3		
Net Punting Avg.	36.9 101/807	34.3 86/683		
Penalties/Yards Fumbles/Ball Lost	25/15	27/13		
Touchdowns	23/13	27/13		
Rushing	19	4		
Passing	20	20		
Returns	5	20		
rectariis	5	2		

Rushing Walker Sherman Cunningham Byars McMahon Sikahema Barnett	No. 267 112 87 41 6 2	Yds 1070 583 549 176 23 2 -15	Avg 4.0 5.2 6.3 4.3 3.8 1.0 -15.0	Lg 38 34 30 23 11 1	TD 8 5 5 1 0 0
Eagles	516	2388	4.6	38	19
Opponents	386	1481	3.8	51	4
Receiving Barnett Byars	No. 67 56	<u>Yds</u> 1083 503	Avg 16.2 9.0	<u>Lg</u> 71t 46	TD 6 2
C.Williams	42	598	14.2	49t	7
Walker	38	278	7.3	41	2
Sherman	18	219	12.2	75t	1
Sikahema	13	142	10.9	22	0
Green	8	105	13.1	21	0
Beach	8	75	9.4	16	2
F.Dixon	3	36	12.0	19	0
M.Johnson	2	16	8.0	13	0
Eagles Opponents	255 263	3054 3316	12.0 12.6	75t 74t	20 20

INTs	No.	Yds	Avg	1	Lg	TD
Joyner	4	88	22.0)	43t	2
Evans	4	76	19.0)	43	0
Allen	4	49	12.3	3	36	0
Booty	3	22	7.3	3	22	0
Hopkins	3	6	2.0)	4	0
W.Thomas	2	4	2.0)	4	0
Miano	1	39	39.0)	39	0
Waters	1	23	23.0)	23	0
McMillian	1	0	0.0)	0	0
0.Smith	1	0	0.0)	0	0
Eagles	24	307	12.8	3	49	2
Opponents	13	77	5.9)	30	0
Punt Returns	Ret	FC	Yds	Avg	Lg	TD
Sikahema	40	10	503	12.6	87t	1
Sydner	7	5	52	7.4	17	0

Opponents		36	20	295	8.2	47	0
<u>Punting</u>	No	<u>Yds</u>	Avg	Net	<u>TB</u>	<u>Lg</u>	<u>B</u>
Feagles	82	3459	42.2	36.9	7	68	0
Eagles	82	3459	42.2	36.9	7	68	0
Onnonents	85	3531	415	34.3	3	66	1

15

555

11.8

87t 1

Eagles

Kickoff Returns	No.	Yds	Avg	Lg	TD
Sikahema	26	528	20.3	41	0
Sydner	17	368	21.6	45	0
Walker	3	69	23.0	34	0
Booty	1	11	11.0	11	0
Brooks	1	11	11.0	11	0
Eagles	48	987	20.6	45	0
Opponents	53	1027	19.4	92t	1

Score By Periods	Q1	Q2	Q3	Q4	<u>0T</u>	Pts
Eagles	45	109	89	108	3	354
Opponents	47	87	30	81	0	245

<u>Scoring</u>	<u>TD</u>	<u>Ru</u>	<u>Pa</u>	Rt	PAT	FG	2Pt	Pts
Ruzek	0	0	0	0	40-44	16-25	0	88
Walker	10	8	2	0			0	60
C.Williams	7	0	7	0			0	42
Barnett	6	0	6	0			0	36
Sherman	6	5	1	0			0	36
Cunningham	5	5	0	0			0	30
Byars	3	1	2	0			0	18
Beach	2	0	2	0			0	12
Joyner	2	0	0	2			0	12
Rose	1	0	0	1			0	6
Sikahema	1	0	0	1			0	6
White	1	0	0	1			0	6
Team (safety)	0	0	0	0			0	2
Eagles	44	19	20	5	40-44	16-25	0	354
Opponents	26	4	20	2	26-26	21-32	0	245

Field Goals	<u>1-19</u>	20-29	<u>30-39</u>	40-49	50+
Ruzek	2/2	3/3	4/6	6/13	1/1
Eagles	2/2	3/3	4/6	6/13	1/1
Opponents	1/1	8/10	8/11	4/10	0/0

Ruzek: (18G) (33G) (50G,27G,35G) (40G) (49G,39N,43B) (39G) (46N,42N) (18G) (24G) (34G) () () (40N) (42G,34B,44G) (45N,47N,23G) (40B,45G,46G) **Opponents:** (39G,31G,41N) (48N) (49N,33N) (48N) (20G) (32N,18G,21G,28G) (24N,34G) (42N,38N,35G,48G) (22G)

(31G,41G) (35G,44G) (22G,28N,28G) (42N,32G) (39G)

Sacks: Simmons 19.0, White 14.0, Harmon 7.5, Joyner 7.0, Pitts 4.0, Golic 2.0, W.Thomas 1.5,

Eagles 55.0, Opponents 64.0

Leading Tacklers: Evans 175, Miano 125, Joyner 121, Hopkins 102, Booty 97, Simmons 96, W.Thomas 94, Golic 94, White 81, Allen 72.

Pro Bowl Selections: CB Eric Allen, WR Fred Barnett, DE Clyde Simmons, DE Reggie White

	USUAL S	TART	ERS
WR	Fred Barnett	LDE	Reggie White
LT	Ron Heller	LDT	Andy Harmon
LG	Mike Schad	RDT	Mike Golic
С	David Alexander	RDE	Clyde Simmons
RG	Eric Floyd	LLB	Seth Joyner
RT	Antone Davis	MLB	Byron Evans
TE	Keith Byars (8)	RLB	William Thomas
	Pat Beach (7)	LCB	Izel Jenkins (6)
WR	Calvin Williams		John Booty (6)
QB	Randall Cunningham	RCB	Eric Allen
RB	Herschel Walker	SS	Rich Miano
FB	Heath Sherman (7)	FS	Wes Hopkins (10)
	Keith Byars (7)		Andre Waters (6)

Passing	Att	Cmp	Yds	Cmp%	Yds/Att	TD	TD%	<u>Int</u>	Int%	Lg	Sk/Lost	Rat
Cunningham	384	233	2775	60.7	7.23	19	4.9	11	2.9	75t	60/437	87.3
McMahon	43	22	279	51.2	6.49	1	2.3	2	4.7	42t	4/25	60.1
Byars	1	0	0	0.0	0.0	0	0.0	0	0.0		0/0	39.6
Walker	1	0	0	0.0	0.0	0	0.0	0	0.0		0/0	39.6
Eagles Opponents	429 517	255 263	3054 3316	59.4 50.9	7.12 6.41	20 20	4.7 3.9	13 24	3.0 4.6	75t 74t	64/462 56/395	84.2 64.8



S-05	W	23-17	Phoenix	59,831
S-12	W	20-17	at Green Bay	59,061
S-19	W	34-31	Washington	65,435
0-03	W	35-30	at NY Jets	72,593
0-10	L	6-17	Chicago	63,601
0-17	L	10-21	at NY Giants	76,050
0-31	L	10-23	Dallas	61,912
N-07	L	3-16	at Phoenix	46,663
N-14	L	14-19	Miami	64,213
N-21	L	3-7	NY Giants	62,928
N-28	W	17-14	at Washington	46,663
D-06	L	17-23	at Dallas	64,521
D-12	L	7-10	Buffalo	60,769
D-19	W	20-10	at Indianapolis	44,952
D-26	W	37-26	New Orleans	50,085
J-03	W	37-34	at San Francisco (OT)	61,653
	S-05 S-12 S-19 0-03 0-10 0-17 0-31 N-07 N-14 N-21 N-28 D-06 D-12 D-19 D-26	S-05 W S-12 W S-19 W 0-03 W 0-10 L 0-17 L 0-31 L N-07 L N-14 L N-21 L N-28 W D-06 L D-12 L D-19 W D-26 W	Head Coach: Ric S-05 W 23-17 S-12 W 20-17 S-19 W 34-31 0-03 W 35-30 0-10 L 6-17 0-17 L 10-21 0-31 L 10-23 N-07 L 3-16 N-14 L 14-19 N-21 L 3-7 N-28 W 17-14 D-06 L 17-23 D-12 L 7-10 D-19 W 20-10 D-26 W 37-26	S-12 W 20-17 at Green Bay S-19 W 34-31 Washington 0-03 W 35-30 at NY Jets 0-10 L 6-17 Chicago 0-17 L 10-21 at NY Giants 0-31 L 10-23 Dallas N-07 L 3-16 at Phoenix N-14 L 14-19 Miami N-21 L 3-7 NY Giants N-28 W 17-14 at Washington D-06 L 17-23 at Dallas D-12 L 7-10 Buffalo D-19 W 20-10 at Indianapolis D-26 W 37-26 New Orleans

TEAM STATS	EAGLES	<u>0PP</u>
Total First Downs	303	271
Rushing	104	91
Passing	184	155
Penalty	15	25
3rd Down: Made/Att	92/224	66/205
3rd Down Pct.	41.1	32.2
4th Down: Made/Att	7/16	15/20
4th Down Pct.	43.8	75.0
Possession Avg.	31:00	29:00
Total Net Yards	4922	5019
Avg. Per Game	307.6	313.7
Total Plays	1054	966
Avg. Per Play	4.7	5.2
Net Yards Rushing	1761	2080
Avg. Per Game	110.1	130.0
Total Rushes	456	467
Net Yards Passing	3161	2939
Avg. Per Game	197.6	183.7
Sacked/Yards Lost	42/302	36/214
Gross Yards	3463	3153
Att./Completions	556/328	463/251
Completion Pct.	59.0	54.2
Had Intercepted	13	20
Punts/Average	83/40.0	75/41.8
Net Punting Avg.	35.3	36.2
Penalties/Yards	101/770	85/610
Fumbles/Ball Lost	32/21	33/15
Touchdowns	35	35
Rushing	7	11
Passing	23	22
Returns	5	2

Score By Periods	<u>Q1</u>	<u>Q2</u>	<u>Q3</u>	Q4	<u>0T</u>	Pts
Eagles	36	101	56	97	3	293
Opponents	65	94	55	101	0	315

Rushing	No.	<u>Yds</u>	Avg	Lg	TD
Walker	174	746	4.3	35	1
Sherman	115	406	3.5	19	2
Hebron	84	297	3.5	33	3
Joseph	39	140	3.6	12	0
Cunningham	18	110	6.1	26	1
Brister	20	39	2.0	13	0
O'Brien	4	17	4.3	11	0
Feagles	2	6	3.0	6	0
Eagles	456	1761	3.9	35	7
Opponents	467	2080	4.5	85t	11
Receiving	No.	Yds	Avg	Lg	TD
Walker	75	610	8.1	55	3
C.Williams	60	725	12.1	80t	10
Bavaro	43	481	11.2	27	6
Bailey	41	545	13.3	58	1
Joseph	29	291	10.0	48	1
Barnett	17	170	10.0	21	0
Young	14	186	13.3	49t	2
Lofton	13	167	12.8	32	0
Sherman	12	78	6.5	21	0
Hebron	11	82	7.5	12	0
M.Johnson	10	81	8.1	17	0
Sydner	2	42	21.0	31	0
Lawrence	1	5	5.0	5	0
	328	3463	10.6	80t	23
Eagles	320	0400			

<u>INTs</u>	No.	Yds	Avg	<u>Lg</u>	T
Allen	6	201	33.5	94t	
Miano	4	26	6.5	16	
W.Thomas	2	39	19.5	21	
McMillian	2	25	12.5	17	
Hager	1	19	19.0	19	
Evans	1	8	8.0	8	
Joyner	1	6	6.0	6	
Hopkins	1	0	0.0	0	
Simmons	1	0	0.0	0	
0.Smith	1	0	0.0	0	
Eagles	20	324	16.2	94t	_
Opponents	13	107	8.2	41	

Kickoff Returns	<u>No.</u>	<u>Yds</u>	Avg	Lg	<u>TD</u>
Sikahema	30	579	19.3	35	0
Walker	11	184	16.7	30	0
Sydner	9	158	17.6	36	0
Hebron	3	35	11.7	18	0
M.Johnson	1	7	7.0	7	0
0.Smith	0	24	-	24	0
Eagles	54	987	18.3	36	0
Opponents	53	1133	21.4	60	0

Leading Tacklers: Joyner 113, Evans 109, W.Thomas 107, Miano 104, Simmons 98, Hopkins 94, Harmon 89, Hager 78, Allen 64, Waters 64.

Sacks: Harmon 11.5, W.Thomas 6.5, Simmons 5.0, Millard 4.0, Flores 3.0, Allen 2.0, Joyner 2.0, Hager 1.0, Perry 1.0, Eagles 36.0, Opponents 42.0

ushing	<u>No.</u>	<u>Yds</u>	Avg	Lg	<u>TD</u>	<u>Scoring</u>	<u>TD</u>	<u>Ru</u>	<u>Pa</u>	Rt	PAT	<u>FG</u>	2Pt	<u>Pts</u>
/alker	174	746	4.3	35	1	C.Williams	10	0	10	0			0	60
herman	115	406	3.5	19	2	Bahr	0	0	0	0	18-19	8-13	0	42
lebron	84	297	3.5	33	3	Ruzek	0	0	0	0	13-16	8-10	0	37
oseph	39	140	3.6	12	0	Bavaro	6	0	6	0			0	36
unningham	18	110	6.1	26	1	Allen	4	0	0	4			0	24
rister	20	39	2.0	13	0	Walker	4	1	3	0			0	24
'Brien	4	17	4.3	11	0	Hebron	3	3	0	0			0	18
eagles	2	6	3.0	6	0	Sherman	2	2	0	0			0	12
agles	456	1761	3.9	35	7	Young	2	0	2	0			0	12
pponents	467	2080	4.5	85t	11	Bailey	1	0	1	0			0	6
						Cunningham	1	1	0	0			0	6
eceiving	No.	Yds	Avg	<u>Lg</u>	TD	Evans	1	0	0	1			0	6
/alker	75	610	8.1	55	3	Joseph	1	0	1	0			0	6
.Williams	60	725	12.1	80t	10	Flores (safety)	0	0	0	0			0	2
lavaro	43	481	11.2	27	6	Team (safety)	0	0	0	0			0	2
ailey	41	545	13.3	58	1	Eagles	35	7	23	5	31-35	16-23	0	293
oseph	29	291	10.0	48	1	Opponents	35	11	22	2	34-35	23-34	0	315
arnett	17	170	10.0	21	0		4	' Ор	pone	ents	registe	red one	safe	ety
oung	14	186	13.3	49t	2	Field Goals	1-1	9	20-	29	30-39	40-	49	50+
ofton	13	167	12.8	32	0	Bahr	0/	0		4/6	2/2	2 2	/5	0/0
herman	12	78	6.5	21	0	Ruzek	0/	0	7	4/4	3/5	5 1	/1	0/0
lebron	11	82	7.5	12	0	Eagles	0/	0	8/	10	5/7	7 3	/6	0/0
1 Inhasan	10	81	8.1	17	n	Opponents	1/	1	8	3/9	8/11	5/	10	1/3

Ruzek: (32N) (31N,27G,30G) () () () () () () () () () () (21G,25G) (46G) (34G,32G,28G)

Bahr: () () (27G,42G) () () (48G) (33G) (27G,27N) (47N) (35G) (22G) (25G,44N) (21N,45N) () () ()

Opponents: (24G) (23G) (38G) () (37G) () (35G,23G,40G) (23G,20G,29G,47N,40N) (46G,45G) (52N,34N,45N) (35N) (23G,19G,47G) (42N,29N,51N,34G) (39G) [41G,56G,35G,37G] [30G,47N,29G,32N]

<u>Punting</u>	No	Yds	Avg	Net	TB	Lg	В
Feagles	83	3323	40.0	35.3	4	60	0
Eagles	83	3323	40.0	35.3	4	60	0
Opponents	75	3137	41.8	36.2	7	59	0

Punt Returns	Ret	<u>FC</u>	<u>Yds</u>	Avg	Lg	<u>TD</u>
Sikahema	33	20	275	8.3	25	0
0.Smith	0	0	9	-	9	0
Eagles	33	20	284	8.6	25	0
Opponents	35	19	311	8.9	83t	1

	USUAL S	TART	ERS
WR	Victor Bailey	LDE	Mike Flores
LT	Broderick Thompson	LDT	Andy Harmon
LG	Mike Schad	RDT	William Perry
С	David Alexander	RDE	Clyde Simmons
RG	Lester Holmes (6)	LLB	Seth Joyner
	Ron Hallstrom (6)	MLB	Byron Evans
RT	Antone Davis	RLB	William Thomas
TE	Mark Bavaro	LCB	Mark McMillian
WR	Calvin Williams	RCB	Eric Allen
QB	Bubby Brister (8)	SS	Andre Waters (8)
	Randall Cunningham (4)		Wes Hopkins (6)
	Ken O'Brien (4)	FS	Rich Miano
RB	Herschel Walker		
FB	Heath Sherman (6)		
	James Joseph (5)		

Passing	Att	<u>Cmp</u>	Yds	Cmp%	Yds/Att	TD	TD%	Int	Int%	Lg	Sk/Lost	Rat
Brister	309	181	1905	58.6	6.17	14	4.5	5	1.6	58	19/148	84.9
O'Brien	137	71	708	51.8	5.17	4	2.9	3	2.2	41	15/116	67.4
Cunningham	110	76	850	69.1	7.73	5	4.5	5	4.5	80t	7/33	88.1
Walker	0	0	0			0		0			1/5	
Eagles	556	328	3463	59.0	6.23	23	4.1	13	2.3	80t	42/302	81.2
Opponents	463	251	3153	54.2	6.81	22	4.8	20	4.3	69	36/214	73.5

Pro Bowl Selections: CB Eric Allen, LB Seth Joyner



			h in NFC East ch Kotite	
S-04	L	23-28	at NY Giants	76,130
S-12	W	30-22	Chicago	64,890
S-18	W	13-7	Green Bay	63,922
0-02	W	40-8	at San Francisco	64,843
0-09	W	21-17	Washington	63,947
0-16	L	13-24	at Dallas	64,703
0-24	W	21-6	Houston	65,233
0-30	W	31-29	at Washington	53,530
N-06	W	17- 7	Arizona	64,952
N-13	L	7-26	Cleveland	65,233
N-20	L	6-12	at Arizona	62,779
N-27	L	21-28	at Atlanta	60,008
D-04	L	19-31	Dallas	65,974
D-11	L	3-14	at Pittsburgh	55,474
D-18	L	13-16	NY Giants	64,540
D-24	L	30-33	at Cincinnati	39,923

TEAM STATS Total First Downs Rushing Passing	EAGLES 293 103 168	<u>OPP</u> 275 94 151
Penalty	22	30
3rd Down: Made/Att	101/243	78/214
3rd Down Pct.	41.6	36.4
4th Down: Made/Att	6/17	4/9
4th Down Pct.	35.3	44.4
Possession Avg.	30:47	29:13
Total Net Yards	5125	4710
Avg. Per Game	320.3	294.4
Total Plays	1046	981
Avg. Per Play	4.9	4.8
Net Yards Rushing	1761	1616
Avg. Per Game	110.1	101.0
Total Rushes	432	449
Net Yards Passing	3364	3094
Avg. Per Game	210.3	193.4
Sacked/Yards Lost	48/372	42/265
Gross Yards	3736	3359
Att./Completions	566/316	490/251
Completion Pct.	55.8	51.2
Had Intercepted	14	21
Punts/Average	92/40.5	90/39.7
Net Punting Avg.	92/35.4	90/32.8
Penalties/Yards	138/1107	98/844
Fumbles/Ball Lost	23/12	29/14
Touchdowns	35	33
Rushing	14	11
Passing	18	20
Returns	3	2

Leading Tacklers: Zordich 130, W.Thomas 126, G.Jackson 119, Harmon 100, Romanowski 96, Evans 82, Allen 68, Perry 66, Fuller 63, Hager 60.

Sacks: Fuller 9.5, Harmon 9.0, W.Thomas 6.0, Grossman 5.5, Flores 3.0, Romanowski 2.5, Townsend 2.0, Hager 1.0, Jeter 1.0, Smith 1.0, Zordich 1.0, Evans 0.5, Eagles 42.0, Opponents 48.0

Pro Bowl Selections: CB Eric Allen, DE William Fuller

Rushing	No.	<u>Yds</u>	Avg	Lg	<u>TD</u>
Walker	113	528	4.7	91t	5
Garner	109	399	3.7	28t	3
Hebron	82	325	4.0	19	2
Cunningham	65	288	4.4	22	3
Joseph	60	203	3.4	34t	1
C.Williams	2	11	5.5	6	0
Brister	1	7	7.0	7	0
Eagles	432	1761	4.1	91t	14
Opponents	449	1616	3.6	33	11
Dessiring	Na	Vda	Arra	1	TD
Receiving Barnett	<u>No.</u> 78	<u>Yds</u> 1127	<u>Avg</u> 14.4	<u>Lg</u> 54	TD
	78 58	813	14.4	53	5
C.Williams					3
Walker	50	500	10.0	93	2
Joseph	43	344	8.0	35t	2
M.Johnson	21	204	9.7	22	2
Bailey	20	311	15.6	61	1
Hebron	18	137	7.6	29	0
Bavaro	17	215	12.6	27t	3
Garner	8	74	9.3	28	0
Alexander	2	1	0.5	1	0
Sydner	1	10	10.0	10	0
Eagles	316	3736	11.8	93	18
Opponents	251	3359	13.4	85t	20
<u>INTs</u>	No.	Yds	Avg	Lg	TD

INTs	No.	Yds	Avg	<u>Lg</u>	TD
G.Jackson	6	86	14.3	55t	1
Zordich	4	39	9.8	18t	1
Allen	3	61	20.3	33	0
Romanowski	2	8	4.0	8	0
McMillian	2	2	1.0	5	0
W.Thomas	1	7	7.0	7	0
Evans	1	6	6.0	6	0
Hager	1	0	0.0	0	0
Harmon	1	0	0.0	0	0
Eagles	21	209	10.0	55t	2
Opponents	14	206	14.7	94t	1

Kickoff Returns	No.	<u>Yds</u>	<u>Avg</u>	<u>Lg</u>	<u>TD</u>
Walker	21	581	27.7	94t	1
Hebron	21	443	21.1	33	0
Sydner	20	392	19.6	34	0
0.Smith	1	14	14.0	14	0
Joseph	1	11	11.0	11	0
M.Johnson	1	0	0.0	0	0
O'Neal	1	0	0.0	0	0
Zordich	1	0	0.0	0	0
Eagles	67	1441	21.5	94t	1
Opponents	64	1425	22.3	68	0

Punt Returns	Ret	FC	Yds	Avg	Lg	TD
Sydner	40	17	381	9.5	49	0
O'Neal	1	0	0	0.0	0	0
Bailey	0	1	0	-	-	0
Eagles	41	18	381	9.3	49	0
Opponents	47	17	286	6.1	68t	1

Eagles	566	316	3736	55.8	
Brister	76	51	507	67.1	
Cunnigham	490	265	3229	54.1	

Score By Periods	<u>Q1</u>	Q2	<u>Q3</u>	<u>Q4</u>	<u>0T</u>	Pts
Eagles	48	106	81	73	0	308
Opponents	65	73	65	105	0	308

<u>Scoring</u>	<u>TD</u>	Ru	Pa	Rt	PAT	FG	2Pt	Pts
Murray	0	0	0	0	33-33	21-25	0	96
Walker	8	5	2	1			0	48
Barnett	5	0	5	0			0	30
Bavaro	3	0	3	0			0	18
Cunnigham	3	3	0	0			0	18
Garner	3	3	0	0			0	18
Joseph	3	1	2	0			0	18
C.Williams	3	0	3	0			0	18
Hebron	2	2	0	0			0	12
M.Johnson	2	0	2	0			0	12
Bailey	1	0	1	0			0	6
G.Jackson	1	0	0	1			0	6
Zordich	1	0	0	1			0	6
Fuller (safety)	0	0	0	0			0	2
Eagles	35	14	18	3	33-33	21-25	0	308
Opponents	35	11	20	2	27-28	25-26	4	308

2-Pt. Conversions: Eagles 0-2, Opp. 4-5

Field Goals	<u>1-19</u>	<u> 20-29</u>	<u>30-39</u>	<u>40-49</u>	<u>50+</u>
Murray	1/1	8/8	10/10	2/6	0/0
Eagles	1/1	8/8	10/10	2/6	0/0
Opponents	3/3	9/9	5/5	5/5	3/4

Murray: (21G,39G,36G) (41G,29G,33G) (26G,26G) (36G) () () () (49N,42N,30G) (42N,36G) () (26G,30G) () (22G,19G) (21G) (32G,42G,44N) (36G,23G,35G)

Opponents: () () () (47G) (37G) (21G,24G) (54G,23G,40G) (52N) (35G,41G,22G,36G) (24G,24G,24G,39G) (50G,40G) - (19G) () (47G,19G,18G) (28G,36G,22G,54G)

No	<u>Yds</u>	Avg	<u>Net</u>	<u>TB</u>	Lg	B
66	2696	40.8	36.3	7	67	0
25	951	38.0	31.3	2	57	0
1	80	80.0	80.0	0	80	0
92	3727	40.5	35.4	9	80	0
90	3570	39.7	32.8	12	60	0
	66 25 1 92	66 2696 25 951 1 80 92 3727	66 2696 40.8 25 951 38.0 1 80 80.0 92 3727 40.5	66 2696 40.8 36.3 25 951 38.0 31.3 1 80 80.0 80.0 92 3727 40.5 35.4	66 2696 40.8 36.3 7 25 951 38.0 31.3 2 1 80 80.0 80.0 0 92 3727 40.5 35.4 9	66 2696 40.8 36.3 7 67 25 951 38.0 31.3 2 57 1 80 80.0 80.0 0 80 92 3727 40.5 35.4 9 80

	USUAL S	TAR'	TERS
WR	Fred Barnett	LDE	William Fuller
LT	Bernard Williams	LDT	Andy Harmon
LG	Antone Davis	RDT	William Perry
С	David Alexander	RDE	Greg Townsend
RG	Lester Holmes	LLB	Bill Romanowski
RT	Broderick Thompson	MLB	Byron Evans
TE	Mark Bavaro (11)	RLB	William Thomas
	Maurice Johnson (10)	LCB	Mark McMillian
WR	Calvin Williams	RCB	Eric Allen
QB	Randall Cunningham	SS	Michael Zordich
RB	Hershel Walker	FS	Greg Jackson
RB	Charlie Garner (8)		
	James Joseph (4)		

Passing	Att	Cmp	Yds	Cmp%	Yds/Att	TD	TD%	Int	Int%	Lg	Sk/Lost	Rat	
Cunnigham	490	265	3229	54.1	6.59	16	3.3	13	2.7	93	43/333	74.4	
Brister	76	51	507	67.1	6.67	2	2.6	1	1.3	53	5/39	89.1	
Eagles	566	316	3736	55.8	6.60	18	3.2	14	2.5	93	48/372	76.4	
Opponents	490	251	3359	51.2	6.86	20	4.1	21	4.3	85t	42/265	69.1	



			nd in NFC East	
Head	l Coa	ich: Ra	y Rhodes	
S-03	L	6-21	Tampa Bay	66,266
S-10	W	31-19	at Arizona	45,004
S-17	L	21-27	San Diego	63,081
S-24	L	17-48	at Oakland	48,875
0-01	W	15-10	at New Orleans	43,938
0-08	W	37-34	Washington (OT)	65,498
0-15	W	17-14	at NY Giants	74,252
0-29	W	20-9	St. Louis	62,172
N-06	L	12-34	at Dallas	64,876
N-12	W	31-13	Denver	60,842
N-19	W	28-19	NY Giants	63,562
N-26	W	14-7	at Washington	50,539
D-03	L	14-26	at Seattle	39,893
D-10	W	20-17	Dallas	66,198
D-17	W	21-20	Arizona	62,076
D 2-	L	14-20	at Chicago	52,391
NFC W				
D-30	W	58-37		66,492
		NAL PL		// 054
J-07	L	11-30	at Dallas	64,371

TEAM STATS	EAGLES	<u>0PP</u>
Total First Downs	290	281
Rushing	126	102
Passing	145	154
Penalty	19	25
3rd Down: Made/Att	89/233	84/220
3rd Down Pct.	38.2	38.2
4th Down: Made/Att	10/17	12/17
4th Down Pct.	58.8	70.6
Possession Avg.	30:26	29:34
Total Net Yards	4807	4638
Avg. Per Game	300.4	289.9
Total Plays	1050	1013
Avg. Per Play	4.6	4.6
Net Yards Rushing	2121	1822
Avg. Per Game	132.6	113.9
Total Rushes	508	466
Net Yards Passing	2686	2816
Avg. Per Game	167.9	176.0
Sacked/Yards Lost	46/245	48/305
Gross Yards	2931	3121
Att./Completions	496/284	499/268
Completion Pct.	57.3	53.7
Had Intercepted	19	19
Punts/Average	86/42.8	74/41.3
Net Punting Avg.	86/33.7	74/35.2
Penalties/Yards	112/838	87/727
Fumbles/Ball Lost	31/17	30/19
Touchdowns	36	39
Rushing	19	14
Passing	11	14
Returns	6	8

Pro Bowl Selections: DE William Fuller, LB William Thomas, RB Ricky Watters

Score By Periods	<u>Q1</u>	<u>Q2</u>	<u>Q3</u>	<u>Q4</u>	<u>0T</u>	<u>Pts</u>
Eagles	83	99	55	78	3	318
Opponents	71	101	59	107	3	338

	M.	V.I.		1.	TD
Rushing	No.	Yds	Avg	Lg	TD
Watters	337	1273	3.8	57	11
Garner	108	588	5.4	55t	6 1
Peete	32 21	147 98	4.6 4.7	18 20	0
Cunningham Turner	21	70 9	4.7	12	0
Witherspoon	2	7	3.5	5	0
McCrary	3	1	0.3	1t	1
Hutton	1	0	0.0	0	0
Saxon	1	0	0.0	0	0
C.Williams	1	-2	-2.0	-2	0
Eagles	508	2121	4.2	57	19
Opponents	466	1822	3.9	44t	14
Dessiring	Ma	Vda	Aum	1	TD
Receiving C. Williams	<u>No.</u> 63	<u>Yds</u> 768	<u>Avg</u> 12.2	<u>Lg</u> 37t	<u>TD</u> 2
Watters	62	434	7.0	37t 24	1
Barnett	62 48	585	12.2	33	5
Carpenter	29	318	11.0	33 29	0
West	20	190	9.5	26	1
Martin	17	206	12.1	22	0
Garner	10	61	6.1	29	0
McCrary	9	60	6.7	11	0
Monk	6	114	19.0	36	0
J. Johnson	6	37	6.2	9	0
R. Johnson	5	68	13.6	33	2
Jones	5	61	12.2	17	0
Turner	4	29	7.3	11	0
Eagles	284	2931	10.3	37t	11
Opponents	268	3121	11.6	64t	14
		3121			
<u>INTs</u>	<u>No.</u>	3121 <u>Yds</u>	<u>Avg</u>	<u>Lg</u>	<u>TD</u>
INTs Thomas	No. 7	3121 <u>Yds</u> 104	<u>Avg</u> 14.9	<u>Lg</u> 37t	<u>TD</u>
INTs Thomas McMillian	No. 7 3	3121 <u>Yds</u> 104 27	Avg 14.9 9.0	Lg 37t 19	TD 1 0
INTs Thomas McMillian Taylor	No. 7 3 2	3121 <u>Yds</u> 104 27 52	Avg 14.9 9.0 26.0	Lg 37t 19 35	TD 1 0 0
INTs Thomas McMillian Taylor Romanowski	No. 7 3 2 2	3121 <u>Yds</u> 104 27 52 5	Avg 14.9 9.0 26.0 2.5	Lg 37t 19 35 7	TD 1 0 0
INTs Thomas McMillian Taylor Romanowski Gouveia	No. 7 3 2 2 1	3121 <u>Yds</u> 104 27 52 5 20	Avg 14.9 9.0 26.0 2.5 20.0	Lg 37t 19 35 7 20	TD 1 0 0 0 0 0
INTs Thomas McMillian Taylor Romanowski Gouveia Jackson	No. 7 3 2 2 1 1	Yds 104 27 52 5 20 18	Avg 14.9 9.0 26.0 2.5 20.0 18.0	Lg 37t 19 35 7 20 18	TD 1 0 0 0 0 0 0 0
INTs Thomas McMillian Taylor Romanowski Gouveia Jackson Zordich	No. 7 3 2 2 1 1 1 1	Yds 104 27 52 5 20 18 10	Avg 14.9 9.0 26.0 2.5 20.0 18.0 10.0	Lg 37t 19 35 7 20 18	TD 1 0 0 0 0 0 0 0 0 0
INTs Thomas McMillian Taylor Romanowski Gouveia Jackson Zordich Frazier	No. 7 3 2 2 1 1 1 1 1 1	Yds 104 27 52 5 20 18 10 3	Avg 14.9 9.0 26.0 2.5 20.0 18.0 10.0 3.0	Lg 37t 19 35 7 20 18 10 3	TD 1 0 0 0 0 0 0 0 0 0 0 0
INTs Thomas McMillian Taylor Romanowski Gouveia Jackson Zordich Frazier Wilburn	No. 7 3 2 2 1 1 1 1 1 1 1 1	3121 <u>Yds</u> 104 27 52 5 20 18 10 3 0	Avg 14.9 9.0 26.0 2.5 20.0 18.0 10.0 3.0 0.0	Lg 37t 19 35 7 20 18 10 3	TD 1 0 0 0 0 0 0 0 0 0 0 0 0 0 0
INTs Thomas McMillian Taylor Romanowski Gouveia Jackson Zordich Frazier Wilburn Eagles	No. 7 3 2 2 1 1 1 1 1 1	Yds 104 27 52 5 20 18 10 3	Avg 14.9 9.0 26.0 2.5 20.0 18.0 10.0 3.0	Lg 37t 19 35 7 20 18 10 3	TD 1 0 0 0 0 0 0 0 0 0 0 0
INTs Thomas McMillian Taylor Romanowski Gouveia Jackson Zordich Frazier Wilburn Eagles Opponents	No. 7 3 2 2 1 1 1 1 1 1 1 1 1 1 1 1 1 1 1 1 1	3121 Yds 104 27 52 5 20 18 10 3 0 239 240	Avg 14.9 9.0 26.0 2.5 20.0 18.0 10.0 3.0 0.0	Lg 37t 19 35 7 20 18 10 3 0	TD 1 0 0 0 0 0 0 0 0 0 1 2
INTs Thomas McMillian Taylor Romanowski Gouveia Jackson Zordich Frazier Wilburn Eagles Opponents Kickoff Returns	No. 7 3 2 2 1 1 1 1 1 1 1 1 1 1 1 1 1 1 1 1 1	3121 Yds 104 27 52 5 20 18 10 3 0 239 240 Yds	Avg 14.9 9.0 26.0 2.5 20.0 18.0 10.0 3.0 0.0 12.6 12.6 Avg	Lg 37t 19 35 7 20 18 10 3 0 37t 65t	TD 1 0 0 0 0 0 0 0 0 0 1 2 TD
INTs Thomas McMillian Taylor Romanowski Gouveia Jackson Zordich Frazier Wilburn Eagles Opponents Kickoff Returns Garner	No. 7 3 2 2 2 1 1 1 1 1 1 1 1 1 1 1 1 1 1 1 1	3121 Yds 104 27 52 5 20 18 10 3 0 239 240 Yds 590	Avg 14.9 9.0 26.0 2.5 20.0 18.0 10.0 3.0 0.0 12.6 Avg 20.3	Lg 37t 19 35 7 20 18 10 3 0 37t 65t	TD 1 0 0 0 0 0 0 0 0 0 0 0 0 0 0 0 0 0 0
INTs Thomas McMillian Taylor Romanowski Gouveia Jackson Zordich Frazier Wilburn Eagles Opponents Kickoff Returns Garner Martin	No. 7 3 2 2 2 1 1 1 1 1 1 1 1 1 1 1 1 1 1 1 1	3121 Yds 104 27 52 5 20 18 10 3 0 239 240 240 27 52 5 5 20 18 10 3 0 23 24 25 20 3 3 3 4 4 4 4 5 5 6 7 8 8 8 8 8 8 8 8 8 9 9 9 9 9 9 9 9 9 9 9 9 9	Avg 14.9 9.0 26.0 2.5 20.0 18.0 10.0 3.0 0.0 12.6 Avg 20.3 19.4	Lg 37t 19 35 7 20 18 10 3 0 37t 65t Lg 41 38	TD 1 0 0 0 0 0 0 0 0 0 0 0 0 0 0 0 0 0 0
INTs Thomas McMillian Taylor Romanowski Gouveia Jackson Zordich Frazier Wilburn Eagles Opponents Kickoff Returns Garner Martin Witherspoon	No. 7 3 2 2 2 1 1 1 1 1 1 1 1 1 1 1 1 1 1 1 1	3121 Yds 104 27 52 5 20 18 10 3 0 239 240 240 27 55 20 18 10 3 0 239 240 388 388 345 459 459 459 459 459 459 459 4	Avg 14.9 9.0 26.0 2.5 20.0 18.0 10.0 3.0 0.0 12.6 12.6 Avg 20.3 19.4 25.5	Lg 37t 19 35 7 20 18 10 3 0 37t 65t Lg 41 38 86t	TD 1 0 0 0 0 0 0 0 0 0 0 0 0 0 0 0 0 0 0
INTs Thomas McMillian Taylor Romanowski Gouveia Jackson Zordich Frazier Wilburn Eagles Opponents Kickoff Returns Garner Martin Witherspoon Jones	No. 7 3 2 2 2 1 1 1 1 1 1 1 1 1 1 1 1 1 1 1 1	3121 Yds 104 27 52 5 20 18 10 3 0 239 240 240 25 20 30 30 20 30 20 40 20 40 40 40 40 40 40 40 40 40 4	Avg 14.9 9.0 26.0 2.5 20.0 18.0 10.0 3.0 0.0 12.6 12.6 Avg 20.3 19.4 25.5 23.0	Lg 37t 19 35 7 20 18 10 3 0 37t 65t Lg 41 38 86t 26	TD 1 0 0 0 0 0 0 0 0 0 0 0 0 0 0 0 0 0 0
INTs Thomas McMillian Taylor Romanowski Gouveia Jackson Zordich Frazier Wilburn Eagles Opponents Kickoff Returns Garner Martin Witherspoon Jones Saxon	No. 7 3 2 2 2 1 1 1 1 1 1 1 1 1 1 1 1 1 1 1 1	3121 Yds 104 27 52 5 20 18 10 3 0 239 240 240 25 20 3 45 20 3 45 20 3 45 45 45 45 45 45 45 45 45 45	Avg 14.9 9.0 26.0 2.5 20.0 18.0 10.0 3.0 0.0 12.6 12.6 20.3 19.4 25.5 23.0 3.0	Lg 37t 19 35 7 20 18 10 3 0 37t 65t Lg 41 38 86t 26 3	TD 1 0 0 0 0 0 0 0 0 0 0 0 0 0 0 0 0 0 0
INTs Thomas McMillian Taylor Romanowski Gouveia Jackson Zordich Frazier Wilburn Eagles Opponents Kickoff Returns Garner Martin Witherspoon Jones Saxon McCrary	No. 7 3 2 2 2 1 1 1 1 1 1 1 1 1 1 1 1 1 1 1 1	3121 Yds 104 27 52 5 20 18 10 3 0 239 240 240 25 20 38 45 20 38 45 46 10 38 45 46 10 38 46 47 47 47 47 47 47 47 47 47 47	Avg 14.9 9.0 26.0 2.5 20.0 18.0 10.0 3.0 0.0 12.6 12.6 Avg 20.3 19.4 25.5 23.0 3.0 1.0	Lg 37t 19 35 7 20 18 10 3 0 37t 65t Lg 41 38 86t 26 3 1	TD 1 0 0 0 0 0 0 0 0 0 0 0 0 0 0 0 0 0 0
INTs Thomas McMillian Taylor Romanowski Gouveia Jackson Zordich Frazier Wilburn Eagles Opponents Kickoff Returns Garner Martin Witherspoon Jones Saxon	No. 7 3 2 2 2 1 1 1 1 1 1 1 1 1 1 1 1 1 1 1 1	Yds 104 27 52 5 20 18 10 3 0 239 240 2 459 2 46 3 1 1487	Avg 14.9 9.0 26.0 2.5 20.0 18.0 10.0 3.0 0.0 12.6 12.6 20.3 19.4 25.5 23.0 3.0	Lg 37t 19 35 7 20 18 10 3 0 37t 65t Lg 41 38 86t 26 3	TD 1 0 0 0 0 0 0 0 0 0 0 0 0 0 0 0 0 0 0

Leading Tacklers: Gouveia 144, Romanowski 127, Harmon 85, Thomas 83, Zordich 74, Jackson 70, McMillian 63, Mamula 55, Fuller 53, Taylor 52

Sacks: Fuller 13.0, Harmon 11.0, K. Johnson 6.0, Mamula 5.5, Stubbs 5.5, Thomas 2.0, Woodard 1.5, Hall 1.0, Romanowski 1.0, Zordich 1.0, Gunn 0.5,

Eagles 48.0, Opp. 46.0

Lg	<u>TD</u>	<u>Scoring</u>	<u>TD</u>	<u>Ru</u>	<u>Pa</u>	Rt	PAT	<u>FG</u>	2Pt	<u>Pts</u>
57	11	Anderson	0	0	0	0	32-33	22-30	0	98
55t	6	Watters	12	11	1	0			0	72
18	1	Garner	6	6	0	0			0	36
20	0	Barnett	5	0	5	0			1	32
12	0	C.Williams	2	0	2	0			1	14
5	0	R. Johnson	2	0	2	0			0	14
1t	1	Henderson	1	0	0	1			0	6
0	0	Jackson	1	0	0	1			0	6
0	0	K.Johnson	1	0	0	1			0	6
-2	0	McCrary	1	1	0	0			0	6
57	19	Peete	1	1	0	0			0	6
4t	14	Thomas	1	0	0	1			0	6
		West	1	0	1	0			0	6
		Witherspoon	1	0	0	1			0	6
Lg	TD	Zordich	1	0	0	1			0	6
37t	2	Eagles	36	19	11	6	32-33	22-30	2	318
24	1	Opponents	36	14	14	8	32-32	28-37	2	338
33	5	* Opponents registered one safety								

2-Pt. Conversions: Eagles 2-3, Opponents 2-4

Field Goals	<u>1-19</u>	20-29	<u>30-39</u>	<u>40-49</u>	50+
Anderson	0/0	5/5	9/10	8/12	0/3
Eagles	0/0	5/5	9/10	8/12	0/3
Opponents	0/0	10/10	11/14	7/11	0/2

Anderson: (21G,28G) (51N,43G) (43N) (30G, 56N) [20G,43G,36G,37G,42G] [40G,43G,35G] [45N,40G] (20G,36G) (36G,37G) (52N,39G) () (41N) (32N) (42G,27G,38G,42G) (48B) ()

Opponents: () (21G,29G) (35G,21G) (35G,28G) (34G) [36G,47N,46G] [20G,21G] [62N,32N,29G] [42G,37G] (44G,48G) (37N,44G) (42N,50N) (47G,35G,37G,45G) (21G) (37G,35G,37G,35G, 47N) (40N,27G,28G,37N)

<u>Punting</u>	No	<u>Yds</u>	Avg	Net	<u>TB</u>	<u>Lg</u>	<u>B</u>
Hutton 85		3682	43.3	33.7	13	63	1
Eagles	86	3682	42.8	33.7	13	63	1
Opponents	74	3055	41.3	35.2	8	63	0
Punt Return	<u>15</u>	Ret	<u>FC</u>	<u>Yds</u>	Avg	<u>Lg</u>	<u>TD</u>
Punt Return Martin	<u>15</u>	<u>Ret</u> 17	FC 10	<u>Yds</u> 214	Avg 12.6	<u>Lg</u> 38	TD 0
	<u>15</u>				_	_	
Martin	<u>15</u>	17	10	214	12.6	38	0

	USUAL S	TAR1	TERS
WR	Fred Barnett	LDE	William Fuller
LT	Barrett Brooks	LDT	Andy Harmon
LG	Guy McIntyre	RDT	Ronnie Dixon (9)
С	Raleigh McKenzie		Mark Gunn (5)
RG	Joe Panos (9)	RDE	Mike Mamula
	Harry Boatswain (7)	LLB	Bill Romanowski
RT	Antone Davis	MLB	Kurt Gouveia
TE	Ed West	RLB	William Thomas
WR	Calvin Williams	LCB	Mark McMillian
QB	Rodney Peete	RCB	Bobby Taylor
RB	Ricky Watters	SS	Michael Zordich
FB	James Saxon (4)	FS	Greg Jackson
	Fred McCrary (3)		

Passing	<u>Att</u>	<u>Cmp</u>	Yds	Cmp%	Yds/Att	TD	TD%	<u>Int</u>	Int%	<u>Lg</u>	Sk/Lost	Rat
Peete	375	215	2326	57.3	6.20	8	2.1	14	3.7	37t	33/166	67.3
Cunningham	121	69	605	57.0	5.00	3	2.5	5	4.1	33	13/79	61.5
Eagles	496	284	2931	57.3	5.91	11	2.2	19	3.8	37t	46/245	65.9
Opponents	499	268	3121	53.7	6.25	14	2.8	19	3.8	64t	48/305	66.4



Rec	Record: 10-6, 2nd in NFC East									
Hea	d Co	ach: Ra	y Rhodes							
S-01	W	17-14	at Washington	53,415						
S-09	L	13-39	at Green Bay	60,666						
S-15	W	24-17	Detroit	66,007						
S-22	W	33-18	at Atlanta	40,107						
S-30	L	19-23	Dallas	67,201						
0-13	W	19-10	at NY Giants	72,729						
0-20	W	35-28	Miami	66,240						
0-27	W	20- 9	Carolina	65,982						
N-03	W	31-21	at Dallas	64,952						
N-10	L	17-24	Buffalo	66,613						
N-17	L	21-26	Washington	66,834						
N-24	L	30-36	at Arizona	36,175						
D-01	W	24- 0	NY Giants	51,468						
D-05	L	10-37	at Indianapolis	52,689						
D-14	W	21-20	at NY Jets	29,178						
D-22	W	29-19	Arizona	63,658						
NFC	WILD	CARD								
D-29	L	0-14	at San Francisco	56,460						

TEAM STATS	EAGLES	<u>OPP</u>
Total First Downs	319	264
Rushing	107	87
Passing	196	150
Penalty	16	27
3rd Down: Made/Att	83/219	84/215
3rd Down Pct.	37.9	39.1
4th Down: Made/Att	6/15	5/14
4th Down Pct.	40.0	35.7
Possession Avg.	32:12	27:48
Total Net Yards	5627	4562
Avg. Per Game	351.7	285.1
Total Plays	1076	961
Avg. Per Play	5.2	4.7
Net Yards Rushing	1882	1583
Avg. Per Game	117.6	98.9
Total Rushes	489	421
Net Yards Passing	3745	2979
Avg. Per Game	234.1	186.2.
Sacked/Yards Lost	39/234	40/264
Gross Yards	3979	3243
Att./Completions	548/328	500/271
Completion Pct.	59.9	54.2
Had Intercepted	18	19
Punts/Average	74/42.0	74/44.4
Net Punting Avg.	74/35.1	74/37.5
Penalties/Yards	117/963	99/710
Fumbles/Ball Lost	24/14	26/12
Touchdowns	41	35
Rushing	16	12
Passing	19	18
Returns	6	5

Score By Periods	<u>Q1</u>	<u>Q2</u>	<u>Q3</u>	<u>Q4</u>	<u>0T</u>	Pts
Eagles	98	88	64	113	0	363
Opponents	64	119	73	85	0	341

Pro Bowl Selections: WR Irving Fryar, DE William Fuller, LB William Thomas, RB Ricky Watters

Rushing Watters	<u>No.</u> 353	<u>Yds</u> 1411	<u>Avg</u> 4.0	<u>Lg</u> 56t	<u>TD</u> 13
Garner	66	346	5.2	46	1
Detmer	31	59	1.9	9	1
Turner	18	39	2.2	7	0
Peete	20	31	1.6	11	1
Fryar	1	-4	-4.0	-4	0
Eagles	489	1882	3.8	56t	16
Opponents	421	1583	3.8	49t	12
Receiving	No.	Yds	Avg	<u>Lg</u>	TD
Fryar	88	1195	13.6	42	11
Jones	70	859	12.3	38	5
Watters	51	444	8.7	36	0
Turner	43	409	9.5	41	1
Seay	19	260	13.7	35	Ö
Dunn	15	332	22.1	58	2
Williams LG	15	93	6.2	19	1
Williams TM	2	8	4.0	4	0
Garner	14	92	6.6	13	0
Solomon	8	125	15.6	23	0
West	8	91	11.4	23 29	0
	o 7	127	18.1	31	0
J.Johnson	2	33		20	0
Ingram	_		16.5		-
McIntyre	328	39 79	4.0	4 62	19
Eagles			12.1		
Opponents	271	3243	12.0	67	18
INTs	No.	Yds	Avg	Lg	TD
Zordich	4	54	13.5	28	0
Vincent	3	144	48.0	90t	1
W.Thomas	3	47	15.7	37	0
Dawkins	3	41	13.7	30	0
Taylor	3	-1	-0.3	0	0
Willis	1	14	14.0	14	0
J.Fuller	1	4	4.0	4	0
Farmer	1	0	0.0	0	0
Eagles	19	303	15.9	104t	1
Opponents	18	265	14.7	65t	3
орронения	10	203	14.7	031	3
Kickoff Returns	No	. Yds		<u>Lg</u>	TD
Witherspoon	53	3 1271	24.0	97t	2
Garner	(5 117	19.5	28	0
Seay	4	4 51	12.8	22	0
Brooks		1 0	0.0	0	0
Eagles	64	4 1439	22.5	97t	2
Opponents	73	3 1715	23.5	86	0
-					

Leading Tacklers: Zordich 96, Willis 77, Mamula 75, Dawkins 74, W.Thomas 71, Hall 67, H.Thomas 64, Taylor 62, W.Fuller 54, Vincent 52

Sacks: Fuller 13.0, Mamula 8.0, W. Thomas 5.5, Hall 4.5, Jefferson 2.5, Dawkins 1.0, Farmer 1.0, Harmon 1.0, K. Johnson 1.0, Taylor 1.0, H. Thomas 1.0, Griffin 0.5, Eagles 40.0, Opp. 39.0

D	Scoring	<u>TD</u>	<u>Ru</u>	<u>Pa</u>	Rt	PAT	FG	<u>2Pt</u>	<u>Pts</u>
13	Anderson	0	0	0	0	40/40	25/29	0	115
1	Watters	13	13	0	0			0	78
1	Fryar	11	0	11	0			0	66
0	Jones	5	0	5	0			0	30
1	Dunn	2	0	2	0			0	12
0	Witherspoon	2	0	0	2			0	12
6	Detmer	1	1	0	0			0	6
2	Garner	1	1	0	0			0	6
	Hall	1	0	0	1			0	6
	Mamula	1	0	0	1			0	6
D	Peete	1	1	0	0			0	6
11	W.Thomas	1	0	0	1			0	6
5	Turner	1	0	1	0			0	6
0	Vincent	1	0	0	1			0	6
1	Team (safety)	0	0	0	0			0	2
0	Eagles	41	16	19	6	40/40	25/29	0	363
2	Opponents	35	12	18	5	30/32	31/36	3	341
1			* Ор	pon	ents	registe	red one	safe	ty
0	2-Pt. Conversi	ons:	Eag	les	0-1,	Oppone	ents 3-3		
0									
0	Field Goals	1_1	0	20_	20	20_2	n /n_	/.0	En.

Field Goals	<u>1-19</u>	<u> 20-29</u>	<u>30-39</u>	<u>40-49</u>	<u>50+</u>
Anderson	0/0	10/11	8/9	7/9	0/0
Eagles	0/0	10/11	8/9	7/9	0/0
Opponents	1/1	8/8	13/15	7/8	2/4

Anderson: (26G) [) (38N,39G) (28G,33G,39G, 25G) (46G,29B) (39G,46G,45G,29G) [) (46G, 21G) (30G) (23G) [) (44G,25G,32G) (44G,44N) (31G) (48N) (23G,22G,43G,26G,39G)

Opponents: [53N] [29G,44G,38G] [51G] [43G] [46G,30G,21G] [39G] [37G,39G] [51N,47G,39G, 29G] [19G,37G] [38G] [37G,22G,30G,33G] [21G, 31B,36G,27G] [] [30G,42G,51G] [27G,48N,29G] [41G,41G,38N]

<u>Punting</u>	No	<u>Yds</u>	Avg	Net	TB	Lg	В
Hutton	73	3107	42.6	35.1	9	60	1
Eagles	74	3107	42.0	35.1	9	60	1
Opponents	74	3287	44.4	37.5	9	61	0
Punt Return	15	Ret	FC	Yds	Avg	Lg	TD
Seay		35	14	305	8.7	56	0
Solomon		5	3	27	5.4	9	0
Vincent		0	0	-2		-2	0
Eagles		40	17	330	8.3	56	0
Opponents		36	12	330	9.2	65t	1

	USUAL S	TAR'	TERS
WR	Irving Fryar	LDE	William Fuller
LT	Barrett Brooks	LDT	Kevin Johnson (5),
LG	Joe Panos		Hollis Thomas (5)
С	Raleigh McKenzie	RDT	Rhett Hall
RG	Lester Holmes	RDE	Mike Mamula
RT	Richard Cooper	LLB	Ray Farmer
TE	Jason Dunn	MLB	James Willis
WR	Chris T. Jones	RLB	William Thomas
QB	Ty Detmer	LCB	Troy Vincent
RB	Ricky Watters	RCB	Bobby Taylor
FB	Kevin Turner	SS	Michael Zordich

Passing	Att	Cmp	Yds	Cmp%	Yds/Att	TD	TD%	<u>Int</u>	Int%	Lg	Sk/Lost	Rat
Detmer	401	238	2911	59.4	7.26	15	3.7	13	3.2	42	27/171	80.8
Peete	134	80	992	59.7	7.40	3	2.2	5	3.7	62	11/53	74.6
Rypien	13	10	76	76.9	5.85	1	7.7	0	0.0	16	0/0	116.2
Hoying	0	0	0			0		0			1/10	
Eagles Opponents	548 500	328 271	3979 3243	59.9 54.2	7.26 6.49	19 18	3.5 3.6	18 19	3.3 3.8	62 67	39/234 40/264	80.1 70.4



			3rd in NFC East y Rhodes	
A-31	L	17-31	at NY Giants	70,296
S-07	W	10-9	Green Bay	66,803
S-15	L	20-21	at Dallas	63,942
S-28	L	19-28	at Minnesota	55,149
0-05	W	24-10	Washington	67,008
0-12	L	21-38	at Jacksonville	69,150
0-19	W	13-10	Arizona (OT)	66,860
0-26	W	13-12	Dallas	67,106
N-02	L	21-31	at Arizona	39,549
N-10	L	12-24	San Francisco	67,133
N-16	Τ	10-10	at Baltimore (OT)	63,546
N-23	W	23-20	Pittsburgh	67,166
N-30	W	44-42	Cincinnati	66,623
D-07	L	21-31	NY Giants	67,084
D-14	L	17-20	at Atlanta	42,866
D-21	L	32-35	at Washington	75,939

B 2.	at masilington	. 0,. 0.
TEAM STATS	EAGLES	OPP
Total First Downs	326	286
Rushing	105	115
Passing	203	150
Penalty	18	21
3rd Down: Made/Att	90/242	80/217
3rd Down Pct.	37.2	36.9
4th Down: Made/Att	14/22	8/14
4th Down Pct.	63.6	57.1
Possession Avg.	31:09	28:51
Total Net Yards	5590	4932
Avg. Per Game	349.4	308.3
Total Plays	1116	1009
Avg. Per Play	5.0	4.9
Net Yards Rushing	1943	2009
Avg. Per Game	121.4	125.6
Total Rushes	465	476
Net Yards Passing	3647	2923
Avg. Per Game	227.9	182.7
Sacked/Yards Lost	64/362	43/278
Gross Yards	4009	3201
Att./Completions	587/330	490/259
Completion Pct.	56.2	52.9
Had Intercepted	16	14
Punts/Average	88/41.6	87/41.4
Net Punting Avg.	88/34.6	87/36.0
Penalties/Yards	104/866	86/708
Fumbles/Ball Lost	35/16	25/12
Touchdowns	36	43
Rushing	11	16
Passing	22	20
Returns	3	7

Score By Periods	Q1	Q2	<u>Q3</u>	<u>Q4</u>	<u>0T</u>	<u>Pts</u>
Eagles	75	71	59	109	3	317
Opponents	100	90	68	114	0	372

Sacks: Hall 8.0, W. Thomas 5.0, Dent 4.5, Mamula 4.0, Jefferson 3.0, J. Jones 2.5, H. Thomas 2.5, Taylor 2.0, Willis 2.0, Zordich 2.0, Conner 1.5, Farmer 1.0, Harris 1.0, Jasper 1.0, Smith 1.0, **Eagles 43.0, Opponents 64.0**

Rushing	No.	Yds	Avg	Lg	TD
Watters	285	1110	3.9	28	7
Garner	116	547	4.7	26	3
Turner	18	96	5.3	29	0
Hoying	16	78	4.9	30	0
T. Detmer	14	46	3.3	14	1
Peete	8	37	4.6	16	0
	o 7	29		12	0
Staley			4.1	. –	-
Hutton	1	0	0.0	0	0
Eagles	465	1943	4.2	30	11
Opponents	476	2009	4.2	53	16
Receiving	No.	Yds	Avg	Lg	TD
Fryar	86	1316	15.3	72t	6
Turner	48	443	9.2	36	3
Watters	48	440	9.2	37	0
	42	484	11.5	26	2
Timpson					
Solomon	29	455	15.7	56	3
Garner	24	225	9.4	27	0
Johnson	14	177	12.6	28	1
Seay	13	187	14.4	38	1
Lewis	12	94	7.8	17	4
Dunn	7	93	13.3	31t	2
C. Jones	5	73	14.6	32	0
Staley	2	22	11.0	22	0
Eagles	330	4009	12.1	72t	22
Opponents	259	3201	12.4	62	20
<u>INTs</u>	No.	Yds	Avg	Lg	TD
Dawkins	3	76	25.3	64t	1
Vincent	3	14	4.7	14	0
Dimry	2	25	12.5	25	0
W. Thomas	2	11	5.5	11	0
Hall	1	39	39.0	39	0
Zordich	1	21	21.0	21	0
Stevens	1	0	0.0	0	0
	1				-
Willis		0	0.0	0	0 1
Eagles	14	186	13.3	64t	-
Opponents	16	425	26.6	95t	4
Vialent Dates	N1 -	V			TD
Kickoff Returns	No			<u>Lg</u>	<u>TD</u>
Staley	4'	7 1139	9 24.2	57	0
				~ ~	_
Gray LG	(9 193	3 21.4	33	0
Gray LG Gray TM Witherspoon		9 193	3 21.4 8 8.0	33 8 28	0 0 0

Leading Tacklers: H.Thomas 82, Willis 82, W.Thomas
81, Zordich 80, Hall 78, Dawkins 75, Mamula 71, Vincent 65, Dimry 57, Jefferson 55
cent 65, Dinnry 57, Jener Son 55

3

69

7.3

16.0

16.0

39.0

11.0

22.0

23.5

15 0

22 0

16 0

30 0

39t

11

57

84 0

1

0

1

22

48

32

50 25.0

39

11

1520

1548

Pro Bowl Selections: WR Irving Frya	r

Johnson

Turner

Dunn

Wyatt

Clark

Lewis

Eagles

Opponents

<u>Passing</u>	<u>Att</u>	<u>Cmp</u>	<u>Yds</u>	Cmp%	Yds/Att	TD	TD%	<u>Int</u>	Int%	Lg	Sk/Lost	Rat
T. Detmer	244	134	1567	54.9	6.42	7	2.9	6	2.5	57	19/94	73.9
Hoying	225	128	1573	56.9	6.99	11	4.9	6	2.7	72t	28/183	83.8
Peete	118	68	869	57.6	7.36	4	3.4	4	3.4	38	17/85	78.0
Eagles	587	330	4009	56.2	6.83	22	3.7	16	2.7	72t	64/362	78.5
Opponents	490	259	3201	52.9	6.53	20	4.1	14	2.9	62	43/278	75.1

<u>Scoring</u>	TD	<u>Ru</u>	<u>Pa</u>	Rt	PAT	<u>FG</u>	2Pt	<u>Pts</u>
Boniol	0	0	0	0	33/33	22/31	0	99
Watters	7	7	0	0			0	42
Fryar	6	0	6	0			0	36
Lewis	4	0	4	0			0	24
Solomon	3	0	3	0			1	20
Garner	3	3	0	0			0	18
Turner	3	0	3	0			0	18
Dunn	2	0	2	0			0	12
Timpson	2	0	2	0			0	12
Clark	1	0	0	1			0	6
Dawkins	1	0	0	1			0	6
T.Detmer	1	1	0	0			0	6
Johnson	1	0	1	0			0	6
Seay	1	0	1	0			0	6
W.Thomas	1	0	0	1			0	6
Eagles	36	11	22	3	33/33	22/31	1	317
Opponents	43	16	20	7	42/42	24/33	0	372

2-Pt. Conv: Eagles 1-3 (Solomon), Opponents 0-1

Field Goals	<u>1-19</u>	<u>20-29</u>	<u>30-39</u>	<u>40-49</u>	<u>50+</u>
Boniol	0/0	7/7	11/12	4/11	0/1
Eagles	0/0	7/7	11/12	4/11	0/1
Opponents	2/2	10/11	6/6	6/11	0/3

Boniol: (48G) (48N,32G) (49G,45N,44G) (47G, 26G) (34G) (43N) (40N,38G,24G) (52N,47N,29G, 37G) (37N) (28G,34G) (33G,40N) (23G,35G,25G) (33G,25G,31G) (48N) (39G) (33G) **Opponents:** (44N,39G)(22G,18G,27G,28N)

[466,486,256,236,226] [] (376] (386] (40N, 236] (266,246,356,436) (51N,456,48N) (316, 43N) (236,53N) (466,406) [] (50N,196) (42N, 216,336) []

<u>Punting</u>	No	<u>Yds</u>	Avg	Net	<u>TB</u>	Lg	<u>B</u>
Hutton	87	3660	42.1	34.6	5	61	1
Eagles	88	3660	41.6	34.6	5	61	1
Opponents	87	3603	41.4	36.0	12	62	0

Punt Returns	Ret	FC	Yds	Avg	Lg	<u>TD</u>
Gray LG	19	15	161	8.5	30	0
Gray TM	2	5	17	8.5	11	0
Seay	16	8	172	10.8	42	0
Solomon	10	7	55	5.5	14	0
Wyatt	2	1	-2	-1.0	0	0
Vincent	1	0	-8	-8.0	-8	0
Eagles	31	21	234	7.5	42	0
Opponents	48	9	515	10.7	73t	1

USUAL STARTERS

	OSCAL S		
WR	Irving Fryar	LDE	Greg Jefferson
LT	Jermane Mayberry	LDT	Hollis Thomas
LG	Joe Panos	RDT	Rhett Hall
С	Steve Everitt	RDE	Mike Mamula
RG	Ian Beckles (8)	LLB	Darrin Smith (7)
	Jerry Crafts (6)		James Darling (6)
RT	Barrett Brooks	MLB	James Willis
TE	Jimmie Johnson	RLB	William Thomas
WR	Michael Timpson	LCB	Troy Vincent
QB	Ty Detmer (7)	RCB	Charles Dimry (9)
	Bobby Hoying (6)		Bobby Taylor (5)
RB	Ricky Watters	SS	Michael Zordich
FB	Kevin Turner	FS	Brian Dawkins



			th in NFC East y Rhodes	
S-06	L	0-38	Seattle	66,418
S-13	L	12-17	at Atlanta	46,456
S-20	L	3-17	at Arizona	36,717
S-27	L	21-24	Kansas City	66,675
0-04	L	16-41	at Denver	73,218
0-11	W	17-12	Washington	66,183
0-18	L	10-13	at San Diego	56,967
N-02	L	0-34	Dallas	67,002
N-08	W	10-9	Detroit	66,785
N-15	L	3-28	at Washington	67,704
N-22	L	0-20	at NY Giants	65,763
N-29	L	16-24	at Green Bay	59,862
D-03	W	17-14	St. Louis	66,155
D-13	L	17-20	Arizona (OT)	62,176
D-20	L	9-13	at Dallas	62,722
D-27	L	10-20	NY Giants	66,596

TEAM STATS	EAGLES	OPP
Total First Downs	259	286
Rushing	86	125
Passing	141	133
Penalty	32	28
3rd Down: Made/Att	80/240	85/230
3rd Down Pct.	33.3	37.0
4th Down: Made/Att	7/23	7/12
4th Down Pct.	30.4	58.3
Possession Avg.	29:24	30:36
Total Net Yards	4188	5136
Avg. Per Game	261.8	321.0
Total Plays	1017	1019
Avg. Per Play	4.1	5.0
Net Yards Rushing	1775	2416
Avg. Per Game	110.9	151.0
Total Rushes	427	528
Net Yards Passing	2413	2720
Avg. Per Game	150.8	170.0
Sacked/Yards Lost	56/317	42/281
Gross Yards	2730	3001
Att./Completions	534/282	449/249
Completion Pct.	52.8	55.5
Had Intercepted	18	9
Punts/Average	104/41.7	85/42.5
Net Punting Avg.	104/34.9	85/37.3
Penalties/Yards	102/852	113/904
Fumbles/Ball Lost	20/8	20/8
Touchdowns	17	39
Rushing	10	18
Passing	7	18
Returns	0	3

Rushing Staley Garner Turner Hoying	No. 258 96 20 22	Yds 1065 381 94 84	Avg 4.1 4.0 4.7 3.8	Lg 64t 40 19	TD 5 4 0 0
Walker Fryar	12 3	55 46	4.6 15.3	20 32	0
Peete	5	30	6.0	19t	1
Detmer	7	20 9	2.9 4.5	8 13	0
Jells Hankton	2 1	-4	4.5 -4.0	-4	0
Dunn	1	-5	-5.0	-5	0
Eagles Opponents	427 528	1775 2416	4.2 4.6	64t 64	10 18
Receiving Staley Fryar	<u>No.</u> 57 48	<u>Yds</u> 432 556	Avg 7.6 11.6	<u>Lg</u> 33 61t	TD 1 2

Receiving	No.	<u>Yds</u>	Avg	<u>Lg</u>	TD
Staley	57	432	7.6	33	1
Fryar	48	556	11.6	61t	2
Graham	47	600	12.8	45	2
Turner	34	232	6.8	18	0
Solomon	21	193	9.2	20	1
Garner	19	110	5.8	21	0
Copeland TM	18	221	12.3	20	0
Dunn	18	132	7.3	21	0
Fontenot	8	90	11.3	19	0
Sinceno	3	42	14.0	22	1
Jells	2	53	26.5	37	0
Walker	2	35	17.5	33	0
J.Johnson	2	14	7.0	9	0
Jordan	2	9	4.5	8	0
Miller	1	11	11.0	11	0
Eagles	282	2730	9.7	61t	7
Opponents	249	3001	12.1	59	18

<u>No.</u>

18

<u>Yds</u>

39

29

18

33

21

18

158

319

<u>Avg</u>

19.5

14.5

9.0

33.0

21.0

18.0

17.6

17.7

Kickoff Returns	No.	<u>Yds</u>	<u>Avg</u>	Lg	TD
Staley	258	1065	4.1	64t	5
Garner	96	381	4.0	40	4
Turner	20	94	4.7	19	0
Hoying	22	84	3.8	11	0
Walker	12	55	4.6	20	0
Fryar	3	46	15.3	32	0
Peete	5	30	6.0	19t	1
Detmer	7	20	2.9	8	0
Jells	2	9	4.5	13	0
Hankton	1	-4	-4.0	-4	0
Dunn	1	-5	-5.0	-5	0
Eagles	427	1775	4.2	64t	10

528

2416

4.6

64 18

Passing	Att	<u>Cmp</u>	Yds	Cmp%	Yds/Att	TD	TD%	<u>Int</u>	Int%	Lg	Sk/Lost	Rat
Hoying	224	114	961	50.9	4.29	0	0.0	9	4.0	38	35/185	45.6
Detmer	181	97	1011	53.6	5.59	5	2.8	5	2.8	61t	5/29	67.7
Peete	129	71	758	55.0	5.88	2	1.6	4	3.1	25	16/103	64.7
Eagles	534	282	2730	52.8	5.11	7	1.3	18	3.4	61t	56/317	57.7
Opponents	449	249	3001	55.5	6.68	18	4.0	9	2.0	59	42/281	81.2

Opponents

<u>INTs</u>

Dawkins

Vincent

Zordich

Caldwell

McTyer

Eagles

W.Thomas

Opponents

Score By Peri	ods	<u> </u>	<u>Q1</u>	Q	2	<u>Q3</u>	<u>Q4</u>	<u>OT</u>	F	Pts
Eagles			33	4	7	24	57	0	1	61
Opponents			85	5	3	94	109	3	3	344
Scoring	<u>TD</u>	Ru	Pa	Rt	Ī	PAT	E	G 2	<u>Pt</u>	Pts
Boniol	0	0	0	0	15	-17	14-2	21	0	57
Staley	6	5	1	0					0	36
Garner	4	4	0	0					0	24
Fryar	2	0	2	0					0	12
Graham	2	0	2	0					0	12
Peete	1	1	0	0					0	6
Sinceno	1	0	1	0					0	6
Solomon	1	0	1	0					0	6
Thomas (safety)	0	0	0	0					0	2
Eagles	17	10	7	0	15	-17	14-2	21	0	161
Opponents	39	18	18	3	36	-37	24-3	32	1	344
2-Dt Conversion	nc.	Eac	ما	n n	Λn	non	onto 1	2		

2-Pt. Conversions: Eagles 0-0, Opponents 1-2

<u>TD</u>

O

<u>Lg</u>

30

29 0

14 0

33 0

21 0

18

33

70t

<u>Field Goals</u>	<u>1-19</u>	<u> 20-29</u>	<u>30-39</u>	<u>40-49</u>	<u>50+</u>
Boniol	3/3	3/3	4/5	3/9	1/1
Eagles	3/3	3/3	4/5	3/9	1/1
Opponents	0/0	7/7	6/8	11/13	0/4

Boniol: () (45N,24G,42G) (29G) () () (44G,48N) (42N,35G) () (39G) (19G) (44N) (34G) (50G,46B) (19G,33N) (21G,48N,41G,39G) (19G)

Opponents: [42G] [23G] [52N,47G] [40N,21G] [] [47N, 46G,34G) (23G,26G) (33G,25G) (41G,48G, 35G,58N) (32N) (40G,49G) (33G) (46G,20G,52N) (28G,34N,32G) (51N,42G,41G) (43G,33G)

<u>Punting</u> Hutton	<u>No</u> 104	<u>Yds</u> 4339	<u>Avg</u> 41.7	<u>Net</u> 34.9	TB 10	<u>Lg</u> 61	<u>B</u>
Eagles	104	4339	41.7	34.9	10	61	0
Opponents	85	3616	42.5	37.3	8	71	1
Punt Retur	ns	Ret	FC	<u>Yds</u>	Avg	Lg	<u>TD</u>
Rossum		22	7	187	8.5	25	0
Solomon		11	12	100	9.1	40	0
A.Harris		1	0	-2	-2.0	-2	0
Eagles		34	19	285	8.4	40	0
Opponents		61	9	511	8.4	69t	1

Sacks: Douglas 12.5, Wallace 6.0, H. Thomas 5.0, Jefferson 4.0, B. Johnson 2.5, Darling 2.0, W. Thomas 2.0, Whiting 1.5, Caldwell 1.0, Dawkins 1.0, J. Harris 1.0, Martin LG 1.0, Martin TM 1.0, Rossum 1.0, Vincent 1.0, McTyer 0.5, Eagles 42.0, Opponents 56.0

Leading Tacklers: Zordich 123, Willis 105, W.Thomas 95, Dawkins 92, Vincent 59, Douglas 55, H.Thomas 54, A.Harris 53, Caldwell 52, B.Johnson 52

Pro Bowl Selections: none

	USUAL S	TAR	TERS
WR	Irving Fryar	LDE	Greg Jefferson
LT	Tra Thomas	LDT	Hollis Thomas
LG	Jermane Mayberry	RDT	Bill Johnson
С	Steve Everitt	RDE	Hugh Douglas
RG	Ian Beckles	LLB	James Darling (8)
RT	Richard Cooper		Mike Caldwell (8)
TE	Jason Dunn	MLB	James Willis
WR	Jeff Graham	RLB	William Thomas
QB	Bobby Hoying (7)	LCB	Troy Vincent
	Koy Detmer (5)	RCB	Bobby Taylor
RB	Duce Staley	SS	Michael Zordich
FB	Kevin Turner	FS	Brian Dawkins



			th in NFC East dy Reid	
S-12	L	24-25	Arizona	64,113
S-19	L	5-19	Tampa Bay	64,285
S-26	L	0-26	at Buffalo	70,872
0-03	L	15-16	at NY Giants	77,959
0-10	W	13-10	Dallas	66,669
0-17	W	20-16	at Chicago	66,944
0-24	L	13-16	at Miami	73,975
0-31	L	17-23	NY Giants (OT)	66,481
N-07	L	7-33	at Carolina	62,569
N-14	W	35-28	Washington	66,591
N-21	L	17-44	Indianapolis	65,521
N-28	L	17-20	at Washington (OT)	74,741
D-05	L	17-21	at Arizona	46,550
D-12	L	10-20	at Dallas	64,086
D-19	W	24-9	New England	65,475
J-02	W	38-31	St. Louis	60,700

TEAM STATS	EAGLES	<u>0PP</u>
Total First Downs	218	328
Rushing	76	125
Passing	123	171
Penalty	19	32
3rd Down: Made/Att	74/238	88/233
3rd Down Pct.	31.1	37.8
4th Down: Made/Att	6/9	9/15
4th Down Pct.	66.7	60.0
Possession Avg.	27:03	32:57
Total Net Yards	3830	5462
Avg. Per Game	239.4	341.4
Total Plays	947	1124
Avg. Per Play	4.0	4.9
Net Yards Rushing	1746	2001
Avg. Per Game	109.1	125.1
Total Rushes	424	519
Net Yards Passing	2084	3461
Avg. Per Game	130.3	216.3
Sacked/Yards Lost	49/321	37/272
Gross Yards	2405	3733
Att./Completions	474/235	568/322
Completion Pct.	49.6	56.7
Had Intercepted	18	28
Punts/Average	108/41.9	73/41.2
Net Punting Avg.	108/35.1	73/35.9
Penalties/Yards	102/905	89/719
Fumbles/Ball Lost	33/21	38/18
Touchdowns	29	36
Rushing	5	12
Passing	18	22
Returns	6	2

Score By Perioas	<u>u1</u>	<u>uz</u>	<u>u3</u>	<u>u4</u>	<u>U I</u>	<u>Pts</u>
Eagles	71	77	38	86	0	272
Opponents	100	107	70	71	9	357

Pro Bowl Selections: FS Brian Dawkins, CB Troy Vincent

<u>Passing</u>	Att	<u>Cmp</u>	Yds	Cmp%	Yds/Att	TD	<u>TD%</u>	Int	Int%	Lg	Sk/Lost	Rat
Pederson	227	119	1276	52.4	5.62	7	3.1	9	4.0	84t	20/109	62.9
McNabb	216	106	948	49.1	4.39	8	3.7	7	3.2	63t	28/204	60.1
Detmer	29	10	181	34.5	6.24	3	10.3	2	6.9	50t	0/0	62.6
Small	2	0	0	0.0	0.00	0	0.0	0	0.0		0/0	39.6
Staley	0	0	0			0		0			1/8	
Eagles	474	235	2405	49.6	5.07	18	3.8	18	3.8	84t	49/321	61.4
Opponents	568	322	3733	56.7	6.57	22	3.9	28	4.9	80t	37/272	69.1

Rushing Staley		<u>No.</u> 325	<u>Yds</u> 1273	Avg 3.9	<u>Lg</u> 29	<u>TD</u> 4
McNabb		47	313	6.7	27	0
Bieniemy		12	75	6.3	28	1
Pederson		20	33	1.7	19	0
Jam.Bostic		5	19	3.8	5	0
Watson		4	17	4.3	6	0
Turner		6	15	2.5	5	0
C. Martin		3	3	1.0	2	0
Detmer		2	-2	-2.0	-1	0
Eagles		424	1746	4.1	29	5
Opponents		519	2001	3.9	62t	12
Receiving		No.	<u>Yds</u>		<u>Lg</u>	<u>TD</u>
Small		49	655	13.4	84t	4
Staley		41	294	7.2	19	2
C.Johnson		34	414	12.2	36	1
Broughton		26	295	11.3	33	4
Brown		18	188	10.4	27	1
Weaver		11	91	8.3	14	0
C.Martin		11	22	2.0	9	0
Jells		10	180	18.0	57t	2
Turner		9	46	5.1	14	0
Lewis LG		8	88	11.0	21	3
Lewis TM		7	76	10.9	21	3
D.Douglas		8	79	9.9	29t	1
Jam.Bostic		5	8	1.6	7	0
Bieniemy		2	28	14.0	27	0
Finneran		2	21	10.5	11	0
T.Smith		1	14	14.0	14	0
M - N - L L				/ 0		0
McNabb		1	-6	-6.0	-6	0
Eagles		235	2405	10.2	84t	18
		-				
Eagles Opponents INTs		235 322 <u>No.</u>	2405 3733 <u>Yds</u>	10.2 11.6 <u>Avg</u>	84t 80t <u>Lg</u>	18 22 TD
Eagles Opponents INTs Vincent		235 322 <u>No.</u> 7	2405 3733 <u>Yds</u> 91	10.2 11.6 Avg 13.0	84t 80t <u>Lg</u> 35	18 22 <u>TD</u> 0
Eagles Opponents INTs Vincent A. Harris		235 322 No. 7 4	2405 3733 <u>Yds</u> 91 151	10.2 11.6 Avg 13.0 37.8	84t 80t <u>Lg</u> 35 84	18 22 <u>TD</u> 0 1
Eagles Opponents INTs Vincent A. Harris Dawkins		235 322 No. 7 4 4	2405 3733 Yds 91 151 127	10.2 11.6 Avg 13.0 37.8 31.8	84t 80t Lg 35 84 67t	18 22 TD 0 1
Eagles Opponents INTS Vincent A. Harris Dawkins Taylor		235 322 No. 7 4 4 4	2405 3733 Yds 91 151 127 59	10.2 11.6 Avg 13.0 37.8 31.8 14.8	84t 80t Lg 35 84 67t 28	18 22 TD 0 1 1 1 1 1
Eagles Opponents INTS Vincent A. Harris Dawkins Taylor Trotter		235 322 No. 7 4 4 4 2	2405 3733 Yds 91 151 127 59 30	10.2 11.6 Avg 13.0 37.8 31.8 14.8 15.0	84t 80t Lg 35 84 67t 28 30	18 22 TD 0 1 1 1 0
Eagles Opponents INTS Vincent A. Harris Dawkins Taylor Trotter Mamula		235 322 No. 7 4 4 4 2 1	2405 3733 Yds 91 151 127 59 30 41	10.2 11.6 Avg 13.0 37.8 31.8 14.8 15.0 41.0	84t 80t Lg 35 84 67t 28 30 41t	18 22 TD 0 1 1 1 0 1
Eagles Opponents INTs Vincent A. Harris Dawkins Taylor Trotter Mamula Darling		235 322 No. 7 4 4 4 2 1 1	2405 3733 Yds 91 151 127 59 30 41 33	10.2 11.6 Avg 13.0 37.8 31.8 14.8 15.0 41.0 33.0	84t 80t Lg 35 84 67t 28 30 41t 33	18 22 TD 0 1 1 1 0 1 0
Eagles Opponents INTs Vincent A. Harris Dawkins Taylor Trotter Mamula Darling Cook		235 322 No. 7 4 4 4 2 1 1 1	2405 3733 Yds 91 151 127 59 30 41 33 29	10.2 11.6 Avg 13.0 37.8 31.8 14.8 15.0 41.0 33.0 29.0	84t 80t Lg 35 84 67t 28 30 41t 33 29	18 22 TD 0 1 1 1 0 1 0 0
Eagles Opponents INTs Vincent A. Harris Dawkins Taylor Trotter Mamula Darling Cook Moore		235 322 No. 7 4 4 4 2 1 1 1 1	2405 3733 Yds 91 151 127 59 30 41 33 29 28	10.2 11.6 Avg 13.0 37.8 31.8 14.8 15.0 41.0 33.0 29.0 28.0	84t 80t Lg 35 84 67t 28 30 41t 33 29 28	18 22 TD 0 1 1 1 0 1 0 0
Eagles Opponents INTs Vincent A. Harris Dawkins Taylor Trotter Mamula Darling Cook Moore Whiting		235 322 No. 7 4 4 4 2 1 1 1 1 1	2405 3733 Yds 91 151 127 59 30 41 33 29 28 22	10.2 11.6 Avg 13.0 37.8 31.8 14.8 15.0 41.0 33.0 29.0 28.0 22.0	84t 80t Lg 35 84 67t 28 30 41t 33 29 28 22t	18 22 TD 0 1 1 1 0 1 0 0 1
Eagles Opponents INTs Vincent A. Harris Dawkins Taylor Trotter Mamula Darling Cook Moore Whiting Caldwell		235 322 No. 7 4 4 2 1 1 1 1 1	2405 3733 Yds 91 151 127 59 30 41 33 29 28 22 12	10.2 11.6 Avg 13.0 37.8 31.8 14.8 15.0 41.0 33.0 29.0 28.0 22.0 12.0	84t 80t Lg 35 84 67t 28 30 41t 33 29 28 22t 12	18 22 TD 0 1 1 1 0 0 0 0 0 1
Eagles Opponents INTs Vincent A. Harris Dawkins Taylor Trotter Mamula Darling Cook Moore Whiting Caldwell Hauck		235 322 No. 7 4 4 2 1 1 1 1 1 1	2405 3733 Yds 91 151 127 59 30 41 33 29 28 22 12	10.2 11.6 Avg 13.0 37.8 31.8 14.8 15.0 41.0 33.0 29.0 28.0 22.0 12.0 2.0	84t 80t Lg 35 84 67t 28 30 41t 33 29 28 22t 12 2	18 22 TD 0 1 1 1 0 0 0 0 1 0 0
Eagles Opponents INTs Vincent A. Harris Dawkins Taylor Trotter Mamula Darling Cook Moore Whiting Caldwell		235 322 No. 7 4 4 2 1 1 1 1 1	2405 3733 Yds 91 151 127 59 30 41 33 29 28 22 12	10.2 11.6 Avg 13.0 37.8 31.8 14.8 15.0 41.0 33.0 29.0 28.0 22.0 12.0	84t 80t Lg 35 84 67t 28 30 41t 33 29 28 22t 12	18 22 TD 0 1 1 1 0 0 0 0 0 1
Eagles Opponents INTs Vincent A. Harris Dawkins Taylor Trotter Mamula Darling Cook Moore Whiting Caldwell Hauck Eagles	No	235 322 No. 7 4 4 4 2 1 1 1 1 1 1 1 1 28	2405 3733 Yds 91 151 127 59 30 41 33 29 28 22 12 2	10.2 11.6 Avg 13.0 37.8 31.8 14.8 15.0 41.0 33.0 29.0 28.0 22.0 12.0 2.0 22.3	84t 80t Lg 35 84 67t 28 30 41t 33 29 28 22t 12 2	18 22 TD 0 1 1 1 0 0 0 0 0 0 0 0 0 5
Eagles Opponents INTs Vincent A. Harris Dawkins Taylor Trotter Mamula Darling Cook Moore Whiting Caldwell Hauck Eagles Opponents	<u>No</u> 107	235 322 No. 7 4 4 2 1 1 1 1 1 1 28 18	2405 3733 Yds 91 151 127 59 30 41 33 29 28 22 12 2 625 266	10.2 11.6 Avg 13.0 37.8 31.8 14.8 15.0 41.0 33.0 29.0 22.0 12.0 2.0 22.3 14.8 Net I	84t 80t Lg 35 84 67t 28 30 41t 33 29 28 22t 12 2 84 78t	18 22 TD 0 1 1 1 0 0 0 0 0 1 0 0 5 2 2
Eagles Opponents INTs Vincent A. Harris Dawkins Taylor Trotter Mamula Darling Cook Moore Whiting Caldwell Hauck Eagles Opponents Punting		235 322 No. 7 4 4 4 2 1 1 1 1 1 1 28 18 Yds	2405 3733 Yds 91 151 127 59 30 41 33 29 28 22 12 2 625 266 Avg	10.2 11.6 Avg 13.0 37.8 31.8 14.8 15.0 41.0 33.0 29.0 28.0 22.0 12.0 20 22.3 14.8 Net 35.1	84t 80t Lg 35 84 67t 28 30 41t 33 29 28 22t 12 2 84 78t	18 22 TD 0 1 1 1 0 0 0 0 0 0 0 0 0 0 0 0 0 0 0
Eagles Opponents INTs Vincent A. Harris Dawkins Taylor Trotter Mamula Darling Cook Moore Whiting Caldwell Hauck Eagles Opponents Punting Landeta Eagles Opponents	107 108 73	235 322 No. 7 4 4 4 2 1 1 1 1 1 1 28 18 Yds 4524	2405 3733 Yds 91 151 127 59 30 41 33 29 28 22 12 2 625 266 Avg 42.3	10.2 11.6 Avg 13.0 37.8 31.8 14.8 15.0 41.0 33.0 29.0 28.0 22.0 12.0 2.0 12.0 2.0 14.8 Met 35.1 35.1	84t 80t Lg 35 84 67t 28 30 41t 33 29 28 22t 12 2 84 78t Eg 12 60	18 22 TD 0 1 1 1 0 0 0 0 0 5 2 B 1 1 0 0
Eagles Opponents INTs Vincent A. Harris Dawkins Taylor Trotter Mamula Darling Cook Moore Whiting Caldwell Hauck Eagles Opponents Punting Landeta Eagles	107 108 73	235 322 No. 7 4 4 4 2 1 1 1 1 1 1 28 18 Yds 4524 4524	2405 3733 Yds 91 151 127 59 30 41 33 29 28 22 12 2 625 266 Avg 42.3	10.2 11.6 Avg 13.0 37.8 31.8 14.8 15.0 41.0 33.0 29.0 28.0 22.0 12.0 2.0 22.3 14.8 Net 35.1 35.1 35.1	84t 80t Lg 35 84 67t 28 30 41t 33 29 28 22t 12 2 84 78t EB Lg 12 60 12	18 22 TD 0 1 1 1 0 0 0 0 0 5 2 E 1 1
Eagles Opponents INTs Vincent A. Harris Dawkins Taylor Trotter Mamula Darling Cook Moore Whiting Caldwell Hauck Eagles Opponents Punting Landeta Eagles Opponents Punt Return Rossum	107 108 73	235 322 No. 7 4 4 4 2 1 1 1 1 1 28 18 4524 4524 3011 Ret 28	2405 3733 Yds 91 151 127 59 30 41 33 29 28 22 12 2 625 266 Avg 41.9 41.2	10.2 11.6 Avg 13.0 37.8 31.8 14.8 15.0 41.0 33.0 29.0 28.0 22.0 12.0 2.0 22.3 14.8 Net 35.1 35.1 35.1 35.9	84t 80t Lg 35 84 67t 28 30 41t 33 29 28 22t 12 2 84 78t Eg 60 12 60 7	18 22 TD 0 1 1 1 0 0 0 0 0 5 2 B 1 1 0 0
Eagles Opponents INTs Vincent A. Harris Dawkins Taylor Trotter Mamula Darling Cook Moore Whiting Caldwell Hauck Eagles Opponents Punting Landeta Eagles Opponents Punt Return Rossum C.Johnson	107 108 73	235 322 No. 7 4 4 4 2 1 1 1 1 1 1 28 18 4524 4524 3011 Ret 28 1	2405 3733 Yds 91 151 127 59 30 41 33 29 28 22 12 2 625 266 Avg 42.3 41.9 41.2 FC 17 0	10.2 11.6 Avg 13.0 37.8 31.8 14.8 15.0 41.0 33.0 29.0 22.0 12.0 20.0 22.3 14.8 Net 35.1 35.1 35.1 35.9 Yds 0	84t 80t Lg 35 84 67t 28 30 41t 33 29 28 22t 12 2 84 78t E Lg 60 12 60 7 63 Ng Lg 39 39 0.0 0	18 22 1D 0 1 1 1 1 0 0 0 0 0 5 2 B 1 1 0 0 TD
Eagles Opponents INTs Vincent A. Harris Dawkins Taylor Trotter Mamula Darling Cook Moore Whiting Caldwell Hauck Eagles Opponents Punting Landeta Eagles Opponents Punt Return Rossum C.Johnson Brown	107 108 73	235 322 No. 7 4 4 4 2 1 1 1 1 1 1 28 18 Yds 4524 4524 3011 Ret 28 1 0	2405 3733 Yds 91 151 127 59 30 41 33 29 28 22 12 2 625 266 Avg 42.3 41.9 41.2 FC 17 0	10.2 11.6 Avg 13.0 37.8 31.8 14.8 15.0 41.0 33.0 29.0 22.0 12.0 20.0 12.0 20.0 12.0 35.1 35.1 35.1 35.1 35.9 49.0 29.0 20.0 20.0 20.0 20.0 20.0 20.0 2	84t 80t Lg 35 84 67t 28 30 41t 33 29 28 22t 12 2 84 78t E Lg 12 60 7 63 Ng Lg 39 39 0.0 0	18 22 1D 0 1 1 1 1 0 0 0 0 0 1 1 0 0 0 1 1 0 0 0 1 1 1 0 0 0 0 1 1 1 0 0 0 0 0 1 1 1 0
Eagles Opponents INTs Vincent A. Harris Dawkins Taylor Trotter Mamula Darling Cook Moore Whiting Caldwell Hauck Eagles Opponents Punting Landeta Eagles Opponents Punt Return Rossum C.Johnson	107 108 73	235 322 No. 7 4 4 4 2 1 1 1 1 1 1 28 18 4524 4524 3011 Ret 28 1	2405 3733 Yds 91 151 127 59 30 41 33 29 28 22 12 2 625 266 Avg 42.3 41.9 41.2 FC 17 0	10.2 11.6 Avg 13.0 37.8 31.8 14.8 15.0 41.0 33.0 29.0 22.0 12.0 20.0 22.3 14.8 Net 35.1 35.1 35.1 35.1 0 0	84t 80t Lg 35 84 67t 28 30 41t 33 29 28 22t 12 2 84 78t E Lg 60 12 60 7 63 Ng Lg 39 39 0.0 0	18 22 1D 0 1 1 1 1 0 0 0 0 0 0 1 1 0 0 0 0 1 1 0 0 0 0 1 1 0 0 0 0 0 0 0 1 1 0

Leading Tacklers: Trotter 202, Hauck 122, W.Thomas 116, Dawkins 103, Vincent 100, Darling 98, H.Thomas 72, Jefferson 67, S.Martin 60, Mamula 57

<u>Scoring</u>	<u>TD</u>	<u>Ru</u>	<u>Pa</u>	Rt	PAT	<u>FG</u>	2Pt	<u>Pts</u>
N.Johnson	0	0	0	0	25/25	18/25	0	79
Staley	6	4	2	0			0	36
Broughton	4	0	4	0			0	24
Small	4	0	4	0			0	24
Lewis	3	0	3	0			0	18
Jells	2	0	2	0			0	12
Akers	0	0	0	0	2/2	3/6	0	11
C.Johnson (safety	y) 1	0	1	0			0	8
Bieniemy	1	1	0	0			0	6
Brown	1	0	1	0			0	6
Dawkins	1	0	0	1			0	6
D. Douglas	1	0	1	0			0	6
A. Harris	1	0	0	1			0	6
Mamula	1	0	0	1			0	6
Rossum	1	0	0	1			0	6
Taylor	1	0	0	1			0	6
Whiting	1	0	0	1			0	6
McNabb	0	0	0	0			1	2
Weaver	0	0	0	0			1	2
Team (safety)	0	0	0	0			0	2
Eagles	29	5	18	6	27/27	21/31	2	272
Opponents	36	12	22	2	33/33	36/45	0	357
2-Pt. Conversion	ns:	Eag	les	2-2,	Oppone	ents 0-2		

Field Goals	1-19	20-29	30-39	40-49	<u>50+</u>
N.Johnson	0/0	8/9	5/8	5/6	0/2
Akers	0/0	0/0	0/0	2/3	1/3
Eagles	0/0	8/9	5/8	7/9	1/5
Opponents	1/1	12/13	12/15	9/11	2/5

N.Johnson: (25G) (39G,26N,50N) (50N) (26G,3G) [48G,31G] [28G,27G] [44G,42N] [28G,33B] [] (49G,29G,32N,20G,30G) () (34G) (29G) (44G) (43G) (39N) Akers: ()()()()()()(53G)(59N)()()(48G)(47N)()() (51N) (46G)

Opponents: (31G,25G,32G,31G) (51G,24G) (24G,29G,19G,36G,49N) (35G,25G,23G) (42G,50N) (46G,40G, 32N,41G)(37G,37G,54G) (28G,34N) (38G,28G,33G,22G) (50N) (45G,29G,34G) (43G,28N,27G) () (49N,30G, 34G,33N) (23G,43G,56N,46G) (47G)

Kickoff Returns	No.	<u>Yds</u>	Avg	Lg	<u>TD</u>
Rossum	54	1347	24.9	89t	1
Bieniemy	10	210	21.0	30	0
Whiting	3	49	16.3	21	0
Broughton	1	5	5.0	5	0
E.Smith	1	1	1.0	1	0
Eagles	69	1612	23.4	89t	1
Opponents	57	1305	22.9	48	0

Sacks: Mamula 8.5, Jefferson 4.0, Reese 3.0, T.Williams 3.0, W.Thomas 2.5, Trotter 2.5, H.Douglas 2.0, S.Martin 2.0, Dawkins 1.5, Caldwell 1.0, Cook 1.0, B.Johnson 1.0, H.Thomas 1.0, Vincent 1.0, Whiting 1.0, Team 37.0, Opponents 49.0

		USUAL S	IAKI	EKS
ı	WR	Torrance Small	LDE	Greg Jefferson
	LT	Tra Thomas	LDT	Hollis Thomas
	LG	Doug Brzezinski	RDT	Steve Martin
	С	Steve Everitt	RDE	Mike Mamula
	RG	Jeff Dellenbach	LLB	James Darling
	RT	Lonnie Palelei	MLB	Jeremiah Trotter
	TE	Jed Weaver	RLB	William Thomas
	WR	Charles Johnson	LCB	Troy Vincent
	QB	Doug Pederson (9)	RCB	Bobby Taylor
		Donovan McNabb (6)	SS	Tim Hauck
	RB	Duce Staley	FS	Brian Dawkins
	FB	Kevin Turner (7)		
		Cocil Martin (5)		



Reco	rd: 1	11-5, 2	nd in NFC East	
Head	Coa	ich: An	idy Reid	
S-03	W	41-14	at Dallas	62,872
S-10	L	18-33	NY Giants	65,530
S-17	L	3-6	at Green Bay	59,869
S-24	W	21-7	at New Orleans	64,900
0-01	W	38-10	Atlanta	65,424
0-08	L	14-17	Washington	65,491
0-15	W	33-14	at Arizona	38,293
0-22	W	13-9	Chicago	65,553
0-29	L	7-24		78,087
N-05	W	16-13	Dallas (OT)	65,636
N-12	W	26-23	at Pittsburgh (OT)	56,702
N-19	W	34-9	Arizona	65,356
N-26		23-20		83,284
D-03	L	13-15	Tennessee	65,639
D-10	W	35-24	at Cleveland	72,318
D-24		16-7	Cincinnati	64,902
NFC W	/ILD C	CARD		
D-31	W	21-3	Tampa Bay	65,813
	IVISIO	NAL PL		
J-07	L	10-20	at NY Giants	78,765

TEAM STATS	<u>EAGLES</u>	<u>0PP</u>
Total First Downs	295	295
Rushing	88	105
Passing	182	159
Penalty	25	31
3rd Down: Made/Att	90/224	72/221
3rd Down Pct.	40.2	32.6
4th Down: Made/Att	7/11	14/24
4th Down Pct.	63.6	58.3
Possession Avg.	29:01	30:59
Total Net Yards	5006	4820
Avg. Per Game	312.9	301.3
Total Plays	1017	1055
Avg. Per Play	4.9	4.6
Net Yards Rushing	1882	1830
Avg. Per Game	117.6	114.4
Total Rushes	397	453
Net Yards Passing	3124	2990
Avg. Per Game	195.3	186.9
Sacked/Yards Lost	45/262	50/291
Gross Yards	3386	3281
Att./Completions	575/331	552/314
Completion Pct.	57.6	56.9
Had Intercepted	15	19
Punts/Average	86/42.3	87/40.4
Net Punting Avg.	86/36.0	87/35.0
Penalties/Yards	113/980	111/936
Fumbles/Ball Lost	22/14	27/12
Touchdowns	38	23
Rushing	13	10
Passing	21	11
Returns	4	2

Score By Periods	<u>Q1</u>	<u>Q2</u>	Q3	<u>Q4</u>	<u>0T</u>	Pts
Eagles	57	97	71	120	6	351
Opponents	34	70	40	101	0	245

Doobles		NI.	Vda	A	_	1	TD
Rushing		<u>No.</u>	<u>Yds</u>	Av	_	<u>Lg</u>	<u>TD</u>
McNabb		86	629	7.		54	6
Staley		79	344	4.		60	1
Autry		112	334	3.		15	3
Warren LG		74	296	4.		32t	2
Warren TM		15	42	2.		11	0
Pritchett		58	225	3.		16	1
Mitchell		25	187	7.		85t	2
Martin		13	77	5.		23	0
C.Johnson		5	18	3.		15	0
Akers		1	15	15.		15	0
Detmer		1	8	8.		8	0
Lee		1	2	2.		2	0
Small		1	1		.0	1	0
Eagles		397	1882	4.		85t	13
Opponents		453	1830	4.		37	10
Receiving		<u>No.</u>	Yds			<u>Lg</u>	TD
Lewis		69	735	10.		52	3
C.Johnson		56	642	11.		59	7
Small		40	569	14.		70t	3
Warren LG		32	303	9.		76t	1
Warren TM		1	1	1.	-	1	0
Martin		31	219	7.		26	0
Staley		25	201	8.	-	26	0
Pritchett		25	193	7.		17	0
Autry		24	275	11.	.5	37	1
Mitchell		13	89	6.	.8	21	1
Broughton		12	104	8.	.7	21	0
Pinkston		10	181	18.	.1	45	0
Thomason		10	46	4.	.6	11	5
Brown		9	80	8.	.9	18	1
McNabb		2	5	2.	.5	3	0
Lee		1	20	20.	.0	20	0
D.Douglas		1	9	9.	.0	9	0
Miller		1	9	9.	.0	9	0
Van Dyke		1	8	8.	.0	8	0
Eagles		331	3386	10.	2	70t	21
Opponents		314	3281	10.	4	70t	11
INTs		No.	Yds	Avg		Lg	TD
Vincent		5	34	6.8		17	0
Dawkins		4	62	15.5		32	0
Taylor		3	64	21.3		38	0
Moore		2	24	12.0		20	0
Emmons		2	8	4.0		8	0
Trotter		1	27	27.0		27t	1
Caldwell		1	25	25.0		25t	1
H.Douglas		1	0	0.0		0	0
Harris		0	1			1	0
Eagles		19	255	13.4		38	2
Opponents		15	146	9.7		33	0
Punting	No	Yds	Ava	Net	ТВ		В
Landeta	86	3635	<u>Avg</u> 42.3	36.0	8	Lg 60	0
Eagles	86	3635	42.3	36.0	8	60	
Opponents	87	3516	42.3 40.4	35.0	7	52	0
		Dos	EC		۸.,,	- ا	TD
Punt Return	13	Ret	<u>FC</u>	<u>Yds</u>	Avg 10.5	<u>Lg</u>	<u>TD</u>
Mitchell Bostic		32 1	33 0	335	0.0	72t 0	0
Eagles		33	33	335	10.2	72t	1
Cancaca		33 /7	10	275	0.0	70+	1

Pro Bowl Selections: DE Hugh Douglas, TE Chad Lewis, QB Donovan McNabb, LB Jeremiah Trotter, CB Troy Vincent Passing Att Cmp Yds Cmp% Yds/A

18

375

8.0 70t 1

Opponents

Passing	Att	Cmp	Yds	Cmp%	Yds/Att	TD	TD%	Int	Int%	Lg	Sk/Lost	Rat
McNabb	569	330	3365	58.0	5.91	21	3.7	13	2.3	70t	45/262	77.8
Mitchell	4	1	21	25.0	5.25	0	0.0	0	0.0	21	0/0	49.0
Detmer	1	0	0	0.0	0.00	0	0.0	1	100.0		0/0	0.0
Small	1	0	0	0.0	0.00	0	0.0	1	100.0		0/0	0.0
Eagles	575	331	3386	57.6	5.89	21	3.7	15	2.6	70t	45/262	75.9
Opponents	552	314	3281	56.9	5.94	11	2.0	19	3.4	70t	50/291	66.6

ıshing	No.	Yds	Avg	Lg	TD	Scoring	TD	Ru	Pa	Rt	PAT	FG	2Pt	Pts
cNabb	86	629	7.3	54	6	Akers	0	0	0	0	34/36	29/33	0	121
aley	79	344	4.4	60	1	C.Johnson	7	0	7	0			0	42
itry	112	334	3.0	15	3	McNabb	6	6	0	0			0	36
arren LG	74	296	4.0	32t	2	Mitchell	5	2	1	2			0	30
arren TM	15	42	2.8	11	0	Thomason	5	0	5	0			0	30
itchett	58	225	3.9	16	1	Autry	4	3	1	0			0	24
tchell	25	187	7.5	85t	2	Small	3	0	3	0			1	20
artin	13	77	5.9	23	0	Lewis	3	0	3	0			0	18
Johnson	5	18	3.6	15	0	Warren LG	3	2	1	0			0	18
ers	1	15	15.0	15	0	Brown	1	0	1	0			0	6
etmer	1	8	8.0	8	0	Caldwell	1	0	0	1			0	6
e	1	2	2.0	2	0	Pritchett	1	1	0	0			0	6
nall	1	1	1.0	1	0	Staley	1	1	0	0			0	6
igles	397	1882	4.7	85t	13	Trotter	1	0	0	1			0	6
ponents	453	1830	4.0	37	10	Eagles	38	13	21	4	.,	29/33	1	351
eceiving	No.	<u>Yds</u>	Avg	<u>Lg</u>	TD	Opponents	23	10	11	2	21/21	28/33	1	245
wis	69	735	10.7	52	3	2-Pt. Convers	ions:	Eag	les '	1-2,	Oppone	nts 1-2		
Johnson	56	642	11.5	59	7									
nall	40	569	14.2	70t	3	Field Goals	<u>1-1</u>		20-		30-39			<u>50+</u>
arren LG	32	303	9.5	76t	1	Akers	1/			6/6	14/15			1/1
arren TM	1	1	1.0	1	0	Eagles	1/			/6	14/15	-		1/1
artin	31	219	7.1	26	0	Opponents	0/	U	9	/9	9/11	8/	П	2/2
aley	25	201	8.0	26	0	Akers: (33G,370	3) (336	390	3) (/,3	G) (1395 380	3 19G) ()	(31G	2961
itchett	25	193	7.7	17	0	(51G,29G) (48N)		,				,		
ıtry	24	275	11.5	37	1	(38G,46G) (27G,	. ,				. ,		,	~,
4 - L - H	10	00	/ 0	0.1	1	(555) (50) (270)	555,00) (,_	,	(, (520,7	,,	,,,,	

Akers: [336,376] [336,296] [436] [] [396,386,196] [] [316,296] [516,296] [48N] [40N,346,346,326] [266,456,38N,426,426] [386,466] [276,336,306] [236,406] [] [326,456,41N,336] Opponents: [346,386] [326,366,446,236] [40N,376,386] [] [486] [33N,42N,246] [] [256,336,406] [316] [486,276] [386,526,406] [426] [266,206,44N] [266,426,226,446,506] [296] [31N]

Kickoff Returns	No.	Yds	Avg	Lg	TD
Mitchell	47	1124	23.9	89t	1
D.Douglas	2	50	25.0	41	0
Broughton	1	20	20.0	20	0
Whiting	1	18	18.0	18	0
Pritchett	1	15	15.0	15	0
Thomason	1	10	10.0	10	0
Dawkins	1	2	2.0	2	0
Eagles	54	1239	22.9	89t	1
Opponents	72	1519	21.1	47	0

Leading Tacklers: Trotter 171, Emmons 116, Gardner 95, Moore 94, Dawkins 94, Vincent 92, H.Thomas 81, Simon 74, Caldwell 63, H.Douglas 60, Whiting 60

Sacks: H. Douglas 15.0, Simon 9.5, Mamula 5.5, H. Thomas 4.0, Grasmanis 3.5, Whiting 3.5, Trotter 3.0, Dawkins 2.0, Gardner 1.0, Vincent 1.0, Darling 0.5, Emmons 0.5, Eagles 50.0, Opponents 45.0

	USUAL STARTERS							
WR	Torrance Small	LDE	Brandon Whiting					
LT	Tra Thomas	LDT	Corey Simon					
LG	John Welbourn	RDT	Hollis Thomas					
С	Bubba Miller	RDE	Hugh Douglas					
RG	Jermane Mayberry	WILL	Barry Gardner					
RT	Jon Runyan	MLB	Jeremiah Trotter					
TE	Chad Lewis	SAM	Carlos Emmons					
WR	Charles Johnson	LCB	Troy Vincent					
QB	Donovan McNabb	RCB	Bobby Taylor					
RB	Darnell Autry (7)	SS	Damon Moore					
	Duce Staley (5)	FS	Brian Dawkins					
FB	Cecil Martin							



Reco	rd: 1	11-5, 1	st in NFC East	
Head	Coa	ich: An	idy Reid	
S-09	L	17-20	St. Louis (OT)	66,243
S-23	W	27-3	at Seattle	62,826
S-30	W	40-18	Dallas	66,621
0-07	L	20-21	Arizona	66,360
0-22	W	10- 9	at NY Giants	78,821
0-28	L	10-20	Oakland	65,342
N-04	W	21-7	at Arizona	33,430
N-11	W	48-17	Minnesota	65,638
N-18	W	36-3	at Dallas	63,204
N-25	L	3-13	Washington	65,666
N-29	W	23-10	at Kansas City	77,087
D-09	W	24-14	San Diego	65,438
D-16	W	20-6	at Washington	84,936
D-22	L	3-13	at San Francisco	68,124
D-30	W	24-21	NY Giants	65,885
J-06	W	17-13	at Tampa Bay	65,541
NFC W		CARD		
J12	W	31- 9	Tampa Bay	65,847
		NAL PL		
J-19	W	33-19	at Chicago	66,944
		PIONSHII		
J-27	L	24-29	at St. Louis	66,502

TEAM STATS	EAGLES	<u>OPP</u>
Total First Downs	256	262
Rushing	90	88
Passing	146	150
Penalty	20	24
3rd Down: Made/Att	68/220	71/232
3rd Down Pct.	30.9	30.6
4th Down: Made/Att	9/13	7/13
4th Down Pct.	69.2	53.8
Possession Avg.	28:39	31:21
Total Net Yards	4923	4701
Avg. Per Game	307.7	293.8
Total Plays	974	1017
Avg. Per Play	5.1	4.6
Net Yards Rushing	1778	1837
Avg. Per Game	111.1	114.8
Total Rushes	412	455
Net Yards Passing	3145	2864
Avg. Per Game	196.6	179.0
Sacked/Yards Lost	40/282	45/283
Gross Yards	3427	3147
Att./Completions	522/300	517/288
Completion Pct.	57.5	55.7
Had Intercepted	14	14
Punts/Average	97/43.5	104/40.6
Net Punting/ Avg.	97/36.4	104/34.6
Penalties/Yards	100/768	85/741
Fumbles/Ball Lost	20/10	39/19
Touchdowns	38	20
Rushing	6	6
Passing	27	13
Returns	5	1

Cmp

285

5

10

0

300

288

493

14

14

522

517

<u>Yds</u>

51

143

3427

3147

0

3233

Passing

McNabb

Detmer

Feeley

Eagles

F.Mitchell

Opponents

Cmp%

57.8

35.7

71.4

0.0

57.5

55.7

Yds/Att

6.56 25

3.64

10.21

0.00

6.57

6.09

0

2

0

13

5.1 12

0.0

14.3

0.0

5.2

2.5 14

1

0

Rushing	<u>No.</u> 166	<u>Yds</u> 604	<u>Av</u>	_	<u>Lg</u> 44t	<u>TD</u>
Staley Buckhalter	129	586	4.	-	441 48	2
McNabb	82	482	5.		33	2
Thrash	6	57	9.		24	0
Martin B.Mitchell	9 7	27 9	3.0 1.3		8 11	0
Detmer	8	6	0.8		14	0
Smart	2	6	3.0		6	0
Pinkston	1 2	5 -4	5.0		5 12	0
F.Mitchell Eagles	412	1778	-2.I		48	<u>0</u>
Opponents	455	1837	4.0		80	6
Receiving	<u>No.</u>	Yds		_	<u>Lg</u>	TD
Thrash Staley	63 63	833 626	13. 9.		64t 46t	8 2
Pinkston	42	586			62t	4
Lewis	41	422			33	6
Martin	24	124			17	2
F. Mitchell Buckhalter	21 13	283 130	13. 10.		29 26	1 0
Brown	7	95	13.		18	0
B.Mitchell	6	122			56	0
D.Douglas	5	77			27	2
Stewart Thomason	5 5	52 33			15 11	1 0
Scott	2	26			18	0
Reader	2	14			11	0
Bartrum	1	4	4.		4t	1
Eagles Opponents	300 288	3427 3147	11. 10.		64t 76	27 13
<u>INTs</u>	No.	Yds	Avg		Lg	TD
Vincent	3	0	0.0		0	0
Trotter Harris	2 2	64 22	32.0 11.0		50t 14	1 0
Dawkins	2	15	7.5		15	0
Moore	2	2	1.0		2	0
Hampton	1	38	38.0		38t	1
Cook Taylor	1 1	11 5	11.0 5.0		11 5	0 0
Eagles	14	152	10.9		50t	2
Opponents	14	99	7.1		25	0
	7 4221	Avg 43.5	<u>Net</u> 36.4	TB 10	<u>Lg</u> 64	B 0
	7 4221	43.5	36.4	10	64	0
Opponents 10		40.6	34.6		61	0
Punt Returns B.Mitchell	<u>Ret</u> 39	<u>FC</u> 22	<u>Yds</u> 467	Avg 12.0	<u>Lg</u> 54	TD 0
Brown	5	0	30	6.0	11	0
Cook	0	0	11		11	0
Eagles	44	22		11.5	54	0
Opponents	56	16	488	8.7	30	0
Kickoff Return B. Mitchell	<u>ns</u> <u>No</u> 4				Lg 94t	<u>TD</u> 1
Thrash		5 102			94t 34	0
D.Douglas		2 3	32 16		18	0
Buckhalter			28 28		28	0
Lewis Reese		0 -1 0 -1			-10 -11	0
Eagles	4	-			94t	1
Opponents	6	7 143	0 21	.3	59	0
t <u>TD</u> <u>TD%</u>	Int I	nt% <u> </u>	<u>_g S</u>	k/Los	<u>st</u>	Rat

Score By Perio	<u>ds</u>		<u>Q1</u>	_	12	<u>Q3</u>	<u>Q4</u>	<u>0T</u>		Pts
Eagles			58	14		40	101	0		343
Opponents			50	7	12	30	53	3	2	208
<u>Scoring</u>	<u>TD</u>	Ru	Pa	Rt		PAT	E	G 2	Pt	Pts
Akers	0	0	0	0	37	7/38	26/3	31	0	115
Thrash	8	0	8	0					0	48
Lewis	6	0	6	0					0	36
Pinkston	4	0	4	0					0	24
Staley	4	2	2	0					0	24
Buckhalter	2	2	0	0					0	12
D. Douglas	2	0	2	0					0	12
Martin	2	0	2	0					0	12
McNabb	2	2	0	0					0	12
Bartrum	1	0	1	0					0	6
Dawkins	1	0	0	1					0	6
Hampton	1	0	0	1					0	6
B.Mitchell	1	0	0	1					0	6
F.Mitchell	1	0	1	0					0	6
Moore	1	0	0	1					0	6
Stewart	1	0	1	0					0	6
Trotter	1	0	0	1					0	6
Eagles	38	6	27	5	37	//38	26/3	31	0	343
Opponents	20	6	13	1	17	/17	23/3	32	1	208
2-Pt. Conversion	ons:	Eag	les	0-0,	0p	pone	ents 1	-3		
		_								

Field Goals	<u>1-19</u>	20-29	<u>30-39</u>	40-49	<u>50+</u>
Akers	1/1	9/9	7/8	7/10	2/3
Eagles	1/1	9/9	7/8	7/10	2/3
Opponents	0/0	10/10	5/10	8/12	0/0

Akers: (50G) (48G,49N,21G) (40G,19G) (42G,28G) (44N,25G) (34G) () (36G,21G) (24G,46G,26G,28G,30G) (49G) (24G,33G,38G) (37G)(40G,50G) (20G) (43N,35G) (34N,47G,50N) Opponents: (20G,26G) (41G) (41G,43G) (30N) (24G,21G,24G,

49N) (42G,32G) () (43G) (47N,41N,30G) (37N, 43G, 32G) (29G) (34N,37N) (39N,47G,25G,48N) (21G, 32G) (25G,32G) (42G,23G)

Sacks: H. Douglas 9.5, Simon 7.5, Burgess 6.0, Trotter 3.5, Caldwell 3.0, Kalu 3.0, Whiting 2.5, Grasmanis 2.0, Dawkins 1.5, Vincent 1.5, Cook 1.0, Emmons 1.0, Moore 1.0, Taylor 1.0, Da. Walker 1.0, Eagles 45.0, Opponents

Leading Tacklers: Trotter 164, Caldwell 140, Emmons 110, Dawkins 106, Moore 105, Vincent 79, H.Thomas 70, Simon 53, H.Douglas 53, Burgess 51

Pro Bowl Selections: K David Akers, FS Brian Dawkins, DE Hugh Douglas, TE Chad Lewis, QB Donovan McNabb, T Tra Thomas, LB Jeremiah Trotter, CB Troy

	USUAL S	IARI	EKS
WR	Todd Pinkston	LDE	Brandon Whiting
LT	Tra Thomas	LDT	Corey Simon
LG	John Welbourn	RDT	Hollis Thomas
С	Hank Fraley	RDE	Hugh Douglas
RG	Jermane Mayberry	WILL	Mike Caldwell
RT	Jon Runyan	MLB	Jeremiah Trotter
TE	Chad Lewis	SAM	Carlos Emmons
WR	James Thrash	LCB	Troy Vincent
QB	Donovan McNabb	RCB	Bobby Taylor
RB	D. Staley (10)	SS	Damon Moore
	C. Buckhalter (5)	FS	Brian Dawkins
FB	Cecil Martin		

2.4

7.1

7.1

0.0

2.7 76

64t

16

27

64t

0

39/273

1/ 9

0/ 0

0/ 0

40/ 282

45/283

84.3

17.3

114.0

39.6

83.4

71.0



			st in NFC East	
Head	l Coa	ach: An	idy Reid	
S-08	L	24-27	at Tennessee	68,804
S-16	W	37-7	at Washington	84,982
S-22	W	44-13	Dallas	65,537
S-29	W	35-17	Houston	64,867
0-06	L	25-28	at Jacksonville	65,005
0-20	W	20-10	Tampa Bay	65,523
0-28	W	17-3	NY Giants	65,791
N-03	W	19-13	at Chicago	54,049
N-10	L	13-35	Indianapolis	65,660
N-17	W	38-14	Arizona	64,990
N-25	W	38-17	at San Francisco	67,919
D-01	W	10-3	St. Louis	65,552
D-08	W	27-20	at Seattle	59,862
D-15	W	34-21	Washington	65,615
D-21	W	27-3	at Dallas	63,209
D-28	L	7-10	at NY Giants (OT)	78,782
NFC D	IVISIO	DNAL PL	AY0FF	
J-11	W	20-6	Atlanta	66,452
	HAMI	PIONSHII		
J-19	L	10-27	Tampa Bay	66,713

TEAM STATS	EAGLES	<u>0PP</u>
Total First Downs	311	272
Rushing	124	83
Passing	164	160
Penalty	23	29
3rd Down: Made/Att	90/231	66/213
3rd Down Pct.	39.0	31.0
4th Down: Made/Att	8/16	9/23
4th Down Pct.	50.0	39.1
Possession Avg.	31:10	28:50
Total Net Yards	5604	4754
Avg. Per Game	350.3	297.1
Total Plays	1073	1009
Avg. Per Play	5.2	4.7
Net Yards Rushing	2220	1660
Avg. Per Game	138.8	103.8
Total Rushes	489	390
Net Yards Passing	3384	3094
Avg. Per Game	211.5	193.4
Sacked/Yards Lost	36/222	56/348
Gross Yards	3606	3442
Att./Completions	548/318	563/333
Completion Pct.	58.0	59.1
Had Intercepted	11	15
Punts/Average	79/40.5	90/41.0
Net Punting Avg.	79/32.6	90/33.1
Penalties/Yards	111/897	112/969
Fumbles/Ball Lost	28/13	45/23
Touchdowns	46	27
Rushing	15	5
Passing	27	18
Returns	4	4

Pro Bowl Selections: K David Akers, FS Brian Dawkins, DE Hugh Douglas, TE Chad Lewis, G Jermane Mayberry, QB Donovan McNabb, T Jon Runyan, CB Bobby Taylor, T Tra Thomas, CB Troy Vincent

Rushing		No.	Yds	A۱	'n	Lg	TD	
Staley		269	1029		.8	57	5	
McNabb		63	460		.3	40t	6	
Levens		75	411		.5	47t	1	
Westbrook		46	193		.2	18	0	
Thrash		18	173		.0	32	2	
Akers		1	10	10		10	0	
Feeley		12	6		.5	6	0	
Detmer		2	4		.0	3	1	
Landeta		1	0		.0	0	0	
Martin		1	-4	-4		-4	0	
Pinkston		1	-15	-15		-15	0	
Eagles		489	2220		.5	57	15	
Opponents		390	1660	4	.3	58	5	
Receiving		No.	Yds	<u> A</u>	vg	Lg	TD	
Pinkston		60	798	13	.3	42t	7	
Thrash		52	635	12	.2	39t	6	
Staley		51	541	10	.6	45	3	
Freeman		46	600	13	.0	59t	4	
C.Lewis		42	398		.5	30	3	
Levens		19	124		.5	24	1	
Martin		15	126		.4	53	0	
F.Mitchell		12	105		.8	18	0	
Thomason		10	128	12		24	2	
Westbrook		9	86		.6	20	0	
Dawkins		1	57	57		57t	1	
		1	8			8	0	
Bartrum					.0			
Eagles		318	3606	11		59t	27	
Opponents		333	3442	10	.3	57t	18	
<u>INTs</u>		No.	<u>Yds</u>	Ave	1	<u>Lg</u>	<u>TD</u>	
Taylor		5	43	8.6	5	23t	1	
Barber		2	81	40.5	5	80t	1	
Brown		2	41	20.5	5	29	0	
		_		40.		~ =	_	
Dawkins		2	27	13.5	5	27	0	
Dawkins Vincent		2 2	27 1	13.5		27	0	
					5			
Vincent		2	1	0.0 0.0	5)	1	0	
Vincent Harris M.Lewis		2 1 1	1 0 0).0).0).0	5))	1 0 0	0 0 0	
Vincent Harris M.Lewis Eagles		2 1 1	1 0 0 1 93	0.9 0.0 0.0	5)) ?	1 0 0 80t	0 0 0 	
Vincent Harris M.Lewis Eagles Opponents	No	2 1 1 15 11	1 0 0 193 86	0.9 0.0 0.0 12.9 7.8	5 0 0 7 3	1 0 0 80t 35	0 0 0 2 0	
Vincent Harris M.Lewis Eagles Opponents Punting	<u>No.</u>	2 1 1 15 11 <u>Yds</u>	1 0 0 193 86 Avg	0.9 0.0 0.0 12.9 7.8 Net	5 0 7 3 <u>TB</u>	1 0 0 80t 35 <u>Lg</u>	0 0 0 2 0 <u>B</u>	
Vincent Harris M.Lewis Eagles Opponents Punting Baker LG	55	2 1 1 15 11 Yds 2133	1 0 0 193 86 <u>Avg</u> 38.8	0.5 0.0 0.0 12.9 7.8 Net 31.5	7 3 3 1B 4	1 0 0 80t 35 <u>Lg</u> 51	0 0 0 2 0 B 0	
Vincent Harris M.Lewis Eagles Opponents Punting Baker LG Baker TM	55 13	2 1 1 15 11 Yds 2133 445	1 0 0 193 86 <u>Avg</u> 38.8 34.2	0.5 0.0 12.5 7.8 <u>Net</u> 31.5 29.8	7 3 1 1 1	1 0 0 80t 35 Lg 51 44	0 0 0 2 0 <u>B</u> 0	
Vincent Harris M.Lewis Eagles Opponents Punting Baker LG Baker TM Landeta	55 13 52	2 1 1 15 11 <u>Yds</u> 2133 445 2229	1 0 0 193 86 Avg 38.8 34.2 42.9	0.5 0.0 0.0 12.5 7.8 Net 31.5 29.8 34.6	TB 4 1	1 0 0 80t 35 Lg 51 44 63	0 0 0 2 0 <u>B</u> 0 0	
Vincent Harris M.Lewis Eagles Opponents Punting Baker LG Baker TM Landeta Johnson	55 13 52 14	2 1 1 15 11 Yds 2133 445 2229 523	1 0 0 193 86 Avg 38.8 34.2 42.9 37.4	0.5 0.0 0.0 12.5 7.8 Net 31.5 29.8 34.6 27.7	TB 4 1 7 2	1 0 0 80t 35 Lg 51 44 63 53	0 0 0 2 0 <u>B</u> 0 0 0	
Vincent Harris M.Lewis Eagles Opponents Punting Baker LG Baker TM Landeta Johnson Eagles	55 13 52 14 79	2 1 1 15 11 <u>Yds</u> 2133 445 2229 523 3197	1 0 0 193 86 Avg 38.8 34.2 42.9 37.4 40.5	0.9 0.0 12.9 7.8 Net 31.5 29.8 34.6 27.7	TB 4 1 7 2	1 0 0 80t 35 <u>Lg</u> 51 44 63 53	0 0 0 2 0 <u>B</u> 0 0 0	
Vincent Harris M.Lewis Eagles Opponents Punting Baker LG Baker TM Landeta Johnson	55 13 52 14	2 1 1 15 11 Yds 2133 445 2229 523	1 0 0 193 86 Avg 38.8 34.2 42.9 37.4	0.5 0.0 0.0 12.5 7.8 Net 31.5 29.8 34.6 27.7	TB 4 1 7 2	1 0 0 80t 35 Lg 51 44 63 53	0 0 0 2 0 <u>B</u> 0 0 0	
Vincent Harris M.Lewis Eagles Opponents Punting Baker LG Baker TM Landeta Johnson Eagles	55 13 52 14 79 90	2 1 1 15 11 <u>Yds</u> 2133 445 2229 523 3197	1 0 0 193 86 Avg 38.8 34.2 42.9 37.4 40.5	0.9 0.0 12.9 7.8 Net 31.5 29.8 34.6 27.7	TB 4 1 7 2	1 0 0 80t 35 Lg 51 44 63 53 63 74	0 0 0 2 0 <u>B</u> 0 0 0	
Vincent Harris M.Lewis Eagles Opponents Punting Baker LG Baker TM Landeta Johnson Eagles Opponents	55 13 52 14 79 90	2 1 1 15 11 <u>Yds</u> 2133 445 2229 523 3197 3690	1 0 0 193 86 Avg 38.8 34.2 42.9 37.4 40.5 41.0	0.9 0.0 12.9 7.8 Net 31.5 29.8 34.6 27.7 32.6 33.1	TB 4 1 7 2 10 7	1 0 0 80t 35 Lg 51 44 63 53 63 74 Lg	0 0 0 2 0 0 8 0 0 0 0 0	
Vincent Harris M.Lewis Eagles Opponents Punting Baker LG Baker TM Landeta Johnson Eagles Opponents Punt Retur	55 13 52 14 79 90	2 1 1 15 11 <u>Yds</u> 2133 445 2229 523 3197 3690 <u>Ret</u>	1 0 0 193 86 Avg 38.8 34.2 42.9 37.4 40.5 41.0 FC	0.9 0.0 12.9 7.8 Net 31.5 29.8 34.6 27.7 32.6 33.1 Yds	TB 4 1 7 2 10 7 Avg	1 0 0 80t 35 Lg 51 44 63 53 63 74 Lg	0 0 0 2 0 B 0 0 0 0 0 0 0	
Vincent Harris M.Lewis Eagles Opponents Punting Baker LG Baker TM Landeta Johnson Eagles Opponents Punt Retur B.Mitchell	55 13 52 14 79 90	2 1 1 15 11 <u>Yds</u> 2133 445 2229 523 3197 3690 <u>Ret</u> 46	1 0 0 193 86 Avg 38.8 34.2 42.9 37.4 40.5 41.0 FC 11	0.9 0.0 12.5 7.8 Net 31.5 29.8 34.6 27.7 32.6 33.1 Yds 567	TB 4 1 7 2 10 7 Avg 12.3	1 0 0 80t 35 Lg 51 44 63 53 63 74 Lg 76t	0 0 0 2 0 B 0 0 0 0 0 0 0	
Vincent Harris M.Lewis Eagles Opponents Punting Baker LG Baker TM Landeta Johnson Eagles Opponents Punt Retur B.Mitchell Taylor Eagles	55 13 52 14 79 90	2 1 1 15 11 <u>Yds</u> 2133 445 2229 523 3197 3690 <u>Ret</u> 46	1 0 0 0 193 86 Avg 38.8 34.2 42.9 37.4 40.5 41.0 FC 11 0	0.9 0.0 12.9 7.8 Net 31.5 29.8 34.6 27.7 32.6 33.1 Yds 567 0	TB 4 1 7 2 10 7 Avg 12.3 0.0	1 0 0 80t 35 Lg 51 44 63 53 63 74 Lg 76t 0	0 0 0 2 0 B 0 0 0 0 0 0 0 0	
Vincent Harris M.Lewis Eagles Opponents Punting Baker LG Baker TM Landeta Johnson Eagles Opponents Punt Retur B.Mitchell Taylor Eagles Opponents	55 13 52 14 79 90 ns	2 1 1 15 11 <u>Yds</u> 2133 445 2229 523 3197 3690 <u>Ret</u> 46 1	1 0 0 193 86 Avg 38.8 34.2 42.9 37.4 40.5 41.0 FC 11 0	0.5 0.6 0.6 12.9 7.8 8 31.5 29.8 34.6 27.7 32.6 33.1 Yds 567 0	TB 4 1 7 2 10 7 Avg 12.3 0.0 12.1 14.0	1 0 0 0 80t 35 Lg 51 44 63 53 63 74 Lg 76t 0 76t 90t	0 0 0 2 0 8 0 0 0 0 0 0 0 0 0 0 1 1 0	
Vincent Harris M.Lewis Eagles Opponents Punting Baker LG Baker TM Landeta Johnson Eagles Opponents Punt Retur B.Mitchell Taylor Eagles Opponents Kickoff Ret	55 13 52 14 79 90 ns	2 1 1 15 11 Yds 2133 445 2229 523 3197 3690 Ret 46 1 47 30	1 0 0 193 86 Avg 38.8 34.2 42.9 37.4 40.5 41.0 FC 11 0 11 20 0. Y	0.5 0.0 0.0 12.5 7.8 Net 31.5 29.8 34.6 27.7 32.6 33.1 Yds 567 0 567 420 ds	7 7 8 8 7 7 2 10 7 8 4 10 7 2 12.3 0.0 12.1 14.0	1 0 0 0 80t 35 Lg 51 44 63 53 74 Lg 76t 0 76t 90t Lg	0 0 0 2 0 B 0 0 0 0 0 0 TD 1 2	
Vincent Harris M.Lewis Eagles Opponents Punting Baker LG Baker TM Landeta Johnson Eagles Opponents Punt Retur B.Mitchell Taylor Eagles Opponents Kickoff Ret B.Mitchell	55 13 52 14 79 90 ns	2 1 1 15 11 Yds 2133 445 2229 523 3197 3690 Ret 46 1 47 30	1 0 0 193 86 Avg 38.8 34.2 42.9 37.4 40.5 41.0 FC 11 20 0. Y 33 11	0.9 0.0 0.0 0.0 7.8 Net 31.5 29.8 34.6 27.7 32.6 33.1 Yds 567 420 420	7.0 PB 4 1 7 2 10.0 PB 12.3 0.0 12.1 14.0 PB 14.0 PB 15.0 PB 1	1 0 0 0 80t 35 Lg 51 44 63 53 63 74 Lg 76t 90t Lg 57	0 0 0 0 0 0 0 0 0 0 0 0 0 0 0 0 0 0 0	
Vincent Harris M.Lewis Eagles Opponents Punting Baker LG Baker TM Landeta Johnson Eagles Opponents Punt Retur B.Mitchell Taylor Eagles Opponents Kickoff Ret B.Mitchell D.Douglas	55 13 52 14 79 90 ns	2 1 1 15 11 Yds 2133 445 2229 523 3197 3690 Ret 46 1 47 30	1 0 0 0 193 86 Avg 38.8 34.2 42.9 37.4 40.5 41.0 FC 11 20 0. Y 33 11 4	0.9 0.0 0.0 0.0 7.8 Net 31.5 29.8 34.6 27.7 32.6 33.1 Yds 567 420 420 45 22.77	55 77 78 38 TB 4 1 7 2 10 7 Avg 12.3 0.0 12.1 14.0 Avg 7.0 9.3	1 0 0 0 80t 35 Lg 51 44 63 53 63 74 Lg 76t 90t Lg 57 23	0 0 0 0 0 0 0 0 0 0 0 0 0 0 0 0 0 0 0	
Vincent Harris M.Lewis Eagles Opponents Punting Baker LG Baker TM Landeta Johnson Eagles Opponents Punt Retur B.Mitchell Taylor Eagles Opponents Kickoff Ret B.Mitchell D.Douglas Slechta	55 13 52 14 79 90 ns	2 1 1 15 11 Yds 2133 445 2229 523 3197 3690 Ret 46 1 47 30	1 0 0 0 193 86 Avg 38.8 34.2 42.9 37.4 40.5 41.0 FC 11 20 0. 3 11 4 2	0.9 0.0 0.0 0.0 0.0 0.0 0.0 0.0 0.0 0.0	5 7 7 3 3 TB 4 1 7 2 10 7 Avg 12.3 0.0 12.1 14.0 Avg 7.0 9.3 1.0	1 0 0 0 80t 35 Lg 51 44 63 53 63 74 Lg 76t 90t Lg 57 23 12	0 0 0 0 0 0 0 0 0 0 0 0 0 0 0 0 0 0 0	
Vincent Harris M.Lewis Eagles Opponents Punting Baker LG Baker TM Landeta Johnson Eagles Opponents Punt Retur B.Mitchell Taylor Eagles Opponents Kickoff Ret B.Mitchell D.Douglas Slechta Levens	55 13 52 14 79 90 ns	2 1 1 15 11 Yds 2133 445 2229 523 3197 3690 Ret 46 1 47 30	1 0 0 0 193 86 Avg 38.8 34.2 42.9 37.4 40.5 41.0 FC 11 20 0. 3 11 4 2 1	0.9 0.0 0.0 0.0 0.0 0.0 0.0 0.0 0.0 0.0	55 77 83 TB 4 1 7 2 10 7 Avg 12.3 0.0 12.1 14.0 Avg 7.0 9.3 1.0 4.0	1 0 0 0 80t 35 Lg 51 44 63 53 63 74 Lg 76t 0 76t 90t Lg 57 23 12 24	0 0 0 0 0 0 0 0 0 0 0 0 0 0 0 0 0 0 0	
Vincent Harris M.Lewis Eagles Opponents Punting Baker LG Baker TM Landeta Johnson Eagles Opponents Punt Retur B.Mitchell Taylor Eagles Opponents Kickoff Ret B.Mitchell D.Douglas Slechta Levens Thomason	55 13 52 14 79 90 ns	2 1 1 15 11 Yds 2133 445 2229 523 3197 3690 Ret 46 1 47 30	1 0 0 0 193 86 Avg 38.8 34.2 42.9 37.4 40.5 41.0 FC 11 20 0.3 11 4 2 1 1	0.9 0.0 0.0 0.0 0.0 0.0 0.0 0.0 0.0 0.0	55 77 83 TB 4 1 7 2 10 7 Avg 12.3 0.0 12.1 14.0 4.0 2.0	1 0 0 80t 35 Lg 51 444 63 53 74 Lg 76t 0 76t 90t Lg 24 12	0 0 0 2 0 0 8 0 0 0 0 0 0 0 0 0 0 1 0 0 0 0 0 0	
Vincent Harris M.Lewis Eagles Opponents Punting Baker LG Baker TM Landeta Johnson Eagles Opponents Punt Retur B.Mitchell Taylor Eagles Opponents Kickoff Ret B.Mitchell D.Douglas Slechta Levens Thomason Kalu	55 13 52 14 79 90 ns	2 1 1 15 11 <u>Yds</u> 2133 445 2229 523 3197 3690 <u>Ret</u> 46 1 47 30	1 0 0 0 193 86 Avg 38.8 34.2 42.9 37.4 40.5 41.0 FC 11 20 0.3 11 4 2 1 1 1	0.9 0.0 0.0 0.0 0.0 0.0 0.0 0.0 0.0 0.0	TB 4 1 7 2 100 7 Avg 12.3 0.00 14.0 14.0 2.0 0.0 0.0	1 0 0 0 80t 35 Lg 51 444 63 53 63 74 Lg 57 23 12 24 12 0	0 0 0 2 0 0 8 0 0 0 0 0 0 0 0 0 1 0 0 0 0 0 0 0	
Vincent Harris M.Lewis Eagles Opponents Punting Baker LG Baker TM Landeta Johnson Eagles Opponents Punt Retur B.Mitchell Taylor Eagles Opponents Kickoff Ret B.Mitchell D.Douglas Slechta Levens Thomason Kalu Eagles	55 13 52 14 79 90 ns	2 1 1 15 11 <u>Yds</u> 2133 445 2229 523 3197 3690 <u>Ret</u> 46 1	1 0 0 0 193 86 Avg 38.8 34.2 42.9 37.4 40.5 41.0 FC 11 20 3 11 4 2 1 1 1 1 52 12 12 12 12 12 12 12 12 12 12 12 12 12	0.9 0.0 0.0 0.0 0.0 0.0 0.0 0.0 0.0 0.0	55 10 73 38 TB 4 1 7 2 10 7 Avg 12.3 0.00 12.1 14.0 4.0 2.0 0.0 0.0 0.0 4.9	1 0 0 80t 35 Lg 51 444 63 53 63 74 Lg 76t 90t Lg 57 23 12 24 12 0 57	0 0 0 0 0 0 0 0 0 0 0 0 0 0 0 0 0 0 0	
Vincent Harris M.Lewis Eagles Opponents Punting Baker LG Baker TM Landeta Johnson Eagles Opponents Punt Retur B.Mitchell Taylor Eagles Opponents Kickoff Ret B.Mitchell D.Douglas Slechta Levens Thomason Kalu Eagles Opponents	55 13 52 14 79 90 ns	2 1 1 15 11 <u>Yds</u> 2133 445 2229 523 3197 3690 <u>Ret</u> 46 1 47 30 N	1 0 0 0 193 86 Avg 38.8 34.2 42.9 37.4 40.5 41.0 FC 11 20 3 11 4 2 1 1 1 1 2 1 1 1 1 1 1 1 1 1 1 1	0.9 0.0 0.0 0.0 0.0 0.0 0.0 0.0 0.0 0.0	TB 4 1 7 2 100 7 Avg 12.3 0.00 14.0 9.3 1.0 44.0 2.0 0.0 44.9 1.5	1 0 0 0 80t 35 Lg 51 444 63 53 63 74 Lg 76t 90t Lg 23 12 24 12 0 57 100t	0 0 0 0 0 0 0 0 0 0 0 0 0 0 0 0 0 0 0	
Vincent Harris M.Lewis Eagles Opponents Punting Baker LG Baker TM Landeta Johnson Eagles Opponents Punt Retur B.Mitchell Taylor Eagles Opponents Kickoff Ret B.Mitchell D.Douglas Slechta Levens Thomason Kalu Eagles Opponents Passing	55 13 52 14 79 90 ns	2 1 1 15 11 Yds 2133 445 2229 523 3197 3690 Ret 46 1 1 47 30 N	1 0 0 0 193 86 Avg 38.8 34.2 42.9 37.4 40.5 41.0 FC 11 20 0.3 11 4 2 1 1 1 1 1 1 1 1 1 1 1 1 1 1 1 1	0.9 0.0 0.0 0.0 0.0 0.0 0.0 0.0 0.0 0.0	55 (1) (2) (3) (3) (3) (4) (4) (4) (4) (5) (6) (6) (6) (6) (6) (6) (6) (6) (6) (6	1 0 0 80t 35 Lg 51 444 63 53 63 74 Lg 76t 90t Lg 22 4 12 0 57 100t 9% Ye	0 0 0 2 0 0 0 0 0 0 0 0 0 0 1 0 0 0 0 0	
Vincent Harris M.Lewis Eagles Opponents Punting Baker LG Baker TM Landeta Johnson Eagles Opponents Punt Retur B.Mitchell Taylor Eagles Opponents Kickoff Ret B.Mitchell D.Douglas Slechta Levens Thomason Kalu Eagles Opponents Passing McNabb	55 13 52 14 79 90 ns	2 1 1 15 11 Yds 2133 445 2229 523 3197 3690 Ret 46 1 47 30 No 4 4 4 5 4 6 1	1 0 0 0 193 86 Avg 38.8 34.2 42.9 37.4 40.5 41.0 FC 11 20 0.3 11 4 2 1 1 1 1 1 1 1 1 1 1 1 1 1 1 1 1	0.9 0.1 0.1 0.1 0.1 0.1 0.1 0.1 0.1 0.1 0.1	55 (1) (2) (3) (3) (3) (4) (4) (4) (5) (5) (5) (6) (6) (6) (7) (7) (7) (7) (7) (7) (7) (7) (7) (7	1 0 0 0 80t 35 Lg 51 444 63 53 63 74 Lg 76t 0 76t 90t Lg 24 12 0 57 100t 12 3.4	0 0 0 2 0 8 0 0 0 0 0 0 0 0 0 1 1 2 1 0 0 0 0 0 0 0	
Vincent Harris M.Lewis Eagles Opponents Punting Baker LG Baker TM Landeta Johnson Eagles Opponents Punt Retur B.Mitchell Taylor Eagles Opponents Kickoff Ret B.Mitchell D.Douglas Slechta Levens Thomason Kalu Eagles Opponents Passing	55 13 52 14 79 90 ns	2 1 1 15 11 Yds 2133 445 2229 523 3197 3690 Ret 46 1 1 47 30 N	1 0 0 0 193 86 Avg 38.8 34.2 42.9 37.4 40.5 41.0 FC 11 20 0.3 11 4 2 1 1 1 1 1 1 1 1 1 1 1 1 1 1 1 1	0.9 0.0 0.0 0.0 0.0 0.0 0.0 0.0 0.0 0.0	55 (1) (2) (3) (3) (3) (4) (4) (4) (5) (5) (5) (5) (5) (6) (7) (7) (7) (7) (7) (7) (7) (7) (7) (7	1 0 0 80t 35 Lg 51 444 63 53 63 74 Lg 76t 90t Lg 22 4 12 0 57 100t 9% Ye	0 0 0 2 0 0 0 0 0 0 0 0 0 0 1 0 0 0 0 0	

Score By Perio	<u>ds</u>		<u>Q1</u>	Q	2	<u>Q3</u>	<u>Q4</u>	<u>0T</u>		<u>Pts</u>
Eagles			85	16	1	79	90	0		415
Opponents			61	6	1	50	66	3	:	241
Scoring	TD	<u>Ru</u>	<u>Pa</u>	Rt		PAT	<u> </u>	G 2	Pt	<u>Pts</u>
Akers	0	0	0	0	43	3/43	30/3	34	0	133
Staley	8	5	3	0					1	50
Thrash	8	2	6	0					0	48
Pinkston	7	0	7	0					0	42
McNabb	6	6	0	0					0	36
Freeman	4	0	4	0					0	24
C.Lewis	3	0	3	0					2	22
Levens	2	1	1	0					0	12
Thomason	2	0	2	0					0	12
Barber	1	0	0	1					0	6
Dawkins	1	0	1	0					0	6
Detmer	1	1	0	0					0	6
Emmons	1	0	0	1					0	6
B.Mitchell	1	0	0	1					0	6
Taylor	1	0	0	1					0	6
Eagles	46	15	27	4	43	3/43	30/3	34	3	415
Opponents	27	5	18	4	24	/24	17/2	21	2	241
2-Pt. Conversion	ons:	Eag	les	3-3,	0p	pone	ents 2	-3		
Field Goals	1-1	9	20-	29		30-3	9 4	0-49)	50+
Akers	0/	0	-	9/9		14/1	6	6/7	7	1/2

Field Goals	<u>1-19</u>	20-29	<u>30-39</u>	<u>40-49</u>	<u>50+</u>
Akers	0/0	9/9	14/16	6/7	1/2
Eagles	0/0	9/9	14/16	6/7	1/2
Opponents	0/0	2/3	8/9	6/7	1/2

Akers: (30G) (22G,40G,47G) (51G,20G,32G) (25G, 41G) (31G) (30G,36G) (50N,27G,36G,35G) (23G,36G, 27G,22G) (34G,20G) (34G) (48N,43G) (31G) (33G,40G, 39N) (28G,45G) (32G,39G) (35N) **Opponents:** (33G,47G) () (47G,33G) (48G) (34G,31G) (48G,29N) (26G) (30G,53G) (48N) () (35G) (55N,22G) (34G,43G) () (42G) (36N,39G)

Sacks: H.Douglas 12.5, Kalu 8.0, Walker 7.5, Whiting 6.0, Grasmanis 4.0, Emmons 3.5, Dawkins 3.0, Bishop 2.0, Simon 2.0, Reese 1.5, Barber 1.0, Brown 1.0, Cook 1.0, Gardner 1.0, M.Lewis 1.0, Team 1.0,

Eagles 56.0, Opponents 36.0

Leading Tacklers: Dawkins 131, Barber 119, Kirkland 105, Emmons 92, Reese 73, Vincent 67, Bishop 63, H. Douglas 55 Taylor 49 Walker 49

U	Douglas 55, Taylor 49, Walker 49									
0			USI	JAL S	TART	ERS				
1 0 1 2 TD	WR LT LG C RG RT	Todd P Tra Tho John W Hank F Jermai	omas Velbou Traley ne May	rn	LDE Brandon Whiting LDT Corey Simon RDT Darwin Walker RDE Hugh Douglas WILL Shawn Barber MLB Levon Kirkland					
0 0 0 0 0	TE WR QB RB FB	Jon Ru Chad L James Donova A.J. Fe Duce S Cecil M	ewis Thras n McNa eley (5 taley	abb (10)	SAM LCB RCB SS FS	Carlos Emm Troy Vincen Bobby Taylo Blaine Bish Brian Dawk	nons t or op			
0										
6.34 6.56 8.00 57.00 25.00	TD 17 6 2 1	TD% 4.7 3.9 7.1 100.0 100.0	6 5 0 0	Int% 1.' 3.: 0.(0.(7 59t 2 53 0 37 0 57t 0 25t	28/166 7/48 7 1/8 6 0/0 6 0/0	Rat 86.0 75.4 115.8 158.3 158.3			
0.00 0.00 6.58 6.11	0 0 27 18	0.0 0.0 4.9 3.2	0 0 11 15	0.0 0.0 2.0 2.1)) 59 1	36/222	39.6 39.6 85.9 76.4			

19

1

1

0

318

224

57

25

0

3606

3442

67.9

100.0

100.0

0.0

0.0

58.0

59.1

28

1

1

2

548

Detmer

Levens

Eagles

B.Mitchell

Westbrook

F.Mitchell

Opponents



			st in NFC East	
	LUa		dy Reid	
S-08	L	0-17	Tampa Bay	67,772
S-14	L	10-31	New England	67,624
S-28	W	23-13	at Buffalo	73,305
0-05	W	27-25	Washington	67,792
0-12	L	21-23	at Dallas	63,648
0-19	W	14-10	at NY Giants	78,883
0-26	W	24-17	NY Jets	67,853
N-02	W	23-16	at Atlanta	70,064
N-10	W	17-14	at Green Bay	70,291
N-16	W	28-10	New York Giants	67,867
N-23	W	33-20	New Orleans	67,802
N-30	W	25-16	at Carolina	72,977
D-07	W	36-10	Dallas	69,773
D-15	W	34-27	at Miami	73,780
D-21	L	28-31	San Francisco (OT)	67,866
D-27	W	31-7	at Washington	76,766
NFC D	IVISIO	NAL PLA	YOFF	
J-11	W	20-17	Green Bay (OT)	67,707
NFC C	HAME	PIONSHIP	,	
J-18	L	3-14	Carolina	67,862

TEAM STATS	EAGLES	<u>0PP</u>
Total First Downs	302	306
Rushing	105	116
Passing	156	171
Penalty	41	19
3rd Down: Made/Att	69/190	78/221
3rd Down Pct.	36.3	35.3
4th Down: Made/Att	3/7	8/22
4th Down Pct.	42.9	36.4
Possession Avg.	28:17	31:43
Total Net Yards	5035	5307
Avg. Per Game	314.7	331.7
Total Plays	944	1058
Avg. Per Play	5.3	5.0
Net Yards Rushing	2015	2071
Avg. Per Game	125.9	129.4
Total Rushes	417	461
Net Yards Passing	3020	3236
Avg. Per Game	188.8	202.3
Sacked/Yards Lost	43/253	38/248
Gross Yards	3273	3484
Att./Completions	484/279	559/337
Completion Pct.	57.6	60.3
Had Intercepted	11	13
Punts/Average	79/40.6	78/38.9
Net Punting Avg.	79/34.6	78/33.6
Penalties/Yards	96/817	129/1105
Fumbles/Ball Lost	21/11	26/13
Touchdowns	43	32
Rushing	23	13
Passing	17	17
Returns	3	2
	· ·	-

Pro Bowl Selections: QB Donovan McNabb,	DT Corey
Simon, CB Troy Vincent	

Leading Tacklers: Simoneau 149, Wayne 135, M.Lewis 132, Emmons 123, Kalu 74, Vincent 70, Simon 64, Walker 64, Hart 61, Whiting 58

,	7 8 5 3 0 0
Staley 96 463 4.8 22	5 3 0 0
,	3 0 0
M N 11	0 0
McNabb 71 355 5.0 34	0
Thrash 5 52 10.4 47	-
Ritchie 1 1 1.0 1	0
Pinkston 1 -11 -11.0 -11	
Eagles 417 2015 4.8 64t	23
Opponents 461 2071 4.5 76t	13
Receiving No. Yds Avg Lg	TD
Thrash 49 558 11.4 51	1
Westbrook 37 332 9.0 38	4
Pinkston 36 575 16.0 59	2
Staley 36 382 10.6 52t	2
Mitchell 35 498 14.2 39	2
Smith 27 321 11.9 36	1
C.Lewis 23 293 12.7 29	1
Ritchie 17 86 5.1 12	3
Buckhalter 10 133 13.3 27	1
G.Lewis 6 95 15.8 25	0
Mahe 1 5 5.0 5	0
McMullen 1 2 2.0 2	0
McNabb 1 -7 -7.0 -7	-
Eagles 279 3273 11.7 59	17
Opponents 337 3484 10.3 60t	17
<u>INTs No. Yds Avg Lg</u>	TD
INTs No. Yds Avg Lg M.Lewis 3 31 10.3 23	0

<u>INTs</u>	<u>No.</u>	Yds	<u>Avg</u>	<u>Lg</u>	TI
M.Lewis	3	31	10.3	23	(
Vincent	3	28	9.3	28	(
Sheppard	1	34	34.0	34	(
Wayne	1	33	33.0	33	1
Kalu	1	15	15.0	15t	
Brown	1	10	10.0	10	(
Hood	1	5	5.0	5	-
Taylor	1	2	2.0	2	1
Dawkins	1	0	0.0	0	1
Eagles	13	158	12.2	34	•
Opponents	11	161	14.6	34	•

Punt Returns	Ret	FC	Yds	Avg	Lg	TD
Westbrook	20	16	306	15.3	84t	2
Mahe	6	6	55	9.2	17	0
Sheppard	4	1	15	3.8	5	0
Thrash	1	1	2	2.0	2	0
Eagles	31	24	378	12.2	84t	2
Opponents	35	15	272	7.8	72	0

No.	<u>Yds</u>	Avg	Lg	TD
34	815	24.0	54	0
23	487	21.2	47	0
7	93	13.3	24	0
1	-8	-8.0	-8	0
65	1387	21.3	54	0
74	1590	21.5	54	1
	34 23 7 1	34 815 23 487 7 93 1 -8 65 1387	34 815 24.0 23 487 21.2 7 93 13.3 1 -8 -8.0 65 1387 21.3	34 815 24.0 54 23 487 21.2 47 7 93 13.3 24 1 -8 -8.0 -8 65 1387 21.3 54

Score By Periods Eagles Opponents			Q1 82 43	10	12 12	Q3 59 62	Q4 131 88	OT 0 3	3	Pts 374 287
Scoring	TD	Ru	<u>Pa</u>	Rt	Į	PAT	E	G 2P	t	<u>Pts</u>
Akers	0	0	0	0	42	2/42	24/2	29	0	114
Westbrook	13	7	4	2					0	78
Buckhalter	9	8	1	0					0	54
Staley	7	5	2	0					0	42
McNabb	3	3	0	0					0	18
Ritchie	3	0	3	0					0	18
Mitchell	2	0	2	0					0	12
Pinkston	2	0	2	0					0	12
Kalu	1	0	0	1					0	6
C.Lewis	1	0	1	0					0	6
Smith	1	0	1	0					0	6
Thrash	1	0	1	0					0	6
Team (safety)	0	0	0	0					0	2
Eagles	43	23	17	3	42	/42	24/2	.9	0	374
Opponents	32	13	17	2	27	/28	22/3	10	1	287
2-Pt. Conversions: Eagles 0-1, Opponents 1-4										

 Field Goals
 1-19
 20-29
 30-39
 40-49
 50+

 Akers
 0/0
 9/9
 7/7
 6/10
 2/3

Akers 0/0 9/9 7/7 6/10 2/3
Eagles 0/0 9/9 7/7 6/10 2/3
Opponents 0/0 10/10 5/7 4/7 3/6

Akers: () [576] [266,346,226] [526,366] () () [55N, 306] [216,256,41B,406] [47N,216] () [366,416,426,336] [356,486,386,296] [226,216] [466,426] [42N,47N] [266] Opponents: [236] [276] [51N] [486,456,376,536] [516,226,286] [396] [306,55N] [406,256,466] [45N] [306] [45B] [206,32N,38N,49N] [296] [276,506] [336, 256,226] [52N]

<u>Punting</u>	No	Yds	Avg	Net	TB	Lg	<u>B</u>
D.Johnson	79	3207	40.6	34.6	10	60	0
Eagles	79	3207	40.6	34.6	10	60	0
Opponents	78	3037	38.9	33.6	2	69	1

Sacks: Simon 7.5, Walker 6.0, Kalu 5.5, Wayne 3.0, M.Lewis 2.0, Rayburn 2.0, Simoneau 2.0, Whiting 2.0, Brown 1.0, Grasmanis 1.0, Hart 1.0, Reese 1.0, Coleman 0.5, Dawkins 0.5, Eagles 38.0, Opponents 43.0

	USUAL S	TAR'	TERS
WR	Todd Pinkston	LDE	Brandon Whiting
LT	Tra Thomas	LDT	Corey Simon
LG	John Welbourn	RDT	Darwin Walker
С	Hank Fraley	RDE	N.D. Kalu
RG	Bobbie Williams	WILL	Nate Wayne
RT	Jon Runyan	MLB	Mark Simoneau
TE	Chad Lewis	SAM	Carlos Emmons
WR	James Thrash	LCB	Troy Vincent
QB	Donovan McNabb	RCB	Lito Sheppard (9)
RB	Brian Westbrook (8)		Bobby Taylor (7)
	Correll Buckhalter (5)	SS	Michael Lewis
	Duce Staley (4)	FS	Clinton Hart (9)
FB	Jon Ritchie		Brian Dawkins (7)

<u>Passing</u>	<u>Att</u>	<u>Cmp</u>	<u>Yds</u>	Cmp%	Yds/Att	<u>TD</u>	TD%	<u>Int</u>	Int%	<u>Lg</u>	Sk/Lost	<u>Rat</u>
McNabb	478	275	3216	57.5	6.73	16	3.3	11	2.3	59	43/253	79.6
Detmer	5	3	32	60.0	6.40	0	0.0	0	0.0	15	0/0	78.8
Mitchell	1	1	25	100.0	25.00	1	100.0	0	0.0	25t	0/0	158.3
Eagles	484	279	3273	57.6	6.76	17	3.5	11	2.3	59	43/253	80.5
Opponents	559	337	3484	60.3	6.23	17	3.0	13	2.3	60t	38/248	78.7



Q4 OT

83

82 0 260

<u>Pts</u>

386 3

Q2 121 **Q3** 79

83 41

Q1

100

54

Score By Periods

Eagles

Opponents

Reco	rd: 1	13-3, 1	st in NFC East	
Head	Coa	ich: Án	dy Reid	
S-12	W	31-17	NY Giants	67,532
S-20	W	27-16	Minnesota	67,676
S-26	W	30-13	at Detroit	62,472
0-03	W	19-9	at Chicago	61,894
0-17	W	30-8	Carolina	67,707
0-24	W	34-31	at Cleveland (OT)	73,394
0-31	W	15-10	Baltimore	67,715
N-07	L	3-27	at Pittsburgh	64,975
N-15	W	49-21	at Dallas	64,190
N-21	W	28-6	Washington	67,720
N-28	W	27-6	at NY Giants	78,830
D-05	W	47-17	Green Bay	67,723
D-12	W	17-14	at Washington	90,089
D-19	W	12-7	Dallas	67,723
D-27	L	7-20	at St. Louis	66,129
J-02	L	10-38	Cincinnati	67,074
NFC D	IVISIO	NAL PL	AYOFF	
J-16	W	27-14	Minnesota	67,722
NFC C	HAME	PIONSHIE	•	
J-23	W	27-10	Atlanta	67,717
SUPER	RBOW	/L XXXIX		
F-06	L	21-24	New England	78,125

TEAM STATS	EAGLES	<u>0PP</u>
Total First Downs	301	299
Rushing	87	101
Passing	188	165
Penalty	26	33
3rd Down: Made/Att	72/195	82/229
3rd Down Pct.	36.9	35.8
4th Down: Made/Att	0/4	9/19
4th Down Pct.	0.0	47.4
Possession Avg.	28:26	31:34
Total Net Yards	5618	5115
Avg. Per Game	351.1	319.7
Total Plays	960	1039
Avg. Per Play	5.9	4.9
Net Yards Rushing	1639	1903
Avg. Per Game	102.4	118.9
Total Rushes	376	442
Net Yards Passing	3979	3212
Avg. Per Game	248.7	200.8
Sacked/Yards Lost	37/229	47/263
Gross Yards	4208	3475
Att./Completions	547/336	550/334
Completion Pct.	61.4	60.7
Had Intercepted	11	17
Punts/Average	73/42.0	89/42.5
Net Punting Avg.	73/37.1	89/35.4
Penalties/Yards	124/952	119/1001
Fumbles/Ball Lost	17/11	29/11
Touchdowns	44	30
Rushing	10	13
Passing	32	16
Returns	2	1

Sacks: Kearse 7.5, Rayburn 6.0, Simon 5.5, Walker 4.5, Brown 3.0, Dawkins 3.0, Douglas 3.0, Burgess 2.5, McDougle 2.0, Simoneau 1.5, Green 1.0, Reese 1.0, Sheppard 1.0, Trotter 1.0, Wayne 1.0, Wynn 1.0, Jones 0.5, Eagles 47.0, Opponents 37.0

Leading Tacklers: M.Lewis 129, Dawkins 95, Brown 94, Jones 90, Trotter 80, Simoneau 60, Sheppard 59, Adams 54, Walker 47, Rayburn 46

Rushing Westbrook Levens McNabb Mahe McCoo Tapeh G. Lewis Blake Owens Detmer Eagles Opponents	No. 177 94 41 23 9 12 4 3 3 10 376 442	Yds 812 410 220 91 54 42 16 6 -5 -7 1639 1903	Av. 4. 4. 5. 4. 6. 3. 4. 21 4. 4.	66	_g 500 445 228 222 112 110 111 8 6 2 2 500	TD 3 4 3 0 0 0 0 0 0 10 13
Receiving Owens Westbrook Pinkston Smith C. Lewis Mitchell G. Lewis Mahe Levens Parry Bartrum Ritchie McMullen McCoo Tapeh Eagles Opponents	No. 77 73 366 34 29 22 17 14 9 9 5 4 3 2 2 336 334	Yds 1200 703 676 377 267 377 183 123 92 75 45 36 24 15 4208	15. 15. 15. 15. 15. 15. 15. 15. 15. 15.	66 96 96 96 96 96 96 96 96 96 96 96 96 9	Lg 559t 50 80 31 21 60 25 30 23 22 17 11 15 8 13 80 52	TD 14 6 1 5 3 2 0 0 0 0 1 0 0 0 0 0 0 0 0 0 0 0 0 0 0
INTs Sheppard Dawkins Brown Reese Hood Jones M.Lewis Mikell Eagles Opponents	No. 5 4 2 2 1 1 1 1 1 1 1 1 1 1 1 1 1 1 1 1 1	Yds 172 40 33 22 20 0 0 0	Avg 34.4 10.0 16.5 11.0 20.0 0.0 0.0 16.9 12.7	10	Lg 01t 32 33 15 20 0 0	TD 2 0 0 0 0 0 0 0 0 0 0 0 0 1
Punt Returns Wynn Mahe Sheppard Reed Westbrook Eagles Opponents	Ret 18 19 2 0 2 41 34	FC 7 8 5 0 0 20 13	Yds 194 109	Avg 10.8 5.7 21.0 7.0 9.2 6.5	<u>Lg</u>	TD 0 0 0 0 0 0 0 0 0 0 0 0 0 0 0 0 0 0 0
Kickoff Returns Reed Hood Mahe G.Lewis Parry Wynn Eagles Opponents Passing	No 33 15 3 2 2 2 1 5 6 73	76 33 3 2 2 2 2 2 2 2 2 2 2 2 2 2 2 2 2 2	61 23 36 22 44 14 28 14 24 12 21 21	2.4 3.7 3.0 2.0 .0 .7	Lg 66 45 22 15 14 21 66 73	TD 0 0 0 0 0 0 0 0 0

McNabb	41	220	5.4	28	3						
Mahe	23	91	4.0	22	0	Scoring	TD Ru	Pa Rt	<u>PAT</u>	FG 2P	t Pts
McCoo	9	54	6.0	12	0	Akers	0 0	0 0	41/42	27/32	0 122
Tapeh	12	42	3.5	10	0	Owens	14 0	14 0			0 84
				11	0		9 3	6 0			0 54
G. Lewis	4	16	4.0		-	Westbrook					
Blake	3	6	2.0	8	0	Smith	5 0	5 0			0 30
Owens	3	-5	-1.7	6	0	Levens	4 4	0 0			0 24
Detmer	10	-7	7	2	0	C. Lewis	3 0	3 0			0 18
	376	1639	4.4	50	10	McNabb	3 3	0 0			0 18
Eagles											
Opponents	442	1903	4.3	72t	13	Mitchell	2 0	2 0			0 12
						Sheppard	2 0	0 2			0 12
Receiving	No.	Yds	Avg	Lg	TD	Bartrum	1 0	1 0			0 6
Owens	77	1200	15.6	59t	14	Pinkston	1 0	1 0			0 6
Westbrook									/4//0		
	73	703	9.6	50	6	Eagles			-	•	386
Pinkston	36	676	18.8	80	1	Opponents	30 13	16 1	27/27	17/24	1 260
Smith	34	377	11.1	31	5						
C. Lewis	29	267	9.2	21	3	2-Pt. Convers	ions: Eagl	es 0-2,	, Opponen	ıts 1-3	
Mitchell	22	377		60	2		3				
G. Lewis	17	183		25	0	<u>Field Goals</u>	<u>1-19</u>	<u> 20-29</u>	<u>30-39</u>	<u>40-49</u>	<u>50+</u>
Mahe	14	123	8.8	30	0	Akers	0/0	4/4	6/7	15/18	2/3
Levens	9	92	10.2	23	0	Eagles	0/0	4/4	6/7		2/3
Parry	9	75	8.3	22	0	•					
,						Opponents	1/1	5/5	5/7	4/9	2/2
Bartrum	5	45	9.0	17	1						
Ritchie	4	36	9.0	11	0						
McMullen	3	24	8.0	15	0	Akers: (45G,5	3N) (37G 4	7G) (2 <i>6</i>	SG 47G 39	G)	
McCoo	2	15	7.5	8	0	(51G,42G,42G,					:nc)
Tapeh	2	15	7.5	13	0	[20G,41G,43G]			42G) (22G	,45G,47G,	22GJ
Eagles	336	4208	12.5	80	32	(48N,38G) ()() (45N,46G)			
Opponents	334	3475	10.4	52	16	Opponents: (5	3G) (42G 1	9G 390	3 44N) () I	[25G] [] [3	18G)
- ррошение	• • • •				. •	[44G] [33N,42	,	,			
INTs	No.	Yds	Avg	Lg	<u>TD</u>				,	20, 310) (400)
						(43N) (46N) (4	4N,28G,29	6) (3/1	N,5UG)		
Sheppard	5	172	34.4	101t	2						
Dawkins	4	40	10.0	32	0	Punting N	No Yds	Avg	Net	TB Lg	<u>B</u>
Brown	2	33	16.5	33	0		72 3032	42.1		6 62	
Reese	2	22	11 በ	15	N						
Reese	2	22	11.0	15	0	Akers	1 36	36.0	16.0	1 36	0
Hood	1	20	20.0	20	0	Akers			16.0		0
	1 1	20 0			0	Akers Eagles	1 36 73 3068	36.0 42.0	16.0 37.1	1 36 7 62	0 0
Hood	1	20	20.0	20	0	Akers Eagles	1 36	36.0	16.0 37.1	1 36	0 0
Hood Jones M.Lewis	1 1	20 0 0	20.0 0.0 0.0	20 0	0 0 0	Akers Eagles Opponents	1 36 73 3068 89 3785	36.0 42.0 42.5	16.0 37.1 35.4	1 36 7 62 13 68	0 0 1
Hood Jones M.Lewis Mikell	1 1 1 1	20 0 0 0	20.0 0.0 0.0 0.0	20 0 0 0	0 0 0 0	Akers Eagles	1 36 73 3068 89 3785	36.0 42.0 42.5	16.0 37.1 35.4	1 36 7 62 13 68	0 0 1
Hood Jones M.Lewis Mikell Eagles	1 1 1 1	20 0 0 0 287	20.0 0.0 0.0 0.0 16.9	20 0 0 0 0	0 0 0 0	Akers Eagles Opponents	1 36 73 3068 89 3785 ections: K	36.0 42.0 42.5 David A	16.0 37.1 35.4 Akers, FS	1 36 7 62 13 68 Brian Dav	0 0 1
Hood Jones M.Lewis Mikell	1 1 1 1	20 0 0 0	20.0 0.0 0.0 0.0	20 0 0 0	0 0 0 0	Akers Eagles Opponents Pro Bowl Sele SS Michael Le	1 36 73 3068 89 3785 ections: K	36.0 42.0 42.5 David <i>A</i>	16.0 37.1 35.4 Akers, FS	1 36 7 62 13 68 Brian Day	0 0 1 wkins,
Hood Jones M.Lewis Mikell Eagles Opponents	1 1 1 1 17 11	20 0 0 0 287 140	20.0 0.0 0.0 0.0 16.9 12.7	20 0 0 0 101t 41	0 0 0 0 2 1	Akers Eagles Opponents Pro Bowl Sele SS Michael Le Owens, ST/LB	1 36 73 3068 89 3785 ections: K l ewis, QB Do lke Reese	36.0 42.0 42.5 David A onovan	16.0 37.1 35.4 Akers, FS McNabb, ito Sheppa	1 36 7 62 13 68 Brian Dav WR Terrard, T Tra	0 1 wkins,
Hood Jones M.Lewis Mikell Eagles Opponents Punt Returns	1 1 1 1 17 11 Ret	20 0 0 0 287 140	20.0 0.0 0.0 0.0 16.9 12.7	20 0 0 0 101t 41	0 0 0 0 2 1	Akers Eagles Opponents Pro Bowl Sele SS Michael Le	1 36 73 3068 89 3785 ections: K l ewis, QB Do lke Reese	36.0 42.0 42.5 David A onovan	16.0 37.1 35.4 Akers, FS McNabb, ito Sheppa	1 36 7 62 13 68 Brian Dav WR Terrard, T Tra	0 1 wkins,
Hood Jones M.Lewis Mikell Eagles Opponents	1 1 1 1 17 11	20 0 0 0 287 140	20.0 0.0 0.0 0.0 16.9 12.7	20 0 0 0 101t 41	0 0 0 0 2 1	Akers Eagles Opponents Pro Bowl Sele SS Michael Le Owens, ST/LB Thomas, LB J	1 36 73 3068 89 3785 ections: K wis, QB Do Ike Reese eremiah To	36.0 42.0 42.5 David A pnovan e, CB Li rotter,	16.0 37.1 35.4 Akers, FS McNabb, ito Sheppa RB Brian	1 36 7 62 13 68 Brian Day WR Terreard, T Tra Westbrook	0 1 wkins,
Hood Jones M.Lewis Mikell Eagles Opponents Punt Returns	1 1 1 1 17 11 Ret	20 0 0 0 287 140	20.0 0.0 0.0 0.0 16.9 12.7	20 0 0 0 101t 41 2 <u>Lg</u> 3 40	0 0 0 0 2 1	Akers Eagles Opponents Pro Bowl Sele SS Michael Le Owens, ST/LB Thomas, LB J	1 36 73 3068 89 3785 ections: K wis, QB Do Ike Reese eremiah To	36.0 42.0 42.5 David Aonovan e, CB Li rotter,	37.1 35.4 Akers, FS McNabb, ito Sheppa RB Brian	1 36 7 62 13 68 Brian Day WR Terrard, T Tra Westbrook	0 1 wkins,
Hood Jones M.Lewis Mikell Eagles Opponents Punt Returns Wynn Mahe	1 1 1 17 11 <u>Ret</u> 18 19	20 0 0 0 287 140 <u>FC</u> 7	20.0 0.0 0.0 0.0 16.9 12.7 Yds Avg 194 10.8 109 5	20 0 0 0 101t 41 41 42 3 40 7 25	0 0 0 0 2 1 TD 0	Akers Eagles Opponents Pro Bowl Sele SS Michael Le Owens, ST/LB Thomas, LB J	1 36 73 3068 89 3785 ections: K wis, QB Do Ike Reese eremiah To	36.0 42.0 42.5 David A pnovan e, CB Li rotter,	37.1 35.4 Akers, FS McNabb, ito Sheppa RB Brian	1 36 7 62 13 68 Brian Day WR Terreard, T Tra Westbrook	0 1 wkins,
Hood Jones M.Lewis Mikell Eagles Opponents Punt Returns Wynn Mahe Sheppard	1 1 1 17 11 Ret 18 19 2	20 0 0 0 287 140 FC 7 8 5	20.0 0.0 0.0 0.0 16.9 12.7 Yds Avg 194 10.8 109 5.5 42 21.0	20 0 0 101t 41 2 <u>Lg</u> 3 40 7 25 0 39	0 0 0 2 1 <u>TD</u> 0 0	Akers Eagles Opponents Pro Bowl Sele SS Michael Le Owens, ST/LB Thomas, LB J WR Todd I	1 36 73 3068 89 3785 ections: K wis, QB Do Ike Reese eremiah To USUAL	36.0 42.0 42.5 David Approvance, CB Lirotter,	37.1 35.4 Akers, FS McNabb, ito Sheppa RB Brian ARTER DE Jevo	1 36 7 62 13 68 Brian Day WR Terrard, T Tra Westbrook S n Kearse	0 1 wkins,
Hood Jones M.Lewis Mikell Eagles Opponents Punt Returns Wynn Mahe Sheppard Reed	1 1 1 1 17 11 Ret 18 19 2 0	20 0 0 0 287 140 FC 7 8 5	20.0 0.0 0.0 0.0 16.9 12.7 Yds Ave 194 10.8 109 5.1 42 21.0 18 -	20 0 0 101t 41 2 Lg 3 40 7 25 0 39 - 18	0 0 0 2 1 <u>TD</u> 0 0	Akers Eagles Opponents Pro Bowl Sele SS Michael Le Owens, ST/LB Thomas, LB J WR Todd I LT Tra Th	1 36 73 3068 89 3785 ections: K ewis, QB Do lke Reese eremiah To USUAL Pinkston nomas	36.0 42.0 42.5 David Approvance, CB Lirotter,	16.0 37.1 35.4 Akers, FS McNabb, ito Sheppa RB Brian ARTER DE Jevo DT Core	1 36 7 62 13 68 Brian Day WR Terrard, T Tra Westbrook S n Kearse by Simon	0 0 1 wkins, ell
Hood Jones M.Lewis Mikell Eagles Opponents Punt Returns Wynn Mahe Sheppard	1 1 1 17 11 Ret 18 19 2 0 2	20 0 0 0 287 140 FC 7 8 5 0	20.0 0.0 0.0 16.9 12.7 Yds Ave 194 10.8 109 5.1 42 21.4 18 - 14 7.6	20 0 0 101t 41 2 Lg 3 40 7 25 0 39 - 18	0 0 0 2 1 <u>TD</u> 0 0 0	Akers Eagles Opponents Pro Bowl Sele SS Michael Le Owens, ST/LB Thomas, LB J WR Todd I LT Tra Th LG Artis I	1 36 73 3068 89 3785 ections: K ewis, QB Do lke Reese eremiah To USUAL Pinkston nomas Hicks	36.0 42.0 42.5 David Approvance, CB Ligrotter, LC LC RE	37.1 35.4 Akers, FS McNabb, ito Sheppa RB Brian ARTER DE Jevo DT Core DT Darv	1 36 7 62 13 68 Brian Dav WR Terrard, T Tra Westbroot S n Kearse by Simon win Walke	0 0 1 wkins, ell
Hood Jones M.Lewis Mikell Eagles Opponents Punt Returns Wynn Mahe Sheppard Reed	1 1 1 1 17 11 Ret 18 19 2 0	20 0 0 0 287 140 FC 7 8 5	20.0 0.0 0.0 0.0 16.9 12.7 Yds Ave 194 10.8 109 5.1 42 21.0 18 -	20 0 0 101t 41 2 <u>Lg</u> 3 40 7 25 0 39 - 18 0 14	0 0 0 2 1 <u>TD</u> 0 0	Akers Eagles Opponents Pro Bowl Sele SS Michael Le Owens, ST/LB Thomas, LB J WR Todd I LT Tra Th LG Artis I C Hank	1 36 73 3068 89 3785 ections: K ewis, QB Do lke Reese eremiah To USUAL Pinkston nomas Hicks Fraley	36.0 42.0 42.5 David Approvance, CB Ligrotter, LC LC RE	16.0 37.1 35.4 Akers, FS McNabb, ito Sheppa RB Brian ARTER DE Jevo DT Core DT Darv DE Derr	1 36 7 62 13 68 Brian Dav WR Terrard, T Tra Westbrook S n Kearse by Simon vin Walke ick Burge	0 0 1 wkins, ell ok
Hood Jones M.Lewis Mikell Eagles Opponents Punt Returns Wynn Mahe Sheppard Reed Westbrook Eagles	1 1 1 17 11 Ret 18 19 2 0 2	20 0 0 287 140 FC 7 8 5 0 0	20.0 0.0 0.0 16.9 12.7 Yds Ave 194 10.8 109 5.1 42 21.0 18 - 14 7.0 377 9.2	20 0 0 101t 41 2 Lg 3 40 7 25 0 39 - 18 0 14 2 40	0 0 0 2 1 <u>TD</u> 0 0 0	Akers Eagles Opponents Pro Bowl Sele SS Michael Le Owens, ST/LB Thomas, LB J WR Todd I LT Tra Th LG Artis I C Hank RG Jerma	1 36 73 3068 89 3785 ections: K ewis, QB Do lke Reese eremiah To USUAL Pinkston nomas Hicks Fraley ane Maybe	36.0 42.0 42.5 David Approvance, CB Ligrotter, LC LC RE	16.0 37.1 35.4 Akers, FS McNabb, ito Sheppa RB Brian ARTER DE Jevo DT Coreo DT Darv DE Derr ILL Mark	1 36 7 62 13 68 Brian Day WR Terrard, T Tra Westbroo S n Kearse by Simon win Walke ick Burge k Simonea	0 0 1 wkins, ell ok
Hood Jones M.Lewis Mikell Eagles Opponents Punt Returns Wynn Mahe Sheppard Reed Westbrook	1 1 1 17 11 Ret 18 19 2 0 2	20 0 0 0 287 140 FC 7 8 5 0	20.0 0.0 0.0 16.9 12.7 Yds Ave 194 10.8 109 5.1 42 21.4 18 - 14 7.6	20 0 0 101t 41 2 Lg 3 40 7 25 0 39 - 18 0 14 2 40	0 0 0 2 1 <u>TD</u> 0 0 0	Akers Eagles Opponents Pro Bowl Sele SS Michael Le Owens, ST/LB Thomas, LB J WR Todd I LT Tra Th LG Artis I C Hank	1 36 73 3068 89 3785 ections: K ewis, QB Do lke Reese eremiah To USUAL Pinkston nomas Hicks Fraley ane Maybe	36.0 42.0 42.5 David Approvance, CB Ligrotter, LC LC RE	16.0 37.1 35.4 Akers, FS McNabb, ito Sheppa RB Brian ARTER DE Jevo DT Coreo DT Darv DE Derr ILL Mark	1 36 7 62 13 68 Brian Dav WR Terrard, T Tra Westbrook S n Kearse by Simon vin Walke ick Burge	0 0 1 wkins, ell ok
Hood Jones M.Lewis Mikell Eagles Opponents Punt Returns Wynn Mahe Sheppard Reed Westbrook Eagles	1 1 1 17 11 8 18 19 2 0 2 41 34	20 0 0 0 287 140 <u>FC</u> 7 8 5 0 0	20.0 0.0 0.0 16.9 12.7 Yds Avg 194 10.8 109 5.1 42 21.0 18 14 7.0 377 9.2 221 6.8	20 0 0 101t 41 2 Lg 3 40 7 25 0 39 - 18 0 14 2 40	0 0 0 2 1 <u>TD</u> 0 0 0	Akers Eagles Opponents Pro Bowl Sele SS Michael Le Owens, ST/LB Thomas, LB J WR Todd I LT Tra Tr LG Artis R C Hank RG Jerma RT Jon R	1 36 73 3068 89 3785 ections: K owis, QB Do lke Reese eremiah Ti USUAL Pinkston nomas Hicks Fraley ane Maybe unyan	36.0 42.0 42.5 David A conovan e, CB Li rotter, STA	Akers, FS McNabb, ito Sheppa RB Brian ARTER DE Jevo DT Core DT Darv DE Derr ILL Mark Nate	1 36 7 62 13 68 Brian Day WR Terrard, T Tra Westbrood S n Kearse y Simon vin Walke ick Burge x Simones Wayne [7]	o 1 wkins, ell ok
Hood Jones M.Lewis Mikell Eagles Opponents Punt Returns Wynn Mahe Sheppard Reed Westbrook Eagles Opponents Kickoff Returns	1 1 1 17 11 18 19 2 0 2 41 34	20 0 0 287 140 FC 7 8 5 0 0 20 13	20.0 0.0 0.0 16.9 12.7 Yds Avg 194 10.8 109 5.3 42 21.6 18 - 14 7.0 377 9.3 221 6.8 8	20 0 0 101t 41 2 Lg 3 40 7 25 0 39 - 18 0 14 2 40 5 25 Lg	0 0 0 2 1 1 <u>TD</u> 0 0 0 0 0 0	Akers Eagles Opponents Pro Bowl Sele SS Michael Le Owens, ST/LB Thomas, LB J WR Todd I LT Tra TH LG Artis I C Hank RG Jerma RT Jon R TE Chad	1 36 73 3068 89 3785 ections: K owis, QB Do lke Reese eremiah T USUAL Pinkston nomas Hicks Fraley ane Maybe unyan Lewis (9)	36.0 42.0 42.5 David A conovan e, CB Li rotter, STA	Akers, FS McNabb, ito Sheppa RB Brian ARTER DE Jevo DT Core DT Darv DE Derr ILL Mark Nate LB Jerei	1 36 7 62 13 68 Brian Day WR Terrard, T Tra Westbrood S n Kearse y Simon vin Walke ick Burge c Simonee Wayne [7] miah Trott	o 1 wkins, ell ok r ess au (6) '') er (9)
Hood Jones M.Lewis Mikell Eagles Opponents Punt Returns Wynn Mahe Sheppard Reed Westbrook Eagles Opponents Kickoff Returns Reed	1 1 1 17 11 18 19 2 0 2 41 34	20 0 0 287 140 FC 7 8 5 0 0 20 13	20.0 0.0 0.0 16.9 12.7 Yds Avg 194 10.8 109 5 42 21.0 18 - 14 7.0 377 9 221 6.8 S Avg 1 23.1	20 0 0 0 101t 41 41 2 Lg 3 40 7 25 0 39 - 18 0 14 2 40 5 25 Lg 66	0 0 0 2 1 1 <u>TD</u> 0 0 0 0 0 0	Akers Eagles Opponents Pro Bowl Sele SS Michael Le Owens, ST/LB Thomas, LB J WR Todd I LT Tra TI LG Artis I C Hank RG Jerma RT Jon R TE Chad L.J. Si	1 36 73 3068 89 3785 ections: K owis, QB Do lke Reese eremiah T USUAL Pinkston nomas Hicks Fraley ane Maybe unyan Lewis (9) mith (8)	36.0 42.0 42.5 David Aonovane, CB Lirotter, STA	Akers, FS McNabb, ito Sheppa RB Brian ARTER DT Core DT Core DT Darw DE Derr IILL Mark Nate LB Jerei Mark	1 36 7 62 13 68 Brian Day WR Terrard, T Tra Westbrook S n Kearse by Simon win Walke ick Burge of Simones Wayne (7) miah Trott of Simones	o 1 wkins, ell ok r ess au (6) '') er (9)
Hood Jones M.Lewis Mikell Eagles Opponents Punt Returns Wynn Mahe Sheppard Reed Westbrook Eagles Opponents Kickoff Returns Reed Hood	1 1 1 17 11 18 19 2 0 2 41 34	20 0 0 287 140 FC 7 8 5 0 0 20 13 4 4 4 76 5 5 3 3	20.0 0.0 0.0 16.9 12.7 Yds Avg 194 10.8 109 5 42 21.0 18 - 14 7.0 377 9 221 6.8 S Avg 1 23.1 6 22.4	20 0 0 101t 41 2 Lg 3 40 7 25 0 39 - 18 0 14 2 40 5 25 Lg 66 45	0 0 0 2 1 1 <u>TD</u> 0 0 0 0 0 0 0	Akers Eagles Opponents Pro Bowl Sele SS Michael Le Owens, ST/LB Thomas, LB J WR Todd I LT Tra Th LG Artis I C Hank RG Jerma RT Jon R TE Chad L.J. SI WR Terrel	1 36 73 3068 89 3785 ections: K owis, QB Do lke Reese eremiah T USUAL Pinkston nomas Hicks Fraley ane Maybe unyan Lewis (9) mith (8) ll Owens	36.0 42.0 42.5 David Aonovan A, CB Li rotter, STA	Akers, FS McNabb, ito Sheppa RB Brian ARTER DT Core DT Core DT Darw DE Derr ILL Mark Nate LB Jerei Mark M Dhar	1 36 7 62 13 68 Brian Day WR Terrard, T Tra Westbrook S In Kearse By Simon Win Walke Ick Burge Simone Wayne (7) Miah Trott Simonea In Jones	o o o n wkins, ell ok r rsss au (6) ?) der (9) au (7)
Hood Jones M.Lewis Mikell Eagles Opponents Punt Returns Wynn Mahe Sheppard Reed Westbrook Eagles Opponents Kickoff Returns Reed Hood Mahe	1 1 1 17 11 18 19 2 0 2 41 34 No 3	20 0 0 287 140 FC 7 8 5 0 0 20 13 4 Yd 33 34	20.0 0.0 0.0 16.9 12.7 Yds Avg 194 10.8 109 5.1 42 21.6 18 - 14 7.0 377 9.2 221 6.8 5 Avg 1 23.1 6 22.4 4 14.7	20 0 0 101t 41 2 Lg 3 40 7 25 0 39 - 18 0 14 2 40 5 25 Lg 66 45 22	0 0 0 2 1 1 <u>TD</u> 0 0 0 0 0 0	Akers Eagles Opponents Pro Bowl Sele SS Michael Le Owens, ST/LB Thomas, LB J WR Todd I LT Tra Th LG Artis I C Hank RG Jerma RT Jon R TE Chad L.J. SI WR Terrel	1 36 73 3068 89 3785 ections: K owis, QB Do lke Reese eremiah T USUAL Pinkston nomas Hicks Fraley ane Maybe unyan Lewis (9) mith (8)	36.0 42.0 42.5 David Aonovan A, CB Li rotter, STA	Akers, FS McNabb, ito Sheppa RB Brian ARTER DT Core DT Core DT Darw DE Derr ILL Mark Nate LB Jerei Mark M Dhar	1 36 7 62 13 68 Brian Day WR Terrard, T Tra Westbrook S n Kearse by Simon win Walke ick Burge of Simones Wayne (7) miah Trott of Simones	o o o n wkins, ell ok r rsss au (6) ?) der (9) au (7)
Hood Jones M.Lewis Mikell Eagles Opponents Punt Returns Wynn Mahe Sheppard Reed Westbrook Eagles Opponents Kickoff Returns Reed Hood	1 1 1 17 11 18 19 2 0 2 41 34 No 3	20 0 0 287 140 FC 7 8 5 0 0 20 13 4 4 4 76 5 5 3 3	20.0 0.0 0.0 16.9 12.7 Yds Ave 194 10.8 109 5.1 42 21.6 18 - 14 7.0 377 9.2 221 6.9 5 Ave 1 23.1 6 22.4 4 14.7	20 0 0 101t 41 2 Lg 3 40 7 25 0 39 - 18 0 14 2 40 5 25 Lg 66 45	0 0 0 2 1 1 <u>TD</u> 0 0 0 0 0 0 0	Akers Eagles Opponents Pro Bowl Sele SS Michael Le Owens, ST/LB Thomas, LB J WR Todd I LT Tra Th LG Artis I C Hank RG Jerma RT Jon R TE Chad L.J. Si WR Terrel WR Fredd	1 36 73 3068 89 3785 ections: K owis, QB Do lke Reese eremiah T USUAL Pinkston nomas Hicks Fraley ane Maybe unyan Lewis (9) mith (8) ll Owens	36.0 42.0 42.5 David Aonovan A, CB Li rotter, STA RE RE RE RE RE RE RE RE RE RE RE RE RE	Akers, FS McNabb, ito Sheppa RB Brian ARTER DE Jevo DT Darw DE Derr ILL Mark Nate LB Jerei Mark AM Dhar CB Lito	1 36 7 62 13 68 Brian Day WR Terrard, T Tra Westbrook S In Kearse By Simon Win Walke Ick Burge Simone Wayne (7) Miah Trott Simonea In Jones	0 0 1 wkins, ell ok r r rss au (6) r) er (9) au (7)
Hood Jones M.Lewis Mikell Eagles Opponents Punt Returns Wynn Mahe Sheppard Reed Westbrook Eagles Opponents Kickoff Returns Reed Hood Mahe G.Lewis	1 1 1 17 11 18 19 2 0 2 41 34 No 3	20 0 0 287 140 FC 7 8 5 0 0 20 13 Yd 3 76 5 5 3 3 3 4 2 2	20.0 0.0 0.0 16.9 12.7 Yds Avg 194 10.8 109 5.1 42 21.0 18 - 14 7.0 377 9.2 221 6.8 S Avg 1 23.1 6 22.4 4 14.7 8 14.0	20 0 0 101t 41 1 Lg 3 40 7 25 0 39 - 18 0 14 2 40 5 25 Lg 66 45 22 15	0 0 0 0 2 1 1 TD 0 0 0 0 0 0 0 0 0	Akers Eagles Opponents Pro Bowl Sele SS Michael Le Owens, ST/LB Thomas, LB J WR Todd I LT Tra Th LG Artis I C Hank RG Jerma RT Jon R TE Chad L.J. Si WR Terrel WR Fredd QB Donow	1 36 73 3068 89 3785 ections: K owis, QB Do lke Reese eremiah T USUAL Pinkston nomas Hicks Fraley ane Maybe unyan Lewis (9) mith (8) ll Owens ie Mitchell van McNab	36.0 42.0 42.5 David Aconovan	Akers, FS McNabb, ito Sheppa RB Brian ARTER DE Jevo DT Darv DE Derr ILL Mark Nate LB Jerei Mark AM Dhar CB Lito CB Shel	1 36 7 62 13 68 Brian Day WR Terrard, T Tra Westbroo S N Kearse Vy Simon Vin Walke ick Burge Ko Simone Wayne (7 miah Trott Ko Simones in Jones Sheppard don Brow	0 0 1 wkins, ell ok r r rss au (6) r) ler (9) au (7)
Hood Jones M.Lewis Mikell Eagles Opponents Punt Returns Wynn Mahe Sheppard Reed Westbrook Eagles Opponents Kickoff Returns Reed Hood Mahe G.Lewis Parry	1 1 1 17 11 18 19 2 0 2 41 34 No 3	20 0 0 287 140 FC 7 8 5 0 0 20 13 76 5 3 3 76 5 5 3 3 4 2 2 2 2 2 2 2 2 2 2 2 2 2 2 2 2 2	20.0 0.0 0.0 16.9 12.7 Yds Avg 109 5.1 14 7.0 377 9.2 221 6.8 5 Avg 1 23.1 6 22.4 4 14.7 8 14.0 4 12.0	20 0 0 101t 41 2 40 3 40 7 25 0 39 - 18 0 14 2 40 6 45 22 15 14	0 0 0 0 2 1 1 TD 0 0 0 0 0 0 0 0 0 0	Akers Eagles Opponents Pro Bowl Sele SS Michael Le Owens, ST/LB Thomas, LB J WR Todd I LT Tra TI LG Artis I C Hank RG Jerma RT Jon R TE Chad L.J. Si WR Terrel WR Fredd QB Donow RB Brian	1 36 73 3068 89 3785 ections: K ewis, QB Do lke Reese eremiah T USUAL Pinkston nomas Hicks Fraley eunyan Lewis (9) mith (8) al Owens ie Mitchell van McNab Westbrook	36.0 42.0 42.5 David A conovan c, CB Li rotter, STA KE KE KE KE KE KE KE KE KE KE KE KE KE	Akers, FS McNabb, ito Sheppa RB Brian ARTER DE Jevo DT Darv DE Derr ILL Mark Nate LB Jerei Mark AM Dhar CB Lito: CB Shel S Mich	1 36 7 62 13 68 Brian Day WR Terrard, T Tra Westbrook S N Kearse Ry Simon Win Walke ick Burge Kok Simone Wayne (7) miah Trott Kosimone Sheppard don Brow wael Lewis	0 0 1 wkins, ell ok r ess au (6) ') eer (9) au (7)
Hood Jones M.Lewis Mikell Eagles Opponents Punt Returns Wynn Mahe Sheppard Reed Westbrook Eagles Opponents Kickoff Returns Reed Hood Mahe G.Lewis Parry Wynn	1 1 1 17 11 18 19 2 0 2 41 34 No 3	20 0 0 287 140 FC 7 8 5 0 0 20 13 76 5 3 3 76 5 5 3 3 4 2 2 2 2 2 2 2 2 2 2 2 2 2 2 2 2 2	20.0 0.0 0.0 16.9 12.7 Yds Avg 194 10.8 109 5.3 42 21.6 18 - 14 7.0 377 9.2 221 6.8 5 Avg 1 23.1 6 22.4 4 14.7 8 14.0 4 12.0 1 21.0	20 0 0 101t 41 2 Lg 3 40 7 25 0 39 - 18 0 14 2 40 5 25 Lg 66 45 22 15 14 21	0 0 0 0 2 1 1 TD 0 0 0 0 0 0 0 0 0 0 0	Akers Eagles Opponents Pro Bowl Sele SS Michael Le Owens, ST/LB Thomas, LB J WR Todd I LT Tra TI LG Artis I C Hank RG Jerma RT Jon R TE Chad L.J. Si WR Terrel WR Fredd QB Donow RB Brian	1 36 73 3068 89 3785 ections: K owis, QB Do lke Reese eremiah T USUAL Pinkston nomas Hicks Fraley ane Maybe unyan Lewis (9) mith (8) ll Owens ie Mitchell van McNab	36.0 42.0 42.5 David Aconovan	Akers, FS McNabb, ito Sheppa RB Brian ARTER DE Jevo DT Darv DE Derr ILL Mark Nate LB Jerei Mark AM Dhar CB Lito: CB Shel S Mich	1 36 7 62 13 68 Brian Day WR Terrard, T Tra Westbroo S N Kearse Vy Simon Vin Walke ick Burge Ko Simone Wayne (7 miah Trott Ko Simones in Jones Sheppard don Brow	0 0 1 wkins, ell ok r ess au (6) ') eer (9) au (7)
Hood Jones M.Lewis Mikell Eagles Opponents Punt Returns Wynn Mahe Sheppard Reed Westbrook Eagles Opponents Kickoff Returns Reed Hood Mahe G.Lewis Parry	1 1 1 17 11 18 19 2 0 2 41 34 No 3 1	20 0 0 287 140 FC 7 8 5 0 0 20 13 76 5 3 3 76 5 5 3 3 4 2 2 2 2 2 2 2 2 1 2 2 2 1 2 2 2 2 2 2	20.0 0.0 0.0 16.9 12.7 Yds Avg 194 10.8 109 5.3 42 21.6 18 - 14 7.0 377 9.2 221 6.8 5 Avg 1 23.1 6 22.4 4 14.7 8 14.0 4 12.0 1 21.0 4 21.0	20 0 0 101t 41 2 40 3 40 7 25 0 39 - 18 0 14 2 40 6 45 22 15 14	0 0 0 0 2 1 1 TD 0 0 0 0 0 0 0 0 0 0 0 0 0 0 0 0 0 0	Akers Eagles Opponents Pro Bowl Sele SS Michael Le Owens, ST/LB Thomas, LB J WR Todd I LT Tra TI LG Artis I C Hank RG Jerma RT Jon R TE Chad L.J. Si WR Terrel WR Fredd QB Donow RB Brian	1 36 73 3068 89 3785 ections: K ewis, QB Do lke Reese eremiah T USUAL Pinkston nomas Hicks Fraley eunyan Lewis (9) mith (8) al Owens ie Mitchell van McNab Westbrook	36.0 42.0 42.5 David A conovan c, CB Li rotter, STA KE KE KE KE KE KE KE KE KE KE KE KE KE	Akers, FS McNabb, ito Sheppa RB Brian ARTER DE Jevo DT Darv DE Derr ILL Mark Nate LB Jerei Mark AM Dhar CB Lito: CB Shel S Mich	1 36 7 62 13 68 Brian Day WR Terrard, T Tra Westbrook S N Kearse Ry Simon Win Walke ick Burge Kok Simone Wayne (7) miah Trott Kosimone Sheppard don Brow wael Lewis	0 0 1 wkins, ell ok r ess au (6) ') eer (9) au (7)
Hood Jones M.Lewis Mikell Eagles Opponents Punt Returns Wynn Mahe Sheppard Reed Westbrook Eagles Opponents Kickoff Returns Reed Hood Mahe G.Lewis Parry Wynn	1 1 1 17 11 18 19 2 0 2 41 34 No 3	20 0 0 287 140 FC 7 8 5 0 0 20 13 Yd 3 76 5 3 3 4 2 2 2 2 2 1 2 2 1 2 2 2 2 2 2 2 2 2 2 2 2 2	20.0 0.0 0.0 16.9 12.7 Yds Avg 194 10.8 109 5.3 42 21.6 18 - 14 7.0 377 9.2 221 6.8 5 Avg 1 23.1 6 22.4 4 14.7 8 14.0 4 12.0 1 21.0 4 21.0	20 0 0 101t 41 2 Lg 3 40 7 25 0 39 - 18 0 14 2 40 5 25 Lg 66 45 22 15 14 21	0 0 0 0 2 1 1 TD 0 0 0 0 0 0 0 0 0 0 0	Akers Eagles Opponents Pro Bowl Sele SS Michael Le Owens, ST/LB Thomas, LB J WR Todd I LT Tra TI LG Artis I C Hank RG Jerma RT Jon R TE Chad L.J. Si WR Terrel WR Fredd QB Donow RB Brian	1 36 73 3068 89 3785 ections: K ewis, QB Do lke Reese eremiah T USUAL Pinkston nomas Hicks Fraley eunyan Lewis (9) mith (8) al Owens ie Mitchell van McNab Westbrook	36.0 42.0 42.5 David A conovan c, CB Li rotter, STA KE KE KE KE KE KE KE KE KE KE KE KE KE	Akers, FS McNabb, ito Sheppa RB Brian ARTER DE Jevo DT Darv DE Derr ILL Mark Nate LB Jerei Mark AM Dhar CB Lito: CB Shel S Mich	1 36 7 62 13 68 Brian Day WR Terrard, T Tra Westbrook S N Kearse Ry Simon Win Walke ick Burge Kok Simone Wayne (7) miah Trott Kosimone Sheppard don Brow wael Lewis	0 0 1 wkins, ell ok r ess au (6) ') eer (9) au (7)
Hood Jones M.Lewis Mikell Eagles Opponents Punt Returns Wynn Mahe Sheppard Reed Westbrook Eagles Opponents Kickoff Returns Reed Hood Mahe G.Lewis Parry Wynn Eagles Opponents	1 1 1 17 11 18 19 2 0 2 41 34 8 5 No 3	20 0 0 287 140 FC 7 8 5 0 0 20 13 Yd 3 76 3 3 4 2 2 2 2 1 2 1 2 1 2 1 3 1 4 6 7 8 8 7 8 8 8 9 9 1 1 1 1 1 1 1 1 1 1 1 1 1	20.0 0.0 0.0 16.9 12.7 Yds Avg 194 10.8 109 5.7 42 21.0 377 9.2 221 6.8 S Avg 1 23.1 6 22.4 4 14.7 4 12.0 4 21.0 4 21.7 3 23.2	20 0 0 101t 41 2	0 0 0 0 2 1 1 <u>TD</u> 0 0 0 0 0 0 0 0 0 0 0 0 0 0 0 0 0 0 0	Akers Eagles Opponents Pro Bowl Sele SS Michael Le Owens, ST/LB Thomas, LB J WR Todd I LT Tra Th LG Artis I C Hank RG Jerma RT Jon R TE Chad L.J. SI WR Terrel WR Fredd QB Donow RB Brian FB Josh F	1 36 73 3068 89 3785 ections: K owis, QB Do lke Reese eremiah T USUAL Pinkston nomas Hicks Fraley ane Maybe unyan Lewis (9) mith (8) Il Owens ie Mitchell van McNab Westbrook Parry (4)	36.0 42.0 42.5 David A conovan e, CB Li rotter, STA RE RE RE RE RE RE RE RE RE RE RE RE RE	Akers, FS McNabb, ito Sheppa RB Brian ARTER DE Jevo DT Darw DE Derr ILL Mark Nate LB Jerei Mark AM Dhar CB Lito CB Shel G Mich G Brian	1 36 7 62 13 68 Brian Day WR Terrard, T Tra Westbroo S In Kearse Vy Simon Vin Walke ick Burge K Simones Wayne (7 miah Trott K Simones In Jones Sheppard don Brow ael Lewis In Dawkins	o o o n wkins, ell ok r sss au (6) ?) au (7)
Hood Jones M.Lewis Mikell Eagles Opponents Punt Returns Wynn Mahe Sheppard Reed Westbrook Eagles Opponents Kickoff Returns Reed Hood Mahe G.Lewis Parry Wynn Eagles	1 1 1 1 1 1 1 1 1 1 1 1 1 1 1 1 1 1 1	20 0 0 287 140 FC 7 8 5 0 0 20 13 Yd 3 76 5 3 3 4 2 2 2 2 2 1 2 1 2 1 2 1 3 1 1 2 1 2 1 2 1 3 3 4 4 5 5 6 6 7 8 8 8 8 8 8 8 8 8 8 8 8 8	20.0 0.0 0.0 16.9 12.7 Yds Avg 194 10.8 109 5.7 42 21.0 377 9.2 221 6.8 S Avg 1 23.1 6 22.4 4 14.7 4 12.0 4 21.0 4 21.7 3 23.2	20 0 0 101t 41 2	0 0 0 0 2 1 1 TD 0 0 0 0 0 0 0 0 0 0 0 0 0 0 0 0 0 0	Akers Eagles Opponents Pro Bowl Sele SS Michael Le Owens, ST/LB Thomas, LB J WR Todd I LT Tra Th LG Artis I C Hank RG Jerma RT Jon R TE Chad L.J. SI WR Terrel WR Fredd QB Donow RB Brian FB Josh F	1 36 73 3068 89 3785 ections: K owis, QB Do lke Reese eremiah T USUAL Pinkston nomas Hicks Fraley ane Maybe unyan Lewis (9) mith (8) Il Owens ie Mitchell van McNab Westbrook Parry (4)	36.0 42.0 42.5 David A conovan c, CB Li rotter, STA KE KE KE KE KE KE KE KE KE KE KE KE KE	Akers, FS McNabb, ito Sheppa RB Brian ARTER DE Jevo DT Darw DE Derr ILL Mark Nate LB Jerei Mark AM Dhar CB Lito CB Shel G Mich G Brian	1 36 7 62 13 68 Brian Day WR Terrard, T Tra Westbrook S N Kearse Ry Simon Win Walke ick Burge Kok Simone Wayne (7) miah Trott Kosimone Sheppard don Brow wael Lewis	0 0 1 wkins, ell ok r ess au (6) ') eer (9) au (7)
Hood Jones M.Lewis Mikell Eagles Opponents Punt Returns Wynn Mahe Sheppard Reed Westbrook Eagles Opponents Kickoff Returns Reed Hood Mahe G.Lewis Parry Wynn Eagles Opponents	1 1 1 1 1 1 1 1 1 1 1 1 1 1 1 1 1 1 1	20 0 0 0 287 140 FC 7 8 5 0 0 20 13 Yd 3 7 6 5 3 3 4 2 2 2 2 2 2 1 1 1 1 1 1 1 1 1 1 1 1 1	20.0 0.0 0.0 16.9 12.7 Yds Avg 14 7.0 377 9.2 221 6.9 1 23.1 6 22.4 4 14.7 8 14.0 4 12.0 1 21.0 4 21.7 3 23.2 Yds Cm	20 0 0 101t 41 2	0 0 0 0 2 1 1 <u>TD</u> 0 0 0 0 0 0 0 0 0 0 0 0 0 0 0 0 0 0 0	Akers Eagles Opponents Pro Bowl Sele SS Michael Le Owens, ST/LB Thomas, LB J WR Todd I LT Tra Th LG Artis I C Hank RG Jerma RT Jon R TE Chad L.J. Si WR Terrel WR Fredd QB Donov RB Brian FB Josh F	1 36 73 3068 89 3785 ections: K owis, QB Do lke Reese eremiah T USUAL Pinkston nomas Hicks Fraley ane Maybe unyan Lewis (9) mith (8) Il Owens ie Mitchell van McNab Westbrook Parry (4)	36.0 42.0 42.5 David A conovan e, CB Li rotter, STA RE RE RE RE RE RE RE RE RE RE RE RE RE	Akers, FS McNabb, ito Sheppa RB Brian ARTER DE Jevo DT Darw DE Derr ILL Mark Nate LB Jerei Mark AM Dhar CB Lito CB Shel G Mich G Brian	1 36 7 62 13 68 Brian Day WR Ternard, T Tra Westbrook S In Kearse Vy Simon Vin Walke ick Burge K Simone Simone Sheppard don Brow ael Lewis In Dawkins	o o o n wkins, ell ok r sss au (6) ?) au (7)
Hood Jones M.Lewis Mikell Eagles Opponents Punt Returns Wynn Mahe Sheppard Reed Westbrook Eagles Opponents Kickoff Returns Reed Hood Mahe G.Lewis Parry Wynn Eagles Opponents Opponents Passing McNabb	1 1 1 1 1 1 1 1 1 1 1 1 1 1 1 1 1 1 1	20 0 0 0 287 140 FC 7 8 5 0 0 20 13 4 2 2 2 2 2 1 2 2 1 2 1 3 1 169 169 179 189 189 189 189 189 189 189 18	20.0 0.0 0.0 16.9 12.7 Yds Avg 14 7.0 377 9.2 221 6.9 1 23.1 6 22.4 4 14.7 8 14.0 4 12.0 1 21.0 4 21.7 3 23.2 Yds Cm 875 Cm	20 0 0 101t 41 2	0 0 0 0 0 2 1 1 TD 0 0 0 0 0 0 0 0 0 0 0 0 0 0 0 0 0 0	Akers Eagles Opponents Pro Bowl Sele SS Michael Le Owens, ST/LB Thomas, LB J WR Todd I LT Tra Th LG Artis I C Hank RG Jerma RT Jon R TE Chad L.J. Si WR Terrel WR Fredd QB Donov RB Brian FB Josh I TD TD% 31 6.6	1 36 73 3068 89 3785 ections: K owis, QB Do lke Reese eremiah T USUAL Pinkston nomas Hicks Fraley ane Maybe unyan Lewis (9) mith (8) Il Owens ie Mitchell van McNab Westbrook Parry (4)	36.0 42.0 42.5 David A conovan c, CB Li rotter, STA RE RE RE RE RE RE RE RE RE RE RE RE RE	Akers, FS McNabb, ito Sheppa RB Brian ARTER DE Jevo DT Darv DE Derr ILL Mark Nate LB Jerei Mark AM Dhar CB Lito CB Shel G Mich G Brian	1 36 7 62 13 68 Brian Day WR Terrard, T Tra Westbrook S n Kearse by Simon win Walke ick Burge k Wayne (7 miah Trott k Simones in Jones Sheppard don Brow in El Lewis in Dawkins	0 0 1 wkins, ell ok r r rss au (6) r) ler (9) au (7)
Hood Jones M.Lewis Mikell Eagles Opponents Punt Returns Wynn Mahe Sheppard Reed Westbrook Eagles Opponents Kickoff Returns Reed Hood Mahe G.Lewis Parry Wynn Eagles Opponents Passing McNabb Detmer	1 1 1 1 1 1 1 1 1 1 1 1 1 1 1 1 1 1 1	20 0 0 0 287 140 FC 7 8 5 0 0 20 13 Yell 3 3 4 2 2 2 2 1 2 2 1 2 1 3 1 169 189 199 199 199 199 199 199 19	20.0 0.0 0.0 16.9 12.7 Yds 10.8 194 10.8 14 7.0 377 9.2 221 6.8 S Avg 1 23.1 6 22.4 4 14.7 8 14.0 4 12.0 1 21.0 4 21.7 3 23.2 Yds 875 207	20 0 0 101t 41 1 Lg 3 40 7 25 0 39 - 18 0 14 2 40 66 45 22 15 14 21 66 73 18 18 19 19 19 19 19 19 19 19 19 19	0 0 0 0 0 2 1 1 TD 0 0 0 0 0 0 0 0 0 0 0 0 0 0 0 0 0 0	Akers Eagles Opponents Pro Bowl Sele SS Michael Le Owens, ST/LB Thomas, LB J WR Todd I LT Tra TI LG Artis I C Hank RG Jerma RT Jon R TE Chad L.J. Si WR Terrel WR Fredd QB Donov RB Brian FB Josh I TD TD% 31 6.6 0 0.0	1 36 73 3068 89 3785 ections: K owis, QB Do lke Reese eremiah T USUAL Pinkston nomas Hicks Fraley ane Maybe unyan Lewis (9) mith (8) Il Owens ie Mitchell van McNab Westbrook Parry (4) Int 8 2	36.0 42.0 42.5 David A conovan e, CB Lirotter, STA INTERPORT WI MI (9) LC (9) LC (9) LC (9) LC (1.7 5.0	Akers, FS McNabb, ito Sheppa RB Brian ARTER DE Jevo DT Darv DE Derr ILL Mark Nate LB Jere Mark AM Dhar CB Lito: CB Shel CB Sh	1 36 7 62 13 68 Brian Day WR Terriard, T Tra Westbrook S n Kearse by Simon win Walke ick Burge ick Burge ick Simones in Jones Sheppard don Brow hael Lewis in Dawkins s(Lost 32/192 2/16	0 0 1 wkins, ell ok r ess au (6) ') er (9) au (7) m s s
Hood Jones M.Lewis Mikell Eagles Opponents Punt Returns Wynn Mahe Sheppard Reed Westbrook Eagles Opponents Kickoff Returns Reed Hood Mahe G.Lewis Parry Wynn Eagles Opponents Passing McNabb Detmer Blake	1 1 1 1 1 1 1 1 1 1 1 1 1 1 1 1 1 1 1	20 0 0 0 287 140 FC 7 8 5 0 0 20 13 Yellow 20 13 4 2 2 2 2 1 2 2 1 2 1 3 1 6 6 7 8 8 8 8 9 9 1 1 1 1 1 1 1 1 1 1 1 1 1	20.0 0.0 0.0 16.9 12.7 Yds 10.8 109 5.1 14 7.0 377 9.2 221 6.8 5 Avg 1 23.1 6 22.4 4 14.7 8 14.0 4 12.0 1 21.0 4 21.7 3 23.2 Yds Cm 875 207 126	20 0 0 101t 41 41 41 41 41 41 41 42 43 44 45 45 45 45 45 45 47 48 48 48 48 48 48 48 48 48 48	0 0 0 0 0 2 1 1 TD 0 0 0 0 0 0 0 0 0 0 0 0 0 0 0 0 0 0	Akers Eagles Opponents Pro Bowl Sele SS Michael Le Owens, ST/LB Thomas, LB J WR Todd I LT Tra Th LG Artis I C Hank RG Jerma RT Jon R TE Chad L.J. Si WR Terrel WR Fredd QB Donov RB Brian FB Josh I TD TD% 31 6.6 0 0.0 1 2.7	1 36 73 3068 89 3785 ections: K ewis, QB Do lke Reese eremiah T USUAL Pinkston nomas Hicks Fraley anne Maybe unyan Lewis (9) mith (8) al Owens ie Mitchell van McNab Westbrook Parry (4) Int 8 2 1	36.0 42.0 42.5 David A conovan e, CB Lirotter, STA INTERPORT WI MI (9) LC B (9) LC B C SS FS Int% 1.7 5.0 2.7	Akers, FS McNabb, ito Sheppa RB Brian ARTER DE Jevo DT Darv DE DerrillL Mark Nate LB Jerei Mark AM Dhar CB Lito: CB Shel CB S	1 36 7 62 13 68 Brian Day WR Terriard, T Tra Westbrook S n Kearse by Simon win Walke ick Bunge ick Bunge ick Simones in Jones Sheppard don Brow hael Lewis n Dawkins s(Lost 32/192 2/16 2/17	0 0 1 wkins, ell ok r ess au (6) ') er (9) au (7) m s s
Hood Jones M.Lewis Mikell Eagles Opponents Punt Returns Wynn Mahe Sheppard Reed Westbrook Eagles Opponents Kickoff Returns Reed Hood Mahe G.Lewis Parry Wynn Eagles Opponents Passing McNabb Detmer	1 1 1 1 1 1 1 1 1 1 1 1 1 1 1 1 1 1 1	20 0 0 0 287 140 FC 7 8 5 0 0 20 13 Yell 3 3 4 2 2 2 2 1 2 2 1 2 1 3 1 169 189 199 199 199 199 199 199 19	20.0 0.0 0.0 16.9 12.7 Yds 10.8 194 10.8 14 7.0 377 9.2 221 6.8 S Avg 1 23.1 6 22.4 4 14.7 8 14.0 4 12.0 1 21.0 4 21.7 3 23.2 Yds 875 207	20 0 0 101t 41 1 Lg 3 40 7 25 0 39 - 18 0 14 2 40 66 45 22 15 14 21 66 73 18 18 19 19 19 19 19 19 19 19 19 19	0 0 0 0 0 2 1 1 TD 0 0 0 0 0 0 0 0 0 0 0 0 0 0 0 0 0 0	Akers Eagles Opponents Pro Bowl Sele SS Michael Le Owens, ST/LB Thomas, LB J WR Todd I LT Tra Th LG Artis I C Hank RG Jerma RT Jon R TE Chad L.J. Si WR Terrel WR Fredd QB Donov RB Brian FB Josh I TD TD% 31 6.6 0 0.0 1 2.7	1 36 73 3068 89 3785 ections: K owis, QB Do lke Reese eremiah T USUAL Pinkston nomas Hicks Fraley ane Maybe unyan Lewis (9) mith (8) Il Owens ie Mitchell van McNab Westbrook Parry (4) Int 8 2	36.0 42.0 42.5 David A conovan e, CB Lirotter, STA INTERPORT WI MI (9) LC (9) LC (9) LC (9) LC (1.7 5.0	Akers, FS McNabb, ito Sheppa RB Brian ARTER DE Jevo DT Darv DE Derr ILL Mark Nate LB Jere Mark AM Dhar CB Lito: CB Shel CB Sh	1 36 7 62 13 68 Brian Day WR Terriard, T Tra Westbrook S n Kearse by Simon win Walke ick Burge ick Burge ick Simones in Jones Sheppard don Brow hael Lewis in Dawkins s(Lost 32/192 2/16	0 0 1 wkins, ell ok r ess au (6) ') er (9) au (7) m s s
Hood Jones M.Lewis Mikell Eagles Opponents Punt Returns Wynn Mahe Sheppard Reed Westbrook Eagles Opponents Kickoff Returns Reed Hood Mahe G.Lewis Parry Wynn Eagles Opponents Passing McNabb Detmer Blake	1 1 1 1 1 1 1 1 1 1 1 1 1 1 1 1 1 1 1	20 0 0 0 287 140 FC 7 8 5 0 0 20 13 Yellow 20 13 4 2 2 2 2 1 2 2 1 2 1 3 1 6 6 7 8 8 8 8 9 9 1 1 1 1 1 1 1 1 1 1 1 1 1	20.0 0.0 0.0 16.9 12.7 Yds 10.8 109 5.1 14 7.0 377 9.2 221 6.8 5 Avg 1 23.1 6 22.4 4 14.7 8 14.0 4 12.0 1 21.0 4 21.7 3 23.2 Yds Cm 875 207 126	20 0 0 101t 41 41 41 41 41 41 41 42 43 44 45 45 45 45 45 45 47 48 48 48 48 48 48 48 48 48 48	0 0 0 0 0 2 1 1 TD 0 0 0 0 0 0 0 0 0 0 0 0 0 0 0 0 0 0	Akers Eagles Opponents Pro Bowl Sele SS Michael Le Owens, ST/LB Thomas, LB J WR Todd I LT Tra Th LG Artis I C Hank RG Jerma RT Jon R TE Chad L.J. Si WR Terrel WR Fredd QB Donov RB Brian FB Josh I TD TD% 31 6.6 0 0.0 1 2.7 0 0.0	1 36 73 3068 89 3785 ections: K ewis, QB Do lke Reese eremiah T USUAL Pinkston nomas Hicks Fraley anne Maybe unyan Lewis (9) mith (8) al Owens ie Mitchell van McNab Westbrook Parry (4) Int 8 2 1	36.0 42.0 42.5 David A conovan e, CB Lirotter, STA INTERPORT WI MI (9) LC B (9) LC B C SS FS Int% 1.7 5.0 2.7	Akers, FS McNabb, ito Sheppa RB Brian ARTER DE Jevo DT Darv DE DerrillL Mark Nate LB Jerei Mark AM Dhar CB Lito: CB Shel CB S	1 36 7 62 13 68 Brian Day WR Terriard, T Tra Westbrook S n Kearse by Simon win Walke ick Bunge ick Bunge ick Simones in Jones Sheppard don Brow hael Lewis n Dawkins s(Lost 32/192 2/16 2/17	0 0 1 wkins, ell ok r ess au (6) ') er (9) au (7) m s s
Hood Jones M.Lewis Mikell Eagles Opponents Punt Returns Wynn Mahe Sheppard Reed Westbrook Eagles Opponents Kickoff Returns Reed Hood Mahe G.Lewis Parry Wynn Eagles Opponents Passing McNabb Detmer Blake Bartrum	1 1 1 1 1 1 1 1 1 1 1 1 1 1 1 1 1 1 1	20 0 0 0 287 140 FC 7 8 5 0 0 20 13 Yd 3 76 5 3 3 4 2 2 2 2 1 2 2 1 2 2 3 1 3 1 6 6 7 8 8 8 8 8 9 9 9 1 1 1 1 1 1 1 1 1 1 1 1 1	20.0 0.0 0.0 0.0 16.9 12.7 Yds Avg 109 5.1 18 - 14 7.0 377 9.2 221 6.8 \$\frac{4}{2}\$ 1 23.1 6 22.4 4 14.7 8 14.0 4 12.0 1 21.0 4 21.7 3 23.2 Yds 875 207 126 0 0	20 0 0 101t 41 2 40 7 25 0 39 - 18 0 14 2 40 66 45 22 15 14 21 66 73 18 66 73 18 18 18 18 18 18 19 19 19 19 19 19 19 19 19 19	0 0 0 0 0 1 1 1 1 1 0 0 0 0 0 0 0 0 0 0	Akers Eagles Opponents Pro Bowl Sele SS Michael Le Owens, ST/LB Thomas, LB J WR Todd I LT Tra Th LG Artis I C Hank RG Jerma RT Jon R TE Chad L.J. SI WR Terrel WR Fredd QB Donov RB Brian FB Josh F TD TD% 31 6.6 0 0.0 1 2.7 0 0.0 0	1 36 73 3068 89 3785 ections: K lowis, QB Do lke Reese eremiah T USUAL Pinkston nomas Hicks Fraley anle Mybe unyan Lewis (9) mith (8) all Owens ie Mitchell van McNab Westbrook Parry (4) Int 8 2 1 0	36.0 42.0 42.5 David A conovan e, CB Lirotter, STA (9) LC (9) B (9) C 1.7 5.0 2.7 0.0	Akers, FS McNabb, ito Sheppe RB Brian ARTER DE Jevo DT Core DT Darv DE Derr ILL Mark Nate LB Jerei Mark AM Dhar CB Lito: CB Shel G Mich G Brian Lg Si 80 3 31 21 0	1 36 7 62 13 68 Brian Day WR Terriard, T Tra Westbrook S n Kearse by Simon win Walke ick Bunges Wayne (7) miah Trott K Simones Sheppard don Brow wael Lewis n Dawkins 8/Lost 82/192 2/16 2/17 0/0	0 0 1 wkins, ell ok r ess au (6) ') er (9) au (7) m s s 104.7 40.3 54.6 39.6

2.9 17

52

3.1

47/263

75.8

334

3475

60.7

6.32 16

550

Opponents



			th in NFC Easi dy Reid	t
S-12	L	10-14		70,806
S-18	W	42-3	San Francisco	67,727
S-25	W	23-20	Oakland	67,735
0-02	W	37-31	at Kansas City	78,742
0-09	L	10-33	at Dallas	63,199
0-23	W	20-17	San Diego	67,747
0-30	L	21-49	at Denver	76,530
N-06	L	10-17	at Washington	90,298
N-14	L	20-21	Dallas	67,739
N-20	L	17-27	at NY Giants	78,626
N-27	W	19-14	Green Bay	67,665
D-05	L	0-42	Seattle	67,637
D-11	L	23-26	NY Giants (OT)	67,443
D-18	W	17-16	at St. Louis	65,382
D-24	L	21-27	at Arizona	44,723
J-01	L	20-31	Washington	67,700

TEAM STATS	EAGLES	<u>0PP</u>
Total First Downs	282	290
Rushing	73	91
Passing	182	171
Penalty	27	28
3rd Down: Made/Att	72/220	80/233
3rd Down Pct.	32.7	34.3
4th Down: Made/Att	3/12	7/11
4th Down Pct.	25.0	63.6
Possession Avg.	28:22	31:38
Total Net Yards	5109	5206
Avg. Per Game	319.3	325.4
Total Plays	1027	1038
Avg. Per Play	5.0	5.0
Net Yards Rushing	1432	1883
Avg. Per Game	89.5	117.7
Total Rushes	365	506
Net Yards Passing	3677	3323
Avg. Per Game	229.8	207.7
Sacked/Yards Lost	42/226	29/184
Gross Yards	3903	3507
Att./Completions	620/337	503/297
Completion Pct.	54.4	59.0
Had Intercepted	20	17
Punts/Average	100/40.7	104/41.9
Net Punting Avg.	100/37.0	104/35.7
Penalties/Yards	134/1130	112/910
Fumbles/Ball Lost	34/14	25/10
Touchdowns	35	46
Rushing	11	15
Passing	21	24
Returns	3	7

Leading Tacklers: Trotter 169, M.Lewis 141, Dawkins 125, Jones 105, Adams 101, Patterson 66, H.Thomas 65, Kearse 60, S.Brown 58, Cole 55

Rushing	No.	Yds	Avg	<u>Lg</u>	TD
Westbrook	156	617	4.0		3
Moats	55	278	5.1	59t	3
Gordon	54	182	3.4		1
McMahon	34	118	3.5		3
Mahe	20	87	4.4		0
Perry	16	74	4.6		0
McNabb	25	55	2.2		1
G.Lewis	2	13	6.5		0
R.Brown	1	5	5.0		0
Owens	1	2	2.0		0
Detmer	1	1 1	1.0		0
Eagles	365	1432	3.9		11
Opponents	506	1883	3.7	67t	15
Receiving	No.	Yds	Ave	ı <u>Lg</u>	TD
Smith	61	682	11.2	48	3
Westbrook	61	616	10.1	62	4
G.Lewis	48	561	11.7	34	1
Owens	47	763	16.2	91t	6
R. Brown	43	571	13.3	56t	4
McMullen	18	268	14.9	38	1
Parry	13	89	6.8	13	0
Mahe	12	68	5.7	12	0
Gordon	11	79	7.2	18	0
Spach	7	42	6.0	8	0
McCants	5	87	17.4		0
C.Lewis	5	64	12.8		0
Moats	4	7	1.8		0
Bartrum	2	6	3.0		2
Eagles	337	3903	11.6		21
Opponents	297	3507	11.8	61t	24
INTs	No.	Yds	Avg	Lg	TD
INTs S.Brown	<u>No.</u> 4	<u>Yds</u> 67	<u>Avg</u> 16.8	<u>Lg</u> 40t	<u>TD</u>
S.Brown					
	4	67	16.8	40t	1
S.Brown Sheppard	4 3	67 72	16.8 24.0	40t 34	1 0
S.Brown Sheppard Dawkins	4 3 3	67 72 24	16.8 24.0 8.0	40t 34 24	1 0 0
S.Brown Sheppard Dawkins Hood	3 3 3	67 72 24 17	16.8 24.0 8.0 5.7	40t 34 24 17	1 0 0 0
S.Brown Sheppard Dawkins Hood M.Lewis	3 3 3 2	67 72 24 17 13	16.8 24.0 8.0 5.7 6.5	40t 34 24 17	1 0 0 0
S.Brown Sheppard Dawkins Hood M.Lewis Trotter	3 3 3 2 1	67 72 24 17 13	16.8 24.0 8.0 5.7 6.5 2.0	40t 34 24 17 13	1 0 0 0 0
S.Brown Sheppard Dawkins Hood M.Lewis Trotter D.Jones	4 3 3 3 2 1	67 72 24 17 13 2	16.8 24.0 8.0 5.7 6.5 2.0 0.0	40t 34 24 17 13 2	1 0 0 0 0 0
S.Brown Sheppard Dawkins Hood M.Lewis Trotter D.Jones Eagles	3 3 3 2 1 1 17 20	67 72 24 17 13 2 0 195 339	16.8 24.0 8.0 5.7 6.5 2.0 0.0	40t 34 24 17 13 2 0	1 0 0 0 0 0 0
S.Brown Sheppard Dawkins Hood M.Lewis Trotter D.Jones Eagles Opponents Punt Returns	3 3 3 2 1 1 17 20	67 72 24 17 13 2 0 195 339	16.8 24.0 8.0 5.7 6.5 2.0 0.0 11.5 17.0	40t 34 24 17 13 2 0 40t 72t	1 0 0 0 0 0 0 0
S.Brown Sheppard Dawkins Hood M.Lewis Trotter D.Jones Eagles Opponents Punt Returns	3 3 3 2 1 1 17 20	67 72 24 17 13 2 0 195 339	16.8 24.0 8.0 5.7 6.5 2.0 0.0 11.5 17.0	40t 34 24 17 13 2 0 40t 72t Avg Lg 5.0 27	1 0 0 0 0 0 0 0
S.Brown Sheppard Dawkins Hood M.Lewis Trotter D.Jones Eagles Opponents Punt Returns Wynn Mahe	4 3 3 3 2 1 1 1 7 20 Ret 22 21	67 72 24 17 13 2 0 195 339 FC 10 9	16.8 24.0 8.0 5.7 6.5 2.0 0.0 11.5 17.0 Yds 110 269	40t 34 24 17 13 2 0 40t 72t Avg Lg 5.0 27 12.8 44	1 0 0 0 0 0 0 1 4
S.Brown Sheppard Dawkins Hood M.Lewis Trotter D.Jones Eagles Opponents Punt Returns Wynn Mahe Westbrook	4 3 3 3 2 1 1 1 7 20 Ret 22 21 8	67 72 24 17 13 2 0 195 339 FC 10 9 2	16.8 24.0 8.0 5.7 6.5 2.0 0.0 11.5 17.0 Yds 110 269 60	40t 34 24 17 13 2 0 40t 72t Avg Lg 5.0 27 12.8 44 7.5 23	1 0 0 0 0 0 0 0 0 1 4
S.Brown Sheppard Dawkins Hood M.Lewis Trotter D.Jones Eagles Opponents Punt Returns Wynn Mahe Westbrook Sheppard	4 3 3 3 2 1 1 17 20 Ret 22 21 8 2	67 72 24 17 13 2 0 195 339 FC 10 9 2 3	16.8 24.0 8.0 5.7 6.5 2.0 0.0 11.5 17.0 Yds 110 269 60 9	40t 34 24 17 13 2 0 40t 72t Avg Lg 5.0 27 12.8 44.5 8	1 0 0 0 0 0 0 0 0 0 0 0 0 0 0 0 0 0 0 0
S.Brown Sheppard Dawkins Hood M.Lewis Trotter D.Jones Eagles Opponents Wynn Mahe Westbrook Sheppard Eagles	4 3 3 3 2 1 1 17 20 Ret 22 21 8 2	67 72 24 17 13 2 0 195 339 FC 10 9 2 3 24	16.8 24.0 8.0 5.7 6.5 2.0 0.0 11.5 17.0 Yds 110 269 60 9 448	40t 34 24 17 13 2 0 40t 72t Avg Lg 5.0 27 12.8 44 7.5 23 4.5 8 8.5 44	1 0 0 0 0 0 0 0 0 0 0 0 0 0 0 0 0 0 0 0
S.Brown Sheppard Dawkins Hood M.Lewis Trotter D.Jones Eagles Opponents Punt Returns Wynn Mahe Westbrook Sheppard	4 3 3 3 2 1 1 17 20 Ret 22 21 8 2	67 72 24 17 13 2 0 195 339 FC 10 9 2 3	16.8 24.0 8.0 5.7 6.5 2.0 0.0 11.5 17.0 Yds 110 269 60 9	40t 34 24 17 13 2 0 40t 72t Avg Lg 5.0 27 12.8 44.5 8	1 0 0 0 0 0 0 0 0 0 0 0 0 0 0 0 0 0 0 0
S.Brown Sheppard Dawkins Hood M.Lewis Trotter D.Jones Eagles Opponents Wynn Mahe Westbrook Sheppard Eagles Opponents	4 3 3 3 2 1 1 17 20 Ret 22 21 8 2 53 57	67 72 24 17 13 2 0 195 339 FC 10 9 2 3 24 18	16.8 24.0 8.0 5.7 6.5 2.0 0.0 11.5 17.0 Yds 110 269 448 310	40t 34 24 17 13 2 0 40t 72t Avg Lg 5.0 27 12.8 44 7.5 23 4.5 8 8.5 44 5.4 25	1 0 0 0 0 0 0 0 0 0 0 0 0 0 0 0 0 0 0 0
S.Brown Sheppard Dawkins Hood M.Lewis Trotter D.Jones Eagles Opponents Punt Returns Wynn Mahe Westbrook Sheppard Eagles Opponents Kickoff Returns	4 3 3 3 2 1 1 17 20 Ret 22 21 8 2 53 57	67 72 24 17 13 2 0 195 339 FC 10 9 2 3 24 18	16.8 24.0 8.0 5.7 6.5 2.0 0.0 11.5 17.0 Yds 110 269 448 310 Av	40t 34 24 17 13 2 0 40t 72t Avg Lg 5.0 27 [2.8 44 4.5 88 8.5 44 5.4 25	10000000000000000000000000000000000000
S.Brown Sheppard Dawkins Hood M.Lewis Trotter D.Jones Eagles Opponents Punt Returns Wynn Mahe Westbrook Sheppard Eagles Opponents Kickoff Returns Hood	4 3 3 3 2 1 1 17 20 Ret 22 21 8 2 53 57	67 72 24 17 13 2 0 195 339 FC 10 9 2 3 24 18	16.8 24.0 8.0 5.7 6.5 2.0 0.0 11.5 17.0 Yds 110 269 448 310 Av 23.	Avg Lg 5.0 27 (12.8 44 7.5 23 4.5 8 8.5 44 5.4 25	1 0 0 0 0 0 0 0 0 0 0 0 0 0 0 0 0 0 0 0
S.Brown Sheppard Dawkins Hood M.Lewis Trotter D.Jones Eagles Opponents Punt Returns Wynn Mahe Westbrook Sheppard Eagles Opponents Kickoff Returns Hood Wynn	4 3 3 3 2 1 1 17 20 Ret 22 21 8 2 53 57	67 72 24 17 13 2 0 195 339 FC 10 9 2 3 24 18	16.8 24.0 8.0 5.7 6.5 2.0 0.0 11.5 17.0 Yds 110 269 448 310 488 310 Av 00 23.84 17.	Avg Lg 5.0 27 12.8 44 7.5 8 8.5 44 5.4 25 8 40t 72t	1 0 0 0 0 0 0 0 0 0 0 0 0 0 0 0 0 0 0 0
S.Brown Sheppard Dawkins Hood M.Lewis Trotter D.Jones Eagles Opponents Punt Returns Wynn Mahe Westbrook Sheppard Eagles Opponents Kickoff Returns Hood Wynn Perry	4 3 3 3 2 1 1 17 20 Ret 22 21 8 2 53 57	67 72 24 17 13 2 0 195 339 FC 10 9 2 3 24 18	16.8 24.0 8.0 5.7 6.5 2.0 0.0 11.5 17.0 Yds 110 269 448 310 488 310 Av 00 23. 34 17. 73 27.	Avg Lg 5.0 27 23 4.5 8 8.5 44 5.4 25 9	1 0 0 0 0 0 0 0 0 0 0 0 0 0 0 0 0 0 0 0
S.Brown Sheppard Dawkins Hood M.Lewis Trotter D.Jones Eagles Opponents Punt Returns Wynn Mahe Westbrook Sheppard Eagles Opponents Kickoff Returns Hood Wynn Perry Gordon	4 3 3 3 2 1 1 17 20 Ret 22 21 8 2 53 57	67 72 24 17 13 2 0 195 339 FC 10 9 2 3 24 18 YC 3 8 6 28 6 27 8	16.8 24.0 8.0 5.7 6.5 2.0 0.0 11.5 17.0 Yds 110 269 448 310 448 310 Av 23. 34 17. 73 27.	Avg Lg 5.0 27 12.8 44.5 8 8.5 44.5 5.4 25 27 33 49 3 25	1 0 0 0 0 0 0 0 0 0 0 0 0 0 0 0 0 0 0 0
S.Brown Sheppard Dawkins Hood M.Lewis Trotter D.Jones Eagles Opponents Wynn Mahe Westbrook Sheppard Eagles Opponents Kickoff Returns Hood Wynn Perry Gordon Moats	4 3 3 3 2 1 1 17 20 Ret 22 21 8 2 53 57	67 72 24 17 13 2 0 195 339 FC 10 9 2 3 24 18 YC 3 6 2 8 6 2 7 8 8 6 2 8 8 6 2 7 8 8 8 8 8 8 8 8 8 8 8 8 8 8 8 8 8 8	16.8 24.0 8.0 5.7 6.5 2.0 0.0 11.5 17.0 Yds 110 269 448 310 is Av 00 23. 34 17. 73 27. 64 21. 26 13.	Avg Lg 5.0 27 2.8 44.5 8 8.5 44 5.4 25 9 49 3 25 0 15	1 0 0 0 0 0 0 0 0 0 0 0 0 0 0 0 0 0 0 0
S.Brown Sheppard Dawkins Hood M.Lewis Trotter D.Jones Eagles Opponents Punt Returns Wynn Mahe Westbrook Sheppard Eagles Opponents Kickoff Returns Hood Wynn Perry Gordon Moats Mahe	4 3 3 3 2 1 1 17 20 Ret 22 21 8 2 53 57 No 38	67 72 24 17 13 2 0 195 339 FC 10 9 2 3 24 18 YC 3 8 9 6 2 8 2 7 1 1 1 1 1 1 1 1 1 1 1 1 1 1 1 1 1 1	16.8 24.0 8.0 5.7 6.5 2.0 0.0 11.5 17.0 Yds 110 269 448 310 448 310 448 310 448 310 448 310 15.64 26.13.19	Avg Lg 5.0 27 2.8 44.5 8 8.5 44 5.4 25 9 27 3 3 49 3 25 0 15 0 19	1 0 0 0 0 0 0 0 0 0 0 0 0 0 0 0 0 0 0 0
S.Brown Sheppard Dawkins Hood M.Lewis Trotter D.Jones Eagles Opponents Wynn Mahe Westbrook Sheppard Eagles Opponents Kickoff Returns Hood Wynn Perry Gordon Moats Mahe Patterson	4 3 3 3 2 1 1 17 20 Ret 22 21 8 2 53 57 No 38	67 72 24 17 13 2 0 195 339 FC 10 9 2 3 24 18	16.8 24.0 8.0 5.7 6.5 2.0 0.0 11.5 17.0 Yds 110 269 448 310 45 27 34 27 34 21 36 31 31 31 31 31 31 31 31 31 31 31 31 31	Avg Lg 5.0 27 2.8 44.5 8 8.5 44 5.4 25 9 15 3 49 3 25 0 15 0 19 0 12	1 0 0 0 0 0 0 0 0 0 0 0 0 0 0 0 0 0 0 0
S.Brown Sheppard Dawkins Hood M.Lewis Trotter D.Jones Eagles Opponents Wynn Mahe Westbrook Sheppard Eagles Opponents Kickoff Returns Hood Wynn Perry Gordon Moats Mahe Patterson Eagles	4 3 3 3 2 1 1 17 20 Ret 22 21 8 2 53 57	67 72 24 17 13 2 0 195 339 FC 10 9 2 3 24 18 24 18 26 27 3 26 1 1 1 1 157	16.8 24.0 8.0 5.7 6.5 2.0 0.0 11.5 17.0 Yds 110 269 448 310 ds Av 00 23. 34 417. 32 7. 34 21. 26 13. 19 19.	Avg Lg 5.0 27 2.8 44 7.5 23 4.5 8 8.5 44 5.4 25 g Lg 7 53 8 27 3 49 3 25 0 15 0 19 0 12 2 53	10000000000000000000000000000000000000
S.Brown Sheppard Dawkins Hood M.Lewis Trotter D.Jones Eagles Opponents Wynn Mahe Westbrook Sheppard Eagles Opponents Kickoff Returns Hood Wynn Perry Gordon Moats Mahe Patterson	4 3 3 3 2 1 1 17 20 Ret 22 21 8 2 53 57 No 38 16 16 36 37	67 72 24 17 13 2 0 195 339 FC 10 9 2 3 24 18 24 18 26 27 3 26 1 1 1 1 157	16.8 24.0 8.0 5.7 6.5 2.0 0.0 11.5 17.0 Yds 110 269 448 310 448 310 45 27 34 21 36 31 31 31 31 31 31 31 31 31 31 31 31 31	Avg Lg 5.0 27 2.8 44 7.5 23 4.5 8 8.5 44 5.4 25 g Lg 7 53 8 27 3 49 3 25 0 15 0 19 0 12 2 53	10000000000000000000000000000000000000

ning	No.	Yds	Avg	Lg	TD	Score By Pe	eriods		Q1	Q	2 Q3	Q4	ОТ	Pts
tbrook	156	617	4.0	31	3	Eagles			62	8		79	0	310
ts	55	278	5.1	59t	3	Opponents			113	11	9 50	103	3	388
lon	54	182	3.4	11	1		т.			Di	DAT	_	C 2D	ı Dı-
lahon	34	118	3.5	19	3	Scoring		<u>Ru</u>	<u>Pa</u>	<u>Rt</u>	<u>PAT</u>		G 2P	
e	20	87	4.4	13	0	Akers		0	0	0	23/23	16/2		0 71
У	16	74	4.6	11	0	Westbrook		7 3	4	0				1 44
abb	25	55	2.2	11	1	Owens		5 0	6	0				0 36
wis	2	13	6.5	8	0	R.Brown		4 0	4	0	- /-	,		0 24
own	1	5	5.0	5	0	France TM		0 0	0	0	5/5	6/		0 23
ns	1	2	2.0	2	0	McMahon		3	0	0				0 18
ner	1	1	1.0	1	0	Moats		3	0	0				0 18
.es	365	1432	3.9	59t	11	Smith		3 0	3	0				0 18
onents	506	1883	3.7	67t	15	Bartrum		2 0	2	0				0 12 0 12
						S.Brown Gordon		2 0	0	0				0 6
eiving	No.	Yds	Avg	<u>Lg</u>	TD	G.Lewis		1 0	1	0				0 6
:h	61	682	11.2	48	3			1 0	1	0				
tbrook	61	616	10.1	62	4	McMullen McNabb		1 1	0	0				0 6 0 6
wis	48	561	11.7	34	1									
ns	47	763	16.2	91t	6	Ware Cortez		1 0 0 0	0	1 0	3/3	0/		0 6 0 3
rown	43	571	13.3	56t	4) 0	0	0	3/3 1/1	0/		0 1
Iullen	18	268	14.9	38	1	Simoneau	3!		21		32/33	22/2		1 310
y	13	89	6.8	13	0	Eagles Opponents	4		24		46/46	22/2		0 388
e	12	68	5.7	12	0	• •								0 300
lon	11	79	7.2	18	0	2-Pt. Conve	ersions	: Tea	m 1-	-2, 0	pponen	ts 0-0)	
ch	7	42	6.0	8	0	Field Coals	. 1	10	20	20	20.2	0 /	0-49	50+
ants	5	87	17.4	22	0	Field Goals Akers		19 0/0	<u>20-</u>	3/3	30-39 7/3		5/9	1/2
wis	5	64	12.8	17	0	France TM)/0)/0		3/3	1/		2/3	0/0
ts	4	7	1.8	9	0	Eagles)/O		5/6	8/		7/12	1/2
rum	2	6	3.0	3t	2	Opponents)/0	12/		8/		1/4	1/2
es	337	3903	11.6	91t	21	орронена	`	,, 0	12,	-	0,	,	1,7	.,_
onents	297	3507	11.8	61t	24	Akers: (49N	1,49N,4	44G) (43N	(23	G)()()	[][]	(34G)	
	No.	Yds	Avg	Lg	<u>TD</u>	(48G,20G,60	N) (20	G,381	V) (4	4G,3	8G,37G	,33G)	()(42	2G,
ewn	4	67	16.8	40t	1	49N,36G,50	G)(31G] [] [4	49G,	35G)				
	3	72	24.0	34	0	France: () ([][][4	0B,44	4G,37	7G,2	6G) (230	3) (23	G,406	;)()()
opard kins	3	24	8.0	24	0)()()()						
d	3	17	5.7	17	0	Opponents:								
ewis	2	13	6.5	13	0	33G,37G,45								
ter	1	2	2.0	2	0	(24G,21G,27	7G,36G	(260	5,530	3,280	G) (32G,	,32G,5	54N) (25G)
nes	1	0	0.0	0	0	Punting	No	Vda	. ,	A.,,,	Not	TD	l a	D
.es	17	195	11.5	40t	1	Hodges LG	<u>No</u> 41	<u>Yds</u>		Avg 17.4	<u>Net</u> 33.0	TB 2	<u>Lg</u> 55	
onents	20	339	17.0	72t	4	Hodges TM	19	699		6.8	33.5	1	51	1
						Johnson	39	1615	-	1.4	38.4	0	59	
Dotumo	Dot	EC	Vdc A.	m 1-	TD	Landeta	34	1483		3.6	38.2	2	56	-
Returns	<u>Ret</u> 22	<u>FC</u> 10	Yds Av 110 5	<u>rg Lg</u> .0 27	0	Murphy	7	275		9.3	33.7	0	44	
n e	22	9	269 12		0	Eagles	100	4072		0.7	37.0	3	59	
e tbrook	8	2		.5 23	0	Opponents		4361		1.9	35.7	10	62	
	2	3		.5 23 .5 8	0	26621161110		.50	-7	,	-017		-	·
opard .es	53	24		.5 6	0	Sacks: Kea	rco 7 5	C~1.	, F L	اسدا	vinc 2 E	D ₂ ++	orcon	35
	55 FP	40	O	. 44	0	Jacks: Neal	150 /.0	, 000	= J, L	JaWl	NIIIS 3.3	, rall	e120[۱ ک.ک,

Patterson 3.5, Walker 2.5, Kalu 2, S. Brown 1, M. Lewis 1, Rayburn 1, Shepparda 1, Trotter 1, Eagles 29, Opponents 42

Pro Bowl Selections: LS Mike Bartrum, FS Brian Dawkins, LB Jeremiah Trotter

Passing	Att	Cmp	Yds	Cmp%	Yds/Att	TD	TD%	<u>Int</u>	Int%	Lg	Sk/Lost	Rat
McNabb	357	211	2507	59.1	7.02	16	4.5	9	2.5	91t	19/112	85.0
McMahon	207	94	1158	45.4	5.59	5	2.4	8	3.9	48	19/96	55.2
Detmer	56	32	238	57.1	4.25	0	0.0	3	5.4	24	3/15	45.1
Westbrook	0	0	0			0		0			1/3	
Eagles Opponents	620 503	337 297	3903 3507	54.4 59.0	6.30 6.97	21 24	3.4 4.8	20 17	3.2 3.4	91t 61t	42/226 29/184	71.5 82.2

USUAL STARTERS			
WR	Reggie Brown (9)	LDE	Jevon Kearse
	Terrell Owens (7)	LDT	Hollis Thomas
LT	Tra Thomas (10)	RDT	Darwin Walker
LG	Artis Hicks	RDE	N.D. Kalu (8)
С	Hank Fraley (8)		Trent Cole (7)
	Jamaal Jackson (8)	WILL	Keith Adams
RG	Shawn Andrews	MLB	Jeremiah Trotter
RT	Jon Runyan	SAM	Dhani Jones
TE	L.J. Smith	LCB	Lito Sheppard (10)
WR	Greg Lewis		Sheldon Brown (6)
QB	Donovan McNabb (9)	RCB	Sheldon Brown (10)
	Mike McMahon (7)		Rod Hood (6)
RB	Brian Westbrook	SS	Michael Lewis
FB	Josh Parry	FS	Brian Dawkins



			st in NFC East dy Reid	
S-10	W	24-10	at Houston	70,180
S-17	L	24-30	NY Giants (OT)	69,241
S-24	W	38-24	at San Francisco	68,166
0-02	W	31-9	Green Bay	69,222
0-08	W	38-24	Dallas	69,268
0-15	L	24-27	at New Orleans	68,269
0-22	L	21-23	at Tampa Bay	65,808
0-29	L	6-13	Jacksonville	69,249
N-12	W	27-3	Washington	69,143
N-19	L	13-31	Tennessee	69,232
N-26	L	21-45	at Indianapolis	57,296
D-04	W	27-24	Carolina	69,098
D-10	W	21-19	at Washington	84,164
D-17	W	36-22	at NY Giants	78,657
D-25	W	23-7	at Dallas	62,839
D-31	W	24-17	Atlanta	69,341
NFC W	/ILD (CARD		
J-07	W		NY Giants	69,094
NFC D	IVISIO	NAL PL	AYOFF	
J-13	L	24-27	at New Orleans	70,001

TEAM STATS	EAGLES	OPP
Total First Downs	312	314
Rushing	106	126
Passing	189	154
Penalty	17	34
3rd Down: Made/Att	88/209	83/222
3rd Down Pct.	42.1	37.4
4th Down: Made/Att	5/11	10/21
4th Down Pct.	45.5	47.6
Possession Avg.	28:38	31:22
Total Net Yards	6103	5249
Avg. Per Game	381.4	328.1
Total Plays	988	1054
Avg. Per Play	6.2	5.0
Net Yards Rushing	1984	2182
Avg. Per Game	124.0	136.4
Total Rushes	416	489
Net Yards Passing	4119	3067
Avg. Per Game	257.4	191.7
Sacked/Yards Lost	28/190	40/300
Gross Yards	4309	3367
Att./Completions	544/323	525/309
Completion Pct.	59.4	58.9
Had Intercepted	9	19
Punts/Average	78/42.6	82/43.5
Net Punting Avg.	78/34.9	82/37.2
Penalties/Yards	112/983	96/807
Fumbles/Ball Lost	26/15	25/10
Touchdowns	49	36
Rushing	13	12
Passing	31	17
Returns	5	7

Rushing	No.	<u>Yds</u>	Avg	Lg	<u>TD</u>
Westbrook	240	1217	5.1	71t	7
Buckhalter	83	345	4.2	20	2
McNabb	32	212	6.6	37	3
Garcia	25	87	3.5	12	0
Moats	22	69	3.1	13	0
R.Brown	3	24	8.0	15t	1
Mahe	4	18	4.5	11	0
Tapeh	5 1	9	1.8 3.0	4 3	0 0
Feeley Johnson	1	0	0.0	ა 0	0
Eagles	416	1984	4.8	71t	13
Opponents	489	2182	4.5	70t	12
Receiving	No.	Yds		<u>Lg</u>	TD
Westbrook	77	699	9.1	52t	4
Smith	50	611	12.2	65	5
R.Brown	46	816	17.7	60t	8
Stallworth	38	725	19.1	84t	5
G.Lewis	24	348	14.5	45t	2
Buckhalter	24	256	10.7	55t	1
Baskett	22	464	21.1	89t	2
Tapeh	16	85	5.3	15	1
Schobel	14	214	15.3	60	2
Avant	7	68	9.7	18	1
Mahe	5	23	4.6	8	0
Eagles	323	4309	13.3	89t	31
Opponents	309	3367	10.9	75	17
<u>INTs</u>	No.	Yds	Avg	<u>Lg</u>	<u>TD</u>
Sheppard	6	157	26.2	102t	1
Dawkins	4 2	38	9.5	38	0 1
M.Lewis S.Brown	1	105 70	52.5 70.0	84t 70t	1
T.Cole	1	19	19.0	70t 19t	1
Trotter	1	17	17.0	17	0
Gaither	1	16	16.0	16	0
Considine	1	12	12.0	12	0
Walker	1	6	6.0	6	0
Ramsey	1	-12	-12.0	-12	0
Eagles [']	19	428	22.5	102t	4
Opponents	9	250	27.8	66t	2
Punt Returns	Ret	<u>FC</u>	Yds A	vg Lg	<u>TD</u>
Mahe	18	12	169	9.4 23	0
Wynn TM	13	5	131 10	0.1 22	0
Westbrook	5	3		7.8 13	0
Eagles	36	20		7.4 23	0
Opponents	41	13	380 9	7.3 90t	1
Kickoff Returns	No.	Yo	ls <u>Avg</u>	<u>Lg</u>	TD
Mahe	30	66	57 22.2		0
Wynn TM	18				0
Perry	3		7 19.0		0
G.Lewis	2		46 23.0		0
Moats	2		43 21.5		0
Schobel	2		13 6.5		0
Sheppard	1 58		16 16.0		0
Eagles Opponents	58 71				0
ohhousile	/1	104	., 23.2	41	U

Jones 0.5, Eagles 40, Opponents 28

Westbrook	240	1217	5.1	71t	7	E
Buckhalter	83	345	4.2	20	2	0
McNabb	32	212	6.6	37	3	S
Garcia	25	87	3.5	12	0	A
Moats	22	69	3.1	13	0	W
R.Brown	3	24	8.0	15t	1	R
Mahe	4	18	4.5	11	0	Sı
Tapeh	5	9	1.8	4	0	St
Feeley	1	3	3.0	3	0	В
Johnson	1	0	0.0	_	0	М
Eagles	416	1984	4.8		13	В
Opponents	489	2182	4.5	70t	12	G
Receiving	No.	Yds	Avg	<u>Lg</u>	TD	S
Westbrook	77	699	9.1		4	A۱
Smith	50	611	12.2		5	S.
R.Brown	46	816	17.7		8	Τ.
Stallworth	38	725	19.1		5	М
G.Lewis	24	348	14.5		2	Р
Buckhalter	24	256	10.7		1	SI
Baskett	22	464	21.1		2	Ta
Tapeh	16	85	5.3		1	E
Schobel	14	214	15.3		2	0
Avant	7	68	9.7		1	
Mahe	5	23	4.6		0	2-
Eagles	323	4309	13.3		31	E:
Opponents	309	3367	10.9		17	Fi Al
<u>INTs</u>	No.	Yds	Avg	<u>Lg</u>	TD	E
						-
Sheppard	6	157	26.2	102t	1	0
Dawkins	4	38	9.5	38	0	0
Dawkins M.Lewis	4 2	38 105	9.5 52.5	38 84t	0	0 A
Dawkins M.Lewis S.Brown	4 2 1	38 105 70	9.5 52.5 70.0	38 84t 70t	0 1 1	Α
Dawkins M.Lewis S.Brown T.Cole	4 2 1 1	38 105 70 19	9.5 52.5 70.0 19.0	38 84t 70t 19t	0 1 1 1	
Dawkins M.Lewis S.Brown T.Cole Trotter	4 2 1 1	38 105 70 19 17	9.5 52.5 70.0 19.0 17.0	38 84t 70t 19t 17	0 1 1 1 0	A
Dawkins M.Lewis S.Brown T.Cole Trotter Gaither	4 2 1 1 1	38 105 70 19 17 16	9.5 52.5 70.0 19.0 17.0 16.0	38 84t 70t 19t 17	0 1 1 1 0 0	A (2)
Dawkins M.Lewis S.Brown T.Cole Trotter Gaither Considine	4 2 1 1 1 1	38 105 70 19 17 16 12	9.5 52.5 70.0 19.0 17.0 16.0 12.0	38 84t 70t 19t 17 16 12	0 1 1 1 0 0	(2 (2 0
Dawkins M.Lewis S.Brown T.Cole Trotter Gaither Considine Walker	4 2 1 1 1 1 1	38 105 70 19 17 16 12 6	9.5 52.5 70.0 19.0 17.0 16.0 12.0 6.0	38 84t 70t 19t 17 16 12 6	0 1 1 1 0 0	(2) (2) (2) (3) (4)
Dawkins M.Lewis S.Brown T.Cole Trotter Gaither Considine Walker Ramsey	4 2 1 1 1 1 1 1	38 105 70 19 17 16 12 6	9.5 52.5 70.0 19.0 17.0 16.0 12.0 6.0 -12.0	38 84t 70t 19t 17 16 12 6	0 1 1 1 0 0 0	(2) (2) (2) (3) (4)
Dawkins M.Lewis S.Brown T.Cole Trotter Gaither Considine Walker Ramsey Eagles	4 2 1 1 1 1 1 1 1 1	38 105 70 19 17 16 12 6 -12 428	9.5 52.5 70.0 19.0 17.0 16.0 12.0 6.0 -12.0 22.5	38 84t 70t 19t 17 16 12 6 -12	0 1 1 1 0 0 0 0	(2) (2) (3) (4) (4)
Dawkins M.Lewis S.Brown T.Cole Trotter Gaither Considine Walker Ramsey Eagles Opponents	4 2 1 1 1 1 1 1 1 1 1 1 1 1 7	38 105 70 19 17 16 12 6 -12 428 250	9.5 52.5 70.0 19.0 17.0 16.0 12.0 6.0 -12.0 22.5 27.8	38 84t 70t 19t 17 16 12 6 -12 102t	0 1 1 1 0 0 0 0 0 4 2	(2) (2) (3) (4) Pi
Dawkins M.Lewis S.Brown T.Cole Trotter Gaither Considine Walker Ramsey Eagles Opponents Punt Returns	4 2 1 1 1 1 1 1 1 1 19 9	38 105 70 19 17 16 12 6 -12 428 250 FC	9.5 52.5 70.0 19.0 17.0 16.0 12.0 6.0 -12.0 22.5 27.8 Yds	38 84t 70t 19t 17 16 12 6 -12 102t 64t	0 1 1 1 0 0 0 0 0 4 2	(2) (2) (3) (4) (4)
Dawkins M.Lewis S.Brown T.Cole Trotter Gaither Considine Walker Ramsey Eagles Opponents Punt Returns Mahe	4 2 1 1 1 1 1 1 1 1 1 19 9 Ret 18	38 105 70 19 17 16 12 6 -12 428 250 FC	9.5 52.5 70.0 19.0 17.0 16.0 12.0 6.0 -12.0 22.5 27.8 Yds	38 84t 70t 19t 17 16 12 6 -12 102t 66t Avg Lg 9.4	0 1 1 1 0 0 0 0 0 4 2 <u>TD</u>	(2) (2) (3) (4) Pi
Dawkins M.Lewis S.Brown T.Cole Trotter Gaither Considine Walker Ramsey Eagles Opponents Punt Returns Mahe Wynn TM	4 2 1 1 1 1 1 1 1 1 1 19 9 Ret 18	38 105 70 19 17 16 12 6 -12 428 250 FC 12 5	9.5 52.5 70.0 19.0 17.0 16.0 12.0 6.0 -12.0 22.5 27.8 Yds 169 131	38 84t 70t 19t 17 16 12 6 -12 102t 66t Avg Lg 9.4 23 0.1 22	0 1 1 1 0 0 0 0 0 0 4 2 TD 0	A (2 (2 (2 (2 (2 (2 (2 (
Dawkins M.Lewis S.Brown T.Cole Trotter Gaither Considine Walker Ramsey Eagles Opponents Punt Returns Mahe Wynn TM Westbrook	4 2 1 1 1 1 1 1 1 1 1 1 19 9 Ret 18 13 5	38 105 70 19 17 16 12 6 -12 428 250 FC 12 5	9.5 52.5 70.0 19.0 17.0 16.0 12.0 6.0 -12.0 22.5 27.8 Yds 169 131 39	38 84t 70t 19t 17 16 12 6 -12 102t 66t Avg Lg 9.4 23 0.1 22 7.8 13	0 1 1 1 0 0 0 0 0 4 2 TD 0 0	Al (2 (2 (2 O) (3 (4 P) Jo E: O) Lo
Dawkins M.Lewis S.Brown T.Cole Trotter Gaither Considine Walker Ramsey Eagles Opponents Punt Returns Mahe Wynn TM	4 2 1 1 1 1 1 1 1 1 1 19 9 Ret 18	38 105 70 19 17 16 12 6 -12 428 250 FC 12 5	9.5 52.5 70.0 19.0 17.0 16.0 12.0 6.0 -12.0 22.5 27.8 Yds 169 131	38 84t 70t 19t 17 16 12 6 -12 102t 66t Avg Lg 9.4 23 0.1 22	0 1 1 1 0 0 0 0 0 0 4 2 TD 0	A (2 (2 (2 (2 (2 (2 (2

Sheppard	1	16	16.0	16	0				
Eagles	58	1204	20.8	64	0				
Opponents	71	1647	23.2	41	0				
Sacks: T. Cole 8, J. Thomas 6, Walker 6, Howard 5,									
Kearse 3.5, M. Lewis 2, M. McCoy 2, Considine 1.5, Pat-									
terson 1.5. Dawkins 1. Gaither 1. Hood 1. McDougle 1.									

<u>)</u>	Score By Perio Eagles	<u>ds</u>		Q1 75	Q 10	1 <u>2</u>	Q3 96	Q4 118	<u>OT</u>		Pts 398
2	Opponents			79	8	86	61	96	6	(328
3	Scoring	<u>TD</u>	Ru	Pa	Rt		PAT	E	G 2	Pt	Pts
))	Akers	0	0	0	0	48	8/48	18/2	23	0	102
) I	Westbrook	11	7	4	0					0	66
l 1	R.Brown	9	1	8	0					0	54
))	Smith	5	0	5	0					1	32
) J	Stallworth	5	0	5	0					0	30
))	Buckhalter	3	2	1	0					0	18
3	McNabb	3	3	0	0					0	18
)	Baskett	2	0	2	0					0	12
•	G.Lewis	2	0	2	0					0	12
<u>)</u>	Schobel	2	0	2	0					0	12
<u>'</u>	Avant	1	0	1	0					0	6
	S.Brown	1	0	0	1					0	6
3	T.Cole	1	0	0	1					0	6
5	M.Lewis	1	0	0	1					0	6
_	Patterson	1	0	0	1					0	6
l	Sheppard	1	0	0	1					0	6
_	Tapeh	1	0	1	0					0	6
1	Eagles	49	13	31	5		3/48	18/2		1	398
<u>′</u> I	Opponents	36	12	17	7	34	4/34	26/2	28	0	328

2-Pt. Conversions: Eagles 1-1, Opponents 0-1

Field Goals	<u>1-19</u>	<u>20-29</u>	<u>30-39</u>	<u>40-49</u>	<u>50+</u>
Akers	0/0	9/10	3/5	6/8	0/0
Eagles	0/0	9/10	3/5	6/8	0/0
Opponents	0/0	4/4	11/11	9/10	2/3

Akers: (42G) (49N,37G) (21G,39N) (40G) (27G) (47G) () 25G,28G) (37G,25G) (42G,38G) (36N) (28G,25G) () (48N) 25G,45G,21G) (41G,23N)

Opponents: (34G) (35G) (48G) (23G,54G,46G,54N) (39G) 39G,31G) (30G,44G,62G) (40G,27G) (48N,32G) (36G) 44G) (45G) (31G,45G,32G,35G) (47G,23G,24G) () (45G)

<u>Punting</u>	No	<u>Yds</u>	Avg	Net	TB	Lg	<u>B</u>
Johnson	78	3326	42.6	34.9	11	60	0
Eagles	78	3326	42.6	34.9	11	60	0
Opponents	82	3566	43.5	37.2	9	61	0

.eading Tacklers: Trotter 161, Dawkins 155, Considine 107, Jones 93, M.Lewis 87, Cole 84, Patterson 82, McCoy 81, Barber 60, S.Brown 59

Pro Bowl Selections: RG Shawn Andrews, FS Brian Dawkins, CB Lito Sheppard

	USUAL S	TAR	TERS
WR	Donté Stallworth (11)	LDE	Trent Cole (10)
LT	Tra Thomas	LDT	Mike Patterson
LG	Todd Herremans	RDT	Darwin Walker
С	Jamaal Jackson	RDE	Darren Howard
RG	Shawn Andrews	WILL	Matt McCoy (10)
RT	Jon Runyan		Omar Gaither (5)
TE	L.J. Smith	MLB	Jeremiah Trotter
WR	Reggie Brown	SAM	Dhani Jones
QB	Donovan McNabb (10)	LCB	Lito Sheppard
	Jeff Garcia(6)	RCB	Sheldon Brown
RB	Brian Westbrook	SS	Sean Considine (10)
FB	Thomas Tapeh (8)		Michael Lewis (6)
	·	FS	Brian Dawkins

Passing	Att	Cmp	Yds	Cmp%	Yds/Att	TD	TD%	Int	Int%	Lg	Sk/Lost	Rat
McNabb	316	180	2647	57.0	8.38	18	5.7	6	1.9	87t	21/140	95.5
Garcia	188	116	1309	61.7	6.96	10	5.3	2	1.1	65	6/40	95.8
Feeley	38	26	342	68.4	9.00	3	7.9	0	0.0	89t	1/10	122.9
Akers	1	1	11	100.0	11.00	0	0.0	0	0.0	11	0/0	112.5
Baskett	1	0	0	0.0	0.00	0	0.0	1	100.0		0/0	0.0
Eagles Opponents	544 525	323 309	4309 3367	59.4 58.9	7.92 6.41	31 17	5.7 3.2	9 19	1.7 3.6	89t 75	28/190 40/300	96.7 73.6



			h in NFC East Idy Reid	
S-09	L	13-16	at Green Bay	70,598
S-17	L	12-20	Washington	67,726
S-23	W	56-21	Detroit	67,570
S-30	L	3-16	at NY Giants	78,862
0-14	W	16-9	at NY Jets	77,189
0-21	L	16-19	Chicago	67,806
0-28	W	23-16	at Minnesota	63,019
N-04	L	17-38	Dallas	67,688
N-11	W	33-25	at Washington	90,218
N-18	W	17- 7	Miami	68,934
N-25	L	28-31	at New England	68,756
D-02	L	24-28	Seattle	68,445
D-09	L	13-16	NY Giants	68,594
D-16	W	10- 6	at Dallas	63,777
D-23	W	38-23	at New Orleans	70,011
D-30	W	17- 9	Buffalo	68,594

TEAM STATS	EAGLES	OPP
Total First Downs	323	279
Rushing	118	80
Passing	186	177
Penalty	19	22
3rd Down: Made/Att	97/229	81/218
3rd Down Pct.	42.4%	37.2%
4th Down: Made/Att	9/15	3/13
4th Down Pct.	60.0%	23.1%
Possession Avg.	30:56	29:04
Total Net Yards	5729	4982
Avg. Per Game	358.1	311.4
Total Plays	1047	979
Avg. Per Play	5.5	5.1
Net Yards Rushing	1974	1533
Avg. Per Game	123.4	95.8
Total Rushes	421	403
Net Yards Passing	3755	3449
Avg. Per Game	234.7	215.6
Sacked/Yards Lost	49/250	37/244
Gross Yards	4005	3693
Att./Completions	577/350	539/312
Completion Pct.	60.7%	57.9%
Had Intercepted	15	11
Punts/Average	73/42.0	76/41.6
Net Punting Avg.	34.5	35.8
Penalties/Yards	83/649	81/616
Fumbles/Ball Lost	24/12	16/8
Touchdowns	38	30
Rushing	12	10
Passing	24	16
Returns	2	4

Rushing Westbrook Buckhalter McNabb R.Brown Feeley Tapeh Hunt Avant Kolb Eagles Opponents	No. 278 62 50 5 7 5 10 1 3 421 403	Yds 1333 313 236 36 23 18 16 1 -2 1974 1533	4.8 5.0 4.7 7.2 3.3 3.6 1.6 1.0 -0.7	Lg 36 30t 40 12 7 11 4 1 0	TD 7 4 0 0 0 0 1 0 0 1 0
Receiving	No.	Yds	Avg	<u>Lg</u>	<u>TD</u>
Westbrook	90	771	8.6	57t	5
Curtis	77	1110	14.4	75t	6
R.Brown	61	780	12.8	45t	4
Avant	23	267	11.6	31	2
Smith	22	236	10.7	26	1
Celek	16	178	11.1	29	1
Baskett G.Lewis	16 13	142 265	8.9 20.4	25 50	1
Buckhalter	12	87	7.3	14	0
Schobel	11	108	9.8	18	1
Tapeh	8	50	6.3	9	0
Mahe	1	11	11.0	11	0
Eagles	350	4005	11.4	75t	24
Opponents	312	3693	11.8	91t	16
INTs S.Brown Sheppard Gaither Mikell	No. 3 2 1 1	3 25 49 20	Avg 1.0 12.5 49.0 20.0 13.0	Lg 3 16 49 20	1D 0 0 0 0
Bradley Dawkins James Considine Eagles Opponents	1 1 1 1 11 15	13 1 0 0 111 198	1.0 0.0 0.0 10.1 13.2	13 1 0 0 49 49	0 0 0 0 0
Dawkins James Considine Eagles	1 1 1	1 0 0	1.0 0.0 0.0 10.1	1 0 0 49 49	0 0 0
Dawkins James Considine Eagles Opponents Punt Returns Mahe	1 1 1 11 15	1 0 0 111 198 <u>FC</u>	1.0 0.0 0.0 10.1 13.2 Yds Avg 249 8.0	1 0 0 49 49 49 2 <u>Lg</u> 32	0 0 0 0 1 1
Dawkins James Considine Eagles Opponents Punt Returns Mahe Westbrook	1 1 1 11 15 Ret 31 4	1 0 0 111 198 <u>FC</u> 11 0	1.0 0.0 0.0 10.1 13.2 Yds Avg 249 8.0 79 19.8	1 0 0 49 49 49 2 Lg 3 32 3 64	0 0 0 0 1 1 <u>TD</u> 0
Dawkins James Considine Eagles Opponents Punt Returns Mahe Westbrook G.Lewis	1 1 1 11 15 Ret 31 4 4	1 0 0 1111 198 <u>FC</u> 11 0	1.0 0.0 0.0 10.1 13.2 Yds Avg 249 8.0 79 19.8 4 1.0	1 0 0 49 49 2 Lg 0 32 3 64 0 5	0 0 0 0 1 1 <u>TD</u> 0 0
Dawkins James Considine Eagles Opponents Punt Returns Mahe Westbrook G.Lewis Reed	1 1 1 11 15 Ret 31 4 4 2	1 0 0 1111 198 FC 11 0 1	1.0 0.0 0.0 10.1 13.2 Yds Ave 249 8.0 79 19.8 4 1.0 8 4.0	1 0 0 49 49 49 32 3 32 3 64 0 5 0 8	0 0 0 1 1 <u>TD</u> 0 0
Dawkins James Considine Eagles Opponents Punt Returns Mahe Westbrook G.Lewis Reed Graham	1 1 1 11 15 Ret 31 4 4 2	1 0 0 1111 198 FC 11 0 1 0	1.0 0.0 0.0 10.1 13.2 Yds Ave 249 8.0 79 19.8 4 1.0 8 4.0 0 0.0	1 0 49 49 1 Lg 0 32 3 64 0 5 0 8	0 0 0 1 1 <u>TD</u> 0 0 0
Dawkins James Considine Eagles Opponents Punt Returns Mahe Westbrook G.Lewis Reed	1 1 1 11 15 Ret 31 4 4 2	1 0 0 1111 198 FC 11 0 1	1.0 0.0 0.0 10.1 13.2 Yds Ave 249 8.0 79 19.8 4 1.0 8 4.0	1 0 49 49 32 3 32 3 64 5 5 8 0 0	0 0 0 1 1 <u>TD</u> 0 0
Dawkins James Considine Eagles Opponents Punt Returns Mahe Westbrook G.Lewis Reed Graham Eagles	1 1 1 11 15 Ret 31 4 4 2 1	1 0 0 1111 198 FC 11 0 1 0 0	1.0 0.0 10.1 13.2 Yds Ave 249 8.0 79 19.8 4 1.0 8 4.0 0 0.0 340 8.7	1 0 49 49 32 3 32 3 64 5 5 8 0 0	0 0 0 1 1 <u>TD</u> 0 0 0
Dawkins James Considine Eagles Opponents Punt Returns Mahe Westbrook G.Lewis Reed Graham Eagles Opponents Kickoff Returns	1 1 1 11 15 Ret 31 4 4 2 1 42 36	1 0 0 111 198 FC 111 0 1 0 0 12 14	1.0 0.0 0.0 10.1 13.2 Yds Ave 249 8.6 79 19.8 4 1.6 8 4.6 0 0.6 340 8.2 409 11.4	1 0 0 49 49 49 32 3 64 5 8 0 0 1 64 87t Lg	0 0 0 1 1 <u>TD</u> 0 0 0 0 0
Dawkins James Considine Eagles Opponents Punt Returns Mahe Westbrook G.Lewis Reed Graham Eagles Opponents Kickoff Returns Buckhalter	1 1 1 11 15 Ret 31 4 4 2 1 42 36	1 0 0 0 111 198 FC 11 0 1 0 0 12 14 FC 79	1.0 0.0 10.1 13.2 Yds Avg 249 8.0 79 19.8 4 1.0 8 4.0 0 0.0 340 8.2 409 11.4	1 0 0 49 49 49 32 34 64 5 0 8 8 0 0 1 64 4 87t Lg 35	0 0 0 0 1 1 <u>TD</u> 0 0 0 0 0 0
Dawkins James Considine Eagles Opponents Punt Returns Mahe Westbrook G.Lewis Reed Graham Eagles Opponents Kickoff Returns Buckhalter Reed	1 1 1 11 15 Ret 31 4 4 2 1 42 36	1 0 0 0 111 198 FC 11 0 0 0 12 14 YC 779 70	1.0 0.0 10.1 13.2 Yds Avg 249 8.0 79 19.8 4 1.1 8 4.1 0 0.1 340 8.7 409 11.4 15 Avg 28 21.6 11 22.6	1 0 0 49 49 49 32 35 34	0 0 0 0 1 1 <u>TD</u> 0 0 0 0 0 0 1
Dawkins James Considine Eagles Opponents Punt Returns Mahe Westbrook G.Lewis Reed Graham Eagles Opponents Kickoff Returns Buckhalter Reed Mahe	1 1 1 1 15 Ret 31 4 4 2 1 42 36	1 0 0 0 1111 198 FC 11 0 0 0 12 14 YC 797 70 11	1.0 0.0 10.1 13.2 Yds Avg 249 8.0 79 19.8 4 1.0 8 4.0 0 0.0 340 8.7 409 11.4 15 Avg 28 21.6 11 22.6 19 19.0	1 0 0 49 49 49 32 35 34 19	0 0 0 0 1 1 <u>TD</u> 0 0 0 0 0 0 0 1
Dawkins James Considine Eagles Opponents Punt Returns Mahe Westbrook G.Lewis Reed Graham Eagles Opponents Kickoff Returns Buckhalter Reed Mahe Reagoe	1 1 1 1 15 Ret 31 4 4 2 1 42 36	1 0 0 0 1111 198 FC 11 0 0 0 12 14 Ye 79 70 11 11 11 11 11 11 11 11 11 11 11 11 11	1.0 0.0 0.0 10.1 13.2 Yds Avg 249 8.0 79 19.8 4 1.0 8 4.1 0 0.1 340 8.2 409 11.4 15.6 16.6 17.6 18.6 19	1 0 0 49 49 49 1 Lg 32 8 64 87t Lg 35 34 19 14	0 0 0 1 1 TD 0 0 0 0 0 1
Dawkins James Considine Eagles Opponents Punt Returns Mahe Westbrook G.Lewis Reed Graham Eagles Opponents Kickoff Returns Buckhalter Reed Mahe	1 1 1 1 15 Ret 31 4 4 2 1 42 36	1 0 0 1111 198 FC 11 0 0 12 14 14 15 77 70 11 11 11 11 11 11 11 11 11 11 11 11 11	1.0 0.0 10.1 13.2 Yds Avg 249 8.0 79 19.8 4 1.0 8 4.0 0 0.0 340 8.7 409 11.4 15 Avg 28 21.6 11 22.6 19 19.0	1 0 0 49 49 49 32 35 34 19	0 0 0 0 1 1 <u>TD</u> 0 0 0 0 0 0 0 1

Leading Tacklers: Gaither 170, Spikes 139, Patterson 114, Cole 103, Mikell 98, Gocong 92, Bunkley 75, S.Brown 75, J.Thomas 63, Dawkins 51

69

1536 22.3

51 0

Passing	Att	Cmp	Yds	Cmp%	Yds/Att	TD	TD%	<u>Int</u>	Int%	Lg	Sk/Lost	Rat
McNabb	473	291	3324	61.5	7.0	19	4.0	7	1.5	75t	44/227	89.8
Feeley	103	59	681	57.3	6.6	5	4.9	8	7.8	47	3/10	61.2
G.Lewis	1	0	0	0.0	0.0	0	0.0	0	0.0	0	0/0	39.6
Kolb	0	0	0			0		0			2/13	
Eagles	577	350	4005	60.7	6.9	24	4.2	15	2.6	75t	49/250	84.6
Opponents	539	312	3693	57.9	6.9	16	3.0	11	2.0	91t	37/244	80.3

Opponents

Score By Perio	<u>ods</u>		<u>Q1</u>	Q	_	<u>Q3</u>	<u>Q4</u>	<u>0T</u>		Pts
Eagles			100	9	7	69	70	0	(336
Opponents			86	9	5	64	55	0	(300
Scoring	TD	<u>Ru</u>	<u>Pa</u>	<u>Rt</u>		<u>PAT</u>	E	G 21	Pt	<u>Pts</u>
Akers	0	0	0	0	3	6/36	24/3	32	0	108
Westbrook	12	7	5	0					0	72
Curtis	8	0	6	2					0	48
R.Brown	4	0	4	0					0	24
Buckhalter	4	4	0	0					0	24
G.Lewis	3	0	3	0					0	18
Avant	2	0	2	0					0	12
Baskett	1	0	1	0					0	6
Celek	1	0	1	0					0	6
Hunt	1	1	0	0					0	6
Schobel	1	0	1	0					0	6
L.Smith	1	0	1	0					0	6
Eagles	38	12	24	2	36	5/36	24/3	32	0	336
Opponents	30	10	16	4	2	7/29	31/3	8	0	300

2-Pt. Conversions: Eagles 0-2, Opponents 0-1

<u>1-19</u>	<u> 20-29</u>	<u>30-39</u>	<u>40-49</u>	<u>50+</u>
0/0	12/12	10/10	1/6	1/4
0/0	12/12	10/10	1/6	1/4
1/1	13/13	10/13	5/9	2/2
	0/0	0/0 12/12 0/0 12/12	0/0 12/12 10/10 0/0 12/12 10/10	0/0 12/12 10/10 1/6 0/0 12/12 10/10 1/6 0/0 12/12 10/10 1/6

Akers: (336,476) (246, 396, 266, 226) () (42N, 536) (226, 41N, 41N, 316, 256) (246, 336, 376) (206, 59N, 276, 256) (366) (53N) (346) (416, 48N)(296, 396, 57N) (47N, 216) (246) (386)

Opponents: [536,376,426] [356, 376] [46N] [34N, 296] [306, 44N, 216, 306] [39N, 316, 22 G, 416, 456] [396, 326, 486] [226] [236, 216] [47N] [236, 32N] [40N] [196, 236, 236] [336, 236] [556, 356, 466] [296, 236, 226]

Punting	No	Yds	Avg	Net	TB	Lg	В
Rocca	73	3066	42.0	34.5	7	65	0
Eagles	73	3066	42.0	34.5	7	65	0
Opponents	76	3162	41.6	35.8	5	61	0

Sacks: T.Cole 12.5, J.Thomas 5.0, Patterson 4.0, Kearse 3.5, Bunkley 3.0, Bradley 1.0 Spikes 1.0, Mikell 1.0, Reagor 1.0, Howard 1.0, Hanson 1.0, Gocong 1.0, Team 2.0, Eagles: 37.0, Opponents: 48.0

Fumbles Lost: D.McNabb 5, B.Westbrook 1, J.Jackson 1, G.Lewis 1, Q.Mikell 1, L.Smith 1, J.Reed 1, K.Kolb 1
Total: 12

Opponent Fumble Recoveries: J.Thomas 2, Q.Mikell 1, J.Hanson 1, M.Patterson 1, T.Cole 1, B.Bunkley 1, J.Kearse 1 **Total: 8**

Pro Bowl Selections: RG Shawn Andrews, RB Brian Westbrook

USUAL S	IAR	IERS
Kevin Curtis	LDE	Jevon Kearse (8)
William Thomas		Juqua Thomas (7)
Todd Herremans	LDT	Mike Patterson
Jamaal Jackson	RDT	Brodrick Bunkley
Shawn Andrews	RDE	Trent Cole
Jon Runyan	WILL	Takeo Spikes
L.J. Smith	MLB	Omar Gaither
Reggie Brown	SAM	Chris Gocong
Donovan McNabb	LCB	Lito Sheppard
Brian Westbrook	RCB	Sheldon Brown
Thomas Tapeh	SS	Sean Considine (8)
·		Quintin Mikell (6)
	FS	Brian Dawkins (10)
		Quintin Mikell (5)
	Kevin Curtis William Thomas Todd Herremans Jamaal Jackson Shawn Andrews Jon Runyan L.J. Smith Reggie Brown Donovan McNabb Brian Westbrook	William Thomas Todd Herremans Jamaal Jackson Shawn Andrews Jon Runyan L.J. Smith Reggie Brown Donovan McNabb Brian Westbrook Thomas Tapeh LDT RDT RDT RDT RDT RDT RDT RDT RDT RDT R



01 02 03 04 OT

Reco	rd: 🤉	9-6-1, :	2nd in NFC East	
Head	Coa	ich: An	dy Reid	
S-07	W	38-3	St. Louis	69,144
S-15	L	37- 41	at Dallas	63,472
S-21	W	15- 6	Pittsburgh	69,144
S-28	L	20- 24	at Chicago	62,099
0-05	L	17- 23	Washington	69,144
0-12	W	40-26	at San Francisco	67,640
0-26	W	27- 14	Atlanta	69,144
N-02	W	26-7	at Seattle	68,055
N-09	L	31- 36	NY Giants	69,144
N-16	Τ	13-13	at Cincinnati (OT)	64,633
N-23	L	7-36	at Baltimore	71,379
N-27	W	48-20	Arizona	64,144
D-07	W	20-14	at NY Giants	79,003
D-15	W	30-10	Cleveland	69,144
D-21	L	3-10	at Washington	82,412
D-28	W	44-6	Dallas	69,144
NFC W	/ILD (CARD		
J-04	W	26-14	at Minnesota	61,746
NFC D	IVISIO	DNAL PLA	AYOFF	
J-11	W	23-11	at NY Giants	79,193
NFC C	HAME	PIONSHIP)	
J-18	L	25-32	at Arizona	70,650

TEAM STATS	EAGLES	<u>0PP</u>
Total First Downs	318	248
Rushing	94	79
Passing	204	144
Penalty	20	25
3rd Down: Made/Att	93/225	73/227
3rd Down Pct.	41.3%	32.2%
4th Down: Made/Att	4/9	5/14
4th Down Pct.	44.4%	35.7%
Possession Avg.	30:55	29:05
Total Net Yards	5608	4388
Avg. Per Game	350.5	274.3
Total Plays	1056	994
Avg. Per Play	5.3	4.4
Net Yards Rushing	1697	1475
Avg. Per Game	106.1	92.2
Total Rushes	427	421
Net Yards Passing	3911	2913
Avg. Per Game	244.4	182.1
Sacked/Yards Lost	23/149	48/312
Gross Yards	4060	3225
Attempts/Completions	606/362	525/284
Completion Pct.	59.7%	54.1%
Had Intercepted	16	15
Punts/Average	78/42.7	101/42.5
Net Punting Avg.	37.9	36.5
Penalties/Yards	74/635	80/593
Fumbles/Ball Lost	16/10	26/14
Touchdowns	45	31
Rushing	15	7
Passing	23	19
Returns	7	5

Sacks: Howard 10.0, T.Cole 9.0, Parker 5.0, Clemons 4.0, Dawkins 3.0, Gaither 2.5, Mikell 2.0, Gocong 2.0, Abiamiri 2.0, Klecko 2.0, Bunkley 2.0, Demps 1.0, Hanson 1.0, S.Brown 1.0, Bradley 1.0, Patterson 0.5

Eagles: 48.0, Opponents: 23.0

Leading Tacklers: Mikell 169, Bradley 151, Dawkins 142, T.Cole 98, Patterson 86, Bunkley 82, Parker 76, Gaither 63, Gocong 61, S.Brown 55

Fumbles Lost: McNabb 5, D.Jackson 2, Demps 1, Westbrook 1, Hunt 1 Total: 10

Opponent Fumble Recoveries: Clemons 2, Gaither 2, Jordan 2, TLaws 1, Bradley 1, Dawkins 1, Howard 1, Hanson 1, Patterson 1, Bunkley 1, Gocong 1 Total: 14

Rushing	No.	Yds	Avg	<u>Lg</u>	TD
Westbrook	233	936	4.0	39t	9
Buckhalter	76	369	4.9	33	2
McNabb	39	147	3.8	17	2
D.Jackson	17	96	5.6	21	1
Eckel	24	79	3.3	14	0
Booker	20	53	2.7	8	0
Hunt	4	9	2.3	6	1
R.Brown	1	6	6.0	6	0
Kolb	13	2	0.2	8	0
Eagles	427	1697	4.0 3.5	39t	15
Opponents	421	1475	3.5	28	7
Receiving	No.	<u>Yds</u>	Avg	<u>Lg</u>	TD
D.Jackson	62	912	14.7	60	2
Westbrook	54	402	7.4	47	5
Smith	37	298	8.1	25	3
Baskett	33	440	13.3	90t	3
Curtis	33	390	11.8	32	2
Avant	32	377	11.8	31	2
Celek	27	318	11.8	44	1
Buckhalter	26	324	12.5	59	2
Lewis	19	247	13.0	52	1
R.Brown	18	252	14.0	40	1
Hunt	6	42	7.0	18	0
Klecko	6	36	6.0	12	0
Booker	6	11	1.8	8	0
Schobel	2	10	5.0	5	0
Herremans	1	1	1.0	1t	1
Eagles	362	4060	11.2	90t	23
•					
Opponents	284	3225	11.4	90t	19
Opponents	284	3225	11.4	90t	19
•			11.4 <u>Avg</u>		
Opponents INTs	284 <u>No.</u>	3225 <u>Yds</u>	11.4	90t <u>Lg</u>	19 <u>TD</u>
Opponents INTs Samuel	284 <u>No.</u> 4	3225 <u>Yds</u> 64	11.4 Avg 16.0	90t <u>Lg</u> 50t	19 TD 1
Opponents INTs Samuel Mikell	284 <u>No.</u> 4 3	3225 <u>Yds</u> 64 53	Avg 16.0 17.7	90t Lg 50t 41	19 TD 1 0
Opponents INTs Samuel Mikell Parker	284 No. 4 3 1	3225 Yds 64 53 55	11.4 <u>Avg</u> 16.0 17.7 55.0	90t Lg 50t 41 55t	19 TD 1 0 1
Opponents INTs Samuel Mikell Parker Dawkins	284 No. 4 3 1 1	3225 Yds 64 53 55 25	11.4 Avg 16.0 17.7 55.0 25.0	90t <u>Lg</u> 50t 41 55t 25	19 <u>TD</u> 1 0 1 0
Opponents INTs Samuel Mikell Parker Dawkins S.Brown	284 No. 4 3 1 1 1	3225 Yds 64 53 55 25 23	11.4 Avg 16.0 17.7 55.0 25.0 23.0	90t Lg 50t 41 55t 25 23	19 1 0 1 0 0 0
Opponents INTS Samuel Mikell Parker Dawkins S.Brown Patterson	284 No. 4 3 1 1 1 1	3225 Yds 64 53 55 25 23 21	11.4 Avg 16.0 17.7 55.0 25.0 23.0 21.0	90t Lg 50t 41 55t 25 23 21	19 TD 1 0 1 0 0 0
Opponents INTS Samuel Mikell Parker Dawkins S.Brown Patterson Bradley	284 No. 4 3 1 1 1 1 1	3225 Yds 64 53 55 25 23 21 17	11.4 Avg 16.0 17.7 55.0 25.0 23.0 21.0 17.0	90t Lg 50t 41 55t 25 23 21 17	19 TD 1 0 1 0 0 0 0
Opponents INTS Samuel Mikell Parker Dawkins S.Brown Patterson Bradley Hanson	284 No. 4 3 1 1 1 1 1	3225 Yds 64 53 55 25 23 21 17 13	11.4 Avg 16.0 17.7 55.0 25.0 23.0 21.0 17.0 13.0	90t Lg 50t 41 55t 25 23 21 17 13	19 1 0 1 0 0 0 0 0
Opponents INTS Samuel Mikell Parker Dawkins S.Brown Patterson Bradley Hanson Howard	No. 4 3 1 1 1 1 1 1 1 1 5	3225 Yds 64 53 55 25 23 21 17 13 8 0 279	11.4 Avg 16.0 17.7 55.0 25.0 23.0 21.0 17.0 13.0 8.0 0.0	90t Lg 50t 41 55t 25 23 21 17 13 8 0	19 10 10 10 00 00 00 00 00 00 00
Opponents INTS Samuel Mikell Parker Dawkins S.Brown Patterson Bradley Hanson Howard Sheppard	No. 4 3 1 1 1 1 1 1 1 1 1 1	3225 Yds 64 53 55 25 23 21 17 13 8 0	Avg 16.0 17.7 55.0 25.0 23.0 21.0 17.0 13.0 8.0 0.0	90t Lg 50t 41 55t 25 23 21 17 13 8 0	19 1 0 1 0 0 0 0 0 0 0 0 0 0 0 0
Opponents INTS Samuel Mikell Parker Dawkins S.Brown Patterson Bradley Hanson Howard Sheppard Eagles	No. 4 3 1 1 1 1 1 1 1 1 5	3225 Yds 64 53 55 25 23 21 17 13 8 0 279	11.4 Avg 16.0 17.7 55.0 25.0 23.0 21.0 17.0 13.0 8.0 0.0	90t Lg 50t 41 55t 25 23 21 17 13 8 0 55t 107t	19 TD 1 0 1 0 0 0 0 0 0 2 2
Opponents INTS Samuel Mikell Parker Dawkins S.Brown Patterson Bradley Hanson Howard Sheppard Eagles	284 No. 4 3 1 1 1 1 1 1 1 1 1 1 1 1 1 1 1 1 1 1	3225 Yds 64 53 55 25 23 21 17 13 8 0 279	11.4 Avg 16.0 17.7 55.0 23.0 21.0 17.0 13.0 8.0 0.0 18.6 27.1	90t Lg 50t 41 55t 25 23 21 17 13 8 0	19 TD 1 0 1 0 0 0 0 0 0 2 2
Opponents INTS Samuel Mikell Parker Dawkins S.Brown Patterson Bradley Hanson Howard Sheppard Eagles Opponents Punt Returns D.Jackson	284 No. 4 3 1 1 1 1 1 1 1 1 1 1 1 1 1 1 1 1 1 1	3225 Yds 64 53 55 25 23 21 17 13 8 0 279 434	11.4 Avg 16.0 17.7 55.0 23.0 21.0 17.0 13.0 8.0 0.0 18.6 27.1	90t Lg 50t 41 55t 25 23 21 17 13 8 0 55t 107t	19 TD 1 0 1 0 0 0 0 0 0 2 2
Opponents INTS Samuel Mikell Parker Dawkins S.Brown Patterson Bradley Hanson Howard Sheppard Eagles Opponents Punt Returns	284 No. 4 3 1 1 1 1 1 1 1 1 5 16	3225 Yds 64 53 55 25 23 21 17 13 8 0 279 434 FC 16 0	11.4 Avg 16.0 17.7 55.0 25.0 23.0 21.0 17.0 13.0 8.0 0.0 18.6 27.1	90t Lg 50t 41 55t 25 23 21 17 13 8 0 55t 107t Lg 8.8 68t 6.0 6	19 TD 1 0 0 0 0 0 0 0 0 TD 2 2
Opponents INTS Samuel Mikell Parker Dawkins S.Brown Patterson Bradley Hanson Howard Sheppard Eagles Opponents Punt Returns D.Jackson Lewis Hanson	284 No. 4 3 1 1 1 1 1 1 1 1 5 16 Ret 50 1 1	3225 Yds 64 53 55 25 23 21 17 13 8 0 279 434 FCC 16 0 0	Avg 16.0 17.7 55.0 25.0 23.0 21.0 17.0 13.0 8.0 0.0 18.6 27.1 Yds 440 6 0	90t Lg 50t 41 55t 25 23 21 17 13 8 0 55t 107t Avg Lg 8.8 68t 6.0 6 0.0 0	19 TD 1 0 0 0 0 0 0 0 0 0 TD 2 2 1 TD 1
Opponents INTS Samuel Mikell Parker Dawkins S.Brown Patterson Bradley Hanson Howard Sheppard Eagles Opponents Punt Returns D.Jackson Lewis Hanson Eagles	284 No. 4 3 1 1 1 1 1 1 1 15 16 Ret 50 1 1 52	3225 Yds 64 53 55 25 23 21 17 13 8 0 279 434 FCC 16 0 0	Avg 16.0 17.7 55.0 25.0 23.0 21.0 17.0 13.0 8.0 0.0 18.6 27.1 Yds 440 6 0	90t Lg 50t 41 55t 25 23 21 17 13 8 0 55t 107t NVg Lg 8.8 6.8 6.0 6 0.0 0 8.6 68t	19 10 10 00 00 00 00 00 00 00 00 00 00 00
Opponents INTS Samuel Mikell Parker Dawkins S.Brown Patterson Bradley Hanson Howard Sheppard Eagles Opponents Punt Returns D.Jackson Lewis Hanson	284 No. 4 3 1 1 1 1 1 1 1 1 5 16 Ret 50 1 1	3225 Yds 64 53 55 25 23 21 17 13 8 0 279 434 FCC 16 0 0	Avg 16.0 17.7 55.0 25.0 23.0 21.0 17.0 13.0 8.0 0.0 18.6 27.1 Yds 440 6 0	90t Lg 50t 41 55t 25 23 21 17 13 8 0 55t 107t Avg Lg 8.8 68t 6.0 6 0.0 0	19 10 10 10 00 00 00 00 00 00 00 00 00 00
Opponents INTS Samuel Mikell Parker Dawkins S.Brown Patterson Bradley Hanson Howard Sheppard Eagles Opponents Punt Returns D.Jackson Lewis Hanson Eagles Opponents	284 No. 4 3 1 1 1 1 1 1 1 1 5 16 Ret 50 1 1 52 41	3225 Yds 64 53 55 25 23 21 17 13 8 0 279 434 FCC 16 0 16 12	11.4 Avg 16.0 17.7 55.0 25.0 23.0 21.0 17.0 13.0 0.0 18.6 27.1 Yds 440 6 0 446 296	90t Lg 50t 41 55t 25 23 21 17 13 8 0 55t 107t Avg Lg 8.8 6.8 6.0 6.0 6.0 6.0 6.0 6.0 7.2 45	19 10 10 00 00 00 00 00 00 00 00 00 00 00
INTS Samuel Mikell Parker Dawkins S.Brown Patterson Bradley Hanson Howard Sheppard Eagles Opponents Punt Returns D.Jackson Lewis Hanson Eagles Opponents Kickoff Returns	284 No. 4 3 1 1 1 1 1 1 1 1 5 16 Ret 50 1 1 52 41	3225 Yds 64 53 55 25 23 21 17 13 8 0 279 434 FCC 16 0 0 16 12	11.4 Avg 16.0 17.7 55.0 25.0 23.0 21.0 17.0 13.0 0.0 18.6 27.1 Yds 440 6 0 446 296	90t Lg 50t 41 55t 25 23 21 17 13 8 0 55t 107t Avg Lg 8.8 68t 6.0 6 0.0 0 8.6 68t 7.2 45	19 10 10 0 10 0 0 0 0 0 0 11 0 0 0 0 0 0
INTS Samuel Mikell Parker Dawkins S.Brown Patterson Bradley Hanson Howard Sheppard Eagles Opponents Punt Returns D.Jackson Lewis Hanson Eagles Opponents Kickoff Returns Demps	284 No. 4 3 1 1 1 1 1 1 1 1 5 16 Ret 50 1 1 52 41	3225 Yds 64 53 55 25 23 21 17 13 8 0 279 434 FC 16 0 0 16 12	11.4 Avg 16.0 17.7 55.0 25.0 23.0 21.0 17.0 13.0 8.0 0.0 18.6 27.1 Yds 440 6 0 446 296	90t Lg 50t 41 55t 25 23 21 17 13 8 0 55t 107t Lg 8.8 68t 6.0 6 0.0 0 8.6 68t 7.2 45	19 10 10 00 00 00 00 00 22 2 1DD 10 00 10 00 11 00
INTS Samuel Mikell Parker Dawkins S.Brown Patterson Bradley Hanson Howard Sheppard Eagles Opponents Punt Returns D.Jackson Lewis Hanson Eagles Opponents Kickoff Returns	284 No. 4 3 1 1 1 1 1 1 1 1 5 16 Ret 50 1 1 52 41	3225 Yds 64 53 55 25 23 21 17 13 8 0 279 434 FCC 16 0 0 16 12	11.4 Avg 16.0 17.7 55.0 25.0 23.0 21.0 17.0 13.0 0.0 18.6 27.1 Yds 440 6 0 446 296	90t Lg 50t 41 55t 25 23 21 17 13 8 0 55t 107t Avg Lg 8.8 68t 6.0 6 0.0 0 8.6 68t 7.2 45	19 10 10 0 10 0 0 0 0 0 0 11 0 0 0 0 0 0

Kickoff Returns	No.	Yds	Avg	Lg	TD
Demps	52	1314	25.3	100t	1
Lewis	3	43	14.3	31	0
Buckhalter	1	14	14.0	14	0
Avant	1	13	13.0	13	0
Klecko	1	12	12.0	12	0
D.Jackson	1	12	12.0	12	0
Abiamiri	1	3	3.0	3	0
Eagles	60	1411	23.5	100t	1
Opponents	75	1698	22.6	98t	1

Passing	Att	Cmp	Yds	Cmp%	Yds/Att
McNabb	571	345	3916	60.4	6.9
Kolb	34	17	144	50.0	4.2
D.Jackson	1	0	0	0.0	0.0
Eagles	606	362	4060	59.7	6.7

284

3225

54.1

525

Opponents

Score by Perio	us		<u>u i</u>	u		<u>us</u>	Q4	U		<u> </u>
Eagles			85	15	0	73	108		0 4	416
Opponents			53	10	0	49	87		0 :	289
Scoring	TD	Ru	Pa	Rt		PAT	E	G	2Pt	Pts
Akers	0	0	0	0	4	5/45	33/4	0	0	144
Westbrook	14	9	5	0					0	84
Buckhalter	4	2	2	0					0	24
D.Jackson	4	1	2	1					0	24
Smith	3	0	3	0					0	18
Baskett	3	0	3	0					0	18
Avant	2	0	2	0					0	12
Curtis	2	0	2	0					0	12
McNabb	2	2	0	0					0	12
R.Brown	1	0	1	0					0	6
Celek	1	0	1	0					0	6
Clemons	1	0	0	1					0	6
Demps	1	0	0	1					0	6
Gocong	1	0	0	1					0	6
Hanson	1	0	0	1					0	6
Herremans	1	0	1	0					0	6
Hunt	1	1	0	0					0	6
Lewis	1	0	1	0					0	6
Parker	1	0	0	1					0	6
Samuel	1	0	0	1					0	6
Team (safety)	0	0	0	0					0	2
Eagles	45	15	23	7		5/45	33/4		0	416
Opponents	31	7	19	5		9/29	24/2		0	289
		* 0p	pon	ents	re	egiste	red o	ne	safe	ety

Score Ry Pariods

2-Pt. Conversions: Eagles 0-2, Opponents 0-1

Field Goals	1-19	20-29	30-39	40-49	50+
Akers	2/2	11/11	10/12	8/10	2/5
Eagles	2/2	11/11	10/12	8/10	2/5
Opponents	0/0	6/6	5/5	9/11	4/6

Akers: [236] [346, 446, 226] [316, 316] [50N, 47N, 246, 316] [50N, 236] [196, 54B, 386, 256, 286] [366,186] [406, 246, 426, 396] [296] [426, 276] [] [426, 416] [516, 32B, 34B, 346] [246, 346, 346] [226] [406, 506, 416, 40N]

Opponents: [466] [516, 476] [376. 536] [416] [416, 486, 506] [326, 376, 536, 296] [] [] [] [276, 266, 286] [206, 416, 47N] [446, 426, 53N] [] [47B] [27G] [54N, 33G] [376, 42]

<u>Punting</u>	No	Yds	Avg	Net	TB	Lg	В
Rocca	77	3334	43.3	37.9	4	65	1
Eagles	78	3334	42.7	37.9	4	65	1
Opponents	101	4294	42.5	36.5	8	67	0

Pro Bowl Selections: FS Brian Dawkins, CB Asante Samuel

		USUAL S	TART	ERS		
	WR	Kevin Curtis (8)	LDE	Juqua Parker		
		Hank Baskett (5)	LDT	Mike Patterson		
	LT	William Thomas	RDT	Brodrick Bunkley		
	LG	Todd Herremans	RDE	Trent Cole		
	С	Jamaal Jackson	WILL	Omar Gaither (10)		
	RG	Max Jean-Gilles (10)		Akeem Jordam (6)		
		Nick Cole (4)	MLB	B Stewart Bradley		
	RT	Jon Runyan	SAM	Chris Gocong		
	TE	L.J. Smith	LCB	Asante Samuel		
	WR	DeSean Jackson	RCB	Sheldon Brown		
	QB	Donovan McNabb	SS	Quintin Mikell		
	RB	Brian Westbrook	FS	Brian Dawkins		
	FB	Thomas Tapeh				
t	TD	TD% Int Int%	Lg	Sk/Lost Rat		
9	23	4.0 11 1.9	90t	23/149 86.4		

11.8

100.0

2.6 90t

2.9

16

90t

0

0/0

0/0

23/149

48/312

21.8

0.0

81.4

72.9

0

0

23

19

6.1

0.0

0.0 1

3.8 16

3.6 15



84

32/37

0

FG 2Pt

0

0 72

0 48

1 26

0 24

0

1 20

0 12

0 12

0 12

Λ

429

337

139

24

12

0

			nd in NFC East	
Head	COa	icn: An	dy Reid	
S-13	W	38- 10	at Carolina	73,599
S-20	L	22-48	New Orleans	69,144
S-27	W	34-14	Kansas City	69,144
0-11	W	33-14	Tampa Bay	69,144
0-18	L	9-13	at Oakland	49,642
0-26	W	27-17	at Washington	88,241
N-01	W	40-17	NY Giants	69,144
N-08	L	16-20	Dallas	69,144
N-15	L	23-31	at San Diego	68,879
N-22	W	24-20	at Chicago	62,421
N-29	W	27-24	Washington	69,144
D-06	W	34-7	at Atlanta	69,560
D-13	W	45-38	at NY Giants	78,780
D-20	W	27-13	San Francisco	69,144
D-27	W	30-27	Denver	69,144
J-03	L	0-24	at Dallas	100,621
NFC W	/ILD C	CARD		
J-09	L	14-34	at Dallas	92,951

TEAM STATS Total First Downs	EAGLES 290	<u>OPP</u> 295
Rushing	87	81
Passing	182	179
Penalty	21	35
3rd Down: Made/Att	75/207	73/221
3rd Down Pct.	36.2%	33.0%
4th Down: Made/Att	6/14	17/30
4th Down Pct.	42.9%	56.7%
Possession Avg. Total Net Yards	28:15 5726	31:46 5137
	357.9	321.1
Avg. Per Game	357.9 975	1037
Total Plays	975 59	5.0
Avg. Per Play	0.7	1675
Net Yards Rushing	1637 102.3	104.7
Avg. Per Game Total Rushes	384	413
	4089	3462
Net Yards Passing	255.6	216.4
Avg. Per Game Sacked/Yards Lost	38/291	44/316
Gross Yards	4380	3778
	553/335	580/354
Attempts/Completions Completion Pct.	60.6%	61.0%
Had Intercepted	13	25
Punts/Average	76/42.4	80/45.1
Net Punting Avg.	38.3	37.2
Penalties/Yards	115/951	104/789
Fumbles/Ball Lost	23/10	25/13
Touchdowns	23,10	39
Rushing	14	11
Passing	27	27
Returns	6	1
Returns	0	

Sacks: T.Cole 12.5, J.Parker 8.0, D.Howard 6.5, C. Clemons 3.0, J.Babin 2.5, V.Abiamiri 2.0, M.Patterson 1.5, O.Gaither 1.5, C.Gocong 1.0, A.Jordan 1.0, B.Bunkley 1.0, S.Jones 1.0, W.Witherspoon 1.0, A.Dixon 1.0, J.Hanson 0.5 Eagles: 44.0, Opponents: 38.0

Pro Bowl Selections: K David Akers, DE Trent Cole, LS Jon Dorenbos, WR/KR DeSean Jackson, QB Donovan McNabb, S Quintin Mikell T Jason Peters, CB Asante Samuel, FB Leonard Weaver

Rushing L.McCoy L.Weaver B.Westbrook D.McNabb D.Jackson M.Vick E.Buckley K.Kolb J.Garcia R.Brown J.Maclin Eagles Opponents	No. 155 70 61 37 11 24 15 5 3 1 2 2 384 413	Yds 637 323 274 140 137 95 44 -1 -2 -3 -7	Avg 4.1 4.6 4.5 3.8 12.5 4.0 2.9 -0.2 -0.7 -3.0 -3.5 4.3 4.1	Lg 66t 41t 25 27 67t 34 9 5 0 -3 -1 67t 72	TD 4 2 1 2 1 2 1 1 0 0 0 1 1
Receiving B.Celek D.Jackson J.Maclin J.Avant L.McCoy B.Westbrook L.Weaver R.Brown K.Curtis A.Smith H.Baskett D.McNabb	No. 76 63 55 41 40 25 15 9 6 3 1 1 1 335	Yds 971 1167 762 587 308 181 140 155 77 25 6 1	12.8 18.5 13.9 14.3 7.7 7.2 9.3 17.2 12.8 8.3 6.0 1.0	Lg 47t 71t 56 58 45 34 59 43 19 11 6	TD 8 9 4 3 0 1 2 0 0 0 0
Eagles Opponents	335 354	3778	13.1 10.7	71t 86t	27 27
<u>INTs</u>	No.	<u>Yds</u>	Avg	<u>Lg</u>	<u>TD</u> 0
A.Samuel S.Brown S.Jones Q.Mikell A.Jordan J.Hanson Q.Demps W.Witherspoon T.White Eagles Opponents	9 5 2 2 2 2 1 1 1 2 5 13	117 152 37 16 14 8 12 9 5 370 131	13.0 30.4 18.5 8.0 7.0 4.0 12.0 9.0 5.0	37 83t 37 16 11 6 12 9t 5 83t 97t	1 0 0 0 0 0 1 0
S.Brown S.Jones Q.Mikell A.Jordan J.Hanson Q.Demps W.Witherspoon T.White Eagles	5 2 2 2 2 1 1 1 25	152 37 16 14 8 12 9 5	30.4 18.5 8.0 7.0 4.0 12.0 9.0 5.0 14.8 10.1 Yds Av 441 Av	83t 37 16 11 6 12 9t 5 83t 97t	1 0 0 0 0 0 1 0 2 1
S.Brown S.Jones Q.Mikell A.Jordan J.Hanson Q.Demps W.Witherspoon T.White Eagles Opponents Punt Returns D.Jackson	5 2 2 2 2 1 1 1 25 13	152 37 16 14 8 12 9 5 370 131	30.4 18.5 8.0 7.0 4.0 12.0 9.0 5.0 14.8 10.1 Yds Av 441 Av	83t 37 16 11 6 12 9t 5 83t 97t 2 8 85t 9 7 5	1 0 0 0 0 0 1 0 2 1

Leading Tacklers: Mikell 122, T.Cole 93, Jordan 82, Jones

58

81

A.Smith

J.Babin

Eagles

D.Jackson

Opponents

Passing	<u>Att</u>	<u>Cmp</u>	<u>Yds</u>	Cmp%	Yds/Att
Gocong 50					
/Z, M.Patterson / I	, witne	rspoon 68	, S.Brow	n 68, Buni	kley bb,

4.0

0.0

0.0

20.5

23.5

4

0

U

1907

V.ADIAIIIII	- 1	U	U	- 1			U	0
E.Buckley	1	1	0	0			0	6
K.Kolb	1	1	0	0			0	6
Witherspoon	1	0	0	1			0	6
Howard (safety)	0	0	0	0			0	2
Team (safety)	0	0	0	0			0	2
Eagles	47	14	27	6	43/45	32/37	2	429
Opponents	39	11	27	1	38/38	21/24		337
2-Pt. Conversio	ns:	Fac	les	2-2	Oppone	nts 1-1		
		9		,	орроно			
Field Goals	<u>1-1</u>	9	<u>20-</u>		30-39	<u>40-</u>	49	<u>50+</u>
D.Akers	1/	1	11/	11	8/9	7 11/	13	1/3
Eagles	1/	1	11/	11	8/9	7 11/	13	1/3
Opponents	0/	0	11/	11	2/3	3 7	/ 9	1/1
Akers: [49G, 51]	B) (2	23G,	320	3) (2	9G, 38G)	(44G) (43N,	
45G, 43G, 47N, 4	45G	(47	'G, 4	4G)	(30G, 35	iG) (45G	, 480	€,
52G) (18G, 25G,	25G	(2!	5G) (29G	, 24G, 4°	1G, 32G) (33)	G,
39N, 33G) (20G)	(22	G, 2	6G) I	396	6, 45G, 2	8G) (53I	N)	
Opponents: (22)								42G.
47N) (22G, 33G)								
(26G) (51G, 25G)						, 0, .02	, (20	•,(,
(200) (310, 230)	(30	,0,4	.00)	(44)	J, JUN)			
Punting No		Yds		Avg	Net	TB	Lg	В

Score By Periods

Eagles

Scoring

D.Akers

B.Celek

L.McCoy

J.Maclin

L.Weaver

J.Avant

S.Brown

M.Vick

Eagles

D.McNabb

V Δhiamiri

B.Westbrook

D.Jackson

Opponents

<u>Q1</u> **Q2** Q3 **Q4** <u>0T</u>

122

58

8 0

3

0 0

TD Ru Pa Rt

0 0

0

4 0 0

0

0

2 N 0

2 1 1

1 1 1 1

2 2

12 1 9

8

4 2 2 N

3 0

151 72

0

0

101 107

PAT

43/45

Fumbles Lost: D.McNabb 3, J.Babin 1, E.Hobbs 1, K.Kolb 1, D.Jackson 1, V.Harris 1, L.McCoy 1, J.Garcia 1 Total: 10

42.4

38.3

37.2

8 64

3222

Opponents 80 3604 45.1

Opponent Fumble Recoveries: Q.Mikell 2, S.Jones 2, M.Fokou 2, S.Brown 1, B.Bunkley 1, O.Gaither 1, V.Abiamiri 1, T.White 1, J.Hanson 1, A.Samuel 1 Total: 13

	USUAL STARTERS											
WR	Jeremy Maclin	LDE	Juqua Parker									
LT	Jason Peters	LDT	Mike Patterson									
LG	Todd Herremans	RDT	Brodrick Bunkley									
С	Jamaal Jackson	RDE	Trent Cole									
RG	Nick Cole	WILL	Will Witherspoon (8)									
RT	Winston Justice		Akeem Jordan (8)									
TE	Brent Celek	MLB	Jeremiah Trotter (7)									
WR	DeSean Jackson		Omar Gaither (3)									
QB	Donovan McNabb	SAM	Chris Gocong									
RB	Brian Westbrook (7)	LCB	Asante Samuel									
	LeSean McCoy (3)	RCB	Sheldon Brown									
FB	Leonard Weaver	SS	Quintin Mikell									

Passing	Att	Cmp	<u>Yds</u>	Cmp%	Yds/Att	TD	TD%	Int	Int%	Lg	Sk/Lost	Rat
D.McNabb	443	267	3553	60.3	8.0	22	5.0	10	2.3	60t	35/264	92.9
K.Kolb	96	62	741	64.6	7.7	4	4.2	3	3.1	71t	3/27	88.9
M.Vick	13	6	86	46.2	6.6	1	7.7	0	0.0	43	0/0	93.8
B.Westbrook	1	0	0	0.0	0.0	0	0.0	0	0.0	0	0/0	39.6
Eagles	553	335	4380	60.6	7.9	27	4.9	13	2.4	71t	38/291	92.0
Opponents	580	354	3778	61.0	6.5	27	4.7	25	4.3	86t	44/316	77.6

0

4

0 0

Λ U

63 0



FG 2Pt Pts

0 143

			st in NFC East Idy Reid	
9/12	L	20-27	Green Bay	69,144
9/19	W		at Detroit	56,688
9/26	W	28-3	at Jacksonville	63,256
10/3	L	12-17	Washington	69,144
10/10	W	27-24	at San Francisco	69,732
10/17	W	31-17	Atlanta	69,144
10/24	L	19-37	at Tennessee	69,143
11/7	W	26-24	Indianapolis	69,144
11/15	W	59-28	at Washington	84,912
11/21	W	27-17	NY Giants	69,144
11/28	L	26-31	at Chicago	62,147
12/2	W	34-24	Houston	69,144
12/12	W	30-27	at Dallas	85,673
12/19	W	38-31	at NY Giants	81,223
12/28	L	14-24	Minnesota	69,144
1/2	L	13-14	Dallas	69,144
NFC W	ILD (CARD		
1/9	L	16-21	Green Bay	69,144

TEAM STATS	EAGLES	<u>0PP</u>
Total First Downs	322	309
Rushing	116	91
Passing	189	185
Penalty	17	33
3rd Down: Made/Att	85/214	80/209
3rd Down Pct.	39.7%	38.3%
4th Down: Made/Att	9/13	5/12
4th Down Pct.	69.2%	41.7%
Possession Avg.	31:15	28:45
Total Net Yards	6230	5235
Avg. Per Game	389.4	327.2
Total Plays	1038	998
Avg. Per Play	6.0	5.2
Net Yards Rushing	2324	1766
Avg. Per Game	145.3	110.4
Total Rushes	428	423
Net Yards Passing	3906	3469
Avg. Per Game	244.1	216.8
Sacked/Yards Lost	49/309	39/292
Gross Yards	4215	3761
Attempts/Completions	561/348	536/309
Completion Pct.	62.0%	57.6%
Had Intercepted	13	23
Punts/Average	73/43.8	82/43.9
Net Punting Avg.	39.0	37.0
Penalties/Yards	129/1101	87/724
Fumbles/Ball Lost	33/12	18/11
Touchdowns	49	46
Rushing	18	12
Passing	28	31
Returns	3	3

Score By Periods	Q1	Q2	Q3	Q4	<u>0T</u>	Pts
Team	110	123	68	138	0	439
Opponents	59	128	78	112	0	377

<u>Passing</u>	<u>Att</u>	<u>Cmp</u>	<u>Yds</u>	Cmp%	Yds/Att	<u>TD</u>	<u>TD%</u>	<u>Int</u>	Int%	<u>Lg</u>	Sk/Lost	Rat
M.Vick	372	233	3018	62.6%	8.1	21	5.6%	6	1.6%	91t	34/210	100.2
K.Kolb	189	115	1197	60.8%	6.3	7	3.7%	7	3.7%	83t	15/99	76.1
Team	561	348	4215	62.0%	7.5	28	5.0%	13	2.3%	91t	49/309	92.1
Opponents	536	309	3761	57.6%	7.0	31	5.8%	23	4.3%	80t	39/292	80.8

Rushing	No.	Yds	Avg	Lg	TD	Scoring
L.McCov	207	1080	5.2	62	7	D.Akers
M.Vick	100	676	6.8	35	9	J.Maclin
J.Harrison	40	239	6.0	50t	1	L.McCoy
D.Jackson	16	104	6.5	31t	1	M.Vick
K.Kolb	15	65	4.3	19	0	D.Jackso
E.Buckley	21	67	3.2	13	0	B.Celek
J.Maclin	3	36	12.0	14	0	J.Avant
C.Hall	9	29	3.2	8	0	R.Cooper
M.Bell	16	28	1.8	9	0	C.Hall
L.Weaver	1	0	0.0	0	0	C.Harbor
Team	428	2324	5.4	62	18	J.Harrisc
Opponents	423	1766	4.2	61	12	T.Herrem
• •						Q.Mikell
Receiving	No.	Yds	Avg	<u>Lg</u>	TD	D.Patters
L.McCoy	78	592	7.6	40	2	0.Schmit
J.Maclin	70	964		83t	10	Team
J.Avant	51	573		34	1	Opponen
D.Jackson	47	1056	22.5	91t	6	2-Pt. Con
B.Celek	42	511	12.2	65t	4	
0.Schmitt	19	136	7.2	18	1	Field Goa
C.Hall	11	115		48	1	D.Akers
C.Harbor	9	72	8.0	24	1	Team
J.Harrison	8	43	5.4	15	0	Opponent
R.Cooper	7	116		37	1	
G.Mills	2	19	9.5	14	0	Akers: (4
E.Buckley	1	10		10	0	45G) [37N
M.Bell	1	5	5.0	5	0	21G, 31G
T.Herremans	1	2	2.0	2t	1	36G, 22G
M.McGlynn	1	1	1.0	1	0	(43G, 22G
Team	348	4215	12.1	91t	28	Opps: (49
Opponents	309	3761	12.2	80t	31	26G) (410
						(50G, 43G
Punt Returns	Ret	<u>FC</u>	Yds Av			Punting
D.Jackson	20	8	231 11.			S.Rocca
J.Calvin	12	4	125 10.4		0	Team
C Hall	2	7	21 10 1	2 1/	Λ	. caiii

12	4	12	25 10.	4 44	0
3	2	3	31 10.	3 14	0
3	5	1	7 5.	7 9	0
38	19	40	4 10.	6 65t	1
34	21	30	9.	1 53	0
No.		Yds	Avg	<u>Lg</u>	TD
32		692	21.6	41	0
16		345	21.6	46	0
4		65	16.3	21	0
2		48	24.0	28	0
2		18	9.0	18	0
1		22	22.0	22	0
1		20	20.0	20	0
1		19	19.0	19	0
1		14	14.0	14	0
1		12	12.0	12	0
1		8	8.0	8	0
0		9		9	0
62	1	1272	20.5	46	0
69	1	1502	21.8	61	0
	3 38 34 Mo. 32 16 4 2 2 1 1 1 1 1 1 1 0	3 2 3 5 5 38 19 34 21 No. 32 16 4 2 2 2 1 1 1 1 1 1 1 1 1 0 0 62 1	3 2 3 3 5 1 38 19 40 34 21 30 No. Yds 32 692 16 345 4 65 2 48 2 18 1 22 1 20 1 19 1 14 1 12 1 8 0 9 62 1272	3 2 31 10. 3 5 17 5. 38 19 404 10. 34 21 309 9. No. Yds Avg 32 692 21.6 4 65 16.3 2 48 24.0 2 18 9.0 1 22 22.0 1 20 20.0 1 19 19.0 1 14 14.0 1 12 12.0 1 8 8.0 0 9 62 1272 20.5	3 2 31 10.3 14 3 5 17 5.7 9 38 19 404 10.6 65t 34 21 309 9.1 53 No. Yds Avg Lg 32 692 21.6 41 16 345 21.6 46 4 65 16.3 21 2 48 24.0 28 2 18 9.0 18 1 22 22.0 22 1 20 20.0 20 1 19 19.0 19 1 14 14.0 14 1 12 12.0 12 1 8 8.0 8 0 9 9 62 1272 20.5 46

Fumbles Lost: K.Kolb 3, M.Vick 3, A.Samuel 1, E.Buckley 1, D.Jackson 1, J.Maclin 1, L.McCoy 1, J.Calvin 1

Opponent Fumble Recoveries: Q.Mikell 3, D.Tapp 3, G.Lawson 1, J.Parker 1, A.Samuel 1, M.Patterson 1, E.Sims 1 Total: 11

35	9	J.Maclin	10	0	10	0			0	60
50t	1	L.McCoy	9	7	2	0			0	54
31t	1	M.Vick	9	9	0	0			0	54
19	0	D.Jackson	8	1	6	1			0	48
13	0	B.Celek	4	0	4	0			0	24
14	0	J.Avant	1	0	1	0			1	8
8	0	R.Cooper	1	0	1	0			0	6
9	0	C.Hall	1	0	1	0			0	6
0	0	C.Harbor	1	0	1	0			0	6
62	18	J.Harrison	1	1	0	0			0	6
61	12	T.Herremans	1	0	1	0			0	6
		Q.Mikell	1	0	0	1			0	6
Lg	TD	D.Patterson	1	0	0	1			0	6
40	2	0.Schmitt	1	0	1	0			0	6
83t	10	Team	49	18	28	3	47/47	32/38	1	439
34	1	Opponents	46	12	31	3	45/45	18/21	1	377
91t	6	2-Pt. Conversi	one.	Fag	loc 1	12	Onnono	ntc 1/1		
65t	4	Z-F t. CONVENSI	0115:	Lay	165 1	14,	Oppone	1115 1/1		
10	1	Field Goals	1_1	0	20_4	00	20_20	Zn_Z	0	En.

TD Ru Pa Rt PAT

0 0 0 0 47/47 32/38

<u>eld Goals</u> <u>1-19</u> <u>20-29</u> <u>30-39</u> <u>40-49</u> 0/0 12/12 10/12 9/11 1/3 Akers 0/0 12/12 10/12 1/3 am ponents 0/0 5/5 4/4 5/7 4/5

kers: (45G, 24G) (None) (None) (49G, 23G) (33G, 53N, G) [37N, 47N, 37N, 30G) (25G, 46G, 46G, 28G) (22G, G, 31G, 44G) (48G) (38G, 24G, 42B, 28G, 30G) (45G, G, 22G, 36) (36G, 22G) (39G, 50G, 28G) (34G) (54N)

pps: (49G, 56G) (49G) (51G) (26G) (50G, 40N) (41N, G) (41G, 38G, 33G) (37G) (None) (24G) (23G) (48G))G, 43G) (25G) (30G) (52N)

Punting	No	Yds	Avg	Net	TB	<u>In</u>	Lg	В
S.Rocca	73	3195	43.8	39.0	2	28	63	0
Team	73	3195	43.8	39.0	2	28	63	0
Opps.	82	3599	43.9	37.0	8	17	68	0
<u>INTs</u>		No.	Yds	1	Δvg	Ī	_g	<u>TD</u>
A.Samuel		7	70	1	0.0	(33	0
D.Patters	on	4	40	1	0.0	4	0t	1
N.Allen		3	27		9.0		16	0
Q.Mikell		3	0		0.0		0	0
J.Hanson		1	17	1	7.0		17	0
T.Lawas		1	13	1	3.0		13	0
T.Lindley		1	8		8.0		8	0
K.Colema	n	1	7		7.0		7	0
S.Bradley		1	0		0.0		0	0
E.Hobbs		1	0		0.0		0	0
Team		23	182		7.9	4	0t	1
Opponent	s	13	169	1	3.0	4	1t	1

Sacks: T.Cole 10.0, J.Parker 6.0, T.Laws 4.0, B.Graham 3.0, D.Tapp 3.0, N.Allen 2.0, M.Patterson 2.0, A.Dixon 2.0, E.Sims 2.0, M.Fokou 1.0, D.Te'o-Nesheim 1.0, Q.Mikell 1.0, S.Bradley 1.0, D.Patterson 1.0 Team: 39.0, Opponents: 50.0

USUAL STARTERS

WR	Jeremy Maclin	LDT	Mike Patterson
LT	Jason Peters	RDT	Antonio Dixon
LG	Todd Herremans	RDE	Trent Cole
С	Mike McGlynn	WILL	Ernie Sims
RG	Max Jean-Gilles (10)	MLB	Stewart Bradley
	Nick Cole (6)	SAM	Moise Fokou
RT	Winston Justice	LCB	Asante Samuel
TE	Brent Celek	RCB	Dimitri Patterson (9)
WR	DeSean Jackson		Ellis Hobbs (7)
QB	Michael Vick	SS	Quintin Mikell
RB	LeSean McCoy	FS	Nate Allen
FB	Owen Schmitt		
LDE	Jugua Parker		



<u>Q3</u> <u>Q4</u> <u>OT</u>

74 81

<u>Pts</u>

396 0

opponent		518	301	4276 3713	59.6% 58.1%	7.7 7.2		4.0% 5.2%	25 15	2.9			50/3	00	78.3 85.7	RB LeS	ean McC	VOV	3
C.Henry Team		554	330	4276	0.0% 59.6%	0.0 7.7		4.0%	2 5	0.0°		0 3	32/1d		39.6 78.3	.	nael Vicl		F
M.Kafka		16 1	11 0	107 0	68.8% n.n%	6.7 n n		0.0% 0.0%	2	12.5		.3 n			47.7 30 6				L
V.Young		114	66 11	866 107	57.9% 48.8%	7.6 6.7		3.5% n.n%		7.9			8/3		60.8		ean Jac		1
									14 9			3					nt Celek		c
Passing M.Vick		<u>Att</u> 423	<u>Cmp</u> 253	<u>Yds</u> 3303	Cmp% 59.8%	Yds/Att 7.8		TD% 4.3%	<u>Int</u> 14	3.3		g :	23/12		Rat 84.9		d Herrer		1
Daccina		A++	Cmn	Vdc	Cmp0/	Vdc/A++	TD	TD0/	ln+	Int	0/. 1		Sk/Lo	ct	Dat	RG Dan	ny Watk	ins	V
											- /			-	-		on Kelce		F
							Opps	85		3 43				29 68			n Mathis		F
							Team	67						19 60			n Peter		L
							C.Henr							19 60			•		L
							Puntin	g <u>No</u>	Yd	<u>s</u> A	vg N	et T	В	<u>In Lg</u>	B	WR Jere	my Mad		II
							> Phail.			•			-		-		USU	AL S	ST.
							Team Oppone	ents	15 25		192 368	12. 14.		35 77t	1 2	uel 1 Total: 9	7		
							N.Aller	1	2		44	22.		31	0	2, D.Landri 1		1, J.H	lan
							N.Asor		3		10	3.		6	0	Opponent Fu			
iverni	٥			4		۷	J.Chan	,	3		25	8.		14	0	Total: 12	.mahla Di		
Return	_			4		2	A.Samı		3		53	17.		20t	1	son 1, J.Mac	un I, L.M	iccoy	1, L
Passin	-			22		27	K.Cole		4		60	15.		35	0				
Rushin				20		11		man	No.		<u>Yds</u>	<u>Av</u>		<u>Lg</u>	<u>TD</u>	Fumbles Lo	st. M Vial	ر ۲ ر د	Мэ
Touchdov				46		40	INTs		No	,	Vde	٨٠٠	n	La	TD				
Fumbles,	/Ball	Lost		23/13		18/9										opponents:	JZ.U		
Penalties	/Yar	ds		107/853	9	7/813	Oppon	ents		51	117	8 2	3.1	51	0	Opponents:		.תטנופ	1.1
Net Punti	-	-		36.9		39.3	Team			39	81		0.9	33	0	ers-Cromar			
Punts/Av				67/42.2	85		D.Jack	son		1			7.0	7	0	J.Parker 1.5			
Had Int				25		15	R.Coop			1	1		6.0	16	0	M.Patterson			
Comple	etion	Pct.		59.6%	į	58.1%	R.Brow			2	2		4.0	25	0	Sacks: J.Bal	hin 1Ω ∩	T Cal	11 د
		ompleti	ons	554/330	51	8/301	C.Hall			2	4	3 2	1.5	24	0				
Gross \				4276	· ·	3713		- jers-Cro	martie		5		6.0	29	0				
5		ds Lost		32/166		0/316	D.Lewi		_	31	66		1.6	33	0				
Avg. Pe		-		256.9		212.3	<u>Ki</u> ckof	f Return	IS.	No.	Yd	<u>s</u> /	۸vg	Lg	TD	45G) (49G) (5	5N, 22G	J (39G	, 28
Net Yards				4110		3397		-							-	(25G) (50G, 2			
Total R				450		414	Oppone	ents				176	5.7		Ō	Opps: (49G,	47N, 23G	oN) (6	ne)
Avg. Pe		-		142.3		112.6	Team				-	212	7.1	51	0	(43G, 22G) (1			
Net Yards				2276		1801		ers-Cron	nartie	0	0	-2		-2	-	33G, 39N, 33			
Avg. Pe		٩V		6.2		5.3	C.Mars			1	0	-5	-5.0		0	Henery: (34			
Total P		1110		1036		982	S.Smit			1	1	0	0.0		-				
Avg. Pe				399.1		324.9	J.Macli	in		4	3	29	7.3		0	opponents	0/0		111
Possessii Total Net				6386		28:40 5198	C.Hall	5011		7	12	76	10.9	30		Opponents	0/0 0/0		/10 7/7
4th Dov Possessi o				46.7% 31:20		41.2% 28:40	D.Jack				<u>FC</u> 12	<u>Yas</u> 114	<u>Avg</u> 6.7	<u>Lg</u> 51	0	A.Henery Team	0/0		/10 /10
4th Down		-		7/15 46.7%		7/17 41.2%	Punt R	aturne	D	et	FC	Yds	Avg	La	TD	Field Goals	1-19		- 29
3rd Down				41.5% 7/15	,	35.5% 7/17	Oppon	ents	3	01	3713	12	2.3	74t	27	Field Cools	1 10	20	_20
3rd Down		-		85/205 //1.5%		5/211 25.5%	Team			30	4276		3.0	73	22			. 5.00	-/ `
Penalty 2rd Down		do/A++		25 95/205	7	32 5/211	D.Lewi	S		1	-3		3.0	-3	0	2-Pt. Conve	rsions: E	agles	0/0
	_						C.Hall			3	20		5.7	16	1	opponents	40		•
Rushin Passin	_			134		84 173	0.Schn	nitt		3	32		0.7	13	0	Opponents		11 27	
		WIIS		356 134		289 84	S.Smit			11	124		1.3	20	1	Team	46 2		
Team St. Total Firs		wne		356		<u>0PP</u> 289	C.Harb			13	163		2.5	27	1	P.Hunt (safe		0 0	
TEAM ST	۸TC			EAGLES		<u>OPP</u>	R.Coop			16	315		9.7	58	1	M.Vick	1	1 0	
., .	••	J. 10				1	L.McCo	,		48	315		6.6	26	3	A.Samuel S.Smith	1	0 0	
	W	34-10	Washi			69 144	J.Avan			52	679		3.1	35	1	B.Rolle A.Samuel	1 1	0 0	
	W	45-19 20-7	at Dall			84,834	D.Jack	son		58	961	1	6.6	62t	4	D.Lewis	1	1 0 0	
'	W W	26-10 45-19	at Mia	mı ork Jets		67,823 69,144	B.Cele			62	811		3.1	73	5	C.Harbor	1	0 1	
12/1	L W	14-31	at Sea			67,039	J.Macli		-	63	859		3.6	59	5	C.Hall	1	0 1	
· '	L	20-38		ngland		69,144	Receiv	ina		No.	Yds	Δ	vg	Lg	TD	R.Cooper	1	0 1	
	W	17-10		v York Gia		79,743	Oppon-	ents	4	14	1801	4	.4	61	11	R.Brown	1	1 0	1
11/13	L	17-21	Arizon			69,144	Team				2276		5.1	60	20	J.Avant	1	0 1	
11/7	L	24-30	Chicag	jo		69,144	M.Kafk	a		3	0		0.0	2	0	J.Parker	2	0 0	
10/30	W	34-7	Dallas			69,144	J.Macl			1	1	1	.0	1	0	D.Jackson	4	0 4	
10/16	W	20-13	at Was	shington		80,447	0.Schn			4	6	1	.5	4	0	J.Maclin	5	0 5	
10/9	L	24-31	at Buf			69,803	C. Hall			3	13		.3	7	0	B.Celek	5	0 5	
10/2	L	23-24		ancisco		69,144	D.Jack	,		7	41		5.9	18	0	L.McCoy A.Henery	20 1 0	17 3 0 0	
9/25	L	16-29		ınıa ork Giants		69,144	V.Young			23 18	79		4	13	0	Scoring L McCov	TD R		_
9/11	L VV	31-13	at Atla			69,608	D.Lewi			42 23	102		1.4	20	1	C!	TD D	D-	_
9/11	W	31-13	at St.L			56,722	M.Vick R.Brov			76 42	589 136		7.8 3.2	53 15	1	Opponents		63	
	Joa	ch: An	dy Re	id			L.McCo				1309		1.8	60	17	Team			
Head (76	

Opponents	40	11	27	2	38,	/38	16/24	1	328
Team	46	20	22	4		/46	24/27		396
P.Hunt (safety)	0	0	0	0				0	2
M.Vick	1	1	0	0				0	6
S.Smith	1	0	1	0				0	6
A.Samuel	1	0	0	1				0	6
B.Rolle	1	0	0	1				0	6
D.Lewis	1	1	0	0				0	6
C.Harbor	1	0	1	0				0	6
C.Hall	1	0	1	0				0	6
R.Cooper	1	0	1	0				0	6
R.Brown	1	1	0	0				0	6
J.Avant	1	0	1	0				0	6
J.Parker	2	0	0	2				0	12
D.Jackson	4	0	4	0				0	24
J.Maclin	5	0	5	0				0	30
B.Celek	5	0	5	0				0	30
A.Henery	0	0	0	0	46	/46	24/27	0	118
L.McCoy	20	17	3	0				0	120
Scoring	TD	Ru	Pa	Rt	F	PAT	FG	2Pt	Pts
Opponents			63	9	0	64	111	0 :	328
ream			70	10		<i>,</i> –	01	0 '	370

Q2 165

0/0, Opponents 1/2

Field Goals	<u>1-19</u>	<u> 20-29</u>	<u>30-39</u>	<u>40-49</u>	<u>50+</u>
A.Henery	0/0	10/10	9/11	4/4	1/2
Team	0/0	10/10	9/11	4/4	1/2
Opponents	0/0	7/7	3/6	4/8	2/3

IG, 38G, 21G) (32G, 32G, 24G) (23G, 26G) (47G) (33G) G) (35G, 20G) e) (None) (44N, 37G, 45B) G, 38G, 22G) (48G) (39N, 28G) (36B, 27G)

11.0, C.Jenkins 5.5, D.Landri 2.0, P.Hunt 2.0, C.Matthews 1.0, D.Rodg-1.0, T.Laws 1.0 **Team: 50.0,**

Marsh 2, J.Avant 2, D.Jack-D.Lewis 1, R.Brown 1

es: J.Parker 2, M.Patterson anson 1, C.Jenkins 1, A.Sam-

	USUAL STARTERS								
WR	Jeremy Maclin	LDE	Jason Babin						
LT	Jason Peters	LDT	Mike Patterson						
LG	Evan Mathis	RDT	Cullen Jenkins						
С	Jason Kelce	RDE	Trent Cole						
RG	Danny Watkins	WILL	Brian Rolle						
RT	Todd Herremans	MLB	Jamar Chaney						
TE	Brent Celek	SAM	Akeem Jordan						
WR	DeSean Jackson	LCB	Asante Samuel						
QB	Michael Vick	RCB	Nnamdi Asomugha						
RB	LeSean McCoy	SS	Kurt Coleman						
FB	Owen Schmitt	FS	Nate Allen						



			th in NFC East dy Reid	
9/9	W	17-16	at Cleveland	68,693
9/16	W	24-23	Baltimore	69,144
9/23	L	6-27	at Arizona	60,436
9/30	W	19-17	New York Giants	69,144
10/7	L	14-16	at Pittsburgh	64,737
10/14	L	23-26	Detroit (OT)	69,144
10/28	L	17-30	Atlanta	69,144
11/5	L	13-28	at New Orleans	73,099
11/11	L	23-38	Dallas	69,144
11/18	L	6-31	at Washington	79,327
11/26	L	22-30	Carolina	69,144
12/2	L	33-38	at Dallas	81,851
12/9	W	23-21	at Tampa Bay	69,941
12/13	L	13-34	Cincinnati	69,144
12/23	L	20-27	Washington	69,144
12/30	L	7-42	at New York Giants	80,657

TEAM STATS	EAGLES	<u> 0PP</u>
Total First Downs	332	317
Rushing	111	108
Passing	190	178
Penalty	31	31
3rd Down: Made/Att	83/222	83/203
3rd Down Pct.	37.4%	40.9%
4th Down: Made/Att	14/24	2/10
4th Down Pct.	58.3%	20.0%
Possession Avg.	29:36	30:24
Total Net Yards	5665	5491
Avg. Per Game	354.1	343.2
Total Plays	1079	994
Avg. Per Play	5.3	5.5
Net Yards Rushing	1874	2021
Avg. Per Game	117.1	126.3
Total Rushes	413	479
Net Yards Passing	3791	3470
Avg. Per Game	236.9	216.9
Sacked/Yards Lost	48/284	30/198
Gross Yards	4075	3668
Attempts/Completions	618/367	485/292
Completion Pct.	59.4%	60.2%
Had Intercepted	15	8
Punts/Average	72/46.3	78/43.7
Net Punting Avg.	36.4	37.2
Penalties/Yards	98/813	118/996
Fumbles/Ball Lost	37/22	21/5
Touchdowns	29	52
Rushing	10	11
Passing	18	33
Returns	1	8

Rushing L.McCoy B.Brown M.Vick D.Lewis N.Foles S.Havili	No. 200 115 62 13 11 6	Yds 840 564 332 69 42 22	4.2 4.9 5.4 5.3 3.8 3.7	Lg 34 65t 20 17t 14 8	TD 2 4 1 1 1 1 1 1 1 1 1 1 1 1 1 1 1 1 1 1
D.Johnson D.Jackson	3	12 -7	4.0 -2.3	7 5	0
Team Opponents	413 479	1874 2021	4.5 4.2	65t 43	10 11
Receiving J.Maclin B.Celek L.McCoy J.Avant D.Jackson C.Harbor R.Cooper D.Johnson B.Brown S.Havili D.Lewis	No. 69 57 54 53 45 25 23 19 13 7	Yds 857 684 373 648 700 186 248 256 56 43 24	Avg 12.4 12.0 6.9 12.2 15.6 7.4 10.8 13.5 4.3 6.1 12.0	Lg 70t 34 36 39 77t 19 23 32 11 9 28	TD 7 1 3 0 2 2 3 0 0 0 0 0
Team Opponents	367 292	4075 3668	11.1 12.6	77t 63t	18 33

D.Rodgers-Cromartie 3 14 4.7 14	0
	_
K.Coleman 2 13 6.5 7	C
C.Anderson 1 4 4.0 4	C
N.Asomugha 1 0 0.0 0	C
D.Ryans 1 0 0.0 0	C
Team 8 31 3.9 14	0
Opponents 15 391 26.1 99t	3

Punt Returns	Ret	FC	<u>Yds</u>	Avg	Lg	<u>TD</u>
D.Johnson	26	23	291	11.2	98t	1
M.Gilyard	2	3	15	7.5	11	0
B.Boykin	1	0	7	7.0	7	0
D.Jackson	1	0	-3	-3.0	-3	0
Team	30	26	310	10.3	98t	1
Opponents	40	15	542	13.6	78t	1

Kickoff Returns	No.	Yds	Avg	Lg	TD
B.Boykin	45	1037	23.0	44	0
B.Brown	8	156	19.5	25	C
S.Havili	2	18	9.0	18	C
D.Lewis	1	33	33.0	33	C
R.Cooper	1	14	14.0	14	0
A.Jordan	1	1	1.0	1	C
C.Thornton	1	0	0.0	0	C
C.Polk	1	0	0.0	0	0
Team	60	1259	21.0	44	0
Opponents	41	1012	24.7	53	0

<u>Punting</u>	No	<u>Yds</u>	Avg	Net	TB	<u>In</u>	Lg	В
M.McBriar	55	2560	46.5	36.5	7	13	66	1
C.Henry	16	776	48.5	38.3	0	2	62	0
Team	71	3336	46.3	36.9	7	15	66	1
Opps	77	3410	43.7	37.7	8	22	66	1

Passing	Att	Cmp	Yds	Cmp%	Yds/Att	<u>TD</u>	TD%	<u>Int</u>	Int%	Lg	Sk/Lost	Rat
M.Vick	351	204	2362	58.1%	6.7	12	3.4%	10	2.8%	77t	28/153	78.1
N.Foles	265	161	1699	60.8%	6.4	6	2.3%	5	1.9%	46	20/131	79.1
T.Edwards	2	2	14	100.0%	7.0	0	0.0%	0	0.0%	8	0/0	95.8
Team	618	367	4075	59.4%	6.6	18	2.9%	15	2.4%	77t	48/284	78.6
Opponents	485	292	3668	60.2%	7.6	33	6.8%	8	1.6%	63t	30/198	99.6

D	Score By Perio	<u>ds</u>		<u>Q1</u>	_	2	<u>Q3</u>	<u>Q4</u>	0		Pts
2	Team			31		2	78	79			280
4	Opponents			106	11	1	83	141		3 4	444
1											
1	<u>Scoring</u>	<u>TD</u>	<u>Ru</u>	Pa	Rt	_	PAT			2Pt	Pts
1	A.Henery	0	0	0	0	25	/26	27/3	31	0	106
1	J.Maclin	7	0	7	0					0	42
0	L.McCoy	5	2	3	0					0	30
0	B.Brown	4	4	0	0					0	24
0	R.Cooper	3	0	3	0					0	18
1	D.Jackson	2	0	2	0					0	12
	C.Harbor	2	0	2	0					0	12
	B.Celek	1	0	1	0					0	6
<u>D</u> 7	N.Foles	1	1	0	0					0	6
	S.Havili	1	1	0	0					0	6
1	D.Johnson	1	0	0	1					0	6
3	D.Lewis	1	1	0	0					0	6
0	M.Vick	1	1	0	0					0	6
2	Team	29	10	18	1	25	/26	27/3	31	0	280
2	Opponents	52	11	33	8	51	/52	27/2	29	0	444
3	• •										
0	2-Pt. Conversion	ns:	Eag	les (0/3,	Opp	oone	nts 0,	/0		
0			-								

Field Goals	<u>1-19</u>	20-29	<u>30-39</u>	40-49	<u>50+</u>
- A.Henery	0/0	8/9	8/9	11/12	0/1
Eagles	0/0	8/9	8/9	11/12	0/1
Opponents	1/1	8/8	7/7	9/9	2/4

Henery: (42G, 45N) (23G) (36G, 40G) (20G, 48G, 35G, 26G) (None) (26G, 32G, 49G) (33G) (22G, 37G) (40G) (41G, 42G) (36G, 41G, 45G) (43G, 43G) (28G, 58N, 31N) (22G, 20G) (38G, 30G) (28N)

Opps: (43G, 42G, 22G) (56G, 51G, 48G) (47G, 27G) (25G, 54N) (20G, 34G, 34G) (46G, 34G, 19G, 45G) (43G, 29G, 30G) (52N) (30G) (25G) (23G) (39G) (None) (24G, 32G) (45G, 42G) (None)

Sacks: B.Graham 5.5, F.Cox 5.5, J.Babin 5.5, C.Jenkins 4.0, T.Cole 3.0, M.Patterson 1.0, D.Ryans 1.0, B.Boykin 1.0, P.Hunt 1.0, C.Thornton 1.0, M.Kendricks 1.0, D.Tapp 0.5

Team: 30.0, Opponents: 48.0

Fumbles Lost: M.Vick 5, L.McCoy 3, B.Brown 3, N.Foles 3, D.Johnson 2, C.Harbor 1, C.Thornton 1, B.Boykin 1, B.Celek 1, D.Reynolds 1, J.Maclin 1 Total: 22 Opponent Fumble Recoveries: C.Jenkins 1, T.Cole 1, D.Tapp 1, B.Hughes 1, B.Graham 1 Total: 5

	USUAL S	TAR	TERS
WR	Jeremy Maclin	LDE	Jason Babin (11)
LT	King Dunlap		Brandon Graham (5)
LG	Evan Mathis	LDT	Cullen Jenkins
С	Dallas Reynolds	RDT	Fletcher Cox (9)
RG	Jake Scott (7)		Derek Landri (7)
	Danny Watkins (6)	RDE	Trent Cole
RT	Todd Herremans (8)	WILL	Akeem Jordan (7)
	Dennis Kelly (7)		Mychal Kendricks (3)
TE	Brent Celek	MLB	DeMeco Ryans
WR	DeSean Jackson	SAM	Mychal Kendricks (11)
QB	Michael Vick (10)		Jamar Chaney (3)
	Nick Foles (6)	LCB	D.Rodgers-Cromartie
RB	LeSean McCoy	RCB	Nnamdi Asomugha
FB	Stanley Havili	SS	Nate Allen
	•	FS	Kurt Coleman



Reco	rd: 1	10-6, 1	st in NFC East	
Head	l Coa	ich: Ch	ip Kelly	
9/9	W	33-27	at Washington	82,743
9/15	L	30-33	San Diego	69,144
9/19	L	16-26	Kansas City	69,144
9/29	L	20-52	at Denver	77,002
10/6	W	36-21	at NY Giants	80,738
10/13	W	31-20	at Tampa Bay	62,505
10/20	L	3-17	Dallas	69,144
10/27	L	7-15	NY Giants	69,144
11/3	W	49-20	at Oakland	51,751
11/10	W	27-13	at Green Bay	78,011
11/17	W	24-16	Washington	69,144
12/1	W	24-21	Arizona	69,144
12/8	W	34-20	Detroit	69,144
12/15	L	30-48	at Minnesota	64,087
12/22	W	54-11	Chicago	69,144
12/29	W	24-22	at Dallas	91,166
NFC W	VILD C	CARD		
1/4	L	24-26	New Orleans	69,144

TEAM STATS	EAGLES	<u>0PP</u>
Total First Downs	355	368
Rushing	133	100
Passing	197	239
Penalty	25	29
3rd Down: Made/Att	83/213	93/231
3rd Down Pct.	39.0%	40.3%
4th Down: Made/Att	7/14	8/20
4th Down Pct.	50.0%	40.0%
Possession Avg.	26:24	33:36
Total Net Yards	6676	6304
Avg. Per Game	417.3	394.0
Total Plays	1054	1150
Avg. Per Play	6.3	5.5
Net Yards Rushing	2566	1668
Avg. Per Game	160.4	104.3
Total Rushes	500	443
Net Yards Passing	4110	4636
Avg. Per Game	256.9	289.8
Sacked/Yards Lost	46/296	37/271
Gross Yards	4406	4907
Attempts/Completions	508/310	670/408
Completion Pct.	61.0%	60.9%
Had Intercepted	9	19
Punts/Average	83/44.3	74/42.5
Net Punting Avg.	40.0	39.4
Penalties/Yards	95/846	106/855
Fumbles/Ball Lost	19/10	29/12
Touchdowns	53	43
Rushing	19	12
Passing	32	25
Returns	2	6

<u>Rushing</u>		No.	Y	<u>ls</u>	Avg	1	Lg	1	<u>TD</u>
L.McCoy		314	160	07	5.	1	57	t	9
B.Brown		75	3	14	4.2	2	65	t	2
M.Vick		36	30	06	8.8	5	6	1	2
N.Foles		57	2	21	3.9	7	2	1	3
C.Polk		11		98	8.9	9	38	t	3
R.Cooper		0		18	_		18		0
D.Jackson		3		2	0.7	7		3	0
B.Smith		2		2	1.0			2	0
Z.Ertz		0		0				<u>-</u>)	0
M.Barkley		2		-2	-1.0		′	-	0
Team		500	256	_	-1.0 5. ′		65	-	19
		443	166				3		
Opponents					3.8				12
Receiving		No.		<u>/ds</u>	Av			<u>.g</u>	<u>TD</u>
D.Jackson		82		332	16.			1t	9
L.McCoy		52		539	10.			70	2
R.Cooper		47		335	17.			3t	8
J.Avant		38		447	11.			31	2
Z.Ertz		36	, 4	469	13.		3	38	4
B.Celek		32	. (502	15.	7	4	42	6
B.Brown		8	}	84	10.	5	3	35	0
J.Maehl		4		67	16.	8	3	37	1
C.Polk		4		61	15.	3	3	34	0
J.Casev		3		31	10.			12	0
B.Smith		2		27	13.			14	0
D.Johnson		2		14	7.			8	0
M.Vick		(-2				-2	0
Team		310		<u>-</u>	14.			70	32
		408		106 207	12.			66	3Z 25
Opponents		400	41	707	12.	U	•	00	20
<u>INTs</u>		No.	Yds		Avg		L	.g	TD
B.Boykin		6	136		22.7		7	76	1
M.Kendricks		3	25		8.3		1	8	0
C.Williams		3	16		5.3		1	5	0
D.Ryans		2	46		23.0		3	36	0
B.Fletcher		2	30		15.0			25	0
N.Allen		1	43		43.0			13	0
E.Wolff		1	(0.0			0	0
C.Barwin		1	-2		-2.0			-2	0
Team		19	294		15.5			76	1
Opponents		9	128		14.2			Bt	1
Opponents		,	120		14.2		3	J	•
Kickoff Retur	ns	N	0.	Yds	A۱	/a	ı	.g	TD
D.Johnson			17	441	25	_		33	0
B.Boykin			9	205	22			1	0
B.Smith			4	106	26			7	0
B.Graham			2	14		.0		4	0
D.Jackson			1	10				0	0
			1		10				0
J.Casey			1	10	10			0	
C.Polk				8		.0		8	0
Z.Ertz			1	0		.0		0	0
R.Cooper			1	-4	-4			-4	0
Team			37	790	21			7	0
Opponents			52	1229	23	.6	10	5t	2
Punt Returns		Ret	FC	v	'ds	Avg	ı	Lg	TD
D.Jackson	-	14	8	-	71	5.1		32	0
D.Johnson		12	12	1	00	8.3		21	0
Team		26	20		71	6.6		32	0
Opponents		26 28	20 22		23	8.0		32 58t	1
ohhousiira		20	22		23	0.0	•	JOL	- 1
Punting									
<u>r unting</u>	<u>No</u>	<u>Yds</u>	Avg	Ne	t TE	3	<u>In</u>	<u>Lg</u>	<u>B</u>
D.Jones	<u>No</u> 82		<u>Avg</u> 44.9	<u>Ne</u> 40.!			<u>In</u> 33	<u>Lg</u> 70	<u>B</u>
-	82	3681			5 5	5			

E.Wolff	1	0		0.0		0	0
C.Barwin	1	-2		-2.0		-2	0
Team	19	294		15.5		76	1
Opponents	9	128		14.2		38t	1
Kickoff Returns	No	<u>).</u>	<u>Yds</u>	A	٧g	<u>Lg</u>	TD
D.Johnson	1	7	441	25	.9	33	0
B.Boykin		9	205	22	.8	41	0
B.Smith		4	106	26	.5	47	0
B.Graham		2	14	7	.0	14	0
D.Jackson		1	10	10	.0	10	0
J.Casey		1	10	10	.0	10	0
C.Polk		1	8	8	.0	8	0
Z.Ertz		1	0	C	.0	0	0
R.Cooper		1	-4	-4	.0	-4	0
Team	3	7	790	21	.4	47	0
Opponents	5	2 ′	1229	23	.6	105t	2
Punt Returns	Ret	FC	Y	<u>ds</u>	Avg	<u>Lg</u>	<u>TD</u>
D.Jackson	14	8		71	5.1	1 32	0
D.Johnson	12	12	1	00	8.3	3 21	0
Team	26	20	1	71	6.6	32	0

Team Opponents		26 28	20 22	17′ 223		6.6 8.0	32 58t	1
<u>Punting</u>	No	Yds	Avg	Net	<u>TB</u>	<u>In</u>	Lg	В
D.Jones	82	3681	44.9	40.5	5	33	70	1
T	00	2/01	// 2	/0 E		22	70	4

74 3146 42.5 39.4

29 68 0

Passing	Att	Cmp	Yds	Cmp%	Yds/Att	TD	TD%	Int	Int%	Lg	Sk/Lost	Rat
N.Foles	317	203	2891	64.0%	9.1	27	8.5%	2	0.6%	63t	28/173	119.2
M.Vick	141	77	1215	54.6%	8.6	5	3.5%	3	2.1%	70	15/99	86.4
M.Barkley	49	30	300	61.2%	6.1	0	0.0%	4	8.2%	26	3/24	44.6
B.Smith	1	0	0	0.0%	0.0	0	0.0%	0	0.0%	0	0/0	39.6
Team	508	310	4406	61.0%	8.7	32	6.3%	9	1.8%	70	46/296	102.7
Opponents	670	408	4907	60.9%	7.3	25	3.7%	19	2.8%	66	37/271	84.0

Opponents

D	Score By Perio	<u>ds</u>		<u>Q1</u>	Q	2	<u>Q3</u>	<u>Q4</u>	0	<u>T</u>	Pts Pts
9	Team			89	12	1	110	122		0 4	442
2	Opponents			60	9	7	100	125		0 3	382
2											
3	<u>Scoring</u>	TD	Ru	Pa	Rt		PAT	F	G	2Pt	Pts
3	A.Henery	0	0	0	0	4	5/45	23/2	28	0	114
0	L.McCoy	11	9	2	0					0	66
0	D.Jackson	9	0	9	0					0	54
0	R.Cooper	8	0	8	0					2	52
0	B.Celek	6	0	6	0					0	36
0	Z.Ertz	4	0	4	0					0	24
9	N.Foles	3	3	0	0					0	18
2	C.Polk	3	3	0	0					0	18
D	B.Brown	2	2	0	0					1	14
9	J.Avant	2	0	2	0					0	12
2	M.Vick	2	2	0	0					0	12
8	B.Boykin	1	0	0	1					0	6
2	N.Goode	1	0	0	1					0	6
4	J.Maehl	1	0	1	0					0	6
6	T.Cole (safety)	0	0	0	0					0	2
0	C.Thornton (safe	ty) 0	0	0	0					0	2
1	Team	53	19	32	2	4	5/45	23/2	28	3	442
0	Opponents	43	12	25	6	3	5/36	27/3	32	4	382
0			_		0 /0	_			-		
n	2-Pt. Conversi	ons:	Lag	les	3/8,	0	ppone	ents 4	//		

<u>Field Goals</u>	<u>1-19</u>	<u> 20-29</u>	<u>30-39</u>	<u>40-49</u>	<u>50+</u>
A.Henery	0/0	8/8	7/8	7/10	1/2
Eagles	0/0	8/8	7/8	7/10	1/2
Opponents	0/0	5/5	11/11	8/10	3/6

Henery: (48G) (25G, 46N, 48G, 32G) (29G, 48N) (35G, 25G, 46N) (40G, 27G, 29G, 36G, 41G) (24G) (60N, 31G) (None) (None) (39N, 25G, 41G) (24G) (32G) (None) (35G, 51G, 33G) (49G) (47G)

Opps: (40N) (49G, 44G, 33G, 46G) (33G, 51N, 31G, 34G, 38G) (53G) (None) (38G, 27G) (38G) (40G, 44G, 33G, 46G, 27G) (24G, 53G) (53N, 42N, 26G, 35G) (None) (None) (None) (55N, 21G, 38G) (50G) ((44G, 43G, 36G)

Sacks: T.Cole 8.0, C.Barwin 5.0, V.Curry 4.0, D.Ryans 4.0, M.Kendricks 4.0, B.Graham 3.0, F.Cox 3.0, B.Logan 2.0, N.Allen 1.0, C.Williams 1.0, C.Thornton 1.0, N.Goode 1.0

Team: 37.0, Opponents: 45.0

Fumbles Lost: M.Vick 2, N.Foles 2, M.Barkley 1, J.Avant 1, B.Celek 1, L.McCoy 1, J.Kelce 1, D.Johnson 1 Total: 10 **Opponent Fumble Recoveries:** M.Kendricks 4, N.Goode 1, F.Cox 1, B.Logan 1, C.Williams 1, P.Chung 1, C.Barwin 1, B.Fletcher 1, C.Matthews 1 Total: 12

USUAL S	TART	ERS
y Cooper	LDE	Cedric

WR	Riley Cooper	LDE	Cedric Thornton
LT	Jason Peters	NT	Bennie Logan (8)
LG	Evan Mathis		Isaac Sopoaga (7)
С	Jason Kelce	RDE	Fletcher Cox
RG	Todd Herremans	LOLB	Connor Barwin
RT	Lane Johnson	ILB	DeMeco Ryans
TE	Brent Celek	ILB	Mychal Kendricks
WR	DeSean Jackson	ROLB	Trent Cole
QB	Nick Foles (10)	LCB	Bradley Fletcher
	Michael Vick (6)	RCB	Cary Williams
RB	LeSean McCoy	SS	Nate Allen
WR	Jason Avant	FS	Patrick Chung (10)
			Earl Wolff (6)



Record: 10-	6, 2n	d in NFC East	t	Rushing L.McCoy	<u>No.</u> 312	<u>Yds</u> 1319	<u>Avg</u> 4.2		<u>TD</u> 5
Head Coach	: Chi	p Kelly		D.Sproles	57	329	5.8		6
		acksonville	69,596	C.Polk	46	172	3.7		4
		t Indianapolis	64,871	M.Sanchez	34	87	2.6		1
		/ashington	69.596	N.Foles	16	68	4.3		0
		t San Francisco	70,799	T.Burton	5	10	2.0		0
		t. Louis	69,596	J.Huff	1	7	7.0		0
10/12 W 27		lew York Giants	69,596	M.Barkley	3	0	0.0		0
		t Arizona	61,789	Team	474	1992	4.2		16
11/2 W 31-		t Houston	71,780	Opponents		1771	3.7		14
		arolina	69,596	opponents	473	1//1	3.7	3/	14
		t Green Bay	78,270						
		ennessee	69,596	Receiving	No.	<u>Yds</u>	<u>Avg</u>	<u>Lg</u>	TD
		t Dallas	91,379	J.Maclin	85	1318	15.5	72	10
		eattle	69,596	J.Matthews	67	872	13.0) 44t	8
		allas	69,596	Z.Ertz	58	702	12.1	35t	3
		t Washington	78,897	R.Cooper	55	577	10.5	5 50	3
		t New York Giants		D.Sproles	40	387	9.7	7 57	0
12/20 W 34	-20 a	t New fork Glants	79,150	B.Celek	32	340	10.6	37	1
TEAM CTATC		FACLES	ODD	L.McCoy	28	155	5.5	5 18	0
TEAM STATS		EAGLES 254	<u>0PP</u>	J.Huff [*]	8	98	12.3	3 44	0
Total First Downs	•	356	338	J.Maehl	5	46	9.2	2 15	0
Rushing		109	88	J.Casey	3	59	19.7	7 26t	2
Passing		218 29	211 39	C.Polk	2	16	8.0) 15	0
Penalty	A	103/237		B.Smith	1	11	11.0) 11	0
3rd Down: Made/ 3rd Down Pct.	Att		88/232	Team	384	4581	11.9	72	27
	A	43.5%	37.9%	Opponents	345	4595	13.3	81t	30
4th Down: Made/. 4th Down Pct.	Att	7/11	3/12	• •					
Possession Avg.		63.6% 26:40	25.0% 33:20	INTs	No.	Yds	Avg	Lg	TD
Total Net Yards		6348	6009	N.Allen	4	45	11.3	40	
		396.8	375.6	M.Jenkins	3	67	22.3	53t	
Avg. Per Game Total Plays		1127	1113	C.Williams	2	-1	-0.5	0	
,		5.6	5.4	B.Fletcher	1	34	34.0	34t	
Avg. Per Play Net Yards Rushin	~	1 992	1 771	D.Ryans	1	0	0.0	0	
	y	124.5	110.7	B.Boykin	1	0	0.0	0	
Avg. Per Game Total Rushes		474	473	Team	12	145	12.1	53t	
Net Yards Passin	~	4356	473 4238	Opponents	21	257	12.2	52t	
Avg. Per Game	9	272.3	264.9	орронения		207	12.2	020	-
Sacked/Yards l	oot	32/225	49/357	Caalaa C Damaia	- 1/ F \/ C	o o	T C.I.	/ F D C	·
	_051	4581	4595	Sacks: C.Barwin					
Gross Yards	alations		591/345	ham 5.5, M.Ken					
Attempts/Comp		61.8%	58.4%	B.Bair 1.5, N.All			n I.U, B.	.Allen U.	5
Completion Pct			12	Team: 49.0, Opp	oonents: .	32.0			
Had Intercepte	u	21 76/43.8	91/43.8	Fumbles Lost: N	A Cancha	2 I Ma	Cov 2 N	l Eolog 2	
Punts/Average		76/43.6 38.9	36.6	Z.Ertz 1, J.Huff 1					
Net Punting Avg. Penalties/Yards		115/995	121/1089	B.Celek 1 Total:		:1, 0.5	notes i	, D.Nyan	51,
Fumbles/Ball Los	- 4	25/15	27/16	Opponent Fumb		rioc. N	Allon 2	C Thorn	ton 2
Touchdowns	.	54	48	F.Cox 3, Z.Ertz 1					
		16	46 14	D.Ryans 1, M.Je					CVVO I,
Rushing			30	ט.nyans ו, ויים.Je	IINIIIS I, D	.i-tettile	ı ı ıvıd	. 10	
Passing		27			_			_	
Returns		11	4	Punt Returns	Ret	FC			g TD
				D.Sproles	39	16		3.0 82	
				J.Maclin	2	4			8 0
						4	0	^	0 0
				R.Cooper	0	1	0		
				Team	41	21	531 1	3.0 82	2t 2
							531 1		2t 2

Passing

N.Foles

Team

M.Sanchez

M.Barkley

Opponents

Att

309

311

621

591

1

Cmp

198

186

384

345

0

Yds

2418

2163

4581

4595

0

Cmp% Yds/Att

64.1%

59.8%

0.0%

61.8%

58.4%

TD

30

7.8 14

7.0 13

0.0 0

7.4 27

7.8

TD% Int

4.5%

4.2%

0.0%

4.3%

5.1%

11

10

0

21

12

<u>Scoring</u>	<u>TD</u>	<u>Ru</u>	<u>Pa</u>	Rt	PAT	<u>FG</u>	2Pt	<u>Pts</u>		
C.Parkey	0	0	0	0	54/54	32/36	0	150		
J.Maclin	10	0	10	0			0	60		
D.Sproles	8	6	0	2			0	48		
J.Matthews	8	0	8	0			0	48		
L.McCoy	5	5	0	0			0	30		
C.Polk	5	4	0	1			0	30		
R.Cooper	3	0	3	0			0	18		
Z.Ertz	3	0	3	0			0	18		
J.Casey	2	0	2	0			0	12		
C.Maragos	1	0	0	1			0	6		
B.Fletcher	1	0	0	1			0	6		
B.Smith	1	0	0	1			0	6		
B.Celek	1	0	1	0			0	6		
M.Sanchez	1	1	0	0			0	6		
M.Jenkins	1	0	0	1			0	6		
T.Burton	1	0	0	1			0	6		
J.Huff	1	0	0	1			0	6		
C.Thornton	1	0	0	1			0	6		
F.Cox	1	0	0	1			0	6		
Team	54	16	27	11	54/54	32/36	0	474		
Opponents	48	14	30	4	46/47	22/27	0	400		
2-Pt. Conversions: Eagles 0/0, Opponents 0/1										

Score By Periods	<u>Q1</u>	<u>Q2</u>	Q3	<u>Q4</u>	<u>0T</u>	<u>Pts</u>
Team	130	117	128	99	0	474
Opponents	103	110	84	103	0	400

<u>Field Goals</u>	<u>1-19</u>	<u> 20-29</u>	<u>30-39</u>	<u>40-49</u>	<u>50+</u>
C.Parkey	0/0	10/10	14/16	4/6	4/4
Team	0/0	10/10	14/16	4/6	4/4
Opponents	0/0	9/9	4/7	7/7	2/4

Parkey: (51G, 28G, 31G, 38N, 23G, 36G, 38G, 33G, 51G, 26G, 27G,31G, 45G, 54G, 20G, 45G, 39G, 33G, 33G, 36G, 26G, 49N, 35G, 30G, 50G, 31G, 22G, 26G, 25G, 47G, 43G, 34N, 46N, 22G, 32G, 39G)

Opps: (49G, 50N, 36B, 46G, 27G, 49G, 44G, 33N, 29G, 51G, 46G, 31G, 28G, 39N, 27G, 33G, 50N, 20G, 28G, 44G, 49G, 25G, 26G, 38G, 20G, 36G, 53G)

Punting	No	Yds	Avg	Net	TB	<u>In</u>	Lg	В	
D.Jones	76	3331	43.8		7		68	0	
Team	76	3331	43.8	38.9	7	34	68	0	
Opponents	91	3984	43.8	36.6	6	27	71	4	

Kickoff Returns	No.	<u>Yds</u>	Avg	<u>Lg</u>	TD
J.Huff	14	415	29.6	107t	1
C.Polk	11	340	30.9	102t	1
J.Casey	3	38	12.7	16	0
N.Carroll	2	45	22.5	24	0
B.Smith	1	21	21.0	21	0
D.Sproles	1	15	15.0	15	0
Team	32	874	27.3	107t	2
Opponents	52	1183	22.8	44	0

USUAL STARTERS

WR	Riley Cooper	LDE	Cedric Thornton
LT	Jason Peters	NT	Bennie Logan
LG	Evan Mathis (9)	RDE	Fletcher Cox
	Matt Tobin (5)	LOLB	Connor Barwin
С	Jason Kelce (12)	ILB	DeMeco Ryans (8)
	David Molk (4)		Casey Matthews (8
RG	Todd Herremans (7)	ILB	Mychal Kendricks (11
	Andrew Gardner (6)		Casey Matthews (3)
RT	Lane Johnson	ROLB	Trent Cole
TE	Brent Celek	LCB	Bradley Fletcher
WR	Jeremy Maclin	RCB	Cary Williams
QB	Nick Foles (8)	SS	Nate Allen

Malcolm Jenkins

Mark Sanchez (8)

Jordan Matthews (10)

LeSean McCoy

Int%

3.6%

3.2%

0.0%

3.4%

2.0%

Lg

72

68t

0

72

81t

Sk/Lost

23/151

32/225

49/357

9/74

0/0

Rat

88.4

81.4

39.6

84.8

91.6

WR



Record: 7-9, 2nd in NFC East Chip Kelly (15), Pat Shurmur (1)

Cilip	Me	uy (i v	,, rat Jilui ilit	41 (1)
9/14	L	24-26	at Atlanta	70,516
9/20	L	10-20	Dallas	69,596
9/27	W	24-17	at New York Jets	78,160
10/4	L	20-23	at Washington	74,767
10/11	W	39-17	New Orleans	69,596
10/19	W	27-7	New York Giants	69,596
10/25	L	16-27	at Carolina	74,194
11/8	W	33-27	at Dallas (OT)	91,827
11/15	L	19-20	Miami	69,596
11/22	L	17-45	Tampa Bay	69,596
11/26	L	14-45	at Detroit	64,445
12/6	W	35-28	at New England	66,829
12/13	W	23-20	Buffalo	69,596
12/20	L	17-40	Arizona	69,596
12/26	L	24-38	Washington	69,596

TEAM STATS	<u>EAGLES</u>	<u>0PP</u>
Total First Downs	339	365
Rushing	110	100
Passing	193	239
Penalty	36	26
3rd Down: Made/Att	91/230	99/231
3rd Down Pct.	39.6%	42.9%
4th Down: Made/Att	8/16	6/9
4th Down Pct.	50.0%	66.7%
Possession Avg.	28:21	34:00
Total Net Yards	5830	6426
Avg. Per Game	364.4	401.6
Total Plays	1102	1148
Avg. Per Play	5.3	5.6
Net Yards Rushing	1743	2153
Avg. Per Game	108.9	134.6
Total Rushes	442	478
Net Yards Passing	4087	4273
Avg. Per Game	255.4	267.1
Sacked/Yards Lost	37/254	37/243
Gross Yards	4341	4516
Completion Pct.	65.0%	62.2%
Had Intercepted	18	15
Punts/Average	88/45.9	89/45.3
Net Punting Avg.	41.6	39.0
Penalties/Yards	104/819	123/1051
Fumbles/Ball Lost	26/13	23/11
Touchdowns	45	50
Rushing	15	10
Passing	23	36
Returns	7	4

Score By Period	<u>Q1</u>	<u>Q2</u>	<u>Q3</u>	<u>Q4</u>	<u>0T</u>	Pts.
Team	64	112	98	97	6	377
Opponents	87	136	92	115	0	430

Rushing	<u>No.</u>	<u>Yds</u>	Avg.	<u>Lg.</u>	<u>TD</u>
D.Murray	193	702	3.6	54t	6
R.Mathews	106	539	5.1	63t	6
D.Sproles	83	317	3.8	27	3
K.Barner	28	124	4.4	19	0
S.Bradford	26	39	1.5	14	0
M.Sanchez	6	22	3.7	11	0
Team	442	1743	3.9	63t	15
Opponents	478	2153	4.5	84	10
Receiving	No.	Yds	Avg.	Lg.	TD

<u>Receiving</u>	<u>No.</u>	<u>Yds</u>	<u>Avg.</u>	<u>Lg.</u>	<u>TD</u>
J.Matthews	85	997	11.7	78t	8
Z.Ertz	75	853	11.4	60	2
D.Sproles	55	388	7.1	35t	1
D.Murray	44	322	7.3	44	1
B.Celek	27	398	14.7	60	3
J.Huff	27	312	11.6	41t	3
N.Agholor	23	283	12.3	53t	1
R.Cooper	21	327	15.6	62t	2
R.Mathews	20	146	7.3	23t	1
M.Austin	13	224	17.2	39t	1
K.Barner	9	22	2.4	12	0
T.Burton	3	54	18.0	43	0
J.Krause	2	11	5.5	7	0
S.Ajirotutu	1	4	4.0	4	0
Team	405	4341	10.7	78t	23
Opponents	394	4516	11.5	59	36

Interceptions	<u>No.</u>	<u>Yds</u>	Avg.	<u>Lg.</u>	<u>TD</u>
W.Thurmond	3	67	22.3	44	0
M.Jenkins	2	99	49.5	99t	1
J.Hicks	2	67	33.5	67t	1
B.Maxwell	2	22	11.0	22	0
N.Carroll	2	18	9.0	17t	1
E.Reynolds	1	7	7.0	7	0
K.Alonso	1	0	0.0	0	0
E.Rowe	1	0	0.0	0	0
D.Ryans	1	0	0.0	0	0
Team	15	280	18.7	99t	3
Opponents	18	141	7.8	39t	2

Kick Returns	<u>No.</u>	Yds.	Avg.	<u>Lg.</u>	<u>TD</u>
J.Huff	21	498	23.7	49	0
R.Cooper	2	28	14.0	16	0
D.Sproles	1	20	20.0	20	0
K.Barner	1	10	10.0	10	0
Z.Ertz	1	9	9.0	9	0
S.Ajirotutu	1	0	0.0	0	0
Team	27	565	20.9	49	0
Opponents	34	705	20.7	79	0

<u>Scoring</u>	<u>TD</u>	<u>Ru.</u>	Rec.	Ret.	<u>PAT</u>	<u>FG</u>	<u>2pt.</u>	<u>Saf.</u>	<u>Pts.</u>
C.Sturgis	0	0	0	0	35/37	18/22	0	0	89
J.Matthews	8	0	8	0			0	0	48
R.Mathews	7	6	1	0			0	0	42
D.Murray	7	6	1	0			0	0	42
D.Sproles	6	3	1	2			0	0	36
B.Celek	3	0	3	0			0	0	18
J.Huff	3	0	3	0			0	0	18
C.Parkey	0	0	0	0	7/7	3/4	0	0	16
R.Cooper	2	0	2	0			0	0	12
Z.Ertz	2	0	2	0			0	0	12
W.Thurmond	1	0	0	1			0	1	8
N.Agholor	1	0	1	0			0	0	6
M.Austin	1	0	1	0			0	0	6
N.Carroll	1	0	0	1			0	0	6
N.Goode	1	0	0	1			0	0	6
J.Hicks	1	0	0	1			0	0	6
M.Jenkins	1	0	0	1			0	0	6
Team	45	15	23	7	42/44	21/26	0	1	377
Opponents	50	10	36	4	47/49	27/27	0	0	430

2-Pt. Conversions: Team 0/0, Opponents: 1/1

Field Goals (Game-by-Game)

Sturgis: [] (] (] (33N) (396, 296, 266, 416) (376, 396) (526, 296, 246, 50N) (316, 536) (32N, 376) (436) (50N) () (456, 416, 306) (366) (346) ()

Parkey: (29G, 44N) (46G) (30G) () () () () () () () () () () () ()

Opps: [416, 396, 446, 476] [206, 286] [536] [206, 386, 336] [216] [] [356, 296] [416, 446] [426, 226] [286] [486] [] [386, 406] [286, 386] [286] [226, 306, 486]

Field Goals	<u>1-19</u>	<u>20-29</u>	<u>30-39</u>	<u>40-49</u>	<u>50+</u>
C.Sturgis	0/0	4/4	8/10	4/4	2/4
C.Parkey	0/0	1/1	1/1	1/2	0/0
Team	0/0	5/5	9/11	5/6	2/4
Opponents	0/0	10/10	7/7	9/9	1/1

<u>Punting</u>	<u>No.</u>	Yds.	<u>Avg.</u>	<u>Net</u>	<u>TB</u>	<u>In20</u>	<u>Lg.</u>	Blk.
D.Jones	86	4038	47.0	41.6	8	29	64	2
Team	88	4038	45.9	41.6	8	29	64	2
Opponents	89	4030	45.3	39.0	6	30	64	1

Punt Returns	Ret.	<u>FC</u>	Yds.	Avg.	Lg.	<u>TD</u>
D.Sproles	38	18	446	11.7	89t	2
K.Barner	1	0	-3	-3.0	-3	0
Team	39	18	443	11.4	89t	2
Opponents	42	23	215	5.1	19	0

Sacks

F.Cox 9.5, C.Barwin 7.0, B.Graham 6.5, V.Curry 3.5, M.Kendricks 3.0, W.Thurmond 2.0, M. Smith 1.5, B.Braman 1.0, J.Hicks 1.0, B.Logan 1.0, C.Thornton 1.0, **Team: 37, Opponents: 37**

Fumbles

Lost: S.Bradford 3, R.Mathews 3, D.Murray 2, N.Agholor 1, K.Barner 1, Z. Ertz 1, J.Matthews 1, M.Sanchez 1, Total: 13

Opponent Recoveries: J.Hicks 3, F.Cox 2, B.Braman 1, B.Celek 1, M.Jenkins 1, B.Maxwell 1, D.Ryans 1, W. Thurmond 1, Total: 11

<u>Passing</u>	Att.	Cmp.	Yds.	Cmp.%	Yds./Att.	<u>TD</u>	<u>TD%</u>	<u>Int.</u>	Int.%	<u>Lg</u>	<u>Sack</u>	<u>Lost</u>	Rat.
S.Bradford	532	346	3725	65.0	7.00	19	3.6	14	2.6	78t	28	200	86.4
M.Sanchez	91	59	616	64.8	6.77	4	4.4	4	4.4	43	9	54	80.7
Team	623	405	4341	65.0	6.97	23	3.7	18	2.9	78t	37	254	85.6
Opponents	633	394	4516	62.2	7.13	36	5.7	15	2.4	59	37	243	92.8



Record: 7-9, 4th in NFC East **Head Coach: Doug Pederson**

	_			
9/11	W	29-10	Cleveland	69,596
9/19	W	29-14	at Chicago	62,268
9/25	W	34-3	Pittsburgh	69,596
10/9	L	23-24	at Detroit	58,047
10/16	L	20-27	at Washington	78,934
10/23	W	21-10	Minnesota	69,596
10/30	L	23-29	at Dallas (OT)	93,103
11/06	L	23-28	at N.Y. Giants	80,309
11/13	W	24-15	Atlanta	69,596
11/20	L	15-26	at Seattle	69,190
11/28	L	13-27	Green Bay	69,596
12/4	L	14-32	at Cincinnati	55,456
12/11	L	22-27	Washington	69,596
12/18	L	26-27	at Baltimore	71,223
12/22	W	24-19	N.Y. Giants	69,596
1/1	W	27-13	Dallas	69,596

TEAN 07.70		400
TEAM STATS	<u>EAGLES</u>	<u>0PP</u>
Total First Downs	333	300
Rushing	114	89
Passing	192	177
Penalty	27	34
3rd Down: Made/Att	85/224	82/205
3rd Down Pct.	37.9%	40.0%
4th Down: Made/Att	13/27	8/18
4th Down Pct.	48.1%	44.4%
Possession Avg.	32:16	27:44
Total Net Yards	5398	5484
Avg. Per Game	337.4	342.8
Total Plays	1080	978
Avg. Per Play	5.0	5.6
Net Yards Rushing	1813	1652
Avg. Per Game	113.3	103.3
Total Rushes	438	391
Net Yards Passing	3585	3832
Avg. Per Game	224.1	239.5
Sacked/Yards Lost	33/213	34/207
Gross Yards	3798	4039
Attempts/Completions	609/380	553/333
Completion Pct.	62.4%	60.2%
Had Intercepted	14	16
Punts/Average	63/45.8	62/46.3
Net Punting Avg.	40.7	41.1
Penalties/Yards	113/945	99/837
Fumbles/Ball Lost	24/6	24/10
Touchdowns	37	36
Rushing	16	10
Passing	16	25
Returns	5	1

Score By Period	<u>Q1</u>	<u>Q2</u>	<u>Q3</u>	<u>Q4</u>	<u>0T</u>	Pts.
Team	56	119	94	98	0	367
Opponents	78	120	59	68	6	331

Rushing	<u>No.</u>	<u>Yds</u>	<u>Avg.</u>	<u>Lg.</u>	<u>TD</u>
R.Mathews	155	661	4.3	30	8
D.Sproles	94	438	4.7	25t	2
W.Smallwood	77	312	4.1	19	1
C.Wentz	46	150	3.3	17	2
K.Barner	27	129	4.8	19	2
B.Marshall	19	64	3.4	12	0
T.Watson	9	28	3.1	8	1
N.Agholor	5	14	2.8	5	0
J.Huff	3	10	3.3	10	0
B.Treggs	2	7	3.5	4	0
D.Jones	1	0	0.0	0	0
Team	438	1813	4.1	30	16
Opponents	391	1652	4.2	72t	10
<u>Receiving</u>	<u>No.</u>	<u>Yds</u>	Avg.	<u>Lg.</u>	<u>TD</u>
Z.Ertz	78	816	10.5	30	4
J.Matthews	73	804	11.0	54	3
D.Sproles	52	427	8.2	73t	2
T.Burton	37	327	8.8	32	1
D.Green-Beckham	36	392	10.9	26	2
N.Agholor	36	365	10.1	40t	2
B.Celek	14	155	11.1	24	0
R.Mathews	13	115	8.8	27	1
J.Huff	13	72	5.5	14	1
P.Turner	9	126	14.0	41	0
W.Smallwood	6	55	9.2	18	0
K.Barner	5	42	8.4	15	0
B.Treggs	3	80	26.7	58	0
B.Marshall	3	10	3.3	7	0
C.Wentz	1	7	7.0	7	0
T.Watson	1	5	5.0	5	0
Team	380	3798	10.0	73t	16
Opponents	333	4039	12.1	80t	25
Interceptions	No.	<u>Yds</u>	Avg.	<u>Lg.</u>	<u>TD</u>
J.Hicks	5	41	8.2	34	0
M.Jenkins	3	98	32.7	64t	2
R.McLeod	3	5	1.7	5	0
L.McKelvin	2	29	14.5	29t	1
N.Bradham	1	28	28.0	28	0
T.Brooks	1	6	6.0	6	0
N.Carroll	1	0	0.0	0	0
Team	16	207	12.9	64t	3
Opponents	14	126	9.0	47	0

Sacks

F. Cox 6.5, B. Graham 5.5, C. Barwin 5.0, V. Curry 2.5, B. Logan 2.5, M. Smith 2.5, N. Bradham 2.0, D. Vaeao 2.0, J.Hicks 1.0, M. Jenkins 1.0, R. McLeod 1.0, S. Means 1.0, Team Sacks 1.0, B. Allen 0.5, Team: 34, Opponents: 33

Fumbles

Opp. Recoveries: B. Allen 1, N. Bradham 1, R. Brooks 1, T. Burton

Lost: C. Wentz 3, R. Mathews 2, W. Smallwood 1, Total: 6

1, F. Cox 1, B. Graham 1, J. Hicks 1, M. Jenkins 1, M. Kendricks 1,

B. Logan I, Iot	B. Logan I, Iotal: 10								ents	38	712	18.7 3	4 U
<u>Passing</u>	Att.	Cmp.	Yds.	Cmp.%	Yds./Att.	<u>TD</u>	TD%	<u>Int.</u>	<u>Int.%</u>	<u>Lg</u>	Sack	<u>Lost</u>	Rat.
C.Wentz	607	379	3782	62.4%	6.2	16	2.6%	14	2.3%	73t	33	213	79.3
C.Daniel	1	1	16	100.0%	16.0	0	0.0%	0	0.0%	16	0	0	118.8
J.Huff	1	0	0	0.0%	0.0	0	0.0%	0	0.0%	0	0	0	39.6
Team	609	380	3798	62.4%	6.2	16	2.6%	14	2.3%	73t	33	213	79.2
Opponents	553	333	4039	60.2%	7.3	25	4.5%	16	2.9%	80t	34	207	85.7

<u>Scoring</u>	<u>TD</u>	Ru.	Rec.	Ret.	<u>PAT</u>	<u>FG</u>	<u>2pt.</u>	Saf.	Pts.
C.Sturgis	0	0	0	0	30/31	35/41	0	0	135
R.Mathews	9	8	1	0			2	0	58
Z.Ertz	4	0	4	0			0	0	24
D.Sproles	4	2	2	0			0	0	24
J.Matthews	3	0	3	0			0	0	18
N.Agholor	2	0	2	0			1	0	14
C.Wentz	2	2	0	0			1	0	14
K.Barner	2	2	0	0			0	0	12
D.Green-Beckham	2	0	2	0			0	0	12
J.Huff	2	0	1	1			0	0	12
M.Jenkins	2	0	0	2			0	0	12
W.Smallwood	2	1	0	1			0	0	12
T.Burton	1	0	1	0			0	0	6
L.McKelvin	1	0	0	1			0	0	6
T.Watson	1	1	0	0			0	0	6
Team	37	16	16	5	30/31	35/41	4	1	367
Opponents	36	10	25	1	31/34	28/33	0	0	331
2-Pt. Conversi	ons:	Tear	m 4/6	Орр	onents	: 0/1			

Field Goals (Game-by-Game)

Sturgis: (46WR, 22G, 38G) (25G, 29G, 53G) (29G, 38G) (50G, 33G, 49G) (38G, 28G) (35G, 21G) (30G, 55G, 34G) (34G, 40B, 26G, 38G) (44WR, 29G, 55SH, 25G, 48G) () (48G, 50G) (51RU) (45G, 36G, 41G) (45G, 34G, 27G, 29G) (41G) (22G, 49WL, 33G)

Opps: (35G) (31LU) (36B, 40G) (29G) (32G, 50G) (48G) (38G, 23G, 49G) () (38G, 43G, 53WR, 46G) (21G, 35G, 44WR) (33G, 32G) (32G, 33G, 26G, 38G) [38LU] [53G, 47G] [35G, 35G, 29G, 41G] [49G, 23G]

Field Goals	<u>1-19</u>	<u>20-29</u>	<u>30-39</u>	<u>40-49</u>	<u>50+</u>
C.Sturgis	0/0	12/12	12/12	7/11	4/6
Team	0/0	12/12	12/12	7/11	4/6
Opponents	0/0	6/6	12/15	8/9	2/3

<u>Punting</u>	<u>No.</u>	<u>Yds.</u>	<u>Avg.</u>	<u>Net</u>	<u>TB</u>	<u>In20</u>	<u>Lg.</u>	Blk.
D.Jones	63	2888	45.8	40.7	6	21	72	0
Team	63	2888	45.8	40.7	6	21	72	0
Opponents	62	2873	46.3	41.1	4	18	66	1

Punt Returns	Ret.	<u>FC</u>	Yds.	Avg.	<u>Lg.</u>	<u>TD</u>
D.Sproles	17	13	224	13.2	66	0
K.Barner	2	0	22	11.0	22	0
Team	19	13	246	12.9	66	0
Opponents	25	15	202	8.1	65t	1

Kick Returns	<u>No.</u>	<u>Yds.</u>	<u>Avg.</u>	<u>Lg.</u>	<u>TD</u>
K.Barner	9	277	30.8	61	0
W.Smallwood	9	261	29.0	86t	1
J.Huff	7	252	36.0	98t	1
N.Agholor	5	92	18.4	27	0
B.Marshall	2	36	18.0	23	0
D.Sproles	1	19	19.0	19	0
P.Turner	1	11	11.0	11	0
Z.Ertz	1	8	8.0	8	0
Team	35	956	27.3	98t	2
Opponents	38	712	18.7	34	0
Int. Int.%	La	Sac	k Lo	st l	Rat.



Record: 13-3, 1st in NFC East Head Coach: Doug Pederson

				_
9/10	W	30-17	at Washington	78,685
9/17	L	20-27	at Kansas City	74,971
9/24	W	27-24	N.Y. Giants	69,596
10/1	W	26-24	at L.A. Chargers	25,374
10/8	W	34-7	Arizona	69,596
10/12	W	28-23	at Carolina	74,373
10/23	W	34-24	Washington	69,596
10/29	W	33-10	San Francisco	69,596
11/5	W	51-23	Denver	69,596
11/19	W	37-9	at Dallas	93,247
11/26	W	31-3	Chicago	69,596
12/3	L	10-24	at Seattle	69,075
12/10	W	43-35	at L.A. Rams	67,752
12/17	W	34-29	at N.Y. Giants	76,896
12/25	W	19-10	Oakland	69,596
12/31	L	0-6	Dallas	69,596
1/13	W	15-10	Atlanta (NFCD)	69,596
1/21	W	38-7	Minnesota (NFCC)	69,596
2/4	W	41-33	at New England (SB)	67,612

2/4 W	41-33 a	t New England	I (SB)	67,612	
TEAM STATS	<u> </u>	<u>EAGLES</u>	<u>0</u>	<u>PP</u>	
Total First D	owns	338	2	72	
Rushing		108	6	52	
Passing		193	1	77	
Penalty		37	3	33	
3rd Down:	Made/Att	96/230	66/	205	
3rd Down F	ct.	41.7%	32	.2%	
4th Down: I	Made/Att	17/26	4/	18	
4th Down P	ct.	65.4%	22	.2%	
Possession A	Avg.	32:41	27	:19	
Total Net Ya	rds	5852	49	04	
Avg. Per Ga	ime	365.8	30	6.5	
Total Plays		1073	9	76	
Avg. Per Pl	ay	5.5	5	.0	
Net Yards Ru	ıshing	2115	1267		
Avg. Per Ga	ime	132.2	79.2		
Total Rush	es	473	337		
Net Yards Pa	assing	3737	3637		
Avg. Per Ga	ime	233.6	22	7.3	
Sacked/Yar	ds Lost	36/230	38/	246	
Gross Yard	S	3967	38	383	
Attempts/C	ompletions	564/341	601	/363	
Completion	Pct.	60.5%	60.	.4%	
Had Interce	epted	9	1	9	
Punts/Avera	ge	68/44.6	83/	44.9	
Net Punting	Avg.	40.6	3	9.6	
Penalties/Ya	ırds	116/962		/917	
Fumbles/Ba		25/11		/12	
Touchdowns	i	53		34	
Rushing		9		7	
Passing		38		24	
Returns		6		3	

Score By Period	<u>Q1</u>	<u>Q2</u>	<u>Q3</u>	<u>Q4</u>	<u>0T</u>	Pts.
Team	106	118	107	126	0	457
Opponents	48	81	63	103	0	295

Rushing	<u>No.</u>	<u>Yds</u>	Avg.	<u>Lg.</u>	<u>TD</u>
L.Blount	173	766	4.4	68	2
J.Ajayi	70	408	5.8	71	1
C.Clement	74	321	4.3	28	4
C.Wentz	64	299	4.7	24	0
W.Smallwood	47	174	3.7	26	1
D.Sproles	15	61	4.1	12	0
K.Barner	16	57	3.6	18	1
N.Sudfeld	1	22	22.0	22	0
N.Agholor	1	7	7.0	7	0
N.Foles	11	3	0.3	9	0
T.Smith	1	-3	-3.0	-3	0
Team	473	2115	4.5	71	9
Opponents	337	1267	3.8	53t	7
<u>Receiving</u>	<u>No.</u>	<u>Yds</u>	Avg.	<u>Lg.</u>	<u>TD</u>
Z.Ertz	74	824	11.1	53	8
N.Agholor	62	768	12.4	72t	8
A.Jeffery	57	789	13.8	53t	9
T.Smith	36	430	11.9	59t	2
T.Burton	23	248	10.8	27t	5
M.Hollins	16	226	14.1	64t	1
B.Celek	13	130	10.0	28	1
W.Smallwood	13	103	7.9	24	0
C.Clement	10	123	12.3	28	2
J.Ajayi	10	91	9.1	32	1
L.Blount	8	50	6.3	20	1
D.Sproles	7	73	10.4	16	0
K.Barner	5	56	11.2	22	0
M.Johnson	5	45	9.0	16	0
S.Gibson	2	11	5.5	6	0
Team	341	3967	11.6	72t	38
Opponents	363	3883	10.7	77t	24
Interceptions	No.	Yds	Avg.	Lg.	TD
P.Robinson	4	36	9.0	19	0
R.McLeod	3	67	22.3	50	0
J.Mills	3	53	17.7	37t	1

Interceptions	<u>No.</u>	<u>Yds</u>	<u>Avg.</u>	<u>Lg.</u>	<u>TD</u>
P.Robinson	4	36	9.0	19	0
R.McLeod	3	67	22.3	50	0
J.Mills	3	53	17.7	37t	1
R.Darby	3	42	14.0	37	0
C.Graham	2	73	36.5	59	0
R.Douglas	2	7	3.5	7	0
M.Jenkins	2	0	0.0	0	0
Team	19	278	14.6	59	1
Opponents	9	43	4.8	24t	1

<u>Sacks</u>

B.Graham 9.5, F.Cox 5.5, D.Barnett 5.0, C.Long 5.0, V.Curry 3.0, T.Jernigan 2.5, M.Kendricks 2.0, B.Allen 1.0, N.Bradham 1.0, M.Jenkins 1.0, S.Means 1.0, P.Robinson 1.0, J.Hamilton 0.5, **Team: 38.0, Opponents: 36.0**

Fumbles

Lost: C.Wentz 3, N.Foles 2, J.Ajayi 1, L.Blount 1, Z.Ertz 1, M.Jenkins 1, M.Johnson 1, D.Sproles 1, Total: 11

Opp. Recoveries: D.Barnett 2, F.Cox 2, N.Bradham 1, T. Burton 1, B.Graham 1, J.Hicks 1, M.Hollins 1, M.Jenkins 1, R.McLeod 1, Team 1, Total: 12

<u>Scoring</u>	<u>TD</u>	<u>Ru.</u>	Rec.	Ret.	<u>PAT</u>	<u>FG</u>	<u>2pt.</u>	Saf.	Pts.
J.Elliott	0	0	0	0	39/42	26/31	0		117
A.Jeffery	9	0	9	0			3		60
N.Agholor	9	0	8	1			0		54
Z.Ertz	8	0	8	0			0		48
C.Clement	6	4	2	0			1		38
T.Burton	5	0	5	0			1		32
L.Blount	3	2	1	0			1		20
T.Smith	2	0	2	0			0		12
J.Ajayi	2	1	1	0			0		12
C.Sturgis	0	0	0	0	1/2	3/3	0		10
K.Barner	1	1	0	0			0		6
N.Bradham	1	0	0	1			0		6
F.Cox	1	0	0	1			0		6
B.Celek	1	0	1	0			0		6
B.Graham	1	0	0	1			0		6
W.Smallwood	1	1	0	0			0		6
J.Mills	1	0	0	1			0		6
M.Hollins	1	0	1	0			0		6
D.Barnett	1	0	0	1			0		6
Team	53	9	38	6	40/44	29/34	6		457
Opponents	34	7	24	3	31/33	20/26	0		295
2-Pt. Conversi	ons:	Tear	n 6/9,	Орр	onents	0/1			

Field Goals (Game-by-Game)

Opps: (336) (346, 396) (416) (286) (51B) (396, 206, 466) (27) (27B, 506) (52G, 536, 246) (48G, 27G, 47G) (54SH, 38G) (46G) () (28G, 48B) (25G, 48WR) (23WL)

Field Goals	<u>1-19</u>	20-29	<u>30-39</u>	<u>40-49</u>	<u>50+</u>
J.Elliott	0/0	5/5	4/7	12/13	5/6
C.Sturgis	0/0	0/0	1/1	1/1	1/1
Team	0/0	5/5	5/8	13/14	6/7
Opponents	0/0	7/9	5/5	5/7	3/5

<u>Punting</u>	<u>No.</u>	<u>Yds</u>	Avg.	<u>Net</u>	<u>TB</u>	<u>In20</u>	<u>Lg.</u>	Blk.
D.Jones	67	3033	45.3	40.6	5	21	62	1
Team	68	3033	44.6	40.6	5	21	62	1
Opponents	83	3725	44.9	39.6	9	29	64	1

Punt Returns	Ret.	<u>FC</u>	<u>Yds</u>	Avg.	<u>Lg.</u>	<u>TD</u>
K.Barner	27	15	240	8.9	76	0
D.Sproles	1	5	10	10.0	10	0
T.Smith	1	0	9	9.0	9	0
Team	29	20	259	8.9	76	0
Opponents	25	14	171	6.8	44	0

Kick Returns	No.	<u>Yds</u>	Avg.	<u>Lg.</u>	<u>TD</u>
K.Barner	10	194	19.4	27	0
W.Smallwood	4	93	23.3	28	0
C.Clement	2	49	24.5	35	0
B.Celek	2	18	9.0	10	0
Team	18	354	19.7	35	0
Opponents	47	1015	21.6	61	0

<u>Passing</u>	Att.	Cmp.	Yds.	Cmp.%	Yds./Att.	<u>TD</u>	TD%	<u>Int.</u>	Int.%	<u>Lg</u>	<u>Sack</u>	Lost	Rat.
C.Wentz	440	265	3296	60.2%	7.5	33	7.5%	7	1.6%	72t	28	162	101.9
N.Foles	101	57	537	56.4%	5.3	5	5.0%	2	2.0%	35	5	44	79.5
N.Sudfeld	23	19	134	82.6%	5.8	0	0.0%	0	0.0%	16	3	24	91.0
Team	564	341	3967	60.5%	7.0	38	6.7%	9	1.6%	72t	36	230	97.6
Opponents	601	363	3883	60.4%	6.5	24	4.0%	19	3.2%	77t	38	246	79.5



Record: 9-7, 2nd in NFC East Head Coach: Doug Pederson

9/6	W	18-12	Atlanta	69,696
9/16	L	21-27	at Tampa Bay	56,552
9/23	W	20-16	Indianapolis	69,696
9/30	L	23-26 (от)	at Tennessee	69,013
10/7	L	21-23	Minnesota	69,696
10/11	W	34-13	at N.Y. Giants	77,167
10/21	L	17-21	Carolina	69,696
10/28	W	24-18	at Jacksonville (Lon.)	85,870
11/11	L	20-27	Dallas	69,696
11/18	L	7-48	at New Orleans	73,042
11/25	W	25-22	N.Y. Giants	69,696
12/3	W	28-13	Washington	69,696
12/9	L	23-29 (от)	at Dallas	93,127
12/16	W	30-23	at L.A. Rams	74,210
12/23	W	32-30	Houston	69,696
12/30	W	24-0	at Washington	63,188
1/6	W	16-15	at Chicago	62,462
1/13	L	14-20	at New Orleans	73,027

1/13 L	14-20	at New Orlear	ns 73,027
TEAM STATS		<u>EAGLES</u>	<u>0PP</u>
Total First Dov	vns	346	308
Rushing		94	71
Passing		221	215
Penalty		31	22
3rd Down: Ma	ade/Att	84/205	71/201
3rd Down Pct	t.	41.0%	35.3%
4th Down: Ma	ade/Att	14/23	11/19
4th Down Pct		60.9%	57.9%
Possession Av	g.	32:03	27:57
Total Net Yard	s	5845	5859
Avg. Per Gam	ne	365.3	366.2
Total Plays		1037	1002
Avg. Per Play	,	5.6	5.8
Net Yards Rus	hing	1570	1551
Avg. Per Gam	ne	98.1	96.9
Total Rushes		398	332
Net Yards Pas	sing	4275	4308
Avg. Per Gam	ne	267.2	269.3
Sacked/Yards	s Lost	40/249	44/311
Gross Yards		4524	4619
Attempts/Con	npletions	599/422	626/417
Completion F	ct.	70.5%	66.6%
Had Intercep	ted	11	10
Punts/Average	9	61/48.1	65/46.1
Net Punting Av	/g.	42.7	42.2
Penalties/Yard	ds	100/852	115/995
Fumbles/Ball	Lost	29/12	22/7
Touchdowns		41	37
Rushing		12	14
Passing		29	22
Returns		0	1
<u>Passing</u>	Att.	Cmp.	Yds.

<u>Rushing</u>	<u>No.</u>	<u>Yds</u>	Avg.	<u>Lg.</u>	<u>TD</u>
J.Adams	120	511	4.3	29	3
W.Smallwood	87	364	4.2	15	3
C.Clement	68	259	3.8	32	2
J.Ajayi	45	184	4.1	20	3
D.Sproles	29	120	4.1	17	1
C.Wentz	34	93	2.7	13	0
N.Agholor	3	32	10.7	16	0
N.Foles	9	17	1.9	4	0
N.Sudfeld	2	-2	-1.0	-1	0
G.Tate	1	-8	-8.0	-8	0
Team	398	1570	3.9	32	12
Opponents	332	1551	4.7	90t	14

Receiving	No.	<u>Yds</u>	Avg.	<u>Lg.</u>	<u>TD</u>
Z.Ertz	116	1163	10.0	34	8
A.Jeffery	65	843	13.0	52	6
N.Agholor	64	736	11.5	83t	4
D.Goedert	33	334	10.1	32t	4
G.Tate	30	278	9.3	32	1
W.Smallwood	28	230	8.2	36t	2
C.Clement	22	192	8.7	23	0
J.Matthews	20	300	15.0	56t	2
D.Sproles	15	160	10.7	37t	2
J.Adams	7	58	8.3	13	0
K.Aiken	6	53	8.8	18	0
J.Perkins	5	67	13.4	30	0
J.Ajayi	5	20	4.0	12	0
D.Carter	2	21	10.5	11	0
S.Gibson	1	48	48.0	48	0
N.Foles	1	10	10.0	15	0
R.Rodgers	1	7	7.0	7	0
C.Wentz	1	4	4.0	4	0
Team	422	4524	10.7	83t	29
Opponents	417	4619	11.1	75t	22

Interceptions	<u>No.</u>	<u>Yds</u>	<u>Avg.</u>	<u>Lg.</u>	<u>TD</u>
R.Douglas	3	14	4.7	17	0
A.Maddox	2	23	11.5	23	0
C.Graham	1	29	29.0	29	0
M.Jenkins	1	25	25.0	25	0
K.Grugier-Hill	1	24	24.0	24	0
R.Darby	1	16	16.0	16	0
N.Gerry	1	8	8.0	8	0
Team	10	139	13.9	29	0
Opponents	11	153	13.9	40	0

<u>Sacks</u>

F.Cox 10.5, M.Bennett 9.0, C.Long 6.5, B.Graham 4.0, J.Hicks 3.0, D.Barnett 2.5, N.Bradham 2.0, K.Grugier-Hill 1.0, T.Hester 1.0, M.Jenkins 1.0, H.Ngata 1.0, D.Vaeao 1.0, Da.Hall 0.5, B.Hector 0.5, A.Maddox 0.5, **Team: 44.0, Opp: 40.0**

<u>Fumbles</u>

Lost: C.Wentz 6, N.Foles 2, J.Adams 1, J.Ajayi 1, W.Small-wood 1, T.Sullivan 1, Total: 12

Opp. Recoveries: D. Alexander 1, N.Bradham 1, F.Cox 1, B.Graham 1, C.Graham 1, J.Hicks 1, M.Jenkins 1, **Total: 7**

<u>Scoring</u>	<u>TD</u>	<u>Ru.</u>	Rec.	Ret.	<u>PAT</u>	<u>FG</u>	<u>2pt.</u>	<u>Saf.</u>	Pts.
J.Elliott	0	0	0	0	33/35	26/31	0		111
Z.Ertz	8	0	8	0			0		48
A.Jeffery	6	0	6	0			0		36
W.Smallwood	5	3	2	0			1		32
N.Agholor	4	0	4	0			0		24
D.Goedert	4	0	4	0			0		24
J.Adams	3	3	0	0			1		20
J.Ajayi	3	3	0	0			1		20
D.Sproles	3	1	2	0			0		18
C.Clement	2	2	0	0			1		14
J.Matthews	2	0	2	0			0		12
G.Tate	1	0	1	0			1		8
Team	41	12	29	0	33/35	26/31	5		367
Opponents	37	14	22	1	28/32	32/37	1		348
2-Pt. Conversi	ons:	Tear	n 5/6	Орр	onents	1/3			

Field Goals (Game-by-Game)

Elliott: [266] [42RU] [55WL, 33G, 24G] [27G, 30G, 37G] [30G, 28G] [33G, 54WR, 30G] [36WR, 46G] [31G] [56G, 26G] [] [42G, 28G, 43G] [46G, 44G] [26G] [51G, 34G, 40G, 53WR] [47G, 35G] [33G]

Opps: (216, 526) [) (356, 316, 286) (426, 336) (28LU, 376, 45WR, 226, 526) [) (506, 576, 336, 246) (256, 316, 42WR) (386, 196) (256, 516, 296) (446, 476) (286, 45WR, 626, 216) (416, 366, 376) (306) [)

Field Goals	<u>1-19</u>	<u>20-29</u>	<u>30-39</u>	<u>40-49</u>	<u>50+</u>
J.Elliott	0/0	7/7	10/11	7/8	2/5
Team	0/0	7/7	10/11	7/8	2/5
Opponents	1/1	10/11	11/11	4/7	6/7

<u>Punting</u>	<u>No.</u>	<u>Yds</u>	<u>Avg.</u>	<u>Net</u>	<u>TB</u>	<u>In20</u>	<u>Lg.</u>	Blk.
C.Johnston	61	2937	48.1	42.7	7	24	68	0
Team	61	2937	48.1	42.7	7	24	68	0
Opponents	65	2999	46.1	42.2	2	20	65	0

Punt Returns	<u>Ret.</u>	<u>FC</u>	<u>Yds</u>	<u>Avg.</u>	<u>Lg.</u>	<u>TD</u>
D.Carter	10	0	103	10.3	42	0
D.Sproles	10	9	83	8.3	14	0
C.Clement	6	2	17	2.8	10	0
G.Tate	5	0	13	2.6	12	0
N.Agholor	1	0	0	0.0	0	0
T.Sullivan	1	0	0	0.0	0	0
Team	33	11	216	6.5	42	0
Opponents	31	16	194	6.3	23	0

Kick Returns	<u>No.</u>	<u>Yds</u>	<u>Avg.</u>	<u>Lg.</u>	<u>TD</u>
C.Clement	13	333	25.6	48	0
D.Carter	10	204	20.4	30	0
B.Scott	4	96	24.0	35	0
S.Gibson	3	57	19.0	30	0
W.Smallwood	2	33	16.5	17	0
D.Sproles	1	2	2.0	2	0
Team	33	725	22.0	48	0
Opponents	24	540	22.5	46	0

Score By Qtr.	<u>Q1</u>	<u>Q2</u>	<u>Q3</u>	<u>Q4</u>	<u>OT</u>	Pts.
Team	41	107	101	115	3	367
Opponents	61	108	53	114	12	348

<u>Passing</u>	<u>Att.</u>	Cmp.	<u>Yds.</u>	<u>Cmp.%</u>	Yds./Att.	<u>TD</u>	<u>TD%</u>	<u>Int.</u>	<u>Int.%</u>	<u>Lg</u>	<u>Sack</u>	<u>Lost</u>	Rat.
C.Wentz	401	279	3074	69.6%	7.7	21	5.2%	7	1.7%	58	31	202	102.2
N.Foles	195	141	1413	72.3%	7.2	7	3.6%	4	2.1%	83t	9	47	96.0
N.Sudfeld	2	1	22	50.0%	11.0	1	50.0%	0	0.0%	22t	0	0	129.2
N.Agholor	11	1	15	100.0%	15.0	0	0.0%	0	0.0%	15	0	0	118.8
Team	599	422	4524	70.5%	7.6	29	4.8%	11	1.8%	83t	40	249	100.8
Opponents	626	417	4619	66.6%	7.4	22	3.5%	10	1.6%	75t	44	311	93.4



Λ	POS	COLLEGE	JRSY	GMS	YEARS	Bailey, Howard	T	Tennessee	20	1	1935
Abercrombie, Walter		Baylor	JRS 1	GIVI 5	1988	Bailey, Tom	В	Florida State	31	50	1971-74
,	DE	,	78, 95	29	2007-11	Bailey, Victor	WR	Missouri	82	32	1993-94
Abiamiri, Victor Absher, Dick	LB	Notre Dame	76, 95	29 8	1972	Bair, Brandon	DE	Oregon	93	21	2014-15
Acho, Emmanuel	LB	Maryland Texas	53 51	20	2013-15	Baisi, Albert	G	West Virginia	63	2	1947
	DB	Arkansas	6	0	1969	Baker, Jason	P	lowa	6	2	2002
Adams, Gary Adams, Jamar	S	Michigan	6 45	1	2010	Baker, John	Ē	North Carolina Centr		7	1962
Adams, Josh	RB	Notre Dame	33	14	2010 2018-*	Baker, Keith	WR	Texas Southern	80	8	1985
Adams, Keith	LB	Clemson	5 7	57	2002-05	Baker, Ron	G	Oklahoma State	63	123	1980-88
	G	Hawaii	61	0	1995	Baker, Sam	K	Oregon State	38	82	1964-69
Adams, Theo Agajanian, Ben	G	New Mexico	89	7	1945	Baker, Tony	В	Iowa State	38	18	1971-72
• ,		USC		6 0	1945 2015-*	Baldinger, Brian	G	Duke	62	24	1992-93
Agholor, Nelson	WR WD	Central Florida	17, 13 81	5	2013-*	Ballman, Gary	Ë	Michigan State	85	66	1967-72
Aiken, Kamar	WR	Boise State				Banas, Stephen	В	Notre Dame	NA	2	1935
Ajayi, Jay	RB		36, 26	11	2017-18	Banducci, Bruno	G	Stanford	63	19	1944-45
Ajirotutu, Seyi	WR	Fresno State	16	13	2015	Banta, Jack	В	Southern California	33	18	1941, 1944-45
Akers, David	K	Louisville	2	188	1999-2010	Barber, Shawn	LB	Richmond	56	29	2002, 06
Alexander, David	С	Tulsa	72	114	1987-94	Barbre, Allen	G/T	Missouri Southern St		44	2013-16
Alexander, D.J.	LB	Oregon State	57	12	2018	Barker, Bryan	P	Santa Clara	. 70	11	1994
Alexander, Kermit	DB	UCLA	39	21	1972-73	Barkley, Matt	QB	Southern California	2	4	2013-14
Allen, Beau	DT	Wisconsin	94	63	2014-17	Barlow, Corey	CB	Auburn	24	10	1992-94
Allen, Chuck	LB	Washington	54	12	1972	Barner, Kenjon	RB		4, 38	36	2015-16, 2017
Allen, Eric	СВ	Arizona State	21	111	1988-94	Barner, Kenjon Barnes, Antwan	DE	Florida International		36 2	2010-16, 2017
Allen, Ian	T	Purdue	79	4	2004	Barnes, Bill	В	Wake Forest	33	60	1957-61
Allen, Jackie	DB	Baylor	21	1	1972	· ·	Б FB	Tennessee State	38	23	1937-61
Allen, Kevin	T	Indiana	72	16	1985	Barnes, Larry					
Allen, Nate	S	South Florida	29	74	2010-2014	Barnes, Walter	G	LSU	74	47	1948-51
Allert, Ty	LB	Texas	58	24	1987-89	Barnett, Derek	DE	Tennessee	96	21	2017-*
Allison, Henry	G	San Diego State	65	20	1971-72	Barnett, Fred	WR	Arkansas State	86	81	1990-95
Alonso, Kiko	LB	Oregon	50	11	2015	Barnhardt, Dan	В	Centenary	NA	1	1934
Amerson, Glen	В	Texas Tech	46	14	1961	Barni, Roy	В	San Francisco	33	14	1954-55
Amundson, George	RB	Iowa State	38	6	1975	Barnum, Len	В	West Virginia Wesley		21	1940-42
Anderson, Colt	S	Montana	30	48	2010-13	Barr, Stephen	WR	Pennsylvania	83	0	1965
Anderson, Gary	K	Syracuse	1	32	1995-96	Bartholomew, Sam	В	Tennessee	27	9	1941
Andrews, Josh	G	Oregon State	68	16	2015-16	Bartlett, Doug	LB	Northern Illinois	95	10	1988
Andrews, Leroy	В	Pittsburg State	NA	0	1934	Bartley, Ephesians	LB	Florida	50	6	1992
Andrews, Shawn	T/G	Arkansas	73	50	2004-09	Bartrum, Mike	TE/LS	Marshall	88	107	2000-06
Andrews, Stacy	G/T	Mississippi	76	10	2009	Barwin, Connor		Cincinnati	98	64	2013-16
Angelo, Jim†	G	Indiana (PA)	69	1	1987	Basca, Nick	В	Villanova	47	11	1941
Antwine, Houston	DT	Southern Illinois		14	1972	Baskett, Hank	WR	New Mexico	84	50	2006-2010
Archer, Dave	QB	Iowa State	18	0	1991-92	Bassi, Dick	G	Santa Clara	35	11	1940
Armour, Justin	WR	Stanford	86	1	1997	Bassman, Herman	В	Ursinus 19, 2		8	1936
Armstrong, Calvin	T	Washington Stat	e 76	0	2005	Battaglia, Matt†	LB	Louisville	52	3	1987
Armstrong, Harvey	DT	Southern Method	dist 96	40	1982-84	Baughan, Maxie	LB	Georgia Tech	55	80	1960-65
Armstrong, Neill	Е	Oklahoma A&M	80	54	1947-51	Bauman, Alfred	T	Northwestern	73	2	1947
Arnold, Jay	В	Texas	34	40	1937-40	Bausby, De'Vante	СВ	Pittsburg State	41	6	2018
Arrington, Rick	QB	Tulsa	11	17	1970-73	Bausch, Frank	C	Kansas	55	4	1940-41
Aschbacher, Darrel	G	Oregon	50	11	1959	Bavaro, Mark	TE	Notre Dame	84	28	1993-94
Asher, Jamie	TE	Louisville	84	0	1999	Bawel, Bibbles	В		0, 81	36	1952, 1955-56
Asomugha, Nnamdi	CB	California	24	32	2011-12	Baze, Winford	В		6, 37	10	1937
Atkins, Steve	FB	Maryland	38	1	1981	Beach, Pat	TE	Washington State	83	16	1992
Auer, Howard	Τ	Michigan	24	2	1933	Beals, Shawn		Idaho State	81	13	1988
Auer, Jim†	DE	Georgia	97	1	1987	Beatty, Will	T	Connecticut	66	1	2017
Austin, Miles	WR	Monmouth	19	11	2015	Beaver, Jim	G	Florida	65	1	1962
Autry, Darnell	RB	Northwestern	26, 24	11	1998, 2000	Beckles, Ian	G	Indiana	62	25	1997-98
Avant, Jason	WR	Michigan	81	116	2006-13	Bednarik, Chuck	C/LB	Pennsylvania	60	169	1949-62
Ayers, Marvint	DE	Grambling	96	2	1987	Beisler, Randy	DE	Indiana 6	4, 80	36	1966-68
	POS	COLLEGE	JRSY	GMS	YEARS	Bell, Demetress	T	Northwestern State	77	9	2012
Babin, Jason	DE	Western Michiga		39	2009, 2011-12	Bell, Eddie	В	Pennsylvania	81	48	1955-58
Bahr, Matt	K	Penn State	11	11	1993	Bell, Joique	RB	Wayne State	24	3	2010
Bailey, David	DE	Oklahoma State	93	13	1990	Bell, Mike	RB	Arizona	26	5	2010
Bailey, Erict	TE	Kansas State	87	3	1987	Bell, Todd	LB	Ohio State 4	9, 52	20	1988-89
,,						1					

5	

Bellamy, Mike	WR	Illinois	81	6	1990	Brooks, Barrett	T	Kansas State	76	64	1995-98
Bellamy, Victor†	CB	Syracuse	39	3	1987	Brooks, Brandon	G	Miami (OH)	79	46	2016-*
Bello, B.J.	LB	Illinois State	59	3	2018	Brooks, Clifford	DB	Tennessee State	23	15	1975-76
Bendross, Jesset	WR	Alabama	85	3	1987	Brooks, Ron	CB	LSU	33	6	2016
Benn, Arrelious	WR	Illinois	17	0	2013	Brooks, Terrence	S	Florida State	29	11	2016
Bennett, Michael	DE	Texas A&M	77	16	2018	Brooks, Tony	RB	Notre Dame	39	5	1992-93
Benson, Harry	G	Western Maryland 30	1, 39	6	1935	Brookshier, Tom	В	Colorado	45, 40	76	1953, 1956-61
Berger, Mitch	Р	Colorado	17	5	1994	Broughton, Luther	TE	Furman 49,86	,88,84	31	1997, 1999-2000
Bergey, Bill	LB	Arkansas State	66	91	1974-80	Brown, Aaron	LB	Ohio State	90	7	1985
Berry, Dan	В	California	19	0	1967	Brown, Bob	T	Nebraska	76	64	1964-68
Berzinski, Willie	В	Wisconsin-LaCrosse	33	4	1956	Brown, Bryce	RB	Kansas State	34	31	2012-13
Betterson, James	RB	North Carolina	34	23	1977-78	Brown, Cedrick	CB	Washington	23	12	1987
Bielski, Dick	В	Maryland	36	60	1955-59	Brown, Davidt	LB	Miami (0H)	56	1	1987
Bieniemy, Eric	RB	Colorado	33	16	1999	Brown, Deauntae	CB	Central State (OH)	35	1	1997
Biggers, E.J.	CB	Western Michigan	38	16	2015	Brown, Fred	LB	Miami (FL)	55, 87	26	1967-69
Binotto, John	В	Duquesne	30	2	1942	Brown, Greg	DE	Kansas State	98	89	1981-86
Bishop, Blaine	SS	Ball State	24	12	2002	Brown, Jerome	DT	Miami (FL)	99	76	1987-91
Bjorklund, Robert	С	Minnesota	50	7	1941	Brown, Na	WR	North Carolina	85	42	1999-2001
Black, Michael	T/G	Sacramento State	77	1	1986	Brown, Reggie	WR	Georgia	86	72	2005-09
Blackmore, Richard	CB	Mississippi State	27	57	1979-82	Brown, Reggiet	RB	Oregon	24	3	1987
Blaine, Ed	G	Missouri	64	56	1963-66	Brown, Ronnie	RB	Auburn	34	16	2011
Blake, Jeff	QB	East Carolina	11	3	2004	Brown, Sheldon	CB	South Carolina	39, 24	128	2002-09
Bleamer, Jeff	T	Penn State	67	24	1975-76	Brown, Thomas	DE	Baylor	97	16	1980
Bleeker, Mel	В	Southern California	49	17	1944-46	Brown, Tim	В	Ball State	22	96	1960-67
Bloom, Jeremy	WR	Colorado	11	0	2006	Brown, Willie	FL	Southern California	23	7	1966
Blount, LeGarrette	RB	Oregon	29	16	2017	Brumm, Don	DE	Purdue	80	16	1970-71
Blue, Luther	WR	Iowa State	80	3	1980	Brunski, Andrew	С	Temple	62	0	1943
Blye, Ron	RB	Notre Dame	33	14	1969	Brutley, Daryon	СВ	Northern Iowa	31	1	2003
Boatswain, Harry	G/T	New Haven	69	13	1995, 1997	Bryant, Bill	СВ	Grambling	25	3	1978
Boedeker, William	В	DePaul	21	10	1950	Brzezinski, Doug	G	Boston College	74	64	1999-2002
Bogren, Vince	Ε	New Mexico	73	0	1944	Buckhalter, Correll	RB	Nebraska	28	74	2001-08
Bolden, Gary†	DT	SW Oklahoma State	65	2	1987	Buckley, Eldra	RB	Tennessee-Chattan	ooga34	32	2009-10
Boniol, Chris	K	Louisiana Tech	18	32	1997-98	Budd, Frank	Е	Villanova	20	13	1962
Booker, Lorenzo	RB	Florida State	25	10	2008	Bukant, Joe	В	Washington-St. Lou	iis 36	33	1938-40
Booty, John	DB	TCU	42	29	1991-92	Bulaich, Norm	RB	TCU	36	25	1973-74
Boryla, Mike	QB	Stanford	10	22	1974-76	Bull, Ron	В	Baylor	47	13	1971
Bostic, James	RB	Auburn	27	11	1998-99	Bunkley, Brodrick	DT	Florida State	78, 97	76	2006-10
Bostic, Jason	СВ	Georgia Tech	32	17	1999-2000	Bunting, John	LB	North Carolina	95	132	1972-82
Bouggess, Lee	В	Louisville	46	32	1970-73	Burgess, Derrick	LB/DE	Mississippi 59,	56, 73	30	2001-04, 2010
Bouie, Kevin	RB	Mississippi State 35	i, 33	0	1995-96	Burk, Adrian	В	Baylor	10	70	1951-56
Bova, Tony	Ε	St. Francis	85	10	1943	Burke, Mark	DB	West Virginia	29	1	1976
Bowman, Kevin†	WR	San Jose State	83	3	1987	Burks, Dialleo	WR	Eastern Kentucky42	2, 89, 86	0	1996
Boykin, Brandon	СВ	Georgia	22	48	2012-14	Burnette, Tom	В	North Carolina	19	8	1938
Boykin, Deral	S	Louisville	25	10	1996	Burnham, Lem	DE	U.S. International	67	45	1977-80
Bradford, Sam	QB	Oklahoma	7	14	2015	Burnine, Hank	Е	Missouri	84	14	1956-57
Bradham, Nigel	LB	Florida State	53	46	2016-*	Burroughs, Don	В	Colorado State	45	64	1960-64
Bradley, Bill	FS	Texas	28	110	1969-76	Burton, Trey	TE	Florida	47,88	61	2014-17
Bradley, Carlost	LB	Wake Forest	59	3	1987	Bushby, Thomas	В	Kansas State	45	2	1935
Bradley, Harold	G	lowa	65	12	1958	Buss, Art	T	Michigan State	45, 12	23	1936-37
Bradley, Stewart	LB	Nebraska	55	44	2007-10	Butler, Bob	G	Kentucky	53	3	1962
Brady, Rickey	TE	Oklahoma	87	0	1995	Butler, John	В	Tennessee	27	17	1943, 1945
Braman, Bryan	LB	West Texas A&M	56	51	2014-16, 17	Byars, Keith	RB	Ohio State	42, 41	105	1986-92
Bredice, John	Ε	Boston University	89	12	1956	Byrne, Bill	G	Boston College	66	12	1963
Brennan, Leo	T	Holy Cross	70	11	1942		POS		RSY	GMS	YEARS
Brewer, Jack	S	Minnesota	42	6	2005	Cabrelli, Larry	E	Colgate	84	61	1941-47
Brewer, John	В	Louisville	36	18	1952-53	Caesar, Ivan	LB	Boston College	53	0	1993
Brian, William	T	Gonzaga	31	20	1935-36	Caffey, Lee Roy	LB	Texas A&M	52	14	1963
Bridges, Jeremy	T/G	Southern Mississippi	74	0	2003	Cagle, Jim	DT	Georgia	78	14	1974
Brister, Bubby	QB	Northeast Louisiana	6	17	1993-94	Cahill, Dave	DT	Northern Arizona	58	14	1966
Britt, Rankin	Ε	Texas A&M	18	1	1939	Caldwell, Mike	LB	Middle Tennessee S		62	1998-2001
Brodnicki, Chuck	Τ	Temple	30	0	1934	Calhoun, Don	RB	Kansas State	30	1	1982
		•				,					



Clark, Willie Clarke, Adrien Clarke, Ken Clayton, Don Clayton, Keenan Clement, Corey	DT T LB RB	Syracuse No College Oklahoma Wisconsin	71 NA 57 30	148 0 21 27	1978-87 1936 2010-11 2017-*	Curry, Vinny Curtis, Kevin Curtis, Scott	WR LB POS	Utah State New Hampshire	80 91 JRSY	28 16 GMS	2007-09 1988 YEARS
Clarke, Adrien Clarke, Ken Clayton, Don	DT T	No College	NA	0	1936	Curtis, Kevin	WR	Utah State	80	28	2007-09
Clarke, Adrien Clarke, Ken	DT										
Clarke, Adrien		Cyracusa	71	1/0	1070 07			mat Stall			
	G	Ohio State	61	13	2004-05	Curcio, Mike	LB De	Temple Marshall	57 75	21	1981-82 2012-17
OI I. \\\\\\\\\\\\\\\\\\\\\\\\\\\\\\	CB G	Notre Dame	25 41	16 12	1997	Cuppoletti, Bree	G L D	Oregon	37 57	10	1939-40
Clark, Mike	K/E	Texas A&M	84	14	1963	Cunningham, Randall		UNLV	12	122	1985-95
Clark, Jeremy	DT	Alabama	63	1	2010	Cunningham, Dick	LB	Arkansas	51	9	1973
Clark, Algy	В	Ohio State	28	3	1934	Cunningham, B.J.	WR	Michigan State	89 E1	2	2013
Clark, Al	СВ	Eastern Michigan	21	14	1976	Cumby, Georget	LB	Kentucky	91	1	1987
Cifelli, Gus	T	Notre Dame	77	7	1954	Cullars, Willie	DE	Kansas State	75 01	13	1974
Chuy, Don	G	Clemson	66	8	1969	Culbreath, Jim	FB	Oklahoma	32	2	1980
Chung, Patrick	S	Oregon	23	12	2013	Cuba, Paul	T	Pittsburgh	23, 21	29	1933-35
Christensen, Jeff	QB	Eastern Illinois	11	0	1984-85	Crutchfield, Darrel	СВ	Clemson	29	4	2001
Chesson, Wes	WR	Duke	21	14	1973-74	Crowe, Larry	RB	Texas Southern	47	1	1972
Chesley, Al	LB	Pittsburgh	59	52	1979-82	Cross, Irv	DB	Northwestern	27	83	1961-65, 1969
Cherundolo, Chuck	C	Penn State	21	11	1940	Cronin, Bill	E	Boston College	87	2	1965
Cherry, Je'Rod	S	California	25	13	2000	Crews, Terry	LB	Western Michigan	54	0	1996
Cheek, Louis	T	Texas A&M	75	1	1990	Creswell, Smiley	DE	Michigan State	92	3	1985
Chapura, Dick	DT	Missouri	97	7	1990	Creech, Bob	LB	TCU	58	16	1971-72
Chaney, Jamar	LB	Mississippi State 4	9, 51	44	2010-12	Crawford, Charles	RB	Oklahoma State	45	18	1986-87
Chalenski, Mike	DE	UCLA	71	24	1993-95	Crafts, Jerry	T/G	Louisville	73, 66	16	1997-98
Ceppetelli, Gene	С	Villanova	54	21	1968-69	Craft, Russ	CB/HB	Alabama	33	100	1946-53
Cemore, Tony	G	Creighton	61	10	1941	Crabb, Claude	В	Colorado	23	23	1964-65
Celek, Brent	TE	Cincinnati	87	175	2007-17	Cox, Fletcher		Mississippi State	91	109	2012-*
Caver, Quinton	LB	Arkansas	55	16	2001-2002	Cowhig, Jerry	В	Notre Dame	36	11	1951
Cavanaugh, Matt	QB	Pittsburgh	6	27	1986-89	Cowher, Bill	LB	North Carolina Sta		20	1983-84
Catlin, Tom	LB	Oklahoma	63	12	1959	Couplin, Jerome	S	William & Mary	21	8	2014-15
Caterbone, Tom†	СВ	Franklin & Marshall	49	2	1987	Cothren, Paige	В	Mississippi	45	7	1959
Castiglia, Jim	В	Georgetown	31	23	1941, 1945-46	Coston, Zed	C	Texas A&M	23	1	1939
Cassady, Howard	В	Ohio State	41	5	1962	Cortez, Jose	K	Oregon State	6	4	2005
Casey, James	TE	Rice	85	31	2013-14	Cornish, Frank	C	UCLA	68	2	1995
Case, Pete	G	Georgia	67	40	1962-64	Copeland, Russell	WR	Memphis State	86	11	1997-98
Carter, Joe	E		10	7 78	1933-40	Cooper, Richard	WR	Florida	14	88	2010-15
Carter, Ons Carter, DeAndre	WR	Sacramento State	16	7	2018	Cooper, Louis Cooper, Richard	T	Tennessee	52 77	31	1993
Carson, Carlos Carter, Cris	WR	Ohio State	80	6 41	1989	Cooper, Evan Cooper, Louis	LB LB	Western Carolina	52	60 11	1984-87
Carroll, Terrence	S WR	Oregon State LSU	33 87	6	1989			Maryland Michigan	21	60	1984-87
Carroll, Nolan	CB S	,	23, 22 33	43 0	2014-16 2001	Cook, Rashard Cooke, Ed	S E	Southern Californi	a 42 86	47 7	1999-2002 1958
Carrioccio, Russ	G	Virginia	64	7	1955	Cook, Leon	T	Northwestern	72	2	1942
Carr, Jim	В	Charleston	21	63	1959-63	Conwell, Joe	T	North Carolina	79	28	1986-87
Carr, Earl	RB	Florida	32	1	1979	Conti, Enio	G	Bucknell	51	40	1941-45
Carpenter, Rob	WR	Syracuse	81	16	1995	Considine, Sean	S	lowa	37	46	2005-08
Carpe, Joe	T	Millikin	NA	2	1933	Conner, Darion	DE	Jackson State	93	21	1996-97
Carollo, Joe	T	Notre Dame	76	28	1969-70	Conlin, Ray†	DT	Ohio State	91	1	1987
Carmichael, Harold	WR	Southern	17	180	1971-83	Conjar, Larry	В	Notre Dame	25	14	1968
Carmichael, Roc	СВ	Virginia Tech	21	13	2013-14	Concannon, Jack	QB	Boston College	3	18	1964-66
Canale, Rocco	G	Boston College	73	17	1943-45	Combs, Bill	Е	Purdue	82	10	1942
Campion, T.J.	T	Southeastern Louisiana		5	1947	Colman, Wayne	DB	Temple	49	19	1968-69
Campfield, Billy	RB	Kansas	37	69	1978-82	Collie, Bruce	G	Texas-Arlington	69	17	1990-91
Campbell, Tommy	DB	Iowa State	37	14	1976	Coleman, Marco	DE	Georgia Tech	93	13	2003
Campbell, Stan	G	Iowa State	64	37	1959-61	Coleman, Kurt	S	Ohio State	42	59	2010-13
Campbell, Marion	T	Georgia	78	71	1956-61	Coleman, Al	DB	Tennessee State	8	26	1972-73
Campbell, Glenn	E	Emporia State	29	1	1935	Cole, Trent		Cincinnati	58	155	2005-14
Calvin, Jorrick	СВ	Troy	38	12	2010	Cole, Nick	C	New Mexico State	59	77	2006-10
	DT		57, 77	47	1969-72	Cole, John	В	St. Joseph's	37	18	1938-40
Calicchio, Lonny Calloway, Ernie	K	Mississippi	17	2	1997	Colavito, Rocky	LB	Wake Forest	58	4	1975



Darby, Ronald	СВ	Florida State 41,	21	17	2017-*	Doyle, Ted	Т	Nebraska	72	10	1943
Darilek, Trey	T/G	,	66	18	2004-05	Drake, Joe	DT	Arizona	99	16	1985
Darling, James	LB		57	59	1997-2000	Drake, Troy	T	Indiana	75	21	1995-97
Darwin, Matt	С	J	78	61	1986-90	Drummond, Robert		Syracuse	36	36	1989-91
Davis, Al	В		43	14	1971-72	Duckworth, Bobby	WR	Arkansas	80	4	1986
	Б Т	Tennessee 77,		78	1991-95		В	Arkansas	28	10	1963
Davis, Antone	-					Dudley, Paul					
Davis, Bob	В		27	10	1942	Dumbauld, John	DE	Kentucky	93	7 1	1987-88
Davis, Jason	FB		42	0	2006	Duncan, Rick	K	Eastern Montana	32		1968
Davis, Norm	G	J	64	14	1970	Dunek, Ken	TE	Memphis State	86	2	1980
Davis, Pernell	DT	Alabama-Birmingham		2	1999-2000	Dunlap, King	Ţ	Auburn	65	52	2008-12
Davis, Stan	WB	ı	81	8	1973	Dunn, Jason	TE	Eastern Kentucky		41	1996-98
Davis, Sylvester	В		16	7	1933	Dunstan, Bill	DT	Utah State	61	56	1973-76
Davis, Tanard	СВ		41	0	2007	Durko, John	E	Albright	88	6	1944
Davis, Vern	DB	J	16	3	1971	E	POS		JRSY	GMS	YEARS
Dawkins, Brian	FS		20	183	1996-2008	Eckel, Kyle	FB	Navy	32	5	2008
Dawson, Dale	K	Eastern Kentucky	4	1	1988	Edwards, Anthony	WR	New Mexico High		14	1989-90
Dean, Ted	В		35	42	1960-63	Edwards, Herman	DB	San Diego State	46	135	1977-85
DeLine, Steve	K	Colorado State	2	3	1989	Edwards, Trent	QB	Stanford	11	1	2012
Dellenbach, Jeff	G/C		66	16	1999	Ehlers, Tom	LB	Kentucky	59	42	1975-77
DeLucca, Jerry	T	Middle Tennessee St.		12	1959	Eibner, John	T	Kentucky	76, 77	30	1941-42, '46
Demas, George	G	Washington & Jefferson	27	0	1933	Eiden, Ed	В	Scranton	71	0	1944
Demps, Quintin	FS	Texas-El Paso	39	25	2008-09	Elewonibi, Moe	Τ	BYU	65	6	1995
Dempsey, Jack	T		27	4	1934, 1937	Ellerbe, Dannell	LB	Georgia	57	3	2017
Dempsey, Tom	K	Palomar Junior College	19	47	1971-74	Elliott, Jake	K	Memphis	4	31	2017-*
Dennard, Mark	С	Texas A&M	65	32	1984-85	Ellis, Drew	T	TCU	35	22	1938-40
Dent, Richard	DE	Tennessee State	95	15	1997	Ellis, Ray	S	Ohio State	24	73	1981-85
DeSantis, Dan	В	Niagara	49	11	1941	Ellstrom, Swede	В	Oklahoma	10	8	1934
Detmer, Koy	QB	Colorado	10	103	1997-06	Elston, Trae	S	Mississippi	35	1	2017
Detmer, Ty	QB	BYU	14	21	1996-97	Emanuel, Charles	S	West Virginia	47	5	1997
DeVan, Kyle	G	Oregon State	68	5	2011	Emelianchik, Pete	Е	Richmond	39	0	1967
DeVaughn, Dennis	DB	Bishop	25	13	1982-83	Emmons, Carlos	LB	Arkansas State	51	60	2000-03
Dial, Alan	DB	UCLA	24	1	1989	Emmons, Franklin	В	Oregon	44	11	1940
Dial, Benjy	В	Eastern New Mexico	4	1	1967	Ena, Justin	LB	BYU	50, 95	31	2002-03, '05
Diaz-Infante, David	G	San Jose State	63	15	1999	Engles, Rick	Р	Tulsa	13	6	1978
Dickerson, Kori	TE	Southern California	86	2	2003	Enke, Fred	В	Arizona	17	9	1952
DiFlippo, Dave	G	Villanova 26,	69	5	1941	Ephraim, Alonzo	С	Alabama	50	30	2003-04
Dimmick, Tom	T	Houston	65	12	1956	Erdlitz, Richard	В	Northwestern	11, 30	17	1942, 1945
Dimry, Charles	CB	UNLV	38	15	1997	Ertz, Zach	TE	Stanford	86	91	2013-*
Dingle, Nate	LB	Cincinnati	55	6	1995	Estes, Larry	DE	Alcorn A&M	81	7	1972
DiRenzo, Danny	Р	No College	82	0	1948	Evans, Byron	LB	Arizona	56	113	1987-94
Dirks, Mike	G	Wyoming	62	43	1968-71	Evans, Donald	DE	Winston-Salem S		5	1988
Disend, Leo	Τ		73	0	1943	Evans, Mike	C	Boston College	59	73	1968-73
Ditka, Mike	Е	Pittsburgh 89,	98	20	1967-68	Evans, Randall	СВ	Kansas State	41	1	2015
Dixon, Al	TE	•	86	10	1983	Everett, Eric	CB	Texas Tech	42	32	1988-89
Dixon, Antonio	DT	Miami (FL) 64,		36	2009-12	Everett, Major	FB	Mississippi Colleg		47	1983-85
Dixon, Floyd	WR		84	7	1992	Everitt, Steve	C	Michigan	61	45	1997-99
Dixon, Ronnie	DT	•	90	32	1995-96	F	POS		JRSY	GMS	YEARS
Dixon, Zachary	RB		25	5	1980	Fagioli, Carl	G	No College	77		1944
Dobbins, Herb	T	•	67	3	1974	Farmer, Ray	LB	Duke	55	2 32	1996-98
Dogins, Kevin	G/C	Texas A&M-Kingsville		0	2003					32 43	
Dorenbos, Jon	LS	•	46	162	2006-16	Farragut, Ken	C	Mississippi	53		1951-54
Dorow, Al	В		10	6	1957	Fazio, Ront	TE	Maryland	87	1	1987
Dorsey, Dean	K	Toronto	2	3	1988	Feagles, Jeff	Р	Miami (FL)	5	64	1990-93
Doss, Noble	В		45	20	1947-48	Feather, Tiny	B 0/0	Kansas State	NA /7	0	1933
	WR			52		Feehery, Gerry	C/G	Syracuse	67	41	1983-87
Douglas, Dameane			82 53		1999-2002	Feeley, A.J.	QB	Oregon	14	12	2001-03, 06-08
Douglas, Hugh			53	82 12	1998-2002, 04	Felber, Nip	E	North Dakota	32	1	1933
Douglas, Merrill	В		33	13	1962	Feller, Happy	K	Texas	1	9	1971
Douglas, Otis	T	,	71	30	1946-49	Fencl, Dick	E	Northwestern	29	5	1933
Douglas, Rasul	CB	•	32	30	2017-*	Ferko, Fritz	G	West Chester	11, 19	12	1937-38
Dow, Woody	В		14	30	1938-40	Ferrante, Jack	E	No College	83, 87	81	1941, 1944-50
Dowda, Harry	В	Wake Forest	44	24	1954-55	Ferrara, Frank	DE	Rhode Island	75	0	2003

5	

Ferris, Neil	В	Loyola (CA)	27	8	1952	George, Ed	T	Wake Forest	64	44	1976-78
Fiedler, Bill	G	Pennsylvania	38	1	1938	George, Raymond	T	Southern California	23, 42	2	1940
Fiedler, Jay	QB	Dartmouth	11	0	1994-95	Gerber, Woody	G	Alabama	62	16	1941-42
Field, Richard	G	No College	NA	0	1939-40	Gerhard, Christ	FS	East Stroudsburg	46	3	1987
Finn, Mike	T	Arkansas-Pine B	luff 79	0	1994	Gerhart, Tom	DB	Ohio University	25	1	1992
Finneran, Brian	WR	Villanova	86	3	1999	Gerry, Nathan	LB	Nebraska	47	23	2017-*
Fitzgerald, Mickey	FB	Virginia Tech	38	1	1981	Gersbach, Carl	LB	West Chester	69	6	1970
Fitzkee, Scott	WR	Penn State	81	22	1979-80	Ghecas, Lou	В	Georgetown	11	8	1941
Flanigan, Jim	DT	Notre Dame	79	6	2003	Giammona, Louie	RB	Utah State	33	55	1978-82
Fletcher, Bradley	CB	lowa	24	28	2013-14	Giancanelli, Hal	В	Loyola (CA)	27	41	1953-56
Flores, Mike	DT	Louisville	95, 96	50	1991-94	Giannelli, Mario	G	Boston College	64	44	1948-51
Floyd, Eric	G	Auburn	61	19	1992-93	Gibbs, Pat	DB	Lamar	45	2	1972
Fogle, DeShawn	LB	Kansas State	54, 52	5	1997	Gibron, Abe	G	Purdue	64	14	1956-57
Fokou, Moise	LB	Maryland	53	43	2009-11	Gibson, Brandon	WR	Washington State	19	1	2009
Foles, Nick	QB	Arizona	9	40	2012-14, 17-18	Gibson, Mike	G	California	61	0	2008
Folsom, Steve	TE	Utah	86	3	1981	Gibson, Shelton	WR	West Virginia	18	20	2017-*
Fontenot, Chris	TE	McNeese State	85	5	1998	Giddens, Frank	T	New Mexico	79	25	1981-82
Ford, Carl	WR	Toledo	19	0	2005	Giddens, Wimpy	T	Louisiana Tech	26	9	1938
Ford, Charles	DB	Houston	32	6	1974	Gilbert, Lewis	TE	Florida	86	3	1980
Ford, Fredric	CB	Mississippi Valley	y St. 46	0	1997	Giles, Jimmie	TE	Alcorn State	83	40	1987-89
Foules, Elbert	CB	Alcorn State	29	73	1983-87	Gill, Roger	В	Texas Tech	32	25	1964-65
Fox, Dustin	CB	Ohio State	25	1	2006	Gilmore, Jim	T	Ohio State	75	2	1986
Fox, Terry	В	Miami (FL)	36	13	1941, 1945	Gilyard, Mardy	WR	Cincinnati	19	6	2012
Frahm, Dick	В	Nebraska	NA	1	1935	Ginney, Jerry	G	Santa Clara	31	1	1940
Fraley, Hank	C/G	Robert Morris	63	72	2000-05	Glass, Glenn	В	Tennessee	49	25	1964-65
France, Todd	K	Toledo	3	3	2005	Gloden, Fred	В	Tulane	37	6	1941
Frank, Joseph	T	Georgetown	61,70	14	1941, 1943	Glover, Rich	DT	Nebraska	69	14	1975
Franklin, Cleveland	RB	Baylor	30	30	1977-78	Gocong, Chris	LB	Cal Poly San Luis Obi	ispo 57	47	2006-09
Franklin, Tony	K	Texas A&M	1	73	1979-83	Goebel, Brad	QB	Baylor	. 8	5	1991
Franks, Dennis	С	Michigan	53	44	1976-78	Goedert, Dallas	TE	South Dakota State	88	16	2018-*
Frazier, Derrick	CB	Texas A&M	23	19	1993-95	Golden, Tim	LB	Florida	91	2	1985
Freeman, Antonio	WR	Virginia Tech	86	16	2002	Goldston, Ralph	В	Youngstown State	22	27	1952, 1954-55
Freeman, Bob	В	Auburn	41	26	1960-61	Golic, Mike	DT	Notre Dame	90	82	1987-92
Frey, Glenn	В	Temple	32	18	1936-37	Gollomb, Rudy	G	Carroll (WI)	14	4	1936
Friedlund, Bob	Ε	Michigan State	85	2	1946	Gonya, Robert	T	Northwestern	27	11	1933-34
Friedman, Bob	G	Washington	72	10	1944	Goode, John	TE	Youngstown State	87	14	1985
Fritts, George	T	Clemson	71	10	1945	Goode, Najee	LB	West Virginia	53, 52	60	2013-17
Fritz, Ralph	G	Michigan	63	10	1941	Goode, Rob	В	Texas A&M	38	8	1955
Fritzsche, Jim	T/G	Purdue	72	15	1983	Goodwin, Marvin	FS	UCLA	22	0	1994
Frizzell, William	S	North Carolina Co	entral 33	86	1986-90,92-93	Goodwin, Ron	Ε	Baylor	31, 81	56	1963-68
Fryar, Irving	WR	Nebraska	80	48	1996-98	Gordon, Dillon	G	LSÚ	69	1	2016
Fuller, Frank	T	Kentucky	72	5	1963	Gordon, Lamar	RB	North Dakota St.	25	14	2005
Fuller, James	S	Portland State	22	13	1996	Gorecki, Chuck†	LB	Boston College	51	3	1987
Fuller, William	DE	North Carolina	95	46	1994-96	Gossage, Gene	Ε	Northwestern	79	40	1960-62
Furio, Dominic	С	UNLV	75	0	2004	Gouveia, Kurt	LB	BYU	54	16	1995
G	POS	COLLEGE	JRSY	GMS	YEARS	Graf, Kevin	OL	USC	77	0	2014
Gabbard, Steve	T	Florida State	67	0	1989	Graham, Brandon	DE/LB	Michigan	54, 55	127	2010-*
Gabriel, Roman	В	North Carolina St	t. 5, 18	53	1973-77	Graham, Corey	S	New Hampshire	24	27	2017-18
Gaither, Omar	LB	Tennessee	96	67	2006-10	Graham, Dave	T	Virginia	78	83	1963-69
Gambold, Bob	В	Washington State	e 14	3	1953	Graham, Jeff	WR	Ohio State	81	15	1998
Gaona, Bob	T	Wake Forest	64	12	1957	Graham, Lyle	С	Richmond	51	11	1941
Garcia, Jeff	QB	San Jose State	7, 9	9	2006, 2009	Graham, Nick	CB	Tulsa	35	15	2007
Gardner, Andrew	T	Georgia Tech	66	19	2014-15	Graham, Tom	G	Temple	NA	2	1935
Gardner, Barry	LB	Northwestern	52	64	1999-2002	Grant, Bud	Е	Minnesota	86	24	1951-52
Garner, Charlie	RB	Tennessee	25, 30	66	1994-98	Grant, Otist	WR	Michigan State	81	3	1987
Garrity, Gregg	WR	Penn State	86	58	1984-89	Grasmanis, Paul	DT	Notre Dame	96	54	2000-05
Gary, Russell	DB	Nebraska	24, 38	6	1986	Gratz, Dwayne	СВ	Connecticut	36	0	2016
Gasperson, Michael	WR	San Diego	19	1	2007	Graves, Ray	С	Tennessee	51, 52	28	1942-43, 46
Gauer, Charles	E	Colgate	32, 85	23	1943-45	Gray, Cecil	G/DT	North Carolina	71	14	1990-91
Gay, Blenda	DE	Fayetteville State		28	1975-76	Gray, Jim	В	Toledo	28	3	1967
Geathers, Clifton	DE	South Carolina	90	16	2013	Gray, Mel		Purdue	28	3	1997
,	-			-		Green, Donnie	Т	Purdue	74	10	1977

5	

Green, Jamaal	DE	Miami (FL)	65	8	2003-04	Harris, Leroy	FB	Arkansas State	20	37	1979-82
Green, John	Ε	Tulsa	89	44	1947-51	Harris, Macho	S	Virginia Tech	35	15	2009
Green, Roy	WR	Henderson State	81	22	1991-92	Harris, Richard	DE	Grambling	84	39	1971-73
Green-Beckham, Dorial	WR	Oklahoma	18	15	2016	Harris, Rod	WR	Texas A&M	80	20	1990-91
Gregg, Kelly	DT	Oklahoma	94	3	1999-2000	Harris, Tim	DE	Memphis State	97	4	1993
Gregory, Ken	Е	Whittier	80	2	1962	Harrison, Bob	LB	Oklahoma	42	22	1962-63
Griffin, Don	CB	Middle Tennessee	St. 28	16	1996	Harrison, Dennis	DE	Vanderbilt	68	97	1978-84
Griffin, Jeff†	CB	Utah	45	2	1987	Harrison, Granville	Ε	Mississippi State	80	1	1941
Griggs, Anthony	LB	Ohio State	58	57	1982-85	Harrison, Jerome	RB	Washington State	33	8	2010
Grooms, Eloist	DE	Tennessee Tech	98	3	1987	Harrison, Tyreo	LB	Notre Dame	54, 55	14	2002-03
Gros, Earl	В	LSU	34	41	1964-66	Hart, Clinton	S	Central Florida CC	33	16	2003-04
Grossman, Burt	DE	Pittsburgh	69	14	1994	Hart, Dick	G	No College	71	56	1967-71
Grugier-Hill, Kamu	LB	Eastern Illinois	54	44	2016-*	Hart, Taylor	DL/OL	Oregon	97,77	14	2014-16, 17
Grymes, Aaron	CB	ldaho	38	1	2016	Hartman, Fred	T	Rice	73	12	1948
Gudd, Leonard	Ε	Temple	NA	1	1934	Harvey, Richard	DB	Jackson State	41	4	1970
Gude, Henry	G	Vanderbilt	73	2	1946	Haskins, Jon	LB	Stanford	52	0	1998
Guglielmi, Ralph	QB	Notre Dame	17	4	1963	Hasselbeck, Tim	QB	Boston College	11	2	2002
Guillory, Tony	LB	Lamar	61	12	1969	Hauck, Tim	SS	Montana	45	48	1999-2002
Gunn, Mark	DL	Pittsburgh	96	15	1995-96	Havili, Stanley	FB	Southern California	a 39	15	2012
Gunnels, Riley	Τ	Georgia	74	63	1960-64	Hawkins, Ben	FL	Arizona State	18	102	1966-73
	POS	COLLEGE	JRSY	GMS	YEARS	Hawkins, Josh	CB	East Carolina	48	1	2018-*
Hackney, Elmer	В	Kansas State	20	8	1940-41	Hawkinson, Tanner	G/T	Kansas	79	0	2015
Haddix, Michael	FB	Mississippi State	26	88	1983-88	Hayden, Aaron	RB	Tennessee	33	1	1998
Haden, Nick	G	Penn State	62	8	1986	Hayden, Ken	С	Arkansas	50	9	1942
Hager, Britt	LB	Texas	54	90	1989-94	Hayes, Ed	DB	Morgan State	47	4	1970
Hairston, Carl	DE	Maryland Eastern		116	1976-83	Hayes, Joe	WR/KR	Central Oklahoma	80	12	1984
Hajek, Chuck	С	Northwestern	8	11	1934	Haymond, Alvin	В	Southern	30	11	1968
Hall, Andy	QB	Delaware	9	0	2005	Heath, Jo Jo	DB	Pittsburgh	29	15	1981
Hall, Chad	WR	Air Force	16	15	2010-11	Hebron, Vaughn	RB	Virginia Tech	45, 20	32	1993-95
Hall, Daeshon	DE	Texas A&M	74	3	2018-*	Heck, Ralph	LB	Colorado	43	40	1963-65
Hall, Deiondre'	S	Northern Iowa	36	13	2018-*	Hector, Bruce	DT	South Florida	98	8	2018-*
Hall, Irv	В	Brown	32	8	1942	Hegamin, George	G/T	North Carolina Sta	te 69	16	1998
Hall, Rhett	DT	California	97	35	1995-98	Heller, Ron	T	Penn State	73	75	1988-92
Hallstrom, Ron	G	lowa	65	12	1993	Henderson, Jerome	CB	Clemson	26	15	1995
Halverson, Bill	T	Oregon State	75	8	1942	Henderson, Zac	S	Oklahoma	24	12	1980
Halverson, Dean	LB	Washington	56	32	1973-76	Hendrickson, Steve	LB	California	48	3	1995
Hamilton, Justin	DT	Louisiana-Lafayet		3	2017	Henery, Alex	K	Nebraska	6	48	2011-13
Hamilton, Ray	E	Arkansas	18, 42	0	1940	Henry, Chas	Р	Florida	8	19	2011-12
Hamilton, Skip†	DT	Southern	99	1	1987	Henry, Maurice	LB	Kansas State	53	7	1990
Hamiter, Uhuru	DE	Delaware State	91	8	2000-2001	Henry, Wally	WR	UCLA	89	56	1977-82
Hamner, Thomas	RB	Minnesota	33	0	2000	Henson, Gary	Е	Colorado	80	11	1963
Hampton, Dave	RB	Wyoming	34	8	1976	Herremans, Todd	G/T	Saginaw Valley Sta	te 79	127	2005-2014
Hampton, William	СВ	Murray State	41	13	2001	Herrod, Jeff	LB	Mississippi	54	10	1997
Hankton, Karl	WR	Trinity (IL)	82	10	1998	Hershey, Kirk	Е	Cornell	80	6	1941
Hansen, Roscoe	T	North Carolina	73	9	1951	Hertel, Rob	QB	Southern California	a 16	0	1980
Hanson, Homer	Ċ	Kansas State	NA	2	1935	Hester, Treyvon	DT	Toledo	90	12	2018-*
Hanson, Joselio	СВ		45,22,21	91	2006-11	Hewitt, Bill	Е	Michigan	56, 82	38	1936-39, 43
Hanson, Swede	В	Temple	14, 42	45	1933-37	Hicks, Artis	G/T	Memphis	77	38	2002-05
Harbor, Clay	TE	Missouri State	82	39	2010-12	Hicks, Jordan	LB	Texas	58	43	2015-18
Harding, Gregt	DB	Nicholls	28	1	1987	Higgins, Tom	T	North Carolina	71	17	1954-55
Harding, Roger	С	California	72	6	1947	Higgs, Mark	RB	Kentucky	22	15	1989
Hardy, Andre	RB	St. Mary's (CA)	47	6	1984	Hill, Fred	E	Southern California		83	1965-71
Hargrove, Marvin	WR	Richmond	80	7	1990	Hill, King	В	Rice	10	71	1961-68
Harmon, Andy	DT	Kent State	91	86	1991-97	Hill, P.J.	RB	Wisconsin	32	0	2009
Harper, Maurice	С	Austin	10	40	1937-40	Hinkle, Jack	В	Syracuse	43	37	1941-47
Harrington, Perry	RB	Jackson State	35	42	1980-83	Hix, Billy	E	Arkansas	85	11	1950
Harris, Al	LB	Arizona State	95	32	1989-90	Hoage, Terry	S	Georgia	34	65	1986-90
Harris, Al	СВ	Texas A&M-Kings		80	1998-2002	Hoague, Joe	В	Colgate	13, 36	0	1943
Harris, Antoine	S	Louisville	41	0	2010	Hobbs, Bill	LB	Texas A&M	56	37	1969-71
Harris, Jim	В	Oklahoma	20	12	1957	Hobbs, Ellis	CB	Iowa State	31	16	2009-10
Harris, Jon	DE	Virginia	90	24	1997-98	Hodges, Reggie	Р	Ball State	3	3	2005
1101113, JUII	υL	vii yiilia	70	24	1///-/0	Hogan, Mike	FB	Tennessee-Chattano		41	1976-78, 80
						riogari, mine	ם י	. Simessee Offactallo	. uga 00,00	+ 1	1770 70,00



Holozon, William T										
Holly, Bellow De					1937					1966
Helmes, Laster GB Auckson State 73 64 1973 94 James, Ronard P 98 RN New Moore State 73 1972 75 Hooke, Alvino WR Call State-Northridge 80 30 1982 94 James, Ronard P 97 RN New Moore State 73 30 1982 94 Horker, Mey WR Artono State 85 30 1982 94 James, Ronard P 97 RN New Moore State 73 30 1982 94 Horper, Mey F 9 Long Beech State 63 30 1982 94 James, Ronard P 97 T Washington 64 1975 Horrar, Mike F 9 Long Beech State 64 11 1982 James, Ronard P 97 55 Temple 26 10 1975 Horrar, Mike G	•					,	,			
Hood, Redwink Care Auburn Care Section James, Millam James, Millam Lephysia, Was Arizona Slate Si 30 1981 James, Millam T Washington 44 11 1972 James, Millam T Washington 44 11 1973 James, Millam T Washington 44 11 1974 James, Millam T Washington 44 11 1974 James, Millam T Washington 44 11 1974 James, Millam T Washington 44 11 1974 James, Millam T Washington 45 11 1974 James, Millam Mi	•									
Hooke, Albrin WR Cal State-Northroleg 80 31 1981 James, William T Washington 41 1975 1949-55 Hopkins, Was FS Southern Methodists 48 137 1983-33 James, Lening T Washington 43 1949-55 Hopkins, Was FS Southern Methodists 48 137 1983-33 James, Lening T T T T T T T T T		-				-				
Hoover, Met						,				
Hopping Wes FS Southern Methodist 48 37 1983-93 Jarrett, Jaignes 51 Femple 78 81 1942-55			•							
Horar, Mike							-			
Hord, Rody G Duke	•									
Hern, Marty			3							
Horrett, Bill G										
Hoss_Clark	,		J			•				
Howard, Bot			-							
Howard, Darro DE Kansa State Q3 Z8 1979-79 Jefferson, William DE Kansa State Q9 G4 Z004-09 Jefferson, William T Q7 Q207-*			-				•			
Howert, Darren DE Kansas State 90 6.6 2006-09 Jeffery, Alshom WR Foundary 77 25 2017-7	,									
Howell, Lane			-							
Hoyen, Lynn						• /				
Hoyling, Bobby QB	,	-	J			•				
Hrabert, Dick Texas Case Section Case Case Section Case Case Section Case Case Section Case Case Case Section Case Cas							3			
Hudson, Bob B Clemson 42, 88 59 1958 Jenkins, Malcolm S Ohio State 27 80 2016							-			
Hudson, John B			,							
Hudson, John G										
Huff, Jash WR										
Hughes, Chuck FL Texas - EL Paso 13 22 1967-69 Johnson, Albert B Kentucky 44 7 1942										
Hughes, Chuck FL Texas-El Paso 13 22 1967-69 Johansson, Ove K Abilene Christian 10 2 1972 Hughes, William C Texas 15,29 40 1937-40 Johanson, Albert B Kentucky 44 7 1942 Hugher, Dick E Richmond 81 60 1941,1945-49 Johanson, Albora LB Florida 54 18 1986-87 Humbert, Dick E Richmond 81 60 1941,1945-49 Johanson, Albora LB Florida 54 18 1986-87 Humbert, Dick E Richmond 81 60 1941,1945-49 Johanson, Albora LB Hardin-Simmons 27 5 1948 Humphrey, Claude DE Tennessee State 87 44 1979-81 Johanson, Charles WR Colorado 81 27 1999-9000 Hunt, Pahilip DE/LB Houston 76, 56 22 2011-13 Johanson, Charles WR Colorado 65 76 1977-81 Hunt, Tony RB Penn State 29 14 2007-08 Johanson, Charles WR Colorado 65 76 1977-81 Hunt, Tony RB Penn State 36 16 1985 Johanson, Dirish P Northern Colorado 8 55 2003-06 Huzvar, John B Morth Carolian State 3 59 1954-58 Johanson, Dirish P Northern Colorado 8 55 2003-06 Huzvar, John B North Carolian State 3 59 1954-58 Johanson, Dirish P Northern Colorado 8 55 2003-06 Huzvar, John B North Carolian State 3 12 1955 Johanson, Dirish P Northern Colorado 8 55 2003-06 Huzvar, John B North Carolian State 3 12 1955 Johanson, Dirish P Northern Colorado 8 55 2003-06 Huzvar, John B North Carolian State 3 12 1956 Johanson, Dirish P Northern Colorado 8 55 2003-06 Huzvar, John B North Carolian State 3 12 1956 Johanson, Dirish P Northern Colorado 8 50 1977-78 Johanson, Dirish P Northern Colorado 8 50 1977-78 Johanson, Dirish P Northern Colorado 8 50 1977-78 Johanson, Dirish P Northern Colorado 8 50 1977-78 Johanson, Dirish P Northern Colorado 8 50 1977-78 Johanson, Dirish P Northern Colorado 8 50 1977-78 Johanson			•			•				
Hultz, Don	-		3			•				
Huftz, Don										
Humbert, Dick	-						,			
Humpkrey, Claude DE										
Hunt, Calvin C										
Hunt, Phillip							•			
Hunt, Tony RB		-								
Hunter, Herman He										
Huth, Jerry G Wake Forest 54, 65 22 1959-60 Johnson, Dirk P Northern Colorado 8 55 2003-06 Hutton, Tom P Tennessee 4 64 1975-78 Johnson, Donn B California 40 20 1953-55 1945-58 Johnson, Donn B California 40 20 1953-55 1945-58 Johnson, Donn B California 40 20 1953-55 1945-58 Johnson, Donn B California 40 20 1953-55 1945-58 Johnson, Donn B California 40 20 1953-55 1969-70 1969-										
Hutton, Ton										
Huxhold, Ken G Wisconsin 63 59 1954-58 Johnson, Dwight DE Baylor 62 4 2000	. ,									
Huzvar, John B										
POS COLLEGE JRSY GMS YEARS Johnson, Gene B Cincinnati 27 23 1959-60 Ignatius, James G Holy Cross NA 0 1935 Johnson, Jay LB Texas A&M-Commerce 48 81 1969-70 Igwenagu, Emil FB/TE Massachusetts 41,82 3 2012-13 Johnson, Jimmie TE Howard 88 51 1995-98 Illman, Ted B Montana NA 0 1933 Johnson, Keelan S Arizona State 38 2 2013 Illman, Ted B Montana NA 0 1933 Johnson, Keelan S Arizona State 38 2 2013 Illman, Ted B Montana NA 0 1933 Johnson, Keelan S Arizona State 38 2 2013 Illman, Ted B Montana NA 0 1933 Johnson, Keelan S Arizona State 38 2 2013 Illman, Ted B Montana NA 0 1933 Johnson, Lane T Oktahoma 65 80 2013-* Ingram, Cornelius TE Florida 88 0 2009 Johnson, Lane T Oktahoma 65 80 2013-* Ingram, Cornelius TE Florida 88 0 2009 Johnson, Lane T Oktahoma 65 80 2013-* Ingram, Cornelius TE Florida 88 0 2009 Johnson, Marcus WR Texas 14 10 2017 Jackson, Al CB Georgia 26 11 1994 Johnson, Marcus WR Texas 14 10 2017 Jackson, Alonzo DE Florida State 62 1 2005 Johnson, Maurice TE Temple 87 55 1991-94 Jackson, Bob B Alabama 28 12 1960 Johnson, Ron WR Cung Beach State 80 9 1995-86 Jackson, Bob B Alabama 28 12 1960 Johnson, Ron WR Cung Beach State 85 47 1985-89 Jackson, Carnest RB Texas A&M 41 16 1985-86 Johnson, Namon DE Shippensburg 62 3 2003 Jackson, Harolld WR Jackson State 29 56 1969-72 Johnson, Namon DE Shippensburg 62 3 2003 Jackson, Jamaal C Delaware State 67 88 2003-11 Johnson, Barrett C/G Alabama 77 0 2015 Jackson, Keith TE Oklahoma 88 60 1988-91 Johnson, Donnie P LSU 8 80 2013-17 Jackson, Martin S Michigan 28 0 2010 Johnson, Donnie						-	,			
Ignatius, James G	I Iuzvai , Joilli									
Igwenagu, Emit FB/TE Massachusetts 41, 82 3 2012-13 Johnson, Jimmie TE Howard 88 51 1995-98	Ignatius James									
Regwuonu, Jack CB Wisconsin 33 1 2008 Johnson, Keelan S Arizona State 38 2 2013		· .				. ,				
Illman, Ted										
Ingram, Mark WR Michigan State 85 5 1996 Johnson, Lane T Oklahoma 65 80 2013-*	-									
Ingram, Cornelius TE										
Irvin, Willie	-		•							
Decision Decision	-									
Jackson, Al CB Georgia 26 11 1994 Johnson, Norm K UCLA 9 15 1999 Jackson, Alonzo DE Florida State 62 1 2005 Johnson, Reggie TE Florida State 80 9 1995 Jackson, Bob B Alabama 28 12 1960 Johnson, Ron WR Southern California 80 0 2011-12 Jackson, DeSean WR California 10 87 2008-13 Johnson, Ron WR Long Beach State 85 47 1985-89 Jackson, Don B North Carolina 10, 50 10 1936 Johnson, Ron DE Shippensburg 62 3 2003 Jackson, Earnest RB Texas A&M 41 16 1985-86 Johnson, Vaughan LB North Carolina State 52 4 1994 Jackson, Greg FS LSU 47 32 1994-95 Johnson, Cameron P										
Jackson, Alonzo DE Florida State 62 1 2005 Johnson, Reggie TE Florida State 80 9 1995 Jackson, Bob B Alabama 28 12 1960 Johnson, Ron WR Southern California 80 0 2011-12 Jackson, DeSean WR California 10 87 2008-13 Johnson, Ron WR Long Beach State 85 47 1985-89 Jackson, Don B North Carolina 10, 50 10 1936 Johnson, Naughan LB North Carolina State 52 4 1994 Jackson, Greg FS LSU 47 32 1994-95 Johnston, Cameron P Ohio State 1 16 2018-* Jackson, Harold WR Jackson State 29 56 1969-72 Jonas, Don B Penn State 33 1 1962 Jackson, Johnny DE Southern 62 2 1977 Jones, Brad L							1			
Jackson, Bob B Alabama 28 12 1960 Johnson, Ron WR Southern California 80 0 2011-12 Jackson, DeSean WR California 10 87 2008-13 Johnson, Ron WR Long Beach State 85 47 1985-89 Jackson, Don B North Carolina 10, 50 10 1936 Johnson, Ron DE Shippensburg 62 3 2003 Jackson, Earnest RB Texas A&M 41 16 1985-86 Johnson, Vaughan LB North Carolina State 52 4 1994 Jackson, Greg FS LSU 47 32 1994-95 Johnston, Cameron P Ohio State 1 16 2018-* Jackson, Harold WR Jackson State 29 56 1969-72 Jones, Barrett C/G Alabama 77 0 2015- Jackson, Johnny DE Southern 62 2 1977 Jones, Brad <th< td=""><td></td><td></td><td>•</td><td></td><td></td><td></td><td></td><td></td><td></td><td></td></th<>			•							
Jackson, DeSean WR California 10 87 2008-13 Johnson, Ron WR Long Beach State 85 47 1985-89 Jackson, Don B North Carolina 10, 50 10 1936 Johnson, Ron DE Shippensburg 62 3 2003 Jackson, Earnest RB Texas A&M 41 16 1985-86 Johnson, Vaughan LB North Carolina State 52 4 1994 Jackson, Greg FS LSU 47 32 1994-95 Johnston, Cameron P Ohio State 1 16 2018-* Jackson, Harold WR Jackson State 29 56 1969-72 Jonas, Don B Penn State 33 1 1962 Jackson, Jackson, Jackson, Jackson, Johnny DE Southern 62 2 1977 Jones, Brad LB Colorado 52 7 2015 Jackson, Keith TE Oklahoma 88 60 1988-91 Jones, Chris T	,									
Jackson, Don B North Carolina 10, 50 10 1936 Johnson, Ron DE Shippensburg 62 3 2003 Jackson, Earnest RB Texas A&M 41 16 1985-86 Johnson, Vaughan LB North Carolina State 52 4 1994 Jackson, Greg FS LSU 47 32 1994-95 Johnston, Cameron P Ohio State 1 16 2018-* Jackson, Harold WR Jackson State 29 56 1969-72 Jonas, Don B Penn State 33 1 1962 Jackson, Jackson, Jackson, Jackson, Johnny DE Southern 62 2 1977 Jones, Brad LB Colorado 52 7 2015 Jackson, Keith TE Oklahoma 88 60 1988-91 Jones, Chris T. WR Miami (FL) 82 32 1995-97 Jackson, Kenny WR Penn State 81, 83, 84 92 1984-88,90-91 Jone										
Jackson, Earnest RB Texas A&M 41 16 1985-86 Johnson, Vaughan Johnson, Vaughan LB LB North Carolina State 52 4 1994 Jackson, Greg FS LSU 47 32 1994-95 Johnston, Cameron PP Ohio State 1 16 2018-* Jackson, Harold WR Jackson State 29 56 1969-72 Jonas, Don BP Penn State 33 1 1962 Jackson, Jamaal Jackson, Johnny DE Southern Southern Get Southern Get Southern BP 2 1977 Jones, Barrett Jones, Brad LB Colorado Get Golorado Get Get Get Get Get Get Get Get Get Get									3	
Jackson, Greg FS LSU 47 32 1994-95 Johnston, Cameron P Ohio State 1 16 2018-* Jackson, Harold WR Jackson State 29 56 1969-72 Jonas, Don B Penn State 33 1 1962 Jackson, Jamaal C Delaware State 67 88 2003-11 Jones, Barrett C/G Alabama 77 0 2015 Jackson, Johnny DE Southern 62 2 1977 Jones, Barrett LB Colorado 52 7 2015 Jackson, Keith TE Oklahoma 88 60 1988-91 Jones, Chris T. WR Miami (FL) 82 32 1995-97 Jackson, Kenny WR Penn State 81, 83, 84 92 1984-88,90-91 Jones, Dhani LB Michigan 55 48 2004-06 Jackson, Randy RB Wichita State 33 14 1974 Jones, Donnie P				,						
Jackson, Harold WR Jackson State 29 56 1969-72 Jonas, Don B Penn State 33 1 1962 Jackson, Jamaal C Delaware State 67 88 2003-11 Jones, Barrett C/G Alabama 77 0 2015 Jackson, Johnny DE Southern 62 2 1977 Jones, Brad LB Colorado 52 7 2015 Jackson, Keith TE Oklahoma 88 60 1988-91 Jones, Chris T. WR Miami (FL) 82 32 1995-97 Jackson, Kenny WR Penn State 81, 83, 84 92 1984-88,90-91 Jones, Dhani LB Michigan 55 48 2004-06 Jackson, Marlin S Michigan 28 0 2010 Jones, Donnie P LSU 8 80 2013-17										
Jackson, Jamaal C Delaware State 67 88 2003-11 Jones, Barrett C/G Alabama 77 0 2015 Jackson, Johnny DE Southern 62 2 1977 Jones, Brad LB Colorado 52 7 2015 Jackson, Keith TE Oklahoma 88 60 1988-91 Jones, Chris T. WR Miami (FL) 82 32 1995-97 Jackson, Kenny WR Penn State 81, 83, 84 92 1984-88,90-91 Jones, Dhani LB Michigan 55 48 2004-06 Jackson, Marlin S Michigan 28 0 2010 Jones, Don B Washington 22 0 1940 Jackson, Randy RB Wichita State 33 14 1974 Jones, Donnie P LSU 8 80 2013-17	-									
Jackson, Johnny DE Southern 62 2 1977 Jones, Brad LB Colorado 52 7 2015 Jackson, Keith TE Oklahoma 88 60 1988-91 Jones, Chris T. WR Miami (FL) 82 32 1995-97 Jackson, Kenny WR Penn State 81, 83, 84 92 1984-88,90-91 Jones, Dhani LB Michigan 55 48 2004-06 Jackson, Marlin S Michigan 28 0 2010 Jones, Don B Washington 22 0 1940 Jackson, Randy RB Wichita State 33 14 1974 Jones, Donnie P LSU 8 80 2013-17										
Jackson, Keith TE Oklahoma 88 60 1988-91 Jones, Chris T. WR Miami (FL) 82 32 1995-97 Jackson, Kenny WR Penn State 81, 83, 84 92 1984-88,90-91 Jones, Dhani LB Michigan 55 48 2004-06 Jackson, Marlin S Michigan 28 0 2010 Jones, Don B Washington 22 0 1940 Jackson, Randy RB Wichita State 33 14 1974 Jones, Donnie P LSU 8 80 2013-17										
Jackson, Kenny WR Penn State 81, 83, 84 92 1984-88,90-91 Jones, Dhani LB Michigan 55 48 2004-06 Jackson, Marlin S Michigan 28 0 2010 Jones, Don B Washington 22 0 1940 Jackson, Randy RB Wichita State 33 14 1974 Jones, Donnie P LSU 8 80 2013-17	•									
Jackson, MarlinSMichigan2802010Jones, DonBWashington2201940Jackson, RandyRBWichita State33141974Jones, DonniePLSU8802013-17										
Jackson, Randy RB Wichita State 33 14 1974 Jones, Donnie P LSU 8 80 2013-17	•		,				•			
SackSoff, Railay RD Wichita State 50 14 1774			•							
	sachoon, numay	5	omta otato	50	 1773			23		

ALL-TIME ROSTER	S FLY	

Tanada Barasta	חד/חר	М:: (ГГ)	00	1/	1007	I/	I D	I Ch. 4.	E/	10	2012
Jones, Jimmie	DE DE	Miami (FL) Tennessee State	98 • 64	14 21	1997 1974-75	Knott, Jake Knox, Charles	LB T	Iowa State St. Edmonds	54 29	12 1	2013 1937
Jones, Joe Jones, Julian	S	Missouri	27	2	2001-02	Koeninger, Art	C	Tennessee-Chattan		1	1933
Jones, Preston	QB	Georgia	8	0	1993	Kolb, Kevin	QB	Houston	Juya 30 4	19	2007-2010
Jones, Ray	DB	Southern	21	12	1970	Kolberg, Elmer	В	Oregon State	16, 22	18	1939-40
Jones, Sean	S	Georgia	26	15	2009	Koman, Bill	LB	North Carolina	68	23	1957-58
Jones, Sidney	CB	Washington	22	10	2017-*	Konecny, Mark	RB/PR		35	16	1988
Jones, Spike	P	Georgia	6	40	1975-77	Konopka, John	В	Temple	15	0	1936
Jones, Tyrone	DB	Arkansas State	31	0	1989	Kostos, Anthony	Ē	Bucknell	NA	0	1933
Jordan, Akeem	LB	James Madison	56	82	2007-12	Kowalczyk, Walt	В	Michigan State	43	24	1958-59
Jordan, Andrew	TE	Western Carolina		3	1998	Kowalkowski, Scott	LB	Notre Dame	57	32	1991-93
Jorgenson, Bud	T	St. Mary's (CA)	42	11	1935	Kramer, Kent	Е	Minnesota	87	49	1971-74
Joseph, James	RB	Auburn	32	64	1991-94	Krause, Jonathan	WR	Vanderbilt	10	2	2015
Joyner, Seth	LB	Texas-El Paso	59	120	1986-93	Kraynak, Rich	LB	Pittsburgh	52	52	1983-86
Jurgensen, Sonny	QB	Duke	9	83	1957-63	Krepfle, Keith	TE	Iowa State	84	93	1975-81
Justice, Winston	T	Southern Califor		47	2006-12	Kresky, Joseph	G	Wisconsin	26, 5	9	1933-35
K	POS	COLLEGE	JRSY	GMS	YEARS	Krieger, Robert	Ε	Dartmouth	82, 89	18	1941, 1946
Kab, Vyto	TE	Penn State	84	40	1982-85	Kriel, Emmet	G	Baylor	25	1	1939
Kafka, Mike	QB	Northwestern	3	4	2010-11	Kruger, Joe	DE	Utah	73	0	2013
Kalu, N.D.	DE	Rice	53, 94	64	1997, 2001-05	Kuczynski, Bert	Е	Pennsylvania	80	3	1946
Kane, Carl	В	St. Louis	36	1	1936	Kullman, Mike†	SS	Kutztown	35	3	1987
Kapele, John	T	BYU	77	6	1962	Kupcinet, Irv	В	North Dakota	31	2	1935
Kaplan, Bernie	G	Western Marylar		3	1942	Kusko, John	В	Temple	16, 21	23	1936-38
Karnofsky, Sonny	В	Arizona	40	8	1945		<u>POS</u>		<u>JRSY</u>	GMS	YEARS
Kasky, Ed	T	Villanova	73	10	1942	Laack, Galen	G	Pacific	64	8	1958
Kaufusi, Steve	DE	BYU	94	32	1989-90	Labinjo, Mike	LB	Michigan State	59	8	2004-05
Kavel, George	В	Carnegie Mellon		2	1934	Lachman, Dick	В	No College	24	23	1933-35
Kearse, Jevon	DE	Florida	93	45	2004-07	Lainhart, Porter	В	Washington State		1	1933
Keeling, Ray	T	Texas	28	18	1938-39	Landeta, Sean	Р	Towson State	7	65	1999-2002, '05
Keen, Rabbit	B T	Arkansas	24	9	1937-38	Landri, Derek	DT	Notre Dame	94	28	2011-12
Kekeris, Jim		Missouri	77	10	1947	Landsberg, Mort	B c/c	Cornell	30	11	1941
Kelce, Jason	C	Cincinnati	62	110	2011-*	Landsee, Bob	G/C	Wisconsin	65	9	1986-87
Kelce, Jason Keller, Ken	C B	Cincinnati North Carolina	62 23	110 23	2011-* 1956-57	Landsee, Bob Lang, Israel	G/C B	Wisconsin Tennessee State	65 29	9 65	1986-87 1964-68
Kelce, Jason Keller, Ken Kelley, Bob	C B C	Cincinnati North Carolina West Texas A&M	62 23 50	110 23 24	2011-* 1956-57 1955-56	Landsee, Bob Lang, Israel Lankas, James	G/C B B	Wisconsin Tennessee State St. Mary's (TX)	65 29 43	9 65 1	1986-87 1964-68 1942
Kelce, Jason Keller, Ken Kelley, Bob Kelley, Dwight	C B C LB	Cincinnati North Carolina West Texas A&M Ohio State	62 23 50 51	110 23 24 67	2011-* 1956-57 1955-56 1966-72	Landsee, Bob Lang, Israel Lankas, James Lansford, Buck	G/C B B T	Wisconsin Tennessee State St. Mary's (TX) Texas	65 29 43 79	9 65 1 34	1986-87 1964-68 1942 1955-57
Kelce, Jason Keller, Ken Kelley, Bob Kelley, Dwight Kelly, Dennis	C B C LB T	Cincinnati North Carolina West Texas A&M Ohio State Purdue	23 50 51 67	23 24 67 30	2011-* 1956-57 1955-56 1966-72 2012-15	Landsee, Bob Lang, Israel Lankas, James Lansford, Buck Lapham, Bill	G/C B B T C	Wisconsin Tennessee State St. Mary's (TX) Texas Iowa	65 29 43 79 54	9 65 1 34 12	1986-87 1964-68 1942 1955-57 1960
Kelce, Jason Keller, Ken Kelley, Bob Kelley, Dwight Kelly, Dennis Kelly, Jim	C B C LB T E	Cincinnati North Carolina West Texas A&M Ohio State Purdue Notre Dame	62 23 50 51 67 84	23 24 67 30 13	2011-* 1956-57 1955-56 1966-72 2012-15 1965-67	Landsee, Bob Lang, Israel Lankas, James Lansford, Buck Lapham, Bill Larson, Bill	G/C B B T C	Wisconsin Tennessee State St. Mary's (TX) Texas Iowa Colorado State	65 29 43 79	9 65 1 34 12 5	1986-87 1964-68 1942 1955-57 1960 1978
Kelce, Jason Keller, Ken Kelley, Bob Kelley, Dwight Kelly, Dennis Kelly, Jim Kelly, Joe	C B C LB T E LB	Cincinnati North Carolina West Texas A&M Ohio State Purdue	23 50 51 67	23 24 67 30	2011-* 1956-57 1955-56 1966-72 2012-15 1965-67 1996	Landsee, Bob Lang, Israel Lankas, James Lansford, Buck Lapham, Bill Larson, Bill Latimer, Al	G/C B B T C TE CB	Wisconsin Tennessee State St. Mary's (TX) Texas Iowa Colorado State Clemson	65 29 43 79 54 88 29	9 65 1 34 12	1986-87 1964-68 1942 1955-57 1960 1978 1979
Kelce, Jason Keller, Ken Kelley, Bob Kelley, Dwight Kelly, Dennis Kelly, Jim	C B C LB T E	Cincinnati North Carolina West Texas A&M Ohio State Purdue Notre Dame Washington	62 23 50 51 67 84 56	23 24 67 30 13 16	2011-* 1956-57 1955-56 1966-72 2012-15 1965-67	Landsee, Bob Lang, Israel Lankas, James Lansford, Buck Lapham, Bill Larson, Bill	G/C B B T C	Wisconsin Tennessee State St. Mary's (TX) Texas Iowa Colorado State	65 29 43 79 54 88	9 65 1 34 12 5	1986-87 1964-68 1942 1955-57 1960 1978
Kelce, Jason Keller, Ken Kelley, Bob Kelley, Dwight Kelly, Dennis Kelly, Jim Kelly, Joe Kemp, Jeff Kendricks, Mychal	C B C LB T E LB QB	Cincinnati North Carolina West Texas A&M Ohio State Purdue Notre Dame Washington Dartmouth	62 23 50 51 67 84 56 16	110 23 24 67 30 13 16 7	2011-* 1956-57 1955-56 1966-72 2012-15 1965-67 1996	Landsee, Bob Lang, Israel Lankas, James Lansford, Buck Lapham, Bill Larson, Bill Latimer, Al Laux, Ted Lavender, Joe	G/C B B T C TE CB B	Wisconsin Tennessee State St. Mary's (TX) Texas Iowa Colorado State Clemson St. Joseph's	65 29 43 79 54 88 29 15, 27	9 65 1 34 12 5 13	1986-87 1964-68 1942 1955-57 1960 1978 1979
Kelce, Jason Keller, Ken Kelley, Bob Kelley, Dwight Kelly, Dennis Kelly, Jim Kelly, Joe Kemp, Jeff	C B C LB T E LB QB LB	Cincinnati North Carolina West Texas A&M Ohio State Purdue Notre Dame Washington Dartmouth California	62 23 50 51 67 84 56 16 95	110 23 24 67 30 13 16 7	2011-* 1956-57 1955-56 1966-72 2012-15 1965-67 1996 1991 2012-17	Landsee, Bob Lang, Israel Lankas, James Lansford, Buck Lapham, Bill Larson, Bill Latimer, Al Laux, Ted	G/C B B T C TE CB B DB T	Wisconsin Tennessee State St. Mary's (TX) Texas Iowa Colorado State Clemson St. Joseph's San Diego State	65 29 43 79 54 88 29 15, 27 30	9 65 1 34 12 5 13 5 40	1986-87 1964-68 1942 1955-57 1960 1978 1979 1942-44 1973-75
Kelce, Jason Keller, Ken Kelley, Bob Kelley, Dwight Kelly, Dennis Kelly, Jim Kelly, Joe Kemp, Jeff Kendricks, Mychal Kenneally, George	C B C LB T E LB QB LB E	Cincinnati North Carolina West Texas A&M Ohio State Purdue Notre Dame Washington Dartmouth California St. Bonaventure	62 23 50 51 67 84 56 16 95	110 23 24 67 30 13 16 7 85 27	2011-* 1956-57 1955-56 1966-72 2012-15 1965-67 1996 1991 2012-17 1933-35	Landsee, Bob Lang, Israel Lankas, James Lansford, Buck Lapham, Bill Larson, Bill Latimer, Al Laux, Ted Lavender, Joe Lavergne, Damian	G/C B B T C TE CB B DB T	Wisconsin Tennessee State St. Mary's (TX) Texas Iowa Colorado State Clemson St. Joseph's San Diego State Louisiana Tech	65 29 43 79 54 88 29 15, 27 30 68	9 65 1 34 12 5 13 5 40	1986-87 1964-68 1942 1955-57 1960 1978 1979 1942-44 1973-75 2003
Kelce, Jason Keller, Ken Kelley, Bob Kelley, Dwight Kelly, Dennis Kelly, Jim Kelly, Joe Kemp, Jeff Kendricks, Mychal Kenneally, George Kenney, Steve	C B C LB T E LB QB LB E G	Cincinnati North Carolina West Texas A&M Ohio State Purdue Notre Dame Washington Dartmouth California St. Bonaventure Clemson	62 23 50 51 67 84 56 16 95 13 73 37	23 24 67 30 13 16 7 85 27	2011-* 1956-57 1955-56 1966-72 2012-15 1965-67 1996 1991 2012-17 1933-35 1980-85 1974-75 1970-79	Landsee, Bob Lang, Israel Lankas, James Lansford, Buck Lapham, Bill Larson, Bill Latimer, Al Laux, Ted Lavender, Joe Lavergne, Damian Lavette, Robert	G/C B B T C TE CB B DB T RB/KR	Wisconsin Tennessee State St. Mary's (TX) Texas Iowa Colorado State Clemson St. Joseph's San Diego State Louisiana Tech Georgia Tech	65 29 43 79 54 88 29 15, 27 30 68 22 12	9 65 1 34 12 5 13 5 40 0	1986-87 1964-68 1942 1955-57 1960 1978 1979 1942-44 1973-75 2003 1987
Kelce, Jason Keller, Ken Kelley, Bob Kelley, Dwight Kelly, Dennis Kelly, Jim Kelly, Joe Kemp, Jeff Kendricks, Mychal Kenneally, George Kenney, Steve Kersey, Merritt Key, Wade Keyes, Leroy	C B C LB T E LB QB LB E G P G/T DB	Cincinnati North Carolina West Texas A&M Ohio State Purdue Notre Dame Washington Dartmouth California St. Bonaventure Clemson West Chester Southwest Texas Purdue	62 23 1 50 51 67 84 56 16 95 13 73 37 5 State 72 20	23 24 67 30 13 16 7 85 27 80 16 121 45	2011-* 1956-57 1955-56 1966-72 2012-15 1965-67 1996 1991 2012-17 1933-35 1980-85 1974-75 1970-79 1969-72	Landsee, Bob Lang, Israel Lankas, James Lansford, Buck Lapham, Bill Larson, Bill Latimer, Al Laux, Ted Lavender, Joe Lavergne, Damian Lavette, Robert Lawrence, Kent Lawrence, Reggie Laws, Trevor	G/C B B T C TE CB B DB T RB/KR WR WR DT	Wisconsin Tennessee State St. Mary's (TX) Texas Iowa Colorado State Clemson St. Joseph's San Diego State Louisiana Tech Georgia Tech Georgia North Carolina St Notre Dame	65 29 43 79 54 88 29 15, 27 30 68 22 12	9 65 1 34 12 5 13 5 40 0	1986-87 1964-68 1942 1955-57 1960 1978 1979 1942-44 1973-75 2003 1987 1969 1993 2008-11
Kelce, Jason Keller, Ken Kelley, Bob Kelley, Dwight Kelly, Dennis Kelly, Jim Kelly, Joe Kemp, Jeff Kendricks, Mychal Kenneally, George Kenney, Steve Kersey, Merritt Key, Wade Keyes, Leroy Keys, Howard	C B C LB T E LB QB LB E G P G/T DB T/C	Cincinnati North Carolina West Texas A&M Ohio State Purdue Notre Dame Washington Dartmouth California St. Bonaventure Clemson West Chester Southwest Texas Purdue Oklahoma State	23 1 50 51 67 84 56 16 95 13 73 37 5 State 72 20 61	23 24 67 30 13 16 7 85 27 80 16 121 45 41	2011-* 1956-57 1955-56 1966-72 2012-15 1965-67 1996 1991 2012-17 1933-35 1980-85 1974-75 1970-79 1969-72 1960-64	Landsee, Bob Lang, Israel Lankas, James Lansford, Buck Lapham, Bill Larson, Bill Latimer, Al Laux, Ted Lavender, Joe Lavergne, Damian Lavette, Robert Lawrence, Kent Lawrence, Reggie Laws, Trevor Lawson, Gerard	G/C B B T C TE CB B DB T RB/KR WR WR DT CB	Wisconsin Tennessee State St. Mary's (TX) Texas Iowa Colorado State Clemson St. Joseph's San Diego State Louisiana Tech Georgia Tech Georgia North Carolina St. Notre Dame Oregon State	65 29 43 79 54 88 29 15, 27 30 68 22 12 ate 80 93, 91 47	9 65 1 34 12 5 13 5 40 0 1 9 1 56 1	1986-87 1964-68 1942 1955-57 1960 1978 1979 1942-44 1973-75 2003 1987 1969 1993 2008-11 2010
Kelce, Jason Keller, Ken Kelley, Bob Kelley, Dwight Kelly, Dennis Kelly, Jim Kelly, Joe Kemp, Jeff Kendricks, Mychal Kenneally, George Kenney, Steve Kersey, Merritt Key, Wade Keyes, Leroy Keys, Howard Khayat, Ed	C B C LB T E LB QB LB E G P G/T DB T/C T	Cincinnati North Carolina West Texas A&M Ohio State Purdue Notre Dame Washington Dartmouth California St. Bonaventure Clemson West Chester Southwest Texas Purdue Oklahoma State Tulane	23 1 50 51 67 84 56 16 95 13 73 37 5 State 72 20 61 73	23 24 67 30 13 16 7 85 27 80 16 121 45 41	2011-* 1956-57 1955-56 1966-72 2012-15 1965-67 1996 1991 2012-17 1933-35 1980-85 1974-75 1970-79 1969-72 1960-64 1958-61, 64-65	Landsee, Bob Lang, Israel Lankas, James Lansford, Buck Lapham, Bill Larson, Bill Latimer, Al Laux, Ted Lavender, Joe Lavergne, Damian Lavette, Robert Lawrence, Kent Lawrence, Reggie Laws, Trevor Lawson, Gerard Lazetich, Pete	G/C B B T C TE CB B DB T RB/KR WR UR DT CB DT	Wisconsin Tennessee State St. Mary's (TX) Texas Iowa Colorado State Clemson St. Joseph's San Diego State Louisiana Tech Georgia Tech Georgia Tech Georgia North Carolina St Notre Dame Oregon State Stanford	65 29 43 79 54 88 29 15, 27 30 68 22 12 ate 80 93, 91 47 73	9 65 1 34 12 5 13 5 40 0 1 9 1 56 1 27	1986-87 1964-68 1942 1955-57 1960 1978 1979 1942-44 1973-75 2003 1987 1969 1993 2008-11 2010
Kelce, Jason Keller, Ken Kelley, Bob Kelley, Dwight Kelly, Dennis Kelly, Jim Kelly, Joe Kemp, Jeff Kendricks, Mychal Kenneally, George Kenney, Steve Kersey, Merritt Key, Wade Keyes, Leroy Keys, Howard Khayat, Ed Kilroy, Frank	C B C LB T E LB QB LB E G P G/T DB T/C T T	Cincinnati North Carolina West Texas A&M Ohio State Purdue Notre Dame Washington Dartmouth California St. Bonaventure Clemson West Chester Southwest Texas Purdue Oklahoma State Tulane Temple	62 23 50 51 67 84 56 16 95 13 73 37 5 State 72 20 61 73 76	23 24 67 30 13 16 7 85 27 80 16 121 45 41 67 134	2011-* 1956-57 1955-56 1966-72 2012-15 1965-67 1996 1991 2012-17 1933-35 1980-85 1974-75 1970-79 1969-72 1960-64 1958-61, 64-65 1943-55	Landsee, Bob Lang, Israel Lankas, James Lansford, Buck Lapham, Bill Larson, Bill Latimer, Al Laux, Ted Lavender, Joe Lavergne, Damian Lavette, Robert Lawrence, Kent Lawrence, Reggie Laws, Trevor Lawson, Gerard Lazetich, Pete Le Bel, Harper	G/C B B T C TE CB B DB T RB/KR WR DT CB DT TE	Wisconsin Tennessee State St. Mary's (TX) Texas Iowa Colorado State Clemson St. Joseph's San Diego State Louisiana Tech Georgia Tech Georgia Tech Georgia North Carolina St Notre Dame Oregon State Stanford Colorado State	65 29 43 79 54 88 29 15, 27 30 68 22 12 ate 80 93, 91 47 73 87	9 65 1 34 12 5 13 5 40 0 1 9 1 56 1 27 16	1986-87 1964-68 1942 1955-57 1960 1978 1979 1942-44 1973-75 2003 1987 1969 1993 2008-11 2010 1976-77
Kelce, Jason Keller, Ken Kelley, Bob Kelley, Dwight Kelly, Dennis Kelly, Jim Kelly, Joe Kemp, Jeff Kendricks, Mychal Kenneally, George Kenney, Steve Kersey, Merritt Key, Wade Keyes, Leroy Keys, Howard Khayat, Ed Kilroy, Frank Kimmel, Jon	C B C LB T E LB QB LB E G P G/T DB T/C T T LB	Cincinnati North Carolina West Texas A&M Ohio State Purdue Notre Dame Washington Dartmouth California St. Bonaventure Clemson West Chester Southwest Texas Purdue Oklahoma State Tulane Temple Colgate	62 23 50 51 67 84 56 16 95 13 73 37 5 State 72 20 61 73 76 54	23 24 67 30 13 16 7 85 27 80 16 121 45 41 67 134	2011-* 1956-57 1955-56 1966-72 2012-15 1965-67 1996 1991 2012-17 1933-35 1980-85 1974-75 1970-79 1969-72 1960-64 1958-61, 64-65 1943-55 1985	Landsee, Bob Lang, Israel Lankas, James Lansford, Buck Lapham, Bill Larson, Bill Latimer, Al Laux, Ted Lavender, Joe Lavergne, Damian Lavette, Robert Lawrence, Kent Lawrence, Reggie Laws, Trevor Lawson, Gerard Lazetich, Pete Le Bel, Harper Leathers, Milton	G/C B B T C TE CB B DB T RB/KR WR DT CB DT TE G	Wisconsin Tennessee State St. Mary's (TX) Texas Iowa Colorado State Clemson St. Joseph's San Diego State Louisiana Tech Georgia Tech Georgia Tech Georgia Tech Oregon State Stanford Colorado State Georgia	65 29 43 79 54 88 29 15, 27 30 68 22 12 ate 80 93, 91 47 73 87 27	9 65 1 34 12 5 13 5 40 0 1 9 1 56 1 27 16 4	1986-87 1964-68 1942 1955-57 1960 1978 1979 1942-44 1973-75 2003 1987 1969 1993 2008-11 2010 1976-77 1990 1933
Kelce, Jason Keller, Ken Kelley, Bob Kelley, Dwight Kelly, Dennis Kelly, Jim Kelly, Joe Kemp, Jeff Kendricks, Mychal Kenneally, George Kenney, Steve Kersey, Merritt Key, Wade Keyes, Leroy Keys, Howard Khayat, Ed Kilroy, Frank Kimmel, Jon Kinder, Randy	C B C LB T E LB QB LB E G P G/T DB T/C T LB CB	Cincinnati North Carolina West Texas A&M Ohio State Purdue Notre Dame Washington Dartmouth California St. Bonaventure Clemson West Chester Southwest Texas Purdue Oklahoma State Tulane Temple Colgate Notre Dame	62 23 50 51 67 84 56 16 95 13 73 37 5 State 72 20 61 73 76 54 43	23 24 67 30 13 16 7 85 27 80 16 121 45 41 67 134 4	2011-* 1956-57 1955-56 1966-72 2012-15 1965-67 1996 1991 2012-17 1933-35 1980-85 1974-75 1970-79 1969-72 1960-64 1958-61, 64-65 1943-55 1985 1997	Landsee, Bob Lang, Israel Lankas, James Lansford, Buck Lapham, Bill Larson, Bill Latimer, Al Laux, Ted Lavender, Joe Lavergne, Damian Lavette, Robert Lawrence, Kent Lawrence, Reggie Laws, Trevor Lawson, Gerard Lazetich, Pete Le Bel, Harper Leathers, Milton LeBlanc, Cre'Von	G/C B B T C TE CB B DB T RB/KR WR DT CB DT TE G CB	Wisconsin Tennessee State St. Mary's (TX) Texas Iowa Colorado State Clemson St. Joseph's San Diego State Louisiana Tech Georgia Tech Georgia Tech Georgia Tech Orte Dame Oregon State Stanford Colorado State Georgia Florida Atlantic	65 29 43 79 54 88 29 15, 27 30 68 22 12 ate 80 93, 91 47 73 87 27 34	9 65 1 34 12 5 13 5 40 0 1 9 1 56 1 27 16 4	1986-87 1964-68 1942 1955-57 1960 1978 1979 1942-44 1973-75 2003 1987 1969 1993 2008-11 2010 1976-77 1990 1933 2018-*
Kelce, Jason Keller, Ken Kelley, Bob Kelley, Dwight Kelly, Dennis Kelly, Jim Kelly, Joe Kemp, Jeff Kendricks, Mychal Kenneally, George Kenney, Steve Kersey, Merritt Key, Wade Keyes, Leroy Keys, Howard Khayat, Ed Kilroy, Frank Kimmel, Jon Kinder, Randy King, Don	C B C LB T E LB QB LB E G P G/T DB T/C T LB CB T	Cincinnati North Carolina West Texas A&M Ohio State Purdue Notre Dame Washington Dartmouth California St. Bonaventure Clemson West Chester Southwest Texas Purdue Oklahoma State Tulane Temple Colgate Notre Dame Kentucky	62 23 50 51 67 84 56 16 95 13 73 37 5 State 72 20 61 73 76 54 43	23 24 67 30 13 16 7 85 27 80 16 121 45 41 67 134 4 6	2011-* 1956-57 1955-56 1966-72 2012-15 1965-67 1996 1991 2012-17 1933-35 1980-85 1974-75 1970-79 1969-72 1960-64 1958-61,64-65 1943-55 1985 1997 1956	Landsee, Bob Lang, Israel Lankas, James Lansford, Buck Lapham, Bill Larson, Bill Latimer, Al Laux, Ted Lavender, Joe Lavergne, Damian Lavette, Robert Lawrence, Kent Lawrence, Reggie Laws, Trevor Lawson, Gerard Lazetich, Pete Le Bel, Harper Leathers, Milton LeBlanc, Cre'Von Lechthaler, Roy	G/C B B T C TE CB B DB T RB/KR WR DT CB DT TE G CB G	Wisconsin Tennessee State St. Mary's (TX) Texas Iowa Colorado State Clemson St. Joseph's San Diego State Louisiana Tech Georgia Tech Georgia Tech Georgia Tech Oregon State Stanford Colorado State Georgia Florida Atlantic Lebanon Valley	65 29 43 79 54 88 29 15, 27 30 68 22 12 ate 80 93, 91 47 73 87 27 34	9 65 1 34 12 5 13 5 40 0 1 9 1 56 1 27 16 4	1986-87 1964-68 1942 1955-57 1960 1978 1979 1942-44 1973-75 2003 1987 1969 1993 2008-11 2010 1976-77 1990 1933 2018-* 1933
Kelce, Jason Keller, Ken Kelley, Bob Kelley, Dwight Kelly, Dennis Kelly, Jim Kelly, Joe Kemp, Jeff Kendricks, Mychal Kenneally, George Kenney, Steve Kersey, Merritt Key, Wade Keyes, Leroy Keys, Howard Khayat, Ed Kilroy, Frank Kimmel, Jon Kinder, Randy King, Don Kirchbaum, Kelly†	C B C LB T E LB QB LB E G P G/T DB T/C T LB CB T LB	Cincinnati North Carolina West Texas A&M Ohio State Purdue Notre Dame Washington Dartmouth California St. Bonaventure Clemson West Chester Southwest Texas Purdue Oklahoma State Tulane Temple Colgate Notre Dame Kentucky Kentucky	62 23 50 51 67 84 56 16 95 13 73 37 5 State 72 20 61 73 76 54 43 71	23 24 67 30 13 16 7 85 27 80 16 121 45 41 67 134 4 6 3 3	2011-* 1956-57 1955-56 1966-72 2012-15 1965-67 1996 1991 2012-17 1933-35 1980-85 1974-75 1970-79 1969-72 1960-64 1958-61,64-65 1943-55 1985 1997 1956 1987	Landsee, Bob Lang, Israel Lankas, James Lansford, Buck Lapham, Bill Larson, Bill Latimer, Al Laux, Ted Lavender, Joe Lavergne, Damian Lavette, Robert Lawrence, Kent Lawrence, Reggie Laws, Trevor Lawson, Gerard Lazetich, Pete Le Bel, Harper Leathers, Milton LeBlanc, Cre'Von Lechthaler, Roy Ledbetter, Toy	G/C B B T C TE CB B DB T RB/KR WR DT CB DT TE G CB G B	Wisconsin Tennessee State St. Mary's (TX) Texas Iowa Colorado State Clemson St. Joseph's San Diego State Louisiana Tech Georgia Tech Georgia Tech Georgia Tech Oregon State Stanford Colorado State Georgia Florida Atlantic Lebanon Valley Oklahoma A&M	65 29 43 79 54 88 29 15, 27 30 68 22 12 ate 80 93, 91 47 73 87 27 34 34	9 65 1 34 12 5 13 5 40 0 1 9 1 56 1 27 16 4 8 4 40	1986-87 1964-68 1942 1955-57 1960 1978 1979 1942-44 1973-75 2003 1987 1969 1993 2008-11 2010 1976-77 1990 1933 2018-* 1933 1950, 1953-55
Kelce, Jason Keller, Ken Kelley, Bob Kelley, Dwight Kelly, Dennis Kelly, Jim Kelly, Joe Kemp, Jeff Kendricks, Mychal Kenneally, George Kenney, Steve Kersey, Merritt Key, Wade Keyes, Leroy Keys, Howard Khayat, Ed Kilroy, Frank Kimmel, Jon Kinder, Randy King, Don Kirchbaum, Kelly† Kirkland, Levon	C B C LB T E LB QB LB E G P G/T DB T/C T LB CB LB LB LB LB	Cincinnati North Carolina West Texas A&M Ohio State Purdue Notre Dame Washington Dartmouth California St. Bonaventure Clemson West Chester Southwest Texas Purdue Oklahoma State Tulane Temple Colgate Notre Dame Kentucky Kentucky Clemson	62 23 50 51 67 84 56 16 95 13 73 37 5 State 72 20 61 73 76 54 43 71 54 93	23 24 67 30 13 16 7 85 27 80 16 121 45 41 67 134 4 6 3 3	2011-* 1956-57 1955-56 1966-72 2012-15 1965-67 1996 1991 2012-17 1933-35 1980-85 1974-75 1970-79 1969-72 1960-64 1958-61, 64-65 1943-55 1985 1997 1956 1987 2002	Landsee, Bob Lang, Israel Lankas, James Lansford, Buck Lapham, Bill Larson, Bill Latimer, Al Laux, Ted Lavender, Joe Lavergne, Damian Lavette, Robert Lawrence, Kent Lawrence, Reggie Laws, Trevor Lawson, Gerard Lazetich, Pete Le Bel, Harper Leathers, Milton LeBlanc, Cre'Von Lechthaler, Roy Ledbetter, Toy Lee, Amp	G/C B B T C TE CB B DB T RB/KR WR DT CB DT TE G CB G B RB	Wisconsin Tennessee State St. Mary's (TX) Texas Iowa Colorado State Clemson St. Joseph's San Diego State Louisiana Tech Georgia Tech Georgia Tech Georgia Tech Oregon State Stanford Colorado State Georgia Florida Atlantic Lebanon Valley Oklahoma A&M Florida State	65 29 43 79 54 88 29 15, 27 30 68 22 12 ate 80 93, 91 47 73 87 27 34 25 28	9 65 1 34 12 5 13 5 40 0 1 9 1 56 1 27 16 4 4 4 4 3	1986-87 1964-68 1942 1955-57 1960 1978 1979 1942-44 1973-75 2003 1987 1969 1993 2008-11 2010 1976-77 1990 1933 2018-* 1933 1950, 1953-55 2000
Kelce, Jason Keller, Ken Kelley, Bob Kelley, Dwight Kelly, Dennis Kelly, Jim Kelly, Joe Kemp, Jeff Kendricks, Mychal Kenneally, George Kenney, Steve Kersey, Merritt Key, Wade Keyes, Leroy Keys, Howard Khayat, Ed Kilroy, Frank Kimmel, Jon Kinder, Randy King, Don Kirchbaum, Kelly† Kirkland, Levon Kirkman, Roger	C B C LB T E LB QB LB E G P G/T DB T/C T T LB CB LB B B	Cincinnati North Carolina West Texas A&M Ohio State Purdue Notre Dame Washington Dartmouth California St. Bonaventure Clemson West Chester Southwest Texas Purdue Oklahoma State Tulane Temple Colgate Notre Dame Kentucky Kentucky Clemson Washington & Jeffer	62 23 50 51 67 84 56 16 95 13 73 37 5 State 72 20 61 73 76 54 43 71 54 93 rson 19, 3	23 24 67 30 13 16 7 85 27 80 16 121 45 41 67 134 4 6 3 3 16 20	2011-* 1956-57 1955-56 1966-72 2012-15 1965-67 1996 1991 2012-17 1933-35 1980-85 1974-75 1970-79 1969-72 1960-64 1958-61, 64-65 1943-55 1985 1997 1956 1987 2002 1933-35	Landsee, Bob Lang, Israel Lankas, James Lansford, Buck Lapham, Bill Larson, Bill Latimer, Al Laux, Ted Lavender, Joe Lavergne, Damian Lavette, Robert Lawrence, Kent Lawrence, Reggie Laws, Trevor Lawson, Gerard Lazetich, Pete Le Bel, Harper Leathers, Milton LeBlanc, Cre'Von Lechthaler, Roy Ledbetter, Toy Lee, Amp Lee, Bernie	G/C B B T C TE CB B DB T RB/KR WR DT CB DT TE G CB B RB B	Wisconsin Tennessee State St. Mary's (TX) Texas Iowa Colorado State Clemson St. Joseph's San Diego State Louisiana Tech Georgia Tech Georgia Tech Georgia Tech Georgia Tech Georgia State Stanford Colorado State Georgia Florida Atlantic Lebanon Valley Oklahoma A&M Florida State Villanova	65 29 43 79 54 88 29 15, 27 30 68 22 12 ate 80 93, 91 47 73 87 27 34 25 28	9 65 1 34 12 5 13 5 40 0 1 9 1 56 1 27 16 4 8 4 40 3 1	1986-87 1964-68 1942 1955-57 1960 1978 1979 1942-44 1973-75 2003 1987 1969 1993 2008-11 2010 1976-77 1990 1933 2018-* 1933 1950, 1953-55 2000 1938
Kelce, Jason Keller, Ken Kelley, Bob Kelley, Dwight Kelly, Dennis Kelly, Jim Kelly, Joe Kemp, Jeff Kendricks, Mychal Kenneally, George Kenney, Steve Kersey, Merritt Key, Wade Keyes, Leroy Keys, Howard Khayat, Ed Kilroy, Frank Kimmel, Jon Kinder, Randy King, Don Kirchbaum, Kelly† Kirkland, Levon Kirkman, Roger Kirksey, Roy	C B C LB T E LB QB LB E G P G/T DB T/C T T LB CB B G	Cincinnati North Carolina West Texas A&M Ohio State Purdue Notre Dame Washington Dartmouth California St. Bonaventure Clemson West Chester Southwest Texas Purdue Oklahoma State Tulane Temple Colgate Notre Dame Kentucky Kentucky Clemson Washington & Jeffer Maryland Eastern Sh	62 23 50 51 67 84 56 16 95 13 73 37 5 State 72 20 61 73 76 54 43 71 54 93 rson 19, 3 nore 65, 66	23 24 67 30 13 16 7 85 27 80 16 121 45 41 67 134 4 6 3 3 16 20 20	2011-* 1956-57 1955-56 1966-72 2012-15 1965-67 1996 1991 2012-17 1933-35 1980-85 1974-75 1970-79 1969-72 1960-64 1958-61, 64-65 1943-55 1985 1997 1956 1987 2002 1933-35 1973-74	Landsee, Bob Lang, Israel Lankas, James Lansford, Buck Lapham, Bill Larson, Bill Latimer, Al Laux, Ted Lavender, Joe Lavergne, Damian Lavette, Robert Lawrence, Kent Lawrence, Reggie Laws, Trevor Lawson, Gerard Lazetich, Pete Le Bel, Harper Leathers, Milton LeBlanc, Cre'Von Lechthaler, Roy Ledbetter, Toy Lee, Amp Lee, Bernie Lee, Byron†	G/C B B T C TE CB B DB T RB/KR WR WR DT CB CB G B RB B LB	Wisconsin Tennessee State St. Mary's (TX) Texas Iowa Colorado State Clemson St. Joseph's San Diego State Louisiana Tech Georgia Tech Georgia Tech Georgia Tech Georgia State Stanford Colorado State Stanford Colorado State Georgia Florida Atlantic Lebanon Valley Oklahoma A&M Florida State Villanova Ohio State	65 29 43 79 54 88 29 15, 27 30 68 22 12 ate 80 93, 91 47 73 87 27 34 25 28 11 58	9 65 1 34 12 5 13 5 40 0 1 9 1 56 1 27 16 4 8 4 40 3 1 6	1986-87 1964-68 1942 1955-57 1960 1978 1979 1942-44 1973-75 2003 1987 1969 1993 2008-11 2010 1976-77 1990 1933 2018-* 1933 1950, 1953-55 2000 1938 1986-87
Kelce, Jason Keller, Ken Kelley, Bob Kelley, Dwight Kelly, Dennis Kelly, Jim Kelly, Joe Kemp, Jeff Kendricks, Mychal Kenneally, George Kenney, Steve Kersey, Merritt Key, Wade Keyes, Leroy Keys, Howard Khayat, Ed Kilroy, Frank Kimmel, Jon Kinder, Randy King, Don Kirchbaum, Kelly† Kirkland, Levon Kirkman, Roger Kirksey, Roy Kish, Ben	C B C LB T E LB QB LB E G P G/T DB T/C T T LB CB B G B	Cincinnati North Carolina West Texas A&M Ohio State Purdue Notre Dame Washington Dartmouth California St. Bonaventure Clemson West Chester Southwest Texas Purdue Oklahoma State Tulane Temple Colgate Notre Dame Kentucky Kentucky Clemson Washington & Jeffer Maryland Eastern Sh Pittsburgh	62 23 50 51 67 84 56 16 95 13 73 37 5 State 72 20 61 73 76 54 43 71 54 93 rson 19, 3 hore 65, 66 44	23 24 67 30 13 16 7 85 27 80 16 121 45 41 67 134 4 6 3 3 16 20 20 67	2011-* 1956-57 1955-56 1966-72 2012-15 1965-67 1996 1991 2012-17 1933-35 1980-85 1974-75 1970-79 1969-72 1960-64 1958-61, 64-65 1943-55 1985 1997 1956 1987 2002 1933-35 1973-74 1942-49	Landsee, Bob Lang, Israel Lankas, James Lansford, Buck Lapham, Bill Larson, Bill Latimer, Al Laux, Ted Lavender, Joe Lavergne, Damian Lavette, Robert Lawrence, Kent Lawrence, Reggie Laws, Trevor Lawson, Gerard Lazetich, Pete Le Bel, Harper Leathers, Milton LeBlanc, Cre'Von Lechthaler, Roy Ledbetter, Toy Lee, Amp Lee, Bernie Lee, Byron† Leggett, Scott†	G/C B B T C TE CB B DB T RB/KR WR DT CB DT TE G CB B RB B LB G	Wisconsin Tennessee State St. Mary's (TX) Texas Iowa Colorado State Clemson St. Joseph's San Diego State Louisiana Tech Georgia Tech Georgia Tech Georgia Tech Georgia State Stanford Colorado State Stanford Colorado State Georgia Florida Atlantic Lebanon Valley Oklahoma A&M Florida State Villanova Ohio State Central State (OH	65 29 43 79 54 88 29 15, 27 30 68 22 12 ate 80 93, 91 47 73 87 27 34 25 28 11 58	9 65 1 34 12 5 13 5 40 0 1 9 1 56 1 27 16 4 8 4 40 3 1 6 2	1986-87 1964-68 1942 1955-57 1960 1978 1979 1942-44 1973-75 2003 1987 1969 1993 2008-11 2010 1976-77 1990 1933 2018-* 1933 1950, 1953-55 2000 1938 1986-87 1987
Kelce, Jason Keller, Ken Kelley, Bob Kelley, Dwight Kelly, Dennis Kelly, Jim Kelly, Joe Kemp, Jeff Kendricks, Mychal Kenneally, George Kenney, Steve Kersey, Merritt Key, Wade Keyes, Leroy Keys, Howard Khayat, Ed Kilroy, Frank Kimmel, Jon Kinder, Randy King, Don Kirchbaum, Kelly† Kirkland, Levon Kirkman, Roger Kirksey, Roy Kish, Ben Klecko, Dan	C B C LB T E LB QB LB E G P G/T DB T/C T T LB CB B G B DT, FB	Cincinnati North Carolina West Texas A&M Ohio State Purdue Notre Dame Washington Dartmouth California St. Bonaventure Clemson West Chester Southwest Texas Purdue Oklahoma State Tulane Temple Colgate Notre Dame Kentucky Kentucky Clemson Washington & Jeffer Maryland Eastern Sh Pittsburgh Temple	62 23 50 51 67 84 56 16 95 13 73 37 5 State 72 20 61 73 76 54 43 71 54 93 rson 19, 3 hore 65, 66 44 68, 49	23 24 67 30 13 16 7 85 27 80 16 121 45 41 67 134 4 6 3 3 16 20 20 67 16	2011-* 1956-57 1955-56 1966-72 2012-15 1965-67 1996 1991 2012-17 1933-35 1980-85 1974-75 1970-79 1969-72 1960-64 1958-61, 64-65 1943-55 1985 1997 1956 1987 2002 1933-35 1973-74 1942-49 2008	Landsee, Bob Lang, Israel Lankas, James Lansford, Buck Lapham, Bill Larson, Bill Latimer, Al Laux, Ted Lavender, Joe Lavergne, Damian Lavette, Robert Lawrence, Kent Lawrence, Reggie Laws, Trevor Lawson, Gerard Lazetich, Pete Le Bel, Harper Leathers, Milton LeBlanc, Cre'Von Lechthaler, Roy Ledbetter, Toy Lee, Amp Lee, Bernie Lee, Byron† Leggett, Scott† LeJeune, Norman	G/C B B T C TE CB B DB T RB/KR WR DT CB DT TE G B RB B LB G S	Wisconsin Tennessee State St. Mary's (TX) Texas Iowa Colorado State Clemson St. Joseph's San Diego State Louisiana Tech Georgia Tech Georgia Tech Georgia Tech Georgia State Stanford Colorado State Stanford Colorado State Georgia Florida Atlantic Lebanon Valley Oklahoma A&M Florida State Villanova Ohio State Central State (OH LSU	65 29 43 79 54 88 29 15, 27 30 68 22 12 ate 80 93, 91 47 73 87 27 34 25 28 11 58 11 58 75 27	9 65 1 34 12 5 13 5 40 0 1 9 1 56 1 27 16 4 8 4 40 3 1 6 2 0	1986-87 1964-68 1942 1955-57 1960 1978 1979 1942-44 1973-75 2003 1987 1969 1993 2008-11 2010 1976-77 1990 1933 2018-* 1933 1950, 1953-55 2000 1938 1986-87 1987 2003
Kelce, Jason Keller, Ken Kelley, Bob Kelley, Dwight Kelly, Dennis Kelly, Jim Kelly, Joe Kemp, Jeff Kendricks, Mychal Kenneally, George Kenney, Steve Kersey, Merritt Key, Wade Keyes, Leroy Keys, Howard Khayat, Ed Kilroy, Frank Kimmel, Jon Kinder, Randy King, Don Kirchbaum, Kelly† Kirkland, Levon Kirkman, Roger Kirksey, Roy Kish, Ben Klecko, Dan Klingel, John	C B C LB T E LB QB LB E G P G/T DB T/C T T LB CB B G B DT, FB DE	Cincinnati North Carolina West Texas A&M Ohio State Purdue Notre Dame Washington Dartmouth California St. Bonaventure Clemson West Chester Southwest Texas Purdue Oklahoma State Tulane Temple Colgate Notre Dame Kentucky Kentucky Clemson Washington & Jeffer Maryland Eastern Sh Pittsburgh Temple Eastern Kentuck	62 23 50 51 67 84 56 16 95 13 73 37 5 State 72 20 61 73 76 54 43 71 54 93 rson 19, 3 nore 65, 66 44 68, 49 sy	23 24 67 30 13 16 7 85 27 80 16 121 45 41 67 134 4 6 3 3 16 20 20 67 16 21	2011-* 1956-57 1955-56 1966-72 2012-15 1965-67 1996 1991 2012-17 1933-35 1980-85 1974-75 1970-79 1969-72 1960-64 1958-61, 64-65 1943-55 1985 1997 1956 1987 2002 1933-35 1973-74 1942-49 2008 1987-88	Landsee, Bob Lang, Israel Lankas, James Lansford, Buck Lapham, Bill Larson, Bill Latimer, Al Laux, Ted Lavender, Joe Lavergne, Damian Lavette, Robert Lawrence, Kent Lawrence, Reggie Laws, Trevor Lawson, Gerard Lazetich, Pete Le Bel, Harper Leathers, Milton LeBlanc, Cre'Von Lechthaler, Roy Ledbetter, Toy Lee, Amp Lee, Bernie Lee, Byron† Leggett, Scott† LeJeune, Norman LeMaster, Frank	G/C B B T C TE CB B DB T RB/KR WR DT CB DT TE G CB G B RB B LB G S LB	Wisconsin Tennessee State St. Mary's (TX) Texas Iowa Colorado State Clemson St. Joseph's San Diego State Louisiana Tech Georgia Tech Georgia Tech Georgia North Carolina St Notre Dame Oregon State Stanford Colorado State Georgia Florida Atlantic Lebanon Valley Oklahoma A&M Florida State Villanova Ohio State Central State (OH LSU Kentucky	65 29 43 79 54 88 29 15, 27 30 68 22 12 ate 80 93, 91 47 73 87 27 34 35 28 11 58 75 27 55	9 65 1 34 12 5 13 5 40 0 1 9 1 56 1 27 16 4 4 40 3 1 6 2 0 1 2 0 1 1 6 2 0 1 1 1 6 2 0 1 1 0 1 1 0 1 1 1 1 1 1 1 1 1 1 1 1	1986-87 1964-68 1942 1955-57 1960 1978 1979 1942-44 1973-75 2003 1987 1969 1993 2008-11 2010 1976-77 1990 1933 2018-* 1933 1950, 1953-55 2000 1938 1986-87 1987 2003 1974-83
Kelce, Jason Keller, Ken Kelley, Bob Kelley, Dwight Kelly, Dennis Kelly, Jim Kelly, Joe Kemp, Jeff Kendricks, Mychal Kenneally, George Kenney, Steve Kersey, Merritt Key, Wade Keyes, Leroy Keys, Howard Khayat, Ed Kilroy, Frank Kimmel, Jon Kinder, Randy King, Don Kirchbaum, Kelly† Kirkland, Levon Kirkman, Roger Kirksey, Roy Kish, Ben Klecko, Dan Klingel, John Klopenburg, Harry	C B C LB T E LB QB LB E G P G/T DB T/C T T LB CB T LB B G B DT, FB DE T	Cincinnati North Carolina West Texas A&M Ohio State Purdue Notre Dame Washington Dartmouth California St. Bonaventure Clemson West Chester Southwest Texas Purdue Oklahoma State Tulane Temple Colgate Notre Dame Kentucky Kentucky Clemson Washington & Jeffer Maryland Eastern Sh Pittsburgh Temple Eastern Kentuck Fordham	62 23 50 51 67 84 56 16 95 13 73 37 5 State 72 20 61 73 76 54 43 71 54 93 rson 19, 3 nore 65, 66 44 68, 49 sy	23 24 67 30 13 16 7 85 27 80 16 121 45 41 67 134 4 6 3 3 16 20 20 67 16 21 0	2011-* 1956-57 1955-56 1966-72 2012-15 1965-67 1996 1991 2012-17 1933-35 1980-85 1974-75 1970-79 1969-72 1960-64 1958-61, 64-65 1943-55 1985 1997 1956 1987 2002 1933-35 1973-74 1942-49 2008 1987-88 1936	Landsee, Bob Lang, Israel Lankas, James Lansford, Buck Lapham, Bill Larson, Bill Latimer, Al Laux, Ted Lavender, Joe Lavergne, Damian Lavette, Robert Lawrence, Kent Lawrence, Reggie Laws, Trevor Lawson, Gerard Lazetich, Pete Le Bel, Harper Leathers, Milton LeBlanc, Cre'Von Lechthaler, Roy Ledbetter, Toy Lee, Amp Lee, Bernie Lee, Byron† Leggett, Scott† LeJeune, Norman LeMaster, Frank Leonard, Jim	G/C B B T C TE CB B DB T RB/KR WR DT CB DT TE G B RB B LB G S LB B	Wisconsin Tennessee State St. Mary's (TX) Texas Iowa Colorado State Clemson St. Joseph's San Diego State Louisiana Tech Georgia Tech Georgia Tech Georgia Tech Georgia State Stanford Colorado State Stanford Colorado State Georgia Florida Atlantic Lebanon Valley Oklahoma A&M Florida State Villanova Ohio State Central State (OH LSU Kentucky Notre Dame	65 29 43 79 54 88 29 15, 27 30 68 22 12 ate 80 93, 91 47 73 87 27 34 34 25 28 11 58 75 57	9 65 1 34 12 5 13 5 40 0 1 9 1 56 1 27 16 4 4 40 3 1 6 2 0 0 1 1 6 6 1 6 1 6 1 6 1 6 1 6 1 6 1 6	1986-87 1964-68 1942 1955-57 1960 1978 1979 1942-44 1973-75 2003 1987 1969 1993 2008-11 2010 1976-77 1990 1933 2018-* 1933 1950, 1953-55 2000 1938 1986-87 1987 2003 1974-83 1934-37
Kelce, Jason Keller, Ken Kelley, Bob Kelley, Dwight Kelly, Dennis Kelly, Jim Kelly, Joe Kemp, Jeff Kendricks, Mychal Kenneally, George Kenney, Steve Kersey, Merritt Key, Wade Keyes, Leroy Keys, Howard Khayat, Ed Kilroy, Frank Kimmel, Jon Kinder, Randy King, Don Kirchbaum, Kelly† Kirkland, Levon Kirkman, Roger Kirksey, Roy Kish, Ben Klecko, Dan Klingel, John	C B C LB T E LB QB LB E G P G/T DB T/C T T LB CB B G B DT, FB DE	Cincinnati North Carolina West Texas A&M Ohio State Purdue Notre Dame Washington Dartmouth California St. Bonaventure Clemson West Chester Southwest Texas Purdue Oklahoma State Tulane Temple Colgate Notre Dame Kentucky Kentucky Clemson Washington & Jeffer Maryland Eastern Sh Pittsburgh Temple Eastern Kentuck	62 23 50 51 67 84 56 16 95 13 73 37 5 State 72 20 61 73 76 54 43 71 54 93 rson 19, 3 nore 65, 66 44 68, 49 sy	23 24 67 30 13 16 7 85 27 80 16 121 45 41 67 134 4 6 3 3 16 20 20 67 16 21	2011-* 1956-57 1955-56 1966-72 2012-15 1965-67 1996 1991 2012-17 1933-35 1980-85 1974-75 1970-79 1969-72 1960-64 1958-61, 64-65 1943-55 1985 1997 1956 1987 2002 1933-35 1973-74 1942-49 2008 1987-88	Landsee, Bob Lang, Israel Lankas, James Lansford, Buck Lapham, Bill Larson, Bill Latimer, Al Laux, Ted Lavender, Joe Lavergne, Damian Lavette, Robert Lawrence, Kent Lawrence, Reggie Laws, Trevor Lawson, Gerard Lazetich, Pete Le Bel, Harper Leathers, Milton LeBlanc, Cre'Von Lechthaler, Roy Ledbetter, Toy Lee, Amp Lee, Bernie Lee, Byron† Leggett, Scott† LeJeune, Norman LeMaster, Frank	G/C B B T C TE CB B DB T RB/KR WR DT CB DT TE G CB G B RB B LB G S LB	Wisconsin Tennessee State St. Mary's (TX) Texas Iowa Colorado State Clemson St. Joseph's San Diego State Louisiana Tech Georgia Tech Georgia Tech Georgia North Carolina St Notre Dame Oregon State Stanford Colorado State Georgia Florida Atlantic Lebanon Valley Oklahoma A&M Florida State Villanova Ohio State Central State (OH LSU Kentucky	65 29 43 79 54 88 29 15, 27 30 68 22 12 ate 80 93, 91 47 73 87 27 34 35 28 11 58 75 27 55	9 65 1 34 12 5 13 5 40 0 1 9 1 56 1 27 16 4 4 40 3 1 6 2 0 1 2 0 1 1 6 2 0 1 1 1 6 2 0 1 1 0 1 1 0 1 1 1 1 1 1 1 1 1 1 1 1	1986-87 1964-68 1942 1955-57 1960 1978 1979 1942-44 1973-75 2003 1987 1969 1993 2008-11 2010 1976-77 1990 1933 2018-* 1933 1950, 1953-55 2000 1938 1986-87 1987 2003 1974-83

5	

Levens, Dorsey	RB	Georgia Tech	25	31	2002, 2004	Marcus, Alex	Ε	Temple	20	0	1933
Lewis, Chad	TE	BYU	89	110	1997-05	Mark, Greg	DE	Miami (FL)	91	2	1990
Lewis, Dion	RB	Pittsburgh	28	24	2011-12	Maronic, Duke	G	No College	61	67	1944-50
Lewis, Greg	WR	Illinois	83	90	2003-08	Marsh, Curtis	CB	Utah State	31	23	2011-13
Lewis, Joe	T	Compton CC	71	13	1962	Marshall, Anthony	SS	LSU	35	16	1998
Lewis, Michael	S	Colorado	32	76	2002-06	Marshall, Byron	RB	Oregon	39	3	2016
Lewis, Thad	QB	Duke	9	0	2015	Marshall, Keyonta	DT	Grand Valley State	65	1	2005
Leyendecker, Tex	T	Vanderbilt	35	2	1933	Marshall, Larry	KR	Maryland	22	44	1974-77
Lilly, Sammy	DB	Georgia Tech	37	23	1989-90	Marshall, Whit	LB	Georgia	58	1	1996
Lince, Dave	TE	North Dakota	87	18	1966-67	Martin, Aaron	DB	North Carolina Centra	al 42	28	1966-67
Lindley, Trevard	CB	Kentucky	35	11	2010	Martin, Cecil	FB	Wisconsin	38	60	1999-2002
Lindskog, Vic	С	Stanford	52	78	1944-51	Martin, Kelvin	WR	Boston College	84	9	1995
Lio, Augie	G	Georgetown	62	11	1946	Martin, Steve	DT		3, 91	25	1998-99
Lipski, John	С	Temple	20	18	1933-34	Mass, Wayne	T	Clemson	78	3	1972
Liske, Pete	QB	Penn State	14	28	1971-72	Masters, Bob	В	Baylor 30, 3°	1, 33	16	1937-38, 41-43
Liter, Greg†	DE	lowa	99	1	1987	Masters, Walt	В	Pennsylvania	53	2	1936
Little, Dave	TE	Middle Tennessee	St. 89	69	1985-89	Matesic, Ed	В	Pittsburgh	12	22	1934-35
Lloyd, Dave	LB/K	Georgia	52	105	1963-70	Mathews, Ryan	RB	Fresno State	24	26	2015-16
Lloyd, Greg	LB	Connecticut	96	0	2011	Mathis, Evan	G	Alabama	69	56	2011-14
Lofton, James	WR	Stanford	80	9	1993	Matson, Ollie	В	San Francisco City JC	33	40	1964-66
Logan, Bennie	DT	LSU	96	59	2013-16	Matthews, Casey	LB	Oregon	50	64	2011-14
Logan, Randy	S	Michigan	41	159	1973-83	Matthews, Jordan	WR	•	1, 80	60	2014-16, 18
Long, Chris	DE	Virginia	56	32	2017-18	Mavraides, Menil	G		4, 65	24	1954, 1957
Long, Matt†	C	San Diego State	61	3	1987	Maxwell, Byron	СВ	Clemson	31	14	2015
Long, Travis	LB	Washington State	57	0	2014-15	May, Dean	QB	Louisville	5	2	1984
Looney, Don	E	TCU	30	11	1940	Mayberry, Jermane	G/T	Texas A&M-Kingsville	-	112	1996-2004
Lou, Ron	C	Arizona State	30, 51	14	1975	Mayes, Rufus	T	Ohio State	77	16	1979
Louderback, Tom	LB	San Jose State	61	24	1958-59	Maynard, Les	В	Rider	21	0	1933
Lovato, Rick	LS	Old Dominion	45	35	2016-*	Mays, Joe	LB	North Dakota State	51	13	2008-09
Love, Clarence	CB	Toledo	28	6	1998	Mazzanti, Jerry	E	Arkansas	62	5	1963
Love, Sean	G	Penn State	64	0	1997	McAfee, Wesley	В	Duke	40	8	1941
Lucas, Dick	E	Boston College	87	38	1960-63	McAlister, James	RB	UCLA	43	27	1975-76
		-				MICALISTEL, James	מאו		40	21	
Luack Rill	(4	Arizona	62	11	1975	McRrian Mat	P	Hawaii	1	13	2012
Lueck, Bill	G F	Arizona	62 89	11 12	1975 1957	McBriar, Mat	P ne	Hawaii Florida	1 57	13 n	2012 2016
Luft, Don	Е	Indiana	89	12	1954	McCalister, Alex	DE	Florida	57	0	2016
Luft, Don Luken, Tom	E G	Indiana Purdue	89 63	12 64	1954 1972-78	McCalister, Alex McCants, Darnerien	DE WR	Florida Delaware State	57 85	0 12	2016 2005
Luft, Don Luken, Tom Lusk, Herb	E G RB	Indiana Purdue Long Beach State	89 63 32	12 64 28	1954 1972-78 1976-78	McCalister, Alex McCants, Darnerien McChesney, Bob	DE WR E	Florida Delaware State Hardin-Simmons	57 85 86	0 12 0	2016 2005 1950
Luft, Don Luken, Tom Lusk, Herb M	E G RB POS	Indiana Purdue Long Beach State COLLEGE	89 63 32 JRSY	12 64 28 GMS	1954 1972-78 1976-78 YEARS	McCalister, Alex McCants, Darnerien McChesney, Bob McClellan, Mike	DE WR E B	Florida Delaware State Hardin-Simmons Oklahoma	57 85 86 23	0 12 0 24	2016 2005 1950 1962-63
Luft, Don Luken, Tom Lusk, Herb M MacAfee, Ken	E G RB POS	Indiana Purdue Long Beach State COLLEGE Alabama	89 63 32 JRSY 80	12 64 28 GMS	1954 1972-78 1976-78 YEARS 1959	McCalister, Alex McCants, Darnerien McChesney, Bob McClellan, Mike McCloskey, Mike	DE WR E B TE	Florida Delaware State Hardin-Simmons Oklahoma Penn State	57 85 86 23 84	0 12 0 24 1	2016 2005 1950 1962-63 1987
Luft, Don Luken, Tom Lusk, Herb M MacAfee, Ken MacDowell, Jay	E G RB POS E E	Indiana Purdue Long Beach State COLLEGE Alabama Washington	89 63 32 JRSY 80 85, 88	12 64 28 GMS 4 62	1954 1972-78 1976-78 YEARS 1959 1946-51	McCalister, Alex McCants, Darnerien McChesney, Bob McClellan, Mike McCloskey, Mike McCoo, Eric	DE WR E B TE RB	Florida Delaware State Hardin-Simmons Oklahoma Penn State Penn State	57 85 86 23 84 22	0 12 0 24 1	2016 2005 1950 1962-63 1987 2004
Luft, Don Luken, Tom Lusk, Herb M MacAfee, Ken MacDowell, Jay Macioszczyk, Art	E G RB POS E E B	Indiana Purdue Long Beach State COLLEGE Alabama Washington Western Michigan	89 63 32 JRSY 80 85, 88 31	12 64 28 GMS 4 62 21	1954 1972-78 1976-78 YEARS 1959 1946-51 1944-47	McCalister, Alex McCants, Darnerien McChesney, Bob McClellan, Mike McCloskey, Mike McCoo, Eric McCoy, LeSean	DE WR E B TE RB RB	Florida Delaware State Hardin-Simmons Oklahoma Penn State Penn State Pittsburgh	57 85 86 23 84 22 9, 25	0 12 0 24 1 1 90	2016 2005 1950 1962-63 1987 2004 2009-14
Luft, Don Luken, Tom Lusk, Herb M MacAfee, Ken MacDowell, Jay Macioszczyk, Art Mack, Bill	E G RB POS E E E B FL	Indiana Purdue Long Beach State COLLEGE Alabama Washington Western Michigan Notre Dame	89 63 32 JRSY 80 85, 88 31 25	12 64 28 GMS 4 62 21 8	1954 1972-78 1976-78 YEARS 1959 1946-51 1944-47 1964	McCalister, Alex McCants, Darnerien McChesney, Bob McClellan, Mike McCloskey, Mike McCoo, Eric McCoy, LeSean McCoy, Matt	DE WR E B TE RB RB LB	Florida Delaware State Hardin-Simmons Oklahoma Penn State Penn State Pittsburgh San Diego State	57 85 86 23 84 22 9, 25 51	0 12 0 24 1 1 90 26	2016 2005 1950 1962-63 1987 2004 2009-14 2005-07
Luft, Don Luken, Tom Lusk, Herb M MacAfee, Ken MacDowell, Jay Macioszczyk, Art Mack, Bill Mackey, Kyle	E RB POS E E E B FL QB	Indiana Purdue Long Beach State COLLEGE Alabama Washington Western Michigan Notre Dame Texas A&M-Comm	89 63 32 JRSY 80 85, 88 31 25 erce11	12 64 28 GMS 4 62 21 8 0	1954 1972-78 1976-78 YEARS 1959 1946-51 1944-47 1964 1986	McCalister, Alex McCants, Darnerien McChesney, Bob McClellan, Mike McCloskey, Mike McCoo, Eric McCoy, LeSean McCoy, Matt McCoy, Pat	DE WR E B TE RB RB LB	Florida Delaware State Hardin-Simmons Oklahoma Penn State Penn State Pittsburgh San Diego State West Texas A&M	57 85 86 23 84 22 9, 25 51 68	0 12 0 24 1 1 90 26	2016 2005 1950 1962-63 1987 2004 2009-14 2005-07 2006
Luft, Don Luken, Tom Lusk, Herb M MacAfee, Ken MacDowell, Jay Macioszczyk, Art Mack, Bill Mackey, Kyle Mackrides, Bill	E G RB POS E E E B FL QB B	Indiana Purdue Long Beach State COLLEGE Alabama Washington Western Michigan Notre Dame Texas A&M-Comm Nevada	89 63 32 JRSY 80 85, 88 31 25 erce11 39	12 64 28 GMS 4 62 21 8 0 39	1954 1972-78 1976-78 YEARS 1959 1946-51 1944-47 1964 1986 1947-51	McCalister, Alex McCants, Darnerien McChesney, Bob McClellan, Mike McCloskey, Mike McCoo, Eric McCoy, LeSean McCoy, Matt McCoy, Pat McCrary, Fred	DE WR E B TE RB RB LB T	Plorida Delaware State Hardin-Simmons Oklahoma Penn State Penn State Pittsburgh San Diego State West Texas A&M Mississippi State	57 85 86 23 84 22 9, 25 51 68 41	0 12 0 24 1 1 90 26 0	2016 2005 1950 1962-63 1987 2004 2009-14 2005-07 2006 1995
Luft, Don Luken, Tom Lusk, Herb M MacAfee, Ken MacDowell, Jay Macioszczyk, Art Mack, Bill Mackey, Kyle Mackrides, Bill Maclin, Jeremy	E G RB POS E E B FL QB B WR	Indiana Purdue Long Beach State COLLEGE Alabama Washington Western Michigan Notre Dame Texas A&M-Comm Nevada Missouri	89 63 32 JRSY 80 85, 88 31 25 erce11 39 18	12 64 28 GMS 4 62 21 8 0 39 75	1954 1972-78 1976-78 YEARS 1959 1946-51 1944-47 1964 1986 1947-51 2009-14	McCalister, Alex McCants, Darnerien McChesney, Bob McClellan, Mike McCloskey, Mike McCoo, Eric McCoy, LeSean McCoy, Matt McCoy, Pat McCrary, Fred McCray, Bobby	DE WR E B TE RB RB LB T FB DE	Florida Delaware State Hardin-Simmons Oklahoma Penn State Penn State Pittsburgh San Diego State West Texas A&M Mississippi State Florida	57 85 86 23 84 22 9, 25 51 68 41 73	0 12 0 24 1 1 90 26 0 13	2016 2005 1950 1962-63 1987 2004 2009-14 2005-07 2006 1995 2010
Luft, Don Luken, Tom Lusk, Herb M MacAfee, Ken MacDowell, Jay Macioszczyk, Art Mack, Bill Mackey, Kyle Mackrides, Bill Maclin, Jeremy MacMurdo, Jim	E G RB POS E E B FL QB B WR T	Indiana Purdue Long Beach State COLLEGE Alabama Washington Western Michigan Notre Dame Texas A&M-Comm Nevada Missouri Pittsburgh	89 63 32 JRSY 80 85, 88 31 25 erce11 39 18 6, 20	12 64 28 GMS 4 62 21 8 0 39 75 27	1954 1972-78 1976-78 YEARS 1959 1946-51 1944-47 1964 1986 1947-51 2009-14 1934-37	McCalister, Alex McCants, Darnerien McChesney, Bob McClellan, Mike McCloskey, Mike McCoo, Eric McCoy, LeSean McCoy, Matt McCoy, Pat McCrary, Fred McCray, Bobby McCullough, Hugh	DE WR E B TE RB RB LB T FB DE B	Florida Delaware State Hardin-Simmons Oklahoma Penn State Penn State Pittsburgh San Diego State West Texas A&M Mississippi State Florida Oklahoma	57 85 86 23 84 22 9, 25 51 68 41 73 NA	0 12 0 24 1 1 90 26 0 13 1	2016 2005 1950 1962-63 1987 2004 2009-14 2005-07 2006 1995 2010 1943
Luft, Don Luken, Tom Lusk, Herb M MacAfee, Ken MacDowell, Jay Macioszczyk, Art Mack, Bill Mackey, Kyle Mackrides, Bill Maclin, Jeremy MacMurdo, Jim Maddox, Avonte	E G RB POS E E B FL QB B WR T CB	Indiana Purdue Long Beach State COLLEGE Alabama Washington Western Michigan Notre Dame Texas A&M-Comm Nevada Missouri Pittsburgh Pittsburgh	89 63 32 JRSY 80 85, 88 31 25 erce11 39 18 6, 20 29	12 64 28 GMS 4 62 21 8 0 39 75 27 13	1954 1972-78 1976-78 YEARS 1959 1946-51 1944-47 1964 1986 1947-51 2009-14 1934-37 2018-*	McCalister, Alex McCants, Darnerien McChesney, Bob McClellan, Mike McCloskey, Mike McCoo, Eric McCoy, LeSean McCoy, Matt McCoy, Pat McCrary, Fred McCray, Bobby McCullough, Hugh McCusker, Jim	DE WR E B TE RB RB LB T FB DE B T	Florida Delaware State Hardin-Simmons Oklahoma Penn State Penn State Pittsburgh San Diego State West Texas A&M Mississippi State Florida Oklahoma Pittsburgh	57 85 86 23 84 22 9, 25 51 68 41 73 NA 75	0 12 0 24 1 1 90 26 0 13 1 1	2016 2005 1950 1962-63 1987 2004 2009-14 2005-07 2006 1995 2010 1943 1959-62
Luft, Don Luken, Tom Lusk, Herb M MacAfee, Ken MacDowell, Jay Macioszczyk, Art Mack, Bill Mackey, Kyle Mackrides, Bill Maclin, Jeremy MacMurdo, Jim Maddox, Avonte Maehl, Jeff	E G RB POS E E E B FL QB B WR T CB WR	Indiana Purdue Long Beach State COLLEGE Alabama Washington Western Michigan Notre Dame Texas A&M-Comm Nevada Missouri Pittsburgh Pittsburgh Oregon	89 63 32 JRSY 80 85, 88 31 25 erce11 39 18 6, 20 29 88	12 64 28 GMS 4 62 21 8 0 39 75 27 13 24	1954 1972-78 1976-78 YEARS 1959 1946-51 1944-47 1964 1986 1947-51 2009-14 1934-37 2018-* 2013-14	McCalister, Alex McCants, Darnerien McChesney, Bob McClellan, Mike McCloskey, Mike McCoo, Eric McCoy, LeSean McCoy, Matt McCoy, Pat McCrary, Fred McCray, Bobby McCullough, Hugh McCusker, Jim McDonald, Don	DE WR E B TE RB RB LB T FB DE B T	Florida Delaware State Hardin-Simmons Oklahoma Penn State Penn State Pittsburgh San Diego State West Texas A&M Mississippi State Florida Oklahoma Pittsburgh Oklahoma	57 85 86 23 84 22 7, 25 51 68 41 73 NA 75 81	0 12 0 24 1 1 90 26 0 13 1 1 51	2016 2005 1950 1962-63 1987 2004 2009-14 2005-07 2006 1995 2010 1943 1959-62 1944-45
Luft, Don Luken, Tom Lusk, Herb M MacAfee, Ken MacDowell, Jay Macioszczyk, Art Mack, Bill Mackey, Kyle Mackrides, Bill Maclin, Jeremy MacMurdo, Jim Maddox, Avonte Maehl, Jeff Magee, John	E G RB POS E E B FL QB B WR T CB WR G	Indiana Purdue Long Beach State COLLEGE Alabama Washington Western Michigan Notre Dame Texas A&M-Comm Nevada Missouri Pittsburgh Pittsburgh Oregon Rice	89 63 32 80 85, 88 31 25 erce11 39 18 6, 20 29 88 67	12 64 28 GMS 4 62 21 8 0 39 75 27 13 24 91	1954 1972-78 1976-78 YEARS 1959 1946-51 1944-47 1964 1986 1947-51 2009-14 1934-37 2018-* 2013-14 1948-55	McCalister, Alex McCants, Darnerien McChesney, Bob McClellan, Mike McCloskey, Mike McCoo, Eric McCoy, LeSean McCoy, Matt McCoy, Pat McCrary, Fred McCray, Bobby McCullough, Hugh McCusker, Jim McDonald, Don McDonald, Lester	DE WR E B TE RB RB LB T FB DE B T E	Plorida Delaware State Hardin-Simmons Oklahoma Penn State Penn State Pittsburgh San Diego State West Texas A&M Mississippi State Florida Oklahoma Pittsburgh Oklahoma Nebraska 76	57 85 86 23 84 22 9, 25 51 68 41 73 NA 75 81 6, 26	0 12 0 24 1 1 90 26 0 13 1 1 51 15 9	2016 2005 1950 1962-63 1987 2004 2009-14 2005-07 2006 1995 2010 1943 1959-62 1944-45 1940
Luft, Don Luken, Tom Lusk, Herb M MacAfee, Ken MacDowell, Jay Macioszczyk, Art Mack, Bill Mackey, Kyle Mackrides, Bill Maclin, Jeremy MacMurdo, Jim Maddox, Avonte Maehl, Jeff Magee, John Mahalic, Drew	E G RB POS E E B FL QB B WR T CB WR G LB	Indiana Purdue Long Beach State COLLEGE Alabama Washington Western Michigan Notre Dame Texas A&M-Comm Nevada Missouri Pittsburgh Pittsburgh Oregon Rice Notre Dame	89 63 32 80 85, 88 31 25 erce11 39 18 6, 20 29 88 67 54	12 64 28 GMS 4 62 21 8 0 39 75 27 13 24 91 36	1954 1972-78 1976-78 YEARS 1959 1946-51 1944-47 1964 1986 1947-51 2009-14 1934-37 2018-* 2013-14 1948-55 1976-78	McCalister, Alex McCants, Darnerien McChesney, Bob McClellan, Mike McCloskey, Mike McCoo, Eric McCoy, LeSean McCoy, Matt McCoy, Pat McCrary, Fred McCray, Bobby McCullough, Hugh McCusker, Jim McDonald, Don McDonald, Lester McDonald, Tommy	DE WR E B TE RB RB LB T FB DE B T E E	Florida Delaware State Hardin-Simmons Oklahoma Penn State Penn State Pittsburgh San Diego State West Texas A&M Mississippi State Florida Oklahoma Pittsburgh Oklahoma Nebraska Oklahoma	57 85 86 23 84 22 9, 25 51 68 41 73 NA 75 81 6, 26 25	0 12 0 24 1 1 90 26 0 13 1 1 51 15 9 88	2016 2005 1950 1962-63 1987 2004 2009-14 2005-07 2006 1995 2010 1943 1959-62 1944-45 1940 1957-63
Luft, Don Luken, Tom Lusk, Herb M MacAfee, Ken MacDowell, Jay Macioszczyk, Art Mack, Bill Mackey, Kyle Mackrides, Bill Maclin, Jeremy MacMurdo, Jim Maddox, Avonte Maehl, Jeff Magee, John Mahalic, Drew Mahe, Reno	E G RB POS E E B FL QB B WR T CB WR G LB RB/KR	Indiana Purdue Long Beach State COLLEGE Alabama Washington Western Michigan Notre Dame Texas A&M-Comm Nevada Missouri Pittsburgh Oregon Rice Notre Dame BYU	89 63 32 80 85, 88 31 25 erce11 39 18 6, 20 29 88 67 54 34	12 64 28 GMS 4 62 21 8 0 39 75 27 13 24 91 36 55	1954 1972-78 1976-78 YEARS 1959 1946-51 1944-47 1964 1986 1947-51 2009-14 1934-37 2018-* 2013-14 1948-55 1976-78 2003-07	McCalister, Alex McCants, Darnerien McChesney, Bob McClellan, Mike McCloskey, Mike McCoo, Eric McCoy, LeSean McCoy, Pat McCrary, Fred McCray, Bobby McCullough, Hugh McCusker, Jim McDonald, Don McDonald, Lester McDonough, Robert	DE WR E B TE RB RB LB T FB DE B T E FL G	Florida Delaware State Hardin-Simmons Oklahoma Penn State Penn State Pittsburgh San Diego State West Texas A&M Mississippi State Florida Oklahoma Pittsburgh Oklahoma Nebraska Oklahoma Duke	57 85 86 23 84 22 97, 25 51 68 41 73 NA 75 81 6, 26 25 64	0 12 0 24 1 1 90 26 0 13 1 1 51 15 9 88 10	2016 2005 1950 1962-63 1987 2004 2009-14 2005-07 2006 1995 2010 1943 1959-62 1944-45 1940 1957-63 1942-46
Luft, Don Luken, Tom Lusk, Herb M MacAfee, Ken MacDowell, Jay Macioszczyk, Art Mack, Bill Mackey, Kyle Mackrides, Bill Maclin, Jeremy MacMurdo, Jim Maddox, Avonte Maehl, Jeff Magee, John Mahalic, Drew Mahe, Reno Mailata, Jordan	E G RB POS E E B FL QB B WR T CB WR G LB RB/KR T	Indiana Purdue Long Beach State COLLEGE Alabama Washington Western Michigan Notre Dame Texas A&M-Comm Nevada Missouri Pittsburgh Pittsburgh Oregon Rice Notre Dame BYU	89 63 32 80 85, 88 31 25 erce11 39 18 6, 20 29 88 67 54 34	12 64 28 GMS 4 62 21 8 0 39 75 27 13 24 91 36 55 0	1954 1972-78 1976-78 YEARS 1959 1946-51 1944-47 1964 1986 1947-51 2009-14 1934-37 2018-* 2013-14 1948-55 1976-78 2003-07 2018-*	McCalister, Alex McCants, Darnerien McChesney, Bob McClellan, Mike McCloskey, Mike McCoo, Eric McCoy, LeSean McCoy, Matt McCoy, Pat McCrary, Fred McCray, Bobby McCullough, Hugh McCusker, Jim McDonald, Don McDonald, Lester McDonough, Robert McDougle, Dexter	DE WR E B TE RB RB LB T FB DE B T E C G CB	Florida Delaware State Hardin-Simmons Oklahoma Penn State Penn State Pittsburgh San Diego State West Texas A&M Mississippi State Florida Oklahoma Pittsburgh Oklahoma Nebraska Oklahoma Duke Maryland 33	57 85 86 23 84 22 97, 25 51 68 41 73 NA 75 81 66, 26 25 64 33, 34	0 12 0 24 1 1 90 26 0 13 1 1 51 15 9 88 10	2016 2005 1950 1962-63 1987 2004 2009-14 2005-07 2006 1995 2010 1943 1959-62 1944-45 1940 1957-63 1942-46 2017, 2018
Luft, Don Luken, Tom Lusk, Herb M MacAfee, Ken MacDowell, Jay Macioszczyk, Art Mack, Bill Mackey, Kyle Mackrides, Bill Maclin, Jeremy MacMurdo, Jim Maddox, Avonte Maehl, Jeff Magee, John Mahalic, Drew Mahe, Reno Mailata, Jordan Mallory, John	E G RB POS E E B FL QB B WR T CB WR G LB RB/KR T B	Indiana Purdue Long Beach State COLLEGE Alabama Washington Western Michigan Notre Dame Texas A&M-Comm Nevada Missouri Pittsburgh Oregon Rice Notre Dame BYU West Virginia	89 63 32 85, 88 31 25 erce11 39 18 6, 20 29 88 67 54 34 68 47	12 64 28 GMS 4 62 21 8 0 39 75 27 13 24 91 36 55 0	1954 1972-78 1976-78 YEARS 1959 1946-51 1944-47 1964 1986 1947-51 2009-14 1934-37 2018-* 2013-14 1948-55 1976-78 2003-07 2018-*	McCalister, Alex McCants, Darnerien McChesney, Bob McClellan, Mike McCloskey, Mike McCoo, Eric McCoy, LeSean McCoy, Pat McCrary, Fred McCrary, Fred McCray, Bobby McCullough, Hugh McCusker, Jim McDonald, Don McDonald, Lester McDonald, Tommy McDonough, Robert McDougle, Dexter McDougle, Jerome	DE WR E B TE RB RB LB T FB DE B T E C C B C C B D E	Florida Delaware State Hardin-Simmons Oklahoma Penn State Penn State Pittsburgh San Diego State West Texas A&M Mississippi State Florida Oklahoma Pittsburgh Oklahoma Nebraska Oklahoma Duke Maryland Miami (FL)	57 85 86 23 84 22 9, 25 51 68 41 73 NA 75 6, 26 25 64 43, 34 95	0 12 0 24 1 1 90 26 0 13 1 1 51 15 9 88 10 10 33	2016 2005 1950 1962-63 1987 2004 2009-14 2005-07 2006 1995 2010 1943 1959-62 1944-45 1940 1957-63 1942-46 2017, 2018 2003-07
Luft, Don Luken, Tom Lusk, Herb M MacAfee, Ken MacDowell, Jay Macioszczyk, Art Mack, Bill Mackey, Kyle Mackrides, Bill Maclin, Jeremy MacMurdo, Jim Maddox, Avonte Maehl, Jeff Magee, John Mahalic, Drew Mahe, Reno Mailata, Jordan Mallory, John Malone, Art	E G RB POS E E B FL QB B WR T CB WR G LB RB/KR T B RB	Indiana Purdue Long Beach State COLLEGE Alabama Washington Western Michigan Notre Dame Texas A&M-Comm Nevada Missouri Pittsburgh Oregon Rice Notre Dame BYU West Virginia Arizona State	89 63 32 80 85, 88 31 25 erce11 39 18 6, 20 29 88 67 54 34 68 47 26	12 64 28 GMS 4 62 21 8 0 39 75 27 13 24 91 36 55 0	1954 1972-78 1976-78 YEARS 1959 1946-51 1944-47 1964 1986 1947-51 2009-14 1934-37 2018-* 2013-14 1948-55 1976-78 2003-07 2018-* 1968 1975-76	McCalister, Alex McCants, Darnerien McChesney, Bob McClellan, Mike McCloskey, Mike McCoo, Eric McCoy, LeSean McCoy, Pat McCrary, Fred McCrary, Fred McCray, Bobby McCullough, Hugh McCusker, Jim McDonald, Don McDonald, Lester McDonald, Tommy McDonough, Robert McDougle, Dexter McDougle, Jerome McFadden, Paul	DE WR E B TE RB RB LB T FB DE B C C B C B C C B C C B C C B C C B C C B C C B C C B C C B C C B C C B C B C C B C C B C C B C C B C C B C C B C C B C C B C C B C C B C B C C B C C B C C B C C B C C B C C B C C B C C B C C B C C B C B C C B C C B C C B C C B C C B C C B C C B C C B C C B C C B C B C C B C C B C C B C C B C C B C C B C C B C C B C C B C C B C B C C B C C B C C B C C B C C B C C B C C B C C B C C B C C B C B C C C B C C C B C	Plorida Delaware State Hardin-Simmons Oklahoma Penn State Penn State Pittsburgh San Diego State West Texas A&M Mississippi State Florida Oklahoma Pittsburgh Oklahoma Nebraska Oklahoma Duke Maryland Miami (FL) Youngstown State	57 85 86 23 84 22 9, 25 51 68 41 73 NA 75 81 6, 26 25 64 43, 34 95 8	0 12 0 24 1 1 90 26 0 13 1 1 51 15 9 88 10 10 33 60	2016 2005 1950 1962-63 1987 2004 2009-14 2005-07 2006 1995 2010 1943 1959-62 1944-45 1940 1957-63 1942-46 2017, 2018 2003-07 1984-87
Luft, Don Luken, Tom Lusk, Herb M MacAfee, Ken MacDowell, Jay Macioszczyk, Art Mack, Bill Mackey, Kyle Mackrides, Bill Maclin, Jeremy MacMurdo, Jim Maddox, Avonte Maehl, Jeff Magee, John Mahalic, Drew Mahe, Reno Mailata, Jordan Mallory, John Malone, Art Mamula, Mike	E G RB POS E E B FL QB B WR T CB WR G LB RB/KR T B RB/KR	Indiana Purdue Long Beach State COLLEGE Alabama Washington Western Michigan Notre Dame Texas A&M-Comm Nevada Missouri Pittsburgh Oregon Rice Notre Dame BYU West Virginia Arizona State Boston College	89 63 32 85, 88 31 25 erce11 39 18 6, 20 29 88 67 54 34 68 47 26 59	12 64 28 GMS 4 62 21 8 0 39 75 27 13 24 91 36 55 0	1954 1972-78 1976-78 YEARS 1959 1946-51 1944-47 1964 1986 1947-51 2009-14 1934-37 2018-* 2013-14 1948-55 1976-78 2003-07 2018-* 1968 1975-76 1995-2000	McCalister, Alex McCants, Darnerien McChesney, Bob McClellan, Mike McCloskey, Mike McCoo, Eric McCoy, LeSean McCoy, Pat McCrary, Fred McCray, Bobby McCullough, Hugh McCusker, Jim McDonald, Don McDonald, Lester McDonald, Tommy McDonough, Robert McDougle, Dexter McDougle, Jerome McFadden, Paul McGill, T.Y.	DE WR E B TE RB RB LB T FB DE B T C C C C C C C C C C C C C C C C C C	Plorida Delaware State Hardin-Simmons Oklahoma Penn State Penn State Pittsburgh San Diego State West Texas A&M Mississippi State Florida Oklahoma Pittsburgh Oklahoma Nebraska Oklahoma Duke Maryland Miami (FL) Youngstown State North Carolina State	57 85 86 23 84 22 7, 25 51 68 41 73 NA 75 81 65, 26 25 64 43, 34 95 8 74	0 12 0 24 1 1 90 26 0 13 1 1 51 15 9 88 10 10 33 60 2	2016 2005 1950 1962-63 1987 2004 2009-14 2005-07 2006 1995 2010 1943 1959-62 1944-45 1940 1957-63 1942-46 2017, 2018 2003-07 1984-87 2018
Luft, Don Luken, Tom Lusk, Herb M MacAfee, Ken MacDowell, Jay Macioszczyk, Art Mack, Bill Mackey, Kyle Mackrides, Bill Maclin, Jeremy MacMurdo, Jim Maddox, Avonte Maehl, Jeff Magee, John Mahalic, Drew Mahe, Reno Mailata, Jordan Mallory, John Malone, Art Mamula, Mike Mandarino, Mike	E G RB POS E E B FL QB B WR T CB WR G LB RB/KR T B RB CG	Indiana Purdue Long Beach State COLLEGE Alabama Washington Western Michigan Notre Dame Texas A&M-Comm Nevada Missouri Pittsburgh Oregon Rice Notre Dame BYU West Virginia Arizona State Boston College LaSalle	89 63 32 85, 88 31 25 erce11 39 18 6, 20 29 88 67 54 34 68 47 26 59 62	12 64 28 GMS 4 62 21 8 0 39 75 27 13 24 91 36 55 0	1954 1972-78 1976-78 YEARS 1959 1946-51 1944-47 1964 1986 1947-51 2009-14 1934-37 2018-* 2013-14 1948-55 1976-78 2003-07 2018-* 1968 1975-76 1995-2000 1944-45	McCalister, Alex McCants, Darnerien McChesney, Bob McClellan, Mike McCloskey, Mike McCoo, Eric McCoy, LeSean McCoy, Pat McCrary, Fred McCrary, Fred McCray, Bobby McCullough, Hugh McCusker, Jim McDonald, Don McDonald, Lester McDonald, Tommy McDonough, Robert McDougle, Dexter McDougle, Jerome McFadden, Paul McGill, T.Y. McGlynn, Mike	DE WR E B TE RB LB T FB DE B T E E FL G CB DE K DT G	Florida Delaware State Hardin-Simmons Oklahoma Penn State Penn State Pittsburgh San Diego State West Texas A&M Mississippi State Florida Oklahoma Pittsburgh Oklahoma Nebraska 76 Oklahoma Duke Maryland Miami (FL) Youngstown State North Carolina State Pittsburgh	57 85 86 23 84 22 7, 25 51 68 41 73 NA 75 81 6, 26 25 64 33, 34 95 8 74	0 12 0 24 1 1 90 26 0 13 1 1 51 15 9 88 10 10 33 60 2	2016 2005 1950 1962-63 1987 2004 2009-14 2005-07 2006 1995 2010 1943 1959-62 1944-45 1940 1957-63 1942-46 2017, 2018 2003-07 1984-87 2018 2008-10
Luft, Don Luken, Tom Lusk, Herb M MacAfee, Ken MacDowell, Jay Macioszczyk, Art Mack, Bill Mackey, Kyle Mackrides, Bill Maclin, Jeremy MacMurdo, Jim Maddox, Avonte Maehl, Jeff Magee, John Mahalic, Drew Mahe, Reno Mailata, Jordan Mallory, John Malone, Art Mamula, Mike Manning, Rosie	E G RB POS E E B FL QB B WR T CB WR G LB RB/KR T B RB DE G DT	Indiana Purdue Long Beach State COLLEGE Alabama Washington Western Michigan Notre Dame Texas A&M-Comm Nevada Missouri Pittsburgh Oregon Rice Notre Dame BYU West Virginia Arizona State Boston College LaSalle Northeastern State	89 63 32 85, 88 31 25 erce11 39 18 6, 20 29 88 67 54 34 68 47 26 59 62 62	12 64 28 GMS 4 62 21 8 0 39 75 27 13 24 91 36 55 0 14 16 77 13 10	1954 1972-78 1976-78 YEARS 1959 1946-51 1944-47 1964 1986 1947-51 2009-14 1934-37 2018-* 2013-14 1948-55 1976-78 2003-07 2018-* 1968 1975-76 1995-2000 1944-45 1975	McCalister, Alex McCants, Darnerien McChesney, Bob McClellan, Mike McCloskey, Mike McCoo, Eric McCoy, LeSean McCoy, Pat McCrary, Fred McCrary, Fred McCray, Bobby McCullough, Hugh McCusker, Jim McDonald, Don McDonald, Lester McDonald, Tommy McDonough, Robert McDougle, Dexter McDougle, Jerome McFadden, Paul McGill, T.Y. McGlynn, Mike McHale, Tom	DE WR E B TE RB LB T FB DE B T E E FL G CB DE K DT G G/T	Florida Delaware State Hardin-Simmons Oklahoma Penn State Penn State Pittsburgh San Diego State West Texas A&M Mississippi State Florida Oklahoma Pittsburgh Oklahoma Nebraska Oklahoma Duke Maryland Miami (FL) Youngstown State Pittsburgh Cornell	57 85 86 23 84 22 7, 25 51 68 41 73 NA 75 81 6, 26 25 64 33, 34 95 8 74 77 68	0 12 0 24 1 1 90 26 0 13 1 1 51 15 9 88 10 10 33 60 2 19 21	2016 2005 1950 1962-63 1987 2004 2009-14 2005-07 2006 1995 2010 1943 1959-62 1944-45 1940 1957-63 1942-46 2017, 2018 2003-07 1984-87 2018 2008-10 1993-94
Luft, Don Luken, Tom Lusk, Herb M MacAfee, Ken MacDowell, Jay Macioszczyk, Art Mack, Bill Mackey, Kyle Mackrides, Bill Maclin, Jeremy MacMurdo, Jim Maddox, Avonte Maehl, Jeff Magee, John Mahalic, Drew Mahe, Reno Mailata, Jordan Mallory, John Malone, Art Mamula, Mike Manning, Rosie Mansfield, Ray	E G RB POS E E B FL QB B WR T CB WR G LB RB/KR T B CD C DT C	Indiana Purdue Long Beach State COLLEGE Alabama Washington Western Michigan Notre Dame Texas A&M-Comm Nevada Missouri Pittsburgh Oregon Rice Notre Dame BYU West Virginia Arizona State Boston College LaSalle Northeastern State Washington	89 63 32 85, 88 31 25 erce11 39 18 6, 20 29 88 67 54 34 68 47 26 59 62 62 65 77	12 64 28 GMS 4 62 21 8 0 39 75 27 13 24 91 36 555 0 14 16 77 13 10 14	1954 1972-78 1976-78 YEARS 1959 1946-51 1944-47 1964 1986 1947-51 2009-14 1934-37 2018-* 2013-14 1948-55 1976-78 2003-07 2018-* 1968 1975-76 1995-2000 1944-45 1975 1963	McCalister, Alex McCants, Darnerien McChesney, Bob McClellan, Mike McCloskey, Mike McCoo, Eric McCoy, LeSean McCoy, Pat McCrary, Fred McCrary, Fred McCray, Bobby McCullough, Hugh McCusker, Jim McDonald, Don McDonald, Lester McDonald, Tommy McDonough, Robert McDougle, Dexter McDougle, Jerome McFadden, Paul McGill, T.Y. McGlynn, Mike McHale, Tom McHugh, Pat	DE WR E B TE RB LB T FB DE B T E E F C C B C G G / T B	Florida Delaware State Hardin-Simmons Oklahoma Penn State Penn State Pittsburgh San Diego State West Texas A&M Mississippi State Florida Oklahoma Pittsburgh Oklahoma Nebraska Oklahoma Duke Maryland Miami (FL) Youngstown State Pittsburgh Cornell Georgia Tech	57 85 86 23 84 22 7, 25 51 68 41 73 NA 75 81 6, 26 25 64 33, 34 95 8 74 77 68 49	0 12 0 24 1 1 90 26 0 13 1 1 51 15 9 88 10 10 33 60 2 19 21 51	2016 2005 1950 1962-63 1987 2004 2009-14 2005-07 2006 1995 2010 1943 1959-62 1944-45 1940 1957-63 1942-46 2017, 2018 2003-07 1984-87 2018 2008-10 1993-94 1947-51
Luft, Don Luken, Tom Lusk, Herb M MacAfee, Ken MacDowell, Jay Macioszczyk, Art Mack, Bill Mackey, Kyle Mackrides, Bill Maclin, Jeremy MacMurdo, Jim Maddox, Avonte Maehl, Jeff Magee, John Mahalic, Drew Mahe, Reno Mailata, Jordan Mallory, John Malone, Art Mamula, Mike Manning, Rosie Mansfield, Ray Mansfield, Von	E G RB POS E E B FL QB B WR T CB WR G LB RB/KR T B CD C DD	Indiana Purdue Long Beach State COLLEGE Alabama Washington Western Michigan Notre Dame Texas A&M-Comm Nevada Missouri Pittsburgh Oregon Rice Notre Dame BYU West Virginia Arizona State Boston College LaSalle Northeastern State Washington Wisconsin	89 63 32 85, 88 31 25 erce11 39 18 6, 20 29 88 67 54 34 68 47 26 59 62 62 65 77 45	12 64 28 GMS 4 62 21 8 0 39 75 27 13 24 91 36 555 0 14 16 77 13 10	1954 1972-78 1976-78 YEARS 1959 1946-51 1944-47 1964 1986 1947-51 2009-14 1934-37 2018-* 2013-14 1948-55 1976-78 2003-07 2018-* 1968 1975-76 1995-2000 1944-45 1975 1963 1982	McCalister, Alex McCants, Darnerien McChesney, Bob McClellan, Mike McCloskey, Mike McCoo, Eric McCoy, LeSean McCoy, Pat McCrary, Fred McCrary, Fred McCray, Bobby McCullough, Hugh McCusker, Jim McDonald, Don McDonald, Lester McDonald, Tommy McDonough, Robert McDougle, Dexter McDougle, Jerome McFadden, Paul McGill, T.Y. McGlynn, Mike McHale, Tom McHugh, Pat McIntyre, Guy	DE WR E B TE RB LB T FB DE B T E E FL G G/T B G	Florida Delaware State Hardin-Simmons Oklahoma Penn State Penn State Pittsburgh San Diego State West Texas A&M Mississippi State Florida Oklahoma Pittsburgh Oklahoma Nebraska Oklahoma Duke Maryland Miami (FL) Youngstown State Pittsburgh Cornell Georgia Tech Georgia	57 85 86 23 84 22 7, 25 51 68 41 73 NA 75 81 6, 26 25 64 43, 34 95 8 74 77 68 49 62	0 12 0 24 1 1 90 26 0 13 1 1 51 15 9 88 10 10 33 60 2 19 21 51 31	2016 2005 1950 1962-63 1987 2004 2009-14 2005-07 2006 1995 2010 1943 1959-62 1944-45 1940 1957-63 1942-46 2017, 2018 2003-07 1984-87 2018 2008-10 1993-94 1947-51 1995-96
Luft, Don Luken, Tom Lusk, Herb M MacAfee, Ken MacDowell, Jay Macioszczyk, Art Mack, Bill Mackey, Kyle Mackrides, Bill Maclin, Jeremy MacMurdo, Jim Maddox, Avonte Maehl, Jeff Magee, John Mahalic, Drew Mahe, Reno Mailata, Jordan Mallory, John Malone, Art Mamula, Mike Manning, Rosie Mansfield, Ray Mansfield, Von Manske, Ed	E G RB POS E E B FL QB B WR T CB WR G LB RB/KR T B CC DD CC DB E	Indiana Purdue Long Beach State COLLEGE Alabama Washington Western Michigan Notre Dame Texas A&M-Comm Nevada Missouri Pittsburgh Pittsburgh Oregon Rice Notre Dame BYU West Virginia Arizona State Boston College LaSalle Northeastern State Washington Wisconsin Northwestern	89 63 32 80 85, 88 31 25 erce11 39 18 6, 20 29 88 67 54 34 68 47 26 59 62 62 65 77 45 36, 11	12 64 28 GMS 4 62 21 8 0 39 75 27 13 24 91 36 55 0 14 16 77 13 10 14 7	1954 1972-78 1976-78 YEARS 1959 1946-51 1944-47 1964 1986 1947-51 2009-14 1934-37 2018-* 2013-14 1948-55 1976-78 2003-07 2018-* 1968 1975-76 1995-2000 1944-45 1975 1963 1982 1935-36	McCalister, Alex McCants, Darnerien McChesney, Bob McClellan, Mike McCoo, Eric McCoy, LeSean McCoy, Pat McCrary, Fred McCray, Bobby McCullough, Hugh McCusker, Jim McDonald, Don McDonald, Lester McDonald, Tommy McDonough, Robert McDougle, Dexter McDougle, Jerome McFadden, Paul McGill, T.Y. McGlynn, Mike McHale, Tom McHugh, Pat McIntyre, Guy McKeever, Marlin	DE WR E B TE RB LB T FB DE B T E E F C C B G G T B G LB	Plorida Delaware State Hardin-Simmons Oklahoma Penn State Penn State Pittsburgh San Diego State West Texas A&M Mississippi State Florida Oklahoma Pittsburgh Oklahoma Nebraska Oklahoma Duke Maryland Miami (FL) Youngstown State North Carolina State Pittsburgh Cornell Georgia Tech Georgia Southern California	57 85 86 23 84 22 7, 25 51 68 41 73 NA 75 81 6, 26 25 64 43, 34 95 87 68 49 62 85	0 12 0 24 1 1 90 26 0 13 1 1 51 15 9 88 10 10 33 60 2 19 21 51 31 31 31 31	2016 2005 1950 1962-63 1987 2004 2009-14 2005-07 2006 1995 2010 1943 1959-62 1944-45 1940 1957-63 1942-46 2017, 2018 2003-07 1984-87 2018 2008-10 1993-94 1947-51 1995-96
Luft, Don Luken, Tom Lusk, Herb M MacAfee, Ken MacDowell, Jay Macioszczyk, Art Mack, Bill Mackey, Kyle Mackrides, Bill Maclin, Jeremy MacMurdo, Jim Maddox, Avonte Maehl, Jeff Magee, John Mahalic, Drew Mahe, Reno Mailata, Jordan Mallory, John Malone, Art Mamula, Mike Manning, Rosie Mansfield, Ray Mansfield, Von Manske, Ed Manton, Taldon	E G RB POS E E B FL QB B WR T CB WR G LB RB/KR T B CC DD CC DB E B	Indiana Purdue Long Beach State COLLEGE Alabama Washington Western Michigan Notre Dame Texas A&M-Comm Nevada Missouri Pittsburgh Pittsburgh Oregon Rice Notre Dame BYU West Virginia Arizona State Boston College LaSalle Northeastern State Washington Wisconsin Northwestern TCU	89 63 32 80 85, 88 31 25 erce11 39 18 6, 20 29 88 67 54 34 68 47 26 59 62 62 65 77 45 36, 11 33	12 64 28 GMS 4 62 21 8 0 39 75 27 13 24 91 36 555 0 14 16 77 13 10 14 7 22 0	1954 1972-78 1976-78 YEARS 1959 1946-51 1944-47 1964 1986 1947-51 2009-14 1934-37 2018-* 2013-14 1948-55 1976-78 2003-07 2018-* 1968 1975-76 1995-2000 1944-45 1975 1963 1982 1935-36 1940	McCalister, Alex McCants, Darnerien McChesney, Bob McClellan, Mike McCoo, Eric McCoy, LeSean McCoy, Pat McCray, Bobby McCullough, Hugh McCusker, Jim McDonald, Don McDonald, Lester McDonald, Tommy McDonough, Robert McDougle, Dexter McDougle, Jerome McFadden, Paul McGill, T.Y. McGlynn, Mike McHale, Tom McHugh, Pat McIntyre, Guy McKeever, Marlin McKelvin, Leodis	DE WR E B TE RB LB T FB DE B T E E FL G G/T B G LB CB	Florida Delaware State Hardin-Simmons Oklahoma Penn State Penn State Pittsburgh San Diego State West Texas A&M Mississippi State Florida Oklahoma Pittsburgh Oklahoma Nebraska Oklahoma Duke Maryland Miami (FL) Youngstown State North Carolina State Pittsburgh Cornell Georgia Tech Georgia Southern California Troy	57 85 86 23 84 22 7, 25 51 68 41 73 NA 75 81 6, 26 25 64 77 68 49 62 85 21	0 12 0 24 1 1 90 26 0 13 1 1 51 15 9 88 10 10 33 60 2 19 21 51 31 13 13 13 13 13	2016 2005 1950 1962-63 1987 2004 2009-14 2005-07 2006 1995 2010 1943 1959-62 1944-45 1940 1957-63 1942-46 2017, 2018 2003-07 1984-87 2018 2008-10 1993-94 1947-51 1995-96 1973 2016
Luft, Don Luken, Tom Lusk, Herb M MacAfee, Ken MacDowell, Jay Macioszczyk, Art Mack, Bill Mackey, Kyle Mackrides, Bill Maclin, Jeremy MacMurdo, Jim Maddox, Avonte Maehl, Jeff Magee, John Mahalic, Drew Mahe, Reno Mailata, Jordan Mallory, John Malone, Art Mamula, Mike Mandarino, Mike Manning, Rosie Mansfield, Ray Mansfield, Von Manske, Ed Manton, Taldon Manzini, Baptiste	E G RB POS E E B FL QB B WR T CB WR G LB RB/KR T B CD DT C DB E B C	Indiana Purdue Long Beach State COLLEGE Alabama Washington Western Michigan Notre Dame Texas A&M-Comm Nevada Missouri Pittsburgh Pittsburgh Oregon Rice Notre Dame BYU West Virginia Arizona State Boston College LaSalle Northeastern State Washington Wisconsin Northwestern TCU St. Vincent's	89 63 32 85, 88 31 25 erce11 39 18 6, 20 29 88 67 54 34 68 47 26 59 62 62 65 77 45 36, 11 33 50, 66	12 64 28 GMS 4 62 21 8 0 39 75 27 13 24 91 36 55 0 14 16 77 13 10 14 7 22 0 22	1954 1972-78 1976-78 YEARS 1959 1946-51 1944-47 1964 1986 1947-51 2009-14 1934-37 2018-* 2013-14 1948-55 1976-78 2003-07 2018-* 1968 1975-76 1995-2000 1944-45 1975 1963 1982 1935-36 1940 1944-45, '48	McCalister, Alex McCants, Darnerien McChesney, Bob McClellan, Mike McCoo, Eric McCoy, LeSean McCoy, Pat McCray, Bobby McCullough, Hugh McCusker, Jim McDonald, Don McDonald, Lester McDonald, Tommy McDonough, Robert McDougle, Dexter McDougle, Jerome McFadden, Paul McGill, T.Y. McGlynn, Mike McHale, Tom McHugh, Pat McIntyre, Guy McKeever, Marlin McKelvin, Leodis McKenzie, Kevin	DE WR E B TE RB LB T FB DE B T E E FL G CB CB CB CB CB CB CB CB CB CB CB CB CB	Florida Delaware State Hardin-Simmons Oklahoma Penn State Penn State Pittsburgh San Diego State West Texas A&M Mississippi State Florida Oklahoma Pittsburgh Oklahoma Nebraska Nebraska Oklahoma Duke Maryland Miami (FL) Youngstown State Pittsburgh Cornell Georgia Tech Georgia Southern California Troy Washington State	57 85 86 23 84 22 7, 25 51 68 41 73 NA 75 81 6, 26 25 64 47 77 68 49 62 85 21 88	0 12 0 24 1 1 90 26 0 13 1 1 51 15 9 88 10 10 33 60 2 19 21 51 31 13 13 13 0	2016 2005 1950 1962-63 1987 2004 2009-14 2005-07 2006 1995 2010 1943 1959-62 1944-45 1940 1957-63 1942-46 2017, 2018 2003-07 1984-87 2018 2008-10 1993-94 1947-51 1995-96 1973 2016 1998
Luft, Don Luken, Tom Lusk, Herb M MacAfee, Ken MacDowell, Jay Macioszczyk, Art Mack, Bill Mackey, Kyle Mackrides, Bill Maclin, Jeremy MacMurdo, Jim Maddox, Avonte Maehl, Jeff Magee, John Mahalic, Drew Mahe, Reno Mailata, Jordan Mallory, John Malone, Art Mamula, Mike Manning, Rosie Mansfield, Ray Mansfield, Von Manske, Ed Manton, Taldon	E G RB POS E E B FL QB B WR T CB WR G LB RB/KR T B CC DD CC DB E B	Indiana Purdue Long Beach State COLLEGE Alabama Washington Western Michigan Notre Dame Texas A&M-Comm Nevada Missouri Pittsburgh Pittsburgh Oregon Rice Notre Dame BYU West Virginia Arizona State Boston College LaSalle Northeastern State Washington Wisconsin Northwestern TCU	89 63 32 80 85, 88 31 25 erce11 39 18 6, 20 29 88 67 54 34 68 47 26 59 62 62 65 77 45 36, 11 33	12 64 28 GMS 4 62 21 8 0 39 75 27 13 24 91 36 555 0 14 16 77 13 10 14 7 22 0	1954 1972-78 1976-78 YEARS 1959 1946-51 1944-47 1964 1986 1947-51 2009-14 1934-37 2018-* 2013-14 1948-55 1976-78 2003-07 2018-* 1968 1975-76 1995-2000 1944-45 1975 1963 1982 1935-36 1940	McCalister, Alex McCants, Darnerien McChesney, Bob McClellan, Mike McCoo, Eric McCoy, LeSean McCoy, Pat McCray, Bobby McCullough, Hugh McCusker, Jim McDonald, Don McDonald, Lester McDonald, Tommy McDonough, Robert McDougle, Dexter McDougle, Jerome McFadden, Paul McGill, T.Y. McGlynn, Mike McHale, Tom McHugh, Pat McIntyre, Guy McKeever, Marlin McKelvin, Leodis	DE WR E B TE RB LB T FB DE B T E E FL G G/T B G LB CB	Florida Delaware State Hardin-Simmons Oklahoma Penn State Penn State Pittsburgh San Diego State West Texas A&M Mississippi State Florida Oklahoma Pittsburgh Oklahoma Nebraska Oklahoma Duke Maryland Miami (FL) Youngstown State North Carolina State Pittsburgh Cornell Georgia Tech Georgia Southern California Troy	57 85 86 23 84 22 7, 25 51 68 41 73 NA 75 81 6, 26 25 64 77 68 49 62 85 21	0 12 0 24 1 1 90 26 0 13 1 1 51 15 9 88 10 10 33 60 2 19 21 51 31 13 13 13 13 13	2016 2005 1950 1962-63 1987 2004 2009-14 2005-07 2006 1995 2010 1943 1959-62 1944-45 1940 1957-63 1942-46 2017, 2018 2003-07 1984-87 2018 2008-10 1993-94 1947-51 1995-96 1973 2016

5	

Malaad Badaas	•	Maniala	20	00	004/ *	м . в .	DT	C 11 1 1 1 1		1	1005
McLeod, Rodney	S QB	Virginia BYU	23	33 21	2016-* 1990-92	Morris, Dwaine	DT QB	Southwestern Louis		1 0	1985 2015
McMahon, Jim McMahon, Mike	QB	Rutgers	9 4	9	2005	Morris, Stephen Morriss, Guy	QB C	Miami (FL) TCU	4 50, 62	158	1973-83
McMillan, Erik	S	Missouri	43	6	1993	Morse, Bobby		Michigan State	36	11	1987
McMillen, Dant	DE	Colorado	94	1	1987	Mortell, Emmett	В	Wisconsin	31	30	1937-39
McMillian, Mark	DB	Alabama	29	64	1992-95	Moseley, Mark	K	Stephen F. Austin	3	14	1970
McMullen, Billy	WR		0, 81	28	2003-05	Moselle, Dom	В	Wisconsin-Superio		12	1954
McNabb, Dexter	FB	Florida	38	1	1995	Moten, Adrian	LB	Maryland	57	1	2012
McNabb, Donovan	QB	Syracuse	5	148	1999-2009	Mrkonic, George	T	Kansas	72	10	1953
McNeill, Tom	P	Stephen F. Austin 1	_	26	1971-73	Muha, Joe	В	Virginia Military	36	56	1946-50
McNutt, Marvin	WR	lowa	83	4	2012	Muhlmann, Horst	K	No College	16	37	1975-77
McPherson, Don	QB	Syracuse	9	0	1988-90	Mulligan, George	E	Catholic	42	9	1936
McPherson, Forest	T	,	6, 35	22	1935-37	Murley, Dick	T	Purdue	68	5	1956
McRae, Jerrold	WR	Tennessee State	82	5	1979	Murphy, Nick	Р	Arizona State	3	1	2005
McTyer, Tim	СВ	BYU	24	26	1997-98	Murray, Calvin	НВ	Ohio State	42	8	1981-82
Meadows, Ed	Е	Duke	66	12	1958	Murray, DeMarco	RB	Oklahoma	29	15	2015
Means, Steven	LB	Buffalo	51	14	2015-17	Murray, Eddie	K	Tulane	3	16	1994
Medved, Ron	DB	Washington	45	51	1966-70	Murray, Francis	В	Penn	11	22	1939-40
Mellekas, John	T	Arizona	65	11	1963	Myers, Brad	В	Bucknell	46	9	1958
Menkin, Nate	T/G	Mary Hardin-Baylor	74	0	2012	Myers, Jack	В	UCLA	32	24	1948-50
Mercer, Giradie	DT	Marshall	61	0	2000	N	POS	COLLEGE .	JRSY	GMS	YEARS
Merkens, Guidot	QB	Sam Houston State	19	3	1987	Nacrelli, Andy	Е	Fordham	87	2	1958
Meyer, Fred	Е	Stanford 8	0, 89	18	1942, 1945	Nease, Miket	C/T	Tennessee-Chattan	ooga 78	2	1987
Meyers, John	T	Washington	75	56	1964-67	Nelson, Al	DB	Cincinnati	26	105	1965-73
Miano, Rich	DB	Hawaii	38	75	1991-94	Nelson, Dennis	T	Illinois State	68	16	1976-77
Michaels, Ed	G	Villanova	60	39	1943-46	Nelson, Tom	S	Illinois State	49	4	2011
Michel, Mike	P/K	Stanford	2	10	1978	Nettles, Jim	DB	Wisconsin	9	54	1965-68
Michels, John	T	Southern California	75	0	1999	Newton, Charles	В	Washington	40	12	1939-40
Michels, John	G	Tennessee	61	11	1953	Ngata, Haloti	DT	Oregon	94	13	2018
Middlebrook, Oren	WR	Arkansas State	81	16	1978	Nichols, Gerald	DT	Florida State	74	7	1993
Mikell, Quintin	S		7, 46	123	2003-10	Niland, John	G	lowa	74	14	1975-76
Mike-Mayer, Nick	K	Temple	1	15	1977-78	Nipp, Maurice	G	Loyola (CA)	68	25	1952-53, '56
Millard, Keith	DT	Washington State	77	14	1993	Nocera, John	LB	lowa	29	48	1959-62
Miller, Bubba	C/G	Tennessee	65	58	1996-2001	Norby, Jack	В	ldaho	26	1	1934
Miller, Don	В	Southern Methodist	46	2	1954	Nordquist, Mark	G	Pacific	68	96	1968-74
Miller, Tom	E	Hampden-Sydney	89	18	1942-44	Norton, Jerry	В	Southern Methodis		51	1954-58
Milling, Al	G	Richmond	51	2	1942	Norton, Jim	Τ	Washington	73	6	1968
Mills, Garrett	TE	Tulsa	89	7	2010	Norwood, Jordan	WR	Penn State	84	1	2009
Mills, Jalen	CB	LSU	31	39	2016-*	Nowak, Walt	E	Villanova	81	2	1944
Milon, Barnes	G	Austin	30	0	1934	0	POS		<u>JRSY</u>	GMS	YEARS
Milons, Freddie	WR	Alabama	85 10	0	2002	Oakes, Don	T	Virginia Tech	77	21	1961-62
Mira, George	QB T	Miami (FL) Utah	64	7 30	1969 1982-84	O'Boyle, Harry	В	Notre Dame	16	2	1933
Miraldi, Dean	E E	Arizona State	80	2	1958	O'Brien, Davey	В	TCU	5, 8	22	1939-40
Mitcham, Gene Mitchell, Brian		Southwestern Louisian		48	2000-02	O'Brien, Ken	QB	California-Davis	7	5	1993
Mitchell, Freddie	WR	UCLA	84	63	2000-02	Obst, Henry	G	Syracuse	22	1	1933
Mitchell, Leonard			4, 99	77	1981-86	Oden, Derrick	LB	Alabama	58	35	1993-95
Mitchell, Martin	DB DE	Tulane	4, 77	14	1977	Olds, Bill	RB	Nebraska	38, 39	11	1976
Mitchell, Randall†	NT	Tennessee-Chattanoog		3	1987	Oliver, Greg	RB	Trinity (TX)	48	25	1973-74
Moats, Ryan	RB	Louisiana Tech	23	15	2005-07	Oliver, Hubie	FB	Arizona	34	53	1981-85
Molden, Frank	T	Jackson State	74	13	1968	O'Neal, Brian	FB	Penn State	31 54	14	1994
Molk, David	Ċ	Michigan	63	8	2014-15	Opperman, Jim	LB	Colorado State	94 81	10 5	1975
Monk, Art	WR	Syracuse	85	3	1995	O'Quinn, John	E	Wake Forest		0	1951
Monroe, Henry	CB	Mississippi State	24	3	1979	Ordway, William	В	North Dakota	NA oo	4	1939
Montgomery, Monty	СВ	Houston	25	0	2001	Oristaglio, Bob	E R	Pennsylvania Bradlov	89 40	4	1952 1974
Montgomery, Wilbert		Abilene Christan	31	100	1977-84	Ormsbee, Elliott Osborn, Mike	B LB	Bradley Kansas State	40 57	4 16	1946 1978
Mooney, Tim†	DE	Western Kentucky	74	2	1987	Osborn, Mike Osborne, Richard	TE	Texas A&M	88	34	1976-78
Moore, Damon	SS	Ohio State	43	48	1999-2001	Outlaw, John	DB	Jackson State	20	34 76	1976-78
Moore, Evan	TE	Stanford	86	1	2012	Overmyer, Bill	LB	Ashland	20 56	6	1973-78
Moreno, Zeke	LB	Southern California	50	4	2005	Owens, Don	T	Southern Mississi		27	1972
Morey, Sean	WR		9, 85	16	2001, 2003	Owens, Jeff	DT	Georgia	ррі 70 64	1	2010
Morgan, Dennis	KR	Western Illinois	42	4	1975	Owens, Terrell	WR	Tennessee-Chatta		21	2004-05
Morgan, Mike	LB	LSU	89	50	1964-67	Strong, refrett	7111	. Simessee onatta	ooguo1	۷.	2007 00
- '			_								



P	POS	COLLEGE JE	RSY	GMS	YEARS	Polley, Tom	LB	UNLV	57	2	1985
Pacella, Dave	G/C	Maryland	72	16	1984	Pollock, William	В	PA Military Academy		0	1943
Padlow, Max	E E	Ohio State	28	5	1935	Pope, Geoff	СВ	Howard	30	1	2009
Page, Jarrad	S	UCLA	41	6	2011	Porter, Ron	LB	Idaho	50	54	1969-72
Pagliei, Joe	В	Clemson	32	7	1959	Poth, Phil	G	Gonzaga	NA	1	1934
J	T/G	UNLV	32 77	16	1999	Powell, Art	В	San Jose State	87	12	1959
Palelei, Lonnie	-			5	1999	Powlus, Ron	QB	Notre Dame	11	0	2000
Palmer, Leslie	В	North Carolina St. 4				Poyer, Jordan	CB	Oregon State	33	3	2013
Panos, Joe	G		53, 72	54	1994-97	Prater, Shaun	CB	lowa	31	1	2013
Papale, Vince	WR	St. Joseph's	83	41	1976-78	Preece, Steve	DB	Oregon State	33	22	1970-72
Pape, Orrin	В	lowa	19	0	1933	Prescott, Hal	E	Hardin-Simmons	86	25	1947-49
Parker, Artimus	DB	Southern California	24	42	1974-76	President, Andre	TE	Angelo State	48	0	1997
Parker (Thomas), Jud		Oklahoma State	75	105	2005-2012	Priestly, Robert	E	Brown	81	9	1942
Parker, Rodney	WR	Tennessee State	83	19	1980-81	Prisco, Nick	В	Rutgers	18	2	1933
Parkey, Cody	K	Auburn	1	19	2014-15	Pritchard, Bosh	В	Virginia Military	30	54	1942, 1946-51
Parmer, Jim	В	Oklahoma A&M	43	88	1948-56	Pritchett, Stanley	RB	South Carolina	36	16	2000
Parry, Josh	FB	San Jose State	49	29	2004-05	Prosinski, Chris	S	Wyoming	33	8	2014
Paschal, Marcus	S	lowa	32	3	2007	Pryor, Matt	G/T	TCU	69	0	2014 2018-*
Paschka, Gordon	G	Minnesota	61	10	1943	• '	ا / ا ⊺		64	2	1979
Pastorini, Dan	QB	Santa Clara	6	3	1982-83	Puetz, Garry		Valparaiso	34	0	2017
Pate, Rupert	G	Wake Forest	63	8	1942	Pumphrey, Donnel	RB	San Diego State		-	
Patrick, Chris	T	Nebraska	64	0	2008	Pylman, Bob	T C/C	South Dakota State	39	21	1938-39
Patterson, Dimitri	СВ	Tuskegee	23	27	2008-10	Pyne, Jim	C/G	Virginia Tech	73	5 CMC	2001 VEADC
Patterson, Mike	DT	Southern California	98	115	2005-12	Q	POS		RSY	GMS	YEARS
Patton, Cliff	G	TCU	65	52	1946-50	Qualls, Elijah	DT	Washington	98	6	2017
Patton, Jerry	DT	Nebraska	77	14	1974	Quick, Mike	WR	North Carolina State		101	1982-90
Payne, Ken	WR	Langston	82	16	1978	Quinlan, Bill	E	Michigan State	83	11	1963
Peaks, Clarence	В	Michigan State	26	83	1957-63	R	POS		RSY	GMS	YEARS
Pederson, Doug	QB	Northeast Louisiana	14	16	1999	Rado, George	Ε	Duquesne	27	19	1937-38
Peete, Rodney	QB	Southern California	9	30	1995-98	Ragazzo, Phil	T	Case Western Reserve 3	31, 77	16	1940-41
Pegg, Harold	С	Bucknell	19	0	1940	Ramsey, Herschel	E		12, 88	35	1938-40, 45
Pellegrini, Bob	LB	Maryland	53	59	1956, 1958-61	Ramsey, Knox	G	William & Mary	62	3	1952
Perkins, Joshua	TE	Washington	83	9	2018-*	Ramsey, LaJuan	DT	Southern California	77	15	2006-07
Peters, Jason	T	Arkansas	71	127	2009-*	Ramsey, Nate	DB	Indiana State	24	134	1963-72
Penaranda, Jairo	RB	UCLA	38	4	1985	Rash, Lou	CB	Mississippi Valley St	. 28	4	1984
Peoples, Woody	G	Grambling	69	47	1978-80	Raskowski, Leo	Τ	Ohio State	45	2	1935
Perot, Pete	G	Northwestern Louisian	na 62	67	1979-84	Ratliff, Don	DE	Maryland	77	6	1975
Perrino, Miket	T	Notre Dame	64	3	1987	Rau, Ryan	LB	Portland State	53	4	2012
Perry, Bruce	RB	Maryland	35	5	2004-06	Rauch, John	В	Georgia	11	4	1951
Perry, William	DT	Clemson	90	24	1993-94	Rayburn, Sam	DT	Tulsa	91	52	2003-06
Peters, Floyd	DT	San Francisco State	72	69	1964-69	Raye, Jim	DB	Michigan State	30	2	1969
Peters, Scott	C/G	Arizona State	62	0	2002	Reader, Jamie	FB	Akron	34	16	2001
Peters, Volney	T	Southern California	76	10	1958	Reagan, Frank	В	Pennsylvania	40	36	1949-51
Pettigrew, Gary	DT	Stanford	88	111	1966-74	Reagor, Montae	DT	Texas Tech	94	7	2007
Philbin, Gerry	DE	Buffalo	77	13	1973	Reaves, John	QB	Florida	6, 7	16	1972-75
Phillips, Jason	LB	Texas Christian	52	0	2013	Recher, Dave	C		50, 51	46	1965-68
Phillips, Ray	LB	Nebraska	52	53	1978-81	Reed, J.R.	S/KR	South Florida	30	34	2004-05, 07-08
Phillips, Rayt		North Carolina State		3	1987	Reed, James	LB	California	57	4	1977
Piasecky, Albert	E	Duke	NA	0	1942	Reed, Michael	FB	Washington	39	4	1998
Picard, Bob	WR	Washington State	82	46	1973-76	Reed, Taft	В	Jackson State	17	6	1967
Pihos, Pete	E	Indiana	35	107	1947-55	Reese, Henry	C/LB		25, 20	48	1935-39
Pilconis, Joe	Ē	Temple 18, 28,		32	1934, 1936-37	Reese, Ike	LB	Michigan State	58	112	1998-2004
Pinder, Cyril	В	Illinois	22	42	1968-70	Reeves, Ken	T	Texas A&M	66	69	1985-89
	WR			78	2000-05	Reeves, Marion	DB	Clemson	45	14	1974
Pinkston, Todd		Southern Mississipp	89	10	1941	Reichenbach, Mike	LB	East Stroudsburg	55	87	1984-89
Piro, Henry	E	Syracuse					E	•			
Pisarcik, Joe	QB	New Mexico State	9	29	1980-84	Reichow, Jerry		lowa	17	12	1960
Pitts, Alabama	В	No College	50	3	1935	Reid, Alan	RB	Minnesota	24	1	1987
Pitts, Mike		Alabama	74	75	1987-92	Reid, Mike	S	North Carolina State		12	1993-94
Pivarnick, Joe	G	Notre Dame	29	6	1936	Reid, Willie	WR	Florida State	18	0	2008
Poage, Ray	E	Texas	35	27	1964-65	Reilly, Kevin	LB	Villanova	52	21	1973-74
Polk, Chris	RB	Washington	32	36	2012-14	Renfro, Leonard	DT	Colorado	94	23	1993-94
Pollard, Al	В	Army	21	30	1951-53	Renfro, Will	Е	Memphis State	66	14	1961

5	

Repko, Jay†	TE	Ursinus	89	3	1987	Ryan, Rocky	E	Illinois	45	24	1956-58
Restic, Joe	E	Villanova	82	3	1952	Ryans, DeMeco	LB	Alabama	59	54	2012-15
Retzlaff, Pete	E	South Dakota St.	25, 44	132	1956-66	Ryczek, Pault	С	Virginia	73	3	1987
Reutt, Ray	E	Virginia Military	81	2	1943	Rypien, Mark	QB	Washington State	11	1	1996 VEADO
Reynolds, Dallas	С	BYU	66	16	2009, 2012		POS		<u>JRSY</u>	GMS	YEARS
Reynolds, Ed	S	Stanford	30	6	2015	Sader, Steve	В	No College	33	2	1943
Reynolds, LaRoy	LB	Virginia	50	16	2018	Saidock, Tom	T	Michigan State	75	11	1957
Ricca, Jim	T	Georgetown	71	7	1955-56	Salas, Greg	WR	Hawaii	19	0	2012
Rice, Denzel	СВ	Coastal Carolina	35	4	2015	Sampleton, Lawrence		Texas	87	32	1982-84
Richards, Bobby	E	LSU	68	56	1962-65	Samson, Michael	DT	Grambling	98	2	1996
Richardson, Jess	T	Alabama	65, 72	97	1953-61	Samuel, Asante	СВ	Central Florida	22	56	2008-11
Richardson, Paul	WR	UCLA	81	1	1993	Sanchez, Mark	QB	USC	3	13	2014-15
Richmond, Greg	LB	Oklahoma State 9	, ,	0	2005	Sanders, Jack	G	Southern Methodi		3	1943, 1945
Riffle, Dick	В	Albright	45	32 33	1938-40 1956, 1958-59	Sanders, John	DB	South Dakota	26	30	1977-79
Riley, Lee	B C	Detroit Mercy Nebraska	22 50	33 22	1936, 1936-39	Sanders, Thomas	RB	Texas A&M	45	15	1990-91
Rimington, Dave	С	Syracuse	54	56	1964-67	Sandifer, Dan	В	LSU	31	17	1950-51
Ringo, Jim	T	,	54 77	1	1964-67	Sapp, Ricky	DE	Clemson	94	0	2010
Rissmiller, Ray Ritchie, Jon	r FB	Georgia Stanford	48	19	2003-04	Sapp, Theron	В	Georgia	30	47	1959-63
Robb, Joe	E	TCU	46 66	24	1959-60	Savitsky, George	T	Penn San Jose State	75	24	1948-49
Roberts, John	В	Georgia	12	10	1933-34	Saxon, James	FB		22	9	1995
Robinson, Burle	E	BYU	27	7	1935-34	Scarpati, Joe	В	North Carolina St		82	1964-69, 1971
Robinson, Jacquet	FB	Washington	22	3	1987	Schad, Mike	G	Queens (Canada) Notre Dame	79	55 12	1989-93 1956
Robinson, Jerry	LB	UCLA	56	87	1979-84	Schaefer, Don	B T/G	Illinois	24 67	13	
Robinson, Patrick	CB	Florida State	21	16	2017	Schau, Ryan	FB			31	1999-2001 2010-11
Robinson, Ramzee	СВ	Alabama	28	3	2017	Schmitt, Owen	С	West Virginia	32 41	33	1938-40
Robinson, Wayne	LB	Minnesota	52	58	1952-56	Schmitt, Ted Schnelker, Bob	E	Pittsburgh Bowling Green	85	8	1953
Rocca, Sav	P	No College	6	64	2007-10	Schneller, Bill	В	Mississippi	24	0	1940
Rodgers, Richard	TE	California	82	7	2018-*	Schobel, Matt	TE	TCU	89	36	2006-08
Rodgers-Cromartie, D.	СВ	Tennessee State	23	29	2011-12	Schrader, Jim	C	Notre Dame	51	40	1962-64
Roffler, William	В	Washington State		3	1954	Schreiber, Adam	G/C	Texas	76	27	1986-88
Rogalla, John	В	Scranton	32	8	1945	Schuehle, Jake	В	Rice	38	2	1939
Rogas, Dan	G	Tulane	65	10	1952	Schultz, Eberle	G	Oregon State	48, 71	21	1940, 1943
Rogers, Stefan	T	Lambuth	64	0	2006-07	Schulz, Jody	LB	East Carolina	53, 95	44	1983-87
Rolle, Brian	LB	Ohio State	59, 52	20	2011-12	Sciarra, John	DB	UCLA	21	76	1978-83
Romanowski, Bill	LB	Boston College	53	32	1994-95	Sciullo, Steve	G	Marshall	68	15	2004
Romero, Ray	G	Kansas State	68	7	1951	Scott, Boston	RB	Louisiana Tech	49	2	2018-*
Roper, Dedrick	LB	Northwood	59	14	2005-06	Scott, Clyde	В	Arkansas	27	23	1949-52
Roper, John	LB	Texas A&M	53	3	1993	Scott, Gari	WR	Michigan State	16, 86	3	2000-01
Rose, Ken	LB	UNLV	55	61	1990-94	Scott, lan	DT	Florida	91	0	2007
Ross, Alvin†	FB	Central State (OH)	41	2	1987	Scott, Jake	G	ldaho	64	7	2012
Ross, Oliver	Τ	Iowa State	73	0	1999	Scott, Tom	Е	Virginia	82	72	1953-58
Rossovich, Tim	LB	Southern Californ	ia 82	55	1968-71	Scotti, Ben	В	Maryland	48	9	1962-63
Rossum, Allen	CB/KR	Notre Dame	25	31	1998-99	Seals, Leon	DT	Jackson State	97	5	1992
Roton, Herbert	Е	Auburn	18, 36	9	1937	Sears, Vic	T	Oregon State	79	131	1941-53
Roussel, Tom	LB	Southern Mississi	ppi 54	3	1973	Seay, Mark	WR	Long Beach State	81	28	1996-97
Rowan, Everitt	Е	Ohio State	32	2	1933	Sebastian, Mike	В	Pittsburgh	34	4	1935
Rowe, Eric	DB	Utah	32	16	2015	Selby, Rob	G	Auburn	75	32	1991-94
Rowe, Robert	В	Colgate	37	4	1935	Seumalo, Isaac	G	Oregon State	73	36	2016-*
Royals, Mark†	Р	Appalachian State		1	1987	Shann, Bob	В	Boston College	25	10	1965, 67
Rucker, Keith	DT	Ohio Wesleyan	96	0	1996	Sharkey, Ed	Τ	Duke	66	19	1954-55
Rucker, Martin	TE	Missouri	89	0	2009	Shaub, Harry	G	Cornell	NA	1	1935
Rudolph, Joe	G	Wisconsin	64	4	1995	Shaw, Rickie	T	North Carolina	68	0	1994
Runager, Max	Р	South Carolina	4	72	1979-83, '89	Shaw, Ricky	LB	Oklahoma State	51	16	1989-90
Runyan, Jon	T	Michigan	69	144	2000-08	Shepherd, JaCorey	CB	Kansas	36	0	2015
Russell, Booker	FB	Southwest Texas S		12	1981	Sheppard, Lito	CB	Florida	26	93	2002-08
Russell, James	Ţ	Temple	17, 22	14	1936-37	Sherman, Al	В	Brooklyn College	10	51	1943-47
Russell, Laf	В	Northwestern	15	7	1933	Sherman, Heath	RB	Texas A&I	23	76	1989-93
Russell, Rusty	T	South Carolina	79	1	1984	Shires, Marshall	T	Tennessee	72	7	1945
Ruzek, Roger	K	Weber State	7	58	1989-93	Shonk, John	E	West Virginia	85	10	1941
Ryan, Pat	QB	Tennessee	10	4	1991	Short, Jason	LB	Eastern Michigan	52	29	2004-06

5	

Shuler, Mickey	TE	Penn State	82, 85	20	1990-91	Somers, George	T	LaSalle	19	19	1939-40
Siano, Mike†	WR	Syracuse	86	3	1987	Sopoaga, Isaac	DT	Hawaii	97	8	2013
Sikahema, Vai	WR/PR		22	32	1992-93	Spach, Stephen	TE	Fresno State	41	13	2005
Simerson, John	С	Purdue	53, 64	16	1957-58	Spagnola, John	TE	Yale	88	111	1979-87
Simmons, Clyde	DE	Western Carolina	96	124	1986-93	Spikes, Takeo	LB	Auburn	51	14	2007
Simon, Corey	DT	Florida State	90	78	2000-04	Spillers, Ray	T	Arkansas	33	10	1937
Simoneau, Mark	LB	Kansas State	53, 50	46	2003-05	Sproles, Darren	RB	Kansas State	43	55	2014-*
Sims, David	S	Iowa State	21	15	2012	Square, Damion	DE	Alabama	77	10	2013
Sims, Ernie	LB	Florida State	50	15	2010	Stackpool, John	В	Washington	36	8	1942
Sinceno, Kaseem	TE	Syracuse	89	10	1998-99	Stacy, Siran	RB	Alabama	27	16	1992
Sinclair, Michael	DE	Eastern New Mexic		4	2002	Stafford, Dick	E	Texas Tech	86	11	1962-63
Singletary, Reggie	DT/G	North Carolina St.		61	1986-90	Staley, Duce	RB	South Carolina	22	98	1997-2003
Sisemore, Jerry	T	Texas	76	156	1973-84	Stallworth, Donté	WR	Tennessee	18	12	2006
Sistrunk, Manny	DT	Arkansas-Pine Blu		60	1976-79	Stasica, Leo	В	Colorado	NA	0	1941
Skaggs, Jim	G	Washington	70	100	1963-72	Steele, Ernie	В	Washington	37	69	1942-48
Skladany, Leo	E	Pittsburgh	63	3	1949	Steere, Dick	T	Drake	72	5	1951
Skladany, Tom	P	Ohio State	5	4	1983	Steinbock, Laurence	T	St. Thomas	34	3	1933
Slater, Mark	С	Minnesota	61	73	1979-83	Steinke, Gil	В	Texas A&I	41	25	1945-48
Slay, Henry	DT DT	West Virginia Nebraska	95 79	3 13	1998	Stetz, Bill	G B	Boston College Illinois	65 20	2 15	1967
Slechta, Jeremy	LB			13 47	2002 1989-91	Stevens, Don	S			18	1952, 1954
Small, Jessie	WR	Eastern Kentucky	52 80	47 29	1989-91	Stevens, Matt	C	Appalachian State		4	1997-98
Small, Torrance	LB	Alcorn State West Virginia	53	3	1999-2000	Stevens, Pete Stevens, Richard	T	Temple Baylor	20 73	60	1936 1970-74
Smalls, Fred† Smallwood, Wendell		West Virginia	28	ა 37	2016-*	Steward, Dean	В	Ursinus	73 36	6	1970-74
Smart, Rod	RB	Western Kentucky	26 24	6	2016-1	Stewart, Tony	TE	Penn State	36 81	3	2001-02
Smeja, Rudy	E	Michigan	82	11	1946	Stickel, Walt	T	Pennsylvania	72	23	1950-51
Smith, Alex	TE	Stanford	82	16	2009	Stockton, Herschel	G	McMurry	21	22	1937-38
Smith, Ben	CB/S	Georgia	26	39	1990-93	Storm, Edward	В	Santa Clara	22	21	1934-35
Smith, Brad	WR	Missouri	16	19	2013-14	Strauthers, Tom	DE	Jackson State	93	47	1983-86
Smith, Bryan	DE	McNeese State	63	0	2008	Stribling, Bill	E	Mississippi	80	26	1955-57
Smith, Charles	WR	Grambling	85	118	1974-81	Strickland, Donald	СВ	Colorado	33	3	2005
Smith, C.J.	CB	North Dakota State		10	2016	Striegel, Bill	G	Pacific	68	12	1959
Smith, Darrin	LB	Miami (FL)	56	7	1997	Stringer, Bob	В	Tulsa	44	24	1952-53
Smith, Daryle	T	Tennessee	63, 75	33	1990-92	Stuart, Roy	T	Tulsa	NA	0	1943
Smith, Ed	TE	No College	89	7	1999	Stubbs, Daniel	DE	Miami (FL)	93	16	1995
Smith, J.D.	T	Rice	76	65	1959-63	Sturgeon, Cecil	T	North Dakota State		6	1941
Smith, Jack	C	Stanford	83	6	1942	Sturgis, Caleb	K	Florida	6	30	2015-17
Smith, Jackie	DB	Troy State	32	5	1971	Sturm, Jerry	С	Illinois	55	1	1972
Smith, John	Т	Florida	83	1	1945	Sudfeld, Nate	QB	Indiana	7	3	2017-*
Smith, L.J.	TE	Rutgers	82	86	2003-08	Suffridge, Bob	G	Tennessee	60, 65	20	1941-45
Smith, Marcus	LB/DE	Louisville	90	37	2014-16	Sugar, Leo	Е	Purdue	84	14	1961
Smith, Milton	Ε	UCLA	30,82	5	1945	Sullivan, Chandon	CB	Georgia State	39	5	2018
Smith, Otis	СВ	Missouri	30	62	1991-94	Sullivan, Tom	RB	Miami (FL)	25	80	1972-77
Smith, Phil	WR	San Diego State	83	3	1986	Sullivan, Tre	S	Shepherd	37	12	2018-*
Smith, Ralph	Е	Mississippi	85	38	1962-64	Supluski, Leonard	Е	Dickinson	80	9	1942
Smith, Ray	С	Missouri	29	1	1933	Sutton, Joe	В	Temple	45	30	1950-52
Smith, Rich	С	Ohio State	35	3	1933	Sutton, Mitch	DT	Kansas	79	18	1974-75
Smith, Robert	В	Nebraska	43	4	1956	Sweat, Josh	DE	Florida State	75	8	2018-*
Smith, Ron	WR	San Diego State	81	14	1981-83	Swift, Justin	TE	Kansas State	89	1	1999
Smith, Steve	WR	USC	11	9	2011	Sydner, Jeff	WR/PR	Hawaii	85	35	1992-94
Smith, Steve	T	Michigan	74, 78	41	1971-74	Szafaryn, Len	T	North Carolina	74, 76	8	1957-58
Smith, Torrey	WR	Maryland	82	16	2017	Szymanski, Frank	С	Notre Dame	51	9	1948
Smith, Troy	WR	East Carolina	83, 19	1	1999	T	<u>POS</u>	COLLEGE .	<u>JRSY</u>	GMS	YEARS
Smith, Wade	0L	Memphis	73	5	2014	Talcott, Dan	T	Nevada	62	8	1947
Smothers, Howard	G	Bethune-Cookman		0	1995	Taliaferro, George	В	Indiana	24	3	1955
Smukler, Dave	В	Temple	13	36	1936-39	Tamburello, Ben	C/G	Auburn	61	50	1987-90
Snead, Norman	В	Wake Forest	16	85	1964-70	Tapeh, Thomas	FB	Minnesota	41	39	2004-07
Snyder, Lum	T	Georgia Tech	73, 79	59	1952-55, '58	Tapp, Darryl	DE	Virginia Tech	91, 55	39	2010-12
Sodaski, John	LB	Villanova	96	18	1972-73	Tarasovic, George	E	LSU	82	31	1963-65
Sokolis, Stan	T	Pennsylvania	NA	0	1933	Tarver, John	RB	Colorado	49	8	1975
Solomon, Freddie	WR	South Carolina St.		43	1995-98	Taseff, Carl	В	John Carroll	23	5	1961
Solt, Ron	G	Maryland	65	44	1988-91						



Tate, Golden	WR	Notre Dame	19	8	2018	Vaitai, Halapoulivaat	i T	TCU	72	39	2016-*
Tautalatasi, "Junior"	RB	Washington State		38	1986-88	Valentine, Zack	LB	East Carolina	54	8	1982-83
Tautolo, Terry	LB	UCLA	58	59	1976-79	Vallos, Steve	C/G	Wake Forest	68	2	2012
Taylor, Bobby	CB	Notre Dame	21	119	1995-2003	Van Brocklin, Norm	QB	Oregon	11	36	1958-60
Teltschik, John	Р	Texas	10	54	1986-90	Van Buren, Ebert	В	LSU	17, 31	36	1951-53
Tennant, Matt	С	Boston College	68	8	2012	Van Buren, Steve	В	LSU	15	83	1944-51
Te'o-Nesheim, Daniel	DE	Washington	52	6	2010	Vandervelde, Julian	C/G	lowa	73, 61	18	2011-15
Thacker, Al	В	Charleston	60	3	1942	Van Dyke, Alex	WR	Nevada	86	6	1999-2000
Thomas, Hollis	DT	Northern Illinois	78	126	1996-2005	Van Dyke, Bruce	G	Missouri	66	4	1966
Thomas, Johnny	CB	Baylor	41	9	1996	Vasys, Arunas	LB	Notre Dame	61	22	1966-68
Thomas, Markus	RB	Eastern Kentucky	y 46	0	1993	Vick, Michael	QB	Virginia Tech	7	54	2009-13
Thomas, William	LB	Texas A&M	51	140	1991-99	Vick, Roger	RB	Texas A&M	43	14	1990
Thomas, Tra	T	Florida State	72	166	1998-2008	Vincent, Troy	CB	Wisconsin	23	118	1996-2003
Thomason, Bobby	QB	Virginia Military	11	68	1952-57	von Oelhoffen, Kimo	DT	Boise State	66	8	2007
Thomason, J "Stumpy"		Georgia Tech	28, 29	19	1935-36		POS		<u>JRSY</u>	GMS	YEARS
Thomason, Jeff	TE	Oregon	83	46	2000-2002, '04	Wagner, Steve	S/LB	Wisconsin	42	4	1980-81
Thompson, Broderick		Kansas	76	24	1993-94	Wainright, Frank	TE	Northern Colorad		7	1995
Thompson, Don	E	Richmond	84	3	1964	Walik, Billy	WR	Villanova	9	32	1970-72
Thompson, Russ	T	Nebraska	25	11	1940	Walker, Adam	FB	Pittsburgh	29	13	1996
Thompson, Tommy	В	Tulsa	10, 11	88	1941-42, '45-50	Walker, Corey	RB	Arkansas State	39, 29	14	1997-98
Thoms, Art	DE	Syracuse	80	12	1977	Walker, Darwin	DT	Tennessee	97	87	2000-06
Thornburg, Jeremy	S	Northern Arizona		0	2005	Walker, Herschel	RB	Georgia	34	48	1992-94
Thornton, Cedric		Southern Arkans		61	2011-15	Walker, Joe	LB	Oregon	59	12	2016-17
Thornton, Dick	В	Missouri-Rolla	28	10	1933	Wall, Jamar	S	Texas Tech	37	1	2010
Thrash, James	WR	Missouri Souther		47	2001-03	Wallace, Al	DE/LB	Maryland	96	16	1997-99
Thrower, Jim	DB	Texas A&M-Comm		24	1970-72	Wallace, Mike	WR	Mississippi	14	2	2018
Thurbon, Robert	В	Pittsburgh	49	10	1943	Walston, Bobby	E/K	Georgia	83	148	1951-62
Thurmond, Walter	СВ	Oregon	26	16	2015	Walters, Pete†	G	Western Kentucky		3	1987
Timpson, Michael	WR	Penn State	. 83	15	1997	Walters, Stan	T	Syracuse	75	127	1975-83
Tinsley, Scott†	QB	Southern Californ		3	1987	Walton, John	QB	Elizabeth City Stat		15	1976-79
Tobin, Matt	T	lowa	64	42	2013-16	Ward, Jim	QB	Gettysburg	7	2	1971-72
Togafau, Pago	LB	Idaho State	52	7	2007	Ware, Matt	СВ	UCLA	21	27	2004-05
Tom, Mel	DE	San Jose State	58, 99	88	1967-73	Warmack, Chance	G	Alabama	67	19	2017-18
Tomasetti, Lou	В	Bucknell	15	16	1940-41	Warren, Buist	В	Tennessee	41	1	1945
Toney, Anthony	FB FB	Texas A&M	25 39	67 1	1986-90	Warren, Chris	RB	Ferrum	35	1	2000
Torrey, Bob Townsend, Greg	DE	Penn State TCU	93	1 16	1980 1994	Waters, Andre	SS	Cheyney	20	137	1984-93
Tracey, John	E	Texas A&M	80	9	1961	Waters, Mike	FB	San Diego State	33 63	5 23	1986
Treggs, Bryce	WR	California	16	9	2016	Watkins, Danny	G	Baylor West Texas A&M		23 20	2011-12 1940-41
Tremble, Greg	DB	Georgia	25	4	1995	Watkins, Foster	B DB		39, 41	36	
Tripucka, Frank	В	Notre Dame	10	0	1949	Watkins, Jaylen	В	Florida Alcorn A&M	37, 26 34	36 37	2014-17 1970-72
Trost, Milton	T	Marquette	27	7	1940	Watkins, Larry Watson, Edwin	RB	Purdue	35	6	1970-72
Trotter, Jeremiah	LB	Stephen F. Austir		116	1998-01,04-06, 09	Watson, Terrell	RB	Azusa Pacific	35	0 1	2016
Troup, Bill	QB	South Carolina	12	0	1975	Watson, Tim	SS	Howard	33	3	1997
Tucker, Matthew	RB	TCU	39	2	2013	Watters, Ricky	RB	Notre Dame	32	48	1995-97
Tulloch, Stephen	LB	North Carolina S		12	2016	Wayne, Nate	LB	Mississippi	54, 51	25	2003-04
Tupou, Fenuki	T	Oregon	78	0	2009	Wear, Robert	С	Penn State	51	3	1942
Tupper, Jeff	DE	Oklahoma	69	3	1986	Weatherall, Jim	T	Oklahoma	77	36	1955-57
Turnbow, Guy	T	Mississippi	33, 28	11	1933-34	Weaver, Jed	TE	Oregon	87	16	1999
Turner, Kevin	FB	Alabama	34	58	1995-99	Weaver, Leonard	FB	Carson-Newman	43	17	2009-10
Turner, Paul	WR	Louisiana Tech	19	4	2016	Weber, Chuck	LB	West Chester	51	38	1959-61
Turral, Willie†	RB	New Mexico	23	1	1987	Weedon, Don	G	Texas	60	12	1947
Tuten, Rick	Р	Florida State	14	2	1989	Wegert, Ted	В	North Carolina	46	14	1955-56
Tyrrell, Joe	G	Temple	69	2	1952	Weiner, Albert	В	Muhlenberg	18	5	1934
	POS		JRSY	GMS	YEARS	Weinstock, Isadore	В	Pittsburgh	10	11	1935
Ulmer, Michael†	DB	Doane	32	1	1987	Welbourn, John	G/T	California	76	56	1999-2003
Unutoa, Morris	C	BYU	68	48	1996-98	Weldon, Casey	QB	Florida State	11	0	1992
Upersa, Tuufuli	G	Montana	75	2	1971	Wells, Billy	В	Michigan State	27	12	1958
Urevig, Claude	В	North Dakota	30	0	1935	Wells, Harold	LB	Purdue	53	56	1965-68
	POS		JRSY	GMS	YEARS	Wells, Reggie	G	Clarion	76	8	2010
Vaeao, Destiny	DT	Washington State		33	2016-18	Wendlick, Joseph	FL	Oregon State	59	9	1940
. acac, becaming		g.on oldic	- //			,		J			

34	

Wentz, Carson	QB	North Dakota State	11	40	2016-*
Wenzel, Jeff†	T	Tulane	72	3	1987
West, Ed	TE	Auburn	83	32	1995-96
West, Hodges	T	Tennessee	72	10	1941
West, Troy†	SS	Southern California	31	3	1987
Westbrook, Brian	RB	Villanova	36	107	2002-09
Whalen, Jim	E	Boston College	81	2	1971
Wheaton, Markus Wheeler, Mark	WR DT	Oregon State Texas A&M	80 97	13	2018 1999
Whire, John	В	Georgia	NA	2	1933
White, Allison	T	TCU	21	7	1939
White, Reggie	DE/DT		71, 92	121	1985-92
White, Tracy	LB		54, 52	26	2008-09
Whiting, Brandon	DT/DE		98	88	1998-2003
Whitmore, David	S	Stephen F. Austin	42	3	1995
Whittingham, Fred	LB		3, 56	18	1966, 1971
Wiatrak, John	С	Washington	NA	0	1939
Wilburn, Barry	FS	Mississippi	45	23	1995-96
Wilcox, John	T	Oregon	71	12	1960
Wilkes, Reggie	LB	Georgia Tech	51	115	1978-85
Wilkins, Jeff	K	Youngstown State	14	6	1994
Will, Erwin	DT	Dayton	67	5	1965
Willey, Norman	E		3, 86	92	1950-57
Williams, Ben	DT	Minnesota	90	3	1999
Williams, Bernard	T	Georgia	74	16	1994
Williams, Bobbie	G	Arkansas	66	33	2000-03
Williams, Boyd	C	Syracuse	51	6	1947
Williams, Byron	WR WR	Texas-Arlington Purdue	80 89	93	1983 1990-96
Williams, Calvin Williams, Cary	CB	Washburn	26	32	2013-14
Williams, Charlie	CB	Jackson State	47	7	1978
Williams, Clyde	T	Georgia Tech	20	3	1935
Williams, Henry "Gizmo"		East Carolina	81	13	1989
Williams, Jason	LB	Western Illinois	57	2	2012
Williams, Jerry	В	Washington State	49	33	1953-54
Williams, Joel	LB	Wisconsin-LaCrosse	59	39	1983-85
Williams, Michael	RB	Mississippi College	32	31	1983-84
Williams, Roger	DB	Grambling	23	0	1973
Williams, Ted	В	Boston College	31	11	1942
Williams, Tex	G	Auburn	77	5	1942
Williams, Tyrone	DE	Wyoming	95	7	1999-2000
Willis, James	LB	Auburn	50	52	1995-98
Wilson, Bill	E	Gonzaga	23	1	1938
Wilson, Brenard	S	Vanderbilt	22	118	1979-86
Wilson, Harry	B E	Nebraska	41	6 17	1967-70
Wilson, Jerry Wilson, Osborne	G	Auburn Penn 2	88 25, 15	16 28	1959-60 1933-35
Winfield, Vern	G	Minnesota	67	14	1972-73
Wink, Dean	DT	Yankton	64	12	1967-68
Wirgowski, Dennis	DE	Purdue	75	13	1973
Wisniewski, Stefen	C/G	Penn State	61	46	2016-*
Wistert, Al	T	Michigan	70	95	1943-51
Witherspoon, Derrick	RB	Clemson	31	34	1995-97
Witherspoon, Will	LB	Georgia	50	11	2009
Wittenborn, John	G	Southeast Missouri S	St. 62	35	1960-62
Wojciechowicz, Alex	C	Fordham	53	48	1946-50
Wolfe, Red	В	Texas	32	0	1940
Wolff, Earl	S	North Carolina State		18	2013-14
Woltman, Clem	T	Purdue	15	31	1938-40
Woodard, Marc	LB	Mississippi State	57	48	1994-96
Woodeshick, Tom	В	West Virginia	37	111 9	1963-71
Woodruff, Lee Woodruff, Tony	B WR	Mississippi Fresno State	11 83	23	1933 1982-84
vvoouruii, roily	441/	i i como Oldic	υS	۷۵	1702-04

Woodson, Sean	S	Jackson State	37	0	1998
Worden, Neil	В	Notre Dame	32	24	1954, 1957
Woulfe, Mike	LB	Colorado	63	13	1962
Wright, Gordon	G	Delaware State	66	3	1967
Wright, Sylvester	LB	Kansas	52	22	1995-96
Wukits, Al	С	Duquesne	50	10	1943
Wyatt, Antwuan	WR	Bethune-Cookman	85	1	1997
Wydo, Frank	T	Cornell	74, 75	72	1952-57
Wyhonic, John	G	Alabama	66	23	1946-47
Wynn, Dexter	CB	Colorado State	31	28	2004-06
Wynn, William	DE	Tennessee State	71	54	1973-76
Y	POS	COLLEGE JI	RSY	GMS	YEARS
Young, Adrian	LB	Southern California	35	40	1968-72
Young, Charle	TE	Southern California	86	56	1973-76
Young, Glen	WR	Mississippi State	89	16	1983
Young, Michael	WR	UCLA	83	10	1993
Young, Roynell	CB	Alcorn State	43	117	1980-88
Young, Scott	G	BYU	71	13	2005-07
Young, Vince	QB	Texas	9	6	2011
Youngelman, Sid	T	Alabama	73	29	1956-58
Yovicsin, John	Ε	Gettysburg	81	1	1944
Z	POS	COLLEGE JI	RSY	GMS	YEARS
Zabel, Steve	E/LB	Oklahoma	89	60	1970-74
Zandofsky, Mike	G	Washington	66	5	1997
Zendejas, Luis	K	Arizona State	8	20	1988-89
Ziegler, Frank	В	Georgia Tech	41	57	1949-53
Zilly, John	Ε	Notre Dame	88	12	1952
Zimmerman, Don	WR	Northeast Louisiana	80	39	1972-76
Zimmerman, Roy	В	San Jose State	7	41	1942-46
Zizak, Vince	T	Villanova	23	22	1934-37
Zomalt, Eric	SS	California	27	30	1994-96
Zordich, Michael	SS	Penn State	36	79	1994-98
Zyntell, James	G	Holy Cross 21	, 9, 16	23	1933-35

ALL-TIME PRACTICE SQUAD



PLAYER	POS	COLLEGE	YEARS	PLAYER	POS	COLLEGE	YEARS
Emmanuel Acho	LB	Texas	2013-14	Anthony Denham	TE	Utah	2016
Jamar Adams	S	Michigan	2010	Alan Dial	S	UCLA	1989
Josh Adams	RB	Notre Dame	2018	Kori Dickerson	TE	USC	2002-03
James Allen	RB	Oklahoma	1997	Nate Dingle	В	Cincinnati	1995
Danny Amendola	WR	Texas Tech	2008-09	Marcus Dowtin	LB	North Alabama	2012
Josh Andrews	OL	Oregon State	2014, 2017	Troy Drake	Τ	Indiana	1995
Kyle Arrington	CB	Hofstra	2008	Shawn Draper	TE	Alabama	2002
Patrick Augafa	G	Iowa State	1997	Tim Duckworth	G	Auburn	2008
David Bailey	DE	Oklahoma State	1989	Franklin Dunbar	G	Middle Tennessee St.	2008
Brandon Bair	DE	Oregon	2013	Jeremy Ebert	WR	Northwestern	2012
Michael Bamiro	T	Stony Brook	2013	Anthony Edwards	WR	N.M. Highlands	1989
Robert Barr	T	Rutgers	1999	Steve Edwards	T	Central Florida	2002
Kenjon Barner	RB	Oregon	2014	Pannel Egboh	DT	Stanford	2010
Ephesians Bartley	LB	Florida	1992	Dante Ellington	T	Alabama	2003
De'Vante Bausby	CB	Pittsburgh State	2017-18	Allen Ervin	RB	Lambuth	2009
Chase Beeler	С	Stanford	2012	Tala Esera	G	Hawaii	2008
Joique Bell	RB	Wayne State	2010	Joey Evans	DE	North Carolina	2003
B.J. Bello	LB	Illinois State	2018	Randall Evans	CB	Kansas State	2015
Paul Berardelli	G	Villanova	1989	Anthony Fabiano	С	Harvard	2018
Andrew Bonnet	FB	North Dakota State	2016	Paul Fanaika	G	Arizona State	2009
James Bostic	RB	Auburn	1998	A.J. Feeley	QB	Oregon	2002
Jason Bostic	CB	Georgia Tech	1999	DeShawn Fogle	LB	Kansas State	1997
Brett Boyko	T	UNLV	2015	Therrian Fontenot	CB	Fresno State	2007
Brett Brackett	TE	Penn State	2011	Fredric Ford	CB	Miss. Valley St.	1996
Luther Broughton	TE	Furman	1997	Maurice Fountain	DE	Clemson	2011
Asantay Brown	LB	Western Michigan	2018	Chase Ford	TE	Miami, FL	2012
Ben Brown	QB	Tennessee State	1990	Dustin Fox	CB	Ohio St.	2006
Billy Brown	TE	Shepherd	2017-18	Todd France	K	Toledo	2005
Curt Brown	DL	North Carolina	1993	John Frank	DE	Utah	2001
Phil Bryant	RB	Virginia Tech	1994	Dominic Furio	С	UNLV	2005
Vaughn Bryant	CB	Stanford	1995	Steven Gabbard	T	Florida State	1989
Chris Buckhalter	FB	So. Mississippi	1996	Nick Gallery	Р	lowa	1998
Malcolm Bunche	G	UCLA	2015	Joel Gamble	FB	Shippensburg	2009
Dialleo Burks	WR	Eastern Kentucky	1996	Tom Garlick	WR	Fordham	1994
Marcus Burley	CB	Delaware	2013	Michael Gasperson	WR	San Diego	2005-07
Lamont Burns	G	East Carolina	1998	Tom Gerhart	S	Ohio	1992
Gerald Cadogan	Τ	Penn State	2009	Nathan Gerry	LB	Nebraska	2017
Lonny Calicchio	K	Mississippi	1997	Kendrick Gholston	DE	Louisville	2000
Ronnie Cameron	DT	Old Dominion	2012	Mike Gibson	G	California	2009
Eddie Canonico	CB	Sacramento St.	2005	Andrew Gleichert	TE	Michigan State	2015
Derek Carrier	TE	Beloit	2012	Ron Goetz	LB	Minnesota	1991
DeAndre Carter	WR	Sacramento St.	2018	Dillon Gordon	T	LSU	2017
Ben Cavil	G	Oklahoma	1996	Kevin Graf	T	USC	2014
Don Cherry	LB	Villanova	2016-17	Anthony Gray	RB	Western New Mexico	2001
Jeremy Clark	DT	Alabama	2007	Darrell Greene	G	San Diego State	2016-2017
Chuck Clements	QB	Houston	1998	Aaron Grymes	CB	ldaho	2016
Gregory Clifton	WR	Johnson Smith	1994	Andy Hall	QB	Delaware	2004-05
Dobson Collins	WR	Gardner-Webb	2009	Branden Hall	G	Troy State	2004
Jed Collins	FB	Washington State	2008	Chad Hall	WR	Air Force	2010-11
Keith Council	DT	Hampton	1998	Ray Hall	DE	Washington State	1994
Winston Craig	DT	Richmond	2017-18	Cobi Hamilton	WR	Arkansas	2014
Jonas Crafts	TE	UTEP	2005	Justin Hamilton	DT	Louisiana-Lafayette	2017
Tarren Crawford	T/G	Central State (OH)	1998	Uhuru Hamiter	DE	Delaware State	2000
B.J. Cunningham	WR	Michigan State	2012-13	Jamel Hamler	WR	Fresno State	2011
Torrance Daniels	LB	Harding	2006	Connor Hamlett	TE	Oregon State	2015
Chris Dausin	C	Texas A&M	1994	Thomas Hamner	RB	Minnesota	2000
Brandon Davis	TE	Arkansas	2002	William Hampton	CB	Murray State	2000
Jason Davis	FB	Illinois	2007	Karl Hankton	WR	Trinity College	1998
Pernell Davis	DT	Alabama-Birmingham		Eric Harmon	G	Clemson	1991
Rashard Davis	WR	James Madison	2017-18	Rod Harper	WR	Murray State	2010
D . D .			.1(17.0)	I I minici I Inmuin	CD		2007 07
Reggie Davis Tim Day	WR TE	Georgia Oregon	2018 2006	Erick Harris Brandon Harrison	CB WR	Liberty Howard Payne	2006-07 1996

ALL-TIME PRACTICE SQUAD



PLAYER	POS	COLLEGE	YEARS	PLAYER	POS	COLLEGE	YEARS
Brandon Harrison	S	Michigan	2009	Marcus Mailei	FB	Weber State	2009
Tyreo Harrison	LB	Notre Dame	2002	Martell Mallett	RB	Arkansas-Pine Bluff	2010
Clinton Hart	S	Central Florida C.C.	2002	Mike Marquardt	DT	Arizona State	2008
Jasper Harvey	С	San Diego St.	2006	Byron Marshall	RB	Oregon	2016-17
Tim Hasselbeck	QB	Boston College	2002	Keyonta Marshall	DT	Grand Valley St.	2005
Stanley Havili	FB	USC	2011	Lemar Marshall	S	Michigan State	1999
Josh Hawkins	CB	East Carolina	2018	Whit Marshall	LB	Georgia	1996
Bruce Hector	DT	South Florida	2018	Tee Martin	QB	Tennessee	2002
Jonathan Hefney	CB	Tennessee	2008	Freddie Martino	WR	North Greenville	2015
Maurice Henry	LB	Kansas State	1990	Eric Matthews	WR	Indiana	1997
Brandon Hepburn	LB	Florida A&M	2014-15	Curtis Mayfield	WR	Oklahoma State	1992
Bill Hess	WR	West Chester	1991-92	Shaheer McBride	WR	Delaware State	2008
Treyvon Hester	DT	Toledo	2018	Alex McCalister	DE	Florida	2017
Anthony Hill	TE	NC State	2011	Nevin McCaskill	G	Hampton	2008
P.J. Hill	RB	Wisconsin	2009	Eric McCoo	RB	Penn State	2003-04
Tyler Hoover Brandon Houston	OL T	Michigan State Oklahoma	2014	Ivory McCoy	DE T	Michigan State	2002
Emil Igwenagu	т FB	Massachusetts	1992 2012	Pat McCoy Deland McCullough	r RB	West Texas A&M Miami (OH)	2007 1997
Jack Ikegwuonu	СВ	Wisconsin	2012	Thomas McGaughey	SS	Houston	1996
Cornelius Ingram	TE	Florida	2010	Corey McIntyre	FB	West Virginia	2002
Greg Isdaner	G	West Virginia	2009	Mike McKenzie	TE	Baylor	1993
Omar Jacobs	QB	Bowling Green	2007	Jason McKie	FB	Temple	2002
Alonzo Jackson	DE	Florida St.	2005	Jeremiah McKinnon	CB	Florida International	2018
Jamaal Jackson	G/C	Delaware State	2003, 2005	Marvin McNutt	WR	lowa	2012
Xzavie Jackson	DE	Missouri	2007	Tim McTyer	CB	BYU	1997
Drisan James	WR	Boise State	2008	Harvey Middleton	WR	Georgia Tech	1998
Jason Jefferson	DT	Wisconsin	2005	Brian Mihalik	DE	Boston College	2015
Justin Jenkins	WR	Mississippi State	2004	Ben Miller	FB	Air Force	2005
Marcel Jensen	TE	Fresno State	2016	Braxton Miller	WR	Ohio State	2018
D.J. Johnson	CB	Jackson State	2011	Dorren Miller	WR	Carson-Newman	2018
Dwight Johnson	DE	Baylor	2000	Garrett Mills	TE	Tulsa	2010
Kaleb Johnson	G	Rutgers	2018	Christian Mohr	DE	None	2006
Keelan Johnson	S	Arizona St.	2013	Kevin Monangai	RB	Villanova	2015
Marcus Johnson	WR	Texas	2016	Horacio Moronta	DT	Wagner	1990
Maurice Johnson	TE	Temple	1990	Stephen Morris	QB	Miami, FL	2015
Ron Johnson	DE	Shippensburg	2003	Raheem Mostert	RB	Purdue	2015
Ronald Johnson	WR	USC	2011	Will Murphy	WR	Oregon	2013-14
Julian Jones	S	Missouri	2002	Aaron Murray	QB	Georgia	2016
Preston Jones	QB	Georgia	1993	Marques Murrell	DE	Appalachian State	2007
Tyrone Jones	S	Arkansas State	1989	Rob Myers	TE	Utah State	2009
Harold Jones-Quartey		Findlay	2017	Stephen Neal	T	Cal. State-Bakersfield	
Akeem Jordan	LB T	James Madison Miami	2007 2005	Aaron Neary	C LS	Eastern Washington	2016 2012
Carlos Joseph Alai Kalaniuvalu	G		1995	Kyle Nelson Jordan Norwood	WR	New Mexico State Penn State	2012
Wade Keliikipi	DT	Oregon State Oregon	2014	Babatunde Oshinowo	DT	Stanford	2007
William Kershaw	LB	Maryland	2014	Joe Ostman	DE	Central Michigan	2018
D.J. Killings	CB	Central Florida	2017	Jeff Owens	DT	Georgia	2010
G.J. Kinne	QB	Tulsa	2013-14	Jonathan Palmer	T/G	Auburn	2007
Jake Knott	LB	Iowa State	2014	Chris Pantale	TE	Boston College	2015
Jordan Kovacs	S	Michigan	2014	Josh Parry	FB	San Jose State	2003-04
Jonathan Krause	WR	Vanderbilt	2015	Marcus Paschal	S	lowa	2007
Mike Labinjo	LB	Michigan State	2004	Chris Patrick	T	Nebraska	2008
Reshard Langford	S	Vanderbilt	2009	Melvin Patterson	WR	Stephen F. Austin	1991
Reggie Lawrence	WR	N. Carolina St.	1993	Carlos Perez	WR	Florida	2004
Nate Lawrie	TE	Yale	2004	Bruce Perry	RB	Maryland	2005-06
Darrell Lee	DE	Florida	2005	Ifo Pili	DT	BYU	2004
Mike Lee	CB	Fort Valley State	2015	Casey Poppinga	TE	Utah State	2004
Norman LeJeune	S	LSU	2003	Andre Powell	LB	Penn State	1992
Jeremy Leman	LB	Illinois	2009	Quron Pratt	WR	Rutgers	2014-15
Garret Limbrick	RB	Oklahoma State	1989	Ramiro Pruneda	T	Monterrey Tech	2007
Greg Lloyd	LB	Connecticut	2011	Donnel Pumphrey	RB	San Diego State	2018
Travis Long	LB	Washington St.	2013	Travis Raciti	DT	San Jose State	2015

ALL-TIME PRACTICE SQUAD



PLAYER	POS	COLLEGE	YEARS	PLAYER
Ryan Rau	LB	Portland State	2012	John Talley
Jamie Reader	FB	Akron	1999	Zane Taylor
Robert Redd		Bowling Green	2005	Daniel Te'o-Nesheim
Michael Reed	FB	Washington	1998-99	Duke Thomas
Willie Reid	WR	Florida State	2008	Andy Thorn
Isaac Remington	OL	Oregon	2013	Cedric Thornton
Mike Renna	DT	Delaware	1991	Elijah Thurmon
Dallas Reynolds	G G	BYU	2009-11	Jon Toth
Ed Reynolds	S	Stanford	2014-15	Rod Trafford
Matt Reynolds	T	BYU	2012	Bryce Treggs
Anthony Rice	CB	Laverne	1997	Frank Trotter
Paul Richardson	WR	UCLA	1993	Matthew Tucker
Terry Richardson	RB	Syracuse	1995	Zach Tuiasosopo
Greg Richmond	LB	Oklahoma State	2004, 2006	Fenuki Tupou
Chris Roberson	СВ	Eastern Michigan	2009	Paul Turner
Damien Robinson	S	lowa	1997	Will Tye
Roderick Robinson	QB	Arkansas-Pine Bluff	1999	Colton Underwood
Trenton Robinson	S	Michigan St.	2013	Julian Vandervelde
Dedrick Roper	LB	Northwood	2006	Chip Vaughn
Kendrick Rogers	Τ	Alabama A&M	2001	Patrick Venzke
Ron Rogers	LB	Georgia Tech	1998	Lee Vickers
John Romero	C/G	California	2000	Joe Walker
Oliver Ross	Τ	Iowa State	1999	Jamar Wall
Matt Rotheram	G	Pittsburgh	2016	Greg Ward
Glenn Rountree	G	Clemson	1999	David Watford
Martin Rucker	TE	Missouri	2009	Mike Watson
Joe Rudolph	G	Wisconsin	1995	Terrell Watson
Victor Salako	Τ	Oklahoma State	2017	Tyrone Watson
Greg Salas	WR	Hawaii	2013	Eddie Whitley
Bill Sampy	WR	Louisiana-Lafayette	2006-07	Ben Williams
Sean Scott	WR	Millersville	2001	Jeremy Williams
JaCorey Shepherd	CB	Kansas	2016	Trae Williams
Paul Shields	FB	Arizona	1999	Kyle Wilson
A.Q. Shipley	С	Penn State	2010	Marcus Wimberly
Aziz Shittu	DT	Stanford	2016	Sean Woodson
Jason Short	LB	Eastern Michigan	2003	Stoney Woodson
Oscar Shorten	LB	Abilene Christian	1994	Sylvester Wright
Kyle Shotwell	LB	Cal Poly	2007	Scott Young
Geroy Simon	WR	Maryland	1997	Steve Zahursky
Kaseem Sinceno	TE	Syracuse	1998	
Doug Skene	T	Michigan	1993	
Deontae Skinner	LB	Mississippi State	2015	
Henry Slay	DT DT	West Virginia	1998 2002	
Jeremy Slechta Rod Smart	RB	Nebraska Western Kentucky	2002	
C.J. Smith	CB		2001	
Troy Smith	WR	North Dakota State East Carolina	1999	
Jeff Smoker	QB	Michigan St.	2005	
Howard Smothers	G	Bethune-Cookman	1995	
Paul Snellings	T	Georgia	2000	
Freddie Solomon	WR	South Carolina St.	1995	
Ron Sterling	S	Maine	1989	
Tony Stewart	TE	Penn State	2002	
Dax Strohmeyer	LB	Rutgers	2002	
Drew Strojny	T	Duke	2004	
Greg Studdard	, T	Sam Houston State	1999	
Andy Studebaker	LB	Wheaton	2008	
Nate Stupar	LB	Penn State	2012	
Nate Stupal Nate Sudfeld	QB	Indiana	2017	
	CB	Georgia State	2018	
Chandon Sullivan	CD.			
Chandon Sullivan Tre Sullivan	CB	Shepherd	2017	

PLAYER	POS	COLLEGE	YEARS
John Talley	TE	West Virginia	1989
Zane Taylor	С	Utah	2011
Daniel Te'o-Nesheim	DE	Washington	2011
Duke Thomas	CB	Texas	2016
Andy Thorn	TE	Northern Iowa	2005
Cedric Thornton	DT	Southern Arkansas	2011
Elijah Thurmon	WR	Howard	2000
Jon Toth	С	Kentucky	2017-18
Rod Trafford	TE	South Carolina	2004
Bryce Treggs	WR	California	2017
Frank Trotter	DT	Memphis	2012
Matthew Tucker	RB	TCU	2013-14
Zach Tuiasosopo	FB	Washington	2006
Fenuki Tupou	G	Oregon	2010
Paul Turner	WR	Louisiana Tech	2016
Will Tye	TE	Stony Brook	2018
Colton Underwood	LB	Illinois State	2014
Julian Vandervelde	G	lowa	2012
Chip Vaughn	S	Wake Forest	2010
Patrick Venzke	Τ	ldaho	2002
Lee Vickers	TE	North Alabama	2006-07
Joe Walker	LB	Oregon	2018
Jamar Wall	CB	Texas Tech	2010
Greg Ward	WR	Houston	2017-18
David Watford	WR	Hampton	2016
Mike Watson	Τ	West Virginia	2005
Terrell Watson	RB	Azusa Pacific	2016
Tyrone Watson	WR	Tennessee State	1990
Eddie Whitley	CB	Virginia Tech	2012
Ben Williams	DT	Minnesota	1999
Jeremy Williams	WR	Tulane	2010
Trae Williams	CB	South Florida	2008
Kyle Wilson	LB	Arkansas State	2018
Marcus Wimberly	S	Miami	1998
Sean Woodson	S	Jackson State	1998
Stoney Woodson	CB	South Carolina	2009
Sylvester Wright	LB	Kansas	1995
Scott Young	G	BYU	2005
Steve Zahursky	G	Kent State	1998



No. PLAYER

- Happy Feller, Nick Mick-Mayer, Tony Franklin, Gary Anderson, Mat McBriar, Cody Parkey, Cameron Johnston
- 2 Joe Pilconis, Mike Michel, Mike Horan, Dean Dorsey, Steve DeLine, David Akers, Matt Barkley
- 3 Roger Kirkman, Jack Concannon, Mark Moseley, Eddie Murray, Todd France, Reggie Hodges, Nick Murphy, Mike Kafka, Mark Sanchez
- 4 Benjy Dial, Max Runager, David Jacobs, Dale Dawson, Bryan Barker, Tom Hutton, Mike McMahon, Kevin Kolb, Stephen Morris, Jake Elliott
- 5 Joseph Kresky, Davey O'Brien, Roman Gabriel, Tom Skladany, Dean May, Mark Royals, Jeff Feagles, Donovan McNabb
- Jim MacMurdo, Gary Adams, John Reaves, Spike Jones, Dan Pastorini, Matt Cavanaugh, Bubby Brister, Jason Baker, Lee Johnson, Jose Cortez, Sav Rocca, Alex Henery, Caleb Sturgis
- Dick Frahm, Roy Zimmerman, John Huarte, Jim Ward, John Reaves, Ron Jaworski, Roger Ruzek, Ken O'Brien, Bobby Hoying, Sean Landeta, Jeff Garcia, Michael Vick, Sam Bradford, Nate Sudfeld
- 8 Chuck Hajek, Davey O'Brien, Al Coleman, Paul McFadden, Luis Zendejas, Brad Goebel, Preston Jones, Dirk Johnson, Chas Henry, Donnie Jones
- James Zyntell, Sonny Jurgensen, Jim Nettles, Billy Walik, Joe Pisarcik, Don McPherson, Jim McMahon, Rodney Peete, Norm Johnson, Andy Hall, Jeff Garcia, Vince Young, Nick Foles, Thad Lewis, Nick Foles,
- Swede Ellstrom, George Kavel, Isadore Weinstock, Don Jackson, Maurice Harper, Tommy Thompson, Al Sherman, Frank Tripucka, Adrian Burk, Al Dorow, King Hill, George Mira, Mike Boryla, John Walton, Ove Johansson, John Teltschik, Pat Ryan, Koy Detmer, DeSean Jackson, Jonathan Krause, Chase Daniel, Mack Hollins
- Lee Woodruff, Jack Knapper, Ed Manske, Fritz Ferko, Bernie Lee, Francis Murray, Lou Ghecas, Richard Erdlitz, Tommy Thompson, John Rauch, Bobby Thomason, Norm Van Brocklin, Rick Arrington, John Walton, Jeff Christensen, Kyle Mackey, Scott Tinsley, Casey Weldon, Matt Bahr, Mark Rypien, Jay Fiedler, Ron Powlus, Tim Hasselbeck, Jeff Blake, Jeremy Bloom, Steve Smith, Trent Edwards, Josh Huff, Carson Wentz
- 12 John Roberts, Ed Matesic, Art Buss, Herschel Ramsey, Kent Lawrence, Tom McNeill, Bill Troup, Bob Holly, Randall Cunningham
- 13 George Kenneally, Dave Smukler, Len Barnum, Joe Hoague, Chuck Hughes, Rick Engles, Damaris Johnson, Josh Huff, Nelson Agholor
- 14 Swede Hanson, Rudy Gollomb, Woody Dow, Bob Gambold, Pete Liske, Marty Horn, Rick Tuten, Jeff Wilkins, Doug Pederson, A.J. Feeley, Riley Cooper, Marcus Johnson, Mike Wallace
- 15 Laf Russell, Osborne Wilson, John Konopka, William Hughes, Clem Woltman, Lou Tomasetti, Ted Laux, Steve Van Buren
- 16 Sylvester Davis, Harry O'Boyle, James Zyntell, John Kusko, Elmer Kolberg, Norman Snead, Vern Davis, Horst

- Muhlmann, Rob Hertel, Jeff Kemp, Gari Scott, Justin Jenkins, Chad Hall, Brad Smith, Seyi Ajirotutu, Bryce Treggs, DeAndre Carter
- Joe Carter, James Russell, Ebert Van Buren, Fred Enke, Jerry Reichow, Ralph Guglielmi, Taft Reed, Harold Carmichael, Mitch Berger, Freddie Solomon, Lonny Calicchio, Arrelious Benn, Nelson Agholor, Alshon Jeffery
- 18 Porter Lainhart, Nick Prisco, Albert Weiner, Joe Pilconis, Herbert Roton, Rankin Britt, Ray Hamilton, Ben Hawkins, Roman Gabriel, Dave Archer, Chris Boniol, Donté Stallworth, Willie Reid, Jeremy Maclin, Dorial Green-Beckham, Shelton Gibson
- 19 Roger Kirkman, Orrin Pape, Jim Leonard, Herman Bassman, Fritz Ferko, Tom Burnette, George Somers, Harold Pegg, Dan Berry, Tom Dempsey, Guido Merkens, Troy Smith, Sean Morey, Carl Ford, Michael Gasperson, Brandon Gibson, Mardy Gilyard, Greg Salas, Miles Austin, Paul Turner, Golden Tate
- 20 Alex Marcus, John Lipski, Clyde Williams, Howard Bailey, Pete Stevens, Jim MacMurdo, Henry Reese, Elmer Hackney, Don Stevens, Bibbles Bawel, Jim Harris, Frank Budd, Leroy Keyes, John Outlaw, Leroy Harris, Andre Waters, Vaughn Hebron, Brian Dawkins
- James Zyntell, Les Maynard, Paul Cuba, John Kusko, Herschel Stockton, Allison White, Chuck Cherundolo, William Boedeker, Al Pollard, Jim Carr, Joe Scarpati, Ray Jones, Jackie Allen, Wes Chesson, Al Clark, John Sciarra, Evan Cooper, Eric Allen, Bobby Taylor, Matt Ware, William James, Joselio Hanson, David Sims, Roc Carmichael, Jerome Couplin, Leodis McKelvin, Patrick Robinson, Ronald Darby
- 22 Henry Obst, Edward Storm, James Russell, Elmer Kolberg, Don Jones, Ralph Goldston, Lee Riley, Tim Brown, Cyril Pinder, Larry Marshall, Brenard Wilson, Robert Lavette, Jacque Robinson, Mark Higgs, Vai Sikahema, Marvin Goodwin, James Saxon, James Fuller, Duce Staley, Eric McCoo, Joselio Hanson, Asante Samuel, Brandon Boykin, Nolan Carroll, Sidney Jones
- Paul Cuba, Vince Zizak, Phil Poth, Harry Shaub, Bill Wilson, Zed Coston, Raymond George, William Roffler, Ken Keller, Carl Taseff, Mike McClellan, Claude Crabb, Willie Brown, Harry Jones, Roger Williams, Clifford Brooks, Bob Howard, Cedrick Brown, Willie Turral, Heath Sherman, Derrick Frazier, Troy Vincent, Ryan Moats, Dimitri Patterson, Dominique Rodgers-Cromartie, Patrick Chung, Nolan Carroll, Rodney McLeod
- 24 Howard Auer, Joe Carpe, Dick Lachman, Jack Knapper, Herman Bassman, Joe Pilconis, Rabbit Keen, Bill Schneller, Dom Moselle, George Taliaferro, Don Schaefer, Nate Ramsey, Artimus Parker, Henry Monroe, Zac Henderson, Ray Ellis, Russell Gary, Reggie Brown, Alan Reid, Alan Dial, Corey Barlow, Tim McTyer, Darnell Autry, Rod Smart, Blaine Bishop, Sheldon Brown, Joique Bell, Brandon Hughes, Nnadmi Asomugha, Bradley Fletcher, Ryan Mathews, Corey Graham
- Osborne Wilson, Leonard Gudd, Henry Reese, Emmet Kriel, Russ Thompson, Hugh McCullough, Toy Ledbetter, Pete Retzlaff, Tommy McDonald, Bill Mack, Bob Shann, Larry Conjar, Tom Sullivan, Bill Bryant, Zachary Dixon, Dennis DeVaughn, Anthony Toney, Tom Gerhart, Charlie



- Garner, Greg Tremble, Deral Boykin, Willie Clark, Allen Rossum, Je'Rod Cherry, Monty Montgomery, Dorsey Levens, Lamar Gordon, Dustin Fox, Lorenzo Booker, LeSean McCoy
- 26 Joseph Kresky, Jack Norby, Dan Barnhardt, Forest McPherson, Winford Baze, Wimpy Giddens, Lester McDonald, Dave DiFlippo, Clarence Peaks, Al Nelson, Art Malone, John Sanders, Michael Haddix, Ben Smith, Al Jackson, Jerome Henderson, Darnell Autry, Lito Sheppard, Sean Jones, Mike Bell, Jaiquawn Jarrett, Cary Williams, Walter Thurmond, Jaylen Watkins, Jay Ajayi
- 27 George Demas, Milton Leathers, Robert Gonya, Jack Dempsey, Burle Robinson, George Rado, Milton Trost, Sam Bartholomew, Bob Davis, John Butler, Ted Laux, Pete Kmetovic, Alvin Johnson, Clyde Scott, Neil Ferris, Hal Giancanelli, Billy Wells, Gene Johnson, Irv Cross, Trenton Jackson, Ronald "Po" James, Richard Blackmore, Topper Clemons, Siran Stacy, Eric Zomalt, James Bostic, Julian Jones, Norman LeJeune, Quintin Mikell, Brandon Hughes, Malcolm Jenkins
- Dick Thornton, Guy Turnbow, Algy Clark, Joe Pilconis, Max Padlow, J. "Stumpy" Thomason, Harry Klopenburg, Ray Keeling, Bob Jackson, Paul Dudley, Jim Gray, Bill Bradley, Lou Rash, Greg Harding, Don Griffin, Mel Gray, Clarence Love, Amp Lee, Correll Buckhalter, Ramzee Robinson, Marlin Jackson, Dion Lewis, Earl Wolff, Wendell Smallwood
- 29 Dick Fencl, Ray Smith, Glenn Campbell, Stephen Banas, J. "Stumpy" Thomason, Herman Bassman, Joe Pivarnick, Charles Knox, William Hughes, John Nocera, Israel Lang, Harold Jackson, Mark Burke, Al Latimer, Jo Jo Heath, Elbert Foules, Mark McMillian, Adam Walker, Corey Walker, Darrel Crutchfield, Roderick Hood, Tony Hunt, LeSean McCoy, Nate Allen, DeMarco Murray, Terrence Brooks, LeGarrette Blount, Avonte Maddox
- 30 Art Koeninger, Chuck Brodnicki, Barnes Milon, Claude Urevig, Harry Benson, Bob Masters, Don Looney, Mort Landsberg, John Binotto, Richard Erdlitz, Milton Smith, Bosh Pritchard, Theron Sapp, Alvin Haymond, Jim Raye, Joe Lavender, Ron Lou, Mike Hogan, Cleveland Franklin, Don Calhoun, Chris Johnson, Otis Smith, Charlie Garner, Brian Mitchell, J.R. Reed, Geoff Pope, Colt Anderson, Ed Reynolds, Corey Clement
- 31 Joe Carter, Tom Graham, Irv Kupcinet, William Brian, Bob Masters, Emmett Mortell, Jerry Ginney, Phil Ragazzo, Jim Castiglia, Ted Williams, Art Macioszczyk, Dan Sandifer, Ebert Van Buren, Ron Goodwin, Tom Bailey, Wilbert Montgomery, Troy West, Tyrone Jones, Brian O'Neal, Derrick Witherspoon, Al Harris, Daryon Brutley, Dexter Wynn, Ellis Hobbs, Curtis Marsh, Shaun Prater, Byron Maxwell, Jalen Mills
- Nip Felber, Everitt Rowan, Glenn Frey, Red Wolfe, Irv Hall, Toimi Jarvi, Charles Gauer, John Rogalla, Jack Myers, Neil Worden, Joe Pagliei, Roger Gill, Rick Duncan, Jackie Smith, Charles Ford, Herb Lusk, Earl Carr, Jim Culbreath, Booker Russell, Michael Williams, Michael Ulmer, Walter Abercrombie, James Joseph, Ricky Watters, Jason Bostic, Michael Lewis, Marcus Paschal, Kyle Eckel, P.J. Hill, Owen Schmitt, Chris Polk, Eric Rowe, Rasul Douglas
- 33 Guy Turnbow, Ray Spillers, Bob Masters, Taldon Manton, Jack Banta, Steve Sader, Russ Craft, Roy Barni, Willie

- Berzinski, Bill Barnes, Merrill Douglas, Don Jonas, Ollie Matson, Ron Blye, Steve Preece, Randy Jackson, Ronald "Po" James, Louie Giammona, Mike Waters, William Frizzell, Kevin Bouie, Tim Watson, Aaron Hayden, Eric Bieniemy, Thomas Hamner, Terrence Carroll, Clinton Hart, Donald Strickland, Jack Ikegwuonu, Jerome Harrison, Jordan Poyer, Chris Prosinski, Ron Brooks, Dexter McDougle, Josh Adams
- 34 Ray Lechthaler, Laurence Steinbock, Mike Sebastian, Jay Arnold, Earl Gros, Larry Watkins, Dave Hampton, James Betterson, Hubie Oliver, Terry Hoage, Herschel Walker, Kevin Turner, Jamie Reader, Reno Mahe, Eldra Buckley, Ronnie Brown, Bryce Brown, Kenjon Barner, Donnel Pumphrey, Dexter McDougle, Cre'Von LeBlanc
- 35 Tex Leyendecker, Rich Smith, Forest McPherson, Drew Ellis, Dick Bassi, Pete Pihos, Ted Dean, Ray Poage, Adrian Young, Mike Hogan, Perry Harrington, Mike Kullman, Mark Konecny, Kevin Bouie, Deauntae Brown, Anthony Marshall, Edwin Watson, Chris Warren, Bruce Perry, Nick Graham, Macho Harris, Trevard Lindley, Denzel Rice, Terrell Watson, Trae Elston
- 36 Ed Manske, Carl Kane, Hebert Roton, Joe Bukant, Terry Fox, John Stackfool, Dean Steward, Joe Hoague, Joe Muha, Jerry Cowhig, John Brewer, Dick Bielski, Tom McNeill, Norm Bulaich, Herman Hunter, Bobby Morse, Robert Drummond, Michael Zordich, Stanley Pritchett, Brian Westbrook, JaCorey Shepherd, Dwayne Gratz, Jay Ajayi, Deiondre' Hall
- 37 Robert Rowe, Winford Baze, John Cole, Bree Cuppoletti, Fred Gloden, Ernie Steele, Tom Woodeshick, Merritt Kersey, Tommy Campbell, Billy Campfield, Junior Tautalatasi, Sammy Lilly, Sean Woodson, Sean Considine, Jamar Wall, Jaylen Watkins, C.J. Smith, Tre Sullivan
- 38 Bill Fiedler, Jake Schuehle, John Huzvar, Rob Goode, Sam Baker, Tony Baker, George Amundson, Bill Olds, Larry Barnes, Steve Atkins, Mickey Fitzgerald, Jairo Penaranda, Russell Gary, Rich Miano, Dexter McNabb, Charles Dimry, Cecil Martin, Jorrick Calvin, Keelan Johnson, E.J. Biggers, Aaron Grymes, Kenjon Barner
- 39 Harry Benson, Bob Pylman, Foster Watkins, Bill Mackrides, Pete Emelianchik, Kermit Alexander, Bill Olds, Bob Torrey, Major Everett, Victor Bellamy, Tony Brooks, Corey Walker, Michael Reed, Sheldon Brown, Quintin Demps, Stanley Havili, Matthew Tucker, Byron Marshall, Chandon Sullivan
- 40 Charles Newton, Wesley McAfee, Sonny Karnofsky, Elliott Ormsbee, Leslie Palmer, Frank Reagan, Don Johnson, Tom Brookshier
- 41 Ted Schmitt, Foster Watkins, Buist Warren, Gil Steinke, Frank Ziegler, Jerry Norton, Bob Freeman, Howard Cassady, Harry Wilson, Richard Harvey, Randy Logan, Earnest Jackson, Keith Byars, Alvin Ross, Fred McCrary, Johnny Thomas, William Hampton, Thomas Tapeh, Stephen Spach, Tanard Davis, Antoine Harris, Jarrad Page, Emil Igwenagu, Randall Evans, Ronald Darby, De'Vante Bausby
- 42 Swede Hanson, Bud Jorgenson, George Mulligan, Ray Hamilton, Raymond George, Bob Hudson, Bob Harrison, Aaron Martin, Dennis Morgan, Steve Wagner, Calvin Murray, Keith Byars, Angelo James, Eric Everett, John



- Booty, Mike Reid, David Whitmore, Dialleo Burks, Rashard Cook, Jack Brewer, Jason Davis, Kurt Coleman, Chris Maragos
- 43 Jack Hinkle, William Jefferson, James Lankas, Jim Parmer, Robert Smith, Walt Kowalczyk, Ralph Heck, Al Davis, James McAlister, Roynell Young, Roger Vick, Erik McMillan, Randy Kinder, Damon Moore, Leonard Weaver, Darren Sproles
- 44 Franklin Emmons, Albert Johnson, Ben Kish, William Pollock, Norman Willey, Bob Stringer, Harry Dowda, Pete Retzlaff
- 45 Thomas Bushby, Leo Raskowski, Art Buss, Dick Riffle, Noble Doss, Joe Sutton, Tom Brookshier, Rocky Ryan, Paige Cothren, Don Burroughs, Ron Medved, Pat Gibbs, Marion Reeves, Von Mansfield, Charles Crawford, Jeff Griffin, Thomas Sanders, Vaughn Hebron, Barry Wilburn, Matt Stevens, Tim Hauck, Jeremy Thornburg, Joselio Hanson, Jamar Adams, Rick Lovato
- 46 Don Miller, Ted Wegert, Brad Myers, Glen Amerson, Lee Bouggess, Herman Edwards, Chris Gerhard, Izel Jenkins, Markus Thomas, Fredric Ford, Quintin Mikell, Jon Dorenbos
- 47 Nick Basca, John Mallory, Ed Hayes, Ron Bull, Larry Crowe, Charlie Williams, Andre Hardy, Charles Emanuel, Greg Jackson, Gerard Lawson, Trey Burton, Nathan Gerry
- 48 Eberle Schultz, Ben Scotti, Jay Johnson, Greg Oliver, Martin Mitchell, Wes Hopkins, Steve Hendrickson, Andre President, Jon Ritchie, Josh Hawkins
- 49 Dan DeSantis, Robert Thurbon, Mel Bleeker, Pat McHugh, Jerry Williams, Glenn Glass, Wayne Colman, Jim Thrower, John Tarver, Eric Johnson, Tom Caterbone, Todd Bell, Luther Broughton, Andrew Jordan, Josh Parry, Dan Klecko, Jamar Chaney, Tom Nelson, Boston Scott
- Alabama Pitts, Don Jackson, Robert Bjorklund, Ken Hayden, Al Wukits, Baptiste Manzini, Bob Kelley, Darrel Aschbacher, Dave Recher, Ron Porter, Guy Morriss, Garry Cobb, Dave Rimington, James Willis, Alonzo Ephraim, Mark Simoneau, Zeke Moreno, Justin Ena, Tank Daniels, Will Witherspoon, Ernie Sims, Casey Matthews, Kiko Alonso, Stephen Tulloch, Bryan Braman, LaRoy Reynolds
- 51 Enio Conti, Lyle Graham, Al Milling, Robert Wear, Ray Graves, Boyd Williams, Frank Szymanski, Chuck Weber, Jim Schrader, Dave Recher, Dwight Kelley, Dick Cunningham, Ron Lou, Reggie Wilkes, Chuck Gorecki, Ricky Shaw, William Thomas, Carlos Emmons, Nate Wayne, Matt McCoy, Joe Mays, Antwan Barnes, Jamar Chaney, Emmanuel Acho, Steven Means
- 52 Ray Graves, Vic Lindskog, Wayne Robinson, Roy Lee Caffey, Dave Lloyd, Kevin Reilly, Ray Phillips, Rich Kraynak, Matt Battaglia, Todd Bell, Jessie Small, Louis Cooper, Vaughan Johnson, Sylvester Wright, DeShawn Fogle, Jon Haskins, Barry Gardner, Jason Short, Pago Togafau, Tracy White, Daniel Te'o-Nesheim, Brian Rolle, Jason Phillips, Brad Jones, Najee Goode
- 53 Walt Masters, Alex Wojciechowicz, Ken Farragut, Bob Pellegrini, John Simerson, Bob Butler, Harold Wells, Fred Whittingham, Dick Absher, Dennis Franks, Fred Smalls, Jody Schulz, Dwayne Jiles, Maurice Henry, Ivan Caesar, John Roper, Bill Romanowski, N.D. Kalu, Hugh Douglas,

- Mark Simoneau, Moise Fokou, Ryan Rau, Najee Goode, Nigel Bradham
- Jerry Huth, Bill Lapham, Jim Ringo, Gene Ceppetelli, Calvin Hunt, Chuck Allen, Tom Roussel, Jim Opperman, Drew Mahalic, Zack Valentine, Jon Kimmel, Alonzo Johnson, Kelly Kirchbaum, Britt Hager, Kurt Gouveia, Terry Crews, DeShawn Fogle, Jeff Herrod, Jeremiah Trotter, Tyreo Harrison, Nate Wayne, Tracy White, Brandon Graham, Jake Knott, Kamu Grugier-Hill
- 55 Frank Bausch, Basilio Marchi, Maxie Baughan, Fred Brown, Jerry Sturm, Frank LeMaster, Mike Reichenbach, Ken Rose, Nate Dingle, Ray Farmer, Quinton Caver, Tyreo Harrison, Dhani Jones, Stewart Bradley, Darryl Tapp, Brandon Graham
- 56 Bill Hewitt, Fred Whittingham, Bill Hobbs, Bill Overmyer,
 Dean Halverson, Jerry Robinson, Byron Evans, David
 Brown, Joe Kelly, Darrin Smith, Mike Caldwell, Shawn
 Barber, Derrick Burgess, Greg Richmond, Akeem Jordan,
 Phillip Hunt, Bryan Braman, Chris Long
- 57 Ernie Calloway, James Reed, Mike Osborn, Mike Curcio, Bill Cowher, Tom Polley, Scott Kowalkowski, Marc Woodard, James Darling, Keith Adams, Chris Gocong, Keenan Clayton, Adrian Moten, Jason Williams, Travis Long, Dannell Ellerbe, D.J. Alexander
- 58 Dave Cahill, Mel Tom, Bob Creech, Rocky Colavito, Terry Tautolo, Anthony Griggs, Byron Lee, Ty Allert, Derrick Oden, Whit Marshall, Ike Reese, Trent Cole, Jordan Hicks
- Joseph Wendlick, Mike Evans, Tom Ehlers, Al Chesley, Joel Williams, Seth Joyner, Carlos Bradley, Mike Mamula, Derrick Burgess, Mike Labinjo, Dedrick Roper, Nick Cole, Brian Rolle, DeMeco Ryans, Joe Walker, B.J. Bello
- 60 Bob Suffridge, Al Thacker, Ed Michaels, Don Weedon, Chuck Bednarik
- 61 Tony Cemore, Joseph Frank, Gordon Paschka, Duke Maronic, John Michels, Tom Louderback, Howard Keys, Arunas Vasys, Tony Guillory, Bill Dunstan, Mark Slater, Ben Tamburello, Matt Long, Eric Floyd, Theo Adams, Steve Everitt, Giradie Mercer, Adrien Clarke, Mike Gibson, Julian Vandervelde, Stefen Wisniewski
- Woody Gerber, Andrew Brunski, Mike Mandarino, Augie Lio, Dan Talcott, Bill Horrell, Knox Ramsey, John Wittenborn, Jerry Mazzanti, Mike Dirks, Guy Morriss, Bill Lueck, Johnny Jackson, Pete Perot, Nick Haden, Dennis McKnight, Brian Baldinger, Guy McIntyre, Ian Beckles, Dwight Johnson, Scott Peters, Ron Johnson, Alonzo Jackson, Max Jean-Gilles, Jason Kelce
- 63 Ralph Fritz, Rupert Pate, Bruno Banducci, Albert Baisi, Leo Skladany, Norman Willey, Ken Huxhold, Tom Catlin, Mike Woulfe, Lynn Hoyem, Tom Luken, Ron Baker, Daryle Smith, Joe Panos, Raleigh McKenzie, David Diaz-Infante, Hank Fraley, Bryan Smith, Jeremy Clark, Danny Watkins, David Molk
- Robert McDonough, Mario Giannelli, Menil Mavraides, Russ Carrioccio, Abe Gibron, Bob Gaona, John Simerson, Galen Laack, Stan Campbell, Roy Hord, Ed Blaine, Randy Beisler, Dean Wink, Norm Davis, Joe Jones, Ernie Janet, Ed George, Garry Puetz, Dean Miraldi, Mike Perrino, Joe Rudolph, Sean Love, Stefan Rogers, Chris Patrick, Antonio Dixon, Jeff Owens, Jake Scott, Matt Tobin



- 65 Bob Suffridge, Cliff Patton, Dan Rogas, Jess Richardson, Tom Dimmick, Menil Mavraides, Harold Bradley, Jerry Huth, Jim Beaver, John Mellekas, Bill Stetz, Henry Allison, Roy Kirksey, Rosie Manning, Charlie Johnson, Mark Dennard, Bob Landsee, Gary Bolden, Ron Solt, Ron Hallstrom, Moe Elewonibi, Bubba Miller, Jamaal Green, Keyonta Marshall, King Dunlap, Lane Johnson
- John Wyhonic, Baptiste Manzini, Ed Sharkey, Frank D'Agostino, Ed Meadows, Joe Robb, Will Renfro, Bill Byrne, Bruce Van Dyke, Gordon Wright, Don Chuy, Bill Cody, Roy Kirksey, Bill Bergey, Ken Reeves, John Hudson, Mike Zandofsky, Jerry Crafts, Jeff Dellenbach, Bobbie Williams, Trey Darilek, Kimo von Oelhoffen, Dallas Reynolds, Andrew Gardner, Will Beatty
- 67 Jack Sanders, John Magee, Proverb Jacobs, Pete Case, Erwin Will, Vern Winfield, Herb Dobbins, Jeff Bleamer, Lem Burnham, Gerry Feehery, Steve Gabbard, Ryan Schau, Jamaal Jackson, Dennis Kelly, Chance Warmack
- Ray Romero, Maurice Nipp, Dick Murley, Bill Koman, Bill Striegel, Bobby Richards, Mark Nordquist, Blenda Gay, Dennis Nelson, Dennis Harrison, Reggie Singletary, Pete Walters, Tom McHale, Rickie Shaw, Frank Cornish, Morris Unutoa, Damian Lavergne, Steve Sciullo, Pat McCoy, Dan Klecko, Austin Howard, Kyle DeVan, Steve Vallos, Matt Tennant, Josh Andrews, Jordan Mailata
- 69 Dave diFlippo, Joe Tyrrell, Carl Gersbach, Rich Glover, Woody Peoples, Dwaine Morris, Jeff Tupper, Jim Angelo, Bruce Collie, Burt Grossman, Harry Boatswain, George Hegamin, Jon Runyan, Evan Mathis, Dillon Gordon, Matt Pryor
- 70 Leo Brennan, Joseph Frank, Al Wistert, Don Owens, Jim Skaggs
- 71 Cecil Sturgeon, Frank Hrabetin, Eberle Schultz, Ed Fiben, George Fritts, Otis Douglas, Tom Higgins, Jim Ricca, Don King, John Wilcox, Joe Lewis, Dick Hart, William Wynn, Ken Clarke, Cecil Gray, Mike Chalenski, Jermane Mayberry, Scott Young, Jason Peters
- 72 Hodges West, Leon Cook, Stephen Levanites, Ted Doyle, Bob Friedman, Marshall Shires, T.J. Campion, Roger Harding, Walt Stickel, Dick Steere, George Mrkonic, Jess Richardson, Frank Fuller, Floyd Peters, Wade Key, Jim Fritzsche, Dave Pacella, Kevin Allen, David Alexander, Jeff Wenzel, Joe Panos, Tra Thomas, Cedric Thornton, Halapoulivaati Vaitai
- 73 Ed Kasky, Leo Disend, Rocco Canale, Vince Bogren, Henry Gude, Alfred Bauman, Fred Hartman, Roscoe Hansen, Lum Snyder, Sid Youngelman, Ed Khayat, Jim Norton, Richard Stevens, Pete Lazetich, Steve Kenney, Paul Ryczek, Ron Heller, Lester Holmes, Jerry Crafts, Steve Martin, Oliver Ross, Jim Pyne, Kevin Dogins, Shawn Andrews, Derrick Burgess, Bobby McCray, Julian Vandervelde, Joe Kruger, Wade Smith, Isaac Seumalo
- 74 Walter Barnes, Frank Wydo, Len Szafaryn, Jerry DeLucca, Riley Gunnels, Frank Molden, Steve Smith, John Niland, Donnie Green, Leonard Mitchell, Mike Pitts, Tim Mooney, Gerald Nichols, Bernard Williams, Edward Jasper, Doug Brzezinski, Jeremy Bridges, Winston Justice, Nate Menkin, T.Y. McGill, Daeshon Hall
- 75 Bill Halverson, George Savitsky, Frank Wydo, Tom Saidock, Jim McCusker, John Meyers, Tuufuli Upersa, Houston Antwine, Dennis Wirgowski, Willie Cullars, Stan Walters,

- Jim Gilmore, Scott Leggett, Louis Cheek, Daryle Smith, Rob Selby, Troy Drake, John Michels, Michael Sinclair, Frank Ferrara, Dominic Furio, Juqua (Thomas) Parker, Vinny Curry, Josh Sweat
- 76 Lester McDonald, John Eibner, Frank Kilroy, Len Szafaryn, Volney Peters, J.D. Smith, Bob Brown, Joe Carollo, Jerry Sisemore, Adam Schreiber, Broderick Thompson, Barrett Brooks, John Welbourn, Alonzo Ephraim, Calvin Armstrong, Stacy Andrews, Reggie Wells, Phillip Hunt, Allen Barbre
- 77 Phil Ragazzo, Bernie Kaplan, Tex Williams, Carl Fagioli, John Eibner, Jim Kekeris, Gus Cifelli, Jim Weatherall, Don Oates, John Kapele, Ray Mansfield, Ray Rissmiller, Ernie Calloway, Gerry Philbin, Jerry Patton, Don Ratliff, Rufus Mayes, Tom Jelesky, Michael Black, Donald Evans, Antone Davis, Keith Millard, Howard Smothers, Richard Cooper, Lonnie Palelei, Artis Hicks, LaJuan Ramsey, Mike McGlynn, Demetress Bell, Damion Square, Kevin Graf, Barrett Jones, Taylor Hart, Michael Bennett
- 78 Mike Jarmoluk, Marion Campbell, John Baker, Dave Graham, Wayne Mass, Jim Cagle, Steve Smith, Carl Hairston, Matt Darwin, Mike Nease, Antone Davis, Hollis Thomas, Brodrick Bunkley, Victor Abiamiri, Fenuki Tupou
- 79 Vic Sears, Buck Lansford, Lum Snyder, Gene Gossage, Lane Howell, Mitch Sutton, Manny Sistrunk, Frank Giddens, Rusty Russell, Joe Conwell, Mike Schad, Mike Finn, Greg Jefferson, Jeremy Slechta, Jim Flanigan, Ian Allen, Todd Herremans, Tanner Hawkinson, Brandon Brooks
- 80 Granville Harrison, Kirk Hershey, Fred Meyer, Leonard Supluski, Bert Kuczynski, Neill Armstrong, Bill Stribling, Gene Mitcham, Ken MacAfee, John Tracey, Ken Gregory, Gary Henson, Randy Beisler, Don Brumm, Clark Hoss, Don Zimmerman, Art Thoms, Luther Blue, Alvin Hooks, Byron Williams, Joe Hayes, Keith Baker, Bobby Duckworth, Cris Carter, Marvin Hargrove, Rod Harris, Reggie Lawrence, James Lofton, Reggie Johnson, Irving Fryar, Torrance Small, Billy McMullen, James Thrash, Kevin Curtis, Ron Johnson, Markus Wheaton, Jordan Matthews
- 81 Dick Humbert, Robert Priestly, Ray Reutt, Walt Nowak, John Yovicsin, Don McDonald, John O'Quinn, Willie Irvin, Bibbles Bawel, Eddie Bell, Ron Goodwin, Jim Whalen, Larry Estes, Stan Davis, Oren Middlebrook, Scott Fitzkee, Ron Smith, Kenny Jackson, Otis Grant, Shawn Beals, Henry "Gizmo" Williams, Mike Bellamy, Roy Green, Paul Richardson, Rob Carpenter, Mark Seay, Jeff Graham, Charles Johnson, Tony Stewart, Billy McMullen, Terrell Owens, Jason Avant, Jordan Matthews, Kamar Aiken
- 82 Robert Krieger, Bill Combs, Bill Hewitt, Milton Smith, Rudy Smeja, Danny DiRenzo, Joe Restic, Tom Scott, George Tarasovic, Tim Rossovich, Bob Picard, Ken Payne, Jerrold McRae, Mike Quick, Mickey Shuler, Victor Bailey, Chris T. Jones, Karl Hankton, Dameane Douglas, L.J. Smith, Alex Smith, Clay Harbor, Emil Igwenagu, Torrey Smith, Richard Rodgers
- 83 Jack Ferrante, Jack Smith, John Smith, Bobby Walston, Bill Quinlan, Don Hultz, Vince Papale, Rodney Parker, Tony Woodruff, Phil Smith, Kenny Jackson, Jimmie Giles, Kevin Bowman, Pat Beach, Michael Young, Ed West, Michael Timpson, Dietrich Jells, Troy Smith, Jeff Thomason, Greg Lewis, Marvin McNutt, Joshua Perkins



- 84 Larry Cabrelli, Leslie Palmer, Hank Burnine, Leo Sugar, Mike Clark, Don Thompson, Jim Kelly, Richard Harris, Keith Krepfle, Vyto Kab, Mike McCloskey, Kenny Jackson, Anthony Edwards, Floyd Dixon, Mark Bavaro, Kelvin Martin, Freddie Solomon, Luther Broughton, Jamie Asher, Freddie Mitchell, Hank Baskett, Jordan Norwood
- 85 John Shonk, Tony Bova, Charles Gauer, Bob Friedlund, Jay MacDowell, Billy Hix, Bob Schnelker, Ralph Smith, Gary Ballman, Marlin McKeever, Charles Smith, Mel Hoover, Ron Johnson, Jesse Bendross, Mickey Shuler, Jeff Sydner, Art Monk, Mark Ingram, Antwuan Wyatt, Chris Fontenot, Na Brown, Freddie Milons, Sean Morey, Darnerien McCants, James Casey
- 86 Hal Prescott, Bob McChesney, Bud Grant, Norman Willey, Ed Cooke, Dick Stafford, Fred Hill, Charle Young, Lewis Gilbert, Ken Dunek, Steve Folsom, Al Dixon, Gregg Garrity, Mike Siano, Fred Barnett, Dialleo Burks, Luther Broughton, Justin Armour, Russell Copeland, Brian Finneran, Alex Van Dyke, Gari Scott, Antonio Freeman, Kori Dickerson, Reggie Brown, Evan Moore, Zach Ertz
- 87 Jack Ferrante, Andy Nacrelli, Art Powell, Dick Lucas, Bill Cronin, Dave Lince, Fred Brown, Kent Kramer, Claude Humphrey, Lawrence Sampleton, John Goode, Eric Bailey, Ron Fazio, Carlos Carson, Harper Le Bel, Maurice Johnson, Rickey Brady, Frank Wainwright, Jason Dunn, Jed Weaver, Todd Pinkston, Brent Celek
- 88 Herschel Ramsey, John Durko, Jay MacDowell, John Zilly, Bob Hudson, Jerry Watson, Gary Pettigrew, Richard Osborne, Bill Larson, John Spagnola, Keith Jackson, Jimmie Johnson, Kevin McKenzie, Luther Broughton, Mike Bartrum, Cornelius Ingram, Jeff Maehl, Trey Burton, Dallas Goedert
- 89 Henry Piro, Tom Miller, Fred Meyer, Ben Agajanian, Robert Krieger, John Green, Bob Oristaglio, Don Luft, John Bredice, Mike Morgan, Mike Ditka, Steve Zabel, Wally Henry, Glen Young, Dave Little, Jay Repko, Calvin Williams, Dialleo Burks, Chad Lewis, Ron Leshinski, Ed Smith, Justin Swift, Kaseem Sinceno, Matt Schobel, Martin Rucker, Garrett Mills, B.J. Cunningham
- 90 Aaron Brown, Mike Golic, Randall Mitchell, William Perry, Ronnie Dixon, Jon Harris, Ben Williams, Corey Simon, Darren Howard, Antonio Dixon, Clifton Geathers, Marcus Smith, Justin Hamilton, Treyvon Hester
- 91 Tim Golden, Reggie White, Ray Conlin, George Cumby, Scott Curtis, Greg Mark, Andy Harmon, Steve Martin, Uhuru Hamiter, Sam Rayburn, Ian Scott, Chris Clemons, Darryl Tapp, Trevor Laws, Fletcher Cox
- 92 Smiley Creswell, Reggie White
- 93 Tom Strauthers, John Dumbauld, Ray Phillips, David Bailey, Greg Townsend, Daniel Stubbs, Darion Conner, Pernell Davis, Levon Kirkland, Marco Coleman, Jevon Kearse, Trevor Laws, Jason Babin, Brandon Bair, Tim Jernigan
- 94 Byron Darby, Dan McMillen, Steve Kaufusi, Leonard Renfro, Kevin Johnson, Bill Johnson, Kelly Gregg, N.D. Kalu, Montae Reagor, Jason Babin, Ricky Sapp, Derek Landri, Beau Allen, Haloti Ngata
- 95 John Bunting, Jody Schulz, Doug Bartlett, Al Harris, Mike Flores, William Fuller, Richard Dent, Henry Slay, Tyrone Williams, Justin Ena, Jerome McDougle, Victor Abiamiri,

- Mychal Kendricks
- 96 John Sodaski, Harvey Armstrong, Clyde Simmons, Marvin Ayers, Mike Flores, Mark Gunn, Keith Rucker, Al Wallace, Paul Grasmanis, Omar Gaither, Greg Lloyd, Bennie Logan, Derek Barnett
- 97 Thomas Brown, Reggie Singletary, John Klingel, Jim Auer, Dick Chapura, Leon Seals, Tim Harris, Rhett Hall, Mark Wheeler, Darwin Walker, Brodrick Bunkley, Cullen Jenkins, Isaac Sopoaga, Taylor Hart, Destiny Vaeao
- 98 Mike Ditka, Greg Brown, Elois Grooms, Tommy Jeter, Michael Samson, Jimmie Jones, Brandon Whiting, Greg Richmond, Mike Patterson, Connor Barwin, Elijah Qualls, Bruce Hector
- 99 Mel Tom, Leonard Mitchell, Joe Drake, Skip Hamilton, Greg Liter, Jerome Brown

ALL-TIME COACHES



004011	TITLE	004011	TITLE
COACH		COACH	TITLE YEARS
Bobby April Bobby April III	Special Teams Coordinator	Phillip Daniels	Def. Quality Control/Asst. Defensive Line2016-18 Defensive Line2019-
Dave Atkins	Running Backs	John DaGrosa	Assistant Coach
24.07.111111	Special Teams	Ted Daisher	Special Teams Quality Control 2004-05
	Tight Ends		Special Teams Coordinator2009
Greg Austin	Assistant Offensive Line 2013-15	Bill Davis Sr.	Linebackers
Jerry Azzinaro	Defensive Line/Assistant Head Coach 2013-15		Tight Ends
Herman Ball	Offensive Coach	Bill Davis Jr.	Defensive Coordinator 2013-15
Bruno Banducci	Offensive Line	Mike Dawson	Defensive Quality Control
Quadrian Banks	Assistant Strength and Conditioning 2013-15	D D	Assistant Defensive Line
Mike Bartrum Frank Bausch	Assistant Tight Ends	Ryan Day John DeFilippo	Quarterbacks2015Quarterbacks2016-17
John Becker	Running Backs	Hugh Devore	Head Coach
John Becker	Wide Receivers	Ken Donahue	Defensive Assistant
Bert Bell	Head Coach	Joe D'Orazio	Off. Quality Control/Asst. Wide Receivers2016-17
Tom Bettis	Defensive Backs	Otis Douglas	Assistant Coach
Dana Bible	Offensive Coordinator	Rod Dowhower	Offensive Coordinator 1999-2001
Bob Bicknell	Wide Receivers	Boyd Dowler	Passing Game
Jim Bollman	Tight Ends	Chuck Drulis	Line
Todd Bowles	Secondary	Brad Ecklund	Offensive Line
T 5 .	Defensive Coordinator	Dick Evans	Defensive Coach
Tommy Brasher	Defensive Line	Charley Ewart	Backfield
	Defensive Line	Tom Fears	Offensive Coordinator/Wide Receivers 1971-72
Zeke Bratkowski	Defensive Line 2012 Quarterbacks 1991-92	Dave Fipp Jeff Fisher	Special Teams Coordinator
Zeke Dratkowski	Offensive Coordinator/QBs 1993-94	Jeli Fisher	Defensive Coordinator/Linebackers 1989-90
Gunter Brewer	Wide Receivers	Ken Flajole	Linebackers 2016-
Bob Bronzan	Line	Leslie Frazier	Defensive Backs
Fred Bruney	Defensive Backs	Harry Gamble	Tight Ends/Special Teams
,	Defensive Backs	Frank Gansz	Tight Ends/Special Teams 1983-85
	Asst. Head Coach/Defensive Backs 1983-85	Charley Gauer	Ends1952-61
	Interim Head Coach (1 game) 1985		Offensive Coach
Matt Burke	Defensive Special Assistant 2019-	Sid Gillman	Quarterbacks
Larry Cabrelli	Ends		Quarterbacks
Mike Caldwell	Defensive Quality Control 2008-09		Offensive Assistant
	Assistant Linebackers		Defensive Assistant
Dill Callahan	Linebackers	Sonny Grandelius	Backfield
Bill Callahan Marion Campbell	Offensive Line 1995-97 Defensive Coordinator 1977-82		Assistant Strength and Conditioning 2012- Wide Receivers Coach2017
магіон Сатірвец	Head Coach/Defensive Coordinator 1983-85	MIKE OI OII	Offensive Coordinator
Lew Carpenter	Wide Receivers	Jon Gruden	Offensive Coordinator
Lew our penter	Wide Receivers/Tight Ends 1993-94	Bobby Hammond	Offensive Assistant
Gerald Carr	Wide Receivers	John Harbaugh	Special Teams Coordinator 1998-2006
Jimmy Carr	Linebackers		Secondary/Safeties
Bud Carson	Defensive Coordinator/Def. Backs 1991-94	Matthew Harper	Assistant Special Teams 2013-14, 2016-18
Juan Castillo	Offensive Assistant		Assistant Defensive Backs2015
	Tight Ends		Assistant Wide Receivers 2019-
	Offensive Line 1998-2010		Safeties
	Defensive Coordinator	Dale Haupt	Defensive Line
Chuck Cherundolo		Ben Hawkins	Receivers
Brad Childress	Quarterbacks	George Hill Josh Hingst	Linebackers
Erik Chinander	Assistant Defensive Line	Ed Hughes	Offensive Assistant
Eugene Chung	Asst. Offensive Line/Tight Ends/Run Game 2016-18	Lu riugiles	Offensive Assistant
Chuck Clausen	Defensive Line	Shaun Huls	Director of High Performance 2013-
Michael Clay	Defensive Quality Control	John Idzik	Running Backs
	Assistant Special Teams		Offensive Coordinator/Quarterbacks 1976
Tom Coughlin	Wide Receivers	Ken Iman	Special Teams/Offensive Line 1976-79
Dick Coury	Wide Receivers		Offensive Line
Ken Croner	Assistant Strength and Conditioning 2010	Roy Istvan	Assistant Offensive Line 2019-
Irv Cross	Defensive Backs	Milt Jackson	Running Backs
David Culley	Wide Receivers 1999-2010	Dick Jamieson	Running Backs
	Senior Assistant/Wide Receivers 2011-12		

ALL-TIME COACHES



COACH	TITLE YEARS	COACH	TITLE YEARS
Dick Jauron	Senior Assistant/Defensive Backs 2010	Greasy Neale	Head Coach
Pete Jenkins	Defensive Line		Assistant Coach
Billy Joe	Running Backs		Special Teams Quality Control 2007-10
Jim Johnson	Defensive Coordinator 1999-2008		Offensive Assistant
Ronnie Jones	Strength & Conditioning 1987-88		Assistant Defensive Line 2019-
	Strength & Conditioning/Linebackers 1989-90		Assistant Coach
John Kellison	Line	Ryan Paganetti	Def. Quality Control/Asst. Linebackers 2018
Chip Kelly	Head Coach		Assistant Linebackers2019-
Mike Kelly	Offensive Assistant2002	T.J. Paganetti	Off. Quality Control/Asst. Offensive Line 2017-18
George Kenneally	Assistant Coach		Assistant Running Backs2019-
Walt Kiesling	Co-Head Coach	Joe Pannunzio	Director of Team Development 2019-
G.J. Kinne	Offensive Special Projects 2019-	Larry Pasquale	Special Teams
Ed Khayat	Defensive Line	Sean Payton	Quarterbacks
,	Head Coach	Doug Pederson	Offensive Quality Control2009-10
Frank Kilroy	Assistant Coach		Quarterbacks2011-12
Chuck Knox, Jr.	Defensive Assistant		Head Coach2016-
Rich Kotite	Offensive Coordinator/Quarterbacks 1990	Justin Peelle	Assistant Tight Ends2013-14
	Head Coach		Tight Ends
Joe Kuharich	Head Coach	Carl Peterson	Tight Ends
Bill Lazor	Quarterbacks		Off. Quality Control/Asst. Quarterbacks 2018
Dick LeBeau	Special Teams	Spencer i manps	Assistant Quarterbacks2019-
Marv Levy	Assistant Coach	Wade Phillips	Defensive Coordinator/Linebackers1986-88
Greg Lewis	Wide Receivers	Ted Plumb	Assistant Head Coach/Offense 1986-89
Vic Lindskog	Assistant Coach	Duane Putnam	Offensive Line
John Lovett	Defensive Backs	John Ralston	Offensive Coordinator
Todd Lyght	Assistant Defensive Backs 2013-14		Quarterbacks
Johnnie Lynn	Secondary/Cornerbacks		Assistant Coach
Mike McCormack	Head Coach		Defensive Assistant/Quality Control 2003-06
Sean McDermott	Defensive Quality Control		Offensive Coordinator
Jean McDermott	Assistant Defensive Backs 2003	Andy Reid	Head Coach
	Secondary Coach/Safeties		Head Coach
	Linebackers		Defensive Line
	Secondary		Linebackers
	Defensive Coordinator	Al Roberts	Special Teams
Bill McGovern	Outside Linebackers	Johnny Roland	Running Backs
Bo McMillin	Head Coach	Barry Rubin	Strength and Conditioning Assistant 2008-09
Jim McMurdo	Line	Dairy Rubin	Strength and Conditioning Assistant 2000-07 Strength and Conditioning 2010-12
Bill McPherson	Linebackers	Rod Rust	Linebackers
Roger Marandino	Assistant Strength and Conditioning 2011		Head Coach
Ted Marchibroda	Offensive Coordinator		Offensive Line
Billie Matthews	Running Backs		Defensive Coordinator
John Mazur	Defensive Backs		Quarterbacks
301111 1114241	Defensive Coordinator/Def. Backs 1976	Rory Segrest	Special Teams Quality Control
Tom Melvin	Offensive Asst/Quality Control 1999-2001	Trony Segrest	Special Teams Coordinator
TOTAL MICEVIII	Tight Ends		Defensive Line
Walt Michaels	Linebackers	Buck Shaw	Head Coach
Trent Miles	Off. Quality Control/Asst. Running Backs 2017-18	David Shaw	Offensive Assistant
Heinie Miller	Assistant Coach	Bill Shuey	Offensive Assistant/Quality Control 2003-06
Wayne Millner	Ends/Backfield	Ditt Sildey	Defensive Assistant/Quality Control2007
Wayne Mitthe	Head Coach		Linebackers
Rick Minter	Inside Linebackers	Pat Shurmur	Tight Ends
Marty Mornhinweg		l at Silui illui	Quarterbacks
Marty Morniniweg	Asst. Head Coach		Offensive Coordinator
	Asst. Head Coach/Off. Coordinator 2006-12		Interim Head Coach
Joe Moss	Defensive Line	Nick Skorich	Line
Howard Mudd	Offensive Line	INICK SKOTICIT	Head Coach
Bill Muir	Offensive Line	Brian Smith	Assistant Linebackers
Bill Musgrave	Offensive Assistant		Special Teams
שונו וייועטעו ave	Quarterbacks	Daminy Similar	Defensive Backs
Matt Nagy	Offensive Quality Control	Otis Smith	Assistant Secondary
Matt Nagy Dan Neal	Special Teams		Defensive Asst/Quality Control 1999-2000
שמוו וזיכמו	Special Teams/Offensive Line	Jieve Spagiluoio	Defensive Backs
	Offensive Line		Linebackers
	Onensive Line		Lilienachel 5

ALL-TIME COACHES



COACH	TITLE	YEARS
Duce Staley	Special Teams Quality Control	
2,	Running Backs	
	Assistant Head Coach/Running Backs	
Dick Stanfel	Offensive Line	
Brian Stewart	Special Assistant/Defense	
Lynn Stiles	Tight Ends/Special Teams	1979-81
Jeff Stoutland	Offensive Line	2013-17
	Offensive Line/Run Game Coordinator.	
Abe Stuber	Backfield	1955
Press Taylor	Offensive Quality Control	
•	Quarterbacks	. 2018-
Emmitt Thomas	Defensive Coordinator	1995-98
Stephen Thomas	Defensive Quality Control	2015
Bobby Thomason	Quarterbacks	1957
Luke Thompson	Assistant Special Teams	. 2019-
Dave Toub	Special Teams Quality Control 200	01-2003
Mike Trgovac	Defensive Line	1995-98
Jim Trimble	Assistant Coach	1951
	Head Coach	1952-55
Cory Undlin	Defensive Backs	
James Urban	Offensive Assistant/Quality Control	2007-08
	Quarterbacks	
Steve Van Buren	Backfield	
Dino Vasso	Def. Quality Control/Asst. Secondary2	
	Assistant Secondary	
Jim Vechiarella	Linebackers	
Dick Vermeil	Head Coach	
Joe Vitt	Linebackers	
Carson Walch	Assistant Wide Receivers	
Bill Walsh	Offensive Line	
Trent Walters	Secondary	
Jim Washburn	Defensive Line	
Jerry Wampfler	Defensive Line	
	Offensive Line	
Joe Wessel	Special Teams	
Mark Whipple	Offensive Assistant	
Jerry Williams	Assistant	
I: \A/:II:	Head Coach	
Jim Williams	Strength and Conditioning	
Ted Williams	Tight Ends	
	Running Backs	
Chris Wilson	Tight Ends	
Mike Wolf	Defensive Line	
Dick Wood	Offensive Coordinator	
סוכא איטטמ	Running Backs	
Lud Wray	Head Coach	
Lud Wray Ken Zampese	Offensive Assistant	
	Running Backs/Special Teams	
Jack Zilly Michael Zordich	Defensive Quality Control	
MICHAEL ZULUICH	Secondary/Safeties	
	Secondary/Saleties	2011-12



2019

- 4/27/19 Acquired DT Hassan Ridgeway from Indianapolis in exchange for the 246th pick in the 2019 NFL Draft (7th - C Javon Patterson)
- 4/27/19 The 167th overall selection (5th QB Clayton Thorson) and the 246th overall selection (7th - C Javon Patterson) were acquired from the New England Patriots in exchange for the 163rd overall selection (5th - P Jake Bailey)
- 4/25/19 The 22nd overall selection in the 2019 NFL Draft (1st - T Andre Dillard) was acquired from the Baltimore Ravens in exchange for the 25th (1st - WR Marquise Brown), 127th (4th -CB Iman Marshall) and 197th (6th - QB Trace McSorley) overall picks
- 3/28/19 Acquired RB **Jordan Howard** from Chicago in exchange for 2020 draft choice
- 3/14/19 Acquired a 2020 5th-round draft choice from New England in exchange for DE Michael Bennett and a 2020 7th-round draft choice
- 3/13/19 Acquired WR **DeSean Jackson** and 2020 7th-round draft choice from Tampa Bay in exchange for 2019 6th-round draft choice

2018

- 10/30/18 Acquired WR Golden Tate from Detriot in exchange for a 3rd-round pick in 2019
- 9/1/18 Acquired S **Deiondre' Hall** from Chicago in exchange for a conditional 7th-round pick in 2019
- 4/27/18 Acquired the 233rd overall selection (7th **Jordan** Mailata) in the 2018 NFL Draft from New England in exchange for the 250th overall selection (7th - TE Ryan Izzo) and a 2019 7th round pick
- Goedert) in the 2018 NFL Draft from Indianapolis in exchange for the 52nd overall pick (2nd - DE Kemoko Turay) and the 169th overall pick (5th - Jordan Wilkins)
- 4/26/18 Traded the 32nd (1st QB **Lamar Jackson**) and 132nd (4th - WR Jaleel Scott) overall picks in the 2018 NFL Draft to Baltimore for the 52nd (2nd - DE Kemoko Turay) and 125th (4th - CB **Avonte Maddox**) overall picks in 2018, and a 2019 2nd-round pick
- 3/14/18 Acquired DE **Michael Bennett** and a 7th-round pick (250th) in 2018 from Seattle in exchange for WR Marcus Johnson and a 5th-round selection (156th) in 2018
- 3/14/18 Acquired CB Daryl Worley from Carolina in exchange for WR Torrey Smith

2017

- 10/31/17 Acquired RB Jay Ajayi from Miami in exchange for a 2018 4th-round pick
- 8/28/17 Traded LS Jon Dorenbos to New Orleans in exchange for a 2019 7th-round pick
- 8/27/17 Acquired CB **Dexter McDougle** from N.Y. Jets in exchange for S Terrence Brooks
- 8/21/17 Acquired a 2018 5th-round pick from Seattle in exchange for G/T **Matt Tobin** and a 2018 7th-round pick
- 8/11/17 Acquired CB Ronald Darby from Buffalo in exchange for WR Jordan Matthews and a 2018 3rd-round pick
- 7/26/17 Traded G/T **Allen Barbre** to Denver in exchange for a 2019 conditional 7th-round pick
- 4/29/17 Traded the 164th (G Isaac Asiata) and 194th overall

- (DT Vincent Taylor) picks to Miami for the 166th (WR Shelton Gibson) and 184th (LB Nathan Gerry) overall selections in 2017
- 4/29/17 Traded the 155th overall selection (LB **Jayon Brown**) for the 164th (G Isaac Asiata) and 214th (DT Elijah Qualls) overall picks in 2017
- 4/29/17 Traded the 139th (WR **Jehu Chesson**) and 230th (S **Josh** Harvey-Clemons) overall picks to Minnesota for the 132nd overall selection (RB Donnel Pumphrey)
- 4/4/17 Acquired DT **Tim Jernigan** and a 2017 3rd round draft choice (CB Rasul Douglas) from Baltimore in exchange for a 2017 3rd round draft pick (DE Chris Wormley)

2016

- 9/7/16 Traded CB **Eric Rowe** to New England for a 4th round draft pick in 2018
- 9/3/16 Traded QB Sam Bradford to Minnesota for a first round draft pick in 2017 (DE Derek Barnett) and a 4th round draft pick in 2018 (DE Josh Sweat)
- 8/16/16 Traded OL **Dennis Kelly** to Tennessee for WR **Dorial** Green-Beckham
- 4/30/16 Traded the 188th overall pick (TE **David Morgan**) to Minnesota for a 6th round pick (S Blake Countess) and a 7th round pick (DE Alex McAlister) in 2016
- 4/20/16 Traded the 8th overall pick, a 3rd round draft choice, a 4th round draft choice, a 2017 1st round draft choice and a 2018 2nd round draft choice to the Cleveland Browns for the 2nd overall selection (QB Carson Wentz) and a 2017 4th round pick
- 3/11/16 Traded QB Mark Sanchez to the Denver Broncos for a conditional 7th round draft choice
- 3/9/16 Traded RB **DeMarco Murray** and a 4th round draft choice to the Tennessee Titans for a 4th round draft choice (traded to Cleveland)
- 4/27/18 Acquired the 49th overall selection (2nd TE Dallas 3/9/16 Traded LB Kiko Alonso, CB Byron Maxwell and the 13th overall selection to the Miami Dolphins for the 8th overall selection (traded to Cleveland)

- 9/4/15 Traded QB Matt Barkley to the Arizona Cardinals for a conditional 7th round draft choice in 2016
- 8/1/15 Traded CB **Brandon Boykin** to the Pittsburgh Steelers for a conditional 5th round draft choice in 2016
- 5/2/15 Traded the 113th overall selection (DT Gabe Wright) to the Detroit Lions for a 3rd round selection in 2016
- 5/1/15 Traded the 52nd overall selection (NT Jordan Phillips). 145th overall selection (CB Bobby McCain) and the 156th overall selection (WR Tony Lippett) in 2015 to the Miami Dolphins for the 47th overall selection (DB Eric Rowe) and the 191st overall selection (DB JaCorey Shepherd) in 2015
- 3/10/15 Traded QB **Nick Foles**, a 4th round draft choice in 2015 (T Andrew Donnel), and a 2nd round draft choice in 2016 to the St. Louis Rams for QB Sam Bradford and a 5th round draft choice in 2015 (traded to Miami)
- 3/10/15 Traded RB LeSean McCoy to the Buffalo Bills for LB Kiko Alonso

2014

- 8/20/14 Traded RB David Fluellen to the Indianapolis Colts for K Cody Parkey
- 8/19/14 Traded a conditional 2015 7th round draft choice to the Carolina Panthers for RB Kenjon Barner



- 5/10/14 Traded RB Bryce Brown and a 2014 7th round draft 2011 choice (T **Seantrel Henderson**) to the Buffalo Bills for a 2014 7th • 8/1/11 - Traded DT **Brodrick Bunkley** to the Denver Broncos in round draft choice (DT Beau Allen) and a 2015 4th round draft choice (traded to Detroit)
- 5/9/14 Traded a 3rd round draft choice (DT Louis Nix) to the Houston Texans for a 4th round draft choice (DB **Jaylen Watkins**) and a 5th round draft choice (DE Taylor Hart)
- 5/9/14 Traded a 2nd round draft choice (RB **Bishop Sankey**) and a 4th round draft choice (S Marqueston Huff) to the Tennessee Titans for a 2nd round draft choice (WR Jordan Matthews)
- 5/8/14 Traded a 1st round draft choice (QB Johnny Manziel) to the Cleveland Browns for a 1st round draft choice (LB Marcus Smith) and a 3rd round draft choice (traded to Houston)
- 3/13/14 Traded a 2014 5th round draft choice (LB Ronald Powell) to the New Orleans Saints for RB Darren Sproles

- 10/29/13 Traded DT Isaac Sopoaga and a 2014 6th round draft choice (DE Zach Moore) to the New England Patriots for a 2014 5th round draft choice (traded to New Orleans)
- 8/23/13 Traded RB Felix Jones to the Pittsburgh Steelers for LB Adrian Robinson
- 8/12/13 Traded OL Nate Menkin to the Houston Texans for WR
- 4/27/13 Traded a 4th round draft choice (WR Ace Sanders) and a 7th round draft choice (CB **DeMetrius McCray**) to the Jackson- • 9/3/10 - Traded an undisclosed draft choice in 2011 to Arizona for ville Jaguars for a 4th round draft choice (QB Matt Barkley)
- 4/11/13 Traded RB **Dion Lewis** to the Cleveland Browns for LB 8/30/10 Traded FB **Charles Scott** to Arizona for CB **Jorrick Calvin Emmanuel Acho**
- 3/28/13 Traded FB Stanley Havili to the Indianapolis Colts for DE Clifton Geathers
- 3/15/13 Traded a 2013 6th round draft choice (G Jeff Baca) and 4/24/10 Traded a 6th round draft choice in 2011 to Detroit for a a 2014 conditional draft choice to the Tampa Bay Buccaneers for WR Arrelious Benn and a 2013 7th round draft choice (CB Jordan Poyer)

2012

- 8/31/12 Acquired S **David Sims** from the Cleveland Browns for a 2013 conditional draft choice (DE Joe Kruger)
- 8/2/12 Traded LB Moise Fokou and LB Greg Lloyd to the Indianapolis Colts for CB **Kevin Thomas** and a conditional 7th round • draft choice
- 7/22/12 Traded CB **D.J. Johnson** to the Indianapolis Colts for DT Ollie Oabu
- 4/27/12 Traded a 2nd round draft choice (DT Jerel Worthy) to the Green Bay Packers for a 2nd round draft choice (DE Vinny Curry) and a 4th round draft choice (CB Brandon Boykin)
- 4/26/12 Traded a 1st round draft choice (DE Bruce Irvin), a 4th round draft choice (DT Jaye Howard), and a 6th round draft choice (CB Jeremy Lane) to the Seattle Seahawks for a 1st round draft choice (DT Fletcher Cox)
- 4/25/12 Traded CB Asante Samuel to the Atlanta Falcons for a 7th round draft choice (RB Bryce Brown)
- 3/20/12 Traded a 3rd round draft choice (G **Brandon Brooks**) and a 4th round draft choice (C Ben Jones) to the Houston Texans for LB **DeMeco Ryans** and a 3rd round pick (QB **Nick Foles**)
- 3/14/12 Traded T Winston Justice and a 6th round draft choice (S Josh Bush) to the Indianapolis Colts for a 6th round draft choice (traded to Seattle)

- exchange for an 6th draft choice in 2013 (traded to Tampa Bay)
- 7/28/11 Traded QB **Kevin Kolb** to Arizona for CB **Dominique** Rodgers-Cromartie and a 2nd round draft choice in 2012
- 4/30/11 Traded a 6th round draft choice (LB Markell Carter) to New England for a 6th round draft choice (LB Brian Rolle)
- 4/30/11 Traded a 5th round draft choice (WR **Jeremy Kerley**) and a 7th round draft choice (WR Scotty McKnight) to the NY Jets for a 5th round draft choice (G Julian Vandervelde) and a 6th round draft choice (traded to New England later in draft)
- 4/30/11 Traded a 4th round draft choice (TE Luke Stocker) to Tampa Bay for a 4th round draft choice (LB Casey Matthews) and a 4th round draft choice in 2012
- 4/29/11 Traded a 3rd round draft choice (T Jah Reid) to Baltimore for a 3rd round draft choice (CB Curtis Marsh) and a 6th round draft choice (C Jason Kelce)

- 10/13/10 Traded RB Mike Bell to the Cleveland Browns for RB Jerome Harrison
- 9/4/10 Traded G **Stacy Andrews** to Seattle for a 7th round pick in 2011 ... Traded LB Tracy White and a 7th round pick (OLB Travis Lewis) to New England for a 2012 6th round pick (G Brandon Washington)
- OL Reggie Wells
- 7/30/10 Traded LB Joe Mays to Denver for RB J.J. Arrington or a 2012 conditional draft choice (compensation - 2012 6th round pick - WR Marvin McNutt)
- 7th round draft choice (LB Jamar Chaney)
- 4/24/10 Traded a 5th round draft choice (DT Cam Thomas) to San Diego for a 5th round draft choice (WR Riley Cooper) and a 5th round draft choice in 2011 (RB **Dion Lewis**)
- 4/23/10 Traded a 3rd round draft choice (S Morgan Burnett) to Green Bay for a 3rd round draft choice (DE **Daniel Te'o-Nesheim**) and a 4th round draft choice (QB Mike Kafka)
- 4/23/10 Traded a 2nd round draft choice (RB Montario Hardesty) to Cleveland for a 3rd round draft choice (later traded to Green Bay) and two 5th round draft choices (DE Ricky Sapp and the other was traded to San Diego, who selected DT Cam Thomas)
- 4/23/10 Traded a 2nd round draft choice (LB Sean Lee) to Dallas for a 2nd round draft choice (later traded to Cleveland) and a 4th round draft choice (TE Clay Harbor)
- 4/22/10 Traded a 1st round draft choice (traded to New England and then to Dallas who selected WR Dez Bryant) and two 3rd round draft choices (one was traded to Seattle and then to Baltimore who selected TE Ed Dickson and the other was used to select WR Eric Decker) to Denver for a 1st round draft choice [DE Brandon Graham]
- 4/19/10 Acquired LB Ernie Sims from the Detroit Lions in three-team trade. Sent a 5th round draft pick in 2010 to Denver (CB Perrish Cox), who sent TE Tony Scheffler and a 7th round pick (traded to Philadelphia who selected LB Jamar Chaney) to Detroit
- 4/4/10 Traded QB **Donovan McNabb** to Washington for a 2nd round draft choice (S Nate Allen) in 2010 and a 3rd or 4th round



- draft choice in 2011 (traded to Tampa Bay)
- 4/2/10 Traded CB Sheldon Brown and LB Chris Gocong to 5th round draft choice in 2010 (traded to Denver in 3-team trade for LB Ernie Sims
- 3/16/10 Traded DE Chris Clemons and a 4th round draft choice in 2010 to Seattle for DE Darryl Tapp
- 3/8/10 Traded WR Reggie Brown to Tampa Bay for an undisclosed draft choice in 2011

2009

- 10/20/09 Traded WR Brandon Gibson and a 5th round draft choice in 2010 (traded to Miami who selected S Reshad Jones) to St. Louis for LB Will Witherspoon
- anapolis for a 6th round draft choice in 2010 (RB Charles Scott)
- 4/26/09 Traded a 5th round draft choice (P **Thomas Morstead**) to New Orleans for a 7th round draft choice (traded to Indianapolis who selected P Pat McAfee) and a 5th round draft choice in 2010 (traded to St. Louis along with WR Brandon Gibson for LB Will Witherspoon)
- 4/26/09 Traded two 5th round draft choices (137th, traded to Baltimore who selected LB Jason Phillips and 141st, traded to Denver who selected WR Kenny McKinley) to New England for CB Ellis Hobbs
- 4/26/09 Traded a 3rd round draft choice (WR **Deon Butler**) to Seattle for a 5th round draft choice (137th, traded to New England for CB Ellis Hobbs), a 7th round draft choice (G Paul Fanaika) and a 3rd round draft choice in 2010 (traded to Denver)
- 4/26/09 Traded a 3rd round draft choice (WR Ramses Barden) to NY Giants for a 3rd round draft choice (91st, traded to Seattle later in draft) and a 5th round draft choice (164th, traded to New Orleans later in draft)
- 4/25/09 Traded a 1st round pick (C Alex Mack) and a 6th round draft choice (RB **James Davis**) to Cleveland for a 1st round draft choice (WR Jeremy Maclin)
- 4/20/09 Traded a 1st round pick in 2009 (OL Eric Wood), a 4th round pick in 2009 (TE **Shawn Nelson**) and a 6th round pick in 2010 (DE Danny Batten) to Buffalo for T Jason Peters
- 3/5/09 Traded WR Greg Lewis and a 7th round draft choice in 2010 (traded to Denver and then to Washington who selected T **Selvish Capers**) to the New England Patriots for a 5th round draft pick in 2009 (T Fenuki Tupou)
- 2/28/09 Traded CB Lito Sheppard and a 5th round pick in 2010 (traded to Arizona who selected QB John Skelton) to the NY Jets for a 5th round draft pick in 2009 (TE Cornelius Ingram) and a 4th round draft pick in 2010 (traded to Seattle along with DE Chris Clemons for DE Darryl Tapp)

2008

- 6/6/08 Traded a conditional draft pick in 2009 (no draft pick traded) to Indianapolis in exchange for FB Luke Lawton
- 4/27/08 Traded a 6th round draft pick to Cleveland (WR Paul **Hubbard**) in exchange for a 5th round draft pick in 2009 (traded to New England for CB Ellis Hobbs)
- 4/26/08 Traded a 1st round draft pick (T Jeff Otah) to Carolina in exchange for a 2nd round draft pick (traded to Minnesota, see next trade), a 4th round draft pick (G Mike McGlynn), and a 1st round draft pick in 2009 (traded to Buffalo in **Jason Peters**' deal)
- 4/26/08 Traded a 2nd round draft pick (FS **Tyrell Johnson**) and a 5th round draft pick (DT Letroy Guion) to Minnesota in exchange

- for a 2nd round draft pick (DT Trevor Laws) and a 4th round draft pick (FS Quintin Demps)
- Cleveland for LB Alex Hall, and a 4th (CB Trevard Lindley) and a 4/26/08 Traded a 4th round draft pick (traded to Chicago then to Tampa Bay, who selected DT Dre Moore) in exchange for RB Lorenzo Booker

2007

- 8/28/07 Traded QB Kelly Holcomb to Minnesota for an undisclosed draft pick in 2009 (used in a 2009 draft day trade with Cleveland that landed WR Jeremy Maclin)
- 4/28/07 Traded a 1st round draft pick (DE **Anthony Spencer**) to Dallas in exchange for a 2nd round draft pick (QB Kevin Kolb), a 3rd round draft pick (LB Stewart Bradley), and a 5th round draft pick (S C.J. Gaddis)
- 4/26/09 Traded a 7th round draft choice (P Pat McAfee) to Indi- 3/26/07 Traded DT Darwin Walker and a 2008 conditional draft choice (7th round, WR Steve Johnson) to Buffalo for LB Takeo Spikes and QB Kelly Holcomb

2006

- 9/2/06 Traded C Hank Fraley to the Cleveland Browns for a 6th round draft pick in 2008. Traded FB Josh Parry to the Seattle Seahawks for a 7th round draft choice in 2008 (T King Dunlap)
- 8/28/06 Traded LB Mark Simoneau and a conditional 4th round draft choice in 2007 to New Orleans (who traded the pick to the San Francisco 49ers who used it to select S Dashon Goldson) for **WR Donté Stallworth**
- 5/18/06 Traded WR Billy McMullen to Minnesota for WR Hank Baskett
- 4/30/06 Traded a 4th round pick (WR Will Blackmon) and a 6th round pick (FS **Tyrone Culver**), both of which were acquired from Minnesota for own 4th round pick (DE Ray Edwards) and G Artis Hicks, to Green Bay for a 4th round pick (WR Jason Avant)
- 4/30/06 Traded own 4th round pick (T Jahri Evans) and DT Hollis Thomas for a 4th round pick (G Max Jean-Gilles)
- 4/29/06 Traded own 3rd round draft choice (LB Anthony Schlegel) and own 7th round pick (DT Adam Titus) for a 3rd round pick (LB Chris Gocong)
- 4/29/06 Traded own 2nd round draft choice (RB **LenDale White**) and own 4th round pick to Tennessee for a 2nd round draft pick (T Winston Justice). Tennessee traded the 4th round pick (LB Stephen Tulloch) to Dallas

2005

- 4/24/05 Traded own 5th round draft choice (FS Michael Hawkins), 6th round draft choice, and own 7th round draft choice (SS Kurt Campbell) to Green Bay for a 4th round draft choice (T Todd **Herremans**). Philadelphia traded the 6th round pick to Green Bay who then traded it to New England, who then traded it to Oakland, who selected DT Anttaj Hawthorne
- 4/24/05 Traded own 4th round draft choice (DE Chris Canty) and a 6th round draft choice in 2006 to Dallas for a 5th round draft choice (traded to Indianapolis) and a 4th round draft choice in 2006 (traded to Tennessee) ... Traded the 5th round (DE **Jonathan** Welsh) choice to Indianapolis for a 4th round draft choice in 2006
- 4/23/05 Traded own 3rd round draft choice (T Adam Snyder) to San Francisco for a 4th round draft choice (S Sean Considine) and a 6th round draft choice (see trade two above)

2004

9/5/04 - Agreed to send a conditional 2005 draft choice (6th round, CB Derrick Johnson) to the San Francisco 49ers to complete the trade that sent WR Terrell Owens to the Eagles and DE Brandon Whiting to the 49ers



- 4/25/04 Traded G John Welbourn to Kansas City for a 5th round 1998 pick in 2004 (FB **Thomas Tapeh**) and a 3rd round pick in 2005 (RB • 8/30/98- Traded a future, conditional draft pick to New England Ryan Moats)
- 4/24/04 Traded a 1st and 2nd round pick (CB Shawntae Spencer) to San Francisco for the 16th overall pick (T/G Shawn An- • 4/19/98- Traded a 3rd round pick (WR Brian Alford) to the New drews). The 49ers traded the 1st round pick to Carolina who chose CB Chris Gamble
- 4/3/04 Traded QB A.J. Feeley to Miami for a 2nd round pick in 2005 (WR Reggie Brown)
- 3/30/04 Traded WR James Thrash to Washington for a 5th round draft pick in 2005 (LB/DE Trent Cole)
- 3/16/04 In a three-team deal, traded a 5th round pick to Baltimore and DE **Brandon Whiting** to San Francisco in exchange for • WR **Terrell Owens**. The Ravens traded traded the 5th round pick to Miami who chose SS Tony Bua

2003

- 8/30/03 Traded WR Freddie Milons to Pittsburgh for a conditional, future draft pick (no pick exchanged)
- 4/26/03 Traded a 1st round pick (CB Sammy Davis) and a 2nd 8/24/97 Traded G Ben Cavil to Baltimore for undisclosed terms. round pick (FS Terrence Kiel) to San Diego for the 15th overall • 8/22/97 - Acquired G Sean Love from the New York Jets for past pick in the 2003 draft (DE Jerome McDougle)
- Green Bay for a 6th round pick (T/G Jeremy Bridges) and a 7th round pick (S Norman LeJeune)
- 4/26/03 Traded a 7th round choice (CB Chris Johnson) to Green Bay for a 6th round pick (QB Andy Hall) in 2004
- 3/4/03 Traded a 6th round pick (DB Waine Bacon) in 2003 and a 4th round pick in 2004 to Atlanta for LB Mark Simoneau. The Falcons traded the 4th round pick to Indianapolis who chose CB **Jason David**
- 2/28/03 Traded CB Al Harris and a 4th round pick in 2003 to Green Bay for a 2nd round pick (TE **L.J. Smith**). The Packers traded the 4th round pick to Buffalo who chose WR Sam Aiken

2001

• 4/21/01 - Traded a 3rd round pick (LB Morlon Greenwood) and a 6th round pick (DE Otis Leverette) to Miami for a 2nd round pick in 2002 (CB Sheldon Brown)

2000

- 8/25/00 Traded CB/KR Allen Rossum to Green Bay for an undisclosed draft pick (5th round, TE Tony Stewart)
- 4/16/00 Traded a 4th round pick (WR Trevor Gaylor) to San Diego for a 3rd round pick in 2001 (DE Derrick Burgess). The pick traded to the Chargers was obtained from a trade with Detroit for • 4/22/95 - Traded a 1st round pick (DT Warren Sapp) and two a 5th round pick (S Ty Talton) in 1999
- 4/16/00 Traded TE Kaseem Sinceno to Green Bay for TE Jeff **Thomason**
- 4/15/00 Traded a 3rd round (TE Erron Kinney) and 5th round pick (SS Aric Morris) to Tennessee for a 2nd round pick (G Bobbie Williams) in 2000

1999

- 9/5/99 Traded an undisclosed draft pick (7th round, TE Mike Roberg) to Carolina for TE Luther Broughton
- 9/1/99 Traded DE Jon Harris to Green Bay for T John Michaels
- 8/24/99 Traded QB **Bobby Hoying** to Oakland for an undisclosed, conditional draft pick (6th round, DE John Frank)
- 4/28/99 Traded QB Rodney Peete to Washington for a 6th round pick (C John Romero)

- (7th round) for WR Dietrich Jells. The Patriots traded the pick to San Francisco who chose QB Tim Rattay
- York Giants for a 3rd round pick (CB/KR Allen Rossum) and 4th round pick (CB Clarence Love) ... Traded a 4th round pick (DE Lorenzo Bromell) to Miami for a 4th round pick (DT/DE Brandon Whiting) and a 5th round pick (LB Ike Reese) ... Traded a 6th round pick (DE Eric Ogbogu) to the New York Jets for WR Jeff **Graham** ... Traded a 7th round pick (C **Trey Teague**) to Denver for a 6th round pick (WR Troy Smith) in 1999
- 3/13/98- Traded a 2nd round and 5th round (LB Casey Dailey) pick to the New York Jets for DE Hugh Douglas. The Jets traded the 2nd round pick to Pittsburgh who chose DT Jeremy Staat

- 8/27/97 Traded an undisclosed pick of player/pick to Baltimore for CB Willie Clark
- considerations
- 4/26/03 Traded a 5th round pick (LB Hunter Hillenmeyer) to 4/19/97 Traded a 1st round pick (TE David LaFleur) to Dallas for a 1st round (DE Jon Harris) and 5th round (TE Luther Broughton) picks in 1997 and a 3rd round pick (LB Jeremiah Trotter) in 1998 ... Traded a 2nd round pick (FB Marc Edwards) to San Francisco for a 2nd round pick (LB James Darling), a 6th round (WR Antuwan Wyatt), and a 7th round pick (CB Deauntae Brown) ... Traded a 3rd round pick (CB Ty Howard) and a 6th round pick (LB Tony McCombs) to Arizona for a 3rd round pick (RB Duce Staley)
 - 4/18/97 Traded DT Ronnie Dixon to the New York Jets for a 7th round pick (QB Koy Detmer) in 1997

- 8/27/95 Traded T Joe Sims to Green Bay for an undisclosed pick in 1995 (6th round, TE **Tony Johnson**)
- 8/21/95 Traded a conditional, undisclosed draft pick (7th round) to Cleveland for DT Ronnie Dixon
- 4/23/95 Traded a 5th round pick (WR Mike Miller) in 1995 and a 5th round pick in 1996 to Cleveland for a 4th round pick (QB David **Barr**). The 5th round pick to Baltimore was traded to Dallas who chose G Kenneth McDaniel ... Traded a 5th round pick (FB Ryan Christopherson) and a 7th round pick (WR Curtis Marsh) to Jacksonville for a 6th round pick (FB Fred McCray) and two 7th round picks (RB Kevin Bouie and T Howard Smothers)
- 2nd round picks (DB Melvin Johnson and the other was traded to Dallas, who chose G **Shane Hannah**) to Tampa Bay for the 7th overall selection (DE Mike Mamula) and a 3rd round pick (DE Greg Jefferson) ... Traded WR Victor Bailey and a 4th round pick to Kansas City for a 2nd round pick (CB Bobby Taylor) in 1995 and a 6th round pick (WR Phillip Riley) in 1996. The Chiefs traded the 4th round pick to New England who chose C David Wohlabaugh

NFL HONORS



SUPER BOWL MVP

2017 Nick Foles

NFL MVP/PLAYER OF THE YEAR

1960 Norm Van Brocklin, QB (UP, AP, NE, SN, MX)

1965 Pete Retzlaff, TE (MX)

1980 Ron Jaworski, QB (MX)

1988 Randall Cunningham, QB (MX)

1990 Randall Cunningham, QB (FW, MX)

2010 Michael Vick (MX)

NFC MVP/PLAYER OF THE YEAR

1980 Ron Jaworski, QB (UP)

2000 Donovan McNabb, QB (CBS)

2004 Donovan McNabb, QB (CBS)

NFL OFFENSIVE MVP/PLAYER OF THE YEAR

1990 Randall Cunningham, QB (PW)

NFC OFFENSIVE MVP/PLAYER OF THE YEAR

1990 Randall Cunningham, QB (UP, KC)

2004 Donovan McNabb, QB (KC)

2010 Michael Vick, QB (KC)

2013 LeSean McCoy, RB (KC)

NFL DEFENSIVE MVP/PLAYER OF THE YEAR

1987 Reggie White, DE (AP, NE, PW)

1991 Reggie White, DE (PW)

NFC DEFENSIVE MVP/PLAYER OF THE YEAR

1987 Reggie White, DE (UP, KC)

1991 Reggie White, DE (UP)

1993 Eric Allen, CB (UP)

NFL ROOKIE OF THE YEAR

1951 Bobby Walston, TE/K

1988 Keith Jackson, TE (SN)

NFC ROOKIE OF THE YEAR

1973 Charle Young, TE (UP)

1984 Paul McFadden, K (UP)

NFL COMEBACK PLAYER OF THE YEAR

1973 Roman Gabriel, QB (PW)

1991 Jim McMahon, QB (PW)

1992 Randall Cunningham, QB (PW)

2010 Michael Vick, QB (AP, PW, SN)

FedEx GROUND PLAYER OF THE YEAR

2011 LeSean McCoy (Ground)

2013 LeSean McCoy (Ground)

2017 Carson Wentz (Air)

NFL COACH OF THE YEAR

1948 Greasy Neale (SN)

1960 Buck Shaw (UP, AP)

1979 Dick Vermeil (SN, PW)

1995 Ray Rhodes (AP, SN, MX, NFL Films)

2000 Andy Reid (SN, MX, FD)

2002 Andy Reid (AP, MX, PW, SN)

2010 Andy Reid (MX)

2013 Chip Kelly (MX)

ASSISTANT COACH OF THE YEAR

2010 Marty Mornhinweg (PW)

NFC COACH OF THE YEAR

1978 Dick Vermeil (FW, UP, KC)

1979 Dick Vermeil (FW, KC)

1995 Ray Rhodes (UP, KC)

2002 Andy Reid (KC)

NFL EXECUTIVE OF THE YEAR

2017 Howie Roseman (PFWA, Sports Illustrated Peter King)

EAGLES ALL-PRO SELECTIONS

1933 Swede Hanson, B (OF, CN, GB)

1934 Swede Hanson, B (OF, GB)

1935 Joe Carter, E (GB), Ed Manske, E (GB)

1936 Joe Carter, E (EY, CN)

1937 Bill Hewitt, E (OF, UP, IN, NY)

1938 Joe Carter, E (FW, NY), Bill Hewitt, E (OF, UP, FW, IN, NY, EY)

1939 Davey O'Brien, B (OF, UP, FW, NY, EY)

1940 Dick Bassi, G (EY, HA), Don Looney, E (OF, NY, EY, HA), Davey O'Brien, B (OF)

1941 Dick Humbert, E (NY), Phil Ragazzo, T (UP), Bob Suffridge, G (NY)

1942 Tommy Thompson, B (IN, NY)

1943 Jack Hinkle, B (AP, UP, PF, HA), Eberle Schultz, G (PF), Vic Sears, T (AP, UP, NY, IN), Ernie Steele, B (UP), Roy Zimmerman, B (AP)

1944 Steve Van Buren, B (AP, UP, NY), Al Wistert, T (AP, UP, IN, NY), Roy Zimmerman, B (UP, IN, NY)

1945 Bruno Banducci, G (NY), Jack Ferrante, E (UP, NY), Vic Sears, T (UP, IN), Steve Van Buren, B (AP, UP, IN, NY, PF, HA), Al Wistert, T (AP, UP, IN, NY, PF, HA)

1946 Augie Lio, G (UP, NY), Steve Van Buren, HB (UP, NY, PF), Al Wistert, T (AP, UP, NY, PF)

1947 Pete Pihos, E (PF), Al Wistert, T (AP, UP, NY, PF, HA), Steve Van Buren, HB (AP, UP, NY, PF)

1948 Bucko Kilroy, G (UP), Joe Muha, FB (UP, PF, HA), Pete Pihos, E (AP, SN, UP, NY, PF, HA), Tommy Thompson, QB (AP, UP, NY, PF), Steve Van Buren, HB (AP, UP, SN, NY, PF), Al Wistert, T (SN, UP, NY, PF, HA)

1949 Jack Ferrante, E (NY), Bucko Kilroy, G (UP, NY), Cliff Patton, G (UP), Pete Pihos, E (AP, IN, UP, NY), Vic Sears, T (UP, NY), Tommy Thompson, QB (UP, NY) Steve Van Buren, HB (AP, IN, UP, NY), Al Wistert, T (IN)

1950 Chuck Bednarik, C (AP, NY), Bucko Kilroy, G (UP, NY), Joe Muha, C (NY), Pete Pihos, E UP, (NY), Vic Sears, T (NY), Steve Van Buren, HB (UP, NY), Al Wistert, T (NY)

1951 Chuck Bednarik, LB (AP, UP, NY), Bucko Kilroy, MG (NY), Vic Lindskog, C (AP), Bobby Walston, E (UP), Al Wistert, T (NY)

1952 Chuck Bednarik, LB (AP, UP), Bucko Kilroy, MG (AP, UP), Pete Pihos, DE (AP, UP, NY), Vic Sears, DT (AP, NY), Lum Snyder, T (NY)

NFL HONORS



EAGLES ALL-PRO SELECTIONS (continued)

- 1953 Chuck Bednarik, LB (AP, UP, NY), Bucko Kilroy, MG (UP, NY), Pete Pihos, E (AP, UP, NY), Lum Snyder, T (UP), Bobby Thompson, QB (NY), Norm Willey, DE (UP, NY), Frank Wydo, T (NY)
- 1954 Chuck Bednarik, LB (AP, UP, SN, NY), Bucko Kilroy, MG (AP, UP, SN), Pete Pihos, E (AP, UP, SN, NY), Ken Snyder, T (AP, UP, NY), Norm Willey, DE (AP, UP, NY)
- 1955 Chuck Bednarik, LB (AP, UP, NE, NY), Pete Pihos, E (AP, UP, NE, SN, NY), Wayne Robinson, LB (SN), Tom Scott, DE (SN), Lum Snyder, T (NE), Norm Willey, DE (UP)
- 1956 Chuck Bednarik, LB (AP, UP, NE, NY), Tom Scott, DE (NE)
- 1957 Chuck Bednarik, LB (AP, UP, NE, NY)
- 1958 Pete Retzlaff, E (AP, UP, NE, NY)
- 1959 Tom Brookshier, DB (AP, UP, NE), Tommy McDonald, E (AP, UP)
- 1960 Chuck Bednarik, C and LB (AP, UP, NY), Tom Brookshier, CB (AP, UP, NE, NY), Don Burroughs, S (AP, NE, NY), Tommy McDonald, E (UP, NE, NY), Jess Richardson, DT (UP), Norm Van Brocklin, QB (AP, UP, NE, NY)
- 1961 Maxie Baughan, LB (UP, NY), Chuck Bednarik, C (UP), Don Burroughs, S (UP, NE, NY), Sonny Jurgensen, QB (AP, UP), Tommy McDonald, WR (UP, NE, NY), Leo Sugar, DE (UP)
- 1962 Don Burroughs, S (NE), Tommy McDonald, E (AP, NE)
- 1963 Tim Brown, RB (UP, NE, NY)
- 1964 Bob Brown, T (AP), Maxie Baughan, OLB (AP, NY), Pete Retzlaff, TE (AP, UP, NE, NY), Jim Ringo, C (AP, UP, NE, NY)
- 1965 Maxie Baughan, OLB (AP), Bob Brown, T (AP, NE, NY), Tim Brown, RB (AP, UP, NY), Pete Retzlaff, TE (AP, UP, NE, NY)
- 1966 Bob Brown, T (AP, UP, NE, FW, NY), Tim Brown, RB (NY), Pete Retzlaff, TE (NY), Jim Ringo, C (AP)
- 1967 Bob Brown, T (AP, UP)
- 1968 Bob Brown, T (FW, AP, UP, NE, NY, PW), Tom Woodeshick, RB (AP)
- 1969 Tom Woodeshick, RB (AP, UP, NY)
- 1971 Bill Bradley, S (AP, FW, PW)
- 1972 Bill Bradley, S (AP, FW, NE, PW), Harold Jackson, WR (AP, FW, NE)
- 1973 Bill Bradley, S (AP, FW, NE), Harold Carmichael, WR (AP, FW, NE, PW), Charle Young, TE (AP, FW, NE, PW)
- 1974 Bill Bergey, MLB (AP, FW, NE, PW), Charle Young, TE (AP, FW, NE)
- 1975 Bill Bergey, MLB (AP, NE), Charle Young, TE (AP, FW, NE, PW)
- 1976 Bill Bergey, MLB (AP, FW, NE)
- 1977 Bill Bergey, MLB (AP, FW, NE)
- 1978 Bill Bergey, MLB (AP, PW), Wilbert Montgomery, RB (AP)
- 1979 Harold Carmichael, WR (AP), Charlie Johnson, DT (NE), Wilbert Montgomery, RB (AP), Stan Walters, T (AP)
- 1980 Harold Carmichael, WR (NE), Charlie Johnson, DT (AP, NE), Randy Logan, S (AP, NE), Jerry Robinson, OLB (AP)
- 1981 Charlie Johnson, DT (AP), Jerry Robinson, OLB (AP, FW), Roynell Young, CB (AP, NE)
- 1983 Mike Quick, WR (AP, NE, PW), Jerry Robinson, ILB (NE)
- 1984 Wes Hopkins, S (NE)
- 1985 Wes Hopkins, S (AP, FW, NE, SN), Mike Quick, WR (AP, NE, SN)
- 1986 Reggie White, DT (AP, WA, NE)

- 1987 Mike Quick, WR (NE), Reggie White, DE (AP, FW, NE, SN, PW)
- 1988 Randall Cunningham, QB (AP), Keith Jackson, TE (AP, FW, NE, SN, PW), Reggie White, DE (AP, FW, NE, SN, PW)
- 1989 Eric Allen, CB (AP, NE, PW), Jerome Brown, DT (NE), Keith Jackson, TE (AP, FW, SN), Reggie White, DE (AP, FW, NE, PW)
- 1990 Jerome Brown, DT (AP), Randall Cunningham, QB (FW, PW), Byron Evans, ILB (NE), Keith Jackson, TE (AP, FW, NE, SN, PW), Reggie White, DE (AP, FW, NE, PW)
- 1991 Eric Allen, CB (AP, NE), Jerome Brown, DT (AP, FW, SN, PW), Seth Joyner, OLB (AP, FW, NE), Clyde Simmons, DE (AP, FW, SN, PW, NE), Reggie White, DE (AP, FW, SN, PW, NE)
- 1992 Randall Cunningham, QB (AP), Byron Evans, ILB (NE), Seth Joyner, OLB (AP, NE), Vai Sikahema, KR (NE), Clyde Simmons, DE (AP), Reggie White, DE (AP, FW, NE)
- 1993 Eric Allen, CB (AP), Seth Joyner, OLB (FW)
- 1995 William Fuller, DE (AP), Andy Harmon, DT (AP), William Thomas, OLB (AP)
- 2000 Hugh Douglas, DE (AP, PW, SN), Jeremiah Trotter, LB (AP)
- 2001 David Akers, K (AP, PW, SN), Brian Dawkins, FS (AP, PW, SN), Corey Simon, DT (FD)
- 2002 David Akers, K (SN, CN, PW), Brian Dawkins, FS (AP, PW, SN, CN, UW), Hugh Douglas, DE (AP), Jermane Mayberry, G (AP, CN, PW), Bobby Taylor, CB (AP, PW), Tra Thomas, T (AP, SN, UW), Troy Vincent, CB (AP, CN)
- 2004 David Akers, K (AP, PW), Brian Dawkins, FS (AP, CN, SN, PW, FD), Michael Lewis, SS (FD, PW), Terrell Owens, WR (AP, CN, SN, FD, PW), Ike Reese, ST/LB (PW), Lito Sheppard, CB (AP, CN, FD, PW), Tra Thomas, T (PW)
- **2006** Shawn Andrews, G (AP, SN, UW), Brian Dawkins, FS (AP, UW)
- 2007 Brian Westbrook, RB (AP, UW, PW)
- 2008 Quintin Mikell, SS (AP)
- 2009 David Akers, K (AP, SN), Trent Cole, DE (AP), DeSean Jackson, PR (AP, SN, PW), Asante Samuel, CB (AP), Leonard Weaver, FB (AP)
- 2010 David Akers, K (AP, SN), Quintin Mikell, SS (AP), Jason Peters, T (AP), Asante Samuel, CB (PW, SN)
- 2011 Jason Babin, DE (AP, SN), LeSean McCoy, RB (AP, SN, PW), Jason Peters, T (AP, SN, PW)
- 2013 Evan Mathis, G (AP, PFWA), LeSean McCoy, RB (AP, PFWA), Jason Peters, T (AP)
- 2014 Connor Barwin, LB (AP), Fletcher Cox, DE (AP), Jason Peters, T (AP), Darren Sproles, KR (AP, PFWA)
- **2015** Fletcher Cox, DE (AP), Darren Sproles, KR (PFWA, SN)
- 2016 Brandon Graham, DE (AP)
- **2017** Fletcher Cox, DT (AP, PFWA, SN), Lane Johnson, T (AP, PFWA), Jason Kelce, C (AP, PFWA), Carson Wentz, QB (AP)
- 2018 Fletcher Cox, DT (AP, PFWA, SN), Zach Ertz, TE (SN), Jason Kelce, C (AP, PFWA, SN)

AP - Associated Press, CBS - CBS Radio, CN - Chicago Daily News, EY - Collyer's Eye and The Baseball World Magazine, FD - Football Digest, FW - Professional Football Writers of America, GB - Green Bay Press-Gazette, HA - Chicago Herald-American, HF - Pro Football Hall of Fame, IN - International News Service, KC - Kansas City 101 Awards, MX - Maxwell Club of Philadelphia, NE - Newspaper Enterprise Association, NY - New York Daily News, OF - Official NFL Team, PF - Pro Football Illustrated, PW - Pro Football Weekly (1992-2012, choices combined with Pro Football Writers of America), PFWA - Pro Football Writers of America, SN - Sporting News, UP - United Press and United Press International, CN - College and Pro Football Weekly, UW - USA Today Sports Weekly

							_
DI AVER	C OF T						
	9 ML 11	1 -	WEE	K/MON'			
1984				1996			
Ken Clarke	Defensive POW	10/14	vs. Ind.	Ricky Waters	Offensive POW	9/15	vs. Det.
nen otaric	Defensive 1 011	10,14	v3. ma.	Derrick Witherspoon	Special Teams POW	9/22	at Atl.
1985				William Thomas	Defensive POW	10/13	at NYG
Wes Hopkins	Defensive POW	9/22	at Wash.	Irving Fryar	Offensive POW	10/20	vs. Mia.
Ron Jaworski	Offensive POW	10/20	vs. Dal.	Ray Farmer	Defensive POW	10/13	vs. NYG
				William Fuller	Defensive POW	12/22	vs. Arz.
1986	D (' DOW	10/05		William Fuller	Defensive POM	Dec.	
Garry Cobb Andre Waters	Defensive POW Defensive POW	10/05 11/30	at Atl. at LA	1997			
Raid.	Defensive POW	11/30	at LA	Ricky Watters	Offensive POW	10/5	vs. Wash.
Reggie White	Defensive POW	12/14	at Dal.	Rhett Hall	Defensive POW	10/26	vs. Dal.
99		,		Bobby Hoying	Offensive POW	11/30	vs. Cin.
1987							
Clyde Simmons	Defensive POW	11/1	at StL.	1998			
Randall Cunningham	Offensive POW	11/8	vs. Wash.	Hugh Douglas	Defensive POM	Oct.	
1988				1999			
Clyde Simmons	Defensive POW	10/2	vs. Hou.	Allen Rossum	Special Teams POW	11/14	vs. Wash.
Randall Cunningham	Offensive POW	10/10	vs. NYG	Mike Mamula	Defensive POW	12/19	vs. NE
Jerome Brown	Defensive POW	11/6	vs. Rams			,	
Reggie White	Defensive POW	12/18	at Dal.	2000			
Randall Cunningham	Offensive POM	Nov.		Duce Staley	Offensive POW	9/3	at Dal.
Reggie White	Defensive POM	Dec.		Brian Mitchell	Special Teams POW	9/24	at NO
1989				Brian Mitchell David Akers	Prime Time Award Special Teams POW	10/1 10/15	vs. Atl. at Arz.
	Offensive POW	9/17	at Wash.	David Akers	Special Teams POW	10/15	at Arz. at Pit.
Jerome Brown	Defensive POW	10/15	at Wasii. at Phx.	Donovan McNabb	Offensive POW	11/12	at Wash.
55.5	20.0	. 57 . 5	20.1.1.1.	Donovan McNabb	Offensive POW	12/10	at Cle.
1990				Hugh Douglas	Defensive POW	12/31	TB
Randall Cunningham		12/16	vs. GB	(NFC Wild Card gam			
Randall Cunningham	Offensive POM	Nov.		Hugh Douglas	Defensive POM	Sept.	
1001				David Akers	Special Teams POM	Nov.	
1991 Reggie White	Defensive POW	9/01	at GB	Corey Simon Jeremiah Trotter	Defensive ROM Defensive POM	Nov. Dec.	
Jim McMahon	Offensive POW	9/01	at GB at GB	Jerennan motter	Detelisive FOM	Dec.	
Jim Michallon	OHEHSIVE I OVV	7701	at OD	I			

Raid.	Defensive 1 OW	11/50	at LA	Ricky Watters	Offensive POW	10/5	vs. Wash.
	Defensive POW	12/14	at Dal.	Rhett Hall	Defensive POW	10/3	vs. wasn. vs. Dal.
Reggie White	Defensive POW	12/14	at Dat.			11/30	vs. Dat. vs. Cin.
1987				Bobby Hoying	Offensive POW	11/30	VS. CIII.
	Defensive POW	11/1	at StL.	1998			
Clyde Simmons		11/1			D (' DOM	0 1	
Randall Cunningham	Offensive POW	11/8	vs. Wash.	Hugh Douglas	Defensive POM	Oct.	
4000				4000			
1988	D (; DOW)	10/0		1999	C : IT DOW	44/4/	14/
Clyde Simmons	Defensive POW	10/2	vs. Hou.	Allen Rossum	Special Teams POW	11/14	vs. Wash.
Randall Cunningham		10/10	vs. NYG	Mike Mamula	Defensive POW	12/19	vs. NE
Jerome Brown	Defensive POW	11/6	vs. Rams				
Reggie White	Defensive POW	12/18	at Dal.	2000	044	0 (0	. 5
Randall Cunningham		Nov.		Duce Staley	Offensive POW	9/3	at Dal.
Reggie White	Defensive POM	Dec.		Brian Mitchell	Special Teams POW	9/24	at NO
				Brian Mitchell	Prime Time Award	10/1	vs. Atl.
1989				David Akers	Special Teams POW	10/15	at Arz.
Randall Cunningham	Offensive POW	9/17	at Wash.	David Akers	Special Teams POW	11/12	at Pit.
Jerome Brown	Defensive POW	10/15	at Phx.	Donovan McNabb	Offensive POW	11/26	at Wash.
				Donovan McNabb	Offensive POW	12/10	at Cle.
1990				Hugh Douglas	Defensive POW	12/31	TB
Randall Cunningham	Offensive POW	12/16	vs. GB	(NFC Wild Card gam	ie)		
Randall Cunningham		Nov.		Hugh Douglas	Defensive POM	Sept.	
3				David Akers	Special Teams POM	Nov.	
1991				Corey Simon	Defensive ROM	Nov.	
Reggie White	Defensive POW	9/01	at GB	Jeremiah Trotter	Defensive POM	Dec.	
Jim McMahon	Offensive POW	9/01	at GB		201011011011011	200.	
Clyde Simmons	Defensive POW	9/15	at Dal.	2001			
Seth Joyner	Defensive POW	12/2	at Hou.	Sean Landeta	Special Teams POW	9/23	at Sea.
Jeth Joyner	Defensive 1 OVV	12/2	at riou.	David Akers	Special Teams POW	9/30	vs. Dal.
1992				Brian Mitchell	Special Teams POW	11/4	at Arz.
Herschel Walker	Offensive POW	10/5	vs. Dal.	Sean Landeta	Special Teams POW	12/9	vs. SD
Seth Joyner	Defensive POW	10/3	vs. Dat. vs. Phx.	Damon Moore	Defensive POW	1/12/02	
Seth Joyner	Defensive POW	12/20	vs. 1 11x. vs. Wash.	(NFC Wild Card gam		1/12/02	V5. 1D
			VS. Wasii.	Donovan McNabb	Offensive POW	1/19/02	at Chi
Randall Cunningham	Offensive POM	Sept.				1/17/02	at CIII.
1000				(NFC Divisional Play	on game)		
1993	Off : DOW	0/10	\A/ I-				
Calvin Williams	Offensive POW	9/19	vs. Wash.	2002		- /	
Eric Allen	Defensive POW	10/3	at NYJ	Donovan McNabb	Offensive POW	9/22	vs. Dal.
Eric Allen	Defensive POW	1/3/94	at SF	Brian Dawkins	Defensive POW	9/29	vs. Hou.
Randall Cunningham	Offensive POM	Sept.		Brian Mitchell	Special Teams POW	11/25	at SF
				N.D. Kalu	Defensive POW	12/1	vs. StL
1994				Bobby Taylor	Defensive POW	1/11/03	vs. Atl.
Charlie Garner	Offensive POW	10/2	at SF	(NFC Divisional Play	roff game)		
				Donovan McNabb	Offensive POM	Sept.	
1995							
Gary Anderson	Special Teams POW	10/1	at NO	2003			
Andy Harmon	D (, DOM	10/8	vs. Wash.	David Akers	Special Teams POW	9/28	at Buf.
Mike Mamula	Defensive POW			l <u>-</u>			
Bobby Taylor	Defensive POW Defensive POW	11/19	vs. NYG	Brian Westbrook	Special Teams POW	10/19	at NYG
			vs. NYG vs. Dal.	Brian Westbrook Donovan McNabb	Special Teams POW Offensive POW	10/19 11/16	at NYG vs. NYG
William Thomas	Defensive POW	11/19				-	
William Thomas William Fuller	Defensive POW Defensive POW	11/19 12/10	vs. Dal.	Donovan McNabb David Akers	Offensive POW Special Teams POW	11/16 11/30	vs. NYG at Car.
	Defensive POW Defensive POW Defensive POW	11/19 12/10 12/17	vs. Dal.	Donovan McNabb David Akers Donovan McNabb	Offensive POW Special Teams POW Offensive POW	11/16	vs. NYG at Car.
	Defensive POW Defensive POW Defensive POW	11/19 12/10 12/17	vs. Dal.	Donovan McNabb David Akers	Offensive POW Special Teams POW Offensive POW	11/16 11/30	vs. NYG at Car.

PLAYERS OF THE WEEK/MONTH

5	
11-11	

Mark Simoneau Donovan McNabb	Defensive POM Offensive POM	Oct. Nov.		2013 DeSean Jackson	Offensive		10/6	at NYG
2004 David Akers Lito Sheppard Jevon Kearse Donovan McNabb Sheldon Brown Donovan McNabb	Special Teams POW Defensive POW Special Teams POW Offensive POW Defensive POW Offensive POW	10/3 10/17 11/28 12/5 12/19 1/16/05	at Chi. vs. Car. at NYG vs. GB vs. Dal. vs. Min.	Nick Foles Nick Foles Donnie Jones Donnie Jones LeSean McCoy Nick Foles LeSean McCoy		POW eams POW eams POW POW POM	10/13 11/3 11/17 12/1 12/22 Nov. Dec.	at TB at Oak vs. Was. vs. Arz. vs. Chi.
(NFC Divisional Pla Derrick Burgess (NFC Championship Donovan McNabb	Defensive POW	1/23/05 Sept.	vs. Atl.	2014 Darren Sproles Darren Sproles Jeremy Maclin	Offensive Special T Offensive	eams POW	9/15 9/28 11/2	at Ind. at SF at Hou.
Lito Sheppard	Defensive POM	Oct.		Darren Sproles Josh Huff		eams POW	11/10 11/23	vs. Car. vs. Ten.
2005	D (: DOW)	40/00	6.0	Connor Barwin	Defensiv	e POM	Nov.	
Jeremiah Trotter David Akers	Defensive POW Special Teams POW	10/23 11/27	vs. SD vs. GB	2015				
David Akers Donovan McNabb	Offensive POM	Sept.	VS. UD	Darren Sproles	Special T	eams POW	9/27	at NYJ
Trent Cole	Defensive ROM	Nov.		Fletcher Cox	Defensiv		10/11	vs. NO
				Malcolm Jenkins	Defensiv	e POW	12/6	at NE
2006	D (' DOW	10/0	Б. І	0047				
Lito Sheppard Brian Dawkins	Defensive POW Defensive POW	10/8 12/17	vs. Dal. at NYG	2016 Carson Wentz	Offensive	, DOW	9/25	vs. Pit.
Brian Dawkins Brian Dawkins	Defensive POM	Dec.	ativio	Carson Wentz	Offensive		Sept.	VS. FIL.
Brian Bawkins	Berensive Form	Dec.		Fletcher Cox	Defensiv		Sept.	
2007				Josh Huff	Special T	eams POW	10/23	vs. Min.
Brian Westbrook	Offensive POW	9/23	vs. Det.	Malcolm Jenkins	Defensiv	e POW	12/22	vs. NYG
Trent Cole	Defensive POW	10/28	at Min.	0045				
Lito Sheppard David Akers	Defensive POW Special Teams POM	12/16 Oct.	at Dal.	2017 Jake Elliott	Special T	eams POW	9/24	vs. NYG
David Akers	Special realits i Oivi	oct.		Kenjon Barner		eams POW	10/8	vs. Ari.
2008				Carson Wentz	Offensive		10/23	vs. Was.
Brian Dawkins	Defensive POW	9/21	vs. Pit.	Jalen Mills	Defensiv	e POW	10/29	vs. SF
Brian Westbrook	Offensive POW	11/27	vs. Arz.	Carson Wentz	Offensive	POM	Oct.	
Chris Clemons Sav Rocca	Defensive POW Special Teams POM	12/28	vs. Dal.	2018				
Brian Dawkins	Defensive POM	Sept. Dec.		Nick Foles	Offensive	POW	12/23	vs. Hou.
Brian Bawkins	Detensive Form	Dec.		Fletcher Cox	Defensiv		12/30	at Was.
2009								
DeSean Jackson	Special Teams POW	9/13	at Car.	ED B	LOCK COL	JRAGE AW		
Kevin Kolb	Offensive POW	9/27	vs. KC	2018 Carson We			bby Taylo	or
DeSean Jackson DeSean Jackson	Offensive POW Special Teams POW	10/26 12/13	at Wash at NYG	2017 Joe Walker 2016 Nolan Carr			ett Hall vin Turne	ar.
DeSean Jackson	Special Teams POM	Sept.	ativio	2015 Rotali Call			arlie Gar	
David Akers	Special Teams POM	Nov.		2014 Jeremy Ma			ed Barne	
DeSean Jackson	Special Teams POM	Dec.		2013 Jason Keld		1993 An	dre Wate	rs
0040				2012 Colt Ander			rome Bro	
2010 Kevin Kolb	Offensive POW	10/17	vs. Atl.	2011 Mike Patte 2010 Jason Avar			vid Alexa n Solt	nder
Michael Vick	Offensive POW	11/7	vs. Att. vs. Ind.	2009 Michael Vid			ke Quick	
Michael Vick	Offensive POW	11/15	at Was.	2008 Jon Dorent			es Hopkin	S
DeSean Jackson	Offensive POW	12/12	at Dal.	2007 Montae Re	agor		rry Feeh	
Michael Vick	Offensive POW	12/19	at NYG	2006 Jerome Mo	-		dy Schult	
Michael Vick	Offensive POM	Sept.		2005 Chad Lewis			n Jawors	
Nate Allen David Akers	Defensive ROM Special Teams POM	Sept. Nov.		2004 Derrick Bu 2003 Correll Bu	-	1984 Jol	hn Spagn	ota
David ARCID	Special realitis i OM	1400.		2002 Shawn Bar		Each year, t		
2011				2001 Duce Stale		Award honors		
Kurt Coleman	Defensive POW	10/16	at Was.	Tommy Bra	asher	exemplify con ples of sport		
LeSean McCoy	Offensive POW	10/30	vs. Dal.	2000 Cecil Marti		For more inf		
				1999 Mike Mami	ıla	block.com		

PRO BOWL SELECTIONS



- 1951 G Walt Barnes, LB Chuck Bednarik, E John Green, E Pete Pihos, T Al Wistert
- 1952 LB Chuck Bednarik, DB Russ Craft, T Mike Jarmoluk, E Pete Pihos
- 1953 LB Chuck Bednarik, DB Russ Craft, T Frank Kilroy, E Pete Pihos
- 1954 LB Chuck Bednarik, C Ken Farragut, T Frank Kilroy, E Pete Pihos, T Lum Snyder, QB Bobby Thomason
- 1955 LB Chuck Bednarik, QB Adrian Burk, T Frank Kilroy, E Pete Pihos, LB Wayne Robinson,T Lum Snyder, E Norman Willev
- 1956 QB Adrian Burk, E Pete Pihos, LB Wayne Robinson, QB Bobby Thomason, T Jim Weatherall, E Norman Willey
- 1957 LB Chuck Bednarik, T Buck Lansford, QB Bobby Thomason, T Jim Weatherall
- 1958 FB Bill Barnes, LB Chuck Bednarik, S Jerry Norton, E Tom Scott
- 1959 FB Bill Barnes, WR Tommy McDonald, S Jerry Norton, E Pete Retzlaff, E Tom Scott, QB Norman Van Brocklin
- 1960 FB Bill Barnes, CB Tom Brookshier, T Marion Campbell, WR Tommy McDonald, T Jess Richardson, QB Norman Van Brocklin
- 1961 LB Maxie Baughan, LB Chuck Bednarik, CB Tom Brookshier, T Marion Campbell, WR Tommy McDonald, E Pete Retzlaff, QB Norman Van Brocklin, E/K Bobby Walston
- 1962 LB Maxie Baughan, HB Ted Dean, QB Sonny Jurgensen (DNP/INJ), WR Tommy McDonald, T J. D. Smith (DNP/INJ), E/K Bobby Walston
- 1963 HB Tim Brown, WR Tommy McDonald
- 1964 LB Maxie Baughan, HB Tim Brown, E Pete Retzlaff
- 1965 K Sam Baker, LB Maxie Baughan, DB Irv Cross, DT Floyd Peters, E Pete Retzlaff, C Jim Ringo
- 1966 LB Maxie Baughan, T Bob Brown, HB Tim Brown, DB Irv Cross, E Pete Retzlaff, C Jim Ringo, QB Norman Snead
- 1967 T Bob Brown, DT Floyd Peters
- 1968 DT Floyd Peters, C Jim Ringo
- 1969 K Sam Baker, T Bob Brown, RB Tom Woodeshick
- 1970 WR Harold Jackson, LB Dave Lloyd, LB Tim Rossovich
- **1972** FS Bill Bradley
- 1973 FS Bill Bradley, WR Harold Jackson
- **1974** FS Bill Bradley, WR Harold Carmichael, QB Roman Gabriel, TE Charle Young
- **1975** LB Bill Bergey, TE Charle Young
- 1976 QB Mike Boryla, TE Charle Young
- **1977** LB Bill Bergey
- **1978** LB Bill Bergey
- 1979 LB Bill Bergey, WR Harold Carmichael, RB Wilbert Montgomery, T Stan Walters
- **1980** WR Harold Carmichael, KR Wally Henry, NT Charlie Johnson, S Randy Logan, RB Wilbert Montgomery, T Jerry Sisemore, T Stan Walters
- 1981 WR Harold Carmichael, QB Ron Jaworski, NT Charlie Johnson, S Randy Logan
- 1982 NT Charlie Johnson, LB Frank LeMaster, LB Jerry Robinson, T Jerry Sisemore, CB Roynell Young
- 1983 DE Dennis Harrison
- 1984 WR Mike Quick
- 1985 WR Mike Quick
- 1986 FS Wes Hopkins, WR Mike Quick
- 1987 WR Mike Quick, DE Reggie White

- 1988 WR Mike Quick, DE Reggie White
- 1989 QB Randall Cunningham, TE Keith Jackson, DE Reggie White
- 1990 CB Eric Allen, QB Randall Cunningham, TE Keith Jackson, DE Reggie White
- 1991 DT Jerome Brown, QB Randall Cunningham, TE Keith Jackson, DE Reggie White
- **1992** CB Eric Allen, DT Jerome Brown, LB Seth Joyner, DE Clyde Simmons, DE Reggie White
- 1993 CB Eric Allen, WR Fred Barnett, DE Clyde Simmons, DE Reggie White
- 1994 CB Eric Allen, LB Seth Joyner
- 1995 CB Eric Allen, DE William Fuller
- **1996** DE William Fuller, LB William Thomas, RB Ricky Watters
- 1997 WR Irving Fryar, DE William Fuller, LB William Thomas, RB Ricky Watters
- 1998 WR Irving Fryar
- 2000 FS Brian Dawkins, CB Troy Vincent
- 2001 DE Hugh Douglas, TE Chad Lewis, QB Donovan McNabb, LB Jeremiah Trotter, CB Troy Vincent
- 2002 K David Akers, FS Brian Dawkins, DE Hugh Douglas, TE Chad Lewis, QB Donovan McNabb, T Tra Thomas, LB Jeremiah Trotter, CB Troy Vincent (DNP/INJ)
- 2003 K David Akers, FS Brian Dawkins, DE Hugh Douglas, TE Chad Lewis, G Jermane Mayberry, QB Donovan McNabb, T Jon Runyan, CB Bobby Taylor, T Tra Thomas, CB Troy Vincent
- 2004 QB Donovan McNabb (DNP/INJ), DT Corey Simon, CB Troy Vincent
- 2005 K David Akers, FS Brian Dawkins, SS Michael Lewis, QB Donovan McNabb, WR Terrell Owens (DNP/INJ), ST/LB Ike Reese, CB Lito Sheppard, T Tra Thomas (DNP/INJ), LB Jeremiah Trotter, RB Brian Westbrook
- 2006 LS Mike Bartrum, FS Brian Dawkins, LB Jeremiah Trotter
- 2007 RG Shawn Andrews (DNP/INJ), FS Brian Dawkins (DNP), CB Lito Sheppard (DNP/INJ)
- 2008 RG Shawn Andrews, DE Trent Cole, RB Brian Westbrook
- 2009 FS Brian Dawkins, CB Asante Samuel (DNP)
- 2010 K David Akers, DE Trent Cole, LS Jon Dorenbos, WR/ KR DeSean Jackson, QB Donovan McNabb, S Quintin Mikell, T Jason Peters, CB Asante Samuel, FB Leonard Weaver (note: Jackson was selected as both a WR and PR)
- 2011 K David Akers, WR DeSean Jackson (DNP/INJ), T Jason Peters (DNP/INJ), CB Asante Samuel (DNP/INJ), QB Michael Vick
- 2012 DE Jason Babin, RB LeSean McCoy, T Jason Peters
- 2014 QB Nick Foles, WR DeSean Jackson, G Evan Mathis, RB LeSean McCoy, T Jason Peters (DNP/INJ)
- 2015 LB Connor Barwin, LS Jon Dorenbos, C Jason Kelce, WR Jeremy Maclin (DNP), G Evan Mathis, RB LeSean McCoy (DNP), K Cody Parkey, T Jason Peters (DNP), RS Darren Sproles
- **2016** DE Fletcher Cox, S Malcolm Jenkins, T Jason Peters (DNP), RS Darren Sproles
- 2017 DT Fletcher Cox, C Jason Kelce, T Jason Peters (DNP), RB Darren Sproles
- 2018 G Brandon Brooks, DT Fletcher Cox, TE Zach Ertz, S Malcolm Jenkins, T Lane Johnson, QB Carson Wentz (All DNP due to Super Bowl LII)
- **2019** G Brandon Brooks (DNP), DT Fletcher Cox (DNP), TE Zach Ertz (DNP), S Malcolm Jenkins, T Lane Johnson

PRO BOWL SELECTIONS

ITIC	JOI FRO DOWL	JEL	ECTIONS)
<u>Nar</u>	<u>ne</u>	<u>Pos</u>	Pro Bowls	<u>Seasons</u>
1.	Chuck Bednarik	LB	8	1951-55, 57-58, 61
2t.	Reggie White	DE	7	1987-93
	Brian Dawkins	FS	7	2000, 02-03, 05-07, 09
	Jason Peters	Т	7	2010-12, 2014-17
5t.	Donovan McNabb	QB	6	2001-05, 2010
	Pete Pihos	WR	6	1951-56
7t.	David Akers	K	5	2002-03, 05, 2010-11
	Troy Vincent	CB	5	2000-04
	Eric Allen	CB	5	1990, 92-95
	Mike Quick	WR	5	1984-88
	Pete Retzlaff	WR	5	1959, 61, 64-66
	Maxie Baughan	LB	5	1961-62, 64-66
	Tommy McDonald	WR	5	1959-63
14t.	Fletcher Cox	DT	4	2016-19
	Jeremiah Trotter	LB	4	2001-02, 05-06
	Harold Carmichael	WR	4	1974, 79-81
	Bill Bergey	LB	4	1975, 77-79

MOST CONSECUTIVE PRO BOWL SELECTIONS

TIOOT CONTOLOG		D 0 11 L 0
<u>Player</u>	No.	<u>Years</u>
Reggie White	7	1987-93
Pete Pihos	6	1951-56
Chuck Bednarik	5	1951-55
Donovan McNabb	5	2001-05
Tommy McDonald	5	1959-63
Mike Quick	5	1984-88
Troy Vincent	5	2000-04
Eric Allen	4	1992-95
Fletcher Cox	4	2016-19
Jason Peters	4	2014-17

MOST PRO BOWLS SELECTIONS BY POSITION

Our and a sub-a solve		Years
Quarterbacks	Pro Bowls	<u>Years</u>
Donovan McNabb	6	2001-05, 2010
Randall Cunningham	3	1989-91
Norm Van Brocklin	3	1959-61
Bobby Thomason	3	1954, 56-57
Running Backs	Pro Bowls	<u>Years</u>
Tim Brown	3	1963-64, 66
Bill Barnes	3	1958-60
LeSean McCoy	3	2012, 2014-15
Brian Westbrook	2	2005, 08
Ricky Watters	2	1996-97
Wilbert Montgomery	2	1979-80
<u>Fullbacks</u>	Pro Bowls	<u>Years</u>
Bill Barnes	3	1958-60
Leonard Weaver	1	2010
Wide Receivers	Pro Bowls	<u>Years</u>
Pete Pihos	6	1951-56
Pete Pihos Mike Quick	5	1951-56 1984-88
	5 5	
Mike Quick	5	1984-88
Mike Quick Pete Retzlaff	5 5	1984-88 1959, 61, 64-66
Mike Quick Pete Retzlaff Tommy McDonald	5 5 5	1984-88 1959, 61, 64-66 1959-63
Mike Quick Pete Retzlaff Tommy McDonald Harold Carmichael	5 5 5 4	1984-88 1959, 61, 64-66 1959-63 1974, 79-81
Mike Quick Pete Retzlaff Tommy McDonald Harold Carmichael Tight Ends	5 5 5 4 Pro Bowls	1984-88 1959, 61, 64-66 1959-63 1974, 79-81 Years
Mike Quick Pete Retzlaff Tommy McDonald Harold Carmichael <u>Tight Ends</u> Chad Lewis	5 5 5 4 Pro Bowls 3	1984-88 1959, 61, 64-66 1959-63 1974, 79-81 <u>Years</u> 2001-03
Mike Quick Pete Retzlaff Tommy McDonald Harold Carmichael <u>Tight Ends</u> Chad Lewis Keith Jackson	5 5 5 4 Pro Bowls 3 3	1984-88 1959, 61, 64-66 1959-63 1974, 79-81 Years 2001-03 1989-91
Mike Quick Pete Retzlaff Tommy McDonald Harold Carmichael Tight Ends Chad Lewis Keith Jackson Charle Young	5 5 5 4 Pro Bowls 3 3	1984-88 1959, 61, 64-66 1959-63 1974, 79-81 Years 2001-03 1989-91 1974-76
Mike Quick Pete Retzlaff Tommy McDonald Harold Carmichael Tight Ends Chad Lewis Keith Jackson Charle Young Offensive Tackles	5 5 5 4 Pro Bowls 3 3 3 Pro Bowls	1984-88 1959, 61, 64-66 1959-63 1974, 79-81 Years 2001-03 1989-91 1974-76 Years
Mike Quick Pete Retzlaff Tommy McDonald Harold Carmichael Tight Ends Chad Lewis Keith Jackson Charle Young Offensive Tackles Jason Peters	5 5 5 4 Pro Bowls 3 3 3 Pro Bowls 7	1984-88 1959, 61, 64-66 1959-63 1974, 79-81 Years 2001-03 1989-91 1974-76 Years 2010-12, 2014-17

Centers	Pro Bowls	Years
Jim Ringo	3	1965-66, 68
Guards	Pro Bowls	<u>Years</u>
Brandon Brooks	2	2018-19
Evan Mathis	2	2014-15
Shawn Andrews	2	2007-08
<u>Defensive Ends</u>	Pro Bowls	<u>Years</u>
Reggie White	7	1987-93
Hugh Douglas	3	2001-03
William Fuller	3	1995-97
Trent Cole	2	2008, 2010
Clyde Simmons	2	1992-93
Tom Scott	2	1958-59
Norman Willey	2	1955-56
Defensive Tackles	<u>Pro Bowls</u>	<u>Years</u>
Fletcher Cox	4	2016-19
Charlie Johnson	3	1980-82
Floyd Peters	3	1965, 67-68
Jerome Brown	2	1991-92
<u>Linebackers</u>	Pro Bowls	<u>Years</u>
Chuck Bednarik	8	1951-55, 57-58, 61
Maxie Baughan	5	1961-62, 64-66
Jeremiah Trotter	4	2001-02, 05-06
Bill Bergey	4	1975, 77-79
William Thomas	2	1996-97
Seth Joyner	2	1992, 94
Wayne Robinson	2	1955-56
<u>Safeties</u>	<u>Pro Bowls</u>	<u>Years</u>
Brian Dawkins		00, 02-03, 05-07, 09
Bill Bradley	3	1972-74
Malcolm Jenkins	3	2016, 18-19
Randy Logan	2	1980-81
Jerry Norton	2	1958-59
Cornerbacks	Pro Bowls	<u>Years</u>
Troy Vincent	5	2000-04
Eric Allen	5	1990, 92-95
Asante Samuel	3	2009-2011
Lito Sheppard	2	2005, 07
Irv Cross	2	1965-66
Tom Brookshier	2	1960-61
Russ Craft	2	1952-53
Kickers	Pro Bowls	<u>Years</u>
David Akers		002-03, 05, 2010-11
Sam Baker	2	1965, 69
Bobby Walston	2	1961-62
Special Teamers	Pro Bowls	<u>Years</u>
Jon Dorenbos (Long Snapper)	2	2010, 2015
Darren Sproles (Returner)	2	2015-16
DeSean Jackson (Returner)	1	2010
Mike Bartrum (Long Snapper)	1	2006
Ike Reese (Special Teamer)	1	2005
Wally Henry (Returner)	1	1980

PRO BOWL GAME MVPs

LB Chuck Bednarik (1954)

DT Floyd Peters (1967 - linemen of the game)

DE Reggie White (1987)

QB Randall Cunningham (1989)

QB Nick Foles (2014)

RETIRED NUMBERS



DONOVAN McNABB

Selected by the Eagles with the second-overall pick of the 1999 NFL Draft, McNabb served as the field general during one of the most successful eras of Eagles football, leading the team to five NFC East division championships, five NFC Championship games and an appearance in Super Bowl XXXIX. The winningest quarterback in team history, McNabb finished his career as



the franchise's all-time leader in pass attempts (4,746), completions (2,801), yards (32,873) and touchdowns (216).

STEVE VAN BUREN

The Eagles first round draft choice (5th overall) out of LSU in 1944, Van Buren signed his first contract (\$4,000) with a team that had never finished above 4th place. Three straight division titles and back-to-back NFL Championships (1948 & 1949) cemented his place as one of the most talented backs ever.



BRIAN DAWKINS

An eight-time Pro Bowler, Dawkins was the unquestioned leader of the Eagles defense for 13 seasons and finished his Eagles career in 2008 as the franchise's all-time leader in games played (183) and interceptions (34). A second round pick out of Clemson in 1996, Dawkins was recognized as a member of the NFL's All-Decade Team of the 2000s, was voted the starting safety on the Eagles 75th Anniversary Team by the fans and was a five-time All-Pro selection.



TOM BROOKSHIER

Originally a 10th-round pick from Colorado, Brookshier made an immediate impact with 8 interceptions in his rookie season of 1953. Then, after a two-year stint in the Air Force, the defensive back returned to the Eagles and twice earned allpro honors - first in 1959, and again in 1960 as a member of the NFL championship team. In all he spent seven seasons with the Eagles and collected 20 interceptions.





PETE RETZLAFF

Acquired off waivers from Detroit in 1956, Retzlaff converted from fullback to tight end and went on to earn Pro Bowl honors 5 times. He finished his career as the club's all-time leader in receptions (452) and yards (7,412). A 22nd round draft pick of the Lions in 1953, he scored 47 TDs in his career. Instrumental in founding the NFL Player's Association, he served as the Eagles general manager from 1969-72.



.....

CHUCK BEDNARIK

Bednarik played in 253 games during his illustrious 14-year career and also played in a team record 8 Pro Bowls. Although the Eagles won the NFL championship in 1949, his rookie year, his star shined brightest in 1960 when he played every minute at both center and linebacker during the NFL Championship victory over Green Bay.



AL WISTERT

During his nine-year career in Philadelphia, Wistert played in 95 games and earned NFL All Pro honors an amazing eight times as a dominant force on the Eagles offensive line. Wistert was a member of the Eagles back-to-back NFL championship teams in 1948-49 and played in the first-ever Pro Bowl in 1951.



REGGIE WHITE

White is the club's all-time leader in sacks with 124 in just 121 games, including a team-record 21 in 1987. White earned seven Pro Bowl appearances during his eight-year stint with the Eagles and earned NFL Defensive Player of the Year honors in 1987 and 1991. He was named to the NFL's All-Decade Teams of the 1980 and 1990s, the 75th Anniversary Team, and was voted first-team All-Pro 10 times in his 15-year career



JEROME BROWN

A 1st round draft pick out of Miami in 1987, Brown will be remembered as a key figure on the Eagles legendary 1991 defense. A two-time Pro Bowl selection, Brown's life was cut short at the age of 27 in a tragic auto accident on June 25, 1992, in his hometown of Brooksville, FL.





DAVID AKERS

Kicker, 1999-2010

Eagles Hall of Fame Inductee: 2017

Recognized as the greatest kicker in franchise history, Akers earned five Pro Bowl nods as an Eagle and established regular-season and postseason



team records in points (1,323; 134) and field goals made (294; 31). During his time in Philadelphia, Akers ranked 2nd in the NFL in points and field goals made. His recognition as one of the league's best kickers earned him a spot on the NFL's All-Decade Team of the 2000s.

ERIC ALLEN

Cornerback, 1988-94

Eagles Hall of Fame Inductee: 2011

A second-round draft choice of the Eagles in 1988, Allen played seven seasons in Philadelphia, earning five Pro Bowl and three All-Pro selections. He is tied



for the Eagles all-time record with 34 interceptions. Allen also holds the team mark with five interception return touchdowns, including an NFL record four in 1993. A native of San Diego, CA (born 11/22/65), Allen played collegiately at Arizona State. He went on to play for the New Orleans and Oakland. He finished his career with 54 interceptions and nine total touchdowns.

MAXIE BAUGHAN

Linebacker, 1960-65

Eagles Hall of Fame Inductee: 2015

The 20th overall selection in the 1960 NFL Draft, Baughan spent his first six seasons in Philadelphia, earning five Pro Bowl nods during that span. As



a rookie, he played a key role on the 1960 NFL Championship team, starting in every game and achieving All-Pro and Pro Bowl honors. Baughan was a nine-time Pro Bowler and a four-time All-Pro selection, totaling 18 interceptions and 10 fumble recoveries during his 12-year career with the Eagles, Rams and Redskins. He was born on August 3, 1938 in Forkland, AL.

CHUCK BEDNARIK

Center/Linebacker, 1949-62

Pro Football Hall of Fame Inductee: 1967

Eagles Hall of Fame Inductee: 1987 "Concrete Charley" played in 253 games during his



illustrious 14-year career. He also played in a team record 8 Pro Bowls. Although the Eagles won the NFL championship in 1949, his rookie year, his star shined brightest in 1960 when

he played every minute at both center and linebacker during the NFL Championship victory over Green Bay. Born May 1, 1925, in Bethlehem, PA, he was an All-America selection at Pennsylvania in 1948 before being selected with the first overall draft choice by the Eagles in 1949.

BERT BELL

Owner, 1933-40

Pro Football Hall of Fame Inductee: 1963 Eagles Hall of Fame Inductee: 1987



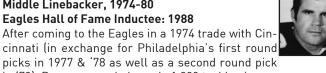
As the first owner of the Eagles (1933-40), co-owner of the Steelers (1941-46), and NFL commissioner (1946-59), Bell instituted the college draft and implemented TV

policies, including the home game blackouts. In 1933, he moved the Frankford Yellowjackets to Philadelphia and renamed them the Eagles. In 1946, he moved the NFL office from Chicago to Bala Cynwyd, PA. Bell played and coached at Pennsylvania and led the Quakers to the Rose Bowl in 1916. A founder of the Maxwell Football Club, Bell was born February 25, 1895, in Philadelphia.

BILL BERGEY

Middle Linebacker, 1974-80

Eagles Hall of Fame Inductee: 1988



in '78), Bergey recorded nearly 1,200 tackles in seven seasons as an Eagle. He was a key factor in the Eagles rise to the 1980 NFC Championship and a berth in Super Bowl XV. His play also earned him Eagles MVP status 3 times and trips to the Pro Bowl on 4 occasions. He was born February 9, 1945 in South Dayton, NY.

BILL BRADLEY

Free Safety, 1969-76

Eagles Hall of Fame Inductee: 1993

Bradley played 8 years (1969-76) with the Eagles as a defensive back, punter, and returner. A three-time Pro Bowler, he is tied for the team's all-time lead

in interceptions (34) and became the first player in NFL history to lead the league in that category in consecutive seasons (1971 & 1972). A 3rd round draft choice from Texas in 1969, he also handled the punting duties for six of his eight years with the Eagles. He was born January 24, 1947 in Palestine, TX.

TOM BROOKSHIER

Defensive Back, 1953, 1956-61

Eagles Hall of Fame Inductee: 1989

Originally a 10th-round pick from Colorado, Brookshier made an immediate impact with 8 interceptions in his rookie season of 1953. Then, after a two-year

stint in the Air Force, the defensive back returned to the Eagles and twice earned all-pro honors - first in 1959, and again in 1960 as a member of the NFL championship team. In all he spent seven seasons with the Eagles and collected 20 interceptions. Upon retiring as a player, he entered the broadcast booth on CBS's telecasts of NFL games.

BOB BROWN

Tackle, 1964-68

Pro Football Hall of Fame Inductee: 2004 Eagles Hall of Fame Inductee: 2004

A first round draft pick out of Nebraska in 1964 (2nd overall). Brown went on to earn an impressive five

All-Pro selections and three Pro Bowl berths during his five-year tenure in Philadelphia. During his 10-year NFL career with the Eagles, Rams and Raiders, Brown earned All-NFL honors seven times, NFL/NFC offensive lineman of the year three times, and six Pro Bowl selections - three with Eagles, two with Rams, and one with Raiders. Brown was named to the NFL's All-Decade team of the 1960's. He was born December 8, 1941, in Cleveland, OH.

JEROME BROWN

Defensive Tackle, 1987-91


Eagles Hall of Fame Inductee: 1996

A two-time Pro Bowl selection, Brown's life was cut short at the age of 27 in a tragic auto accident on June 25, 1992, in his hometown of Brooksville,

FL. A 1st round draft pick out of Miami in 1987, Brown will be remembered as a key figure on the Eagles legendary 1991 defense - a unit that led the NFL in terms of fewest yards allowed overall, against the run, and vs. the pass. He capped that season by joining linemates Reggie White and Clyde Simmons as starters in the Pro Bowl. Brown was born February 4, 1965.









TIMMY BROWN

Running Back, 1960-67

Eagles Hall of Fame Inductee: 1990

Brown holds the club record for longest kickoff return with a 105 yarder in 1961. He also shares the NFL record for kickoff returns for TDs in a game with

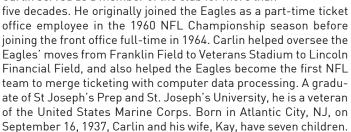
two vs. Dallas in 1966. A 27th round draft pick of Green Bay in 1959, Brown was signed by the Eagles as a free agent in 1960 and finished his Eagles career in 1967 as the 3rd leading rusher in club history in yards (3,703) and touchdowns (29). Brown was born May 24, 1937 in Knightstown, IN.



Executive, 1960-2015

Eagles Hall of Fame Inductee: 2012

A pioneer in the sports ticketing industry and nominated for the Pro Football Hall of Fame in 2007, Carlin served as a member of the club for more than





Wide Receiver, 1971-83

Eagles Hall of Fame Inductee: 1987

A four-time Pro Bowler, the 6-8 Carmichael was not only one of the tallest receivers ever to play the game, he was one of the best. A 7th round pick out of

Southern in 1971, he played 13 seasons with the Eagles before finishing his career with Dallas in 1984. He finished his career ranked sixth on the NFL's all-time reception list with 590 and remains the Eagles career leader in terms of receptions (589), yards (8,978) and touchdowns (79). He was born on Sept. 22, 1949 in Jacksonville, FL, where he attended Raines HS.



Quarterback, 1985-95

Eagles Hall of Fame Inductee: 2009

Dubbed the "Ultimate Weapon" by Sports Illustrated, Cunningham was one of the most electrifying players in NFL history. He made numerous highlight-film

plays with both his arm and his feet during his 11-year career in Philadelphia. A 2nd round draft pick from UNLV in 1995, he earned two NFL All Pro honors as well as three Pro Bowl selections during his tenure in Philadelphia. Cunningham threw for 22,877 yards and 150 touchdowns while rushing for 4,482 yards and 22 scores in 122 games as an Eagle. He is still the NFL's all-time rushing leader as a quarterback with 4,928 yards. Cunningham finished his career with stints in Minnesota, Dallas and Baltimore. He was born on March 27, 1963 in Santa Barbara, CA.













OTHO DAVIS

Head Trainer, 1973-95

Eagles Hall of Fame Inductee: 1999

The Eagles head athletic trainer for 23 years, Davis was a five-time recipient of the National Athletic Trainers Association's "Professional Trainer of the

Year" award. He also was a member of the Athletic Trainers Hall of Fame. From 1971-89, he was the executive director of the NATA, an organization whose national headquarters office building in Dallas is named in his honor. A native of Elgin, TX, Davis graduated from Lamar and earned his master's degree from Kent State. He died May, 2, 2000.



Safety, 1996-2008

Pro Football Hall of Fame Inductee: 2018
Eagles Hall of Fame Inductee: 2012

Nicknamed "Weapon X" for his ferocious and energetic style of play, Dawkins was the unquestioned leader of the Eagles defense for 13 seasons. An

eight-time Pro Bowler, Dawkins finished his Eagles career in 2008 as the franchise's all-time leader in games played (183) and interceptions (34). A second round pick out of Clemson in 1996, Dawkins was recognized as a member of the NFL's All-Decade Team of the 2000s, was voted the starting safety on the Eagles 75th Anniversary Team by the fans and was a five-time All-Pro selection. A self-proclaimed "free-lance safety", he helped redefine the safety position, notching 26 sacks and 37 forced fumbles in his career, becoming one of five players in NFL history to record at least 30 interceptions and 20 sacks in a career. He was born on October 3, 1973 in Jacksonville, FL.



Executive, 1949-95

Eagles Hall of Fame Inductee: 1995

An Eagles executive from 1949-95, Gallagher worked with 17 head coaches and for 12 owners, GMs, and team presidents. During that time, he saw the Ea-

gles capture two NFL titles and one NFC crown. A graduate of Northeast Catholic HS and an Army veteran of the Korean War, he joined the Eagles in 1949 and was named personnel director in 1957. He went on to serve stints as director of public relations and director of sales and marketing before being named the club's director of alumni relations and traveling secretary in 1990. It was in that capacity that he served until retiring on August 1, 1995.

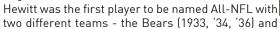






BILL HEWITT End, 1936-39, 1943

Pro Football Hall of Fame Inductee: 1971
Eagles Hall of Fame Inductee: 1987



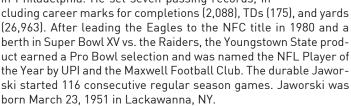
Eagles (1937). Nicknamed "Stinky," Hewitt is known for pitching a lateral to Bill Karr for the touchdown that won the 1933 NFL Championship game for the Bears. He also was credited with inventing many trick plays. Hewitt, who played without a helmet until a rule change forced him to wear headgear, was born October 8, 1909, in Bay City, MI. He died in an automobile accident on January 14, 1947, at the age of 37.

RON JAWORSKI

Quarterback, 1977-86

Eagles Hall of Fame Inductee: 1992

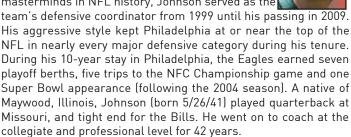
After coming to the Eagles in a 1977 trade with the LA Rams, Jaworski enjoyed a stellar 10-year career in Philadelphia. He set seven passing records, in-



JIM JOHNSON

Defensive Coordinator, 1999-2008 Eagles Hall of Fame Inductee: 2011

One of the most innovative and successful defensive masterminds in NFL history, Johnson served as the



SETH JOYNER

Linebacker, 1986-1993

Eagles Hall of Fame Inductee: 2018

Seth Joyner, who was named NFL Defensive Player of the Year by *Sports Illustrated* in 1991, played linebacker for eight seasons in Philadelphia (1986-93), where he was a three-time All-Pro selection (1991-93) and two-time Pro Bowler (1991, 1993). Joyner is the only player in Eagles history to record at least 35 sacks and 15 INTs and is one of just two players in team history with 20 forced fumbles, joining Pro Football Hall of Fame inductee Brian Dawkins (32). Joyner was originally selected by the Eagles in the 8th round (208th overall) of the 1986 NFL Draft. In 120 games with the Eagles, he totaled 875 tackles, 37.0 sacks, 17 INTs, 21 FF, 8 FRs and 5 defensive TDs.



Quarterback, 1957-63

Pro Football Hall of Fame Inductee: 1983 Eagles Hall of Fame Inductee: 1987

Despite spending the final 10 years of his career with the Redskins, Jurgensen is remembered as one of the best quarterbacks ever to wear an Eagles uniform. A 4th-round draft pick of the Eagles in 1957, Jurgensen backed up another Hall of Fame quarterback, Norm Van Brocklin, on the 1960 NFL Championship team. The following year the rifle-armed redhead took over as the starting signal caller and threw a then-club record 32 TD passes.

OLLIE MATSON

Halfback, 1964-66

Pro Football Hall of Fame Inductee: 1972 Eagles Hall of Fame Inductee: 1987

In his career with Chicago, Los Angeles, Detroit, and Philadelphia, Matson compiled some very impres-

sive numbers – 12,844 combined net yards and 5,173 yards rushing. He was selected to five Pro Bowls and earned MVP honors for his effort in the 1956 Pro Bowl. Matson was traded to the Rams by the Chicago Cardinals for nine players in 1959. The speedy halfback was also a medal winner in track at the 1952 Olympics.



Wide Receiver, 1957-63

Pro Football Hall of Fame Inductee: 1998 Eagles Hall of Fame Inductee: 1988

"If I had 11 Tommy McDonald's on my team, I'd win a championship every year," Vince Lombardi once

said. The 5-9, 176 pounder dazzled fans with acrobatic receptions for 12 seasons and finished his career ranked 6th all-time in receptions (495), 4th in yards (8410), and 2nd in TDs (84). In 1960, he registered 13 TDs for the NFL Champion Eagles. Born July 26, 1934, in Roy, NM, he starred at Oklahoma. As a senior, he won the Maxwell Award as the nation's top collegian.



Quarterback, 1999-2009

Eagles Hall of Fame Inductee: 2013


Selected by the Eagles with the second-overall pick of the 1999 NFL Draft, McNabb served as the field general during one of the most successful eras of

Eagles football, leading the team to five NFC East division titles, five NFC Championship games and an appearance in Super Bowl XXXIX. The winningest quarterback in team history, McNabb finished his career as the franchise's all-time leader in pass attempts (4,746), completions (2,801), yards (32,873) and touchdowns (216). He also became one of just four players in NFL history to amass 30,000 passing yards, 200 TD passes, 3,000 rushing yards and 20 rushing touchdowns in his career. A six-time Pro Bowler, McNabb was selected as the starting quarterback on the Eagles 75th anniversary team in a vote by the fans. Born on November 25, 1976 in Chicago, III. McNabb and his wife Raguel have four children.



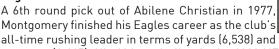


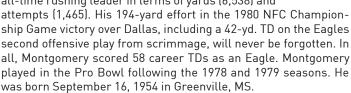






WILBERT MONTGOMERY Running Back, 1977-84 Eagles Hall of Fame Inductee: 1987





EARL "GREASY" NEALE

Head Coach, 1941-50

Pro Football Hall of Fame Inductee: 1969 Eagles Hall of Fame Inductee: 1987

After coaching extensively on the collegiate level at Marietta, Washington and Jefferson (1922 Rose

Bowl team), Virginia, and West Virginia, Neale broke into the NFL in 1941 and quickly turned the Eagles into contenders. He captured 3 straight Eastern Division crowns and back-to-back NFL championships in 1948 and 1949. He was recognized as a master of the T formation. From 1918-22, he was an outfielder with the Cincinnati Reds and the Philadelphia Phillies. Neale was born in Parkersburg, WV, on November 2, 1891.

PETE PIHOS

End, 1947-55

Pro Football Hall of Fame Inductee: 1970 Eagles Hall of Fame Inductee: 1987

A member of the Eagles 1948 and 1949 championship teams, Pihos enjoyed a career that included six

trips to the Pro Bowl and three straight seasons leading the NFL in receptions. He may best be remembered for his game-winning catch in the 1949 NFL Championship game vs. the Rams. A 3rd round draft choice by the Eagles out of Indiana in 1945, he caught 373 passes and 61 TDs during his career in Philadelphia. He was born on October 22, 1923 in Orlando, FL.

MIKE QUICK

Wide Receiver, 1982-90

Eagles Hall of Fame Inductee: 1995

One of the most graceful receivers ever to play the game, Quick became a fixture in the Pro Bowl, earning five consecutive trips to Hawaii from 1983-87. A

former first round draft choice of the Eagles from North Carolina State in 1982, he etched his name into the team's record books, ranking among the club's all-time career and single-season receiving leaders in terms of catches (363), yards (6464), and TDs (61). He was born on May 14, 1959 in Hamlet, NC.



Radio Play-By-Play Announcer, 1977-Present Eagles Hall of Fame Inductee: 2016

Considered one of the most recognizable and influential figures in all of sports broadcasting, Merrill Reese has been the "Voice of the Eagles" since 1977. As the longest-tenured NFL play-by-play announcer at the time of his induction – which coincided with his 40th season in the radio booth – Reese has called many of the franchise's most unforgettable moments and games alongside his colleague and fellow Eagles Hall of Fame inductee, Mike Quick. Reese has been honored as a two-time Pennsylvania Sportscaster of the Year by the National Association of Sportscasters and Sportswriters, Broadcaster of the Year by the Pennsylvania Association of Broadcasters and was inducted into the Pennsylvania Sports Hall of Fame. A graduate of Overbrook High School and Temple University, Reese began his career as a public affairs officer in the U.S. Navy.



End, 1956-66

Eagles Hall of Fame Inductee: 1989

Acquired off waivers from Detroit in 1956, Retzlaff converted from fullback to tight end and went on to earn Pro Bowl honors 5 times. He finished his career

earn Pro Bowl honors 5 times. He finished his career as the club's all-time leader in receptions (452) and yards (7,412). A 22nd-round draft pick of the Lions in 1953, he scored 47 TDs in his career. In 1965, he earned the Washington Touchdown Club's Pro Football Player of the Year Award and the Maxwell Club's Bert Bell Award. Instrumental in founding the NFL Player's Association, he served as the Eagles general manager from 1969-72. Retzlaff was born August 21, 1931 in Ellendale, ND.



Center, 1964-67

Pro Football Hall of Fame Inductee: 1981 Eagles Hall of Fame Inductee: 1987

Jim Ringo entered the NFL with the Packers in 1953 and capped his career with 10 Pro Bowl selections to go along with two NFL Championships. Ringo, who started in a then NFL-record 182 straight games from 1954-67, played on Green Bay's 1961 and

1962 NFL Championship teams. After an 11-year stint with the Packers, he spent his final four seasons in Philadelphia. Ringo was born November 21, 1931 in Orange, NJ.

CLYDE SIMMONS

Defensive End, 1986-93

Eagles Hall of Fame Inductee: 2018

Clyde Simmons earned All-Pro and Pro Bowl honors in 1991 and 1992. He recorded 720 tackles, 76.0

sacks, 12 FFs, 10 FRs and 3 defensive TDs in 124 career games with the Eagles and ranks third on Philadelphia's all-time sacks list, trailing only Pro Football Hall of Fame inductee Reggie White [124.0, 1985-92] and Trent Cole [85.5, 2005-14]. Over a five-year span from 1988-92, Simmons ranked 2nd in the NFL with 63.0 sacks including a league-leading 19.0 in 1992.



Tackle, 1973-84

Eagles Hall of Fame Inductee: 1991

A first-round draft pick of the Eagles out of Texas in 1973 (3rd selection overall), Sisemore became a corporators of an offensive line that helped lead the



cornerstone of an offensive line that helped lead the Eagles to the playoffs five straight times, including the 1980 NFC Championship and a berth in Super Bowl XV. He ranks 5th all-time in franchise history in seasons (12) and games played (156). He started 127 consecutive games and was selected to the Pro Bowl following the 1979 and 1981 seasons. He was born on July 16, 1951 in Olton, TX.





Linebacker, 1998-2001, 2004-06, 2009 Eagles Hall of Fame Inductee: 2016

Nicknamed the "Axe Man," Jeremiah Trotter stood as a daunting presence in the middle of an Eagles defense that ranked among the NFL's top-five de-



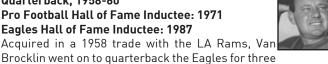
fenses in fewest points allowed for three seasons (2000-01, 2004). Selected in the third round of the 1998 NFL Draft out of Stephen F. Austin, Trotter spent eight of his 11 seasons in Philadelphia where he totaled 1,065 tackles, 35 passes defensed, 12.5 sacks, eight interceptions, eight forced fumbles and three fumble recoveries in 127 career regular-season and postseason games (106 starts). At the time of his retirement in 2009, the two-time All-Pro became one of only four Eagles linebackers in franchise history to have garnered four Pro Bowl berths. During his three separate stints in midnight green, the Eagles earned five playoff appearances, three NFC East crowns, an NFC Championship and a trip to Super Bowl XXXIX. The Texarkana, TX, native was a consensus All-American at Stephen F. Austin.



NORM VAN BROCKLIN

Quarterback, 1958-60

Eagles Hall of Fame Inductee: 1987



years. The fiery signal caller helped turn a last place Eagles into a NFL championship squad in 1960. This storybook ending would garner him the league's MVP award and provide a fitting end to his playing career as he retired at the end of that season. An All-America selection at Oregon, he went on to participate in 10 Pro Bowls and throw for 23,611 yards and 173 TDs in 12 seasons. He was born March 15, 1926 in Eagle Butte, SD.

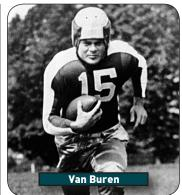
STEVE VAN BUREN

Halfback, 1944-51

Pro Football Hall of Fame Inductee: 1965 Eagles Hall of Fame Inductee: 1987 The Eagles first round draft choice (5th overall) out



of LSU in 1944, Van Buren signed his first contract (\$4,000) with a team that had never finished above 4th place. Three straight division titles and back-to-back NFL Championships (1948 & 1949), he cemented his place as one of the most talented backs ever. Nicknamed "Wham-Bam" for his quick and punishing running style, he captured the NFL rushing title four times. In the 1948 title game vs. the Cardinals, he scored the game's only TD in a blinding snowstorm. A year later, he waded through mud and torrential rains in the Los Angeles Coliseum to rush for 196 yards vs. the Rams in the title game. His 205 yards rushing vs. Pittsburgh in 1949 is a club record. He finished his career with 5,860 rushing yards and 77 TDs. A 5-time all-pro, he was selected to the NFL's 75th Anniversary Team in 1994. Born December 28, 1920, in La-Ceiba, Honduras.





DICK VERMEIL

Head Coach, 1976-82

Eagles Hall of Fame Inductee: 1994

The Eagles head coach from 1976-82, Vermeil will long be remembered as a workaholic, a perfectionist, and as a winner. A success at every level of coaching, from his first high school head coaching job in 1960, to a stint at UCLA in 1974-75 and with the Eagles, Vermeil attacked his profession with a degree of passion rarely seen. A native of Calistoga, CA, Vermeil coached the Eagles into the playoffs four

consecutive times from 1978-81, including a trip to Super Bowl XV

TROY VINCENT

Cornerback, 1996-03

Eagles Hall of Fame Inductee: 2012


as NFC Champions in January of 1981.

A five-time Pro Bowler and two-time All-Pro selection as an Eagle, Vincent spent eight seasons in Philadelphia, recording 28 interceptions, 10 forced



fumbles, six fumble recoveries and one interception returned for a touchdown in 118 starts. In 2002, Vincent was a first team All-Pro Selection and also garnered the prestigious Walter Payton Man of the Year award for his work with the Troy Vincent Foundation, which provides educational and counseling services to troubled youth, among other organizations. His five Pro Bowl selections are tied for the most in team history as a cornerback and his 28 interceptions rank seventh all-time in team annals. Vincent was born on June 8, 1971, in Trenton, NJ.





STAN WALTERS

Tackle, 1975-83

Eagles Hall of Fame Inductee: 1991

A 9th round draft pick of the Bengals out of Syracuse in 1972, Walters joined the Eagles via trade in 1975. He went on to play in 122 consecutive regular and

post-season games for Philadelphia at left tackle and anchored the team's offensive line during the late 1970s and early 1980s. A key member of the 1980 NFC championship squad that participated in Super Bowl XV, he was honored by his peers following the 1978 and '79 seasons when he was selected to the Pro Bowl. He was born May 27, 1948 in Rutherford, NJ.



BRIAN WESTBROOK


Running Back, 2002-09

Eagles Hall of Fame Inductee: 2015

playmaking abilities, Westbrook finished his Eagles career as the franchise's all-time leader in total yards from scrimmage (9,785). During his time in Philadelphia, the two-time Pro Bowler and first-team AP All-Pro selection helped guide the club to four NFC East crowns, four NFC Championship appearances and a berth in Super Bowl XXXIX. Westbrook is widely

A multi-threat back armed with exceptional

appearances and a berth in Super Bowl XXXIX. Westbrook is widely remembered for his iconic, game-winning 84-yard punt return touchdown at Giants Stadium in October 2003, best known as the "Miracle at the Meadowlands II." Upon his retirement, he became one of only six players in NFL history with 30+ rushing touchdowns (41) and 30+ receiving touchdowns (30) in his career. Born on September 2, 1979, Westbrook was a consensus All-American and a two-time A-10 Offensive Player of the Year at Villanova University.



REGGIE WHITE

Defensive End, 1985-92

Pro Football Hall of Fame Inductee: 2006 Eagles Hall of Fame Inductee: 2005

Nicknamed the "Minister of Defense," White is the club's all-time leader in sacks with 124 in just 121

games, including a team-record 21 in 1987. White earned seven Pro Bowl appearances during his eight-year stint with the Eagles, who signed him after a two-year stint with Memphis of the USFL. White earned NFL Defensive Player of the Year honors in 1987 and 1991. He was named to the NFL's All-Decade Teams of the 1980 and 1990s, the 75th Anniversary Team, and was voted first-team All-Pro 10 times in his 15-year career with the Eagles, Packers and Panthers. He was born on Dec. 19, 1961 in Chattanooga, TN. He died December 26, 2004 at the age of 43.

AL WISTERT

Tackle, 1943-51

Eagles Hall of Fame Inductee: 2009

During his nine-year career in Philadelphia, Wistert earned NFL All Pro honors an amazing eight times as a dominant force on the Eagles offensive line.



Wistert was a member of the Eagles back-to-back NFL championship teams in 1948-49 and played in the first-ever Pro Bowl in 1951. He played in 95 games with the Eagles as a two-way player. His jersey # 70 was retired by the team in 1952. Wistert was a 5th round draft pick from Michigan in 1943. He was born December 28, 1920 in Chicago, IL.


ALEX WOJCIECHOWICZ

Center, 1946-50

Pro Football Hall of Fame Inductee: 1968
Eagles Hall of Fame Inductee: 1987

A two-time All-America selection at Fordham where

he was the center on the famed `Seven Blocks of Granite' line, Wojciechowicz was the Lions top draft pick in 1938. One of football's original "iron men," he joined the Eagles in 1946 as a linebacker and helped the Eagles capture back-to-back NFL championships in 1948 and '49. Born August 12, 1915, in South River, NJ, he organized the NFL Alumni Association.





1948 and 1949 NFL CHAMPIONSHIP TEAMS

Eagles Hall of Fame Inductee: 1999

No NFL team before or since ever posted consecutive shutouts in championship play. No NFL team can claim to be more dominant over a two-year period. The Eagles won back-to-back NFL Championships in 1948 and 1949, first shutting out the Chicago Cardinals, 7-0, and then blanking the Los Angeles Rams, 14-0. Under legendary head coach Greasy Neale, Philadelphia finished the 1948 regular season with a 9-2-1 record and took on the Cardinals in the championship game with a foot of snow covering Shibe Park. RB Steve Van Buren scored the game's only touchdown on a 5-yard TD run, while the defense limited the Cards to just 6 total first downs. The Eagles continued their dominance in 1949 with an 11-1 record in the regular season and a victory over the Rams in the championship game on a rain-soaked Los Angeles Coliseum field. Van Buren again led the Eagles as he rumbled for 196 yards on 31 carries. In those two seasons, the Eagles outscored their opposition 761-290. They were lovingly called "the duffel-bag dynasty." Many players were young men who had served their country in World War II and returned home trying again to settle into a regular life.



1933 — Frankford Yellowjackets' franchise in the NFL awarded to syndicate headed by Bert Bell and Lud Wray for \$2500. Club christened "Eagles" in honor of the symbol of the New Deal's National Recovery

Act. Eagles and Chicago Bears play in Philadelphia's first Sunday game (Nov. 12) at Baker Bowl. Game ends in a 3-3 tie.

1935 — General manager Bert Bell proposes an annual college draft to equalize talent in the league. Proposal is adopted on May 19 for the 1936 season.

1936 — Eagles have first choice in the inaugural college draft and select University of Chicago back Jay Berwanger but fail to sign him. Bell



becomes sole owner of the team with \$4,000 bid. Playing site for home games moves from Baker Bowl to Municipal Stadium.

1939 — Davey O'Brien, Texas Christian's All-America quarterback, signs with the Eagles for a reported \$12,000 per year salary and percentage of the gate. O'Brien plays in every game and sets NFL passing yardage record with 1,324 yards. On October 22, the Eagles play in the first televised pro football game and fell to the host Brooklyn Dodgers, 23-14, at Brooklyn Ebbets Field. Allan "Skip" Walz broadcasts the game for NBC from Ebbett's field to the approximate 1,000 TV sets then in Brooklyn.

1940 — Home playing site switches from Municipal Stadium to Shibe Park (later known as Connie Mack Stadium). Pittsburgh owner Art Rooney buys half interest in the Eagles after selling the Steelers franchise to Alexis Thompson of New York, a 30-year old heir to a six million fortune in steel stocks.

1941 — Bell and Rooney swap franchises with Thompson, Rooney returning to Pittsburgh and

Thompson taking over the Eagles. Bert Bell joins Rooney as a full-time partner in Pittsburgh. Thompson hires Earl (Greasy) Neale as head coach of the Eagles.

1943 — Eagles merge with Pittsburgh Steelers to form the "Steagles" due to manpower shortage during World War II. Merger dissolved at end of season.

1944 — First draft choice Steve Van Buren debuts as Eagles' halfback. Team finishes in second place with 7-1-2 record.

1945 — Team again finishes in second place with 7-3 record and leads league in scoring with 272 points. Van Buren leads NFL with 838 rushing yards and 110 points.

1946 — Team finishes second for third straight year with 6-5 record.

1947 — Rookie end Pete Pihos, Van Buren, and Bosh Pritchard combine with an overpowering defense to lead Philadelphia into the NFL championship game for the first time but the Chicago Cardinals earn the NFL title with a 28-21 victory at icy Comiskey Park.

1948 — Eagles win their first NFL championship, defeating the Chicago Cardinals, 7-0, in a blinding snowstorm at Shibe Park.

1949 — Thompson sells the team to 100 buyers, each of whom paid \$3,000 for one of the 100 shares. They were called the "Happy Hundred" or the "100 Brothers." Their leader was James P. Clark, a Philadelphia sportsman and business executive, and the 100 investors included some of the leading names in Philadelphia business, gov-



ernment and politics, including Leonard Tose. Vince McNally is named general manager. University of Pennsylvania All-America C/LB Chuck Bednarik is a 1st round draft choice. The Eagles win their 3rd straight Eastern Division title and defend their NFL championship with a 14-0 win over the Los Angeles Rams.

1950 — In Greasy Neale's final season as the Eagles' head coach, they finish tied for third in the American Conference with a 6-6 mark.

1951 — Alvin (Bo) McMillan replaces Greasy Neale as head coach. McMillan becomes ill the night before the season opener and is replaced by Wayne Millner. End-placekicker Bobby Walston is named rookie of the year.

1952 — Jim Trimble succeeds Wayne Millner as head coach. Team rides strong defense to 7-5 second place finish.

1953 — Bobby Thomason and Adrian Burk combine to pass for a league-high 3,089 yards. Pete Pihos catches 63 passes for 1,049 yards and 10 touchdowns to lead league. Eagles finish in second place and snap Cleveland's 11-game winning streak with 42-27 win in season finale.

1954 — Bobby Walston leads league in scoring with 114 points. Eagles finish second for third consecutive year with second straight 7-4-1 record.

1955 — Pihos again leads all NFL pass receivers with 62 catches for 864 yards. Joseph A. Donoghue, Eagles' vice president/secretary, is elected assistant treasurer of the NFL.

1956 — Hugh Devore replaces Jim Trimble as head coach.

1957 — Rookie QB Sonny Jurgensen highlights a 4-8 season by passing Eagles to a 17-7 upset of the NFL Eastern Division Champion Cleveland Browns.

1958 — Buck Shaw signs as head coach replacing Hugh Devore. Eagles acquire quarterback Norm Van Brocklin in trade with Los Angeles. Team moves home games from Connie Mack Stadium to University of Pennsylvania's Franklin Field and attendance almost doubles.

1959 — With Pete Retzlaff and Tommy McDonald his chief targets, Norm Van Brocklin passes Eagles to 7-5 record and second place tie with Cleveland.


1960 — QB Norm Van Brocklin and Chuck Bednarik, who plays 60 minutes at center and linebacker, pace the Eagles to their first Eastern Division title in 11 years. The Birds then win their third NFL championship with a come-frombehind 17-13 victory over Green Bay at Franklin Field. Van Brocklin, the league's MVP, and head coach Buck Shaw both announce their retirements at the end of the season.

1961 — Nick Skorich is named head

coach and Sonny Jurgensen takes over as the starting quarterback. Despite Jurgensen's record-setting season as a passer and a 10-4 record, the Eagles fail to repeat as division champions.

1962 — Injuries in unprecedented numbers hit Eagles as the team wins only three games and falls to last place.

1963 — RB Timmy Brown sets a then NFL record for total offense (2,436 yards; 841 rushing, 487 receiving, 11 passing, 945 kickoff returns, and 152 punt returns) in a season. With the club's 91 outstanding shares now held by 65 stockholders, club president Frank L. McNamee said it would be put up for sale with an asking price of 4,500,000. Jerry Wolman, a 36-year old builder and self-made millionaire from Washington outbid Philadelphia businessman Jack Wolgin and became the new owner. The sale price was \$5,505,000.





1964 — Former Chicago Cardinals and Washington Redskins coach Joe Kuharich signs as head coach and begins a series of major trades to rebuild the club.

1966 — After extensive roster changes, the Eagles finish 9-5 for their first winning season in five years.

1967 — Quarterback Norm Snead and flanker Ben Hawkins set team passing and receiving records, respectively, but injuries to other key players contribute to a disappointing 6-7-1 record and a second place finish.

1969 — After Wolman's empire fell into serious financial trouble, a bankruptcy referee in U.S. District Court in Baltimore oversees the team's sale to Leonard Tose, a millionaire trucking executive. The price was a reported \$16.1 million, at the time a record price for a professional sports team. Tose names former Eagles' receiving great Pete Retzlaff as general manager and Jerry Williams as head coach.

1971 — The Eagles leave Franklin Field for a new home at Veterans Stadium. After three consecutive crushing losses at the beginning of the season, assistant Ed Khayat replaces Jerry Williams (who had led the club to only a 3-10-1 mark in 1970) as head coach.

1972 — After a stormy 2-11-1 season, Tose accepts general manager Retzlaff's resignation and releases the entire coaching staff. A bright spot, however, is Harold Jackson who leads the NFL in receptions and receiving yards (62-1,048).

1973 — Under new coach Mike McCormick and new quarterback Roman Gabriel, the Eagles have an exciting offensive season but can muster only a 5-8-1 record. In his first year as a full-time receiver, Harold Carmichael becomes the second consecutive Eagle to lead the NFL in receptions (67).

1974 — Under newly appointed general manager Jim Murray, the Eagles trade with Cincinnati and acquire LB Bill Bergey. Bergey bolsters the defense and wins Pro Bowl honors along with TE Charle Young, who becomes the 3rd consecutive Eagle to lead the league in receptions [63].

1976 — After a 4-10 season in 1975, Tose appoints 39-year old Dick Vermeil of UCLA as head coach but the Birds again earn a 4-10 mark.


1977 — QB Ron Jaworski is obtained from the Los Angeles Rams in exchange for the rights to TE Charle Young. Bill Bergey, keying the newly-installed 3-4 defense of coordinator Marion Campbell, wins all-

pro and all-conference honors and is selected to play in his third Pro Bowl.

1978 — The Eagles post a 9-7 record, their first winning season since 1966, and make the playoffs for the first time since 1960. They lose the NFC Wild Card playoff game in Atlanta, however, 14-13 as the Falcons score two 4th-quarter TDs and Eagles' Mike Michel misses a 34-yard FG try with 1:34 to play. Wilbert Montgomery, in his first starting sea-

son, rushes for 1,220 yards to become the first Eagle since Steve Van Buren to surpass 1,000 in a season. CB Herman Edwards provided the "Miracle of the Meadowlands" when he scooped up a fumbled handoff from Joe Pisarcik to Larry Csonka and raced 26 yards for the winning TD with 20 seconds left to play before a stunned Giants Stadium crowd.

1979 — With an 11-5 regular season record — their best since 1961 — the Eagles tie Dallas for first place in the NFC



Jaworski and Vermeil

East and go to the playoffs as a wild card team. After beating Chicago, 27–17, in the Wild Card Game, the Birds are upset at Tampa Bay,

24-17 in a divisional playoff round. Wilbert Montgomery sets a club record with 1,512 rushing yards, and Harold Carmichael sets a then NFL record on Nov. 4, catching a pass in his 106th consecutive game. Rookie barefoot kicker Tony Franklin boots the second longest FG in NFL history — 59 yards — in a 31-21 victory at Dallas. Dick Vermeil is voted NFL coach of the year.

1980 — The Eagles win 11 of their first 12 games and go on to a 12-4 mark and the NFC East championship.



The Birds trounce Minnesota 31-16, in the divisional playoff round and then upend Dallas, 20-7 at Veterans Stadium, to win the NFC title and a berth in Super Bowl XV. The Oakland Raiders prevail in that game, however, 27-10. Ron Jaworski leads the NFC with a 90.9 passing rating while throwing for 3,527 yards and 27 touchdowns. He is named NFL player of the year by the Maxwell Football Club and NFC player of the year by UPI. Harold Carmichael's then-record NFL receiving streak is snapped at 127 games when he fails to catch a pass in the regular season finale at Dallas after sustaining a back injury in the first half.

1981 — After building a 6-0 record early in the season, the Birds struggle in their final eight games, post a 10-6 record and appear in the playoffs for the fourth consecutive year but are upset at home in the NFC Wild Card Game by the NY Giants, 27-21. The Birds' defense ranks first in the NFL in fewest yards allows (4,447) and fewest points allowed (221). Harold Carmichael enjoys the third 1,000-yard receiving year of his career and Wilbert Montgomery rushes for 1,402 yards.

1982 — An NFL players' strike takes place after two games and stops play for eight weeks. When play resumes on November 21, the long layoff hurts the Eagles. After splitting their first two games of the season, the Birds come back from the strike to lose four in a row and miss the playoffs for the first time since 1977. A 24-20 Eagles' victory at Dallas on December 26 is the last victory in the Philadelphia career of head coach Dick Vermeil, who resigns shortly following the season after compiling a 55-51-0 overall record.

1983 — Marion Campbell replaces Dick Vermeil as head coach after six seasons as the Eagles' defensive coordinator. Owner and president Leonard Tose announces in January that his daughter, Susan Fletcher, the Eagles' vice president and legal counsel, would eventually succeed him as primary owner of the Eagles. After winning four of their first six games, the Eagles become mired in a seven-game losing streak and finish with a 5-11 record. The Birds' offense is highlighted by first-team all-pro and AFC-NFC Pro Bowl selection Mike Quick, who leads the league and sets club records with 1,409 yards receiving on 69 catches.

1984 — After a 1-4 start, the Eagles post a 5-5-1 record over their final 11 games. Philadelphia's swarming defense sets a then club record of 60 quarterback sacks. Wilbert Montgomery establishes the Eagles' career rushing record for yards (6,538) and attempts (1,465) surpassing the marks set by Pro Football Hall of Famer Steve Van Buren from 1944-1951. Kicker Paul McFadden establishes an Eagles' season scoring record with 116 points (tops among rookies), surpassing Bobby Walston's 30-year mark of 114, and is named NFC rookie of the year. Ron Jaworski suffers a broken leg at St. Louis in week 13, snapping his streak of 116 consecutive starts (believed to be an all-time record for NFL QBs).

1985 — On March 12, Leonard Tose, the Eagles' owner since 1969, announces an agreement to sell the team to Norman Braman and



Ed Leibowitz, highly successful automobile dealers from Florida for a reported \$65 million. After obtaining the approval of the other NFL owners and fulfilling the terms of the transaction, Braman officially becomes the Eagles' new owner on April 29. That same day, Braman elevates Harry Gamble, general manager since February 4, to vice president-general manager overseeing day-to-day operations of the club. All-time Eagles' rushing leader Wilbert Montgomery does not report to training camp and is traded to Detroit for LB Garry Cobb in preseason. The Eagles again overcome a 1-4 start, but fall off the pace and finish 7-9. Head coach Marion Campbell is released on December 16, and Fred Bruney takes over as interim head coach for final game at Minnesota.

1986 — Buddy Ryan, defensive coordinator of the Chicago Bears' Super Bowl XX Champions, is named the 17th head coach in Eagles' history

on January 29. On July 16, Norman Braman becomes the sole owner of the team, purchasing the remaining 35 percent from his brother-inlaw Ed Leibowitz. Harry Gamble is promoted to president-chief operating officer. Ryan makes sweeping changes in the Eagles' roster, keeping young players and releasing several veterans. The youthful Birds struggle to a 5-10-1 record against the toughest schedule in the league. The Birds



place two players on the AFC-NFC Pro Bowl roster: WR Mike Quick and DE Reggie White. White ties a Pro Bowl record with 4 sacks and is named MVP of the game.

1987 — In March, Ron Jaworski, who set nearly every club passing record from 1977-1986, is put on waivers after the club decides not to guarantee his contract. The Eagles split their first two games of the season before the NFL was beset by a players strike. After all games of Week 3 were cancelled, the NFL resumed play with replacement teams for the next three weeks. The Birds replacement team goes 0-3 and sets the stage for a surge by the regular players when they return to work. Philadelphia's regulars proceed to win three straight after the strike and move into a tie for 2nd place in the NFC East. They go on to finish 7-8 overall (7-5 in non-strike games) and due to a tie-breaking system, rank 4th in the NFC East behind Dallas and St. Louis who also posted 7-8 marks. Offensively, WR Mike Quick earns his fifth consecutive trip to the AFC-NFC Pro Bowl while QB Randall Cunningham (Pro Bowl 1st alternate) emerges as a rising talent. Cunningham threw 23 TD passes and became the first QB to lead his team in rushing (505 yards) since the Bears' Bobby Douglas did so in 1972. The defense was led by DE Reggie White, who was named the NFL's defensive player of the year. White's 21 sacks set an NFC record and fall one shy of the NFL mark.

1988 — The Eagles post the NFL's best mark (6-1) over the final seven weeks of the regular season en route to a 10-6 record and the NFC Eastern division title. But their playoff fate is not sealed until moments after the conclusion of their 23-7 victory at Dallas in week 16. It is then

that NY Jets' QB Ken O'Brien throws a TD pass to Al Toon to defeat the Giants and ensure the division title for the Eagles. Philadelphia then travels to Chicago for an NFC divisional playoff game against the Bears and a place in NFL history. The game, which begins in sunny, 29 degree weather, would later be dubbed "The Fog Bowl," after a thick fog rolls off Lake Michigan late in the 2nd quarter. Due to the fog, visibility on the playing field was extremely difficult and the Bears prevail, 20-12. The shining season



included the selection of QB Randall Cunningham, DE Reggie White and TE Keith Jackson as starters in the Pro Bowl. Cunningham also wins the Maxwell Football Club's Bert Bell Award as the NFL's top player. White leads the NFL in sacks for the second consecutive year and Jackson sets an Eagles' receiving record with 81 catches en route to earning rookie of the year honors from The Sporting News.

1989 — The Eagles used an aggressive, ball-hungry defense — which led the NFL in takeaways [56] and interceptions (30), and set a team record with 62 QB sacks — to finish 11-5. Philadelphia, however, finished second to the Giants in the NFC East (despite two victories in head-to-head competition) and faced the LA Rams in the Wild Card playoff. Although playing a post-season game at Veterans Stadium for the first time since 1981, the Birds fell 21-7. QB Randall Cunningham posted similar numbers to his superb '88 campaign despite missing receivers Mike Quick and Keith Jackson for most of the season due to injuries. A deeper loss came on Dec. 9, when quarterback coach Doug Scovil passed away. The second alternate to the Pro Bowl, Cunningham started for the NFC squad when injuries kept the other QBs from playing. CB Eric Allen led the NFC in interceptions with 8.

1990 — In February, Buddy Ryan hired Rich Kotite as offensive coordinator to improve the Eagles' sluggish attack. At season's end, the offense led the NFL in rushing (2,556) and the NFC in scoring (396) and TD passes (34). The defense led the NFL in stopping the run thereby making the Birds the first team to lead the league in both rushing categories since Chicago did so in 1985. A 10-6 record put Philadelphia in the playoffs once again, but the Eagles suffered their third opening round defeat in as many seasons. The 20-6 Wild Card loss to Washington signaled an end to the five-year Ryan era. Randall Cunningham flourished with 30 TD passes and 942 rushing yards, while rookie WRs Calvin Williams and Fred Barnett combined for 17 TDs.

1991 — On January 8th, team owner Norman Braman opted not to renew the contract of Buddy Ryan, the Eagles' head coach since 1986. On the same day, Braman promoted then-offensive coordinator Rich Kotite, making him the 18th head coach in club history. They opened with a 3-1 mark, their best start since 1981, despite having lost QB Randall Cunningham for the year due to a knee injury suffered at Green Bay on opening day. After coming on to lead the Eagles to their solid start, backup QB Jim McMahon was also injured in game 5. With McMahon sidelined, the Birds suffered through a four-game skid. By midseason, Philadelphia had used five quarterbacks in eight games and seen its record sink to 3-5. The Eagles regrouped, however, and surged into contention for a playoff spot with a six-game winning streak (the club's longest since the start of '81) that upped their record to 9-5. But a loss at home to Dallas in game 15 ended Philadelphia's playoff hopes. The defense finished the season ranked #1

in the NFL in terms of fewest yards allowed overall, vs. the run, and vs. the pass. As such, the Birds became only the fifth club in NFL history and the first since 1975 to accomplish this rare triple. In addition, the Eagles' defense led the NFL in sacks and fumble recoveries and tied for the league lead in takeaways. Five members of that defensive unit represented the Eagles in the AFC-NFC



Pro Bowl – DEs Reggie White and Clyde Simmons, DT Jerome Brown, and LB Seth Joyner were selected as starters while CB Eric Allen also made the NFC squad. The selection of White, Simmons, and Brown marked only the sixth time in NFL history that three defensive linemen from one team were elected to the Pro Bowl.

1992 — The Eagles were dealt a huge blow before the season even began as all-pro defensive tackle Jerome Brown was killed in an auto-



mobile accident on June 25th in his hometown of Brooksville, FL.The tragedy overshadowed the promise of the upcoming season which in-

cluded the return of QB Randall Cunningham - out almost the entire '91 season with a knee injury - as well as the addition of RB Herschel Walker whom the Eagles acquired as a free agent just three days before Brown's death. They finished second in the NFC East with an 11-5 record and returned to the playoffs, earning a Wild Card victory over the Saints before dropping a Divisional Playoff to the eventual Super Bowl champion Dallas Cowboys. The win over the Saints was the team's first postseason victory



since 1981 and its first road playoff conquest since 1949. Off the field, a September 24th ruling by U.S. District Judge David Doty paved the way for free agency in the NFL by finding the league's "Plan B" policy in violation of federal antitrust laws and provided the four plaintiffs in the suit with an opportunity to sign with another club. Among those four was Eagles TE Keith Jackson, who four days later inked a deal with the Miami Dolphins.

1993 — In January, the NFL and the Players Association signed a Collective Bargaining Agreement, a 7-year deal that would institute a form of limited free agency to replace the "Plan B" system. The most prominent NFL player affected by the settlement was the Eagles' all-time sack leader Reggie White, who went on to sign with the Green Bay Packers on April 5th. On the field, the Eagles produced an 8-8 record. After a flying start in which the Birds jumped out to a 4-0 record on the strength of three consecutive dramatic come-from-behind wins, season-ending injuries to QB Randall Cunningham, WR Fred Barnett and

others were followed by a six-game losing streak (their worst skid since '83). Nonetheless, backup QB Bubby Brister led them to wins in 4 of their final 6 contests, a stretch that kept them in the playoff hunt until the final week of the season.

1994 — A new chapter in Eagles history began on April 6th when Norman Braman, the team's owner since 1985, reached an agreement in principle to



sell the franchise to Jeffrey Lurie, a Boston native and president of a Hollywood-based movie production company. Once NFL owners voted to approve the sale on May 6th, Lurie officially took over the club on May 17. Despite losing the opener, the Eagles won 7 of their next 8 games, including a 40-8 thumping of the eventual Super Bowl champion 49ers. However, they lost their final 7 games and finished out of the playoffs. Two days after the season, Rich Kotite's 4-year reign as head coach ended. Herschel Walker became the first player in league history to record a 90-plus yard run, reception, and kickoff return in a single season. Only one other player - Bobby Mitchell - had previously recorded that trifecta in a career. With back-to-back 100-yard rushing performances, rookie RB Charlie Garner became only the 7th back in NFL history to top the century mark in his first two contests. DE William Fuller, a free agent acquisition from Houston, notched at least one sack in 7 straight games and broke the club record of 6 shared by Reggie White and Clyde Simmons.

1995 — On February 2, Jeffrey Lurie named 49ers defensive coordinator Ray Rhodes as the 19th head coach in team history. Eleven months and a playoff victory later, that decision resulted in NFL coach of the year honors. Rodney Peete took over at QB after a 1-3 loss and led

them to 9 wins in their final 12 games. RB Ricky Watters, one of the NFL's most prominent free agent acquisitions of the year, combined with Charlie Garner to give Philadelphia the league's 4th best rushing attack. In the postseason, the Eagles routed the favored Detroit Lions, 58-37, in a Wild Card game. A week later, they bowed out to the eventual Super Bowl champion Cowboys. At season's end, Watters, DE William Fuller (an NFC-high 13 sacks), and LB William Thomas (7 INTs) went to the Pro Bowl. Off the field, Lurie and his wife, Christina, oversaw the formation of Eagles Youth Partnership (EYP). The charitable wing of the Eagles, EYP was formed in order to improve the quality of life and enhance opportunities for children in the Greater Philadelphia region.

1996 — For the second consecutive year the Eagles compiled a 10-6 regular season record and earned a playoff berth. As such, Ray Rhodes became the first coach to lead the Eagles into the playoffs in each of his first two seasons at the helm. In the NFC Wild Card game, however, the Eagles fell, 14-0, to San Francisco in a rain-drenched 3Com Park. For the third time in six seasons, the Eagles lost their starting QB to injury early on as Rodney Peete ruptured a tendon in his right knee vs. Dallas. Ty Detmer led the Birds to four straight wins and teamed with WR Irving Fryar and RB Ricky Watters to fuel the conference's #1 offense (351.7 yds/game). Watters earned a Pro Bowl berth with personal bests in rushing atts. (353), rushing yards (1,411), TDs (13), and total yards from scrimmage (a league-leading 1,855). DE William Fuller led the team with 13 sacks en route to his 3rd straight Pro Bowl. MLB James Willis' interception in the end zone in the final moments of game 9 at Dallas sealed a big win. Willis' theft off QB Troy Aikman and subsequent lateral to CB Troy Vincent resulted in a 104-yard TD return.

1997 — After a 4-6 start clouded the club's shot at the post-season, the Eagles turned to 2nd-year QB Bobby Hoying. A 2-0-1 record in his first three starts brought them back into contention, but ended the year with a 6-9-1 record. Injuries plagued the club as 42 different players started, including three different QBs (Ty Detmer, Rodney Peete and Hoying). Irving Fryar posted 86 receptions and Ricky Watters became the first Eagle to top the 1,000-yard rushing plateau in three consecutive years. The defense's most memorable performance came in a win vs. Green Bay as they held the Pack without a TD, snapping a string of 85 games (incl. playoffs) in which they had scored a TD.

1998 – A disappointing 3-13 season led to the dismissal of head coach Ray Rhodes on December 28th, one day after the season finale. The Eagles started 0-5 before posting their first win. Duce Staley became the first Eagle draft pick to top the 1,000-yd. rushing plateau since Wilbert Montgomery (1981). On defense, the Eagles procured DE Hugh Douglas in a trade with the Jets. Douglas led the Eagles with a career-high 12.5 sacks, including a club-tying record of 4.5 at San Diego.

1999 – Former Green Bay quarterback coach Andy Reid was named head coach on January 11th. Three months later, the club used the

2nd overall draft choice to select QB Donovan McNabb, one of the most accomplished athletes to ever come out of Syracuse. Their 2-7 start prompted Reid to insert McNabb into the starting lineup for six of the final seven contests. In his first start on Nov. 14th vs. Washington, McNabb sparked the Eagles to a 35-28 win over the Redskins. RB Duce Staley garnered his second straight 1,000-yd. rushing season and accounted for a NFL-best 41% of his team's offense. New defensive coordinator Jim Johnson turned up the heat as his troops accounted



for a league-best 46 take-aways, including 28 interceptions (3rd in



NFL), five of which were returned for TDs (a team record). FS Brian Dawkins and CB Troy Vincent earned their first Pro Bowl selections. Vincent's 7 INTs tied for the league lead and became the first Eagle to top the entire NFL in INTs since 1972 (Bill Bradley). Although the Eagles finished 5-11, Reid implemented a positive attitude in his young group of players that included 14 true rookies on the season-ending roster.



2000 - Andy Reid, the NFL's coach of

the year, led the Eagles to the greatest turnaround in franchise history, finishing 2nd in the NFC East at 11-5. The season started with a perfectly executed onsides kick by David Akers to kickoff the season opener at Dallas, leading to a 41-14 win. The Eagles won 10 of their next 13 contests and earned the top Wild Card spot in the NFC. In the playoffs, the Eagles overwhelmed Tampa Bay, 21-3, before losing to the eventual NFC Champion NY Giants in the Divisional Playoffs. After RB Duce Staley went down for the season with a foot injury in game 5, Donovan McNabb became a legitimate MVP candidate (he finished 2nd in AP voting to Rams RB Marshall Faulk). McNabb accounted for 74.6% of the team's total net yards. TE Chad Lewis led all NFC tight ends in receptions (69) and earned his first trip to the Pro Bowl. The defense featured 3 Pro Bowlers in CB Troy Vincent, DE Hugh Douglas (15 sacks, 2 in playoffs), and MLB Jeremiah Trotter. First round draft choice DT Corey Simon recorded a rookie team-record 9.5 sacks.

2001 — The Eagles captured their first NFC Eastern Division Championship since 1988 and their first appointment in the NFC title game since 1980. Adversity hit this club early and often. The first preseason game was cancelled due to problems with the Veterans Stadium turf. C Bubba Miller was lost to a season-ending foot injury. And they dropped their season opener in overtime to the Rams before true adversity devastated the entire world on September 11th when terrorist attacks struck the World Trade Center and the Pentagon. As a result, a week's worth of NFL games were postponed. The Eagles were 2-2 before beating the Giants, 10-9, on Monday Night Football for the first time since 1996 (a span of nine games). The Eagles won 8 of their last 10 games, including a dramatic 24-21 win over the Giants on December 30 to clinch the NFC East title. In the playoffs, the Eagles defeated the Bucs and in the Divisional playoffs, Donovan McNabb won his homecoming to to Chicago, 33-19, at Soldier Field. The Pro Bowlers on defense were Hugh Douglas, Jeremiah Trotter, Troy Vincent, and Brian Dawkins. The unit allowed a league-low 64 points in 8 road games. In fact, their 7-1 road record was the best in club history. David Akers earned his first

Pro Bowl berth and set a club record with 17 consecutive FGs made.

2002 — In the 31st and final season at Veterans Stadium, the Eagles set a team record for points scored (415) and sent a league-high 10 players to the Pro Bowl. However, they fell in the NFC Championship game for the second consecutive season. Andy Reid, the consensus coach of the year, proved the Eagles were not a one-man show, winning five of six games without Donovan McNabb (broken ankle). McNabb returned for the playoffs and



directed a win in the Divisional playoff after 3rd QB A.J. Feeley started the final five games, winning his first four. Although the Eagles lost their season finale to the Giants, they were still able to clinch home

field after the Jets trounced the Packers in the same stadium one day later. The defense finished in the top five in numerous categories and sent four players to the Pro Bowl: CB Troy Vincent, CB Bobby Taylor, FS Brian Dawkins, and DE Hugh Douglas. The offensive line also featured multiple Pro Bowl selections for the first time since 1980 with Tra Thomas, Jon Runyan and Jermane Mayberry. Kicker David Akers notched 133 points to earn a Pro Bowl


2003 — In a season marred with injuries and controversy, the Eagles captured their third consecutive NFC East division title and third straight trip to the NFC title game, a loss to Carolina. Lincoln Financial Field officially became the Eagles new nest with a season-opening Monday night contest vs. Tampa Bay. But the Eagles not only

berth.



lost their first two contests, they were left without the services of DBs Brian Dawkins and Bobby Taylor for a large chunk of the season (foot injuries). Then LB Carlos Emmons (ankle) and Brian Westbrook (triceps) were felled by season-ending ailments in December. After a 2-3 start, the Eagles rattled off nine straight wins, tying a team record previously set in 1960. That win streak was propelled by an improbable win at NYG on October 19. Trailing the Giants 10-7 with 1:34 to play, Westbrook returned a punt 84 yards for a dramatic, game-winning score. They ended up earning home-field advantage in the playoffs for the 2nd straight season. After suffering through a QB rating of 51.1 in the first six games, a thumb injury in his throwing hand, and disgraceful, racial commentary by former ESPN analyst Rush Limbaugh following the 0-2 start, McNabb thrived. He garnered NFC offensive player of the month honors in November, leading the team to a 5-0 month. He engineered a come-from-behind playoff win vs. Green Bay before suffering a rib injury a week later vs. Carolina that sidelined him in the 4th quarter. The Eagles employed a unique running back trio (Westbrook, Correll Buckhalter, and Duce Staley), dubbed the "three-headed monster," that racked up 1,618 rushing yards, 2,465 total yards from scrimmage, and 29 total TDs.

2004 — One of the most eventful off-seasons in team history helped propel the Eagles to their first NFC Championship and subsequent Super Bowl appearance in 24 years. Although they lost a hard-fought battle to the Patriots, 24-21, in Jacksonville, the Eagles milestones were plentiful as they captured their 4th consecutive NFC East division title and won a franchise record 13 regular season games. Andy Reid became the winningest coach in franchise history surpassing Greasy Neale. On the



first day of the free agent signing period, they inked DE Jevon Kearse and later acquired WR Terrell Owens in a trade. Owens ended up with 77 catches for 1,200 yards and 14 scores. Donovan McNabb also turned in a stellar campaign, completing 64% of his passes for 3,875 yards, 31 TDs and just 8 INTs for a career-high 104.7 QB rating. He became the first player in NFL history to finish a season with 30+ TD passes and fewer than 10 INTs and his 24 consecutive completions over a span of two games set an NFL record previously set by Joe Montana (22) in 1987. McNabb, Owens, Brian Westbrook and Tra Thomas earned Pro Bowl berths on the offense. The defense was led by Kearse, a trio of Pro Bowl defensive backs (Brian Dawkins, Michael Lewis, and Lito Sheppard), and Jeremiah Trotter, who earned a Pro Bowl berth despite not starting until game 9. Trotter returned in July after being released by the Redskins. K David Akers, who set a NFL record with 17 FGs of



40-yards-or-more, and LB Ike Reese both earned Pro Bowl berths on special teams. In all, a league-best 10 Eagles earned trips to Hawaii. The Eagles stormed out to a 7-0 record and clinched the NFC East title with 5 games remaining. They clinched home field advantage in the NFC after starting 13-1. In the playoffs, the Eagles topped Minnesota in the Divisional round and Atlanta in the Championship game.

2005 — Stymied by injuries and a plethora of off-the-field distractions, the Eagles finished with a 6-10 record and out of the playoffs for the first time since 1999. The defending NFC champions began the season with a 4-2 record, including a dramatic come-from-behind win at Kansas City in which they overcame a 27-6 first half deficit to win, 37-31, and an equally heart-stopping victory vs. San Diego in which Matt Ware returned a blocked field goal 65 yards for the game-winning touchdown late in the fourth quarter. WR Terrell Owens was suspended for four games for conduct detrimental to the team and ended up not playing in the final nine games of the season. MLB Jeremiah Trotter earned his fourth Pro Bowl berth with a team-high 169 tackles. Reggie White's #92 was officially retired in an emotional halftime ceremony of a Mon-

day night contest vs. Seattle on December 5. The ceremony included Reggie's wife, Sara, and their two children, as well as more than 20 of his former teammates and coaches.

2006 — The Eagles claimed their fifth NFC East title in six years as they reeled off five consecutive wins at the end



of the regular season to finish 10-6. The Eagles jumped out of the gate with a 4-1 record. The hot start was capped off by an emotional 38-24 victory vs. Dallas on Oct. 8, when Lito Sheppard made two crucial INTs, the second of which he returned 102 yards for a touchdown in the waning seconds. However, the team then lost five of their next six contests and Donovan McNabb for the remainder of the season with a torn ACL, which he suffered in a Nov. 19 loss to Tennessee. Jeff Garcia was handed the reins, and after a devastating 45-21 loss at Indianapolis, rallied the Eagles to five straight wins. The Eagles swept a treacherous three-game road stretch against division rivals, including a Christmas Day win at Dallas. The following week,

Andy Reid was able to rest his starters in the season finale vs. Atlanta when news arrived in the 1st quarter that they had clinched the NFC East title with a Cowboys loss to Detroit. The Eagles used a 38-yd. walk-off field goal by David Akers to capture a 23-20 Wild Card victory against the Giants, but came out on the losing end of a 27-24 battle at New Orleans in the Divisional round. Brian Dawkins, Shawn Andrews and Lito Sheppard earned Pro Bowl



berths. Brian Westbrook tallied his first 1,000-yard rushing season and the offensive line was one of two squads in the NFL to start the same five linemen in all 16 games.

2007 — In the team's 75th anniversary season, the Eagles could not overcome a 1-3 start as they finished 8-8 and out of the playoffs. RB Brian Westbrook set two team records for total yards from scrimmage (2,104) and receptions (90). He became the first Eagle to lead the league in total yards from scrimmage since 1996 (Ricky Watters) and the first NFL player from a non-Division I-A school to do so since 1979 (Philadelphia's Wilbert Montgomery). WR Kevin Curtis posted career highs in catches (77), yards (1,110), and total touchdowns (8) in his first season in Philadelphia after signing as a free agent. For the first time in franchise history, the Eagles featured three players (Westbrook, Curtis, Reggie Brown) with over 60 catches and 700 yards each. After that 1-3

start, the team managed to fight their way back to a 5-5 record as they headed into Gillette Stadium to face the 10-0 New England Patriots. A valiant effort by back-up QB A.J. Feeley went for naught as the Eagles fell, 31-28. Westbrook and Shawn Andrews earned Pro Bowl honors.

2008 — The Eagles were defeated in their fifth NFC Championship game appearance of the decade. In what seemed like a microcosm of their entire season, Philadelphia fell behind 24-6 in the NFC title game at Arizona, but stormed back to take a 25-24 lead, only to then have the Cardinals score the game-winning TD with under three minutes to play. The Eagles struggled to find consistency during the early portion of the season and hit rock bottom at 5-5-1 after a 36-7 blowout loss at Baltimore. But they rallied back into playoff contention entering the final week. They entered the final Sunday of the season needing a win over Dallas, a Tampa Bay loss to visiting Oakland and either a Chicago loss at Houston or a Minnesota loss vs. the Giants, to earn a playoff berth. The Raiders and Texans came up with thrilling upsets in the 1:00 pm games that day, before the Eagles pounded the division-rival Cowboys, 44-6, in a late afternoon contest. In the playoffs, the Eagles stingy defense carried them to impressive road victories at Minnesota (26-14) and in a rematch at New York (23-11) before being derailed by the Cardinals. Brian Dawkins and free agent newcomer CB Asante Samuel (4 interceptions in the regular season plus two in the

playoffs) both earned Pro Bowl honors, while McNabb became the franchise's all-time leader in yards and touchdown passes. Dawkins became the franchise's all-time leader in interceptions (34), tying Eric Allen and Bill Bradley. K David Akers set team records for points (144) and field goals made (33). Head coach Andy Reid became the 37th coach in NFL history to reach the 100-win plateau and the 14th coach to reach double digit victories in playoff history. Samuel set an NFL post-



season record with his 4th INT returned for a score and rookie WR DeSean Jackson led the team with 62 receptions and 912 yards, most ever by an Eagles rookie WR.

2009 — The Eagles got off to a strong start, winning five of their first seven games, despite losing QB Donovan McNabb for two games with a rib injury. They hit a midseason snag after losing back-to-back games to rival Dallas and eventual AFC West Champion San Diego to fall to 5-4. A late-season rally saw the Eagles rattle off six straight wins, their longest streak in the regular season since 2003. Entering the final week of the season, Philadelphia had hopes of securing its sixth NFC East title of the decade and a first-round bye in the playoffs. However, a second loss to the Cowboys in the season finale dropped the Eagles to the sixth seed and forced a rematch between the division rivals in the Wild Card round, where they again fell to the Cowboys, 34-14. Led by DeSean Jackson (62 receptions, 1,156 yards and 9 TDs), the Eagles saw their young skill position players flourish. The speedy WR/KR became the first player in NFL history to be named to the Pro Bowl at two positions, recording an NFL record-tying eight touchdowns of 50-plus yards and leading the league with a 15.2 yard punt return average. TE Brent Celek (76 receptions, 971 yards, 8 TDs) established himself as a reliable weapon and one of the elite tight ends in the NFL. The infusion of young players on offense continued with rookie WR Jeremy Maclin (D1-09) and rookie RB LeSean McCoy (D2-09). Maclin followed in Jackson's footsteps, finishing his first season as one of the top rookie wide outs with 56 catches for 773 yards and four touchdowns. Meanwhile, McCoy proved to be a valuable asset in the running game as he led the team and set the Eagles rookie rushing record with 637 yards. K David Akers, DE Trent Cole, T Jason Peters, CB Asante Samuel, FB Leonard Weaver, and LS Jon Dorenbos all joined Jackson in earning Pro Bowl honors. Head coach Andy Reid contract's was extended through 2013.



2010 — The Eagles set franchise records for points (439) and total net yards (6,230) en route to an NFC East Division title, their 6th under head coach Andy Reid. Philadelphia met the eventual Super Bowl champion Packers in the Wild Card round, but lost, 21-16, at home. QB Michael Vick emerged as one of the NFL's top quarterbacks after taking over for an injured Kevin Kolb in the season opener. In his first year as a starter since 2006, he achieved career highs in passing TDs (21), yards (3,018), QB rating (100.2), comp. % (62.6) and rushing TDs (9) - earning him a trip to Hawaii as the NFC's starting quarterback in the Pro Bowl. He became only the 2nd QB in NFL history to throw for 3,000+ yards, rush for 500+ yards, and accrue a 100+ QB rating in a season. Vick had plenty of weapons surrounding him on the league's second-ranked offense. DeSean Jackson (47 receptions, 1,056 yards and 6 TDs) led the league in yards per catch (22.5) and became the first player in league history to return a punt for a game-winning touchdown as time expired on 12/19/10, capping off a historic comeback against the Giants. The

Eagles trailed 31-10 with 8:17 remaining in the 4th quarter, but rallied for four touchdowns, including Jackson's miraculous return. WR Jeremy Maclin (70 receptions, 964 yards and 10 TDs) led the team in TDs and was second on the team in receptions and receiving yards. The duo combined for 2,020 yards, which was the 3rd-most output of any WR duo in the NFL. RB LeSean McCoy was fourth in the NFL in yards from scrimmage (1,672). CB Asante Samuel finished 2nd in the



league in INTs (7) despite only playing in 11 games. David Akers, Jackson, T Jason Peters and Samuel all were selected to the Pro Bowl alongside Vick.

2011 — The Eagles finished the 2011 campaign 8-8, second in the NFC East. The offense was fueled by running back LeSean McCoy, who rushed his way into the Eagles record books by scoring 20 total touchdowns, including 17 on the ground, breaking the team records set by Hall of Fame back Steve Van Buren in 1945. A Pro Bowl selection for the first time, McCoy established new career-highs running the ball 273 times for 1,309 yards. His yardage total was the fifth-most in team history and ranked fourth in the NFL. The offense set franchise records with 6,386 total yards and 356 first downs. Quarterback Michael Vick set career marks in attempts (423), completions (253) and yards (3,303) while becoming the second player in league history (former Eagle Randall Cunningham) to surpass the 3,000-yard passing mark and 500-yard rushing plateau in consecutive seasons. Along the way, he surpassed Cunningham's all-time benchmark for rushing yards by a quarterback. For the first

time in franchise history, the Eagles boasted three players (wide receivers DeSean Jackson, Jeremy Maclin and tight end Brent Celek) with 800+receiving yards in the same season. On defense, the Eagles tied for the league lead with 50 sacks, including 18 from free agent signee defensive end Jason Babin (third in the NFL) and 11 from fellow DE Trent Cole. Their 29 combined sacks were the second most in team history by a duo, bested only by Reggie White and Clyde Simmons (33 in 1992). Babin earned



his second straight Pro Bowl berth for his efforts. Left tackle Jason Peters also earned Pro Bowl honors for the fifth straight year, the last three coming in Philadelphia.

2012 — After 14 years in Philadelphia, the Eagles dismissed head coach Andy Reid on December 31st after finishing the season with a disappointing 4-12 record. Following a promising 3-1 start to the season, including a win over the Super Bowl Champion Baltimore Ravens, the Eagles dropped 10 consecutive games and would win only one of their final 12 games on the schedule. Throughout the season, the Birds were plagued by injuries on the offensive line as G Evan Mathis was the only offensive lineman to start all 16 games in 2012. Offensively, the Eagles were paced by WR Jeremy Maclin who became just the eighth wide receiver in NFL history to have at least 55 catches and 750 receiving yards in each of his first four seasons after notching 69 catches for 857 yards and seven touchdowns. RB LeSean McCoy accumulated 1,213 scrimmage yards (840 rushing, 373 receiving) and five touchdowns, including a career-high three receiving scores. Newcomer LB DeMeco Ryans provided a steadying force at the MLB position for the Birds, recording a team-high 148 tackles and a franchise-record 16 tackles for a loss in his first season with the team. After stepping in for an injured QB Michael Vick in Week 10, rookie QB Nick Foles started six of the final seven games of the season and established Eagles rookie records in passing yards (1,699), attempts (265) and completions (161), while fellow first-year standout DT Fletcher Cox led all rookie defensive tackles with 5.5 sacks.

2013 — Under the direction of first-year head coach Chip Kelly, the Eagles rebounded from a disappointing 4-12 season in 2012 to win 10 games and secure their first NFC East title since 2010 in record-breaking fashion. Kelly became the first rookie head coach in Eagles history to win the division in his first year on the job and just the second head coach since the merger to win a division title in his first sea-

son on an NFL staff. Philadelphia set franchise records in points (442), total net yards (6,676), touchdowns (53) and passing yards (4,406), while also turning the ball over fewer times (19) than any previous Birds squad. Offensively, LeSean McCoy finished with a franchise-best and NFL-leading 1,607 rushing yards and 2,146 yards from scrimmage, while Nick Foles recorded the third-highest quarterback rating (119.2) in NFL history after throwing for 27 touchdowns and two



interceptions. The duo became the first pair in NFL

history to lead the league in rushing yards and passer rating. WR De-Sean Jackson set career highs in receptions (82) and receiving yards (1,332), and tied his personal best with nine receiving touchdowns. The Eagles attack was anchored by an offensive line that started all 16 games together for the first time since 2006 and featured two All-Pro selections in Evan Mathis and Jason Peters, who also garnered Pro Bowl honors along with McCoy. Under new defensive coordinator Bill Davis who implemented a 3-4 defensive scheme, Philadelphia held their opponents to 21 points or less in nine straight games during the middle of the season and finished the year ranked tied for third in games in which the defense held their foes to 21-or-fewer points with 12. DeMeco Ryans paced the defense with a career-high 177 tackles, four sacks and two interceptions while cornerback Brandon Boykin ranked tied for second in the NFL with six interceptions despite playing in just 51 percent of the team's defensive snaps. Trent Cole excelled following a transition from defensive end to outside linebacker in the new 3-4 scheme, recording a team-high eight sacks. Linebacker Mychal Kendricks emerged as a playmaker, collaring 137 tackles, three interceptions and four fumble recoveries.



2014 — The Eagles continued to build an identity as one of the offensive leaders in the NFL, but key injuries and missed opportunities late in the season left Philadelphia outside of the playoff picture after

finishing second in the NFC East. En route to their second-consecutive 10-6 record, the Eagles set franchise records in points (474), touchdowns (54), completions (390), gross passing yards (4,581) and first downs (356). Offensively, Philly was paced by Pro Bowlers RB LeSean McCoy, who rushed for 1,319 yards, and WR Jeremy Maclin, who established career highs in receptions (85) and receiving yardage (1,318). Despite battling injuries throughout the year, the Eagles offensive line saw three players re-



ceive Pro Bowl nods: T Jason Peters (also earned second-team All-Pro honors), G Evan Mathis and C Jason Kelce. At the quarterback position, QB Nick Foles led the team to a 6-2 record; however, a collarbone injury sustained in a Week 9 victory derailed Foles' season and opened the door for QB Mark Sanchez, who provided quality depth at the position, setting the team record for completion percentage (64.1 pct.). Defensively, Philadelphia was led by LB Connor Barwin, who led the NFC with 14.5 sacks en route to his first-career Pro Bowl nod and second-team All-Pro honors. DE Fletcher Cox joined Barwin on the All-Pro team after continuing to develop into one of the league's most dis-

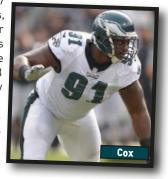


ruptive defensive linemen. The Eagles finished the season tied for second in the NFL with 49 sacks, while also notching 11 return touchdowns (four on defense, seven on special teams) the third-highest total in NFL history. The special teams unit made a large impact in 2014, with punt returner Darren Sproles earning second-team All-Pro and Pro Bowl honors after leading the league with a 13.0 punt return average and two PR touchdowns. Rookie K Cody Parkey broke the NFL's all-time

rookie scoring record with 150 points, while RB Chris Polk and WR Josh Huff each notched kickoff return scores of 100+ yards, becoming the first team to have two such returns by different players since the 1970 Green Bay Packers.

2015 — The Eagles struggled to find consistency during the 2015 season, finishing with a 7-9 record and missing the playoffs for the second-consecutive season. After spending the majority of three seasons in Philadelphia, head coach Chip Kelly was released from his

contract prior to the team's Week 17 contest against the New York Giants, and interim head coach Pat Shurmur led the team to a win in the team's season finale. Offensively in 2015, the Eagles were paced by the play of QB Sam Bradford, who was acquired by the team during the 2015 offseason as part of a trade with the St. Louis Rams. Bradford started 14 games for the Birds, setting team records in completions (346) and completion percentage (65.0%), while finishing



fourth in team history in passing yards (3,725). Bradford was supported by the emergence of two young pass catchers in WR Jordan Matthews and TE Zach Ertz. Matthews led the team in receptions (85), receiving

yards (997) and touchdown catches (eight), while finishing the season with the 10th-most receptions (152) in NFL history by a player in the first two seasons of his career. In his third year in Philadelphia, Ertz set career highs in both receptions (75) and receiving yards (853) and flourished at the end of season, recording 35 catches and 450 yards receiving over the final four weeks of the campaign. His 450 yards over the final four weeks of the season was the highest total in NFL history by a tight end from Weeks 14-17. On the offensive line, T Jason Peters earned his third-consecutive Pro Bowl nod and his eighth-career invitation to the annual all-star game. Defensively, DE Fletcher Cox cemented his place among the league's top defensive linemen, earning his first-career Pro Bowl honors and second-team AP All-Pro accolades after posting a career high in sacks (9.5) and tackles (104). S Malcolm Jenkins continued to provide stability in the team's secondary during his second season in Philadelphia, pacing the team with 120 tackles and 15 passes defensed, while finishing behind only Cox (16.5) in tackles for loss (13). Rookie LB Jordan Hicks made an impact in his first season in the league, recording 54 tackles, three fumble recoveries, two interceptions, one forced fumble and a sack in only eight games before suffering a season-ending pectoral injury in Week 9. RB Darren Sproles earned Pro Bowl honors as a return specialist for the second-straight year after leading the league in punt return yards (446) and punt return touchdowns (two), while finishing second in punt return average (11.7).

2016 — On January 18, 2016, Doug Pederson was named the new head coach of the Philadelphia Eagles. Prior to arriving in Philadelphia, Pederson spent the previous three seasons as the offensive coordinator for the Kansas City Chiefs. A 12-year NFL veteran, Pederson played quarterback for the Eagles in 1999 and worked on the team's coaching staff from 2009-2012. Later in the offseason, Eagles executive vice president of football operations Howie Roseman initiated a pair of trades that allowed the Eagles to move up from the 13th pick in the first round to the 2nd overall pick and select North Dakota State quarterback Carson Wentz. On September 3, QB Sam Bradford was traded to the Minnesota Vikings in exchange for a 2017 1st-round draft choice and a 2018 4th-round draft choice and Pederson named Wentz the opening-day

starter. Wentz went on to set a team and all-time NFL rookie record with 379 completions, while posting franchise rookie records in pass attempts (607), passing yards (3,782), passing touchdowns (16) and completion percentage (62.4%). He also produced the 4th-most passing yards (3,782) in single-season team history and NFL rookie history. With Wentz at the helm of the offense, the team got off



to a fast start, as the Eagles won their first three games and headed into their Week 4 bye with a 3-0 record. Following the bye, the Eagles dropped four of the next six games, with all four losses coming on the road. The team's two wins during that stretch came at home against the previously 5-0 Minnesota Vikings and the eventual NFC Champion Atlanta Falcons. Although the team struggled in the back half of the season, they closed out the year with back-to-back home wins against division rivals New York and Dallas. On the offensive side of the ball, TE Zach Ertz led the team in receptions (78), receiving yards (816) and receiving TDs (4). Ertz's 78 catches were the 2nd-most ever by an Eagles tight end. On defense, DT Fletcher Cox was named to his second career Pro Bowl, DE Brandon Graham earned second-team AP All-Pro honors and Jordan Hicks led all NFL LBs with a career-high 5 INTs. K Caleb Sturgis connected on the most FGs in single-season team history (35).



2017 — During the 2017 offseason, the Eagles front office made a number of key acquisitions to bolster the roster. The team utilized free agency to add veterans like LeGarrette Blount, Nick Foles, Alshon Jeffery, Chris Long, Patrick Robinson and Torrey Smith, while also executing trades for veteran defenders Ronald Darby and Tim Jernigan. The team later traded for running back Jay Ajayi just before the NFL trade deadline in October. As a result of these personnel decisions, Eagles Executive Vice President of Football Operations Howie Roseman was named the 2017 Pro Football Writers of America Executive of the Year. After splitting the first two games of the regular-season, the Eagles hosted the New York Giants at Lincoln Financial Field in Week 3. Rookie K Jake Elliott hit a franchise record 61-yard field goal as time expired to lift the Eagles to a 27-24 win over their division rivals and kick off a nine-game win streak. During that winning streak which established the Eagles as the best team in the NFC, Philadel-



phia won in dominating fashion at Lincoln Financial Field (five double-digit wins at home followed the victory over the Giants) and the team was bruising and physical in road victories at the Los Angeles Chargers, Carolina and Dallas. The Eagles overcame injuries along the way, losing the likes of LB Jordan Hicks, LT Jason Peters and RB Darren Sproles. A December 3rd loss to the Seattle Seahawks sent the 10-2 Eagles to Los Angeles to play the Rams. Late in the third

quarter, QB Carson Wentz limped to the sideline after throwing his NFL-leading and franchise-record 33rd touchdown pass of the season to WR Alshon Jeffery. It was later determined that Wentz had torn the anterior cruciate ligament in his left knee. Despite missing the final three games of the regular season, Wentz turned in a season for the ages, as the second-year signal caller was named second-team All-Pro by the *Associated Press* and earned his first career Pro Bowl nod as the NFC starting QB. Wentz also finished 3rd in MVP voting,

behind Tom Brady and Todd Gurley. Nick Foles helped Philadelphia close out the victory over the Rams to clinch Philadelphia's first NFC East title since 2013. One week later, Foles tossed four touchdown passes to beat the Giants on the road and secure a first-round by in the playoffs. A 19-10 victory over the Oakland Raiders on Christmas Night provided the Eagles with homefield advantage throughout the NFC Playoffs. The Eagles finished the regular



season with 13 wins, tying for the most in a single season in franchise history. On January 13th, the Eagles hosted the Atlanta Falcons in the first playoff game at Lincoln Financial Field since 2013. With the Eagles clinging to a 15-10 lead with just over 1 minute remaining in regulation, Atlanta set up for a fourth-and-goal play from the Philadelphia 2-yard line. Falcons QB Matt Ryan sprinted right and targeted WR Julio Jones in the end zone, but CB Jalen Mills leapt high in the air to defend the pass and the ball fell incomplete. Philadelphia ran out the remainder of the clock to advance to the NFC Championship Game against the Minnesota Vikings. On a picture-perfect January 21st evening at Lincoln Financial Field, the Eagles put together a masterpiece to blow away the Vikings. A defense that peaked down the stretch of the regular season gave up a first-possession touchdown to the Vikings and then scored on an INT return for a touchdown a few minutes later. It was a dominating performance by the defense that featured two takeaways and three stops in the red zone. Meanwhile, Philadelphia's offense rolled up 456 total net yards, including 352 yards and three touchdown passes from Foles. After falling behind 7-0, the Eagles scored 38 straight points to defeat the Vikings 38-7 and advance to Super Bowl LII in Minneapolis. The Eagles met a familiar Super Bowl foe in Minnesota, as Super Bowl LII pitted Philadelphia against the New England Patriots in a rematch of the team's last Super Bowl appearance: a 21-24 loss to the Patriots in 2004. In Super Bowl LII, offense ruled the night and records were set, including the most combined yards in any NFL game (1,151) and the most combined passing yards (874) in NFL postseason history. Philadelphia found the end zone first when Foles connected with Jeffery on a 34-yard touchdown pass to take a 9-3 lead. Former Patriots RB LeGarrette Blount rumbled for a 21-yard touchdown in the second quarter to give Philadelphia a 15-3 advantage, but New England responded to bring the score to 15-12 with just over two minutes remaining in the first half. A 55-yard pass from Foles to rookie RB Corey Clement moved the Eagles offense inside the Patriots 10-yard line and set the stage for one of the most memorable moments in Philadelphia sports history. Following the big play to Clement, Philadelphia reached the Patriots 1-yard line and executed the now-famous "Philly Special." On fourth-and-goal, Head Coach Doug Pederson dialed up a stunner: the direct snap went to Clement, who flipped the ball to TE Trey Burton, who rolled right and tossed a pass to a wide-open Foles, who had leaked out, uncovered, into the right flat. Foles caught the pass for a touchdown that boosted Philadelphia's lead to 22-12 at the half. The score marked the first touchdown catch by a quar-

terback in a Super Bowl. New England opened the second-half scoring with a touchdown pass to TE Rob Gronkowski, but Foles responded by hitting Clement in the back of the end zone for a 22-yard score. New England fought back and eventually took a 33-32 lead with less than 10 minutes remaining in the fourth quarter. However, true to its



2017 form, Philadelphia showed its resilency, as Foles and the offense orchestrated a 14-play, 75-yard scoring drive that ended when TE Zach Ertz stretched the ball over the goal line on an 11-yard reception to help the Eagles re-take the lead at 38-33. With just over two minutes left in the game, Brady took the field in hopes of leading New England to its second-straight come-from-behind Super Bowl victory, but the Philadelphia defense had other plans. On second down, DE Brandon Graham delivered the final blow of the game when he reached Brady and punched the ball loose. Rookie DE Derek Barnett recovered the fumble and Elliott kicked a 46-yard field goal with 1:10 left on the clock to give the Eagles a 41-33 lead. The kick proved to be the game's final points, as Brady's last-ditch hail mary hit the ground in the end zone and the clock struck zero. Green, white and silver confetti fell from the rafters at U.S. Bank Stadium in Minneapolis, fans packed the streets

in Philadelphia and Eagles fans around the world rejoiced. The 2017 Eagles had captured the first Super Bowl title in franchise history and their first NFL Championship since 1960. Pederson became the eighth head coach in NFL history to win the Super Bowl in his first two seasons as a head coach and the seventh to win the Super Bowl in his first



playoff run. Pederson became just the fourth head coach in NFL history to lead his team to a Super Bowl title following a sub-.500 record the previous season, joining Bill Walsh (1981 49ers), Dick Vermeil (1999 Rams) and Bill Belichick (2001 Patriots).



2018 — The Phildelphia Eagles began their 2017 Super Bowl title

defense with a home game against the Atlanta Falcons in the NFL's annual Thursday Night Kickoff game. The Eagles picked up where they left off in 2017 by defeating the Falcons 15-10. After missing the first two games of the season due to a knee injury sustained in 2017, starting QB Carson Wentz returned to the field in Week 3 and went on to set new



single-season career highs in completion percentage (69.6) and QB rating (102.2), while throwing for 3,074 yards and 21 TDs on 401 attempts. Philadelphia struggled to find rhythm and consistency early in the year and entered its bye week at 4-4 following a win over the Jacksonville Jaguars in London in Week 8. Following the team's Week 9 bye, consecutive losses to the Cowboys and Saints dropped the Eagles to 4-6. However the team responded with back-to-back NFC East wins against the Giants and the Redskins to enter the last quarter of the season at 6-6. The Eagles traveled to Dallas in Week 14 with first place in the NFC East on the line, but Philadelphia was dealt two major blows as they suffered a 23-29 overtime loss to the Cowboys and later learned that Wentz would be forced out of the lineup due to a back injury. Backup quarterback Nick Foles took over the following week as the Eagles headed west to face the 11-2 Los Angeles Rams. The Rams entered the contest as the No. 3 scoring offense in the NFL, averaging 32.7 points per game, but the Eagles defense managed to hold them to just 23 points. The Eagles offense cashed in with three rushing touchdowns and three field goals to upset Los Angeles 30-23. Philadelphia returned home in Week 16 to take on the playoff-bound Houston Texans. Foles turned in a record-breaking performance in front of the home fans as he threw for four touchdowns and a franchise-record 471 passing yards, while engineering a game-winning drive that saw kicker Jake Elliott boot a 35-yard field goal as time expired to give Philadelphia a 32-30 win. The victory over the Texans kept the Eagles' playoff hopes alive heading into Week 17 and gave them an outside shot at the final Wild Card spot in the NFC. This scenario required Philadelphia to beat divison-rival Washington on the road and also have the Chicago Bears defeat the Minnesota Vikings. The Eagles handled business in Washington, shutting out the Redskins 24-0. The team returned to the visiting locker room at FedExField to find the Bears ahead of the



Vikings in the fourth quarter. Chicago went on to defeat the Vikings 24-10 and despite a rollercoaster of a regular season, Philadelphia won five of its last six regular-season games to earn a spot in the 2018 playoffs. The Eagles traveled to face the No. 3 seeded Chicago Bears in the Wild Card Round and narrowly defeated the Bears 16-15. With time running out in regulation, Foles engineered a 12-play, 60-yard game-winning touchdown drive that was capped by a 2-yard

touchdown pass to WR Golden Tate with just 56 seconds remaining in the game. While the touchdown gave the Eagles the lead, the game was not in hand until Bears kicker Cody Parkey clanked what would have been the game-winning field goal off the left upright and the crossbar. The ball crashed to the ground in the end zone and the Eagles kneeled out the clock to advance to the Divisional Round and set up a rematch with the No. 1 seeded New Orleans Saints. The matchup sent Philadelphia back to New Orleans, where it had previously suffered a 48-7 loss in Week 11. The Eagles proved that they were a different team this

time around and jumped out to a 14-0 lead early in the first quarter. However, Philadelphia struggled to move the ball for the remainder of the contest and ultimately fell to the Saints 14-20. The 2018 season featured a number of impressive individual performances and five Eagles earned spots in the Pro Bowl: G Brandon Brooks, DT Fletcher Cox, TE Zach Ertz, S Malcolm Jenkins and T Lane Johnson. Ertz set a single-season NFL record for receptions by a TE (116), surpassing the previous mark of 110 set by Jason Witten in 2012. Ertz's 116 receptions also set a new Eagles' single-season record and ranked 2nd in the NFL in 2018, trailing only Saints WR Michael Thomas (125). Cox led the team with a career-high 10.5 sacks, marking the most sacks by an Eagles DT since Andy Harmon in 1995 (11.0). Wentz ranked 3rd in the NFL with a team-record 69.6 (279-of-401) com-

pletion percentage, trailing only Saints QB Drew Brees (74.4%) and Vikings QB Kirk Cousins (70.1%) (min. 400 attempts). Wentz also registered a career-high 102.2 passer rating. In addition to the team's five Pro Bowlers, Cox and C Jason Kelce were



named first-team All-Pro by the Associated Press.

EAGLES AUTISM CHALLENGE



\$6,063,233 raised in first two years





25,301

total donors

3,645

total participants

\$3,512,010

raised in 2019

www.EaglesAutismChallenge.org

The Centers for Disease Control and Prevention estimates that one in 59 people under the age of 21 living in the United States are on the autism spectrum. Autism has become one of the fastest-growing developmental disorders in the country, yet it has historically been underfunded, misunderstood and underresearched.

Championed by Eagles Chairman and CEO Jeffrey Lurie, the Eagles Autism Challenge sets out to drive scientific breakthroughs and establish Philadelphia as a major center for autism research and care. One hundred percent of the participant-raised funds from the team's signature cycling and 5K run/walk event is directed to the groundbreaking research being conducted at leading Philadelphia institutions.

By providing critical resources, supporting scientific discoveries and helping to position Philadelphia as a base for autism research and care, the Eagles Autism Challenge is creating a major shift from awareness to action.

Led by Jeffrey Lurie, head coach Doug Pederson, players, coaches, alumni, Eagles fans and autism supporters, the second annual Eagles Autism Challenge raised more than \$3.5 million. A total of 3,645 participants came out to bike, run and walk on Saturday, May 19 at Lincoln Financial Field, while a remarkable 25,301 donors supported their fundraising efforts.

In partnership with the founding beneficiaries - Children's Hospital of Philadelphia, Drexel University, and Thomas Jefferson University and Jefferson Health - along with Philadelphia institutions specializing in autism research, the Eagles are bringing fresh ways of thinking to the field. Thanks to the \$2.5 million raised in 2018, a total of eight research projects have received grant funding for exploratory work in the field of autism. What we learn will be shared both nationally and globally so that we can continue to transform lives and advance autism research.







EAGLES CHARITABLE FOUNDATION











Founded in 1995, Eagles Charitable Foundation (ECF) is a 501(c) (3) public charity committed to improving the health outcomes for youth in the Greater Philadelphia area.

ECF leverages the star power of the Philadelphia Eagles and uses its unique platform to focus on two specific areas of need in the community: providing vital eye care for underserved youth and investing key resources into autism research and services.

In order to have this monumental impact on the community, public and individual donors are called upon to lend a helping hand. The Eagles, corporations, foundations and kindhearted individuals have all played an integral role in supporting the more than one million children in the tri-state region that ECF has assisted since its inception.





The Eagles Glasses Lab travels in tandem with the Eagles Eye Mobile and makes glasses for students on-site. It only takes a few minutes to make a pair of glasses. Students walk away with their world transformed right before their eyes.

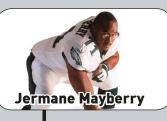


By working collaboratively with the Eagles and the team's corporate partners, in addition to strong donor support and a variety of fundraising efforts, ECF is contributing to groundbreaking discoveries in the field of autism.



Give Kids Sight Day provides free vision screenings and eyeglasses to uninsured and underinsured children in the surrounding region. ECF and partnering organizations typically treat more than 1,000 children on this single day of free vision care.

EAGLES EYE MOBILE



Travels to a different school each day to make free comprehensive vision care accessible to local youth. Each child receives an eye exam and, if needed, prescription glasses are made on the spot by an optician in the accompanying Eagles Glasses Lab.

95,117+
Number of children provided with vision care (since 1995)

Co-founder & Pro Bowl guard



61,675+
Number of eyeglasses provided (since 1995)

EAGLES IN THE COMMUNITY



As proud Philadelphians who take their responsibility to the community seriously, the Eagles believe there is no offseason to good citizenship.

Since Jeffrey Lurie became owner in 1994, the Eagles have generously contributed more than \$25 million in charitable giving to organizations and neighborhoods throughout the Greater Philadelphia region. Under Lurie's direct leadership and guidance, the Eagles continue to strengthen and support these organizations through joint effort partnerships, all based on the belief that strong non-profits build strong communities.

The Eagles host a variety of events and campaigns that aim to inspire, motivate and educate. As a professional football team, the Eagles have a unique platform to reach the community and have long-lasting effects.

The team takes great pride in serving the fans, local non-profits and the region at large, because to the Eagles, making the Delaware Valley proud is just as important off the field as it is on it.



SOARING TO NEW HEIGHTS IN THE DELAWARE VALLEY

Eagles Care





The Eagles Care initiative connects the team with local charitable organizations and works to strengthen each partner's impact in the community. At the end of the season, each non-profit group becomes an extension of the Eagles Care family where they continue to work closely with the team on community outreach events, while utilizing their newfound strengths to assist future Eagles Care partners.









2013 Eagles Care Partners









Community Mondays



Eagles players use their day off during the season to positively impact the region by visiting local children's hospitals, elementary schools, retirement and environmental centers, food pantries and more.

Eagles Social Justice Fund



The Eagles Social Justice Fund provides grants to organizations that work to reduce barriers to equal opportunity, with a specific focus on education, community and police relations, improving the criminal justice system, and other key societal initiatives.



The Eagles work with community groups to ensure that the game of football is being taught properly and that it continues to grow at the youth level. These partnerships outfit football programs with new equipment, create experiences and inspire young athletes.

Eagles Care Summit



Strong non-profits build strong communities. The annual Eagles Care Summit brings together representatives from nearly 100 charitable organizations across the Greater Philadelphia region for a day of networking and capacity building.

Playground Build



The entire Eagles organization teams up with a local elementary school and helps revitalize its playground. What was once a barren school yard transforms into a beautiful new space for play and recreation through this initiative

NFL PLAY 60



Through the NFL PLAY 60 program, the Eagles work to inspire and encourage our next generation of children to adopt a healthy lifestyle by getting the recommended 60 minutes of daily exercise at home and in the classroom.

FAN EXPERIENCES



"You are a huge part of our Eagles family!"

-- Chairman and CEO Jeffrey Lurie to the millions of Eagles fans at the Parade of Champions on February 8, 2018.

The connection between the team and Eagles fans around the world has always been a special bond. As a result of the relentless passion and fan support that is on full display throughout the year, the Eagles make it a priority to offer unique experiences that engage the fanbase and create lifelong memories.

Annual events like Junior Pro Day, Junior Cheer Clinic, Football Festival for Women, Training Camp open practices and the Fantasy Draft Party, among others, have allowed fans to connect with their favorite team, players and franchise legends. Many of these programs have even developed into family traditions for some, bringing together loved ones from all over the country.

There is an Eagles experience for everyone, from the most veteran fan to the youngest.












GO GREEN PROGRAM











The Eagles believe the path to sustainability is a journey, not a destination. With the opening of Lincoln Financial Field in 2003, the team's road to becoming an eco-friendly operation began.

What started with a blue recycling bin under each employee's desk has grown into a company-wide sustainability program that is reducing the organization's overall impact on the environment in a financially-responsible manner.

With the help of partners and fans, the Eagles have been able to develop a multi-year curriculum and action plan that incorporates green energy production, recycling, composting, energy efficiency and reforestation, among other ventures.

The Eagles, who wear the color "green" with pride, are committed to serving as environmental stewards for a community that gives so much to them throughout the year.

"SUSTAINABLE" SUCCESS



In December 2018, Lincoln Financial Field was awarded LEED Gold certification by the U.S. Green Building Council (USGBC) for implementing practical and measurable strategies and solutions aimed at achieving high performance

in sustainable site development, water savings, energy effciency, materials selection and indoor environmental quality.

The Eagles are the first professional sports team in the world to have received the prestigious ISO 20121 Event Sustainability Management System certification.

ISO 20121 is an international standard designed to help organizations involved in the events and hospitality industries integrate sustainability into management practices and processes.

GO GREEN PARTNERS











DID YOU KNOW?



The Eagles became the first team in the famed South Philadelphia sports complex to switch from plastic straws to an eco-friendly alternative made from 100% renewable resources.

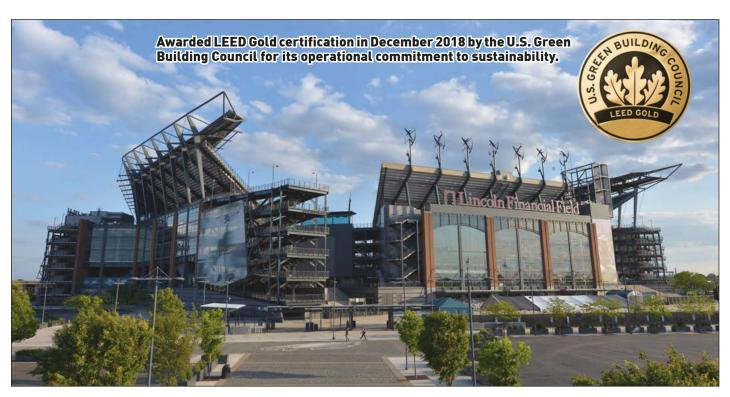


SUSTAINABILITY & ENVIRONMENTAL BIRDSEED

- 10,456 solar panels have positioned Lincoln Financial Field as one of the greenest major sports facilities in the world
- Through the team's energy-from-waste program, the Eagles divert more than 99% of their waste from landfills
- The installation of water filtration fountains at the team's facilities has saved more than 174,000 water bottles since 2015
- With the help of The Conservation Fund, the Eagles offset 100% of all team travel through the "Go Zero" program
- The team supports reforestation efforts by planting trees in various cities, including the "Eagles Forest" in Bensalem, PA
- Bike Share program equips team employees with bicycles for convenient transportation from the practice facility to the stadium
- Cups and flatware are created from bio-plastics which biodegrade in just 45 days
- To conserve energy, lower-wattage light bulbs and automatic sensors/timers have been installed in team facilities
- Two onsite bio-digesters help decompose pre-consumer food waste to eliminate the need for landfill disposal

LINCOLN FINANCIAL FIELD





Home to the Super Bowl LII Champion Philadelphia Eagles, Lincoln Financial Field is a prime destination for world-class entertainment that offers a high-quality experience to fans in a safe, clean and friendly environment.

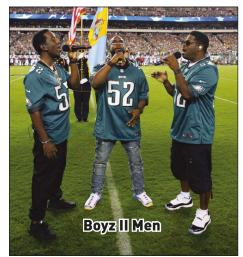
In addition to 10 Eagles home games each season, Lincoln Financial Field has become famous for showcasing high-profile sporting events and unique experiences throughout the year.

Since opening in August 2003, Lincoln Financial Field has hosted 34 star-studded concerts, in addition to welcoming some of the world's most distinguished soccer clubs and serving as the home to Temple University football and the historic Army-Navy game. The stadium has also hosted multiple NCAA Lacrosse Championships and many other marquee events.

A state-of-the-art facility located in the heart of Philadelphia, Lincoln Financial Field has become one of the world's most admired stadiums for sports and entertainment due to its commitment to the fan experience.

BY THE NUMBERS

Broke Ground	May /, 2001
Opened	August 3, 2003
Revitalized	Feb. '12 - Aug. '14
Capacity	69,696
Executive Suites	172
Concessions	62
HD Televisions	1,185
Wi-Fi Connections	45,000
North End Zone HD Video Board	5,184 square feet
South End Zone HD Video Board	4,320 square feet
Concerts	34
Soccer Matches	25
Home Record (Regular Season + Playoffs)	82-55 (.599)
Twitter	@LFFStadium







LINCOLN FINANCIAL FIELD



HOME TO THE SUPER BOWL LII CHAMPION PHILADELPHIA EAGLES







WORLD TOURS & CONCERTS

July 23, 2019: The
September 27, 2018: Ed
July 30, 2018: Jay
July 14, 2018: Tay
July 13, 2018: Ker
June 9, 2018: Ker
June 18, 2017: U2
May 12, 2017: Met
September 29, 2016: Bey
August 6, 2016: Gur
July 14, 2016: Gur
June 25, 2016: Ker
June 25, 2016: Ker
June 25, 2016: Ker
June 30, 2015: Ker
June 13, 2015: Tay
August 30, 2015: Tay
August 15, 2014: Luk
August 15, 2014: One
August 14, 2014: One
August 15, 2014: Created and the series
July 19, 2013: Tay
July 19, 2013: Tay
June 8, 2013: Ker
August 6, 2011: Tay
June 16, 2012: Ker
August 6, 2011: Tay
June 18, 2011: Ker
June 27, 2009: Ker
July 19, 2008: Ker
June 23, 2007: Ker
August 11, 2003: Bru
August 9, 2003: Bru

August 9, 2003: August 8, 2003:

The Rolling Stones Ed Sheeran Jay-Z & Beyoncé Taylor Swift Taylor Swift Kenny Chesney Metallica Beyoncé Coldplay Guns N' Roses Kenny Chesney Beyoncé One Direction **Kevin Hart** Kenny Chesney Taylor Swift Taylor Swift Luke Bryan One Direction **One Direction Taylor Swift** Taylor Swift Kenny Chesney Kenny Chesney Taylor Swift **Kenny Chesney Kenny Chesney** Kenny Chesney Kenny Chesney Bruce Springsteen **Bruce Springsteen**


Bruce Springsteen









THE ARMY-NAVY GAME



ARMY-NAVY HISTORY (LFF)





Navy, 34-6


December 6, 2003:

LINCOLN FINANCIAL FIELD



NATIONAL & INTERNATIONAL SOCCER MATCHES





• June 30, 2019:

• July 25, 2018: • July 19, 2017:

June 14, 2016:June 11, 2016:

• June 9, 2016:

July 26, 2015:

• August 2, 2014: August 11, 2012:

August 10, 2011: July 23, 2011:

May 29, 2010:

May 15, 2010:

April 10, 2010: July 18, 2009:

September 13, 2008:

November 6, 2004:

August 2, 2004: July 28, 2004:

September 25, 2003:

September 20, 2003:

August 3, 2003:

USA vs. Curacao (Gold Cup) Jamaica vs. Panama (Gold Cup) Bayern Munich vs. Juventus USA vs. El Salvador (Gold Cup) Costa Rica vs. Panama (Gold Cup) Chile vs. Panama (Copa America) USA vs. Paraguay (Copa America) Uruguay vs. Venezuela (Copa America) CONCACAF Gold Cup Final

Mexico vs. Jamaica A.S. Roma vs. Inter Milan Real Madrid vs. Celtic USA vs. Mexico (men)

Philadelphia Union vs. Real Madrid

USA vs. Turkey (men)

Philadelphia Union vs. FC Dallas Philadelphia Union vs. DC United USA vs. Panama (Gold Cup)

Canada vs. Honduras (Gold Cup) USA vs. Ireland (women) USA vs. Denmark (women)

A.C. Milan vs. Chelsea

Manchester United vs. Glasgow Celtic

Women's World Cup Women's World Cup

Manchester United vs. FC Barcelona





STADIUM ENTERTAINMENT & FAN ENGAGEMENT









PAVING THE ROAD TO VICTORY!

In May 2016, the "Eagles FanWalk" was constructed outside of the Northeast entrance gate at Lincoln Financial Field. This honorary walkway, which showcases the passion that fans have for the Eagles and their families, features more than 3,800 personally engraved pavers that line the way for guests entering the stadium. The "Eagles FanWalk" ensures that each member engraved across the pathway will have a special place in Eagles history.

