



2017-18
NEW YORK KNICKS
MEDIA GUIDE

**NEW YORK
FOREVER**



PRESENTED BY
CHASE



Table of Contents

Table of Contents

Front Office & Coaching Staff	pages
The Madison Square Garden Company.....	4-5
Team Directory.....	6-7
James L. Dolan.....	8
David O'Connor.....	9
Steve Mills.....	10
Scott Perry.....	11
Jeff Hornacek.....	12-13
Kurt Rambis.....	14
Howard Eisley.....	15
Corey Gaines.....	16
Jerry Sichting.....	17
Basketball Operations.....	18
Dr. Lisa Callahan.....	19
Dr. Answorth Allen.....	19
Erwin Valencia.....	19
Roger Hinds.....	20
Anthony Goenaga.....	20
Mubarak Malik.....	21
Erika Whitman.....	21
Shimon Ishikawa.....	21
Allan Houston.....	22
Westchester Knicks.....	23
John Starks.....	24
Larry Johnson.....	25
The Team Behind The Team.....	26-31
The Garden of Dreams Foundation.....	32-33
Knicks In The Community.....	34-35
The Players	pages
Ron Baker.....	38-39
Michael Beasley.....	40-41
Damyeon Dotson.....	42
Tim Hardaway Jr.....	43-44
Willy Hernangomez.....	45-46
Jarrett Jack.....	47
Enes Kanter.....	48
Mindaugas Kuzminskas.....	49-50
Courtney Lee.....	51-53
Doug McDermott.....	54
Joakim Noah.....	55-58
Frank Ntilikina.....	59-60
Kyle O'Quinn.....	61-63
Kristaps Porzingis.....	64-66
Ramon Sessions.....	67-68
Lance Thomas.....	69-71
Jamel Artis.....	72
Nigel Hayes.....	72
Luke Komet.....	73
Xavier Rathan-Mayes.....	73
2016-17 Season In Review	pages
Season In Review.....	76-77
Final Statistics.....	78
Won-Lost Breakdown.....	78
Highlights.....	79-85
Game-By-Game.....	85-87
Individual High Games.....	88
Individual Highs.....	89
Knicks Team Highs & Lows.....	90
Opponents Team Highs & Lows.....	90
Record When.....	91
Individual Miscellaneous Statistics.....	92
Home Attendance.....	93
Team & Individual Superlatives.....	94-95
Chronology of Team Changes.....	96-97
The NBA	pages
National Basketball Association/G-League.....	100
2016-17 Final Standings.....	101
NBA Officials.....	101
2017 NBA Playoffs.....	102
2016-17 Award Winners.....	103
2016-17 Individual Leaders.....	104
2017 NBA Draft.....	105
Team-By-Team Directories.....	106-134
NBA Court Dimensions.....	135

History	pages
Front Office & Coaching Staff.....	138
Coaching Records.....	139
Year-By-Year Record.....	140
Win-Loss Breakdown.....	141
Year-By-Year Versus Opponents.....	142-143
Team Offensive Statistics.....	144
Team Defensive Statistics.....	145
Franchise Scoring.....	146
Franchise Leaders.....	147
Yearly Statistical Leaders.....	148
Top Seasonal Marks.....	149
Triple-Doubles.....	149
Four-Point Plays.....	149
The 40-Point Club.....	150
Single-Game Bests.....	150-151
Top Individual Performances Off The Bench.....	151
All-Time Individual Highs - Knicks.....	152
All-Time Individual Highs - Opponents.....	153
All-Time Individual Records at Present MSG.....	154
Rookie Records.....	155
Youngest/Oldest Players.....	155
Manpower Games Missed Due To Injury.....	156
Number of Players Used.....	156
Different Starting Lineups.....	156
Ten-Day Contracts.....	156
NBA Development League Assignments.....	156
NBA Development League Call-Ups.....	156
Highest-Lowest Scoring Games.....	157
Highest/Lowest Combined Scoring Games.....	157
Scoring Margins.....	157
Team Highs & Lows.....	158
Team Highs & Lows at Present MSG.....	159
Individual Players Streaks.....	160
Comebacks & Leads Lost.....	160
Team Streaks.....	161
Postponed Games/Relocated Games.....	162
NBA Expansion & Dispersal Drafts.....	162
Multiple Overtime Games.....	162
Games Played Outside U.S. & Canada.....	163
Foreign-Born Players.....	163
Famous Firsts & Lasts.....	164
Naismith Memorial Basketball Hall of Fame.....	165
NBA Draft History - Top Five Picks.....	166-67
Numerical Roster.....	168-169
Award Winners.....	170-171
Legends Night.....	172
Dick McGuire Legacy Award.....	173
NBA All-Star Game Participants.....	174
All-Star Weekend Participants.....	175
Olympic Team Participants.....	175
All-Time Roster	pages
Career Records of the all-time Knicks.....	176-279
The Playoffs	pages
Championship Teams.....	282
NBA Finals Teams.....	283
Knicks Year-By-Year Playoff Results.....	284-287
Coaching Records.....	287
Playoff Offensive/Defensive Team Statistics.....	288
Playoff Franchise Leaders.....	289
Playoff Versus Opponents.....	289
Playoff Series' Highs.....	290
Single-Game Playoff Bests.....	291
All-Time Playoff Individual Highs.....	292
Triple-Doubles.....	293
Four-Point Plays.....	293
Comebacks.....	293
All-Time Playoff Team Highs.....	294
High/Low Scoring Games.....	295
High/Low Combined Scoring.....	295
Scoring Margins.....	295
Game Sevens.....	295

The Fourth Estate	pages
Media Information.....	298-299
Public Relations Department.....	300-301
MSG Network.....	302-303
Radio History.....	304
Television History.....	305

The World's Most Famous Arena	pages
Madison Square Garden.....	308-311
All-Time Garden Attendance Information.....	312
MSG Training Center.....	313
Knicks City Dancers.....	314-315
New York Liberty.....	316
Seating Diagram.....	317
Faces In The Crowd.....	318-319
Index.....	320

Front Office

Front Office

IN MEMORIAM



JOHN ANDARIESE
AUG. 19, 1938 - MAR. 13, 2017



JERRY BIRD
FEB. 2, 1935 - JUL. 16, 2017



DONALD "GENE" CONLEY
NOV. 10, 1930 - JUL. 4, 2017



DARRALL IMHOFF
OCT. 11, 1938 - JUN. 30, 2017



BEN JOBE
MAR. 1, 1933 - MAR. 10, 2017



LLOYD SANDSTROM
MAR. 26, 1928 - JUN. 13, 2017



KEN SEARS
AUG. 17, 1933 - APR. 23, 2017



DAVE STALLWORTH
DEC. 20, 1941 - MAR. 15, 2017



SOLLY WALKER
APR. 9, 1932 - APR. 28, 2017



BOB WOLFF
NOV. 29, 1920 - JUL. 15, 2017

RICHARD BUCKELEW
OCT. 16, 1935 - FEB. 24, 2017

HAROLD "HAL" CHILDS
MAR. 14, 1933 - MAY 21, 2017

MICHAEL GOLDBERG
MAR. 16, 1943 - JAN. 20, 2017

JESSE KERSEY
JAN. 12, 1941 - APR. 22, 2017

KATIE MISAKA
SEP. 7, 1928 - SEP. 23, 2017

KARL REED
JUL. 7, 1963 - MAR. 1, 2017

ROBERT ROSEN
OCT. 24, 1932 - APR. 21, 2017

CRAIG SAGER
JUN. 29, 1951 - DEC. 15, 2016

BILL WEBB
JAN. 6, 1947 - MAR. 7, 2017



Executive Editor:
Jonathan Supranowitz

Associate Editors:
Dennis D'Agostino, Gregg Schwartz,
Derek Lapinski, & Shakeemah Simmons

Design Director & Production Manager:
Jahaun Umar

Special thanks to:

George Kalinsky, Rebecca Taylor, Carly Boyle,
Zack Lane & Taylor Wilder

Nathaniel S. Butler, Kevin Wright,
& Steven Freeman, NBA Photos

Chris Thorn and Santo Labombarda,
Elias Sports Bureau

About The Madison Square Garden Company

As a world leader in live sports and entertainment, The Madison Square Garden Company (MSG) sets a global standard for excellence in live experiences and forges deep and enduring connections with diverse and passionate audiences that span generations.

Stemming from a legendary venue widely known as “The World’s Most Famous Arena,” today MSG includes an unparalleled mix of renowned venues that span four of the nation’s largest entertainment markets. Individually, these venues are each premier showplaces, with a loyal following of fans, performers and events. Taken together, they represent an unmatched collection of venues that serve as extraordinary settings for unforgettable and defining moments. These venues are: New York’s Madison Square Garden, The Theater at Madison Square Garden, Radio City Music Hall and Beacon Theatre; the Forum in Inglewood, California; The Chicago Theatre; and the Wang Theatre in Boston.

MSG also includes some of the most recognized brands in professional sports. With original franchises from the NBA, NHL and WNBA, MSG’s devoted and knowledgeable fans have a personal, passionate and generational relationship with its teams. These franchises are: the New York Knicks, the New York Rangers and the New York Liberty, along with two development league teams – the Westchester Knicks and the Hartford Wolf Pack. Another MSG sports property is Counter Logic Gaming, a leading North American esports organization with championship teams, including one of the original and most successful teams in the extremely popular game, League of Legends.

MSG also features a unique portfolio of entertainment brands that includes the Radio City Rockettes, the legendary New York dance company known for their rich history, unrivaled talent, precision and athleticism. This beloved group serves as the star of MSG’s Christmas Spectacular at Radio City Music Hall, which, for more than 80 years, has been a cherished holiday tradition for generations of families. MSG’s other entertainment offerings include Boston Calling Events, which produces outdoor music festivals, including New England’s premier Boston Calling Music Festival, and TAO Group, a world-class hospitality group with globally-recognized entertainment dining and nightlife brands: Tao, Marquee, Lavo, Avenue, The Stanton Social, Beauty & Essex and Vandal.

In addition to its exclusive sports and entertainment content, MSG promotes, produces and/or presents a range of other outstanding live entertainment and sports experiences in its venues. This includes a broad array of concerts, family shows and special events, perennially featuring some of the biggest names in music and entertainment. MSG also creates lasting memories for sports fans through eminent sporting events such as professional boxing, college basketball, professional bull riding, mixed martial arts, esports and tennis.

In 2006, MSG established the Garden of Dreams Foundation, to use its extraordinary assets to make dreams come true for kids facing obstacles. Since that time, working with MSG and 28 external partner organizations, including hospitals, wish organizations and community-based organizations, the Foundation has impacted more than 325,000 children and their families. Garden of Dreams conducts hundreds of unforgettable events and programs a year, including large-scale events such as the Garden of Dreams Talent Show at Radio City Music Hall and once-in-a-lifetime in-game experiences, as well as celebrations that bring the excitement of MSG to children where they live and play. Through its Giving program, the Foundation also provides significant financial resources for scholarships and tangible community projects that make a real and lasting difference in children’s lives.



**THE
MADISON SQUARE GARDEN
COMPANY**

Team Directory

Madison Square Garden.....Two Pennsylvania Plaza
New York, NY 10121

Madison Square Garden
Training Center.....711 Old Saw Mill River Road
Tarrytown, NY 10591

Business.....(212) 465-6000

Ticket Information.....(877) NYK-DUNK

Team Executive Management

Executive Chairman,
The Madison Square Garden Company &
NBA Governor.....James L. Dolan
President & Chief Executive Officer,
The Madison Square Garden Company.....David O'Connor
President, New York Knicks & NBA Alternate Governor.....Steve Mills
Executive Vice President, MSG Sports.....Jordan Solomon
Senior Vice President, Business Operations.....Kristin Bernert
Senior Vice President, Creative Director.....Alonso Davila
Senior Vice President, Legal & Business Affairs,
Team & Sports Operations.....Jamaal Lesane
Senior Vice President, Legal & Business Affairs,
Sports Operations.....John Master
Senior Vice President, Finance – Teams.....Jeanine McGrogy
Senior Vice President, Integrated Media Planning.....Randy McKelvey
Senior Vice President, Sports Team Operations.....Mark Piazza
Deputy General Counsel & Senior Vice President, Legal & Business Affairs,
Team Operations.....Marc Schoenfeld

Madison Square Garden Executive Management

Vice Chairman.....Gregg Seibert
Executive Vice President, Venue Management.....Hank Abate
Executive Vice President,
Ticketing, Suites, & Hospitality.....John Abbamondi
Executive Vice President, General Counsel & Secretary....Lawrence Buri
Executive Vice President & Chief Financial Officer.....Donna Coleman
Chief Operating Officer.....Rob Comstock
Chief Executive Officer, MSG Ventures.....David Dibble
Executive Vice President, Marquee Events & Operations.....Joel Fisher
Executive Vice President & Chief Administrative Officer.....Sandy Kapell
Executive Vice President,
Corporate Development & Strategy.....Andrew Lustgarten
Chief Information Officer.....David Michael
Executive Vice President, Chief Marketing Officer.....Sharon Otterman
Executive Vice President, MSG Live.....Darren Pfeffer
Executive Vice President, Marketing Partnerships.....Ron Skotarczak
Executive Vice President & Chief Communications Officer,
Chairman, Garden of Dreams Foundation.....Barry Watkins

Basketball Staff

Head Coach.....Jeff Hornacek
Associate Head Coach.....Kurt Rambis
Assistant Coaches.....Howard Eisleys, Corey Gaines, Jerry Sighting
Player Development Coach.....Dave Bliss
Advance Scouts.....Matt Harding, Scott Simpson
Director, Video & Coaching Operations.....Patrick Licursi
Player Development/Assistant Video Coordinator.....Steve Senior
Assistant Video Coordinator.....Ross Geiger
Equipment Manager.....Mike Martinez

Basketball Operations

General Manager.....Scott Perry
Assistant General Manager.....Gerald Madkins
VP, Player Development & G League Operations.....Craig Robinson
General Manager, Westchester Knicks.....Allan Houston
Vice President, Basketball Operations.....Jamie Mathews
Director, Basketball Strategy.....Michael Arcieri
Director, Sports Technology.....Richard Dry
Director, Player Personnel.....Harold Ellis
Director, Security.....Todd Jackson
Director, Scouting & Administration.....Kristian Petesic
Director, Scouting - Central.....Walker D. Russell
Director, Scouting & Analytics.....Mike Smith
Director, International Scouting.....Kevin Wilson
Scouts.....Fred Cofield, Clarence Gaines Jr., Makhtar Ndiaye
Manager, Player Relations.....Rebecca Alvy
Manager, Basketball Operations.....Brett Fuller
Database Analyst.....Zain Jafri
Basketball Operations Analyst.....Warren Spencer
Consultant.....Mark Warkentin
Executive Administrative Assistant.....Dianela Correia
Senior Administrative Assistant.....Rachel Babbitt
Associate Network Engineer.....Annie Calderon
Executive Chauffeur/Protection.....Charlie Duffy

Sports Team Operations

Vice President, Sports Team Operations.....Jason Vogel
Director, MSG Sports Travel.....Sharon Toledo
Director, Sports Team Operations.....Brian Wendth
Manager, Sports Team Operations.....Caroline Notaro
Coordinator, Sports Team Operations.....Mary Clare Condon

Building Operations

Vice President, Building Operations,
MSG Training Center.....Miguel Vazquez
Event Supervisor, MSG Training Center.....Kevin Deegan
Manager, Building Operations, MSG Training Center.....Steven Kaminski
Coordinator, Building Operations, MSG Training Center... Jennifer LaGrippio

Medical Staff

Chief Medical Officer and
Senior Vice President of Player Care, MSG Sports.....Dr. Lisa Callahan
Team Orthopedist.....Dr. Answorth Allen
Director, Training & Conditioning.....Erwin Benedict Valencia
Head Athletic Trainer.....Roger Hinds
Associate Athletic Trainer.....Anthony Goenaga
Director, Performance.....Mubarak Malik
Team Sports Dietitian.....Erika Whitman
Performance Analyst.....Shimon Ishikawa
Executive Administrative Assistant.....Karen Wynn

Public Relations

Vice President, Public Relations.....Jonathan Supranowitz
Vice President, Communications, MSG Sports.....Ryan Watson
Director, Media Relations.....Gregg Schwartz
Manager, Media Relations.....Derek Lapinski
Manager, Publicity, MSG Sports.....Malory Kwitter
Coordinator, Public Relations.....Shakeemah Simmons
Team Historian & Writer.....Dennis D'Agostino

Knicks Business Operations

Director, Alumni/Player Relations.....Artie Bayes
Alumni Relations & Fan Development Advisor.....John Starks
Basketball & Business Operations Representative.....Larry Johnson
CR Representative & Director, Special Projects.....Cal Ramsey
Manager, Community Programs.....Tiffany Reaves
Manager, Youth Basketball Development.....Troy Bowers
Manager, Fan Experiences & Events.....Brett Tessler

Marketing

Director, Marketing Strategy.....Rebecca Valle
Director, Digital.....Jonah Ballow
Director, Digital Content.....Jared Siegel
Manager, Marketing Strategy.....Ata Movassaghi
Coordinator, Marketing Strategy.....Taylor Krause
Manager, Digital Video Platforms.....Thomas Zweibel
Coordinator, Digital Platforms.....Rebecca Roberts

Fan Development & Youth Programming

Vice President, Fan Development & Youth Programming.....Rick Nadeau
Director, Youth Basketball Programs.....Brendan Callahan
Director, Fan Development.....Chris Jean
Coordinator, Fan Development.....Becca Genevov

Event Presentation

Senior Vice President & Executive Producer.....Marc Bauman
Vice President, Event Presentation.....Shawn Bennett
Director, Event Presentation.....Lindsay Rodolico
Director, Dance & Performance Teams.....Melissa Unterstein
Manager, Entertainment & Event Presentation.....Kristina Cella
Music Director.....Ray Castoldi
Video Production Manager.....Daniel Ferreira
Public Address Announcer.....Mike Walczewski

MSG Photo Services

Official Photographer of Madison Square Garden.....George Kalinsky
Vice President, MSG Photo Services.....Rebecca Taylor
Editor, MSG Photo Services.....Carly Bole
Manager, MSG Photo Services.....Zachary Lane
Coordinator, MSG Photo Services.....Taylor Wilder

Finance

Director, Finance.....Vicki Mauseath
Accounting Managers.....Angela DellaFortuna, Sarah Sobek
Manager, Finance.....Michael Voge
Staff Accountant.....Amanda Remy

Legal & Business Affairs

Senior Counsel, Legal & Business Affairs,
Sports Operations.....Riana Positano
Counsel, Legal & Business Affairs, Sports Operations.....Gregory Lullo
Director, Legal & Business Affairs, Sports Operations.....Kimberlie LaSalle
Senior Administrative Assistants.....Kimmie McEachin, Maria Roubos

People Practices

Vice President, People Practices.....Eric Miller
Directors, People Practices.....Emily Bonfanti, Michelle Nodiff
Manager, People Practices.....Matthew Resnick
People Practices Specialist.....Scott Laine

Ticket Sales, Service, Retention & Operations

Vice President, Season Membership Sales.....Marc Jackson
Vice President,
Sports & Entertainment Group Sales & Service.....Christie Landi
Vice President, Service & Retention.....Alan Latkovic
Vice President, Sales Operations & Analytics.....Curran Racin Jr.
Director, Group Sales.....Matthew Schulman
Director, New Business.....Brendan Long
Director, Service & Retention.....Tyson Christensen
Manager, New Business.....German Montero
Managers, Sales Process.....Deia Nassar, Leo Parsons
Coordinator, CRM.....Darolyn Pierce
Premium Experience Specialist.....Nicole Melfi
Client Relationship Specialists.....Boris Berez, Caroline Dunn,
Robert Elman, Michelle Fiabane, Kelsey Finger,
Bryan Fried, Stephen Graf, Austin Scherling,
Adam Squitto, Kiersten Taddeo

Senior Account Executive.....Sari Brandwine
Account Executives, Season Subscriptions.....Jessica Afriye,
Matthew Cohn, Andrew Farco, Kyle George,
Dylan Glickstern, Thomas Padula, Eric Podbielski,
Michael Proska, Jeff Rezac, Chris Tedesco
Managers, Ticket Sales Operations.....Alexis Kalchbrenner, Michael Rucker
Coordinators, Sales Operations.....Emily Ashken,
Mark Buensuceso, Iliana Valor

Account Executive, Group Sales.....Mike Kitlas
Group Sales Specialists.....Cara Chernow, Evan Doyle, Melissa Eguera,
Kyle Heiden, Timothy Holder, Eli Kaufman,
Rebecca Lynch, Nicholas Palumbo, Cole Schlesinger
Sales Representatives.....Timothy Dunkel, Britani Eaton,
Alexandra Gilligan, Leah Glickstein, Jamal Harris,
Eric Johnson, Thomas Kilkenny, Lindsey Lerg,
Demi McEntee, Max Rubuse, Eli Rouso, Anthony Santiago,
Dan Schulman, Brandon Schultz, Thomas Triglia, Bo Winsor
Manager, Revenue Planning & Operations.....Eric Handler
Executive Administrative Assistant.....Lori Wickham

Premium Hospitality

Senior Vice President,
Premium Hospitality Sales & Service.....Robert Sullivan
Vice President, Premium Hospitality Service.....Dashawnnda Brown
Director, Premium Account Service.....Dan Asip
Directors, Premium Hospitality Sales.....Ryan England, Scott McGinn
Senior Manager, Premium Hospitality Service.....Melinda C. Smith
Managers, Premium Hospitality Sales.....Alexandra Aldrich,
Kevin Becker, Phil Valente
Premium Account Managers.....Caroline Crozier, Michael Murray,
Rachel Nelson, Katie Palen, Jordan Schwartz, Chelsea White
Operations Coordinators.....Jennifer Cook, Lacey Nowell
SNR Operations Coordinator.....Allison Perretti
Senior Administrative Assistant.....Ebony Williams

Game Statisticians/Public Relations/Press Attendants: Jackie Bares, Mitch Bernstein, Chris Canas, Rorie Capparelli, Lamar Carter, Burton Chawla, Joshua DeLorme, Anthony DiGiovanni, John Freudig, Ben Gold, Deon Goodman, Ronald Greene, Ajah Hawley-Alexander, Joshua Kun, Hnede Lampy, Kilian Lewis, Mike Liotta, Courtney Miller, Clinton Moore, Robert Muir, Dominique Pickens, Max Puro, Nicole Platt, David Robbins, Terri Robinson, Sheetal Saha, Joanna Shapiro, Deb Van, Legend Tom Walsh and the incomparable Steve Yanofsky
Visiting Statisticians: Larry Fleischer, Howie Karpin, John LaBombarda, Doug Mittler, Christopher Pante, Pete Rawson, Jim Stamos
Music: James Miaritis, Chad Dinzes, Brendan McCormack, Tiffany McPherson

Marketing Partnerships – Account Management

Senior Vice President, Account Management.....Justin Johnson
Vice President,
Entertainment Strategy & Partnership Engagement.....Lisa Aulebach
Vice Presidents, Account Planning.....Tom Cerasolo, Kristofor Elvrgen
Vice President, Digital Activation & Strategy.....Andrew Karson
Directors, Account Planning.....Andrew Berkowitz, David DiLello,
Catie Fenzel, Dylan Kramer, Bryan Miranda
Director, Account Activation.....Mike Verna
Director, Partnership Activation & Development.....Natasha Najemian
Director, Digital Activation & Development.....David Rothstein
Senior Manager, Account Planning.....Steven Ollwell
Senior Manager, Account Activation.....Don Gregory
Managers, Account Planning.....Markie Cohen, Kevin DelleDonne,
Sydney Di Maggio, Joseph Monte,
Stephen Smyth, Katty Villapando
Manager, Account Activation.....Zach Lazare
Coordinators, Account Activation.....Jimmy Brennan, Matthew Heineman
Coordinator, Account Management.....Megan Fry

Marketing Partnerships - Business Solutions

Senior Vice President, Business Solutions.....Evan Frankel
Vice President, Business Solutions.....Branden Templeton
Managers, Business Solutions.....Claire Kaldo, Katrina Schaefer
Design Director, Business Solutions.....Alison Rousos
Designer, Business Solutions.....Zuly Beltre
Junior Designers, Business Solutions.....Mohammad Chowdhury,
Samantha Story

Marketing Partnerships – Team Sales

Senior Vice President, Team Sales.....Mike Lehr
Vice Presidents, Team Sales.....Dave Decina, Bill Smith
Directors, Team Sales.....Joseph Grippo, Kate Pratt
Director, Team Sales & MSG Signage.....Nicholas Sizer
Managers, Team Sales.....Ryan Byors, Ryan Nowack, Matthew Walker
Coordinators, Team Sales.....Tessa Lester, Quincy McKean

Game Night Staff

Official Scorers.....Robert Goerke, Barry Hochhauser, Victor Sparaccio
Statistical Inputters.....Jonathan Adler, Jon Berger, Justin Berger,
Rob Durr, Jon Eich, Geoff Mazza, Joshua Varughese
Statisticians.....Tony Fiumefreddo, Jordi Kushner, Daniel Walczewski
Computer Technicians.....Alex Kim, Ifeanyi Nwoki, Eric Pagan, Marco Rodriguez
Clock Operators.....Stewart Davis, David Gardella,
Bob Muir, Rodger Murray
Precision Timing.....Joshua DeLorme, Ruben Gonzalez, Dean Goodman
Press Attendants.....Nicole Acquila, Jason Adamita,
Anthony DiGiovanni,
Nick Ferraro, Melanie Jacknow, Tommy Matthews,
Joe Pinto, Deborah Van

Broadcast Information

Radio: ESPN Radio 98.7 FM.....Ed Cohen, Brendan Brown
Television: MSG.....Mike Breen, Walt Frazier

Team Information

Website.....nyknicks.com
Arena.....Madison Square Garden (19,812)
First Knicks game in Arena.....Feb. 14, 1968

Gardenvision: Alex Aponte, Bryce Barsten, Chaz Carter, Dan Cirimniello, Stephen Clarke, William Dong, Juan Fonseca, Kenneth Goldstein, Brad Haring, Ron Kish, Erin Kurkela, Michael Magaletta, Matt Mayo, Nick Persichilli, Rick Phillips, Richard Stephens, Peter Verra, Errol Windham
MSG Event Production: Elise Daniledes, Alexandra Pavella, Maury Spitaliere, Steve Taylor, Emmanuel Thomas, Josephine Traina
Building Operations: Shane DePutron, Pat Coyne, Mike Fitzgerald, Matthew Keegan, John Licata, Bill Martino, Brian McGovern, Malcolm Shaw, Steve Sgro, Sean Smith, John Sorriento
MSG Voice Services: Paul Durante, Louis Hinkson. Matt Raineri
Box Office: Mark Rasmussen, Thomas Sampier
Lockerroom Attendants: Greg Calvaire, Michael Carballera, Matt Dunbar, Thomas Hallinan, Marc Heller, Alex Immella, Robert Mangan, Daniel Mark, Shannon Ribler, Steve Seidel Jr., Larry Stewart, Edward Wheby

James L. Dolan Executive Chairman, The Madison Square Garden Company



James L. Dolan is Executive Chairman of The Madison Square Garden Company (MSG), a leading sports and entertainment company renowned for its world-famous arena complex, professional sports teams, entertainment properties and historic showplaces. Mr. Dolan also serves as Executive Chairman of MSG Networks Inc., which includes two award-winning regional sports and entertainment networks.

In his role at MSG, Mr. Dolan is responsible for the Company's overall growth strategy and oversight of all of its operations. He also serves as governor to the National Basketball Association and the National Hockey League on behalf of the New York Knicks and New York Rangers.

Throughout his tenure, Mr. Dolan has spearheaded a number of restoration projects to ensure the continued prominence of the Company's premier venues. Mr. Dolan was the catalyst for the restoration of the Company's cherished national landmark, Radio City Music Hall, in 1999, as well as the famed Beacon Theatre in early 2009. This was followed by the three-year, top-to-bottom transformation of the Madison Square Garden Arena, which was completed in October 2013. In January 2014, Mr. Dolan introduced a new strategy that centered on creating large-scale venues with a focus on music and entertainment – with the re-opening of the legendary Forum arena in Inglewood, California. In 2016, MSG announced an expansion of this strategy, with its plans for a brand new, state-of-the-art venue in Las Vegas. MSG's venues also include The Chicago Theatre, which was built in 1921 as one of the country's most opulent motion picture houses.

In addition to its portfolio of landmark venues, MSG owns and operates professional sports teams, the New York Knicks, Rangers and Liberty, as well as entertainment properties, including the *Christmas Spectacular Starring the Radio City Rockettes*. MSG has taken steps to expand its live offerings through investments in Boston Calling Events, which produces outdoor music festivals; TAO Group, a hospitality group with globally-recognized entertainment dining and nightlife brands; and Counter Logic Gaming, a leading North American esports organization. The company is also part of strategic partnerships, including Azoff MSG Entertainment and Tribeca Enterprises.

Mr. Dolan has led MSG's response to local and national tragedies. He played a principal role in organizing several extraordinary benefit concerts, including "12-12-12," which raised more than \$50 million for the victims of Hurricane Sandy; "The Concert For New York City," which generated more than \$35 million in aid for 9/11 victims and heroes; and "From The Big Apple to The Big Easy," which raised nearly \$9 million for Hurricane Katrina relief. Mr. Dolan also supports both MSG's and MSG Networks Inc.'s ongoing commitment to the community, particularly through the Garden of Dreams Foundation, the non-profit charity that works with both companies to help children throughout the New York metropolitan area.

In addition to his oversight of MSG, Mr. Dolan also serves as Executive Chairman of MSG Networks Inc., which became a standalone media company following the 2015 spin-off of The Madison Square Garden Company. MSG Networks Inc. is comprised of MSG Network and MSG+, which together annually telecast approximately 500 live professional games, along with a comprehensive lineup of other sporting events, including college football and basketball, as well as critically-acclaimed original programming.

Mr. Dolan also served as Chief Executive Officer of Cablevision Systems Corporation from 1995 until June 2016, when the leading media and telecommunications company, which served as MSG's parent company until 2010, was sold to Altice. Prior to his role as Cablevision CEO, Mr. Dolan was chief executive officer of Rainbow Media Holdings, the former Cablevision programming subsidiary now known as AMC Networks Inc. Mr. Dolan began his career with Cablevision in the 1970s and held a variety of executive positions before overseeing Rainbow Media.

Mr. Dolan serves on the board of directors for MSG, MSG Networks Inc., and AMC Networks Inc., as well as 605, an advanced data and analytics company focused on the media and entertainment industries. He is also on the board of The Lustgarten Foundation, an organization he helped found in 1998, which today is the nation's largest private supporter of pancreatic cancer research. Since its inception, the Foundation has directed more than \$125 million to research and assembled the best scientific minds with the hope that one day, a cure can be found.

President and Chief Executive Officer, The Madison Square Garden Company David O'Connor



David O'Connor is President and Chief Executive Officer of The Madison Square Garden Company (MSG), which includes renowned performance venues, entertainment properties, and professional sports teams. Mr. O'Connor is responsible for the Company's overall strategic vision, and for leading the Company's efforts to identify new initiatives that enhance MSG's existing brands and represent new opportunities for growth, including the formation of new strategic alliances and transactions.

The Company's signature assets consist of some of the nation's most dynamic and powerful sports and entertainment brands. This diverse collection of properties includes a portfolio of iconic venues: New York's Madison Square Garden, The Theater at Madison Square Garden, Radio City Music Hall and Beacon Theatre; the Forum in Inglewood, California; The Chicago Theatre; and the Wang Theatre in Boston. In addition, MSG owns and operates professional sports teams, the New York Knicks, Rangers and Liberty; and entertainment properties, including the Christmas Spectacular Starring the Radio City Rockettes; and is part of strategic partnerships – Azoff MSG Entertainment and Tribeca Enterprises.

Mr. O'Connor joined the Company in June 2015 and, as one of his first tasks, helped drive the successful spin-off of MSG from its predecessor company, now known as MSG Networks Inc. With the completion of this transaction, Mr. O'Connor laid out a plan to grow the new standalone sports and entertainment company. In addition to implementing an organizational structure that has readied the company for future growth, Mr. O'Connor has played a critical role in several new endeavors with a focus on expanding MSG's live experience offerings. These include the Company's plans to build a groundbreaking music and entertainment-focused venue in Las Vegas, as well as its investments in Boston Calling Events, which produces outdoor festivals; TAO Group, a hospitality group with globally-recognized entertainment dining and nightlife brands; and Counter Logic Gaming, a leading North American esports organization.

Prior to joining MSG, Mr. O'Connor spent more than 30 years at Creative Artists Agency (CAA), where he served as Managing Partner of the world-wide entertainment and sports agency his last 20 years. He began his career at CAA in 1983 in the mailroom and was soon promoted to agent in the Motion Picture department. In 1995, Mr. O'Connor took over day-to-day management and ownership of the agency along with his partners, helping to expand the agency's operations and services around the globe, while maintaining the company's reputation as a trusted agency.

Mr. O'Connor serves on the board of the Garden of Dreams Foundation, a non-profit organization that works closely with all areas of MSG to make dreams come true for children facing obstacles. Since its inception in 2006, the Foundation's relationship with MSG has enabled it to brighten the lives of more than 325,000 children and their families through once-in-a-lifetime experiences, college scholarships and larger community projects that make a real and lasting difference in children's lives. He is also a member of the board of Harlem Lacrosse and Leadership (HLL), a school-based non-profit organization that changes life trajectories of at risk youth through daily wrap-around academic support, mentoring, leadership training, college readiness, career exploration, admissions counseling and lacrosse instruction. HLL has operations in New York, Boston, Philadelphia, Baltimore and Los Angeles.

Mr. O'Connor is married to Lona Williams and has two children, Lucy and Angus.

Steve Mills President, New York Knickerbockers



Steve Mills was named president of the New York Knickerbockers on Jul. 14, 2017. He had returned to The Madison Square Garden Company on Sep. 26, 2013, and had served as general manager of the Knicks since Mar. 18, 2014.

Immediately upon his appointment as president, he charted a bold long-range course designed to restore the Knicks to elite status.

"What we do and how we proceed, even in the pressurized atmosphere of New York, must be grounded in a core philosophy and a guiding vision," says Mills. "As the organization's new president, that is my most important management role - to keep my eye on the big picture, to ensure that everything we do locks into our overall strategy."

A 30-plus-year veteran of the sports world, Mills' career has included 16 years with the National Basketball Association, where his talents led to a notable ascent from account executive to senior vice president of basketball and player development. This was followed by 10 years at

The Madison Square Garden Company, where Mills had a wide range of responsibilities that included overseeing business and basketball operations for the Knicks and Liberty, along with business operations for the Rangers and for all other sports-related activities at The Garden.

Now, in his second tenure at The Garden, he joins General Manager Scott Perry and Head Coach Jeff Hornacek as a top-level management team charged with the responsibility of bringing championship-caliber basketball back to The World's Most Famous Arena. The Knicks' commitment to youth was spearheaded with the Summer 2017 re-acquisition of Tim Hardaway Jr. and the drafting of French star Frank Ntilikina, to join the Knicks' heralded nucleus of All-Rookie selections Kristaps Porzingis and Willy Hernangomez.

"How can we build a Knicks team that possesses true unity of purpose, a group in which everyone so truly believes in one another that together we can create something unique, something special?" asks Mills. "As I said on the day we introduced Scott Perry as our new general manager, we are devoted to a bedrock principle - to restore the pride, work ethic and accountability that comes with playing in New York. Dogged defense. Crisp, unselfish ball movement. Scraping for loose balls. These will be our hallmarks.

"And our plan to become more youthful and athletic is underway with Kristaps Porzingis, the return of Tim Hardaway Jr., Willy Hernangómez, and with the debut of our first round draft pick, Frank Ntilikina, just 19."

Mills' decade-long career at The Madison Square Garden Company included his role as president of MSG Sports, during which he oversaw all business operations, including marketing and community relations, for the company's three professional sports teams and Sports Properties, which included college basketball, boxing, and track and field. Steve originally joined the Knicks as executive vice president of franchise operations in September 1999 and became president of sports teams operations for Madison Square Garden in 2001.

"This is a seductive city," says Mills. "Everybody wants to be the one to do it, to fix it all, but none of us are in it for the attention. We are not looking for celebrity. We are not fame hunters. We just want to pour ourselves into the process, one step at a time, and see the result.

"We just want to do it."

Prior to his move to The Garden, Mills played an integral role in the development of the National Basketball Association, where he held several positions with increasing responsibility, including his last role as senior vice president, basketball and player development. His responsibilities included managing the league's relationships with all domestic and international basketball organizations, including the NCAA and USA Basketball, as well as overseeing the NBA's developmental programs and player initiatives during one of the most critical periods in league history. Mills also played a key role in the creation of the Women's National Basketball Association and served on the team responsible for the negotiation of the NBA's Collective Bargaining Agreement. Mills started his career with the NBA in 1983 as an account executive in the corporate sponsorship department of NBA Properties.

Before returning to MSG, Mills most recently served as partner and CEO of Athletes & Entertainers Wealth Management Group, LLC, a company he created in 2010 that links sports and entertainment stars with investment and management leaders to create new business opportunities.

An accomplished collegiate basketball player, Mills started three seasons at guard for Hall of Fame Coach Pete Carril at Princeton University, where he helped lead the Tigers to two Ivy League first place finishes, including the league title and an NCAA berth in 1981. He also played professionally for one season in South America in 1981.

Mills earned a degree in sociology from Princeton in 1981, and has served on the Board of Trustees for the Naismith Memorial Basketball Hall of Fame and the Board of Directors for USA Basketball. He currently serves on the Board of Directors of the Princeton Varsity Club and on the Advisory Board for Manhattan's Hospital for Special Surgery. In December 2015, Mills joined the board of Ariel Investment Trust as an independent director. Steve and his wife Beverly have two daughters.

General Manager Scott Perry



Bringing nearly two decades of NBA experience to the game's greatest stage, Scott Perry was named general manager of the New York Knickerbockers on Jul. 14, 2017.

Perry joined the Knicks after serving as executive vice president, basketball operations for the Sacramento Kings, helping to preside over that team's extensive Draft Night 2017 roster makeover. Prior to joining the Kings in April 2017, Perry enjoyed a five-year tenure with the Orlando Magic as vice president and assistant general manager (2012-13 through 2016-17). The 2017-18 campaign marks his 18th year as an NBA front office official.

"It's a very exciting, exhilarating opportunity for me to be given the chance to come to this franchise in an iconic city like New York," says Scott. "Growing up as a young man and playing a lot of basketball, the city of New York and the New York Knicks always held great prestige in my mind. To come to this environment is really a dream come true for me."

"Scott comes to us a seasoned pro and knows how to build winning programs," says Knicks president Steve Mills. "He will refine basketball operations, from developing players in the G League to assembling the right pieces on The Garden floor.

"Today's game demands nearly constant recruiting in one way or another, of college players and free agents. With Scott's breadth of experience, from his college coaching days to the front office of the Pistons, Magic and Kings, he knows how to build strong relationships, attract great athletes and transform cultures. He has a directness about him. That's the complete package."

Well-versed in roster construction and owning a championship pedigree earned with the fabled Detroit Pistons of the early 2000s, Perry is fully aware of the challenge that awaits him in New York as he embarks on building a young, athletic Knicks squad.

"I want my team to be highly competitive each and every night," says Scott, 53. "I want that team to exhibit toughness, a unity and togetherness, wanting to play together, a team that's going to defend each and every night. I want a team that will play for one another. I think basketball is the ultimate team game. It's a great game to watch when the game is played the right way, when guys are really working together and sacrificing, playing hard, giving 100 percent effort on the court. Those are the qualities I aspire to in putting this team together."

In his five years with the Magic, Perry was responsible for the day-to-day operations of the basketball operations department, player personnel matters and roster management and development, building on his reputation as a skilled communicator among players, coaches, executives and agents.

"While I will continue to draw upon my relationships around the league, Scott will spearhead conversations with other general managers," says Mills. "He'll manage the roster and decide who best fits into the overall strategy. Meantime, I will be challenging him to ensure the thought process is on the mark, with the big picture in mind. I will trust his judgment. His people skills give me full confidence he will be a perceptive recruiter and cement the Knicks as a free agent destination."

Perry's NBA career began with seven seasons (2000-01 through 2006-07) with the Detroit Pistons, first as a college scout for one season and then one year as director of college scouting. For five years (2002-03 through 2006-07), he served as Detroit's director of player personnel. During his first stint in Detroit, Scott was instrumental in building a Piston team that reached the Eastern Conference Finals six straight years (2003-2008), advanced to back-to-back NBA Finals in 2004 and 2005, and won the NBA Championship in 2004.

"So many tremendous, great memories," says Perry of his Detroit years. "To know that you were part of an organization that went to six straight Conference Finals. It's a heck of an accomplishment, being part of a World Championship team. That's the ultimate goal, that's why I got into the business, to be part of competitive athletics. I learned a ton during that journey, what works and what doesn't work.

"There's no way to replicate that team. They were a unique group of personalities that came together in a special way. I think the underlying goal and theme for that group was that they played for one another. They said, 'We're not going to be outworked, we're going to defend, we're going to do the things that winning basketball teams do.' I think that's what allowed us to eventually become champions."

In 2007-08, Perry was assistant general manager of the Seattle SuperSonics in their final season in the Northwest, and was a key member of the personnel team that drafted future All-Star and 2014 League MVP Kevin Durant with the second overall pick in the 2007 NBA Draft. Following one season in Seattle, he returned to the Pistons for four years (2008-09 through 2011-12) as vice president of basketball operations under Hall of Famer Joe Dumars, with whom he had worked in his first Detroit stint. He joined the Magic in June 2012.

Prior to joining the Pistons, Perry spent nine seasons as an assistant coach at Detroit Mercy, the University of California and the University of Michigan. As a college mentor, he coached future NBA stars Jason Kidd, Jalen Rose and Juwan Howard. He also logged three seasons (1997-98 through 1999-2000) as head coach at Eastern Kentucky University.

A Detroit native, Perry graduated from Wayne State University in 1986 with a bachelor's degree in marketing. He was a captain and all-conference player in his senior year. Recruited to play at the University of Oregon by future Knicks coaches Stu Jackson and Jim O'Brien, Scott spent his freshman year with the Ducks prior to transferring.

Scott and his wife Kim have one daughter, Chelsea (23), a 2017 Michigan graduate. His late father Lowell - a 1989 inductee into the University of Michigan Athletic Hall of Honor - was a standout end at Michigan, the first African-American NFL assistant coach of the modern era (with the 1957 Pittsburgh Steelers, after his career was shortened by injury) and later a prominent government and labor official, businessman and broadcaster.

Jeff Hornacek Head Coach



After a baptism of fire in his debut as Knicks head coach, Jeff Hornacek knows how hungry the city is for the brighter days that lay ahead. And he's ready to deliver.

"It's such an exciting place to be a part of, the Knicks and the iconic Madison Square Garden," says Jeff. "The excitement's there every time you show up. As a player and coach, that's really what you like. The difficulties that come along with it, (last year) little things turned into big things and that added a layer of difficulty. But you learn. Guys learn. And the great thing (is) that it's a new year, and we move forward."

One of the game's rising young coaching talents following a standout playing career, Hornacek was named the 28th head coach in Knickerbockers franchise history on Jun. 2, 2016. He is in his second year at the Knicks helm after leading the squad to a 31-51 (.378) mark in 2016-17.

"People know their sports here," says Hornacek, 54. "It's a big city so you're always going to find people who recognize you, seeing you walk around. It's been great. It's always, 'Good luck on the game,' or it's 'Tough loss, get the next one.' From the fans here, it's always been positive with the way they approach games, so that's been great, too."

Hornacek arrived in New York following three seasons (2013-14 through 2015-16) at the helm of the Phoenix Suns. In 2013-14, his first year in Phoenix, he guided the Suns to a 48-34 record, representing a League-high 23-win improvement over the prior season. He was runner-up to San Antonio's Gregg Popovich for the NBA's Coach of the Year award, and is one of only four individuals in League history to be named both Player and Coach of the Month over the course of their career (December 1991, December 2013), joining Larry Bird, Larry Drew and Jason Kidd.

In four years as an NBA head coach, Hornacek owns a career record of 132-163 (.447). The 2017-18 campaign marks his eighth year on an NBA coaching bench, and he looks forward to piloting a young Knicks squad and its promising new talent.

"I think the biggest thing when you're playing young guys is that they're going to have to battle against veterans who know all the little tricks," says Jeff. "Our coaching staff has a ton of experience, they're guys who have won championships. It's going to be about teaching the game, but also all the little tricks that you need to learn as a rookie or as a young player."

"But their enthusiasm is really what gets you going as a coach. When you see they've picked up on something, when they get that look in their eye of, 'Ah, I get it.' Stuff like that is what coaching is about. It's trying to get these guys to play to the best of their capability. It's tough to worry about wins and losses. We just have to try to get them to play the best they can possibly be, and the wins will come out of that."

Hornacek served as a part-time player development and shooting coach for the Utah Jazz starting with the 2007 Playoffs and then running for three seasons (2007-08 through 2009-10). When Tyrone Corbin succeeded Jerry Sloan as head coach in February 2011, Hornacek was named a Jazz assistant coach and held that post for three seasons (2010-11 through 2012-13).

Hornacek's coaching career follows an honor-laden playing tenure that spanned 14 seasons (1986-87 through 1999-2000) with three teams, over which he averaged 14.5 points, 4.9 assists and .496 shooting over 1,077 career games (910 starts). Originally drafted by the Suns in the second round (46th overall) of the 1986 NBA Draft, he spent the first six years of his career in Phoenix, earning NBA All-Star honors in 1991-92 when he averaged a career-high 20.1 points in his final Suns season.

On Jun. 17, 1992, Jeff was traded to Philadelphia as part of the blockbuster deal that landed future Hall of Famer Charles Barkley in Phoenix. After a season-and-a-half with the 76ers, he was traded to Utah in February 1994 in a deal that turned out to be a major turning point for both Jeff and the Jazz.

In seven seasons with the Jazz (1993-94 through 1999-2000), Hornacek averaged 14.4 points and teamed with future Hall of Famer John Stockton to form the backcourt that helped lead Utah to back-to-back Western Conference Championships in 1997 and 1998. With the Jazz, he won the AT&T Three-Point Shootout twice (1998 at the Garden, 2000 at Oakland). Helping to lead the Jazz to the NBA Playoffs in each of his seven years in Utah, Jeff was accorded the ultimate honor when the Jazz retired his No. 14 on Nov. 19, 2002. Jeff and Knicks assistant coach Howard Easley were among the players honored by the Jazz at the 20th Anniversary reunion of the 1997 West Champions at the Knicks-Jazz game on Mar. 22, 2017.

One of the greatest shooters in the game's history, Hornacek ranks 16th on the all-time NBA career list with an .877 career free throw percentage, leading the League with .950 from the stripe in his final season (1999-2000). On the Jazz' all-time career lists, Jeff is the all-time franchise leader in FT percentage (.897) and three-point percentage (.428), ranking sixth in assists (1,895) and seventh in three-pointers made (439).

Hornacek played for some of the most fabled coaches in the game's history, including John MacLeod and Cotton Fitzsimmons in Phoenix, Doug Moe in Philadelphia, Sloan in Utah, and Johnny Orr in college.

"With my background, I played for Cotton Fitzsimmons, and in the pros my influences began with John MacLeod," he remembers. "We had a lot of sets. Cotton just kind of let us play. With Jerry Sloan, it was you're going to buckle down and play defense. I try to use all of that in my coaching. I know how hard it is to get to The Finals; we got there twice but could never win. You have to be able to play defense. Maybe that's the Jerry Sloan influence of, look, you've got to take pride. I joke with the players when they'll ask me, 'Well, should we go over the pick this way or that way?' And I say, 'You know what? I can tell you one way or the other, but I'll give you the Jerry Sloan line. Just do it, just get over the pick any way you can.'"

At Iowa State, Jeff evolved from a walk-on to an All-Big Eight First Team selection as a senior, leading the Cyclones to the NCAA Sweet 16 in 1986. A career 10.7 scorer in college, his number 14 was retired by Iowa State in 1991.

A native of Elmhurst, IL, Jeff was born on May 3, 1963. Jeff and his wife Stacy have three grown children, for whom he developed his trademark gesture of touching the side of his face prior to each free throw. Ryan is a graduate of Notre Dame, Tyler is a graduate of the University of Southern California, and Abby is also a USC graduate and currently an on-air personality at Chicago-based Stadium digital sports network.

Jeff Hornacek Year-By-Year

NBA Head Coach

Season	Team	W	L	Pct.
2013-14	Phoenix	48	34	.585
2014-15	Phoenix	39	43	.476
2015-16	Phoenix	14	35	.286
2016-17	New York	31	51	.378
Totals		132	163	.447

NBA Assistant Coach

2010-11	Utah
2011-12	Utah
2012-13	Utah

NBA Player

Season	Team	G	RPG	APG	PPG
1986-87	Phoenix	80	2.3	4.5	5.3
1987-88	Phoenix	82	3.2	6.6	9.5
1988-89	Phoenix	78	3.4	6.0	13.5
1989-90	Phoenix	67	4.7	5.0	17.6
1990-91	Phoenix	80	4.0	5.1	16.9
1991-92	Phoenix	81	5.0	5.1	20.1
1992-93	Philadelphia	79	4.3	6.9	19.1
1993-94	Phi/Utah	80	3.5	5.2	15.9
1994-95	Utah	81	2.6	4.3	16.5
1995-96	Utah	82	2.5	4.1	15.2
1996-97	Utah	82	2.9	4.4	14.5
1997-98	Utah	80	3.4	4.4	14.2
1998-99	Utah	48	3.3	4.0	12.2
1999-00	Utah	77	2.4	2.6	12.4
Regular Season		1077	3.4	4.9	14.5
NBA Playoffs		140	3.8	3.8	14.9
NBA All-Star		1	2	3	11



Nathaniel S. Butler, NBAE/Getty Images

Kurt Rambis Associate Head Coach



Kurt Rambis earned a place in NBA history as a central figure in one of the greatest success stories in League annals, one that played out thousands of miles removed from Broadway. But now, the senior member of the Knickerbockers' coaching staff has become a fixture in the Big Apple.

"Any time you move to a new city, a new environment, it's an adjustment," says Kurt. "But it didn't take me long to get adjusted and adapted to New York life. I like it here. Obviously, there's tremendous seasonal changes that we don't get out West, but the people have all been great. Restaurants and shopping, I like it here."

Long established as one of the game's veteran mentors, Rambis is in his fourth season as the first associate head coach in Knicks franchise history. He joined the Knicks - his first NBA team nearly four decades ago - on Jul. 7, 2014. Kurt guided the Knicks to a 9-19 mark over the second half of the 2015-16 season, following his appointment as interim head coach on Feb. 8, 2016.

Celebrating his 20th season as an NBA coach, Rambis was a fixture with the Los Angeles Lakers during both the Showtime era of the 1980s and the championship years of the early 2000s. Kurt owns a total of eight NBA Championship rings, all as a Laker (four as a player, four as a coach/executive).

"All of our coaches have many years of experience. Kurt's been around basketball for 40 years," says head coach Jeff Hornacek, who played alongside Rambis with the Phoenix Suns in the early 1990s. "Offensively and defensively, he's got great ideas. He's a big guy who lends great knowledge to our bigger players, like KP and Willy Hernangomez, who will definitely benefit from his teachings as a big man. Sometimes those of us who were guards can tell them something we've seen, but it's different when they hear it from another big guy. So Kurt lends that."

Rambis recognizes the challenges of coaching a team such as the 2017-18 Knicks, a young squad with a multitude of new faces.

"Teams that have had their players together for several years start at a much higher level of basketball growth than we do," says Kurt, 59. "We have to start over again to make sure everybody's on the same page offensively and how we want to execute, how we want to run and play, and the same thing defensively. You've got young guys learning about NBA life, with the travel and the fatigue, how to eat and how to manage themselves. All that takes time, it's a growth process for everybody. Hopefully we can do all that sooner rather than later, but the reality is that it takes time."

Rambis logged a total of 14 seasons as a Lakers assistant coach: from 1994-95 through 1998-99, from 2001-02 through 2008-09, and again in 2013-14. He also served as Lakers head coach for the second half of the 1998-99 season (winning his first nine games and leading the Forum Blue and Gold to a 24-13 mark and a trip to the Western Conference Semis), as advisor to the president in 1999-2000 and as assistant general manager in 2000-01. During his coaching/executive career with the Lakers, the team won four championships under Head Coach Phil Jackson (2000, 2001, 2002, 2009).

In addition to his long-standing Laker tenure, Rambis also served for two seasons (2009-10 through 2010-11) as head coach of the Minnesota Timberwolves. Including his tenure as Knicks interim head coach in 2015-16, he owns an overall NBA head coaching mark of 65-164 (.284).

A player who epitomized the blue collar work ethic, Rambis had a 14-year NBA career (1981-82 through 1994-95) over which he averaged 5.2 points and 5.6 rebounds over 880 career games. He spent the bulk of his playing career with the Lakers, emerging as a Forum fan favorite and a key member of four NBA Championship teams (1982, 1985, 1987, 1988). He ranks fourth on the all-time NBA Playoff list with a .574 career post-season field goal percentage (minimum 150 FGM), and fifth on the all-time Lakers list in career FG pct. (.550). Kurt's final season as a player was 1994-95, when he began the year as a special assistant coach and wound up appearing in 26 games in an emergency role as the Lakers were hit with the wave of injuries.

During his NBA career, Rambis has played or coached under some of the greatest figures in the game's history, including Jackson, Pat Riley, Del Harris, Dick Harter, Cotton Fitzsimmons, Paul Westphal and - in his brief time in New York - Red Holzman.


Rambis' NBA journey began when the Knicks selected him in the third round (58th overall) of the 1980 NBA Draft. Although he came to training camp and later returned to the Knicks via a 10-day contract in January 1981, he never appeared in a regular season game for New York, instead playing professionally in Greece during the 1980-81 season.

"I had an opportunity in [1980] training camp to play overseas in Greece," remembers Kurt. "I went down the Knicks roster. It's an 11-man roster at that time, and I'm counting up 13 guaranteed contracts and I'm not one of them. So I go and talk to Red before the morning practice session, and I explained to him that I had this opportunity to go overseas and play in Greece...Red said, 'No, no, no. You're doing a great job. We love everything you're doing.' He was a class act, very much so."

"So I come back for the evening session thinking everything's going to be status quo. Red pulls me into his little office and says, 'Kurt, we've decided to let you take advantage of that other opportunity.' And the funny part of the story is that he said, 'But if you don't mind, can you stick around for the evening session and practice?' I said yeah, I had nothing else to do."

Born on Feb. 25, 1958 in Terre Haute, IN, Rambis earned a B.S. degree in psychology from Santa Clara, where he became the school's all-time leading scorer (1,736 points, since broken). In addition to his playing and coaching career, Kurt has served as a hoop analyst for ESPN, Fox Sports West and, in 2012-13, for the newly-formed Time Warner Cable SportsNet. In 2017, he was part of the contingent of coaches and players who participated in the NBA's Basketball Without Borders Israel program.

Kurt and his wife Linda make their home in Manhattan Beach, CA, and have three adult children: Jesse, Jordan and Ali.



From the lens of George Kalinsky

Assistant Coach Howard Easley



The professionalism and unflappable demeanor that marked Howard Easley's distinguished playing career are now emerging as the trademarks of his impressive coaching resume.

"I'm looking to try to build on some of the things we started last year," says Easley, who returned to his former team when he rejoined the Knickerbockers as an assistant coach on Aug. 19, 2016. "We basically have a new team with some of the personnel being different. Just to be with these guys and have an opportunity to work with them. Every year brings in a new team, so I'm very hopeful and really looking forward that we can try to get off to a good start this year."

Easley is in his second season with the Knicks, and in his fifth season overall as an NBA coach. He joined the Knicks following two seasons as an assistant coach for the Washington Wizards under Randy Wittman.

"Howard's been around, he knows the League," says head coach Jeff Hornacek. "Howard is a guy who can really relate to having to execute plays on both sides of the ball. I played with him in Utah, and he controlled the offense. His calmness kind of lends itself to our players. Sometimes we get on a player, but Howard has that calm voice that ends up being able to make his point in a different way. He's very knowledgeable about the game and he's been on some great teams. He's seen it all."

Prior to joining the Wizards in 2014-15, Howard served three seasons (2010-11 through 2012-13) as player development assistant for the Los Angeles Clippers, then was promoted by the Clippers to assistant player skills coach in 2013-14. An active player as recently as 2006, he has adapted seamlessly to his new career.

"As a coach, you have to look at the game from a different lens as opposed to playing, when mostly you're thinking yourself and about your game," says Easley, 44. "As a coach, you have to look at the whole team. As far as the individuals on the team, you have to gage and monitor their development and their personal feelings, so you're more concentrated on the whole as opposed to just one guy."

Originally drafted by Minnesota in the second round (30th overall) of the 1994 NBA Draft, Howard played 12 NBA seasons with eight teams, averaging 6.5 points and 3.5 assists over 786 games. He went a career 516-1,474 (.350) from three-point range with two 100+ home run seasons. One of the League's most durable performers, Easley played the entire 82-game schedule five times, and played in 443 consecutive games from Dec. 7, 1995 through the end of the 2000-01 season. During his career, he played for the likes of Jerry Sloan, Don Nelson, Jeff Van Gundy, Don Chaney, Lenny Wilkens, Mike D'Antoni, George Karl and Mike Dunleavy Sr. He also played in the CBA in 1995-96.

Easley played the bulk of his career (435 games) with the Utah Jazz, where he was a teammate of Head Coach Jeff Hornacek on the Jazz' back-to-back Western Conference Championship teams of 1996-97 and 1997-98. He and Hornacek were among the players honored by the Jazz at the 20th Anniversary reunion of the 1997 West Champions at the Knicks-Jazz game on Mar. 22, 2017.

Following five years in Utah, Easley played three seasons as a Knick (2001-02 through 2003-04), averaging 7.4 points in 154 career games (99 starts) in orange and blue. He averaged a career-high 9.1 points as a Knick in 2002-03 (fourth-best on the team), scoring a career-high 30 points at Memphis on Jan. 31, 2003.

Howard was acquired by the Knicks from Dallas on Aug. 10, 2001 in a three-way deal with Houston that also involved Glen Rice, Muggsy Bogues and Shandon Anderson. After the Knicks failed to make the post-season in 2002 and 2003, he was traded to Phoenix as part of the Jan. 5, 2004 megadeal that brought Stephon Marbury to New York.

"It was great; you had the opportunity to play on the biggest stage," remembers Howard of his Knicks playing career. "Unfortunately, I feel like we were never able to get our whole team on the floor. We had setbacks, injury-wise, that hurt us and prevented us from reaching our potential. I think we had a pretty talented team, a cohesive team that could have done well. It just didn't work out because of the setbacks we had."

Easley averaged 12.9 points in a standout, four-year career at Boston College, earning All-Big East Second Team honors as a junior and senior. He graduated from Boston College with a degree in communications.

Born on Dec. 4, 1972 in Detroit, Easley was the Jazz' nominee for the NBA Sportsmanship Award in both 1997-98 and 1998-99. Howard and his wife Tiyyesh have two children, Kennedy (16) and Howard Jr. (13).



Jesse D. Garrabrant, NBAE/Getty Images

Corey Gaines Assistant Coach



As player and coach, Corey Gaines knows that special obligation, that added incentive, that comes with performing on the game's greatest stage.

"I'm going to sum it up in a quick quote, and I've heard it many times," he says with his trademark enthusiasm. "Pressure is a privilege. It's a privilege to have pressure on you. I think it means that if you have that privilege to have that pressure on you, and you're in a good spot, then you do the best you can with it. Some people never get that pressure. You think of The Garden, and New York, and the fact that we haven't won in a while, and the way the city wants us to win...that's why I say that pressure is a privilege."

In the latest chapter in a basketball life that has literally taken him around the world and back, Corey is in his second season as a Knicks assistant coach, his eighth year overall as an NBA coach.

Gaines rejoined the Knickerbockers as an assistant coach on Aug. 1, 2016. He arrived in the Big Apple following six years on the staff of the Phoenix Suns. After five years (2010-11 through 2014-15) as the Suns' player development coach, he was promoted to assistant coach in 2015-16. Gaines worked alongside Knicks mentor Jeff Hornacek in his last three seasons with the Suns.

"Corey's a relentless worker," says Hornacek. "He loves to be out there with the guys, taking them through drills. I think the thing with Corey that he can relate to our guys is that he played with multiple teams in different roles. Not everyone can be a starter, not everybody can be the guy who shoots the ball all the time. You need guys who can play their role, whether that's coming in for five minutes here or there to bring energy, or cheer from the bench. Corey's been through all that. So when he talks to guys about, 'Hey, we need this or that...'; they're not going. 'Yeah, what do you know?' He's lived it, he's been through it, he understands it. So that's a great thing, and another dynamic that we can mix into our coaching staff."

"As a coach, you should always bring enthusiasm and energy, regardless," adds Gaines, 52. "Now, maybe there's a little more teaching both on and off the court to get the culture the way that you want it to be. To where you see that, when anybody writes about the team, you'll hear the same thing each time. You'll hear that they're playing hard, that the energy level is high. We have to make sure that's something that comes across automatically, that it's a given. From there, you just keep on building."

Gaines served eight seasons (2006 through 2013) with the WNBA's Phoenix Mercury and helped lead the team to two WNBA Championships. After two years (2006 and 2007) as an assistant coach under Paul Westhead (for whom he had played in college and the NBA), Corey compiled a 90-101 (.471) mark as Mercury head coach from 2008 through 2013. An assistant coach on the 2007 WNBA Championship team, he piloted the Mercury to the 2009 League title with a 23-11 mark keyed by a regular season and Finals MVP performance by Diana Taurasi. The winningest head coach in Mercury franchise history (90), Gaines served in the dual role of Mercury head coach/general manager for two seasons (2012-13). Corey's coaching career began in 2003 with the Long Beach Jam of the minor league ABA, as both a player-coach and assistant coach under Westhead.

"One thing I have learned in basketball, which I learned at an early time because of Paul Westhead and Mike D'Antoni, is that basketball is always evolving," says Gaines. "You have to evolve with it. I'm not saying you should lose what you did in the past, but you just add to it, and it evolves. Like everything else evolves in life."

Drafted by Seattle in the third round (65th overall) of the 1988 NBA Draft, Gaines played five NBA seasons with four teams, posting 3.1 points over 80 career games. His professional playing career spanned from 1988 through 2004, and included stops with the CBA and ABA along with overseas stints in Italy, Israel and Japan. In addition to Westhead, he also numbered the likes of Pat Riley and Willis Reed among his head coaches.

Corey was a member of the Knicks' fabled 1994 Eastern Conference Championship team, signing as a free agent on Dec. 19, 1993, in the wake of Doc Rivers' season-ending knee injury. In his lone Knicks season, he averaged 1.8 points over 4.3 minutes in 18 games off the bench, then appeared in four post-season games (his only career NBA Playoff action) during the team's unforgettable Playoff run that fell one game short of the ultimate goal.

Gaines averaged 3.9 points in a four-year college career at UCLA (three years) and Loyola Marymount (one year). He scored a career-high 8.7 points in 1987-88 as a senior at Loyola Marymount, playing in Westhead's famed up-tempo offense alongside the late Hank Gathers and future Knick Bo Kimble.

Born on Jun. 1, 1965 in Los Angeles, Corey is one of a handful of NBA players of Japanese descent (on his mother's side). In addition to his Knicks duties, he serves as a consultant to the Japanese Women's National Team, which won the 2017 FIBA Asia Cup in August. Corey became a grandfather on Jul. 5, 2016 when his daughter Megan gave birth to his grandson Kenzo.



Assistant Coach Jerry Sichting



As one of the NBA's most respected veteran coaches, Jerry Sichting brought a championship pedigree and a distinguished resume to New York when he joined the Knickerbockers as an assistant coach on Jul. 20, 2016.

Currently in his second season with the Knicks, Sichting came to New York after having served three years (2013-14 through 2015-16) as an assistant coach for the Phoenix Suns.

"The thing that I love about being here is all the interest," says Sichting, 60. "The market is huge, obviously, and there are so many people that pay attention to the Knicks. When you're in one of the bigger markets, I think it should motivate people to do their very best and really try to put the best product you can out on the floor. There's a lot of passion here for basketball, there always has been and there always will be. You really want to do your best there because this is a huge place where people are always paying attention."

The 2017-18 season marks Jerry's 19th year as an NBA assistant coach. New York is the latest stop on his long and varied career as a coach, player - during which he earned a championship ring with the fabled 1986 Celtics - and in the front office. His arrival in New York reunited him with Head Coach Jeff Hornacek, with whom he also worked alongside in Phoenix.

"All of our coaches were guys who played hard and played tough, scrapped and clawed and did all that stuff to help their teams win," says Hornacek. "Jerry coaches the same way. He's very knowledgeable on both sides of the ball. His focus will be on the offensive side, I had him doing that with me in Phoenix, too. The experiences he's had, playing with the likes of Larry Bird and Dennis Johnson. Dennis and Jerry were both point guards, so Jerry can really focus on a guy like Frank (Ntilikina) and the young guys to help teach them. What do you see, what do you look for when you come down the court? Again, with the knowledge of experienced coaches and what they went through; Jerry can definitely do that with our young point guards."

"The younger players you have, the more teaching there is," adds Sichting. "You like to have some veterans who will help lead the way and do a lot of whispering in the guys' ears and give them little secrets and such. But as a coach, you know that you really have to pay attention to detail when you have a young team. When you have a veteran team that's been together for three or four years, you have a lot of continuity and you can skip a lot of things early on. But when you have a lot of young players who haven't been in your organization, there's a lot of teaching to do. You have to be very positive so they don't get down."

Sichting's NBA coaching career began with a 10-year stint (1995-96 through 2004-05) as an assistant coach with the Minnesota Timberwolves under the late Flip Saunders. He returned to the Minnesota bench for an additional two years (2007-08 and 2008-09) under Randy Wittman and Kevin McHale. For eight years in Minnesota (1996-97 through 2003-04), he served as the Wolves' director of scouting and player development in addition to his coaching duties, and was the Wolves' director of pro personnel in 2009-10. Jerry was also an assistant coach for Golden State in 2010-11 and Washington in 2012-13.

In 2006-07, Jerry served as an assistant coach under Tom Crean at Marquette University. In 2011-12, he left the NBA temporarily to take the head coaching reins at his alma mater, Martinsville (IN) HS. Sichting's post-playing hoop career began with four years (1991-92 through 1994-95) as radio color analyst for the Boston Celtics alongside Glenn Ordway.

Jerry's 10-year NBA playing career as a point guard (1980-81 through 1989-90) was marked by his hard-nosed, blue collar style of play, as he averaged 6.9 points and 3.3 assists over 598 games with five teams. Sichting played his first five NBA seasons with Indiana, scoring a career-high 11.5 points for the Pacers in 1983-84. He then played three seasons in Boston, posting 6.5 points over the full 82 games as a key member of the Celtics' 1986 NBA Championship squad, named one of the 10 Greatest Teams in NBA History during the League's 50th Anniversary celebration in 1996-97.

Sichting averaged 9.9 points over four years at Purdue University, and captained the 1978-79 Boilermaker squad that won the Big Ten Championship. He was originally drafted by Golden State in the fourth round (82nd overall) of the 1979 NBA Draft, playing one season in the CBA prior to starting his NBA career. Jerry is enshrined in both the Indiana Basketball Hall of Fame (2002) and the Purdue Intercollegiate Athletics Hall of Fame (2012).

A native of a Martinsville, IN, Sichting (pronounced CEASE-sting) and his wife Joni have four grown children: Jared, Jason, Jordan and Jenna. Jared played on Marquette's 2003 NCAA Final Four team. Jerry and Joni also have two grandchildren; Jason's daughter Lexi and son Warren.

Jerry was born on Nov. 29, 1956, sharing a birthday with Hall of Fame sportscasters Vin Scully (1927) and the late Bob Wolff (1920).

Basketball Operations

Front Office



Rebecca Alvy Manager, Player Relations | Michael Arcieri Director, Basketball Strategy | Rachel Babitt Senior Administrative Assistant | Dave Bliss Player Development Coach | Anniel Calderon Associate Network Engineer | Mary Clare Condon Coordinator, Sports Team Operations | Daniela Correia Executive Administrative Assistant



Fred Cofield Scout | Kevin Deegan Security Supervisor, MSG Training Center | Richard Dry Director, Sports Technology | Charlie Duffy Executive Chauffeur/Protection | Harold Ellis Director, Player Personnel | Brett Fuller Manager, Basketball Operations | Clarence Gaines Jr. Scout



Ross Geiger Assistant Video Coordinator | Matt Harding Advance Scout | Todd Jackson Director, Security | Zain Jafri Database Analyst | Steven Kaminski Manager, Building Operations, MSG Training Center | Jennifer LaGrippa Coordinator, Building Operations, MSG Training Center | Patrick Licursi Director, Video & Coaching Operations



Gerald Madkins Assistant General Manager | Mike Martinez Equipment Manager | Jamie Mathews Vice President, Basketball Operations | Makhtar Ndiaye Scout | Caroline Notaro Manager, Sports Team Operations | Kristian Petesic Director, Scouting & Administration | Craig Robinson VP, Player Development & G League Operations



Walker D. Russell Director, Scouting - Central | Steve Senior Player Development, Assistant Video Coordinator | Scott Simpson Advance Scout | Mike Smith Director, Scouting & Analytics | Warren Spencer Basketball Operations Analyst | Sharon Toledo Director, MSG Sports Travel | Miguel Vazquez Vice President, Building Operations, MSG Training Center



Jason Vogel Vice President, Sports Team Operations | Mark Warkentien Consultant | Brian Wendth Director, Sports Team Operations | Kevin Wilson Scout | Karen Wynn Executive Administrative Assistant

Front Office

Chief Medical Officer & Senior Vice President of Player Care, MSG Sports **Dr. Lisa Callahan**



Dr. Callahan is currently in her 14th season overseeing the medical staffs of both the Knicks and the WNBA's Liberty, and in the summer of 2014, was promoted to chief medical officer and senior vice president of player care for MSG Sports, adding the NHL's New York Rangers, the NBA G League's Westchester Knicks and the AHL's Hartford Wolf Pack...Named director, player care in September 2004 and promoted to chief medical officer & vice president of player care in 2012...Secretary/treasurer of the NBA Team Physicians Society from 2013 through 2016; elected Vice President in 2016...Team physician for the 2014-16 USA Basketball Men's National Team and team doctor for USA Basketball Men's and Women's Olympic gold-medal winning teams – the first female physician for the men's Olympic team.

Had been named one of the city's Best Doctors in *New York* magazine's annual Best Doctors issue...Has also appeared on Castle Connolly's list of the Best Sports Doctors in the metropolitan area and *Who's Who in American Medicine*...In Spring of 2014, was named NBA Team Physician of the Year.

Co-founder and medical director of the Women's Sports Medicine Center at the Hospital for Special Surgery in Manhattan, rated the Northeast's top orthopedic facility for the last 25 consecutive years (and best in the nation for six straight years) by *U.S. News and World Report*...Founding director of the Primary Care Sports Medicine Fellowship Program at the Hospital for Special Surgery...Extensive experience has included serving as a team physician for the NFL Giants, WUSA New York Power and at Stanford University and San Jose State University...In addition to Knicks duties, also serves as associate professor of clinical medicine at the Weill Medical College of Cornell University...Has completed two terms on the board of directors of the American Medical Society for Sports Medicine.

North Carolina native...Alumni Honors Scholar at East Carolina University, earning a bachelor's degree (magna cum laude) in 1983 and a medical degree in 1987...Earned Distinguished Alumnus of the Year honors from East Carolina in 2006...Author of *The Fitness Factor: Every Woman's Key to a Lifetime of Health and Well-Being* (Lyons Press, 2002)...Avid runner and cyclist...Dr. Callahan and her husband Mark live in Manhattan.

Team Orthopedist **Answorth A. Allen, MD**



Team Physician (Orthopedist) for the New York Knicks since 2005...Attending Orthopedic Surgeon at Hospital for Special Surgery, specializing in sports-related injuries of the knee, shoulder, and elbow, and a Professor of Clinical Orthopedic Surgery at Weill Cornell Medical College in New York City...Currently serves as an Orthopedic Consultant for the USA Basketball Men's National Team and the West Indies Cricket Board of Control...Former Head Team Physician for the New York Mets.

Dr. Allen has served as Medical Director to the National Basketball Players Association and is the former Team Physician for the Long Island Rough Riders Soccer team...Was an Assistant Team Physician for both the New York Saints Lacrosse team and the New York State Racing Association...While completing his fellowship in Sports Medicine at the University of Pittsburgh, was Assistant Team Physician for the University of Pittsburgh and Assistant Company Physician for the Pittsburgh Ballet Theatre.

Graduate of the Weill Medical College of Cornell University and completed residency in orthopedic surgery at the New York Orthopedic Hospital-Columbia Presbyterian Medical Center...Author of over one hundred international and domestic peer-reviewed articles, book chapters, and scientific presentations on shoulder, knee and elbow injuries...Has been recognized as one of America's Top Doctors by Castle Connolly, one of NY's Best Doctors by New York Magazine, and Super Doctor by The New York Times.

Director of Training and Conditioning **Erwin Benedict Valencia**



Erwin is in his fourth year with the Knicks, third in his current position as the leader of the team's Medical and Performance staff, accompanying the Knicks on all road trips...Initially joined Knicks in the 2014-15 season as Team Physical Therapist and Assistant Athletic Trainer (promoted Summer '15).

Raised and educated in the Philippines, Erwin is the first Filipino to be on the medical staff for both an NBA and MLB team...Prior to joining Knicks, was Rehabilitation Director of the Pittsburgh Pirates for eight seasons...In 2013, co-founded the socially-responsible global education company KINETIQ, providing grassroots and "next step" knowledge in sports medicine, wellness and performance art to institutions around the world with no readily access to it. He simultaneously founded The Grasshopper Project, a mentorship program for future thought leaders and change agents in the world of movement. Remains the Director of Medical & Performance Services for Baseball New Zealand, a Sports Physical Therapy Expert for the Philippine Physical Therapy Association, and is a consultant to several professional, national, & Olympic teams internationally.

Holds Bachelor of Science degree in Physical Therapy from the University of the Philippines-Manila, a Masters of Education in Athletic Training & Sports Medicine from Plymouth State (NH) University, and a Doctor of Physical Therapy degree with a concentration in Manipulative Therapies from the University of St. Augustine...Fulfilled requirements for post-graduate fellowships at Yale University and Regis University (for AAOMPT), and is currently completing an Advanced Diploma in Coaching (Executive & Leadership) at NYU.

Begins every day in GRATITUDE - and has made it his personal mission to serve as an inspiration to young Filipinos everywhere.

Roger Hinds

Head Athletic Trainer



Veteran of more than two NBA decades is currently in his 13th season as head athletic trainer (joined Knicks on Jul. 12, 2005)...Big Apple native is just the sixth head trainer in the franchise's 71-year history, joining Jim Nevens, Don Friederichs, Bill Norris, Danny Whelan and Mike Saunders.

Currently in his 25th overall NBA season...Served for eight years (1996-97 through 2003-04) as head athletic trainer for the Dallas Mavericks...Joined the Mavs after four seasons (1992-93 through 1995-96) as assistant athletic trainer and strength and conditioning coach for the Atlanta Hawks, serving under longtime Hawks trainer Joe O'Toole...Served as host athletic trainer for the East Squad at the 2015 NBA All-Star Game at MSG.

Winner of the 2015 Bill Chisolm Professional Service Award, given by the ethnic diversity advisory committee of the National Athletic Trainers Association (NATA); award named in memory of Roger's mentor at Brooklyn College...Certified athletic trainer (1981), performance enhancement specialist (2006) and corrective exercise specialist (2007)...Completed level one training in dry needling therapy in Summer '15...Served as strength and

conditioning coach for gold medal-winning U.S. Olympic Team at the 1996 Atlanta Games...From 2001-04, served as president of the National Basketball Athletic Trainers Association Foundation, a non-profit charitable organization that promotes the athletic training profession and raises funds for deserving groups and charities; currently serves as liaison between the National Basketball Athletic Trainers Association and the NATA...Serves as a liaison between the NATA and NBATA by coordinating the annual Gary Vitti/NATA Blood Drive, as well as, the Ron Culp/NATA Student Cadaver Workshop...Contributing author of three books: *The Sports Medicine Field Manual* (an iTunes e-book released in 2015); *Total Fitness the NBA Way* (Perennial Currents, 2000) and *Condition the NBA Way* (Cadell & Davies, 1994).

Heavily involved in off-the-court charitable initiatives...Participates in Athletes in Action Sports Performance...Speaker at The Brooklyn College Academy for past two years presenting career track to graduating seniors...Serves on Indiana State University's Athletic Training Education Advisory Council...In summers of 2010 and 2011, traveled to Mexico City to help coordinate basketball clinics for the Eduardo Najera Foundation...In 2009 and 2010, served as guest reader for pre-schoolers as part of City of Newark's Head Start health awareness program for youth and parents...In 2010, co-hosted an online film-web program for the NBA/Taco Bell Light Menu Initiative, teaming with Brandon Jennings and Basketball Hall of Famer Bob McAdoo...In August 2009, visited his birthplace for the first time in more than three decades by hosting a basketball training workshop for the Trinidad and Tobago Basketball Federation in Port of Spain, Trinidad...Addressed West Point Cadets at Fellowship of Christian Athletes meeting in September 2009.

Enjoyed 12-year tenure at the College of Charleston prior to his NBA career...Served as school's head athletic trainer (1980 through 1990) and director of sports medicine (1990 through 1992)...Also served as an adjunct professor in the health, physical education and recreation department and as a strength and conditioning coach.

62 years old; born Aug. 24, 1955 in Port of Spain, Trinidad; moved to Brooklyn with his family at age eight...One of six children...Avid Knicks fan during his formative years in NYC...Member of Brooklyn Prep's final graduating class (1972)...Earned bachelor of science degree in physical education from Brooklyn College in 1977 and master of science degree in physical education from Indiana State in 1978.

Roger and his wife Carmen have four children (Jade, Aja, Andre and Greg) and four grandchildren...The Hinds family is active in local church activities.

Anthony Goenaga

Associate Athletic Trainer



Anthony celebrates more than two decades with the Knicks, as he is currently in his sixth season as associate athletic trainer, 23rd overall season with the Knicks...Assists in all areas of medical therapy/treatment, including individual work with players and physical therapy assignments...Coordinates and implements individual players' rehab and injury-prevention programs...Responsible for assisting players with acute injuries...Has served as trainer for Knicks' Summer League squad since 2005...Served on host training staff at 2015 NBA All-Star Game at MSG.

Originally joined Knicks in 1995-96 as training staff intern, then served as trainer's room attendant prior to promotion to fulltime position in 2004...Named assistant athletic trainer in 2004-05 and to current post in 2012-13.

NBA training career has spanned the globe...Accompanied contingent of NBA and WNBA players and coaches on landmark NBA/FIBA basketball development camp in Cuba, April 2015...In summer 2012, served as athletic trainer for NBA's Basketball Without Borders trip to Moscow (served in similar capacity for NBA's BWB Brazilian trip to Sao Paulo in 2007), and also worked at 2012 London Olympics...In summer 2009, accompanied a contingent of NBA players and coaches on League-sponsored goodwill tour of China...In summers of 2008 and 2010, served as trainer for the U.S. Olympic Select Team in Las Vegas...Worked with Carmelo Anthony at 2012 London Olympics (Gold Medal) and 2016 Rio de Janeiro Olympics (Gold Medal) and at the last six NBA All-Star Games (2012-2017).

Certified athletic trainer, physical therapist, performance enhancement specialist (2005) and corrective exercise specialist (2006)...Completed undergraduate work at Purchase College (bachelor's degree, biology, 1997) and graduate work at Long Island University (bachelor's degree, health science; master's degree, physical therapy, 2000)...Became certified athletic trainer in 2002...Completed level one training in dry needling therapy in Summer 2015...Has worked as a clinician in various physical therapy settings.

Big Apple native lives in Thornwood with his wife Carolina and their two sons: Aidan (9; born on Jun. 7, 2008 at 9 p.m.; resulting in 6/7/8/9 symmetry) and Daniel (7)...Fluent in Spanish...Last name is pronounced go-e-NA-ga.

Director of Performance Mubarak Malik



"Bar" is in his sixth season with the Knicks, third year as Director of Performance. Originally joined Knicks as training camp assistant in 2012-13, prior to being hired as strength and conditioning coordinator in 2013-14...Oversees all of strength and conditioning; heavily involved with on-court player development and sports science...Travels with Knicks throughout the season. Also serves as Treasurer for the National Basketball Strength and Conditioning Association.

Prior to joining Knicks, worked with MLB's Pittsburgh Pirates for six years as strength and conditioning coach for both the major league club and throughout its minor league system...In addition, logged three years (2010-12) for Phoenix-based Athletes Performance, working with pro athletes and military operatives.

Strong First Kettlebell certified and Certified Strength and Conditioning Specialist.

Master's degree in Movement Sciences from A. T. Still (AZ) University in 2008...Single... lives in Manhattan.

Team Sports Dietitian Erika Whitman



Begins her third season with the Knicks, as well as, all of MSG's professional teams, as Team Sports Dietitian...Prior to joining MSG, served as a performance dietitian for the Department of Defense in the National Capital region...Served as the Director of Sports Nutrition at the University of Notre Dame for six years...Prior to joining the University of Notre Dame, worked in sports nutrition at the University of Florida and Pennsylvania State University...Received her degree in dietetics from the University of Delaware and completed her internship at the Mayo Clinic in Jacksonville, FL.

Performance Analyst Shimon Ishikawa



Shimon is in his fourth season with the Knicks, third in his current position...Originally joined Knicks as training room assistant in 2014-2015; promoted to current position in Summer '15...Assists in strength and conditioning and sports science.

Prior to joining Knicks, worked with University of Oklahoma as a graduate assistant athletic trainer for the men's tennis team...In 2014, the team achieved their first ever No. 1 national ranking, and a second place finish at the NCAA Championships.

Certified athletic trainer (2011), certified strength and conditioning specialist (2015), certified in functional movement screening levels one and two (2015).

Earned Bachelor of Science degree in athletic training from Boston University in 2011; Master of Education degree in intercollegiate athletic administration from University of Oklahoma in 2014

Allan Houston

General Manager/Westchester Knicks

Front Office



Firmly established in his post-playing career, Allan Houston is currently in his 10th season as a member of the Knicks' front office, currently holding the title of general manager of the Westchester Knicks since the team's inception, overseeing all operations of New York's G League affiliate. He officially joined the Knicks front office on Nov. 7, 2008, first as assistant to the president and then assistant general manager.

Houston takes particular pride in the Westchester Knicks, New York's owned-and-operated affiliate which played its inaugural season in 2014-15 in nearby White Plains, providing ready access to the Knicks of the future for both team executives and fans.

"There were a lot of day-to-day things - operations, teaching and training experiences - that took place right in our own facility, with players that our coaches and staff are connecting with each day," says Houston about the Westchester Knicks. "That made it a better experience. I think the biggest factor still goes back to the system, back to the synergy with which the staff are implementing a certain way to play, a certain mindset that leads to winning. When you implement those things from the ground up, from Day One, your development system follows suit and it allows for much more synergy with what you're teaching every player, especially your younger players who are still learning how they're going to contribute."

A two-time NBA All-Star (in 2000 and 2001), Houston's front office career comes on the heels of a stellar 12-year playing tenure over which he averaged 17.3 points, including two 20-plus scoring seasons with the Knicks.

After three years in Detroit, Allan spent nine standout seasons (1996-97 through 2004-05) with the Knicks. He is fourth on the all-time Knicks career scoring list with 11,165 points, trailing only Hall of Famers Patrick Ewing (23,665), Walt Frazier (14,617) and Willis Reed (12,183). Houston is also second among all-time Knicks in three-point field goals (921, to John Starks' 982), third in free throw percentage (.872), and sixth in minutes (21,724).

A key member of the Knicks' 1999 Eastern Conference Championship team, Allan authored perhaps the single most-famous shot in franchise history, his unforgettable running one-hander with :00.8 left to give New York a series-clinching 78-77 win in Game Five of the first Playoff round at Miami (May 16, 1999). Houston scored a career-high 53 points at Los Angeles against the Lakers on Feb. 16, 2003.

Allan announced his retirement from playing on Oct. 17, 2005, although he attempted comebacks (both injury-shortened) during training camp in 2007 and 2008. In 2011, he was honored as a Knicks Legend for the period from 2000-2010, and saw his No. 20 retired by the University of Tennessee. Allan was a key member of the gold medal-winning U.S. squad at the 2000 Summer Olympics in Sydney.

Houston's longstanding community efforts earned him recognition for six straight years (2000 through 2005) as one of The Sporting News' "Good Guys in Sports." He currently oversees the Allan Houston Legacy Foundation, which was founded in 2001 and has served thousands of families nationwide through original programs in fatherhood and entrepreneurship. The programs include the annual "Father Knows Best" Basketball Retreat, strategic partnerships, coaching clinics, fatherhood and family programs, the FISLL (Faith, Integrity, Sacrifice, Leadership and Legacy) education curriculum, and the Allan Houston Business Education and Development Program. Allan, who is heavily involved in the Garden of Dreams Foundation, was honored by the New York Press Photographers Association with its 1999 "Good Guy" award and by the Obama Administration with the President's Council on Service and Engagement Award in 2011. Houston made his directorial debut in the 2015 documentary "Legacy of My Father", which explores celebrity fatherhood and co-stars Clippers Coach Doc Rivers and film director Ron Howard.

"One thing I learned from my parents is that whatever you do, you have to have a vision and be humble, and treat everything with excellence," says Allan of his far-reaching career. "I just want to be the best I can at whatever I'm doing, and they always taught me to be a better person, more than anything. Life is built on relationships and dealing with people. One thing we as coaches talk about is that players who are listeners and are teachable and coachable, will always progress. Being a coach's son, I've always tried to take that approach; that sometimes you've just got to be quiet and watch and learn. I've been very, very blessed."

Born on Apr. 20, 1971 in Louisville, Allan and his wife Tamara are proud parents of seven children: daughter Remie (17); born on Jun. 12, 1999, one day after Allan's 32-point heroics in NY's Eastern Conference-clinching Game Six win over Indiana, sons Allan III (15) and Asher (4), and daughters Rowan (12), Jade (9), Jodi Jean (8) and Truth Grace (6). A graduate of the University of Tennessee (BA, African-American Studies), Allan played collegiately for his father Wade, then the Vols' head coach. Allan's father and mother, Wade and Alice, are partners in Louisville-based HJI Inc., a family-based transportation and logistics company.



Fernando Medina, NBAE/Getty Images

Westchester Knicks

Front Office

The Westchester Knicks are the NBA G League affiliate of the New York Knicks. The NBA G League is the NBA's official minor league, preparing players, coaches, officials, trainers, and front-office staff for the NBA while acting as the league's research and development laboratory.

The Westchester Knicks were founded in March 2014, and they tipped off their inaugural season that November. In doing so, they became the 18th franchise of what was then the NBA's Development League, as well as Westchester County's first-ever professional sports franchise. A name-the-team contest saw them adopt the Knickerbocker moniker of their NBA affiliate, as well as the classic orange, blue, and white color scheme that has become synonymous with New York basketball. In November 2016, Westchester revealed its newest teammate, a mascot name Hudson. Donning #914, Westchester County's area code, Hudson enhances the game experience through fan interactions, swift dance moves, and his ability to drain backwards half-court shots.

Affectionately nicknamed the 'Dub Knicks,' the team plays all 24 regular-season home games at the Westchester County Center in White Plains, only ten minutes from the Knicks Practice Facility in Greenburgh. The regular season runs November through March, with playoffs culminating in April. During games, fans can expect a fun, family-friendly environment, highlighted by dancers, entertainment squads, and off-the-court fun. They can also expect to see some of basketball's rising stars in high-level competition, looking to make an impact at the next level – the NBA.

The 2017-18 Westchester Knicks will be led once again by Mike Miller, who heads into his third season as the head coach. The team welcomes Craig Robinson, the newly appointed vice president of player development and G League operations, to the Knicks' leadership team this season while New York Knicks Legend Allan Houston returns for his fourth season as the Westchester Knicks' general manager. Under Houston's leadership, the team has had four players receive an NBA Call-Up (Langston Galloway, New York Knicks; Jimmer Fredette, New Orleans Pelicans and New York Knicks; Thanasis Antetokoumpo, New York Knicks; Chasson Randle, Philadelphia 76ers and New York Knicks).

Staff Directory

VP, Player Development & G League Operations...	Craig Robinson
General Manager.....	Allan Houston
Head Coach.....	Mike Miller
Assistant Coach.....	Derrick Alston
Director, Basketball Operations.....	Joel Abelson
Vice President, Sales & Business Operations.....	Kevin Bovet
Director, Marketing & Public Relations.....	Katie Hatch
Director, Marketing Partnerships.....	Marc Miller
Manager, Ticket Sales.....	Max Finley
Event Presentation.....	Chris Murray
Coordinator, Fan Development & Group Sales.....	Khadjah Campbell
Account Executive, Marketing Partnerships.....	Matthew Walker
Account Executives	Chris Balbo, Michael DeChello, Erin Felix, Thomas Kilkenny, Kevin McMahon
Trainee, Fan Development.....	Lauren Yazzetta
Student Associate, Marketing & Public Relations	Kayla Shults



2017-18 Schedule

Nov.	Saturday 4	...at Windy City Bulls 8:00 p.m.	Jan.	Tuesday 2	...vs. Grand Rapids Drive 7:00 p.m.
	Monday 6	...at Delaware 87ers 7:00 p.m.		Friday 5	...at Canton Charge 7:00 p.m.
	Tuesday 7	...at Delaware 87ers 6:30 p.m.		Sunday 7	...vs. Austin Spurs 5:00 p.m.
	Friday 10	...vs. Grand Rapids Drive 7:00 p.m.		Wednesday 17	...vs. Long Island Nets 7:00 p.m.
	Sunday 12	...vs. Raptors 905 3:00 p.m.		Thursday 18	...at Maine Red Claws 7:00 p.m.
	Tuesday 14	...at Raptors 905 11:00 a.m.		Saturday 20	...at Maine Red Claws 7:00 p.m.
	Friday 17	...vs. Greensboro Swarm 7:00 p.m.		Tuesday 23	...vs. Canton Charge 11:00 a.m.
	Sunday 19	...vs. Lakeland Magic 3:00 p.m.		Saturday 27	...vs. Erie BayHawks 5:00 p.m.
	Friday 24	...at Greensboro Swarm 2:00 p.m.		Wednesday 31	...at Raptors 905 11:00 a.m.
	Monday 27	...vs. Windy City Bulls 7:00 p.m.	Feb.	Friday 2	...vs. Greensboro Swarm 7:00 p.m.
	Wednesday 29	...vs. Maine Red Claws 11:00 a.m.		Saturday 3	...at Canton Charge 7:00 p.m.
Dec.	Saturday 2	...at Ft. Wayne Mad Ants 7:00 p.m.		Thursday 5	...vs. Delaware 87ers 7:00 p.m.
	Monday 4	...vs. Maine Red Claws 7:00 p.m.		Saturday 10	...vs. Delaware 87ers 5:00 p.m.
	Wednesday 6	...vs. Fort Wayne Mad Ants 7:00 p.m.		Wednesday 21	...vs. Iowa Wolves 7:00 p.m.
	Friday 8	...vs. Texas Legends 7:00 p.m.		Saturday 24	...vs. Raptors 905 3:00 p.m.
	Sunday 10	...at Northern Arizona Suns 5:00 p.m.	Mar.	Sunday 4	...at Lakeland Magic 3:00 p.m.
	Tuesday 12	...at Reno Bighorns 10:00 p.m.		Tuesday 6	...at Long Island Nets 7:00 p.m.
	Friday 15	...at South Bay Lakers 10:00 p.m.		Thursday 8	...vs. Long Island Nets 7:00 p.m.
	Saturday 16	...at Santa Cruz Warriors 10:00 p.m.		Saturday 10	...at Wisconsin Herd 8:00 p.m.
	Tuesday 19	...vs. Salt Lake City Stars 7:00 p.m.		Tuesday 13	...at Erie BayHawks 7:00 p.m.
	Thursday 21	...vs. Lakeland Magic 7:00 p.m.		Friday 16	...at Windy City Bulls 8:00 p.m.
	Saturday 23	...vs. Wisconsin Herd 5:00 p.m.		Saturday 17	...at Grand Rapids Drive 7:00 p.m.
	Tuesday 26	...at Fort Wayne Mad Ants 7:00 p.m.		Wednesday 21	...at Wisconsin Herd 8:00 p.m.
	Friday 29	...at Long Island Nets 7:00 p.m.		Friday 23	...vs. Erie BayHawks 7:00 p.m.

John Starks Alumni Relations and Fan Development Advisor

Currently in his 14th season as a member of Knicks front office after tenure as one of the most popular, tenacious and electrifying players in team history...Named to current post on Oct. 6, 2004...Involved in day-to-day efforts to expand Knicks Alumni Relations, Community Relations and Fan Development programs...Provides support in sponsor, suite sales and marketing efforts.

All-out style stamped him as one of city's most popular athletes during memorable eight-year Knicks career (1990-91 through 1997-98)...NBA All-Star in 1994, All-Defensive Second Team in 1992-93, League's Sixth Man of the Year in 1996-97...Averaged 14.1 points as a Knick and played key role on 1994 Eastern Conference Championship team...Knicks' all-time career leader in three-point field goals (982), 12th in total points (8,489), eighth in assists (2,394), seventh in steals (711)...Authored one of the most famous plays in team history - "The Dunk" - in final minute of NY's win over Chicago in Game Two of 1993 Eastern Conference Finals (May 25, 1993).

Averaged 12.5 points over standout 13-year NBA career with Golden State (1988-89, and 1998-99 through 1999-2000), Knicks (1990-91 through 1997-98), Chicago (1999-2000) and Utah (2000-01 through 2001-02)...Went 1,222-3,591 (.340) career from three-point range...Honored as Knicks Legend representing the decade of the 1990s on Feb. 23, 2011.

In front office position, continues longstanding tradition of community involvement established during his playing days...Perennial figure in Metropolitan area with myriad of youth-oriented efforts...Established The John Starks Foundation in 1994 to provide monetary grants to NY, CT, NJ and Tulsa, OK college bound students who demonstrate academic



Michelle Farsi, MSG Photos

Basketball and Business Operations Representative Larry Johnson

Emotional leader of 1990s Knicks and the key figure in one of Madison Square Garden's Defining Moments, formally returned to the organization when he was named to current position on Apr. 8, 2012...In his post, LJ works closely with the community relations department, working to support the Garden of Dreams Foundation and on fan development...Also works in tandem with the marketing and partnership departments, with involvement in numerous business initiatives...Quote: "Being active in the community is something I've done since I retired. Going out and meeting people, whenever the Knicks need a face in the business world or the community, I look forward to it."

Spent the final five years of NBA career in New York...Joined Knicks when he was acquired from Charlotte on Jul. 14, 1996 for Anthony Mason and Brad Lohaus...Averaged 12.3 points in 330 games (327 starts) as a Knick from 1996-97 through 2000-01, including 15.5 in 1997-98...Knicks co-captain in each of his last four seasons...Helped lead NYK to NBA Playoffs in each of his five Knicks seasons, climaxed by 1999 Eastern Conference Championship...Ranks 38th on all-time Knicks career scoring list (4,045 points)...Authored one of the most famous shots in NBA history, fabled four-point play (3PT FGM+FTM) with :05.7 left in Game Three of 1999 East Finals vs. Indiana (Jun. 5, 1999), keying 92-91 Knicks win and eventual series triumph.

Averaged 16.2 points and 7.5 rebounds in 10-year playing career with Charlotte (1991-92 through 1995-96) and Knicks (1996-97 through 2000-01)...As a Hornet, was NBA Rookie of the Year in 1992 and a two-time NBA All-Star (1993, 1995)...Earned All-NBA Second Team honors in 1993 and All-Rookie first team citation in 1992...Averaged 20-plus points twice as a Hornet, with career-high 22.1 in 1992-93...First pick overall (by Hornets) in 1991 NBA Draft...Hampered by back pain in final season; announced retirement on Oct. 10, 2001.

48 years old (Mar. 14, 1969; Tyler, TX)...Member of UNLV's NCAA Championship squad of 1990, and earned Sporting News College Player of the Year, Naismith Award and Wooden Award in 1991...Heavily involved in Make-A-Wish program during playing days...In 1994, donated \$1 million towards the building of the Larry Johnson Recreation Center in co-operation with the City of Dallas...Dallas native now lives in his adopted New York.



Nathaniel S. Butler, NBAE/Getty Images



Nathaniel S. Butler, NBAE/Getty Images

achievement, a commitment to community service and financial need. Hosts an annual celebrity golf tournament in Greenwich, CT to benefit the John Starks Foundation's 3-Point Scholarship. For more than a decade, oversaw John Starks Youth Basketball Camp in Purchase, NY. In 1997, was male winner of Hank Iba Citizen Athlete Award, in addition to earning "Good Guy" Award from New York Press Photographers Association...In business arena, is partner for revolutionary Zipway sports, medical and adaptive apparel unveiled in April 2007 (www.zipwaybrand.com) and now an official NBA licensee... Spokesperson and partner for www.totalbodyboard.com a sports performance training equipment created by 3 time Olympian Charles Austin ... Motivational speaker who has addressed some of the area's most prestigious business firms...For news and community updates, visit www.johnstarks.org.

52 years old (Aug. 10, 1965; Tulsa, OK)... Served for two seasons (2002-03 and 2003-04) as head coach of USBL's Westchester Wildfire... John's autobiography, John Starks: My Life, was released by Sports Publishing in 2004...Inducted into Oklahoma Sports Hall of Fame on Aug. 16, 2011...John and wife Jacqueline have three children, John Jr. (30), Chelsea (25) and Tiara (17). The Starks family lives in Stamford, CT.

Team Behind the Team

Front Office



EXECUTIVE MANAGEMENT Jordan Solomon Executive Vice President, MSG Sports	EXECUTIVE MANAGEMENT Jamaal Lesane Vice President, Legal & Business Affairs, Team & Sports Operations	EXECUTIVE MANAGEMENT John Master Senior Vice President, Legal & Business Affairs, Sports Operations	EXECUTIVE MANAGEMENT Jeanine McGroarty Senior Vice President, Finance	EXECUTIVE MANAGEMENT Mark Piazza Senior Vice President, Sports Team Operations	EXECUTIVE MANAGEMENT Marc Schoenfeld Deputy General Counsel & Senior Vice President, Legal & Business Affairs, Team Operations	PUBLIC RELATIONS Jonathan Supranowicz Vice President, Public Relations
---	--	--	--	---	---	---



PUBLIC RELATIONS Ryan Watson Vice President, Communications, MSG Sports	PUBLIC RELATIONS Gregg Schwartz Director, Media Relations	PUBLIC RELATIONS Derek Lapinski Manager, Media Relations	PUBLIC RELATIONS Mallory Kwitter Manager, Publicity, MSG Sports	PUBLIC RELATIONS Shakeemah Simmons-Winter Coordinator, Public Relations	PUBLIC RELATIONS Dennis D'Agostino Team Historian & Writer	KNICKS BUSINESS OPERATIONS Kristin Bernert Senior Vice President, Business Operations
--	--	---	--	--	---	--



KNICKS BUSINESS OPERATIONS Artie Bayes Director, Alumni/Player Relations	KNICKS BUSINESS OPERATIONS Cal Ramsey CR Representative & Director, Special Projects	KNICKS BUSINESS OPERATIONS Tiffany Reaves Manager, Community Programs	KNICKS BUSINESS OPERATIONS Troy Bowers Manager, Youth Basketball Development	KNICKS BUSINESS OPERATIONS Brett Tessier Manager, Fan Experiences & Events	MARKETING Alonso Davila Senior Vice President, Creative Director	MARKETING Randy McKelvey Senior Vice President, Integrated Media Planning
---	---	--	---	---	---	--



MARKETING Rebecca Valle Director, Marketing Strategy	MARKETING Jonah Ballow Director, Digital	MARKETING Jared Siegel Director, Digital Content	MARKETING Ata Movassaghi Manager, Marketing Strategy	MARKETING Taylor Krause Coordinator, Marketing Strategy	MARKETING Thomas Zweibel Manager, Digital Video Platforms	MARKETING Rebecca Roberts Coordinator, Digital Platforms
---	---	---	---	--	--	---



FAN DEVELOPMENT & YOUTH PROGRAMMING Rick Nadeau Vice President, Fan Development & Youth Programming	FAN DEVELOPMENT & YOUTH PROGRAMMING Brendan Callahan, Director, Youth Basketball Programs	FAN DEVELOPMENT & YOUTH PROGRAMMING Chris Jean Director, Fan Development	FAN DEVELOPMENT & YOUTH PROGRAMMING Becca Genevov Coordinator, Fan Development	EVENT PRESENTATION Marc Bauman Senior Vice President & Executive Producer	EVENT PRESENTATION Shawn Bennett Vice President, Event Presentation	EVENT PRESENTATION Lindsay Rodolico Director, Event Presentation
--	--	---	---	--	--	---

Team Behind the Team

Front Office



EVENT PRESENTATION Melissa Unterstein Director, Dance & Performance Teams	EVENT PRESENTATION Kristina Cella, Manager, Entertainment & Event Presentation	EVENT PRESENTATION Ray Castoldi Music Director	EVENT PRESENTATION Daniel Ferreira Video Production Manager	EVENT PRESENTATION Mike Walczewski, Public Address Announcer	MSG PHOTO SERVICES George Kalinsky Official Photographer of Madison Square Garden	MSG PHOTO SERVICES Rebecca Taylor Vice President, MSG Photo Services
--	---	---	--	---	--	---



MSG PHOTO SERVICES Carly Boyle Editor, MSG Photo Services	MSG PHOTO SERVICES Zachary Lane Manager, MSG Photo Services	MSG PHOTO SERVICES Taylor Wilder Coordinator, MSG Photo Services	FINANCE Vicki Mauseth Director, Finance	FINANCE Angela DellaFortuna Accounting Manager	FINANCE Sarah Sobek Accounting Manager	FINANCE Michael Voge Manager, Finance
--	--	---	--	---	---	--



FINANCE Amanda Remy Staff Accountant	LEGAL & BUSINESS AFFAIRS Riana Poitano Senior Counsel, Legal & Business Affairs, Sports Operations	LEGAL & BUSINESS AFFAIRS Gregory Lullo Counsel, Legal & Business Affairs, Sports Operations	LEGAL & BUSINESS AFFAIRS Kimberlie LaSalle Director, Legal & Business Affairs, Sports Operations	LEGAL & BUSINESS AFFAIRS Maria Roubos Senior Administrative Assistant	PEOPLE PRACTICES Eric Miller Vice President, People Practices	PEOPLE PRACTICES Emily Bonfanti Director, People Practices
---	---	--	---	--	--	---



PEOPLE PRACTICES Michelle Nodiff Director, People Practices	PEOPLE PRACTICES Matthew Resnick Manager, People Practices	PEOPLE PRACTICES Scott Laine People Practices Specialist	TICKET SALES, SERVICE, RETENTION & OPERATIONS Marc Jackson Vice President, Season Membership Sales	TICKET SALES, SERVICE, RETENTION & OPERATIONS Christie Landi Vice President, Sports & Entertainment Group Sales & Service	TICKET SALES, SERVICE, RETENTION & OPERATIONS Alan Latkovic Vice President, Service & Retention	TICKET SALES, SERVICE, RETENTION & OPERATIONS Curran Raclin Jr. Vice President, Sales Operations & Analytics
--	---	---	---	--	--	---



TICKET SALES, SERVICE, RETENTION & OPERATIONS Matthew Schulman Director, Group Sales	TICKET SALES, SERVICE, RETENTION & OPERATIONS Brendan Long Director, New Business	TICKET SALES, SERVICE, RETENTION & OPERATIONS Tyson Christensen Director, Service & Retention	TICKET SALES, SERVICE, RETENTION & OPERATIONS German Montero Manager, New Business	TICKET SALES, SERVICE, RETENTION & OPERATIONS Deia Nassar Manager, Sales Process	TICKET SALES, SERVICE, RETENTION & OPERATIONS Leo Parsons Manager, Sales Process	TICKET SALES, SERVICE, RETENTION & OPERATIONS Darolyn Pierce Coordinator, CRM
---	--	--	---	---	---	--

Team Behind the Team

Front Office



TICKET SALES, SERVICE, RETENTION & OPERATIONS
Nicole Melfi
Premium Experience Specialist



TICKET SALES, SERVICE, RETENTION & OPERATIONS
Boris Berezia
Client Relationship Specialist



TICKET SALES, SERVICE, RETENTION & OPERATIONS
Caroline Dunn
Client Relationship Specialist



TICKET SALES, SERVICE, RETENTION & OPERATIONS
Robert Elman
Client Relationship Specialist



TICKET SALES, SERVICE, RETENTION & OPERATIONS
Michelle Fiabane
Client Relationship Specialist



TICKET SALES, SERVICE, RETENTION & OPERATIONS
Kelsey Finger
Client Relationship Specialist



TICKET SALES, SERVICE, RETENTION & OPERATIONS
Bryan Fried
Client Relationship Specialist



TICKET SALES, SERVICE, RETENTION & OPERATIONS
Stephen Graf
Client Relationship Specialist



TICKET SALES, SERVICE, RETENTION & OPERATIONS
Austin Scherfing
Client Relationship Specialist



TICKET SALES, SERVICE, RETENTION & OPERATIONS
Adam Squitto
Client Relationship Specialist



TICKET SALES, SERVICE, RETENTION & OPERATIONS
Kersten Taddeo
Client Relationship Specialist



TICKET SALES, SERVICE, RETENTION & OPERATIONS
Sari Brandwine
Senior Account Executive



TICKET SALES, SERVICE, RETENTION & OPERATIONS
Jessica Afriyiem
Senior Account Executive



TICKET SALES, SERVICE, RETENTION & OPERATIONS
Matthew Cohn
Senior Account Executive



TICKET SALES, SERVICE, RETENTION & OPERATIONS
Andrew Farco
Account Executive, Season Subscriptions



TICKET SALES, SERVICE, RETENTION & OPERATIONS
Kyle George
Account Executive, Season Subscriptions



TICKET SALES, SERVICE, RETENTION & OPERATIONS
Dylan Glickstern
Account Executive, Season Subscriptions



TICKET SALES, SERVICE, RETENTION & OPERATIONS
Thomas Padula
Account Executive, Season Subscriptions



TICKET SALES, SERVICE, RETENTION & OPERATIONS
Eric Pobjielski
Account Executive, Season Subscriptions



TICKET SALES, SERVICE, RETENTION & OPERATIONS
Michael Proska
Account Executive, Season Subscriptions



TICKET SALES, SERVICE, RETENTION & OPERATIONS
Jeff Rezach
Account Executive, Season Subscriptions



TICKET SALES, SERVICE, RETENTION & OPERATIONS
Chris Tedesco
Account Executive, Season Subscriptions



TICKET SALES, SERVICE, RETENTION & OPERATIONS
Alexis Kalchbrenner
Manager, Ticket Sales Operations



TICKET SALES, SERVICE, RETENTION & OPERATIONS
Michael Rucker
Manager, Ticket Sales Operations



TICKET SALES, SERVICE, RETENTION & OPERATIONS
Emily Ashken
Coordinator, Sales Operations



TICKET SALES, SERVICE, RETENTION & OPERATIONS
Mark Buensuceso
Coordinator, Sales Operations



TICKET SALES, SERVICE, RETENTION & OPERATIONS
Iliana Valor
Coordinator, Sales Operations



TICKET SALES, SERVICE, RETENTION & OPERATIONS
Mike Kitlas
Account Executive, Group Sales



TICKET SALES, SERVICE, RETENTION & OPERATIONS
Cara Chernow
Group Sales Specialist



TICKET SALES, SERVICE, RETENTION & OPERATIONS
Evan Doyle
Group Sales Specialist



TICKET SALES, SERVICE, RETENTION & OPERATIONS
Kyle Heiden
Group Sales Specialist



TICKET SALES, SERVICE, RETENTION & OPERATIONS
Timothy Holder
Group Sales Specialist



TICKET SALES, SERVICE, RETENTION & OPERATIONS
Eli Kaufman
Group Sales Specialist



TICKET SALES, SERVICE, RETENTION & OPERATIONS
Nicholas Palumbo
Group Sales Specialist



TICKET SALES, SERVICE, RETENTION & OPERATIONS
Cole Schlesinger
Group Sales Specialist

Team Behind the Team

Front Office



TICKET SALES, SERVICE, RETENTION & OPERATIONS
Timothy Dunkel
Sales Representative



TICKET SALES, SERVICE, RETENTION & OPERATIONS
Britani Eaton
Sales Representative



TICKET SALES, SERVICE, RETENTION & OPERATIONS
Alexandra Gilligan
Sales Representative



TICKET SALES, SERVICE, RETENTION & OPERATIONS
Leah Glickstein
Sales Representative



TICKET SALES, SERVICE, RETENTION & OPERATIONS
Jamal Harris
Sales Representative



TICKET SALES, SERVICE, RETENTION & OPERATIONS
Eric Johnson
Sales Representative



TICKET SALES, SERVICE, RETENTION & OPERATIONS
Thomas Kilkenny
Sales Representative



TICKET SALES, SERVICE, RETENTION & OPERATIONS
Lindsey Lerg
Sales Representative



TICKET SALES, SERVICE, RETENTION & OPERATIONS
Demi McEntee
Sales Representative



TICKET SALES, SERVICE, RETENTION & OPERATIONS
Max Rabuse
Sales Representative



TICKET SALES, SERVICE, RETENTION & OPERATIONS
Eli Rouso
Sales Representative



TICKET SALES, SERVICE, RETENTION & OPERATIONS
Anthony Santiago
Sales Representative



TICKET SALES, SERVICE, RETENTION & OPERATIONS
Dan Schulman
Sales Representative



TICKET SALES, SERVICE, RETENTION & OPERATIONS
Brandon Schultz
Sales Representative



TICKET SALES, SERVICE, RETENTION & OPERATIONS
Thomas Triglia
Sales Representative



TICKET SALES, SERVICE, RETENTION & OPERATIONS
Bo Winsor
Sales Representative



TICKET SALES, SERVICE, RETENTION & OPERATIONS
Eric Handler
Manager, Revenue Planning & Operations



TICKET SALES, SERVICE, RETENTION & OPERATIONS
Lori Wickham
Executive Administrative Assistant



PREMIUM HOSPITALITY
Robert Sullivan
Senior Vice President, Premium Hospitality Sales & Service



PREMIUM HOSPITALITY
Dashawnda Brown
Vice President, Premium Hospitality Service



PREMIUM HOSPITALITY
Dan Asip
Director, Premium Account Service



PREMIUM HOSPITALITY
Ryan England
Director, Premium Hospitality Sales



PREMIUM HOSPITALITY
Scott McGinn
Director, Premium Hospitality Sales



PREMIUM HOSPITALITY
Melinda C. Smith
Senior Manager, Premium Hospitality Service



PREMIUM HOSPITALITY
Alexandra Aldrich
Manager, Premium Hospitality Sales



PREMIUM HOSPITALITY
Kevin Becker
Manager, Premium Hospitality Sales



PREMIUM HOSPITALITY
Phil Valente
Manager, Premium Hospitality Sales



PREMIUM HOSPITALITY
Caroline Crozier
Premium Account Manager



PREMIUM HOSPITALITY
Michael Murray
Premium Account Manager



PREMIUM HOSPITALITY
Rachel Nelson
Premium Account Manager



PREMIUM HOSPITALITY
Katie Palen
Premium Account Manager



PREMIUM HOSPITALITY
Jordan Schwartz
Premium Account Manager



PREMIUM HOSPITALITY
Chelsea White
Premium Account Manager



PREMIUM HOSPITALITY
Jennifer Cook
Operations Coordinator



PREMIUM HOSPITALITY
Lacey Novell
Operations Coordinator

Team Behind the Team



PREMIUM HOSPITALITY Allison Perretti SNR Operations Coordinator	PREMIUM HOSPITALITY Ebony Williams Senior Administrative Assistant	MARKETING PARTNERSHIPS ACCOUNT MANAGEMENT Justin Johnson Senior Vice President, Account Management	MARKETING PARTNERSHIPS ACCOUNT MANAGEMENT Lisa Aulebach Vice President, Entertainment Strategy & Partnership Engagement	MARKETING PARTNERSHIPS ACCOUNT MANAGEMENT Tom Cerasoli Vice President, Account Planning	MARKETING PARTNERSHIPS ACCOUNT MANAGEMENT Kristofor Ehgren Vice President, Account Planning	MARKETING PARTNERSHIPS ACCOUNT MANAGEMENT Andrew Karson Vice President, Digital Activation & Strategy
--	---	---	--	--	--	--



MARKETING PARTNERSHIPS ACCOUNT MANAGEMENT Andrew Berkowitz Director, Account Planning	MARKETING PARTNERSHIPS ACCOUNT MANAGEMENT David DiLello Director, Account Planning	MARKETING PARTNERSHIPS ACCOUNT MANAGEMENT Catie Fenzel Director, Account Planning	MARKETING PARTNERSHIPS ACCOUNT MANAGEMENT Dylan Kramer Director, Account Planning	MARKETING PARTNERSHIPS ACCOUNT MANAGEMENT Bryan Miranda Director, Account Planning	MARKETING PARTNERSHIPS ACCOUNT MANAGEMENT Mike Vena Director, Account Activation	MARKETING PARTNERSHIPS ACCOUNT MANAGEMENT Natasha Najemian Director, Partnership Activation & Development
--	---	--	--	---	---	--



MARKETING PARTNERSHIPS ACCOUNT MANAGEMENT David Rothstein Director, Digital Activation & Development	MARKETING PARTNERSHIPS ACCOUNT MANAGEMENT Steven Olwell Senior Manager, Account Planning	MARKETING PARTNERSHIPS ACCOUNT MANAGEMENT Don Gregory Senior Manager, Account Activation	MARKETING PARTNERSHIPS ACCOUNT MANAGEMENT Markie Cohen Manager, Account Planning	MARKETING PARTNERSHIPS ACCOUNT MANAGEMENT Kevin DelleDonne Manager, Account Planning	MARKETING PARTNERSHIPS ACCOUNT MANAGEMENT Sydney Di Maggio Manager, Account Planning	MARKETING PARTNERSHIPS ACCOUNT MANAGEMENT Joseph Monte Manager, Account Planning
---	---	---	---	---	---	---



MARKETING PARTNERSHIPS ACCOUNT MANAGEMENT Stephen Smyth Manager, Account Planning	MARKETING PARTNERSHIPS ACCOUNT MANAGEMENT Katty Villapando Manager, Account Planning	MARKETING PARTNERSHIPS ACCOUNT MANAGEMENT Zach Lazare Manager, Account Activation	MARKETING PARTNERSHIPS ACCOUNT MANAGEMENT Jimmy Brennan Coordinator, Account Activation	MARKETING PARTNERSHIPS ACCOUNT MANAGEMENT Matthew Heineman Coordinator, Account Activation	MARKETING PARTNERSHIPS ACCOUNT MANAGEMENT Megan Fry Coordinator, Account Management	MARKETING PARTNERSHIPS BUSINESS SOLUTIONS Evan Frankel Senior Vice President, Business Solutions
--	---	--	--	---	--	---



MARKETING PARTNERSHIPS BUSINESS SOLUTIONS Brandon Templeton Vice President, Business Solutions	MARKETING PARTNERSHIPS BUSINESS SOLUTIONS Claire Kaido Manager, Business Solutions	MARKETING PARTNERSHIPS BUSINESS SOLUTIONS Katrina Schaefer Manager, Business Solutions	MARKETING PARTNERSHIPS BUSINESS SOLUTIONS Allison Rousos Design Director, Business Solutions	MARKETING PARTNERSHIPS BUSINESS SOLUTIONS Zuly Beltre Designer, Business Solutions	MARKETING PARTNERSHIPS BUSINESS SOLUTIONS Mohammad Chowdhury Junior Designer, Business Solutions	MARKETING PARTNERSHIPS BUSINESS SOLUTIONS Samantha Story Junior Designer, Business Solutions
---	---	---	---	---	---	---

Front Office

Team Behind the Team



MARKETING PARTNERSHIPS TEAM SALES Mike Lehr Senior Vice President, Team Sales	MARKETING PARTNERSHIPS TEAM SALES Dave Decina Vice President, Team Sales	MARKETING PARTNERSHIPS TEAM SALES Bill Smith Vice President, Team Sales	MARKETING PARTNERSHIPS TEAM SALES Joseph Grippio Director, Team Sales	MARKETING PARTNERSHIPS TEAM SALES Kate Pratt Director, Team Sales	MARKETING PARTNERSHIPS TEAM SALES Nicholas Sizer Director, Team Sales & MSG Signage
--	---	--	--	--	--



MARKETING PARTNERSHIPS TEAM SALES Ryan Byors Manager, Team Sales	MARKETING PARTNERSHIPS TEAM SALES Ryan Nowack Manager, Team Sales	MARKETING PARTNERSHIPS TEAM SALES Matthew Walker Manager, Team Sales	MARKETING PARTNERSHIPS TEAM SALES Tessa Lester Coordinator, Team Sales	MARKETING PARTNERSHIPS TEAM SALES Quincy McKean Coordinator, Team Sales
---	--	---	---	--

Front Office



Rebecca Taylor, MSG Photos



GARDEN of DREAMS

The Garden of Dreams Foundation is a non-profit organization that works with The Madison Square Garden Company and MSG Networks Inc. to positively impact the lives of children facing obstacles. The Foundation works with 28 partner organizations throughout the tri-state area, including hospitals, wish organizations and community-based organizations, to reach children who are facing challenges such as homelessness, extreme poverty, illness and foster care.

Since it began in 2006, Garden of Dreams has used the magic of MSG and MSG Networks - including the Rangers, Knicks, Liberty, Rockettes, famed showplaces and two sports and entertainment networks - to brighten the lives of more than 350,000 children and their families. The Foundation takes pride in its commitment to truly change lives, hosting more than 500 events and programs each year.

In addition, through its Garden of Dreams Giving program, the Foundation helps its partner organizations through the direct support of scholarships and long-lasting community projects such as the refurbishment of pediatric areas at local hospitals, basketball courts and community centers - with plans for many more vital civic enhancements in the years to come.

For more information on the Garden of Dreams Foundation, please call 212-465-4170 or visit gardenofdreamsfoundation.org.



NBA Cares

NBA Cares is the league's global social responsibility program that builds on the NBA's mission of addressing important social issues. NBA Cares programs and participants have provided more than 4.1 million hours of hands-on service and created more than 1,115 places where kids and families can live, learn or play in communities around the world. The NBA also engages more than 18 million youth annually, inspiring play and teaching the values of the game. NBA Cares works with internationally recognized youth-serving programs that support education, youth and family development, and health-related causes, including: Thurgood Marshall College Fund, Special Olympics, YMCA of the USA, Boys & Girls Clubs of America, UNICEF, the Make-A-Wish Foundation, Share Our Strength and GLSEN.



KNICKS in the community

The Knicks Community Relations, Fan Experiences and Events group is committed to supporting philanthropic programs of excellence that give back to fans in the Tri-State and produces high profile, fan first touch points utilizing team assets for community members, fans, suite holders and our partners. In partnership with the Garden of Dreams Foundation, MSG Sports Teams continue to provide unique experiences to make dreams come true for children facing obstacles, reach new fans and enhance social responsibility league platforms.



Players



No.	Player	Position	Height	Weight	Born	Prior to NBA/Home Country	Yrs. Pro
0	Jamel Artis	F	6-7	215	Jan. 13, 1993	Pittsburgh/USA	R
31	Ron Baker	G	6-4	220	Mar. 30, 1993	Wichita State/USA	1
8	Michael Beasley	F	6-9	235	Jan. 9, 1989	Kansas State/USA	9
21	Damyean Dotson	G	6-6	205	May 6, 1994	Houston/USA	R
3	Tim Hardaway Jr.	G	6-6	205	Mar. 16, 1992	Michigan/USA	4
18	Nigel Hayes	F	6-8	240	Dec. 6, 1994	Wisconsin/USA	R
14	Willy Hernangomez	C	6-11	240	May 27, 1994	Liga ACB/Spain	1
55	Jarrett Jack	G	6-3	200	Oct. 28, 1983	Georgia Tech/USA	12
00	Enes Kanter	C	6-11	245	May 20, 1992	Kentucky/Turkey	6
2	Luke Kornet	F/C	7-1	250	Jul. 15, 1995	Vanderbilt/USA	R
91	Mindaugas Kuzminskas	F	6-9	215	Oct. 19, 1989	Liga ACB/Lithuania	1
5	Courtney Lee	G	6-5	200	Oct. 3, 1985	Western Kentucky/USA	9
20	Doug McDermott	F	6-8	225	Jan. 3, 1992	Creighton/USA	3
13	Joakim Noah	C	6-11	230	Feb. 25, 1985	Florida/USA	10
11	Frank Ntilikina	G	6-5	190	Jul. 28, 1998	Strasbourg (France)/Belgium	R
9	Kyle O'Quinn	F/C	6-10	250	Mar. 26, 1990	Norfolk State/USA	5
6	Kristaps Porzingis	F/C	7-3	240	Aug. 2, 1995	Cajasol Seville (Spain)/Latvia	2
17	Xavier Rathan-Mays	G	6-4	205	Apr. 29, 1994	Florida State/Canada	R
1	Ramon Sessions	G	6-3	190	Apr. 11, 1986	Nevada, Reno/USA	10
42	Lance Thomas	F	6-8	235	Apr. 24, 1988	Duke/USA	6



Ron Baker / #31 / Guard



Height: 6-4
Weight: 220
Born: Mar. 30, 1993 in Hays, KS
High School: Scott City (Scott City, KS)
College: Wichita State
Years Pro: 1

Career Statistics

NBA REGULAR SEASON RECORD

Season	Team	G	Min	FGM	FGA	Pct.	3P	3PA	Pct.	FTM	FTA	Pct.	Off	Def	Tot	Ast	Stl	TO	Blk	Pts	RPG	APG	PPG
16-17	NYK	52	857	82	217	.378	23	86	.267	28	43	.651	12	86	98	107	34	56	8	215	1.9	2.1	4.1

NBA G LEAGUE REGULAR SEASON RECORD

Season	Team	G	Min	FGM	FGA	Pct.	3P	3PA	Pct.	FTM	FTA	Pct.	Off	Def	Tot	Ast	Stl	TO	Blk	Pts	RPG	APG	PPG
16-17	WES	4	145	17	40	.425	8	18	.444	8	14	.571	3	18	21	28	11	14	2	50	5.3	7.0	12.5

CAREER HIGHS

Min 40	vs. MIA	Mar. 29, 2017	FT 4	at MIL	Jan. 6, 2017	Ast 8	vs. TOR	Apr. 9, 2017
FG 6	at GSW	Dec. 15, 2016	FTA 4	Done 3 times		Stl 2	Done 8 times	
FGA 12	Done 2 times		Off 2	vs. MIA	Mar. 29, 2017	TO 4	Done 2 times	
3P 4	vs. ATL	Jan. 16, 2017	Def 8	vs. TOR	Apr. 9, 2017	Blk 2	at TOR	Jan. 15, 2017
3PA 7	vs. ATL	Jan. 16, 2017	Reb 8	vs. TOR	Apr. 9, 2017	Pts 13	at GSW	Dec. 15, 2016

Biography

As A Professional: Hard-nosed, undrafted free agent signee became Garden favorite in rookie season, averaging 4.1 points, over 16.5 minutes, in 52 games (13 starts) in debut season of 2016-17...Owns five career double-figure scoring games...As a rookie, also played in four games (12.5 ppg) for Westchester Knicks in G-League...Originally signed by the Knicks as a free agent, Aug. 1, 2016 and re-signed on Aug. 7, 2017.

2016-17 (Knicks/G-League): Saw quality minutes in season's second half, playing key role in several Knicks victories...Averaged 4.1 ppg, 1.9 rpg and 2.1 apg with .378 shooting (82-217) over 16.5 mpg in 52 games (13 starts)...Went 23-86 (.267) from Downtown...**Season Highs: Points: 13* (Dec. 15 at Golden State); Assists: 8* (Apr. 9 vs. Toronto); Rebounds: 8* (Apr. 9 at Toronto)...Ranked 12th among NBA rookies in assists (2.1)...Also played four games (all starts, 12.5 ppg) for Westchester Knicks of NBA G-League...Had a total of six assignments/recalls from Westchester...Had five double-figure scoring games...Logged 30+ minutes five times...Earned regular rotation spot in final weeks, appearing in each of the season's last 23 games (Feb. 27-Apr. 12), with 22.9 mpg (527) over that span...Did not miss action due to injury...DNP (CD) 25 times; listed as inactive five times...As A Starter: Made 13 starts, averaging 6.2 ppg (80) with 33-88 FGA (.375) over 28.0 mpg (364)...Started three straight games, Jan. 16-19, his first career NBA starts...Started each of the season's last eight games (Mar. 29-Apr. 12)...**In The G-League:** Averaged 12.5 ppg on 17-40 FGA (.425) over 36.0 mpg in four games (all starts) for Westchester Knicks...G-League season-high 16 points on Feb. 26 vs. Erie...**Key Games:** Season-high 13 points (6-7 FGA) in 23 bench minutes in loss at Golden State, Dec. 15...After not seeing action for the game's first 36 minutes, played the entire fourth quarter of win at Milwaukee, Jan. 6, and authored huge role in Knicks' comeback from 18 down with six points (1-3 FGA, 4-4 FTA), four assists and two rebounds in 12 bench minutes...On Jan. 16, made first career NBA start in revamped lineup, with 12 points (4-9 FGA, season-high 4-7 from Downtown), three rebounds and two steals in 22 minutes in MLK Day loss to Hawks...Logged season-high 40 starting minutes in loss to Heat with six points (2-12 FGA), five rebounds and three assists, Mar. 29...Dished off team-high six assists with nine points (4-7 FGA), four rebounds and two steals in 37 starting minutes in win over Bulls, Apr. 4...Flirted with triple-double over 38 starting minutes in loss to Raptors, Apr. 9, with 11 points (5-12 FGA) and season-highs eight rebounds and eight assists.**

As A Collegian (Wichita State): Averaged 13.2 ppg on .433 career shooting with 242-655 (.369) from Downtown in four years at Wichita State, over 30.6 mpg in 124 games (121 starts)...Three-time All-Missouri Valley Conference First Team selection...MVC All-Defensive First Team as a senior in 2015-16; USA Today Second Team All-American and John Wooden Award All-American as a junior in 2014-15...Helped lead Shockers to NCAA tournament in all four of his seasons (Final Four as a freshman in 2012-13)...Scored a career-high 26 points at Evansville, Mar. 16, 2014; notched 14 career 20+ scoring games...Scored a career-high 14.7 ppg as a junior in 2014-15...Finished college career eighth on all-time Shocker career scoring list (1,636 pts) and second in 3PT FGM (242)...Led Shockers in scoring in junior and senior seasons; as a sophomore, finished second (13.1) to future Knick CleAnthony Early (16.4)...Shockers went 104-17 in his 121 career starts.

Personal: Ronald Delaine Baker...Nicknamed Ron Burgundy after famed movie character...Creator of the popular "Three-scope" effect adopted by the entire Knicks team, placing his fingers in circles around his eyes after a Knicks three-pointer to simulate looking through a telescope...Two favorite athletes growing up were Terrell Davis and Kirk Heinrich...Played for bronze medal-winning U.S. squad at 2015 Pan Am Games in Toronto.



Michael Beasley / #8 / Forward



Height: 6-9
Weight: 235
Born: Jan. 9, 1989 in Frederick, MD
High School: Notre Dame Prep (Fitchburg, MA)
College: Kansas State
Years Pro: 9

Career Statistics

NBA REGULAR SEASON RECORD

Season	Team	G	Min	FGM	FGA	Pct.	3P	3PA	Pct.	FTM	FTA	Pct.	Off	Def	Tot	Ast	Stl	TO	Blk	Pts	RPG	APG	PPG
08-09	MIA	81	2009	452	957	.472	33	81	.407	186	241	.772	110	329	439	83	41	121	37	1123	5.4	1.0	13.9
09-10	MIA	78	2328	468	1040	.450	28	102	.275	192	240	.800	123	375	498	100	80	131	49	1156	6.4	1.3	14.8
10-11	MIN	73	2361	561	1246	.450	60	164	.366	219	291	.753	118	291	409	158	54	195	52	1401	5.6	2.2	19.2
11-12	MIN	47	1087	221	497	.445	38	101	.376	61	95	.642	39	168	207	45	18	80	19	541	4.4	1.0	11.5
12-13	PHO	75	1554	310	766	.405	45	144	.313	94	126	.746	52	230	282	111	31	144	34	759	3.8	1.5	10.1
13-14	MIA	55	831	177	365	.499	21	54	.389	61	79	.772	31	141	172	42	23	57	21	436	3.1	0.8	7.9
14-15	MIA	24	505	92	212	.434	8	34	.235	20	26	.769	12	77	89	32	15	37	13	212	3.7	1.3	8.8
15-16	HOU	20	363	107	205	.522	3	9	.333	38	49	.776	29	69	98	16	11	24	9	255	4.9	0.8	12.8
16-17	MIL	56	935	216	406	.532	18	43	.419	78	105	.743	40	153	193	53	27	66	27	528	3.4	0.9	9.4
Totals		509	11973	2604	5684	.458	254	732	.347	949	1252	.758	554	1833	2387	640	300	855	261	6411	4.7	1.3	12.6

NBA PLAYOFFS

Season	Team	G	Min	FGM	FGA	Pct.	3P	3PA	Pct.	FTM	FTA	Pct.	Off	Def	Tot	Ast	Stl	TO	Blk	Pts	RPG	APG	PPG
08-09	MIA	7	178	34	88	.386	4	13	.308	13	17	.765	10	41	51	7	2	11	7	85	7.3	1.0	12.1
09-10	MIA	5	135	22	49	.449	1	2	.500	7	9	.778	10	19	29	3	4	13	0	52	5.8	0.6	10.4
13-14	MIA	4	23	5	10	.500	0	0	---	1	3	.333	2	2	4	2	0	1	0	11	1.0	0.5	2.8
15-16	HOU	5	80	22	46	.478	2	6	.333	6	7	.857	4	17	21	3	1	7	0	52	4.2	0.6	10.4
16-17	MIL	4	48	7	20	.350	3	5	.600	0	4	.000	2	7	9	1	1	2	1	17	2.3	0.3	4.3
Totals		25	464	90	213	.423	10	26	.385	27	40	.675	28	86	114	16	8	34	8	217	4.6	0.6	8.7

CAREER HIGHS

Min 48	Done 3 times	FT 12	at HOU	Jan. 30, 2012	Ast 9	at LAL	Nov. 16, 2012
FG 17	at SAC	Nov. 10, 2010	FTA 12	Done 3 times	Stl 5	Done 2 times	
FGA 31	at SAC	Nov. 10, 2010	Off 6	Done 4 times	TO 7	at OCT	Mar. 25, 2011
3P 4	Done 4 times	Def 14	vs. NYK	Apr. 12, 2009	Blk 4	at POR	Dec. 17, 2010
3PA 8	at ORL	Feb. 13, 2012	Reb 16	vs. NYK	Apr. 12, 2009	Pts 42	at SAC

Biography

Career Transactions: Drafted by Miami in first round (second overall) of 2008 NBA Draft. Traded to Minnesota for cash, a 2011 second round pick and a 2014 second round pick, Jul. 12, 2010. Signed by Phoenix as a free agent, Jul. 20, 2012; waived, Sep. 3, 2013. Signed by Miami as a free agent, Sep. 11, 2013. Signed by Memphis as a free agent, Sep. 25, 2014; waived, Oct. 9, 2014. Signed by Miami to 10-day contracts, Feb. 26 and Mar. 8, 2015; re-signed by Miami, Mar. 18, 2015. Signed by Houston as a free agent, Mar. 4, 2016. Traded to Milwaukee for Tyler Ennis, Sep. 22, 2016. Signed by Knicks as a free agent, Aug. 8, 2017. Also played two seasons in Chinese Basketball Association, 2014-15 and 2015-16.

As A Professional: Second overall pick in 2008 NBA Draft joins Knicks following a solid 2016-17 season for Milwaukee... Currently in his 10th NBA season, Knicks are his sixth team (Heat, Wolves, Suns, Rockets, Bucks)... Career averages of 12.6 ppg, 4.7 rpg and .458 shooting over 23.5 mpg in 509 career games (206 starts)... Career 254-732 (.347) from Downtown... Has averaged double-figure points in six of his nine prior NBA seasons, with career-high 19.2 ppg (20th in NBA) for Wolves in 2010-11... **Named to 2008-09 NBA All-Rookie First Team, and was named Eastern Conference Rookie of the Month for April 2009...** Played in Rising Stars Challenge at NBA All-Star Weekends in 2009 (Phoenix) and 2010 (Dallas)... Owns 12 career 30+ scoring games and one 40+ game (career-high 42 points for Wolves at Sacramento, Nov. 10, 2010)... Hauled in a career-high 16 rebounds for Heat vs. Knicks on Apr. 12, 2009, adding 28 points (12-19 FGA, 3-3 from Downtown)... **Has shot .529 (323-611) from the floor in last two seasons, with career-high .532 for Bucks in 2016-17...** Has averaged 8.7 ppg over 18.6 mpg in 25 career post-season games (five starts)... Member of Miami's 2013-14 Eastern Conference Championship team... **Early entry candidate (at age 19) in 2008 NBA Draft following one season at Kansas State. Selected by Miami in first round (second overall, following Derrick Rose by Chicago) of 2008 NBA Draft.**

2016-17 (Bucks): Solid off-the-bench contributor throughout Milwaukee's march to NBA Playoffs, despite late-season knee injury... Over 56 games (six starts), averaged 9.4 ppg on career-high .532 shooting (216-406) over 16.7 mpg... Went 18-43 (.419) from Downtown... **Season Highs: Points: 28 (Jan. 10 at San Antonio); Assists: 4 (twice); Rebounds: 10 (Nov. 17 at Miami)...** Led Bucks in scoring three times, rebounds three times... Notched three 20+ scoring games and one double-double (13 pts, season-high 10 reb on Nov. 17 at Miami)... Averaged 15.3 ppg (92) in his six starts... Scored a season-high 28 points (11-18 FGA) in 34 bench minutes at San Antonio, Jan. 10... Logged 30+ minutes four times with season-high 35 starting minutes in regular season finale on Apr. 12 at Boston (15 pts)... **Missed a total of 22 games due to injury...** Missed five games in December with left mid-foot sprain... Missed 17 games (Mar. 1-29) with hyperextended left knee suffered at Cleveland, Feb. 27... DNP (CD) four times... **In The Playoffs:** Came off the bench in four of Bucks' six games in first round loss to Raptors, with 4.3 ppg on 7-20 FGA (.350) over 12.0 mpg... Series high 13 points (5-9 FGA, 3-3 from Downtown) in 20 bench minutes in Game Three win, Apr. 20... DNP (CD) in Games Two and Six.

International Career (China): In addition to NBA career, also played parts of two seasons with Shandong Golden Stars of Chinese Basketball Association... In 2014-15, averaged 28.6 ppg in 37 games... In 2015-16, played in 40 games (24 starts) and averaged 31.9 ppg and 13.2 rpg en route to being named International MVP... MVP of CBA All-Star Game in both seasons with Shandong.

As A Collegian (Kansas State): In lone season at Kansas State, averaged 26.2 ppg and 12.4 rpg over 31.5 mpg in 33 games in 2007-08... Shot .532 from the floor... Named Freshman of the Year by The Sporting News and the United States Basketball Writers Assn... Multitude of honors also included unanimous First Team All-American from AP, NABC, The Sporting News and USBWA, along with Big 12 Player of the Year by the coaches and AP and First Team All-Conference and All-Rookie selections... Had a nation-high 28 double-doubles to break Carmelo Anthony's national freshman mark.

Personal: Michael Paul Beasley... Nicknamed B-Easy... Named MVP of 2007 McDonald's All-American Game... As a senior, led Notre Dame Prep to 35-3 mark and inaugural Prep School National Championship... As a junior, led Oak Hill Academy to school record 40 wins.



Damyeon Dotson / #21 / Guard

Guard / #3 / Tim Hardaway Jr.

Players



Height: 6-6
Weight: 205
Born: May 6, 1994 in Houston, TX
High School: Jack Yates (Houston, TX)
College: Houston
Years Pro: R

Career Statistics

COLLEGIATE RECORD

Season	Team	G	Min	FGM	FGA	Pct.	3P	3PA	Pct.	FTM	FTA	Pct.	Off	Def	Tot	Ast	Stl	TO	Blk	Pts	RPG	APG	PPG
12-13	ORE	37	1031	163	371	.439	47	143	.329	47	65	.723	32	98	130	33	34	51	5	420	3.5	0.9	11.4
13-14	ORE	33	786	116	265	.438	26	83	.313	53	66	.803	23	83	106	40	16	38	5	311	3.2	1.2	9.4
15-16	HOU	32	991	164	324	.506	62	169	.367	55	66	.833	62	155	217	40	22	33	6	445	6.8	1.3	13.9
16-17	HOU	32	1098	202	430	.470	108	244	.443	44	53	.830	49	173	222	36	29	33	5	556	6.9	1.1	17.4
Totals		134	3906	645	1390	.464	243	639	.380	199	250	.796	166	509	675	149	101	155	21	1732	5.0	1.1	12.9

Biography

As A Professional: Drafted by New York in the second round (44th overall) in the 2017 NBA Draft... Appeared on five games for the Knicks' entry in the 2017 NBA Summer League in Orlando to average 12.8 points, 5.0 rebounds and 25.3 minutes... Signed to contract on Aug. 7, 2017.

Career Highlights: Played first two seasons at Oregon before finishing career at Houston... Named All-AAC First Team as a senior and Honorable Mention as a junior at Houston... Selected to Pac-12 All-Freshman Team at Oregon... Honored as MVP of the 2017 Portsmouth Invitational Tournament after averaging 14.7 points, 6.0 assists and 5.7 rebounds in three games.

Senior (2016-17): Joined teammate Rob Gray to give the Cougars two All-Conference First Team selections in the same year for the first time since Carl Herrera and Craig Upchurch in 1990 in the Southwest Conference... Only Cougar to start all 32 games... Ranked among the nation's top 10 in three-point field goal percentage (44.3, 10th) and three-point field goals made per game (3.38, eighth)... One of only two players to rank among the AAC's top 10 in both scoring (17.4 ppg) and rebounding (6.9 rpg)... Ended his career having made at least one three-pointer in a school-record 32 straight games.

Junior (2015-16): In first season with Houston, was the only Cougar to start every game... One of three players to rank among the AAC's top 11 in both scoring (13.9 ppg) and rebounding (6.8 rpg)... Led Houston with six double-doubles... Scored a season-high 23 points twice, against Tulsa and East Carolina.

Sophomore (2013-14): Ranked as Oregon's fourth-leading scorer (9.4 ppg) and rebounder (3.2 rpg) while appearing in 33 games... Reached double-figure scoring in 16 games... Ranked third on the team in field goals made (116)... Scored a season-high 17 points twice, against San Francisco and Washington.

Freshman (2012-13): Started 36 of Oregon's 37 games... Ranked second on the team in scoring (11.4 ppg) and fourth in rebounding (3.5 rpg).



Stephen Pellegrino, NBAE/Getty Images

Players



Height: 6-6
Weight: 205
Born: Mar. 16, 1992 in Orinda, CA
High School: Palmetto Senior (Pinecrest, FL)
College: Michigan
Years Pro: 4

Career Statistics

NBA REGULAR SEASON RECORD

Season	Team	G	Min	FGM	FGA	Pct.	3P	3PA	Pct.	FTM	FTA	Pct.	Off	Def	Tot	Ast	Stl	TO	Blk	Pts	RPG	APG	PPG
13-14	NYK	81	1875	294	687	.428	130	358	.363	106	128	.828	19	102	121	66	44	47	7	824	1.5	0.8	10.2
14-15	NYK	70	1681	279	717	.389	121	354	.342	125	156	.801	12	144	156	127	20	82	14	804	2.2	1.8	11.5
15-16	ATL	51	864	114	265	.430	48	142	.338	50	56	.893	7	79	86	51	21	23	7	326	1.7	1.0	6.4
16-17	ATL	79	2154	415	912	.455	149	417	.357	164	214	.766	35	189	224	182	55	106	15	1143	2.8	2.3	14.5
Totals		281	6574	1102	2581	.427	448	1271	.352	445	554	.803	73	514	587	426	140	258	43	3097	2.1	1.5	11.0

NBA G LEAGUE REGULAR SEASON RECORD

Season	Team	G	Min	FGM	FGA	Pct.	3P	3PA	Pct.	FTM	FTA	Pct.	Off	Def	Tot	Ast	Stl	TO	Blk	Pts	RPG	APG	PPG
15-16	AUS/CAN	5	134	26	63	.413	12	37	.324	30	34	.882	2	11	13	10	3	9	0	94	2.6	2.0	18.8

NBA PLAYOFFS RECORD

Season	Team	G	Min	FGM	FGA	Pct.	3P	3PA	Pct.	FTM	FTA	Pct.	Off	Def	Tot	Ast	Stl	TO	Blk	Pts	RPG	APG	PPG
15-16	ATL	9	87	7	26	.269	2	14	.143	4	6	.667	0	9	9	7	0	3	1	20	1.0	0.8	2.2
16-17	ATL	6	200	27	82	.329	11	42	.262	12	19	.632	3	13	16	7	3	10	0	77	2.7	1.2	12.8
Totals		15	287	34	108	.315	13	56	.232	16	25	.640	3	22	25	14	3	13	1	97	1.7	0.9	6.5

CAREER HIGHS

Min 58	vs. NYK	Jan. 29, 2017	FT 9	Done 2 times	Ast 8	vs. NYK	Jan. 29, 2017	
FG 13	vs. CLE	Mar. 3, 2017	FTA 12	vs. NYK	Jan. 29, 2017	Stl 3	Done 7 times	
FGA 20	Done 2 times		Off 2	Done 6 times		TO 5	Done 5 times	
3P 6	Done 2 times		Def 8	vs. CLE	Apr. 9, 2017	Blk 2	Done 4 times	
3PA 12	vs. CLE	Jan. 30, 2014	Reb 9	vs. CLE	Apr. 9, 2017	Pts 36	vs. CLE	Mar. 3, 2017

Biography

As A Professional: After recording the best season of his career in 2016-17 with Atlanta, one of the game's rising young talents returned to the Knicks via free agent route in Summer '17... Earned 2013-14 NBA All-Rookie First Team honors with Knicks... Currently in fifth NBA season (third w/NYK)... Career averages of 11.0 ppg on .427 shooting over 23.4 mpg in 281 career games (62 starts)... Is 448-1,271 (.352) career from Downtown and has recorded 100+ home runs in three of his four NBA seasons (career high 149 in 2016-17)... Owns seven career four-point plays (3PT FGM+FTM), four as a Knick and three as a Hawk... Career .803 FT shooter has gone .800+ from the stripe in three of his four NBA seasons... Has two career 30+ scoring games (both in 2016-17 w/Hawks)... Owns 44 career 20+ scoring games, recording 23 in 2016-17 w/Atlanta after notching 21 over his first three NBA seasons... In 2013-14, set Knicks rookie marks for 3PT FGM (130) and 3PT FGA (358)... As a rookie, played in 2014 BBVA Compass Rising Stars Challenge at All-Star Weekend in New Orleans (36 pts); also competed alongside his father Tim Sr. and WNBA's Elena Delle Donne on Team Hardaway in Sears Shooting Stars competition... First-round pick joined Knicks after three standout years at Michigan, leading Wolverines to NCAA title game in 2013... **Early-entry candidate for 2013 NBA Draft following junior year at Michigan. Drafted by Knicks in first round (24th overall) in 2013 NBA Draft... Traded to Atlanta as part of three-way deal (w/Washington) in which Knicks acquired rights to G Jerian Grant, Jun. 25, 2015... Signed by Knicks as a free agent, Jul. 8, 2017.**

They Said It: Quoting Knicks President Steve Mills: "Bringing back Tim to his original NBA home is an exciting time for him and this franchise. As a versatile wing whose game continues to improve, he will fit right into the core of players that make up a roster emphasizing youth, athleticism, accountability and unselfishness." Quoting Tim: "I'm just happy that the Knicks gave me another opportunity. It's very rare for an organization to do that. I'm grateful."

2016-17 (Hawks): Authored a breakout campaign in his fourth NBA season, establishing career highs in virtually all categories... Over 79 games (30 starts), averaged career-high 14.5 ppg (third on team) on .455 shooting (415-912) over 27.3 mpg... Went 149-417 (.357) from Downtown... **Season Highs: Points: 36* (Mar. 3 vs. Cleveland); Assists: 8* (Jan. 29 vs. Knicks); Rebounds: 9* (Apr. 9 vs. Cleveland)**... Established single-season career bests in ppg (14.5), total points (1,143), apg (2.3), rpg (2.8), fg pct. (.455), 3PT FGM (149, third career 100+ home run season), starts (30, tie), mpg (27.3) and total

minutes (2,154)...Recorded 23 20+ scoring outings (after recording 21 20+ games over his first three NBA seasons) and notched two 30+ games (first of NBA career)...Third on team in scoring (14.5), led Hawks in 3PT FGM (149)...Led Hawks in scoring 15 times...**Start Stuff:** Tied a single-season career high with 30 starts, averaging 17.5 ppg (524) on 185-418 FGA (.443) and 62-181 (.343) from Downtown over 33.8 mpg (1,014)...Tied career high with 6-7 from Downtown (29 pts) in 31 bench minutes vs. Spurs, Jan. 1...Logged career-high 58 minutes in epic 40T win over Knicks, Jan. 29, with 19 points and career-high eight assists...Recorded first career 30+ scoring game with 33 points (12-18 FGA, 4-9 from Downtown) at Houston, Feb. 2...**Poured in a career-high 36 points (13-20 FGA, 5-9 from Downtown) in 35 bench minutes vs. Cavs, Mar. 3...**Hauled in career-high nine rebounds (with 21 pts) vs. Cavs on Apr. 9...Missed three games due to injury, two in December (right groin) and one in April (rest)...**In The Playoffs:** Started all six games in first-round loss to Wizards with 12.8 ppg on 27-82 FGA (.329) and 11-42 (.262) from Downtown over 33.3 mpg...Scored a Playoff career high 19 points (5-14 FGA) in Game Two loss (Apr. 19).

Career Highlights: 2013-14 (Knicks): NBA All-Rookie First Team...In first year with Knicks, earned berth on 2013-14 NBA All-Rookie First Team and finished fifth in media balloting for KIA 2013-14 NBA Rookie of the Year award, won by Sixers' Michael Carter-Williams...Averaged 10.2 ppg on .428 shooting over 23.2 mpg in 81 games (one start)...**Went 130-358 (.363) from Downtown, establishing Knicks rookie single-season marks for both 3PT FGM (130) and 3PT FGA (358)...**Led Knicks in scoring five times and had nine 20+ scoring games...Played in 81 of the season's 82 games (DNP (CD) Nov. 25 at Portland)...**Fourth among NBA rookies in scoring (10.2), trailing only Philadelphia's Michael Carter-Williams (16.7), Orlando's Victor Oladipo (13.8) and Utah's Trey Burke (12.8)...**Ranked second among NBA rookies in FT pct. (.828, to Burke's .903), third in 3PT FG pct. (.363), fifth in FG pct. (.428) and sixth in minutes (23.2)...Scored game-high 36 points (12-23 FGA, 7-16 from Downtown) in 2014 BBVA Compass Rising Stars Challenge at All-Star Weekend in New Orleans...Competed alongside his father Tim Sr. and WNBA's Elena Delle Donne on Team Hardaway in Sears Shooting Stars competition...Season-high 29 points (11-17 FGA, 6-12 from Downtown) in 30 bench minutes in win over Cavs, Jan. 30, 2014, his highest point total as a Knick. Tied Knicks single-game rookie record for 3PT FGM (6) and set club rookie mark for 3PT FGA (12)...**2014-15 (Knicks):** Averaged 11.5 ppg on .389 shooting over 24.0 mpg in 70 games (30 starts)...Went 121-354 (.342) from Downtown and was only Knick to crack 100-home run barrier...Led Knicks in scoring 10 times...Recorded 10 20+ scoring games (second on team to Anthony's 30)...Nailed Knicks season-high 27 consecutive FTM, Dec. 12-25...After making just one start as a rookie, started 30 games with 14.3 ppg (429) on 148-385 FGA (.384) over 30.0 mpg (900)...Missed a total of 12 games due to injury...Missed one game in January with concussion; two games in March with lower back spasms. Missed nine late-season games (Mar. 17-Apr. 1) with sprained right wrist suffered in Phoenix, Mar. 15...Went 5-8 from Downtown (9-17 FGA overall) for game- and season-high 25 points at Charlotte, Jan. 24...Main cog in epic double-OT win at Detroit, Feb. 27, 2015, with 18 points (7-14 FGA). Suffered cut (four stitches) when inadvertently struck on head by teammate Lou Amundson, but stayed in game...Played major role in win at Lakers, Mar. 12, with game-high 22 points (8-14 FGA, 5-7 from Downtown) in 31 bench minutes, nailing his first five 3PT FGA of the game...Keyed signature win at Atlanta with 23 points (9-17 FGA), Apr. 13...Ended season with a flourish with season-high-tying 25 points (7-12 FGA, 5-8 from Downtown) vs. Pistons, Apr. 15, 2015, the final game of his first Knicks stint...**2015-16 (Hawks-G-League):** In first season in Atlanta, averaged career-low 6.4 ppg on .430 shooting over 16.9 mpg in 51 games (one start)...Had two 20+ scoring games, in back-to-back efforts (season-high 21 points vs. Nuggets in lone start of season on Mar. 17, 20 points in 20 bench minutes vs. Rockets on Mar. 19)...Had 12 double-figure scoring games...Did not miss action due to injury...Averaged 18.8 ppg in five games with Canton and Austin in NBA G-League...In first career Playoff action, came off the bench in nine of Hawks' 10 post-season games vs. Celtics and Cavs with 2.2 ppg on 7-26 FGA (.269) over 9.7 mpg...DNP (CD) in Game Four of East Semis vs. Cavs (May 8).

In The G-League: In 2015-16, had two separate stints in NBA G-League (two games with Canton, three games with Austin) and averaged a combined 18.8 ppg with 26-63 FGA (.413) over 26.8 mpg in five contests (two starts).

As A Collegian (Michigan): Concluded college career as Michigan's 18th-leading all-time scorer (1,532 points), sixth in 3PT FGM (202)...Career averages of 14.3 ppg with .425 shooting over 33.3 mpg in 107 games (all starts) in three seasons...Career 202-589 (.343) from Downtown...Named All-Big Ten First Team (coaches) and Second Team (media) in 2012-13, All-Big Ten Third Team in 2011-12...Had 19 20+ scoring games with career-high 30 points vs. Iowa in freshman season (Feb. 19, 2011)...Helped lead Wolverines to 76-32 record during his three seasons, including three straight NCAA Tournament appearances...As a junior, helped Michigan advance to 2013 national title game; as a sophomore, helped Wolverines to first Big Ten regular season title in 26 years...As a junior, named Rudy Tomjanovich team Most Improved Player, as well as Most Outstanding Player at NIT Season Tip-Off at MSG (19.5 ppg, .571 FG pct.).

Personal: Timothy Duane Hardaway Jr...Son of five-time NBA All-Star and longtime Knicks nemesis Tim Hardaway, currently an assistant coach for the Detroit Pistons...Chose No. 5 in first Knicks stint as that was father Tim's rookie number at Golden State...Lists his father along with Michael Jordan, Vince Carter and Tracy McGrady as his favorite players growing up...Member of 2014 USA Men's Select Team that trained in July 2014 with the 2014 USA Basketball Men's National Team in Las Vegas...Three-time All-City performer at Miami Palmetto High School...Played with Team USA at the 2011 FIBA U19 World Championships, averaging 9.4 ppg...Favorites: movies: "The Dark Knight" and "Love and Basketball"; actors: Will Smith, Will Ferrell, Jim Carrey, Adam Sandler; actresses: Halle Berry, Jennifer Aniston.

Center / #14 / Willy Hernangomez

Height: 6-11
Weight: 240
Born: May 27, 1994 in Madrid, Spain
Years Pro: 1



Career Statistics

NBA REGULAR SEASON RECORD																							
Season	Team	G	Min	FGM	FGA	Pct.	3P	3PA	Pct.	FTM	FTA	Pct.	Off	Def	Tot	Ast	Stl	TO	Blk	Pts	RPG	APG	PPG
16-17	NYK	72	1324	246	465	.529	4	15	.267	91	125	.728	170	332	502	96	41	100	36	587	7.0	1.3	8.2

CAREER HIGHS																
Min 36	Done 2 times	FT 7	at DEN	Dec. 17, 2016	Ast 5	Done 2 times										
FG 11	at SAS	Mar. 25, 2017	FTA 8	at DEN	Dec. 17, 2016	Stl 3	Done 4 times									
FGA 16	at SAS	Mar. 25, 2017	Off 7	at BRO	Feb. 1, 2017	TO 6	at MIL	Mar. 8, 2017								
3P 1	Done 4 times	Def 10	Done 3 times	Blk 3	at OCT	Feb. 15, 2017										
3PA 3	Done 2 times	Reb 16	Done 3 times	Pts 24	Done 2 times											

Biography

As A Professional: High-energy performer made immediate impact and earned 2016-17 NBA All-Rookie First Team honors in debut NBA season, averaging 8.2 ppg and 7.0 rpg in 72 games (22 starts)...Owns two career 20+ scoring games and 11 double-doubles...KIA NBA Rookie of the Month for April 2017; appeared in 2017 BBVA Compass Rising Stars Challenge at All-Star Weekend in New Orleans...Joined Knicks after playing professionally in Spain for four seasons...Played two seasons for Real Madrid (2012-13 and 2015-16) and two seasons for Sevilla (2013-14 and 2014-15), where he played alongside current NYK teammate Kristaps Porzingis...**Originally drafted by Philadelphia in second round (35th overall) of 2015 NBA Draft. Draft rights traded to Knicks for two future second round picks (2020 and 2021) and cash considerations, Jun. 25, 2015. Signed with Knicks on Jul. 8, 2016.**

2016-17: NBA All-Rookie First Team...In eventful NBA debut, appeared in 72 games (22 starts) with 8.2 ppg, 7.0 rpg and .529 shooting (246-465; led NBA rookies) over 18.4 mpg, earning NBA All-Rookie First Team honors...Went 4-15 (.267) from Downtown, 91-125 FTA (.728)...**Season Highs: Points: 24*, twice; Assists: 5*, twice; Rebounds: 16*, three times...**Led Knicks in rebounds 29 times, scoring twice...Had 25 double-figure scoring games, two 20+ scoring games, and recorded 11 point-rebound double-doubles (led NBA rookies)...Had nine games with at least five offensive rebounds...Recorded double-figure points in nine of season's last 11 games (Mar. 23-Apr. 12), with 13.3 ppg (146) in that span...Missed two games due to injury (Mar. 1-3, sprained left ankle)...DNP (CD) seven times and was listed as inactive three times...Had one assignment/recall to Westchester Knicks of NBA G-League (Nov. 7), but did not see game action with Westchester...**On The (Rookie) Leader Board: Led NBA rookies in FG pct. (.529) and point-rebound double-doubles (11)...**Ranked 11th among NBA rookies in scoring (8.2), second in rebounding (7.0), to Sixers' Joel Embiid at 7.8), sixth in blocks (0.50) and 20th in assists (1.3)...On overall NBA Leader Board, ranked 40th in rebounding (7.0)...His .529 FG pct. was just shy of all-time Knicks single-season rookie record (.547 by Bill Cartwright in 1979-80)...**Rising Star:** Scored two points (1-1 FGA) with six rebounds in 15 bench minutes for victorious World team in BBVA Compass Rising Stars Challenge at All-Star Weekend in New Orleans, Feb. 17...Joined NYK teammate Kristaps Porzingis (24 pts, 10 reb) on World squad, marking first time Knicks had two participants in the Rising Stars game since 2012 at Orlando (Landry Fields, Jeremy Lin)...**Rookie of the Month: Named KIA NBA Eastern Conference Rookie of the Month for April...**Averaged 12.5 ppg (75) and 8.5 rpg (51) with 29-59 FGA (.492) shooting over 24.8 mpg (149) in six games (all starts)...Shared KIA April honors with Western Conference winner Tyler Ulis of Phoenix...**Start Stuff:** Started 22 games (Knicks 6-16), averaging 11.6 mpg (256), 9.3 rpg (204) and 105-208 FGA (.505) over 25.8 mpg (568)...Made first NBA start on Jan. 31 at Washington...Started five straight games, Feb. 12-27...Started each of the season's final 11 games (Mar. 23-Apr. 12)...**Key Games:** Scored 17 points (5-8 FGA) in 28 bench minutes in loss at Denver, Dec. 17. In first-ever NBA duel, brother Juan scored one point (0-0 FGA, 1-2 FTA) in two bench minutes for Nuggets...Helped key win at Boston with double-double effort: 17 points (8-13 FGA) and 11 rebounds in 20 bench minutes, Jan. 18...Off-the-bench double-double (14 pts, 5-8 FGA, game-high 10 rebounds) in win over Pacers that snapped nine-game losing streak at Indiana, Jan. 23...Hauled in game- and season-high 16 rebounds (six offensive) in just 24 bench minutes in loss at Dallas, ending eight-point runs, Jan. 25...In his first career NBA start, recorded a double-double (15 pts, 5-12 FGA, 14 rebounds) in loss at Washington, Jan. 31...Off-the-bench double-double in comeback win at Brooklyn with 16 points (7-12 FGA) and game- and season-high-tying 16 rebounds (season-high seven offensive), Feb. 1...Key factor in stunning ABC win over Spurs, Feb. 12, with 12 points (6-8 FGA), nine rebounds and three steals in 29 starting minutes. Authored one of season's most memorable plays with driving, up-and-under reverse layup with 1:47 left that gave NYK an 88-84 lead in eventual 94-90 win...Main cog in comeback win over Pacers, Mar. 14, with game- and season-high-tying 16 rebounds and 13 points (6-12 FGA) in 31 bench minutes...Standout effort in loss at San Antonio with team- and season-high 24 points (11-16 FGA) and 13 rebounds (five offensive) in season-high-tying 36 starting minutes, Mar. 25...Season-high-tying 24 points (9-15 FGA), 11 rebounds with season-high-tying five assists in 31 starting minutes in loss to Raptors, Apr. 9. Became first Knick rookie to record 24-11-5 since Bill Cartwright vs. New Jersey, Dec. 14, 1979.

International Career: Joined Knicks after playing professionally in Spain for four seasons...Played two seasons for Real Madrid (2012-13 and 2015-16) and two seasons for Sevilla (2013-14 and 2014-15), where he played alongside current NYK teammate Kristaps Porzingis...Career four-year Spanish League averages of 7.1 ppg, 4.1 rpg and .561 shooting over 14.7 mpg in 133 games...Scored a career-high 10.1 ppg for Sevilla in 2014-15...In 2015-16, elected to play in Spain after Knicks acquired his Draft rights from Philadelphia on Jun. 25, 2015; averaged 5.8 ppg with career-high .660 shooting (95-144 FGA) over 12.1 mpg in 40 games for Real Madrid.

In The Olympics: Helped lead Spanish National Team to bronze medal at 2016 Rio Olympics, averaging 6.6 ppg and 2.7 rpg over 10.9 mpg in seven games.

Personal: Guillermo Gustavo "Willie" Hernangomez Geuer...First name is pronounced "Billy"...Younger brother Juan was selected by Denver in first round (15th overall) of 2016 NBA Draft and made NBA debut with Nuggets (62 games) in 2016-17...Won 2015 EuroCup with Spanish National Team...Earned silver medal with Spanish squad at 2014 FIBA Europe under-20 competition, and was named to All-Tournament Team...Mother Margarita Geuer played for Spanish National Team and in the 1992 Barcelona Olympics...Father Guillermo Hernandez played pro ball in Spain...Sister Andrea plays for Spain's national junior women's team.



Garrett Ellwood, NBAE/Getty Images

Guard / #55 / Jarrett Jack

Height: 6-3
Weight: 200
Born: Oct. 28, 1983 in Fort Washington, MD
High School: Worcester Academy (Worcester, MA)
College: Georgia Tech
Years Pro: 12



Players

Career Statistics

NBA REGULAR SEASON RECORD																							
Season	Team	G	Min	FGM	FGA	Pct.	3P	3PA	Pct.	FTM	FTA	Pct.	Off	Def	Tot	Ast	Stl	TO	Blk	Pts	RPG	APG	PPG
05-06	POR	79	1599	189	428	.442	20	76	.263	128	160	.800	18	142	160	219	41	102	2	526	2.0	2.8	6.7
06-07	POR	79	2651	320	705	.454	63	180	.350	243	279	.871	18	190	208	417	86	187	9	946	2.6	5.3	12.0
07-08	POR	82	2229	267	620	.431	65	190	.342	215	248	.867	31	203	234	313	61	178	1	814	2.9	3.8	9.9
08-09	IND	82	2716	386	853	.453	78	221	.353	224	263	.852	44	232	276	338	88	184	17	1074	3.4	4.1	13.1
09-10	TOR	82	2243	323	671	.481	82	199	.412	203	241	.842	30	192	222	413	60	163	6	931	2.7	5.0	11.4
10-11	TOR/NOH	83	1722	260	637	.408	33	108	.306	182	214	.850	20	153	173	242	54	110	6	735	2.1	2.9	8.9
11-12	NOH	45	1530	266	583	.456	39	112	.348	129	148	.872	23	153	176	285	31	106	9	700	3.9	6.3	15.6
12-13	GSW	79	2349	387	857	.452	82	203	.404	167	198	.843	21	222	243	439	60	157	11	1023	3.1	5.6	12.9
13-14	CLE	80	2252	286	698	.410	63	185	.341	125	149	.839	22	201	223	324	56	133	22	760	2.8	4.1	9.5
14-15	BRK	80	2241	359	817	.439	39	146	.267	200	227	.881	19	226	245	373	75	191	13	957	3.1	4.7	12.0
15-16	BRK	32	1027	140	358	.391	31	102	.304	100	112	.893	9	127	136	236	34	94	7	411	4.3	7.4	12.8
16-17	NOP	2	33	2	3	.667	0	1	.000	2	2	1.000	0	0	0	5	2	3	0	6	0.0	2.5	3.0
Totals		805	22592	3185	7230	.441	595	1723	.345	1918	2241	.856	255	2041	2296	3604	648	1608	103	8883	2.9	4.5	11.0

NBA PLAYOFFS RECORD																							
Season	Team	G	Min	FGM	FGA	Pct.	3P	3PA	Pct.	FTM	FTA	Pct.	Off	Def	Tot	Ast	Stl	TO	Blk	Pts	RPG	APG	PPG
10-11	NOH	6	111	12	34	.353	0	5	.000	11	16	.688	1	14	15	13	1	8	1	35	2.5	2.2	5.8
12-13	GSW	12	426	78	154	.506	7	24	.292	43	48	.896	7	46	53	56	11	38	4	206	4.4	4.7	17.2
14-15	BRK	6	153	28	54	.519	5	15	.333	13	13	1.000	2	23	25	27	7	20	1	74	4.2	4.5	12.3
Totals		24	690	118	242	.488	12	44	.273	67	77	.870	10	83	93	96	19	66	6	315	3.9	4.0	13.1

CAREER HIGHS								
Min 52	vs. TOR	Jan. 30, 2015	FT 13	at CHB	Feb. 9, 2007	Ast 14	at CLE	Nov. 28, 2015
FG 13	Done 5 times		FTA 16	at CHB	Feb. 9, 2007	Stl 5	at CHB	Dec. 12, 2012
FGA 30	vs. TOR	Jan. 30, 2015	Off 3	Done 5 times		TO 8	at SAC	Jan. 1, 2012
3P 5	at MIN	Feb. 24, 2013	Def 10	vs. GSW	Mar. 21, 2012	Blk 3	Done 3 times	
3PA 8	at DET	Jan. 10, 2015	Reb 10	vs. GSW	Mar. 21, 2012	Pts 35	vs. TOR	Jan. 30, 2015

Biography

Career Transactions: Drafted by Denver in first round (22nd overall) of 2005 NBA Draft as early entry candidate. Traded to Portland for Linas Kleiza and Ricky Sanchez, Jun. 28, 2005. Traded by Portland with Josh McRoberts and Brandon Rush to Indiana for Jerryd Bayless and Ike Diogu, Jul. 9, 2008. Signed by Toronto as a free agent, Jul. 20, 2009. Traded with David Anderson and Marcus Banks to New Orleans for Jerryd Bayless and Peja Stojakovic, Nov. 20, 2010. Traded to Golden State as part of three-team trade with Philadelphia, Jul. 11, 2012. Signed by Cleveland as a free agent, Jul. 12, 2013. Traded to Brooklyn as part of three-team trade with Boston, Jul. 10, 2014. Waived by Brooklyn, Jun. 30, 2016. Signed by Atlanta as a free agent, Jul. 11, 2016; waived, Oct. 20, 2016. Signed to 10-day contract by New Orleans, Feb. 24, 2017; club elected not to renew contract. Signed by Knicks as a free agent, Sep. 15, 2017.

As A Professional: Well-traveled veteran point guard joins Knicks via free agent route for his 13th NBA season...Has averaged 11.0 ppg and 4.5 apg with .441 shooting over 805 career games (343 starts)...Scored a career-high 15.6 ppg for New Orleans Hornets in 2011-12...Owns eight career 30+ scoring games with career-high 35 pts for Nets vs. Raptors on Jan. 30, 2015...Has 41 career double-digit assist games, with career-high 14 for Nets at Cleveland, Nov. 28, 2015...Has recorded one career triple-double, on Mar. 21, 2012 for New Orleans vs. Golden State (17 pts, 10 reb, 11 ast, 0 TO)...Finished third to winner J.R. Smith of Knicks and runner-up Jamal Crawford of Clippers for 2012-13 KIA NBA Sixth Man of the Year award...Final Nets season (2015-16) was shortened when he suffered torn anterior cruciate ligament and small medial meniscus tear, right knee, on Jan. 2, 2016 at Boston, and was sidelined for remainder of season...**Has appeared in 80+ games in six of his 12 NBA seasons, including 371 consecutive contests spanning 2006-07 through 2010-11 seasons...**Has averaged 13.1 ppg over 24 career Playoff games (four starts).

Mama Here Comes That Man: Longtime Knicks nemesis has recorded two game-winning shots in the final :15 vs. NYK...On Jan. 2, 2009, nailed a 19-foot jumper with just :00.9 left to cap a 29-point night and lift Pacers to a 105-103 win over Knicks at The Garden...On Feb. 6, 2015, drilled a three-point bomb with :13.8 left to give Nets a four-point cushion (90-86) en route to eventual 92-88 win at Brooklyn. Sealed the verdict with two FTM with :08.4 left to account for final margin...Has recorded two 30+ point games against the Knicks (33 for Pacers on Feb. 23, 2009; 31 for Cavs on Mar. 23, 2014), and has averaged 12.0 ppg in 28 career games vs. NYK.

As A Collegian (Georgia Tech): Averaged 12.5 ppg over three seasons at Georgia Tech...Sixth Tech player ever with 1,000+ points and 500+ assists in a career...Scored a team- and career-high 15.5 ppg as a junior in final college season of 2004-05, earning All-ACC Second Team honors...All-ACC Third Team as a sophomore in 2003-04 (12.5 ppg).

Enes Kanter / #00 / Center

Forward / #91 / Mindaugas Kuzminskas



Height: 6-11
Weight: 245
Born: May 20, 1992 in Zurich, Switzerland
High School: Stoneridge Prep (Simi Valley, CA)
Years Pro: 6

Career Statistics

NBA REGULAR SEASON RECORD

Season	Team	G	Min	FGM	FGA	Pct.	3P	3PA	Pct.	FTM	FTA	Pct.	Off	Def	Tot	Ast	Stl	TO	Blk	Pts	RPG	APG	PPG
11-12	UTA	66	874	117	236	.496	0	1	.000	70	105	.667	107	171	278	8	18	54	23	304	4.2	0.1	4.6
12-13	UTA	70	1078	206	379	.544	1	1	1.000	93	117	.795	135	169	304	31	28	101	32	506	4.3	0.4	7.2
13-14	UTA	80	2138	419	853	.491	0	1	.000	149	204	.730	222	376	598	75	28	144	42	987	7.5	0.9	12.3
14-15	UTA/OCT	75	2135	482	928	.519	16	45	.356	183	234	.782	277	394	671	55	36	145	29	1163	8.9	0.7	15.5
15-16	OCT	82	1721	414	719	.576	10	21	.476	200	251	.797	249	415	664	33	26	115	33	1038	8.1	0.4	12.7
16-17	OCT	72	1533	402	737	.545	5	38	.132	224	285	.786	195	287	482	67	32	123	38	1033	6.7	0.9	14.3
Totals		445	9479	2040	3852	.530	32	107	.299	919	1196	.768	1185	1812	2997	269	168	682	197	5031	6.7	0.6	11.3

NBA PLAYOFFS RECORD

Season	Team	G	Min	FGM	FGA	Pct.	3P	3PA	Pct.	FTM	FTA	Pct.	Off	Def	Tot	Ast	Stl	TO	Blk	Pts	RPG	APG	PPG
11-12	UTA	4	43	7	16	.438	0	0	---	0	1	.000	8	8	16	1	0	4	4	14	4.0	0.3	3.5
15-16	OCT	18	323	65	118	.551	2	14	.143	38	45	.844	47	64	111	5	5	17	11	170	6.2	0.3	9.4
16-17	OCT	5	45	10	26	.385	0	0	---	4	4	1.000	3	6	9	1	0	2	4	24	1.8	0.2	4.8
Totals		27	411	82	160	.513	2	14	.143	42	50	.840	58	78	136	7	5	23	19	208	5.0	0.3	7.7

CAREER HIGHS

Min 44	vs. CHB	Mar. 1, 2013	FT 11	Done 3 times	Ast 5	at LAL	Mar. 1, 2015	
FG 13	Done 2 times	FTA 12	Done 4 times	Stl 3	Done 2 times			
FGA 22	Done 2 times	Off 10	Done 2 times	TO 7	at BRO	Nov. 5, 2013		
3P 2	at ATL	Nov. 12, 2014	Def 17	vs. CHB	Mar. 1, 2013	Blk 4	Done 2 times	
3PA 4	at ATL	Nov. 12, 2014	Reb 22	vs. CHB	Mar. 1, 2013	Pts 33	at POR	Apr. 6, 2016

Biography

Career Transactions: Drafted by Utah in first round (third overall) of 2011 NBA Draft. Traded to Oklahoma City as part of three-way trade with Detroit, Feb. 19, 2015. Traded to Knicks with Doug McDermott and Chicago's 2018 second-round draft choice for Carmelo Anthony, Sep. 25, 2017.

As A Professional: Sharpshooting big man arrives in the Big Apple for his seventh NBA season, as Knicks are his third team (Jazz, Thunder)... Career averages of 11.3 ppg, 6.7 rpg and .530 shooting over 21.3 mpg in 445 games (114 starts)...Has ranked in the NBA Top 15 in FG pct. in each of the last three seasons: 10th in 2014-15 (.519), fourth in 2015-16 (career-high .576) and 11th in 2016-17 (.545); has shot .544 (1,298-2,384) overall in that span...Has ranked in NBA Top 10 in total offensive rebounds twice: fourth in 2014-15 (277) and fifth in 2015-16 (249)...Owns two career 30+ scoring games (33 for OKC at Portland, Apr. 6, 2016; 30 for OKC vs. Dallas, Apr. 1, 2015), two career 20+ rebound games (career-high 22 boards for Jazz vs. Charlotte on Mar. 1, 2013) and two career 20/20 games...Led NBA reserves with 25 double-doubles in 2015-16, second with 18 in 2016-17...Led NBA reserves with 8.1 rpg in 2015-16...Ranked 16th in NBA with career-high 8.9 rpg in 2014-15 (combined Jazz/Thunder), 27th in League with 8.1 rpg in 2015-16...Durable performer has appeared in 80+ games twice (all 82 in 2015-16 with OKC), and also appeared in all 66 games for Utah in lockout-shortened rookie season of 2011-12...Entered 2017-18 season having made just one start over prior two seasons (154 games); lone start in that span came on Apr. 6, 2016 for OKC at Portland (career-high 33 pts with 20 reb)...Has come off the bench in 27 career Playoff games over three post-seasons, with 7.7 ppg and 5.0 rpg over 15.2 mpg, helping to lead Thunder to West Finals in 2016...Owns two Playoff 20+ scoring games and two Playoff double-doubles...Drafted by Utah with third overall pick (following Kyrie Irving by Cleveland and Derrick Williams by Minnesota) in 2011 NBA Draft.

2016-17 (Thunder): Came off the bench in 72 games for OKC, averaging 14.3 ppg and 6.7 rpg with .545 shooting (402-737) over 21.3 mpg... Ranked 11th in NBA in FG pct. (.545)...Season Highs: Points: 29 (Jan. 15 at Sacramento); Assists: 4 (Dec. 25 vs. Minnesota); Rebounds: 13 (twice)...Ranked third on Thunder in both scoring (14.3) and rebounding (6.7)...Led Thunder in scoring seven times, rebounds 13 times...Recorded 14 20+ scoring games and 18 pt-reb double-doubles (second in NBA among off-the-bench players)...Scored a season-high 29 points (10-18 FGA) in win at Sacramento, Jan. 15...Missed 10 games in mid-season (Jan. 29-Feb. 15) due to fractured right ulna...In The Playoffs: Came off the bench in all five games of first-round loss to Rockets, with 4.8 ppg on 10-26 FGA (.385) over 9.0 mpg...Series high 10 points in 10 bench minutes in Game Three win (Apr. 21), OKC's lone win of series.

International Career: Played for Turkish national team at EuroBasket 2011 in Lithuania, averaging 9.6 ppg...Played for Turkish U18 national team in 2009 and was named the championship's MVP, recording 18.6 ppg and 16.4 rpg, leading Turkey to the bronze medal at the European Championships in France...Won a bronze medal at the European Championships in the U16 division in 2008...Notched 2.0 ppg in four games as a 16-year old in 2008 Euroleague action with Fenerbahce Ulker...Scored 34 points at 2010 Nike Hoops Summit in Portland, breaking tournament mark set by Dirk Nowitzki (33) in 1998.

Height: 6-9
Weight: 215
Born: Oct. 19, 1989 in Vilnius, Lithuania
Years Pro: 1



Career Statistics

NBA REGULAR SEASON RECORD

Season	Team	G	Min	FGM	FGA	Pct.	3P	3PA	Pct.	FTM	FTA	Pct.	Off	Def	Tot	Ast	Stl	TO	Blk	Pts	RPG	APG	PPG
16-17	NYK	68	1016	158	369	.428	54	168	.321	55	68	.809	47	79	126	69	29	51	11	425	1.9	1.0	6.3

CAREER HIGHS

Min 38	vs. ATL	Jan. 16, 2017	FT 6	at POR	Mar. 23, 2017	Ast 4	Done 2 times
FG 8	Done 2 times	FTA 6	at POR	Mar. 23, 2017	Stl 2	Done 6 times	
FGA 15	vs. CHI	Jan. 12, 2017	Off 3	Done 4 times	TO 3	Done 2 times	
3P 4	at MIN	Nov. 30, 2016	Def 7	at POR	Mar. 23, 2017	Blk 1	Done 11 times
3PA 7	at ATL	Jan. 29, 2017	Reb 8	at POR	Mar. 23, 2017	Pts 19	Done 2 times

Biography

As A Professional: Following seven-year European pro career, joined Knicks as undrafted free agent signee and made NBA debut with 6.3 ppg over 14.9 mpg in 68 games (five starts) in 2016-17...Prior to arrival in NY, well-traveled Lithuanian averaged 8.3 ppg in 221 career games over seven pro seasons with Siauliai (Lithuania), Zalgris (Lithuania) and Malaga (Spain)...Eligible for 2011 NBA Draft but went undrafted; signed by Knicks as a free agent, Jul. 9, 2016.

2016-17: Undrafted rookie frontliner played key role in several Knicks wins and saw consistent minutes throughout season...Averaged 6.3 ppg with .429 shooting (158-368) over 14.9 mpg in 68 games (five starts)...Went 54-168 (.321) from Downtown and 55-68 FTA (.809)...**Season Highs: Points: 19*, twice; Assists: 4*, twice; Rebounds: 8* (Mar. 23 at Portland)...**Ranked 18th among NBA rookies in scoring (6.3), seventh in FG pct. (.429)...Had 16 double-figure scoring games; logged 20+ minutes 15 times...Recorded double-figure points in seven of his last 10 contests (Mar. 23-Apr. 12), averaging 10.5 ppg (105) in that span...From Downtown, had three, three-homer games and nailed four three-pointers on Nov. 30 at Minnesota...Started three straight games, Jan. 16-19, his first career NBA starts...Missed one game due to illness (Jan. 9 vs. Pelicans, listed as inactive); was a DNP (CD) 13 times...**Key Games:** Scored 10 points (4-6 FGA, 2-3 from Downtown) in 21 bench minutes in win over Blazers, Nov. 22. Authored one of game's biggest baskets, nailing a three-point bomb with 2:36 left to put NY up by four (105-101) and help key NY's game-ending 9-2 run...Key factor in win at Minnesota, Nov. 30, with 14 points (5-9 FGA, season-high 4-5 from Downtown) in 20 bench minutes...Had season-high 19 points (8-15 FGA, 2-4 from Downtown) in win over Bulls, Jan. 12...Made first career NBA start with 14 points (6-10 FGA) and five rebounds in season-high 38 minutes in MLK Day loss to Hawks, Jan. 16...Key figure in win at Boston, Jan. 18, with 17 points (6-12 FGA, 2-3 from Downtown) and six rebounds in 29 starting minutes...Played major role in epic 40T loss at Atlanta, Jan. 29, with 13 points (5-13 FGA), four rebounds and season-high four assists in 36 bench minutes...Scored 14 points (3-8 FGA, 2-5 from Downtown, 6-6 FTA) with season-high eight rebounds in 32 starting minutes in loss at Portland, Mar. 23...Had season-high-tying 19 points (8-12 FGA, 3-5 from Downtown) in 36 starting minutes in loss at San Antonio, Mar. 25.

International Career: Averaged 8.3 ppg in 221 career games over seven pro seasons with Siauliai (Lithuania), Zalgris (Lithuania) and Malaga (Spain)...Four-time Lithuanian All-Star (2010, 2011, 2012, 2013), three-time Lithuanian National Champion (2011, 2012, 2013), two-time winner of Lithuanian National Cup (2011, 2012), two-time Baltic League Champion (2011, 2012) and winner of 2012 Lithuanian Super Cup...Scored career-high 16.9 ppg for Siauliai in 2009-10.

In The Olympics: Played for Lithuanian National Team at 2016 Rio Olympics, averaging 10.8 ppg and 4.5 rpg over 22.7 mpg in six games.

Personal: Mindaugas Kuzminskas...Pronounced min-DOW-gis kooz-MIN-skes...His number 91 is the highest numeral worn by a Knick in franchise's 72-year history (prior was Baron Davis' 85)...Nicknamed "Kuz" and "Cheesus" (because he always smiles), and became instant favorite of Garden faithful who responded with season-long chants of "Kuuuuuz"...Brother Saulius also played pro ball, retiring in 2015...Represented Lithuania in the 2013 and 2015 EuroCup, winning silver medals at both.



Dave Saffran, MSG Photos

Guard / #5 / Courtney Lee

Height: 6-5
Weight: 200
Born: Oct. 3, 1985 in Indianapolis, IN
High School: Pike (Indianapolis, IN)
College: Western Kentucky
Years Pro: 9



Players

Career Statistics

NBA REGULAR SEASON RECORD

Season	Team	G	Min	FGM	FGA	Pct.	3P	3PA	Pct.	FTM	FTA	Pct.	Off	Def	Tot	Ast	Stl	TO	Blk	Pts	RPG	APG	PPG
08-09	ORL	77	1939	243	540	.450	82	203	.404	78	94	.830	18	160	178	91	76	69	14	646	2.3	1.2	8.4
09-10	NJN	71	2375	338	775	.436	76	225	.338	133	153	.869	60	192	252	121	93	76	20	885	3.5	1.7	12.5
10-11	HOU	81	1723	253	576	.439	71	174	.408	95	120	.792	51	158	209	100	58	68	18	672	2.6	1.2	8.3
11-12	HOU	58	1757	251	580	.433	87	217	.401	71	86	.826	26	133	159	88	68	64	22	660	2.7	1.5	11.4
12-13	BOS	78	1941	246	530	.464	58	156	.372	62	72	.861	31	159	190	143	89	84	21	612	2.4	1.8	7.8
13-14	BOS/MEM	79	1973	295	614	.480	72	194	.371	99	112	.884	29	158	187	115	65	73	28	761	2.4	1.5	9.6
14-15	MEM	77	2354	288	643	.448	90	224	.402	111	129	.860	21	157	178	151	75	78	12	777	2.3	2.0	10.1
15-16	MEM/CHH	79	2334	290	639	.454	82	217	.378	99	118	.839	29	176	205	136	85	72	28	761	2.6	1.7	9.6
16-17	NYK	77	2459	321	704	.456	108	269	.401	85	98	.867	53	206	259	179	81	69	24	835	3.4	2.3	10.8
Totals		677	18855	2525	5601	.451	726	1879	.386	833	982	.848	318	1499	1817	1124	690	653	187	6609	2.7	1.7	9.8

NBA PLAYOFFS RECORD

Season	Team	G	Min	FGM	FGA	Pct.	3P	3PA	Pct.	FTM	FTA	Pct.	Off	Def	Tot	Ast	Stl	TO	Blk	Pts	RPG	APG	PPG
08-09	ORL	21	550	67	154	.435	12	44	.273	23	26	.885	6	33	39	27	19	20	3	169	1.9	1.3	8.0
12-13	BOS	4	39	1	5	.200	0	2	.000	4	4	1.000	0	2	2	1	2	0	0	6	0.5	0.3	1.5
13-14	MEM	7	224	25	60	.417	6	19	.316	14	18	.778	3	11	14	11	5	6	2	70	2.0	1.6	10.0
14-15	MEM	11	367	55	100	.550	14	30	.467	22	23	.957	3	25	28	24	12	13	0	146	2.5	2.2	13.3
15-16	CHH	7	257	21	51	.412	4	9	.444	14	15	.933	5	15	20	9	6	5	3	60	2.9	1.3	8.6
Totals		50	1437	169	370	.457	36	104	.346	77	86	.895	17	86	103	72	44	44	8	451	2.1	1.4	9.0

CAREER HIGHS

Min 53	at SAS	Dec. 17, 2014	FT 9	at GSW	Oct. 27, 2010	Ast 7	Done 3 times	
FG 13	at MEM	Mar. 8, 2010	FTA 9	at GSW	Oct. 27, 2010	Stl 6	at DEN	Nov. 24, 2009
FGA 20	Done 3 times		Off 4	Done 3 times		TO 5	vs. LAC	Nov. 23, 2014
3P 5	Done 5 times		Def 8	at CHB	Feb. 22, 2014	Blk 3	at CHB	Mar. 16, 2013
3PA 12	at PHI	Feb. 28, 2009	Reb 9	Done 4 times		Pts 30	at MEM	Mar. 8, 2010

Biography

Career Transactions: Drafted by Orlando in the first round (22nd overall) of 2008 NBA Draft. Traded with Rafer Alston and Tony Battie to New Jersey for Vince Carter and Ryan Anderson, Jun. 25, 2009. As part of a four-team trade, traded by New Jersey to Houston (Houston traded Trevor Ariza to New Orleans, Indiana traded Troy Murphy to New Jersey, New Orleans traded Darren Collison and James Posey to Indiana), Aug. 11, 2010. As part of a three-team trade, traded by Houston to Boston (Boston traded JaJuan Johnson, E'Twaun Moore, Sean Williams and a 2013 second round draft pick to Houston and traded Sasha Pavlovic to Portland. Portland traded rights to Jon Diebler to Houston), Jul. 20, 2012. As part of a three-team trade, traded by Boston with a 2016 second round draft pick to Memphis (Memphis traded Jerryd Bayless to Boston and traded conditional 2014 second round draft pick and conditional 2017 second round draft pick to Oklahoma City; Oklahoma City traded Ryan Gomes to Boston), Jan. 7, 2014. As part of a three-team trade (with Miami), traded by Memphis to Charlotte, February 16, 2016. Signed as a free agent by New York, Jul. 8, 2016.

As A Professional: Well-traveled veteran is currently in his 10th NBA season, second w/Knicks...Knicks are his seventh NBA team (Magic, Nets, Rockets, Celtics, Grizzlies, Hornets)...Has averaged 9.8 ppg and .451 shooting over 677 career NBA games (434 starts)...Career 726-1,879 (.386) from Downtown, recorded first career 100+ home run season (108) for Knicks in 2016-17...Has made NBA Top 25 in 3PT pct. twice (13th with .402 for Grizzlies in 2014-15; 25th with .401 for Knicks in 2016-17)...Career .848 FT shooter, has posted .800+ from the line in eight of his nine NBA seasons...Has averaged double-figure points four times with career-high 12.5 ppg for Nets in 2009-10...Owns 31 career 20+ scoring games (four w/NYK) and one 30+ effort (career-high 30 points for Nets at Memphis, Mar. 8, 2010)...**One of the game's most durable performers; has appeared in 70+ games in eight of his nine NBA seasons...**Tied career high with 74 starts for Knicks in 2016-17...Has averaged 9.0 ppg in 50 career post-season games (41 starts) over five Playoff seasons (advanced to post-season four straight years, 2013-16)...As a rookie, was a member of Orlando's 2009 Eastern Conference Championship team, starting all five games of 2009 Finals vs. Lakers...**Drafted by Orlando in first round (22nd overall) of 2009 NBA Draft.**



Dave Saffran, MSG Photos

2016-17 (Knicks): Turned in consistent wire-to-wire season in NYK debut, averaging 10.8 ppg (fourth on team), 3.4 rpg, 2.3 apg and .456 shooting (321-704) over 31.9 games in 77 games (74 starts)...Went 108-269 (.401, 25th in NBA) from Dtown; 85-98 FTA (.867)...**Season Highs: Points: 25 (Feb. 23 at Cleveland); Assists: 7*, twice; Rebounds: 9*, twice... Ranked 25th in NBA in 3PT FG pct. (.401)...**Led Knicks in starts (74, tied w/Anthony)...Recorded highest scoring average (10.8) since 2011-12 (11.4 w/Rockets)...Notched career-high 2.3 apg and career highs in total assists (179), rebounds (259) and 3PT FGM (108, first career 100+ home run season)...Career .848 FT shooter recorded .800+ from the line for the eighth time in nine NBA seasons...Matched single-game career highs in rebounds (9) and assists (7)...His 74 starts matched a career high (74 w/Grizzlies in 2014-15)...Led Knicks in scoring four times, assists 12 times...Recorded four 20+ scoring games, logged 40+ minutes six times...From Dtown, had 10 three-homer games and one, four-homer game (Nov. 26 at Charlotte)...Averaged team-high 1.05 spg, including a pair of five-steal games (Feb. 27 vs. Raptors, Apr. 6 vs. Wizards)...Recorded a Knicks season-high (tied w/Rose) 25 consecutive FTM, Mar. 12-Apr. 12...Notched 1,000th career assist on Jan. 6 at Milwaukee...Missed five games due to injury, all in December: two w/sprained left ankle, three w/sore right wrist...**Key Games:** Tied a career high with seven assists, adding eight rebounds and nine points (4-8 FGA) in win at Boston, Jan. 18...Went 9-13 FGA en route to 23 points in loss at Dallas, Jan. 25...On Jan. 29, played major role in epic 40T loss at Atlanta with 17 points (6-16 FGA, 3-8 from Dtown) and career-high-tying nine rebounds in season-high 52 minutes. Nailed a three-point bomb from the top of the circle with :01.5 left in second OT to force a third OT (123-123), then missed on a potential game-winning jumper at the end of the third OT (130-130), and on a pair of potential game-tying threes at the end of the fourth OT, ending the marathon at 142-139...Game- and season-high 25 points (10-15 FGA, 3-5 from Dtown) in loss at Cleveland, Feb. 23...Main cog in win at Miami, Mar. 31, with 20 points (6-15 FGA), four rebounds and three steals in 35 minutes...Had five steals with 11 points (5-12 FGA) in loss to Wizards, Apr. 6, adding career-high-tying nine rebounds.

Career Highlights: 2008-09 (Magic): Averaged 8.4 ppg in 77 games (42 starts) in rookie season...Member of Orlando's Eastern Conference Championship team, averaging 8.0 ppg in 21 post-season games (16 starts)...Scored career Playoff-high 24 points on Apr. 22, 2009 vs. Sixers (Game Two of first round)...Started all five games vs. Lakers in 2009 NBA Finals and averaged 5.8 ppg, with 12 points in Game Five series finale...Suffered a fractured sinus when he was inadvertently hit in the face by teammate Dwight Howard in Game Five of first round vs. Sixers. Missed one game, then wore a protective mask for remainder of Playoffs...**2009-10 (Nets):** Scored a career-high 12.5 ppg over 71 games (66 starts) in lone season in New Jersey...Logged career-high 33.5 mpg...**Scored a career-high 30 points (13-20 FGA) on Mar. 8, 2010 at Memphis...**Two nights prior, blitzed the Knicks for 25 points (9-16 FGA, 5-7 from Dtown) in Nets' 113-93 win at MSG on Mar. 6, 2010...**2010-11 (Rockets):** Averaged 8.3 ppg in 81 games (one start) for Rockets...In lone start of season, scored season-high 25 points vs. Warriors on Mar. 23, 2011 vs. Golden State...**2011-12 (Rockets):** Notched 11.4 ppg in 58 games (26 starts)...Scored 21 points at OKC on Mar. 13, 2012, hitting game-deciding three-pointer with :15.1 left in 104-103 Rockets win...**2012-13 (Celtics):** Notched 7.8 ppg over 24.9 mpg in 78 games (39 starts) for Celtics...**2013-14 (Celtics-Grizzlies):** Split season with Boston and Memphis, averaging 9.6 ppg over 25.0 mpg in 79 games (47 starts)...Shot career-highs .480 from the field and .884 from the line...Played in 30 games off the bench for Celtics, 49 games (47 starts) for Grizzlies...With Memphis, averaged 11.0 ppg on .476 shooting in 30.0 mpg...Grizz went 35-14 (.714) after acquiring Lee and 34-13 (.723) after inserting him into the starting lineup...Season-high 24 points for Memphis on Jan. 14, 2014 vs. OKC...Averaged 10.0 ppg over 32.1 mpg in seven games (all starts) in first-round Playoff loss to Thunder...**2014-15 (Grizzlies):** Averaged 10.1 ppg over 30.6 mpg in 77 games (career-high 74 starts) for Grizzlies...**Ranked 13th in NBA in 3PT FG pct. (.90-224, .402)...**Grizz went 15-1 when he scored at least 15 points...Season-high 22 points on Nov. 5 at Phoenix...Flipped in game-winning, buzzer-beating reverse layup off Vince Carter inbounds pass (at :00.3 left), completing 26-point comeback win on Nov. 13, 2014 vs. Kings...Nailed a three-pointer to put Memphis ahead with :02.6 left in 2OT on Dec. 17, 2014 at San Antonio, scoring 18 points in career-high 53 minutes to key eventual 3OT win...Missed five games due to injury/illness; two games in Nov. due to concussion; one game in November due to stomach virus and two games in March with sprained right hand sprain...Helped key Grizz' post-season run vs. Blazers and Warriors with 13.3 ppg over 33.4 mpg in 11 postseason games (all starts)...Shot .550 from the field (55-100), .467 from Dtown (14-30) and .957 from the line (22-23)...Averaged 17.2 ppg on .660 shooting, .545 3PT shooting in first round win over Portland, becoming first player in NBA history to record a 60-50-90 shooting split (FG%-3P%-FT%) in a postseason series (min. 10 attempts each) since institution of 3PT line in 1979-80...Scored 20 points twice in first round win over Blazers (Games Three and Five)...**2015-16 (Grizzlies-Hornets):** Split season between Memphis and Charlotte, averaging 9.6 ppg overall on .454 shooting over 29.5 mpg in 79 total games (65 starts)...Appeared in 51 games (37 starts) for Memphis, then started all 28 of his games for Charlotte...Advanced to the Playoffs for the fourth straight season, averaging 8.6 ppg over 36.7 mpg, starting all seven games of Hornets' first round loss to Heat...Three double-figure scoring games, including series high 12 points (5-7 FGA) in Game Two (Apr. 20 at Miami)...Nailed clutch three-point bomb with :25.2 left in Game Five at Miami (Apr. 27), giving Hornets final 90-88 margin of victory.

As A Collegian (Western Kentucky): Averaged 17.6 points in 127 games (all starts) over four seasons (2004-05 through 2007-08) at Western Kentucky University...Named First Team All-Sun Belt for three consecutive seasons and earned 2007-08 Sun Belt Player of the Year honors as a senior (career-high 20.4 ppg)...Finished college career tied with Jim McDaniel as school's all-time leading scorer (2,238)...Also ended his collegiate career ranked first in program history in games started (127) and free throw percentage (.817), second in three-point field goals made (245) and steals (242).

Personal: Courtney Lee...Earned degree in sociology from Western Kentucky with a minor in criminology...Won John O. Oldham Award as WKU's Male Athlete of the Year in 2008...Wore jersey No. 11 with Orlando to honor Daniel Rumph, who wore the same number when he was his teammate at WKU. Credits Rumph, who died of a heart condition while playing pick-up basketball in 2005, for keeping him in school after a homesick freshman season...Lists favorite musical artists as Drake, Wiz Khalifa, Lil Wayne, Trey Songz and Usher...First job was working in a coffee shop.

Doug McDermott / #20 / Forward

Center / #13 / Joakim Noah

Players



Height: 6-8
Weight: 225
Born: Jan. 3, 1992 in Grand Forks, ND
High School: Ames (Ames, IA)
College: Creighton
Years Pro: 3

Career Statistics

NBA REGULAR SEASON RECORD

Season	Team	G	Min	FGM	FGA	Pct.	3P	3PA	Pct.	FTM	FTA	Pct.	Off	Def	Tot	Ast	Stl	TO	Blk	Pts	RPG	APG	PPG
14-15	CHI	36	321	43	107	.402	13	41	.317	10	15	.667	6	37	43	6	4	17	1	109	1.2	0.2	3.0
15-16	CHI	81	1861	291	644	.452	110	259	.425	72	84	.857	37	158	195	59	14	53	6	764	2.4	0.7	9.4
16-17	CHI/OCT	66	1508	222	497	.447	77	208	.370	71	84	.845	20	159	179	58	13	38	5	592	2.7	0.9	9.0
Totals		183	3690	556	1248	.446	200	508	.394	153	183	.836	63	354	417	123	31	108	12	1465	2.3	0.7	8.0

NBA PLAYOFFS RECORD

Season	Team	G	Min	FGM	FGA	Pct.	3P	3PA	Pct.	FTM	FTA	Pct.	Off	Def	Tot	Ast	Stl	TO	Blk	Pts	RPG	APG	PPG
14-15	CHI	3	10	1	3	.333	1	2	.500	2	2	1.000	1	1	2	1	0	1	0	5	0.7	0.3	1.7
16-17	OCT	5	66	9	18	.500	7	13	.538	0	0	---	0	5	5	1	1	1	1	25	1.0	0.2	5.0
Totals		8	76	10	21	.476	8	15	.533	2	2	1.000	1	6	7	2	1	2	1	30	0.9	0.3	3.8

CAREER HIGHS

Min 40	at PHO	Apr. 7, 2017	FT 10	at MEM	Jan. 15, 2017	Ast 4	at NOP	Apr. 11, 2016
FG 13	vs. TOR	Feb. 19, 2016	FTA 11	at MEM	Jan. 15, 2017	Stl 1	Done 31 times	
FGA 17	Done 3 times		Off 4	vs. PHI	Dec. 14, 2015	TO 3	Done 5 times	
3P 5	Done 3 times		Def 8	vs. TOR	Jan. 7, 2017	Blk 1	Done 12 times	
3PA 8	Done 3 times		Reb 10	vs. TOR	Jan. 7, 2017	Pts 31	at MEM	Jan. 15, 2017

Biography

Career Transactions: Drafted by Denver in first round (11th overall) of 2014 NBA Draft. Traded with Anthony Randolph to Chicago for Gary Harris, Jusuf Nurkic and a 2015 second-round draft choice, Jun. 26, 2014. Traded with Taj Gibson and a 2018 second-round draft choice to Oklahoma City for Joffrey Lauvergne, Anthony Morrow and Cameron Payne, Feb. 23, 2017. Traded to Knicks with Enes Kanter and Chicago's 2018 second-round draft choice for Carmelo Anthony, Sep. 25, 2017.

As A Professional: Long-range threat comes to New York for fourth NBA season, as Knicks are his third team (Bulls, Thunder)...Career averages of 8.0 ppg on .446 overall shooting over 20.2 mpg in 183 games (nine starts)...Career 200-508 (.394) from Downtown... Ranked fifth in NBA with a .425 3PT pct. for Bulls in 2015-16, nailing a career-high 110 3PT FG (110-259)...Owns two career 30+ scoring games, nine 20+ scoring games and three four-point plays (3PT FGM+FTM)...Has notched 3.8 ppg over 9.5 mpg in eight career Playoff games (all off the bench)...Drafted by Denver in first round (11th overall) of 2014 NBA Draft.

2016-17 (Bulls/Thunder/G-League): Averaged 9.0 ppg on .447 shooting (222-497) over 22.8 mpg in 66 overall games (five starts) for Bulls and Thunder...Went 77-208 (.370) overall from Downtown...Appeared in 44 games (four starts) for Bulls, 22 games (one start) for Thunder following mid-season trade to OKC...Season Highs: Points: 31* (Chicago at Memphis, Jan. 15); Assists: 3 (four times); Rebounds: 10* (Chicago vs. Toronto, Jan. 7)...Recorded four 20+ scoring games, including career-high 31 points (9-16 FGA, 3-6 from Downtown, 10-11 FTA) for Bulls at Memphis, Jan. 15...Notched first career double-figure rebound game with career-high 10 boards for Bulls vs. Raptors, Jan. 7...Nailed season- and career-high-tying five 3PT FGM on Oct. 29 for Bulls vs. Pacers (23 pts)...Logged a career-high 40 minutes (11 pts) in start at Phoenix, Apr. 7...Missed 11 games (Nov. 15-Dec. 6) due to concussion suffered on Nov. 12 vs. Wizards; missed three games in season's final weeks (Apr. 9-13) due to left knee soreness...Assigned to Windy City Bulls of NBA G-League on Dec. 5, recalled on Dec. 7 without seeing game action in G-League...In The Playoffs: Came off the bench in all five games of Thunder's first round loss to Rockets, with 5.0 ppg on 9-18 FGA (.500) and 7-13 (.538) from Downtown over 13.2 mpg...Scored a career Playoff high 11 points (3-4 from Downtown) in 14 bench minutes in Game Two loss at Houston (Apr. 19).

As A Collegian (Creighton): Four-year averages of 21.7 ppg on .550 shooting over 31.5 mpg in 145 games in four seasons at Creighton...Career .458 shooter from Downtown (274-598)...Named Consensus National Player of the Year in 2013-14, scoring career-high 26.7 ppg as a senior...Finished his career as one of only three players in NCAA history with 3,000 points and 1,000 rebounds (Lionel Simmons, Harry Kelly)...Scored in double figures in an NCAA record 135 games...One of only 11 players to earn three straight First Team AP All-America honors since the inception of the awards in 1947-48...Three-time Wooden and USBWA All-American...Led Bluejays to three straight NCAA Tournaments (2012-14)...Holds school records for points (3,150), FGM (1,141) and 3PT FG pct. (.458)...As a senior in 2013-14, led the nation in scoring with 26.7 ppg, leading Creighton to a record of 27-8 and a second-place finish in the Big East, earning Big East Player of the Year honors...Two-time Missouri Valley Conference Player of the Year...Coached by his father, Greg McDermott, all four years at Creighton.

Players



Height: 6-11
Weight: 230
Born: Feb. 25, 1985 in New York, NY
High School: The Lawrenceville School (Lawrenceville, NJ)
College: Florida
Years Pro: 10

Career Statistics

NBA REGULAR SEASON RECORD

Season	Team	G	Min	FGM	FGA	Pct.	3P	3PA	Pct.	FTM	FTA	Pct.	Off	Def	Tot	Ast	Stl	TO	Blk	Pts	RPG	APG	PPG
07-08	CHI	74	1534	177	367	.482	0	1	.000	134	194	.691	174	242	416	84	68	89	64	488	5.6	1.1	6.6
08-09	CHI	80	1938	207	372	.556	0	1	.000	123	182	.676	244	362	606	106	49	82	110	537	7.6	1.3	6.7
09-10	CHI	64	1925	262	520	.504	0	0	---	163	219	.744	220	484	704	132	32	117	100	687	11.0	2.1	10.7
10-11	CHI	48	1576	211	402	.525	0	1	.000	139	188	.739	182	316	498	107	48	90	72	561	10.4	2.2	11.7
11-12	CHI	64	1945	249	490	.508	0	1	.000	154	206	.748	242	387	629	160	41	92	92	652	9.8	2.5	10.2
12-13	CHI	66	2426	303	630	.481	0	5	.000	178	237	.751	260	473	733	262	78	176	141	784	11.1	4.0	11.9
13-14	CHI	80	2820	380	800	.475	0	2	.000	247	335	.737	282	618	900	431	99	194	121	1007	11.3	5.4	12.6
14-15	CHI	67	2049	190	427	.445	0	2	.000	105	174	.603	219	427	646	312	48	123	74	485	9.6	4.7	7.2
15-16	CHI	29	635	51	133	.383	0	1	.000	22	45	.489	87	168	255	110	18	52	29	124	8.8	3.8	4.3
16-17	NYK	46	1015	99	202	.490	0	1	.000	34	78	.436	162	241	403	103	30	58	37	232	8.8	2.2	5.0
Totals		618	17862	2129	4343	.490	0	15	.000	1299	1858	.699	2072	3718	5790	1807	511	1073	840	5557	9.4	2.9	9.0

NBA PLAYOFFS RECORD

Season	Team	G	Min	FGM	FGA	Pct.	3P	3PA	Pct.	FTM	FTA	Pct.	Off	Def	Tot	Ast	Stl	TO	Blk	Pts	RPG	APG	PPG
08-09	CHI	7	271	26	51	.510	0	0	---	19	25	.760	28	64	92	16	6	8	15	71	13.1	2.3	10.1
09-10	CHI	5	188	28	53	.528	0	0	---	18	19	.947	20	45	65	13	9	15	7	74	13.0	2.6	14.8
10-11	CHI	16	529	51	124	.411	0	0	---	37	51	.725	68	95	163	40	16	19	33	139	10.2	2.5	8.7
11-12	CHI	3	99	19	26	.731	0	0	---	7	11	.636	9	19	28	9	2	1	4	45	9.3	3.0	15.0
12-13	CHI	12	409	52	119	.437	0	0	---	25	39	.641	52	63	115	28	14	26	129	9.6	2.3	10.8	
13-14	CHI	5	210	21	41	.512	0	0	---	10	17	.588	15	49	64	23	5	19	7	52	12.8	4.6	10.4
14-15	CHI	12	395	31	76	.408	0	0	---	7	20	.350	45	87	132	38	10	20	14	69	11.0	3.2	5.8
Totals		60	2101	228	490	.465	0	0	---	123	182	.676	237	422	659	167	58	106	106	579	11.0	2.8	9.7

NBA ALL-STAR RECORD

Season	Team	Min	FGM	FGA	Pct.	3P	3PA	Pct.	FTM	FTA	Pct.	Off	Def	Tot	Ast	Stl	TO	Blk	Pts
2013	CHI	16	4	7	.571	0	0	---	0	0	---	3	7	10	3	0	1	1	8
2014	CHI	21	4	5	.800	0	0	---	0	0	---	0	5	5	5	1	1	0	8
Totals		37	8	12	.667	0	0	---	0	0	---	3	12	15	8	1	2	1	16

CAREER HIGHS

Min 50	vs. NOP	Dec. 2, 2013	FT 11	Done 2 times		Ast 14	Done 2 times	
FG 12	at DET	Dec. 7, 2012	FTA 14	vs. LAC	Mar. 1, 2015	Stl 5	vs. SAC	Oct. 31, 2012
FGA 19	Done 3 times		Off 14	vs. LAL	Dec. 15, 2009	TO 9	vs. NYK	Dec. 8, 2012
3P 0			Def 17	at NYK	Dec. 22, 2009	Blk 11	vs. PHI	Feb. 28, 2013
3PA 1	Done 15 times		Reb 23	at DET	Dec. 7, 2012	Pts 30	at DET	Dec. 7, 2012

Biography

As A Professional: The NBA's 2013-14 NBA Defensive Player of the Year is currently in his second season with hometown Knicks, 11th NBA campaign overall...Exuberant, emotional performer joined Knicks following nine standout seasons with Bulls...**NBA Defensive Player of the Year and First-Team All-NBA in 2013-14...Three-time member of NBA All-Defensive Team (First Team in 2012-13 and 2013-14, Second Team in 2010-11)...Two-time NBA All-Star (2013 at Houston, 2014 at New Orleans)...NBA's 2014-15 J. Walter Kennedy Citizenship award-winner for longstanding community involvement...** Career averages of 9.0 ppg, 9.4 rpg, 2.9 apg and 1.36 bpg with .490 shooting over 28.9 mpg in 618 games (511 starts)...**Owns seven career triple-doubles, eight career 20+ rebound games, and two career 20-20 games...**Has ranked among **NBA Top 20 in rebounding three times (sixth with career-high 11.3 in 2013-14), and among NBA Top 20 in blocks five times (sixth with career-high 2.14 in 2012-13)**...Has five games with at least 10 offensive rebounds (career-high 14 offensive boards vs. Lakers, Dec. 15, 2009), one double-figure block game (career-high 11 for Bulls vs. Sixers, Feb. 28, 2013) and 14 games with 10+ assists...Most recent triple-double came on Apr. 9, 2014 at Minnesota (15 pts, 10 ast, 13 reb)... Had started 323 of 325 games over a five-season span (2010-11 through 2014-15), prior to coming off the bench in 27 of 29 games for Bulls in 2015-16...**All-time Bulls career leader with 1,910 offensive rebounds...**On the Bulls' all-time career lists, ranks fourth in total rebounds (5,387), fourth in defensive rebounds (3,477), third in blocks (803), eighth in steals (481)



Ron Turenne, NBAE/Getty Images

ninth in minutes (16,848) and ninth in games played (572)...Has averaged 9.7 ppg and 11.0 rpg in 60 career Playoff games (all starts), helping to lead Bulls to the post-season for seven consecutive years (2009-15)...**Drafted by Chicago (Early Entry pick) in first round (ninth overall) of 2007 NBA Draft; signed by Knicks as a free agent, Jul. 8, 2016.**

2016-17 (Knicks): Two-time All-Star was hobbled by injury throughout first season with hometown Knicks...Averaged 5.0 ppg and team-high 8.8 rpg over 22.1 mpg in 46 games (all starts), with .490 shooting (99-202)...**Season Highs: Points: 16 (Nov. 4 at Chicago); Assists: 8 (Nov. 1 at Detroit); Rebounds: 18 (Nov. 12 at Toronto)**...FG pct. (.490) was his highest since 2011-12 with Bulls (.508); scoring average (5.0) was second-lowest of career (4.3 w/Bulls in 2015-16)...In wake of injury-shortened season, did not appear in enough games to qualify for NBA Leader Board in rebounding (8.8)...Led Knicks in rebounds 20 times, had 18 double-figure rebound games and five double-doubles...Logged 30+ minutes nine times...Recorded 500th career steal on Dec. 28 at Atlanta; played in 600th career NBA game on Dec. 30 at New Orleans...DQ'd three times...**Injury Bug: Missed a total of 28 games due to injury, the majority in season's second half (hamstring/knee)**...In season's first half, missed two games with illness, two with sprained left ankle, two with sore-sprained left ankle...At the same time, played with right shoulder pain. MRI taken in January confirmed right rotator cuff injury, and a follow-up in April showed no improvement...Saw his final game action on Feb. 4 vs. Cavs (4 pts, 2 reb, 6 mins)...Did not play in season's final 30 games...Missed seven straight games (Feb. 6-25) due to sore left hamstring...Missed the next 15 straight games (Feb. 27-Mar. 27) in wake of arthroscopic left knee surgery performed on Feb. 27, 2017...On Apr. 26, 2017, underwent right shoulder surgery to repair rotator cuff, performed by Dr. David Altcheck at the Hospital for Special Surgery in Manhattan...On Mar. 25, 2017, was suspended without pay for 20 games by NBA for violating terms of NBA/NBPA anti-drug program...Suspended for regular season's final eight games (Mar. 29-Apr. 12), as he was termed physically able to play. Suspension carries over into 2017-18 season (12 games)...**Key Games:** Had game- and season-high eight assists with 12 rebounds in loss at Detroit, Nov. 1...Returned to Chicago on Nov. 4 and scored season-high 16 points (7-11 FGA) with nine rebounds, four assists and three steals in win over Bulls...**Hauled in Knicks season-high 18 rebounds (eight offensive) in loss at Toronto, Nov. 12**...Double-double effort (10 pts, 5-6 FGA, 10 reb, 7 offensive reb) in just 14 starting minutes (4 PF) in win at Miami, Dec. 6...Hauled in 16 rebounds (six offensive) with 14 points in OT loss at Atlanta, Dec. 28...DQ'd in just 20:10 (Knicks' quickest DQ of season) in comeback win at Milwaukee (8 pts, 9 reb), Jan. 6...Shined against his former mates again on Jan. 12 with 16 rebounds (Knicks season-high nine offensive) and 12 points (6-10 FGA) in win over Bulls...After missing two games (ankle), had 15 rebounds (seven offensive) in loss to Suns, Jan. 21, going scoreless (0-4 FGA)...Recorded the most single-game rebounds for a Knick in a scoreless game (prior: Charles Oakley at Milwaukee, Feb. 3, 1998; 0 pts, 13 rebs)...Logged season-high 41 minutes in 4OT loss at Atlanta (3 pts, 14 reb) before DQ'ing, Jan. 29...In season's final game action, scored four points with two rebounds in six minutes in loss to Cavs, Feb. 4.

Career Highlights: 2007-08 (Bulls): As a rookie, averaged 6.6 ppg and 5.6 rpg over 74 games (31 starts)...Missed three games with sprained right ankle; DNP (CD) three times...**2008-09 (Bulls):** Over 80 games (55 starts), notched 6.7 ppg, 7.6 rpg (25th in NBA) and 1.38 bpg (15th in NBA) over 24.2 mpg...Shot career-high .556 from the floor (207-372)...Started all seven games in first-round Playoff loss to Celtics with 10.1 ppg, 13.1 rpg (third on NBA Playoff leader board) and 2.14 bpg (fourth in '09 Playoffs)...**2009-10 (Bulls):** Averaged 10.7 ppg, 11.0 rpg and 1.56 bpg, leading Bulls with 28 double-doubles...Missed 18 games in mid-season due to left plantar fasciitis...Started all five games in first-round Playoff loss to Cavs with 14.8 ppg and 13.0 rpg...Notched post-season single-game career highs of 25 points in Game Two (Apr. 19, 2010) and 20 rebounds in Game Four (Apr. 25, 2010)...**2010-11 (Bulls): Second Team NBA All-Defensive**...Despite injury-shortened season, earned the first of his three NBA All-Defensive team honors (second team) in helping to lead Bulls to 62-20 mark and Central Division title...Played in 48 games (all starts) with 11.7 ppg, 10.4 rpg and .525 shooting...Had 21 double-doubles...Missed 30 games (Dec. 18-Feb. 17) following surgery to repair a torn right ulna collateral ligament...Missed three games later in season with sprained right ankle...Started all 16 post-season games and recorded 8.7 ppg and 10.2 rpg as Bulls advanced to East Finals, including four post-season double-doubles...**2011-12 (Bulls):** In lockout-shortened season, had 10.2 ppg, 9.8 rpg (10th in NBA), 1.44 bpg (18th in NBA) and shot .508 (15th in NBA) in 64 games (all starts)...Team-high 24 double-doubles (14th in NBA)...Recorded first career triple-double (13 pts, 13 reb, 10 ast) on Feb. 22, 2012 vs. Bucks...Missed one game in Jan. with sprained left ankle and one in March with flu-like symptoms...Played in first three games of six-game first round Playoff loss to Sixers, notching 15.0 ppg and 9.3 rpg...Suffered sprained left ankle in Game Three loss at Philadelphia (May 4, 2012) and was sidelined for remainder of series...**2012-13 (Bulls): NBA All-Star...First Team NBA All-Defensive**...In breakout season, averaged 11.9 ppg, 11.1 rpg, 4.0 apg and career-high 2.14 bpg (sixth in NBA) over career-high 36.8 mpg (16th in NBA) in 66 games (64 starts), earning NBA All-Star and First-Team All-Defensive honors...First player since Kevin Garnett in 2003-04 to average at least 10.0 ppg, 10.0 rpg, 4.0 apg and 2.00 bpg...Notched 33 double-doubles, seven 20+ scoring games and two triple-doubles...**Poured in a career-high 30 points (12-19 FGA), adding career-high 23 rebounds in win at Detroit, Dec. 7, 2012...Career-high 11 blocks vs. Sixers, Feb. 28, 2013, adding 23 points and 21 rebounds for rare blocks-included triple double (Bulls' first since Artis Gilmore in 1977)**...Earned first NBA All-Star bid as an East reserve (8 pts, 10 reb, 16 mins) in mid-season classic at Houston...Missed a total of 15 games in season's second half due to right plantar fasciitis...Played in 12 Playoff games (all starts) vs. Nets and Heat with 10.8 ppg and 9.6 rpg...Had six post-season double-doubles...**2013-14 (Bulls): NBA Defensive Player of the Year...NBA All-Star...First Team All-NBA...First Team NBA All-Defensive**...En route to second career All-Star designation, authored storbook season with NBA Defensive Player of the Year, First-Team All-Defensive and First Team All-NBA honors...Finished fourth in media voting for KIA NBA Most Valuable Player Award, behind winner Kevin Durant of OKC, Heat's LeBron James and Clippers' Blake Griffin...Played in 80 games (all starts) with career-highs 12.6 ppg, 11.3 rpg and 5.4 apg, adding 1.51 bpg over 35.3 mpg...**Ranked sixth in NBA in rebounds (11.3) and 12th in blocks (1.51)**...Earned second straight NBA All-Star honor as East reserve (8 pts, 5 reb, 5 ast, 21 mins) in win at New Orleans...Highest apg (5.4) for an NBA center since Kings' Sam Lacey in 1979-80 (5.7)...Had 47 double-doubles (fourth in NBA) and four triple-doubles...Recorded 18 straight games with 10+ rebounds (Dec. 28-Feb. 1)...Logged career-high 50 minutes (19 pts, 10 reb) in 3OT loss to Pelicans, Dec. 2, 2013...**Blitzed Knicks for a triple-double (13 pts, 12 reb, career-high 14 assists) in ABC win at Chicago, Mar. 2, 2014**...In

first-round Playoff loss to Wizards, notched 10.4 ppg and 12.8 rpg in five games...**2014-15 (Bulls):** Ranked 13th in NBA with 9.6 rpg, adding 7.2 ppg in 67 games (all starts)...Had 15 double-doubles...Tied career high with 14 assists vs. Raptors, Mar. 20, 2015...Dogged by injury throughout the season, including right ankle (seven games), left knee (one game), left eye (one game), illness/soreness (three), and left hamstring tendinitis (two)...Started all 12 post-season games vs. Bucks and Cavs with 5.8 ppg and 11.0 rpg in 32.9 mpg, with two double-doubles...**2015-16 (Bulls):** Ninth and final season in Chicago was shortened by shoulder injury in mid-January...In career-low 29 games (two starts) averaged 4.3 ppg and 8.8 rpg over 21.9 mpg...Recorded 11 double-figure rebound games (Bulls 7-4)...Recorded five games with 10+ rebounds and 5+ assists in a reserve role, the most such games by a Bull total over the last 30 years...Headline performance on Dec. 14, 2015 vs. Sixers with five points (2-7 FGA), 15 rebounds and season-high eight assists in just 22 bench minutes, becoming first player in NBA history to post those rebound and assist totals in less than 25 minutes (Elias)...Lone double-double of season on Dec. 19, 2015 vs. Knicks, with season-high 21 points (9-16 FGA) and 10 rebounds in NYK win at MSG...Season-high 18 rebounds in 23 bench mins on Nov. 13 vs. Hornets...**Suffered dislocated left shoulder on Jan. 15, 2016 vs. Mavericks, and was sidelined for the remainder of the season...**Underwent surgery to stabilize the shoulder on Jan. 19, 2016...Earlier in the season, missed nine games due to sprained left shoulder (Dec. 25-Jan. 9)...Missed a total of 53 games due to injury on the season, 52 with sprained left shoulder/dislocation, and one with sore left knee.

As A Collegian (Florida): Helped lead Florida to back-to-back national championships in 2006 and 2007, earning Most Outstanding Player honors in 2006 NCAA Tournament Final Four...Three-year averages of 10.5 ppg and 6.4 rpg over 21.1 mpg in 108 games...Second Team All-America as a junior (2006-07) and First Team All-SEC in sophomore and junior years...Shot .600+ every year at Florida (Freshman .600, Sophomore .627, Junior .607).

Personal: Joakim Simon Noah...First name pronounced JOE-keem...Majored in Anthropology at Florida...Father Yannick was 1983 French Open champion and is enshrined in the International Tennis Hall of Fame...Mother Cecilia Rodhe was Miss Sweden 1978...Speaks fluent French...Joined French national basketball team in 2009 and played for French squad at EuroBasket in 2011. Did not play in 2012 Olympics due to sprained left ankle suffered in that spring's NBA Playoffs vs. Sixers...Played at Brooklyn's Poly Prep and Manhattan's United Nations International School before finishing prep career at Lawrenceville (NJ) School...Avid Bob Marley fan...Wants Jason Momoa to portray him in a movie of his life...Favorite restaurant growing up was Trattoria Dell'Arte, the power spot for showbiz execs near Carnegie Hall that was designed by Milton Glaser. Favorite dish there was veal parmigiana...Cites former Gators coach Billy Donovan, NYC basketball mentor Tyrone Green, pro surfer Laird Hamilton and childhood friend/trainer Alex Perris as mentors...Lists three dream dinner guests as Bob Marley, Mick Jagger and Malcolm X...Favorites: Movie: "American Beauty"; actor: Kevin Spacey; actress: Drew Barrymore; entertainer: Prince; meal: pizza.



Michelle Farsi, MSG Photos

Guard / #11 / Frank Ntilikina

Height: 6-5

Weight: 190

Born: Jul. 28, 1998 in Ixelles, Belgium

Years Pro: R



Biography

As A Professional: Joins Knicks as a 19-year-old following standout four-year FIBA career with Strasbourg (French League), appearing with both their Pro A and U21 teams...Noted for versatility at point guard position, although also ranked as multi-positional defender...Will become the second teenager ever to play for the Knicks, joining Trevor Ariza, who was 19 years, 4 months and 4 days old when he debuted on Nov. 3, 2004...Did not see action for Knicks in 2017 Orlando Summer League due to bruised right knee suffered in French League finals vs. Elan Chalon in late June...**Early-entry candidate in 2017 NBA Draft. Selected by Knicks in first round (eighth overall); signed to a contract on Jul. 5, 2017.**

International Career: In FIBA play with France, earned MVP honors at the 2016 FIBA U18 European Championships, averaging 15.2 ppg...Had 31 points in gold-medal game vs. Lithuania...Won gold at the 2014 U16 Euros (7.4 ppg)...Played at the 2015 U18 Euros (8.6 ppg)...Named Best Young Player in French League twice (2016, 2017)...**2016-17:** Received the first significant minutes of his career with Strasbourg's senior team...Saw action in 14 FIBA Champions League games, averaging 7.2 ppg over 18.1 mpg...**2015-16:** Earned rotation spot with Strasbourg's senior team, appearing in 32 games in Pro A play (1.3 ppg, 8.3 mpg) and four games in EuroLeague (1.5 ppg, 5.7 mpg)...Also started 18 of 19 games for the club's U21 team, averaging 13.7 ppg over 24.7 mpg...**2014-15:** Played bulk of season for Strasbourg's U21 team in the Pro A development ranks, averaging 8.2 ppg in 30 games...Also played in three games for Strasbourg's senior team...**2013-14:** In debut season for Strasbourg, averaged 3.2 ppg in 13 games for U21 team.

Personal: Frank Bryan Ntilikina...Last name pronounced NEE-lee-KEE-nuh...Mother Jacqueline Mukarugema escaped war-torn Rwanda to raise Frank and his brothers in Belgium, then France...Plays the guitar and piano...Favorites: singer: Drake; meal: pasta; actor: Will Smith...Invited to 2016 Basketball without Borders Camp in Toronto.



Courtesy New York Yankees



Jesse D. Garrabrant, NBAE/Getty Images

Center / #9 / Kyle O'Quinn

Height: 6-10
Weight: 250
Born: Mar. 26, 1990 in Flushing, NY
High School: Campus Magnet (Cambria Heights, NY)
College: Norfolk State
Years Pro: 5



Players

Career Statistics

NBA REGULAR SEASON RECORD																							
Season	Team	G	Min	FGM	FGA	Pct.	3P	3PA	Pct.	FTM	FTA	Pct.	Off	Def	Tot	Ast	Stl	TO	Blk	Pts	RPG	APG	PPG
12-13	ORL	57	638	101	197	.513	0	1	.000	30	45	.667	65	144	209	52	11	37	26	232	3.7	0.9	4.1
13-14	ORL	69	1188	186	371	.501	0	3	.000	57	83	.687	100	264	364	78	39	78	88	429	5.3	1.1	6.2
14-15	ORL	51	824	119	242	.492	12	43	.279	44	57	.772	46	153	199	59	31	55	39	294	3.9	1.2	5.8
15-16	NYK	65	764	129	271	.476	5	22	.227	46	60	.767	76	174	250	72	20	61	49	309	3.8	1.1	4.8
16-17	NYK	79	1229	215	413	.521	2	17	.118	64	83	.771	157	282	439	117	36	76	104	496	5.6	1.5	6.3
Totals		321	4644	750	1494	.502	19	86	.221	241	328	.735	444	1017	1461	378	137	307	306	1760	4.6	1.2	5.5

CAREER HIGHS									
Min 42	at CHB	Mar. 27, 2013	FT 7	vs. BOS	Apr. 2, 2017	Ast 7	at MIL	Feb. 18, 2014	
FG 11	at CHB	Mar. 27, 2013	FTA 7	Done 2 times		Stl 5	vs. PHI	Feb. 25, 2017	
FGA 20	at CHB	Apr. 4, 2014	Off 7	Done 2 times		TO 5	at ATL	Dec. 26, 2015	
3P 2	Done 3 times		Def 12	Done 2 times		Blk 6	vs. DET	Feb. 5, 2014	
3PA 4	Done 2 times		Reb 16	vs. ORL	Dec. 22, 2016	Pts 23	Done 2 times		

Biography

As A Professional: Loquacious Flushing native is coming off his best and most consistent NBA season in 2016-17...Career averages of 5.5 ppg and 4.6 rpg over 14.5 mpg in 321 games (50 starts)...Currently in his sixth NBA season, third w/Knicks following July 2015 acquisition from Orlando...Owns six career 20+ scoring games, with three coming in 2016-17...Has recorded 14 pts-reb double-doubles and four 20-10 games (had two 20-10s in 2016-17)...Has finished in NBA Top 25 in blocks twice: 21st with 1.28 bpg in 2013-14, 15th with 1.32 bpg in 2016-17...Career .502 shooter has notched .500+ from the field in three of his six NBA seasons...Honored twice (2012-13 and 2013-14) as Alevé Magic Hustle Player of the Year... **Drafted by Orlando in second round (49th overall) of 2012 NBA Draft...Acquired by Knicks via sign-and-trade for cash considerations and option to swap second-round draft picks in 2019, Jul. 9, 2015.**

2016-17 (Knicks): Turned in his finest NBA season, emerging as consistent off-the-bench force and putting up career numbers in virtually all stat categories...In his second Knicks season (fifth NBA campaign), averaged 6.3 ppg, 5.6 rpg and shot 215-413 FGA (.521) over 15.6 mpg in 79 games (eight starts)...Went 2-17 (.118) from Downtown, 64-83 FTA (.771)...**Season Highs: Points: 23* (Mar. 16 vs. Brooklyn); Assists: 5, four times; Rebounds: 16* (Dec. 22 vs. Orlando)...** Notched single-season career highs in ppg (6.3), rpg (5.6), FG pct. (.521), total games played (79), total points (496), total rebounds (439), total blocks (104) and total minutes (1,229)...**Ranked 15th in NBA in blocks (1.32 bpg)...**Did not qualify for NBA Leader Board in FG pct. (needed 300 FGM)...Played in 79 games, second on Knicks to Justin Holiday, who played in all 82...Led Knicks in rebounds 11 times...Had three 20+ scoring games, six double-doubles and two 20-10 games (had compiled eight double-doubles and two 20-10s in 242 career NBA games prior to 2016-17)...Notched six, three-block games; five, four-block games and two five-block games...Missed just two games due to injury: Dec. 11 at Lakers (sprained right ankle) and Dec. 31 at Houston (flu-like symptoms)...DNP (CD) once (Mar. 14 vs. Pacers)...**Start/Bench:** Made eight starts, averaging 9.8 ppg (78), 6.5 rpg (52) and 34-55 FGA (.618) over 20.4 mpg (163) as a starter...Off the bench, averaged 5.9 ppg (418), 5.5 rpg (387) and 181-358 FGA (.506) over 15.0 mpg (1,066) in 71 games...**Key Games:** With Noah out (ankle), turned in signature performance in win over Timberwolves, Dec. 2, with 20 points (9-11 FGA), team-high 13 rebounds, two assists and two blocks in season-high 31 starting minutes. Helped hold Karl-Anthony Towns to 5-18 FGA (20 pts) after 47-point explosion vs. NYK two nights earlier...Spearheaded Knicks' comeback effort in OT loss at Phoenix, Dec. 13, with off-the-bench double-double: 22 points (9-16 FGA) and team-high 14 rebounds in 28 minutes...Turned in virtuoso off-the-bench performance in win over Magic with 14 points (6-12 FGA), career-high 16 rebounds (five offensive) and five blocks in 24 minutes, Dec. 22...Ejected (FF2, Ben Taylor) in third qtr of loss to Pelicans, Jan. 9...After not playing in first half, proved vital factor in win over Hornets, Jan. 27, with 10 points (4-7 FGA), seven rebounds, two assists and three blocks in 16 second-half minutes...Went 8-9 FGA (16 pts) in loss to Nuggets, Feb. 10...Rang up a career-high five steals in win over Sixers, Feb. 25, adding nine points (3-6 FGA), five rebounds, two blocks and season-high five assists in 25 bench minutes, falling three blocks shy of ultra-rare Kirilenko-style "5x5" performance...**Scored team- and career-high-tying 23 points (10-15 FGA) in 26 bench minutes in loss to Nets, Mar. 16.**



Elsa, NBAE/Getty Images

Year-By-Year Highlights: 2012-13 (Magic): Played in 57 games (five starts) in rookie campaign with Magic, posting 4.1 ppg. and 3.7 rpg. over 11.2 mpg...Ranked 14th among NBA rookies in rebounding (3.7)...**Scored a career-high 23 points on 11-14 FGA (over career-high 42 starting minutes) on Mar. 27, 2013 at Charlotte...**Had first career double-double on Mar. 20, 2013 vs. Knicks at MSG (12 pts, 14 reb in 25 bench mins)...DNP-CD 25 times...**2013-14 (Magic):** Over 69 games (19 starts, Magic 4-15), averaged 6.2 ppg and 5.3 rpg with team-high 1.28 bpg (21st in NBA) over 17.2 mpg...As a starter, averaged 9.7 ppg and 6.8 rpg over 23.7 mpg (started each of the season's final 19 games, Mar. 8-Apr. 16)...Led Magic in scoring twice, rebounds eight times...Season-high 20 points on Apr. 14 at Chicago...Career-high six blocks on Feb. 5, 2014 vs. Detroit...Missed four games (Nov. 16-24) with sprained right ankle, DNP (CD) nine times...**2014-15 (Magic):** In third and final season in Orlando, notched 5.8 ppg, 3.9 rpg and shot .492 over 16.2 mpg in 51 games (17 starts, Magic 5-12)...Led Magic in rebounds three times...Had one 20+ scoring game (season-high 21 at Golden State, Dec. 2) and three double-doubles...As a starter, averaged 7.8 ppg, 4.5 rpg and 53-119 FGA (.445) over 21.4 mpg (made 11 starts at forward, six at center)...Ejected (FF2) on Dec. 3, 2014 at Clippers...Recorded four flagrant foul points, tied for NBA lead with Suns' Markieff Morris...Missed 15 games (Oct. 30-Nov. 24) with sprained left ankle...DNP (CD) 16 times...**2015-16 (Knicks):** Averaged 4.8 ppg and 3.8 rpg over 11.8 mpg in 65 games (one start) in first Knicks season...Recorded 1,000th career point on Nov. 6 vs. Bucks, 1,000th career rebound on Apr. 8 at Philadelphia...Missed two games (Dec. 21-23) due to sprained right ankle; DNP (CD) 15 times...Lone double-double of season came in home opener loss to Hawks with 10 points and team-high 10 rebounds in 22 bench minutes, Oct. 29...Off the bench for season-high 19 points (7-10 FGA, 2-2 from Downtown) in 16 minutes in loss at Indiana, Feb. 24, 2016.

As A Collegian (Norfolk State): Averaged 12.5 ppg., 8.5 rpg. and 2.19 bpg with .553 shooting during collegiate career at Norfolk State (four years, 129 games)...Lou Henson Award recipient as nation's top mid-major player in 2012...Named 2011-12 MEAC Player of the Year and was a two-time MEAC Defensive Player of the Year (2010-11, 2011-12)...As a senior in 2011-12, averaged 15.9 ppg and 10.3 rpg...Helped the No. 15-seed Spartans to historic upset of No. 2-seed Missouri during the NCAA Tournament with 26 points and 14 rebounds...All-MEAC First Team selection and MVP of the 2012 MEAC Tournament...During his junior year of 2010-11, averaged career-highs 16.4 ppg, 11.1 rpg. and 3.44 bpg...Ranked in the Top 10 in the nation in blocked shots (fourth), rebounds (fifth) and double-doubles (eighth, 19).

Personal: Kyle Brandon O'Quinn...Nicknamed KO...Majored in physical education at Norfolk State; his graduation fulfilled a promise he made to his mother and father...Earned degree in summer 2016...Didn't begin playing basketball until his junior year of high school, his lone scholarship offer came from Norfolk State...Enjoys online shopping and watching documentaries...Flushing native is huge Mets fan...Attended the NBPA's SportsCaster U program in summer 2016.



Michelle Farsi, MSG Photos

Kristaps Porzingis / #6 / Forward-Center



Height: 7-3
Weight: 240
Born: Aug. 2, 1995 in Liepaja, Latvia
Years Pro: 2

Career Statistics

NBA REGULAR SEASON RECORD

Season	Team	G	Min	FGM	FGA	Pct.	3P	3PA	Pct.	FTM	FTA	Pct.	Off	Def	Tot	Ast	Stl	TO	Blk	Pts	RPG	APG	PPG
15-16	NYK	72	2047	373	886	.421	81	243	.333	201	240	.838	132	394	526	94	53	121	134	1028	7.3	1.3	14.3
16-17	NYK	66	2164	443	985	.450	112	314	.357	198	252	.786	111	364	475	97	47	118	129	1196	7.2	1.5	18.1
Totals		138	4211	816	1871	.436	193	557	.346	399	492	.811	243	758	1001	191	100	239	263	2224	7.3	1.4	16.1

CAREER HIGHS

Min 42	Done 2 times	FT 10	at LAC	Mar. 11, 2016	Ast 4	Done 5 times
FG 13	Done 3 times	FTA 12	at MIL	Oct. 28, 2015	Stl 4	at WAS
FGA 23	Done 3 times	Off 9	vs. MIL	Nov. 6, 2015	TO 5	Done 6 times
3P 4	Done 9 times	Def 13	Done 2 times		Blk 7	Done 3 times
3PA 9	vs. BOS	Jan. 12, 2016	Reb 15	Done 2 times	Pts 35	vs. DET
						Nov. 16, 2016

Biography

As A Professional: Latvian import has emerged as one of the game's transcendent stars, capturing the imagination of the basketball world with his engaging personality and game-changing on-court ability...Two-year NBA averages of 16.1 ppg, 7.3 rpg, 1.91 bpg and .436 shooting over 30.5 mpg...Is 193-557 (.346) from Downtown, .811 career from the FT line...Earned NBA All-Rookie First Team honors in 2015-16, finishing second to Minnesota's Karl-Anthony Towns in media balloting for KIA NBA Rookie of the Year...Three-time KIA NBA Eastern Conference Rookie of the Month in 2015-16 (joining Mark Jackson in 1987-88 as only Knicks in club history to win as many as three ROTM awards)...Winner of 2017 Taco Bell Skills Challenge at NBA All-Star Weekend in New Orleans...Competed in BBVA Compass Rising Stars Challenge in 2016 (Toronto) and 2017 (New Orleans)...**Has finished among NBA Top Ten in blocks in both of his two Knicks seasons (seventh with 1.86 in 2015-16, fifth with 1.95 in 2016-17)**...Led NBA rookies in blocks (1.86) in 2015-16, setting Knicks rookie mark with 134 total blocks...Has started all but one of his 138 career NBA games (one game off the bench was on Jan. 19, 2017 vs. Wizards, 15 pts in 29 bench mins as he was returning from left Achilles injury)...After just two seasons, already ranks eighth on all-time Knicks career list in blocked shots (263)...Owns three career 30+ scoring games (all in 2016-17) and 13 career 20-10 games...Knicks' first-round pick (fourth overall) in 2015 NBA Draft...At fourth overall, represented Knicks' highest draft pick since Patrick Ewing was first overall in 1985 (Kenny "Sky" Walker was fifth overall in 1986)...Played three pro seasons in Spain prior to joining Knicks...**Early entry candidate for 2015 NBA Draft, drafted by Knicks in first round (fourth overall); signed w/NYK on Jul. 29, 2015...Originally an early entry candidate for 2014 NBA Draft before withdrawing his name from consideration.**

2016-17: In sophomore pro season, averaged 18.1 ppg (second on team to Anthony's 22.4), 7.2 rpg and team-leading 1.95 bpg (fifth in NBA) over 32.8 mpg in 66 games (65 starts)...Shot .450 from the field (443-985)...Went 112-314 (.357) from Downtown and 198-252 FTA (.786)...**Season Highs: Points: 35* (Nov. 16 vs. Detroit); Assists: 4*, three times; Rebounds: 15* (Mar. 5 vs. Golden State)**...Showed marked improvement in several categories over rookie season, including ppg (from 14.3 in 2015-16 to 18.1 in 2016-17), bpg (from 1.86 to 1.95), FG pct. (from .421 to .450), 3PT pct. (from .333 to .357) and mpg (from 28.4 to 32.8), along with total points (from 1,028 to 1,196) and total 3PT FGM (from 81 to 112)...**Ranked fifth in NBA in blocks (1.95), 37th in scoring (18.1) and 35th in rebounding (7.2)**...Led Knicks in scoring 20 times, rebounds 19 times...Recorded 26 20+ scoring games and three 30+ games (first 30+ games of NBA career)...Had team-leading 12 point-rebound double-doubles and five 20-10 games...Had three five-block games, one six-block game (Mar. 11 at Detroit), and tied a career high with Knicks season-high seven blocks on Dec. 11 at Lakers...Logged 40+ minutes six times...Played in 100th career NBA game on Dec. 20 vs. Pacers...DQ'd six times...**Big Time In The Big Easy: Won the 2017 Taco Bell Skills Challenge at NBA All-Star Weekend in New Orleans, Feb. 18, besting Utah's Gordon Hayward in the final round**...Became only second Knick to compete in the Skills Challenge (Stephon Marbury, fourth place in Los Angeles in 2004)...On Feb. 17, scored 24 points (11-16 FGA) with 10 rebounds for victorious World team in BBVA Compass Rising Stars Challenge (second straight appearance in Rising Stars game). Joined teammate Willy Hernangomez (2 pts, 6 reb) on World squad, marking first time Knicks had two participants in the Rising Stars game since 2012 at Orlando (Landry Fields, Jeremy Lin)...**Injuries:** Missed a total of 16 games due to injury...Missed seven games in December/January w/sore left Achilles (included injury-related DNP (CD) Jan. 18 at Boston)...DND (illness) on Jan. 31 at Washington...Missed two games in February (sprained right ankle) and one in Mar. (contused left thigh), then missed season's final five games (Apr. 4-12) with sore lower back...**Key Games: Poured in a career-high 35 points (13-22 FGA, 3-7 from Downtown) in win over Pistons, Nov. 16, 2016**...Game-high 31 points (13-23 FGA) in win over Blazers, Nov. 22...**Tied a career high with seven blocks**, adding game-highs 26 points (8-15 FGA, 3-4 from



Ronald Martinez, NBAE/Getty Images

Downtown) and 12 rebounds in win at Lakers, Dec. 11. According to Elias, became first player in NBA history to record 26+ points, 12+ rebounds, 7+ blocks and 3+ 3PT FGM in a single game...Scored game-high 34 points (12-23 FGA, 4-4 from Downtown) with eight rebounds, three steals and three blocks over career-high-tying 42 minutes (DQ) in OT loss at Phoenix, Dec. 13. Missed on potential game-winning jumper at the end of regulation...Tied career high 42 minutes in OT loss at Atlanta, Dec. 28 (24 pts)...After missing four straight games (sore left Achilles), returned to action in loss to Wizards with 15 points and five rebounds in 29 bench minutes, Jan. 19 (only career game off the bench). Authored one of season's highlight-reel plays with leaping, one-handed tomahawk follow-up jam of Courtney Lee's three-point miss midway through the fourth quarter...On Jan. 29, scored 15 points in 30 minutes (DQ) in epic 40T loss at Atlanta, authoring another highlight-reel play with soaring facial dunk over Dwight Howard (FF1) early in third qtr...Keyed comeback win at Brooklyn, Feb. 1, with game-high 19 points and 12 rebounds. Three-point bomb with :32.7 left gave Knicks six-point cushion (92-86) in eventual 95-90 win...Huge effort in ABC loss to Warriors, Mar. 5, with 24 points and game-high and career-high-tying 15 rebounds.

Career Highlights: 2015-16: NBA All-Rookie First Team...Headline-filled rookie season capped with selection to 2015-16 NBA All-Rookie First Team...Second in media balloting for 2015-16 KIA NBA Rookie of the Year award, won by Minnesota's Karl-Anthony Towns...Averaged 14.3 ppg, 7.3 rpg and team-high 1.86 bpg (seventh in NBA) over 28.4 mpg in 72 games (all starts)...Went 81-243 (.333) from Downtown...**Seventh in the NBA in blocks per game (1.86), 33rd in FT pct. (.838)...**On the **NBA Rookie Leader Board, led all NBA rookies in blocks (1.86), ranked second in rebounding (7.3, to Towns' 10.5), second in FT pct. (.838), to Phoenix' Devin Booker at .840, third in scoring average (14.3), ninth in 3PT FGM pct. (.333), 19th in assists (1.3) and fifth in minutes per game (28.4)**...Set Knicks rookie record with team-high 134 total blocks (prior mark was 103 by Patrick Ewing in 1985-86)...On two occasions (Nov. 21 at Houston, Dec. 16 vs. Wolves), tied NYK rookie single-game mark of seven blocks set by Lonnie Shelton on Nov. 7, 1976 at Portland...Had the most total points (1,028) for a Knicks rookie since Mark Jackson (1,114) in 1987-88...**First rookie in NBA history to post 1,000+ points, 500+ rebounds, 100+ blocks and 75+ 3PT FGM in his rookie season...**Named **KIA NBA Eastern Conference Rookie of the Month three times: for October-November (13.7 ppg, 9.3 rpg)**, December (12.6 ppg, 6.4 rpg) and January (15.3 ppg, 7.2 rpg), joining Mark Jackson (Nov. 1987, Dec. 1987, Feb. 1988) as only Knicks ever to win as many as three ROTM awards...Scored game-high 30 points (12-16 FGA, 5-8 from Downtown) in 28 starting minutes for World team in 157-154 loss to USA squad in BBVA Compass Rising Stars Challenge at All-Star Weekend in Toronto, Feb. 12...Led Knicks in scoring 13 times, rebounds 25 times...Had 14 20+ scoring games (season-high 29 points, twice) and 21 pts-reb double-doubles...Recorded one, five-block game, two, six-block games and two, seven-block games...Nailed 24 consecutive FTA, Dec. 26-Jan. 8...DQ'd twice...**Missed 10 games due to injury, including season's last seven contests (shoulder)**...Missed one game each due to upper respiratory illness, contused lower left leg and stomach illness. Then missed season's final seven games (Mar. 30-Apr. 12) with strained right shoulder suffered when he blocked Alonzo Gee's shot at New Orleans, Mar. 28...On Nov. 11, 2015, nailed a three-point bomb at the buzzer (off Thomas inbound with :00.6 left) to give Knicks apparent 96-95 win at Charlotte, but celebration was muted when video review showed that the ball was still on his fingertips at :00.0...Six days after his game-winning three-pointer in Charlotte was a whisker too late, blitzed the Hornets with season-high 29 points in Garden win, Nov. 17...Main cog in win at Houston, Nov. 21, with game-highs 24 points and 14 rebounds, adding seven blocks to tie Lonnie Shelton's club single-game rookie mark. First NBA rookie to record 24/14/7 since Spurs' Tim Duncan vs. Sonics on Apr. 10, 1998 (28/17/7)...Virtuoso performance in win over Bulls, Mar. 23, 2016, with team- and season-high-tying 29 points as Knicks snapped nine-game losing streak at Chicago.

European Career: Prior to joining Knicks, played his entire pro career in Spain...In three seasons in Spain's ACB League, averaged 8.1 ppg, 3.5 rpg and shot .474 (242-511) over 17.3 mpg in 75 games...Went 42-132 (.318) career from Downtown...Also played three years of Eurocup competition...**2014-15:** With Baloncesto Seville in Spain's ACB, recorded 10.7 ppg and 4.8 rpg over 21.7 mpg in 33 games...Also played in 16 Eurocup games, with 11.6 ppg and 4.1 rpg over 20.6 mpg, shooting .556 overall...Named 2014-15 Eurocup Rising Star...**2013-14:** Saw first extended playing time in Spain's ACB with 6.9 ppg and 2.8 rpg over 15.2 mpg in 35 games for Cajasol Seville...**2012-13:** Notched 2.6 ppg over seven games for Cajasol Seville in first ACB season...Competed for Seville's junior team in the EBA with 15.0 ppg and 8.1 rpg...Represented Latvia at the '13 U18 Euros, Division A, earning All-Tournament honors.

Off The Court: Cited by New York magazine as number four in its annual 2015 "Reasons to Love New York" poll...Had the seventh-most popular NBA jersey on results based on NBAStore.com sales since the beginning of the 2016-17 NBA regular season to its conclusion...Had the seventh-most popular NBA Jersey on results based on NBAStore.com sales from Oct. 2016 through Dec. 2016...Posed with SNL's Leslie Jones for the cover of ESPN the Magazine's Entertainment Issue, Feb. 2017...Starred alongside Santa Claus in worldwide ESPN ad campaign to promote the network's NBA Christmas Day 2016 schedule...Inspiration for two chart-topping Latvian rap songs published during rookie season: "Keep Calm Like Kristaps Porzingis" by Olas and "#Porzingis" by Transleiteris...Subject and inspiration for award-winning film short "Porzingod", which premiered to rave reviews at Tribeca Film Festival in Apr. 2016. Conceived by film-making brothers Tyler and Conor Byrne and starring Knicks superfans John Leguizamo and Adam Mucci, the film explores Porzingis' unique role in Knicks history and portrays KP as "The Holy No. 6"...Teamed with Carmelo Anthony, Walt Frazier and Spike Lee in worldwide video promotional effort for summer '16 smash film hit blockbuster "Ghostbusters"...Teamed with Knicks teammate Thanasis Antetokounmpo and his brother Giannis for a star-studded basketball tour of Greece, "Streetball Event Antetokounmbros" presented by Eurohoops, in May 2016...Met and celebrated Knicks season with his entertainment idol, award-winning actor Jerry Ferrara of Entourage, in Dec. 2015...Joined fellow rookie Jerian Grant in throwing out first pitch at Mets-Reds game, Jun. 26, 2015.

Personal: Kristaps Porzingis...Last name pronounced por-ZING-is...Favorites: movie: Friday; actor: Chris Tucker, actress: Jennifer Aniston; entertainer: Kevin Hart; possible dinner guests: Michael Jordan, LeBron James, Kobe Bryant...Chose uniform no. 6 with Knicks, which he also wore as a pro in Spain...Played for Latvian National Team in 2017 European Championships...Rigorous off-season training program in summer 2017 with Latvian WBC cruiserweight champion Mairis Briedis.

Guard / #1 / Ramon Sessions



Height: 6-3
Weight: 190
Born: Apr. 11, 1986 in Myrtle Beach, SC
High School: Myrtle Beach (Myrtle Beach, SC)
College: Nevada, Reno
Years Pro: 10

Career Statistics

NBA REGULAR SEASON RECORD																							
Season	Team	G	Min	FGM	FGA	Pct.	3P	3PA	Pct.	FTM	FTA	Pct.	Off	Def	Tot	Ast	Stl	TO	Blk	Pts	RPG	APG	PPG
07-08	MIL	17	450	51	117	.436	3	7	.429	32	41	.780	8	50	58	127	17	36	3	137	3.4	7.5	8.1
08-09	MIL	79	2173	345	775	.445	6	34	.176	281	354	.794	64	205	269	452	83	152	7	977	3.4	5.7	12.4
09-10	MIL	82	1732	253	555	.456	1	15	.067	167	233	.717	58	156	214	258	55	137	5	674	2.6	3.1	8.2
10-11	CLE	81	2133	362	776	.466	3	15	.200	348	423	.823	46	209	255	419	60	178	8	1075	3.1	5.2	13.3
11-12	CLE/LAL	64	1707	242	565	.428	43	97	.443	194	248	.782	33	181	214	354	44	141	3	721	3.3	5.5	11.3
12-13	CHB	61	1652	276	676	.408	33	107	.308	291	347	.839	27	142	169	230	48	104	7	876	2.8	3.8	14.4
13-14	CHB/MIL	83	2214	330	769	.429	35	124	.282	326	404	.807	38	165	203	340	49	148	9	1021	2.4	4.1	12.3
14-15	SAC/WAS/SEA	1188	125	334	.374	19	60	.317	133	173	.769	23	121	144	182	29	86	0	402	2.3	2.8	6.3	
15-16	WAS	82	1667	280	592	.473	36	111	.324	214	283	.756	25	178	203	239	46	115	5	810	2.5	2.9	9.9
16-17	CHH	50	811	100	263	.380	21	62	.339	91	118	.771	11	62	73	129	27	46	3	312	1.5	2.6	6.2
Totals		663	15727	2364	5422	.436	200	632	.316	2077	2624	.792	333	1469	1802	2730	458	1143	50	7005	2.7	4.1	10.6

NBA PLAYOFFS RECORD																							
Season	Team	G	Min	FGM	FGA	Pct.	3P	3PA	Pct.	FTM	FTA	Pct.	Off	Def	Tot	Ast	Stl	TO	Blk	Pts	RPG	APG	PPG
11-12	LAL	12	380	43	114	.377	4	25	.160	26	35	.743	3	33	36	43	4	22	1	116	3.0	3.6	9.7
14-15	WAS	10	218	26	70	.371	10	25	.400	13	19	.684	2	22	24	23	4	10	1	75	2.4	2.3	7.5
Totals		22	598	69	184	.375	14	50	.280	39	54	.722	5	55	60	66	8	32	2	191	2.7	3.0	8.7

NBA G LEAGUE REGULAR SEASON RECORD																							
Season	Team	G	Min	FGM	FGA	Pct.	3P	3PA	Pct.	FTM	FTA	Pct.	Off	Def	Tot	Ast	Stl	TO	Blk	Pts	RPG	APG	PPG
07-08	TUL	24	869	165	356	.463	4	12	.333	168	220	.764	52	106	158	182	38	83	2	502	6.6	7.6	20.9

CAREER HIGHS									
Min 53	vs. MIL	Apr. 16, 2008	FT 18	vs. DET	Feb. 7, 2009	Ast 24	vs. CHI	Apr. 14, 2008	
FG 13	Done 2 times		FTA 21	vs. DET	Feb. 7, 2009	Stl 5	vs. DET	Feb. 9, 2011	
FGA 21	at LAC	Mar. 24, 2014	Off 4	Done 2 times		TO 7	vs. POR	Mar. 21, 2009	
3P 3	Done 5 times		Def 8	Done 3 times		Blk 2	Done 2 times		
3PA 5	Done 3 times		Reb 10	vs. LAL	Apr. 1, 2009	Pts 44	vs. DET	Feb. 7, 2009	

Biography

Career Transactions: Drafted by Milwaukee in second round (56th overall) of 2007 NBA Draft. Signed by Minnesota as a free agent, Sep. 14, 2009. Traded to Cleveland with Ryan Hollins and 2013 second round pick for Sebastian Telfair and Delonte West, Jul. 26, 2010. Traded to Lakers with Christian Eyenga for Luke Walton, Jason Kapono and 2012 and 2013 first round draft picks, Mar. 15, 2012. Signed by Charlotte as a free agent, Jul. 13, 2012. Traded with Jeff Adrien to Milwaukee for Gary Neal and Luke Ridnour, Feb. 20, 2014. Signed by Sacramento as a free agent, Sep. 22, 2014. Traded to Washington for Andre Miller, Feb. 19, 2015. Signed by Charlotte as a free agent, Jul. 7, 2016. Signed by Knicks as a free agent, Aug. 8, 2017.

As A Professional: Well-traveled veteran point guard joins Knicks for his 11th NBA season...Knicks are his eighth NBA team (Bobcats-Hornets, Bucks, Cavs, Wizards, Wolves, Kings, Lakers)...Career averages of 10.6 ppg and 4.1 apg with .436 shooting over 23.7 mpg in 663 career games (143 starts)...Career 200-632 (.316) from Downtown and .792 from the line...Has averaged double-figure points five times with career-high 14.4 ppg for Charlotte in 2012-13...Owns two career 30+ scoring games: 32 pts for Cavs vs. Lakers on Feb. 16, 2011, and career-high 44 points (13-18 FGA, 18-21 FTA) for Bucks vs. Pistons on Feb. 7, 2009...**Has 39 career double-figure assist games, capped by Bucks single-game record, career- and NBA-season-high 24 assists (with 20 pts) vs. Bulls on Apr. 14, 2008...**Has recorded one career triple-double, for Bucks on Apr. 1, 2009 vs. Lakers (16 pts, 16 ast, 10 reb)...Named Eastern Conference Rookie of the Month in April 2008 (which featured his career-high 24-assist game)...**Model of durability has played the full 82-game schedule twice (2009-10 with Wolves, 2015-16 with Wizards), 81 games with Cavs in 2010-11, and 83 games (five shy of NBA single-season mark) in 2013-14, seeing action in 55 games with Charlotte and 28 with Milwaukee...**As a rookie, averaged 20.9 ppg in 24 games (13 starts) for Tulsa of NBA G-League in 2007-08...Saw post-season action with Lakers in 2012 and Wizards in 2015, and has recorded 8.7 ppg and 3.0 apg over 27.2 mpg in 22 career Playoff games (15 starts)...Playoff career high 21 points for Washington at Atlanta, May 5, 2015 (Game Two of East Semis).

2016-17 (Hornets): Season was cut short by knee injury/surgery...Averaged career-low 6.2 ppg with 2.6 apg over 16.2 mpg in 50 games (one start)...Went 21-62 (.339) from Downtown...**Season Highs: Points: 17 (Jan. 21 vs. Brooklyn); Assists: 7 (three times); Rebounds: 5 (twice)**...Had six double-figure scoring games and led Hornets in assists five times...Scored a season-high 17 points (3-8 FGA, 3-4 from Downtown, 8-8 FTA) in 19 bench minutes vs. Nets, Jan. 21...In lone start of season, logged a season-high 32 minutes (13 pts, 6 ast, 5 reb) at Boston, Dec. 16...**Missed the season's last 32 games (Feb. 4-Apr. 11) due to torn lateral meniscus/left knee surgery.**

In The G-League: In rookie pro season, played in 24 games (13 starts) for Tulsa 66ers of NBA G-League in 2007-08, averaging 20.9 ppg and 7.6 apg with .463 shooting over 36.2 mpg...Named G-League Performer of the Week twice...G-League career high 35 pts on Jan. 24, 2008 vs. Dakota...Assigned to G-League on Nov. 8; recalled by Bucks on Feb. 1 but missed action due to left hand fracture and did not make NBA debut until Mar. 9, 2008 vs. Sixers.

As A Collegian (Nevada-Reno): In three collegiate seasons, averaged 8.8 ppg and 4.9 apg...Second in school history in assists (478)...As a junior in final college season of 2006-07, earned Second Team All-WAC honors with career-high 12.3 ppg...Named to WAC All-Newcomer Team as a freshman in 2004-05 (9.0 ppg).

Personal: Ramon Sessions...First name pronounced "ra-MAHN"...Named South Carolina 3A State Player of the Year three times as a prepster...Credits his mother, Ann, as the person who had the biggest influence on him...Favorite food is steak and potatoes...Enjoys relaxing, watching movies and listening to music.



Forward / #42 / Lance Thomas

Height: 6-8
Weight: 235
Born: Apr. 24, 1988 in Brooklyn, NY
High School: St. Benedict's Prep (Newark, NJ)
College: Duke
Years Pro: 6



Career Statistics

NBA REGULAR SEASON RECORD																							
Season	Team	G	Min	FGM	FGA	Pct.	3P	3PA	Pct.	FTM	FTA	Pct.	Off	Def	Tot	Ast	Stl	TO	Blk	Pts	RPG	APG	PPG
11-12	NOH	42	630	57	126	.452	0	1	.000	52	62	.839	49	77	126	12	10	24	7	166	3.0	0.3	4.0
12-13	NOH	59	646	53	106	.500	0	0	---	43	59	.729	44	71	115	17	11	14	7	149	1.9	0.3	2.5
13-14	NOP	5	42	2	9	.222	0	0	---	2	4	.500	2	5	7	3	0	2	0	6	1.4	0.6	1.2
14-15	OCT/NYK62	1490	182	442	412	.7	22	.318	.72	99	.727	.65	130	195	69	37	74	8	443	3.1	1.1	7.1	
15-16	NYK	59	1313	169	382	.442	44	109	.404	102	119	.857	34	97	131	53	22	57	7	484	2.2	0.9	8.2
16-17	NYK	46	968	97	244	.398	38	85	.447	43	51	.843	32	110	142	35	21	25	5	275	3.1	0.8	6.0
Totals		273	5089	560	1309	.428	89	217	.410	314	394	.797	226	490	716	189	101	196	34	1523	2.6	0.7	5.6

NBA G LEAGUE REGULAR SEASON RECORD																							
Season	Team	G	Min	FGM	FGA	Pct.	3P	3PA	Pct.	FTM	FTA	Pct.	Off	Def	Tot	Ast	Stl	TO	Blk	Pts	RPG	APG	PPG
10-11	AUS	46	1374	225	450	.500	1	12	.083	130	185	.703	113	140	253	52	52	31	13	581	5.5	1.1	12.6
11-12	AUS	19	613	108	197	.548	0	0	---	71	97	.732	75	72	147	31	31	14	7	287	7.7	1.6	15.1
Totals		65	1987	333	647	.515	1	12	.083	201	282	.713	188	212	400	83	83	45	20	868	6.2	1.3	13.4

CAREER HIGHS											
Min	46	at HOU	Apr. 26, 2012	FT	12	at DEN	Mar. 9, 2012	Ast	6	at BOS	Nov. 12, 2014
FG	9	Done 2 times		FTA	14	at DEN	Mar. 9, 2012	Stl	3	Done 2 times	
FGA	16	at PHI	Mar. 3, 2017	Off	5	Done 3 times		TO	5	Done 2 times	
3P	3	Done 6 times		Def	9	vs. BRO	Mar. 16, 2017	Blk	2	Done 3 times	
3PA	7	vs. IND	Mar. 14, 2017	Reb	13	at BOS	Nov. 12, 2014	Pts	24	Done 2 times	

Biography

Career Transactions: Signed as a free agent by New Orleans, Dec. 9, 2011; waived on Dec. 31, 2011. Signed first of two consecutive 10-day contracts with New Orleans, Feb. 6, 2012; signed for remainder of season, Feb. 27, 2012. Re-signed with New Orleans, Aug. 22, 2013. Waived by New Orleans, Nov. 12, 2013. Played in China, 2013-14. Signed by Oklahoma City as a free agent, Sep. 29, 2014. Traded to Knicks as part of three-way deal with Cleveland, Jan. 5, 2015. Waived by Knicks on Jan. 7, 2015. Signed by Knicks to first of two consecutive 10-day contracts, Jan. 10, 2015; signed for remainder of season, Jan. 31, 2015. Re-signed by Knicks as a free agent, Jul. 10, 2015. Re-signed by Knicks as a free agent, Jul. 8, 2016. Played in NBA G-League, 2010-11 and 2011-12.

As A Professional: New Jersey product is in his fourth Knicks season, seventh overall NBA campaign...Career averages of 5.6 ppg and .428 shooting over 18.6 mpg in 273 games (76 starts)...Knicks are his third NBA team (Hornets-Pelicans, Thunder)...Owns three career 20+ scoring games (all w/Knicks) and one career double-double (15 pts, 10 reb for Knicks vs. Nets, Mar. 16, 2017)...Career 89-217 (.410) from Downtown, going 82-194 (.423) from long range in last two years after he went just 7-23 (.304) in his first four NBA seasons...Has one career four-point play (Feb. 25, 2017 vs. Sixers)...Career .797 FT shooter has gone 145-170 FTA (.853) in the last two seasons...Well-traveled veteran went undrafted in 2010 NBA Draft and has played professionally in China (2013-14) and two years in NBA G-League (2010-11, 2011-12), earning G-League All-Star honors in 2012.

2016-17 (Knicks): Persevered through injury-riddled season, averaging 6.0 ppg and 3.1 rpg with .398 shooting (97-244 FGA) over 21.0 mpg in 46 games (15 starts)...Went 38-85 (career-high .447) from Downtown and 43-51 FTA (.843)...**Season Highs: Points: 21 (Mar. 3 at Philadelphia); Assists: 4 (Mar. 12 at Brooklyn);** Rebounds: 10 (Mar. 16 vs. Brooklyn)...Led Knicks in scoring once (season-high 21 pts at Philadelphia, Mar. 3)...Had 11 double-figure scoring games, one 20+ scoring game, and his first career double-double (15 pts, 10 reb vs. Nets, Mar. 16)...**Authored two perfect shooting games from the field with at least four FGA, going 4-4 FGA (10 pts) vs. Bucks on Jan. 6; and 5-5 FGA (15 pts) vs. Nets on Mar. 16...** Notched first career four-point play (3PT FGM+FTM) on Feb. 25 vs. Sixers...Logged 30+ minutes 10 times...**Start Stuff:** Made 15 starts, averaging 9.1 ppg (137) and 4.7 rpg (70) with 48-119 FGA (.403) over 29.2 mpg (438) as a starter...Started five games in a nine-game stretch, Dec. 31-Jan. 15; started nine games in a 13-game stretch, Feb. 25-Mar. 22...**Injury Bug:** Dogged by injury for the second straight season, missing a total of 35 games due to injury...Missed 10 games in November



Jesse D. Garrabrant, NBAE/Getty Images

with sprained/sore left ankle...Missed 14 games (Jan. 16-Feb. 10) with fractured left orbital bone suffered when he was struck by an inadvertent elbow from Jonas Valanciunas at Toronto, Jan. 15. Returned to action wearing protective mask... Missed the season's final 11 games (Mar. 23-Apr. 12) due to sore right hip...DNP (CD) once (Dec. 22 vs. Magic)...**Key Games:** Scored a game- and season-high 21 points (8-16 FGA, 3-5 from Downtown) with seven rebounds in season-high 42 starting minutes in loss at Philadelphia, Mar. 3...Off the bench for 13 points (4-7 FGA, 3-4 from Downtown), five rebounds and season-high four assists in standout 32 minutes in loss at Brooklyn, Mar. 12...Double-double effort (15 pts, 5-5 FGA, 1-1 from Downtown, season-high 10 rebounds) in 34 starting minutes in loss to Nets, Mar. 16, for first career double-double.

Career Highlights: **2011-12 (New Orleans):** After going unselected in 2010 NBA Draft and spending 2010-11 season in NBA G-League, free agent signee made NBA debut with 4.0 ppg over 15.0 mpg in 42 games (10 starts) with Hornets... Third among NBA rookies with .839 FT pct...Season-high 18 points on Mar. 9 at Denver...Logged a career-high 46 minutes in season finale on Apr. 26, 2012 at Houston (11 pts, 8 rebs in start)...**2012-13 (New Orleans):** Averaged 2.5 ppg over 10.0 mpg in 59 games (nine starts)...Made nine straight starts from Dec. 18-Jan. 2...**2013-14 (New Orleans/China):** Came off the bench in five games for rebranded Pelicans with six total points on 2-9 FGA over 8.4 mpg before he was waived on Nov. 12, 2013...Signed with Foshan Dralions of China in December, playing in 16 games (15 starts) with 26.1 ppg and 10.1 rpg over 42.4 mpg...**2014-15 (Thunder-Knicks):** Split season between Thunder and Knicks, averaging 7.1 ppg over 24.0 mpg in 62 games (37 starts)...Played in 22 games (13 starts) with Thunder, 40 games (24 starts) with Knicks...Established single-season career highs in games played (62), total minutes (1,490, after logging 1,318 in prior three seasons) and mpg (24.0)... Established career single-game highs in points (24), rebounds (13) and assists (6)...Made 37 starts (13 for OKC, 24 for NYK), averaging 7.6 ppg (283) over 27.8 mpg (1,028)...Started each of Knicks' last 21 games (Mar. 9-Apr. 15)...**Started season with Oklahoma City; traded to Knicks with Lou Amundson and Alex Kirk as part of three-way deal with Cleveland, Jan. 5, 2015...** Waived by Knicks on Jan. 7. Signed by NY to 10-day contracts on Jan. 10 and Jan. 21; signed for remainder of season on Jan. 31...In 40 games (24 starts) as a Knick, averaged 8.3 ppg (330) on 137-316 FGA (.434) over 26.0 mpg (1,040)...Missed two games in February w/strained left groin...Made Knicks debut in loss to Bucks at London, Jan. 15, 2015 (7 pts, 18 bench mins)...**Poured in career- and game-high 24 points (9-12 FGA) in loss at Toronto, Mar. 22, 2015, first career 20+ scoring game...** Started season with Oklahoma City (signed as a free agent on Sep. 29, 2014), averaging 5.1 ppg over 20.5 mpg in 22 games (13 starts) with OKC...Notched single-game career-highs in rebounds (13) and assists (6) on Nov. 12, 2014 at Boston...**2015-16 (Knicks):** Provided Knicks with consistent bench scoring until season was cut short due to injury...Over 59 games (five starts), averaged 8.2 ppg with .442 shooting over 22.3 mpg...Went 44-109 (.404) from Downtown, 102-119 FTA (career-high .857)...Recorded career highs in total points (484), ppg (8.2) and FT pct. (.857)...Did not appear in enough games to qualify for NBA leader board in 3PT pct. (.404) and FT pct. (.857)...Led Knicks in scoring once (career-high-tying 24 pts on Dec. 21 vs. Magic)...Had 24 double-figure scoring games and one 20+ effort...Nailed 23 straight FTM, Dec. 19-Jan. 13...DQd twice...Scored 1,000th career point on Dec. 21 vs. Orlando...**On Dec. 21, 2015, went 9-9 FGA, 3-3 from Downtown, 3-3 FTA for team- and career-high-tying 24 points on a perfect shooting night over 27 bench minutes in loss to Magic.** His 9-9 FGA fell two FGM shy of Knicks' single-game mark for perfect FG shooting (11-11 FGA by Bernard King in 1984 and Johnny Newman in 1988)...Missed a total of 23 games due to injury, the majority coming in season's final weeks (mild sprained left MCL)...Missed three games in January (sore left knee), two games in February (mild concussion), then missed season's final 18 games (Mar. 8-Apr. 12) due to mild sprained left MCL.

In The G-League: Played two seasons (2010-11 and 2011-12) for the Austin Toros in the NBA G-League...Career G-League averages of 13.4 ppg, 6.2 rpg and .515 shooting over 30.6 mpg in 65 games (all starts)...**Earned G-League All-Star honors in 2011-12,** averaging 15.1 ppg in 19 games for Austin.

As A Collegian (Duke): Four-year averages of 4.6 ppg, 3.6 rpg and .525 shooting over 19.7 mpg in 140 games at Duke...**Co-captain of Duke's 2010 National Championship team...** As a senior in 2009-10, averaged 4.8 ppg over 25.3 mpg in 40 contests for Duke's NCAA champs and was named to ACC All-Defensive Team...Career-highs 5.3 ppg with .626 shooting (72-115) as a junior in 2008-09.

Personal: Lance Thomas...Member of 2012 US Men's Select Team and 2011 USA Pan American Games team...Led Saint Benedict's to two New Jersey state titles and 56-3 record over last two seasons...McDonald's All American and Parade magazine second-team All-American in 2006...Named 2006 prep school State Player of the Year by the *Newark Star-Ledger*...Spent a portion of 2009 as a graphic designer in the Duke Athletic Department...Played on gold medal-winning US Under-18 National Team in 2006.

Jamel Artis / #0 / Forward

Forward-Center / #2 / Luke Kornet

Players



Height: 6-7
Weight: 215
Born: Jan. 13, 1993 in Baltimore, MD
High School: Notre Dame Prep (Fitchburg, MA)
College: Pittsburgh
Years Pro: R

Career Statistics

COLLEGIATE RECORD																							
Season	Team	G	Min	FGM	FGA	Pct.	3P	3PA	Pct.	FTM	FTA	Pct.	Off	Def	Tot	Ast	Stl	TO	Blk	Pts	RPG	APG	PPG
2013-14	PIT	36	556	58	126	.460	8	27	.296	51	72	.708	38	68	106	23	6	29	10	175	2.9	0.6	4.9
2014-15	PIT	34	1082	160	341	.469	39	99	.394	105	132	.795	67	138	205	77	25	60	15	464	6.0	2.3	13.6
2015-16	PIT	33	991	165	351	.470	49	135	.363	96	123	.780	41	119	160	98	19	80	8	475	4.8	3.0	14.4
2016-17	PIT	32	1097	196	413	.475	74	189	.392	116	158	.734	40	116	156	106	13	83	9	582	4.9	3.3	18.2
Totals		135	3726	579	1231	.470	170	450	.378	368	485	.759	186	441	627	304	63	252	42	1696	4.6	2.3	12.6

Nigel Hayes / #18 / Forward



Height: 6-8
Weight: 240
Born: Dec. 6, 1994 in Westerville, OH
High School: Whitmer (Toledo, OH)
College: Wisconsin
Years Pro: R

Career Statistics

COLLEGIATE RECORD																							
Season	Team	G	Min	FGM	FGA	Pct.	3P	3PA	Pct.	FTM	FTA	Pct.	Off	Def	Tot	Ast	Stl	TO	Blk	Pts	RPG	APG	PPG
2013-14	WIS	38	663	98	192	.510	0	0	---	96	164	.585	34	72	106	36	32	45	20	292	2.8	0.9	7.7
2014-15	WIS	40	1319	166	334	.497	40	101	.396	125	168	.744	85	162	247	79	34	51	16	497	6.2	2.0	12.4
2015-16	WIS	35	1267	161	438	.368	39	133	.293	190	258	.736	69	135	204	104	39	79	14	551	5.8	3.0	15.7
2016-17	WIS	37	1190	180	394	.457	22	70	.314	135	230	.587	82	163	245	100	28	63	14	517	6.6	2.7	14.0
Totals		150	4439	605	1358	.446	101	304	.332	546	820	.666	270	532	802	319	133	238	64	1857	5.3	2.1	12.4

Guard / #17 / Xavier Rathan-Mayes



Height: 6-4
Weight: 205
Born: Apr. 29, 1994 in Scarborough, OH
High School: Huntington Prep (Huntington, WV)
College: Florida State
Years Pro: R

Career Statistics

COLLEGIATE RECORD																							
Season	Team	G	Min	FGM	FGA	Pct.	3P	3PA	Pct.	FTM	FTA	Pct.	Off	Def	Tot	Ast	Stl	TO	Blk	Pts	RPG	APG	PPG
2014-15	FSU	32	1110	165	397	.416	48	171	.281	98	142	.690	16	96	112	137	35	108	0	476	3.5	4.3	14.9
2015-16	FSU	33	968	131	321	.408	39	137	.285	89	115	.774	12	80	92	146	33	83	0	390	2.8	4.4	11.8
2016-17	FSU	35	969	134	296	.453	40	124	.323	62	117	.530	22	90	112	168	33	65	4	370	3.2	4.8	10.6
Totals		100	3047	430	1014	.424	127	432	.294	249	374	.666	50	266	316	451	101	256	4	1236	3.2	4.5	12.4

Players

2016-17 Season in Review



CHASE MADISON SQUARE GARDEN **CHASE**

PLAYER	F	A	R	P	PLAYER	F	A	R	P
5 Lee	0	0	0	0	0 Green	0	0	0	0
8 Perzinger	0	0	0	0	5 Harrison	0	0	0	0
7 Anthony	0	0	0	0	9 Ennis	0	0	0	0
13 Noah	0	0	0	0	11 Conley	0	0	0	0
25 Rose	0	0	0	0	33 Gasol	0	0	0	0

1st 12:00 0 0

3PT% 0 FG% 0 FT% 0

FOULS 0

FULL: 6 (20) 1 TO FULL: 6 (20) 1

3PT% 0 FG% 0 FT% 0

0 **0**

2016-17 In Review

The **New York Knickerbockers** marked their 71st season as a charter member of the NBA with a 31-51 (.378) regular season mark, finishing third in the Atlantic Division...Knicks failed to qualify for the NBA Playoffs for the fourth straight year.

The Record (31-51): Knicks were 19-22 at home, 12-29 on the road...Longest home win streak was six (Nov. 9-25) against Brooklyn, Dallas, Detroit, Atlanta, Portland and Charlotte...Longest road win streak was four (Nov. 30-Dec. 11) at Minnesota, Miami, Sacramento and Lakers...Knicks were four games over .500 following 24 games (14-10), then went 17-41 the rest of the way.

Jeff, Jeff Hornacek went 31-51 (.378) in his first season as the 28th head coach in Knicks franchise history, and now has a career coaching record of 132-163 (.447).

Phil: On Jun. 28, 2017, it was announced that the Knicks had mutually agreed to part company with Basketball Hall-of-Famer Phil Jackson as team president...Jackson had been named to the post on Mar. 18, 2014.

Streaks: Longest winning streak of the season was four games (Nov. 30-Dec. 6)...Longest losing streak was six games (Dec. 25-Jan. 4).

By The Months: Knicks were 1-1 in October, 8-8 in November, 7-8 in December, 5-12 in January, 3-7 in February, 5-11, in March and 2-4 in April.

East/West: Knicks went 22-30 against the Eastern Conference, 9-21 against the Western Conference...Knicks recorded three series sweeps in 2016-17; over Chicago (3-0), Minnesota (2-0) and Sacramento (2-0)...Knicks notched their first series sweep over Chicago since 1999-2000 (3-0), and their second straight over Minnesota (2-0).

The City Game, The City's Team: Amid the spectacular setting of a fully Transformed Madison Square Garden, the Knicks **sold out 40 of their 41 regular season home dates in 2016-17**...Only non-sellout came on Mar. 14 vs. Indiana (18,261), in the wake of Winter Storm Stella. That ended a streak of **269 consecutive home sellouts** (regular season + Playoffs), and was the first non-sellout at the Garden (regular season or Playoffs) since Dec. 12, 2010 vs. Denver (19,387)...At the time it ended, Knicks' streak of 269 consecutive home sellouts was the fifth-longest active sellout streak in the NBA (Dallas, Miami, Chicago, Oklahoma City)...In 2016-17, Knicks ranked fifth in the NBA in total and average home attendance (41 dates, 810,741 total, 19,774 average, 40 sellouts), and **averaged better than 19,000+ in home attendance for the 23rd time in the last 25 seasons**...On Dec. 20 vs. Indiana, Knicks reached the 40 million mark in all-time regular season attendance at MSG...On Dec. 22 vs. Orlando, Knicks played their 2,500th all-time regular season home game at MSG (combined Gardens III and IV).

New Faces Of '17: A total of 11 players made their Knicks debuts in 2016-17: veterans Derrick Rose, Courtney Lee, Brandon Jennings, Joakim Noah and Justin Holiday; and rookies Willy Hernangomez, Miindaugas Kuzminskas, Chasson Randle, Ron Baker, Maurice Ndour and Marshall Plumlee...A total of 16 players appeared in at least one game for the Knicks in 2016-17...Holiday was the only Knick to appear in all 82 games; Randle was the only Knick to not make at least one start...At the close of the 2016-17 season, Carmelo Anthony (acquired from Denver on Feb. 22, 2011) was the senior Knick in terms of continuous service.

Youth Shall Be Served: Undrafted rookies Baker (13), Kuzminskas (5), Ndour (4) and Plumlee (1) all started at least one game in 2016-17, as the Knicks became the first team in NBA history to start at least four undrafted rookies in the common Draft era (since 1966).

Lineups: Knicks used 24 different starting lineups over the course of the season...They used 36 lineups in 2014-15, 12 in 2015-16...Most-used lineup (28 games; Knicks 13-15) was Anthony/Porzingis/Noah/Rose/Lee...Of the 16 players who saw action for the Knicks in 2016-17, Chasson Randle (18 games) was the only one who did not start at least one game.

On The Leader Board: Carmelo Anthony finished 22nd in the NBA in scoring (22.4) and 22nd in minutes (34.3). It marked only the second time in his 14 pro seasons in which Melo missed the NBA Top 20 in scoring (only other time was injury-shortened 2014-15 season; 24.2 ppg in 40 games)...**Kristaps Porzingis** ranked fifth in the NBA in blocks (1.95), 37th in scoring (18.1) and 35th in rebounding (7.2)...**Derrick Rose** was 16th in free throw percentage (.874) and 40th in scoring (18.0)...**Courtney Lee** ranked 25th in three-point shooting (.401)...**Willy Hernangomez led NBA rookies in field goal percentage (.529) and point-rebound double-doubles (11)**...Willy also ranked 11th among NBA rookies in scoring (8.2), second in rebounding (7.0, to Sixers' Joel Embiid at 7.8), sixth in blocks (0.50) and 20th in assists (1.3), and also finished 40th on the overall NBA Leader Board in rebounding (7.0)...**Miindaugas Kuzminskas** ranked 18th among NBA rookies in scoring (6.3), seventh in field goal percentage (.429)...**Ron Baker** was 12th among rookies in assists (2.1).

Hey Now, You're An All-Star: At **NBA All-Star 2017**, **Carmelo Anthony** scored 10 points in 19 bench minutes in East's loss to West in the mid-season classic at New Orleans, Feb. 19. Carmelo earned his 10th career NBA All-Star Game designation (sixth with NY), named to replace injured Kevin Love of Cavs on Eastern Conference squad, and became the 40th player in NBA history to be selected to at least 10 All-Star Games...**Kristaps Porzingis** won the 2017 Taco Bell Skills Challenge, defeating Utah's Gordon Hayward in the final round; and added 24 points with 10 rebounds for victorious World team in BBVA Compass Rising Stars Challenge (second straight appearance in Rising Stars game)...**Willy Hernangomez** scored two points with six rebounds for World team in BBVA Compass Rising Stars Challenge, marking the first time the Knicks had two participants in the Rising Stars game since 2012 at Orlando (Landry Fields, Jeremy Lin).

The Close Ones: Knicks were 7-10 in games decided by three points or less, 13-15 in games decided by five points or less, and 18-20 in games decided by seven points or less...They were 3-3 in games decided in the final 10 seconds.

A Long Day's Journey into Night: On Jan. 29, Knicks dropped a **four-overtime**, 142-139 decision at Atlanta, a three-hour, 39-minute marathon that marked the 11th 4OT game in NBA history and just the second all-time for the Knicks (first in the post-shot clock era)...Only other 4OT game in Knicks history was on Jan. 23, 1951 at Rochester (L, 102-92)...In the Atlanta epic, Carmelo Anthony's 45 points marked the highest-scoring game for a Knick ever against the Hawks...NYK went 18-51 from Downtown, establishing a single-game club record with 51 three-point attempts.

Streakbusters: Knicks ended a nine-game losing streak at Indiana with 109-103 win over Pacers on Jan. 23 (first win at Indiana since Mar. 17, 2012; 102-88)...In 2015-16, Knicks ended a 10-game losing streak at Houston and a nine-game losing streak at Chicago...Knicks' longest road losing streak is now nine straight at Denver.

Offense/Defense: Knicks ranked 18th in the NBA in scoring (104.3; tied with New Orleans), 23rd in field goal percentage (.447), 21st in three-point shooting (.348) and 10th in free throw shooting (.788)...High-point game of the season was 139 at Atlanta in 4OT loss on Jan. 29; low-point game was 87, twice...Knicks were 26-31 when scoring 100+ points, 7-3 when shooting .500+ from the field...On Nov. 17 at Washington, Knicks scored 47 points in the fourth quarter of a 119-112 loss, falling six points shy of their all-time club mark for a quarter, recording their highest-scoring quarter since Nov. 18, 1988 at Philadelphia (47 points in second quarter)...Defensively, Knicks ranked 23rd in the NBA in ppg allowed (108.0) and 13th in opposing FG pct. (.455).

Injuries: Knicks recorded a total of 123 manpower games missed due to injury/illness in 2016-17, their lowest total since 2011-12 (123)...Knicks had four players who did not miss time due to injury (Ron Baker, Justin Holiday, Marshall Plumlee and Sasha Vujacic).

Et Cetera: Knicks were 1-3 in overtime (lone OT win came on Nov. 25, 113-111 over Charlotte at MSG)...Knicks played 15 sets of back-to-back games in 2016-17, going 5-10 in the first games of back-to-backs, and 3-12 in the second (total game record of 8-22). They split eight sets, were swept in seven, and failed to record a back-to-back sweep...Knicks had one wire-to-wire win (Oct. 29 vs. Memphis, 111-104) and five wire-to-wire losses...**Knicks came from double-figure deficits to win 11 times in 2016-17 (most wins following double-figure deficits since 2012-13; 12)**...Biggest comeback was from 18 points down in 116-111 win at Milwaukee, Jan. 6...Knicks squandered a double-figure lead in 15 of their 51 losses...Season's biggest winning margin was 16 points on Nov. 14 vs. Dallas (93-77)...Biggest losing margin was 32 points on Dec. 7 vs. Cleveland (126-94).

With Pride We Honor: Willy Hernangomez was named to the 2016-17 NBA All-Rookie First Team at season's end...Willy also earned KIA NBA Eastern Conference Rookie of the Month honors for April...Former Knick **Tracy McGrady** was elected to the Naismith Memorial Basketball Hall of Fame with the Class of 2017, Apr. 1...On Apr. 9, MSG Network's **Mike Breen** was honored with the ninth annual Dick McGuire Knicks Legacy Award, joining previous winners Dick McGuire, Cal Ramsey, Mike Saunders, Herb Williams, John Andariese, Mike Martinez, George Kalinsky and Walt Frazier...At the same time, Knicks honored legendary George Kalinsky on his 50th anniversary as Knicks/MSG official photographer.

Happy Anniversary: As part of season-long 70th Anniversary celebration, Knicks honored three-point shooting Bomb Squad that helped lead team to 1988-89 Atlantic Division title (Mark Jackson, Gerald Wilkins, Rod Strickland, Trent Tucker, Johnny Newman; Feb. 4 vs. Cleveland), the 1984 Playoff team that reached the Eastern Conference Semis (Hubie Brown, Bernard King, Bill Cartwright, Darrell Walker, Rory Sparrow; Mar. 29 vs. Miami) and the 1998-99 Eastern Conference Champions (Jeff Van Gundy, Allan Houston, Latrell Sprewell, Charlie Ward, Larry Johnson, Marcus Camby, Kurt Thomas, Herb Williams; Apr. 2 vs. Boston).

Shopping Spree: Knicks continued to resonate as one of the world's iconic sports brands as NYK ranked fifth in NBA team merchandise based on NBAStore.com sales since the beginning of the 2016-17 regular season through its conclusion, behind only Golden State, Cleveland, Chicago and the Lakers...**Kristaps Porzingis** (seventh) and **Derrick Rose** (12th) ranked among NBA Top 15 in jersey sales for the same period...Earlier in the season, Porzingis (seventh), Rose (tenth) and **Carmelo Anthony** (15th) ranked among Top 15 in jersey sales during critical holiday span from October 2016 through December 2016, as Knicks joined Golden State (Curry/Thompson/Durant) as the only teams to have three players among the Top 15 in jersey sales for that period.

Gamers: On May 4, 2017, it was announced that the Knicks were among 17 NBA teams that will organize and field squads in the NBA 2K esports league, set to debut in 2018 in conjunction with Take-Two Interactive Software in launching the new professional gaming league that will bring together the best basketball gamers in the world!

Uni Watch: Knicks were 1-7 when wearing their latest "Hardwood Classic" throwback-style uniform, honoring the original 1946-47 team...Knicks were 1-10 when wearing any kind of "alternate" uniform (including 0-2 when wearing "Nueva York" Noches ene-be-a uniforms, and 0-1 wearing blue Christmas uniform in Dec. 25 loss to Celtics)...Knicks were also 2-10 when wearing home white uniforms on the road and 0-2 when wearing road blue uniforms at home.

For Absent Friends: Knicks mourned the passings of 1970 NBA Champion teammate Dave Stallworth at age 75 on Mar. 15, 2017; two-time NBA All-Star Ken Sears at age 83 on Apr. 24, 2017; and former players Darrall Imhoff at age 78 on Jun. 30, 2017; Gene Conley at age 86 on Jul. 4, 2017 and Jerry Bird at age 82 on Jul. 16, 2017...Knicks also mourned the passings of Hall of Fame announcers Bob Wolff at age 96 on Jul. 15, 2017, John Andariese at age 78 on Mar. 13, 2017 and Craig Sager at age 65 on Dec. 15, 2016; former director of administration Hal Childs at age 85 on May 21, 2017; longtime scout Ben Jobe at age 84 on Mar. 10, 2017; former scout Richie Buckelew at age 79 on Feb. 24, 2017; Coaches Association Executive Director Michael Goldberg at age 73 on Jan. 20, 2017; Emmy award-winning TV director Bill Webb at age 70 on Mar. 7, 2017; Pulitzer Prize-winning journalist Jimmy Breslin at age 88 on Mar. 19, 2017; Dolores Gallo, the beloved widow of legendary Daily News cartoonist Bill Gallo, at age 89 on Dec. 21, 2016; Elias statistician and Garden courtside fixture Bob Rosen at age 84 on Apr. 21, 2017; NBA broadcasting executive Todd Harris at age 47 on Jun. 6, 2017; and Kathy Berman, wife of beloved ESPN personality Chris Berman, at age 67 on May 9, 2017.

Knickerbockers Statistics

Player	G	GS	Min	Field Goals			3P Field Goals			Free Throws			Rebounds			Ast	PF	Dq	Stl	TO	Blk	Pts	Avg
				FG	FGA	Pct	FG	FGA	Pct	FT	FTA	Pct	Off	Def	Tot								
Anthony	74	74	2538	602	1389	.433	151	421	.359	304	365	.833	62	376	438	213	198	1	60	153	34	1659	22.4
Porzingis	66	65	2164	443	985	.45	112	314	.357	198	252	.786	111	364	475	97	244	6	47	118	129	1196	18.1
Rose	64	64	2082	460	977	.471	13	60	.217	221	253	.874	66	180	246	283	84	0	44	147	17	1154	18.0
Lee	77	74	2459	321	704	.456	108	269	.401	85	98	.867	53	206	259	179	141	1	81	69	24	835	1.8
Jennings	58	11	1428	163	429	.38	68	200	.34	102	135	.756	21	131	152	287	84	0	55	106	4	496	8.6
Hernangomez	72	22	1324	246	465	.529	4	15	.267	91	125	.728	170	332	502	96	150	1	41	100	36	587	8.2
Holiday	82	4	1639	233	538	.433	97	273	.355	66	80	.825	27	198	225	102	109	0	65	66	31	629	7.7
O'Quinn	79	8	1229	215	413	.521	2	17	.118	64	83	.771	157	282	439	117	174	1	36	76	104	496	6.3
Kuzminskas	68	5	1016	158	369	.428	54	168	.321	55	68	.809	47	79	126	69	79	0	29	51	11	425	6.3
Thomas	46	15	968	97	244	.398	38	85	.447	43	51	.843	32	110	142	35	85	0	21	25	5	275	6.0
Randle (Tot)	26	0	299	40	98	.408	16	47	.34	41	43	.953	6	26	32	34	39	0	9	19	2	137	5.3
Randle (NYK)	18	0	225	28	72	.389	10	32	.313	29	31	.935	6	21	27	28	28	0	6	16	1	95	5.3
Noah	46	46	1015	99	202	.49	0	1	0	34	78	.436	162	241	403	103	127	3	30	58	37	232	5.0
Baker	52	13	857	82	217	.378	23	86	.267	28	43	.651	12	86	98	107	74	0	34	56	8	215	4.1
Ndour	32	4	331	39	86	.453	1	7	.143	19	26	.731	22	42	64	8	30	0	15	12	8	98	3.1
Vujacic	42	4	408	42	136	.309	23	74	.311	17	24	.708	12	47	59	52	38	0	13	16	2	124	3.0
Plumlee	21	1	170	16	30	.533	0	0	---	8	19	.421	23	28	51	10	23	0	4	12	4	40	1.9
Knickerbockers	82	19855	3244	7256	.447	704	2022	.348	1364	1731	.788	983	2723	3706	1786	1668	13	581	1139	455	8556	104.3	
Opponents	82	19855	3259	7163	.455	806	2313	.348	1533	1988	.771	953	2715	3668	1786	1516	6	615	1060	377	8857	108	

Won-Lost Breakdown

	Record	Home	Road	OT	Month	W - L	Home Attendance
OVERALL	31 - 51	19 - 22	12 - 29	1 - 3	Oct.	1-1	41.....Games
Atlantic	5 - 11	3 - 5	2 - 6		Nov.	8-8	810,741.....Total
Central	9 - 9	6 - 3	3 - 6		Dec.	7-8	19,774.....Average
Southeast	8 - 10	4 - 5	4 - 5	1 - 2	Jan.	5-12	19,812.....High
EASTERN	22 - 30	13 - 13	9 - 17	1 - 2	Feb.	3-7	40.....Sellouts
Southwest	3 - 7	3 - 2	0 - 5		Mar.	5-11	
Northwest	3 - 7	2 - 3	1 - 4		Apr.	2-4	
Pacific	3 - 7	1 - 4	2 - 3	0 - 1			
WESTERN	9 - 21	6 - 9	3 - 12	0 - 1			

vs. Opponent if Opp W/L to date	Record	Overall			Offensive			Defensive		
		Win	Loss	OT	100+	26-31	100+	18-49		
.500 +	13 - 30	Long: Win - 4	Win - 6	Win - 4	100+	26 - 31	100+	18 - 49		
.500 -	18 - 20	Loss - 6	Loss - 4	Loss - 7	100<	5 - 20	100<	13 - 2		

Margins	1	2	3	4	5	6	7	8	9	10	11	12	13	14	15	16	17	18	19	20	21	22	23
Won By:	2	2	3	4	2	3	2	2	1	1	4		1	2	1	1							
Lost By:	4	2	4	2	3		5	4	2		4	2	5	3	3	2	1		1	1			
	24	25	26	27	28	29	30	31	32	33	34	35	36	37	38	39	40	41	42	43	44	45	46+
Won By:	1								1														
Lost By:					1	1			1														

Knicks Highlights, Oct. 25 - Nov. 14



October/November (9-9)

Oct. 25 at Cleveland (L, 88-117; 0-1): Knicks launch their 71st season as an NBA charter member on the wrong end of a 117-88 rout at the hands of the defending champion Cavaliers in Cleveland (seventh straight loss to Cavs) in Jeff Homacek's debut as Knicks head coach...Carmelo Anthony leads Knicks with 19 points, but NYK falls victim to LeBron James' triple-double (19 pts, 11 reb, 14 ast), Kyrie Irving's 29 points and Kevin Love's double-double (23 pts, 12 reb)...Knicks are outscored 69-43 in second half...Knicks fall to 42-29 all-time in season openers...Derrick Rose, Joakim Noah, Courtney Lee, Brandon Jennings, Justin Holiday, Willy Hernangomez, Ron Baker and Mindaugas Kuzminskas make NYK debuts...Knicks season opener serves as centerpiece of unmatched night in Cleveland sports, held side-by-side and across the street from Indians' 6-0 win over Cubs in Game One of 2016 World Series at Progressive Field.

Oct. 29 vs. Memphis (W, 111-104; 1-1): Knicks thrill home opener crowd by bolting to 29-13 first-quarter lead en route to wire-to-wire 111-104 win over Memphis at the Garden, giving Homacek his first win as Knicks head coach and snapping overall six-game losing streak vs. Grizzlies (first win over Grizz since Mar. 27, 2013; 108-101 @ MSG)...Kristaps Porzingis (game-high 21 pts) leads Knicks...Knicks lead 32-19 after one, then stretch the lead to as many as 18 (43-25)...Memphis pulls within two (87-85) on Jarell Martin's two FTM with 9:14 left; Knicks respond with game-clinching 12-0 run...Knicks shoot .526 overall (40-76) in improving to 37-34 all-time in home openers...Unmatched, electrified atmosphere of Garden Opening Night includes appearances by a bevy of A-Listers including: Victor Cruz, Ansel Elgort, Maksim Chmerkovskiy, Peta Murgatroyd, Devon Kennard, Damaris Lewis, DJ Premier, Steve Schirripa, Jerry Ferrara, Tracy Morgan, Heidi de la Rosa, Clara del Villar, Deidre Nesteruk and Ashley Haas along with Knicks Legends Western Reed, Earl Monroe, Larry Johnson, Bernard King, John Starks, Dick Barnett and Kurt Thomas and the iconic Knicks City Dancers.

Nov. 1 at Detroit (L, 89-102; 1-2): Pistons' Tobias Harris (25) and Marcus Morris (22) combine for 47 pts while Knicks go cold in the final minutes of 102-89 loss at Detroit...Rose's short jumper with 5:40 left puts NYK within five at 94-89, but Knicks go scoreless the rest of the way as Pistons rip off eight straight points...Knicks go 0-9 FGA in final 5:09, shooting .407 (35-86) overall...Maurice Ndour makes NBA debut.

Nov. 2 vs. Houston (L, 99-118; 1-3): James Harden rings up 30 points and 15 assists as Rockets rout Knicks, 118-99 at MSG (seventh straight loss to Rockets at Garden)...Rockets go 15-40 (.375) from Downtown (Harden and Gordon combined 9-19)...Rockets outboard Knicks, 54-34, including 19-7 on offensive boards.

Nov. 4 at Chicago (W, 117-104; 2-3): On a day when five million Chicagoans turn out to honor the newly-crowned World Champion Cubs, Rose (15 pts, 11 ast, 7 reb) and Noah (16 pts, 9 reb) also return to the Windy City and key a 117-104 win over the Bulls (Knicks' second straight win at Chicago after losing nine straight)...Porzingis pours in a team-high 27 points; Dwyane Wade scores game-high 35 points for Bulls...Knicks lead by as many as 16 (22-6) in early going, head into the fourth quarter with a three-point lead (84-81) and open the final stanza with a game-clinching 10-0 run...Knicks shoot .517 (46-89)...They Said It: "I tried to stay patient. The circus around the game was crazy. I tried to stay sane." - Derrick Rose... "There was a lot of love in this building. I wanted to keep my emotions in check in this building." - Joakim Noah.

Nov. 6 vs. Utah (L, 109-114; 2-4): Playing in his first game following season-opening finger injury, Gordon Hayward scores a game-high 28 points (14-14 FTA) to lead Jazz to comeback, 114-109 win over Knicks at the Garden...Anthony and Porzingis each score 28 for NYK...Knicks lead by as many as 13 (42-29) in the second quarter and hold Utah to 14-37 FGA (.378) in the first half. But Jazz go a blistering 24-38 FGA (.632) in the second half and outscore NYK 65-55, taking command with a 10-0 run to bridge the third and fourth quarters...Knicks go 17-19 FTA (.895) while Jazz go 30-35 FTA (.857).

Nov. 9 vs. Brooklyn (W, 110-96; 3-4): Anthony (game-high 22 pts), Porzingis (21), Jennings (11 ast) and Hernangomez (14 pts in 15 second-half mins) key second-half explosion in 110-96 win over Nets at the Garden...Knicks trail by as many as 14 (37-23) in first half, then outscore Nets 60-41 in second half (38-25 in fourth qtr)...Knicks hold Nets to .413 shooting (33-80)...Nets play without Jeremy Lin (hamstring).

Nov. 11 at Boston (L, 87-115; 3-5): Against their oldest rivals, Knicks are tagged for six technical fouls and the ejections of Anthony and Jennings in a wire-to-wire 115-87 loss at Boston...Isaiah Thomas scores a game-high 29 points for Celtics...Knicks shoot season-low .351 (33-94) and commit season-high 25 turnovers (27 Celtics pts)...Celtics go 34-43 FTA (.791) while Knicks are just 15-17 FTA (.882)...Ejections of Anthony and Jennings mark first time Knicks have multiple ejections in one game since Dec. 21, 2012 vs. Chicago (Head Coach Mike Woodson, Tyson Chandler, Carmelo Anthony)...Celtics play without Al Horford (concussion) and Jae Crowder (ankle).

Nov. 12 at Toronto (L, 107-118; 3-6): DeMar DeRozan's game-high 33 points help lift Raptors to 118-107 win over Knicks at Toronto...Anthony leads Knicks with 31 points; Noah hauls in a Knicks season-high 18 rebounds (eight offensive)...Game features 27 lead changes, but Raps outscore Knicks 65-51 in second half.

Nov. 14 vs. Dallas (W, 93-77; 4-6): Anthony and Porzingis each score 24 while Holiday scores 12 of his 16 bench points in the second half as Knicks notch comeback 93-77 win over Dallas at the Garden, snapping a five-game losing streak vs. Mavs (first win over Mavs since Jan. 5, 2014; 92-80 @ Dallas)...Harrison Barnes scores 20 points for Mavs, who play without Dirk Nowitzki (Achilles)...After trailing by as many as 10 (23-13) in early going, Knicks outscore Mavs 57-38 in second half...Knicks hold Dallas to 32-83 FGA (.386) and opposition season-low 77 pts.

Knicks Highlights, Nov. 16 - Dec. 6

Nov. 16 vs. Detroit (W, 105-102; 5-6): Porzingis pours in a career-high 35 points to help lift Knicks over Pistons at MSG, 105-102...Noah hauls in a game-high 15 rebounds; Kentavious Caldwell-Pope leads Pistons with 21 points...Knicks lead throughout the second half, as Rose's short jump gives NYK an eight-point lead (104-96) with just 1:12 left. But Pistons get three-pointers from Caldwell-Pope (1:05 left) and Ish Smith (:31.7 left) to pull within two (104-102). After Rose goes 1-2 FTA (Smith foul) with :03.6 left (105-102), Knicks escape with the win as Caldwell-Pope's three-pointer misses at the buzzer.

Nov. 17 at Washington (L, 112-119; 5-7): Despite recording their highest-scoring quarter in nearly 30 years, Knicks fall at Washington, 119-112...Rose scores a game-high 27 points while Jennings adds 17 points and 10 assists in 24 bench minutes...Knicks trail by as many as 27 (87-60) late in the third quarter, then score 47 points (17-25 FGA, 7-12 from Downtown) in the fourth to pull within eight before falling short...Knicks' 47 points in fourth qtr fall six pts shy of all-time club mark for a quarter, and represent highest scoring NYK quarter since Nov. 18, 1988 at Philadelphia (47 pts in second qtr)...Jennings scores 15 fourth-qtr points on 6-6 FGA (3-3 from Downtown)...Wiz shoot .543 (44-81) overall, 15-25 (60) from Downtown.

Nov. 17 vs. Atlanta (W, 104-94; 6-7): Anthony's game-high 31 points and Porzingis' double-double (19 pts, 11 reb) lead the way to a 104-94 matinee win over Atlanta...Dwight Howard has 18 points and 18 rebounds for Hawks...Knicks lead virtually the entire way (by as many as 15), holding Hawks to 400 shooting (34-85)...With Noah sidelined (illness), Marshall Plumlee makes NBA debut, recalled from D-League Westchester just two hours prior to the game and arriving at MSG via Metro-North, cab and foot during the first quarter.

Nov. 22 vs. Portland (W, 107-103; 7-7): Porzingis scores a game-high 31 points while Rose scores six key points in the final 3:40 - including the game's biggest shot - as Knicks edge Blazers, 107-103 at the Garden for fifth straight home win...Jennings has 11 assists without a turnover in 22 bench minutes...Damian Lillard leads Blazers with 22 points...Game features 20 lead changes with neither team sporting a double-digit lead...Maurice Harkless' jumper gives Portland a 101-98 lead with 3:55 left, but Knicks close out the game with a 9-2 run in the final 3:40...Rose's layup puts NYK ahead to stay (102-101) with 3:15 left, then he all but decides the issue by rattling home a 15-foot stepback jumper with :06.8 left to put NYK up four (107-103)...Knicks go 8-8 FTA (1.000), Blazers go 21-26 FTA (.808)...Blazers go 5-11 from Downtown in the first half, 1-11 in the second...Knicks snap four-game MSG losing streak vs. Blazers (first home win over Blazers since Mar. 14, 2012; 121-79), and play without Noah (illness).

Nov. 25 vs. Charlotte (W, 113-111; OT; 8-7): Anthony's 12-foot jumper from the left side with :03.1 left in overtime - his 18th career game-winning shot in the final :10 - caps a 35-point night and lifts Knicks to sixth straight home win, a 113-111 OT decision over Charlotte...Marco Belinelli leads Hornets with 19 points (5-6 from Downtown), while Nicolas Batum flirts with a triple-double (18 pts, 9 reb, 9 ast)...Knicks trail by as many as 13 (70-57) midway through the third qtr, then get back into the game with an 18-2 run...Kemba Walker's driving layup+FTM with :20.3 left in regulation ties the score at 104-104, and game heads to OT when Carmelo's potential game-winning jumper spins out at the buzzer...Porzingis' three-point bomb from the right corner gives NYK a two-point edge (111-109) with :45.2 left in OT, but Michael Kidd-Gilchrist's dunk ties the score at 111-111 with 27.1 left...After Carmelo's jumper over Kidd-Gilchrist gives NY the lead, Knicks hang on for the win as Walker's last-ditch three-pointer from the left corner is partially blocked by Rose...Game features 22 lead changes...They Said It: "Honestly, I wanted that shot. I wanted that moment, to be honest with you. I felt like I had an opportunity to close it in regulation and in overtime. I did want that situation." - Carmelo

Nov. 26 at Charlotte (L, 102-107; 8-8): Knicks overcome a 21-point first quarter deficit, but falter down the stretch of a 107-102 loss at Charlotte in finale of the home-and-home set (sixth straight loss at Charlotte), in the fifth annual Pat Licursi Classic...Porzingis leads Knicks with 25 points while Rose flirts with a triple-double (18 pts, 8 reb, 8 ast)...Kemba Walker scores a game-high 28 points for Hornets while Jeremy Lamb hauls in 17 rebounds with 18 pts...Knicks trail by as many as 21 (36-15) late in first qtr, then outscore Hornets 49-37 over second-third qtrs...Anthony's fadeaway with 7:37 left in the game gives NYK its first and only lead (84-82), but Hornets respond with game-ending 25-18 run in the final 7:19, with Frank Kaminsky scoring 10 points in the fourth qtr...Knicks shoot just .378 (37-98) and go 16-20 FTA (.800) while Hornets are 29-48 FTA (.690)...Hornets play without Nicolas Batum (eye).

Nov. 28 vs. Oklahoma City (L, 103-112; 8-9): Russell Westbrook's triple-double (27 pts, 14 ast, 18 reb) and Enes Kanter's 27 points, 10 rebounds and three blocks in 28 bench minutes lead to a 112-103 loss to Oklahoma City at the Garden, snapping six-game home winning streak...Rose scores 30 for Knicks...Knicks lead by as many as 11 (27-16) in the first qtr, but Thunder outscore NYK 64-52 over the second-third qtrs as Knicks trail throughout second half...Knicks commit just five turnovers (two more than all-time club low), but shoot just .396 (36-91)...Thunder produce three double-digit rebounders (Westbrook 18, Kanter 10, Steven Adams 10) and rebound NY, 53-40.

Nov. 30 at Minnesota (W, 106-104; 9-9): Anthony's heroics on both ends of the floor in the final seconds - including his second game-winning shot in six days - help Knicks overcome a spectacular performance by Wolves' Karl-Anthony Towns in a 106-104 win at Minnesota...Towns pours in 47 points (15-22 FGA, 17-20 FTA, most points ever for a Timberwolf vs. Knicks) with 18 rebounds...Porzingis leads NYK with 29 points; Kuzminkas (14) leads effort in which Knicks' bench outscore Minnesota's 43-5...Knicks outscore Wolves 18-8 to start the fourth qtr, taking a 17-point lead (99-82) on Kuzminkas' three-pointer with 7:42 left. Wolves respond with frantic 22-5 run, tying the score (104-104) on Towns' two FTM with :24.2 left...But Carmelo shakes off a 4-for-15 night by knocking down an 18-foot jumper from the right wing with just :02.3 left to give NYK the lead (106-104); 19th career game-winning shot in last :10), then steals Zach LaVine's inbound (following a time out) to seal the win...Knicks go 13-32 (.406) from Downtown, Wolves go 4-19 (.211)...Knicks go just 11-15 FTA (.733), Wolves are 32-39 FTA (.821)...Knicks play without Noah (ankle)...They Said It: "Stay with it. Believe in yourself. It's something I will never stop doing. My teammates believed in me. Coach believed in me to draw that play up. Either we were going to win or going overtime." - Carmelo

"I think Derrick said it best earlier; You expect to win every game. You never go into a game thinking, ah, we're not going win this game. That's the goal, to go out there as hard as you can, play together. I think our guys are getting a good feel for what each guy can do...I think our guys are pretty focused on getting back to the Playoffs. From what I've seen so far, I don't think we'll have many of those games where the guys just didn't show up. I think these guys are pretty determined to get back there, and they know what they need to do." - Jeff Hornacek, Oct. 24

(Knicks finish October-November at 9-9; third in Atlantic, 3 GB)

December (7-8; 16-17)

Dec. 2 vs. Minnesota (W, 118-114; 10-9): Starting in place of the injured Noah (ankle), O'Quinn turns in a signature performance - 20 points, 13 rebounds and two blocks - to help lift Knicks to 118-114 win over Timberwolves at the Garden and a sweep of the home-and-home set, as Knicks sweep Wolves (2-0) for second straight season...Following 47-point explosion two nights earlier, Knicks hold Karl-Anthony Towns to 15-18 FGA (20 pts)...Knicks lead by as many as 16 (24-8) in early going, but Wolves rally late, opening the fourth qtr with a 14-3 run and taking their only lead of the game (102-101) on Zach LaVine's dunk with 6:34 to go. But Knicks close out with a 17-12 push over the final 6:13...In addition to Noah, Knicks play without Lee (ankle); Holiday (13 pts, 31 mins) makes first NYK start.

Dec. 4 vs. Sacramento (W, 106-98; 11-9): Anthony and Rose each score 20 while Jennings adds 19 off the bench as Knicks survive furious Kings rally for a 106-98 win over Sacramento at the Garden, snapping a four-game losing streak vs. Kings (first win over Kings since March 26, 2014; 107-99 @ Sacramento)...Kings' DeMarcus Cousins scores game-high 36...Knicks lead by as many as 21 (48-27) in the second qtr and 20 (70-50) in the third before Kings unleashing a 18-0 run in the third qtr, a span in which Knicks go scoreless for 5:13 (0-6 FGA, five turnovers)...But Knicks never relinquish the lead, authoring 10-4 push over the final 3:24 after Kings pull within two (96-94)...Knicks hold Kings to season opposition-low .320 (31-97).

Dec. 6 at Miami (W, 114-103; 12-9): On a milestone night, Anthony (35) leads six NYK double-figure scorers in 114-103 win at Miami...Porzingis (14 pts, 12 reb) and Noah (10 pts, 10 reb) notch double-doubles...Carmelo scores his 9,007th career point as a Knick to move into all-time NYK career Top 10 in scoring (passing Bill Cartwright at 9,006)...Goran Dragic (29 pts, 4-4 from Downtown) leads Heat...Knicks take the lead for good with 14-4 run late in the third qtr...Knicks go 1-12 (.083) from Downtown in first half, 6-13 (.462) in second.

Knicks Highlights, Dec. 7 - Jan. 2

Dec. 7 vs. Cleveland (L, 94-126; 12-10): Cavs go 22-40 (.550) from Downtown - recording an all-time opponent high for 3PT FGM vs. NYK (22) - in a 126-94 devastation of Knicks at the Garden, snapping NY's season-high four-game winning streak...Kyrie Irving (28), LeBron James (25) and Kevin Love (21) all score 20+ for Cavs, while Tristan Thompson hauls in 20 rebounds...Nine different Cavs record at least one 3PT FGM (one shy of NBA mark)...Knicks absorb worst loss of season (32 pts), play without Rose (back); Cavs play without J.R. Smith (knee)...Game marks 250th consecutive MSG sellout.

Dec. 9 at Sacramento (W, 103-100; 13-10): In opener of five-game Western swing (2-3), Anthony pours in a game-high 33 points - including his 23,000th career - to lead NY to 103-100 win over Kings in Knicks' first visit to Sacramento's new Golden 1 Center (first 2-0 series sweep of Kings since 1999-2000)...Kings' DeMarcus Cousins scores 28 pts...Game features 17 lead changes...Noah's two FTM with 2:09 left give NYK the lead for good (99-98), but Knicks survive two major scores in final seconds: With Knicks up three (103-100) and electing not to foul, Rudy Gay misses on a potential game-tying three-pointer with :03.9 left. Then after Anthony misses two FTA with :02.6 left, Cousins' potential game-tying three from halfcourt hits off the front rim at the buzzer...Knicks out rebound Kings 54-39, playing without Rose (back).

Dec. 11 at Lakers (W, 118-112; 14-10): Porzingis dominates with 26 points, 12 rebounds and NYK season-high seven blocks as Knicks defeat Lakers at Staples Center, 118-112, for their fifth straight win over the Forum Blue and Gold, reaching season's high-water mark of 14-10...Lou Williams leads Lakers with 24 points in 26 bench mins...Knicks score 12 straight points in the third qtr, then take command for good with a 13-2 run midway through the fourth...Knicks go 10-22 (.455) from Downtown and commit just 11 turnovers.

Dec. 13 at Phoenix (L, 111-113; OT; 14-11): Eric Bledsoe scores 31 points while old friend Tyson Chandler hauls in 23 rebounds as Suns outlast Knicks in overtime, 113-111 at Phoenix, snapping Knicks' four-game road winning streak...Chandler's 23 boards are most vs. Knicks since Tyson had 25 for Dallas vs. NYK on Nov 26, 2014 (also in OT)...Porzingis scores game-high 34 pts while O'Quinn notches off-the-bench double-double (22 pts, 14 reb in 28 mins)...Knicks trail by as many as 14 (85-71) in the fourth qtr, but force OT by outscoring Suns 28-16 in the fourth, just missing a last-second win when KP's 17-footer misses at the buzzer...Knicks fall victim to 6-0 Suns run in final 2:43 of the fourth, missing their last four FGA of the stanza...Bledsoe scores eight points in OT...Game is marked by six technical fouls (Suns 4, Knicks 2), two flagrant (both Phoenix) and head coach Jeff Hornacek's return to Phoenix.

Dec. 15 at Golden State (L, 90-103; 14-12): With Anthony (shoulder) and Rose (back) both sidelined, Knicks fall at Golden State, 103-90 (fifth straight loss to Warriors)...Holiday leads NYK with 15 points off the bench, adding Knicks season-high six steals...Knicks hold Stephen Curry to 3-14 FGA (8 pts), but Klay Thompson scores a game-high 25 while Kevin Durant flirts with a triple-double (15 pts, 14 reb, 8 ast)...Knicks shoot .409 (38-93) and trail by as many as 25...Warriors record 41 assists on 45 FGM and go just 4-8 FTA (4 FTM tie all-time post-clock opponent low vs. NYK)...Knicks join the entire sports world in mourning the passing of Turner's Craig Sager at age 65.

Dec. 17 at Denver (L, 114-127; 14-13): Anthony scores a game-high 29 against his former mates, but it isn't enough to stave off wire-to-wire 127-114 loss at Denver in road trip finale, NYK's ninth straight loss in the Mile-High City...Kenneth Faried scores 25 points in 29 bench minutes for Nuggets...Nuggets shoot .556 (50-90), outscore NYK in the paint, 68-32 and lead by as many as 21...Knicks play without Rose (back).

Dec. 20 vs. Indiana (W, 118-111; 15-13): Anthony (35), Rose (24 in return to action) and Porzingis (21) all score 20+ to lead Knicks to comeback, 118-111 win over Indiana at the Garden, snapping a seven-game losing streak vs. Pacers (first win over Pacers since Mar. 19, 2014; 92-86 @ MSG)...Myles Turner and Thaddeus Young each score 21 for Pacers as Knicks hold Paul George to 6-16 FGA (16 pts)...Knicks trail by as many as 15 (81-66) midway through the third qtr, but end the stanza on an 18-6 run and then outscore Pacers 34-24 in the fourth...Knicks shoot .579 (11-19) in the fourth qtr while holding Indiana to .364 (8-22). Anthony and Rose each score 11 pts in the fourth...The 251st consecutive Garden sellout (19,812) pushes the Knicks over the 40-million mark in all-time MSG regular season home attendance.

Dec. 22 vs. Orlando (W, 106-95; 16-13): Rose (19 pts), Hernangomez (15 pts, 12 in fourth qtr) and Anthony (15) lead six double-figure scorers in a 106-95 win over Orlando in the 2,500th Knicks regular season game at Gardens III and IV...O'Quinn turns in a double-double (14 pts, 16 reb, 5 blocks) in just 24 bench minutes; Jennings has 12 assists in 22 bench minutes. According to the Elias Sports Bureau, it's the first time Knicks have one bench player with 15+ rebounds and another with 10+ assists since Mar. 5, 1985 vs. Boston (Eddie Lee Wilkins 15 reb, Rory Sparrow 15 ast)...Knicks lead by as many as 18, taking command with a 14-2 run midway through the third qtr...Knicks go 9-20 (.450) from Downtown to Orlando's 5-27 (.185)...Knicks join the entire Big Apple community in mourning the passing of Dolores Gallo, widow of legendary Daily News artist Bill Gallo, at age 89 on Dec. 21.

Dec. 25 vs. Boston (L, 114-119; 16-14): Frantic last-minute comeback falls just short in 119-114 Christmas matinee loss to Celtics at the Garden...Anthony (29), Rose (25) and Porzingis (22) all score 20+; Isaiah Thomas leads Celtics with 27...Thomas' layup gives Boston a 112-104 lead with 2:00 left, but Knicks rip off eight straight points in a 45-second span, featuring six points by Porzingis and capped by Carmelo's layup with 1:06 left that knots the score at 112-112. But Marcus Smart nails a three-pointer with :47.8 left to put Boston ahead to stay...Knicks fall to 22-29 all-time on Christmas Day.

Dec. 28 at Atlanta (L, 98-102; OT; 16-15): Knicks fail to overcome the second-qtr ejection of Anthony (FF2) and drop a 102-98 OT decision in Atlanta...Rose leads NYK with 26 points while Noah hauls in 16 rebounds. Dwight Howard notches 16 points and 22 rebounds for Hawks...Game features 16 lead changes, no leads in double figures, four technicals and two flagrant (Anthony FF2, Howard FF1)...Both Rose and Hawks' Dennis Schroder (game-high 27 pts) miss potential last-second game winners in the fourth qtr, then Hawks outscore Knicks 17-13 in OT...Knicks' final hopes are dashed when Porzingis goes just 1-3 FTA when fouled by Thabo Sefolosha with NYK down three and :03.6 left in OT...Both team struggle from the field: Knicks 35-93 FGA (.376), Hawks 37-102 FGA (.363).

Dec. 30 at New Orleans (L, 92-104; 16-16): Anthony Davis scores 23 points with 18 rebounds to trump three Knicks 20+ scorers (Anthony 26, Porzingis 21, Rose 20) as NY falls at New Orleans, 104-92...Knicks shoot just .376 (35-93)...Pelicans go 12-29 (.414) from Downtown and take command with a 13-0 run early in the third qtr.

Dec. 31 at Houston (L, 122-129; 16-17): James Harden's video game-style triple-double (53 points, 9-16 from Downtown, 16 rebounds, 17 assists) keys a 129-122 loss at Houston...Jennings leads NYK with 32 points, as Knicks play without Porzingis (Achilles), O'Quinn (flu) and Lee (wrist), then lose Anthony in the first half due to sore left knee...Rockets go 21-55 (.382) from Downtown; their 55 3PT FGA are an all-time opponent high vs. Knicks...Harden's 16 3PT FGA are an all-time opponent high for a regulation (non-OT) game, and his season opponent high 53 points are the most ever for a Rocket vs. NYK...Knicks trail by as many as 19 points, then knock the deficit down to three six times during the fourth qtr, but a 13-2 Rockets burst late in the stanza decides the issue.

(Knicks finish December at 16-17, third in Atlantic, 6½ GB)

January (5-12; 21-29)

Jan. 2 vs. Orlando (L, 103-115; 16-18): Jodie Meeks (23), Aaron Gordon (22) and Serge Ibaka (22) all score 20+ as Magic hand Knicks fifth straight loss, 115-103 at MSG...Anthony scores 19 as Knicks play without Porzingis (Achilles)...Orlando shoots .495 (45-91) with 15-31 (.484) from Downtown (Meeks 6-7), and lead by as many as 18...They Said It: "I don't think our guys aren't trying - maybe they're not capable. I don't know. That's what we have to figure out. Maybe play some other guys and mix the lineup somehow. We have to find someone to play some defense. You can't come out at the beginning and their first three baskets are threes. You have to have better pride than that...I think they're trying - they must not be good enough defensively." - Jeff Hornacek

Knicks Highlights, Jan. 4 - Jan. 25

Jan. 4 vs. Milwaukee (L, 104-105; 16-19): Bucks' Giannis Antetokounmpo caps a 27-point, 13-rebound night by nailing a 15-foot stepback jumper at the buzzer to hand the Knicks a heartbreaking 105-104 loss at the Garden, stretching losing streak to six...Anthony has 30 points, 11 rebounds and seven assists...Knicks lead by as many as 16 (77-61 late in the third qtr), but are outscored 32-17 in the fourth...Knicks lead by one (104-103) in the final seconds, but Antetokounmpo forces an out-of-bounds turnover on Rose with :08.6 left, leading to his game-ending buzzer-beater (the next day, the NBA's Two Minute Report acknowledges that Antetokounmpo's pre-shot violation of the five-seconds-no-penetration rule was "detectable with a stopwatch")...Bucks go 22-31 FTA (.710) while Knicks are just 7-12 FTA (.583)...Knicks play without Porzingis (Achilles).

Jan. 6 at Milwaukee (W, 116-111; 17-19): Forty-eight hours after the heartbreaking loss at the Garden, Knicks gain a full measure of revenge against the Bucks, rebounding from an 18-point deficit for a resounding 116-111 win at Milwaukee to split the home-and-home set and snap season-high six-game losing streak...Anthony scores a game-high 26 points, including the game's biggest basket, while Porzingis returns to action after missing three games (Achilles) and adds 24. After not seeing action for the first 36 minutes, Baker plays the entire fourth quarter and plays a huge role in the comeback with six points, four assists and two rebounds...Jabari Parker and Giannis Antetokounmpo each score 25 for Bucks...Knicks trail by 18 (61-43) late in the second quarter and by 13 (96-83) after three, but NYK outscores Bucks 33-15 in the final quarter, starting the stanza with a 12-0 run and ending it with an 8-0 push over the final 1:31...Anthony nails the game's biggest shot, a 28-foot three-point bomb with :51.1 left to give NYK a lead (112-111) it would not relinquish...On the Bucks' ensuing possession, Thomas forces a steal on Antetokounmpo, then Baker picks up the loose ball and feeds a driving Lee for a layup that puts NYK up by three (114-111) with 27.1 left. Mirza Teletovic's three-point miss and Baker's two FTM with 21.6 left seal the verdict...Knicks shoot .494 (41-83) with 13-23 (.565) from Downtown...Bucks shoot .500 overall (39-78) with 12-22 (.545) from Downtown, but are held to just 5-19 FGA (.263) and 2-6 from Downtown in the fourth qtr...They Said It: "We needed it. We needed it more than anything else right now." - Kristaps Porzingis... "It's a great win for us because for the fourth night they thought we should've won. Now we have our full team back again." - Jeff Hornacek

Jan. 7 at Indiana (L, 109-123; 17-20): Pacers shoot .500 (43-86) with 11-24 (.458) from Downtown and outboard Knicks by a staggering 53-32 margin, handing NYK a 123-109 loss at Indiana (Knicks' ninth straight loss at Indiana)...Anthony and Jennings each score 17 for Knicks (Jennings ejected in fourth quarter, double-tech w/ Joe Young)...Paul George and Jeff Teague each notch 19 for Pacers, who lead by as many as 29.

Jan. 9 vs. New Orleans (L, 96-110; 17-21): Anthony Davis blitzes NYK for 40 points and 18 rebounds as Knicks are routed by New Orleans, 110-96 at the Garden...Pelicans go 12-27 (.444) from Downtown and turn 15 Knicks turnovers into 21 points...Anthony (two techs) and O'Quinn (FF2) ejected; Knicks play without Rose (not with team).

Jan. 11 at Philadelphia (L, 97-98; 17-22): T.J. McConnell caps a frantic last-ditch Sixers rally by nailing a 12-foot turnaround at the buzzer to hand Knicks a stunning 98-97 loss at Philadelphia, NYK's second at-the-buzzer loss in eight days...Anthony scores a game-high 28 points; Rose adds 25 in return from one-game absence...Joel Embiid notches 21 points and 14 rebounds for Sixers...Knicks lead by 17 (49-32) midway through the second qtr, by 13 (84-71) four minutes into the fourth following a 12-0 run, and by 10 (93-83) on Noah's driving layup with just 2:29 left...But Sixers close out the game on a 15-4 run in the final 2:18, capped by three-pointers from Robert Covington (93-89, 1:57 left) and Embiid (95-92, 1:21 left) and Gerald Henderson's two FTM, which pull Philadelphia within one (97-96) with :27.8 left...After Porzingis misses a potential game-clinching three from the right corner with :06.0 left, Sixers elect not to call time out and catch Knicks in transition, with McConnell canning the last-second winner from the left side off a feed from Ersan Ilyasova...Knicks go just 4-22 (.182) from Downtown despite shooting 42-86 FGA (.488) overall.

Jan. 12 vs. Chicago (W, 104-89; 18-22): Anthony scores a game-high 23 while Noah (12 pts, 15 reb) and O'Quinn (12 pts, 11 reb) both record double-doubles as Knicks snap three-game losing streak with 104-89 Garden win over Bulls...Dwyane Wade scores 22 for Chicago; Kuzminskas scores 19 in 30 bench minutes for NYK...Knicks shoot .478 (44-92) overall and hold Bulls to .398 (35-88), with just 15-45 FGA (.333) in second half...Knicks play without Porzingis (Achilles); Bulls play without Jimmy Butler (illness).

Jan. 15 at Toronto (L, 101-116; 18-23): Knicks trail by as many as 38 in a 116-101 blitzing at Toronto...Anthony (18), Rose (16) and Holiday (17 off the bench) are NYK's only double-figure scorers...DeMar DeRozan leads Raptors with 23 points...Knicks are outscored 27-8 in third quarter, as Raptors bridge the first and second halves with a staggering 27-2 run...Raptors shoot .494 (44-89) overall...Knicks play without Porzingis (Achilles).

Jan. 16 vs. Atlanta (L, 107-108; 18-24): Dennis Schroder's three-point bomb with :22.4 left is the difference in a 108-107 loss to Atlanta in the annual Martin Luther King Day matinee at MSG...Anthony scores a game-high 30 points...Kuzminskas (14 pts, 38 mins) and Baker (12 pts, 22 mins) make first career NBA starts in revamped NYK starting lineup...Tight contest features 21 lead changes...After Schroder's three-ball cap at 28-point game and provides the final margin, Knicks are denied at the finish as Paul Millsap blocks Rose's driving layup and Anthony and Noah miss on follow-up shots as the clock expires...Noah has 17 rebounds as Knicks outboard Hawks, 53-36...Knicks shoot .494 (42-85) but commit 18 turnovers (24 Hawks pts)...Knicks play without Porzingis (Achilles), Hawks play without Dwight Howard (rest)...Knicks fall to 20-11 all-time on King Holiday.

Jan. 18 at Boston (W, 117-106; 19-24): Playing without Porzingis (DNP-CD, Achilles) and Noah (ankle), shorthanded Knicks turn in total team effort in 117-106 win at Boston...Rose (30) leads six double-figure NYK scorers...Isaiah Thomas scores a game-high 39 for Celtics, but Knicks hold Al Horford to 2-14 FGA (5 pts)...Knicks' bench outscores Boston's 55-27, with Hernangomez (17) and Holiday (13) leading the way...Knicks outscore Celtics 20-10 in the game's final 7:39, with Rose scoring 12 fourth-qtr points...Knicks shoot .505 (46-91 FGA), hold Celtics to .385 (35-91), and outboard Boston by a staggering 57-33 margin.

Jan. 19 vs. Washington (L, 110-113; 19-25): Despite a record-breaking quarter from Anthony and a frantic comeback from a 16-point third-quarter deficit, Knicks fall to Washington at the Garden, 113-110...Anthony scores 25 points in the second quarter, breaking the Knicks' club record of 24 set by Allan Houston (2002) and Willis Reed (1967), en route to a 34-point night...After missing four straight games (Achilles), Porzingis scores 15 points in 29 bench minutes (first career NBA game off the bench)...John Wall leads Wizards with 29 points and 13 assists as Wizards shoot .500 overall (44-88)...Knicks trail by as many as 16 (100-84) late in the third qtr, then outscore Wizards 24-13 in the fourth...Rose's layup gives NYK a 110-109 lead with :48.4 left, but Wall nails two FTA with :32.6 left (111-110), then ices the verdict with a fast break dunk with :13.7 left (113-110), as Knicks can't get off a shot attempt in final possession...The following day (Jan 20), NBA fines Wizards assistant coach Sidney Lowe \$5,000 and Wizards organization \$15,000 for Lowe's standing on the court and potentially impacting game action; and NBA's Two Minute Report cites that Lowe should have been called for a technical foul for possible on-court interference with Knicks' Courtney Lee on NYK's final possession.

Jan. 21 vs. Phoenix (L, 105-107; 19-26): Devin Booker caps a 26-point night by nailing a three-point bomb with :31.7 left, lifting Suns to 107-105 win over Knicks at MSG...Anthony scores a game-high 31 for NYK...Hernangomez' dunk with 3:59 left gives Knicks a five-point lead (103-98), but Suns end game on a 9-2 push over the final 2:54 as Knicks miss six of their last seven FGA...After Booker's three-pointers gives Phoenix the lead for good, Knicks are denied as Anthony's potential game-winning three-pointer from the right wing spins in-and-out at the buzzer...Knicks shoot 11-21 (.524) from Downtown but go just 14-16 FTA (.875) while Suns go 24-27 FTA (.889).

Jan. 23 at Indiana (W, 109-103; 20-26): Knicks hold off a late Indiana push to eke out a 109-103 win over the Pacers, snapping a nine-game losing streak at Indiana (first win at Indiana since Mar. 17, 2012; 102-88)...Anthony leads NY with 26 points, Rose adds 20 and Hernangomez notches an off-the-bench double-double (14 pts, 10 reb)...Paul George scores game-high 31 for Pacers...See-saw contest features a 31-point swing, as Pacers lead by 14 late in first qtr (34-20) and Knicks lead by 17 in the third (84-67), outscoring Indiana 64-41 over the second-third qtrs...Holiday's three-pointer gives NYK a 16-point edge (98-82) with 7:49 left, but Pacers answer with a 21-5 run to pull even at 103-103 on George's two FTM with :42.0 left, but Knicks regroup to score the game's last six points, with Carmelo's short jumper putting NY ahead to stay (105-103) with :23.4 left and Lee going 4-4 FTA in the final 15.1...Knicks flourish at the line with 31-35 FTA (.886); outscore Pacers on fast break points, 18-3.

Jan. 25 at Dallas (L, 95-103; 20-27): Harrison Barnes (23 pts), Seth Curry (20) and Dirk Nowitzki (19) lead the way as Mavericks hand Knicks 103-95 loss at Dallas...Anthony scores a game-high 30, Hernangomez hauls in 16 rebounds in 24 bench minutes...Mavs outscore NY 14-7 in game's final 6:24 as Knicks shoot just .360 (9-25) in fourth qtr...Knicks outboard Mavs 55-36, but see 18 turnovers turn into 27 Dallas points.

Knicks Highlights, Jan. 27 - Feb. 15

Jan. 27 vs. Charlotte (W, 110-107; 21-27): Anthony turns in a double-double (18 pts, 11 reb) and nails the game's biggest shot in 110-107 win over Charlotte at the Garden...Hornets' Kemba Walker scores a game-high 31 while Nicolas Batum falls one assist shy of a triple-double (15 pts, 11 reb, 9 ast)...Marco Bellinelli's layup with 8:11 left puts Hornets up by six (99-93), but Knicks respond with game-ending 17-8 run, including a span in which Charlotte goes scoreless for 6:10 (0-10 FGA)...Carmelo's short fadeaway with :13.0 left gives NYK a four-point cushion (109-105)...Knicks commit just 10 turnovers and outscore Hornets on second chance points, 21-9...Knicks coaching staff sports trademark bow ties in memory of National Basketball Coaches Association executive director Michael Goldberg (also on Jan. 29 at Atlanta).

Jan. 29 at Atlanta (L, 139-142; 40T; 21-28): In a four-override epic, Anthony's NYK season-high 45 points and late-game heroics can't stave off a 142-139 loss at Atlanta, a three hour, 39-minute marathon that represents the 11th 40T game in NBA history and just the second all-time for the Knicks (first in the post-shot clock era)...Atlanta's Paul Millsap scores 37 points with 19 rebounds in 60 minutes (three shy of Knicks opponent mark)...Some historical sidelights from one of the truly extraordinary games in recent Knicks memory...

- Anthony records his 36th career 40+ scoring game, 17th w/Knicks...His 45 pts are the most ever for a Knick vs. Hawks...Goes 18-36 FGA (career-high 36 FGA, one shy of Knicks' single-game mark)...Last-second shots force extra period twice: Driving layup with :02.6 left in fourth qtr forces OT (104-104), 18-foot jumper with :06.9 left in OT forces second OT (113-113).
- Knicks go 18-51 from Downtown, establishing single-game club mark with 51 3PT FGA.
- Four Knicks foul out, a club record (Anthony, Porzingis, Noah, O'Quinn)...Dwight Howard fouls out for Hawks (19 pts, 13 reb).
- Lee (tie) and Holiday set career highs in rebounds (9 each)...Jennings logs career-high 53 minutes (18 pts, 11 ast)...Lee nails a three-point bomb from the top of the circle with :01.5 left in second OT to force a third OT (123-123), then misses on a potential game-winning jumper at the end of the third OT (130-130), and on a pair of potential game-tying threes at the end of the fourth OT, ending the marathon at 142-139.
- Noah (14) and O'Quinn (12) combine for 26 rebounds...Porzingis authors one of the season's highlight-reel plays with a soaring facial dunk over Howard (FF1) early in the third qtr.

They Said It: "There were some big plays in there...Courtney making the three to send it into, I don't know, the second or third overtime. There were some calls that I thought went against us, but our guys battled. We had most of our starters, our main guys, foul out. But the guys on the bench just kept playing and hung in there and gave us a chance." - Jeff Hornacek.

Jan. 31 at Washington (L, 101-117; 21-29): Bradley Beal (28 pts) and John Wall (15 pts, 13 ast) pace Wizards to hand Knicks a 117-101 loss at Washington...Anthony scores 26 as Knicks play without Porzingis (illness) and Rose (ankle)...Hernangomez notches a double-double (15 pts, 14 reb) in his first career NBA start...Wizards lead by as many as 21, shooting .557 (49-88 FGA) while Knicks shoot just .366 (34-93).

(Knicks finish January at 21-29; third in Atlantic, 10 GB)

February (3-7; 24-36)

Feb. 1 at Brooklyn (W, 95-90; 22-29): Stellar performances off the bench lead Knicks to comeback, 95-90 win at Brooklyn...Porzingis scores a game-high 19 points. Off the bench, Hernangomez turns in a double-double (16 pts, 16 reb, 25 mins) while Vujacic scores 12 points and becomes the first Knick in franchise history to record two four-point plays in the same game...Knicks trail by as many as 13 (24-11) in the first quarter and by 10 (76-66) early in the fourth, then close the game with a 29-14 explosion over the final 10:04...Vujacic and Holiday play the entire fourth qtr while Hernangomez plays 8:07; only Knicks starters to see action in the fourth are Porzingis (10:01) and Jennings (12:00)...Knicks outscore Nets 31-21 in the fourth, shooting 500 (11-22) to Nets' .292 (7-24)...Knicks turn 21 Nets turnovers into 27 pts...Knicks play without Rose (ankle), Nets play without Jeremy Lin (hamstring).

Feb. 4 vs. Cleveland (L, 104-111; 22-30): LeBron James scores a game-high 32 points while Kevin Love adds 23 with 16 rebounds as Cavs hand Knicks 111-104 ABC loss at the Garden...Jennings leads Knicks with 23 points, going 6-8 from Downtown...Cavs go 16-40 (.400) from Downtown as LBJ, Love and Channing Frye each nail four 3PT FGM...Cavs lead by as many as 27; Knicks cut the lead down to five in the final minute but get no closer...Knicks play without Rose (ankle), Cavs play without Kyrie Irving (quand).

Feb. 6 vs. Lakers (L, 107-121; 22-31): Knicks trail by as many as 27 in resounding 121-107 loss to the Lakers at the Garden, snapping a five-game winning streak against the Forum Blue and Gold...Anthony scores a game-high 26 points, Rose (5 pts, 32 mins) returns after missing four points (ankle)...Lou Williams (22 pts, 26 bench mins) leads seven double-figure Laker scorers...Knicks are outboarded 55-40 and are soundly beaten in games in the paint (64-38) and second chance points (27-4)...Knicks play without Noah (hamstring)...They Said It: "You have to play for some pride. You have to come out there and play. These teams come in...it is New York so they are going to be ready to play. If you don't match their effort and energy, you are going to get blown out. Right from the start they outthrusted us." - Jeff Hornacek.

Feb. 8 vs. Clippers (L, 115-119; 22-32): Anthony (28), Porzingis (27) and Rose (20) all score 20+, but are trumped by Blake Griffin (32), DeAndre Jordan (28) and Jamal Crawford (20) in 119-115 loss to the Clippers at the Garden (ninth straight loss to Clippers)...KP opens the fourth quarter with a three-point bomb to give the Knicks a 10-point lead (98-88) just into the stanza, then Knicks are outscored 31-17 the rest of the way as Jordan scores 10 points in the quarter...Knicks shoot .500 (46-92) overall but just 8-24 FGA (.333) in the deciding fourth qtr...Clippers play without Chris Paul (thumb).

Feb. 10 vs. Denver (L, 123-131; 22-33): Nikola Jokic pours in a game-high 40 points as Knicks drop a 131-123 shootout-style affair to Denver at the Garden...Anthony (33 pts, 21 in fourth qtr) leads six NYK double-figure scorers...Jennings rings up NYK season-high 13 assists with no turnovers (one assist shy of Knicks' no-70 mark)...Both teams connect from the field at staggering pace: Knicks shoot season-high .559 (52-93) with 16-38 (.421) from Downtown; Nuggets shoot opposition season-high .568 (54-95) with 16-32 (.500) from Downtown...But Knicks go just 3-5 FTA, taking all five of their FTA in the second qtr...Knicks play without Noah (hamstring), Nuggets play without Kenneth Faried (ankle), Danilo Gallinari (groin) and Emmanuel Mudiay (back).

Feb. 12 vs. San Antonio (W, 94-90; 23-33): Anthony scores 21 of his team-high 25 points in the second half as Knicks stun Spurs, 94-90, in ABC matinee win that salvages last game of five-game homestand (1-4)...Kawhi Leonard leads Spurs with 36 points...Knicks trail by as many as 12 (48-36) in the second qtr, then bridge the second and third qtrs with a 15-0 run...Knicks shoot .500 overall (34-68) with 9-14 (.643) from Downtown, holding Spurs to just .363 overall (33-91)...Knicks play without Noah (hamstring), but get Thomas back (2 pts, 17 mins) after Lance had missed 14 games (orbital fracture)...Spurs play without Pau Gasol (hand).

Feb. 15 at Oklahoma City (L, 105-116; 23-34): OKC's Russell Westbrook notches a triple-double against the Knicks for the second time this season (38 pts, 14 reb, 12 ast), leading Thunder to comeback, 116-105 win over NYK...Anthony scores 30, including 19 in the first quarter...Game features a 32-point swing, as Knicks lead by as many as 17 in the first half (49-32), then trail by as many as 15 in the second...Thunder outscores NYK 61-41 over the second-third quarters...Knicks go 16-22 FGA (.727) in the first qtr, 25-64 FGA (.391) the rest of the way...Knicks play without Jennings (Achilles) and Noah (hamstring).

(Knicks go into All-Star break at 23-34; third in Atlantic, 14 GB)

Knicks Highlights, Feb. 23 - Mar. 16

Feb. 17-20: At NBA All-Star 2017, Carmelo Anthony scores 10 points in 19 bench minutes in East's loss to West in the mid-season classic at New Orleans, Feb. 19. Carmelo earns his tenth career NBA All-Star Game designation (sixth w/NY), named to replace injured Kevin Love of Cavs on Eastern Conference squad and becomes the 40th player in NBA history to be selected to at least 10 All-Star Games...Kristaps Porzingis wins the 2017 Taco Bell Skills Challenge, beating out Utah's Gordon Hayward in the final round; and adds 24 points (11-16 FGA) with 10 rebounds for victorious World team in BBVA Compass Rising Stars Challenge (second straight appearance in Rising Stars game)...Willy Hernangomez scores two points with six rebounds for World team in BBVA Compass Rising Stars Challenge, marking the first time the Knicks have two participants in the Rising Stars game since 2012 at Orlando (Landry Fields, Jeremy Lin).

Feb. 23 at Cleveland (L, 104-119; 23-35): LeBron James records his second triple-double of the season against the Knicks (18 pts, 13 reb, 15 ast) while Kyle Korver adds 20 points off the bench on 6-10 from Downtown, as Knicks absorb their 10th straight loss to Cavs, 119-104 at Cleveland...Lee leads Knicks with 25 points; Porzingis (8 pts) leaves the game after suffering sprained right ankle in second qtr...Cavs shoot .529 (46-87) with 15-38 (.395) from Downtown...Knicks play without Noah (hamstring), Cavs play without Kevin Love (knee) and J.R. Smith (thumb).

Feb. 25 vs. Philadelphia (W, 110-109; 24-35): Anthony nails an 11-foot jumper from the left baseline with just :00.3 left to blunt a furious Sixers rally and give Knicks a heart-stopping 110-109 win over Philadelphia at the Garden...Melo's game-winner caps a 37-point night; Jahliel Okafor leads Sixers with 28 points...Knicks lead by as many as 17 (76-59, third qtr), and take a 12-point edge (103-91) on Melo's 1-2 FTA with 5:26 left...Sixers respond with 18-5 run over a 4:36 span, capped when Okafor nails an in-the-point jumper with 9.0 seconds left to give Philadelphia a 109-108 lead...But following a timeout, Anthony takes a Rose feed, maneuvers past Robert Covington and rings up his 20th career game-winning shot in the last 10 seconds (third this season)...Sixers' final hopes are dashed when O'Quinn steals Dario Saric's inbound...Sixers produce three double-figure rebounders (Saric 15, Okafor 10, Covington 10) but shoot just .421 (40-95)...Sixers play without Joel Embiid (knee), Knicks play without Noah (hamstring) and Porzingis (ankle).

Feb. 27 vs. Toronto (L, 91-92; 24-36): DeMar DeRozan's 18-footer with just :01.9 left climaxes a 37-point night and enables Raptors to hand Knicks a heartbreaking 92-91 loss at the Garden...Knicks lead by as many as 17 (53-36) late in the first half, then are outscored 52-38 in the second half...Lee buries a three-pointer with :10.6 left to give NYK a 91-90 lead, only to have DeRozan put Toronto ahead for good with 1.9 left. Anthony misses on a potential game-winning three-pointer from the top of the circle at the buzzer...Raptors go 0-9 from Downtown in first half, 7-17 in the second...Knicks play without Porzingis (ankle); Raptors play without Kyle Lowry (wrist).

(Knicks finish February at 24-36; third in Atlantic, 14 GB)

March (5-11; 29-47)

Mar. 1 at Orlando (W, 101-90; 25-36): Porzingis (20 pts, 9 reb) returns from a two-game absence (ankle) to spark Knicks to 101-90 win at Orlando...Anthony adds 17 points; Evan Fournier paces Magic with game-high 22...Knicks hold Magic to .410 shooting (34-83) and lead by as many as 16...Chasson Randle (0 pts, 2 min) makes Knicks debut...Knicks play without Hernangomez (ankle).

Mar. 3 at Philadelphia (L, 102-105; 25-37): Justin Anderson's close-in jumper with :24.3 left puts Philadelphia ahead to stay and helps lift Sixers to a 105-102 win over NYK at Philadelphia...Thomas (21) and Rose (20) score 20+ as all five Knicks starters hit for double figures...Dario Saric leads Sixers with 21 points...After Anderson's shot gives Sixers a 103-102 lead and caps a 19-point game in 24 bench minutes, Rose's short jumper is blocked by T.J. McConnell...Anthony misses on a 14-foot fadeaway in the final seconds, and Lee misses on a potential game-tying three-pointer at the buzzer...Knicks shoot just .393 (33-84)...Knicks play without Hernangomez (ankle), Sixers play without Joel Embiid (knee).

Mar. 5 vs. Golden State (L, 105-112; 25-38): Stephen Curry (31) and Klay Thompson (29) combine for 60 points as Knicks drop hard fought ABC decision to Golden State in MSG matinee (sixth straight loss to Warriors)...Rose leads NYK with 28 points, Porzingis adds 24 with 15 rebounds...Thompson's two FTM with 9:04 left give Warriors a 13-point lead (96-83); Knicks respond with 13-1 run and move within one (97-96) on Porzingis' three-pointer with 5:56 left...Warriors end game on 15-9 push as Thompson scores 12 points in the fourth qtr...Warriors go 13-35 (.371) from Downtown, Knicks go 7-22 (.318)...Knicks rebound Warriors 47-35, but see 15 turnovers lead to 22 Warriors points...Warriors play without Kevin Durant (knee)...In a novel twist, the first half of the game is presented with no in-arena music, video or other effects, as Knicks afford Garden fans opportunity to enjoy the game "in its purest form."

Mar. 6 at Orlando (W, 113-105; 26-38): On the strength of a devastating fourth quarter, Knicks rally from as much as a 14-point first half deficit to defeat the Magic, 113-105 at Orlando...Playing without Anthony (knee), Knicks get shining performances from Lee (20 pts), Thomas (17) and Hernangomez (14 off the bench)...Evan Fournier scores a game-high 25 points for Magic while Elfrid Payton rings up a triple-double (16 pts, 11 reb, 10 ast)...Knicks trail 92-85 after three quarters, then outscore Magic 28-13 in the fourth for stunning win...Knicks shoot .522 (12-23) in the fourth, as Holiday (2 pts, 3 reb, 3 ast in qtr), O'Quinn (11 pts in qtr) and Randle (2 pts, 2 ast, 2 reb in qtr) play the full 12:00 of the stanza off the bench...Knicks hold Magic to 3-17 FGA (.176) and 1-11 from Downtown in the fourth.

Mar. 8 at Milwaukee (L, 93-104; 26-39): Giannis Antetokounmpo rings up 32 points, 13 rebounds and seven assists to lead Bucks comeback as Knicks lose at Milwaukee, 104-93...Rose goes 13-for-16 from the floor for a team-high 26 points (including 9,000th career) while Hernangomez records a double-double with 13 pts and 12 reb...Lee's two FTM with 5:53 left in the third give NYK a 12-point lead (69-57), but Bucks outscore Knicks 47-24 the rest of the way...Bucks go 22-28 FTA (.786) while Knicks go just 8-12 FTA (.667).

Mar. 11 at Detroit (L, 92-112; 26-40): In their final visit to The Palace of Auburn Hills, Knicks fall to Pistons, 112-92...Tobias Harris scores a game-high 28 points for Pistons; Andre Drummond adds 24 points and 15 rebounds...Porzingis leads Knicks with 18 pts...Pistons outscore Knicks in the paint 50-26, and turn 18 Knicks turnovers into 26 points...Knicks finish 20-36 all-time at The Palace.

Mar. 12 at Brooklyn (L, 112-120; 26-41): Knicks fall victim to an early barrage of Nets three-pointers en route to a 120-112 loss at Brooklyn...Nets go 19-38 (.500) from Downtown, including 14-20 (.700) in the first half...Brook Lopez leads Nets with 25 points (6-9 from Downtown)...Anthony scores a game-high 27 for NYK, including his 10,000th career point as a Knick (seventh all-time). Knicks are rebounded 55-43 and trail by as many as 22 as Nets snap 16-game home losing streak.

Mar. 14 vs. Indiana (W, 87-81; 27-41): Knicks outscore Pacers 45-29 in the second half, roaring back from a 13-point deficit to beat Indiana 87-81 at the Garden...Anthony scores game-high 22 (20 in second half), including his 24,000th career point...Hernangomez posts a double-double (13 pts, game-high 16 rebs) in just 31 bench minutes...Myles Turner's jumper gives Pacers a 13-point edge (59-46) with 9:08 left in the third, but Knicks outscore Indiana 41-22 the rest of the way...Carmelo scores 15 points in the fourth qtr as Knicks hold Pacers to 17 points on 7-23 FGA (.304) in the final stanza...A below-capacity crowd of 18,261 braves Winter Storm Stella, ending the Knicks' home sellout streak at 269 (first non-sellout at MSG in either regular season or Playoffs since Dec. 12, 2010 vs. Denver, 19,387)...Knicks mourn the passings of Hall of Fame announcer John Andariese at age 78 the day before (Mar. 13), and longtime scout Ben Jobe at age 84 on Mar. 10.

Mar. 16 vs. Brooklyn (L, 110-121; 27-42): Knicks are outscored 67-49 in the second half of a 121-110 loss to Brooklyn at the Garden...O'Quinn scores 23 points in 26 bench minutes and Rose adds 22, but Brook Lopez (24 pts) and Rondae Hollis-Jefferson (20) pace Nets...Nets shoot .442 (19-43) in first half, .524 (22-42) in second...Nets rebound Knicks, 50-34...Knicks go just 3-16 (.188) from Downtown...Loss no. 42 cinches Knicks' fourth straight losing season...Knicks play without Porzingis (thigh)...Knicks mourn the passing of the day before (Mar. 15) of 1970 NBA Championship teammate Dave Stallworth at age 75.

Knicks Highlights, Mar. 20 - Apr. 12

Mar. 20 at Clippers (L, 105-114; 27-43): Knicks are outscored 68-49 over the second-third quarters of a 114-105 loss to the Clippers in LA in opener of four-game Western swing (10th straight loss to Clippers)...Blake Griffin pours in a game-high 30 points (doesn't play in fourth qtr)...Porzingis and Rose have 18 each for Knicks...Clippers shoot .494 overall (43-87) with 10-31 (.323) from Downtown, as Knicks trail by as many as 25.

Mar. 22 at Utah (L, 101-108; 27-44): Rudy Gobert's virtuoso effort - 35 points, 13-14 FGA, 13 rebounds with 11 offensive - keys Jazz comeback in 108-101 loss at Utah...Porzingis scores 24...Knicks lead by as many as 13 (51-38) in second qtr, then are outscored 57-46 in second half...Knicks are rebounded 46-36, including 28-12 in the second half...Head coach Jeff Hornacek and assistant coach Howard Easley among those honored by Jazz at 20th anniversary celebration of their 1997 Western Conference Championship team.

Mar. 23 at Portland (L, 95-110; 27-45): Minus Anthony (knee), Rose (foot) and Thomas (hip), Knicks are blitzed in Portland in wire-to-wire 110-95 loss...Blazers' backcourt of Damian Lillard (30) and C.J. McCollum (20) combines for 50 pts...Knicks shoot just .409 (36-88), are rebounded 50-40 and trail by as many as 23.

Mar. 25 at San Antonio (L, 98-106; 27-46): Spirited comeback falls short as Knicks drop 106-98 decision at San Antonio to complete 0-4 Western trip...Shorthanded Knicks play without Anthony (knee) and Thomas (hip), but Rose (24 pts), Hernangomez (24 pts, 13 reb) and Kuzminskas (19 pts) pick up slack...Kawhi Leonard scores game-high 29 for Spurs, who produce three double-figure rebounders (Dewayne Dedmon 13, Pau Gasol 10, LaMarcus Aldridge 10)...Knicks trail by as many as 20 (65-45 early in third qtr), but outscore Spurs 31-17 in the third and close to within three (83-80) on Porzingis' two FTM with 9:12 left. But Spurs respond with 18-8 spurt, including four, three-point FG over a 2:32 span (Patty Mills 2, Leonard, Gasol)...Spurs' bench outscores Knicks', 37-13.

Mar. 27 vs. Detroit (W, 109-95; 28-46): Knicks return home and snap five-game losing streak in emphatic style, leading by as many as 20 in 109-95 win over Pistons at the Garden...Rose (27), Porzingis (25) and Anthony (21) all score 20+...Knicks take command by bridging the second-third quarters with a devastating 18-0 run, holding Pistons scoreless for a 7:35 span...Knicks outscore Pistons 55-38 over second-third qtrs...Knicks shoot .536 (45-84) and turn 20 Pistons turnovers into 20 points.

Mar. 29 vs. Miami (L, 88-105; 28-47): In game no. 75, Knicks are mathematically eliminated from Playoff contention with 105-88 loss to Miami at the Garden...Porzingis scores 20 to lead Knicks, who play without Rose (knee)...Heat's Goran Dragic flirts with a triple-double (20 pts, 9 ast, 7 reb)...Heat go 12-25 (.480) from Downtown, Knicks shoot just .371 (33-89) overall.

Mar. 31 at Miami (W, 98-94; 29-47): Without Anthony (back), Rose (knee) and Thomas (hip), shorthanded Knicks turn in team effort for 98-94 win at Miami and a split of the home-and-home set...Porzingis (22 pts), Lee (20) and Hernangomez (10 pts, 12 reb) pace Knicks; Goran Dragic leads Heat with 22 pts...Knicks lead virtually the entire way (by as many as 11) and hang on at the finish as Dragic's potential game-tying layup with :07.1 left is waved off on Hassan Whiteside's goaltending via video review...Knicks hold Heat to .410 shooting (34-83), including 13-40 FGA (.325) in the second half.

"I think this a really good experience for me, actually. It's a tough year, it's a tough everything. There's a quote, 'If the sea is smooth, you're never going to become a great sailor.' So that's how I always take it. As a challenge." - Kristaps Porzingis, Mar. 12

(Knicks finish March at 29-47; third in Atlantic, 20 GB)

April (2-4; 31-51)

Apr. 2 vs. Boston (L, 94-110; 29-48): With Anthony (back), Rose (torn meniscus, left knee) and Thomas (hip) out, Knicks are handed wire-to-wire 110-94 ABC loss by Celtics at the Garden...Lee scores 16 to lead Knicks, Celtics' Isaiah Thomas scores 19...Celtics shoot .556 (40-72) overall, with .600 (21-35) in the first half...Celtics go 12-37 (.324) from Downtown, Knicks go 7-25 (.280) from long range and trail by as many as 27.

Apr. 4 vs. Chicago (W, 100-91; 30-48): Knicks sweep season series vs. Bulls (3-0) for the first time since 1999-2000 (3-0) with convincing 100-91 win at the Garden...Anthony returns to action with 23 points; Ndour posts a double-double (13 pts, 12 reb) in his first NBA start...Bulls' Jimmy Butler scores game-high 26...Knicks outscore Bulls 51-40 over second-third qtrs and lead by as many as 25 (74-49)...Knicks rebound Bulls 53-36; hold Chicago to .381 shooting (32-84)...Knicks play without Porzingis (back); Bulls play without Dwyane Wade (elbow).

Apr. 6 vs. Washington (L, 103-106; 30-49): Anthony scores a team-high 23 points but misses on a potential game-tying three-pointer at the finish of a 106-103 loss to Wizards at the Garden...Wiz' backcourt of Bradley Beal (25) and John Wall (24) combines for 49 points, with Beal putting Washington ahead to stay (104-101) with a three-pointer with :49.9 to play...Wizards go 14-34 (.412) from Downtown, Knicks go just 7-20 (.350) from long range...Knicks play without Porzingis (back).

Apr. 7 at Memphis (L, 88-101; 30-50): Knicks finish 12-29 on the road with 101-88 loss at Memphis in season's final road game...With Anthony (knee) and Porzingis (back) joining already-sidelined Rose, Knicks start youth-laden lineup of Holiday (12 pts), Ndour (15), Hernangomez (11 pts, 10 reb), Baker (2 pts) and Lee (team-high 16)...Mike Conley leads Grizzlies with 31 points (7-11 from Downtown)...Leading 72-70 entering the fourth quarter, Knicks are outscored 31-16 in final stanza as both Vince Carter and Marc Gasol score nine points in final qtr...Grizz go 15-27 (.556) from Downtown, Knicks 6-28 (.214).

Apr. 9 vs. Toronto (L, 97-110; 30-51): In a game that features a 29-point swing, Knicks lead by as many as 11, then trail by as many as 18 in 110-97 matinee loss to Raptors at Garden...Hernangomez leads Knicks with 24 points and 11 rebounds while Baker (11 pts, 8 reb, 8 ast) flirts with a triple-double...DeMar DeRozan scores a game-high 37 for Raptors, 26 in the first half...Knicks are outscored 34-22 in fourth qtr with Patrick Patterson scoring 13 pts for Raptors...Knicks play without Anthony (knee), Porzingis (back) and Rose (knee).

Apr. 12 vs. Philadelphia (W, 114-113; 31-51): Ndour's 15-foot jumper with :18.3 left caps a late comeback and gives Knicks their final margin of victory in a season-ending 114-113 win over Philadelphia at the Garden, as NYK finishes 31-51 overall and 19-22 at home...Holiday leads Knicks with 20 points off the bench (14 in fourth qtr), Anthony returns for the finale and adds 17. Justin Anderson leads Sixers with 26...Knicks trail by as many as 11 in the third qtr (87-76), and by nine entering the fourth (87-78), then outscore Sixers 36-26 in the final stanza...Knicks play without Porzingis (back)...Knicks shoot .513 (41-80) but commit 20 turnovers (29 Sixers points)...After Ndour's jumper gives Knicks the lead, NYK hangs on for the win as Nik Stauskas has his layup attempt blocked by Plumlee and then misses on a potential game-winning three-pointer at the buzzer as curtain rings down on Knicks' 71st NBA season at 10:22 p.m. New York time.

"Whatever happens, we'll coach 'em to the best of our abilities. The veteran guys lend you a calmness, a knowledge of the game. The young guys add that enthusiasm. We have to get the right mix of those guys so that both sides can help each other. The young guys with their enthusiasm, maybe that picks up (the) veterans' enthusiasm; and the veterans' knowledge and ability to see the court, hopefully that helps our young guys." - Jeff Hornacek, Apr. 12

(Knicks finish regular season at 31-51; third in Atlantic, 22 GB)

2016-17 Game-By-Game Record

2016-17 Game-By-Game Record

Season in Review

No.	Date	Opponent	W/L	Score	Record	Division Pos.	Division GB	Conference Pos.	Conference GB	Attendance	High Scorers	High Rebounders
1	Oct. 25	at CLE	L1	88-117	0-1	5	½	15	½	20,562*	Anthony 19 Irving 29	Porzingis 7 Love 12
2	Oct. 29	vs. MEM	W1	111-104	1-1	T2	½	T8	---	19,812*	Porzingis 21 Gasol 20	Noah 10 Randolph 9
3	Nov. 1	at DET	L1	89-102	1-2	3	1	11	½	13,087	Anthony 24 Harris 25	Noah 12 Drummond 13
4	Nov. 2	vs. HOU	L2	99-118	1-3	4	2	12	1	19,812*	Anthony 21 Harden 30	Porzingis 8 Harrell 10
5	Nov. 4	at CHI	W1	117-104	2-3	3	2	T9	1	22,376*	Porzingis 27 Wade 35	Noah 9 Wade 10
6	Nov. 6	vs. UTA	L1	109-114	2-4	3	2	12	1	19,812*	Anthony/Porzingis 28 Hayward 28	Anthony 9 Gobert 8
7	Nov. 9	vs. BRO	W1	110-96	3-4	T2	2	T9	½	19,812*	Anthony 22 Lopez/Hamilton 21	Porzingis 8 Harris 7
8	Nov. 11	at BOS	L1	87-115	3-5	3	3	10	½	18,624*	Porzingis 14 Thomas 29	Hernangomez 12 Bradley 10
9	Nov. 12	at TOR	L2	107-118	3-6	4	4	11	1½	19,800*	Anthony 31 DeRozan 33	Noah 18 Nogueira 10
10	Nov. 14	vs. DAL	W1	93-77	4-6	T3	3½	10	1	19,812*	Anthony/Porzingis 24 Barnes 20	Porzingis 11 Bogut 9
11	Nov. 16	vs. DET	W2	105-102	5-6	3	2	10	½	19,812*	Porzingis 35 Caldwell-Pope 21	Noah 15 Harris 10
12	Nov. 17	at WAS	L1	112-119	5-7	3	2½	10	1	16,704	Rose 27 Wall 23	Noah-Porzingis 7 Three with 8
13	Nov. 20	vs. ATL	W1	104-94	6-7	3	2	T8	---	19,812*	Anthony 31 Millsap 19	Porzingis 11 Howard 18
14	Nov. 22	vs. POR	W2	107-103	7-7	3	1	7	+½	19,812*	Porzingis 31 Lillard 22	Porzingis 9 Davis 10
15	Nov. 25	vs. CHH	W3	113-111 (OT)	8-7	3	1½	6	1	19,812*	Anthony 35 Belinelli 19	Anthony 14 Batum-Kaminsky 9
16	Nov. 26	at CHH	L1	102-107	8-8	3	2	7	1	19,195*	Porzingis 25 Walker 28	Three with 8 Lamb 17
17	Nov. 28	vs. OCT	L2	103-112	8-9	3	3	8	0.004	19,812*	Rose 30 Kanter/Westbrook 27	Anthony 8 Westbrook 18
18	Nov. 30	at MIN	W1	106-104	9-9	3	3	8	---	13,987	Porzingis 29 Towns 29	Porzingis/O'Quinn 8 Towns 18
19	Dec. 2	vs. MIN	W2	118-114	10-9	3	3	7	+½	19,812*	Anthony 47 LaVine 23	O'Quinn 13 Aldrich 12
20	Dec. 4	vs. SAC	W3	106-98	11-9	3	3	7	+½	19,812*	Anthony/Rose 20 Cousins 36	Porzingis 14 Cousins 12
21	Dec. 6	at MIA	W4	114-103	12-9	T2	2	5	2	19,610*	Anthony 35 Dragic 29	Porzingis 12 Whiteside 14
22	Dec. 7	vs. CLE	L1	94-126	12-10	3	2½	6	1	19,812*	Jennings 16 Irving 28	Hernangomez/O'Quinn 7 Thompson 20
23	Dec. 9	at SAC	W1	103-100	13-10	T2	3	5	+½	17,608*	Anthony 33 Cousins 28	O'Quinn 11 Cousins 12
24	Dec. 11	at LAL	W2	118-112	14-10	2	2½	4	2	18,997*	Porzingis 26 Williams 24	Hernangomez/Porzingis 12 Randle 10
25	Dec. 13	at PHO	L1	111-113 (OT)	14-11	2	3½	4	2	16,429	Porzingis 34 Bledsoe 31	O'Quinn 14 Chandler 23
26	Dec. 15	at GSW	L2	90-103	14-12	2	4½	4	+½	19,596*	Holiday 15 Thompson 25	Hernangomez/Noah 10 Durant 14
27	Dec. 17	at DEN	L3	114-127	14-13	3	4½	6	1	12,042	Anthony 29 Fariel 25	Hernangomez 10 Jokic 9
28	Dec. 20	vs. IND	W1	118-111	15-13	3	5	5	1	19,812*	Anthony 35 Turner-Young 21	Noah 11 Turner 9
29	Dec. 22	vs. ORL	W2	106-95	16-13	3	4½	5	2	19,812*	Rose 19 Ibaka 23	O'Quinn 16 Ibaka 10
30	Dec. 25	vs. BOS	L1	114-119	16-14	3	5½	5	+½	19,812*	Anthony 29 Thomas 27	Noah/Porzingis 12 Horford 7
31	Dec. 28	at ATL	L2	98-102 (OT)	16-15	3	6	5	1	19,066*	Rose 26 Schroder 27	Noah 16 Howard 22
32	Dec. 30	at NOP	L3	92-104	16-16	3	6	7	+½	18,124*	Anthony 26 Davis 23	Anthony 13 Davis 18
33	Dec. 31	at HOU	L4	122-129	16-17	3	6½	8	+½	18,055*	Jennings 32 Harden 53	Noah 16 Harden 16
34	Jan. 2	vs. ORL	L5	103-115	16-18	3	7½	10	½	19,812*	Anthony 19 Meeke 23	Noah 10 Vucevic 13
35	Jan. 4	vs. MIL	L6	104-105	16-19	3	7½	10	1½	19,812*	Anthony 30 Antetokounmpo 27	Noah 16 Antetokounmpo 13
36	Jan. 6	at MIL	W1	116-111	17-19	3	7½	10	1	18,717*	Anthony 26 Antetokounmpo/Parker 25	Noah 9 Monroe 7
37	Jan. 7	at IND	L1	109-123	17-20	3	7½	10	2	17,367	Anthony/Jennings 17 George/Teague 19	Noah 6 Turner 10
38	Jan. 9	vs. NOP	L2	96-110	17-21	3	7½	11	2	19,812*	Jennings 20 Davis 40	Noah 10 Davis 18
39	Jan. 11	at PHI	L3	97-98	17-22	3	8½	11	2½	18,755	Anthony 28 Embiid 21	O'Quinn 15 Embiid 14
40	Jan. 12	vs. CHI	W1	104-89	18-22	3	8	11	2	19,812*	Anthony 23 Wade 22	Noah 15 Gibson 9
41	Jan. 15	at TOR	L1	101-116	18-23	3	9½	11	3	19,800*	Anthony 18 DeRozan 23	Hernangomez 13 Valanciunas 16

Season in Review

No.	Date	Opponent	W/L	Score	Record	Division Pos.	Division GB	Conference Pos.	Conference GB	Attendance	High Scorers	High Rebounders
42	Jan. 16	vs. ATL	L2	107-108	18-24	3	10	11	3	19,812*	Anthony 30 Schroder 28	Noah 17 Humphries/Millsap 7
43	Jan. 18	at BOS	W1	117-106	19-24	3	9½	11	2	18,624*	Rose 30 Thomas 39	Hernangomez 11 Horford/Johnson 7
44	Jan. 19	vs. WAS	L1	110-113	19-25	3	10	11	2½	19,812*	Anthony 34 Wall 29	Anthony 10 Gortat 12
45	Jan. 21	vs. PHO	L2	105-107	19-26	3	10	11	2½	19,812*	Anthony 31 Booker 26	Noah 15 Chandler 16
46	Jan. 23	at IND	W1	109-103	20-26	3	9	11	2½	16,015	Anthony 26 George 31	Hernangomez 10 Turner 10
47	Jan. 25	at DAL	L1	95-103	20-27	3	8½	11	3	19,750*	Anthony 30 Barnes 23	Hernangomez 16 Three with 5
48	Jan. 27	vs. CHH	W1	110-107	21-27	3	8½	11	2	19,812*	Anthony/Porzingis 18 Walker 31	Anthony 11 Batum 11
49	Jan. 29	at ATL	L1	139-142 (40T)	21-28	3	9	11	2½	13,643	Anthony 45 Millsap 37	Noah 14 Millsap 19
50	Jan. 31	at WAS	L2	101-117	21-29	3	10	11	2½	16,683	Anthony 26 Beal 28	Hernangomez 14 Gortat-Morris 10
51	Feb. 1	at BRO	W1	95-90	22-29	3	10	11	1½	17,732*	Porzingis 19 Hollis-Jefferson 16	Hernangomez 16 Booker/Hollis-Jefferson 8
52	Feb. 4	vs. CLE	L1	104-111	22-30	3	11	11	1½	19,812*	Jennings 23 James 32	Porzingis 8 Love 16
53	Feb. 6	vs. LAL	L2	107-121	22-31	3	12	11	2½	19,812*	Anthony 26 Williams 22	Hernangomez 13 Black/Nance 10
54	Feb. 8	vs. LAC	L3	115-119	22-32	3	12½	12	3½	19,812*	Anthony 28 Griffin 32	Anthony/Hernangomez 9 Jordan 15
55	Feb. 10	vs. DEN	L4	123-131	22-33	3	13	12	3½	19,812*	Anthony 33 Jokic 40	Anthony/O'Quinn 6 Barton 10
56	Feb. 12	vs. SAS	W1	94-90	23-33	3	13	12	3½	19,812*	Anthony 25 Leonard 36	Hernangomez 9 Aldridge 10
57	Feb. 15	at OCT	L1	105-116	23-34	3	14	12	4	18,203*	Anthony 30 Westbrook 38	Hernangomez 10 Westbrook 14
58	Feb. 23	at CLE	L2	104-119	23-35	3	14½	12	5	20,562*	Lee 25 Irving 23	Hernangomez/O'Quinn 10 Thompson 14
59	Feb. 25	vs. PHI	W1	110-109	24-35	3	13½	12	4½	19,812*	Anthony 37 Okafor 28	Hernangomez 9 Saric 15
60	Feb. 27	vs. TOR	L1	91-92	24-36	3	14	12	4½	19,812*	Anthony 24 DeRozan 37	Hernangomez 9 DeRozan 8
61	Mar. 1	at ORL	W1	101-90	25-36	3	14	12	4	16,005	Porzingis 20 Fournier 22	Anthony/Porzingis 9 Vucevic 10
62	Mar. 3	at PHI	L1	102-105	25-37	3	15	12	4½	18,518	Thomas 21 Saric 21	Porzingis/Thomas 7 Saric 10
63	Mar. 5	vs. GSW	L2	105-112	25-38	3	15	12	5½	19,812*	Rose 28 Curry 31	Porzingis 15 Curry 8
64	Mar. 6	at ORL	W1	113-105	26-38	3	14	12	5½	16,046	Lee 20 Fournier 25	Hernangomez/O'Quinn 8 Biyombo 14
65	Mar. 8	at MIL	L1	93-104	26-39	3	15	12	5½	13,767	Rose 26 Antetokounmpo 32	Hernangomez 12 Antetokounmpo 13
66	Mar. 11	at DET	L2	92-112	26-40	3	15	12	6½	19,607	Porzingis 18 Harris 28	Hernangomez 9 Drummond 15
67	Mar. 12	at BRO	L3	112-120	26-41	3	16	12	7	17,732*	Anthony 27 Lopez 25	Hernangomez/Porzingis 10 Hollis-Jefferson 11
68	Mar. 14	vs. IND	W1	87-81	27-41	3	15½	12	6	18,261	Anthony 22 George 22	Hernangomez 16 Turner 12
69	Mar. 16	vs. BRO	L1	110-121	27-42	3	16½	12	6½	19,812*	O'Quinn 23 Lopez 24	Thomas 10 Hollis-Jefferson 10
70	Mar. 20	at LAC	L2	105-114	27-43	3	17½	12	7	19,060*	Porzingis/Rose 18 Griffin 30	Porzingis 11 Jordan 10
71	Mar. 22	at UTA	L3	101-108	27-44	3	18½	12	8	19,911*	Porzingis 24 Gobert 35	Hernangomez 10 Gobert 13
72	Mar. 23	at POR	L4	95-110	27-45	3	19	12	8	19,020	Porzingis 18 Lillard 30	Porzingis 9 Vonleh 12
73	Mar. 25	at SAS	L5	98-106	27-46	4	20	13	8½	18,418*	Hernangomez-Rose 24 Leonard 29	Hernangomez 13 Dedmon 13
74	Mar. 27	vs. DET	W1	109-95	28-46	3	20	12	7½	19,812*	Rose 27 Morris 20	Porzingis 8 Drummond 15
75	Mar. 29	vs. MIA	L1	88-105	28-47	T3	20	13	9	19,812*	Porzingis 20 Dragic 20	Hernangomez 9 Whiteside 9
76	Mar. 31	at MIA	W1	98-94	29-47	3	20	12	8	19,600*	Porzingis 22 Dragic 22	Hernangomez 12 Whiteside 16
77	Apr. 2	vs. BOS	L1	94-110	29-48	3	21	12	8½	19,812*	Lee 16 Thomas 19	O'Quinn 9 Jerebko 9
78	Apr. 4	vs. CHI	W1	100-91	30-48	3	20½	12	8	19,812*	Anthony 23 Butler 26	Anthony/O'Quinn 12 Mirotic 10
79	Apr. 6	vs. WAS	L1	103-106	30-49	3	20	12	9	19,812*	Anthony 23 Beal 25	Hernangomez/Lee 8 Porter 9
80	Apr. 7	at MEM	L2	88-101	30-50	3	20½	12	9½	17,631	Lee 16 Conley 31	Hernangomez 10 Gasol 10
81	Apr.											

Individual High Games

Season in Review

Player	Minutes	Field Goals	Throws	Rebounds			Assists	Steals	Turnovers	Blocked Shots	Points
				Offensive	Defensive	Total					
Carmelo Anthony	46	18	12	3	13	13(3)	10	4	7	3	45
Ron Baker	40C	6C	4C	2C	8C	8C	8C	2C(8)	4C(2)	2C	13C
Willy Hernangomez	36C(2)	11C	7C	7C	10C(3)	16C(3)	5C(2)	3C(4)	6C	3C	24C(2)
Justin Holiday	40C	7	6T	4C	8C	9C	5T	6C	3(3)	2(3)	20
Brandon Jennings	53C	12	9	3	6	7	13	5(2)	4(6)	1(4)	32
Mindaugas Kuzminskas	38C	8C(2)	6C	3C(4)	7C	8C	4C(2)	2C(6)	3C(2)	1C(11)	19C(2)
Courtney Lee	52	10	8	3	7(3)	9T(2)	7T(2)	5(2)	3(3)	2(2)	25
Maurice Ndour	33C	7C	3C	4C(2)	8C	12C	2C(2)	2C(2)	2C(2)	3C	15C
Joakim Noah	41	7(2)	4	9	12	18	8	3(2)	4(4)	4	16
Kyle O'Quinn	31	10	7C	7T	12T	16C	5(4)	5C	4	5(2)	23T
Marshall Plumlee	26C	7C	3C	5C	7C	11C	3C	2C	3C	2C	14C
Kristaps Porzingis	42C(2)	13T(2)	9	4(5)	11(2)	15T	4T(3)	4C	5T(4)	7T	35C
Chasson Randle	26C(2)	5C	6C(2)	1C(7)	4C	5C	5C	2C(2)	4C	1C(2)	13C
Derrick Rose	43	13(2)	10(3)	5T	7	10	11	3	7	2(3)	30(2)
Lance Thomas	42	8	4(4)	2(8)	9C	10	4	3T	3(2)	1(5)	21
Sasha Vujacic	36	4(3)	3(2)	2(3)	5	5(4)	7	2(3)	3	1(2)	12
Knickerbockers High Games	340	52	36	22	48	63	36	16	25	12	139
Knickerbockers Low Games	240(78)	32	3	4(2)	23	32(2)	11	2(2)	5(2)	1(6)	87(2)
Opponents High Games	340	54	34	21	47	64	41	16	21	11	142
Opponents Low Games	240(78)	31	4	2	22	33	11	3(6)	3	0(2)	77

"C" indicates a new career-high, "T" a tied career-high.
Numbers in parentheses indicate the number of games in which a player or team has reached a given total (if more than one).

Individual Highs

Knickerbockers

Total Points	45	Carmelo Anthony	at Atlanta****	Jan. 29
Minutes	53	Brandon Jennings	at Atlanta****	Jan. 29
Field Goals Made	18	Carmelo Anthony	at Atlanta****	Jan. 29
Field Goals Attempted	36	Carmelo Anthony	at Atlanta****	Jan. 29
3-Point Field Goals Made	7	Carmelo Anthony	vs. Indiana	Dec. 20
3-Point Field Goals Attempted	13	Justin Holiday	at Atlanta****	Jan. 29
Free Throws Made	12	Carmelo Anthony	at Sacramento	Dec. 9
Free Throws Attempted	14	Carmelo Anthony	at Sacramento	Dec. 9
Offensive Rebounds	8	Joakim Noah	at Toronto	Nov. 12
Defensive Rebounds	12	Done 4 times		
Total Rebounds	18	Joakim Noah	at Toronto	Nov. 12
Assists	15	Brandon Jennings	at Atlanta****	Jan. 29
Steals	6	Justin Holiday	at Golden State	Dec. 15
Turnovers	7	Done 2 times		
Blocked Shots	7	Kristaps Porzingis	at L.A. Lakers	Dec. 11

Opponents

Total Points	53	James Harden	at Houston	Dec. 31
Minutes	60	Paul Millsap	at Atlanta****	Jan. 29
Field Goals Made	17	Nikola Jokic	vs. Denver	Feb. 10
Field Goals Attempted	30	DeMarcus Cousins	vs. Sacramento	Dec. 4
3-Point Field Goals Made	9	James Harden	at Houston	Dec. 31
3-Point Field Goals Attempted	16	James Harden	at Houston	Dec. 31
Free Throws Made	17	Karl-Anthony Towns	at Minnesota	Nov. 30
Free Throws Attempted	20	Karl-Anthony Towns	at Minnesota	Nov. 30
Offensive Rebounds	13	Rudy Gobert	at Utah	Mar. 22
Defensive Rebounds	17	Anthony Davis	at New Orleans	Dec. 30
Total Rebounds	23	Tyson Chandler	at Phoenix	Dec. 13
Assists	17	James Harden	at Houston	Dec. 31
Steals	6	Thaddeus Young	at Indiana	Jan. 7
Turnovers	8	James Harden	at Houston	Dec. 31
Blocked Shots	6	Giannis Antetokounmpo	at Milwaukee	Jan. 6



Robert LaBerge, NBAE/Getty Images

Season in Review

Team Highs & Lows

Knickerbockers

	Highs			Lows		
Total Points	139	at Atlanta****	Jan. 29	87	Done 2 times	
Field Goals Made	52	vs. Denver	Feb. 10	32	at Cleveland	Oct. 25
Field Goals Att.	128	at Atlanta****	Jan. 29	68	vs. San Antonio	Feb. 12
Field Goal %	.559	vs. Denver	Feb. 10	.351	at Boston	Nov. 11
3-Pt. Field Goals Made	18	at Atlanta****	Jan. 29	3	Done 2 times	
3-Pt. Field Goals Att.	51	at Atlanta****	Jan. 29	10	at San Antonio	Mar. 25
Free Throws Made	36	at Denver	Dec. 17	3	vs. Denver	Feb. 10
Free Throws Att.	39	Done 2 times		5	vs. Denver	Feb. 10
Free Throw %	1.000	vs. Portland	Nov. 22	.462	at Memphis	Apr. 7
Offensive Rebounds	22	at Washington	Jan. 31	4	Done 2 times	
Defense Rebounds	48	at Atlanta****	Jan. 29	23	vs. Denver	Feb. 10
Total Rebounds	63	at Atlanta****	Jan. 29	32	Done 2 times	
Assists	36	vs. Denver	Feb. 10	11	vs. Boston	Dec. 25
Steals	16	at BRO	Feb. 1	2	Done 2 times	
Turnovers	25	at Boston	Nov. 11	5	Done 2 times	
Blocked Shots	12	at Oklahoma City	Feb. 15	1	Done 6 times	
1st Quarter Points	39	at Oklahoma City	Feb. 15	15	Done 2 times	
2nd Quarter Points	40	Done 2 times		14	at Indiana	Jan. 7
3rd Quarter Points	37	at Houston	Dec. 31	8	at Toronto	Jan. 15
4th Quarter Points	47	at Washington	Nov. 17	10	at Detroit	Nov. 1
1st Half Points	67	Done 2 times		36	vs. Dallas	Nov. 14
2nd Half Points	70	at Washington	Nov. 17	34	at Detroit	Nov. 1
Overtime Points	13	at Atlanta	Dec. 28	7	at Atlanta***	Jan. 29

Opponents

	Highs			Lows		
Total Points	142	at Atlanta****	Jan. 29	77	vs. Dallas	Nov. 14
Field Goals Made	54	vs. Denver	Feb. 10	31	vs. Sacramento	Dec. 4
Field Goals Att.	119	at Atlanta****	Jan. 29	72	vs. Boston	Apr. 2
Field Goal %	.568	vs. Denver	Feb. 10	.320	vs. Sacramento	Dec. 4
3-Pt. Field Goals Made	22	vs. Cleveland	Dec. 7	3	vs. Chicago	Jan. 12
3-Pt. Field Goals Att.	55	at Houston	Dec. 31	13	at Detroit	Nov. 1
Free Throws Made	34	at Boston	Nov. 11	4	at Golden State	Dec. 15
Free Throws Att.	43	at Boston	Nov. 11	8	Done 2 times	
Free Throw %	.941	at New Orleans	Dec. 30	.500	at Golden State	Dec. 15
Offensive Rebounds	21	vs. San Antonio	Feb. 12	2	at New Orleans	Dec. 30
Defense Rebounds	47	at Atlanta****	Jan. 29	22	vs. Philadelphia	Apr. 12
Total Rebounds	64	at Atlanta****	Jan. 29	33	at Boston	Jan. 18
Assists	41	at Golden State	Dec. 15	11	at Orlando	Mar. 1
Steals	16	at Boston	Nov. 11	3	Done 6 times	
Turnovers	21	at Brooklyn	Feb. 1	3	at Boston	Jan. 18
Blocked Shots	11	at Milwaukee	Jan. 6	0	Done 2 times	
1st Quarter Points	39	at Brooklyn	Mar. 12	19	Done 2 times	
2nd Quarter Points	42	Done 2 times		16	Done 2 times	
3rd Quarter Points	38	Done 2 times		12	Done 2 times	
4th Quarter Points	37	at L.A. Lakers	Dec. 11	13	Done 2 times	
1st Half Points	69	Done 3 times		39	vs. Dallas	Nov. 14
2nd Half Points	69	at Cleveland	Oct. 25	29	vs. Indiana	Mar. 14
Overtime Points	17	at Atlanta	Dec. 28	7	Done 2 times	

Record When...

Equal or outrebound opponent	23-21
Outrebound and outshoot opponent	16-3
Bench outscores opponent bench	18-32
Shoot 50-percent or better	6-3
Shoot below 50-percent	25-48
Shoot equal or better than opponent	25-12
Outshot by opponent	6-39
Opponent shoots 50-percent or better	1-12
Opponent shoots below 50-percent	30-39

Grab 50 or more rebounds	14-9
Grab 40 or more rebounds	28-40
Grab less than 40 rebounds	3-11
Shoot more free throws than opponent	11-20
Shoot equal or fewer free throws	20-31
Commit more turnovers than opponent	15-27
Commit equal or fewer turnovers	16-24

Knicks Score			
-90	90-99	100+	110+
1-5	4-15	26-31	14-11

Opponents Score			
-90	90-99	100+	110+
3-0	10-2	18-49	6-33

Knicks Shoot			
-40%	40-49%	50-59%	60%+
1-12	24-36	6-3	0-0

Opponents Shoot			
-40%	40-49%	50-59%	60%+
7-3	23-36	1-12	0-0

Leading After			Trailing After			Tied After			Playing Back-To-Back Games				
1st	2nd	3rd	1st	2nd	3rd	1st	2nd	3rd	1st	2nd	Win 2	Lost 2	2
17-16	19-14	23-9	14-33	12-36	7-41	0-2	0-1	1-1	5-10	3-12	0	7	

Offense			
+100 points:	57 games (26-31)	Home: 31 games (16-15)	Road: 26 games (10-16)
<100 points:	25 games (5-20)	Home: 10 games (3-7)	Road: 15 games (2-13)
Defense			
+100 points:	67 games (18-49)	Home: 30 games (9-21)	Road: 37 games (9-28)
<100 points:	15 games (13-2)	Home: 11 games (10-1)	Road: 4 games (3-1)

Score by Quarters	1st	2nd	1st Half	3rd	4th	2nd Half	OT	Total
New York Knicks	2,196	2,131	4,327	2,025	2,137	4,162	67	8,556
	26.8	26.0	52.8	24.7	26.1	50.8	10.3	104.3
Opponents:	2,330	2,257	4,587	2,106	2,090	4,196	74	8,857
	28.4	27.5	55.9	25.7	25.5	51.2	11.5	108.0

Games Missed Due To Injury or Illness - 123 total

Carmelo Anthony 8 (1-Sore Right Shoulder, 2-Sore Lower Back, 5-Sore Left Knee); Ron Baker 0; Willy Hernangomez 2 (2-Sprained Left Ankle); Justin Holiday 0; Brandon Jennings 1 (1-Sore Left Achilles); Mindaugas Kuzminskas 1 (1-Illness); Courtney Lee 5 (2-Sprained Left Ankle, 3-Sore Right Wrist); Maurice Ndour 8 (6-Sprained Right Ankle, 1-Sprained Left Ankle, 1-Sore Right Shoulder); Joakim Noah 28 (2-Illness, 7-Sore Left Hamstring, 1-Sore Left Ankle, 15-Left Knee Surgery, 3-Sprained Left Ankle); Kyle O'Quinn 2 (1-Sprained Right Ankle, 1-Flu-Like Symptoms); Marshall Plumlee 0; Kristaps Porzingis 16 (6-Sore Left Achilles, 1-Contused Left Thigh, 2-Sprained Right Ankle, 1-Illness, 5-Sore Lower Back); Chasson Randle 1 (1-Sprained Left Ankle); Derrick Rose 17 (4-Sore Lower Back, 4-Sprained Left Ankle, 1-Sore Right Foot, 3-Sore Left Knee, 5-Torn Left Meniscus in Left Knee); Lance Thomas 35 (1-Sprained Left Ankle, 14-Fractured Left Orbit, 11-Sore Right Hip, 9-Sore Left Ankle); Sasha Vujacic 0.

Individual Miscellaneous Stats

Player	Leadership			Points			Rebounds		Double/Doubles			Trip.Dbl.
	Pts	Reb	Ast	10+	20+	30+	10+	10+	Pt/Ast	Pt/Reb	20/10	Pt/Rb/As
Carmelo Anthony	43	9	13	71	43	15	6	1	1	6	5	0
Ron Baker	0	0	6	5	0	0	0	0	0	0	0	0
Willy Hernangomez	2	29	2	25	2	0	22	0	0	11	2	0
Justin Holiday	2	0	2	26	1	0	0	0	0	0	0	0
Brandon Jennings	5	0	26	21	4	1	0	8	3	0	0	0
Mindaugas Kuzminskas	0	0	0	16	0	0	0	0	0	0	0	0
Courtney Lee	4	1	12	44	4	0	0	0	0	0	0	0
Maurice Ndour	0	0	0	2	0	0	1	0	0	1	0	0
Joakim Noah	0	20	4	6	0	0	18	0	0	5	0	0
Kyle O'Quinn	0	11	4	18	3	0	10	0	0	6	2	0
Marshall Plumlee	0	1	0	1	0	0	1	0	0	1	0	0
Kristaps Porzingis	20	19	1	59	26	3	12	0	0	12	5	0
Chasson Randle	0	0	1	4	0	0	0	0	0	0	0	0
Derrick Rose	12	1	28	61	24	2	1	1	1	1	1	0
Lance Thomas	1	1	1	11	1	0	1	0	0	1	0	0
Sasha Vujacic	0	0	2	2	0	0	0	0	0	0	0	0

Starting Lineups

Point Guard	Shooting Guard	Small Forward	Power Forward	Center	G	W	L	Pct.
Baker	Lee	Ndour	Anthony	Hernangomez	2	2	0	1.000
Rose	Holiday	Anthony	Porzingis	O'Quinn	1	1	0	1.000
Rose	Holiday	Anthony	Porzingis	Noah	1	1	0	1.000
Rose	Baker	Lee	Thomas	Porzingis	1	1	0	1.000
Rose	Lee	Anthony	Porzingis	O'Quinn	5	3	2	.600
Baker	Vujacic	Lee	Porzingis	Hernangomez	2	1	1	.500
Rose	Baker	Kuzminskas	Anthony	O'Quinn	2	1	1	.500
Rose	Lee	Anthony	Porzingis	Noah	28	13	15	.464
Rose	Lee	Thomas	Anthony	Porzingis	5	2	3	.400
Rose	Lee	Thomas	Anthony	Hernangomez	3	1	2	.333
Jennings	Lee	Anthony	Porzingis	Noah	7	2	5	.286
Rose	Lee	Anthony	Porzingis	Hernangomez	8	2	6	.250
Rose	Lee	Thomas	Anthony	Noah	4	1	3	.250
Rose	Vujacic	Anthony	Porzingis	Noah	2	0	2	.000
Baker	Lee	Holiday	Ndour	Hernangomez	2	0	2	.000
Jennings	Lee	Thomas	Porzingis	Noah	1	0	1	.000
Rose	Jennings	Thomas	Anthony	Noah	1	0	1	.000
Rose	Baker	Kuzminskas	Anthony	Noah	1	0	1	.000
Jennings	Lee	Anthony	Hernangomez	Noah	1	0	1	.000
Rose	Jennings	Lee	Anthony	Porzingis	1	0	1	.000
Baker	Lee	Kuzminskas	Porzingis	Hernangomez	1	0	1	.000
Rose	Lee	Kuzminskas	Porzingis	Hernangomez	1	0	1	.000
Baker	Lee	Anthony	Porzingis	Hernangomez	1	0	1	.000
Baker	Lee	Anthony	Plumlee	Hernangomez	1	0	1	.000
Totals:	Different Lineups: 24				82	31	51	.378

Home Attendance

No.	Date	Day	Time	Opponent	Attendance	Season	Average	Sellouts
1	Oct. 29	Saturday	Night	Memphis	19,812	19,812		1
2	Nov. 2	Wednesday	Night	Houston	19,812	39,624	19,812	2
3	Nov. 6	Sunday	Day	Utah	19,812	59,436	19,812	3
4	Nov. 9	Wednesday	Night	Brooklyn	19,812	79,248	19,812	4
5	Nov. 14	Monday	Night	Dallas	19,812	99,060	19,812	5
6	Nov. 16	Wednesday	Night	Detroit	19,812	118,872	19,812	6
7	Nov. 20	Sunday	Day	Atlanta	19,812	138,684	19,812	7
8	Nov. 22	Tuesday	Night	Portland	19,812	158,496	19,812	8
9	Nov. 25	Friday	Night	Charlotte	19,812	178,308	19,812	9
10	Nov. 28	Monday	Night	Oklahoma City	19,812	198,120	19,812	10
11	Dec. 2	Friday	Night	Minnesota	19,812	217,932	19,812	11
12	Dec. 4	Sunday	Night	Sacramento	19,812	237,744	19,812	12
13	Dec. 7	Wednesday	Night	Cleveland	19,812	257,556	19,812	13
14	Dec. 20	Tuesday	Night	Indiana	19,812	277,368	19,812	14
15	Dec. 22	Thursday	Night	Orlando	19,812	297,180	19,812	15
16	Dec. 25	Sunday	Day	Boston	19,812	316,992	19,812	16
17	Jan. 2	Monday	Night	Orlando	19,812	336,804	19,812	17
18	Jan. 4	Wednesday	Night	Milwaukee	19,812	356,616	19,812	18
19	Jan. 9	Monday	Night	New Orleans	19,812	376,428	19,812	19
20	Jan. 12	Thursday	Night	Chicago	19,812	396,240	19,812	20
21	Jan. 16	Monday	Day	Atlanta	19,812	416,052	19,812	21
22	Jan. 19	Thursday	Night	Washington	19,812	435,864	19,812	22
23	Jan. 21	Saturday	Night	Phoenix	19,812	455,676	19,812	23
24	Jan. 27	Friday	Night	Charlotte	19,812	475,488	19,812	24
25	Feb. 4	Saturday	Night	Cleveland	19,812	495,300	19,812	25
26	Feb. 6	Monday	Night	Lakers	19,812	515,112	19,812	26
27	Feb. 8	Wednesday	Night	Clippers	19,812	534,924	19,812	27
28	Feb. 10	Friday	Night	Denver	19,812	554,736	19,812	28
29	Feb. 12	Sunday	Day	San Antonio	19,812	574,548	19,812	29
30	Feb. 25	Saturday	Night	Philadelphia	19,812	594,360	19,812	30
31	Feb. 27	Monday	Night	Toronto	19,812	614,172	19,812	31
32	Mar. 5	Sunday	Day	Golden State	19,812	633,984	19,812	32
33	Mar. 14	Tuesday	Night	Indiana	18,261	652,245	19,765	
34	Mar. 16	Thursday	Night	Brooklyn	19,812	672,057	19,766	33
35	Mar. 27	Monday	Night	Detroit	19,812	691,869	19,768	34
36	Mar. 29	Wednesday	Night	Miami	19,812	711,681	19,769	35
37	Apr. 2	Sunday	Day	Boston	19,812	731,493	19,770	36
38	Apr. 4	Tuesday	Night	Chicago	19,812	751,305	19,771	37
39	Apr. 6	Thursday	Night	Washington	19,812	771,117	19,772	38
40	Apr. 9	Sunday	Day	Toronto	19,812	790,929	19,773	39
41	Apr. 12	Wednesday	Night	Philadelphia	19,812	810,741	19,774	40

(Bold indicates sellout)

Attendance Notes

Knicks sold out 40 of their 41 regular season home dates in 2016-17...Only non-sellout came on Mar. 14 vs. Indiana (18,261), in the wake of Winter Storm Stella. That ended a streak of **269 consecutive home sellouts** (regular season + Playoffs), and was the first non-sellout at the Garden (regular season or Playoffs) since Dec. 12, 2010 vs. Denver (19,387)... At the time it ended, Knicks' streak of 269 consecutive home sellouts was the fifth-longest active sellout streak in the NBA (Dallas, Miami, Chicago, Oklahoma City)...

On Dec. 20 vs. Indiana, Knicks reached the 40 million mark in all-time regular season attendance at MSG...On Dec. 22 vs. Orlando, Knicks played their 2,500th all-time regular season home game at MSG (combined Gardens III and IV).

Knicks ranked fifth in the NBA in total and average home attendance (41 dates, 810,741 total, 19,774 average, 40 sellouts) for the 2016-17 regular season...**Knicks averaged better than 19,000+ in home attendance for the 23rd time in the last 25 seasons.**

Team & Individual Superlatives

Winning Streak: four games

Nov. 30-Dec. 6

Losing Streak: six games

Dec. 25-Jan. 4

Winning Margin: 16 points

Nov. 14 vs. Dallas; 93-77

Losing Margin: 32 points

Dec. 7 vs. CLE; 94-126

50+ Point Games: 0

Last: Anthony vs. Charlotte, Jan. 24, 2014 (62; club single-game record)

40+ Point Games: 1

Anthony at ATL, Jan. 29, 4OT (45; 36th career 40+ game)

20+ Rebound Games: 0

Last: Lopez vs. SAC, Mar. 20, 2016 (20)

20-20 Games (0):

Last: Lopez vs. SAC, Mar. 20, 2016 (23 pts, 20 reb)

Four-Point Plays (3PT FGM+FTM)

Knicks (5):

Thomas vs. PHI, Feb. 25

(3:26 left, 2nd qtr, fouled by Holmes; 1st of career)

Anthony vs. LAC, Feb. 8

(00:06 left, 3rd qtr, fouled by Mbah a Moute, 4th of career)

Anthony at OCT, Feb. 15

(3:05 left, 1st qtr, fouled by Roberson, 5th of career)

Vujacic at BRO, Feb. 1

(9:00 left, 4th qtr, fouled by Harris, eighth of career)*

Vujacic at BRO, Feb. 1

(3:54 left, 2nd qtr, fouled by Bogdanovic, seventh of career)

*Vujacic at BRO, Feb. 1, first Knick ever to record two 4PT plays in one game

Opponents (4):

G. Harris, DEN, Feb. 10 (2:11 left, 4th qtr, fouled by Lee)

L. Williams, LAL, Feb. 6 (8:53 left, 2d qtr, fouled by Plumlee)

DeVry at TOR, Jan. 15 (10:41 left, 2d qtr, fouled by Hemangomez)

DoRozan at TOR, Nov. 12 (5:48 left, 4th qtr, fouled by Porzingis)

Game-Winning, Game-Ending Buzzer-Beaters:

Knicks (0): none. Last: J.R. Smith at PHO; Dec. 26, 2012 (W, 99-97)

Opponents (2): McConnell at PHI, Jan. 11 (L, 97-98); Antetokounmpo, MIL, Jan. 4 (L, 104-105)

Longest Shots (30+ feet)

Knicks (2): 38 feet (Randle at DET, Mar. 11, end of first quarter), 31 feet (Kuzninskas at WAS, Nov. 17; 9:46 left, second quarter)

Opponents (3): 41 feet (Baldwin at Memphis, Apr. 7; end of fourth quarter); 34 feet (Caldwell-Pope, DET, Nov. 16; 2:26 left, third quarter); 31 feet (Carter at Memphis, Apr. 7; 3:07 left, fourth quarter)

Triple-Doubles

Knicks (0): none. Last: Anthony vs. BOS, Apr. 17, 2012 (35 pts, 10 ast, 12 reb)

Opponents (6): Payton at ORL, Mar. 6 (16 pts, 10 ast, 11 reb); James at CLE, Feb. 23 (18 pts, 15 ast, 13 reb); Westbrook at OCT, Feb. 15 (38 pts, 12 ast, 14 reb); Harden at HOU, Dec. 31 (53 pts, 17 ast, 16 reb); Westbrook, OCT, Nov. 28 (27 pts, 14 ast, 18 reb); James at CLE, Oct. 25 (19 pts, 14 ast, 11 reb)

Highest Individual Plus-Minus Rating

Knicks: +30 (Holiday vs. Dallas, Nov. 14)

Opponents: +35 (Lovry at TOR, Jan. 15)

Complete Games

Knicks (0): none (Last: Jeffries at WAS, Jan. 30, 2010; 48:00)

Opponents (0): none (Last: Curry, Golden St., Feb. 27, 2013; 48:00)

Most Consecutive FTM (Minimum 20 FTM):

25 (Lee, Mar. 12-Apr. 12); 25 (Rose, Jan. 18-Feb. 12);

23 (Anthony, Dec. 17-28); 20 (Anthony, Nov. 14-28)

Season-Ending Individual Free Throw Streaks:

Anthony: 6; Baker: 1; Hemangomez: 5; Holiday: 5; Kuzninskas: 2; Lee: 2; Ndour: miss 1; Noah: miss 1; O'Quinn: 2; Plumlee: miss 4; Porzingis: miss 1; Randle: 12; Rose: 19; Thomas: 5; Vujacic: miss 1

Most Points, Individual, Quarter

25 (Anthony vs. WAS, Jan. 19, second quarter); franchise record

21 (Anthony vs. DEN, Feb. 10; fourth quarter)

Most Points, Individual, Half: 27

Anthony vs. WAS, Jan. 19; first half

Individual 20+ scoring halves: 22

Anthony 16, Hemangomez 1, Jennings 1, Porzingis 2, Rose 2

Most FGM, Game, No Misses: 5

Thomas vs. BRO, Mar. 16

Most 3PT FGM, Game, No Misses: 4

Porzingis at PHO, Dec. 13

Most FTM, Game, No Misses: 10

Rose vs. OCT, Nov. 28

Most Assists, No Turnovers: 13

Jennings vs. DEN, Feb. 10

Most Double Figure Scorers: seven

Mar. 6 at ORL (Lee 20, Thomas 17, Hemangomez 14, Porzingis 14, Rose 12, O'Quinn 11, Holiday 10)

Fewest Double-Figure Scorers: two

Jan. 9 vs. NOP (Jennings 20, Anthony 18)

All Five Starters in Double-Figure Scoring: five times (Knicks 2-3)

Mar. 11 at DET (Porzingis 18, Hemangomez 14, Anthony 13,

Lee 13, Rose 11; L, 92-112)

Mar. 8 at MIL (Rose 26, Anthony 16, Hemangomez 13,

Porzingis 13, Lee 12; L, 93-104)

Mar. 3 at PHI (Thomas 21, Rose 20, Anthony 18,

Porzingis 18, Lee 16; L, 102-105)

Dec. 2 vs. MIN (Anthony 29, Rose 24, O'Quinn 20,

Holiday 13, Porzingis 11; W, 118-114)

Nov. 4 at CHI (Porzingis 27, Anthony 25, Lee 17,

Noah 16, Rose 15; W, 117-104)

Fewest Starters in Double Figure Scoring: 1, twice

Apr. 12 vs. PHI (Anthony 17); Dec. 15 at GSW (Jennings 10)

Most 20+ Scorers: 3, seven times:

(Last: Mar. 27 vs. DET (Rose 27, Porzingis 25, Anthony 21))

Anthony, Porzingis and Rose all score 20+ points: six times

(Knicks 2-4)

Mar. 27 vs. DET; W, 109-95 (Anthony 21, Porzingis 25, Rose 27)

Feb. 8 vs. LAC; L, 115-119 (Anthony 28, Porzingis 27, Rose 20)

Dec. 30 at NOP; L, 92-104 (Anthony 26, Porzingis 21, Rose 20)

Dec. 25 vs. BOS; L, 114-119 (Anthony 29, Rose 25, Porzingis 22)

Dec. 20 vs. IND; W, 118-111 (Anthony 35, Rose 24, Porzingis 21)

Nov. 12 at TOR; L, 107-118 (Anthony 31, Porzingis 21, Rose 21)

Multiple 20+ Scorers Off the Bench: none

Last: Dec. 25, 2013 vs. OCT (Stoudemire 22, Hardaway 21)

Most 30+ Scorers: one, 21 times

Last with two: Feb. 3, 2014 at MIL (Anthony 36, J.R. Smith 30)

Individual 30+ scoring games: 21

Anthony 15, Jennings 1, Porzingis 3, Rose 2

Most Bench Points, Individual: 23

O'Quinn vs. BRO, Mar. 16

Individual 20+ scoring games off the bench: 3

Holiday 1; O'Quinn 2

Most Double-Figure Rebounders: two, 19 times

Last: Apr. 12 vs. PHI (Plumlee 11, Hemangomez 10)

Most Double-Figure Assist Players: one

Last with two: Dec. 2, 2002 vs. CLE (Spewell 11, Easley 10)

Fewest Players Used: nine, eight times

Last: Mar. 31 at MIA (W, 98-94)

Fewest Players Dressed: 10, four times

Last: Apr. 9 vs. TOR (L, 97-110);

(Dressed all 13 eligible players in 64 out of 82 games)

Maximum 13 Eligible Players Used: 14 times

Last: Mar. 27 vs. DET (W, 109-95)

Most Players Fouled Out: four, (franchise record)

Jan. 29 at ATL, 4OT (Anthony, Noah, O'Quinn, Porzingis)

Quickest Disqualification: 20:10

Noah at MIL, Jan. 6

Games decided in final :10 of regulation or overtime: six

(Knicks 3-3)

Feb. 27 vs. TOR (L, 91-92; DeRozan 18' jumper, :01.9 left in 4th quarter)

Feb. 25 vs. PHI (W, 110-109; Anthony 11' jumper, :00.3 left in 4th quarter)

Jan. 11 at PHI (L, 97-98; McConnell 12' jumper at final buzzer)

Jan. 4 vs. MIL (L, 104-105; Antetokounmpo 15' jumper at final buzzer)

Nov. 30 at MIN (W, 106-104; Anthony 18' jumper, :02.3 left in 4th quarter)

Nov. 25 vs. CHH (W, 113-111, OT; Anthony 12' jumper, :03.1 left in OT)

Wire-To-Wire Victories (never trailed): one

Oct. 29 vs. Memphis (W, 111-104)

Wire-To-Wire Losses (never led): five

Apr. 2 vs. BOS (L, 94-110); Mar. 23 at POR (L, 95-110);

Dec. 17 at DEN (L, 114-127); Dec. 7 vs. CLE (L, 94-126);

Nov. 11 at BOS (L, 87-115)

Biggest Lead (20+ points, five games):

25 pts (Apr. 4 vs. CHI. Led, 74-49 with 4:22 left in 3rd qtr. W, 100-91)

23 pts (Nov. 14 vs. DAL. Led, 93-70 with 1:25 left in 4th qtr. W, 93-77)

21 pts (Dec. 4 vs. SAC. Led, 48-27 with 5:22 left in 2nd qtr. W, 106-98)

20 pts (Mar. 27 vs. DET. Led, 94-74 with 9:37 left in 4th qtr. W, 109-95)

20 pts (Nov. 9 vs. BRO. Led, 108-88 with 1:07 left in 4th qtr. W, 110-96)

Biggest Deficit (30+ points, four games):

38 pts (Jan. 15 at TOR. Trailed, 58-96 with 1:34 left in 3rd qtr. L, 101-116)

34 pts (Dec. 7 vs. CLE. Trailed, 81-115 with 4:43 left in 4th qtr. L, 94-126)

32 pts (Oct. 25 at CLE. Trailed, 85-117 with :19.1 left in 4th qtr. L, 88-117)

30 pts (Nov. 11 at BOS. Trailed, 85-115 with 1:06 left in 4th qtr. L, 87-115)

Double-Figure Deficits in Victory: 11 times

18 pts (Jan. 6 at MIL. Trailed, 43-61 with 3:08 left in 2nd qtr. W, 116-111)

15 pts (Dec. 20 vs. IND. Trailed, 66-81 with 4:45 left in 3rd qtr. W, 118-111)

14 pts (Mar. 6 at ORL. Trailed, 10-24 with 2:34 left in 1st qtr. W, 113-105)

14 pts (Jan. 23 at IND. Trailed, 20-34 with :23.3 left in 1st qtr. W, 109-103)

14 pts (Nov. 9 vs. BRO. Trailed, 23-37 with 9:35 left in 2nd qtr. W, 110-96)

13 pts (Mar. 14 vs. IND. Trailed, 46-59 with 9:08 left in 3rd qtr. W, 87-81)

13 pts (Feb. 1 at BRO. Trailed, 11-24 with 2:43 left in 1st qtr. W, 95-90)

13 pts (Nov. 25 vs. CHH. Trailed, 57-70 with 7:00 left in 3rd qtr. W, 113-111, OT)

12 pts (Feb. 12 vs. SAS. Trailed, 36-48 with 2:22 left in 2nd qtr. W, 94-90)

11 pts (Apr. 12 vs. PHI. Trailed, 76-87 with :47.2 left in 3rd qtr. W, 114-113)

10 pts (Nov. 14 vs. DAL. Trailed, 13-23 with :29.1 left in 1st qtr. W, 93-77)

Double-Figure Leads in Loss: 15 times

17 pts (Feb. 25 vs. TOR. Led, 53-36 with 1:03 left in 2nd qtr. L, 91-92)

17 pts (Feb. 15 at OCT. Led, 49-32 with 9:00 left in 2nd qtr. L, 105-116)

17 pts (Jan. 11 at PHI. Led, 49-32 with 5:08 left in 2nd qtr. L, 97-98)

16 pts (Jan. 4 vs. MIL. Led, 77-61 with 3:21 left in 3rd qtr. L, 104-105)

13 pts (Mar. 22 at UTA. Led, 51-38 with 4:32 left in 2nd qtr. L, 101-108)

13 pts (Nov. 6 vs. UTA. Led, 42-29 with 7:42 left in 2nd qtr. L, 109-114)

12 pts (Mar. 8 at MIL. Led, 69-57 with 5:53 left in 3rd qtr. L, 93-104)

12 pts (Feb. 10 vs. DEN. Led, 54-42 with 6:17 left in 2nd qtr. L, 123-131)

11 pts (Apr. 9 vs. TOR. Led, 36-25 with 9:23 left in 2nd qtr. L, 97-110)

11 pts (Mar. 16 vs. BRO. Led, 48-37 with 6:12 left in 2nd qtr. L, 110-121)

11 pts (Mar. 3 at PHI. Led, 27-16 with 4:38 left in 1st qtr. L, 102-105)

11 pts (Dec. 31 at HOU. Led, 30-19 with 2:13 left in 1st qtr. L, 122-129)

11 pts (Nov. 28 vs. OCT. Led, 27-16 with 2:59 left in 1st qtr. L, 103-112)

10 pts (Feb. 8 vs. LAC. Led, 98-88 with 11:22 left in 4th qtr. L, 115-119)

10 pts (Jan. 29 at ATL. Led, 57-47 with 3:24 left in 2nd qtr. L, 139-142, 4OT)

Team & Individual Superlatives

Most Consecutive Points: 18

Mar. 27 vs. DET, Mar. 27 (over 6:58 span, second-third quarters)

Most Consecutive Points, Opponents: 18

Jan. 15 at TOR, (over 4:49 span, third quarter); 18 - SAC, Dec. 4 (over 4:24 span, third quarter)

Most Consecutive Points, Start of Game: 9

Jan. 6 at MIL

Most Consecutive Points, Opponents, Start of Game: 11

Mar. 6 at ORL

Games Listed as Inactive: 175

Anthony 5; Baker 5; Hemangomez 3; Jennings 1; Kuzninskas 1; Lee 3; Ndour 29; Noah 28; O'Quinn 2, Plumlee 35; Porzingis 12; Randle 1; Rose 16; Thomas 34

Ejections: 6

O'Quinn Jan. 9 vs. NOP (FF2, 1:16 left, 3rd qtr, Ben Taylor)

Anthony Jan. 9 vs. NOP (two technicals, 2:35 left, 3rd qtr, Dan Crawford/Jacyn Goble)

Jennings Jan. 7 at IND, (double technical w/Joe Young, 0:21.3 left, 4th qtr, Zach Zarba)

Anthony Dec. 28 at ATL, (FF2, 3:08 left, 2nd qtr, Monty McCutchen)

Jennings Nov. 11 at BOS, (two technicals, 3:20 left, 4th qtr, Eric Dalen)

Anthony Nov. 11 at BOS, (two technicals, 4:44 left, 2nd qtr, Tony Brothers)

Technical Fouls, Individual: 32

Anthony 8, Jennings 5, Lee 2, Ndour 1, Noah 5, O'Quinn 1, Porzingis 2, Rose 1, Vujacic 1, Jeff Hornacek 6

Flagrant Fouls: 3

O'Quinn Jan. 9 vs. NOP (FF2, 1:16 left, third quarter, Ben Taylor)

Hemangomez Dec. 31 at HOU, (FF1, 7:48 left, fourth quarter, Curtis Blair)

Anthony Dec. 28 at ATL, (FF2, 3:08 left, second quarter, Monty McCutchen)

Uni Watch

Wearing "Hardwood Classics" or "Alternate" uniforms: 1-10

Apr. 7 at MEM (L, 88-101; wore blue "Nueva York" Noches ene-be-a 2017)

Apr. 2 vs. BOS (L, 94-110; wore white 1946-47-style "Hardwood Classics")

Mar. 29 vs. MIA (L, 88-105; wore white 1946-47-style "Hardwood Classics")

Mar. 16 vs. BRO (L, 110-121; wore blue "Nueva York" Noches ene-be-a 2017)

Feb. 6 vs. LAL (L, 107-121; wore white 1946-47-style "Hardwood Classics")

Jan. 27 vs. CHH (W, 110-107; wore white 1946-47-style "Hardwood Classics")

Jan. 15 at TOR (L, 101-116; wore white 1946-47-style "Hardwood Classics")

Dec. 25 vs. BOS (L, 114-119; wore blue commemorative Christmas uniforms)

Dec. 7 vs. CLE (L, 94-126; wore white 1946-47-style "Hardwood Classics")

Nov. 12 at TOR (L, 107-118; wore white 1946-47-style "Hardwood Classics")

Nov. 2 vs. HOU (L, 99-118; wore white 1946-47-style "Hardwood Classics")

Wearing Home White Uniforms On The Road: 2-10

Mar. 12 at BRO (L, 112-120; Nets wore alternate black "stars-and-stripes")

Feb. 23 at CLE (L, 104-119; Cavs wore alternate wine-and-gold)

Jan. 29 at ATL (L, 139-142, 4OT; Hawks wore red road)

Jan. 25 at DAL (L,

Chronology Of Team Changes

Chronology Of Team Changes

Sep. 26, 2016 through Sep. 25, 2017

Training Camp Roster (18): 17-Lou Amundson; 7-Carmelo Anthony; 31-Ron Baker; 14-Willy Hernangomez; 8-Justin Holiday; 3-Brandon Jennings; 91-Mindaugas Kuzminskas; 5-Courtney Lee; 2-Maurice Ndour; 13-Joakim Noah; 9-Kyle O'Quinn; 40-Marshall Plumlee; 6-Kristaps Porzingis; 4-Chasson Randle; 25-Derrick Rose; 42-Lance Thomas; 1-J.P. Tokoto; 18-Sasha Vujacic

Oct. 11	Damien Inglis, F	Signed to contact
Oct. 18	Cleanthony Early	Re-signed to contract
Oct. 18	Kristaps Porzingis, F	Exercised third-year option
Oct. 21	Lou Amundson, F Cleanthony Early, F Damien Inglis, F Chasson Randle, G J.P. Tokoto, G	Waived

Opening Night Roster (15): 7-Carmelo Anthony; 31-Ron Baker; 14-Willy Hernangomez; 8-Justin Holiday; 3-Brandon Jennings; 91-Mindaugas Kuzminskas; 5-Courtney Lee; 2-Maurice Ndour; 13-Joakim Noah; 9-Kyle O'Quinn; 40-Marshall Plumlee; 6-Kristaps Porzingis; 25-Derrick Rose; 42-Lance Thomas; 18-Sasha Vujacic

Feb. 27	Brandon Jennings, G Chasson Randle, G	Waived Signed to contract
Mar. 25	Joakim Noah, C	Suspended by the NBA, without pay, for 20 games for violating the terms of the NBA/NBPA Anti-Drug Program by testing positive for Selective Androgen Receptor Modulator LGD-4033

Number of times players were assigned to the Westchester Knicks: Ron Baker (6), Willy Hernangomez (1), Maurice Ndour (17), Marshall Plumlee (18), Chasson Randle (1).

Season Ending Roster (15): 7-Carmelo Anthony; 31-Ron Baker; 14-Willy Hernangomez; 8-Justin Holiday; 91-Mindaugas Kuzminskas; 5-Courtney Lee; 2-Maurice Ndour; 13-Joakim Noah; 9-Kyle O'Quinn; 40-Marshall Plumlee; 6-Kristaps Porzingis; 4-Chasson Randle; 25-Derrick Rose; 42-Lance Thomas; 18-Sasha Vujacic

May 16	Joshua Longstaff	Relieved of assistant coaching duties
Jun. 22	Frank Ntilikina, G Dameyan Dotson, G Ognjen Jaramaz, G	Drafted in first round (eighth overall) of 2017 NBA Draft Drafted in second round (44th overall) of 2017 NBA Draft Drafted in second round (58th overall) of 2017 NBA Draft
Jun. 28	Phil Jackson	Mutually agreed with club to part company
Jun. 30	Maurice Ndour, F	Waived
Jul. 1	Ron Baker, G Justin Holiday, G Derrick Rose, G Sasha Vujacic, G	Became free agents
Jul. 3	Luke Kornet, C	Signed to Two-Way contract
Jul. 5	Frank Ntilikina, G	Signed to contract
Jul. 7	Marshall Plumlee, C Tim Hardaway, G	Waived Signed to offer sheet

Jul. 8	Tim Hardaway Jr., G	Signed as free agent (Atlanta elected not to match offer sheet)
Jul. 14	Steve Mills Scott Perry	Named President Named General Manager (traded future second-round draft choice and cash considerations to Sacramento; Sacramento agreed to release Perry from contract)
Aug. 7	Damyean Dotson, G Ron Baker, G	Signed to contract Re-signed to contract
Aug. 8	Gerald Madkins Craig Robinson Harold Ellis Michael Arcieri Fred Cofield Michael Beasley, F Ramon Sessions, G	Named Assistant General Manager Named Vice President, Player Development and G League Operations Named Director, Player Personnel Named Director, Basketball Strategy Named Scout Signed to a contract Signed to a contract
Aug. 18	Jamel Artis, F Nigel Hayes, F Xavier Rathan-Mayes, G	Signed to contracts
Aug. 24	Mark Hughes	Announced by L.A. Clippers to be Assistant General Manager
Sep. 15	Jarrett Jack, G	Signed to contract
Sep. 25	Enes Kanter, C Doug McDermott, F Chasson Randle, G	Acquired, with Chicago's 2018 second-round draft pick, for Carmelo Anthony, F Waived



From the lens of George Kalinsky



2016-17 SINGLE GAME MEDIA CREDENTIAL

MEDIA

New York Knicks

GAME NO: 03

AUTHORIZED BY: *[Signature]*

02072

2016 17

MINNESOTA TIMBERWOLVES

POWER OF THE PACK

PRESENTED BY usbank

SINGLE GAME

Knicks Guest
Nov. 30 vs. New York Knicks
Media Wifi Password: Powerofthepack1617

VISITING TEAM

GAME

MIAMI HEAT

14616
2016-17 SEASON

VISITING TEAM/STAFF

10 DEC. 6, 2016 vs. NEW YORK

Tim Donovan
Vice President of Sports Media Relations

NEW YORK KNICKS GUEST

GAME NO 10

MEDIA

LOCKER ROOM ACCESS

NEW YORK KNICKS
12/9/16

2016-17 SINGLE-GAME CREDENTIAL

SINGLE GAME

2016 / 2017

VISITING TEAM

Knicks Guest
12/11/2016

- STAPLES Center Access
- Press Room / Press Row
- NON TRANSFERABLE

Locker Room Pass

PASS MUST INCLUDE THIS STUB FOR ADMISSION TO LOCKER ROOMS. PASS IS NON-TRANSFERABLE AND MUST BE SURRENDERED UPON REQUEST.

MILWAUKEE BUCKS

| 2016-17 SEASON |

New York Knicks
Jan. 6 vs. New York

VISITING TEAM
SINGLE GAME

MEDIA

SINGLE GAME PASS | 2016-17

New York Knicks LR

March 6, 2017 vs. New York

MEDIA

SINGLE GAME PASS | 2016-17

New York Knicks LR

March 1, 2017 vs. New York

VISITING OFFICIAL

GAME #25
NEW YORK
2/1/2017

LR

NEW YORK KNICKS

WE CAME TO PLAY

2016-17 SINGLE GAME CREDENTIAL

ISSUED BY: BROOKLYN NETS PUBLIC RELATIONS DEPARTMENT
NO AUTOGRAPHS ALLOWED

vs. New York
1/23/17

New York Knicks Staff

V

2016-17 SINGLE GAME

VISITING TEAM

NON-TRANSFERABLE

VISITING TEAM

2016-17 SEASON

This pass is to be worn in a visible location at all times and is subject to the conditions listed on the back of the pass.

L F

NAME: *Kaicy*

AFFILIATION: *do*

GAME # 0550

LOWER ACCESS TO: 1st Floor Locker Rooms, 1st Floor Press Room, 1st Floor Press Dining Room, Level 5

• Media Seating Areas

SINGLE GAME PASS

GAME

MIAMI HEAT

14911
2016-17 SEASON

VISITING TEAM/STAFF

38 MAR. 31, 2017 vs. NEW YORK

NEW YORK KNICKS GUEST

National Basketball Association

New York
Olympic Tower
645 Fifth Avenue
New York, NY 10022
(212) 407-8000

New Jersey
100 Plaza Drive
Secaucus, NJ 07094
(201) 865-1500

INTERNATIONAL OFFICES

EUROPE

Headquarters - NBA EMEA
Endeavour House
189 Shaftesbury Avenue
London, United Kingdom
WC2H 8JR
+44-20-7420-8900

Spain
Leganitos Street 6th Floor
28013 Madrid, Spain
Ignasi Castello, Communications
+34-610-200-051

Africa
6th Floor GreenPark Corner
Cnr West Road South and
Lower Road
Morningside 2196
Johannesburg, South Africa
+27-100-072-668

NBA G League
Media Relations:
Joanna Shapiro
(jshapiro@nba.com)
Mike Perrelli
(mperrelli@nba.com)

Agua Caliente Clippers of Ontario (L.A. Clippers)
909) 409-9090
Arena: Citizens Business Bank Arena

Austin Spurs (San Antonio)
13581 Pond Springs Road, Suite 108
Austin, TX 78729
(512) 236-8333
Arena: H-E-B Center at Cedar Park
Media Relations Contact: Perri Traviillon
(ptraviillon@attcenter.com)

Canton Charge (Cleveland)
1101 Market Avenue North
Canton, OH 44702
(866) 444-1944
Arena: Canton Memorial Civic Center
Media Relations Contact: Sean Wyyatt
(swyatt@cantoncharge.com)

Delaware 87ers (Philadelphia)
300 Martin Luther King Boulevard,
Suite 200
Wilmington, DE 19801
(302) 504-7567
Arena: Bob Carpenter Center
Media Relations Contact: Amanda Janczak
(amandajanczak@sevens.com)

Erie BayHawks (Atlanta)
110 East Eighth Street
Erie, PA 16501
(814) 790-5600
Arena: Erie Insurance Arena
Media Relations Contact: Billy Hartman
(billyhartman@nbaerie.com)

Fort Wayne Mad Ants (Indiana)
1910 St. Joe Center Road, Suite 61
Fort Wayne, IN 46825
(260) 469-4667
Arena: Allen County War Memorial Coliseum
Media Relations Contact: Ryan Stevens
(rstevens@twaynemadants.com)

India
Tower 1, 10th Floor
Indiabulls Finance Center
Senapati Bapat Marg
Mumbai
Maharashtra 400013
+91-22-6124-6100

LATIN AMERICA

Brazil
Av Borges de Medeiros, 633
Sala 301 - Leblon
Rio de Janeiro, RJ, Brazil
22430-041
+55-21-3206-6400

Mexico
Av. Prolongacion Paseo de la
Reforma 1236, Planta baja
Col. Desarrollo Santa Fe,
CP. 05348
Del. Cuajimalpa de Morelos
Ciudad de Mexico Mexico
01210

Canada
50 Bay Street
Suite 1402
Toronto, Ontario
Canada M5J 3A5
(416) 682-2000

Grand Rapids Drive (Detroit)
40 Monroe Center NW, Suite 11
Grand Rapids MI 49503
(844) 473-7483
Arena: DeltaPlex Arena
Media Relations Contact: Sarah Parfet
Jbara (spj@nbggrandrapids.com)

Greensboro Swarm (Charlotte)
2411 West Gate City Boulevard
Greensboro, NC 27403
(336) 907-3600
Arena: Fieldhouse at the Greensboro
Coliseum Complex

Iowa Wolves (Minnesota)
2411 West Gate City Boulevard
Des Moines, IA 50309
(515) 564-8550
Arena: Wells Fargo Arena
Media Relations Contact: Seth Nutting
(seth.nutting@iawolves.com)

Lakeland Magic (Orlando)
701 West Lime Street
Lakeland, FL 33815
(863) 825-3258
Arena: RP Funding Center
Media Relations Contact: Ashley Foss
(afoss@lakelandmagic.com)

Long Island Nets (Brooklyn)
168 39th Street, Eighth Floor
Brooklyn, NY 11232
(718) 215-2299
Arena: NYCB Live's Nassau Coliseum
Media Relations Contact: Megan Walsh
(mwalsh@brooklynnets.com)

Maine Red Claws (Boston)
550 Forest Avenue
Portland, ME 04012
(207) 210-6655
Arena: Portland Exposition Building
Media Relations Contact: Evans Boston
(eboston@maineredclaws.com)

Memphis Grizzlies (Memphis)
191 Beale Street
Memphis, TN 38103
(901) 205-1234
Arena: The Landers Center
Media Relations Contact: Geoffrey Langham
(glangham@grizzlies.com)

Northern Arizona Suns (Phoenix)
3201 North Main Street
Prescott Valley, AZ 86314
(928) 772-7867
Arena: Prescott Valley Event Center
Media Relations Contact: Jake Withe
(jwithe@nazsuns.com)

ASIA/PACIFIC

Hong Kong
Room 3101
Lee Gardens One
33 Hysan Avenue
Causeway Bay, Hong Kong
+852-2843-9600

Taiwan
Suite 1303, No. 88,
Section 2
Chung Hsiao East Road
Taipei, Taiwan ROC 100
+886-2-2397-8000

Philippines
Unit 1701, World Plaza
Building
5th Avenue corner 30th
Street Bonifacio Global City
Taguig, 1634 Philippines
Jandric Lim, Communi-
cations
+63 (917) 791-9457

China-Beijing
19th Floor, Office Tower 2,
China Central Place
No. 79 Jianguo Road
Chaoyang District
Beijing, China 100025
+86-10-5200-8200

Oklahoma City Blue (Oklahoma City)
208 Thunder Drive
Oklahoma City, OK 73102
(405) 208-4800
Arena: Cox Convention Center
Media Relations Contact: Laila Wani
(lwani@okctThunder.com)

Raptors 905 (Toronto)
5600 Rose Cherry Place
Mississauga, ON L4Z4B6
(416) 815-5600
Arena: Hershey Centre
Media Relations Contact: Stefano
Toniutti
(Stefano.toniutti@mlse.com)

Reno Bighorns (Sacramento)
50 West Liberty Street, Suite 201
Reno, NV 89501
(775) 853-8200
Arena: Reno Event Center
Media Relations Contact: Kyle Jones
(kjones@renobighorns.com)

Rio Grande Valley Vipers (Houston)
4500 North 10th Street, Suite 315
McAllen, TX 78504
(956) 972-1144
Arena: State Farm Arena
Media Relations Contact: Anwar
Chagollan
(anwar@rgvc.com)

Salt Lake City Stars (Utah)
301 West South Temple
Salt Lake City, UT 84101
(801) 325-2500
Arena: Lifetime Activities Center -
Bruin Arena
Media Relations: Gina Calvert
(gina.calvert@slcstars.com)

Santa Cruz Warriors (Golden State)
903 Pacific Avenue, Suite 101
Santa Cruz, CA 95060
(831) 731-4396
Arena: Kaiser Permanente Arena
Media Relations Contact: Massimo
Degaudenzi
(massimo@santacruzbasketball.com)

Sioux Falls Skyforce (Miami)
2131 South Minnesota Avenue
Sioux Falls, SD 57105
(605) 332-9605
Arena: Sanford Pentagon
Media Relations Contact: Matt Dykstra
(mdykstra@skyforceonline.com)

China-Shanghai
Unit 2703-2708, 27F, Tower
2 Plaza 66
1366 Nanjing West Road
Jing An District
Shanghai, China 200040
+86-21-6137-2200



South Bay Lakers (L.A. Lakers)
2275 E. Mariposa Avenue
El Segundo, CA 90245
(310) 426-6000
Arena: Toyota Sports Center
Media Relations Contact: Noah Ca-
marena (ncanarena@sb-lakers.com)

Texas Legends (Dallas)
2601 Avenue of the Stars, Suite 300
Frisco, TX 75034
(214) 469-0822
Arena: Dr. Pepper Arena
Media Relations Contact: Britney
Wynn
(bvwynn@texlegends.com)

Westchester Knicks (New York)
198 Central Avenue
White Plains, NY 10606
(914) 559-6888
Arena: Westchester County Center
Media Relations Contact: Katie Hatch
(Katie.hatch@msg.com)

Windy City Bulls (Chicago)
5333 Prairie Stone Parkway
Hoffman Estates, IL 60192
(847) 396-1070
Arena: Sears Centre Arena
Media Relations Contact: Shannon
Jones
(sjones@bulls.com)

Wisconsin Herd (Milwaukee)
549 High Avenue
Oshkosh, WI 54901
(920) 233-3714
Arena: Oshkosh Arena
Media Relations Contact: Mallory
Steinberg (msteinberg@wisconsin-
herd.com)



2016-17 Final NBA Standings

Atlantic Division						
Team	W	L	Pct	GB	Home	Road
Boston	53	29	.646	-	30-11	23-18
Toronto	51	31	.622	2	28-13	23-18
New York	31	51	.378	22	19-22	12-29
Philadelphia	28	54	.341	25	17-24	11-30
Brooklyn	20	62	.244	33	13-28	7-34

Central Division						
Team	W	L	Pct	GB	Home	Road
Cleveland	51	31	.622	-	31-10	20-21
Milwaukee	42	40	.512	9	23-18	19-22
Indiana	42	40	.512	9	29-12	13-28
Chicago	41	41	.500	10	25-16	16-25
Detroit	37	45	.451	14	24-17	13-28

Southeast Division						
Team	W	L	Pct	GB	Home	Road
Washington	49	33	.598	-	30-11	19-22
Atlanta	43	39	.524	6	23-18	20-21
Miami	41	41	.500	8	23-18	18-23
Charlotte	36	46	.439	13	22-19	14-27
Orlando	29	53	.354	20	16-25	13-28

Southwest Division						
Team	W	L	Pct	GB	Home	Road
San Antonio	61	21	.744	-	31-10	30-11
Houston	55	27	.671	6	30-11	25-16
Memphis	43	39	.524	18	24-17	19-22
New Orleans	34	48	.415	27	21-20	13-28
Dallas	33	49	.402	28	21-20	12-29

Northwest Division						
Team	W	L	Pct	GB	Home	Road
Utah	51	31	.622	-	29-12	22-19
Oklahoma City	47	35	.573	4	28-13	19-22
Portland	41	41	.500	10	25-16	16-25
Denver	40	42	.488	11	22-19	18-23
Minnesota	31	51	.378	20	20-21	11-30

Pacific Division						
Team	W	L	Pct	GB	Home	Road
Golden State	67	15	.817	-	36-5	31-10
L.A. Clippers	51	31	.622	16	29-12	22-19
Sacramento	32	50	.390	35	17-24	15-26
L.A. Lakers	26	56	.317	41	17-24	9-32
Phoenix	24	58	.293	43	15-26	9-32

NBA Officials

Adams, Bennie.....	47	Goldenberg, Jason	35	Stafford, Derrick.....	9
Ayotte, Mark.....	56	Guthrie, David	16	Sterling, Jonathan.....	17
Barnaky, Brent	36	Holtkamp, Lauren	7	Taylor, Ben	46
Blair, Curtis.....	74	Kennedy, Bill	55	Taylor, Dedric	21
Boland, Matt	18	Kirkland, Courtney.....	61	Tiven, Josh	58
Brothers, Tony.....	25	Kogut, Marat	32	Twardoski, Scott	52
Brown, Tony.....	6	Lane, Karl	77	Van Dyne, Justin.....	64
Buchert, Nick	3	Lewis, Eric	42	Wall, Scott	31
Callahan, Mike.....	24	Lindsay, Mark.....	29	Washington, CJ	12
Capers, James	19	Maddox, Tre.....	73	Washington, Tom	49
Collins, Derrick.....	11	Malloy, Ed	14	Williams, James	60
Corbin, Sean.....	33	Mauer, Ken	41	Wood, Leon.....	40
Cutler, Kevin.....	34	McCutchen, Monty.....	13	Workman, Haywoode	66
Dalen, Eric.....	37	Mott, Rodney	71	Wright, Sean.....	4
Davis, Marc.....	8	Nansel, Brett	44	Zarba, Zach	15
Ervin, Mitchell.....	27	Orr, J.T.....	72	Zielinski, Gary.....	59
Fitzgerald, Kane.....	5	Petratis, Gediminas	50		
Ford, Tyler	39	Phillips, Jason	23	Acosta, Ray.....	54
Forte, Brian	45	Richardson, Derek.....	63	Adair, Brandon	67
Foster, Scott.....	48	Richardson, Leroy	20	DeRosa, JB	62
Fraher, Pat	26	Scott, Kevin.....	28	Myers, Matt	43
Garretson, Ron	10	Smith, Aaron.....	51	Ransom, Phenizee.....	70
Goble, Jacyn	68	Smith, Michael.....	38	Richardson, Randy	53
Goble, John.....	30	Spooner, Bill	22	Voyard-Tadal, Vladimir	76

2017 NBA Playoffs

NBA

Eastern Conference Quarterfinals		Western Conference Quarterfinals	
Boston vs. Chicago (Boston won 4-2)		Golden State vs. Portland (Golden State won 4-0)	
Sunday, Apr. 16	CHI 106 at BOS 102	Sunday, Apr. 16	POR 109 at GSW 121
Tuesday, Apr. 18	CHI 111 at BOS 97	Wednesday, Apr. 19	POR 81 at GSW 110
Friday, Apr. 21	BOS 104 at CHI 87	Saturday, Apr. 22	GSW 119 at POR 113
Sunday, Apr. 23	BOS 104 at CHI 95	Monday, Apr. 24	GSW 128 at POR 103
Wednesday, Apr. 26	CHI 97 at BOS 108		
Friday, Apr. 28	BOS 105 at CHI 83		
Cleveland vs. Indiana (Cleveland won 4-0)		San Antonio vs. Memphis (San Antonio won 4-2)	
Saturday, Apr. 15	IND 108 at CLE 109	Saturday, Apr. 15	MEM 82 at SAS 111
Monday, Apr. 17	IND 111 at CLE 117	Monday, Apr. 17	MEM 82 at SAS 96
Thursday, Apr. 20	CLE 119 at IND 114	Thursday, Apr. 20	SAS 94 at MEM 105
Sunday, Apr. 23	CLE 106 at IND 102	Saturday, Apr. 22	SAS 108 at MEM 110 (OT)
		Tuesday, Apr. 25	MEM 103 at SAS 116
		Thursday, Apr. 27	SAS 103 at MEM 96
Toronto vs. Milwaukee (Toronto won 4-2)		Houston vs. Oklahoma City (Houston won 4-1)	
Saturday, Apr. 15	MIL 97 at TOR 83	Sunday, Apr. 16	OCT 87 at HOU 118
Tuesday, Apr. 18	MIL 100 at TOR 106	Wednesday, Apr. 19	OCT 111 at HOU 115
Thursday, Apr. 20	TOR 77 at MIL 104	Friday, Apr. 21	HOU 113 at OCT 115
Saturday, Apr. 22	TOR 87 at MIL 76	Sunday, Apr. 23	HOU 113 at OCT 109
Monday, Apr. 24	MIL 93 at TOR 118	Tuesday, Apr. 25	OCT 99 at HOU 105
Thursday, Apr. 27	TOR 92 at MIL 89		
Washington vs. Atlanta (Washington won 4-2)		L.A. Clippers vs. Utah (Utah won 4-3)	
Sunday, Apr. 16	ATL 107 at WAS 114	Saturday, Apr. 15	UTA 97 at LAC 95
Wednesday, Apr. 19	ATL 101 at WAS 109	Tuesday, Apr. 18	UTA 91 at LAC 99
Saturday, Apr. 22	WAS 98 at ATL 116	Friday, Apr. 21	LAC 111 at UTA 106
Monday, Apr. 24	WAS 101 at ATL 111	Sunday, Apr. 23	LAC 98 at UTA 105
Wednesday, Apr. 26	ATL 99 at WAS 103	Tuesday, Apr. 25	UTA 96 at LAC 92
Friday, Apr. 28	WAS 115 at ATL 99	Friday, Apr. 28	LAC 98 at UTA 93
		Sunday, Apr. 30	UTA 104 at LAC 91
Eastern Conference Semifinals		Western Conference Semifinals	
Boston vs. Washington (Boston won 4-3)		Golden State vs. Utah (Golden State won 4-0)	
Sunday, Apr. 30	WAS 111 at BOS 123	Tuesday, May 2	UTA 94 at GSW 106
Tuesday, May 2	WAS 119 at BOS 129 (OT)	Thursday, May 4	UTA 104 at GSW 115
Thursday, May 4	BOS 89 at WAS 116	Saturday, May 6	GSW 102 at UTA 91
Sunday, May 7	BOS 102 at WAS 121	Monday, May 8	GSW 121 at UTA 95
Wednesday, May 10	WAS 101 at BOS 123		
Friday, May 12	BOS 91 at WAS 92		
Monday, May 15	WAS 105 at BOS 115		
Cleveland vs. Toronto (Cleveland won 4-0)		San Antonio vs. Houston (San Antonio won 4-2)	
Monday, May 1	TOR 105 at CLE 116	Monday, May 1	HOU 126 at SAS 99
Wednesday, May 3	TOR 103 at CLE 125	Wednesday, May 3	HOU 96 at SAS 121
Friday, May 5	CLE 115 at TOR 94	Friday, May 5	SAS 103 at HOU 92
Sunday, May 7	CLE 109 at TOR 102	Sunday, May 7	SAS 104 at HOU 125
		Tuesday, May 9	HOU 107 at SAS 110 (OT)
		Thursday, May 11	SAS 114 at HOU 75
Eastern Conference Finals		Western Conference Finals	
Boston vs. Cleveland (Cleveland won 4-1)		Golden State vs. San Antonio (Golden State won 4-0)	
Wednesday, May 17	CLE 117 at BOS 104	Sunday, May 14	SAS 111 at GSW 113
Friday, May 19	CLE 130 at BOS 86	Tuesday, May 16	SAS 100 at GSW 136
Sunday, May 21	BOS 111 at CLE 108	Saturday, May 20	GSW 120 at SAS 108
Tuesday, May 23	BOS 99 at CLE 112	Monday, May 22	GSW 129 at SAS 115
Thursday, May 25	CLE 135 at BOS 102		
NBA Finals			
Golden State vs. Cleveland (Golden State won 4-1)			
Thursday, Jun. 1	CLE 91 at GSW 113		
Sunday, Jun. 4	CLE 113 at GSW 132		
Wednesday, Jun. 7	GSW 118 at CLE 113		
Friday, Jun. 9	GSW 116 at CLE 137		
Monday, Jun. 12	CLE 120 at GSW 129		

2016-17 Award Winners

NBA

NBA Most Valuable Player	Russell Westbrook, Oklahoma City Thunder
NBA Coach of the Year	Mike D'Antoni, Houston Rockets
NBA Rookie of the Year	Malcolm Brogdon, Milwaukee Bucks
NBA Most Improved Player	Giannis Antetokounmpo, Milwaukee Bucks
NBA Executive of the Year	Bob Myers, Golden State Warriors
NBA J. Walter Kennedy Citizenship Award	LeBron James, Cleveland Cavaliers
NBA Sportsmanship Award	Kemba Walker, Charlotte Hornets
NBA Defensive Player of the Year	Draymond Green, Golden State Warriors
NBA Sixth Man Award	Eric Gordon, Houston Rockets
NBA Twyman/Stokes Teammate of the Year	Dirk Nowitzki, Dallas Mavericks
NBA Cares Community Assist Award	Isaiah Thomas, Boston Celtics
Sager Strong Award	Monty Williams, San Antonio Spurs
Lifetime Achievement Award	Bill Russell
Bill Russell NBA Finals MVP	Kevin Durant, Golden State Warriors
NBA All-Star MVP	Anthony Davis, New Orleans Pelicans

All-NBA Teams		
First Team	Second Team	Third Team
F LeBron James.....Cleveland Cavaliers	Giannis Antetokounmpo..Milwaukee Bucks	Draymond Green..... Golden State Warriors
F Kawhi LeonardSan Antonio Spurs	Kevin Durant.... Golden State Warriors	Jimmy Butler Chicago Bulls
C Anthony Davis...New Orleans Pelicans	Rudy Gobert..... Utah Jazz	DeAndre Jordan..... Los Angeles Clippers
G James Harden..... Houston Rockets	Stephen Curry .. Golden State Warriors	John Wall..... Washington Wizards
G Russell Westbrook..Oklahoma City Thunder	Isaiah Thomas..... Boston Celtics	DeMar DeRozan Toronto Raptors

NBA All-Defensive Teams		
First Team	Second Team	
F Draymond Green..... Golden State Warriors	Andre Roberson.....Oklahoma City Thunder	
F Kawhi Leonard..... San Antonio Spurs	Giannis Antetokounmpo..... Milwaukee Bucks	
C Rudy Gobert..... Utah Jazz	Anthony Davis..... New Orleans Pelicans	
G Chris Paul..... Los Angeles Clippers	Tony Allen..... Memphis Grizzlies	
G Patrick Beverley.....Houston Rockets	Danny Green..... San Antonio Spurs	

First Team	Second Team
Malcolm Brogdon..... Milwaukee Bucks	Jamal Murray..... Denver Nuggets
Dario Saric..... Philadelphia 76ers	Jaylen Brown..... Boston Celtics
Joel Embiid..... Philadelphia 76ers	Marquese Chriss..... Phoenix Suns
Buddy Hield..... Sacramento Kings	Brandon Ingram..... Los Angeles Lakers
Willy Hernangomez New York Knicks	Yogi Ferrell..... Dallas Mavericks

	Coaches of the Month	Players of the Month	Rookies of the Month
Oct./Nov.	Tyronn Lue, Cleveland (E) Steve Kerr, Golden State (W)	LeBron James, Cleveland (E) Russell Westbrook, Oklahoma City (W)	Joel Embiid, Philadelphia (E) Jamal Murray, Denver (W)
December	Dwane Casey, Toronto (E) Mike D'Antoni, Houston (W)	John Wall, Washington (E) James Harden, Houston (W)	Joel Embiid, Philadelphia (E) Buddy Hield, New Orleans (W)
January	Scott Brooks, Washington (E) Steve Kerr, Golden State (W)	Isaiah Thomas, Boston (E) Curry/Durant, Golden State (W)	Joel Embiid, Philadelphia (E) Marquese Chriss, Phoenix (W)
February	Erik Spoelstra, Miami (E) Gregg Popovich, San Antonio (W)	LeBron James, Cleveland (E) Russell Westbrook, Oklahoma City (W)	Dario Saric, Philadelphia (E) Yogi Ferrell, Dallas (W)
March	Jason Kidd, Milwaukee (E) Terry Stotts, Portland (W)	Giannis Antetokounmpo, Milwaukee (E) Damian Lillard, Portland (W)	Dario Saric, Philadelphia (E) Buddy Hield, Sacramento (W)
April	Nate McMillan, Indiana (E) Doc Rivers, L.A. Clippers (W)	Paul George, Indiana (E) Chris Paul, L.A. Clippers (W)	Willy Hernangomez, New York (E) Tyler Ulis, Phoenix (W)

2016-17 NBA Individual Leaders

Points Per Game

	G	FG	FT	Pts	Avg
1. Westbrook, OCT	81	824	710	2558	31.6
2. Harden, HOU	81	674	746	2356	29.1
3. Thomas, BOS	76	682	590	2199	28.9
4. Davis, NOP	75	770	519	2099	28.0
5. DeRozan, TOR	74	721	545	2020	27.3
6. Lillard, POR	75	661	488	2024	27.0
7. Cousins, SAC/NOP	72	647	517	1942	27.0
8. James, CLE	74	736	358	1954	26.4
9. Leonard, SAS	74	636	469	1888	25.5
10. Curry, GSW	79	675	325	1999	25.3

Field Goal Percentage

	FG	FGA	Pct.
1. Jordan, LAC	412	577	.714
2. Gobert, UTA	413	625	.661
3. Capela, HOU	362	563	.643
4. Howard, ATL	388	613	.633
5. Gortat, WAS	390	674	.579
6. Jokic, DEN	494	854	.578
7. Adams, OCT	374	655	.571
8. Whiteside, MIA	542	973	.557
9. Valanciunas, TOR	391	702	.557
10. James, CLE	736	1344	.548

Three-Point Field Goal Percentage

	3FG	3GA	Pct.
1. Korver, ATL/CLE	162	359	.451
2. Crabbe, POR	134	302	.444
3. Ingles, UTA	123	279	.441
4. Porter, WAS	148	341	.434
5. Redick, LAC	201	468	.429
6. Curry, DAL	137	322	.425
7. McCollum, POR	185	439	.421
8. Harris, DEN	107	255	.420
9. Babbitt, Mia	87	210	.414
10. Thompson, GSW	268	647	.414

Free Throw Percentage

	FT	FTA	Pct.
1. McCollum, POR	268	294	.912
2. Thomas, BOS	590	649	.909
3. Irving, CLE	297	328	.905
4. Gallinari, DEN	349	387	.902
5. George, IND	336	374	.898
6. Curry, GSW	325	362	.898
7. Lillard, POR	488	545	.895
8. Bogdanovic, BRO/WAS	217	243	.893
9. Belinelli, CHH	150	168	.893
10. Paul, LAC	232	260	.892

Rebounds Per Game

	G	Off	Def	Tot	Avg
1. Whiteside, MIA	77	293	795	1088	14.1
2. Drummond, DET	81	345	770	1115	13.8
3. Jordan, LAC	81	298	816	1114	13.8
4. Gobert, UTA	81	314	721	1035	12.8
5. Howard, ATL	74	296	644	940	12.7
6. Towns, MIN	82	296	711	1007	12.3
7. Davis, NOP	75	172	712	884	11.8
8. Love, CLE	60	148	518	666	11.1
9. Cousins, SAC/NOP	72	152	642	794	11.0
10. Westbrook, OCT	81	137	727	864	10.7

Assists Per Game

	G	Ast	Avg
1. Harden, HOU	81	907	11.2
2. Wall, WAS	78	831	10.7
3. Westbrook, OCT	81	840	10.4
4. Paul, LAC	61	563	9.2
5. Rubio, MIN	75	682	9.1
6. James, CLE	74	646	8.7
7. Teague, IND	82	639	7.8
8. Holiday, NOP	67	488	7.3
9. Green, GSW	76	533	7.0
10. Lowry, TOR	60	417	7.0

Steals Per Game

	G	Stl	Avg
1. Green, GSW	76	154	2.03
2. Wall, WAS	78	157	2.01
3. Paul, LAC	61	119	1.95
4. Covington, PHI	67	127	1.90
5. Butler, CHI	76	143	1.88
6. Ariza, HOU	80	147	1.84
7. Curry, GSW	79	142	1.80
8. Leonard, SAS	74	133	1.80
9. Rubio, MIN	75	128	1.71
10. McConnell, PHI	81	134	1.65

Blocks Per Game

	G	Blk	Avg
1. Gobert, UTA	81	214	2.64
2. Davis, NOP	75	167	2.23
3. Turner, IND	81	173	2.14
4. Whiteside, MIA	77	162	2.10
5. Porzingis, NYK	66	129	1.95
6. Antetokounmpo, MIL	80	151	1.89
7. Jordan, LAC	81	134	1.65
8. Lopez, BRO	75	124	1.65
9. Durant, GSW	62	99	1.60
10. Ibaka, ORL/TOR	79	124	1.57

2017 NBA Draft Results

First Round

- Markelle Fultz (Washington), Philadelphia
- Lonzo Ball (California, Los Angeles), L.A. Lakers
- Jayson Tatum (Duke), Boston
- Josh Jackson (Kansas), Phoenix
- De'Aaron Fox (Kentucky), Sacramento
- Jonathan Isaac (Florida State), Orlando
- Lauri Markkanen (Arizona), Minnesota
- Frank Ntilikina (SIG Strasbourg (France)), New York**
- Dennis Smith Jr. (North Carolina State), Dallas
- Zach Collins (Gonzaga), Sacramento
- Malik Monk (Kentucky), Charlotte
- Luke Kennard (Duke), Detroit
- Donovan Mitchell (Louisville), Denver
- Bam Adebayo (Kentucky), Miami
- Justin Jackson (North Carolina), Portland
- Justin Patton (Creighton), Chicago
- D. J. Wilson (Michigan), Milwaukee
- T. J. Leaf (California, Los Angeles), Indiana
- John Collins (Wake Forest), Atlanta
- Harry Giles (Duke), Portland
- Terrance Ferguson (Adelaide 36ers (Australia)), Oklahoma City
- Jarrett Allen (Texas), Brooklyn
- OG Anunoby (Indiana), Toronto
- Tyler Lydon (Syracuse), Utah
- Anžejs Pasečniks (Herbalife Gran Canaria (Spain)), Orlando
- Caleb Swanigan (Purdue), Portland
- Kyle Kuzma (Utah), Brooklyn
- Tony Bradley (North Carolina), L.A. Lakers
- Derrick White (Colorado), San Antonio
- Josh Hart (Villanova), Utah

Second Round

- Frank Jackson (Duke), Charlotte
- Davon Reed (Miami), Phoenix
- Wesley Iwundu (Kansas State), Orlando
- Frank Mason III (Kansas), Sacramento
- Ivan Rabb (California), Orlando
- Jonah Bolden (FMP Beograd (Serbia)), Philadelphia
- Semi Ojeleye (Southern Methodist), Boston
- Jordan Bell (Oregon), Chicago
- Jawun Evans (Oklahoma State), Philadelphia
- Dwayne Bacon (Florida State), New Orleans
- Tyler Dorsey (Oregon), Atlanta
- Thomas Bryant (Indiana), Utah
- Isaiah Hartenstein (Žalgiris Kaunas (Lithuania)), Houston
- Damyean Dotson (Houston), New York**
- Dillon Brooks (Oregon), Houston
- Sterling Brown (Southern Methodist), Philadelphia
- Ike Anigbogu (California, Los Angeles), Indiana
- Sindarius Thornwell (South Carolina), Milwaukee
- Vlatko Čančar (Mega Leks (Serbia)), Denver
- Mathias Lessort (Nanterre 92 (France)), Philadelphia
- Monte Morris (Iowa State), Denver
- Edmond Sumner (Xavier), New Orleans
- Kadeem Allen (Arizona), Boston
- Alec Peters (Valparaiso), Phoenix
- Nigel Williams-Goss (Gonzaga), Utah
- Jabari Bird (California), Boston
- Aleksandar Vezenkov (FC Barcelona Lassa (Spain)), Brooklyn
- Ognjen Jaramaz (Mega Leks (Serbia)), New York**
- Jaron Blossomgame (Clemson), San Antonio
- Alpha Kaba (Mega Leks (Serbia)), Atlanta



Nathaniel S. Butler, NBAE/Getty Images

Atlanta Hawks

101 Marietta Street
Suite 1900
Atlanta, GA 30303
(404) 878-3800



General Manager and Head of Basketball Operations..... Travis Schlenk
Head Coach..... Mike Budenholzer
Assistant Coaches Darvin Ham, Taylor Jenkins, Chris Jent, Charles Lee, Patrick St. Andrews, Ben Sullivan
Head Athletic Trainer..... Scottie Parker
Senior Vice President of Public Relations Garin Narain Home Court..... Philips Arena (18,047)
Radio..... Steve Holman (WZGC 92.9 FM)
Television Bob Rathbun, Dominique Wilkins, Andre Aldridge, Olivia Harlan (Fox Sports Southeast)

Overall Record.....174-193
Home Record.....98-67
MSG IV Record.....67-40
Road Record.....63-107
Philips Arena Record.....14-19
Neutral Record.....13-19

Knicks High Points.....45, Carmelo Anthony, Jan. 29, 2017****
Hawks High Points.....52, Dominique Wilkins, Dec. 7, 1991**

Knicks Team High Points.....142, Dec. 12, 1967**
Hawks Team High Points.....155, Jan. 24, 1960

Overall Streak.....Lost 3
Home Streak.....Lost 1
Road Streak.....Lost 2

LAST 10 SEASONS (19-16)

BLUE INDICATES WIN

2007-08			2012-13		
Feb. 29	at ATL	93-99	Jan. 27	vs. ATL	106-104
Mar. 16	vs. ATL	98-109	Apr. 3	at ATL	95-82
Mar. 30	at ATL	109-114	Apr. 17	vs. ATL	98-92
Apr. 11	vs. ATL	104-116	2013-14		
2008-09			Nov. 13	at ATL	95-91
Dec. 5	at ATL	95-98	Nov. 16	vs. ATL	90-110
Jan. 28	vs. ATL	112-104	Dec. 14	vs. ATL	111-106
Mar. 4	vs. ATL	109-105	Feb. 22	at ATL	98-107
2009-10			2014-15		
Nov. 11	vs. ATL	101-104	Nov. 8	at ATL	96-103
Dec. 4	at ATL	114-107	Nov. 10	vs. ATL	85-91
Jan. 1	at ATL	112-108	Apr. 13	at ATL	112-108
Mar. 8	vs. ATL	99-98	2015-16		
2010-11			Oct. 29	vs. ATL	101-112
Nov. 27	vs. ATL	90-99	Dec. 26	at ATL	98-117
Jan. 28	at ATL	102-111	Jan. 3	vs. ATL	111-97
Feb. 16	vs. ATL	102-90	Jan. 5	at ATL	107-101
Mar. 6	at ATL	92-79	2016-17		
2011-12			Nov. 20	vs. ATL	104-94
Feb. 22	vs. ATL	99-82	Dec. 28	at ATL	98-102*
Mar. 30	at ATL	90-100	Jan. 16	vs. ATL	107-108
Apr. 22	at ATL	113-112	Jan. 29	at ATL	139-142****

2017-18 SCHEDULE

Friday Nov. 24at Atlanta7:30 p.m.
Sunday Dec. 10vs. Atlanta7:30 p.m.
Sunday Feb. 4vs. Atlantanoon

2016-17 Hawks vs. Knicks

Player	G	GS	Min	FG	FGA	Pct	3P	3PA	Pct	FT	FTA	Pct	OR	DR	Reb	Ast	PF	Dq	Stl	TO	Blk	Pts	Avg
Millisap	4	4	177	30	84	.357	7	23	.304	18	27	.667	13	27	40	24	14	0	7	6	7	85	21.3
Schroder	4	4	149	33	70	.471	3	12	.250	10	16	.625	2	7	9	26	5	0	2	13	0	79	19.8
Howard	3	3	106	20	31	.645	0	0	---	13	25	.520	19	33	52	4	14	1	1	4	5	53	17.7
Ilyasova (Tot)	1	1	30	5	16	.313	1	8	.125	5	6	.833	2	2	4	5	1	0	0	3	0	16	16.0
Bazemore	4	4	151	22	51	.431	7	20	.350	12	12	1.000	3	17	20	14	10	0	2	6	0	63	15.8
Korver	2	1	63	11	22	.500	5	9	.556	3	3	1.000	0	9	9	2	1	0	2	1	0	30	15.0
Hardaway	4	2	128	19	51	.373	4	21	.190	9	12	.750	2	10	12	14	8	0	2	3	0	51	12.8
Sefolosa	2	2	53	4	11	.364	2	6	.333	4	4	1.000	1	9	10	1	6	0	4	4	0	14	7.0
Delaney	4	0	72	6	18	.333	3	4	.250	7	8	.875	0	7	7	8	5	0	5	7	0	20	5.0
Humphries	4	0	51	5	15	.333	3	4	.750	7	10	.700	7	9	16	1	4	0	3	2	0	20	5.0
Dunleavy (Tot)	4	0	78	8	17	.471	3	9	.333	0	0	---	0	12	12	4	1	0	4	1	1	19	4.8
Dunleavy (ATL)	2	0	41	5	11	.455	2	5	.400	0	0	---	0	6	6	1	0	0	1	1	1	12	6.0
Scott	1	0	10	1	5	.200	1	2	.500	0	0	---	1	1	2	1	0	0	0	0	0	3	3.0
Muscala	3	0	54	3	12	.250	0	3	.000	2	2	1.000	5	10	15	2	3	0	1	3	0	8	2.7
Prince	3	0	29	4	11	.364	0	2	.000	0	0	---	3	2	5	0	3	0	0	0	1	8	2.7
Hawks	4	4	1085	163	392	.416	35	111	.315	85	119	.714	56	147	203	98	73	1	30	52	14	446	111.5
Knicks	4	4	1085	170	394	.431	43	131	.328	65	86	.756	55	166	221	94	107	4	33	65	22	448	112.0

2016-17 Knicks vs. Hawks

Player	G	GS	Min	FG	FGA	Pct	3P	3PA	Pct	FT	FTA	Pct	OR	DR	Reb	Ast	PF	Dq	Stl	TO	Blk	Pts	Avg
Anthony	4	4	133	44	83	.530	10	23	.435	18	23	.783	5	20	25	10	16	1	3	12	1	116	29.0
Porzingis	3	3	103	21	46	.457	5	16	.313	11	16	.688	6	18	24	2	14	1	1	7	6	58	19.3
Rose	3	3	104	22	58	.379	0	4	.000	14	17	.824	4	10	14	22	7	0	1	12	1	58	19.3
Lee	3	2	111	15	36	.417	6	15	.400	2	2	1.000	3	13	16	8	8	0	4	4	1	38	12.7
Holiday	4	0	113	17	45	.378	9	28	.321	3	4	.750	3	15	18	6	4	0	4	5	1	46	11.5
Baker	2	1	38	7	13	.538	6	10	.600	0	0	---	1	3	4	3	4	0	2	2	0	20	10.0
Noah	3	3	113	9	16	.563	0	0	---	9	11	.818	20	27	47	11	14	1	6	3	5	27	9.0
Jennings	4	1	129	9	30	.300	5	18	.278	4	6	.667	0	14	14	18	11	0	6	5	1	27	6.8
Kuzminkas	4	1	82	11	24	.458	2	13	.154	3	4	.750	1	9	10	8	5	0	3	3	1	27	6.8
O'Quinn	4	1	72	11	29	.379	0	0	---	0	0	---	8	24	32	3	14	1	2	5	5	22	5.5
Randle (Tot)	1	0	3	1	1	1.000	1	1	1.000	0	0	---	0	0	0	0	0	0	0	1	0	3	3.0
Hernangomez	3	0	42	3	6	.500	0	0	---	1	3	.333	3	7	10	2	6	0	0	4	0	7	2.3
Vujacic	1	1	27	1	7	.143	0	3	.000	0	0	---	1	4	5	1	1	0	1	0	0	2	2.0
Plumlee	1	0	5	0	0	---	0	0	---	0	0	---	0	1	1	0	1	0	0	0	0	0	0.0
Thomas	1	0	12	0	1	.000	0	1	.000	0	0	---	0	1	1	0	2	0	0	0	0	0	0.0
Knicks	4	4	1085	170	394	.431	43	131	.328	65	86	.756	55	166	221	94	107	4	33	65	22	448	112.0
Hawks	4	4	1085	163	392	.416	35	111	.315	85	119	.714	56	147	203	98	73	1	30	52	14	446	111.5

Boston Celtics

226 Causeway Street
Boston, MA 02114
(617) 854-8000



LAST 10 SEASONS (12-28)

BLUE INDICATES WIN

2007-08			2012-13		
Nov. 29	at BOS	59-104	Jan. 7	vs. BOS	96-102
Jan. 21	vs. BOS	93-109	Jan. 24	at BOS	89-86
Feb. 13	at BOS	103-111	Mar. 26	at BOS	100-85
Apr. 14	vs. BOS	93-99	Mar. 31	vs. BOS	108-89
2008-09			2013-14		
Nov. 18	at BOS	101-110	Dec. 8	vs. BOS	73-114
Dec. 21	at BOS	105-124	Dec. 13	at BOS	86-90
Jan. 4	vs. BOS	100-88	Jan. 28	vs. BOS	114-88
Feb. 6	vs. BOS	100-110	Mar. 12	at BOS	116-92
2009-10			2014-15		
Nov. 22	vs. BOS	105-107	Dec. 12	at BOS	101-95
Feb. 23	at BOS	106-110	Feb. 3	vs. BOS	97-108
Mar. 17	vs. BOS	97-109	Feb. 25	at BOS	94-115
Apr. 6	at BOS	104-101	Mar. 27	vs. BOS	92-96
2010-11			2015-16		
Oct. 29	at BOS	101-105	Dec. 27	at BOS	91-100
Dec. 15	vs. BOS	116-118	Jan. 12	vs. BOS	120-114
Mar. 21	at BOS	86-96	Feb. 2	vs. BOS	89-97
Apr. 11	vs. BOS	102-112	Mar. 4	at BOS	104-105
2011-12			2016-17		
Dec. 25	vs. BOS	106-104	Nov. 11	at BOS	87 - 115
Feb. 3	at BOS	89-91	Dec. 25	vs. BOS	114 - 119
Mar. 4	at BOS	111-115	Jan. 19	at BOS	117 - 106
Apr. 17	vs. BOS	118-108	Apr. 2	vs. BOS	94 - 110

2017-18 SCHEDULE

Tuesday Oct. 24at Boston7:30 p.m.
Thursday Dec. 21vs. Boston8:00 p.m.
Wednesday Jan. 31at Boston8:00 p.m.
Saturday Feb. 24vs. Boston7:30 p.m.

2016-17 Celtics vs. Knicks

Player	G	GS	Min	FG	FGA	Pct	3P	3PA	Pct	FT	FTA	P
--------	---	----	-----	----	-----	-----	----	-----	-----	----	-----	---

Brooklyn Nets

15 MetroTech Center,
11th floor
Brooklyn, NY 11201
(718) 933-3000



General Manager..... Sean Marks
Head Coach..... Kenny Atkinson
Assistant Coaches..... Jacque Vaughn, Chris Fleming, Bret Brielmaler, Adam Harrington, Jordan Ott
Head Athletic Trainer/Physical Therapist..... Lloyd Beckett
Senior Director of Public Relations..... Aaron Harris
Home Court..... Barclays Center (17,732)
Radio..... Chris Carrino, Tim Capstraw (WFAN 660 AM/101.9 FM)
Television..... Ian Eagle, Ryan Ruocco, Sarah Kustok, Jim Spanarkel, Michael Grady (YES Network)

Overall Record..... 94-93
Home Record..... 56-39
MSG IV Record..... 56-39
Road Record..... 38-54
Barclays Center Record..... 4-5
Neutral Record..... 0-0

Knicks High Points..... 60, Bernard King, Dec. 25, 1984
Nets High Points..... 43, John Williamson, Feb. 12, 1978

Knicks Team High Points..... 135, Feb. 5, 1987
Nets Team High Points..... 126, Mar. 13, 1987
..... 126, Feb. 16, 1985

Overall Streak..... Lost 2
Home Streak..... Lost 1
Road Streak..... Lost 1

LAST 10 SEASONS (20-19)

BLUE INDICATES WIN

2007-08				2012-13			
Dec. 5	at NJN	100-93		Nov. 26	at BRO	89-96	
Dec. 15	vs. NJN	94-86		Dec. 11	at BRO	100-97	
Jan. 16	at NJN	111-105		Dec. 19	vs. BRO	100-86	
Mar. 24	vs. NJN	91-106		Jan. 21	vs. BRO	85-88	
2008-09				2013-14			
Dec. 10	at NJN	121-109		Dec. 5	at BRO	113-83	
Mar. 8	at NJN	101-106		Jan. 20	vs. BRO	80-103	
Mar. 18	vs. NJN	89-115		Apr. 2	at BRO	110-81	
Apr. 15	vs. NJN	102-73		Apr. 15	vs. BRO	109-98	
2009-10				2014-15			
Nov. 21	at NJN	98-91		Nov. 7	at BRO	99-110	
Dec. 6	vs. NJN	106-97		Dec. 2	vs. BRO	93-98	
Dec. 30	at NJN	95-104		Feb. 6	at BRO	88-92	
Mar. 6	vs. NJN	93-113		Apr. 1	vs. BRO	98-100	
2010-11				2015-16			
Nov. 30	vs. NJN	111-100		Dec. 4	vs. BRO	108-91	
Feb. 12	at NJN	105-95		Jan. 13	at BRO	104-110	
Mar. 30	vs. NJN	120-116		Feb. 19	at BRO	98-109	
Apr. 8	at NJN	116-93		Apr. 1	vs. BRO	105-91	
2011-12				2016-17			
Feb. 4	vs. NJN	99-92		Nov. 9	vs. BRO	110-96	
Feb. 20	vs. NJN	92-100		Feb. 1	at BRO	95-90	
Apr. 18	at NJN	104-95		Mar. 12	at BRO	112-120	
				Mar. 16	vs. BRO	110-121	

2017-18 SCHEDULE

Friday Oct. 27..... vs. Brooklyn 7:30 p.m.
Thursday Dec. 14..... at Brooklyn 7:30 p.m.
Monday Jan. 15..... at Brooklyn 3:00 p.m.
Tuesday Jan. 30..... vs. Brooklyn 7:30 p.m.

2016-17 Nets vs. Knicks

Player	G	GS	Min	FG	FGA	Pct	3P	3PA	Pct	FT	FTA	Pct	OR	DR	Reb	Ast	PF	Dq	Stl	TO	Blk	Pts	Avg
Lopez	4	4	114	29	57	.509	8	21	.381	14	19	.737	6	16	22	7	10	0	2	8	6	80	20.0
Hollis Jefferson	4	4	107	20	35	.571	0	4	.000	18	20	.900	13	21	34	7	15	0	1	9	4	58	14.5
Lin	2	2	57	8	30	.267	3	15	.200	9	12	.750	0	8	8	13	5	0	3	3	0	28	14.0
Hamilton	3	0	59	13	21	.619	7	11	.636	4	4	1.000	6	7	13	0	4	0	1	2	2	37	12.3
LeVert	3	2	78	13	22	.591	5	9	.556	5	6	.833	1	14	15	6	5	0	4	4	0	36	12.0
Bogdanovic	2	2	58	8	19	.421	1	8	.125	4	6	.667	1	8	9	2	5	0	3	4	0	21	10.5
Booker	3	1	70	13	29	.448	2	5	.400	3	4	.750	8	15	23	5	7	0	4	5	1	31	10.3
Acy (Tot)	3	0	44	8	14	.571	5	6	.833	2	4	.500	1	10	11	2	4	0	0	3	0	23	7.7
Acy (BRK)	2	0	42	7	12	.583	5	6	.833	2	3	.667	1	10	11	2	4	0	0	3	0	21	10.5
Whitehead	3	1	71	10	25	.400	2	7	.286	0	0	---	2	6	8	7	8	0	2	5	0	22	7.3
McDaniels (Tot)	2	0	37	3	8	.375	2	4	.500	6	7	.857	1	7	8	1	3	0	1	2	4	14	7.0
McDaniels (BRD)	1	0	18	2	5	.400	1	2	.500	4	5	.800	1	4	5	1	2	0	0	1	0	9	9.0
Kilpatrick	3	1	72	5	26	.192	1	13	.077	8	10	.800	1	14	15	8	5	0	0	7	1	19	6.3
Dinwiddie	3	0	68	5	13	.385	3	5	.600	5	10	.500	1	6	7	11	3	0	2	2	1	18	6.0
Harris	2	0	38	4	11	.364	2	7	.286	1	2	.500	1	6	7	2	6	0	1	1	0	11	5.5
Foye	4	3	72	8	22	.364	3	11	.273	2	3	.667	0	10	10	4	7	0	1	3	1	21	5.3
Bennett	1	0	4	2	3	.667	1	2	.500	0	0	---	1	1	2	0	0	0	0	0	0	5	5.0
Ferrell	1	0	14	2	3	.667	1	1	1.000	0	0	---	0	1	1	3	0	0	1	3	0	5	5.0
Scola	1	0	14	2	5	.400	0	1	.000	1	3	.333	1	3	4	0	3	0	0	2	0	5	5.0
Nicholson (Tot)	2	0	8	1	2	.500	0	0	---	1	2	.500	1	1	2	0	1	0	1	0	0	3	1.5
McCollough	1	0	3	0	2	.000	0	0	---	0	0	---	0	0	1	0	1	0	0	0	0	0	0.0
Nets	4	4	960	151	340	.444	45	128	.352	80	107	.748	45	150	195	78	90	0	25	70	16	427	106.8
Knicks	4	4	960	159	373	.426	27	98	.276	82	106	.774	46	139	185	90	85	1	38	43	24	427	106.8

2016-17 Knicks vs. Nets

Player	G	GS	Min	FG	FGA	Pct	3P	3PA	Pct	FT	FTA	Pct	OR	DR	Reb	Ast	PF	Dq	Stl	TO	Blk	Pts	Avg
Anthony	4	4	135	31	88	.352	4	23	.174	15	17	.882	4	20	24	10	11	0	3	7	3	81	20.3
Porzingis	3	3	90	21	46	.457	7	18	.389	10	16	.625	7	23	30	6	13	1	2	8	9	59	19.7
Rose	3	3	93	18	42	.429	1	1,000	.169	19	24	.792	4	6	10	8	5	2	4	0	5	53	17.7
Lee	4	4	133	18	36	.500	2	11	.182	10	13	.769	3	6	9	6	7	0	3	1	1	48	12.0
Thomas	3	1	77	12	17	.706	4	6	.667	6	7	.857	3	13	16	5	4	0	1	0	1	34	11.3
Hernangomez	4	2	76	18	34	.529	0	0	.000	4	6	.667	11	27	38	3	10	0	4	3	4	40	10.0
Vujacic	2	0	36	5	15	.333	3	9	.333	2	2	1.000	0	7	7	1	5	0	1	2	1	15	7.5
Kuzminkas	2	0	35	6	14	.429	2	5	.400	0	0	---	4	3	7	3	4	0	4	2	1	14	7.0
O'Quinn	4	0	43	12	19	.632	0	2	.000	4	5	.800	6	6	12	7	6	0	2	1	1	28	7.0
Holiday	4	0	68	7	18	.389	3	8	.375	2	2	1.000	0	6	6	7	2	0	4	0	1	28	7.0
Baker	3	0	47	4	17	.235	0	5	.000	6	9	.667	0	3	6	6	0	3	3	1	14	4.7	
Jennings	2	1	69	2	17	.118	0	8	.125	4	6	.667	0	3	21	6	6	0	6	6	0	9	4.5
Ndour	1	0	8	2	3	.667	0	0	---	0	0	---	0	2	2	0	1	0	1	0	4	4.0	
Noah	2	2	34	2	4	.500	0	0	---	1	2	.500	3	11	14	4	3	0	1	4	0	5	2.5
Randle (Tot)	2	0	18	1	3	.333	0	1	.000	2	2	1.000	1	0	1	3	2	0	1	1	0	4	2.0
Randle (NYK)	2	0	18	1	3	.333	0	1	.000	2	2	1.000	1	0	1	3	2	0	1	1	0	4	2.0
Knicks	4	4	960	159	373	.426	27	98	.276	82	106	.774	46	139	185	90	85	1	38	43	24	427	106.8
Nets	4	4	960	151	340	.444	45	128	.352	80	107	.748	45	150	195	78	90	0	25	70	16	427	106.8

Charlotte Hornets

333 East Trade Street
Charlotte, NC 28202
(704) 688-8600



LAST 10 SEASONS (19-18)

BLUE INDICATES WIN

2007-08				2012-13			
Dec. 21	at CHB	95-105		Dec. 5	at CHB	100-98	
Feb. 27	vs. CHB	113-89		Mar. 29	vs. CHB	111-102	
Apr. 9	vs. CHB	109-107		Apr. 15	at CHB	95-106	
2008-09				2013-14			
Nov. 5	vs. CHB</						

Chicago Bulls

1901 West Madison Street
Chicago, IL 60612
(312) 455-400



Executive Vice President - Basketball John Paxson
Head Coach..... Fred Hoiberg
Associate Head Coach..... Jim Boylen
Assistant Coaches..... Pete Myers, Randy Brown,
Mike Wilhelm, Nate Loenser
Head Athletic Trainer..... Jeff Tanaka
Senior Director of Public & Media Relations..... Tim Hallam
Home Court..... United Center (20,917)
Radio..... Chuck Swirsky, Bill Wennington, Steve Kashul (WLS 890 AM);
Omar Ramos, Matt Moreno (WRTO 1200 AM Spanish)
Television..... Neil Funk, Stacey King (WGN, NBC Sports Chicago)

Overall Record.....104-118
Home Record.....63-43
MSG IV Record.....60-43
Road Record.....36-73
United Center Record.....9-33
Neutral Record.....5-2

Knicks High Points.....43, Carmelo Anthony, Apr. 8, 2012*
Bulls High Points.....55, Michael Jordan, Mar. 28, 1995

Knicks Team High Points.....143, Mar. 24, 1979**
Bulls Team High Points.....148, Mar. 24, 1979**

Overall Streak.....Won 5
Home Streak.....Won 4
Road Streak.....Won 2

LAST 10 SEASONS (11-26)

BLUE INDICATES WIN

2007-08				2012-13			
Nov. 24	vs. CHI	85 -78	Dec. 8	at CHI	85 -93		
Dec. 14	at CHI	96 -101	Dec. 21	vs. CHI	106 -110		
Dec. 30	vs. CHI	83 -100	Jan. 11	vs. CHI	101 -108		
Jan. 8	at CHI	105 -100	Apr. 11	at CHI	111 -118*		
2008-09				2013-14			
Dec. 9	at CHI	100 -105	Oct. 31	at CHI	81 -82		
Jan. 19	vs. CHI	102 -98	Dec. 11	vs. CHI	83 -78		
Apr. 7	at CHI	103 -110	Mar. 2	at CHI	90 -109		
			Apr. 13	vs. CHI	100 -89		
2009-10				2014-15			
Dec. 17	at CHI	89 -98	Oct. 29	vs. CHI	80 -104		
Dec. 22	vs. CHI	88 -81	Dec. 18	at CHI	97 -103		
Feb. 16	at CHI	85 -118	Mar. 28	at CHI	80 -111		
Feb. 17	vs. CHI	109 -115					
2010-11				2015-16			
Nov. 4	at CHI	120 -112	Dec. 19	vs. CHI	107 -91		
Dec. 25	vs. CHI	103 -95	Jan. 1	at CHI	81 -108		
Apr. 12	vs. CHI	90 -103	Mar. 23	at CHI	115 -107		
			Mar. 24	vs. CHI	106 -94		
2011-12				2016-17			
Feb. 2	vs. CHI	102 -105	Nov. 4	at CHI	117 -104		
Mar. 12	at CHI	99 -104	Jan. 12	vs. CHI	104 -89		
Apr. 8	vs. CHI	100 -99	Apr. 9	vs. CHI	100 -91		
Apr. 10	at CHI	86 -98					

2017-18 SCHEDULE

Saturday Dec. 9.....at Chicago.....8:00 p.m.
Wednesday Dec. 27.....at Chicago.....8:00 p.m.
Wednesday Jan. 10.....vs. Chicago.....7:30 p.m.
Monday Mar. 19.....vs. Chicago.....7:30 p.m.

2016-17 Bulls vs. Knicks

Player	G	GS	Min	FG	FGA	Pct	3P	3PA	Pct	FT	FTA	Pct	OR	DR	Reb	Ast	PF	Dq	Stl	TO	Blk	Pts	Avg
Wade	2	2	66	21	40	.525	5	9	.556	10	14	.714	2	11	13	4	3	0	2	7	0	57	28.5
Butler	4	4	142	35	55	.636	9	17	.529	11	12	.917	2	7	9	16	3	0	3	4	1	80	26.7
Mirrotic	2	1	57	11	26	.423	4	14	.286	9	9	1.000	3	13	16	0	4	0	0	3	1	35	17.5
Morrow (Tot)	3	0	46	9	16	.563	5	9	.556	9	10	.900	0	0	0	3	1	0	2	0	0	32	10.7
Morrow (CHI)	1	0	19	3	7	.429	1	3	.333	8	8	1.000	0	0	0	1	1	0	2	0	0	15	15.0
Gibson	2	2	56	8	15	.533	0	0	---	4	7	.571	9	6	15	1	5	0	1	4	1	20	10.0
Lopez	3	3	85	12	28	.429	0	0	---	2	3	.667	9	8	17	2	3	0	1	4	6	26	8.7
Felicio	2	0	33	7	10	.700	0	0	---	1	2	.500	5	1	6	2	2	0	0	0	1	15	7.5
Lauvergne (Tot)	3	0	47	7	18	.389	1	5	.200	2	2	1.000	0	10	10	2	5	0	3	5	0	17	5.7
Lauvergne (CHI)	1	0	10	1	2	.500	0	0	---	0	0	---	0	3	3	1	1	0	1	2	0	2	2.0
Grant	3	0	37	5	15	.333	2	6	.333	2	3	.667	0	3	3	7	3	0	2	1	0	14	4.7
Rondo	2	3	77	6	25	.240	1	6	.167	0	0	---	3	11	14	22	4	0	1	5	0	13	4.3
Canaan	1	0	14	2	5	.400	0	2	.000	0	0	---	0	1	1	1	0	0	0	0	0	4	4.0
McDermott	2	0	43	3	10	.300	0	3	.000	2	2	1.000	1	3	4	2	1	0	1	2	1	8	4.0
Zipser	2	2	52	2	11	.182	1	6	.167	2	2	1.000	0	7	7	3	3	0	0	1	0	7	3.5
Portis	3	0	39	5	13	.385	0	4	.000	0	0	---	4	2	6	0	5	0	1	1	0	10	3.3
Carter Williams	2	1	30	1	11	.091	0	3	.000	1	1	1.000	1	4	5	4	3	0	2	3	0	3	1.5
Valentine	2	0	23	1	7	.143	1	5	.200	0	0	---	0	4	4	1	1	0	0	0	1	3	1.5
Payne (Tot)	1	0	12	0	6	.000	0	3	.000	0	0	---	0	2	2	3	0	0	0	1	0	0	0.0
Bulls	3	720	104	258	.403	17	68	.250	59	71	.831	40	82	122	57	43	0	16	40	13	284	94.7	
Knicks	3	720	132	270	.489	22	67	.328	35	48	.729	44	98	142	79	62	0	14	32	17	321	107.0	

2016-17 Knicks vs. Bulls

Player	G	GS	Min	FG	FGA	Pct	3P	3PA	Pct	FT	FTA	Pct	OR	DR	Reb	Ast	PF	Dq	Stl	TO	Blk	Pts	Avg
Porzingis	1	1	33	10	15	.667	4	7	.571	3	5	.600	2	3	5	1	5	0	0	0	0	27	27.0
Anthony	3	3	107	28	66	.424	6	20	.300	9	11	.818	5	19	24	12	11	0	0	5	2	71	23.7
Rose	2	2	72	13	31	.419	0	0	---	6	6	1.000	0	11	11	14	2	0	1	5	1	32	16.0
Kuzninskas	2	0	50	13	22	.591	3	7	.429	1	3	.333	3	1	4	3	0	0	3	1	1	30	15.0
Noah	2	2	62	13	21	.619	0	1	.000	2	2	1.000	12	13	25	5	7	0	3	3	1	28	14.0
Lee	3	3	105	17	30	.567	1	7	.143	2	2	1.000	2	6	8	10	8	0	0	2	0	37	12.3
O'Quinn	3	0	56	12	20	.600	0	0	---	3	4	.750	9	18	27	9	4	0	3	3	9	27	9.0
Holiday	3	0	53	8	15	.533	5	11	.455	1	2	.500	0	4	4	4	2	0	0	0	0	22	7.3
Ndour	2	1	40	5	11	.455	0	1	.000	3	5	.600	5	9	14	1	7	0	2	1	1	13	6.5
Jennings	2	0	37	3	8	.375	2	7	.286	3	5	.600	0	5	5	8	1	0	1	3	0	11	5.5
Baker	2	1	37	4	7	.571	1	2	.500	0	1	.000	0	3	3	6	3	0	1	4	1	9	4.5
Hernangomez	2	1	28	4	11	.364	0	0	---	0	0	---	4	5	9	3	6	0	0	2	0	8	4.0
Thomas	1	1	29	2	9	.222	0	1	.000	0	0	---	2	0	2	2	4	0	0	2	0	4	4.0
Randle (Tot)	2	0	11	0	4	.000	0	3	.000	2	2	1.000	0	1	1	0	1	0	0	0	0	1	2.0
Randle (NYK)	1	0	6	0	2	.000	0	2	.000	2	2	1.000	0	1	1	0	1	0	0	0	1	2	2.0
Vujacic	2	0	6	0	2	.000	0	1	.000	0	0	---	0	0	0	1	0	0	0	0	0	0	0.0
Knicks	3	720	132	270	.489	22	67	.328	35	48	.729	44	98	142	79	62	0	14	32	17	321	107.0	
Bulls	3	720	104	258	.403	17	68	.250	59	71	.831	40	82	122	57	43	0	16	40	13	284	94.7	

Cleveland Cavaliers

One Center Court
Cleveland, OH 44115
(216) 420-2000



LAST 10 SEASONS (12-24)

BLUE INDICATES WIN

2007-08				2012-13			
Nov. 2	at CLE	106 -110	Dec. 15	vs. CLE	103 -102		
Dec. 19	vs. CLE	108 -90	Mar. 4	at CLE	102 -97		
Mar. 5	vs. CLE	105 -119	Apr. 12	at CLE	101 -91		
2008-09				2013-14			
Nov. 25	vs. CLE	101 -119	Dec. 10	at CLE	94 -109		
Dec. 3	at CLE	82 -118	Jan. 30	vs. CLE	117 -86		
Feb. 4	vs. CLE	102 -107	Mar. 8	at CLE	107 -92		
Mar. 15	at CLE	93 -98	Mar. 23	vs. CLE	100 -106		
2009-10				2014-15			
Nov. 6	vs. CLE	91 -100	Oct. 30	at CLE	95 -90		
Feb. 6	at CLE	106 -113	Dec. 4	vs. CLE	87 -90		
Mar. 1	at CLE	93 -124	Feb. 22	vs. CLE	83 -101		
2010-11				2015-16			
Dec. 18	at CLE	102 -109*	Nov. 4	at CLE	86 -96		
Feb.							

Dallas Mavericks

2500 Victory Avenue
Dallas, TX 75219
(214) 665-4660



President of Basketball Operations/General Manager..... Donn Nelson
Head Coach..... Rick Carlisle
Assistant Coaches..... Melvin Hunt, Kaleb Canales, Jamahl Mosley,
Darrell Armstrong, Larry Shyatt
Head Athletic Trainer..... Casey Smith
Vice President of Basketball Communications..... Sarah Melton
Home Court..... American Airlines Center (19,200)
Radio..... Chuck Cooperstein, Brad Davis (103.3 FM);
Victor Villalba (1270 AM Spanish)
Television..... Mark Followill, Derek Harper, Jeff Wade
(Fox Sports Southwest)

Overall Record..... 33-39
Home Record..... 20-16
MSG IV Record..... 20-16
Road Record..... 13-23
American Airlines Center Record..... 2-14
Neutral Record..... 0-0

Knicks High Points..... 50, Bernard King, Feb. 1, 1984
Mavericks High Points..... 41, Rolando Blackman, Jan. 13, 1987

Knicks Team High Points..... 128, Mar. 13, 2010
Mavericks Team High Points..... 128, Jan. 24, 2010

Overall Streak..... Lost 1
Home Streak..... Won 1
Road Streak..... Lost 3

LAST 20 SEASONS (11-27)

BLUE INDICATES WIN

1997-98		2007-08		
Dec. 4 at DAL 91-105	Dec. 10 vs. DAL 89-99	Dec. 10 vs. DAL 89-99	Mar. 10 at DAL 79-108	
Dec. 22 vs. DAL 79-67	Mar. 10 at DAL 79-108	2008-09		
1998-99		2009-10		
Did Not Play		Nov. 16 vs. DAL 114-124*	Nov. 17 at DEN 83-115	
1999-00		Jan. 8 at DAL 94-99	2008-09	
Did Not Play		2009-10		
Nov. 29 vs. DAL 107-82	Nov. 16 vs. DAL 114-124*	Nov. 16 vs. DEN 119-112	Nov. 17 at DEN 83-115	
Dec. 16 at DAL 100-93	Jan. 8 at DAL 94-99	2008-09		
2000-01		2009-10		
Dec. 6 at DAL 85-94	Jan. 24 vs. DAL 78-128	Nov. 16 vs. DEN 119-112	Nov. 17 at DEN 83-115	
Feb. 7 vs. DAL 96-93**	Mar. 13 at DAL 128-94	Nov. 27 vs. DEN 125-128	Nov. 27 vs. DEN 125-128	
2001-02		Nov. 27 vs. DEN 125-128	Mar. 23 vs. DEN 109-104	
Dec. 6 at DAL 85-94	Feb. 2 vs. DAL 97-113	2010-11		
Feb. 7 vs. DAL 96-93**	Mar. 10 at DAL 109-127	2011-12		
2001-02		Feb. 19 vs. DAL 104-97	Dec. 12 vs. DEN 129-125	
Jan. 3 vs. DAL 108-101*	Feb. 19 vs. DAL 104-97	2012-13		
Jan. 10 at DAL 89-111	Mar. 6 at DAL 85-95	2013-14		
2002-03		Nov. 9 vs. DAL 104-94	Nov. 29 at DEN 95-97	
Dec. 28 at DAL 82-107	Nov. 21 at DAL 111-114	Feb. 7 vs. DEN 117-90	Feb. 7 vs. DEN 117-90	
Jan. 24 vs. DAL 90-101	2012-13		Nov. 29 at DEN 95-97	
2003-04		Jan. 5 at DAL 92-80	Feb. 7 vs. DEN 117-90	
Jan. 12 vs. DAL 121-127*	Jan. 5 at DAL 92-80	2013-14		
Feb. 10 at DAL 90-105	Feb. 24 vs. DAL 108-110	2014-15		
2004-05		Nov. 26 at DAL 102-109*	Nov. 16 vs. DEN 109-93	
Nov. 19 at DAL 101-103	Nov. 26 at DAL 102-109*	Dec. 16 vs. DAL 87-107	Mar. 9 at DEN 78-106	
Dec. 21 vs. DAL 94-123	Dec. 16 vs. DAL 87-107	2015-16		
2005-06		Dec. 7 vs. DAL 97-104	Mar. 8 at DEN 94-110	
Jan. 11 vs. DAL 117-115*	Dec. 7 vs. DAL 97-104	2016-17		
Feb. 13 at DAL 72-100	Mar. 30 at DAL 89-91	Nov. 14 vs. DAL 93-77	Dec. 17 at DEN 114-127	
2006-07		Jan. 25 at DAL 95-103	Feb. 10 vs. DEN 123-131	
Mar. 20 vs. DAL 77-92	Nov. 14 vs. DAL 93-77	2017-18		
Mar. 30 at DAL 103-105	Jan. 25 at DAL 95-103	2018-19		

2017-18 SCHEDULE

Sunday Jan. 7.....at Dallas..... 7:00 p.m.
Tuesday Mar. 13.....vs. Dallas..... 7:30 p.m.

2016-17 Mavericks vs. Knicks

Player	G	GS	Min	FG	FGA	Pct	3P	3PA	Pct	FT	FTA	Pct	OR	DR	Reb	Ast	PF	Dq	Stl	TO	Blk	Pts	Avg
Barnes	2	2	72	16	32	.500	0	4	0.00	11	13	.846	1	7	8	2	1	0	3	5	1	43	21.5
Nowitzki	1	1	25	8	12	.667	0	2	0.00	3	3	1.000	2	2	4	2	2	0	0	3	1	19	19.0
Barea	1	1	33	8	16	.500	1	5	20.00	0	0	0	0	0	1	4	0	0	0	0	0	17	17.0
Curry	2	1	65	12	31	.387	3	13	.231	2	2	1.000	2	8	10	3	2	0	4	3	1	29	14.5
Noel (Tot)	1	0	21	5	8	.625	0	0	0	0	0	.750	4	4	8	1	1	0	2	2	0	13	13.0
Matthews	1	1	34	3	9	.333	2	5	40.00	0	0	0	0	5	5	1	2	0	2	1	0	8	8.0
D. Harris	1	0	22	2	8	.250	1	3	.333	2	4	.500	0	4	4	2	1	0	1	1	0	7	7.0
Williams	1	1	16	3	6	.500	1	2	.500	0	0	0	0	0	0	7	0	0	0	0	0	7	7.0
Finney Smith	2	2	52	5	9	.556	2	4	.500	0	0	0	0	7	8	2	7	0	3	2	0	12	6.0
Anderson	2	0	43	19	15	.800	0	9	0.00	5	7	.714	4	6	10	4	6	0	4	1	0	11	5.5
Brussino	1	0	8	2	3	.667	1	2	.500	0	0	0	0	2	2	1	0	0	0	1	1	5	5.0
Ferrell (Tot)	1	0	14	2	3	.667	1	1	1.000	0	0	0	0	1	1	3	0	0	1	3	0	5	5.0
Liggins (Tot)	4	2	52	7	11	.636	2	3	.667	1	2	.500	1	9	10	5	8	2	1	1	1	17	4.3
Jackson	1	0	24	2	8	.250	0	4	0.00	0	1	.000	0	3	3	3	0	0	0	0	0	4	4.0
Powell	2	0	29	3	9	.333	0	0	0	0	0	0	3	4	7	0	2	0	1	2	1	8	4.0
Bogut	2	1	42	3	3	1.000	0	0	0	0	0	0	5	8	13	3	4	0	0	2	4	6	3.0
Acy	1	0	2	1	2	.500	0	0	0	0	0	0	0	1	0	0	0	0	0	0	0	2	2.0
Mejri	1	0	11	0	0	0	0	0	0	0	0	0	2	2	1	0	0	0	0	0	2	2.0	
Hammons	1	0	3	0	0	0	0	0	0	0	0	0	0	1	1	0	0	0	0	0	0	1	0.0
Mavericks	2	480	73	167	.425	11	53	.208	.27	.35	.771	18	58	76	34	28	0	18	20	14	180	90.0	
Knicks	2	480	73	170	.429	16	48	.333	.26	.30	.867	32	74	106	35	37	0	9	35	7	188	94.0	

2016-17 Knicks vs. Mavericks

Player	G	GS	Min	FG	FGA	Pct	3P	3PA	Pct	FT	FTA	Pct	OR	DR	Reb	Ast	PF	Dq	Stl	TO	Blk	Pts	Avg	
Anthony	2	2	72	21	42	.500	6	13	.462	6	8	.750	3	13	16	6	6	0	0	10	2	54	27.0	
Porzingis	2	2	59	12	27	.444	2	7	.286	11	11	1.000	4	15	19	2	8	0	0	4	2	37	18.5	
Lee	2	2	70	12	20	.600	3	8	.375	3	3	1.000	2	6	8	3	3	0	1	2	1	30	15.0	
Holiday	2	0	45	6	12	.500	2	5	.400	2	2	1.000	0	6	6	2	6	0	2	1	1	16	8.0	
Randle (Tot)	1	0	12	3	5	.600	1	3	.333	1	1	1.000	0	2	2	2	3	0	1	1	1	8	8.0	
Rose	2	2	63	7	21	.333	1	2	.500	1	2	.500	2	5	7	8	6	0	0	8	0	16	8.0	
Hernangomez	2	0	38	6	15	.400	0	0	0	0	0	0	0	8	14	22	0	3	4	0	0	12	6.0	
Jennings	2	0	44	3	10	.300	2	6	.333	0	0	0	0	1	2	3	4	0	0	1	1	0	8	4.0
Kuzminkas	2	0	15	2	5	.400	0	0	0	0	0	0	0	1	0	1	1	0	0	2	0	4	2.0	
Ndour	1	0	13	1	3	.333	0	1	.000	0	0	0	0	1	2	3	0	0	0	0	1	0	2.0	
Vujacic	2	0	12	1	2	.500	0	0	0	0	0	0	0	2	2	1	0	0	0	1	0	4	2.0	
Noah	2	2	34	1	5	.200	0	0	0	0	0	0	0	1	2	.500	6	8	14	4	1	0	3	1.5
O'Quinn	2	0	8	1	4	.250	0	0	0	0	0	0	0	4	0	4	3	2	0	0	1	1	2	1.0
Baker	2	0	7	0	4	.000	0	0	0	0	0	0	0	1	1	1	1	0	1	1	0	0	0.0	
Knicks	2	480	73	170	.429	16	48	.333	.26	.30	.867	32	74	106	35	37	0	9	35	7	188	94.0		
Mavericks	2	480	71	167	.425	11	53	.208	.27	.35	.771	18	58	76	34	28	0	18	20	14	180	90.0		

Denver Nuggets

1000 Chopper Circle
Denver, CO 80204
(303) 405-1100



LAST 20 SEASONS (17-20)

BLUE INDICATES WIN

1997-98		2007-08	
Nov. 11 vs. DEN 93-90	Nov. 6 vs. DEN 119-112	Nov. 6 vs. DEN 119-112	Nov. 17 at DEN 83-115
Feb. 17 at DEN 91-77	Nov. 17 at DEN 83-115	2008-09	
1998-99		2009-10	
Did Not Play		Dec. 28 vs. DEN 110-117	Mar. 31 at DEN 104-111
1999-00		2009-10	
Nov. 16 at DEN 102-95	Nov. 16 at DEN 110-117	2010-11	
Dec. 5 vs. DEN 78-80	Nov. 27 vs. DEN 125-128	2011-12	
Mar. 13 at DEN 128-94	Mar. 23 vs. DEN 109-104	2012-13	
2000-01		Dec. 9 vs. DEN 96-88	Nov. 16 at DEN 118-120
Dec. 9 vs. DEN 96-88	Feb. 9 vs. DEN 77-96	Dec. 12 vs. DEN 129-125	Nov. 16 at DEN 118-120
2001-02		2013-14	
Mar. 7 at DEN 93-104	Mar. 7 at DEN 93-104	2014-15	

Detroit Pistons

Six Championship Drive
Auburn Hills, MI 48326
(248) 377-0100



President, Basketball Operations/Head Coach..... Stan Van Gundy
Associate Head Coach..... Bob Beyer
Assistant Coaches..... Malik Allen, Tim Hardaway, Charles Klask,
Rex Walters, Aaron Gray, Otis Smith
Director of Medicine/Head Athletic Trainer..... Jon Ishop
Vice President, Public Relations..... Kevin Grigg
Home Court..... Little Caesars Arena (20,491)
Radio..... George Blaha, Mark Champion, Rick Mahorn (97.1 FM)
Television..... George Blaha, Greg Kelsner (FS Detroit)

Overall Record.....206-168
Home Record.....111-52
MSG IV Record.....75-30
Road Record.....76-99
The Palace of Auburn Hills Record.....20-36
Neutral Record.....19-17

Knicks High Points.....49, Willie Naulls, Feb. 7, 1961
Pistons High Points.....51, Richard Hamilton, Dec. 27, 2006***

Knicks Team High Points.....151, Dec. 27, 2006***
Pistons Team High Points.....147, Dec. 13, 1959

Overall Streak.....Won 1
Home Streak.....Won 4
Road Streak.....Lost 3

2016-17 Pistons vs. Knicks

Player	G	GS	Min	FG	FGA	Pct	3P	3PA	Pct	FT	FTA	Pct	OR	DR	Reb	Ast	PF	Dq	Stl	TO	Blk	Pts	Avg
Harris	4	4	141	30	61	.492	6	17	.353	18	21	.857	7	24	31	10	7	0	2	4	3	84	21.0
Jackson	1	1	30	7	14	.500	4	6	.667	1	1	1.000	0	3	3	8	3	0	1	2	1	19	19.0
Caldwell Pope	4	4	133	22	53	.415	9	26	.346	8	8	1.000	3	9	12	10	3	0	6	5	0	61	15.3
Drummond	4	4	119	26	45	.578	0	0	---	6	22	.273	13	39	52	6	9	0	5	7	3	58	14.5
Morris	4	4	136	21	46	.457	8	15	.533	6	9	.667	2	11	13	7	12	1	2	4	1	56	14.0
Leuer	4	0	99	20	37	.541	3	9	.333	1	1	1.000	6	15	21	5	7	0	2	4	2	44	11.0
Smith	4	3	119	19	44	.432	3	4	.750	2	4	.500	1	12	13	27	7	0	4	6	0	43	10.8
Udrih	3	0	42	9	20	.450	0	2	.000	1	1	1.000	0	4	4	5	3	0	1	7	0	19	6.3
Baynes	4	0	65	5	12	.417	0	0	---	3	4	.750	8	12	20	1	5	0	1	3	3	13	3.3
Johnson	4	0	63	5	20	.250	1	6	.167	1	2	.500	4	7	11	4	5	0	4	2	2	12	3.0
Hilliard	2	0	3	1	1	1.000	0	0	---	0	0	---	0	1	1	0	0	0	1	0	0	2	1.0
Bullock	1	0	7	0	1	.000	0	0	---	0	0	---	0	0	0	0	0	0	2	0	0	0	0.0
Ellenson	1	0	1	0	0	---	0	0	---	0	0	---	0	0	0	0	0	0	0	1	0	0	0.0
Marjanovic	1	0	1	0	0	---	0	0	---	0	0	---	0	0	0	0	0	0	0	0	0	0	0.0
Pistons	4	4	960	165	354	.466	34	86	.395	47	73	.644	44	137	181	83	61	1	31	49	15	411	102.8
Knicks	4	4	960	158	345	.458	36	98	.367	43	58	.741	39	137	176	94	65	0	31	52	30	395	98.8

2016-17 Knicks vs. Pistons

Player	G	GS	Min	FG	FGA	Pct	3P	3PA	Pct	FT	FTA	Pct	OR	DR	Reb	Ast	PF	Dq	Stl	TO	Blk	Pts	Avg
Porzingis	4	4	143	37	72	.514	9	25	.360	13	16	.813	8	19	27	11	13	0	3	2	11	96	24.0
Anthony	4	4	143	29	58	.500	12	23	.522	10	11	.909	1	10	11	13	5	0	8	10	0	80	20.0
Rose	4	4	126	32	61	.525	0	4	.000	8	10	.800	2	14	16	13	1	0	2	7	2	72	18.0
Lee	4	4	125	13	34	.382	5	12	.417	1	2	.500	3	17	20	13	8	0	6	6	1	32	8.0
Hernangomez	4	2	63	14	23	.609	0	0	---	3	4	.750	5	12	17	5	6	0	3	5	0	31	7.8
Jennings	2	0	36	5	15	.333	2	6	.333	0	1	.000	0	4	4	10	1	0	1	2	0	12	6.0
Randle (Tot)	3	0	26	5	11	.455	4	7	.571	3	3	1.000	0	3	3	4	2	0	0	3	0	17	5.7
Randle (NYK)	2	0	20	4	10	.400	4	7	.571	0	0	---	0	3	3	3	2	0	0	2	0	12	6.0
Holiday	4	0	62	7	18	.389	3	11	.273	2	2	1.000	2	9	11	2	4	0	1	3	3	19	4.8
Noah	2	2	56	4	11	.364	0	0	---	1	6	.167	12	15	27	11	7	0	1	2	5	9	4.5
Kuzminkas	3	0	36	4	11	.364	1	4	.250	2	2	1.000	0	2	2	4	4	0	1	2	0	11	3.7
Ndour	3	0	16	3	5	.600	1	2	.500	1	2	.500	0	4	4	0	2	0	1	0	0	7	2.3
O'Quinn	4	0	65	3	11	.273	0	0	---	2	2	1.000	6	15	21	5	9	0	2	5	8	8	2.0
Baker	2	0	17	1	4	.250	0	0	---	0	0	---	0	1	1	2	0	0	2	1	0	2	1.0
Thomas	2	0	40	1	8	.125	0	2	.000	0	0	---	0	8	8	0	3	0	2	0	2	2	1.0
Vujacic	3	0	10	1	4	.250	0	1	.000	0	0	---	0	3	3	2	0	0	0	1	0	2	0.7
Plumlee	2	0	3	0	0	---	0	0	---	0	0	---	0	1	1	0	0	0	0	0	0	0	0.0
Knicks	4	4	960	158	345	.458	36	98	.367	43	58	.741	39	137	176	94	65	0	31	52	30	395	98.8
Pistons	4	4	960	165	354	.466	34	86	.395	47	73	.644	44	137	181	83	61	1	31	49	15	411	102.8

Golden State Warriors

1011 Broadway
Oakland, CA 94607
(510) 986-2200



LAST 20 SEASONS (14-23)

BLUE INDICATES WIN

Year	Opponent	Score	Year	Opponent	Score
1997-98	vs. GSW	82-87	2007-08	vs. GSW	82-108
Feb. 24	at GSW	88-75	Nov. 20	at GSW	104-106
Mar. 24	at GSW	88-75	Jan. 27	at GSW	104-106
Did Not Play			2008-09		
1998-99			Nov. 29	vs. GSW	138-125
Did Not Play			Feb. 10	at GSW	127-144
1999-00			2009-10		
Nov. 20	at GSW	86-79	Nov. 13	vs. GSW	107-121
Dec. 7	vs. GSW	89-83	Apr. 2	at GSW	117-128
2000-01			2010-11		
Nov. 19	vs. GSW	88-71	Nov. 10	vs. GSW	117-122
Mar. 26	at GSW	89-87*	Nov. 19	at GSW	125-119
2001-02			2011-12		
Nov. 10	vs. GSW	71-90	Dec. 28	at GSW	78-92
Nov. 20	at GSW	94-70	2012-13		
2002-03			Feb. 27	vs. GSW	109-105
Feb. 12	vs. GSW	107-113	Mar. 11	at GSW	63-92
Feb. 21	at GSW	107-111	2013-14		
2003-04			Feb. 28	vs. GSW	103-126
Dec. 6	at GSW	92-104	Mar. 30	at GSW	89-84
2004-05			2014-15		
Mar. 6	vs. GSW	115-99	Feb. 7	vs. GSW	92-106
Mar. 28	at GSW	100-108	Mar. 14	at GSW	94-125
2005-06			2015-16		
Nov. 6	vs. GSW	81-83	Jan. 31	vs. GSW	95-116
Nov. 11	at GSW	84-86	Mar. 16	at GSW	85-121
2006-07			2016-17		
Feb. 14	at GSW	101-120	Dec. 15	at GSW	90-103
Mar. 2	vs. GSW	106-97	Mar. 5	vs. GSW	105-112

2017-18 SCHEDULE

Tuesday Jan. 23.....at Golden State..... 10:30 p.m.
Monday Feb. 26.....vs. Golden State..... 7:30 p.m.

2016-17 Warriors vs. Knicks

Player	G	GS	Min	FG	FGA	Pct	3P	3PA	Pct	FT	FTA	Pct	OR	DR	Reb	Ast	PF	Dq	Stl	TO	Blk	Pts	Avg
Thompson	2	2	70	18	38	.474	8	19	.421	10	10	1.000	4	5	9	5	3	0	2	3	0	54	27.0
Curry	2	2	71	14	38	.368	7	21	.333	4	6	.667	3	15	18	14	2	0	3	5	0	39	19.5
Durant	1	1	33	7	18	.389	1	6	.167	0	0	---	1	13	14	8	1	0	0	2	2	15	15.0
McGee	2	1	24	10	13	.769	0	0	---	2	5	.400	3	3	6	1	0	0	0	1	1	22	11.0
Pachulia	1	1	18	5	6	.833	0	0	---	0	0	---	0	1	1	2	1	0	1	2	1	10	10.0
Green	2	2	72	6	21	.286	2	9	.222	4	4	1.000	6	12	18	11	6	0	2	3	3	18	9.0
Clark	2	0																					

Houston Rockets

1510 Polk Street
Houston, TX 77002
(713) 758-7200



General Manager.....Daryl Morey
Head Coach.....Mike D'Antoni
Associate Head Coach.....Jeff Bzdelik
Assistant Coaches.....Roy Rogers, Brett Gunning
Head Athletic Trainer.....Jason Biles
Senior Director, Media & Player Relations.....Tracey Hughes
Home Court.....Toyota Center (18,055)
Radio.....Craig Ackerman, Matt Thomas (KBME 790 AM);
Adrian Chavarria (KEYH 850 AM Spanish)
Television.....Bill Worrell, Matt Bullard, Clyde Drexler, Craig Ackerman
(AT&T SportsNet)

Overall Record.....70-69
Home Record.....41-27
MSG IV Record.....39-27
Road Record.....28-41
Toyota Center Record.....2-12
Neutral Record.....1-1

Knicks High Points.....45, Carmelo Anthony, Nov. 14, 2013
Rockets High Points.....53, James Harden, Dec. 31, 2016

Knicks Team High Points.....130, Nov. 20, 1979*
Rockets Team High Points.....130, Nov. 16, 1979
Rockets Team High Points.....139, Mar. 19, 1980

Overall Streak.....Lost 3
Home Streak.....Lost 7
Road Streak.....Lost 1

2016-17 Rockets vs. Knicks

Player	G	GS	Min	FG	FGA	Pct	3P	3PA	Pct	FT	FTA	Pct	OR	DR	Reb	Ast	PF	Dq	Stl	TO	Blk	Pts	Avg
Harden	2	2	76	23	42	.548	14	28	.500	23	26	.885	4	18	22	32	3	0	2	11	0	83	41.5
L. Williams (Tot)	2	0	52	12	24	.500	5	12	.417	17	17	1.000	1	7	8	9	3	0	3	9	0	46	23.0
Anderson	2	2	64	14	27	.519	8	17	.471	5	6	.833	7	8	15	1	4	0	0	3	2	41	20.5
Gordon	2	1	61	11	30	.367	9	22	.409	5	6	.833	0	5	5	3	5	0	2	4	0	36	18.0
Harrell	2	1	60	14	18	.778	0	0	---	2	3	.667	5	9	14	4	6	0	1	4	3	30	15.0
Ariza	2	2	69	8	25	.320	3	15	.200	3	4	.750	0	11	11	7	3	0	6	0	0	22	11.0
Capela	1	1	21	4	6	.667	0	0	---	0	3	.000	5	1	6	1	3	0	1	1	1	8	8.0
Brewer	2	1	43	4	8	.500	1	3	.333	2	2	1.000	2	5	7	5	8	0	1	3	0	11	5.5
McDaniels	1	0	19	1	3	.333	1	2	.500	2	2	1.000	0	3	3	0	1	0	1	1	4	5	5.0
T. Williams (Tot)	1	0	9	1	2	.500	1	2	.500	0	0	0	0	0	1	1	0	1	2	0	0	3	3.0
Dekker	2	0	32	2	9	.222	0	4	.000	1	2	.500	5	7	12	2	1	0	1	3	0	5	2.5
Ennis	2	0	16	2	6	.333	0	0	---	0	0	---	0	1	1	0	4	0	0	1	0	4	2.0
Hilario	1	0	12	1	2	.500	0	0	---	0	2	.000	1	1	2	0	1	0	0	0	0	2	2.0
Brown	1	0	4	0	2	.000	0	1	.000	0	0	---	0	0	0	0	1	0	0	0	0	0	0.0
Wiltjer	1	0	4	0	3	.000	0	3	.000	0	0	---	0	2	2	0	1	0	0	1	0	0	0.0
Rockets	2	480	84	181	.464	36	95	.379	43	56	.768	29	71	100	55	41	0	15	33	10	247	123.5	
Knicks	2	480	84	190	.442	18	52	.346	35	50	.700	20	62	82	39	42	0	17	23	9	221	110.5	

2016-17 Knicks vs. Rockets

Player	G	GS	Min	FG	FGA	Pct	3P	3PA	Pct	FT	FTA	Pct	OR	DR	Reb	Ast	PF	Dq	Stl	TO	Blk	Pts	Avg
Jennings	2	1	64	15	29	.517	3	10	.300	11	15	.733	1	7	8	10	2	0	0	3	1	44	22.0
Rose	2	2	70	16	41	.390	1	3	.333	4	5	.800	3	6	9	11	2	0	4	2	0	37	18.5
Lee	1	1	28	7	12	.583	2	4	.500	0	0	---	0	0	0	1	3	0	2	1	1	16	16.0
Anthony	2	2	50	11	26	.423	1	6	.167	5	7	.714	2	6	8	4	6	0	1	6	0	28	14.0
Holiday	2	0	48	9	22	.409	5	12	.417	0	0	---	1	7	8	2	7	0	4	4	0	23	11.5
Kuzminkas	2	0	22	6	12	.500	3	6	.500	5	6	.833	1	2	3	1	3	0	2	0	0	20	10.0
Noah	2	2	47	7	12	.583	0	0	---	1	5	.200	5	13	18	6	3	0	1	0	1	15	7.5
Thomas	2	1	42	4	11	.364	2	5	.400	4	4	1.000	0	3	3	1	5	0	0	2	0	14	7.0
Baker	1	0	16	1	5	.200	1	3	.333	1	2	.500	1	0	1	2	1	0	1	1	0	4	4.0
Ndour	2	0	28	4	5	.800	0	0	---	0	0	---	1	2	3	0	4	0	1	1	1	8	4.0
O'Quinn	1	0	5	2	2	1.000	0	0	---	0	0	---	0	1	1	0	0	0	0	0	2	4	4.0
Hernangomez	1	0	19	1	5	.200	1	1	.000	1	2	.500	3	7	10	0	1	0	0	1	1	3	3.0
Porzingis	1	1	28	0	4	.000	0	0	---	3	4	.750	2	6	8	0	4	0	1	1	2	3	3.0
Vujacic	2	0	14	1	4	.250	0	2	.000	0	0	---	0	2	2	1	1	0	0	1	0	2	1.0
Knicks	2	480	84	190	.442	18	52	.346	35	50	.700	20	62	82	39	42	0	15	33	10	247	110.5	
Rockets	2	480	84	181	.464	36	95	.379	43	56	.768	29	71	100	55	41	0	15	33	10	247	123.5	

Indiana Pacers

125 South Pennsylvania Street
Indianapolis, IN 46204
(317) 917-2500



LAST 10 SEASONS (13-22)

BLUE INDICATES WIN

2007-08	2012-13
Dec. 17 vs. IND 92-119	Nov. 18 vs. IND 88-76
Feb. 6 vs. IND 100-103	Jan. 10 at IND 76-81
Mar. 17 at IND 98-110	Feb. 20 at IND 91-125
Apr. 16 at IND 123-132	Apr. 14 vs. IND 90-80
2008-09	2013-14
Jan. 2 vs. IND 103-105	Nov. 20 vs. IND 96-103*
Jan. 31 at IND 122-113	Jan. 16 at IND 89-117
Feb. 23 vs. IND 123-119	Mar. 19 vs. IND 92-86
2009-10	2014-15
Nov. 4 vs. IND 89-101	Jan. 29 at IND 82-103
Nov. 18 at IND 110-103	Mar. 4 at IND 82-105
Jan. 3 vs. IND 132-89	Mar. 7 vs. IND 86-92
Apr. 7 at IND 105-113	Apr. 8 vs. IND 86-102
2010-11	2015-16
Jan. 2 vs. IND 98-92	Feb. 24 at IND 105-108
Mar. 13 vs. IND 93-106	Apr. 3 vs. IND 87-92
Mar. 15 at IND 117-119	Apr. 12 at IND 90-102
Apr. 10 at IND 110-109	2016-17
2011-12	Dec. 20 vs. IND 118-111
Mar. 16 vs. IND 115-100	Jan. 7 at IND 109-123
Mar. 17 at IND 107-88	Jan. 23 at IND 109-103
Apr. 3 at IND 104-112	Mar. 14 vs. IND 87-81

2017-18 SCHEDULE

Sunday Nov. 5.....vs. Indiana.....7:30 p.m.
Monday Dec. 4.....at Indiana.....7:00 p.m.
Sunday Feb. 11.....at Indiana.....5:00 p.m.

2016-17 Pacers vs. Knicks

Player	G	GS	Min	FG	FGA	Pct	3P	3PA	Pct	FT	FTA	Pct	OR	DR	Reb	Ast	PF	Dq	Stl	TO	Blk	Pts	Avg
George	4	4	142	33	79	.418	7	26	.269	15	16	.938	4	21	25	12	10	0	6	17	0	88	22.0
Turner	4	4	123	28	55	.509	2	6	.333	15	17	.882	12	28	40	4	12	0	2	5	9	73	18.3
Jefferson	3	0	50	17	28	.607	0	0	---	11	12	.917	7	6	13	2	4	0	1	1	1	45	15.0
Teague	4	4	136	16	44	.364	4	15	.267	16	21	.762	3	21	24	33	8	0	1	14	1	52	13.0
T. Young	4	4	133	19	35	.543	5	9	.556	3	6	.500	6	20	26	7	9	0	12	2	0	46	11.5
Miles	4	2	106	14	42	.333	9	29	.310	5	6	.833	3	15	18	1	6	0	4	3	1	42	10.5
Ellis	3	0	70	7	21	.333	1	4	.250	9	9	1.000	0	8	8	8	3	0	3	5	0	24	8.0
Stuckey	1	0	16	1	6	.167	1	3	.333	3	6	.500	0	1	1	3	1	0	0	1	0	6	6.0
Robinson	4	2	90	8	19	.421	3	7	.429	2	4	.500	5	8	13	2	5	0	3	2	0	21	5.3
Seraphin	3	0	31	6	9	.667	0	0	---	0	0	---	2	6	8	2	4	0	0	2	0	12	4.0
Brooks	2	0	27	3	7	.429	0	2	.000	0	0	---	1	2	3	5	4	0	1	3	0	6	3.0
Christmas	1	0	17	0	1	.000	0	0	---	2	2	1.000	1	4	5	0	3	0	1	0	0	2	2.0
J. Young	2	0	7	0	3	.000	0	1	.000	1	2	.500	0	0	0	2	1	0	0	0	0	1	0.5
Allen	1	0</																					

Los Angeles Clippers

6951 South Centinela Avenue
Playa Vista, CA 90094
(310) 862-6000



President, Basketball Operations..... Lawrence Frank
Head Coach..... Glenn "Doc" Rivers
Assistant Coaches..... Mike Woodson, Sam Cassell, Brenden O'Connor,
Armond Hill, Patrick Sullivan, John Welch
Director of Medical Services & Head Athletic Trainer..... Jason Powell
Chief Communications Officer..... Chris Wallace
Home Court..... STAPLES Center (19,060)
Radio..... Brian Sieman (570 AM); Armando Garcia
(1330 AM Spanish)
Television..... Ralph Lawler, Bruce Bowen (Prime Ticket)

Overall Record..... 69-57
Home Record..... 42-23
MSG IV Record..... 42-23
Road Record..... 27-33
STAPLES Center Record..... 2-15
Neutral Record..... 0-1

Knicks High Points..... 44, Patrick Ewing, Jan. 29, 1991*
Clippers High Points..... 44, Patrick Ewing, Jan. 7, 1990*
44, Blake Griffin, Nov. 20, 2010

Knicks Team High Points..... 138, Jan. 3, 1980
Clippers Team High Points..... 140, Mar. 25, 2009*

Overall Streak..... Lost 10
Home Streak..... Lost 5
Road Streak..... Lost 5

LAST 20 SEASONS (15-23)

BLUE INDICATES WIN

1997-98				2007-08			
Mar. 25	at LAC	77-76	Nov. 14	at LAC	81-84		
Apr. 2	vs. LAC	81-70	Feb. 4	vs. LAC	94-103		
1998-99				2008-09			
Mar. 16	vs. LAC	113-89	Feb. 11	at LAC	124-128*		
Nov. 23	at LAC	95-100	Mar. 25	vs. LAC	135-140*		
Feb. 21	vs. LAC	87-76	2009-10				
2000-01				Dec. 18	vs. LAC	95-91	
Nov. 15	at LAC	74-78	Apr. 4	at LAC	113-107		
Dec. 4	vs. LAC	106-78	2010-11				
2001-02				Nov. 20	at LAC	124-115	
Nov. 18	at LAC	86-99	Feb. 9	vs. LAC	108-116		
Feb. 5	vs. LAC	110-112	2011-12				
2002-03				Apr. 25	vs. LAC	99-93	
Feb. 4	vs. LAC	105-92	Feb. 10	vs. LAC	88-102		
Apr. 5	at LAC	98-109	Mar. 17	at LAC	80-93		
2003-04				2013-14			
Feb. 8	vs. LAC	110-104	Nov. 27	at LAC	80-93		
Feb. 27	at LAC	94-96	Jan. 17	vs. LAC	95-109		
2004-05				2014-15			
Nov. 12	vs. LAC	110-96	Dec. 31	at LAC	78-99		
Jan. 31	at LAC	89-96	Mar. 25	vs. LAC	80-111		
2005-06				2015-16			
Dec. 7	at LAC	79-84	Jan. 22	vs. LAC	88-116		
Feb. 7	vs. LAC	82-85	Mar. 11	at LAC	94-101		
2006-07				2016-17			
Dec. 31	at LAC	80-90	Feb. 8	vs. LAC	115-119		
Feb. 6	vs. LAC	102-90	Mar. 20	at LAC	105-114		

2017-18 SCHEDULE

Monday Nov. 20.....vs. L.A. Clippers..... 7:30 p.m.
Friday Mar. 2.....at L.A. Clippers..... 10:30 p.m.

2016-17 Clippers vs. Knicks

Player	G	GS	Min	FG	FGA	Pct	3P	3PA	Pct	FT	FTA	Pct	OR	DR	Reb	Ast	PF	Dq	Stl	TO	Blk	Pts	Avg
Griffin	2	2	66	23	42	.548	5	7	.714	11	18	.611	6	8	14	7	5	0	3	1	62	31.0	
Jordan	2	2	59	19	23	.826	0	0	---	4	9	.444	8	17	25	0	5	0	0	1	5	42	21.0
Crawford	2	0	59	12	22	.545	4	8	.500	6	7	.857	2	2	4	2	4	0	2	3	0	34	17.0
Redick	2	2	51	8	23	.348	5	12	.417	7	7	1.000	0	8	8	5	2	0	0	1	0	28	14.0
Paul	1	1	28	5	11	.455	2	5	.400	1	1	1.000	0	5	5	13	2	0	1	0	0	13	13.0
Rivers	2	1	60	9	20	.450	2	7	.286	4	6	.667	0	5	5	12	7	0	1	8	2	24	12.0
Speights	2	0	26	3	8	.375	1	6	.167	2	2	1.000	2	5	7	0	1	0	2	2	0	9	4.5
Mbah a Moute	2	2	47	3	7	.429	0	4	.000	0	0	---	0	5	5	2	4	0	4	1	0	6	3.0
Felton	2	0	40	1	11	.091	1	2	.500	2	2	1.000	4	6	10	5	4	0	2	1	0	5	2.5
Bass	2	0	14	2	4	.500	0	0	---	0	0	---	1	1	2	0	1	0	0	0	1	4	2.0
W. Johnson	2	0	13	2	5	.400	0	3	.000	0	0	---	0	3	3	0	1	0	1	0	0	4	2.0
Pierce	1	0	11	1	2	.500	0	1	.000	0	0	---	0	2	2	1	2	0	0	0	0	2	2.0
Anderson	1	0	6	0	1	.000	0	1	.000	0	0	---	0	0	0	0	1	0	0	0	2	0	0.0
Clippers	2	480	88	179	.492	20	56	.357	37	52	.712	23	67	90	47	39	0	16	21	7	233	116.5	
Knicks	2	480	86	181	.475	14	51	.275	34	42	.810	26	63	89	49	41	0	15	24	6	220	110.0	

2016-17 Knicks vs. Clippers

Player	G	GS	Min	FG	FGA	Pct	3P	3PA	Pct	FT	FTA	Pct	OR	DR	Reb	Ast	PF	Dq	Stl	TO	Blk	Pts	Avg
Porzingis	2	2	59	19	35	.543	4	11	.364	3	4	.750	7	10	17	4	8	0	4	3	0	45	22.5
Anthony	2	2	63	16	34	.471	4	12	.333	8	9	.889	4	9	13	2	8	0	1	1	2	44	22.0
Rose	2	2	65	16	27	.593	0	1	.000	6	6	1.000	3	8	11	13	2	0	1	4	0	38	19.0
O'Quinn	1	1	28	8	13	.615	0	0	---	2	2	1.000	2	5	7	2	3	0	3	1	0	2	18.0
Baker	2	0	20	3	5	.600	0	2	1.000	0	0	---	0	3	3	2	2	0	2	1	0	8	8.0
Holiday	2	0	50	6	14	.429	2	8	.250	2	2	1.000	0	7	7	3	2	0	2	1	0	2	16.0
Randle (Tot)	1	0	11	2	3	.667	0	0	---	3	4	.750	1	0	1	3	3	0	0	1	0	7	7.0
Randle (NYK)	1	0	11	2	3	.667	0	0	---	3	4	.750	1	0	1	3	3	0	0	1	0	7	7.0
Hernangomez	2	1	37	3	14	.214	0	0	---	7	8	.875	7	11	18	4	3	0	0	2	0	13	6.5
Kuzminkas	2	0	37	4	14	.286	1	9	.111	3	3	1.000	2	2	4	4	5	0	1	5	0	12	6.0
Jennings	1	0	17	2	3	.667	0	1	.000	0	0	---	0	0	0	1	1	0	0	1	0	4	4.0
Lee	2	2	54	3	10	.300	0	4	.000	0	0	---	0	3	3	8	1	0	1	0	0	6	3.0
Vujacic	1	0	3	1	3	.333	1	3	.333	0	0	---	0	0	0	0	1	0	0	0	0	3	3.0
Plumlee	2	0	20	2	3	.667	0	0	---	0	4	.000	0	4	2	1	0	0	0	2	0	4	2.0
Thomas	1	0	15	1	3	.333	0	0	---	0	0	---	0	1	1	1	0	0	0	1	0	2	2.0
Knicks	2	480	86	181	.475	14	51	.275	34	42	.810	26	63	89	49	41	0	15	24	6	220	110.0	
Clippers	2	480	88	179	.492	20	56	.357	37	52	.712	23	67	90	47	39	0	16	21	7	233	116.5	

Los Angeles Lakers

2275 E. Mariposa Avenue
El Segundo, CA 90245
(310) 426-6000



LAST 20 SEASONS (15-24)

BLUE INDICATES WIN

1997-98				2007-08			
Nov. 7	at LAL	94-99	Dec. 23	vs. LAL	90-95		
Mar. 1	vs. LAL	101-89	Jan. 29	at LAL	109-120		
1998-99				2008-09			
Mar. 28	at LAL	91-99	Dec. 16	at LAL	114-116		
Nov. 19	vs. LAL	85-92	Feb. 2	vs. LAL	117-126		
Apr. 2	at LAL	82-106	2009-10				
2000-01				Nov. 24	at LAL	90-100	
Jan. 28	vs. LAL	91-81	Jan. 22	vs. LAL	105-115		
Apr. 1	at LAL	79-78	2010-11				
2001-02				Jan. 9	at LAL	87-109	
Feb. 24	vs. LAL	91-107	Feb. 11	vs. LAL	96-113		
Mar. 10	at LAL	103-117	2011-12				
2002-03				Dec. 29	at LAL	82-99	
Feb. 6	vs. LAL	109-114	Feb. 10	vs. LAL	92-85		
Feb. 16	at LAL	117-110	2012-13				
2003-04				Dec. 13	vs. LAL	116-107	
Nov. 19	vs. LAL	83-104	Dec. 25	at LAL	94-100		
Dec. 9	at LAL	90-98	2013-14				
2004-05				Jan. 26	vs. LAL	110-103	
Feb. 28	vs. LAL	117-115*	Mar. 25	at LAL	96-127		
Mar. 29	at LAL	107-117	2014-15				
2005-06				Feb. 1	vs. LAL	92-80	
Nov. 16	at LAL	92-97	Mar. 12	at LAL	101-94		
Jan. 31	vs. LAL	97-130	2015-16				
2006-07				Nov. 8	vs. LAL	99-95	
Jan. 30	vs. LAL	99-94	Mar. 13	at LAL	90-87		
Feb. 13	at LAL	107-106	2016-17				
2007-08				Dec. 11	at LAL	118-112	
2008-09				Feb. 6	vs. LAL	107-121	

2017-18 SCHEDULE

Tuesday Dec. 12.....vs. L.A. Lakers..... 7:00 p.m.
Sunday Jan. 21.....at L.A. Lakers..... 3:30 p.m.

2016-17 Lakers vs. Knicks

Player	G	GS	Min	FG	FGA	Pct	3P	3PA	Pct	FT	FTA	Pct	OR	DR	Reb	Ast	PF	Dq	Stl	TO	Blk	Pts	Avg
Williams	2	0	52	12	24	.500	5	12	.417	17	17	1.000	1	7	8	9	3	0	3	9	0	46	23.0
Young	2	2	42	11	26	.423	4	16	.250	6	7	.857	3	6	9	0	4	0	1	0	0	32	16.0
Randle	2	2	51	14	26	.538	0	0	---														

Memphis Grizzlies

191 Beale Street
Memphis, TN 38103
(901) 205-1234



General Manager..... Chris Wallace
Head Coach..... David Fizdale
Assistant Head Coach..... J.B. Bickerstaff
Associate Coaches..... Keith Smart, Bob Bender,
Nick Van Exel, Adam Mazarei
Head Athletic Trainer..... Jim Scholler
Director, Communications & Publications..... Jason Wallace
Home Court..... FedEx Forum (18,119)
Radio..... Eric Hasseltine, Hank McDowell, Elliot Perry
(WMMF ESPN 92.9 FM/680 AM)
Television..... Pete Pranic, Brevin Knight, Sean Tuohy,
Rob Fischer, Chris Vernon (Fox Sports Southeast)

Overall Record.....20-21
Home Record.....11-9
MSG IV Record.....11-9
Road Record.....9-12
FedEx Forum Record.....3-10
Neutral Record.....0-0

Knicks High Points.....35, J.R. Smith, Mar. 27, 2013
Grizzlies High Points.....37, Marc Gasol, Jan. 16, 2016

Knicks Team High Points.....132, Nov. 12, 2008
Grizzlies Team High Points.....130, Apr. 2, 2008

Overall Streak.....Lost 1
Home Streak.....Won 1
Road Streak.....Lost 6

LAST 20 SEASONS (18-19)

BLUE INDICATES WIN

1997-98				2007-08			
Nov. 23	vs. VAN	104-84	Mar. 21	vs. MEM	106-120		
Mar. 27	at VAN	97-89	Apr. 2	at MEM	114-130		
1998-99				2008-09			
Did Not Play				Nov. 12	at MEM	132-103	
1999-00				Jan. 23	vs. MEM	108-88	
2000-01				2009-10			
Mar. 7	vs. VAN	111-86	Feb. 27	vs. MEM	109-120		
Mar. 31	at VAN	89-83	Mar. 12	at MEM	112-119		
2001-02				2010-11			
Nov. 27	vs. VAN	97-72	Mar. 9	at MEM	110-108		
Mar. 29	at VAN	68-89	Mar. 17	vs. MEM	120-99		
2002-03				2011-12			
Dec. 20	vs. MEM	88-90	Jan. 12	at MEM	83-94		
Mar. 19	at MEM	101-92	2012-13				
2003-04				Nov. 16	at MEM	95-105	
Jan. 31	at MEM	108-102	Mar. 27	vs. MEM	108-101		
Mar. 11	vs. MEM	85-87	2013-14				
2004-05				Dec. 21	vs. MEM	87-95	
Dec. 26	at MEM	98-94	Feb. 18	at MEM	93-98		
Mar. 24	vs. MEM	97-111	2014-15				
2005-06				Jan. 5	at MEM	83-105	
Dec. 7	at MEM	88-96	Mar. 23	vs. MEM	82-103		
2006-07				2015-16			
Mar. 1	at MEM	99-101	Jan. 16	at MEM	95-103		
Mar. 24	vs. MEM	75-91	Feb. 5	vs. MEM	85-91		
2006-07				2016-17			
Nov. 1	at MEM	118-117***	Oct. 29	vs. MEM	111-104		
Dec. 4	vs. MEM	98-90	Apr. 7	at MEM	88-101		

2017-18 SCHEDULE

Wednesday Dec. 6.....	vs. Memphis.....	7:30 p.m.
Wednesday Jan. 17.....	at Memphis.....	8:00 p.m.

2016-17 Grizzlies vs. Knicks

Player	G	GS	Min	FG	FGA	Pct	3P	3PA	Pct	FT	FTA	Pct	OR	DR	Reb	Ast	PF	Dq	Stl	TO	Blk	Pts	Avg
Conley	2	2	57	16	26	.615	7	12	.583	3	4	.750	2	6	8	11	2	0	1	7	0	42	21.0
Gasol	2	2	65	9	28	.321	3	8	.375	15	15	1.000	2	14	16	6	6	0	0	3	4	36	18.0
Ennis	1	1	27	5	7	.714	2	3	.667	4	5	.800	1	3	4	1	3	0	0	1	0	16	16.0
Martin	1	0	13	5	9	.556	2	2	1.000	1	2	.500	2	1	3	0	5	0	1	1	0	13	13.0
Selden (Tot)	1	0	32	5	7	.714	0	0	---	3	4	.750	1	1	2	2	3	0	0	3	0	13	13.0
Selden (MEM)	1	0	32	5	7	.714	0	0	---	3	4	.750	1	1	2	2	3	0	0	3	0	13	13.0
Allen	1	1	19	5	8	.625	0	0	---	0	0	---	2	2	4	0	1	0	0	0	0	10	10.0
Green	2	2	60	9	19	.474	1	5	.200	1	2	.500	3	10	13	1	7	1	0	1	2	20	10.0
Carter	2	1	54	6	9	.667	5	8	.625	0	0	---	1	6	7	4	2	0	1	0	2	17	8.5
Randolph	2	0	36	6	22	.273	1	1	1.000	2	2	1.000	3	10	13	3	4	0	0	3	0	15	7.5
Baldwin	2	0	24	3	5	.600	2	2	1.000	0	0	---	0	2	2	3	1	0	0	2	0	8	4.0
Wright	1	0	14	2	2	1.000	0	0	---	0	0	---	1	1	2	1	0	0	0	0	2	4	4.0
Williams	1	0	9	1	2	.500	1	2	.500	0	2	.000	0	0	0	1	1	0	2	0	0	3	3.0
Daniels	2	0	20	1	6	.167	0	4	.000	2	2	1.000	0	0	0	1	3	0	0	0	0	4	2.0
Harrison	2	1	47	2	10	.200	0	5	.000	0	0	---	0	4	4	5	6	0	1	3	0	4	2.0
Davis	2	0	3	0	1	.000	0	0	---	0	0	---	0	0	0	0	0	0	0	0	0	1	0.0
Grizzlies	2	480	75	161	.466	24	52	.462	31	38	.816	18	60	78	39	44	1	6	26	11	205	102.5	
Knicks	2	480	78	164	.476	12	49	.245	31	52	.596	21	61	82	44	41	1	12	24	8	199	99.5	

2016-17 Knicks vs. Grizzlies

Player	G	GS	Min	FG	FGA	Pct	3P	3PA	Pct	FT	FTA	Pct	OR	DR	Reb	Ast	PF	Dq	Stl	TO	Blk	Pts	Avg	
Porzingis	1	1	36	7	11	.636	1	4	.250	6	8	.750	0	5	5	2	5	0	0	0	0	1	21	21.0
Anthony	1	1	36	5	15	.333	1	5	.200	9	12	.750	0	6	6	5	2	0	0	3	0	20	20.0	
Lee	2	2	61	13	24	.542	4	8	.500	2	2	1.000	1	5	6	4	1	0	2	0	0	32	16.0	
Ndour	1	1	29	7	9	.778	0	0	---	1	2	.500	2	5	7	0	1	0	1	1	3	15	15.0	
Rose	1	1	32	6	13	.462	0	1	.000	1	2	.500	1	3	4	3	2	0	2	0	1	13	13.0	
Holiday	2	1	47	9	20	.450	2	9	.222	0	0	---	1	1	2	3	3	0	3	1	1	20	10.0	
Kuzminskas	1	0	23	5	12	.417	0	4	.000	0	0	---	0	1	1	0	0	0	0	0	0	10	10.0	
O'Quinn	2	0	39	7	13	.538	0	1	.000	6	9	.667	3	6	9	4	8	0	1	1	1	20	10.0	
Hernangomez	2	1	37	6	10	.600	0	0	---	3	7	.429	4	8	12	3	4	0	2	4	0	15	7.5	
Vujacic	1	0	21	2	8	.250	2	7	.286	1	2	.500	2	3	5	3	2	0	0	0	0	7	7.0	
Jennings	1	0	16	2	4	.500	2	4	.500	0	0	---	0	2	2	3	1	0	1	2	0	6	6.0	
Noah	1	1	22	2	2	1.000	0	0	---	2	6	.333	1	9	10	7	6	1	0	4	1	6	6.0	
Thomas	1	0	19	3	5	.600	0	1	.000	0	0	---	1	2	3	0	1	0	0	0	0	6	6.0	
Plumlee	1	0	15	2	5	.400	0	0	---	0	2	.000	5	2	7	0	3	0	0	0	0	4	4.0	
Baker	1	1	31	1	7	.143	0	3	.000	0	0	---	0	2	2	7	2	0	0	1	0	2	2.0	
Randle (Tot)	1	0	18	1	6	.167	0	2	.000	0	0	---	0	1	1	0	0	0	0	1	0	2	2.0	
Randle (NYK)	1	0	18	1	6	.167	0	2	.000	0	0	---	0	1	1	0	0	0	0	1	0	2	2.0	
Knicks	2	480	78	164	.476	12	49	.245	31	52	.596	21	61	82	44	41	1	12	24	8	199	99.5		
Grizzlies	2	480	75	161	.466	24	52	.462	31	38	.816	18	60	78	39	44	1	6	26	11	205	102.5		

Miami Heat

601 Biscayne Boulevard
Miami, FL 33132
(786) 777-4328



LAST 10 SEASONS (14-22)

BLUE INDICATES WIN

2007-08				2012-13			
Nov. 11	vs. MIA	72-75	Nov. 2	vs. MIA	104-84		
Jan. 19	at MIA	88-84	Dec. 6	at MIA	112-92		
Mar. 12	at MIA	91-88	Mar. 3	vs. MIA	93-99		
Mar. 26	vs. MIA	103-96*	Apr. 2	at MIA	102-90		
2008-09				2013-14			
Oct. 29	vs. MIA	120-115	Jan. 9	vs. MIA	102-92		
Feb. 12	at MIA	115-120	Feb. 1	vs. MIA	91-106		
Apr. 28	at MIA	105-122	Feb. 27	at MIA	82-108		
2009-10				2014-15			
Oct. 28	at MIA	93-115	Nov. 30	vs. MIA	79-86		
Dec. 25	vs. MIA	87-93	Feb. 9	at MIA	95-109		
Apr. 11	vs. MIA	98-111	Feb. 20	vs. MIA	87-111		
2010-11				2015-16			
Dec. 17	vs. MIA	91-113	Nov. 23	at MIA	78-95		
Dec. 28	at MIA	98-106	Nov. 27	vs. MIA	78-97		
Jan. 27	at MIA	93-88	Jan. 6	at MIA	98-90		
Feb. 27	at MIA	91-86	Feb. 28	vs. MIA	81-98		
2011-12				2016-17			
Jan. 27	at MIA	89-					

Milwaukee Bucks

1001 North Fourth Street
Milwaukee, WI 53203
(414) 227-0500



General Manager.....Jon Horst
Head Coach.....Jason Kidd
Assistant Coaches.....Joe Prunty, Eric Hughes, Greg Foster,
Sean Sweeney, Stacey Augmon, Frank Johnson, Josh Broghamer
Head Athletic Trainer.....Scott Faust
Vice President of Public Relations.....Dan Smyczek
Home Court.....BMO Harris Bradley Center (18,171)
Radio.....Ted Davis, Dennis Krause (WTMJ 620 AM)
Television.....Jim Paschke, Gus Johnson, Marques Johnson,
Jon McGlocklin (Fox Sports Wisconsin)

Overall Record.....101-105
Home Record.....58-44
MSG IV Record.....58-44
Road Record.....41-62
BMO Harris Bradley Center Record.....25-29
Neutral Record.....1-0

Knicks High Points.....50, Allan Houston, Mar. 16, 2003
Bucks High Points.....41, Kareem Abdul-Jabbar, Jan. 2, 1970

Knicks Team High Points.....150, Dec. 16, 1977***
Bucks Team High Points.....152, Dec. 16, 1977***

Overall Streak.....Lost 1
Home Streak.....Lost 1
Road Streak.....Lost 1

LAST 10 SEASONS (17-20)

BLUE INDICATES WIN

2007-08				2012-13			
Nov. 30	vs. MIL	91-88	Nov. 28	at MIL	102-88		
Feb. 9	at MIL	99-98	Feb. 1	vs. MIL	96-86		
Apr. 1	at MIL	115-119*	Apr. 5	vs. MIL	101-93		
2008-09				2013-14			
Nov. 2	vs. MIL	86-94	Oct. 30	vs. MIL	90-83		
Nov. 21	at MIL	87-104	Dec. 18	at MIL	107-101**		
Dec. 19	vs. MIL	81-105	Feb. 3	at MIL	98-101		
Mar. 10	at MIL	120-112	Mar. 15	vs. MIL	115-94		
2009-10				2014-15			
Nov. 7	at MIL	87-102	Nov. 18	at MIL	113-117		
Feb. 5	vs. MIL	107-114	Jan. 4	vs. MIL	82-95		
Feb. 22	vs. MIL	67-83	Jan. 15	at MIL	79-95		
2010-11				2015-16			
Nov. 9	at MIL	80-107	Apr. 10	vs. MIL	91-99		
Feb. 23	vs. MIL	114-108	Oct. 28	at MIL	122-97		
Mar. 20	at MIL	95-100	Nov. 6	vs. MIL	92-99		
Mar. 25	vs. MIL	96-102	Dec. 5	at MIL	91-106		
2011-12				2016-17			
Jan. 20	vs. MIL	86-100	Jan. 10	vs. MIL	100-88		
Mar. 9	at MIL	114-119	Jan. 4	vs. MIL	104-105		
Mar. 26	vs. MIL	89-80	Jan. 6	at MIL	116-111		
Apr. 11	at MIL	111-107	Mar. 8	at MIL	93-104		

2017-18 SCHEDULE

Friday Feb. 2.....at Milwaukee.....8:00 p.m.
Tuesday Feb. 6.....vs. Milwaukee.....7:30 p.m.
Friday Mar. 9.....at Milwaukee.....8:00 p.m.
Saturday Apr. 7.....vs. Milwaukee.....7:30 p.m.

2016-17 Bucks vs. Knicks

Player	G	GS	Min	FG	FGA	Pct	3P	3PA	Pct	FT	FTA	Pct	OR	DR	Reb	Ast	PF	Dq	Stl	TO	Blk	Pts	Avg	
Antetokounmpo	3	3	118	30	60	.500	3	10	.300	21	26	.808	9	22	31	13	8	0	7	9	11	84	28.0	
Parker	2	2	75	14	28	.500	5	9	.556	7	12	.583	1	7	8	5	0	1	3	0	40	20.0		
Middleton	1	1	28	7	9	.778	4	6	.667	0	0	---	0	3	3	4	2	0	1	0	1	18	18.0	
Monroe	3	0	88	19	35	.543	0	0	---	16	27	.593	7	17	24	11	7	0	5	5	3	54	18.0	
Dellavedova	1	0	26	3	8	.375	2	6	.333	2	2	1.000	0	2	3	0	0	0	3	0	10	10.0		
Televic	3	0	44	8	16	.500	6	13	.462	5	6	.833	1	1	2	1	0	0	1	2	0	27	9.0	
Brogdon	3	3	91	10	31	.323	0	0	---	7	0	0.000	2	11	13	16	5	0	1	2	0	26	8.7	
Snell	3	3	97	9	20	.450	6	12	.500	2	2	1.000	1	12	13	2	3	0	4	4	2	26	8.7	
Jones (Tot)	2	0	32	6	12	.500	0	0	---	4	5	.800	1	6	7	1	0	0	1	1	4	16	8.0	
Beasley	2	0	22	3	7	.429	1	2	.500	3	3	1.000	0	0	0	2	5	0	0	3	1	10	5.0	
Terry	3	0	75	5	12	.417	2	8	.250	1	1	1.000	1	11	12	8	7	0	5	2	2	0	13	4.3
Maker	1	1	11	2	7	.286	0	2	.000	0	0	---	1	2	3	0	1	0	0	0	0	4	4.0	
Haves (Tot)	4	0	47	4	13	.308	1	7	.143	4	4	1.000	4	6	10	3	3	0	1	4	3	13	3.3	
Haves (MIL)	1	0	8	1	2	.500	0	1	.000	0	0	---	1	1	2	1	0	0	0	1	0	2	2.0	
Henson	2	2	34	2	5	.400	0	0	---	2	2	1.000	1	8	9	1	4	0	0	0	2	6	3.0	
Plumlee	1	0	4	0	2	.000	0	0	---	0	0	---	0	1	1	0	0	0	0	1	0	0	0.0	
Bucks	3	3	720	113	242	.467	29	76	.382	65	87	.747	25	98	123	70	47	0	25	36	20	320	106.7	
Knicks	3	3	720	122	261	.467	33	72	.458	36	51	.706	36	93	129	77	60	3	18	45	15	313	104.3	

2016-17 Knicks vs. Bucks

Player	G	GS	Min	FG	FGA	Pct	3P	3PA	Pct	FT	FTA	Pct	OR	DR	Reb	Ast	PF	Dq	Stl	TO	Blk	Pts	Avg
Anthony	3	3	116	24	56	.429	10	20	.500	14	20	.700	3	18	21	20	9	0	4	6	0	72	24.0
Porzingis	2	2	67	14	29	.483	5	9	.556	4	6	.667	1	13	14	2	8	1	0	3	6	37	18.5
Rose	3	3	104	24	48	.500	1	3	.333	4	4	1.000	0	6	6	18	1	0	1	8	0	53	17.7
Lee	3	3	109	11	26	.423	7	13	.538	5	6	.833	3	8	11	11	2	0	2	1	2	34	11.3
Randle (Tot)	1	0	16	3	6	.500	2	4	.500	2	2	1.000	0	2	2	1	5	0	1	0	0	10	10.0
Noah	2	2	51	8	13	.615	0	0	---	0	2	.000	12	13	25	3	11	1	0	4	1	16	8.0
Kuzminskas	3	0	37	9	16	.563	3	9	.333	1	2	.500	2	3	5	2	4	0	2	2	1	22	7.3
O'Quinn	3	0	52	10	22	.455	0	0	---	1	2	.500	7	7	14	3	6	0	2	1	4	21	7.0
Hernangomez	2	1	30	6	11	.545	0	0	---	1	3	.333	3	10	13	1	6	1	2	6	1	13	6.5
Thomas	3	1	82	7	18	.389	3	6	.500	2	2	1.000	3	9	12	3	10	0	4	3	0	19	6.3
Baker	2	0	21	3	8	.375	1	5	.200	4	4	1.000	1	2	3	5	1	0	0	0	0	11	5.5
Holiday	3	0	30	5	9	.556	2	4	.500	0	0	---	1	3	4	3	1	0	1	3	0	12	4.0
Jennings	2	0	21	1	5	.200	1	3	.333	0	0	---	0	1	1	6	1	0	0	5	0	3	1.5
Knicks	3	3	720	122	261	.467	33	72	.458	36	51	.706	36	93	129	77	60	3	18	45	15	313	104.3
Bucks	3	3	720	113	242	.467	29	76	.382	65	87	.747	25	98	123	70	47	0	25	36	20	320	106.7



600 Hennepin Avenue,
Suite 300
Minneapolis, MN 55403
(612) 673-1600

LAST 20 SEASONS (18-20)

BLUE INDICATES WIN

1997-98				2007-08			
Dec. 11	vs. MIN	107-103	Nov. 4	vs. MIN	97-93		
Feb. 4	at MIN	88-95	Mar. 22	at MIN	93-114		
1998-99				2008-09			
Feb. 25	vs. MIN	115-113*	Dec. 26	vs. MIN	107-120		
1999-00				2009-10			
Nov. 11	at MIN	90-93	Jan. 26	vs. MIN	132-105		
Feb. 16	vs. MIN	93-89	Jan. 31	at MIN	91-112		
2000-01				2010-11			
Dec. 2	vs. MIN	100-90	Jan. 26	vs. MIN	132-105		
Dec. 30	at MIN	88-79	Jan. 31	at MIN	91-112		
2001-02				2011-12			
Nov. 6	at MIN	94-104	Feb. 11	at MIN	100-98		
Mar. 29	vs. MIN	77-98	2012-13				
2002-03				2013-14			
Nov. 24	vs. MIN	88-106	Dec. 23	vs. MIN	94-91		
Mar. 2	at MIN	90-99	Feb. 8	at MIN	100-94		
2003-04				2014-15			
Nov. 26	at MIN	97-92	Nov. 3	vs. MIN	100-109		
Dec. 23	vs. MIN	92-98	Mar. 5	vs. MIN	118-106		
2004-05				2015-16			
Nov. 3	at MIN	93-99	Nov. 19	at MIN	99-115		
Dec. 29	vs. MIN	100-87	Mar. 19	vs. MIN	92-95*		
2005-06				2016-17			
Jan. 16	vs. MIN	90-96	Dec. 16	vs. MIN	107-102		
Mar. 26	at MIN	94-98	Feb. 20	at MIN	103-95		
2006-07				2017-18			
Nov. 22	at MIN	89-107	Nov. 30	at MIN	106-104		
Apr. 6	vs. MIN	94-99	Dec. 2	vs. MIN	118-114		

2017-18 SCHEDULE

Friday Jan. 12.....at Minnesota.....8:00 p.m.
Friday Mar. 23.....vs. Minnesota.....7:30 p.m.

2016-17 Timberwolves vs. Knicks

Player	G	GS	Min	FG	FGA	Pct	3P	3PA	Pct	FT	FTA	Pct	OR	DR	Reb	Ast	PF	Dq	Stl	TO	Blk	Pts	Avg
Towns	2	2	72	20	40	.500	3	8	.375	24	28	.857	6	20	26	3	6	0	1	8	6	67	33.5
LaVine	2	2	82	14	31	.452	3	12	.250	9	9	1.000	1	3	4	4	4	0	2	5	0	40	20.0
Wiggins	2	2	76	14	34	.412	3	6	.500	7	9	.778	3	7	10	8	5	0	2	2	0	38	19.0
Casspi (Tot)	2	0	40	6	9	.667	1	2	.500	5	5	1.000	0	6	6	2	3	0	1	1	0	18	9.0
Bjelica	2	0	37	7	18	.389	3	11	.273	0	0	---	2	5	7	5	4	0	1	1	0	17	8.5
Muhammad	2	0	28	7	14	.500	2	5	.400	1	2	.500	1	2	3	1	2	0	0	2	0	17	8.5
Aldrich	2	0	33	5	7	.714	0	0	---	2	2	1.000	5	9	14	2	3	0	2	0	4	12	6.0
Rubio	2	2	68																				

New Orleans Pelicans

5800 Airline Drive
Metairie, LA 70003
(504) 593-4700



General Manager..... Dell Demps
Head Coach..... Alvin Gentry
Assistant Head Coach..... Darren Erman
Associate Coaches..... Chris Finch, Fred Vinson, Kevin Hanson,
Jamelie McMillan, Elvis Valcarcel
Head Athletic Trainer..... Duane Brooks
Senior Vice President of Communications/Broadcasting..... Greg Bensel
Home Court..... Smoothie King Center (16,867)
Radio..... Sean Kelley, John DeShazier (WRNO 99.5 FM)
Television..... Joel Meyers, David Wesley, Jen Hale
(Fox Sports New Orleans)

Overall Record..... 15-17
Home Record..... 8-8
MSG IV Record..... 8-8
Road Record..... 7-9
Smoothie King Center Record..... 7-7
Neutral Record..... 0-0

Knicks High Points..... 42, Carmelo Anthony, Feb. 19, 2014
Pelicans High Points..... 40, Anthony Davis, Jan. 9, 2017

Knicks Team High Points..... 117, Nov. 2, 2009
Pelicans Team High Points..... 118, Apr. 4, 2008

Overall Streak..... Lost 3
Home Streak..... Lost 1
Road Streak..... Lost 3

LAST 15 SEASONS (15-15)

BLUE INDICATES WIN

2002-03			2009-10		
Nov. 10	vs. NOH	91 -97*	Nov. 2	vs. NOH	117 -111
Nov. 22	at NOH	97 -105*	Dec. 11	at NOH	113 -96
Nov. 30	vs. NOH	92 -86*	2010-11		
Mar. 19	at NOH	96 -101	Dec. 3	at NOH	100 -92
2003-04			Mar. 2	vs. NOH	107 -88
Nov. 29	vs. NOH	79 -74	2011-12		
Feb. 11	at NOH	98 -106	Feb. 17	vs. NOH	85 -89
Apr. 12	at NOH	101 -97	Nov. 20	at NOH	102 -80
2004-05			2012-13		
Dec. 8	at NOH	86 -79	Jan. 13	vs. NOH	100 -87
Jan. 11	vs. NOH	82 -88	2013-14		
2005-06			Dec. 1	vs. NOP	99 -103
Jan. 21	vs. NOK	98-109	Feb. 19	at NOP	98 -91
Feb. 10	at NOK	100-111	2014-15		
2006-07			Dec. 9	at NOP	93-104
Mar. 16	vs. NOK	90-92	Jan. 19	vs. NOP	99-92
Mar. 31	at NOK	94-103	2015-16		
2007-08			Nov. 15	vs. NOP	95-87
Mar. 3	vs. NOH	88 -100	Mar. 28	at NOP	91-99
Apr. 4	at NOH	110 -118	2016-17		
2008-09			Dec. 30	at NOP	92 - 114
Jan. 12	at NOH	101 -95	Jan. 9	vs. NOP	96 - 110
Mar. 27	vs. NOH	103 -93			

2017-18 SCHEDULE

Saturday Dec. 30.....at New Orleans..... 7:00 p.m.
Sunday Jan. 14.....vs. New Orleans..... 3:30 p.m.

2016-17 Pelicans vs. Knicks

Player	G	GS	Min	FG	FGA	Pct	3P	3PA	Pct	FT	FTA	Pct	OR	DR	Reb	Ast	PF	Dq	Stl	TO	Blk	Pts	Avg
Cousins (Tot)	2	2	80	18	56	.321	4	16	.250	24	28	.857	8	17	25	10	2	0	4	5	4	64	32.0
Davis	2	2	63	23	40	.575	1	1	1.000	16	18	.889	5	31	36	4	5	0	2	5	3	63	31.5
Evans	2	0	39	10	20	.500	4	10	.400	4	4	1.000	0	7	7	8	2	0	0	4	0	28	14.0
Hield	2	2	51	7	16	.438	5	10	.500	4	4	1.000	0	5	5	4	0	0	3	1	0	23	11.5
Holiday	2	2	60	8	18	.444	1	4	.250	4	5	.800	0	8	8	18	2	0	2	3	2	21	10.5
Moore	2	0	51	9	17	.529	2	4	.500	0	0	---	2	3	5	5	3	0	0	2	0	20	10.0
Cunningham	2	2	65	6	12	.500	5	7	.714	0	0	---	1	5	6	0	2	0	2	0	1	17	8.5
Jones	2	0	32	6	12	.500	0	0	---	4	5	.800	1	6	7	1	0	0	1	1	4	16	8.0
Hill	2	2	51	5	11	.455	2	7	.286	0	0	---	0	2	2	1	5	0	2	2	1	12	6.0
Galloway	2	0	40	4	16	.250	3	11	.273	0	0	---	0	2	2	2	2	0	0	1	1	11	5.5
Motiejunas (Tot)	1	0	16	1	2	.500	1	1	1.000	0	0	---	1	2	3	3	2	0	2	2	0	3	3.0
Motiejunas (NOP)	1	0	16	1	2	.500	1	1	1.000	0	0	---	1	2	3	3	2	0	2	2	0	3	3.0
Diallo	1	0	5	0	4	.000	0	0	---	0	0	---	0	0	0	0	2	0	0	0	0	0	0.0
Frazier	1	0	5	0	1	.000	0	1	.000	0	0	---	0	0	0	0	1	0	1	0	0	0	0.0
Pelicans	2	480	79	169	.467	24	56	.429	32	36	.889	10	71	81	46	26	0	15	24	12	214	107.0	
Knicks	2	480	71	178	.399	18	52	.346	28	32	.875	22	73	95	35	36	0	12	29	10	188	94.0	

2016-17 Knicks vs. Pelicans

Player	G	GS	Min	FG	FGA	Pct	3P	3PA	Pct	FT	FTA	Pct	OR	DR	Reb	Ast	PF	Dq	Stl	TO	Blk	Pts	Avg
Anthony	2	2	66	15	37	.405	3	8	.375	11	13	.846	1	18	19	4	4	0	1	5	0	44	22.0
Rose	1	1	38	9	21	.429	1	2	.500	1	1	1.000	0	2	2	1	2	0	3	4	0	20	20.0
Porzingis	2	2	62	11	33	.333	0	6	.000	8	9	.889	3	13	16	4	6	0	2	2	4	30	15.0
Jennings	2	1	57	10	22	.455	5	12	.417	0	0	---	1	7	8	7	1	0	3	3	0	25	12.5
Holiday	2	0	48	6	18	.333	3	12	.250	2	2	1.000	1	7	8	4	3	0	0	2	1	17	8.5
Thomas	2	0	37	4	10	.400	3	4	.750	3	4	.750	1	1	2	0	3	0	0	0	0	14	7.0
Baker	1	0	25	3	5	.600	0	0	---	0	0	---	0	7	7	4	2	0	1	2	0	6	6.0
Vujacic	2	1	32	3	7	.429	2	4	.500	3	3	1.000	0	2	2	3	2	0	1	1	1	11	5.5
Lee	1	1	28	2	8	.250	1	3	.333	0	0	---	2	0	2	1	1	0	0	0	0	5	5.0
Hernangomez	2	0	20	4	5	.800	0	0	---	0	0	---	3	3	6	3	1	0	0	0	3	8	4.0
Noah	2	2	34	2	6	.333	0	0	---	0	0	---	6	10	16	4	7	0	0	5	2	4	2.0
O'Quinn	2	0	18	2	5	.400	0	0	---	0	0	---	3	1	4	0	3	0	0	0	2	4	2.0
Ndour	1	0	15	0	1	.000	0	1	.000	0	0	---	1	2	3	0	1	0	1	0	0	0	0.0
Knicks	2	480	71	178	.399	18	52	.346	28	32	.875	22	73	95	35	36	0	12	29	10	188	94.0	
Pelicans	2	480	79	169	.467	24	56	.429	32	36	.889	10	71	81	46	26	0	15	24	12	214	107.0	

Oklahoma City Thunder

208 Thunder Drive
Oklahoma City, OK 73102
(405) 208-4800



LAST 20 SEASONS (16-21)

BLUE INDICATES WIN

1997-98			2007-08		
Jan. 11	vs. SEA	92 -91	Dec. 12	vs. SEA	110 -117
Mar. 28	at SEA	78 -104	Feb. 2	at SEA	85 -86
1998-99			2008-09		
Did Not Play			Nov. 14	vs. OCT	116 -106
1999-00			Jan. 6	at OCT	99 -107
Jan. 24	vs. SEA	112 -106	2009-10		
Mar. 29	at SEA	110 -95	Jan. 11	at OCT	88 -106
2000-01			Feb. 20	vs. OCT	118 -121*
Nov. 14	at SEA	75 -96	2010-11		
Feb. 27	vs. SEA	101 -92	Dec. 22	vs. OCT	112 -98
2001-02			Jan. 22	at OCT	98 -101
Mar. 1	vs. SEA	89 -87	2011-12		
Apr. 5	at SEA	86 -83	Jan. 14	at OCT	92 -104
2002-03			2012-13		
Dec. 10	vs. SEA	97 -80	Mar. 7	vs. OCT	94 -95
Feb. 19	at SEA	94 -103	Apr. 7	at OCT	125 -120
2003-04			2013-14		
Dec. 3	at SEA	87 -95	Dec. 25	vs. OCT	94 -120
Jan. 16	vs. SEA	108 -88	Feb. 9	at OCT	100 -112
2004-05			2014-15		
Mar. 13	vs. SEA	80 -90	Nov. 28	at OCT	78 -105
Mar. 25	at SEA	101 -109*	Jan. 28	vs. OCT	100 -92
2005-06			2015-16		
Dec. 6	at SEA	104 -101	Nov. 20	at OCT	93 -90
Jan. 8	vs. SEA	120 -116	Jan. 26	vs. OCT	122 -128*
2006-07			2016-17		
Jan. 5	at SEA	111 -93	Nov. 28	vs. OCT	103 -112
Mar. 6	vs. SEA	99 -100	Feb. 15	at OCT	105 -116

2017-18 SCHEDULE

Thursday Oct. 19.....at Oklahoma City..... 8:00 p.m.
Saturday Dec. 16.....vs. Oklahoma City..... 7:30 p.m.

2016-17 Thunder vs. Knicks

Player	G	GS	Min	FG	FGA	Pct	3P	3PA	Pct	FT	FTA	Pct	OR	DR	Reb	Ast	PF	Dq	Stl	TO	Blk	Pts	Avg
Westbrook	2	2	74	22	45	.489	5	8	.625	16	20	.800	8	23	31	26	3	0	5	13	1	65	32.5
Kanter	1	0	28	12	17	.706	0	1	.000	3	5	.600	6	4	10	0	4	0	0	1	3	27	27.0
Oladipo	2	2	68	13	28	.464	3	10	.300	0	0	---	0	8	8	6	3	0	2	2	2	29	14.5
Adams	2	2	63	11	20	.550	0	0	---	3	4	.750	7	10	17	1	3	0	0	2	1</		

Orlando Magic

8701 Maitland Summit Boulevard
Orlando, FL 32810
(407) 916-2400



President of Basketball Operations..... Jeff Weltman
Head Coach..... Frank Vogel
Assistant Coaches Chad Forcier, Corliss Williamson, David Adelman, Jay Hernandez, Matt Hill
Head Athletic Trainer..... Keon Weisse
Chief Communications Officer..... Joel Glass
Home Court..... Amway Center (18,846)
Radio..... Dennis Neumann, Richie Aduabato (ESPN 580 AM); Joey Colon (Spanish 98.1 FM WNUF)
Television..... David Steele, Jeff Turner, Dante Marchitelli (Fox Sports Florida)

Overall Record..... 53-53
Home Record..... 29-24
MSG IV Record..... 29-24
Road Record..... 24-29
Amway Center Record..... 7-5
Neutral Record..... 0-0

Knicks High Points..... 44, Carmelo Anthony, Feb. 21, 2014**
Magic High Points..... 41, Shaquille O'Neal, Feb. 28, 1995
..... 41, Shaquille O'Neal, Feb. 5, 1995*
..... 41, Shaquille O'Neal, Nov. 10, 1994

Knicks Team High Points..... 128, Nov. 7, 1991
Magic Team High Points..... 129, Feb. 21, 2014**

Overall Streak..... Won 2
Home Streak..... Lost 1
Road Streak..... Won 2

LAST 10 SEASONS (18-17)

BLUE INDICATES WIN

2007-08				2012-13			
Nov. 9	vs. ORL	102-112		Nov. 13	at ORL	99-89	
Dec. 26	at ORL	96-110		Jan. 5	at ORL	114-106	
Mar. 1	at ORL	92-118		Jan. 30	vs. ORL	113-97	
Apr. 6	at ORL	100-90		Mar. 20	vs. ORL	106-94	
2008-09				2013-14			
Feb. 25	vs. ORL	109-114		Dec. 6	vs. ORL	121-83	
Mar. 21	at ORL	103-110		Dec. 23	at ORL	103-98	
Mar. 23	vs. ORL	102-106		Feb. 21	at ORL	121-129**	
Apr. 10	at ORL	105-95					
2009-10				2014-15			
Nov. 29	vs. ORL	102-114		Nov. 12	vs. ORL	95-97	
Dec. 2	at ORL	104-118		Jan. 23	vs. ORL	113-106	
Apr. 9	at ORL	103-118		Feb. 11	at ORL	83-89	
				Apr. 11	at ORL	80-79	
2010-11				2015-16			
Dec. 30	at ORL	103-112		Nov. 25	at ORL	91-100	
Mar. 1	at ORL	110-116		Dec. 21	vs. ORL	99-107	
Mar. 23	vs. ORL	99-111		Feb. 26	vs. ORL	108-95	
Mar. 28	vs. ORL	113-106*					
2011-12				2016-17			
Jan. 16	vs. ORL	93-102		Dec. 22	vs. ORL	106-95	
Mar. 28	vs. ORL	108-86		Mar. 1	at ORL	101-90	
Apr. 5	at ORL	96-80		Mar. 6	at ORL	113-105	

2017-18 SCHEDULE

Wednesday Nov. 8.....	at Orlando.....	7:00 p.m.
Sunday Dec. 3.....	vs. Orlando.....	3:30 p.m.
Thursday Feb. 22.....	at Orlando.....	7:00 p.m.
Tuesday Apr. 3.....	vs. Orlando.....	7:30 p.m.

2016-17 Magic vs. Knicks

Player	G	GS	Min	FG	FGA	Pct	3P	3PA	Pct	FT	FTA	Pct	OR	DR	Reb	Ast	PF	Dq	Stl	TO	Blk	Pts	Avg		
Meeke	1	1	32	7	9	.778	6	7	.857	3	3	1.000	0	2	2	2	1	0	0	3	1	23	23.0		
Fournier	3	3	107	26	49	.531	7	21	.333	9	13	.692	1	8	9	9	7	0	0	7	1	68	22.7		
Ibaka	2	2	63	20	38	.526	5	12	.417	0	0	0	0	5	11	16	1	6	0	4	1	45	22.5		
Gordon	4	4	104	23	54	.426	4	22	.182	5	8	.625	6	12	18	11	12	0	1	4	1	55	13.8		
Vucevic	3	1	85	17	38	.447	0	1	.000	4	7	.571	11	17	28	11	7	0	4	6	0	38	12.7		
Green	4	0	100	15	38	.395	3	14	.214	13	14	.929	1	6	7	2	10	0	6	5	3	46	11.5		
Payton	4	2	118	18	40	.450	2	6	.333	3	4	.750	6	20	26	32	12	0	4	10	1	41	10.3		
Ross (Tot)	4	2	112	12	35	.343	6	19	.316	4	4	1.000	0	11	11	4	6	0	3	4	1	34	8.5		
Ross (ORL)	2	2	72	5	20	.250	0	1	.091	0	0	0	0	9	9	3	4	0	2	4	1	11	5.5		
Augustin	4	2	74	8	20	.400	5	14	.357	6	7	.857	2	6	8	9	6	0	1	2	0	27	6.8		
Biyombo	4	3	109	9	19	.474	0	0	0	0	0	0	9	16	.563	9	20	29	5	12	0	3	2	9	27
Watson	3	0	47	5	12	.417	1	5	.200	1	1	1.000	1	4	5	4	2	0	1	1	0	12	4.0		
Hezonja	4	0	39	4	8	.500	0	1	.000	2	3	.667	0	7	7	0	3	0	2	3	1	10	2.5		
Onuaku	1	0	2	1	1	1.000	0	0	0	0	0	0	1	0	1	0	0	0	0	0	2	2	2.0		
Rudez	2	0	5	0	1	.000	0	0	0	0	0	0	0	0	0	1	0	0	0	0	0	0	0.0		
Wilcox	1	0	2	0	0	0	0	0	0	0	0	0	0	0	0	0	0	0	0	0	0	0	0.0		
Zimmerman	1	0	1	0	2	.000	0	0	0	0	0	0	0	0	0	0	0	0	0	0	0	0	0.0		
Magic	4	960	158	349	.453	34	115	.296	55	76	.724	43	122	165	90	82	0	24	55	19	405	101.3			
Knicks	4	960	154	346	.445	31	84	.369	84	100	.840	59	134	193	91	74	0	31	55	18	423	105.8			

2016-17 Knicks vs. Magic

Player	G	GS	Min	FG	FGA	Pct	3P	3PA	Pct	FT	FTA	Pct	OR	DR	Reb	Ast	PF	Dq	Stl	TO	Blk	Pts	Avg	
Anthony	3	3	103	15	50	.300	2	14	.143	19	21	.905	2	21	23	8	7	0	6	4	1	51	17.0	
Rose	4	4	114	25	54	.463	1	4	.250	17	19	.895	5	16	21	17	3	0	1	8	0	68	17.0	
Porzingis	3	3	90	17	38	.447	4	9	.444	8	10	.800	7	13	20	4	8	2	5	3	0	46	15.3	
Thomas	3	3	78	13	26	.500	4	7	.571	8	10	.800	4	8	12	3	7	0	5	2	0	38	12.7	
Lee	4	4	139	18	39	.462	4	13	.308	9	9	1.000	3	10	13	7	8	0	5	7	2	49	12.3	
Hernangomez	3	0	55	16	24	.667	1	3	.333	0	2	.000	8	8	16	5	7	0	0	6	0	33	11.0	
Holiday	4	0	74	14	28	.500	6	12	.500	0	0	0	0	9	9	3	5	0	4	2	1	34	8.5	
Jennings	2	0	46	5	14	.357	3	7	.429	3	5	.600	2	2	4	16	3	0	1	6	0	16	8.0	
Kuzminkas	4	0	65	10	21	.476	6	9	.667	6	7	.857	3	8	11	6	9	0	2	2	2	32	8.0	
O'Quinn	4	0	73	13	27	.481	0	3	.000	3	4	.750	15	25	40	6	9	0	0	3	7	29	7.3	
Noah	2	2	55	5	12	.417	0	0	0	0	0	0	4	6	.667	9	8	17	3	3	0	4	14	7.0
Randle (Tot)	2	0	27	2	7	.286	0	1	.000	3	3	1.000	1	4	5	2	0	0	0	0	0	7	3.5	
Randle (NY)	2	0	27	2	7	.286	0	1	.000	3	3	1.000	1	4	5	2	0	0	0	0	0	7	3.5	
Ndour	1	0	2	1	1	1.000	0	0	0	0	0	0	0	0	0	0	0	0	0	0	0	2	2.0	
Plumlee	1	0	1	0	0	0	0	0	0	0	0	0	0	0	0	0	0	0	0	0	0	0	2.0	
Baker	4	1	37	0	5	.000	0	2	.000	2	2	1.000	0	2	2	8	3	0	1	4	0	2	0.5	
Vujacic	1	0	1	0	0	0	0	0	0	0	0	0	0	0	0	0	0	0	0	0	0	0	0.0	
Knicks	4	960	154	346	.445	31	84	.369	84	100	.840	59	134	193	91	74	0	31	55	18	423	105.8		
Magic	4	960	158	349	.453	34	115	.296	55	76	.724	43	122	165	90	82	0	24	55	19	405	101.3		

Philadelphia 76ers



Three Banner Way
Camden, NJ 08103
(215) 339-7600

LAST 10 SEASONS (22-17)

BLUE INDICATES WIN

2007-08				2012-13			
Dec. 7	at PHI	90-101		Nov. 4	vs. PHI	100-84	
Dec. 8	vs. PHI	77-105		Nov. 5	at PHI	110-88	
Jan. 25	vs. PHI	89-81		Jan. 26	at PHI	80-97	
Feb. 20	at PHI	84-124		Feb. 24	vs. PHI	99-93	
2008-09				2013-14			
Oct. 31	at PHI	87-116		Jan. 11	at PHI	102-92	
Jan. 17	vs. PHI	97-107		Jan. 22	vs. PHI	106-110	
Jan. 24	at PHI	110-116		Mar. 10	vs. PHI	123-110	
Feb. 27	vs. PHI	103-108		Mar. 21	at PHI	93-92	
2009-10				2014-15			
Oct							

Phoenix Suns

201 East Jefferson Street
Phoenix, AZ 85004
(602) 379-7900



General Manager..... Ryan McDonough
Head Coach..... Earl Watson
Associate Head Coach..... Jay Triano
Assistant Coaches..... Tyrone Corbin, Nate Bjorkgren, Marlon Garnett
Senior Vice President of Athlete Health & Performance/Head Athletic Trainer..... Aaron Nelson
Vice President, Basketball Communications..... Julie Fie
Home Court..... Talking Stick Resort Arena (18,055)
Radio Al McCoy, Tim Kempton (98.7 FM); Arturo Ochoa, Jorge Moreno, Enrique Cortez (KSUN 1400 AM Spanish)
Television..... Kevin Ray, Eddie Johnson, Ann Meyers Drysdale, Lindsey Smith (Fox Sports Arizona)

Overall Record..... 62-62
Home Record..... 39-22
MSG IV Record..... 39-22
Road Record..... 21-40
Talking Stick Resort Record..... 7-17
Neutral Record..... 2-0

Knicks High Points..... 43, Walt Frazier, Jan. 11, 1975
Suns High Points..... 43, Stephon Marbury, Feb. 14, 2003

Knicks Team High Points..... 140, Jan. 2, 2006***
Suns Team High Points..... 140, Oct. 21, 1969
Suns Team High Points..... 134, Jan. 19, 1978

Overall Streak..... Lost 2
Home Streak..... Lost 1
Road Streak..... Lost 1

LAST 20 SEASONS (19-19)

BLUE INDICATES WIN

1997-98				2007-08			
Nov. 6	at PHO	105-75	Nov. 13	at PHO	102-113		
Nov. 29	vs. PHO	102-80	Dec. 2	vs. PHO	104-115		
1998-99				2008-09			
Mar. 26	at PHO	94-87	Dec. 15	at PHO	103-111		
			Jan. 21	vs. PHO	114-109		
1999-00				2009-10			
Nov. 19	at PHO	81-96	Feb. 23	vs. PHO	84-88*		
Feb. 25	vs. PHO	84-79	Dec. 1	vs. PHO	126-99		
2000-01				2010-11			
Nov. 17	at PHO	90-85	Jan. 7	at PHO	121-96		
Feb. 23	vs. PHO	84-88*	Mar. 26	at PHO	96-132		
2001-02				2011-12			
Nov. 21	at PHO	72-96	Jan. 17	vs. PHO	121-129		
Jan. 24	vs. PHO	96-91	Jan. 18	vs. PHO	88-91		
2002-03				2012-13			
Jan. 26	vs. PHO	106-98	Dec. 2	vs. PHO	106-99		
Feb. 14	at PHO	116-115	Dec. 26	at PHO	99-97		
2003-04				2013-14			
Jan. 31	vs. PHO	110-105	Jan. 13	vs. PHO	98-96*		
Feb. 25	at PHO	95-113	Mar. 28	at PHO	88-112		
2004-05				2014-15			
Jan. 25	vs. PHO	118-133	Dec. 20	vs. PHO	90-99		
Feb. 5	at PHO	106-114	Mar. 15	at PHO	89-102		
2005-06				2015-16			
Dec. 9	at PHO	81-85	Jan. 29	vs. PHO	102-84		
Jan. 2	vs. PHO	140-133***	Mar. 9	at PHO	128-97		
2006-07				2016-17			
Dec. 29	at PHO	86-108	Dec. 13	at PHO	111-113*		
Jan. 24	vs. PHO	107-112	Jan. 21	vs. PHO	105-107		

2017-18 SCHEDULE

Friday Nov. 3.....vs. Phoenix..... 7:30 p.m.
Friday Jan. 26.....at Phoenix..... 9:00 p.m.

2016-17 Suns vs. Knicks

Player	G	GS	Min	FG	FGA	Pct	3P	3PA	Pct	FT	FTA	Pct	OR	DR	Reb	Ast	PF	Dq	Stl	TO	Blk	Pts	Avg
Bledsoe	2	2	78	15	35	.429	2	8	.250	22	22	1.000	3	8	11	15	2	0	2	5	2	54	27.0
Booker	2	2	73	13	37	.351	4	9	.444	8	8	1.000	1	1	2	2	6	0	1	6	2	38	19.0
Chriss	2	2	53	11	22	.500	3	8	.375	4	6	.667	7	10	17	0	7	0	4	2	2	29	14.5
Tucker	2	1	77	12	23	.522	3	10	.300	1	4	.250	2	8	10	3	7	0	6	5	1	28	14.0
Knight	2	0	40	9	23	.391	3	9	.333	4	6	.667	1	6	7	5	2	0	1	3	0	25	12.5
Chandler	2	2	73	7	13	.538	0	0	---	8	8	1.000	13	26	39	0	3	0	2	2	1	22	11.0
Barbosa	1	0	18	3	5	.600	0	0	---	0	3	0	0	3	3	0	0	0	0	1	1	6	6.0
Dudley	1	0	22	2	4	.500	2	3	.667	0	0	---	0	6	6	1	4	0	2	3	1	6	6.0
Len	1	0	10	0	3	.000	0	0	---	4	4	1.000	0	3	3	0	0	0	0	1	1	4	4.0
Warren	1	1	29	2	6	.333	0	0	---	0	0	---	2	1	3	2	4	0	0	0	0	4	4.0
Bender	2	0	19	1	5	.200	1	5	.200	0	0	---	0	1	1	0	7	0	0	1	0	3	1.5
Williams	1	0	9	0	0	---	0	0	---	1	2	.500	0	1	1	0	4	0	0	0	0	1	1.0
Ulis	1	0	5	0	2	.000	0	0	---	0	0	---	1	1	2	0	0	0	0	0	1	0	0.0
Suns	2	2	505	75	178	.421	18	54	.333	52	60	.867	30	75	105	28	46	0	18	31	11	220	110.0
Knicks	2	2	505	78	186	.419	18	41	.439	42	54	.778	26	63	89	43	47	0	16	27	7	216	108.0

2016-17 Knicks vs. Suns

Player	G	GS	Min	FG	FGA	Pct	3P	3PA	Pct	FT	FTA	Pct	OR	DR	Reb	Ast	PF	Dq	Stl	TO	Blk	Pts	Avg
Porzingis	2	2	75	19	36	.528	4	7	.571	6	7	.857	2	7	9	2	9	1	4	4	4	48	24.0
Anthony	2	2	80	12	32	.375	5	8	.625	15	18	.833	1	12	13	11	4	0	1	3	0	44	22.0
Rose	2	2	46	12	32	.375	0	2	.000	4	4	1.000	3	1	4	5	2	0	0	0	0	28	14.0
Lee	2	2	66	11	17	.647	5	6	.833	0	0	---	3	3	6	5	6	0	2	0	1	27	13.5
O'Quinn	2	0	33	9	17	.529	0	1	.000	4	6	.667	5	10	15	2	7	0	2	1	0	27	13.5
Hernangomez	1	0	14	2	4	.500	0	0	---	2	2	1.000	0	8	8	1	2	0	0	1	0	6	6.0
Thomas	1	0	23	1	4	.250	1	2	.500	3	3	1.000	1	1	2	1	1	0	1	1	0	6	6.0
Holiday	2	0	30	4	9	.444	1	3	.333	2	2	1.000	1	2	3	3	4	0	0	1	0	11	5.5
Kuzminkas	2	0	22	3	10	.300	1	5	.200	1	2	.500	0	1	1	0	3	0	1	1	0	8	4.0
Noah	2	2	42	3	9	.333	0	0	---	2	7	.286	9	14	23	6	6	0	1	7	2	8	4.0
Jennings	2	0	40	1	9	.111	0	5	.000	3	3	1.000	0	1	1	5	1	0	1	3	0	5	2.5
Baker	2	0	34	1	7	.143	1	2	.500	0	0	---	1	3	4	2	2	0	3	3	0	3	1.5
Knicks	2	2	505	78	186	.419	18	41	.439	42	54	.778	26	63	89	43	47	0	16	27	7	216	108.0
Suns	2	2	505	75	178	.421	18	54	.333	52	60	.867	30	75	105	28	46	0	18	31	11	220	110.0

Portland Trail Blazers

One Center Court,
Suite 200
Portland, OR 97227
(503) 234-9291



LAST 20 SEASONS (14-23)

BLUE INDICATES WIN

1997-98				2007-08			
Feb. 20	at POR	98-89	Feb. 1	at POR	88-94*		
Mar. 19	vs. POR	77-82	Mar. 8	vs. POR	114-120		
1998-99				2008-09			
Did Not Play				Dec. 2	vs. POR	97-104	
1999-00				Feb. 8	at POR	108-109	
Feb. 3	vs. POR	98-88	2009-10				
Mar. 26	at POR	93-89	Dec. 7	vs. POR	93-84		
2000-01				2010-11			
Jan. 13	vs. POR	91-78	Mar. 31	at POR	90-118		
Mar. 30	at POR	79-96	2011-12				
2001-02				2012-13			
Nov. 13	vs. POR	89-82	Oct. 30	vs. POR	95-100		
Apr. 4	at POR	80-88	Jan. 11	at POR	100-86		
2002-03				2013-14			
Jan. 5	vs. POR	89-92	Jan. 1	vs. POR	100-105		
Feb. 17	at POR	91-99	Mar. 14	at POR	90-105		
2003-04				2014-15			
Dec. 5	at POR	81-88	Nov. 25	at POR	91-102		
Mar. 29	vs. POR	92-91	Feb. 5	vs. POR	90-94		
2004-05				2015-16			
Jan. 9	vs. POR	113-105	Dec. 7	vs. POR	99-103		
Mar. 26	at POR	96-103	Dec. 28	at POR	79-101		
2005-06				2016-17			
Nov. 9	at POR	83-95	Dec. 12	at POR	112-110		
Nov. 20	vs. POR	103-92	Mar. 1	vs. POR	85-104		
2006-07				2017-18			
Jan. 3	at POR	99-81	Nov. 22	vs. POR	107-103		
Mar. 22	vs. POR	86-92	Mar. 23	at POR	95-110		

2017-18 SCHEDULE

Monday Nov. 27.....vs. Portland..... 7:30 p.m.
Tuesday Mar. 6.....at Portland..... 10:00 p.m.

2016-17 Trail Blazers vs. Knicks

Player	G	GS	Min	FG	FGA	Pct	3P	3PA	Pct	FT	FTA	Pct	OR	DR	Reb	Ast	PF	Dq	Stl	TO	Blk	Pts	Avg
Lillard	2	2	66	17	35	.486	6	13	.462	12	12	1.000	0	9	9	11	2	0	4	7	0	52	26.0
McCollum	2	2	69	14	34	.412	3	8	.375	5	5	1.000	2	7	9	6	3	0	2	0	2	36	18.0
Davis	1	1	33	7	9	.778	0	0	---	0	0	---	4	6	10								

Sacramento Kings

500 David J. Stern Walk
Sacramento, CA 95814
(916) 928-0000



General Manager.....Vlade Divac
Head Coach.....Dave Joerges
Assistant Coaches.....Elston Turner, Bryan Gates, Bob Thornton, Jason March, Duane Ticknor
Head Athletic Trainer.....Manny Romero
Director, Media Relations.....Chris Clark
Home Court.....Golden 1 Center (17,500)
Radio.....Gary Gerould (KHTK 1140 AM)
Television.....Grant Napear, Jerry Reynolds, Doug Christie, Kayte Christensen (NBC Sports California)

Overall Record.....143-153
Home Record.....77-57
MSG IV Record.....43-21
Road Record.....51-80
Golden 1 Center Arena Record.....1-0
Neutral Record.....15-17
Knicks High Points.....43, Latrell Sprewell, Mar. 14, 2002
Kings High Points.....52, Nate Archibald, Jan. 9, 1973*
Knicks Team High Points.....147, Jan. 1, 1966
Kings Team High Points.....149, Mar. 5, 1966*
Overall Streak.....Won 2
Home Streak.....Won 1
Road Streak.....Won 1

LAST 20 SEASONS (16-23)

BLUE INDICATES WIN

Nov. 9 at SAC 78-86	Nov. 16 at SAC 118-123**
Nov. 15 vs. SAC 114-87	Jan. 2 vs. SAC 97-107
2008-09	
Mar. 24 at SAC 91-92	Dec. 13 at SAC 114-90
	Mar. 20 vs. SAC 94-121
2009-10	
Jan. 30 vs. SAC 120-111	Nov. 25 at SAC 97-111
Mar. 28 at SAC 95-103	Feb. 9 vs. SAC 114-118*
2010-11	
Feb. 25 vs. SAC 88-86	Nov. 17 at SAC 113-106
Mar. 27 at SAC 117-124*	Jan. 14 vs. SAC 83-93
2011-12	
Mar. 14 vs. SAC 113-96	Dec. 31 at SAC 114-92
Apr. 7 at SAC 82-116	Feb. 15 vs. SAC 100-85
2012-13	
Nov. 6 vs. SAC 95-88	Dec. 28 at SAC 105-106
Feb. 23 at SAC 92-99	Feb. 2 vs. SAC 120-81
2013-14	
Nov. 7 vs. SAC 114-111	Feb. 12 vs. SAC 101-106*
Feb. 24 at SAC 99-107	Mar. 26 at SAC 107-99
2014-15	
Jan. 4 vs. SAC 98-105	Dec. 27 at SAC 129-135*
Feb. 4 at SAC 115-116	Mar. 3 vs. SAC 86-124
2015-16	
Nov. 13 at SAC 105-95	Dec. 10 at SAC 97-99
Jan. 25 vs. SAC 102-106*	Mar. 20 vs. SAC 80-88
2016-17	
Jan. 2 at SAC 100-112	Dec. 4 vs. SAC 106-98
Jan. 15 vs. SAC 102-97	Dec. 9 at SAC 103-100

2017-18 SCHEDULE

Saturday Nov. 11.....vs. Sacramento.....8:00 p.m.
Sunday Mar. 4.....at Sacramento.....9:00 p.m.

2016-17 Kings vs. Knicks

Player	G	GS	Min	FG	FGA	Pct	3P	3PA	Pct	FT	FTA	Pct	OR	DR	Reb	Ast	PF	Dq	Stl	TO	Blk	Pts	Avg
Cousins	2	2	80	18	56	.321	4	16	.250	24	28	.857	8	17	25	10	2	0	4	5	4	64	32.0
Gay	2	2	69	11	33	.333	2	11	.182	11	12	.917	2	12	14	5	8	0	4	3	0	35	17.5
Evans (Tot)	2	0	39	10	20	.500	4	10	.400	4	4	1.000	0	7	7	8	2	0	0	4	0	28	14.0
Collison	2	2	69	9	21	.429	2	5	.400	7	7	1.000	1	5	6	9	4	0	4	2	0	27	13.5
Field (Tot)	2	2	51	7	16	.438	5	10	.500	4	4	1.000	0	5	5	4	0	0	3	1	0	23	11.5
McLemore	1	1	22	4	7	.571	2	2	1.000	0	0	---	1	3	4	2	1	0	1	0	0	10	10.0
Tolliver	1	0	27	4	9	.444	2	6	.333	0	0	---	1	4	5	2	3	0	0	1	0	10	10.0
Casspi	2	0	40	6	9	.667	1	2	.500	5	5	1.000	0	6	6	2	3	0	1	1	0	18	9.0
Galloway (Tot)	2	0	40	4	16	.250	3	11	.273	0	0	---	0	2	2	2	2	0	0	1	1	11	5.5
Temple	2	0	45	4	9	.444	2	6	.333	0	0	---	0	3	3	2	3	0	4	1	1	10	5.0
Cauley Stein	2	0	35	4	9	.444	0	0	---	1	3	.333	4	1	5	1	6	0	1	0	0	9	4.5
Afflalo	1	1	17	1	4	.250	1	1	1.000	0	0	---	0	2	2	0	0	0	1	0	0	3	3.0
Koufos	2	2	33	3	9	.333	0	0	---	0	0	---	5	9	14	1	5	0	0	1	1	6	3.0
Barnes	1	0	17	1	11	.091	0	4	.000	0	0	---	2	1	3	1	1	0	2	1	0	2	2.0
Lawson	2	0	27	1	7	.143	0	3	.000	2	3	.667	0	3	3	7	1	0	1	3	0	4	2.0
Kings	2	480	66	184	.359	16	56	.286	50	58	.862	24	66	90	42	37	0	23	18	6	198	99.0	
Knicks	2	480	75	172	.436	21	58	.362	38	49	.776	26	86	112	42	50	0	8	36	16	209	104.5	

2016-17 Knicks vs. Kings

Player	G	GS	Min	FG	FGA	Pct	3P	3PA	Pct	FT	FTA	Pct	OR	DR	Reb	Ast	PF	Dq	Stl	TO	Blk	Pts	Avg
Anthony	2	2	72	17	42	.405	6	18	.333	13	16	.813	0	11	11	5	6	0	1	2	1	53	26.5
Rose	1	1	34	9	14	.643	0	0	---	2	3	.667	2	4	6	6	1	0	0	4	0	20	20.0
Jennings	2	1	64	10	17	.588	2	8	.250	10	11	.909	0	6	6	10	1	0	0	8	0	32	16.0
Pozangis	2	2	70	12	37	.324	2	11	.182	6	6	1.000	5	20	25	4	7	0	0	5	5	32	16.0
Lee	1	1	33	7	.429	2	3	.667	0	1	.000	1	3	4	1	2	0	0	0	0	0	8	8.0
Thomas	2	0	35	4	13	.308	4	7	.571	3	4	.750	1	4	5	0	5	0	1	4	0	15	7.5
Holiday	2	1	38	5	13	.385	2	6	.333	0	0	---	4	7	11	3	3	0	3	2	0	12	6.0
O'Quinn	2	0	34	6	12	.500	0	0	---	0	0	---	8	12	20	5	8	0	0	2	6	12	6.0
Hernangomez	1	0	12	1	1	1.000	0	0	---	2	2	1.000	0	4	4	3	1	0	0	0	1	4	4.0
Kuzminkas	2	0	11	3	6	.500	2	4	.500	0	0	---	1	1	2	1	2	0	0	2	1	8	4.0
Vujacic	2	0	25	3	3	1.000	1	1	1.000	0	0	---	1	3	4	3	5	0	1	3	0	7	3.5
Noah	2	2	53	2	7	.286	0	0	---	2	6	.333	3	11	14	1	9	0	2	2	2	6	3.0
Knicks	2	480	75	172	.436	21	58	.362	38	49	.776	26	86	112	42	50	0	8	36	16	209	104.5	
Kings	2	480	66	184	.359	16	56	.286	50	58	.862	24	66	90	42	37	0	23	18	6	198	99.0	

San Antonio Spurs

One AT&T Center
San Antonio, TX 78219
(210) 444-5500



LAST 20 SEASONS (14-23)

BLUE INDICATES WIN

Dec. 2 at SAS 84-90	Jan. 4 at SAS 93-97	
Mar. 31 vs. SAS 78-95	Feb. 8 vs. SAS 93-99	
2008-09		
Did Not Play	Nov. 11 at SAS 80-92	
2009-10		
Jan. 22 at SAS 83-96	Feb. 17 vs. SAS 112-107*	
Mar. 12 vs. SAS 93-80	Mar. 10 at SAS 87-97	
2010-11		
Dec. 7 at SAS 86-83	Jan. 4 vs. SAS 128-115	
Jan. 15 vs. SAS 104-82	Jan. 21 at SAS 92-101	
2011-12		
Jan. 7 at SAS 79-90	Mar. 7 at SAS 105-118	
Mar. 3 vs. SAS 83-99	2012-13	
Dec. 30 vs. SAS 96-95	Nov. 15 at SAS 104-100	
Mar. 18 at SAS 105-97	Jan. 3 vs. SAS 100-83	
2013-14		
Nov. 1 at SAS 74-86	Nov. 10 vs. SAS 89-120	
Jan. 27 vs. SAS 67-77	Jan. 2 at SAS 105-101	
2014-15		
Nov. 16 at SAS 81-99	Dec. 10 at SAS 95-109	
Mar. 21 vs. SAS 88-75	Mar. 17 vs. SAS 104-100*	
2015-16		
Dec. 21 vs. SAS 96-109	Nov. 2 vs. SAS 84-94	
Feb. 27 at SAS 93-121	Jan. 8 at SAS 99-100	
2016-17		
Nov. 6 vs. SAS 93-105	Feb. 12 vs. SAS 94-90	
Nov. 11 at SAS 92-100	Mar. 25 at SAS 98-106	

2017-18 SCHEDULE

Thursday Dec. 28.....at San Antonio.....8:30 p.m.
Tuesday Jan. 2.....vs. San Antonio.....7:30 p.m.

2016-17 Spurs vs. Knicks

Player	G	GS	Min	FG	FGA	Pct	3P	3PA	Pct	FT	FTA	Pct	OR	DR	Reb	Ast	PF	Dq	Stl	TO	Blk	Pts	Avg
Leonard	2	2	75	24	45	.533	5	13	.385	12	16	.750	2	12	14	9	4	0	5	5	2	65	32.5
Gasol	1	0	26	8	15	.533	3	4	.750	0	0	---	5	5	10	3	3	0	0	2	19	19.0	
Aldridge	2	2	73	14	37	.378	1	3	.333	5	6	.833	10	20	3	2	0	1	1	0	34	17.0	
Mills	2	0	46	7	17	.412	4	10	.400	0	0	---	1	0	1	9	4	0	3	6	0	18	9.0
Green	1	1	34	2	13	.154	2	10	.200	0	0	---	2	1	3	1	2	0	1	1	0	6	6.0
Lee	2	0	32	6	11	.545	0	0	---	0	0	---	5	7	12	2	3	0	1	4	1	12	6.0
Simmons	1	1	24	2	7	.286	0	3	.000	2	2	1.000	0	2	2	1	5	0	1	3	0	6	6.0
Parker	2	2	53	5	15	.333	0	2	.000	0	0	---	0	2	2	7	2	0	2	1	0	10	5.0
Dedmon	2	2																					

Toronto Raptors

BioSteel Centre
30 British Columbia Road
Toronto, ONT M6K 3C3
(416) 815-2801



President..... Masai Ujiri
Head Coach..... Dwane Casey
Assistant Coaches..... Rex Kalamian, Nick Nurse, Jama Mahlalela,
Patrick Mutombo, Jim Sann, Alex McKechnie
Head Athletic Trainer..... Scott McCullough
Director, Communications..... Jennifer Quinn
Home Court..... Air Canada Centre (19,800)
Radio..... Paul Jones, Eric Smith, Jack Armstrong, Sherman Hamilton
(590 AM, TSN Radio 1050 AM)
Television..... Matt Devlin, Leo Rautins, Jack Armstrong,
Sherman Hamilton (TSN, TSN2, Sportsnet, SportsNet ONE)

Overall Record.....40-45
Home Record.....24-19
MSG IV Record.....24-19
Road Record.....16-26
Air Canada Centre Record.....10-26
Neutral Record.....0-0
Knicks High Points.....43, Jamal Crawford, Feb. 22, 2008
Raptors High Points.....41, Andrea Bargnani, Dec. 8, 2010
Knicks Team High Points.....139, Apr. 6, 1996
Raptors Team High Points.....131, Apr. 14, 2010
Overall Streak.....Lost 7
Home Streak.....Lost 4
Road Streak.....Lost 3

LAST 10 SEASONS (16-24)

BLUE INDICATES WIN

2007-08				2012-13			
Jan. 11	vs. TOR	90-99		Feb. 13	vs. TOR	88-92	
Feb. 22	vs. TOR	103-99		Feb. 22	at TOR	98-100	
Feb. 24	at TOR	92-115		Mar. 22	at TOR	99-94	
Mar. 28	at TOR	95-103		Mar. 23	vs. TOR	110-84	
2008-09				2013-14			
Feb. 20	vs. TOR	127-97		Dec. 27	vs. TOR	83-95	
Feb. 22	at TOR	100-111		Dec. 28	at TOR	100-115	
Apr. 4	vs. TOR	95-102		Apr. 11	at TOR	108-100	
Apr. 5	at TOR	112-103		Apr. 16	vs. TOR	95-92	
2009-10				2014-15			
Jan. 15	vs. TOR	104-112		Dec. 14	vs. TOR	90-95*	
Jan. 28	vs. TOR	104-106		Dec. 21	at TOR	108-118	
Mar. 5	at TOR	96-102		Feb. 28	vs. TOR	103-98	
Apr. 14	at TOR	113-131		Mar. 22	at TOR	89-106	
2010-11				2015-16			
Oct. 27	at TOR	98-93		Nov. 10	at TOR	111-109	
Dec. 5	at TOR	116-99		Jan. 28	at TOR	93-103	
Dec. 8	vs. TOR	113-110		Feb. 22	vs. TOR	95-122	
Apr. 5	vs. TOR	131-118		Apr. 10	vs. TOR	89-93	
2011-12				2016-17			
Jan. 2	vs. TOR	85-90		Nov. 12	at TOR	107-118	
Feb. 14	at TOR	105-90		Jan. 15	at TOR	101-116	
Mar. 20	vs. TOR	106-87		Feb. 27	vs. TOR	91-92	
Mar. 23	at TOR	79-96		Apr. 9	vs. TOR	97-110	

2017-18 SCHEDULE

Thursday Feb. 8.....at Toronto.....7:30 p.m.
Friday Nov. 17.....at Toronto.....7:30 p.m.
Wednesday Nov. 22.....vs. Toronto.....7:30 p.m.
Sunday Mar. 11.....vs. Toronto.....1:00 p.m.

2016-17 Raptors vs. Knicks

Player	G	GS	Min	FG	FGA	Pct	3P	3PA	Pct	FT	FTA	Pct	OR	DR	Reb	Ast	PF	Dq	Stl	TO	Blk	Pts	Avg
DeRozan	4	4	131	43	80	.538	2	4	.500	40	48	.833	5	17	22	11	6	0	4	8	0	128	32.0
Ibaka (Tot)	4	4	125	30	62	.484	8	22	.364	4	6	.667	6	18	24	1	11	0	0	5	2	72	18.0
Ibaka (TOR)	2	2	63	10	24	.417	3	10	.300	4	6	.667	1	7	8	0	5	0	0	1	1	27	13.5
Lowry	3	3	107	18	35	.514	6	19	.316	7	8	.875	3	14	17	26	4	0	4	7	2	49	16.3
Ross	2	0	40	7	15	.467	5	8	.625	4	4	1.000	0	2	2	1	2	0	1	0	0	23	11.5
Powell	4	1	75	13	30	.433	5	12	.417	14	14	1.000	2	10	12	3	7	0	4	4	1	45	11.3
Carroll	3	3	79	11	27	.407	2	13	.154	8	8	1.000	2	7	9	3	6	0	2	2	1	32	10.7
Valanciunas	4	4	88	17	31	.548	0	0	---	7	8	.875	11	25	36	1	10	0	3	9	2	41	10.3
Tucker (Tot)	4	1	129	15	32	.469	5	15	.333	3	6	.500	5	17	22	5	12	0	9	5	1	38	9.5
Tucker (TOR)	2	0	53	3	9	.333	2	5	.400	2	2	1.000	3	9	12	2	5	0	3	0	0	10	5.0
Patterson	3	0	74	10	23	.435	6	19	.316	2	2	1.000	0	10	10	4	3	0	3	0	0	28	9.3
Siakam	2	1	33	6	8	.750	0	0	---	1	1	1.000	2	4	6	0	4	0	2	1	1	13	6.5
Joseph	4	1	103	7	25	.280	0	7	.000	1	2	.500	1	7	8	16	7	0	4	9	0	15	3.8
Nogueira	3	1	61	5	6	.833	0	0	---	0	2	.000	5	9	14	2	4	0	6	0	6	10	3.3
Poeltl	3	0	19	4	5	.800	0	0	---	0	0	---	1	6	7	0	8	0	2	0	0	8	2.7
Wright	2	0	18	1	4	.250	1	3	.333	2	2	1.000	1	1	2	1	1	0	0	0	0	5	2.5
VanVleet	3	0	15	1	5	.200	0	1	.000	0	0	---	0	3	3	1	0	0	0	0	0	2	0.7
Caboclo	1	0	0	0	0	---	0	0	---	0	0	---	0	0	0	0	0	0	0	0	0	0	0.0
Raptors	4	4	960	156	327	.477	32	101	.317	92	107	.860	37	131	168	71	72	0	36	45	14	436	109.0
Knicks	4	4	960	149	336	.443	37	104	.356	61	77	.792	42	124	166	84	76	0	26	61	16	396	99.0

2016-17 Knicks vs. Raptors

Player	G	GS	Min	FG	FGA	Pct	3P	3PA	Pct	FT	FTA	Pct	OR	DR	Reb	Ast	PF	Dq	Stl	TO	Blk	Pts	Avg
Anthony	3	3	102	26	61	.426	8	21	.381	13	15	.867	1	10	11	7	7	0	1	5	1	73	24.3
Porzingis	1	1	30	9	16	.563	2	8	.250	1	1	1.000	1	3	4	2	5	0	0	2	0	21	21.0
Rose	3	3	108	21	44	.477	0	4	.000	11	13	.846	2	10	12	11	3	0	2	9	1	53	17.7
Lee	4	4	132	18	39	.462	8	16	.500	1	2	.500	1	9	10	7	9	0	8	7	3	45	11.3
Hernangomez	4	2	89	16	28	.571	1	2	.500	7	9	.778	12	23	35	7	9	0	4	8	1	40	10.0
Randle (Tot)	1	0	15	1	3	.333	1	3	.333	6	6	1.000	0	2	2	2	2	0	0	3	0	9	9.0
Randle (NYK)	1	0	15	1	3	.333	1	3	.333	6	6	1.000	0	2	2	2	2	0	0	3	0	9	9.0
Holiday	4	1	95	12	30	.400	6	14	.429	5	6	.833	1	7	8	7	3	0	2	3	2	35	8.8
Jennings	2	0	40	4	14	.286	1	4	.250	6	6	1.000	1	3	4	12	4	0	2	2	0	15	7.5
Baker	3	1	73	9	19	.474	3	9	.333	0	0	---	0	16	16	11	5	0	1	7	2	21	7.0
O'Quinn	4	0	57	12	24	.500	0	1	.000	1	1	1.000	6	11	17	7	7	0	1	6	5	25	6.3
Kuzminkas	4	0	57	9	23	.391	3	11	.273	2	2	1.000	3	4	7	1	6	0	0	3	0	23	5.8
Thomas	3	2	40	3	8	.375	2	4	.500	4	6	.667	2	5	7	0	3	0	1	0	1	12	4.0
Vujacic	3	0	28	3	9	.333	2	7	.286	1	2	.500	1	4	5	5	3	0	1	0	0	9	3.0
Ndour	3	1	36	3	7	.429	0	0	---	2	2	1.000	0	3	3	1	5	0	2	1	0	8	2.7
Noah	2	2	56	2	10	.200	0	0	---	1	6	.167	11	14	25	4	5	0	2	1	1	5	2.5
Plumlee	1	0	3	1	1	1.000	0	0	---	0	0	---	0	0	0	0	0	0	0	0	0	2	2.0
Knicks	4	4	960	149	336	.443	37	104	.356	61	77	.792	42	124	166	84	76	0	26	61	16	396	99.0
Raptors	4	4	960	156	327	.477	32	101	.317	92	107	.860	37	131	168	71	72	0	36	45	14	436	109.0

Utah Jazz

1414 South 500 West
Salt Lake City, UT 84115
(801) 325-2500



LAST 20 SEASONS (17-20)

BLUE INDICATES WIN

1997-98				2007-08			
Feb. 18	at UTA	78-94		Nov. 26	vs. UTA	113-109	
Mar. 22	vs. UTA	119-124**		Jan. 30	at UTA	89-100	
1998-99				2008-09			
Did Not Play				Nov. 9	vs. UTA	107-99	
1999-00				2009-10			
Nov. 17	at UTA	90-98		Mar. 30	at UTA	104-112	
Mar. 5	vs. UTA	79-88		Nov. 9	vs. UTA	93-95	

History



Front Office Personnel

Primary Basketball Officials

The Knicks did not designate the general manager's position until 1957-58. Executive Vice President Ned Irish and Business Managers Fred Podesta and John Goldner handled the primary responsibilities of the position.

Fred Podesta.....	1957-58 through Jan. 4 1960	Ernie Grunfeld.....	Apr. 23, 1991 through Apr. 21, 1999
	1961-62 through Jan. 3, 1965	Scott Layden.....	Aug. 11, 1999 through Dec. 22, 2003
Vince Boryla.....	Jan. 4, 1960 through May 9, 1961	Isiah Thomas.....	Dec. 22, 2003 through Apr. 2, 2008
Eddie Donovan.....	Jan. 3, 1965 through Mar. 9, 1970	Donnie Walsh.....	Apr. 2, 2008 through Jun. 30, 2011
	Apr. 15, 1975 through May 20, 1982	Glen Grunwald.....	Jul. 1, 2011 through Sep. 26, 2013
Red Holzman.....	Mar. 9, 1970 through Apr. 15, 1975	Steve Mills.....	Sep. 26, 2013 through Mar. 18, 2014
Dave DeBusschere.....	May 20, 1982 through Jan. 3, 1986		Jul. 14 2017 through present
Gordon (Scotty) Stirling.....	Jan. 3, 1986 through Apr. 20, 1987	Phil Jackson.....	Mar. 18, 2014 through Jun. 28, 2017
Al Bianchi.....	Jul. 8, 1987 through Mar. 1, 1991		

Head Coaches

Vince Boryla.....	Feb. 9, 1956 through Apr. 5, 1958	Joe Lapchick.....	Mar. 31, 1947 through Feb. 9, 1956
Carl Braun.....	Dec. 18, 1959 through 1960-61	Fuzzy Levane.....	Apr. 8, 1958 through Dec. 18, 1959
Hubie Brown.....	May 20, 1982 through Dec. 1, 1986	John MacLeod.....	Dec. 3, 1990 through May 2, 2008
Larry Brown.....	Jul. 27, 2005 through Jun. 22, 2006	Dick McGuire.....	Nov. 29, 1965 through Dec. 27, 1967
Don Chaney.....	Dec. 8, 2001 through Jan. 14, 2004	Don Nelson.....	Jul. 6, 1995 through Mar. 8, 1996
Neil Cohalan.....	Jul. 8, 1946 through 1946-47	Rick Pitino.....	Jul. 13, 1987 through May 30, 1989
Mike D'Antoni.....	May 13, 2008 through Mar. 14, 2012	Kurt Rambis.....	Feb. 8, 2016 through Jun. 1, 2016
Eddie Donovan.....	May 8, 1961 through Jan. 3, 1965	Willis Reed.....	Apr. 11, 1977 through Nov. 10, 1978
Derek Fisher.....	Jun. 10, 2014 through Feb. 8, 2016	Pat Riley.....	May 31, 1991 through Jun. 15, 1995
Harry Gallatin.....	Jan. 3, 1965 through Nov. 29, 1965	Isiah Thomas.....	Jun. 22, 2006 through Apr. 18, 2008
Bob Hill.....	Dec. 1, 1986 through Apr. 20, 1987	Jeff Van Gundy.....	Mar. 8, 1996 through Dec. 8, 2001
Red Holzman.....	Dec. 27, 1967 through Apr. 10, 1977	Lenny Wilkens.....	Jan. 15, 2004 through Jan. 22, 2005
	Nov. 10, 1978 through 1981-82	Herb Williams.....	Jan. 14, 2004
Jeff Hornacek.....	Jun. 2, 2016 through present		Jan. 22, 2005 through Jul. 27, 2005
Stu Jackson.....	Jul. 10, 1989 through Dec. 3, 1990	Mike Woodson.....	Mar. 14, 2012 through Apr. 21, 2014

Assistant Coaches

Richie Adubato.....	Jul. 8, 1982 through 1985-86	Joshua Longstaff.....	Sep. 3, 2014 through present
Mark Aguirre.....	Jan. 16, 2004 through 2007-08	Brendan Malone.....	1986-87 through 1987-88
Kenny Atkinson.....	Aug. 6, 2008 through Jul. 20, 2012		Jul. 8, 1996 through Aug. 22, 2000
Dick Barnett.....	Sep. 3, 1973 through 1975-76		May 29, 2003 through Jan. 14, 2004
Butch Beard.....	Nov. 16, 1978 through 1981-82	Michael Malone.....	May 29, 2003 through 2004-05
Greg Brittenham.....	1995-96 through 2010-11	Dick McGuire.....	1971-72 through 1977-78
Don Chaney.....	Aug. 9, 1995 through Dec. 8, 2001	Jeff Nix.....	1992-93 through Sep. 25, 2000
Jim Clemons.....	Sep. 3, 2014 through Jun. 22, 2016	Jim O'Brien.....	Sep. 8, 1987 through 1988-89
Steve Clifford.....	Sep. 25, 2000 through May 2, 2003	Brendan O'Connor.....	Oct. 3, 2005 through 2005-06
Dan D'Antoni.....	Jun. 20, 2008 through Mar. 14, 2012	Kevin O'Neill.....	Sep. 1, 2000 through Jun. 25, 2001
Howard Easley.....	Aug. 19, 2016 through present	Rick Pitino.....	Jul. 6, 1983 through 1984-85
Hal Fischer.....	1979-80 through 1981-82	Kurt Rambis (associate head coach).....	Jul. 3, 2014 through Feb. 8, 2016
Phil Ford.....	Sep. 27, 2005 through Jun. 7, 2007		Jun. 2, 2016 through present
Mike Fratello.....	Jul. 8, 1982 through Jun. 9, 1983	Bob Salmi.....	Dec. 6, 1990 through 1990-91
Nat Frazier.....	1977-78		1992-93 through 1995-96
Corey Gaines.....	Aug. 1, 2016 through present	Jerry Sichting.....	Jul. 20, 2016
Brad Greenburg.....	1986-87	Paul Silas.....	Jul. 10, 1989 through May 29, 1992
Andy Greer.....	Aug. 6, 2001 through May 2, 2003	Brendan Suhr.....	Nov. 8, 2005 through Apr. 20, 2005
Ernie Grunfeld.....	Jul. 10, 1989 through Nov. 19, 1990		2006-07 through 2007-08
George Glymph.....	2003-04 through 2007-08	Dick Taylor.....	Jul. 24, 1978 through 1978-79
Dave Hanners.....	Sep. 27, 2005 through 2007-08	Tom Thibodeau.....	Jul. 8, 1996 through May 2, 2003
Dick Harter.....	Aug. 2, 1991 through Aug. 11, 1994	Jim Todd.....	Mar. 17, 2012 through Apr. 21, 2014
Rasheed Hazzard.....	Sep. 3, 2014 through Jun. 21, 2016	Bill Van Breda Kolff.....	1950-51
Dick Helm.....	Jan. 16, 2004 through Nov. 8, 2004	Jeff Van Gundy.....	Jul. 28, 1989 through Mar. 8, 1996
Bob Hill.....	1985-86 through Dec. 1, 1986	Darrell Walker.....	Mar. 17, 2012 through Apr. 21, 2014
Bob Hopkins.....	Jul. 24, 1978 through 1978-79	Phil Weber.....	Jun. 20, 2008 through Mar. 14, 2012
Stu Jackson.....	1987-88 through 1988-89	Ralph Willard.....	1988-89
Brian Keefe.....	Sep. 3, 2014 through Jun. 22, 2016	Herb Williams.....	Dec. 29, 2001 through Jan. 22, 2005
Lon Kruger.....	Jun. 20, 2003 through Jan. 14, 2004		Jul. 27, 2005 through Apr. 21, 2014
Fuzzy Levane.....	1956-57 through 1957-58	Mike Woodson.....	Aug. 29, 2011 through Mar. 14, 2012

Head Trainers

Don Friedrichs.....	1951-52 through 1962-63
Roger Hinds.....	Jul. 12, 2005 through present
Jim Nevins.....	1946-47 through 1950-51
Bill Norris.....	1963-64 through 1966-67
Mike Saunders.....	Jul. 24, 1978 through May 5, 2005
Danny Whelan.....	Aug. 8, 1967 through 1977-78

Assistant Trainers

Anthony Goenaga.....	2004-05 through present
Said Hamdan.....	1997-98 through 2003-04
Tim Walsh.....	1984-85 through 1996-97

Coaching Records

By Victories

Head Coach	Seasons	W	L	Pct.
1. Red Holzman.....	1967-68 through 1976-77	613	483	.559
	1978-79 through 1981-82			
2. Joe Lapchick.....	1947-48 through 1955-56	326	247	.569
3. Jeff Van Gundy.....	1995-96 through 2001-02	248	172	.590
4. Pat Riley.....	1991-92 through 1994-95	223	105	.680
5. Hubie Brown.....	1982-83 through 1986-87	142	202	.413
6. Mike D'Antoni.....	2008-09 through 2011-12	121	167	.420
7. Mike Woodson.....	2011-12 through 2013-14	109	79	.580
8. Rick Pitino.....	1987-88 through 1988-89	90	74	.549
9. Eddie Donovan.....	1961-62 through 1964-65	84	194	.302
10. Vince Boryla.....	1955-56 through 1957-58	80	85	.485
11. Dick McGuire.....	1965-66 through 1967-68	75	103	.421
12. Don Chaney.....	2001-02 through 2003-04	72	112	.391
13. Isiah Thomas.....	2006-07 through 2007-08	56	108	.341
14. Stu Jackson.....	1989-90 through 1990-91	52	45	.536
15. Willis Reed.....	1977-78 through 1978-79	49	47	.510
16. Fuzzy Levane.....	1958-59 through 1959-60	48	51	.485
17. Derek Fisher.....	2014-15 through 2015-16	40	96	.294
	Lenny Wilkens.....	40	41	.494
	Carl Braun.....	40	87	.315
20. Don Nelson.....	1995-96	34	25	.576
21. Neil Cohalan.....	1946-47	33	27	.550
22. John MacLeod.....	1990-91	32	35	.478
23. Jeff Hornacek.....	2016-17	31	51	.378
24. Harry Gallatin.....	1964-65 through 1965-66	25	38	.397
25. Larry Brown.....	2005-06	23	59	.280
26. Bob Hill.....	1986-87	20	46	.303
27. Herb Williams.....	2003-04, 2004-05	17	27	.386
28. Kurt Rambis.....	2015-16	9	19	.321
Totals		2,732	2,825	.492

By Winning Percentage

Head Coach	Pct.	W	L
1. Pat Riley.....	.680	223	105
2. Jeff Van Gundy.....	.590	248	172
3. Mike Woodson.....	.580	109	79
4. Don Nelson.....	.576	34	25
5. Joe Lapchick.....	.569	326	247
6. Red Holzman.....	.559	613	483
7. Neil Cohalan.....	.550	33	27
8. Rick Pitino.....	.549	90	74
9. Stu Jackson.....	.536	52	45
10. Willis Reed.....	.510	49	47
11. Lenny Wilkens.....	.494	40	41
12. Vince Boryla.....	.485	80	85
13. Fuzzy Levane.....	.485	48	51
14. John MacLeod.....	.478	32	35
15. Dick McGuire.....	.421	75	103
16. Mike D'Antoni.....	.420	121	167
17. Hubie Brown.....	.413	142	202
18. Harry Gallatin.....	.397	25	38
19. Don Chaney.....	.391	72	112
20. Herb Williams.....	.386	17	27
21. Jeff Hornacek.....	.378	31	51
22. Isiah Thomas.....	.341	56	108
23. Kurt Rambis.....	.321	9	19
24. Carl Braun.....	.315	40	87
25. Bob Hill.....	.303	20	20
26. Eddie Donovan.....	.302	84	194
27. Derek Fisher.....	.294	40	96
28. Larry Brown.....	.280	23	59
Totals	.492	2,732	2,825

By Games

Head Coach	Games	
1. Red Holzman.....	1,096	
2. Joe Lapchick.....	573	
3. Jeff Van Gundy.....	420	
4. Hubie Brown.....	344	
5. Pat Riley.....	328	
6. Mike D'Antoni.....	288	
7. Eddie Donovan.....	278	
8. Mike Woodson.....	188	
9. Don Chaney.....	184	
10. Dick McGuire.....	178	
11. Vince Boryla.....	165	
12. Rick Pitino.....	164	
	Isiah Thomas.....	164
14. Derek Fisher.....	136	
15. Carl Braun.....	127	
16. Fuzzy Levane.....	99	
17. Stu Jackson.....	97	
18. Willis Reed.....	96	
19. Jeff Hornacek.....	82	
	Larry Brown.....	82
21. Lenny Wilkens.....	81	
22. John MacLeod.....	67	
23. Bob Hill.....	66	
24. Harry Gallatin.....	63	
25. Neil Cohalan.....	60	
26. Don Nelson.....	59	
27. Kurt Rambis.....	58	
28. Herb Williams.....	24	
Totals	5,557	

Year-By-Year Record

History

No.	Season	Head Coach	Divisional Finish	Regular Season			NBA Playoffs		Team Captain
				W	L	Pct.	W	L	
1	1946-47	Neil Cohalan	3rd/Eastern	33	27	.550	2	3	Ossie Schechtman
2	1947-48	Joe Lapchick	2nd/Eastern	26	22	.542	1	2	Bud Palmer
3	1948-49	Joe Lapchick	2nd/Eastern	32	28	.533	3	3	Bud Palmer
4	1949-50	Joe Lapchick	2nd/Eastern	40	28	.588	3	2	Carl Braun
5	1950-51	Joe Lapchick	3rd/Eastern	36	30	.545	8	6	Dick McGuire
6	1951-52	Joe Lapchick	3rd/Eastern	37	29	.561	6	6	Dick McGuire
7	1952-53	Joe Lapchick	1st/Eastern	47	23	.671	6	5	Vince Boryla
8	1953-54	Joe Lapchick	1st/Eastern	44	28	.611	0	4	Vince Boryla
9	1954-55	Joe Lapchick	2nd/Eastern	38	34	.528	1	2	
10	1955-56	Joe Lapchick, 26-25 Vince Boryla, 9-12	T3rd/Eastern				-	-	
11	1956-57	Vince Boryla	4th/Eastern	36	36	.500	-	-	
12	1957-58	Vince Boryla	4th/Eastern	35	37	.486	-	-	Carl Braun
13	1958-59	Fuzzy Levane	2nd/Eastern	40	32	.556	0	2	
14	1959-60	Fuzzy Levane, 8-19 Carl Braun, 19-29	4th/Eastern	27	48	.360	-	-	Carl Braun
15	1960-61	Carl Braun	4th/Eastern	21	58	.266	-	-	Willie Naulls
16	1961-62	Eddie Donovan	4th/Eastern	29	51	.363	-	-	Willie Naulls
17	1962-63	Eddie Donovan	4th/Eastern	21	59	.263	-	-	Willie Naulls
18	1963-64	Eddie Donovan	4th/Eastern	22	58	.275	-	-	
19	1964-65	Eddie Donovan, 12-26 Harry Gallatin, 19-23	4th/Eastern	31	49	.388	-	-	
20	1965-66	Harry Gallatin, 6-15 Dick McGuire, 24-35	4th/Eastern	30	50	.375	-	-	
21	1966-67	Dick McGuire	4th/Eastern	36	45	.444	1	3	
22	1967-68	Dick McGuire, 15-23 Red Holzman, 28-16	3rd/Eastern	43	39	.524	2	4	Willis Reed
23	1968-69	Red Holzman	3rd/Eastern	54	28	.659	6	4	Willis Reed
24	1969-70	Red Holzman	1st/Eastern*	60	22	.732	12	7	Willis Reed
25	1970-71	Red Holzman	1st/Atlantic	52	30	.634	7	5	Willis Reed
26	1971-72	Red Holzman	2nd/Atlantic	48	34	.585	9	7	Willis Reed
27	1972-73	Red Holzman	2nd/Atlantic*	57	25	.695	12	5	Willis Reed
28	1973-74	Red Holzman	2nd/Atlantic	49	33	.598	5	7	Willis Reed
29	1974-75	Red Holzman	3rd/Atlantic	40	42	.488	1	2	Walt Frazier
30	1975-76	Red Holzman	4th/Atlantic	38	44	.463	-	-	Walt Frazier
31	1976-77	Red Holzman	3rd/Atlantic	40	42	.488	-	-	Walt Frazier
32	1977-78	Willis Reed	2nd/Atlantic	43	39	.524	2	4	Earl Monroe
33	1978-79	Willis Reed, 6-8 Red Holzman, 25-43	4th/Atlantic	31	51	.378	-	-	Earl Monroe
34	1979-80	Red Holzman	T3rd/Atlantic	39	43	.476	-	-	Earl Monroe
35	1980-81	Red Holzman	3rd/Atlantic	50	32	.610	0	2	Ray Williams
36	1981-82	Red Holzman	5th/Atlantic	33	49	.402	2	4	Maurice Lucas
37	1982-83	Hubie Brown	4th/Atlantic	44	38	.537	2	2	Bernard King
38	1983-84	Hubie Brown	3rd/Atlantic	47	35	.573	6	6	Bernard King
39	1984-85	Hubie Brown	5th/Atlantic	24	58	.293	-	-	Bernard King
40	1985-86	Hubie Brown	5th/Atlantic	23	59	.280	-	-	Louis Orr, Rory Sparrow
41	1986-87	Hubie Brown, 4-12 Bob Hill, 20-46	T4th/Atlantic	24	58	.293	-	-	Louis Orr, Rory Sparrow
42	1987-88	Rick Pitino	T2nd/Atlantic	38	44	.463	1	3	Louis Orr, Bill Cartwright
43	1988-89	Rick Pitino	1st/Atlantic	52	30	.634	5	4	Patrick Ewing, Mark Jackson
44	1989-90	Stu Jackson	3rd/Atlantic	45	37	.549	4	6	Patrick Ewing, Mark Jackson
45	1990-91	Stu Jackson, 7-8 John MacLeod, 32-35	3rd/Atlantic	39	43	.476	0	3	Patrick Ewing, Mark Jackson
46	1991-92	Pat Riley	2nd/Atlantic	51	31	.622	6	6	Patrick Ewing, Mark Jackson
47	1992-93	Pat Riley	1st/Atlantic	60	22	.732	9	6	Patrick Ewing, Charles Oakley
48	1993-94	Pat Riley	1st/Atlantic	57	25	.695	14	11	Patrick Ewing, Charles Oakley
49	1994-95	Pat Riley	2nd/Atlantic	55	27	.671	6	5	Patrick Ewing, Charles Oakley
50	1995-96	Don Nelson, 34-25 Jeff Van Gundy, 13-10	2nd/Atlantic	47	35	.573	4	4	Ewing, Harper, Oakley
51	1996-97	Jeff Van Gundy	2nd/Atlantic	57	25	.695	6	4	Ewing, Oakley, Williams
52	1997-98	Jeff Van Gundy	T2nd/Atlantic	43	39	.524	4	6	Ewing, Johnson, Oakley, Williams
53	1998-99	Jeff Van Gundy	4th/Atlantic	27	23	.540	12	8	Ewing, Johnson, Williams
54	1999-00	Jeff Van Gundy	2nd/Atlantic	50	32	.610	9	7	Ewing, Houston, Johnson
55	2000-01	Jeff Van Gundy	3rd/Atlantic	48	34	.585	2	3	Allan Houston, Larry Johnson
56	2001-02	Jeff Van Gundy, 10-9 Don Chaney, 20-43	7th/Atlantic	30	52	.366	-	-	Allan Houston
57	2002-03	Don Chaney	T5th/Atlantic	37	45	.451	-	-	Allan Houston
58	2003-04	Don Chaney, 15-24 Herb Williams, 1-0 Lenny Wilkens, 23-19	3rd/Atlantic	39	43	.476	0	4	Allan Houston
59	2004-05	Lenny Wilkens, 17-22 Herb Williams, 16-27	4th/Atlantic	33	49	.402	-	-	Houston, Marbury, K. Thomas
60	2005-06	Larry Brown	5th/Atlantic	23	59	.280	-	-	Stephon Marbury
61	2006-07	Isiah Thomas	4th/Atlantic	33	49	.402	-	-	Crawford, Francis, Marbury
62	2007-08	Isiah Thomas	5th/Atlantic	23	59	.280	-	-	Crawford, Curry, Rose
63	2008-09	Mike D'Antoni	5th/Atlantic	32	50	.390	-	-	
64	2009-10	Mike D'Antoni	3rd/Atlantic	29	53	.354	-	-	
65	2010-11	Mike D'Antoni	2nd/Atlantic	42	40	.512	0	4	David Lee, Chris Duhon
66	2011-12	Mike D'Antoni, 18-24 Mike Woodson, 18-6	2nd/Atlantic	36	30	.545	-	-	Amar'e Stoudemire, Raymond Felton
67	2012-13	Mike Woodson	1st/Atlantic	54	28	.659	6	6	Carmelo Anthony, Amar'e Stoudemire
68	2013-14	Mike Woodson	3rd/Atlantic	37	45	.451	-	-	Carmelo Anthony
69	2014-15	Derek Fisher	5th/Atlantic	17	65	.207	-	-	Carmelo Anthony
70	2015-16	Derek Fisher, 23-31 Kurt Rambis, 9-19	3rd/Atlantic	32	50	.390	-	-	Carmelo Anthony
71	2016-17	Jeff Hornacek	3rd/Atlantic	31	51	.378	-	-	Carmelo Anthony
				2,732	2,825	.492	186	189	

*Denotes NBA Championship

Win-Loss Breakdown

History

No.	Season	Home	Road	Neutral	East	West	OT	Oct.	Nov.	Dec.	Jan.	Feb.	Mar.	Apr.
1	1946-47	18-12	15-15		13-17	20-10	5-1		10-2	4-6	5-7	5-8	9-4	
2	1947-48	12-12	14-10		18-6	8-16	1-0		5-4	7-4	5-6	7-4	2-4	
3	1948-49	17-12	13-16	2-0	17-13	15-15	2-1		7-4	9-4	4-10	5-7	7-3	
4	1949-50	19-10	18-16	3-2	20-6	8-4	7-2		11-7	9-5	8-5	7-5	5-6	
5	1950-51	22-5	10-25	4-0	21-15	15-15	6-7		6-7	8-6	8-5	8-7	4-5	
6	1951-52	21-4	12-22	4-3	23-13	14-16	3-0		8-8	8-7	8-7	9-4	6-3	
7	1952-53	21-4	15-14	11-5	30-10	17-13	6-3		9-4	10-5	11-5	12-5	5-4	
8	1953-54	18-8	15-13	11-7	24-16	20-12	5-2	1-0	12-3	7-7	12-5	6-11	6-2	
9	1954-55	17-9	8-18	13-7	15-21	23-13	3-2	1-0	5-6	8-8	9-9	9-8	6-3	
10	1955-56	13-15	16-13	6-9	17-19	18-18	7-3		8-5	7-7	8-10	7-12	5-3	
11	1956-57	18-10	9-20	9-6	15-21	21-15	2-2	0-1	5-7	9-7	11-8	7-10	4-3	
12	1957-58	16-12	11-20	8-5	14-22	21-15	1-3	1-1	5-10	10-5	8-10	8-8	3-3	
13	1958-59	21-9	15-15	4-8	19-17	21-15	3-1	2-0	9-4	8-8	9-8	9-9	3-3	
14	1959-60	13-18	9-19	5-11	7-32	20-16	0-1	0-2	6-9	7-10	9-9	4-12	1-6	
15	1960-61	10-22	7-25	4-11	10-29	11-29	2-3	1-5	4-10	5-11	6-11	4-14	1-7	
16	1961-62	19-14	2-23	8-14	11-25	18-26	1-0	4-2	3-12	5-11	7-9	8-11	2-6	
17	1962-63	12-22	5-28	4-9	6-30	15-29	1-2	2-6	4-11	6-8	3-14	5-11	1-9	
18	1963-64	10-25	8-27	4-6	7-29	15-29	1-2	2-6	5-10	3-13	7-11	3-12	2-6	
19	1964-65	15-20	9-21	7-8	10-20	21-29	4-7	2-4	3-9	6-13	5-10	9-7	6-6	
20	1965-66	20-14	4-30	6-6	5-25	25-25	1-2	3-4	4-11	5-7	4-12	11-5	3-11	
21	1966-67	20-15	9-24	7-6	11-25	25-20	1-1	4-3	8-9	8-7	6-11	9-7	1-8	
22	1967-68	20-17	21-16	2-6	19-21	24-18	3-3	1-6	10-6	4-12	11-6	11-5	6-4	
23	1968-69	30-7	19-20	5-1	26-14	28-14	0-1	4-4	6-10	15-3	11-4	10-3	8-4	
24	1969-70	30-11	27-10	3-1	28-12	32-10	0-2	9-1	14-1	10-5	12-4	9-4	6-7	
25	1970-71	32-9	19-20	1-1	25-13	27-17	2-1	9-2	11-5	11-4	8-7	7-8	6-4	
26	1971-72	27-14	20-19	1-1	23-15	25-19	4-1	5-5	8-5	10-4	7-7	12-5	6-8	
27	1972-73	35-6	21-18	1-1	31-13	24-12	1-1	8-1	12-3	11-6	12-3	8-5	6-7	
28	1973-74	28-13	21-19	0-1	25-21	24-12	3-1	5-4	7-8	11-4	9-5	9-5	8-7	
29	1974-75	23-18	17-24		23-27	17-15	1-1	4-3	9-5	6-7	7-8	4-10	8-7	2-2
30	1975-76	24-17	14-27		22-24	16-20	2-2	2-3	5-11	9-6	8-7	6-5	4-10	4-2
31	1976-77	26-15	14-27		19-21	21-21	2-1	3-2	6-9	8-4	4-10	7-8	7-8	5-1
32	1977-78	29-12	14-27		19-21	24-18	4-5	3-2	8-7	8-6	7-8	6-5	7-10	4-1
33	1978-79	23-18	8-33		17-23	14-28	0-3	4-5	8-7	7-7	4-11	4-9	4-9	0-3
34	1979-80	25-16	14-27		26-34	13-9	3-1	5-5	6-8	8-8	8-7	5-5	7-10	
35	1980-81	28-13	22-19		36-22	14-10	5-1	6-2	9-6	10-5	6-9	10-4	9-6	
36	1981-82	19-22	14-27		22-36	11-13	3-3	1-1	5-7	9-7	5-9	6-9	5-8	2-8
37	1982-83	26-15	18-23		31-27	13-11	4-1	0-2	4-9	7-8	7-8	10-2	10-5	6-4
38	1983-84	29-12	18-23		29-29	18-6	3-2	2-0	9-6	6-8	8-4	10-6	8-7	4-4
39	1984-85	19-22	5-36		16-42	8-16	2-2	1-1	7-10	4-11	5-8	3-9	4-12	0-7
40	1985-86	15-26	8-33		14-44	9-15	3-1	0-3	4-11	7-7	6-9	2-9		

Team Offensive Statistics

Season	G	FGM	FGA	Pct.	3P	3PA	Pct.	FTM	FTA	Pct.	Off	Def	Tot	Ast	PF	Stl	TO	Blk	Pts	Avg.
1946-47	60	1465	5255	.279				951	1438	.661				457	1218				3881	64.7
1947-48	48	1355	4724	.287				868	1291	.672									3578	74.5
1948-49	60	1688	5237	.322				1376	1959	.702				1017	1559				4752	79.2
1949-50	68	1889	5351	.353				1710	2404	.711				1308	1718				5488	80.7
1950-51	66	2037	5380	.379				1592	2231	.714			3421	1551	1810				5666	85.8
1951-52	66	2022	5282	.383				1565	2185	.716			3834	1567	1770				5609	85.0
1952-53	70	2059	5339	.386				1867	2652	.704				4007	1575	2053			5985	85.5
1953-54	72	1934	5177	.374				1820	2525	.721			3830	1469	1832				5688	79.0
1954-55	72	2392	6149	.389				1887	2593	.728			4379	1744	1587				6671	92.7
1955-56	72	2508	6395	.392				2196	2913	.754			4562	1610	1923				7212	100.2
1956-57	72	2569	6645	.387				2117	2844	.744			4723	1312	1824				7255	100.8
1957-58	72	2884	7307	.395				2300	3056	.753			5385	1359	1865				8068	112.1
1958-59	72	2863	7170	.399				2217	2802	.791			4991	1383	1899				7943	110.3
1959-60	75	3429	8153	.421				1942	2539	.765			5243	1666	1942				8800	117.3
1960-61	79	3422	8347	.410				2135	2888	.739			5515	1822	2223				8979	113.7
1961-62	80	3638	8696	.418				1911	2693	.710			5440	1765	2056				9187	114.8
1962-63	80	3433	8007	.429				1971	2778	.710			4952	1658	2144				8837	110.5
1963-64	80	3512	7888	.445				1952	2852	.684			5067	1563	2222				8976	112.2
1964-65	80	3339	7834	.426				1915	2684	.713			5206	1550	2283				8593	107.4
1965-66	80	3559	7910	.450				2217	3078	.720			5119	1896	2227				9335	116.7
1966-67	81	3637	8025	.453				2151	2980	.722			5178	1782	2110				9425	116.4
1967-68	82	3682	8070	.456				2159	3042	.710			5122	1967	2364				9523	116.1
1968-69	82	3588	7813	.459				1911	2596	.736			4246	2071	2175				9087	110.8
1969-70	82	3803	7975	.477				1821	2484	.733			4006	2135	2016				9427	115.0
1970-71	82	3633	8076	.450				1760	2377	.740			4075	1779	1916				9026	110.1
1971-72	82	3521	7673	.459				1743	2303	.757			3909	1985	1899				8785	107.1
1972-73	82	3627	7764	.467				1356	1739	.780			3382	2187	1775				8610	105.0
1973-74	82	3478	7483	.465				1350	1738	.777	959	2725	3684	1937	1884	554	1463	277	8306	101.3
1974-75	82	3359	7464	.450				1518	1967	.772	981	2652	3633	1675	2001	652	1374	300	8236	100.4
1975-76	82	3443	7555	.456				1532	1985	.772	1022	2732	3745	1660	2006	575	1403	259	8418	102.7
1976-77	82	3659	7530	.486				1587	2078	.764	974	2680	3654	1956	2007	714	1680	304	8905	108.6
1977-78	82	3815	7822	.488				1670	2225	.751	1180	2689	3639	2338	2193	818	1764	442	9300	113.4
1978-79	82	3676	7554	.487				1478	2111	.700	1200	2430	3630	2121	2154	699	1605	397	8830	107.7
1979-80	82	3802	7672	.496	42	191	.220	1698	2274	.747	1236	2303	3539	2265	2168	881	1613	457	9344	114.0
1980-81	82	3505	7255	.483	56	236	.237	1783	2386	.747	1137	2205	3342	1976	1917	861	1461	314	8849	107.9
1981-82	82	3523	7178	.491	58	214	.271	1603	2171	.738	1168	2273	3441	2075	2195	719	1486	338	8707	106.2
1982-83	82	3272	6793	.482	33	131	.252	1621	2282	.710	1080	2263	3343	2043	2180	701	1509	378	8198	100.0
1983-84	82	3386	6837	.495	47	165	.285	1944	2510	.775	1088	2230	3318	2041	2281	803	1587	360	8763	106.9
1984-85	82	3435	7101	.484	51	198	.258	1706	2350	.726	1116	2102	3218	1999	2398	754	1458	267	8627	105.2
1985-86	82	3239	7034	.460	82	239	.343	1534	2237	.686	1081	2170	3251	1877	2213	714	1438	308	8094	98.7
1986-87	82	3329	7023	.474	125	375	.333	1725	2362	.730	1108	2162	3270	1941	2028	704	1420	396	8508	103.8
1987-88	82	3363	7232	.465	179	567	.316	1750	2306	.759	1286	2194	3480	2012	2361	789	1518	445	8655	105.5
1988-89	82	3701	7611	.486	386	1147	.337	1779	2366	.752	1322	2265	3587	2083	2053	900	1572	446	9567	116.7
1989-90	82	3434	7089	.484	236	710	.332	1775	2349	.756	1187	2426	3613	2140	1828	714	1412	492	8879	108.3
1990-91	82	3308	6822	.485	185	558	.332	1654	2147	.770	1053	2436	3489	2172	1764	638	1379	418	8455	103.1
1991-92	82	3312	6947	.477	201	618	.325	1503	2049	.734	1185	2489	3674	2130	1905	634	1242	382	8328	101.6
1992-93	82	3209	6898	.465	193	604	.320	1717	2316	.741	1150	2660	3810	2125	2111	680	1296	372	8328	101.6
1993-94	82	3098	6735	.460	316	908	.348	1564	2097	.746	1175	2542	3717	2067	2001	752	1360	385	8076	98.5
1994-95	82	2985	6394	.467	532	1446	.368	1552	2114	.734	929	2473	3402	2055	2102	591	1305	387	8054	98.2
1995-96	82	3003	6382	.471	485	1285	.377	1480	1954	.757	829	2449	3278	1822	1864	645	1272	377	7971	97.2
1996-97	82	2882	6227	.463	470	1294	.363	1585	2119	.748	973	2516	3489	1809	2033	629	1462	378	7819	95.4
1997-98	82	2864	6413	.447	382	1139	.335	1399	1812	.772	978	2434	3412	1787	1947	634	1247	278	7509	91.6
1998-99	50	1610	3704	.435	208	589	.353	892	1218	.732	551	1510	2061	963	1140	395	804	262	4320	86.4
1999-00	82	2897	6374	.455	351	937	.375	1410	1805	.781	802	2521	3323	1588	1983	515	1202	349	7555	92.1
2000-01	82	2755	6198	.444	391	1115	.351	1374	1727	.796	773	2524	3297	1520	1863	545	1188	346	7275	88.7
2001-02	82	2817	6520	.432	474	1344	.353	1406	1786	.787	876	2458	3334	1720	1800	558	1192	288	7514	91.6
2002-03	82	2967	6725	.441	606	1582	.383	1320	1620	.815	842	2376	3218	1800	1888	579	1149	255	7860	95.9
2003-04	82	2881	6513	.442	406	1115	.364	1374	1732	.793	950	2543	3493	1695	1897	608	1289	391	7542	92.0
2004-05	82	2978	6599	.451	441	1240	.356	1570	2060	.767	965	2393	3358	1665	1942	629	1204	260	7977	97.3
2005-06	82	2822	6206	.455	320	884	.362	1878	2587	.726	1034	2380	3394	1468	2157	555	1449	271	7842	95.6
2006-07	82	2903	6356	.457	474	1370	.346	1714	2396	.715	1032	2516	3548	1532	1932	543	1405	260	7994	97.5
2007-08	82	2967	6757	.439	490	1454	.337	1524	2095	.727	1029	2457	3486	1530	1761	521	1187	213	7948	96.9
2008-09	82	3157	7091	.445	823	2284	.360	1490	1900	.784	911	2545	3456	1738	1672	610	1174	204	8627	105.2
2009-10	82	3127	6876	.455	743	2145	.346	1376	1759	.782	836	2477	3313	1772	1638	586	1148	305	8373	102.1
2010-11	82	3140	6867	.457	765	2081	.368	1689	2087	.809	847	2470	3137	1757	1743	625	1123	475	8734	106.5
2011-12	66	2365	5335	.443	517	1538	.336	1221	1634	.741	743	2012	2755	1328	1391	622	1056	276	6458	97.8
2012-13	82	2996	6689	.448	891	2371	.376	1313	1729	.759	890	2436	3326	1579	1650	672	988	294	8196	100.0
2013-14	82	3027	6739	.449	759	2038	.372	1271	1670	.761	870	2437	3307	1641	1815	631	1063	367	8084	98.6
2014-15	82	2882	6726	.428	560	1614														

Franchise Scoring

Player	Yrs.	G	FG	3P	FT	Pts.	Avg.	Career
1. Patrick Ewing	15	1,039	9,260	19	5,126	23,665	22.8	1985-00
2. Walt Frazier	10	759	5,736	0	3,145	14,617	19.3	1967-77
3. Willis Reed	10	650	4,859	0	2,465	12,183	18.7	1964-74
4. Allan Houston	9	602	4,103	921	2,038	11,165	18.5	1996-05
5. Carl Braun	12	740	3,834	0	2,781	10,449	14.1	1947-61
6. Richie Guerin	8	518	3,681	0	3,030	10,392	20.1	1956-64
7. Carmelo Anthony	7	412	3,627	762	2,170	10,186	24.7	2010-17
8. Earl Monroe	9	598	3,971	0	1,737	9,679	16.2	1971-80
9. Dick Barnett	9	604	3,742	0	1,958	9,442	15.6	1965-74
10. Bill Bradley	10	742	3,927	0	1,363	9,217	12.4	1967-77
11. Bill Cartwright	9	537	3,207	0	2,592	9,006	16.8	1979-88
12. John Starks	8	602	3,043	982	1,421	8,489	14.1	1990-98
13. Willie Naulls	7	430	3,283	0	1,752	8,318	19.3	1956-63
14. Gerald Wilkins	7	555	3,406	209	1,237	8,258	14.9	1985-92
15. Harry Gallatin	9	610	2,470	0	2,831	7,771	12.7	1948-57
16. Charles Oakley	10	727	2,910	27	1,681	7,528	10.4	1988-98
17. Dave DeBusschere	6	435	2,939	0	1,079	6,957	16.0	1968-74
18. Kenny Sears	7	424	2,299	0	2,256	6,854	16.2	1955-63
19. Ray Williams	5	399	2,601	48	1,305	6,555	16.4	1977-81, 83-84
20. Latrell Sprewell	5	351	2,334	385	1,231	6,284	17.9	1998-03
21. Johnny Green	7	472	2,495	0	1,124	6,114	13.0	1959-66
22. Kurt Thomas	8	569	2,575	8	869	6,027	10.6	1998-05, 12-13
23. Trent Tucker	9	663	2,391	504	439	5,725	8.6	1982-91
24. Mark Jackson	7	500	2,195	264	890	5,544	11.1	1987-92, 00-02
25. Bernard King	5	206	2,141	1	1,175	5,458	26.5	1982-87
26. Jamal Crawford	5	299	1,800	600	1,069	5,269	17.6	2004-09
27. Stephon Marbury	5	287	1,795	349	1,293	5,232	18.2	2003-09
28. Walt Bellamy	4	268	1,919	0	1,234	5,072	18.9	1965-69
29. Phil Jackson	11	732	1,903	0	1,183	4,989	6.8	1967-78
30. Nat Clifton	7	476	1,865	0	1,189	4,919	10.3	1950-57
31. David Lee	5	368	1,926	0	923	4,775	13.0	2005-10
32. Cazzie Russell	5	344	1,858	0	868	4,584	13.3	1966-71
33. Bob McAdoo	3	171	1,801	0	958	4,560	26.7	1976-79
34. Ray Felix	6	376	1,531	0	1,437	4,499	12.0	1954-60
35. Michael Ray Richardson	4	315	1,844	69	728	4,485	14.2	1978-82
36. Amar'e Stoudemire	5	255	1,694	15	1,008	4,441	17.3	2010-15
37. Dick McGuire	8	530	1,434	0	1,360	4,228	8.0	1949-57
38. Larry Johnson	5	330	1,543	191	768	4,045	12.3	1996-01
39. Howard Komives	5	355	1,559	0	875	3,993	11.9	1964-69
40. Nate Robinson	5	312	1,389	414	705	3,897	12.5	2005-10
41. Anthony Mason	5	395	1,461	0	971	3,893	9.9	1991-96
42. Louis Orr	6	407	1,420	2	926	3,768	9.3	1982-88
43. Charlie Ward	10	580	1,331	598	493	3,753	6.5	1994-04
44. Toby Knight	6	283	1,602	0	436	3,640	12.9	1977-82
45. Spencer Haywood	4	210	1,468	0	651	3,587	17.1	1975-79
46. Dave Stallworth	6	340	1,325	0	846	3,496	10.3	1965-72, 74-75
47. Eddy Curry	5	222	1,228	1	910	3,367	15.2	2005-10
48. Connie Simmons	5	329	1,192	0	978	3,362	10.2	1949-54
49. Rory Sparrow	6	347	1,417	35	465	3,334	9.6	1982-88
50. Wilson Chandler	4	233	1,301	238	430	3,270	14.0	2007-11

Franchise Leaders

Games	
1. Patrick Ewing	1,039
2. Walt Frazier	759
3. Bill Bradley	742
4. Carl Braun	740
5. Phil Jackson	732
6. Charles Oakley	727
7. Trent Tucker	663
8. Willis Reed	650
9. Harry Gallatin	610
10. Dick Barnett	604

Field Goals Made	
1. Patrick Ewing	9,260
2. Walt Frazier	5,736
3. Willis Reed	4,859
4. Allan Houston	4,103
5. Earl Monroe	3,971
6. Bill Bradley	3,927
7. Carl Braun	3,834
8. Dick Barnett	3,742
9. Richie Guerin	3,681
10. Carmelo Anthony	3,627

Three-Point Field Goals Made	
1. John Starks	982
2. Allan Houston	921
3. Carmelo Anthony	762
4. Jamal Crawford	600
5. Charlie Ward	598
6. Trent Tucker	504
7. J.R. Smith	443
8. Nate Robinson	414
9. Latrell Sprewell	385
10. Quentin Richardson	351

Free Throws Made	
1. Patrick Ewing	5,126
2. Walt Frazier	3,145
3. Richie Guerin	3,030
4. Harry Gallatin	2,831
5. Carl Braun	2,781
6. Bill Cartwright	2,592
7. Willis Reed	2,465
8. Kenny Sears	2,256
9. Carmelo Anthony	2,170
10. Allan Houston	2,038

Total Rebounds	
1. Patrick Ewing	10,759
2. Willis Reed	8,414
3. Charles Oakley	7,291
4. Harry Gallatin	5,935
5. Willie Naulls	5,008
6. Johnny Green	4,831
7. Dave DeBusschere	4,671
8. Walt Frazier	4,598
9. Kurt Thomas	4,272
10. Nat Clifton	4,066

Blocked Shots	
1. Patrick Ewing	2,758
2. Bill Cartwright	543
3. Marvin Webster	541
4. Kurt Thomas	479
5. Marcus Camby	390
6. Charles Smith	287
Amar'e Stoudemire	287
8. KRISTAPS PORZINGIS	263
9. John Gianelli	250
10. Bob McAdoo	238

Minutes	
1. Patrick Ewing	37,586
2. Bernard King	28,995
3. Charles Oakley	23,959
4. Willis Reed	23,073
5. Bill Bradley	22,799
6. Allan Houston	21,724
7. Dick Barnett	18,442
8. Richie Guerin	18,377
9. Carl Braun	17,995
10. Earl Monroe	17,552

Field Goals Attempted	
1. Patrick Ewing	18,224
2. Walt Frazier	11,669
3. Willis Reed	10,202
4. Carl Braun	10,004
5. Allan Houston	9,243
6. Richie Guerin	8,935
7. Bill Bradley	8,763
8. Earl Monroe	8,302
9. Carmelo Anthony	8,195
10. Dick Barnett	8,065

Three-Point Field Goals Attempted	
1. John Starks	2,848
2. Allan Houston	2,310
3. Carmelo Anthony	2,067
4. Jamal Crawford	1,698
5. Charlie Ward	1,635
6. Trent Tucker	1,231
7. J.R. Smith	1,119
8. Nate Robinson	1,172
9. Latrell Sprewell	1,102
10. Stephon Marbury	1,004

Free Throws Attempted	
1. Patrick Ewing	6,904
2. Walt Frazier	4,017
3. Richie Guerin	3,892
4. Harry Gallatin	3,669
5. Carl Braun	3,457
6. Bill Cartwright	3,308
7. Willis Reed	3,298
8. Kenny Sears	2,736
9. Carmelo Anthony	2,613
10. Dick Barnett	2,594

Assists	
1. Walt Frazier	4,791
2. Mark Jackson	4,005
3. Dick McGuire	2,950
4. Carl Braun	2,821
5. Richie Guerin	2,720
6. Bill Bradley	2,533
7. Charlie Ward	2,451
8. John Starks	2,394
9. Ray Williams	2,260
10. Michael Ray Richardson	2,244

Personal Fouls	
1. Patrick Ewing	3,676
2. Ray Felix	2,577
3. Willis Reed	2,411
4. Kurt Thomas	2,363
5. Phil Jackson	2,163
6. Carl Braun	2,125
7. Kurt Thomas	2,069
8. Walt Frazier	2,032
9. Harry Gallatin	1,869
10. Bill Cartwright	1,751

Scoring Average (min. 100 games)	
1. Bob McAdoo	26.7
2. Bernard King	26.5
3. Carmelo Anthony	24.7
4. Patrick Ewing	22.8
5. Richie Guerin	20.1
6. Willie Naulls	19.3
7. Walt Frazier	19.3
8. Al Harrington	19.2
9. Walt Bellamy	18.9
10. Willis Reed	18.7

Field Goal Percentage (min. 500 made)	
1. Tyson Chandler	638
2. Eddy Curry	563
3. David Lee	557
4. Bill Cartwright	552
5. Bernard King	543
6. Mike Glenn	541
7. Bob McAdoo	529
8. Anthony Mason	528
9. Walt Bellamy	522
10. Toby Knight	519

Three-Point Field Goal % (min. 100 made)	
1. Hubert Davis	449
2. Steve Novak	445
3. Jose Calderon	414
4. Pablo Prigioni	414
5. Tim Thomas	412
6. Trent Tucker	409
7. Allan Houston	399
8. Bill Walker	380
9. Danilo Gallinari	377
10. Chris Duhon	372

Free Throw Percentage (min. 200 made)	
1. Mike Glenn	886
2. Kiki Vandeweghe	886
3. Derrick Rose	874
4. Allan Houston	872
5. Danilo Gallinari	859
6. Howard Komives	846
7. Jamal Crawford	840
8. Bill Bradley	840
9. Carmelo Anthony	830
10. Hubert Davis	830

Steals	
1. Patrick Ewing	1,061
2. Charles Oakley	844
3. Michael Ray Richardson	810
4. Ray Williams	750
5. Charlie Ward	744
6. Mark Jackson	720
7. John Starks	711
8. Trent Tucker	634
9. Gerald Wilkins	614
10. Walt Frazier	589

Disqualifications	
1. Willis Reed	58
2. Ray Felix	54
3. Patrick Ewing	48
4. Kurt Thomas	46
5. Phil Jackson	43
6. Nat Clifton	38
7. Charles Oakley	36
8. Carl Braun	34
9. Harry Gallatin	29
10. Willie Naulls	28

Current players on Knicks roster as of October 2017 in CAPS

Yearly Statistical Leaders

Scoring		
Season	Points	Player
1946-47	515	Sonny Hertzberg
1947-48	671	Carl Braun
1948-49	810	Carl Braun
1949-50	1,031	Carl Braun
1950-51	982	Vince Boryla
1951-52	931	Max Zaslofsky
1952-53	977	Carl Braun
1953-54	1,062	Carl Braun
1954-55	1,074	Carl Braun
1955-56	1,112	Carl Braun
1956-57	1,079	Harry Gallatin
1957-58	1,342	Kenny Sears
1958-59	1,488	Kenny Sears
1959-60	1,615	Richie Guerin
1960-61	1,846	Willie Naulls
1961-62	2,303	Richie Guerin
1962-63	1,701	Richie Guerin
1963-64	1,349	Len Chappell
1964-65	1,560	Willie Reed
1965-66	1,729	Dick Barnett
1966-67	1,628	Willie Reed
1967-68	1,685	Willie Reed
1968-69	1,733	Willie Reed
1969-70	21.7	Willie Reed
1970-71	21.7	Walt Frazier
1971-72	23.2	Walt Frazier
1972-73	21.1	Walt Frazier
1973-74	20.5	Walt Frazier
1974-75	21.5	Walt Frazier
1975-76	20.7	Earl Monroe
1976-77	26.7	Bob McAdoo
1977-78	26.5	Bob McAdoo
1978-79	26.5	Ray Williams
1979-80	17.3	Bill Cartwright
1980-81	20.1	Bill Cartwright
1981-82	17.9	Michael Ray Richardson
1982-83	21.9	Bernard King
1983-84	26.3	Bernard King
1984-85	32.9	Bernard King
1985-86	20.0	Patrick Ewing
1986-87	21.5	Patrick Ewing
1987-88	20.2	Patrick Ewing
1988-89	22.7	Patrick Ewing
1989-90	28.6	Patrick Ewing
1990-91	26.6	Patrick Ewing
1991-92	24.0	Patrick Ewing
1992-93	24.2	Patrick Ewing
1993-94	24.5	Patrick Ewing
1994-95	23.9	Patrick Ewing
1995-96	22.5	Patrick Ewing
1996-97	22.4	Patrick Ewing
1997-98	18.4	Allan Houston
1998-99	17.3	Patrick Ewing
1999-00	19.7	Allan Houston
2000-01	18.7	Allan Houston
2001-02	20.4	Allan Houston
2002-03	22.5	Allan Houston
2003-04	19.8	Stephon Marbury
2004-05	21.7	Stephon Marbury
2005-06	16.3	Stephon Marbury
2006-07	19.5	Eddy Curry
2007-08	20.6	Jamal Crawford
2008-09	20.7	Al Harrington
2009-10	20.2	David Lee
2010-11	26.3	Carmelo Anthony
2011-12	22.6	Carmelo Anthony
2012-13	28.7	Carmelo Anthony
2013-14	27.4	Carmelo Anthony
2014-15	24.2	Carmelo Anthony
2015-16	21.8	Carmelo Anthony
2016-17	22.4	Carmelo Anthony

Rebounding		
Season	Reb.	Player
1950-51	800	Harry Gallatin
1951-52	731	Nat Clifton
1952-53	916	Harry Gallatin
1953-54	1,098	Harry Gallatin
1954-55	995	Harry Gallatin
1955-56	740	Harry Gallatin
1956-57	725	Harry Gallatin
1957-58	799	Willie Naulls
1958-59	723	Willie Naulls
1959-60	921	Willie Naulls
1960-61	1,055	Willie Naulls
1961-62	1,066	Johnny Green
1962-63	964	Johnny Green
1963-64	799	Johnny Green
1964-65	1,175	Willis Reed
1965-66	1,152	Walt Bellamy
1966-67	1,136	Willis Reed
1967-68	1,073	Willis Reed
1968-69	1,191	Willis Reed
1969-70	13.9	Willis Reed
1970-71	13.7	Willis Reed
1971-72	10.7	Dave DeBusschere
1972-73	10.7	Dave DeBusschere
1973-74	10.7	Dave DeBusschere
1974-75	8.6	John Gianelli
1975-76	11.3	Spencer Haywood
1976-77	12.7	Bob McAdoo
1977-78	12.8	Bob McAdoo
1978-79	10.9	Marvin Webster
1979-80	8.9	Bill Cartwright
1980-81	7.5	Bill Cartwright
1981-82	11.3	Maurice Lucas
1982-83	8.1	Ray Robinson
1983-84	8.1	Bill Cartwright
1984-85	8.2	Pat Cummings
1985-86	9.0	Patrick Ewing
1986-87	8.8	Patrick Ewing
1987-88	8.2	Patrick Ewing
1988-89	10.5	Charles Oakley
1989-90	11.9	Charles Oakley
1990-91	12.1	Charles Oakley
1991-92	11.2	Patrick Ewing
1992-93	12.1	Patrick Ewing
1993-94	11.8	Charles Oakley
1994-95	11.0	Charles Oakley
1995-96	10.6	Patrick Ewing
1996-97	10.7	Patrick Ewing
1997-98	9.2	Charles Oakley
1998-99	9.9	Patrick Ewing
1999-00	9.7	Patrick Ewing
2000-01	11.5	Marqus Camby
2001-02	9.1	Kurt Thomas
2002-03	7.9	Kurt Thomas
2003-04	8.3	Kurt Thomas
2004-05	10.4	Kurt Thomas
2005-06	6.0	Eddy Curry
2006-07	10.4	David Lee
2007-08	10.3	Zach Randolph
2008-09	11.7	David Lee
2009-10	11.7	David Lee
2010-11	8.2	Amar'e Stoudemire
2011-12	9.9	Tyson Chandler
2012-13	10.7	Tyson Chandler
2013-14	9.6	Tyson Chandler
2014-15	6.8	Amar'e Stoudemire
2015-16	7.7	Carmelo Anthony
2016-17	8.8	Joakim Noah

Assists		
Season	Assists	Player
1946-47	109	Ossie Schectman
1947-48	61	Carl Braun
1948-49	173	Carl Braun
1949-50	386	Dick McGuire
1950-51	400	Dick McGuire
1951-52	388	Dick McGuire
1952-53	296	Dick McGuire
1953-54	354	Dick McGuire
1954-55	542	Dick McGuire
1955-56	362	Dick McGuire
1956-57	256	Carl Braun
1957-58	393	Carl Braun
1958-59	364	Richie Guerin
1959-60	463	Richie Guerin
1960-61	503	Richie Guerin
1961-62	539	Richie Guerin
1962-63	348	Richie Guerin
1963-64	257	Tom Gola
1964-65	265	Howie Komives
1965-66	425	Howie Komives
1966-67	401	Howie Komives
1967-68	305	Walt Frazier
1968-69	635	Walt Frazier
1969-70	8.2	Walt Frazier
1970-71	6.7	Walt Frazier
1971-72	5.8	Walt Frazier
1972-73	5.9	Walt Frazier
1973-74	5.9	Walt Frazier
1974-75	6.1	Walt Frazier
1975-76	5.9	Walt Frazier
1976-77	5.3	Walt Frazier
1977-78	4.8	Earl Monroe
1978-79	6.2	Ray Williams
1979-80	10.1	Michael Ray Richardson
1980-81	7.9	Michael Ray Richardson
1981-82	7.0	Michael Ray Richardson
1982-83	5.5	Paul Westphal
1983-84	6.8	Rory Sparrow
1984-85	7.1	Rory Sparrow
1985-86	6.4	Rory Sparrow
1986-87	6.5	Gerald Henderson
1987-88	10.6	Mark Jackson
1988-89	8.6	Mark Jackson
1989-90	7.4	Mark Jackson
1990-91	6.3	Mark Jackson
1991-92	8.5	Mark Jackson
1992-93	5.7	Greg Anthony
1993-94	5.9	John Starks
1994-95	5.7	Derek Harper
1995-96	4.4	Anthony Mason
1996-97	6.1	Chris Childs
1997-98	5.7	Charlie Ward
1998-99	5.4	Charlie Ward
1999-00	4.2	Charlie Ward
2000-01	4.6	Chris Childs
2001-02	4.7	Mark Jackson
2002-03	5.4	Howard Eisley
2003-04	9.3	Stephon Marbury
2004-05	8.1	Stephon Marbury
2005-06	6.4	Stephon Marbury
2006-07	5.4	Stephon Marbury
2007-08	5.0	Jamal Crawford
2008-09	7.2	Chris Duhon
2009-10	5.6	Chris Duhon
2010-11	9.0	Raymond Felton
2011-12	6.2	Jeremy Lin
2012-13	5.5	Raymond Felton
2013-14	5.6	Raymond Felton
2014-15	4.7	José Calderón
2015-16	4.2	Carmelo Anthony
2016-17	4.9	Brandon Jennings

Top Seasonal Marks

Minutes	
1. Anthony Mason	1995-96 3,457
2. Walt Frazier	1970-71 3,455
3. Richie Guerin	1961-62 3,348
4. Walt Frazier	1973-74 3,338
5. Latrell Sprewell	2001-02 3,326

Field Goals Made	
1. Patrick Ewing	1989-90 922
2. Patrick Ewing	1990-91 845
3. Richie Guerin	1961-62 839
4. Bob McAdoo	1977-78 814
5. Patrick Ewing	1991-92 796

Three-Point Field Goals Made	
1. John Starks	1994-95 217
2. J.R. Smith	2003-04 189
3. Danilo Gallinari	2009-10 186
4. Jamal Crawford	2004-05 185
5. Allan Houston	2002-03 178

Free Throws Made	
1. Richie Guerin	1961-62 625
2. Richie Guerin	1962-63 509
3. Kenny Sears	1958-59 506
4. Patrick Ewing	1989-90 502
5. Richie Guerin	1960-61 496

Offensive Rebounds	
1. Charles Oakley	1993-94 349
2. Charles Oakley	1998-99 343
3. Charles Oakley	1990-91 305
4. Charles Oakley	1992-93 288
5. Maurice Lucas	1981-82 274

Assists	
1. Mark Jackson	1987-88 868
2. M. Richardson	1979-80 832
3. Mark Jackson	1991-92 694
4. Stephon Marbury	2004-05 668
5. Walt Frazier	1968-69 635

Points	
1. Patrick Ewing	1989-90 2,347
2. Richie Guerin	1961-62 2,303
3. Patrick Ewing	1990-91 2,154
4. Carmelo Anthony	2013-14 2,112
5. Bob McAdoo	1977-78 2,097

Field Goals Attempted	
1. Richie Guerin	1961-62 1,897
2. Willie Naulls	1961-62 1,798
3. Willie Naulls	1960-61 1,723
4. Patrick Ewing	1989-90 1,673
5. Patrick Ewing	1990-91 1,645

Three-Point Field Goals Attempted	
1. John Starks	1994-95 611
2. Jamal Crawford	2003-04 512
3. Jamal Crawford	2007-08 494
4. Danilo Gallinari	2009-10 488
5. J.R. Smith	2013-14 480

Free Throws Attempted	
1. Richie Guerin	1961-62 762
2. Eddy Curry	2006-07 659
3. Patrick Ewing	1989-90 648
4. Bob McAdoo	1977-78 645
5. Richie Guerin	1960-61 626

Defensive Rebounds	
1. Patrick Ewing	1992-93 789
2. Bob McAdoo	1977-78 774
3. David Lee	2009-10 721
4. Patrick Ewing	1990-91 711
5. Patrick Ewing	1994-95 710

Steals	
1. M. Richardson	1979-80 265
2. M. Richardson	1980-81 232
3. M. Richardson	1981-82 213
4. Mark Jackson	1987-88 205
5. Walt Frazier	1974-75 190

Scoring Average	
1. Bernard King	1984-85 32.9
2. Richie Guerin	1961-62 29.5
3. Carmelo Anthony	2012-13 28.7
4. Patrick Ewing	1989-90 28.6
5. Carmelo Anthony	2013-14 27.4

Field Goal Percentage (min. 200 made)	
1. Tyson Chandler	2011-12 679
2. Tyson Chandler	2012-13 638
3. David Lee	2006-07 600
4. Eddy Curry	2006-07 576
5. Bernard King	1983-84 572

Three-Point Field Goal % (min. 41 made)	
1. Hubert Davis	1995-96 476
2. Steve Novak	2011-12 472
3. Pablo Prigioni	2013-14 464
4. Hubert Davis	1994-95 455
5. Trent Tucker	1985-86 451

Free Throw % (min. 41 made)	
1. Allan Houston	2002-03 919
2. Kiki Vandeweghe	1989-90 917
3. Allan Houston	2003-04 913
4. Kiki Vandeweghe	1988-89 911
5. Allan Houston	2000-01 909

Total Rebounds	
1. Willis Reed	1968-69 1,191
2. Willis Reed	1969-70 1,175
3. Walt Bellamy	1965-66 1,152
4. Patrick Ewing	1966-67 1,136
5. Willis Reed	1969-70 1,126

Blocks	
1. Patrick Ewing	1989-90 327
2. Patrick Ewing	1988-89 281
3. Patrick Ewing	1990-91 258
4. Patrick Ewing	1991-92 245
5. Patrick Ewing	1987-88 245

Triple-Doubles

Knickerbockers

There have been 83 triple-doubles recorded for the Knicks, by 16 different players. The first recorded triple-double occurred on Jan. 4, 1956 when Kenny Sears had 20 points, 14 rebounds and 11 assists against Boston at Onondaga War Memorial in Syracuse, NY. The last triple-double by the Knicks occurred on Apr. 17, 2012 when Carmelo Anthony recorded 35 points, 12 rebounds and 10 assists vs. Boston.

Walt Frazier	23	Jerry Lucas	5
Michael Ray Richardson	18	Ray Williams	3
Richie Guerin	16	Walt Bellamy	2
Mark Jackson	7		

One each by: Carmelo Anthony, Chris Childs, Dave DeBusschere, Patrick Ewing, Raymond Felton, Bernard King, David Lee, Kenny Sears, Latrell Sprewell

Knickerbockers

There have been 58 four-point plays recorded by the Knicks, by 23 different players. The first recorded four-point play occurred on Jan. 24, 1992 by John Starks at Golden State (fouled by Tim Hardaway). The last four-point play by the Knicks occurred on Feb. 25, 2017 by Lance Thomas vs. Philadelphia (fouled by Richaun Holmes).

Jamal Crawford	10	Nate Robinson	3
John Starks	10	Tim Thomas	3
Hubert Davis	3	Allan Houston	2
Carmelo Anthony	4	Stephon Marbury</	

Single-Game Bests

Single-Game Bests

Knickerbockers

Points				
	FG	3P	FT	Pts
1. Carmelo Anthony, vs. Charlotte, Jan. 24, 2014	23	6	10	62
2. Bernard King, vs. New Jersey, Dec. 25, 1984	19	0	22	60
3. Richie Guerin, vs. Syracuse, Dec. 11, 1959	18	0	21	57
4. Bernard King, vs. New Jersey, Feb. 16, 1985	19	0	17	55
5. Allan Houston, at L.A. Lakers, Feb. 16, 2003	18	4	13	53
Willis Reed, at Los Angeles, Nov. 1, 1967	21	0	11	53
7. Jamal Crawford, vs. Miami, Jan. 26, 2007	20	8	4	52
8. Bernard King, vs. Indiana, Nov. 24, 1984	19	0	14	52
9. Patrick Ewing, vs. Boston, Mar. 24, 1990	20	0	11	51
Richie Guerin, vs. Boston, Feb. 14, 1962	23	0	5	51
11. Carmelo Anthony, at Miami, Apr. 2, 2013	18	7	7	50
Allan Houston, vs. Milwaukee, Mar. 16, 2003	13	6	18	50
Patrick Ewing, vs. Charlotte, Dec. 1, 1990	22	0	6	50
Bernard King, at Dallas, Feb. 1, 1984	20	0	10	50
Bernard King, at San Antonio, Jan. 31, 1984	20	0	10	50
Richie Guerin, at Philadelphia, Feb. 25, 1962	17	0	16	50

Rebounds				
1. Willis Reed, vs. Cincinnati, Feb. 2, 1971	33			
Harry Gallatin, at Fort Wayne, Mar. 15, 1953	33			
3. Harry Gallatin, vs. Philadelphia, Nov. 30, 1954*	31			
4. Willis Reed, vs. Baltimore, Nov. 12, 1970	30			
Ray Felix, Fort Wayne at Miami, Feb. 17, 1955	30			
Harry Gallatin, vs. Fort Wayne, Jan. 16, 1954*	30			
Harry Gallatin, vs. Baltimore, Feb. 6, 1954	30			

Assists				
1. Chris Duhon, vs. Golden State, Nov. 29, 2008	22			
2. Richie Guerin, vs. St. Louis, Dec. 12, 1958	21			
3. Stephon Marbury, at Indiana, Apr. 10, 2005*	19			
Mark Jackson, vs. Houston, Feb. 6, 1992	19			
Michael Ray Richardson, vs. Cleveland, Mar. 21, 1981	19			
Richie Guerin, vs. St. Louis, Feb. 13, 1960	19			

Blocked Shots				
1. Dikembe Mutombo, vs. New Jersey, Jan. 4, 2004	10			
Joe C. Meriweather, at Atlanta, Dec. 12, 1979	10			
3. Patrick Ewing, at Utah, Jan. 23, 1991	9			
Patrick Ewing, vs. Philadelphia, Apr. 6, 1990	9			
Patrick Ewing, vs. Miami, Feb. 5, 1990	9			

Steals				
1. Michael Ray Richardson, at Chicago, Dec. 23, 1980	9			
2. Chris McNealy, vs. Washington, Mar. 4, 1986	8			
Michael Ray Richardson, vs. San Antonio, Jan. 6, 1981	8			
Sergio Rodriguez, vs. Milwaukee, Feb. 22, 2010	8			
4. Done 28 times				
(last time: Raymond Felton, at L.A. Clippers, Nov. 20, 2010)	7			

The 40 Point Club

There have been 147 40-plus point games in New York Knicks regular season history. Bernard King holds the franchise record for most 40-plus point games in a single season with 13 in 1984-85.

Player	Total	High Game
Patrick Ewing	30	51 vs. Boston, Mar. 24, 1990
Bernard King	23	60 vs. New Jersey, Dec. 25, 1984
Carmelo Anthony	17	62 vs. Charlotte, Jan. 24, 2014
Richie Guerin	13	57 vs. Syracuse, Dec. 11, 1959
Bob McAdoo	9	45 at Los Angeles, Jan. 23, 1979
Walt Frazier	5	44 at Los Angeles, Nov. 2, 1973
Stephon Marbury	5	45 at L.A. Lakers, Mar. 29, 2005
Jamal Crawford	4	52 vs. Miami, Jan. 26, 2007
Allan Houston	4	53 at L.A. Lakers, Feb. 16, 2003
Willie Naulls	4	49 vs. Detroit, Feb. 7, 1961
Willis Reed	4	53 at Los Angeles, Nov. 1, 1967
Nate Robinson	3	45 vs. Portland *, Mar. 8, 2008
Latrell Sprewell	3	49 vs. Boston, Dec. 12, 2001
Amar'e Stoudemire	3	41 Done three times

Player	Total	High Game
Dick Barnett	2	41 vs. San Francisco, Nov. 23, 1965
Walt Bellamy	2	44 vs. Los Angeles, Jan. 8, 1966
Carl Braun	2	47 at Providence, Dec. 6, 1947
Al Harrington	2	42 vs. Philadelphia, Oct. 31, 2009
Cazzie Russell	2	42 at Detroit, Jan. 21, 1968
Gerald Wilkins	2	43 at New Jersey, Feb. 21, 1987
Eddy Curry	1	43 at Milwaukee, Apr. 7, 2007
Dave DeBusschere	1	41 at Buffalo, Dec. 7, 1973
Spencer Haywood	1	46 at New Orleans, Oct. 26, 1978
Toby Knight	1	43 at Chicago, Dec. 15, 1978
Bill McGill	1	41 vs. Los Angeles, Nov. 26, 1963
Kenny Sears	1	41 at Detroit, Nov. 7, 1958
Lonnie Shelton	1	41 at Milwaukee, Dec. 16, 1977
Ray Williams	1	42 vs. Washington, Dec. 9, 1980

*Represents number of overtime periods

Opponents

Points				
	FG	3P	FT	Pts
1. Wilt Chamberlain, vs. Philadelphia, at Hershey, PA, Mar. 2, 1962	36	0	28	100
2. Wilt Chamberlain, vs. San Francisco, Nov. 16, 1962	29	0	15	73
3. Elgin Baylor, vs. Los Angeles, Nov. 15, 1960	28	0	15	71
4. Pete Maravich, at New Orleans, Feb. 25, 1977	26	0	16	68
5. Wilt Chamberlain, at Philadelphia, Feb. 25, 1962	25	0	17	67
Wilt Chamberlain, at Philadelphia, Mar. 9, 1961	27	0	13	67
7. Jerry West, at Los Angeles, Jan. 17, 1962	22	0	19	63
8. Wilt Chamberlain, vs. San Francisco, Jan. 29, 1963	27	0	8	62
9. Kobe Bryant, vs. L.A. Lakers, Feb. 2, 2009	19	3	20	61
10. Wilt Chamberlain, at San Francisco, Oct. 30, 1962	24	0	11	59
Wilt Chamberlain, vs. Philadelphia, at Syracuse, NY, Feb. 8, 1962	23	0	13	59
Wilt Chamberlain, vs. Philadelphia, Dec. 25, 1961**	23	0	13	59

Rebounds				
1. Wilt Chamberlain, at Philadelphia, Nov. 10, 1959	43			
2. Bill Russell, at Boston, Dec. 19, 1959	39			
Bill Russell, vs. Boston, at Providence, RI, Dec. 21, 1961	39			
4. Bill Russell, at Boston, Dec. 4, 1959	38			
Bill Russell, vs. Boston, Jan. 30, 1965	38			

Assists				
1. John Stockton, vs. Utah, Dec. 19, 1989	27			
2. Rajon Rondo, at Boston, Oct. 29, 2010	24			
Guy Rodgers, at Chicago, Dec. 21, 1966	24			
4. Steve Nash, vs. Phoenix, Jan. 2, 2006	22			
Ennis Whatley, at Chicago, Jan. 14, 1984	22			
Oscar Robertson, at Cincinnati, Mar. 5, 1966*	22			

Steals				
1. Ricky Rubio, vs. Minnesota, Dec. 16, 2015	8			
Michael Jordan, at Chicago, Dec. 7, 1990	8			
Michael Jordan, at Chicago, Apr. 8, 1988	8			
Michael Jordan, at Chicago, Mar. 6, 1987	8			
Alvin Robertson, vs. San Antonio, Dec. 22, 1986	8			
Lionel Hollins, at Portland, Jan. 10, 1978	8			
Foots Walker, vs. Cleveland, Oct. 25, 1977*	8			
Ron Lee, at Phoenix, Jan. 19, 1977	8			
Larry Steele, at Portland, Nov. 9, 1975	8			
Phil Chenier, at Capital, Nov. 25, 1973	8			

Blocked Shots				
1. Larry Nance, at Cleveland, Jan. 7, 1989	11			
2. Emeka Okafor, vs. Charlotte, Jan. 12, 2007	10			
3. Done seven times				
(last: Alonzo Mourning, at Miami, Nov. 28, 2005)	9			

*Represents number of overtime periods

Top Individual Performances Off The Bench

Knickerbockers

Pts	Min	Player	Opponent	Date
42	36	Al Harrington	vs. Philadelphia*	Oct. 31, 2009
41	38	Nate Robinson	vs. Atlanta*	Jan. 1, 2010
41	38	Al Harrington	at Denver	Nov. 27, 2009
41	36	Nate Robinson	vs. Indiana	Feb. 23, 2009
41	42	Bob McAdoo	vs. Atlanta	Dec. 17, 1978

Reb	Min	Player	Opponent	Date
25	48	Walt Bellamy	vs. Chicago**	Nov. 21, 1967
25	38	Willis Reed	vs. L.A. Lakers	Nov. 29, 1966
19		Done five times		

Ast	Min	Player	Opponent	Date
15	26	Rory Sparrow	vs. Boston	Mar. 5, 1985
15	25	Darrell Walker	at San Antonio	Jan. 31, 1984
15	30	Ray Williams	vs. Detroit	Jan. 16, 1979
14	31	Glenn Rivers	vs. Utah	Mar. 4, 1993
14	27	Rory Sparrow	at Houston	Jan. 23, 1987

Opponents

Pts	Min	Player	Opponent	Date
42	41	Jerry West	vs. L.A. Lakers	Oct. 18, 1969
39	43	Wayman Tisdale	at Indiana*	Nov. 11, 1988
38	40	Glenn Robinson	at Milwaukee**	Jan. 26, 2002
38	31	Dennis Scott	vs. Orlando	Apr. 23, 1995
38	21	Quintin Dailey	vs. Chicago	Jan. 28, 1986

Reb	Min	Player	Opponent	Date
24	38	Paul Silas	at Boston	Mar. 28, 1976
23	39	Jamie Feick	at New Jersey	Dec. 4, 1999
22	31	Toby Kimball	vs. San Diego	Jan. 24, 1970
21		Done three times		

Ast	Min	Player	Opponent	Date
16	28	Kevin Porter	at Washington	Mar. 16, 1980
16	42	Lenny Wilkens	at Seattle	Dec. 11, 1969
14	31	Elfrid Payton	vs. Orlando	Jan. 2, 2017
14	30	John Stockton	at Utah	Dec. 5, 1986
13	41	Nate Archibald	at Boston*	Oct. 23, 1980

All-Time Individual Highs

All-Time Individual Highs

Knickerbockers

Points, Game	62.....Carmelo Anthonyvs. CharlotteJan. 24, 2014
Points, First Half	40.....Bernard Kingvs. New Jersey.....Dec. 25, 1984
Points, Second Half	38.....Patrick Ewingvs. Boston.....Mar. 7, 1995
Points, Quarter	25.....Carmelo Anthonyvs. Washington.....Jan. 19, 2017
Minutes	62.....Jim Baechtold.....at Philadelphia***.....Feb. 25, 1955
	58.....Walt Frazier.....at Philadelphia**.....Jan. 22, 1969
Minutes, No Field Goals Attempted	31.....Clarence Weatherspoon...at Denver.....Apr. 2, 2003
Minutes, No Fouls	54.....Eddy Curryvs. Detroit***.....Dec. 27, 2006
Field Goals Made	23.....Carmelo Anthonyvs. CharlotteJan. 24, 2014
	Richie Guerin.....vs. Boston.....Feb. 14, 1962
	Willie Naulls.....vs. Detroit.....Feb. 7, 1961
Field Goals Attempted	37.....Patrick Ewingat San Antonio*.....Mar. 26, 1991
	36.....Done seven times
	Last: Carmelo Anthony.....at Atlanta****.....Jan. 29, 2017
Field Goals Made, No Misses	11.....Johnny Newman.....at BostonJan. 6, 1988
	Bernard Kingvs. Chicago.....Jan. 19, 1984
Field Goals Missed, None Made	15.....Charlie Tyraat PhiladelphiaNov. 7, 1957
3-Point Field Goals Made	10.....J.R. Smith.....at MiamiApr. 6, 2014
3-Point Field Goals Made, Half	7.....J.R. Smith.....vs. Boston (1st)Apr. 17, 2012
	J.R. Smith.....vs. Portland (2nd)Mar. 14, 2012
	Shawne Williams.....at Utah (2nd).....Jan. 12, 2011
	John Starks.....vs. Miami (1st)Nov. 22, 1993
3-Point Field Goals Made, Quarter	6.....Quentin Richardson.....vs. Washington (1st)Nov. 22, 2008
	John Starks.....vs. Milwaukee (2nd)Jan. 29, 1998
3-Point Field Goals Attempted	22.....J.R. Smith.....at MiamiApr. 6, 2014
3-Point Field Goals Made, No Misses	9.....Latrell Sprewellvs. L.A. Clippers.....Feb. 4, 2003
3-Point Field Goals Missed, None Made	9.....Charlie Wardat BostonNov. 24, 2003
	John Starks.....vs. Sacramento.....Feb. 23, 1995
3-Point Field Goals Attempted, No 2-Ptrs	12.....Steve Novakat ClevelandApr. 20, 2012
Free Throws Made, Game	22.....Bernard Kingvs. New Jersey.....Dec. 25, 1984
	Richie Guerin.....at BostonFeb. 11, 1961
Free Throws Made, Quarter	13.....Kenny Sears.....at BostonNov. 3, 1956
Free Throws Made, Half	16.....Kenny Sears.....at BostonNov. 3, 1956
Free Throws Attempted	26.....Bernard Kingvs. New Jersey.....Dec. 25, 1984
	Richie Guerin.....vs. SyracuseDec. 11, 1959
	Carl Braunvs. WashingtonFeb. 22, 1950
Free Throws Made, No Misses	19.....Bill Cartwright.....vs. Kansas CityNov. 17, 1981
Free Throws Missed, None Made	6.....Landry Fields.....at OrlandoApr. 5, 2012
	Chris Wilcoxvs. OrlandoMar. 23, 2009
	Dave DeBusschere.....vs. SeattleMar. 10, 1970
	Johnny Green.....vs. L.A. Lakers.....Nov. 26, 1963
Offensive Rebounds	14.....Charles Oakleyvs. Boston*.....Jan. 3, 1989
	12.....Pat Cummings.....at UtahDec. 5, 1986
Defensive Rebounds	22.....Patrick Ewingvs. Miami.....Dec. 19, 1992
Total Rebounds	33.....Willis Reed.....vs. Cincinnati.....Feb. 2, 1971
	Harry Gallatinat Fort WayneMar. 15, 1953
Assists	22.....Chris Duhonvs. Golden State.....Nov. 29, 2008
Assists, No Turnovers	14.....Raymond Feltonat PortlandJan. 11, 2011
	Mark Jacksonat MilwaukeeDec. 4, 2001
	Doc Riversvs. UtahMar. 4, 1993
	Mark Jacksonvs. ChicagoApr. 19, 1988
	Jim Cleamons.....vs. Golden State.....Jan. 29, 1979
Steals	9.....Michael Ray Richardson ..at Chicago.....Dec. 23, 1980
Turnovers	11.....Amar'e Stoudemire.....at WashingtonDec. 10, 2010
	Michael Ray Richardson ..at MilwaukeeNov. 13, 1981
Blocked Shots	10.....Dikembe Mutombovs. New Jersey.....Jan. 4, 2004
	Joe C. Meriweatherat AtlantaDec. 12, 1979
Quickest Disqualifications (minutes)	6.....Len Elmore.....at Kansas City.....Feb. 14, 1984
	Nat Clifton.....Minneapolis at Moorhead, MNMar. 12, 1956

*Represents number of overtime periods

Opponents

Points, Game	100.....Wilt Chamberlainvs. Philadelphia at Hershey..... Mar. 2, 1962
Points, Half	59.....Wilt Chamberlainvs. Philadelphia at Hers. (2nd) . Mar. 2, 1962
Points, Quarter	31.....Wilt Chamberlainvs. Philadelphia at Hers. 4th Mar. 2, 1962
Minutes	63.....Don Henriksen.....vs. Baltimore at Boston*** .. Mar. 11, 1953
Field Goals Made, Game	36.....Wilt Chamberlainvs. Philadelphia at Hers..... Mar. 2, 1962
Field Goals Made, Half	22.....Wilt Chamberlainvs. Philadelphia at Hers. 2nd.... Mar. 2, 1962
Field Goals Made, Quarter	12.....Wilt Chamberlainvs. Philadelphia at Hers. 4th Mar. 2, 1962
	Cliff Haganvs. St. Louis 4th.....Feb. 4, 1958
Field Goals Attempted, Game	63.....Wilt Chamberlainvs. Philadelphia at Hers..... Mar. 2, 1962
Field Goals Attempted, Half	37.....Wilt Chamberlainvs. Philadelphia at Hers. 2nd.... Mar. 2, 1962
Field Goals Attempted, Quarter	21.....Wilt Chamberlainvs. Philadelphia at Hers. 4th Mar. 2, 1962
Field Goals Made, No Misses	12.....Walt Bellamyat BaltimoreJan. 23, 1964
Field Goals Missed, No Makes	15.....Howie Dallmarat PhiladelphiaNov. 27, 1947
3-Point Field Goals Made, All-Time	120.....Ray Allen (1997-2014)
3-Point Field Goals Made	11.....Stephen Curryvs. Golden State.....Feb. 27, 2013
3-Point Field Goals Attempted, All-Time	328.....Ray Allen (1997-2014)
3-Point Field Goals Attempted	17.....Antoine Walkervs. Boston*.....Dec. 11, 2001
	16.....James Hardenat HoustonDec. 31, 2016
	7.....Sasha Danilovicvs. MiamiDec. 3, 1996
3-Point Field Goals Made, No Misses	9.....Tim Hardaway Jr.....at Atlanta****Jan. 29, 2017
3-Point Field Goals Missed, No Makes	Ray Allen.....vs. Boston.....Jan. 4, 2009
	Dana Barrosat BostonJan. 12, 1996
Free Throws Made, Game	28.....Wilt Chamberlainvs. Philadelphia at Hers..... Mar. 2, 1962
Free Throws Made, Half	18.....Michael Jordanat Chicago (2nd)Jan. 21, 1990
Free Throws Made, Quarter	14.....Rick Barryvs. San Francisco (3rd)Dec. 6, 1966
Free Throws Attempted, Game	32.....Wilt Chamberlainvs. Philadelphia at Hers..... Mar. 2, 1962
Free Throws Attempted, Half	18.....Michael Jordanat Chicago (2nd)Jan. 21, 1990
	Wilt Chamberlainvs. Philadelphia at Hers. (2nd) . Mar. 2, 1962
	Rick Barryvs. San Francisco (2nd)Dec. 6, 1966
Free Throws Attempted, Quarter	15.....Rick Barryvs. San Francisco (3rd)Dec. 6, 1966
Free Throws Made, No Misses	20.....Kobe Bryantvs. L.A. LakersFeb. 2, 2009
Free Throws Missed, No Makes	7.....Josh Smith.....at AtlantaApr. 3, 2013
	Tim Duncan.....vs. San AntonioJan. 15, 2001
	Frank Selvyat L.A. Lakers.....Jan. 19, 1962
Offensive Rebounds, All-Time	322.....Moses Malone (1976-94)
Offensive Rebounds, Game	16.....Charles Barkleyat PhiladelphiaMar. 4, 1987
Defensive Rebounds, All-Time	656.....Robert Parish (1976-97)
Defensive Rebounds, Game	25.....Robert Parishat Golden StateMar. 30, 1979
Total Rebounds	43.....Wilt Chamberlainat PhiladelphiaNov. 10, 1959
Assists	27.....John Stockton.....vs. UtahDec. 19, 1989
Steals, All-Time	154.....Maurice Cheeks (1978-93)
Steals, Game	8.....Done 11 times
	Last: Ricky Rubiovs. MinnesotaDec. 16, 2015
Turnovers, All-Time	250.....Isiah Thomas (1981-94)
Turnovers, Game	14.....Jason Kiddat PhoenixNov. 17, 2000
Blocked Shots, All-Time	159.....Tree Rollins (1977-95)
Blocked Shots, Game	11.....Larry Nanceat ClevelandJan. 7, 1989
Quickest Disqualification	6.....Bill Bridges.....vs. St. LouisOct. 29, 1963

*Represents number of overtime periods

All-Time Individual Highs At Present MSG

Knickerbockers

Points	62.....Carmelo Anthony.....vs. Charlotte.....Jan. 24, 2014
Minutes	55.....Stephon Marbury.....vs. Phoenix***.....Jan. 2, 2006
Field Goals Made	23.....Carmelo Anthony.....vs. Charlotte.....Jan. 24, 2014
Field Goals Attempted	35.....Carmelo Anthony.....vs. Charlotte.....Jan. 24, 2014
	Patrick Ewing.....vs. Orlando*.....Mar. 8, 1993
	Patrick Ewing.....vs. Phoenix*.....Jan. 5, 1992
3-Point Field Goals Made	9.....Carmelo Anthony.....vs. Atlanta.....Jan. 27, 2013
	Toney Douglas.....vs. Memphis.....Mar. 17, 2011
	Latrell Sprewell.....vs. L.A. Clippers.....Feb. 4, 2003
	John Starks.....vs. Milwaukee*.....Jan. 29, 1998
3-Point Field Goals Attempted	16.....J.R. Smith.....vs. Washington.....Apr. 4, 2014
	Danilo Gallinari.....vs. Philadelphia*.....Oct. 31, 2009
	Jamal Crawford.....vs. Toronto.....Feb. 22, 2008
Free Throws Made	22.....Bernard King.....vs. New Jersey.....Dec. 25, 1984
Free Throws Attempted	26.....Bernard King.....vs. New Jersey.....Dec. 25, 1984
Free Throws Made, No Misses	19.....Bill Cartwright.....vs. Kansas City.....Nov. 17, 1981
Offensive Rebounds	14.....Charles Oakley.....vs. Boston*.....Jan. 3, 1989
	11.....Done six times
Defensive Rebounds	22.....Patrick Ewing.....vs. Miami.....Dec. 19, 1992
Rebounds	33.....Willis Reed.....vs. Cincinnati.....Feb. 2, 1971
Assists	22.....Chris Duhon.....vs. Golden State.....Nov. 29, 2008
Steals	8.....Sergio Rodriguez.....vs. Milwaukee.....Feb. 22, 2010
	Chris McNealy.....vs. Washington.....Mar. 4, 1986
	Michael Ray Richardson.....vs. San Antonio.....Jan. 6, 1981
Turnovers	10.....Michael Ray Richardson.....vs. Indiana*.....Dec. 11, 1979
	Ray Williams.....vs. Milwaukee.....Dec. 3, 1977
Blocked Shots	10.....Dikembe Mutombo.....vs. New Jersey.....Jan. 4, 2004

Opponents

Points	61.....Kobe Bryant.....vs. L.A. Lakers.....Feb. 2, 2009
Minutes	60.....Shawn Marion.....vs. Phoenix***.....Jan. 2, 2006
Field Goals Made	21.....Michael Jordan.....vs. Chicago.....Mar. 28, 1995
Field Goals Attempted	40.....Elvin Hayes.....vs. San Diego*.....Jan. 19, 1971
	38.....Bernard King.....vs. Washington**.....Feb. 26, 1991
	37.....Richard Hamilton.....vs. Detroit***.....Dec. 27, 2007
	Michael Jordan.....vs. Chicago.....Mar. 28, 1995
3-Point Field Goals Made	11.....Stephen Curry.....vs. Golden State.....Feb. 27, 2013
3-Point Field Goals Attempted	17.....Antoine Walker.....vs. Boston*.....Dec. 11, 2001
	14.....Deron Williams.....vs. New Jersey.....Feb. 20, 2012
	Quentin Richardson.....vs. Phoenix.....Jan. 25, 2005
	Nick Anderson.....vs. Orlando.....Feb. 1, 1996
Free Throws Made	23.....Kobe Bryant.....vs. L.A. Lakers.....Jan. 31, 2006
Free Throws Attempted	26.....Kobe Bryant.....vs. L.A. Lakers.....Jan. 31, 2006
Free Throws Made, No Misses	20.....Kobe Bryant.....vs. L.A. Lakers.....Feb. 2, 2009
Offensive Rebounds	15.....Hakeem Olajuwon.....vs. Houston.....Feb. 14, 1985
Defensive Rebounds	20.....Swen Nater.....vs. Buffalo.....Feb. 18, 1978
	Dave Cowens.....vs. Boston.....Mar. 2, 1974
Rebounds	35.....Elvin Hayes.....vs. San Diego*.....Jan. 19, 1971
	32.....Gus Johnson.....vs. Baltimore.....Dec. 27, 1970
Assists	27.....John Stockton.....vs. Utah.....Dec. 19, 1989
Steals	8.....Ricky Rubio.....vs. Minnesota.....Dec. 16, 2015
	Mario Chalmers.....vs. Miami.....Feb. 20, 2015
	Alvin Robertson.....vs. San Antonio.....Dec. 22, 1986
	Foots Walker.....vs. Cleveland*.....Oct. 25, 1977
Turnovers	10.....Isiah Thomas.....vs. Detroit.....Dec. 28, 1983
	Larry Bird.....vs. Boston.....Nov. 17, 1979
Blocked Shots	10.....Emeka Okafor.....vs. Charlotte.....Jan. 12, 2007

*Represents number of overtime periods
Games involving New York Knicks only

Rookie Records

Minutes, Season	3,249.....Mark Jackson.....1987-88
Field Goals Made, Season	665.....Bill Cartwright.....1979-80
Field Goals Attempted, Season	1,457.....Willis Reed.....1964-65
Field Goal Percentage, Season	.547.....Bill Cartwright.....1979-80
3-Point Field Goals Made, Season	130.....Tim Hardaway Jr.....2013-14
3-Point Field Goals Made, Game	6.....Done four times
	Last: Langston Galloway.....at Atlanta, Apr. 13, 2015
3-Point Field Goals Attempted, Season	358.....Tim Hardaway Jr.....2013-14
3-Point Field Goals Attempted, Game	12.....Tim Hardaway Jr.....vs. Cleveland, Jan. 30, 2014
Free Throws Made, Season	451.....Bill Cartwright.....1979-80
Free Throws Attempted, Season	566.....Bill Cartwright.....1979-80
Free Throw Percentage	.963.....Danilo Gallinari.....2008-09
Offensive Rebounds, Season	220.....Lonnie Shelton.....1976-77
Offensive Rebounds, Game	9.....Lonnie Shelton.....vs. Seattle, Dec. 4, 1976
Defensive Rebounds, Season	532.....Bill Cartwright.....1979-80
Defensive Rebounds, Game	16.....Patrick Ewing.....vs. New Jersey, Dec. 12, 1985
Total Rebounds, Season	1,175.....Willis Reed.....1964-65
Total Rebounds, Game	25.....Johnny Green.....vs. Philadelphia, Feb. 21, 1960
Average Rebounds, Season	14.7.....Willis Reed.....1964-65
Assists, Season	868.....Mark Jackson.....1987-88
Assists, Game	18.....Mark Jackson.....vs. Chicago Apr. 8, 1988
	Mark Jackson.....at Chicago*, Jan. 30, 1988
Average Assists, Season	10.6.....Mark Jackson.....1987-88
Personal Fouls, Season	363.....Lonnie Shelton.....1976-77
Steals, Season	205.....Mark Jackson.....1987-88
Steals, Game	8.....Chris McNealy.....vs. Washington, Mar. 4, 1986
Turnovers, Season	258.....Mark Jackson.....1987-88
Turnovers, Game	10.....Ray Williams.....vs. Milwaukee, Dec. 3, 1977
Blocked Shots, Season	134.....Kristaps Porzingis.....2015-16
Blocked Shots, Game	7.....Kristaps Porzingis.....vs. Minnesota, Dec. 16, 2015
	Kristaps Porzingis.....at Houston, Nov. 21, 2015
	Lonnie Shelton.....at Portland, Nov. 7, 1976
Points, Season	1,781.....Bill Cartwright.....1979-80
Points, Game	47.....Carl Braun.....at Providence, Dec. 6, 1947
Average Points, Season	21.7.....Bill Cartwright.....1979-80

Youngest/Oldest Players

In 2004 and 2005, Trevor Ariza and Jackie Butler surpassed Carl Braun as the youngest man to have ever worn the orange and blue. Braun signed a baseball contract after his sophomore year at Colgate and forfeited his amateur status across the board in all sports. The Knicks signed him in the summer of '47, two years before his class graduated and he made his pro basketball debut on Nov. 13, 1947 against Washington.

The oldest player to appear in a game for the Knicks was Herb Williams, who was 41 years, four months and nine days when he made his final appearance in Game 5 of the 1999 NBA Finals against San Antonio on Jun. 25, 1999 to register one minute played. His last regular season appearance was on May 2, 1999 at Indiana at 41 years, two months and 16 days old.

Youngest Players

Player	Birth Date	First Game	Age
Trevor Ariza.....	Jun. 30, 1985.....	Nov. 3, 2004.....	19 years 4 months 4 days
Jackie Butler.....	Mar. 10, 1985.....	Mar. 21, 2005.....	20 years 11 days
Carl Braun.....	Sep. 25, 1927.....	Nov. 13, 1947.....	20 years 1 month 19 days
Danilo Gallinari.....	Aug. 8, 1988.....	Oct. 29, 2008.....	20 years 2 months 21 days
Kristaps Porzingis.....	Aug. 2, 1995.....	Oct. 28, 2015.....	20 years, 2 months, 26 days

Oldest Players

Player	Birth Date	Last Game	Age
Herb Williams.....	Feb. 16, 1958.....	May 2, 1999.....	41 years 2 months 16 days
Kurt Thomas.....	Oct. 4, 1972.....	Mar. 19, 2013.....	40 years, 5 months, 14 days
Jason Kidd.....	Mar. 23, 1973.....	Apr. 15, 2013.....	40 years, 23 days
Marcus Camby.....	Mar. 29, 1974.....	Mar. 29, 2013.....	39 years, 7 days
Rasheed Wallace.....	Sep. 17, 1974.....	Apr. 15, 2013.....	38 years, 6 months, 29 days

Roster Notes

Manpower Games Missed Due To Injury

Season	Total	Season	Total	Season	Total	Season	Total	Season	Total	Season	Total	Season	Total
1968-69	73	1975-76	57	1982-83	228	1989-90	118	1996-97	177	2003-04	234	2010-11	113
1969-70	113	1976-77	138	1983-84	67	1990-91	145	1997-98	191	2004-05	190	2011-12	123
1970-71	68	1977-78	121	1984-85	326	1991-92	84	1998-99	86	2005-06	168	2012-13	254
1971-72	142	1978-79	97	1985-86	376	1992-93	177	1999-00	196	2006-07	179	2013-14	191
1972-73	42	1979-80	131	1986-87	257	1993-94	269	2000-01	284	2007-08	177	2014-15	266
1973-74	145	1980-81	116	1987-88	72	1994-95	145	2001-02	180	2008-09	243	2015-16	126
1974-75	40	1981-82	122	1988-89	54	1995-96	150	2002-03	268	2009-10	140	2016-17	123

Number Of Players Used

Season	Total	Season	Total	Season	Total	Season	Total	Season	Total	Season	Total	Season	Total
1946-47	20	1956-57	13	1966-67	13	1976-77	16	1986-87	18	1996-97	13	2006-07	15
1947-48	13	1957-58	13	1967-68	14	1977-78	12	1987-88	20	1997-98	16	2007-08	15
1948-49	16	1958-59	13	1968-69	13	1978-79	16	1988-89	13	1998-99	14	2008-09	23
1949-50	13	1959-60	14	1969-70	12	1979-80	13	1989-90	15	1999-00	16	2009-10	20
1950-51	11	1960-61	15	1970-71	13	1980-81	11	1990-91	14	2000-01	16	2010-11	20
1951-52	11	1961-62	15	1971-72	17	1981-82	15	1991-92	15	2001-02	14	2011-12	17
1952-53	11	1962-63	14	1972-73	14	1982-83	14	1992-93	13	2002-03	13	2012-13	19
1953-54	12	1963-64	13	1973-74	17	1983-84	13	1993-94	16	2003-04	22	2013-14	18
1954-55	15	1964-65	14	1974-75	16	1984-85	13	1994-95	16	2004-05	19	2014-15	20
1955-56	13	1965-66	13	1975-76	15	1985-86	16	1995-96	17	2005-06	19	2015-16	16
												2016-17	16

Different Starting Lineups

Season	Total	Season	Total	Season	Total	Season	Total	Season	Total	Season	Total	Season	Total
1964-65	12	1972-73	12	1980-81	11	1988-89	7	1996-97	8	2004-05	8	2012-13	24
1965-66	14	1973-74	10	1981-82	13	1989-90	4	1997-98	12	2005-06	42	2013-14	21
1966-67	16	1974-75	10	1982-83	8	1990-91	13	1998-99	5	2006-07	20	2014-15	36
1967-68	18	1975-76	11	1983-84	12	1991-92	2	1999-00	10	2007-08	31	2015-16	12
1968-69	13	1976-77	27	1984-85	26	1992-93	9	2000-01	19	2008-09	16	2016-17	24
1969-70	6	1977-78	16	1985-86	21	1993-94	11	2001-02	6	2009-10	18		
1970-71	7	1978-79	19	1986-87	25	1994-95	10	2002-03	6	2010-11	19		
1971-72	12	1979-80	4	1987-88	10	1995-96	16	2003-04	23	2011-12	19		

10-Day Contracts

Player	1st 10-Day	2nd 10-Day	Remainder of Season
Kurt Rambis	Jan. 16, 1981	N/A	N/A
Mike Davis	Feb. 23, 1983	Mar. 5, 1983	N/A
Chris McNealy	Feb. 13, 1986	N/A	Feb. 23, 1986
Ken Green	Mar. 25, 1986	N/A	Apr. 6, 1986
Eddie Lee Wilkins	Feb. 22, 1987	N/A	Mar. 4, 1987
Bill Martin	Mar. 29, 1987	Apr. 8, 1987	N/A
Carey Scurry	Mar. 2, 1988	Mar. 12, 1988	N/A
Sedric Toney	Mar. 13, 1988	N/A	Mar. 23, 1988
Matt Fish	Feb. 24, 1996	N/A	N/A
Ronnie Grandison	Mar. 12, 1996	Mar. 22, 1996	Mar. 29, 1996
Brooks Thompson	Jan. 30, 1998	N/A	Feb. 9, 1998
Ben Davis	Feb. 28, 1998	Mar. 10, 1998	Mar. 20, 1998
Etdrick Bohannon	Feb. 20, 2000	Mar. 1, 2000	N/A
Brandon Williams	Apr. 8, 2000	N/A	N/A
Bruno Sundov	Jan. 21, 2004	N/A	N/A
DerMarr Johnson	Feb. 3, 2004	N/A	Feb. 13, 2004
Jermaine Jackson	Feb. 28, 2005	Mar. 10, 2005	Mar. 20, 2005
Cheikh Samb	Mar. 2, 2009	Mar. 12, 2009	N/A
Demetris Nichols	Mar. 6, 2009	Mar. 16, 2009	N/A
Courtney Sims	Mar. 23, 2009	Apr. 2, 2009	N/A
Joe Crawford	Mar. 27, 2009	N/A	Apr. 6, 2009
Earl Barron	Apr. 2, 2010	N/A	Apr. 12, 2010
Kenyon Martin	Feb. 23, 2013	Mar. 5, 2013	Mar. 15, 2013
Shannon Brown	Feb. 27, 2014	Mar. 10, 2014	Mar. 20, 2014
Earl Clark	Feb. 27, 2014	Mar. 10, 2014	N/A
Langston Galloway	Jan. 7, 2015	Jan. 17, 2015	Jan. 27, 2015
Lou Amundson	Jan. 10, 2015	Jan. 20, 2015	Jan. 30, 2015
Lance Thomas	Jan. 10, 2015	Jan. 21, 2015	Jan. 31, 2015
Ricky Ledo	Mar. 19, 2015	March 29, 2015	Apr. 8, 2015
Thanasis Antetokounmpo	Jan. 29, 2016	N/A	N/A
Jimmer Fredette	Feb. 22, 2016	N/A	N/A

NBA G League Assignments

Player	D-League Team	Date
Jerome Jordan	Erie BayHawks	2011-12 (3 times)
Jeremy Lin	Erie BayHawks	Jan. 17, 2012
Chris Copeland	Erie BayHawks	2012-13 (2 times)
Amar'e Stoudemire	Erie BayHawks	Dec. 18, 2012
James White	Erie BayHawks	2012-13 (2 times)
Chris Smith	Erie BayHawks	Nov. 18, 2013
Cole Aldrich	Erie BayHawks	Jan. 29, 2014
Toure' Murry	Erie BayHawks	2013-14 (2 times)
Jeremy Tyler	Erie BayHawks	Jan. 29, 2014
Cleanthony Early	Westchester Knicks	2014-15 (2 times)
Cleanthony Early	Westchester Knicks	2015-16 (3 times)
Ron Baker	Westchester Knicks	2016-17 (6 times)
Willy Hernangomez	Westchester Knicks	Nov. 7, 2016
Maurice Ndour	Westchester Knicks	2016-17 (17 times)
Marshall Plumlee	Westchester Knicks	2016-17 (18 times)
Chasson Randle	Westchester Knicks	Mar. 28, 2017

NBA G League Call-Ups

Player	D-League Team	Date
Ime Udoka	Fort Worth Flyers	Apr. 6, 2006
Demetris Nichols	Iowa Energy	Mar. 6, 2009
Courtney Sims	Iowa Energy	Mar. 23, 2009
Joe Crawford	Los Angeles D-Fenders	Mar. 27, 2009
Mouhamed Sene	Albuquerque Thunderbirds	Apr. 9, 2009
Chris Hunter	Fort Wayne Mad Ants	Apr. 14, 2009
Earl Barron	Iowa Energy	Apr. 2, 2010
Dan Gadzuric	Texas Legends	Apr. 20, 2012
Jeremy Tyler	Erie BayHawks	Dec. 31, 2013
Langston Galloway	Westchester Knicks	Jan. 7, 2015
Ricky Ledo	Texas Legends	Mar. 19, 2015
Thanasis Antetokounmpo	Westchester Knicks	Jan. 29, 2016
Jimmer Fredette	Westchester Knicks	Feb. 22, 2016
Chasson Randle	Westchester Knicks	Feb. 27, 2017

Knicks Highest Scoring Games

Pts.	Opponent	W/L	NYK-Opp	Date
152	vs. Syracuse	W	152-121	Dec. 11, 1959
151	vs. Detroit	W	151-145***	Dec. 27, 2006
151	at Philadelphia	W	151-106	Feb. 13, 1970
150	at Milwaukee	L	150-152***	Dec. 16, 1977
150	vs. Baltimore	W	150-127	Dec. 11, 1965
149	vs. Detroit	W	149-118	Nov. 11, 1980
149	at Philadelphia	W	149-135	Feb. 25, 1962
148	vs. Baltimore	W	148-117	Dec. 5, 1967
147	vs. Cincinnati	W	147-122	Jan. 1, 1966
147	at Philadelphia	L	147-169	Mar. 2, 1962

Knicks Lowest Scoring Games (Since 1954-55 season)

Pts.	Opponent	W/L	NYK-Opp	Date
58	vs. Utah	L	58-89	Dec. 15, 2000
59	at Boston	L	59-104	Nov. 29, 2007
61	at Detroit	L	61-91	Jan. 29, 2005
61	at Detroit	L	61-72	Apr. 12, 1992
63	at Golden State	L	63-92	Mar. 11, 2013
63	at Chicago	L	63-76	Mar. 12, 1999
64	at Seattle	L	64-84	Feb. 21, 1997
64	Milwaukee	L	64-89	Dec. 31, 1954

Opponents Highest Scoring Games

Pts.	Opponent	W/L	NYK-Opp	Date
169	Philadelphia	L	147-169	Mar. 2, 1962
162	at Syracuse	L	100-162	Dec. 25, 1960
155	at St. Louis	L	129-155	Jan. 24, 1960
152	at Milwaukee	L	150-152***	Dec. 16, 1977
152	at L.A. Lakers	L	123-152	Jan. 15, 1966
149	at Cincinnati	L	145-149*	Mar. 5, 1966
149	at Boston	L	116-149	Oct. 20, 1962
148	Done four times			

Opponents Lowest Scoring Games (Since 1954-55 season)

Pts.	Opponent	W/L	NYK-Opp	Date
62	at Utah	W	73-62	Nov. 14, 2005
63	vs. Chicago	W	79-63	Feb. 21, 1999
64	at Miami	W	76-64	Feb. 7, 2004
64	vs. Cleveland	W	82-64	Nov. 7, 2001
64	vs. Indiana	W	82-64	Dec. 10, 1985
65	Done six times			

Highest/Lowest Combined Scoring Games

Highest Combined Score

Pts.	Opponent	W/L	NYK-Opp	Date
316	Philadelphia	L	147-169	Mar. 2, 1962
302	at Milwaukee	L	150-152***	Dec. 16, 1977
296	vs. Detroit	W	151-145***	Dec. 27, 2006
294	at Cincinnati	L	145-149*	Mar. 5, 1966
291	vs. Chicago	L	143-148**	Mar. 24, 1979
290	vs. Philadelphia	L	142-148*	Jan. 3, 1967
287	vs. St. Louis	L	142-145**	Dec. 12, 1967
284	at Denver	W	143-141*	Jan. 22, 1978
284	at Philadelphia	W	149-135	Feb. 25, 1962
284	at St. Louis	L	129-155	Jan. 24, 1960

Lowest Combined Score (Since 1954-55)

Pts.	Opponent	W/L	NYK-Opp	Date
133	at Detroit	L	61-72	Apr. 12, 1992
135	at Utah	W	73-62	Nov. 14, 2005
137	vs. Miami	W	72-65	Jan. 20, 2003
138	at Toronto	L	68-70	Dec. 14, 2000
139	at Philadelphia	L	67-72	Apr. 19, 1999
139	at Chicago	L	63-76	Mar. 12, 1999
140	at Miami	W	76-64	Feb. 7, 2004
140	at Cleveland	W	75-65	Jan. 29, 1997
141	at Chicago	W	73-68	Feb. 11, 1999
142	vs. Chicago	W	79-63	Feb. 21, 1999

Scoring Margins

All-Time Biggest Wins

Pts.	Opponent	NYK-Opp	Date
48	vs. Philadelphia	130-82	Apr. 21, 1994
48	at Philadelphia	139-91	Nov. 29, 1972
48	at Portland	135-87	Dec. 20, 1968
46	vs. Toronto	125-79	Apr. 15, 1996
45	at Philadelphia	151-106	Feb. 13, 1970

All-Time Biggest Home Wins

Pts.	Opponent	NYK-Opp	Date
48	vs. Philadelphia	130-82	Apr. 21, 1994
46	vs. Toronto	125-79	Apr. 15, 1996
43	vs. Indiana	132-89	Jan. 3, 2010
42	vs. Portland	121-79	Mar. 14, 2012
42	vs. Philadelphia	123-81	Mar. 9, 1958

All-Time Biggest Road Wins

Pts.	Opponent	NYK-Opp	Date
48	at Philadelphia	139-91	Nov. 29, 1972
48	at Detroit	135-87	Dec. 20, 1968
45	at Philadelphia	151-106	Feb. 13, 1970
43	at Cincinnati	135-92	Feb. 6, 1970
40	at Milwaukee	125-85	Apr. 22, 1994

All-Time Worst Losses

Diff.	Opponent	NYK-Opp	Date
62	at Syracuse	100-162	Dec. 25, 1960
50	vs. Dallas	128-78	Jan. 24, 2010
47	at Portland	86-133	Mar. 18, 1972</

Team Highs & Lows

Knickerbockers

	Highs		Lows
Total Points	152 vs. Syracuse.....Dec. 11, 1959	58..... vs. Utah.....Dec. 15, 2000	
Field Goals Made	63 at Milwaukee**.....Dec. 16, 1977	19..... at Chicago.....Mar. 12, 1999	
Field Goals Att.	140 at Milwaukee**.....Dec. 16, 1977	56..... at Miami.....Dec. 13, 2002	
Field Goal %	.685 ... vs. WashingtonMar. 4, 1986	.235... vs. Milwaukee at Providence .Dec. 31, 1954	
3-Pt. Field Goals Made	20 Done 2 times	0..... Done many times	
3-Pt. Field Goals Att.	51 at Atlanta****.....Jan. 29, 2017	0..... Done many times	
Free Throws Made	50 at Boston.....Jan. 9, 1958	2..... vs. ChicagoJan. 25, 1977	
Free Throws Att.	66 vs. Cincinnati.....Dec. 3, 1957	4..... Done 3 times	
Free Throw %	1.000 Done many times	.333.. vs. ChicagoJan. 25, 1977	
Offensive Rebounds	29 Done 2 times	1..... vs. BostonMar. 4, 1978	
Defense Rebounds	52 vs. CharlotteMar. 7, 1992	13..... Done 2 times	
Total Rebounds	102 Done 2 times	20..... at Fort WayneFeb. 14, 1955	
Assists, Game	45 vs. ClevelandNov. 24, 1979	3..... at Boston.....Mar. 28, 1976	
Assists, Quarter	15 vs. Buffalo (2nd).....Feb. 24, 1973		
Assists, Half	25 vs. Cleveland (2nd).....Nov. 24, 1979		
Personal Fouls	48 at SyracuseMar. 26, 1950	8..... vs. WashingtonFeb. 3, 2010	
Steals	22 vs. L.A. ClippersMar. 7, 1987	0..... Done 5 times	
Turnovers	40 vs. MilwaukeeDec. 3, 1977	3..... at Detroit.....Mar. 11, 2009	
Blocked Shots	15 at WashingtonJan. 28, 1988	0..... Done many times	
1st Quarter Points	45 vs. New JerseyMar. 11, 1978	5..... vs. Fort Wayne at Boston.....Nov. 21, 1956	
2nd Quarter Points	47 at PhiladelphiaNov. 18, 1988	5..... at ChicagoMar. 12, 1999	
3rd Quarter Points	46 vs. MiamiApr. 16, 1990	5..... at PortlandFeb. 26, 1997	
4th Quarter Points	53 at SeattleDec. 26, 1967	8..... at ChicagoJan. 1, 2016	
1st Half Points	84 at PhiladelphiaNov. 18, 1988	22..... at Chicago.....Mar. 12, 1999	
2nd Half Points	88 vs. Boston at Providence .Dec. 19, 1963	23..... vs. Detroit.....Dec. 1, 2003	
Overtime Points	23 at WashingtonFeb. 19, 2008	2..... Done 6 times	
Double Overtime Points	17 at L.A. LakersFeb. 23, 1997	2..... at Philadelphia.....Mar. 12, 2004	
Triple Overtime Points	14 vs. Detroit.....Dec. 27, 2006	2..... at OrlandoFeb. 14, 1993	
Quadruple Overtime Points	9 at AtlantaJan. 29, 2017	4..... at Rochester.....Jan. 23, 1951	

Opponents

	Highs		Lows
Total Points	169 vs. Philadelphia at HersheyMar. 2, 1962	62..... at UtahNov. 14, 2005	
Field Goals Made	65 at SyracuseDec. 25, 1960	19..... vs. IndianaDec. 10, 1985	
Field Goals Att.	143 at Boston.....Jan. 20, 1960	57..... at Philadelphia.....Dec. 22, 2000	
Field Goal %	.685 ... at L.A. LakersJan. 23, 1979	.250... at Orlando.....Nov. 3, 2003	
3-Pt. Field Goals Made	22 vs. ClevelandDec. 7, 2016	0..... Done many times	
3-Pt. Field Goals Att.	55 at HoustonDec. 31, 2016	0..... Done many times	
Free Throws Made	60 at WashingtonNov. 13, 1987	3..... at Seattle.....Jan. 7, 1976	
Free Throws Att.	74 at San Francisco**.....Nov. 6, 1964	6..... at Seattle.....Jan. 7, 1976	
Free Throw %	1.000 Done many times	.320.. at ChicagoJan. 22, 1962	
Offensive Rebounds	33 at Boston.....Mar. 28, 1976	2..... Done 3 times	
Defense Rebounds	51 Done 4 times	11..... at Golden StateNov. 7, 1996	
Total Rebounds	107 at St. LouisNov. 15, 1955	21..... Done 2 times	
Assists	47 at St. LouisJan. 24, 1960	5..... Done 4 times	
Personal Fouls	50 Done 2 times	8..... at MemphisNov. 12, 2008	
Steals	23 at Portland.....Nov. 7, 1976	0..... vs. Golden StateNov. 24, 1973	
Turnovers	35 at PhiladelphiaNov. 10, 1972	3..... Done 3 times	
Blocked Shots	20 at Cleveland.....Jan. 7, 1989	0..... Done many times	
1st Quarter Points	46 at UtahJan. 12, 1982	8..... vs. L.A. ClippersDec. 7, 1996	
2nd Quarter Points	47 Done 2 times	7..... Done 2 times	
3rd Quarter Points	51 at L.A. LakersMar. 25, 2014	7..... vs. CharlotteNov. 11, 2000	
4th Quarter Points	50 vs. Cincinnati.....Dec. 19, 1964	8..... Done 3 times	
1st Half Points	84 at L.A. LakersJan. 15, 1966	25..... Done 2 times	
2nd Half Points	90 vs. Philadelphia at HersheyMar. 2, 1962	19..... vs. CharlotteNov. 11, 2000	
Overtime Points	22 vs. Cincinnati.....Jan. 5, 1965	2..... Done 5 times	
Double Overtime Points	18 Done 2 times	4..... at AtlantaDec. 7, 1991	
Triple Overtime Points	15 at Milwaukee.....Dec. 16, 1977	4..... at OrlandoFeb. 14, 1993	
Quadruple Overtime Points	14 at Rochester.....Jan. 23, 1951	12..... at AtlantaJan. 29, 2017	

* Represents number of overtime periods

Team Highs & Lows At Present MSG

Knickerbockers

	Highs		Lows
Total Points	151 vs. Detroit***.....Dec. 27, 2006	58..... vs. Utah.....Dec. 15, 2000	
Field Goals Made	62 vs. Detroit.....Nov. 11, 1980	22..... Done 2 times	
Field Goals Att.	123 vs. Baltimore.....Dec. 20, 1969	60..... Done 3 times	
Field Goal %	.685 ... vs. WashingtonMar. 4, 1986	.287... vs. Seattle.....Feb. 22, 1994	
3-Pt. Field Goals Made	20 Done 2 times	0..... Done many times	
3-Pt. Field Goals Att.	43 vs. SacramentoFeb. 2, 2013	0..... Done many times	
Free Throws Made	48 vs. Detroit***.....Dec. 27, 2006	2..... vs. ChicagoJan. 25, 1977	
Free Throws Att.	63 vs. Detroit***.....Dec. 27, 2006	4..... vs. MemphisMar. 11, 2003	
Free Throw %	1.000 Done many times	.333.. vs. ChicagoJan. 25, 1977	
Offensive Rebounds	29 Done 2 times	1..... vs. BostonMar. 4, 1978	
Defense Rebounds	52 vs. CharlotteMar. 7, 1992	13..... Done 2 times	
Total Rebounds	75 vs. CharlotteMar. 7, 1992	21..... vs. Golden StateFeb. 18, 1975	
Assists	45 vs. ClevelandNov. 24, 1979	7..... vs. L.A. LakersDec. 23, 2007	
Personal Fouls	40 vs. ChicagoJan. 23, 1982	8..... vs. WashingtonFeb. 3, 2010	
Steals	22 vs. L.A. ClippersMar. 7, 1987	0..... vs. SeattleFeb. 27, 2001	
Turnovers	40 vs. MilwaukeeDec. 3, 1977	4..... Done 2 times	
Blocked Shots	14 vs. PhiladelphiaApr. 4, 2015	0..... Done many times	
1st Quarter Points	45 vs. New JerseyMar. 11, 1978	10..... Done 3 times	
2nd Quarter Points	43 vs. Golden StateNov. 29, 2008	8..... Done 2 times	
3rd Quarter Points	46 vs. MiamiApr. 16, 1990	8..... vs. Atlanta.....Dec. 23, 1993	
4th Quarter Points	45 Done 3 times	9..... vs. CharlotteDec. 20, 2006	
1st Half Points	82 vs. Golden StateNov. 29, 2008	25..... vs. Utah.....Dec. 15, 2000	
2nd Half Points	80 Done 2 times	23..... vs. Detroit.....Dec. 1, 2003	
Overtime Points	18 Done 2 times	2..... Done 3 times	
Double Overtime Points	16 vs. Boston.....Dec. 25, 1985	6..... vs. ChicagoMar. 24, 1979	
Triple Overtime Points	14 vs. Detroit.....Dec. 27, 2006	13..... vs. phoenix.....Jan. 2, 2006	

Opponents

	Highs		Lows
Total Points	148 vs. Chicago**.....Mar. 24, 1979	63..... vs. ChicagoFeb. 21, 1999	
Field Goals Made	58 Done 2 times	19..... vs. IndianaDec. 10, 1985	
Field Goals Att.	125 vs. PortlandDec. 8, 1970	59..... vs. PhiladelphiaMar. 16, 1996	
Field Goal %	.631 ... vs. Chicago.....Dec. 15, 1983	.257... vs. Indiana.....Dec. 10, 1985	
3-Pt. Field Goals Made	22 vs. ClevelandDec. 7, 2016	0..... Done many times	
3-Pt. Field Goals Att.	44 vs. Phoenix***.....Jan. 2, 2006	0..... Done many times	
Free Throws Made	50 vs. BostonNov. 18, 2006	4..... vs. BuffaloNov. 15, 1973	
Free Throws Att.	63 vs. BostonNov. 18, 2006	7..... vs. WashingtonFeb. 3, 2010	
Free Throw %	1.000 Done many times	.400..... Done 2 times	
Offensive Rebounds	30 vs. BuffaloOct. 26, 1976	2..... Done 2 times	
Defense Rebounds	51 Done 2 times	14..... vs. PhiladelphiaDec. 11, 1984	
Total Rebounds	81 vs. San DiegoJan. 19, 1971	21..... vs. Cleveland.....Apr. 11, 1996	
Assists	42 vs. WashingtonJan. 9, 1990	5..... vs. BuffaloDec. 5, 1970	
Personal Fouls	42 vs. Detroit.....Oct. 27, 1984	10..... Done 2 times	
Steals	20 vs. Phoenix.....Feb. 25, 1978	0..... vs. Golden State.....Nov. 24, 1973	
Turnovers	34 Done 2 times	4..... vs. PhiladelphiaJan. 21, 1991	
Blocked Shots	13 Done 2 times	0..... Done many times	
1st Quarter Points	43 vs. HoustonDec. 7, 1996	8..... vs. L.A. ClippersDec. 7, 1996	
2nd Quarter Points	45 vs. HoustonMar. 21, 2010	8..... vs. DenverNov. 16, 2014	
3rd Quarter Points	43 vs. Kansas City/Omaha...Mar. 23, 1974	7..... vs. CharlotteNov. 11, 2000	
4th Quarter Points	48 vs. MiamiMar. 2, 1989	8..... Done 2 times	
1st Half Points	81 vs. Kansas CityDec. 8, 1979	25..... vs. Dallas.....Dec. 22, 1997	
2nd Half Points	80 vs. L.A. LakersMar. 14, 1978	19..... vs. CharlotteNov. 11, 2000	
Overtime Points	21 Done 2 times	2..... Done 2 times	
Double Overtime Points	18 vs. Utah.....Mar. 22, 1998	5..... Done 2 times	
Triple Overtime Points	8 vs. Detroit.....Dec. 27, 2006	6..... vs. Phoenix.....Jan. 2, 2006	

* Represents number of overtime periods

Individual Player Streaks

Knicks

Consecutive Games Played	610.....Harry Gallatin.....Nov. 20, 1948-Mar. 13, 1957
	361.....Ray Felix.....Oct. 30, 1954-Oct. 24, 1959
	333.....Marvin Webster.....Feb. 23, 1980-Mar. 21, 1984
Consecutive 10-Plus Point Games	214.....Patrick Ewing.....Jan. 16, 1989-Nov. 12, 1991
Consecutive 20-Plus Point Games	33.....Richie Guerin.....Jan. 30-Oct. 23, 1962
	31.....Carmelo Anthony.....Nov. 16-Feb. 1, 2013 (single-season record)
Consecutive 30-Plus Point Games	9.....Amar'e Stoudemire.....Nov. 28-Dec. 15, 2010
Consecutive 40-Plus Point Games	3.....Carmelo Anthony.....Apr. 2-5, 2013
	Bernard King.....Nov. 21-Nov. 24, 1984
Consecutive 50-Plus Point Games	2.....Bernard King.....Jan. 31-Feb. 1, 1984
Consecutive 10-Plus Rebound Games	44.....Walt Bellamy.....Dec. 10, 1965-Mar. 5, 1966
Consecutive 20-Plus Rebound Games	3.....Tyson Chandler.....Feb. 1, 2, 4, 2013
	Willis Reed.....Dec. 13, 16, 19, 1969
	Willis Reed.....Oct. 21, 24, 25, 1967
	Walt Bellamy.....Feb. 23, 25, 26, 1966
	Johnny Green.....Feb. 20, 22, 23, 1962
Consecutive Point-Rebound Double-Doubles	44.....Walt Bellamy.....Dec. 10, 1965-Mar. 5, 1966
Consecutive 10-Plus Assist Games	9.....Michael Ray Richardson.....Dec. 23, 1979-Jan. 8, 1980
Most Points, Back-to-Back Games	103.....Bernard King.....Dec. 21 & 25, 1984 (43, 60)
Most Points, Three Consecutive Games	139.....Bernard King.....Dec. 21, 25, 26, 1984 (43, 60, 36)
Most Points, Four Consecutive Games	178.....Bernard King.....Dec. 21, 25, 26, 28, 1984 (43, 60, 36, 39)
Most Points, Five Consecutive Games	215.....Bernard King.....Dec. 21, 25, 26, 28, 29, 1984 (43, 60, 36, 39, 37)
Most Points, 10 Consecutive Games	384.....Bernard King.....Feb. 7-Mar. 1, 1985
Most Assists, Back-to-Back Games	35.....Mark Jackson.....Jan. 28-30, 1988 (17, 18)
Most Assists, Three Consecutive Games	51.....Mark Jackson.....Apr. 2-8, 1988 (17, 16, 18)
Most Assists, Four Consecutive Games	62.....Mark Jackson.....Mar. 31-Apr. 8, 1988 (11, 17, 16, 18)
	Michael Ray Richardson.....Mar. 13-18, 1988 (16, 16, 17, 13)
Consecutive Field Goals Made	19.....Johnny Newman.....Jan. 1-8, 1988
Consecutive 3-Point FG Made	10.....Allan Houston.....Feb. 18-21, 1999
	Trent Tucker.....Dec. 28-Jan. 15, 1985
Consecutive Games, At Least One 3-Point FG	33.....John Starks.....Dec. 4, 1996-Feb. 18, 1997
Consecutive Free Throws Made	44.....Chris Duhon.....Nov. 29-Dec. 21, 2008
Consecutive Games With At Least One Block	145.....Patrick Ewing.....Nov. 8, 1988-Mar. 23, 1990

Comebacks And Leads Lost

Biggest Comeback from Halftime Deficit in Victory.....	23 points, Apr. 6, 1987 vs. Philadelphia
	Trailed 59-36 – Won 108-101
Biggest Comeback from Three Quarters Deficit In Victory.....	19 points, Nov. 20, 1979 at Houston
	Trailed 98-79 – Won 130-125 (OT)

Biggest Comebacks In Victory Since 1991-92

Deficit	Score	Opponent	Date	Final Score
26.....	39-65.....	at Milwaukee.....	Mar. 14, 2004.....	103-100
22.....	30-52.....	at Cleveland.....	Mar. 4, 2013.....	102-97
22.....	49-71.....	vs. Chicago.....	Mar. 2, 1995.....	93-89
21.....	36-57.....	at Toronto.....	Apr. 16, 2014.....	95-92
21.....	14-35.....	vs. Miami.....	Mar. 11, 2002.....	86-83

Largest Lead Lost at Halftime in Defeat.....25 points, Nov. 18, 1987 at Boston
Led 61-36 – Lost 111-109 (2OT)

Largest Lead Lost After Three Quarters in Defeat.....19 points, Jan. 18, 1966 at St. Louis
Led 89-70 – Lost 109-107

Largest Lead Lost In Defeat Since 1991-92

Deficit	Score	Opponent	Date	Final Score
21.....	78-57.....	at Minnesota.....	Nov. 12, 2010.....	103-112
20.....	65-45.....	vs. Philadelphia.....	Mar. 12, 2002.....	96-104
20.....	49-29.....	at Indiana.....	Nov. 9, 2001.....	95-103
20.....	37-17.....	at Miami.....	Feb. 28, 2000.....	76-85
20.....	35-15.....	at Charlotte.....	Jan. 8, 1994.....	99-102

Team Streaks

Most Consecutive Wins (season)

18.....	Oct. 24-Nov. 28, 1969
15.....	Mar. 1-Apr. 2, 1994
13.....	Mar. 18-Apr. 9, 2013
11.....	Dec. 28, 1972-Jan. 16, 1973
11.....	Jan. 25-Feb. 15, 1969

Most Consecutive Wins To Start Season

7.....	1993-94
6.....	2013-14
5.....	1969-70
4.....	1955-56

Most Consecutive Home Wins (season)

26.....	Nov. 26, 1988-Mar. 14, 1989
20.....	Feb. 2-Apr. 25, 1993
20.....	Nov. 14, 1972-Feb. 3, 1973
20.....	Nov. 23, 1968-Feb. 15, 1969
20.....	Dec. 2, 1951-Mar. 15, 1952

Most Consecutive Home Wins To Start Season

12.....	1989-90
11.....	1991-92
10.....	2013-14
9.....	1992-93
8.....	1980-81

Most Consecutive Road Wins (season)

13.....	Oct. 15-Dec. 10, 1969
8.....	Nov. 17-Dec. 10, 2010
7.....	Dec. 27-Jan. 22, 1995
7.....	Mar. 1-Mar. 27, 1994
7.....	Dec. 29, 1972-Jan. 16, 1973

Most Consecutive Road Wins To Start Season

13.....	1969-70
6.....	1958-59
5.....	1996-97
5.....	1993-94
4.....	1990-91

Most Consecutive Overtime Wins (overall)

9.....	Nov. 11, 1988-Feb. 17, 1990
7.....	Nov. 16, 1946-Dec. 8, 1948
6.....	Nov. 2, 1990-Mar. 14, 1991
6.....	Apr. 12, 2000-Feb. 7, 2001
5.....	Three times

Most Consecutive Wins Versus One Team

21.....	Boston Celtics (Apr. 8, 1993-Jan. 19, 1998)
18.....	Cleveland Cavaliers (Feb. 23, 1980-Feb. 17, 1983)
15.....	Washington Bullets (Nov. 24, 1992-Dec. 3, 1995)
15.....	Baltimore Bullets (Feb. 7, 1952-Mar. 11, 1953)
13.....	Two times

Most Consecutive Games Scoring 100-Plus Points

77.....	Oct. 23, 1966-Mar. 19, 1967
54.....	Dec. 12, 1961-Mar. 14, 1962
41.....	Dec. 30, 1960-Mar. 7, 1961
39.....	Jan. 8-Mar. 28, 1989
37.....	Dec. 1, 1957-Feb. 7, 1958

Most Consecutive Points Scored

24.....	vs. Indiana, Nov. 15, 2003 (3rd qtr)
22.....	at Dallas, Mar. 24, 1996 (3rd-4th qtr)
22.....	vs. Philadelphia, Mar. 26, 1974 (4th qtr)
21.....	vs. Orlando, Mar. 28, 2012 (3rd qtr)
21.....	at New Jersey, Dec. 15, 1990 (3rd-4th qtr)

Most Consecutive Losses (season)

16.....	Dec. 14, 2014-Jan. 15, 2015
12.....	Mar. 23-Apr. 13, 1985
11.....	Feb. 18-Mar. 5, 1960
10.....	Done three times

Most Consecutive Losses To Start Season

8.....	1985-86
7.....	1982-83
5.....	2005-06
5.....	1987-88

Most Consecutive Home Losses (season)

12.....	Nov. 30, 2014-Jan. 10, 2015
7.....	Nov. 3-Dec. 1, 2013
7.....	Nov. 4-29, 2009
7.....	Mar. 3-24, 2008
7.....	Nov. 26-Dec. 17, 1963

Most Consecutive Home Losses To Start Season

4.....	1959-60
3.....	2015-16
3.....	1985-86
3.....	1964-65
3.....	1960-61

Most Consecutive Road Losses (season)

18.....	Dec. 3, 1987-Feb. 22, 1988
15.....	Nov. 28, 1984-Feb. 2, 1985
13.....	Feb. 7-Apr. 1, 1979
12.....	Jan. 15-Mar. 1, 2006
12.....	Dec. 15, 1965-Jan. 22, 1966

Most Consecutive Road Losses To Start Season

8.....	1985-86
8.....	1975-76
7.....	1984-85
7.....	2007-08

Most Consecutive Overtime Losses (overall)

6.....	Apr. 13, 2003-Mar. 12, 2004
6.....	Oct. 24, 1964-Jan. 5, 1965
5.....	Feb. 27, 1992-Jan. 2, 1993
4.....	Mar. 25-Nov. 22, 2009
4.....	Feb. 28, 1968-Feb. 11, 1970

Most Consecutive Losses Versus One Team

19.....	Boston Celtics (Nov. 20, 1965-Mar. 19, 1967)
15.....	Cincinnati Royals (Nov. 29, 1963-Jan. 6, 1965)
15.....	Milwaukee Bucks (Jan. 13, 1984-Nov. 14, 1986)
12.....	Detroit Pistons (Feb. 12, 1986-Dec. 25, 1987)
11.....	Done 4 times

Most Consecutive Games Holding Opponents

Under 100 Points (since 1954-55)

33.....	Nov. 11, 2000-Jan. 21, 2001
19.....	Feb. 18-Mar. 26, 2001
16.....	Nov. 2-Dec. 2, 1997
14.....	Feb. 1-Mar. 3, 1998
14.....	Nov. 27-Dec. 19, 1954

Most Consecutive Points Allowed

27.....	at Miami, Jan. 22, 2007
---------	-------------------------

Postponed/Relocated Games

Postponed Games

Original Date	Opponent	Rescheduled	W/L	Score	Cause
Dec. 15, 1951	vs. Milwaukee at Moline, IL	Jan. 2, 1952	W	89-67	Weather/travel difficulty
Feb. 16, 1958	at Boston	Mar. 11, 1958	L	119-126	Snowstorm
Nov. 22, 1963	at Baltimore	Jan. 23, 1964	L	114-130	President Kennedy assassination
Nov. 9, 1965	vs. St. Louis	Feb. 22, 1966	W	113-108	The Great Blackout of '65
Dec. 4, 1965	vs. Philadelphia	Feb. 8, 1966	W	136-123	Death of 76ers Owner Ike Richman
Feb. 5, 1965	at Philadelphia	Mar. 17, 1966	L	106-115	Death of 76ers Owner Ike Richman
Feb. 22, 1966	vs. Baltimore	Mar. 11, 1966	L	123-126	Reschedule of Nov. 9, 1965 game
Feb. 7, 1978	vs. Portland	Mar. 2, 1978	W	128-117	Weather/travel difficulty
Mar. 13, 1993	vs. Indiana	Mar. 14, 1993	W	121-90	Snowstorm
Jan. 7, 1996	vs. Seattle	Apr. 8, 1996	L	98-108	Snowstorm
Jan. 14, 2000	at Charlotte	Feb. 7, 2000	L	85-95	Death of Charlotte player Bobby Phills
Jan. 25, 2000	at Washington	Mar. 8, 2000	L	113-118*	Weather/travel difficulty
Nov. 2, 2010	vs. Orlando	Mar. 28, 2011	W	113-106*	Falling debris at MSG
Nov. 1, 2012	at Brooklyn	Nov. 26, 2012	L	89-96*	Hurricane Sandy
Jan. 26, 2015	vs. Sacramento	Mar. 3, 2015	L	86-124	Snowstorm

Relocated Games

Original Date	Opponent	W/L	Score	Cause	Original Site	Relocated Site
Mar. 13, 1968	at Philadelphia	W	130-120	Roof damage	Spectrum	Palestra
Mar. 22, 1968	at Philadelphia	L	110-118	Roof damage	Spectrum	Convention Hall
Mar. 27, 1968	at Philadelphia	L	132-138**	Roof damage	Spectrum	Palestra
Mar. 31, 1968	at Philadelphia	L	107-123	Roof damage	Spectrum	Convention Hall
Mar. 6, 1985	at Detroit	L	90-114	Roof damage	Pontiac Silverdome	Joe Louis Arena
Jan. 27, 1994	at L.A. Clippers	W	103-101	Northridge Earthquake	L.A. Sports Arena	Arrowhead Pond of Anaheim

NBA Expansion & Dispersal Drafts

Expansion Drafts

Date	Team	Player Lost
Apr. 26, 1961	Chicago Packers	Dave Budd
May 1, 1966	Chicago Bulls	Len Chappell, Barry Clemens
May 1, 1967	Seattle SuperSonics	Henry Akin, Dave Deutsch
May 6, 1968	Phoenix Suns	Emmette Bryant, Neil Johnson, Dick Van Arsdale
May 11, 1970	Buffalo Braves	Bill Hosket, Don May
	Cleveland Cavaliers	John Warren
May 20, 1974	New Orleans Jazz	Dean Meminger
May 28, 1980	Dallas Mavericks	Geoff Huston
Jun. 23, 1988	Charlotte Hornets (11 round, 22nd overall)	Sedric Toney
Jun. 15, 1989	Orlando Magic (first round, first overall)	Sidney Green
Jun. 24, 1995	Vancouver Grizzlies (first round, second overall)	Greg Anthony

Dispersal Drafts

Date	Team	Player Acquired
Jul. 27, 1947	Toronto Huskies	Mike McCarron
Oct. 5, 1950	Chicago Stags	Max Zaslofsky
Nov. 28, 1954	Baltimore Bullets	Paul Hoffman

Multiple Overtime Periods

The Knicks have played in 59 multi-overtime games, with a 31-28 (525) record, including a 26-23 (531) record in double-overtime. The last time the Knicks played a multi-overtime contest was an epic four-overtime game at Atlanta on Jan. 29, 2017 in a 142-139 defeat – just the 11th 4OT game in league history. Since the 1990-91 season, the Knicks have participated in 25 multi-overtime games, posting a 17-8 record.

OT Periods	Opponent	W/L	Final Score	Date
4	at Atlanta	L	139-142	Jan. 29, 2017
4	at Rochester	L	92-102	Jan. 23, 1951
3	vs. Detroit	W	151-145	Dec. 27, 2006
3	at Memphis	W	118-117	Nov. 1, 2006
3	vs. Phoenix	W	140-133	Jan. 2, 2006
3	at Orlando	L	100-102	Feb. 14, 1993
3	at Milwaukee	L	150-152	Dec. 16, 1977
3	at Philadelphia	L	111-113	Feb. 25, 1955
3	vs. Baltimore at Boston	W	113-107	Mar. 11, 1953
3	vs. Providence	W	91-84	Mar. 26, 1947

Games Played Outside U.S. and Canada

Date	Opponent	Game Type	W/L	Score	Arena	Location
Oct. 11, 1990	Scavolini Pesaro	Preseason	W	119-115*	Palau Sant Jordi	Barcelona, Spain
Oct. 13, 1990	KK Split	Preseason	W	117-101	Palau Sant Jordi	Barcelona, Spain
Oct. 24, 1993	Houston Rockets	Preseason	W	103-93	Mexico City Sports Palace	Mexico City, Mexico
Oct. 3, 2010	Armani Jeans Milano	Preseason	W	125-113	Mediolanum Forum	Milan, Italy
Oct. 6, 2010	Minnesota Timberwolves	Preseason	L	100-106	Palais Omnisports	Paris, France
Jan. 17, 2013	Detroit Pistons	Regular Season	W	102-87	O2 Arena	London, England
Jan. 15, 2015	Milwaukee Bucks	Regular Season	L	79-95	O2 Arena	London, England



Left: Oct. 11, 1990 Barcelona, Spain. Top: Oct. 3, 2010 Milan, Italy Middle: Jan. 17, 2013 London, England Bottom: Oct. 6, 2010 Paris, France Right: Oct. 13, 1990 Barcelona, Spain

Foreign Born Players

The New York Knicks have had 38 international players from 26 countries and territories on their active roster that appeared in at least one regular season game.

Player	City, Country	Seasons	Tenure
Thanasis Antetokounmpo	Athens, Greece	1	2015-16
Andrea Bargnani	Rome, Italy	2	2013-15
Rolando Blackman	Panama City, Panama	2	1992-94
Jose Calderon	Villanueva de la Serena, Spain	2	2014-16
Samuel Dalembert	Port-Au-Prince, Haiti	1	2014-15
James Donaldson	Heacham, England	1	1991-92
Fredrick Ewing	Kingston, Jamaica	15	1985-00
Patrik Frey	Germany	1	1946-47
Dan Gadzuric	Den Haag, Holland	1	2011-12
Danilo Gallinari	Milan, Italy	3	2008-11
Stewart Granger	Montreal, Canada	1	1986-87
Stuart Gray	Panama Canal Zone	2	1989-91
Ernie Grunfeld	Satu-Mare, Romania	4	1982-86
Willy Hernangomez	Madrid, Spain	1	2016-17
Jerome Jordan	Kingston, Jamaica	1	2011-12
Lee Knorek	Warsaw, Poland	3	1946-49
Mindaugas Kuzminskas	Vilnius, Lithuania	1	2016-17
Luc Longley	Melbourne, Australia	1	2000-01
Darko Milicic	Novi Sad, Serbia	1	2009-10


Player	City, Country	Seasons	Tenure
Timofey Mozgov	St. Petersburg, Russia	1	2010-11
Dikembe Mutombo	Kinshasa, Zaire	1	2003-04
Maurice Ndour	Sindia, Senegal	1	2016-17
Kristaps Porzingis	Liepaja, Latvia	2	2015-17
Pablo Prigioni	Rio Tercero, Argentina	3	2012-15
Anthony Randolph	Worzbach, Germany	1	2010-11
Sergio Rodriguez	Tenerife, Spain	1	2009-10
Cheikh Samb	Dakar, Senegal	1	2008-09
Mouhamed Sene	Thies, Senegal	1	2008-09
Kevin Seraphin	Cayenne, French Guiana	1	2015-16
Alexey Shved	Belgorod, Russian Federation	1	2014-15
Bruno Sundov	Split, Croatia	2	2003-05
Cezary Trybanski	Warsaw, Poland	1	2003-04
Ronny Turiaf	Fort-de-France, Martinique	1	2010-11
Mirsad Turcan	Novi Pazar, Yugoslavia	1	1999-00
Beno Udrih	Celje, Slovenia	1	2013-14
Ernie Vandeweghe	Montreal, Canada	6	1949-55
Kiki Vandeweghe	Weisbaden, West Germany	4	1988-92
Sasha Vujacic	Maribor, Slovenia	2	2015-17

Famous Firsts And Lasts

First Gameat Toronto, Nov. 1, 1946
First Starting Lineup..... Guards: Ralph Kaplowitz and Leo Gottlieb
 Forwards: Ossie Schectman and Stan Stutz
 Center: Forest (Jake) Weber
First WinKnicks 68, Huskies 66 at Toronto, Nov. 1, 1946
First LossStags 63, Knicks 47 at Chicago, Nov. 2, 1946 (game no. 2)
First Overtime GameChicago 78, Knicks 68 (OT) at MSG, Nov. 11, 1946
First Playoff Game.....Rebels 77, Knicks 51 at Cleveland, Apr. 7, 1947
First Game at 49th Street GardenChicago 78, Knicks 68 (OT), Nov. 11, 1946 (a-17,205)
First Game at 69th Regiment ArmoryKnicks 64, Pittsburgh 62 (OT), Nov. 16, 1946
First "Matinee" Game at MSGKnicks 70, Boston 58, Dec. 20, 1947
First Pro Doubleheader at MSGChicago 107, Boston 82; Rochester 94, Knicks 89, Mar. 16, 1949 (a-13,195)
Last Game at 69th Regiment ArmoryJan. 16, 1960; New York 132, Cincinnati 106 (a-3,000)
Last Neutral Court GameBuffalo 119, Knicks 97 at Toronto, Feb. 21, 1974
Last Game at 49th Street GardenNew York 115, Philadelphia 97, Feb. 10, 1968 (a-18,499)
Last Points at 49th Street GardenDick Barnett (FG) vs. Philadelphia with :05 left, Feb. 10, 1968
First Games at Present MSGBoston 118, Detroit 96; New York 114, San Diego 102, Feb. 14, 1968 (a-17,639)
First Field Goals at Present MSGFirst Game: Dave DeBusschere, Detroit
 Second Game: Walt Frazier, New York
First Radio BroadcastMarty Glickman and Sarah Palfrey Cook on WHN at St. Louis, Nov. 7, 1946
 Knicks 68, St. Louis Bombers 63 (game no. 3)
First 100+ Point Game, TeamKnicks 114, Providence 85, Dec. 6, 1947
First Non-Caucasian Player To Appear in a Regular Season GameWat Misaka (Utah), 1947
First African-American Player To Appear in Regular Season GameNat (Sweetwater) Clifton; first game Nov. 4, 1950 at Tri-Cities
First African-American Player To Practice in Training CampJohn Rucker (Bear Mountain 1950)
First International Player Invited To Training CampJorgen Hansson (Sweden, 1973-74)
First 7-FooterWalter Dukes, 1955-56
First Game with a 24-second clockKnicks 94, Minneapolis 83 at MSG Oct. 30, 1954
First 50+ Point Game, PlayerRichie Guerin (57) vs. Syracuse at MSG, Dec. 11, 1959
First Three-Point Field GoalJim Clemons at Detroit (4:15 left, 4th quarter), Oct. 18, 1979

Best Finishes

NY scores six points in final :16 to defeat Cincinnati at Cleveland, 106-105 (18th straight win), Nov. 28, 1969
 NY scores game's last 19 points (over last 5:11) to defeat Milwaukee, 87-86 at MSG, Nov. 18, 1972
 NY scores 35 of game's last 44 points in last 9:16 (including 20 points in a row) to defeat New Jersey, 105-96, at New Jersey, Jan. 4, 1989



Courtesy of Harry Gallatin

Naismith Memorial Basketball Hall Of Fame



Walt Bellamy
Knicks Player 1965-69
Enshrined as player, 1993



Bill Bradley
Knicks Player 1967-77
Enshrined as player, 1983



Nat Clifton
Knicks Player 1950-1957
Enshrined as a contributor, 2014



Dave DeBusschere
Knicks Player 1968-74
VP & Director of Operations 1982-86
Enshrined as player, 1983



Patrick Ewing
Knicks Player 1985-00
Enshrined as player, 2008



Walt Frazier
Knicks Player 1967-77
Broadcaster 1989-Present
Enshrined as player, 1987



Harry Gallatin
Knicks Player 1948-57
Head Coach 1965
Enshrined as player, 1991



Tom Gola
Knicks Player 1962-66
Enshrined as player, 1976



Red Holzman
Asst. Coach 1957-67
Head Coach 1967-77, 1978-82
General Mgr. 1970-75
Enshrined as coach, 1986



Ned Irish
Founder & President 1946-74
Enshrined as contributor, 1964



Richie Guerin
Knicks Player 1956-63
Enshrined as player, 2013



Spencer Haywood
Knicks Player 1975-79
Enshrined as a player, 2015



Bernard King
Knicks Player 1982-87
Enshrined as player, 2013



Joe Lapchick
Head Coach 1947-56
Enshrined as coach, 1966



Jerry Lucas
Knicks Player 1971-74
Enshrined as player, 1980



Slater Martin
Knicks Player 1956-57
Enshrined as player, 1982



Bob McAdoo
Knicks Player 1976-79
Enshrined as player, 2000



Tracy McGrady
Knicks Player 2009-10
Enshrined as a player, 2017



Dick McGuire
Knicks Player 1949-57
Head Coach 1965-67
Chief Scout & Asst. Coach 1967-78
Dir. Scouting Serv. 1978-04
Sr. Basketball Consult 2004-10
Enshrined as player, 1993



Earl Monroe
Knicks Player 1971-80
Enshrined as player, 1990



Dikembe Mutombo
Knicks Player 2003-04
Enshrined as a player, 2015



Rick Pitino
Asst. Coach 1983-85
Head Coach 1987-1989
Enshrined as coach, 2013



Willis Reed
Knicks Player 1964-74
Head Coach 1977-78
Special Basketball Advisor 2003-04
Enshrined as player, 1982



Pat Riley
Head Coach 1991-95
Enshrined as coach, 2008

Dir. Scouting Serv. 1978-04
Sr. Basketball Consult 2004-10
Enshrined as player, 1993

Other notable Hall-of-Famers affiliated with the New York Knicks:

Kareem Abdul-Jabbar (Scout 2003-2004) - enshrined as a player in 1995; **Hubie Brown** (Head Coach 1982-1986) - enshrined as a contributor in 2005; **Larry Brown** (Head Coach 2005-2006) - enshrined as a coach in 2002; **Phil Jackson** (Player 1967-1978; President 2014-present) - enshrined as a coach in 2007; **Al McGuire** (Knicks Player 1951-1954) - enshrined as a coach in 1992; **Don Nelson** (Head Coach 1995-1996), enshrined as a coach in 2012); **Isiah Thomas** (President of Basketball Operations 2003-2006, Head Coach 2006-2008) - enshrined as a player in 2000; **Lenny Wilkens** (Head Coach 2004-2005) - enshrined as a player in 1989 and as a coach in 1998.

Curt Gowdy Media Award

Individual	Category	Year	Individual	Category	Year
Curt Gowdy	Electronic	1990	Hubie Brown	Electronic	2000
Marty Glickman	Electronic	1991	Dick Stockton	Electronic	2001
Sam Goldaper	Print	1992	Bob Wolff	Electronic	2008
Leonard Lewin	Print	1993	Peter Vecsey	Print	2009
Johnny Most	Electronic	1993	John Andariese	Electronic	2014
Leonard Koppett	Print	1994	Harvey Araton	Print	2017
Marv Albert	Electronic	1997			

All-Time Top Draft Picks

Rd	Pick	Player	2017	College
1	..8	Frank Ntilikina	Belgium	
2	..44	Damyean Dotson	Houston	
2	..58	Ognjen Jaramaz	Serbia	
2016				
No selections				
2015				
1	..4	Kristaps Porzingis	Latvia	
2014				
2	..34	Cleanthony Early	Wichita State	
2	..51	Thanasis Antetokounmpo	D-League	
2013				
1	..24	Tim Hardaway Jr.	Michigan	
2012				
2	..48	Kostas Papanikolaou	Greece	
2011				
1	..17	Iman Shumpert	Georgia Tech	
2010				
2	..38	Andy Rautins	Syracuse	
2	..39	Landry Fields	Stanford	
2009				
1	..8	Jordan Hill	Arizona	
2008				
1	..6	Danilo Gallinari	Italy	
2007				
1	..23	Wilson Chandler	DePaul	
2006				
1	..20	Renaldo Balkman	South Carolina	
1	..29	Mardy Collins	Temple	
2005				
1	..8	Channing Frye	Arizona	
1	..30	David Lee	Florida	
2	..54	Dijon Thompson	UCLA	
2004				
2	..43	Trevor Ariza	UCLA	
2003				
1	..9	Michael Sweetney	Georgetown	
2	..30	Maciej Lampe	Poland	
2	..39	Slavko Vranes	Montenegro	
2002				
1	..7	Maybner Hilario	Brazil	
2	..36	Milos Vujanovic	Croatia	
2001				
2	..39	Michael Wright	Arizona	
2	..43	Eric Chenoweth	Kansas	
2000				
1	..22	Donnell Harvey	Florida	
2	..39	Lavor Postell	St. John's (NY)	
1999				
1	..15	Frederic Weis	France	
2	..46	J.R. Koch	Iowa	
1998				
2	..38	DeMarco Johnson	UNC-Charlotte	
2	..44	Sean Marks	California	
1997				
1	..25	John Thomas	Minnesota	

Rd	Pick	Player	1996	College
1	..18	John Wallace	Syracuse	
1	..19	Walter McCarty	Kentucky	
1	..21	Dontae Jones	Mississippi State	
Rd Pick Player 1995 College				
No selections				
1994				
1	..24	Monty Williams	Notre Dame	
1	..26	Charlie Ward	Florida State	
1993				
No selections				
1992				
1	..20	Hubert Davis	North Carolina	
1991				
1	..12	Greg Anthony	Nevada-Las Vegas	
1990				
1	..17	Jerrold Mustaf	Maryland	
1989				
2	..50	Brian Quinnett	Washington State	
1988				
1	..19	Rod Strickland	DePaul	
2	..37	Greg Butler	Stanford	
3	..69	Phil Stinnie	Virginia Commonwealth	
1987				
1	..18	Mark Jackson	St. John's (NY)	
2	..25	Ron Moore	West Virginia State	
3	..49	Jerome Batiste	McNeese State	
4	..71	Mike Morgan	Drake	
5	..95	Glen Clem	Vanderbilt	
1986				
1	..5	Kenny Walker	Kentucky	
2	..47	Michael Jackson	Georgetown	
4	..71	Calvin Thompson	Kansas	
5	..94	Jerome Mincy	Alabama-Birmingham	
6	..117	Mark Wade	Michigan	
1985				
1	..1	Patrick Ewing	Georgetown	
2	..47	Gerald Wilkins	Tenn.-Chattanooga	
4	..73	Fred Cofield	Eastern Michigan	
5	..96	Mike Schlegel	VA. Commonwealth	
6	..119	Kent Lockhart	Texas-El Paso	
1984				
3	..64	Curtis Green	Southern Mississippi	
4	..87	Bob Thornton	California-Irvine	
6	..133	Eddie Lee Wilkins	Gardner-Webb	
7	..156	Ken Bannister	St. Augustine	
8	..179	Ricky Tunstall	Youngstown State	
1983				
1	..12	Darrell Walker	Arkansas	
4	..82	Mark Jones	St. Bonaventure	
5	..105	Troy Lee Mikell	E. Tennessee State	
6	..128	Tony Simms	Boston University	
7	..151	Desi Barmore	Fresno State	
1982				
1	..6	Trent Tucker	Minnesota	
2	..29	Scott Hastings	Arkansas	
2	..34	Vince Taylor	Duke	
3	..52	Dan Caldwell	Washington	
3	..57	Craig Tucker	Illinois	

Rd	Pick	Player	1981	College
2	..40	Greg Cook	Louisiana State	
3	..57	Frank Brickowski	Penn State	
3	..63	Wayne McCoy	St. John's (NY)	
4	..86	Alex Bradley	Villanova	
5	..109	Jim Wright	Rhode Island	
1980				
1	..12	Mike Woodson	Indiana	
2	..36	DeWayne Scales	Louisiana State	
3	..58	Kurt Rambis	Santa Clara	
4	..82	Joe Chmelich	Wisconsin	
5	..104	William Carey	Albright	
1979				
1	..3	Bill Cartwright	San Francisco	
1	..9	Larry Demie	Arizona	
1	..21	Sly Williams	Rhode Island	
2	..27	Reggie Carter	St. John's (NY)	
2	..34	Kim Goetz	San Diego State	
1978				
1	..4	Michael Ray Richardson	Montana	
2	..32	John Rudd	McNeese State	
2	..34	Greg Bunch	Cal State - Fullerton	
3	..55	Marc Iavaroni	Virginia	
4	..79	Erving Giddings	Dayton	
1977				
1	..10	Ray Williams	Minnesota	
2	..26	Glen Gondrezick	Nevada-Las Vegas	
2	..32	Toby Knight	Notre Dame	
3	..54	Lloyd McMillian	Long Beach State	
4	..76	Steve Hayes	Idaho State	
1976				
2	..25	Lonnie Shelton	Oregon State	
3	..41	John McGill	Alcorn State	
4	..57	Rich Bullock	Texas Tech	
5	..76	Beaver Smith	St. John's (NY)	
6	..93	Joe Jones	Grambling	
1975				
1	..9	Eugene Short	Jackson State	
2	..26	Luther Burden	Utah	
3	..46	John Ramsey	Seton Hall	
4	..63	David Vaughn	Oral Roberts	
5	..80	Don Washington	North Carolina	
1974				
2	..32	Jesse Dark	VA. Commonwealth	
3	..50	Rudy Jackson	Hutchinson JC	
4	..68	Roy Ebron	Southwest Louisiana	
5	..86	Greg Jackson	Guilford	
6	..104	Terry Mikan	St. Thomas	
1973				
1	..14	Mel Davis	St. John's (NY)	
2	..28	Pat McFarland	St. Joseph's	
3	..49	Allie McGuire	Marquette	
4	..66	George Karl	North Carolina	
5	..83	Dennis Bell	Drake	
1972				
1	..8	Tom Riker	South Carolina	
3	..41	Anslay Truitt	California	
4	..58	Henry Bibby	UCLA	
5	..74	Bob Ford	Purdue	
6	..91	Greg Cleuss	St. John's (NY)	

Rd	Pick	Player	1971	College
1	..16	Dean Meminger	Marquette	
2	..34	Greg Northington	Alabama State	
3	..50	Ken Mayfield	Tuskegee	
4	..67	Steve Niles	Texas A&M	
6	..101	Bill Major	Fordham	
1970				
1	..17	Mike Price	Illinois	
2	..34	Howie Wright	Austin Peay	
3	..51	Al Williams	Drake	
4	..68	John Marren	Manhattan	
5	..85	Jim Oxley	Army	
1969				
1	..11	John Warren	St. John's (NY)	
2	..26	Bill Bunting	North Carolina	
3	..40	Ed Mast	Temple	
4	..54	Elcardo Webster	St. Peter's	
5	..68	Gene Littles	High Point	
1968				
1	..10	Bill Hosket	Ohio State	
3	..30	Don May	Dayton	
4	..44	Warren Armstrong	Wichita State	
5	..58	Hal Booker	Cheney State	
6	..72	Brian Brunkhorst	Marquette	
1967				
1	..5	Walt Frazier	Southern Illinois	
2	..17	Phil Jackson	North Dakota	
3	..24	Gary Gregor	South Carolina	
4	..36	Keith Swagerty	Pacific	
5	..48	Barry Leibowitz	Long Island	
1966				
1	..1	Cazzie Russell	Michigan	
2	..11	Henry Akin	Morehead State	
3	..21	Stewart Johnson	Murray State	
4	..31	Lee DeFore	Auburn	
5	..41	Ron Jackson	Clark	
1965				
1	..T	Bill Bradley	Princeton	
2	..7	Dave Stallworth	Wichita State	
2	..10	Hal Blevins	Arkansas A&M	
3	..15	Dick Van Arsdale	Indiana	
4	..24	Barry Clemens	Ohio Wesleyan	
1964				
1	..1	Jim Barnes	Texas Western	
2	..8	Willis Reed	Grambling	
2	..13	Howard Komives	Bowling Green	
3	..17	Brian Generalovich	Pittsburgh	
4	..26	Fred Crawford	St. Bonaventure	
1963				
1	..1	Art Heyman	Duke	
2	..9	Jerry Harkness	Loyola (IL)	
3	..18	Bill O'Connor	Canisius	
4	..27	Nate Cloud	Delaware	
5	..36	Joe McDermott	Belmont Abbey	
1962				
1	..2	Paul Hogue	Cincinnati	
2	..9	John Rudometkin	USC	
3	..18	Bobby Rascoe	Western Kentucky	
4	..27	Cliff Luyk	Florida	
5	..36	Bob Burgess	Marshall	

Rd	Pick	Player	1961	College
1	..2	Tom Stith	St. Bonaventure	
2	..10	Whitey Martin	St. Bonaventure	
3	..24	Tony Jackson	St. John's (NY)	
4	..33	George Blaney	Holy Cross	
5	..42	Bill Smith	St. Peter's	
1960				
1	..3	Darrall Imhoff	California	
2	..10	Dave Budd	Wake Forest	
2	..11	Kelly Coleman	Kentucky Wesleyan	
3	..19	Bob McNeill	St. Joseph's (PA)	
5	..35	Charles McNeil	Maryland	
1959				
1	..5	Johnny Green	Michigan State	
3	..22	Bob Anderegg	Michigan State	
4	..30	Johnny Cox	Michigan State	
5	..38	Herb Busch	Virginia	
6	..46	Bucky McDonald	Geo. Washington	
1958				
1	..3	Mike Farmer	San Francisco	
1	..4	Pete Brennan	North Carolina	
2	..12	Joe Quigg	North Carolina	
3	..19	John Lee	Yale	
4	..25	John Cox	Kentucky	
1957				
1	..5	Brendan McCann	St. Bonaventure	
2	..13	Larry Friend	California	
3	..21	Gary Clark	Syracuse	
4	..29	Rayford Wells	Lenoir Rhyne	
5	..37	Lee Marshall	Washington & Lee	
1956				
1	..4	Ronnie Shavlik	North Carolina State	
2	..11	Gary Bergen	Utah	
3	..21	Jerry Harper	Alabama	
4	..29	Ronnie Mayer	Duke	
5	..37	Joe Sexton	Purdue	
1955				
1	..5	Ken Sears	Santa Clara	
2	..13	Jerry Mullen	San Francisco	
3	..21	Guy Sparrow	Detroit	
4	..29	Ed Cole	Creighton	
5	..37	Denver Brackeen	Mississippi	
Rd Pick Player 1954 College				
1	..8	Jack Turner	Western Kentucky	
2	..17	Richie Guerin	Iona	
3	..26	Don Anielak	SW Missouri	
4	..35	Don Lange	Navy	</

Numerical Roster

Fifty-one different jersey numbers have been worn by 469 players in the franchise's 71-year history. Thirty-six players have worn more than one number, represented by a superscript. Years listed are the seasons the player wore that number.

No. 0

Larry Hughes.....2009-10
Chris Smith.....2013-14
Earl Clark.....2013-14
Shane Larkin.....2014-15

No. 1

Ken Bannister.....1984-86
Billy Donovan.....1987-88
Maurice Cheeks.....1989-91
Chris Childs.....1996-01
Anfernee Hardaway.....2003-06
Steve Francis.....2006-07
Chris Duhon.....2008-10
Amar'e Stoudemire.....2010-15
Alexey Shved.....2014-15
Kevin Seraphin.....2015-16

No. 2

Rory Sparrow.....1982-88
Greg Anthony⁶⁰.....1991-92
Monty Williams.....1994-96
Larry Johnson.....1996-01
Keith Van Horn.....2003-04
Jamison Brewer.....2004-05
Maurice Taylor.....2004-06
Fred Jones.....2007-08
Tim Thomas⁵.....2008-09
Nate Robinson⁴.....2009-10
Raymond Felton.....2010-11
Derrick Brown.....2010-11
Landry Fields².....2011-12
Raymond Felton.....2012-14
Langston Galloway.....2014-16
Maurice Ndur.....2016-17

No. 3

Bob Cluggish.....1946-47
Irv Rothenberg.....1948-49
Dick Bunt.....1952-53
Buddy Ackerman.....1953-54
Bob Knight.....1954-55
Brendan McCann.....1957-60
Phil Rollins.....1960-61
Al Butler.....1961-64
Dave Deutch.....1966-67
Ken Green.....1985-86
Rick Carlisle.....1987-89
John Starks.....1990-98
Dennis Scott.....1998-99
Stephon Marbury.....2003-09
Tracy McGrady.....2009-10
Shawne Williams.....2010-11
Kenyon Martin.....2012-14
Jose Calderon.....2014-16
Brandon Jennings.....2016-17

No. 4

Frido Frey.....1946-47
Nat Milotik.....1946-47
Carl Braun.....1947-50
1952-61
Art Heyman.....1963-65
Dick Van Arsdale⁵.....1965-66
Fred Crawford.....1966-68
Darrell Walker.....1983-86
Johnny Newman.....1987-90
Carlton McKinney.....1991-92
Anthony Bonner.....1993-95
Scott Brooks.....1996-97
Ben Davis.....1997-99
DeMarco Johnson.....1999-00
Howard Easley.....2001-04
DerMarr Johnson.....2004
Nate Robinson².....2005-09
J.R. Giddens.....2009-10
Anthony Randolph.....2010-11
Chauncey Billups.....2010-11
James White.....2012-13

Jeremy Tyler.....2013-14
Quincy Acy.....2014-15
Arron Afflalo.....2015-16
Brandon Jennings.....2016-17

No. 5

Ralph Kaplowitz.....1946-47
Frank Mangiapane.....1946-47
Paul Noel.....1947-50
Max Zaslofsky¹⁰.....1950-51
Jerry Fleishman.....1952-53
Bert Cook.....1954-55
Bob Santini.....1955-56
Guy Sparrow.....1957-58
Jack George.....1958-61
Doug Kistler.....1961-62
Gene Conley.....1962-64
Dick Van Arsdale⁴.....1966-68
Don May.....1968-70
Mike Price.....1970-72
Jim McMillian.....1976-78
Tim Thomas².....2003-05
Jalen Rose.....2005-06
Randolph Morris.....2007-08
Joe Crawford.....2008-09
Bill Walker.....2009-11
Jason Kidd.....2012-13
Tim Hardaway Jr.....2013-15
Courtney Lee.....2016-17

No. 6

Ossie Schectman.....1946-47
Sid Tannenbaum.....1947-49
Connie Simmons¹⁸.....1949-50
Ray Ellefson.....1950-51
George Kaftan¹⁷.....1951-52
Ralph Polson.....1952-53
Gene Shue²¹.....1954-55
Walter Dukes.....1955-56
Willie Naulls.....1956-63
Tom Gola.....1962-66
Mike Riordan.....1968-72
Tom Riker.....1972-75
Tom Barker.....1978-79
Trent Tucker.....1982-91
Charles Smith⁴⁴.....1995-96
Matt Fish.....1995-96
Mirsad Turkcan.....1998-00
Qyntel Woods.....2005-06
Landry Fields².....2010-12
Tyson Chandler.....2011-14
Travis Wear.....2014-15
Kristaps Porzingis.....2015-17

No. 7

Stan Stutz.....1946-48
Dick Shriver.....1948-49
Ruy Lumpert.....1948-53
Gene Shue²¹.....1955-56
Slater Martin.....1956-57
Larry Friend.....1957-58
Jerry Bird.....1958-59
Bob McNeill.....1960-61
Whitey Martin.....1961-62
Jack Foley.....1962-63
Emmette Bryant.....1964-68
Dean Meminger.....1971-74
Greg Jackson.....1974-75
Dean Meminger.....1976-77
Butch Carter.....1984-86
Gerald Henderson.....1986-88
Kennedy Walker³⁴.....1988-91
Kennard Winchester²⁰.....1991-92
Corey Gaines.....1993-94
Doug Christie²⁵.....1994-95
J.R. Reid.....1995-96
Chris Jent.....1996-97
Brooks Thompson.....1997-98
Lavor Postell.....2000-03

Channing Frye.....2005-07
Al Harrington.....2008-10
Carmelo Anthony.....2010-17

No. 8

Sonny Hertzberg.....1946-48
Mel McGaha.....1948-49
Nat Clifton¹⁹.....1951-57
Phil Jordan¹⁸.....1960-62
Mike Farmer.....1958-61
Tom Stith.....1962-63
Walt Bellamy.....1965-69
Dave DeBuschere²².....1968-69
Lonnie Shelton.....1976-78
Vince Taylor.....1982-83
Ronnie Cavenall.....1984-85
Brad Wright.....1986-87
Pete Myers.....1988-90
1997-98
Latrell Sprewell.....1998-03
Jermaine Jackson.....2004-05
Ime Udoka.....2005-06
Danilo Gallinari.....2008-11
J.R. Smith.....2011-15
Robin Lopez.....2015-16
Justin Holiday.....2016-17

No. 9

Leo Gottlieb.....1946-48
Ernie Vandeweghe¹⁸.....1949-54
Fred Christ.....1954-55
Bob Peterson.....1954-56
Richie Guerin.....1956-64
Bob Duffy.....1963-64
Dave Stallworth.....1965-67
George Kaftan¹⁷.....1951-52
1974-75
Butch Beard.....1975-79
Randy Smith.....1981-82
Tony Campbell.....1992-94
Rick Brunson¹¹.....1998-99
Matt Barnes.....2005-06
Chris Wilcox.....2008-09
Jonathan Bender.....2009-10
Jared Jeffries²⁰.....2010-12
Pablo Prigioni.....2012-15
Kyle O'Quinn.....2015-17

No. 10

Retired on Dec. 15, 1979
Bob Fitzgerald.....1946-47
Bob Mullens.....1946-47
Goebel Ritter.....1948-51
Max Zaslofsky².....1951-53
Jim Baechtold.....1953-57
Mel Hutchins.....1957-58
Dave Budd.....1960-65
Barry Clemens.....1965-66
Henry Akin.....1966-67
Walt Frazier.....1967-77

No. 11

Forest Weber.....1946-47
Dick Holub.....1947-48
Harry Gallatin.....1948-57
Johnny Green.....1959-66
Neil Johnson.....1966-68
Jesse Dark.....1974-75
Bob McAdoo.....1976-79
Stewart Granger.....1986-87
Sedric Toney.....1987-88
Tony White.....1987-88
Rod Strickland.....1988-90
Derek Harper.....1993-96
Rick Brunson⁹.....1999-01
Jamal Crawford.....2004-08
Marcus Landry.....2009-10
Andy Rautins.....2010-11
Ronnie Brewer.....2012-13

Samuel Dalembert.....2014-15
Ricky Ledo.....2014-15
CleAnthony Early¹⁷.....2015-16

No. 12

Retired on Mar. 10, 1990
John Murphy.....1946-47
Hank Rosenstein.....1946-47
Ray Kuka.....1947-49
Vince Boryla.....1949-54
Don Anielak.....1954-55
Paul Hoffman.....1954-55
Kenny Sears²⁰.....1955-61
Cleveland Buckner.....1961-63
Bill McGill.....1963-64
Dick Barnett.....1965-74

No. 13

Ray Williams.....1977-81
Ed Sherod.....1982-83
Ray Williams.....1983-84
Mark Jackson³¹.....1987-92
Anthony Bowie.....1997-98
Luc Longley.....2000-01
Nate Bowman.....2001-02
Nazr Mohammed.....2003-05
Malik Rose.....2005-06
Jerome James³.....2006-09
Sergio Rodriguez.....2009-10
Shelden Williams.....2010-11
Jerian Grant.....2015-16
Joakim Noah.....2016-17

No. 14

Tommy Byrnes.....1946-49
Gene James.....1948-51
Sherwin Raiken.....1952-53
Ed Smith.....1953-54
Herman Heddrick.....1954-55
Ron Shavlik¹⁶.....1956-57
Charlie Tyra.....1957-61
Ed Burton.....1961-62
Paul Hogue.....1962-64
Bob Boozer.....1963-65
Cazzie Russell³³.....1966-68
Dick Garrett.....1973-74
Luther Burden.....1976-78
Ron Behagen.....1978-79
Mike Newlin.....1981-82
Chris McNealy.....1985-88
Greg Grant.....1990-91
Anthony Mason.....1991-96
Chris Dudley.....1997-00
Cezary Trybanski.....2003-04
Bruno Sundov⁴¹.....2004-05
Ronny Turiaf.....2010-11
Chris Copeland.....2012-13
Jason Smith.....2014-15
Willly Hernangomez.....2016-17

No. 15

Retired on Mar. 1, 1986 for Monroe & Mar. 14, 1992 for McGuire
Aud Brindley.....1946-47
Dick Murphy.....1946-47
Wat Misaka.....1947-48
Dick McGuire.....1949-57
Frank Selvy.....1958-59
Cal Ramsey.....1959-60
William Bell.....1959-61
George Blandy.....1961-62
Johnny Egan²¹.....1963-66
Earl Monroe²¹.....1971-80
(# retired on Mar. 1, 1986 for Monroe & Mar. 14, 1992 for McGuire)

No. 16

Gene Shue^{6,7}.....1954-63
Jerry Harkness.....1963-64

No. 17

Bill Van Breda Kolff.....1946-50
George Kaftan¹⁷.....1950-51
Dick Surhoff.....1952-53
Fred Schaus.....1953-54
Chuck Grigsby.....1954-55
Dick Atcha.....1955-56
Ron Sobieszczyk.....1956-60
Dick Garmaker¹⁶.....1960-61
Sam Stith.....1961-62
Nate Bowman.....1967-70
Henry Bibby.....1972-75
Jeremy Lin.....2011-12
CleAnthony Early¹⁷.....2014-15
Lou Amundson¹⁷.....2015-16

No. 18

Joe Colone.....1948-49
Connie Simmons⁸.....1950-54
Ernie Vandeweghe⁹.....1955-56
Gary Bergen.....1956-57
Phil Jordan⁸.....1956-58
Art Spoelstra.....1957-58
Bob Andregg.....1959-60
Dick Garmaker¹⁷.....1959-60
Darrall Imhoff.....1960-62
John Rudometkin.....1962-65
Wayne Molis.....1966-67
Phil Jackson.....1967-78
Ernie Grunfeld.....1982-86
Ray Tolbert.....1987-88
Mouhamed Sene.....2008-09
Roger Mason Jr.....2010-11
Beno Udrih.....2013-14
Sasha Vujacic.....2015-17

No. 19

Retired on Oct. 21, 1976
Lee Knorek.....1946-49
Ed Bartels.....1949-50
Art Clifton⁸.....1950-51
Herb Scherer.....1951-52
Joe Smyth.....1953-54
Ray Felix.....1954-60
Jim Palmer.....1959-61
Donnis Butcher.....1961-64
Willis Reed.....1964-74

No. 20

Kenny Sears¹².....1962-63
Bill Hockett.....1968-70
Eugene Short.....1975-76
Michael Ray
Richardson.....1978-82
James Bailey.....1984-86
Carey Scurry.....1987-88
Kennard Winchester¹.....1991-92
Rolando Blackman.....1992-94
Ronnie Grandison³⁵.....1995-96
Allan Houston.....1996-05
Jared Jeffries⁹.....2006-10
Mike Bibby.....2011-12

No. 21

Gene Shue^{6,7}.....1954-63
Jerry Harkness.....1963-64

Barry Kramer.....1964-65
Earl Monroe^{15,33}.....1972-73
Campy Russell.....1980-82
Tony Lavelli.....1950-51
Al McGuire.....1951-54
Jack Turner.....1954-55
Ron Shavlik¹⁴.....1957-58
Pete Brennan.....1958-59
Bill Smith.....1961-62
Howard Kivmes.....1964-69
John Warren.....1969-70
Charlie Paulk.....1971-72
Allie McGuire.....1973-74
Ken Mayfield.....1975-76
Bo Kimble.....1992-93
Steve Novak.....2011-13

No. 22

Retired on Mar. 24, 1981
Bob Nordmann.....1962-64
Jim Barnes.....1964-66
Dave DeBusschere⁴.....1968-74
Spencer Haywood⁴².....1975-76

No. 23

Tom Hoover.....1963-65
Jim Caldwell.....1967-68
Luther Rackley²³.....1971-73
Geoff Huston.....1979-80
Maurice Lucas.....1981-82
Leonard Robinson²¹.....1982-83
Bob Thornton.....1985-88
Brian Quinnett.....1989-92
Gary Grant.....1995-96
Marcus Camby.....1998-02
Quentin Richardson⁶⁵.....2005-09
Toney Douglas.....2009-12
Marcus Camby.....2012-13
Toure' Murry.....2013-14
Derrick Williams.....2015-16

No. 24

Retired on Feb. 18, 1984
Len Chappell.....1963-66
Bill Bradley.....1967-77

No. 25

Mit Williams.....1970-71
Jim Barnett.....1974-77
Bill Cartwright.....1979-88
Glenn Rivers.....1992-95
Eric Strickland.....2000-01
Larry Robinson.....2001-02
Moochie Norris.....2003-05
Mardy Collins.....2006-08
Cheikh Samb.....2008-09
Timofey Mozgov.....2010-11
Anthony Carter.....2010-11
Derrick Rose.....2016-17

No. 26

Eddie Mast.....1970-72
Mike Davis.....1982-83
William Martin.....1986-87
McKinley Singleton.....1986-87
David Wingate.....1998-00
Kelvin Cato.....2006-07
Shannon Brown.....2013-14

No. 27 - None

No. 28

Andrew Lang.....1999-00

No. 29 - None

No. 30

Greg Bunch.....1978-79
Alex Bradley.....1981-82
Bernard King.....1982-87
Frank Williams.....2002-04
Earl Barron⁴².....2009-10

No. 31

Mel Davis.....1973-77
DeWayne scales.....1980-82
Mark Jackson¹³.....2000-01
Jerome Williams.....2004-05
Jerome James.....2005-06
Malik Rose¹³.....2006-09
Darko Milicic.....2009-10
Ron Baker.....2016-17

No. 32

Jerry Lucas.....1971-74
Jerrod Mustaf.....1990-91
Xavier McDaniel.....1991-92
Herb Williams.....1992-99
Othella Harrington.....2000-04
Antonio Davis.....2005-06
Ronaldo Balkman.....2006-08
2010-12
Jimmer Fredette.....2015-16

No. 33

Retired on Feb. 28, 2003
Cazzie Russell¹⁴.....1968-71
Earl Monroe^{15,21}.....1971-72
Sly Williams.....1979-83
Patrick Ewing.....1985-00

No. 34

Greg Fillmore.....1970-72
Mike Glenn.....1978-81
Eddie Lee Wilkins⁴⁵.....1984-85
Kenny Walker¹⁷.....1986-88
Charles Oakley.....1988-98
Antonio McDyess.....2003-04
Eddy Curry.....2005-11

No. 35

Dennis Layton.....1976-77
Jim Clemons.....1977-80
Reggie Carter.....1980-82
Fred Cofield.....1985-86
James Donaldson.....1991-92
Gerald Paddio.....1993-94
Ronnie Grandison²⁰.....1994-95
Doug Christie⁷.....1995-96
Terry Cummings.....1997-98
Clarence Weatherspoon.....2001-04
2008-09

No. 36

Demetris Nichols.....2008-09

No. 37 - None

No. 38 - None

No. 39 - None

No. 40

John Gianelli.....1972-77
Marvin Webster.....1978-86
Stuart Gray.....1989-91
Tim McCormick⁴⁴.....1991-94
Greg Kite.....1994-95
Willie Anderson.....1995-96
Walter McCarty.....1996-97
Kurt Thomas.....2012-13
Marshall Plumlee.....2016-17

No. 41

Neal Walk.....1974-77
Rudy Macklin.....1983-84
Patrick Eddie.....1991-92
Eddie House.....2009-10
Dan Gadzuric.....2011-12

No. 42

Eddie Miles.....1971-72
Spencer Haywood⁴².....1975-79
Larry Demic.....1979-82
Scott Hastings.....1982-83
Pat Cummings.....1984-88
Eric Anderson.....1992-94
Chris Mills.....1997-98
Vin Baker.....2003-05
David Lee.....2005-10
Earl Barron³⁰.....2012-13
Lance Thomas.....2014-17

No. 43

Luther Rackley²³.....1971-72
Harthorne Wingo.....1972-76
Tohy Knight.....1977-82
Chris Mills.....1997-98
Jordan Hill.....2009-10
Thanasis Antetokounmpo.....2015-16

No. 44

Larry Fogle.....1975-76
Glen Gondrezick.....1977-79
Mike Woodson.....1980-81
Paul Westphal.....1981-83
Len Elmore.....1983-84
Jawann Oldham.....1986-87
Sidney Green.....1987-89
Tim McCormick⁴⁰.....1991-92
Hubert Davis.....1992-96
John Wallace.....1996-00
Travis Knight.....2000-03
Courtney Sims.....2008-09
Jerome Jordan.....2011-12

No. 45

Hollis Copeland.....1979-82
Eric Fernsten.....1983-84
Eddie Lee Wilkins³⁴.....1986-87
1988-91
Jackie Butler.....2004-06
Cole Aldrich.....2013-15

No. 46

Dennis Bell.....1973-76

No. 47 - None

No. 48 - None

No. 49

Shandon Anderson.....2001-05

No. 50

Joe C. Meriweather.....1978-80
Greg Anthony².....1992-95
Felton Spencer.....2000-02
Michael Sweetney.....2003-05
Zach Randolph.....2007-08
Eddie House.....2009-10
Dan Gadzuric.....2011-12

No. 51

Michael Doleac.....2002-04
Metta World Peace.....2013-14

No. 52

Tom McMillen.....1976-77
John Rudd.....1978-79
Buck Williams.....1996-98

No. 53 - None

No. 54

Howard Porter.....1974-75
Greg Butler.....1988-90
Charles Smith⁶.....1992-95
Brad Lohaus.....1995-96
Lee Nailon.....2002-03
Solomon Jones.....2012-13

No. 55

Louis Orr.....1982-88
Kiki Vandeweghe.....1988-92
Dikembe Mutombo.....2003-04
Josh Harrellson.....2011-12
Quentin Richardson³³.....2012-13

No. 77

Andrea Bargnani.....2013-15

No. 85

Baron Davis.....2011-12

Award Winners

History

History

NBA Most Valuable Player

(Maurice Podoloff Trophy)

1969-70 Willis Reed

NBA Rookie of the Year

(Eddie Gottlieb Trophy)

1964-65 Willis Reed
 1985-86 Patrick Ewing
 1987-88 Mark Jackson

NBA Sixth Man of the Year

1994-95 Anthony Mason
 1996-97 John Starks
 2012-13 J.R. Smith

NBA Finals MVP

1970 Willis Reed
 1973 Willis Reed

NBA All-Star MVP

1970 Willis Reed
 1975 Walt Frazier

NBA Coach of the Year (Red Auerbach Trophy)

1969-70 Red Holzman
 1992-93 Pat Riley

J. Walter Kennedy Citizenship Award

1980-81 Mike Glenn
 1985-86 Rory Sparrow

NBA Sportsmanship Award

2012-13 Jason Kidd

NBA Sportsmanship Award Atlantic Divisional Winner

1996-97 Buck Williams
 1997-98 Allan Houston
 2002-03 Allan Houston
 2011-12 Jeremy Lin

NBA Player of the Month

Bernard King Feb. 1984
 Patrick Ewing Apr. 1989
 Patrick Ewing Nov. 1989
 Patrick Ewing Mar. 1993
 Patrick Ewing Jan. 1994
 Patrick Ewing Jan. 1995
 Carmelo Anthony (East) Apr. 2012
 Carmelo Anthony (East) Apr. 2013
 Carmelo Anthony (East) Jan. 2014

NBA Coach of the Month

Pat Riley Mar. 1994
 Stu Jackson Dec. 1989
 Hubie Brown Feb. 1983
 Mike Woodson Apr. 2013

NBA Rookie of the Month

Patrick Ewing Nov. 1985
 Patrick Ewing Jan. 1986
 Mark Jackson Nov. 1987
 Mark Jackson Dec. 1987
 Mark Jackson Feb. 1988
 Channing Frye (East) Nov. 2005
 Landry Fields (East) Nov. 2010
 Landry Fields (East) Dec. 2010
 Chris Copeland (East) Apr. 2013
 Kristaps Porzingis (East) Nov. 2015
 Kristaps Porzingis (East) Dec. 2015
 Kristaps Porzingis (East) Jan. 2016
 Wily Hamangomez (East) Apr. 2017

NBA Community Assist Award

Charlie Ward Dec. 2000
 Allan Houston Apr. 2003
 Kurt Thomas Jun. 2004
 Stephon Marbury Aug. 2004
 Jerome Williams May 2005
 Jamal Crawford Oct. 2007
 Carmelo Anthony Nov. 2015

NBA Player of the Week

Player	Week Ending	Player	Week Ending
Bernard King	Feb. 6, 1984	Dikembe Mutombo (East)	Nov. 30, 2003
Bernard King	Nov. 26, 1984	Stephon Marbury (East)	Jan. 18, 2004
Patrick Ewing	Nov. 18, 1985	Stephon Marbury (East)	Jan. 2, 2005
Patrick Ewing	Dec. 29, 1986	Jamal Crawford (East)	Apr. 9, 2006
Patrick Ewing	Nov. 28, 1988	Al Harrington (East)	Dec. 14, 2008
Patrick Ewing	Feb. 27, 1989	David Lee (East)	Feb. 1, 2009
Patrick Ewing	Dec. 4, 1989	Amar'e Stoudemire (East)	Nov. 21, 2010
Gerald Wilkins	Mar. 4, 1991	Amar'e Stoudemire (East)	Dec. 5, 2010
Patrick Ewing	Jan. 6, 1992	Carmelo Anthony (East)	Apr. 3, 2011
Mark Jackson	Mar. 30, 1992	Carmelo Anthony (East)	Apr. 10, 2011
Patrick Ewing	Mar. 21, 1993	Jeremy Lin (East)	Feb. 12, 2012
Patrick Ewing	Jan. 24, 1993	Carmelo Anthony (East)	Dec. 2, 2012
Patrick Ewing	Dec. 20, 1992	Carmelo Anthony (East)	Jan. 6, 2013
Patrick Ewing	Jan. 16, 1994	J.R. Smith (East)	Mar. 31, 2013
Patrick Ewing	Jan. 22, 1995	Carmelo Anthony (East)	Apr. 7, 2013
Patrick Ewing	Mar. 9, 1997	Carmelo Anthony (East)	Apr. 14, 2013
Kurt Thomas (East)	Mar. 10, 2002	Carmelo Anthony (East)	Jan. 13, 2014
Allan Houston (East)	Feb. 16, 2003	Carmelo Anthony (East)	Mar. 10, 2014

Madison Square Garden Walk of Fame (Established 1992)

Bill Bradley 1992	Marv Albert 1996
Willis Reed 1992	Dave DeBusschere 1997
Red Holzman 1992	Earl Monroe 1998
Joe Lapchick 1992	Dick McGuire 2003
Walt Frazier 1996	Bob Wolff 2003
Patrick Ewing 1996	Harry Gallatin 2015

Madison Square Garden Hall of Fame (Established 1968)

Bill Bradley	Dave DeBusschere	Walt Frazier
Tom Gola	Richie Guerin	Red Holzman
Ned Irish	Joe Lapchick	Jerry Lucas
Dick McGuire	Willis Reed	

NBA at 50 Celebration

Fifty Greatest Players in NBA History (announced on Oct. 29, 1996)

Dave DeBusschere	Jerry Lucas
Patrick Ewing	Earl Monroe
Walt Frazier	Willis Reed

Ten Greatest Coaches in NBA History

Red Holzman
Don Nelson
Pat Riley
Lenny Wilkens

Ten Greatest Teams in NBA History

1969-70 World Champion
New York Knickerbockers

New York City Basketball Hall of Fame "The City Game"

Dick McGuire 1990	Marv Albert 1996	Rod Strickland 2008
Red Holzman 1991	Jerry Fleishman 1996	John Andariese 2009
Fuzzy Levane 1991	Mel Davis 1998	Spencer Ross 2009
Lenny Wilkens 1991	Ray Lumppp 1998	Anthony Mason 2010
Marty Glickman 1992	Dean Meminger 1998	George Kalinsky 2010
Richie Guerin 1992	Frank Layden 1998	Donnie Walsh 2011
Sonny Hertzberg 1992	Sidney Green 1999	John Warren 2011
Joe Lapchick 1992	Tom Stith 1999	Mike Saunders 2011
Willis Reed 1992	Rolando Blackman 2000	Ray Felix 2012
Sid Tanenbaum 1993	John F.X. Condon 2000	Connie Simmons 2012
Max Zaslofsky 1993	Ralph Kaplowitz 2000	1972-73 NBA Championship Team 2013
Ernie Grunfeld 1994	Len Elmore 2001	Mike Riordan 2014
Bernard King 1994	Mark Jackson 2006	Geoff Huston 2015
Al McGuire 1994	Rick Pitino 2006	Sam Stith 2016
Cal Ramsey 1994	Al Bianchi 2007	Ron Behagen 2017
Ossie Schectman 1994	Hank Rosenstein 2007	Lamar Odom 2017
1969-70 NBA Championship Team 1995	Bob Wolff 2007	

All-NBA Team Selection

1947-48	Carl Braun	Second Team	1971-72	Walt Frazier	First Team
1950-51	Dick McGuire	Second Team	1972-73	Walt Frazier	Second Team
1953-54	Harry Gallatin	First Team	1973-74	Walt Frazier	First Team
	Carl Braun	First Team	1974-75	Walt Frazier	First Team
1954-55	Harry Gallatin	Second Team	1983-84	Bernard King	First Team
1958-59	Richie Guerin	Second Team	1984-85	Bernard King	First Team
1959-60	Richie Guerin	Second Team	1987-88	Patrick Ewing	Second Team
1961-62	Richie Guerin	Second Team	1988-89	Patrick Ewing	Second Team
1966-67	Willis Reed	Second Team	1989-90	Patrick Ewing	First Team
1967-68	Willis Reed	Second Team	1990-91	Patrick Ewing	Second Team
1968-69	Willis Reed	Second Team	1991-92	Patrick Ewing	Second Team
	Dave DeBusschere	Second Team	1992-93	Patrick Ewing	Second Team
1969-70	Willis Reed	First Team	1996-97	Patrick Ewing	Second Team
	Walt Frazier	First Team	2010-11	Amar'e Stoudemire	Second Team
1970-71	Willis Reed	Second Team	2011-12	Carmelo Anthony	Third Team
	Walt Frazier	Second Team	2011-12	Tyson Chandler	Third Team
			2012-13	Carmelo Anthony	Second Team

NBA All-Rookie Teams

1963-64	Art Heyman	1988-89	Rod Strickland (2nd)
1964-65	Willis Reed, Jim Barnes, Howard Komives	2005-06	Channing Frye (1st)
1965-66	Dick Van Arsdale	2010-11	Landry Fields (1st)
1966-67	Cazzie Russell	2011-12	Iman Shumpert (1st)
1967-68	Walt Frazier, Phil Jackson	2013-14	Tim Hardaway Jr. (1st)
1979-80	Bill Cartwright	2014-15	Langston Galloway (2nd)
1983-84	Darrell Walker	2015-16	Kristaps Porzingis (1st)
1985-86	Patrick Ewing	2016-17	Wily Hamangomez (1st)
1987-88	Mark Jackson		

NBA All-Defensive Teams

1968-69	Dave DeBusschere	First Team	1973-74	Dave DeBusschere	First Team
	Walt Frazier	First Team		Walt Frazier	First Team
1969-70	Dave DeBusschere	First Team	1974-75	Dave DeBusschere	First Team
	Walt Frazier	First Team	1979-80	Michael Ray Richardson	First Team
	Willis Reed	First Team	1980-81	Michael Ray Richardson	First Team
1970-71	Dave DeBusschere	First Team	1987-88	Patrick Ewing	Second Team
	Walt Frazier	First Team	1988-89	Patrick Ewing	Second Team
1971-72	Dave DeBusschere	First Team	1991-92	Patrick Ewing	Second Team
	Walt Frazier	First Team	1992-93	John Starks	Second Team
1972-73	Dave DeBusschere	First Team	1993-94	Charles Oakley	First Team
	Walt Frazier	First Team	1997-98	Charles Oakley	Second Team
			2011-12	Tyson Chandler	Second Team
			2012-13	Tyson Chandler	First Team

Legends Night

Shortly after the hiring of New York native Donnie Walsh as team president, he created "Legends Night" – special evenings commemorating the history of the franchise, including "Players of the Decades," special anniversaries and recognizing those that paved the way for today's players.

2009



Players of the Decades I

1940's: Carl Braun; 1950's: Richie Guerin; 1960's: Willis Reed; 1970's: Walt Frazier; 1980's: Bernard King; 1990's: Patrick Ewing

2010



1969-70 World Championship Team

2011



Players of the Decades II

1950's: Harry Gallatin; 1960's: Dick Barnett; 1970's: Earl Monroe; 1980's: Mark Jackson; 1990's: John Starks; 2000's: Allan Houston

2012



Pioneer Night

Nat Clifton, Joe Lapchick, Wat Misaka, John Rucker

2013



1972-73 World Championship Team

2016



2016 70th Anniversary Opening Night: Dick Barnett, Carl Braun, Dave DeBusschere, Walt Frazier, Red Holzman, Allan Houston, Larry Johnson, Bernard King, Dick McGuire, Earl Monroe, Cal Ramsey, Willis Reed, John Starks, Kurt Thomas

2017



2016 Bomb Squad Reunion:

Mark Jackson, Johnny Newman, Rod Strickland, Trent Tucker, Gerald Wilkins

2017



2016 Celebration of 1984 NBA Playoffs: Hubie Brown, Bill Cartwright, Bernard King, Rory Sparrow, Darrell Walker

2017



2016 Celebration of the 1999 Eastern Conference Champions: Marcus Camby, Allan Houston, Larry Johnson, Latrell Sprewell, Kurt Thomas, Jeff Van Gundy, Charlie Ward, Herb Williams

Dick McGuire N.Y. Knickerbocker Legacy Award

In 2009, the New York Knicks created a special annual honor to be given to the individual who exudes the qualities of what it means to be a Knickerbocker: Pride, Tradition & Class. No one in the franchise's history exemplified this more than Dick McGuire, a man associated with the Knicks for over 53 years. At the first ceremony on Mar. 23, 2009, it was formally announced at center court that the award would be forever known as the "Dick McGuire New York Knickerbocker Legacy Award."

2009



Dick McGuire

2010



Cal Ramsey

2011



Mike Saunders

2012



Herb Williams

2013



John Andariese

2014



Mike Martinez

2015



George Kalinsky

2016



Walt Frazier

2017



Mike Breen

All-Star Game Participants

Year	City	Player	Min	Reb	Ast	Pts	Year	City	Player	Min	Reb	Ast	Pts
1951	Boston	Vince Boryla	2	2	9		1974	Seattle	Walt Frazier*	28	2	5	12
		Harry Gallatin	5	2	5				Dave DeBusschere	24	3	3	16
		Dick McGuire	5	10	6		1975	Phoenix	Walt Frazier*	35	5	2	30
1952	Boston	Max Zaslofsky	25	4	2	11			Earl Monroe*	25	3	2	9
		Harry Gallatin	22	9	3	7	1976	Philadelphia	Walt Frazier*	19	2	3	8
		Dick McGuire	18	1	4	1	1977	Milwaukee	Bob McAdoo*	38	10	2	30
1953	Fort Wayne	Harry Gallatin	29	3	2	3			Earl Monroe	15	0	3	4
		Carl Braun	21	3	2	3	1978	Atlanta	Bob McAdoo	20	4	0	14
1954	New York	Carl Braun	29	4	2	9	1979	Detroit	None Selected				
		Harry Gallatin	28	18	3	5	1980	Washington	M. Richardson	13	1	2	6
		Dick McGuire	24	4	2	4			Bill Cartwright	14	3	1	8
1955	New York	Harry Gallatin	36	14	3	13	1981	Cleveland	M. Richardson	24	5	3	11
		Carl Braun	16	2	2	8	1982	New Jersey	M. Richardson	20	2	4	10
		Dick McGuire	25	3	6	3	1983	Los Angeles	None Selected				
1956	Rochester	Harry Gallatin	30	5	2	16	1984	Denver	Bernard King	22	3	4	18
		Dick McGuire	29	0	3	6	1985	Indiana	Bernard King	22	7	1	13
		Carl Braun	Did Not Play - Injured				1986	Dallas	Patrick Ewing	Did Not Play - Injured			
1957	Boston	Harry Gallatin	24	11	1	8	1987	Seattle	None Selected				
		Nat Clifton	23	11	3	8	1988	Chicago	Patrick Ewing	16	6	0	9
		Carl Braun	24	3	2	10	1989	Houston	Patrick Ewing	17	6	2	4
1958	St. Louis	Kenny Sears	14	1	0	12			Mark Jackson	16	2	4	9
		Willie Naulls	15	3	0	8	1990	Miami	Patrick Ewing*	27	10	1	12
		Richie Guerin	22	8	7	7	1991	Charlotte	Patrick Ewing*	30	10	0	18
1959	Detroit	Kenny Sears	26	8	1	15	1992	Orlando	Patrick Ewing*	17	4	0	10
		Richie Guerin	22	3	3	5	1993	Utah	Patrick Ewing	25	10	1	15
1960	Philadelphia	Willie Naulls	26	10	0	13	1994	Minnesota	Patrick Ewing	24	8	1	20
		Richie Guerin	22	4	4	12			Charles Oakley	11	3	3	2
1961	Syracuse	Willie Naulls	16	6	2	8			John Starks	20	3	3	9
		Richie Guerin*	15	0	2	14	1995	Phoenix	Patrick Ewing	22	3	1	10
1962	St. Louis	Richie Guerin	27	3	1	23	1996	San Antonio	Patrick Ewing	12	3	1	8
		Johnny Green	21	2	0	7	1997	Cleveland	Patrick Ewing*	Did Not Play - Injured			
		Willie Naulls	21	7	0	11	1998	New York	None Selected				
1963	Los Angeles	Johnny Green	27	5	0	13	1999	No Game					
		Tom Gola	18	2	1	2	2000	Oakland	Allan Houston	18	0	2	11
		Richie Guerin	14	1	1	5	2001	Washington	Allan Houston	15	3	3	5
1964	Boston	Len Chappell	12	1	2	4			Latrell Sprewell	15	1	4	7
		Tom Gola	7	0	1	1	2002	Philadelphia	None Selected				
1965	St. Louis	Johnny Green	17	0	0	8	2003	Atlanta	None Selected				
		Willis Reed	25	5	1	7	2004	Los Angeles	None Selected				
1966	Cincinnati	Willis Reed	23	8	1	16	2005	Denver	None Selected				
1967	San Fran.	Willis Reed*	17	9	1	4	2006	Houston	None Selected				
1968	New York	Willis Reed*	25	8	1	16	2007	Las Vegas	None Selected				
		Dick Barnett	22	1	0	15	2008	New Orleans	None Selected				
1969	Baltimore	Willis Reed	14	4	2	10	2009	Phoenix	None Selected				
1970	Philadelphia	Willis Reed*	30	11	0	21	2010	Dallas	David Lee	12	2	1	4
		Walt Frazier*	24	3	4	7	2011	Los Angeles	Amar'e Stoudemire*	28	6	2	29
		Dave DeBusschere	14	7	2	10	2012	Orlando	Carmelo Anthony*	30	9	0	19
1971	San Diego	Willis Reed*	27	13	1	14	2013	Houston	Carmelo Anthony*	31	12	3	2
		Walt Frazier*	26	6	5	6			Tyson Chandler	17	8	0	7
		Dave DeBusschere	19	7	3	8	2014	New Orleans	Carmelo Anthony*	33	5	2	30
1972	Los Angeles	Walt Frazier*	25	3	5	15	2015	New York	Carmelo Anthony*	30	7	0	14
		Dave DeBusschere	26	11	0	8	2016	Toronto	Carmelo Anthony*	23	6	0	13
1973	Chicago	Walt Frazier*	26	6	2	10	2017	New Orleans	Carmelo Anthony	19	3	0	10
		Dave DeBusschere*	25	7	2	9							
		Bill Bradley	12	1	0	4							

* Denotes named starter in NBA All-Star Game

All-Star Game Head Coaches

1951.....Boston	Joe Lapchick	1971.....San Diego	Red Holzman
1953.....Fort Wayne	Joe Lapchick	1993.....Utah	Pat Riley
1954.....New York	Joe Lapchick	2000.....Oakland	Jeff Van Gundy
1970.....Philadelphia	Red Holzman		

All-Star Games at Madison Square Garden

Date	Building	Winner	Score	MVP	Attendance
Jan. 21, 1954	Garden III-49th Street	East	98-93	Bob Cousy, Boston	16,487
Jan. 18, 1955	Garden III-49th Street	East	100-91	Bill Sharman, Boston	15,564
Jan. 23, 1968	Garden III-49th Street	East	144-124	Hal Greer, Philadelphia	18,422
Feb. 8, 1998	Garden IV-33rd Street	East	135-114	Michael Jordan, Chicago	18,323
Feb. 15, 2015	Garden IV-33rd Street	West	163-158	Russell Westbrook, Oklahoma City	17,198

All-Star Weekend Participants

Rising Stars Challenge			
Year	City	Player	Finish
1997	Cleveland	John Wallace	15 min, 3 reb, 5 pts
2006	Houston	Channing Frye	19 min, 6 reb, 9 pts
2006	Houston	Nate Robinson	22 min, 1 ast, 13 pts
2007	Las Vegas	David Lee*	24 min, 11 reb, 30 pts
2009	Phoenix	Wilson Chandler	21 min, 7 reb, 6 pts
2010	Dallas	Danilo Gallinari	13 min, 1 reb, 5 pts
2011	Los Angeles	Landry Fields	26 min, 6 reb, 15 pts
2012	Orlando	Landry Fields	19 min, 4 reb, 16 pts
2012	Orlando	Jeremy Lin	9 min, 1 ast, 2 pts
2014	New Orleans	Tim Hardaway Jr.	24 min, 2 ast, 36 pts
2016	Toronto	Kristaps Porzingis	28 min, 5 reb, 30 pts
2017	New Orleans	Willy Hernangomez	15 min, 6 reb, 2 pts
2017	New Orleans	Kristaps Porzingis	33 min, 10 reb, 24 pts

*Most Valuable Player

3-Point Shootout

Year	City	Player	Finish
1986	Dallas	Trent Tucker	fourth
1988	Chicago	Trent Tucker	seventh
1996	San Antonio	Hubert Davis	tied sixth
1998	New York	Charlie Ward	fourth
2001	Washington	Allan Houston	seventh
2006	Houston	Quentin Richardson	fifth
2010	Dallas	Danilo Gallinari	fourth (tied)
2013	Houston	Steve Novak	fourth (tied)

Rising Stars Slam Dunk

Year	City	Player	Finish
1986	Dallas	Gerald Wilkins	fourth
1987	Seattle	Gerald Wilkins	tied seventh
1989	Houston	Kenny Walker	first
1990	Miami	Kenny Walker	third
1992	Orlando	John Starks	fourth
1996	San Antonio	Doug Christie	fifth
2006	Houston	Nate Robinson	first
2007	Las Vegas	Nate Robinson	second
2009	Phoenix	Nate Robinson	first
2010	Dallas	Nate Robinson	first
2013	Houston	James White	sixth

Shooting Stars Competition

Year	City	Players	Finish
2012	Orlando	Allan Houston, Landry Fields, Cappie Pondexter	first
2014	New Orleans	Tim Hardaway Sr., Tim Hardaway Jr., Elena Delle Donne	fourth

All-Star 2Ball

Year	City	Player	Finish
1998	New York	Allan Houston & Rebecca Lobo	sixth
2000	Oakland	Allan Houston & Becky Hammon	fourth

Skills Challenge

Year	City	Player	Finish
2004	Los Angeles	Stephon Marbury	fourth
2017	New Orleans	Kristaps Porzingis	first

United States Olympic Team Participants

Year	City	Medal	Player
1948	London	Gold	Vince Boryla, Ray Lumpp
1960	Rome	Gold	Walt Bellamy, Bob Boozer, Jerry Lucas, Darrall Imhoff
1964	Tokyo	Gold	Jim Barnes, Bill Bradley
1968	Mexico City	Gold	Spencer Haywood, Bill Hosket
1972	Munich	Silver	Tom McMillen
1976	Montreal	Gold	Ernie Grunfeld
1980	Moscow	Did Not Compete	Rolando Blackman, Buck Williams
1984	Los Angeles	Gold	Patrick Ewing
1988	Seoul	Bronze	Willie Anderson, J.R. Reid, Charles Smith
1992	Barcelona	Gold	Patrick Ewing
1996	Atlanta	Gold	Anfernee Hardaway
2000	Sydney	Gold	Vin Baker, Allan Houston, Jason Kidd, Antonio McDyess
2004	Athens	Bronze	Carmelo Anthony, Stephon Marbury, Amar'e Stoudemire
2008	Beijing	Gold	Carmelo Anthony, Jason Kidd
2012	London	Gold	Carmelo Anthony, Tyson Chandler
2016	Rio	Gold	Carmelo Anthony

Through the 2016-17 season, a total of 468 players have appeared in at least one regular season for the New York Knicks.

Ackerman, Donald (Buddy) • Guard • 6-0 • 185 • College: Long Island University • Born Sep. 4, 1930 in Rockaway Beach, NY • Died Jul. 9, 2011
Selected in second round of 1953 NBA Draft. Signed on Jul. 27, 1953 and Aug. 30, 1954. Waived on Oct. 23, 1954.

Regular Season

Season	G	GS	Min	FG	FGA	Pct.	3P	3PA	Pct.	FT	FTA	Pct.	Off	Def	Tot	Ast	PF	Dq	Stl	TO	Blk	Pts	Avg
1953-54	28	-	220	14	63	.222	-	-	-	15	28	.536	-	-	15	23	43	0	-	-	-	43	1.5

Playoffs

Season	G	GS	Min	FG	FGA	Pct.	3P	3PA	Pct.	FT	FTA	Pct.	Off	Def	Tot	Ast	PF	Dq	Stl	TO	Blk	Pts	Avg
1953-54	4	1	20	1	3	.333	-	-	-	0	0	---	-	-	4	1	7	0	-	-	-	2	0.5

Acy, Quincy • Forward • 6-7 • 240 • College: Baylor • Born Oct. 6, 1990 in Tyler, TX

Traded from Sacramento, with Travis Outlaw, for Wayne Ellington and Jeremy Tyler on Aug. 6, 2014. Became free agent following 2014-15 season. Also played for Toronto (2012-13), Sacramento (2012-13, 2015-16), Dallas (2016-17) and Brooklyn (2016-17).

Regular Season

Season	G	GS	Min	FG	FGA	Pct.	3P	3PA	Pct.	FT	FTA	Pct.	Off	Def	Tot	Ast	PF	Dq	Stl	TO	Blk	Pts	Avg
2014-15	68	22	1287	152	331	.459	18	60	.300	76	97	.784	79	222	301	68	147	1	27	60	22	398	5.9

Afflalo, Arron • Guard • 6-5 • 210 • College: California, Los Angeles • Born Oct. 15, 1985 in Los Angeles, CA

Signed as free agent on Jul. 9, 2015. Became free agent following 2015-16 season. Also played for Detroit (2007-08 – 2008-09), Denver (2009-10 – 2011-12, 2014-15), Orlando (2012-13 – 2013-14), Portland (2014-15) and Sacramento (2016-17).

Regular Season

Season	G	GS	Min	FG	FGA	Pct.	3P	3PA	Pct.	FT	FTA	Pct.	Off	Def	Tot	Ast	PF	Dq	Stl	TO	Blk	Pts	Avg
2015-16	71	57	2371	354	799	.443	91	238	.382	110	131	.840	23	243	266	144	142	1	25	82	10	909	12.8

Akin, Henry • Center • 6-10 • 235 • College: Morehead State • Born Jul. 31, 1944 in Detroit, MI

Selected in second round (11th pick overall) of 1966 NBA Draft. Selected by Seattle in 1967 Expansion Draft. Also played for Seattle (1967-68) and Kentucky of ABA (1968-69).

Regular Season

Season	G	GS	Min	FG	FGA	Pct.	3P	3PA	Pct.	FT	FTA	Pct.	Off	Def	Tot	Ast	PF	Dq	Stl	TO	Blk	Pts	Avg
1966-67	50	0	453	83	230	.361	-	-	-	26	37	.703	-	-	120	25	82	0	-	-	-	192	3.8

Playoffs

Season	G	GS	Min	FG	FGA	Pct.	3P	3PA	Pct.	FT	FTA	Pct.	Off	Def	Tot	Ast	PF	Dq	Stl	TO	Blk	Pts	Avg
1966-67	2	0	16	1	7	.143	-	-	-	1	2	.500	-	-	8	0	3	0	-	-	-	3	1.5

Aldrich, Cole • Center • 6-11 • 245 • College: Kansas • Born Oct. 31, 1988 in Burnsville, MN

Signed as free agent on Sep. 24, 2013. Re-signed on Jul. 11, 2014. Became free agent following 2014-15 season. Also played for Oklahoma City (2010-11 – 2011-12), Houston (2012-13), Sacramento (2012-13), L.A. Clippers (2015-16) and Minnesota (2016-17).

Regular Season

Season	G	GS	Min	FG	FGA	Pct.	3P	3PA	Pct.	FT	FTA	Pct.	Off	Def	Tot	Ast	PF	Dq	Stl	TO	Blk	Pts	Avg
2013-14	46	2	330	33	61	.541	0	0	---	26	30	.867	37	92	129	14	40	0	8	18	30	92	2.0
2014-15	61	16	976	144	301	.478	0	0	---	50	64	.781	101	237	338	75	122	1	37	59	65	338	5.5
Totals	107	18	1306	177	362	.489	0	0	---	76	94	.809	138	329	467	89	162	1	45	77	95	430	4.0

Amundson, Lou • Forward • 6-9 • 225 • College: Nevada-Las Vegas • Born Dec. 7, 1982 in Ventura, CA

Traded from Cleveland, with Alex Kirk and 2019 second-round draft choice, as part of three-team deal on Jan. 5, 2015; New York sent Iman Shumpert and J.R. Smith to Cleveland; Oklahoma City sent Lance Thomas to New York; Cleveland sent Dion Waiters to Oklahoma City; Oklahoma City sent future first-round draft choice to Cleveland. Re-signed on Jul. 29, 2015 and Sep. 19, 2016. Waived on Oct. 21, 2016. Also played for Utah (2006-07), Philadelphia (2006-07 – 2007-08), Phoenix (2008-09 – 2009-10), Golden State (2010-11), Indiana (2011-12), Minnesota (2012-13), Chicago (2012-13, 2013-14), New Orleans (2012-13 – 2013-14) and Cleveland (2014-15).

Regular Season

Season	G	GS	Min	FG	FGA	Pct.	3P	3PA	Pct.	FT	FTA	Pct.	Off	Def	Tot	Ast	PF	Dq	Stl	TO	Blk	Pts	Avg
2014-15	41	35	858	105	243	.432	0	1	.000	38	82	.463	89	159	248	65	115	1	21	57	52	248	6.0
2015-16	29	0	204	19	53	.358	0	0	---	14	27	.519	23	26	49	12	44	1	6	15	7	52	1.8
Totals	70	35	1062	124	296	.419	0	1	.000	52	109	.472	112	185	297	77	159	2	27	72	59	300	4.3

Anderegg, Robert (Bob) • Forward • 6-3 • 200 • College: Michigan State • Born Aug. 24, 1937 in Monroe, WI

Selected in third round (22nd pick overall) of 1959 NBA Draft. Waived on Jan. 11, 1960.

Regular Season

Season	G	GS	Min	FG	FGA	Pct.	3P	3PA	Pct.	FT	FTA	Pct.	Off	Def	Tot	Ast	PF	Dq	Stl	TO	Blk	Pts	Avg
1959-60	33	-	381	55	143	.385	-	-	-	23	42	.548	-	-	69	29	32	0	-	-	-	133	4.0

Anderson, Eric • Forward • 6-9 • 230 • College: Indiana • Born May 26, 1970 in Chicago, IL

Signed as free agent on Oct. 8, 1992. Became free agent following 1993-94 season.

Regular Season

Season	G	GS	Min	FG	FGA	Pct.	3P	3PA	Pct.	FT	FTA	Pct.	Off	Def	Tot	Ast	PF	Dq	Stl	TO	Blk	Pts	Avg
1992-93	16	0	44	5	18	.278	0	0	---	11	13	.846	6	8	14	3	14	0	3	5	1	21	1.3
1993-94	11	0	39	7	17	.412	2	2	1.000	5	14	.357	6	11	17	2	9	0	0	2	1	21	1.9
Totals	27	0	83	12	35	.343	2	2	1.000	16	27	.593	12	19	31	5	23	0	3	7	2	42	1.6

Playoffs

Season	G	GS	Min	FG	FGA	Pct.	3P	3PA	Pct.	FT	FTA	Pct.	Off	Def	Tot	Ast	PF	Dq	Stl	TO	Blk	Pts	Avg
1992-93	2	0	6	1	2	.500	0	0	---	0	0	---	0	1	1	0	2	0	0	1	0	2	1.0

Anderson, Shandon • Forward • 6-6 • 210 • College: Georgia • Born Dec. 31, 1973 in Atlanta, GA

Signed and traded from Houston in three-team deal on Aug. 10, 2001; New York sent Glen Rice to Houston and Tyrone Bogues to Dallas; Dallas sent Howard Easley to New York and draft rights to Kyle Hill to Houston. Waived on Nov. 10, 2005. Also played for Utah (1996-97 - 1998-99), Houston (1999-2000 - 2000-01) and Miami (2004-05 - 2005-06).

Regular Season

Season	G	GS	Min	FG	FGA	Pct.	3P	3PA	Pct.	FT	FTA	Pct.	Off	Def	Tot	Ast	PF	Dq	Stl	TO	Blk	Pts	Avg
2001-02	82	6	1596	149	373	.399	39	141	.277	74	107	.692	57	192	249	76	134	1	48	97	15	411	5.0
2002-03	82	9	1731	248	537	.462	52	140	.371	139	190	.732	64	190	254	87	177	1	73	114	20	687	8.4
2003-04	80	37	1974	238	564	.422	36	128	.281	123	161	.764	53	169	222	122	182	1	68	118	17	635	7.9
2004-05	1	0	20	0	2	.000	0	1	.000	0	0	---	1	0	1	0	2	0	0	1	0	0	0.0
Totals	245	52	5321	635	1476	.430	127	410	.310	336	458	.734	175	551	726	285	495	3	189	330	52	1733	7.1

Playoffs

Season	G	GS	Min	FG	FGA	Pct.	3P	3PA	Pct.	FT	FTA	Pct.	Off	Def	Tot	Ast	PF	Dq	Stl	TO	Blk	Pts	Avg
2003-04	4	4	117	7	27	.259	2	7	.286	1	2	.500	5	4	9	11	19	0	4	8	1	17	4.3

Anderson, Willie (Chill) • Guard/Forward • 6-8 • 200 • College: Georgia • Born Jan. 8, 1967 in Greenville, SC

Traded from Toronto, with Victor Alexander, for Doug Christie, Herb Williams and cash on Feb. 18, 1996. Became free agent following 1995-96 season. Renounced free agent rights on Jul. 14, 1996. Also played for San Antonio (1988-89 – 1994-95), Toronto (1995-96) and Miami (1996-97).

Regular Season

Season	G	GS	Min	FG	FGA	Pct.	3P	3PA	Pct.	FT	FTA	Pct.	Off	Def	Tot	Ast	PF	Dq	Stl	TO	Blk	Pts	Avg
1995-96	27	2	496	56	133	.421	5	25	.200	19	31	.613	13	47	60	48	59	0	17	24	8	136	5.0

Playoffs

Season	G	GS	Min	FG	FGA	Pct.	3P	3PA	Pct.	FT	FTA	Pct.	Off	Def	Tot	Ast	PF	Dq	Stl	TO	Blk	Pts	Avg
1995-96	4	0	64	7	22	.318	1	6	.167	6	7	.857	2	7	9	1	10	0	4	6	0	21	5.3

Anielak, Donald (Don/Moose) • Forward • 6-7 • 190 • College: SW Missouri • Born Nov. 1, 1930 in St. Louis, MO • Died Nov. 19, 1995

Selected in third round (26th overall) of 1954 NBA Draft. Signed on Aug. 23, 1954.

Regular Season

Season	G	GS	Min	FG
--------	---	----	-----	----

Front Office

Players

Season in Review

NBA

Anthony, Carmelo (Melo) • Forward • 6-8 • 240 • College: Syracuse • Born May 29, 1984 in Brooklyn, NY

Traded from Denver as part of three-team deal on Feb. 22, 2011; acquired with Renaldo Balkman, Chauncey Billups, Anthony Carter and Shelden Williams from Denver for Wilson Chandler, Danilo Gallinari, Raymond Felton, Timofey Mozgov, a future first-round draft selection, two future second-round selections, cash and future draft considerations; Minnesota sent Corey Brewer to New York for Eddy Curry, Anthony Randolph and cash considerations, and sent Kosta Koufos to Denver in exchange for future second round draft pick. Re-signed on Jul. 14, 2014. Traded to Oklahoma City for Enes Kanter, Doug McDermott and Chicago's 2018 second-round draft pick on Sep. 25, 2017. Also played for Denver (2003-04 – 2010-11).

Regular Season

Season	G	GS	Min	FG	FGA	Pct.	3P	3PA	Pct.	FT	FTA	Pct.	Off	Def	Tot	Ast	PF	Dq	Stl	TO	Blk	Pts	Avg
2010-11	27	27	977	247	536	.461	53	125	.424	164	188	.872	41	140	181	81	90	1	25	64	15	711	26.3
2011-12	55	55	1876	441	1025	.430	68	203	.335	295	367	.804	88	256	344	200	156	0	62	144	24	1245	22.6
2012-13	67	67	2482	669	1489	.449	157	414	.379	425	512	.830	134	326	460	171	205	1	52	175	32	1920	28.7
2013-14	77	77	2982	743	1643	.452	167	415	.402	459	541	.848	145	477	622	242	224	0	95	198	51	2112	27.4
2014-15	40	40	1428	358	806	.444	61	179	.341	189	237	.797	72	192	264	122	87	0	40	89	17	966	24.2
2015-16	72	72	2530	567	1307	.434	105	310	.339	334	403	.829	98	458	566	299	180	1	62	176	38	1573	21.8
2016-17	74	74	2538	602	1389	.433	151	421	.359	304	365	.833	62	376	438	213	198	1	60	153	34	1659	22.4
Totals	412	412	14812	3627	8195	.443	762	2067	.369	2170	2613	.830	640	2225	2865	1328	1140	4	396	999	21110	186	24.7

Playoffs

Season	G	GS	Min	FG	FGA	Pct.	3P	3PA	Pct.	FT	FTA	Pct.	Off	Def	Tot	Ast	PF	Dq	Stl	TO	Blk	Pts	Avg
2010-11	4	4	156	33	88	.375	9	26	.346	29	34	.853	13	28	41	19	16	0	5	13	3	104	26.0
2011-12	5	5	204	52	124	.419	4	18	.222	31	41	.756	13	28	41	11	21	0	6	14	1	139	27.8
2012-13	12	12	481	126	310	.406	17	57	.298	77	87	.885	11	68	79	19	46	1	13	31	2	346	28.8
Totals	21	21	841	211	522	.404	30	101	.297	137	162	.846	37	124	161	49	83	1	24	58	6	589	28.0

NBA All-Star

Season	G	GS	Min	FG	FGA	Pct.	3P	3PA	Pct.	FT	FTA	Pct.	Off	Def	Tot	Ast	PF	Dq	Stl	TO	Blk	Pts	Avg
2012	30	7	15	.467	0	3	.000	5	7	.714	4	5	9	0	0	0	0	2	0	0	0	19	
2013	31	8	14	.571	3	7	.429	7	9	.778	5	7	12	3	0	0	0	0	1	0	0	26	
2014	30	10	18	.556	8	13	.615	2	2	1.000	3	2	5	2	3	0	0	1	1	0	1	30	
2015	30	6	20	.300	2	13	.154	0	0	.000	3	4	7	0	2	0	0	1	1	1	1	14	
2016	23	6	11	.545	1	5	.200	0	0	---	3	3	6	0	2	0	0	2	1	1	13		
2017	19	4	8	.500	2	6	.333	0	0	---	0	3	3	0	0	0	0	0	0	0	0	10	
Totals	163	41	86	.477	16	47	.340	14	18	.778	18	24	42	5	7	0	3	11	1	112			

Anthony, Gregory (Greg) • Guard • 6-1 • 180 • College: Nevada-Las Vegas • Born Nov. 15, 1967 in Las Vegas, NV

Selected in first round (12th pick overall) in 1991 NBA Draft. Selected by Vancouver in the first round (second pick overall) in 1995 NBA Expansion Draft on Jun. 24, 1995. Also played for Vancouver (1995-96 – 1996-97), Seattle (1997-98), Portland (1998-99 – 2000-01), Chicago (2001-02) and Milwaukee (2001-02).

Regular Season

Season	G	GS	Min	FG	FGA	Pct.	3P	3PA	Pct.	FT	FTA	Pct.	Off	Def	Tot	Ast	PF	Dq	Stl	TO	Blk	Pts	Avg
1991-92	82	1	1510	161	435	.370	8	55	.145	117	158	.741	33	103	136	314	170	0	59	98	9	447	5.5
1992-93	70	35	1699	174	419	.415	4	30	.133	107	159	.673	42	128	170	398	141	0	113	104	12	459	6.6
1993-94	80	36	1994	225	571	.394	48	160	.300	130	168	.774	43	146	189	365	163	1	114	127	13	628	7.9
1994-95	61	2	943	128	293	.437	56	155	.361	60	76	.789	7	57	64	160	99	1	50	57	7	372	6.1
Totals	293	74	6146	688	1718	.400	116	400	.290	414	561	.738	125	434	559	1237	573	2	336	386	41	1906	6.5

Playoffs

Season	G	GS	Min	FG	FGA	Pct.	3P	3PA	Pct.	FT	FTA	Pct.	Off	Def	Tot	Ast	PF	Dq	Stl	TO	Blk	Pts	Avg
1991-92	12	0	213	19	46	.413	5	12	.417	20	33	.606	4	13	17	41	28	0	16	13	1	63	5.3
1992-93	15	0	240	24	60	.400	3	14	.214	8	14	.571	4	26	30	52	26	0	13	11	1	59	3.9
1993-94	25	3	436	45	128	.352	18	61	.295	14	24	.583	9	18	27	59	55	0	19	31	8	122	4.9
1994-95	11	0	135	15	38	.395	7	23	.304	10	11	.909	2	8	10	15	27	0	2	6	2	47	4.3
Totals	63	3	1024	103	272	.379	33	110	.300	52	82	.634	19	65	84	167	136	0	50	61	12	291	4.6

Ariza, Trevor • Forward • 6-8 • 200 • College: UCLA • Born Jun. 30, 1985 in Miami, FL

Selected after freshman year in second round (43rd pick overall) in 2004 NBA Draft. Signed on Aug. 3, 2004. Traded, with Anfernee Hardaway, to Orlando for Steve Francis on Feb. 22, 2006. Also played for Orlando (2005-06 – 2007-08), L.A. Lakers (2007-08 – 2008-09), Houston (2009-10, 2014-15 – 2016-17), New Orleans (2010-11 – 2011-12) and Washington (2012-13 – 2013-14).

Regular Season

Season	G	GS	Min	FG	FGA	Pct.	3P	3PA	Pct.	FT	FTA	Pct.	Off	Def	Tot	Ast	PF	Dq	Stl	TO	Blk	Pts	Avg
2004-05	80	12	1382	172	389	.442	3	13	.231	121	174	.695	89	153	242	85	150	0	70	73	18	468	5.9
2005-06	36	10	709	61	146	.418	1	3	.333	42	77	.545	49	88	137	46	78	1	43	46	9	165	4.6
Totals	116	22	2091	233	535	.436	4	16	.250	163	251	.649	138	241	379	131	228	1	113	119	27	633	5.5

Atha, Richard (Dick) • Guard • 6-2 • 195 • College: Indiana State • Born Sep. 21, 1931 in Lafayette, IN

Selected in 1953 NBA Draft. Signed on Jul. 27, 1953. Traded, with Harry Gallatin and Nat Clifton, to Detroit for Mel Hutchins and Charlie Tyra on Apr. 3, 1957. Also played for Detroit (1957-58).

Regular Season

Season	G	GS	Min	FG	FGA	Pct.	3P	3PA	Pct.	FT	FTA	Pct.	Off	Def	Tot	Ast	PF	Dq	Stl	TO	Blk	Pts	Avg
1955-56	25	-	288	36	88	.409	-	-	-	21	27	.778	-	-	42	32	39	0	-	-	-	93	3.7

History

Playoffs

Fourth Estate

World's Most Famous Arena

Baechtold, James (Jim) • Forward • 6-4 • 205 • College: Eastern Kentucky • Born Dec. 9, 1927 in McKeesport, PA • Died Aug. 29, 2011

Traded from Baltimore for Max Zaslofsky and draft rights to Roy Belliveau and Jim Luisi on Aug. 24, 1953. Re-signed on Aug. 15, 1955. Waived on Dec. 29, 1956. Also played for Baltimore (1952-53).

Regular Season

Season	G	GS	Min	FG	FGA	Pct.	3P	3PA	Pct.	FT	FTA	Pct.	Off	Def	Tot	Ast	PF	Dq	Stl	TO	Blk	Pts	Avg
1953-54	70	-	1627	170	465	.366	-	-	-	134	177	.757	-	-	183	117	195	5	-	-	-	474	6.8
1954-55	72	-	2536	362	898	.403	-	-	-	279	339	.823	-	-	307	218	202	0	-	-	-	1003	13.9
1955-56	70	-	1738	268	695	.386	-	-	-	233	291	.801	-	-	220	163	156	2	-	-	-	769	11.0
1956-57	45	-	462	75	197	.381	-	-	-	66	88	.750	-	-	80	33	39	0	-	-	-	216	4.8
Totals	257	-	6363	875	2255	.388	-	-	-	712	895	.796	-	-	790	531	592	7	-	-	-	2462	9.6

Playoffs

Season	G	GS	Min	FG	FGA	Pct.	3P	3PA	Pct.	FT	FTA	Pct.	Off	Def	Tot	Ast	PF	Dq	Stl	TO	Blk
--------	---	----	-----	----	-----	------	----	-----	------	----	-----	------	-----	-----	-----	-----	----	----	-----	----	-----

Front Office

Players

Season in Review

NBA

Bargnani, Andrea • Forward/Center • 7-0 • 250 • College: none • Born Oct. 26, 1985 in Rome, Italy

Traded from Toronto, for Marcus Camby, Steve Novak, Quentin Richardson, 2016 first-round, 2014 second-round and 2017 second-round draft choices on Jul. 10, 2013. Became free agent following 2014-15 season. Also played for Toronto (2006-07 – 2012-13) and Brooklyn (2015-16).

Regular Season

Season	G	GS	Min	FG	FGA	Pct.	3P	3PA	Pct.	FT	FTA	Pct.	Off	Def	Tot	Ast	PF	Dq	Stl	TO	Blk	Pts	Avg
2013-14	42	39	1257	222	502	.442	30	108	.278	84	102	.824	69	153	222	45	100	1	14	58	52	558	13.3
2014-15	29	22	785	164	361	.454	15	41	.366	87	107	.813	32	95	127	46	53	1	2	42	27	430	14.8
Totals	71	61	2042	386	863	.447	45	149	.302	171	209	.818	101	248	349	91	153	2	16	100	79	988	13.9

Barker, Tom • Forward/Center • 6-11 • 230 • College: Hawaii • Born Mar. 11, 1955 in Harlingen, TX

Traded from Boston on Feb. 14, 1979 as player to be named later in Bob McAdoo trade on Feb. 12, 1979. Rights traded to Portland for 1982 conditional draft choice on Aug. 4, 1981. Also played for Atlanta (1976-77), Houston (1978-79) and Boston (1978-79).

Regular Season

Season	G	GS	Min	FG	FGA	Pct.	3P	3PA	Pct.	FT	FTA	Pct.	Off	Def	Tot	Ast	PF	Dq	Stl	TO	Blk	Pts	Avg
1978-79	22	0	329	44	102	.431	-	-	-	14	20	.700	31	52	83	9	45	0	6	20	7	102	4.6

Barnes, Jim (Bad News) • Center • 6-8 • 240 • College: Texas-Western • Born Apr. 13, 1941 in Tuckerman, AR • Died Sep. 14, 2002

Selected in first round (first pick overall) of 1964 NBA Draft. Traded to Baltimore, with Johnny Green, Johnny Egan and cash, for Walt Bellamy on Nov. 1, 1965. Also played for Baltimore (1965-66 and 1970-71), L.A. Lakers (1966-67 – 1967-68), Chicago (1967-68 – 1968-69) and Boston (1968-69 – 1969-70).

Regular Season

Season	G	GS	Min	FG	FGA	Pct.	3P	3PA	Pct.	FT	FTA	Pct.	Off	Def	Tot	Ast	PF	Dq	Stl	TO	Blk	Pts	Avg
1964-65	75	69	2586	454	1070	.424	-	-	-	251	379	.662	-	-	729	93	312	8	-	-	-	1159	15.5
1965-66	7	7	263	40	90	.444	-	-	-	30	42	.714	-	-	72	9	33	0	-	-	-	110	15.7
Totals	82	76	2849	494	1160	.426	-	-	-	281	421	.667	-	-	801	102	345	8	-	-	-	1269	15.5

Barnes, Matt • Forward • 6-7 • 225 • College: UCLA • Born Mar. 9, 1980 in Santa Clara, CA

Signed as free agent on Oct. 6, 2005. Waived on Dec. 3, 2005. Also played for L.A. Clippers (2003-04, 2012-13 – 2014-15), Sacramento (2004-05, 2016-17), Philadelphia (2005-06), Golden State (2006-07 – 2007-08, 2016-17), Phoenix (2008-09), Orlando (2009-10), L.A. Lakers (2010-11 – 2011-12) and Memphis (2015-16).

Regular Season

Season	G	GS	Min	FG	FGA	Pct.	3P	3PA	Pct.	FT	FTA	Pct.	Off	Def	Tot	Ast	PF	Dq	Stl	TO	Blk	Pts	Avg
2005-06	6	5	93	11	30	.367	1	4	.250	3	4	.750	7	17	24	6	8	0	4	6	0	26	4.3

Barnett, Richard (Dick/Fall Back Baby) • Guard • 6-4 • 190 • College: Tennessee State • Born Oct. 2, 1936 in Gary, IN

Traded from L.A. Lakers for Bob Boozer on Oct. 14, 1965. Retired on Sep. 3, 1973. Re-signed on Oct. 9, 1973. Waived on Oct. 23, 1973. Also played for Syracuse (1959-60 – 60-61) and L.A. Lakers (1962-63 – 1964-65).

Regular Season

Season	G	GS	Min	FG	FGA	Pct.	3P	3PA	Pct.	FT	FTA	Pct.	Off	Def	Tot	Ast	PF	Dq	Stl	TO	Blk	Pts	Avg
1965-66	75	74	2589	631	1344	.469	-	-	-	467	605	.772	-	-	310	259	235	6	-	-	-	1729	23.1
1966-67	67	43	1969	454	949	.478	-	-	-	231	295	.783	-	-	226	161	185	2	-	-	-	1139	17.0
1967-68	81	81	2488	559	1159	.482	-	-	-	343	440	.780	-	-	238	242	222	0	-	-	-	1461	18.0
1968-69	82	76	2953	565	1220	.463	-	-	-	312	403	.774	-	-	251	291	239	4	-	-	-	1442	17.6
1969-70	82	82	2772	494	1039	.475	-	-	-	232	325	.714	-	-	221	298	220	0	-	-	-	1220	14.9
1970-71	82	82	2843	540	1184	.456	-	-	-	193	278	.694	-	-	238	225	232	1	-	-	-	1273	15.5
1971-72	79	76	2256	401	918	.437	-	-	-	162	215	.753	-	-	153	198	229	4	-	-	-	964	12.2
1972-73	51	4	514	88	226	.389	-	-	-	16	30	.533	-	-	41	50	52	0	-	-	-	192	3.8
1973-74	5	0	58	10	26	.385	-	-	-	2	3	.667	1	3	4	6	2	0	1	-	0	22	4.4
Totals	604	518	18442	3742	8065	.464	-	-	-	1958	2594	.755	1	3	1682	1730	1616	17	1	-	-	9442	15.6

Playoffs

Season	G	GS	Min	FG	FGA	Pct.	3P	3PA	Pct.	FT	FTA	Pct.	Off	Def	Tot	Ast	PF	Dq	Stl	TO	Blk	Pts	Avg
1967-68	6	6	211	61	117	.521	-	-	-	21	29	.724	-	-	27	21	24	1	-	-	-	143	23.8
1968-69	10	10	402	65	163	.399	-	-	-	37	54	.685	-	-	35	27	32	0	-	-	-	167	16.7
1969-70	19	19	714	131	280	.468	-	-	-	59	76	.776	-	-	39	64	64	0	-	-	-	321	16.9
1970-71	12	12	455	95	199	.477	-	-	-	44	63	.698	-	-	38	36	33	0	-	-	-	234	19.5
1971-72	12	12	131	23	49	.469	-	-	-	5	12	.417	-	-	8	10	19	0	-	-	-	51	4.3
1972-73	4	0	17	3	6	.500	-	-	-	0	0	---	-	-	0	2	5	0	-	-	-	6	1.5
Totals	63	59	1930	378	814	.464	-	-	-	166	234	.709	-	-	147	160	177	1	-	-	-	922	14.6

NBA All-Star

Season	Min	FG	FGA	Pct.	3P	3PA	Pct.	FT	FTA	Pct.	Off	Def	Tot	Ast	PF	Dq	Stl	TO	Blk	Pts
1968	22	7	12	.583	-	-	-	1	2	.500	-	-	1	0	2	0	-	-	-	15

History

Playoffs

Fourth Estate

World's Most Famous Arena

Barnett, James (Jim/Crazy Horse) • Guard • 6-4 • 175 • College: Oregon • Born Jul. 7, 1944 in Greenville, SC

Traded from New Orleans, with Neal Walk, for Henry Bibby, cash and 1975 first-round draft choice. Waived on Nov. 10, 1976. Also played for Boston (1966-67), San Diego (1967-68 – 1969-70), Portland (1970-71), Golden State (1971-72 – 1973-74), New Orleans (1974-75) and Philadelphia (1976-77).

Regular Season

Season	G	GS	Min	FG	FGA	Pct.	3P	3PA	Pct.	FT	FTA	Pct.	Off	Def	Tot	Ast	PF	Dq	Stl	TO	Blk	Pts	Avg
1974-75	28	4	538	70	172	.407	-	-	-	43	50	.860	15	36	51	39	51	0	12	-	0	183	6.5
1975-76	71	1	1026	164	371	.442	-	-	-	90	114	.789	48	40	88	90	86	0	24	-	3	418	5.9
1976-77	-	-	-	-	-	-	-	-	-	-	-	-	-	-	-	-	-	-	-	-	-	-	-
Totals	99	5	1564	234	543	.431	-	-	-	133	164	.811	63	76	139	129	137	0	36	-	3	601	6.1

Playoffs

Season	G	GS	Min	FG	FGA	Pct.	3P	3PA	Pct.	FT	FTA	Pct.	Off	Def	Tot	Ast	PF	Dq	Stl	TO	Blk	Pts	Avg
1974-75	3	0	59	13	21	.619	-	-	-	5	5	1.000	5	3	8	5	6	0	1	-	1	31	10.3

Barron, Earl • Center • 7-0 • 250 • College: Memphis • Born Aug. 14, 1981 in Clarksdale, MS

Signed to 10-day contract on Apr. 2, 2010. Signed for remainder of season on Apr. 12, 2010. Became free agent following 2009-10 season. Signed as free agent on Apr. 17, 2013. Became free agent following 2012-13 season. Also played for Miami (2005-06 – 2007-08), Phoenix (2010-11, 2014-15), Milwaukee (2010-11), Portland (2010-11), Golden State (2011-12) and Washington (2012-13).

Regular Season

Season	G	GS	Min	FG	FGA	Pct.	3P	3PA	Pct.	FT	FTA	Pct.	Off	Def	Tot	Ast	PF	Dq	Stl	TO	Blk	Pts	Avg
2009-10	7	6	232	30	68	.441	0	0	-	22	29	.759	31	46	77	8	24	0	4	11	4	82	11.7
2012-13	1	1	37	5	14	.357	0	0	---	1	2	.500	6	12	18	2	1	0	0	1	1	11	11.0
Totals	8	7	269	35	82	.427	0	0	-	23	31	.742	37	58	95	10	25	0	4	12	5	93	11.6

Playoffs

Season	G	GS	Min	FG	FGA	Pct.	3P	3PA	Pct.	FT	FTA	Pct.	Off	Def	Tot	Ast	PF	Dq	Stl	TO	Blk	Pts	Avg
2012-13	-	-	-	-	-	-	-	-	-	-	-	-	-	-	-	-	-	-	-	-	-	-	-

Bartels, Edward (

Front Office

Players

Season in Review

NBA

Bell, William (Whitey/Popeye) • Guard • 6-0 • 180 • College: North Carolina State • Born Sep. 13, 1932 in Monticello, KY

Signed on Jan. 11, 1960.

Regular Season

Season	G	GS	Min	FG	FGA	Pct.	3P	3PA	Pct.	FT	FTA	Pct.	Off	Def	Tot	Ast	PF	Dq	Stl	TO	Blk	Pts	Avg
1959-60	31	-	549	70	185	.378	-	-	-	28	43	.651	-	-	87	55	59	0	-	-	-	168	5.4
1960-61	5	-	45	7	18	.389	-	-	-	1	3	.333	-	-	1	1	7	0	-	-	-	15	3.0
Totals	36	-	594	77	203	.379	-	-	-	29	46	.630	-	-	94	56	66	0	-	-	-	183	5.1

Bellamy Jr., Walter (Walt/Bells) • Center • 6-11 • 245 • College: Indiana • Born Jul. 24, 1939 in New Bern, NC • Died Nov. 2, 2013

Traded from Baltimore for Johnny Green, Johnny Egan, Jim Barnes and cash on Nov. 1, 1965. Traded to Detroit, with Howard Komives, for Dave DeBusschere on Dec. 19, 1968. Also played for Chicago (1961-62 – 1962-63), Baltimore (1963-64 – 1965-66), Detroit (1968-69 – 1969-70), Atlanta (1969-70 – 1973-74) and New Orleans (1974-75). Elected to Naismith Memorial Basketball Hall of Fame in 1993.

Regular Season

Season	G	GS	Min	FG	FGA	Pct.	3P	3PA	Pct.	FT	FTA	Pct.	Off	Def	Tot	Ast	PF	Dq	Stl	TO	Blk	Pts	Avg
1965-66	72	72	3084	639	1249	.512	-	-	-	390	622	.627	-	-	1152	217	262	7	-	-	-	1668	23.2
1966-67	79	78	3010	565	1084	.521	-	-	-	369	580	.636	-	-	1064	206	275	5	-	-	-	1499	19.0
1967-68	82	64	2695	511	944	.541	-	-	-	350	529	.662	-	-	961	164	259	3	-	-	-	1372	16.7
1968-69	35	31	1136	204	402	.507	-	-	-	125	202	.619	-	-	385	77	123	1	-	-	-	533	15.2
Totals	268	245	9925	1919	3679	.522	-	-	-	1234	1933	.638	-	-	3562	664	919	16	-	-	-	5072	18.9

Playoffs

Season	G	GS	Min	FG	FGA	Pct.	3P	3PA	Pct.	FT	FTA	Pct.	Off	Def	Tot	Ast	PF	Dq	Stl	TO	Blk	Pts	Avg
1966-67	4	4	157	28	54	.519	-	-	-	17	29	.586	-	-	66	12	15	0	-	-	-	73	18.3
1967-68	6	6	277	45	107	.421	-	-	-	30	48	.625	-	-	96	21	22	0	-	-	-	120	20.0
Totals	10	10	434	73	161	.453	-	-	-	47	77	.610	-	-	162	33	37	0	-	-	-	193	19.3

Bender, Jonathan • Forward • 7-0 • 230 • College: none • Born Jan. 30, 1981 in Picayune, MS

Signed as a free agent on Dec. 13, 2009. Became free agent following 2009-10 season. Also played for Indiana (1999-2000 – 2005-06).

Regular Season

Season	G	GS	Min	FG	FGA	Pct.	3P	3PA	Pct.	FT	FTA	Pct.	Off	Def	Tot	Ast	PF	Dq	Stl	TO	Blk	Pts	Avg
2009-10	25	1	292	40	100	.400	14	39	.359	24	26	.923	15	37	52	16	33	0	2	28	17	118	4.7

Bergen, Gary • Forward • 6-8 • 210 • College: Kansas State • Born Jul. 16, 1932 in Independence, MO • Died Jul. 27, 2010

Selected in second round of 1956 NBA Draft. Signed on May 14, 1956. Retired on Nov. 20, 1956.

Regular Season

Season	G	GS	Min	FG	FGA	Pct.	3P	3PA	Pct.	FT	FTA	Pct.	Off	Def	Tot	Ast	PF	Dq	Stl	TO	Blk	Pts	Avg
1956-57	6	-	40	3	11	.273	-	-	-	2	2	1.000	-	-	8	1	4	0	-	-	-	8	1.3

Bibby, Charles (Henry) • Guard • 6-1 • 185 • College: UCLA • Born Nov. 24, 1949 in Franklinton, NC

Selected in fourth round (58th pick overall) of 1972 NBA Draft. Traded to New Orleans, with cash and 1975 first-round draft choice, for Neal Walk and Jim Barnett on Feb. 1, 1975. Also played for New Orleans (1974-75 – 1975-76) Philadelphia (1976-77 – 1979-80) and San Diego (1980-81).

Regular Season

Season	G	GS	Min	FG	FGA	Pct.	3P	3PA	Pct.	FT	FTA	Pct.	Off	Def	Tot	Ast	PF	Dq	Stl	TO	Blk	Pts	Avg	
1972-73	55	0	475	78	205	.380	-	-	-	73	86	.849	-	-	82	64	67	0	-	-	-	229	4.2	
1973-74	66	1	986	210	465	.452	-	-	-	73	88	.830	48	85	133	91	123	0	65	-	-	2	493	7.5
1974-75	47	5	876	179	400	.448	-	-	-	69	96	.719	29	58	87	105	96	0	29	-	-	3	427	9.1
Totals	168	6	2337	467	1070	.436	-	-	-	215	270	.796	77	143	302	260	286	0	94	-	-	5	1149	6.8

Playoffs

Season	G	GS	Min	FG	FGA	Pct.	3P	3PA	Pct.	FT	FTA	Pct.	Off	Def	Tot	Ast	PF	Dq	Stl	TO	Blk	Pts	Avg
1972-73	6	0	43	8	18	.444	-	-	-	4	8	.500	-	-	2	3	5	0	-	-	-	20	3.3
1973-74	10	0	89	16	45	.356	-	-	-	10	12	.833	5	5	10	11	15	0	3	-	-	42	4.2
Totals	16	0	132	24	63	.381	-	-	-	14	20	.700	5	5	12	14	20	0	3	-	0	62	3.9

Bibby, Michael (Mike) • Guard • 6-2 • 195 • College: Arizona • Born May 13, 1978 in Cherry Hill, NJ

Signed as free agent on Dec. 11, 2012. Became unrestricted free agent following 2011-12 season. Also played for Vancouver (1998-99 – 2000-01), Sacramento (2001-02 – 2007-08), Atlanta (2007-08 – 2010-11), Washington (2010-11) and Miami (2010-11).

Regular Season

Season	G	GS	Min	FG	FGA	Pct.	3P	3PA	Pct.	FT	FTA	Pct.	Off	Def	Tot	Ast	PF	Dq	Stl	TO	Blk	Pts	Avg
2011-12	39	4	557	35	124	.282	27	85	.318	6	8	.750	5	54	59	80	45	0	21	20	3	103	2.6

Playoffs

Season	G	GS	Min	FG	FGA	Pct.	3P	3PA	Pct.	FT	FTA	Pct.	Off	Def	Tot	Ast	PF	Dq	Stl	TO	Blk	Pts	Avg
2011-12	5	1	118	9	23	.391	7	17	.412	2	3	.667	3	18	21	13	7	0	1	4	0	27	5.4

History

Playoffs

Fourth Estate

World's Most Famous Arena

Billups, Chauncey (Mr. Big Shot) • Guard • 6-3 • 210 • College: Colorado • Born Sep. 25, 1976 in Denver, CO

Traded from Denver as part of three-team deal on Feb. 22, 2011; Acquired with Carmelo Anthony, Renaldo Balkman, Anthony Carter and Sheldon Williams from Denver for Wilson Chandler, Danilo Gallinari, Raymond Felton, Timofey Mozgov, a future first-round draft selection, two future second-round selections and cash and future draft considerations. Minnesota sent Corey Brewer to New York for Eddy Curry, Anthony Randolph and cash considerations, and sent Kosta Koufos to Denver in exchange for a future second round draft pick. Waived on Dec. 10, 2011, designated as amnesty player. Also played for Boston (1997-98), Toronto (1997-98), Denver (1998-99 – 1999-00, 2008-09 – 2010-11), Orlando (1999-00), Minnesota (2000-01 – 2001-02), Detroit (2002-03 – 2008-09, 2013-14) and L.A. Clippers (2011-12 – 2012-13).

Regular Season

Season	G	GS	Min	FG	FGA	Pct.	3P	3PA	Pct.	FT	FTA	Pct.	Off	Def	Tot	Ast	PF	Dq	Stl	TO	Blk	Pts	Avg
2010-11	21	21	664	104	258	.403	41	125	.328	119	132	.902	13	52	65	116	52	1	19	48	2	368	17.5

Playoffs

Season	G	GS	Min	FG	FGA	Pct.	3P	3PA	Pct.	FT	FTA	Pct.	Off	Def	Tot	Ast	PF	Dq	Stl	TO	Blk	Pts	Avg
2010-11	1	1	35	3	11	.273	2	6	.333	2	2	1.000	0	2	2	4	2	0	0	3	0	10	10.0

Bird, Jerry • Forward • 6-6 • 215 • College: Kentucky • Born Feb. 2, 1935 in Corbin, KY • Died Jul. 16, 2017

Traded from Minneapolis, with Slater Martin, and a player to be named later for Walter Dukes and draft rights to Burdette Haldorson on Oct. 26, 1956.

Regular Season

Season	G	GS	Min	FG	FGA	Pct.	3P	3PA	Pct.	FT	FTA	Pct.	Off	Def	Tot	Ast	PF	Dq	Stl	TO	Blk	Pts	Avg
1958-59	11	-	45	12	32	.375	-	-	-	1	1	1.000	-	-	12	4	7	0	-	-	-	25	2.3

Blackman, Rolando (Ro) • Guard • 6-6 • 205 • College: Kansas State • Born Feb. 26, 1959 in Panama City, Panama

Traded from Dallas for 1995 first-round draft choice on Jun. 24, 1992. Waived on Jul. 4, 1994. Also played for Dallas (1981-82 – 1991-92).

Regular Season

Season	G	GS	Min	FG	FGA	Pct.	3P	3PA	Pct.	FT	FTA	Pct.	Off	Def	Tot	Ast	PF	Dq	Stl	TO	Blk	Pts	Avg
1992-93	60	33	1434	239	539	.443	31	73	.425	71	90	.789	23	79	102	157	129	1	22	65	10	580	9.7
1993-94	55	1	969	161	369	.436	30	84	.357	48	53	.906	23	70	93	76	100	0	25	44	6	400	7.3
Totals	115	34	2403	400	908	.441	61	157	.389	119	143	.832	46	149	195	233	229	1	47	109	16	980	8.5

Playoffs

Season	G	GS	Min	FG	FGA	Pct.	3P	3PA	Pct.	FT	FTA	Pct.	Off	Def	Tot	Ast	PF	Dq	Stl	TO	Blk	Pts	Avg
1992-93	15	0	214	22	64	.344	4	15	.267	15	18	.833	4	13	17	16	22	0	3	21	2	63	4.2
1993-94	6	0	34	3	11	.273	2	4	.500	0	0	—	1	2	3	3							

Front Office

Players

Season in Review

NBA

Boryla, Vincent (Vince/Moose) • Forward • 6-5 • 210 • College: Denver • Born Mar. 11, 1927 in East Chicago, IN • Died Mar. 26, 2016

Signed on Sep. 10, 1949. Re-signed on Jun. 29, 1950. Retired on Apr. 21, 1954.

Regular Season

Season	G	GS	Min	FG	FGA	Pct.	3P	3PA	Pct.	FT	FTA	Pct.	Off	Def	Tot	Ast	PF	Dq	Stl	TO	Blk	Pts	Avg
1949-50	59	-	-	204	600	.340	-	-	-	204	267	.764	-	-	-	95	203	-	-	-	-	612	10.4
1950-51	66	-	-	352	867	.406	-	-	-	278	332	.837	-	-	249	182	244	6	-	-	-	982	14.9
1951-52	42	-	1440	202	522	.387	-	-	-	96	115	.835	-	-	219	90	121	2	-	-	-	500	11.9
1952-53	66	-	2200	254	686	.370	-	-	-	165	201	.821	-	-	233	166	226	8	-	-	-	673	10.2
1953-54	52	-	1522	175	525	.333	-	-	-	70	81	.864	-	-	130	77	128	0	-	-	-	420	8.1
Totals	285	-	5162	1187	3200	.371	-	-	-	813	996	.816	-	-	831	610	922	16	-	-	-	3187	11.2

Playoffs

Season	G	GS	Min	FG	FGA	Pct.	3P	3PA	Pct.	FT	FTA	Pct.	Off	Def	Tot	Ast	PF	Dq	Stl	TO	Blk	Pts	Avg
1949-50	5	-	-	23	52	.442	-	-	-	29	32	.906	-	-	-	7	25	-	-	-	-	75	15.0
1950-51	14	-	-	83	193	.430	-	-	-	51	56	.911	-	-	52	37	42	1	-	-	-	217	15.5
1951-52										Did Not Play - Injured													
1952-53	11	-	397	44	116	.379	-	-	-	29	34	.853	-	-	35	20	35	2	-	-	-	117	10.6
1953-54	3	0	66	8	14	.571	-	-	-	11	13	.846	-	-	2	1	12	1	-	-	-	27	9.0
Totals	33	-	463	158	375	.421	-	-	-	120	135	.889	-	-	89	65	114	4	-	-	-	436	13.2

NBA All-Star

Season	Min	FG	FGA	Pct.	3P	3PA	Pct.	FT	FTA	Pct.	Off	Def	Tot	Ast	PF	Dq	Stl	TO	Blk	Pts
1951	4	6	.667	-	-	-	-	1	1	1.000	-	-	2	2	3	0	-	-	-	9

Bowie, Anthony • Guard • 6-6 • 200 • College: Oklahoma • Born Nov. 9, 1963 in Tulsa, OK

Signed as free agent on Jan. 6, 1998. Became free agent following 1997-98 season. Also played for San Antonio (1988-89), Houston (1989-90) and Orlando (1991-92 - 1995-96).

Regular Season

Season	G	GS	Min	FG	FGA	Pct.	3P	3PA	Pct.	FT	FTA	Pct.	Off	Def	Tot	Ast	PF	Dq	Stl	TO	Blk	Pts	Avg
1997-98	27	3	224	32	59	.542	3	4	.750	8	9	.889	9	17	26	11	25	1	6	7	2	75	2.8

Playoffs

Season	G	GS	Min	FG	FGA	Pct.	3P	3PA	Pct.	FT	FTA	Pct.	Off	Def	Tot	Ast	PF	Dq	Stl	TO	Blk	Pts	Avg
1997-98	7	0	23	2	4	.500	0	0	-	0	0	-	0	0	0	1	4	0	1	1	0	4	0.6

Bowman, Nathaniel (Nate The Snake) • Center • 6-10 • 245 • College: Wichita State • Born Mar. 19, 1943 in Fort Worth, TX • Died: Dec. 11, 1984

Purchased from Seattle on Sep. 18, 1967. Traded to Buffalo, with Mike Silliman, for future considerations or draft choice on Jun. 20, 1970. Also played for Chicago (1966-67), Buffalo (1970-71) and Pittsburgh of ABA (1971-72).

Regular Season

Season	G	GS	Min	FG	FGA	Pct.	3P	3PA	Pct.	FT	FTA	Pct.	Off	Def	Tot	Ast	PF	Dq	Stl	TO	Blk	Pts	Avg
1967-68	42	0	272	52	134	.388	-	-	-	10	15	.667	-	-	113	20	69	0	-	-	-	114	2.7
1968-69	67	1	607	82	226	.363	-	-	-	29	61	.475	-	-	220	53	142	4	-	-	-	193	2.9
1969-70	81	1	744	98	235	.417	-	-	-	41	79	.519	-	-	257	46	189	2	-	-	-	237	2.9
Totals	190	2	1623	232	595	.390	-	-	-	80	155	.516	-	-	590	119	400	6	-	-	-	544	2.9

Playoffs

Season	G	GS	Min	FG	FGA	Pct.	3P	3PA	Pct.	FT	FTA	Pct.	Off	Def	Tot	Ast	PF	Dq	Stl	TO	Blk	Pts	Avg
1967-68	1	0	6	0	4	.000	-	-	-	0	0	-	-	-	3	0	1	0	-	-	-	0	0.0
1968-69	10	0	62	4	15	.267	-	-	-	3	3	1.000	-	-	32	3	16	0	-	-	-	11	1.1
1969-70	18	1	128	18	47	.383	-	-	-	7	10	.700	-	-	44	6	34	0	-	-	-	43	2.4
Totals	29	1	196	22	66	.333	-	-	-	10	13	.769	-	-	79	9	51	0	-	-	-	54	1.9

Bradley, Alex • Forward • 6-6 • 215 • College: Villanova • Born Oct. 30, 1959 in Bradenton, FL

Selected in fourth round (86th pick overall) of 1981 NBA Draft. Signed to contract on Aug. 27, 1981. Waived on Oct. 6, 1982.

Regular Season

Season	G	GS	Min	FG	FGA	Pct.	3P	3PA	Pct.	FT	FTA	Pct.	Off	Def	Tot	Ast	PF	Dq	Stl	TO	Blk	Pts	Avg
1981-82	39	0	331	54	103	.524	0	1	.000	29	48	.604	31	34	65	11	37	0	12	28	5	137	3.5

History

Playoffs

Fourth Estate

World's Most Famous Arena

Bradley, William (Bill/Dollar Bill) • Forward • 6-5 • 210 • College: Princeton • Born Jul. 28, 1943 in Crystal City, MO

Selected in 1965 NBA Draft (second overall - territorial choice). Signed on Apr. 27, 1967. Retired following 1976-77 season. Elected to Naismith Memorial Basketball Hall of Fame in 1982.

Regular Season

Season	G	GS	Min	FG	FGA	Pct.	3P	3PA	Pct.	FT	FTA	Pct.	Off	Def	Tot	Ast	PF	Dq	Stl	TO	Blk	Pts	Avg
1967-68	45	11	874	142	341	.416	-	-	-	76	104	.731	-	-	113	137	138	2	-	-	-	360	8.0
1968-69	82	39	2413	407	948	.429	-	-	-	206	253	.814	-	-	350	302	295	4	-	-	-	1020	12.4
1969-70	67	64	2098	413	897	.460	-	-	-	145	176	.824	-	-	239	268	219	0	-	-	-	971	14.5
1970-71	78	66	2300	413	912	.453	-	-	-	144	175	.823	-	-	260	280	245	3	-	-	-	970	12.4
1971-72	78	78	2780	504	1085	.465	-	-	-	169	199	.849	-	-	250	315	254	4	-	-	-	1177	15.1
1972-73	82	82	2998	575	1252	.459	-	-	-	169	194	.871	-	-	301	367	273	5	-	-	-	1179	16.1
1973-74	82	82	2813	502	1112	.451	-	-	-	146	167	.874	59	194	253	242	278	2	42	-	-	2115	14.0
1974-75	79	79	2787	452	1036	.436	-	-	-	144	165	.873	65	186	251	247	283	5	74	-	-	18104	13.3
1975-76	82	82	2709	392	906	.433	-	-	-	130	148	.878	47	187	234	247	256	2	68	-	-	18114	11.1
1976-77	67	5	1027	127	274	.464	-	-	-	34	42	.810	27	76	103	128	122	0	25	-	-	8288	4.3
Totals	742	588	22799	3927	8763	.448	-	-	-	1363	1623	.840	198	643	2354	2533	2363	27	209	-	-	659217	12.4

Playoffs

Season	G	GS	Min	FG	FGA	Pct.	3P	3PA	Pct.	FT	FTA	Pct.	Off	Def	Tot	Ast	PF	Dq	Stl	TO	Blk	Pts	Avg
1967-68	6	0	64	12	28	.429	-	-	-	9	13	.692	-	-	6	2	7	0	-	-	-	33	5.5
1968-69	10	10	419	65	141	.461	-	-	-	30	39	.769	-	-	73	40	38	1	-	-	-	160	16.0
1969-70	19	19	616	100	233	.429	-	-	-	35	43	.814	-	-	72	60	59	1	-	-	-	235	12.4
1970-71	12	12	368	56	132	.424	-	-	-	14	19	.737	-	-	41	43	40	0	-	-	-	126	10.5
1971-72	16	16	594	106	227	.467	-	-	-	47	56	.839	-	-	47	54	66	1	-	-	-	259	16.2
1972-73	17	17	587	63	121	.448	-	-	-	40	50	.800	-	-	57	45	59	1	-	-	-	238	14.0
1973-74	12	12	425	63	159	.396	-	-	-	25	29	.862	8	20	28	13	39	1	7	-	-	3151	12.6
1974-75	3</																						



Albert Hall Photography

Brennan, Peter (Pete) • Forward • 6-6 • 205 • College: North Carolina • Born Sep. 23, 1936 in Brooklyn, NY • Died Jun. 8, 1912

Selected in first round (fourth pick overall) of 1958 NBA Draft. Waived on Oct. 25, 1959.

Regular Season

Season	G	GS	Min	FG	FGA	Pct.	3P	3PA	Pct.	FT	FTA	Pct.	Off	Def	Tot	Ast	PF	Dq	Stl	TO	Blk	Pts	Avg
1958-59	16	-	136	13	43	.302	-	-	-	14	25	.560	-	-	31	6	15	0	-	-	-	40	2.5
1959-60	Did Not Play																						
Totals	16	-	136	13	43	.302	-	-	-	14	25	.560	-	-	31	6	15	0	-	-	-	40	2.5

Playoffs

Season	G	GS	Min	FG	FGA	Pct.	3P	3PA	Pct.	FT	FTA	Pct.	Off	Def	Tot	Ast	PF	Dq	Stl	TO	Blk	Pts	Avg
1958-59	2	0	6	2	7	.286	-	-	-	0	1	.000	-	-	5	0	4	0	-	-	-	4	2.0

Brewer, Jamison • Guard • 6-4 • 195 • College: Auburn • Born Nov. 19, 1980 in East Point, GA

Signed as free agent on Aug. 27, 2004. Traded, with Nazr Mohammed, to San Antonio for Malik Rose and conditional first-round draft picks in 2005 and 2006 on Feb. 24, 2005. Signed as free agent on Oct. 14, 2005. Also played for Indiana (2001-02 - 2003-04).

Regular Season

Season	G	GS	Min	FG	FGA	Pct.	3P	3PA	Pct.	FT	FTA	Pct.	Off	Def	Tot	Ast	PF	Dq	Stl	TO	Blk	Pts	Avg
2004-05	18	0	185	11	37	.297	3	15	.200	6	13	.462	6	16	22	12	11	0	8	13	1	31	1.7

Brewer, Ronnie • Guard • 6-7 • 235 • College: Arkansas • Born Mar. 20, 1985 in Portland, OR

Signed as free agent on Jul. 25, 2012. Traded to Oklahoma City for 2014 second-round draft choice and cash considerations on Feb. 21, 2013. Also played for Utah (2006-07 - 2009-10), Memphis (2009-10), Chicago (2010-11 - 2011-12, 2013-14), Oklahoma City (2012-13) and Houston (2013-14).

Regular Season

Season	G	GS	Min	FG	FGA	Pct.	3P	3PA	Pct.	FT	FTA	Pct.	Off	Def	Tot	Ast	PF	Dq	Stl	TO	Blk	Pts	Avg
2012-13	46	34	711	64	175	.366	22	71	.310	16	39	.410	29	71	100	40	27	0	34	14	6	166	3.6

Brindley, Audley • Forward • 6-4 • 175 • College: Dartmouth • Born Dec. 31, 1923 in Mineola, NY • Died Nov. 19, 1957

Signed on Feb. 18, 1947.

Regular Season

Season	G	GS	Min	FG	FGA	Pct.	3P	3PA	Pct.	FT	FTA	Pct.	Off	Def	Tot	Ast	PF	Dq	Stl	TO	Blk	Pts	Avg
1946-47	12	-	-	14	49	.286	-	-	-	6	7	.857	-	-	-	1	16	-	-	-	-	34	2.8

Playoffs

Season	G	GS	Min	FG	FGA	Pct.	3P	3PA	Pct.	FT	FTA	Pct.	Off	Def	Tot	Ast	PF	Dq	Stl	TO	Blk	Pts	Avg
1946-47	3	-	-	3	6	.500	-	-	-	4	6	.667	-	-	-	0	4	-	-	-	-	10	3.3

Brooks, Scott • Guard • 5-11 • 165 • College: California-Irvine • Born Jul. 31, 1965 in French Camp, CA

Signed as free agent on Oct. 14, 1996. Re-signed as free agent on Sep. 29, 1997. Traded to Boston, with Walter McCarty, Dontaé Jones and John Thomas, for Chris Mills and two future second-round draft choices on Oct. 22, 1997. Also played for Philadelphia (1988-89 - 1989-90), Minnesota (1990-91 - 1991-92), Houston (1992-93 - 1994-95), Dallas (1994-95 - 1995-96), Cleveland (1997-98) and L.A. Clippers (1998-99).

Regular Season

Season	G	GS	Min	FG	FGA	Pct.	3P	3PA	Pct.	FT	FTA	Pct.	Off	Def	Tot	Ast	PF	Dq	Stl	TO	Blk	Pts	Avg
1996-97	38	0	251	19	39	.487	5	12	.417	14	15	.933	6	12	18	29	35	1	21	10	0	57	1.5

Playoffs

Season	G	GS	Min	FG	FGA	Pct.	3P	3PA	Pct.	FT	FTA	Pct.	Off	Def	Tot	Ast	PF	Dq	Stl	TO	Blk	Pts	Avg
1996-97	4	0	7	1	2	.500	0	0	-	1	1	1.000	0	0	0	0	0	0	0	0	0	3	0.8

Brown, Derrick • Forward • 6-8 • 220 • College: Xavier • Born Sep. 8, 1987 in Oakland, CA

Claimed off waivers Mar. 1, 2011. Became free agent following 2010-11 season. Also played for Charlotte (2009-10 - 2010-11, 2011-12).

Regular Season

Season	G	GS	Min	FG	FGA	Pct.	3P	3PA	Pct.	FT	FTA	Pct.	Off	Def	Tot	Ast	PF	Dq	Stl	TO	Blk	Pts	Avg
2010-11	8	0	88	12	18	.667	3	4	.750	7	13	.538	9	6	15	4	11	0	4	7	2	34	4.3

Playoffs

Season	G	GS	Min	FG	FGA	Pct.	3P	3PA	Pct.	FT	FTA	Pct.	Off	Def	Tot	Ast	PF	Dq	Stl	TO	Blk	Pts	Avg
2010-11	Did Not Play																						

Brown, Shannon • Guard • 6-4 • 205 • College: Michigan State • Born Nov. 29, 1985 in Maywood, IL

Signed to 10-day contracts on Feb. 27, 2014 and Mar. 10, 2014. Signed for remainder of season on Mar. 20, 2014. Waived on Jul. 23, 2014. Also played for Cleveland (2006-07 - 2007-08), Chicago (2007-08), L.A. Lakers (2008-09 - 2010-11), Phoenix (2011-12), San Antonio (2013-14) and Miami (2014-15).

Regular Season

Season	G	GS	Min	FG	FGA	Pct.	3P	3PA	Pct.	FT	FTA	Pct.	Off	Def	Tot	Ast	PF	Dq	Stl	TO	Blk	Pts	Avg
2013-14	19	0	148	16	38	.421	0	0	-	8	12	.667	6	9	15	4	12	0	12	10	0	40	2.1

Front Office

Players

Season in Review

NBA

Brunson, Erick (Rick) • Guard • 6-4 • 190 • College: Temple • Born Jun. 14, 1972 in Syracuse, NY

Signed as free agent on Oct. 23, 1997. Waived on Oct. 30, 1997. Signed as free agent on Jan. 21, 1999. Re-signed on Sep. 21, 1999. Became free agent following 1999-2000 season. Claimed off waivers on Nov. 27, 2000. Became free agent following 2000-01 season. Also played for Portland (1997-98, 2001-02), Boston (2000-01), Chicago (2002-03 - 2003-04), Toronto (2003-04), L.A. Clippers (2004-05), Seattle (2005-06) and Houston (2005-06).

Regular Season

Season	G	GS	Min	FG	FGA	Pct.	3P	3PA	Pct.	FT	FTA	Pct.	Off	Def	Tot	Ast	PF	Dq	Stl	TO	Blk	Pts	Avg
1998-99	17	0	95	6	21	.286	0	5	.000	5	18	.278	3	7	10	19	18	0	9	12	0	17	1.0
1999-00	37	0	289	29	70	.414	2	13	.154	11	18	.611	3	24	27	49	35	0	9	31	1	71	1.9
2000-01	15	0	66	8	19	.421	0	3	.000	4	6	.667	3	9	12	7	5	0	1	8	0	20	1.3
Totals	69	0	450	43	110	.391	2	21	.095	20	42	.476	9	40	49	75	58	0	19	51	1	108	1.6

Playoffs

Season	G	GS	Min	FG	FGA	Pct.	3P	3PA	Pct.	FT	FTA	Pct.	Off	Def	Tot	Ast	PF	Dq	Stl	TO	Blk	Pts	Avg
1998-99	9	0	18	2	5	.400	0	0	—	2	2	1.000	1	0	1	2	3	0	0	4	0	6	0.7
1999-00	3	0	4	0	1	.000	0	0	—	0	0	—	0	0	0	1	2	0	1	0	0	0	0.0
2000-01	2	0	4	0	1	.000	0	0	—	3	4	.750	0	0	0	0	0	0	0	1	0	3	1.5
Totals	14	0	26	2	7	.286	0	0	—	5	6	.833	1	0	1	3	5	0	1	5	0	9	0.6

Bryant, Emmette (Em) • Guard • 6-1 • 175 • College: DePaul • Born Nov. 4, 1938 in Chicago, IL

Selected in seventh round (52nd pick overall) of 1964 NBA Draft. Selected by Phoenix in 1968 NBA Expansion Draft. Also played for Boston (1968-69 – 1969-70) and Buffalo (1970-71 – 1971-72).

Regular Season

Season	G	GS	Min	FG	FGA	Pct.	3P	3PA	Pct.	FT	FTA	Pct.	Off	Def	Tot	Ast	PF	Dq	Stl	TO	Blk	Pts	Avg
1964-65	77	29	1332	145	436	.333	-	-	-	87	133	.654	-	-	167	167	212	3	-	-	-	377	4.9
1965-66	71	4	1193	212	449	.472	-	-	-	74	101	.733	-	-	170	216	215	4	-	-	-	498	7.0
1966-67	63	30	1593	236	577	.409	-	-	-	74	114	.649	-	-	273	218	231	4	-	-	-	546	8.7
1967-68	77	7	968	112	291	.385	-	-	-	59	86	.686	-	-	133	134	173	0	-	-	-	283	3.7
Totals	288	70	5086	705	1753	.402	-	-	-	294	434	.677	-	-	743	735	831	11	-	-	-	1704	5.9

Playoffs

Season	G	GS	Min	FG	FGA	Pct.	3P	3PA	Pct.	FT	FTA	Pct.	Off	Def	Tot	Ast	PF	Dq	Stl	TO	Blk	Pts	Avg
1966-67	4	0	76	5	21	.238	-	-	-	11	11	1.000	-	-	9	9	16	0	-	-	-	21	5.3
1967-68	5	0	75	4	13	.308	-	-	-	4	5	.800	-	-	14	7	13	0	-	-	-	12	2.4
Totals	9	0	151	9	34	.265	-	-	-	15	16	.938	-	-	23	16	29	0	-	-	-	33	3.7

Buckner, Cleveland (Bud) • Forward • 6-9 • 210 • College: Jackson State • Born Aug. 17, 1938 in Yazoo City, MS • Died Oct. 5, 2006

Selected in sixth round (51st pick overall) of 1961 NBA Draft. Signed on May 24, 1961. Waived on Nov. 12, 1962.

Regular Season

Season	G	GS	Min	FG	FGA	Pct.	3P	3PA	Pct.	FT	FTA	Pct.	Off	Def	Tot	Ast	PF	Dq	Stl	TO	Blk	Pts	Avg
1961-62	62	-	696	158	367	.431	-	-	-	83	133	.624	-	-	236	39	114	1	-	-	-	399	6.4
1962-63	6	-	27	5	10	.500	-	-	-	2	4	.500	-	-	4	5	6	0	-	-	-	12	2.0
Totals	68	-	723	163	377	.432	-	-	-	85	137	.620	-	-	240	44	120	1	-	-	-	411	6.0

Budd, David (Dave) • Forward • 6-6 • 210 • College: Wake Forest • Born Oct. 28, 1938 in Woodbury, NJ

Selected in second round (10th pick overall) of 1960 NBA Draft. Signed on Jul. 18, 1960. Selected by Chicago in 1961 NBA Expansion Draft. Traded from Chicago for rights to Charlie Tyra and Bob McNeill on May 16, 1961. Re-signed on Aug. 12, 1961.

Regular Season

Season	G	GS	Min	FG	FGA	Pct.	3P	3PA	Pct.	FT	FTA	Pct.	Off	Def	Tot	Ast	PF	Dq	Stl	TO	Blk	Pts	Avg
1960-61	61	-	1075	156	361	.432	-	-	-	87	134	.649	-	-	297	45	171	2	-	-	-	399	6.5
1961-62	79	-	1370	188	431	.436	-	-	-	138	231	.597	-	-	345	86	162	4	-	-	-	514	6.5
1962-63	78	-	1725	294	596	.493	-	-	-	151	202	.748	-	-	395	87	204	3	-	-	-	739	9.5
1963-64	73	-	1031	128	297	.431	-	-	-	84	115	.730	-	-	276	57	130	1	-	-	-	340	4.7
1964-65	62	4	1188	196	407	.482	-	-	-	121	170	.712	-	-	310	62	147	1	-	-	-	513	8.3
Totals	353	4	6389	962	2092	.460	-	-	-	581	852	.682	-	-	1623	337	814	11	-	-	-	2505	7.1

Bunch, Darnell (Greg) • Forward • 6-6 • 190 • College: California State-Fullerton • Born May 15, 1956 in San Bernardino, CA

Selected in second round (34th pick overall) of 1978 NBA Draft. Waived on Nov. 14, 1978.

Regular Season

Season	G	GS	Min	FG	FGA	Pct.	3P	3PA	Pct.	FT	FTA	Pct.	Off	Def	Tot	Ast	PF	Dq	Stl	TO	Blk	Pts	Avg
1978-79	12	0	97	9	26	.346	-	-	-	10	12	.833	9	8	17	14	10	0	3	5	3	28	2.3

Bunt, Richard (Dick) • Guard • 6-0 • 170 • College: New York University • Born Jul. 13, 1930 in Bayside, NY

Selected in 1952 NBA Draft. Also played for Baltimore (1952-53).

Regular Season

Season	G	GS	Min	FG	FGA	Pct.	3P	3PA	Pct.	FT	FTA	Pct.	Off	Def	Tot	Ast	PF	Dq	Stl	TO	Blk	Pts	Avg
1952-53	14	-	145	11	52	.212	-	-	-	16	23	.696	-	-	12	7	-	-	-	-	-	38	2.7

History

Playoffs

Fourth Estate

World's Most Famous Arena

Burden, Luther (Ticky) • Guard • 6-2 • 195 • College: Utah • Born Feb. 28, 1953 in Haines City, FL • Died Oct. 29, 2015

Selected in second round (26th pick overall) of 1975 NBA Draft. Also played for Virginia of ABA (1975-76).

Regular Season

Season	G	GS	Min	FG	FGA	Pct.	3P	3PA	Pct.	FT	FTA	Pct.	Off	Def	Tot	Ast	PF	Dq	Stl	TO	Blk	Pts	Avg
1976-77	61	2	608	148	352	.420	-	-	-	51	85	.600	26	40	66	62	88	0	47	-	1	347	5.7
1977-78	2	0	15	1	2	.500	-	-	-	0	0	—	0	0	0	1	1	0	1	0	0	2	1.0
Totals	63	2	623	149	354	.421	-	-	-	51	85	.600	26	40	66	63	89	0	48	-	1	349	5.5

Burton, Edward (Ed) • Forward • 6-6 • 235 • College: Michigan State • Born Aug. 13, 1939 in Blythville, AR • Died May 28, 2012

Waived in November 1961. Also played for St. Louis (1964-65).

Regular Season

Season	G	GS	Min	FG	FGA	Pct.	3P	3PA	Pct.	FT	FTA	Pct.	Off	Def	Tot	Ast	PF	Dq	Stl	TO	Blk	Pts	Avg
1961-62	8	-	28	7	14	.500	-	-	-	1	4	.250	-	-	5	1	3	0	-	-	-	15	1.9

Butcher, Donnis (Donnie) • Guard • 6-3 • 200 • College: Pikeville • Born Feb. 8, 1936 in Williamsport, KY • Died Oct. 8, 2012

Selected in seventh round (60th pick overall) of 1961 NBA Draft. Traded to Detroit, with Bob Duffy, in three-team deal on Dec. 16, 1963; Cincinnati sent Bob Boozer and cash to New York; Detroit sent Larry Staverman to Cincinnati and Johnny Egan to New York. Also played for Detroit (1963-64 – 1965-66).

Regular Season

Season	G	GS	Min	FG	FGA	Pct.	3P	3PA	Pct.	FT	FTA	Pct.	Off	Def	Tot	Ast	PF	Dq	Stl	TO	Blk	Pts	Avg
1961-62	47	-	479	48	155	.310	-	-	-	42	69	.609	-	-	79	51	63	0	-	-	-	138	2.9
1962-63	68	-	1193	172	424	.406	-	-	-	131	194	.675	-	-	180	138	164	1	-	-	-	475	7.0
1963-64	26	-	418	37	115	.322	-	-	-	42	66	.636	-	-	67	66	53	0	-	-	-	116	4.5
Totals	141	-	2090	257	694	.370	-	-	-	215	329	.653	-	-	326	255	280						

Front Office

Players

Season in Review

NBA

Calderon, Jose • Guard • 6-3 • 200 • Born Sep. 28, 1981 in Villanueva de la Serena, Spain

Traded by Dallas, with Samuel Dalembert, Wayne Ellington, Shane Larkin and two second-round 2014 draft picks for Tyson Chandler and Raymond Felton on Jun. 25, 2014. Traded to Chicago, with Jerian Grant and Robin Lopez, for Justin Holiday, Derrick Rose and 2017 second-round draft choice on Jun. 22, 2016. Also played for Toronto (2005-06 – 2012-13), Detroit (2012-13), Dallas (2013-14), L.A. Lakers (2016-17) and Atlanta (2016-17).

Regular Season

Season	G	GS	Min	FG	FGA	Pct.	3P	3PA	Pct.	FT	FTA	Pct.	Off	Def	Tot	Ast	PF	Dq	Stl	TO	Blk	Pts	Avg
2014-15	42	42	1270	147	354	.415	59	142	.415	29	32	.906	19	105	124	198	76	0	31	75	0	382	9.1
2015-16	72	72	2024	209	455	.459	84	203	.414	42	48	.875	22	207	229	298	135	1	63	87	7	544	7.6
Totals	114	114	3294	356	809	.440	143	345	.414	71	80	.888	41	312	353	496	211	1	94	162	7	926	8.1

Caldwell, James (Jim) • Center • 6-10 • 234 • College: Georgia Tech • Born Jan. 28, 1943 in Durham, NC

Waived on Oct. 29, 1967. Also played for New Jersey (1967-68) and Kentucky (1967-68 – 1968-69) of ABA.

Regular Season

Season	G	GS	Min	FG	FGA	Pct.	3P	3PA	Pct.	FT	FTA	Pct.	Off	Def	Tot	Ast	PF	Dq	Stl	TO	Blk	Pts	Avg
1967-68	2	0	7	0	1	.000	-	-	-	0	0	—	-	-	1	1	1	0	-	-	-	0	0.0

Camby, Marcus (MC) • Center/Forward • 6-11 • 245 • College: Massachusetts • Born Mar. 22, 1974 in Hartford, CT

Traded from Toronto for Charles Oakley, draft rights to Sean Marks and cash on Jun. 25, 1998. Traded to Denver, with Mark Jackson and draft rights to Maybner Hilario, for Antonio McDyess, draft rights to Frank Williams and 2003 second-round draft choice on Jun. 26, 2002. Traded from Houston, via sign-and-trade, for Toney Douglas, Josh Harrellson, Jerome Jordan and two future second-round draft choices on Jul. 11, 2012. Traded to Toronto, with Steve Novak, Quentin Richardson (via sign-and-trade), a first-round draft selection in the 2016 NBA Draft and second-round selections in 2014 and 2017, for Andrea Bargnani on Jul. 10, 2013. Also played for Toronto (1996-97 – 1997-98), Denver (2002-03 – 2007-08), L.A. Clippers (2008-09 – 2009-10), Portland (2009-10 - 2011-12) and Houston (2011-12).

Regular Season

Season	G	GS	Min	FG	FGA	Pct.	3P	3PA	Pct.	FT	FTA	Pct.	Off	Def	Tot	Ast	PF	Dq	Stl	TO	Blk	Pts	Avg
1998-99	46	0	945	136	261	.521	0	0	—	57	103	.553	102	151	253	12	131	2	29	39	74	329	7.2
1999-00	59	11	1548	226	471	.480	1	2	.500	148	221	.670	174	287	461	49	204	5	43	72	116	601	10.2
2000-01	63	63	2127	304	580	.524	1	8	.125	150	225	.667	196	527	723	52	205	4	66	63	136	759	12.0
2001-02	29	29	1007	130	290	.448	0	1	.000	62	99	.626	89	233	323	33	107	3	34	42	50	322	11.1
2012-13	24	4	250	17	53	.321	0	0	—	8	19	.421	24	56	80	14	28	0	7	15	14	42	1.8
Totals	221	107	5877	813	1655	.491	2	11	.182	425	667	.637	585	1254	1839	160	675	14	179	231	390	2053	9.3

Playoffs

Season	G	GS	Min	FG	FGA	Pct.	3P	3PA	Pct.	FT	FTA	Pct.	Off	Def	Tot	Ast	PF	Dq	Stl	TO	Blk	Pts	Avg
1998-99	20	3	509	81	143	.566	0	1	.000	45	73	.616	51	102	153	6	76	2	24	15	38	207	10.4
1999-00	16	0	386	29	86	.337	0	1	.000	19	31	.613	35	77	112	6	51	1	8	12	23	77	4.8
2000-01	4	4	141	10	26	.385	0	0	—	5	13	.385	4	28	32	7	18	1	2	2	9	25	6.3
2012-13	3	0	3	1	1	1.000	0	0	—	0	0	—	1	1	2	0	1	0	1	0	1	2	0.7
Totals	43	7	1039	121	256	.473	0	2	.000	69	117	.590	91	208	299	19	146	4	34	30	70	311	7.2

Campbell, Anthony (Tony/TC) • Forward/Guard • 6-7 • 215 • College: Ohio State • Born May 7, 1962 in Teaneck, NJ

Traded from Minnesota for future conditional draft choice on Sep. 13, 1992. Traded to Dallas, with conditional 1997 first-round draft choice, for Derek Harper on Jan. 6, 1994. Also played for Detroit (1984-85 – 1986-87), L.A. Lakers (1987-88 – 1988-89), Minnesota (1989-90 – 1991-92), Dallas (1993-94) and Cleveland (1994-95).

Regular Season

Season	G	GS	Min	FG	FGA	Pct.	3P	3PA	Pct.	FT	FTA	Pct.	Off	Def	Tot	Ast	PF	Dq	Stl	TO	Blk	Pts	Avg
1992-93	58	13	1062	194	396	.490	2	5	.400	59	87	.678	59	96	155	62	150	0	34	51	5	449	7.7
1993-94	22	11	379	63	128	.492	1	3	.333	30	37	.811	28	32	60	31	59	1	20	29	1	157	7.1
Totals	80	24	1441	257	524	.490	3	8	.375	89	124	.718	87	128	215	93	209	1	54	80	6	606	7.6

Playoffs

Season	G	GS	Min	FG	FGA	Pct.	3P	3PA	Pct.	FT	FTA	Pct.	Off	Def	Tot	Ast	PF	Dq	Stl	TO	Blk	Pts	Avg
1992-93	2	0	33	4	10	.400	0	1	.000	6	8	.750	2	2	4	2	7	0	1	3	0	14	7.0

Carlisle, Richard (Rick) • Guard • 6-5 • 210 • College: Virginia • Born Oct. 27, 1959 in Ogdensburg, NY

Signed as free agent on Nov. 30, 1987. Waived on Dec. 20, 1988. Also played for Boston (1984-85 – 1986-87) and New Jersey (1989-90).

Regular Season

Season	G	GS	Min	FG	FGA	Pct.	3P	3PA	Pct.	FT	FTA	Pct.	Off	Def	Tot	Ast	PF	Dq	Stl	TO	Blk	Pts	Avg
1987-88	26	0	204	29	67	.433	6	17	.353	10	11	.909	6	7	13	32	39	1	11	22	4	74	2.8
1988-89																							
Totals	26	0	204	29	67	.433	6	17	.353	10	11	.909	6	7	13	32	39	1	11	22	4	74	2.8

Playoffs

Season	G	GS	Min	FG	FGA	Pct.	3P	3PA	Pct.	FT	FTA	Pct.	Off	Def	Tot	Ast	PF	Dq	Stl	TO	Blk	Pts	Avg
1987-88	2	0	8	1	4	.250	0	2	.000	0	0	—	1	1	2	0	1	0	1	0	0	2	1.0

History

Playoffs

Fourth Estate

World's Most Famous Arena

Carter, Anthony • Guard • 6-2 • 200 • College: Hawaii • Born Jun. 16, 1975 in Atlanta, GA

Traded from Denver as part of three-team deal on Feb. 22, 2011; acquired with Carmelo Anthony, Renaldo Balkman, Chauncey Billups and Shelden Williams from Denver for Wilson Chandler, Danilo Gallinari, Raymond Felton, Timofey Mozgov, a future first-round draft selection, two future second-round selections, cash and future draft considerations; Minnesota also sent Corey Brewer to New York for Eddy Curry, Anthony Randolph and cash considerations, and sent Kosta Koufos to Denver in exchange for a future second round draft pick. Became free agent following 2010-11 season. Also played for Miami (1999-00 - 2002-03), San Antonio (2003-04), Minnesota (2004-05 - 2005-06), Denver (2006-07 - 2010-11) and Toronto (2011-12).

Regular Season

Season	G	GS	Min	FG	FGA	Pct.	3P	3PA	Pct.	FT	FTA	Pct.	Off	Def	Tot	Ast	PF	Dq	Stl	TO	Blk	Pts	Avg
2010-11	19	0	310	35	76	.461	8	28	.286	6	6	1.000	7	32	39	43	30	0	18	25	5	84	4.4

Playoffs

Season	G	GS	Min	FG	FGA	Pct.	3P	3PA	Pct.	FT	FTA	Pct.	Off	Def	Tot	Ast	PF	Dq	Stl	TO	Blk	Pts	Avg
2010-11	4	0	49	8	15	.533	1	3	.333	2	2	1.000	2	6	8	6	1	0	2	4	1	19	4.8

Carter, Clarence (Butch) • Guard • 6-5 • 180 • College: Indiana • Born Jun. 11, 1958 in Springfield, OH

Traded from Indiana for 1985 second-round draft choice on Oct. 19, 1984. Waived on Nov. 12, 1985. Also played for L.A. Lakers (1980-81), Indiana (1981-82 – 1983-84) and Philadelphia (1985-86).

Regular Season

Season	G	GS	Min	FG	FGA	Pct.	3P	3PA	Pct.	FT	FTA	Pct.	Off	Def	Tot	Ast	PF	Dq	Stl	TO	Blk	Pts	Avg
1984-85	69	11	1279	214	476	.450	11	43	.256	109	134	.813	36	59	95	167	151	1	57	109	5	548	7.9
1985-86	5	0	31	2	8	.250	0	1	.000	1	1	1.000	2	1	3	3	6	0	1	6	0	5	1.0
Totals	74	11	1310	216	484	.446	11	44	.250	110	135	.815	38	60	98	170	157	1	58	115	5	553	7.5

Carter, Reginald (Reggie) • Guard • 6-3 • 175 • College: St. John's (NY) • Born Oct. 10, 1957 in New York, NY • Died Dec. 24, 1999

Selected in second round (27th pick overall) of 1979 NBA Draft. Signed to contract on Sep. 1, 1980. Waived on Oct. 28, 1982.

Regular Season

Season	G	GS	Min	FG	FGA	Pct.	3P	3PA	Pct.	FT	FTA	Pct.	Off	Def	Tot	Ast	PF	Dq	Stl	TO	Blk	Pts	Avg
1980-81	60	0	536	59	179	.330	0	3	.000	51	69	.739	30	39	69	76	68	0	22	38	2	169	2.8
1981-82	75	1	923	119	280	.425	0	0	—	64	80	.800	35	60	95	130	124	1	36	78	6	302	4.0
Totals	135	1	1459	178	459	.388	0	3	.000	115	149	.772	65	99	164	206	192	1	58				



Front Office

Players

Season in Review

NBA

Cavenall, Ronnie • Center • 7-1 • 230 • College: Texas Southern • Born Apr. 30, 1959 in Beaumont, TX

Signed as free agent in Aug. 1984. Waived on Oct. 25, 1984. Signed as free agent on Nov. 9, 1984. Became free agent following 1984-85 season. Also played for New Jersey (1988-89).

Regular Season

Season	G	GS	Min	FG	FGA	Pct.	3P	3PA	Pct.	FT	FTA	Pct.	Off	Def	Tot	Ast	PF	Dq	Stl	TO	Blk	Pts	Avg
1984-85	53	2	653	28	86	.326	0	0	—	22	39	.564	53	113	166	19	123	2	12	45	42	78	1.5

Chandler, Tyson • Center • 7-1 • 245 • College: none • Born Oct. 2, 1982 in Hanford, CA

Traded from Dallas, via sign-and-trade, in three-way deal on Dec. 10, 2011; New York sent Ronny Turiaf, cash considerations and 2013 second-round draft choice to Washington and Andy Rautins to Dallas; Dallas sent 2012 second-round draft choice to Washington and draft rights to Ahmad Nivins and Giorgos Printezis to New York; Washington sent conditional future second-round draft choice to Dallas. Traded to Dallas, with Raymond Felton, for Jose Calderon, Samuel Dalembert, Wayne Ellington, Shane Larkin and two 2014 second-round draft choices on Jun. 25, 2014. Also played for Chicago (2001-02 – 2005-06), New Orleans/Oklahoma City (2006-07 – 2008-09), Charlotte (2009-10), Dallas (2010-11, 2014-15) and Phoenix (2015-16 – 2016-17).

Regular Season

Season	G	GS	Min	FG	FGA	Pct.	3P	3PA	Pct.	FT	FTA	Pct.	Off	Def	Tot	Ast	PF	Dq	Stl	TO	Blk	Pts	Avg	
2011-12	62	62	2061	241	355	.679	0	0	—	200	217	.921	6	2	689	212	40	56	186	3	56	102	89	11.3
2012-13	66	66	2164	255	400	.638	0	0	—	179	258	.694	269	434	703	62	188	2	42	87	75	689	10.4	
2013-14	55	55	1662	191	322	.593	0	1	.000	98	155	.632	159	370	529	59	145	2	36	71	63	480	8.7	
Totals	183	183	5886	687	1077	.638	0	3	.000	494	728	.679	640	1204	1844	177	519	7	134	260	227	1868	10.2	

Playoffs

Season	G	GS	Min	FG	FGA	Pct.	3P	3PA	Pct.	FT	FTA	Pct.	Off	Def	Tot	Ast	PF	Dq	Stl	TO	Blk	Pts	Avg
2011-12	5	5	167	11	25	.400	0	0	—	9	15	.600	18	27	45	4	18	1	7	15	7	31	6.2
2012-13	12	12	350	28	52	.538	0	0	—	12	16	.750	40	48	88	4	48	2	8	11	14	68	5.7
Totals	17	17	517	39	77	.506	0	0	—	21	31	.677	58	75	133	8	66	3	15	26	21	99	5.8

NBA All-Star

Season	Min	FG	FGA	Pct.	3P	3PA	Pct.	FT	FTA	Pct.	Off	Def	Tot	Ast	PF	Dq	Stl	TO	Blk	Pts
2013	17	2	5	.400	0	0	—	3	3	1.000	3	5	8	0	1	0	0	0	0	7

Chandler, Wilson (Ill W/Thrill) • Forward • 6-8 • 225 • College: DePaul • Born May 10, 1987 in Benton Harbor, MI

Selected in first round (23rd overall) of 2007 NBA Draft. Signed to contract on Jul. 27, 2007. Exercised third-year option on Oct. 23, 2008. Traded to Denver as part of three-team deal on Feb. 22, 2011; sent with Danilo Gallinari, Raymond Felton, Timofey Mozgov, a future first-round draft selection, two future second-round selections, cash and future draft considerations to Denver for Carmelo Anthony, Renaldo Balkman, Chauncey Billups, Anthony Carter and Shelden Williams; Minnesota also sent Corey Brewer to New York for Eddy Curry, Anthony Randolph and cash considerations, and sent Kosta Koufos to Denver in exchange for a future second round draft pick. Also played for Denver (2010-11 – 2016-17).

Regular Season

Season	G	GS	Min	FG	FGA	Pct.	3P	3PA	Pct.	FT	FTA	Pct.	Off	Def	Tot	Ast	PF	Dq	Stl	TO	Blk	Pts	Avg
2007-08	35	16	685	106	242	.438	9	30	.300	34	54	.630	38	89	127	33	83	1	15	27	16	255	7.3
2008-09	82	70	2735	455	1054	.432	103	314	.328	171	215	.795	91	354	445	170	250	2	71	139	75	1184	14.4
2009-10	65	64	2320	412	860	.479	40	150	.267	129	160	.806	93	255	348	138	184	3	46	108	49	993	15.3
2010-11	51	30	1759	328	712	.461	86	245	.351	96	119	.807	62	241	303	86	152	2	34	67	70	838	16.4
Totals	233	180	7499	1301	2868	.454	238	739	.322	430	548	.785	284	939	1223	427	669	8	166	341	210	3270	14.0

Chappell, Leonard (Len) • Forward • 6-8 • 240 • College: Wake Forest • Born Jan. 31, 1941 in Portage, PA

Purchased from Philadelphia on Oct. 21, 1963. Re-signed on Sep. 6, 1965. Selected by Chicago in 1966 NBA Expansion Draft. Also played for Syracuse/Philadelphia (1962-63 – 1963-64), Chicago (1966-67), Cincinnati (1966-67 – 1967-68), Detroit (1967-68), Milwaukee (1968-69 – 1969-70), Cleveland (1970-71), Atlanta (1970-71) and Dallas of ABA (1971-72).

Regular Season

Season	G	GS	Min	FG	FGA	Pct.	3P	3PA	Pct.	FT	FTA	Pct.	Off	Def	Tot	Ast	PF	Dq	Stl	TO	Blk	Pts	Avg
1963-64	78	—	2489	531	1183	.449	—	—	—	287	401	.716	—	—	767	83	212	1	—	—	—	1349	17.3
1964-65	43	3	655	145	367	.395	—	—	—	68	100	.680	—	—	140	15	73	0	—	—	—	358	8.3
1965-66	46	3	545	100	238	.420	—	—	—	46	78	.590	—	—	127	26	64	1	—	—	—	246	5.3
Totals	167	6	3689	776	1788	.434	—	—	—	401	579	.693	—	—	1034	124	349	2	—	—	—	1953	11.7

NBA All-Star

Season	Min	FG	FGA	Pct.	3P	3PA	Pct.	FT	FTA	Pct.	Off	Def	Tot	Ast	PF	Dq	Stl	TO	Blk	Pts
1964	12	1	5	.200	—	—	—	2	2	1.000	—	—	1	2	2	0	—	—	—	4

Cheeks, Maurice (Mo) • Guard • 6-1 • 180 • College: West Texas State • Born Sep. 8, 1956 in Chicago, IL

Traded from San Antonio for Rod Strickland on Feb. 21, 1990. Signed to extension on Mar. 1, 1990. Traded to Atlanta for Tim McCormick on Oct. 2, 1991. Also played for Philadelphia (1978-79 – 1988-89), San Antonio (1989-90), Atlanta (1991-92) and New Jersey (1992-93).

Regular Season

Season	G	GS	Min	FG	FGA	Pct.	3P	3PA	Pct.	FT	FTA	Pct.	Off	Def	Tot	Ast	PF	Dq	Stl	TO	Blk	Pts	Avg
1989-90	31	13	753	92	159	.579	3	7	.429	57	65	.877	11	62	73	151	32	0	42	36	5	244	7.9
1990-91	76	64	2147	241	483	.499	5	20	.250	105	129	.814	22	151	173	435	138	0	128	108	10	592	7.8
Totals	107	77	2900	333	642	.519	8	27	.296	162	194	.835	33	213	246	586	170	0	170	144	15	836	7.8

Playoffs

Season	G	GS	Min	FG	FGA	Pct.	3P	3PA	Pct.	FT	FTA	Pct.	Off	Def	Tot	Ast	PF	Dq	Stl	TO	Blk	Pts	Avg
1989-90	10	10	388	50	104	.481	0	4	.000	28	31	.903	12	27	39	85	21	0	17	19	2	128	12.8
1990-91	3	3	101	14	23	.609	1	3	.333	1	2	.500	3	6	9	16	9	0	3	8	1	30	10.0
Totals	13	13	489	64	127	.504	1	7	.143	29	33	.879	15	33	48	101	30	0	20	27	3	158	12.2

History

Playoffs

Fourth Estate

World's Most Famous Arena

Childs, Chris (Chili) • Guard • 6-3 • 195 • College: Boise State • Born Nov. 20, 1967 in Bakersfield, CA

Signed as free agent on Jul. 14, 1996. Traded, with 2001 first-round draft choice, to Toronto for Mark Jackson and Tyrone Bogues on Feb. 22, 2001. Also played for New Jersey (1994-95 – 1995-96, 2002-03) and Toronto (2000-01 – 2001-02).

Regular Season

Season	G	GS	Min	FG	FGA	Pct.	3P	3PA	Pct.	FT	FTA	Pct.	Off	Def	Tot	Ast	PF	Dq	Stl	TO	Blk	Pts	Avg
1996-97	65	61	2076	211	510	.414	70	181	.387	113	149	.758	22	169	191	398	213	6	78	180	11	605	9.3
1997-98	68	0	1599	149	354	.421	27	87	.310	104	126	.825	29	133	162	268	179	2	56	103	6	429	6.3
1998-99	48	0	1297	114	267	.427	36	94	.383	64	78	.821	18	115	133	193	156	0	44	85	1	328	6.8
1999-00	71	2	1675	146	357	.409	37	104	.356	47	59	.797	17	130	147	285	240	4	36	105	4	376	5.3
2000-01	51	5	1309	93	222	.419	20	64	.313	39	46	.848	14	124	138	236	160	2	37	98	7	245	4.8
Totals	303	68	7956	713	1710	.417	190	530	.358	367	458	.801	100	671	771	1380	948	14	251	571	29	1983	6.5

Playoffs

Season	G	GS	Min	FG	FGA	Pct.	3P	3PA	Pct.	FT	FTA	Pct.	Off	Def	Tot	Ast	PF	Dq	Stl	TO	Blk	Pts	Avg
1996-97	10	10	328	38	87	.437	9	26	.346	19	23	.826	9	40	49	59	39	1	20	28	0	104	10.4
1997-98	10	0	254	24	58	.414	4	13	.308	11	15	.733	5	20	25	33	29	0	6	23	0	63	6.3
1998-99	20	0	494	33	93	.355	9	28	.321	19													



Albert Hall Photography

Clifton, Nathaniel (Nat/Sweetwater) • Center • 6-6 • 235 • College: Xavier (LA) • Born Oct. 13, 1922 in Little Rock, AR • Died Aug. 31, 1990

Contract purchased from Harlem Globetrotters on May 24, 1950. Re-signed on Jun. 22, 1953, Aug. 2, 1954 & Aug. 8, 1955. Traded, with Harry Gallatin and Dick Atha, to Detroit for Mel Hutchins and Charlie Tyra on Apr. 3, 1957. Also played for Detroit (1957-58). Elected to Naismith Memorial Basketball Hall of Fame in 2014. **Born Clifton Nathaniel.**

Regular Season

Season	G	GS	Min	FG	FGA	Pct.	3P	3PA	Pct.	FT	FTA	Pct.	Off	Def	Tot	Ast	PF	Dq	Stl	TO	Blk	Pts	Avg
1950-51	65	-	211	656	.322	-	-	-	-	140	263	.532	-	-	491	162	269	13	-	-	-	562	8.6
1951-52	62	-	2101	244	729	.335	-	-	-	170	256	.664	-	-	731	209	277	8	-	-	-	658	10.6
1952-53	70	-	2496	272	794	.343	-	-	-	200	343	.583	-	-	761	231	274	6	-	-	-	744	10.6
1953-54	72	-	2179	257	699	.368	-	-	-	174	277	.628	-	-	528	176	215	0	-	-	-	688	9.6
1954-55	72	-	2390	360	932	.386	-	-	-	224	328	.683	-	-	612	198	221	2	-	-	-	944	13.1
1955-56	64	-	1537	213	541	.394	-	-	-	135	191	.707	-	-	386	151	189	4	-	-	-	561	8.8
1956-57	71	-	2231	308	818	.377	-	-	-	146	217	.673	-	-	557	164	243	5	-	-	-	762	10.7
Totals	476	-	12934	1865	5169	.361	-	-	-	1189	1875	.634	-	-	4066	1291	1688	38	-	-	-	4919	10.3

Playoffs

Season	G	GS	Min	FG	FGA	Pct.	3P	3PA	Pct.	FT	FTA	Pct.	Off	Def	Tot	Ast	PF	Dq	Stl	TO	Blk	Pts	Avg
1950-51	14	-	41	118	347	.347	-	-	-	18	46	.391	-	-	137	46	62	4	-	-	-	100	7.1
1951-52	14	-	462	39	133	.293	-	-	-	54	76	.711	-	-	133	34	67	4	-	-	-	132	9.4
1952-53	11	-	405	51	129	.395	-	-	-	30	47	.638	-	-	140	39	48	1	-	-	-	132	12.0
1953-54	4	4	125	8	27	.296	-	-	-	9	17	.529	-	-	39	6	15	0	-	-	-	25	6.3
1954-55	3	3	110	20	52	.385	-	-	-	19	24	.792	-	-	23	13	12	0	-	-	-	59	19.7
Totals	46	7	1102	159	459	.346	-	-	-	130	210	.619	-	-	472	138	204	9	-	-	-	448	9.7

NBA All-Star

Season	Min	FG	FGA	Pct.	3P	3PA	Pct.	FT	FTA	Pct.	Off	Def	Tot	Ast	PF	Dq	Stl	TO	Blk	Pts
1957	23	4	11	.364	-	-	-	0	0	-	-	-	11	3	1	0	-	-	-	8

Cluggish, Robert (Bob/Big Clugg) • Center • 6-10 • 235 • College: Kentucky • Born Sep. 18, 1917 in Marion, KY • Died Sep. 5, 2008

Signed on Nov. 15, 1946.

Regular Season

Season	G	GS	Min	FG	FGA	Pct.	3P	3PA	Pct.	FT	FTA	Pct.	Off	Def	Tot	Ast	PF	Dq	Stl	TO	Blk	Pts	Avg
1946-47	54	-	93	356	.261	-	-	-	-	52	91	.571	-	-	22	113	-	-	-	-	-	238	4.4

Playoffs

Season	G	GS	Min	FG	FGA	Pct.	3P	3PA	Pct.	FT	FTA	Pct.	Off	Def	Tot	Ast	PF	Dq	Stl	TO	Blk	Pts	Avg
1946-47	5	-	4	27	.148	-	-	-	-	0	2	.000	-	-	0	12	0	-	-	-	-	8	1.6

Cofield, Frederick (Fred) • Guard • 6-3 • 190 • College: Eastern Michigan • Born Jan. 4, 1962 in Ypsilanti, MI

Selected in fourth round (73rd pick overall) of 1985 NBA Draft. Signed to contract on Sep. 26, 1985. Waived on Oct. 20, 1986. Also played for Chicago (1986-87).

Regular Season

Season	G	GS	Min	FG	FGA	Pct.	3P	3PA	Pct.	FT	FTA	Pct.	Off	Def	Tot	Ast	PF	Dq	Stl	TO	Blk	Pts	Avg
1985-86	45	1	469	75	184	.408	3	15	.200	12	20	.600	6	40	46	82	65	1	20	49	3	165	3.7

Collins, Maurice (Mardy) • Guard • 6-6 • 220 • College: Temple • Born Aug. 4, 1984 in Philadelphia, PA

Selected in first round (29th pick overall) of 2007 NBA Draft. Signed to contract on Jul. 5, 2006. Traded to L.A. Clippers, with Zach Randolph, in exchange for Cuttino Mobley and Tim Thomas on Nov. 21, 2008. Also played for L.A. Clippers (2008-09 - 2009-10).

Regular Season

Season	G	GS	Min	FG	FGA	Pct.	3P	3PA	Pct.	FT	FTA	Pct.	Off	Def	Tot	Ast	PF	Dq	Stl	TO	Blk	Pts	Avg
2006-07	52	9	777	87	228	.382	13	47	.277	48	82	.585	28	76	104	83	75	0	32	57	3	235	4.5
2007-08	46	8	634	57	175	.326	8	32	.250	23	38	.605	19	56	75	89	56	0	24	56	8	145	3.2
2008-09	9	0	75	8	23	.348	0	3	.000	4	9	.444	2	6	8	10	7	0	2	5	0	20	2.2
Totals	107	17	1486	152	426	.357	21	82	.256	75	129	.581	49	138	187	182	138	0	58	118	11	400	3.7

Colone, Joseph (Joe/Bells) • Forward • 6-5 • 210 • College: Bloomsburg State • Born Jan. 23, 1924 in Berwick, PA • Died Jul. 1, 2009

Purchased from Saratoga of the ABL on Feb. 5, 1949.

Regular Season

Season	G	GS	Min	FG	FGA	Pct.	3P	3PA	Pct.	FT	FTA	Pct.	Off	Def	Tot	Ast	PF	Dq	Stl	TO	Blk	Pts	Avg
1948-49	15	-	35	113	.310	-	-	-	-	13	19	.684	-	-	9	25	-	-	-	-	-	83	5.5

Playoffs

Season	G	GS	Min	FG	FGA	Pct.	3P	3PA	Pct.	FT	FTA	Pct.	Off	Def	Tot	Ast	PF	Dq	Stl	TO	Blk	Pts	Avg
1948-49	4	-	7	30	.233	-	-	-	-	3	6	.500	-	-	3	13	0	-	-	-	-	17	4.3

Conley, Donald (Gene/Long Gene) • Forward • 6-8 • 245 • College: Washington State • Born Nov. 10, 1930 in Muskogee, OK • Died Jul. 4, 2017

Traded from Chicago for Phil Jordon and Cliff Luyk on Sep. 10, 1962. Retired following 1963-64 season. Also played for Boston (1952-53, 1958-59 - 1960-61).

Regular Season

Season	G	GS	Min	FG	FGA	Pct.	3P	3PA	Pct.	FT	FTA	Pct.	Off	Def	Tot	Ast	PF	Dq	Stl	TO	Blk	Pts	Avg
1962-63	70	-	1544	254	651	.390	-	-	-	122	186	.656	-	-	469	70	263	10	-	-	-	630	9.0
1963-64	46	-	551	74	189	.392	-	-	-	44	65	.677	-	-	156	21	124	2	-	-	-	192	4.2
Totals	116	-	2095	328	840	.390	-	-	-	166	251	.661	-	-	625	91	387	12	-	-	-	822	7.1

Front Office

Players

Season in Review

NBA

Cook, Bert (Heater) • Guard • 6-3 • 185 • College: Utah State • Born Apr. 26, 1929 in Ogden, UT • Died Nov. 24, 1998

Selected in 1952 NBA Draft. Signed on Aug. 11, 1952. Re-signed on Sep. 13, 1954 & Sep. 19, 1955.

Regular Season

Season	G	GS	Min	FG	FGA	Pct.	3P	3PA	Pct.	FT	FTA	Pct.	Off	Def	Tot	Ast	PF	Dq	Stl	TO	Blk	Pts	Avg
1954-55	37	-	424	42	133	.316	-	-	-	34	50	.680	-	-	72	33	39	0	-	-	-	118	3.2

Playoffs

Season	G	GS	Min	FG	FGA	Pct.	3P	3PA	Pct.	FT	FTA	Pct.	Off	Def	Tot	Ast	PF	Dq	Stl	TO	Blk	Pts	Avg
1954-55	1	1	20	4	6	.667	-	-	-	0	2	.000	-	-	0	2	3	0	-	-	-	8	8.0

Copeland, Chris • Forward • 6-8 • 225 • College: Colorado • Born Mar. 17, 1984 in Orange, NJ

Signed as free agent on Jul. 16, 2012. Became free agent following 2012-13 season. Also played for Indiana (2013-14 – 2014-15) and Milwaukee (2015-16).

Regular Season

Season	G	GS	Min	FG	FGA	Pct.	3P	3PA	Pct.	FT	FTA	Pct.	Off	Def	Tot	Ast	PF	Dq	Stl	TO	Blk	Pts	Avg
2012-13	56	13	862	182	380	.479	59	140	.421	63	83	.759	34	85	119	27	104	1	16	50	12	486	8.7

Playoffs

Season	G	GS	Min	FG	FGA	Pct.	3P	3PA	Pct.	FT	FTA	Pct.	Off	Def	Tot	Ast	PF	Dq	Stl	TO	Blk	Pts	Avg
2012-13	9	1	93	12	30	.400	11	23	.478	2	2	1.000	2	7	9	1	9	0	5	4	0	37	4.1

Copeland, Hollis • Forward • 6-6 • 180 • College: Rutgers • Born Dec. 20, 1955 in Trenton, NJ

Signed as free agent on Aug. 1, 1979. Released on Oct. 31, 1980. Signed as free agent on Jun. 11, 1981. Became free agent following 1981-82 season.

Regular Season

Season	G	GS	Min	FG	FGA	Pct.	3P	3PA	Pct.	FT	FTA	Pct.	Off	Def	Tot	Ast	PF	Dq	Stl	TO	Blk	Pts	Avg
1979-80	75	1	1142	182	368	.495	0	2	.000	63	86	.733	70	86	156	80	154	0	61	84	25	427	5.7

Did Not Play - Injured

Season	G	GS	Min	FG	FGA	Pct.	3P	3PA	Pct.	FT	FTA	Pct.	Off	Def	Tot	Ast	PF	Dq	Stl	TO	Blk	Pts	Avg
1980-81	-	-	-	-	-	-	-	-	-	-	-	-	-	-	-	-	-	-	-	-	-	-	-
1981-82	18	0	118	16	38	.421	0	0	—	5	6	.833	3	2	5	9	19	0	4	4	2	37	2.1

Totals 93 1 1260 198 406 .488 0 2 .000 68 92 .739 73 88 161 89 173 0 65 88 27 464 5.0**Crawford, Frederick** (Fred) • Guard • 6-4 • 190 • College: St. Bonaventure • Born Dec. 23, 1940 in New York, NY

Selected in fourth round (26th pick overall) of 1964 NBA Draft. Sold to L.A. Lakers on Jan. 12, 1968. Also played for L.A. Lakers (1967-68 – 1968-69), Milwaukee (1969-70), Buffalo (1970-71) and Philadelphia (1970-71).

Regular Season

Season	G	GS	Min	FG	FGA	Pct.	3P	3PA	Pct.	FT	FTA	Pct.	Off	Def	Tot	Ast	PF	Dq	Stl	TO	Blk	Pts	Avg
1966-67	19	0	192	44	116	.379	-	-	-	24	38	.632	-	-	48	12	39	0	-	-	-	112	5.9
1967-68	31	14	426	65	177	.367	-	-	-	37	59	.627	-	-	83	46	67	0	-	-	-	167	5.4

Totals 50 14 618 109 293 .372 - - - 61 97 .629 - - - 131 58 106 0 - - - 279 5.6

Playoffs

Season	G	GS	Min	FG	FGA	Pct.	3P	3PA	Pct.	FT	FTA	Pct.	Off	Def	Tot	Ast	PF	Dq	Stl	TO	Blk	Pts	Avg
1966-67	4	4	112	31	73	.425	-	-	-	6	12	.500	-	-	24	16	16	1	-	-	-	68	17.0

Crawford, Jamal • Guard • 6-5 • 190 • College: Michigan • Born Mar. 20, 1980 in Seattle, WA

Signed and traded from Chicago, with Jerome Williams, in exchange for Othella Harrington, Dikembe Mutombo, Cezary Trybanski and Frank Williams on Aug. 5, 2004. Traded to Golden State in exchange for Al Harrington on Nov. 21, 2008. Also played for Chicago (2000-01 – 2003-04), Golden State (2008-09), Atlanta (2009-10 – 2010-11), Portland (2011-12) and L.A. Clippers (2012-13 – 2016-17).

Regular Season

Season	G	GS	Min	FG	FGA	Pct.	3P	3PA	Pct.	FT	FTA	Pct.	Off	Def	Tot	Ast	PF	Dq	Stl	TO	Blk	Pts	Avg
2004-05	70	67	2688	437	1097	.398	185	512	.361	182	216	.843	33	170	203	302	135	0	92	148	19	1241	17.7
2005-06	79	27	2555	366	879	.416	101	293	.345	295	357	.826	36	212	248	301	150	0	87	175	15	1128	14.3
2006-07	59	36	2198	354	886	.400	103	322	.320	228	272	.838	44	145	189	259	114	0	57	162	8	1039	17.6
2007-08	80	80	3190	570	1391	.410	176	494	.356	329	381	.864	37	170	207	398	144	0	81	192	17	1645	20.6
2008-09	11	11	392	73	169	.432	35	77	.455	35	46	.761	2	15	17	48	13	0	9	26	0	216	19.6

Totals 299 221 11023 1800 4422 .407 600 1698 .353 1069 1272 .840 152 712 864 1308 556 0 326 703 59 5269 17.6**Crawford, Joe** • Guard • 6-5 • 210 • College: Kentucky • Born Jun. 17, 1986 in Detroit, MI

Signed to 10-day contract on Mar. 27, 2009. Signed for remainder of season on Apr. 6, 2009. Waived on Oct. 22, 2009.

Regular Season

Season	G	GS	Min	FG	FGA	Pct.	3P	3PA	Pct.	FT	FTA	Pct.	Off	Def	Tot	Ast	PF	Dq	Stl	TO	Blk	Pts	Avg
2008-09	2	0	23	3	10	.300	1	4	.250	2	2	1.000	1	3	4	1	2	0	1	0	0	9	4.5

History

Playoffs

Fourth Estate

World's Most Famous Arena

Cummings, Patrick (Pat/Cakes) • Forward • 6-9 • 235 • College: Cincinnati • Born Jul. 11, 1956 in Johnstown, PA • Died Jun. 26, 2012

Signed as veteran free agent on Jun. 27, 1984; Dallas agreed not to exercise its right of first refusal in exchange for 1985 third-round and 1986 second-round draft choices. Became free agent following 1987-88 season. Also played for Milwaukee (1979-80 – 1981-82), Dallas (1982-83 – 1983-84), Miami (1988-89 – 1989-90) and Utah (1990-91).

Regular Season

Season	G	GS	Min	FG	FGA	Pct.	3P	3PA	Pct.	FT	FTA	Pct.	Off	Def	Tot	Ast	PF	Dq	Stl	TO	Blk	Pts	Avg
1984-85	63	63	2069	410	797	.514	0	4	.000	177	227	.780	139	379	518	109	247	6	50	166	17	997	15.8
1985-86	31	30	1007	195	408	.478	0	2	.000	97	139	.698	92	188	280	47	136	7	27	87	12	487	15.7
1986-87	49	11	1056	172	382	.450	0	0	—	79	110	.718	123	189	312	38	145	2	26	85	7	423	8.6
1987-88	62	9	946	140	307	.456	0	1	.000	59	80	.738	82	153	235	37	143	0	20	65	10	339	5.5

Totals 205 113 5078 917 1894 .484 0 7 .000 412 556 .741 436 909 1345 231 671 15 123 403 46 2246 11.0

Playoffs

Season	G	GS	Min	FG	FGA	Pct.	3P	3PA	Pct.	FT	FTA	Pct.	Off	Def	Tot	Ast	PF	Dq	Stl	TO	Blk	Pts	Avg
1987-88	3	0	28	2	5	.400	0	—	—	3	4	.750	2	5	7	3	11	0	0	0	0	7	1.8

Cummings, Robert (Terry/T.C.) • Forward • 6-9 • 250 • College: DePaul • Born Mar. 15, 1961 in Chicago, IL

Traded from Philadelphia for Herb Williams and Ronnie Grandison on Feb. 19, 1998. Traded to Golden State, with John Starks and Chris Mills, for Latrell Sprewell on Jan. 21, 1999. Also played for San Diego (1982-83 – 1983-84), Milwaukee (1984-85 – 1988-89, 1995-96), San Antonio (1989-90 – 1994-95), Seattle (1996-97), Philadelphia (1997-98) and Golden State (1998-99 – 1999-2000).

Regular Season

Season	G	GS	Min	FG	FGA	Pct.	3P	3PA	Pct.	FT	FTA	Pct.	Off	Def	Tot	Ast	PF	Dq	Stl	TO	Blk	Pts	Avg
1997-98	30	1	529	103	216	.477	0	0	—	28	40	.700	42	93	135	26	79	0	16	34	5	234	7.8

Playoffs

Season	G	GS	Min	FG	FGA	Pct.	3P	3PA	Pct.	FT	FTA	Pct.	Off	Def	Tot	Ast	PF	Dq	Stl	TO	Blk	Pts	Avg
1997-98	8	1	120	15	34	.441	0	0	—	2	8	.250	11	24	35	5	23	0	4	7	2	32	4.0

Curry, Eddy • Center • 7-0 • 295 • College: none • Born Dec. 5, 1982 in Harvey, IL

Signed and traded from Chicago, with Antonio Davis, for Tim Thomas, Michael Sweetney, Jermaine Jackson, a 2006 first-round draft choice, second-round draft choices in 2007 and 2009, and the opportunity to exchange 2007 first-round draft choices on Oct. 4, 2005. Traded to Minnesota as part of three-team deal on Feb. 22, 2011; sent with Anthony Randolph and cash considerations to Minnesota for Corey Brewer; Denver sent Carmelo Anthony, Renaldo Balkman, Chauncey Billups, Anthony Carter and Shelden Williams to New York for Wilson Chandler, Danilo Gallinari, Raymond Felton, Timofey Mozgov, a future first-round draft selection, two future second-round selections, cash and future draft considerations; Minnesota also sent Kosta Koufos to Denver in exchange for a future second round draft pick. Also played for Chicago (2001-02 – 2004-05) and Miami (2011-12).

Regular Season

Season	G	GS	Min	FG	FGA	Pct.	3P	3PA	Pct.	FT	FTA	Pct.	Off	Def	Tot	Ast	PF	Dq	Stl	TO	Blk	Pts	Avg
2005-06	72	69	1865	336	597	.563	0	0	—	307	486	.632	145	287	432	19	239	4	28	179	56	979	13.6
2006-07	81	81	2849	585	1016	.576	1	1	1.000	405	659	.615	195	376	571	68	265	4	34	295	40	1576	19.5
2007-08	59	58	1530	297	544	.546	0	0	—	187	300	.623	111	164	275	32	157	2	14	126	29	781	13.2
2008-09	3	0	12	2	2	1.000	0	0	—	1	3	.333	0	4	4	0	5	0	0	2	0	5	1.7
2009-10	7	0	62	8	21	.381	0	0	—	10	17	.588	4	9									

Front Office

Players

Season in Review

NBA

Davis, Baron • Guard • 6-3 • 215 • College: California, Los Angeles • Born Apr. 13, 1979 in Los Angeles, CA

Signed as free agent on Dec. 19, 2012. Became free agent following 2011-12 season. Also played for Charlotte/New Orleans (1999-00 – 2004-05), Golden State (2004-05 – 2007-08), L.A. Clippers (2008-09 – 2010-11) and Cleveland (2010-11).

Regular Season

Season	G	GS	Min	FG	FGA	Pct.	3P	3PA	Pct.	FT	FTA	Pct.	Off	Def	Tot	Ast	PF	Dq	Stl	TO	Blk	Pts	Avg
2011-12	29	14	595	68	184	.370	26	85	.306	16	24	.667	13	43	56	135	61	0	34	76	3	178	6.1

Playoffs

Season	G	GS	Min	FG	FGA	Pct.	3P	3PA	Pct.	FT	FTA	Pct.	Off	Def	Tot	Ast	PF	Dq	Stl	TO	Blk	Pts	Avg
2011-12	4	4	97	11	23	.478	4	14	.286	5	5	1.000	0	3	3	13	15	0	0	13	0	31	7.8

Davis, Ben • Forward • 6-9 • 240 • College: Arizona • Born Dec. 26, 1972 in Vero Beach, FL

Signed to first of two consecutive 10-day contracts on Feb. 28, 1998. Re-signed for remainder of season on Mar. 20, 1998. Signed as free agent on Jan. 21, 1999. Became free agent following 1998-99 season. Also played for Phoenix (1996-97, 1999-2000).

Regular Season

Season	G	GS	Min	FG	FGA	Pct.	3P	3PA	Pct.	FT	FTA	Pct.	Off	Def	Tot	Ast	PF	Dq	Stl	TO	Blk	Pts	Avg
1997-98	7	0	13	2	10	.200	0	0	—	0	0	—	6	0	6	0	3	0	1	0	0	4	0.6
1998-99	8	0	21	7	17	.412	0	0	—	3	6	.500	9	2	11	3	4	0	0	1	0	17	2.1
Totals	15	0	34	9	27	.333	0	0	—	3	6	.500	15	2	17	3	7	0	1	1	0	21	1.4

Davis, Hubert (The Maestro) • Guard • 6-5 • 183 • College: North Carolina • Born May 17, 1970 in Winston-Salem, NC

Selected in first round (20th pick overall) of 1992 NBA Draft. Traded to Toronto for 1997 first-round draft choice on Jul. 24, 1996. Also played for Toronto (1996-97), Dallas (1997-98 – 2000-01), Washington (2000-01 – 2001-02), Detroit (2002-03) and New Jersey (2003-04).

Regular Season

Season	G	GS	Min	FG	FGA	Pct.	3P	3PA	Pct.	FT	FTA	Pct.	Off	Def	Tot	Ast	PF	Dq	Stl	TO	Blk	Pts	Avg
1992-93	50	2	815	110	251	.438	6	19	.316	43	54	.796	13	43	56	83	71	1	22	45	4	269	5.4
1993-94	56	27	1333	238	505	.471	53	132	.402	85	103	.825	23	44	67	165	118	0	40	76	4	614	11.0
1994-95	82	4	1697	296	617	.480	131	288	.455	97	120	.808	30	80	110	150	146	1	35	87	11	820	10.0
1995-96	74	14	1773	275	566	.486	127	267	.476	112	129	.868	35	88	123	103	120	1	31	63	8	789	10.7
Totals	262	47	5618	919	1939	.474	317	706	.449	337	406	.830	101	255	356	501	455	3	128	271	27	2492	9.5

Playoffs

Season	G	GS	Min	FG	FGA	Pct.	3P	3PA	Pct.	FT	FTA	Pct.	Off	Def	Tot	Ast	PF	Dq	Stl	TO	Blk	Pts	Avg
1992-93	7	0	96	14	25	.560	1	2	.500	2	3	.667	1	5	6	5	8	0	6	9	0	31	4.4
1993-94	23	7	396	44	121	.364	10	35	.286	23	32	.719	5	16	21	26	43	0	5	23	3	121	5.3
1994-95	11	0	184	17	48	.354	10	27	.370	2	2	1.000	0	7	7	9	20	0	1	9	5	46	4.2
1995-96	8	0	145	17	31	.548	10	19	.526	9	11	.818	4	8	12	4	12	0	0	7	0	53	6.6
Totals	49	7	821	92	225	.409	31	83	.373	36	48	.750	10	36	46	44	83	0	12	48	8	251	5.1

Davis, Melvyn (Mel/Killer) • Forward • 6-7 • 220 • College: St. John's (NY) • Born Nov. 9, 1950 in New York, NY

Selected in first round (14th pick overall) of 1973 NBA Draft. Waived on Dec. 10, 1976. Also played for N.Y. Nets (1976-77).

Regular Season

Season	G	GS	Min	FG	FGA	Pct.	3P	3PA	Pct.	FT	FTA	Pct.	Off	Def	Tot	Ast	PF	Dq	Stl	TO	Blk	Pts	Avg
1973-74	30	0	167	33	95	.347	-	-	-	12	16	.750	17	37	54	8	36	0	3	-	4	78	2.6
1974-75	62	15	903	154	395	.390	-	-	-	48	70	.686	70	251	321	54	105	0	16	-	8	356	5.7
1975-76	42	2	408	76	193	.394	-	-	-	22	29	.759	43	105	148	31	56	0	16	-	5	174	4.1
1976-77	22	7	342	41	110	.373	-	-	-	22	31	.710	30	70	100	24	45	0	9	-	1	104	4.7
Totals	156	24	1820	304	793	.383	-	-	-	104	146	.712	160	463	623	117	242	0	44	-	18	712	4.6

Playoffs

Season	G	GS	Min	FG	FGA	Pct.	3P	3PA	Pct.	FT	FTA	Pct.	Off	Def	Tot	Ast	PF	Dq	Stl	TO	Blk	Pts	Avg
1973-74	4	0	12	6	12	.500	-	-	-	0	0	—	2	3	5	0	1	0	0	-	0	12	3.0
1974-75	3	0	28	5	12	.417	-	-	-	2	2	1.000	0	4	4	2	0	0	0	-	0	12	4.0
Totals	7	0	40	11	24	.458	-	-	-	2	2	1.000	2	7	9	2	3	0	0	-	0	24	3.4

Davis, Michael (Mike) • Forward • 6-10 • 230 • College: Maryland • Born Aug. 2, 1956 in Jacksonville, FL

Signed as free agent in Aug. 1982. Waived on Oct. 26, 1982. Signed to first of two consecutive 10-day contracts on Feb. 23, 1983. Signed for remainder of season on Mar. 14, 1983. Waived in Apr. 1983.

Regular Season

Season	G	GS	Min	FG	FGA	Pct.	3P	3PA	Pct.	FT	FTA	Pct.	Off	Def	Tot	Ast	PF	Dq	Stl	TO	Blk	Pts	Avg
1982-83	8	0	28	4	10	.400	0	0	—	6	10	.600	3	7	10	0	4	0	0	0	4	14	1.8

Playoffs

Season	G	GS	Min	FG	FGA	Pct.	3P	3PA	Pct.	FT	FTA	Pct.	Off	Def	Tot	Ast	PF	Dq	Stl	TO	Blk	Pts	Avg
1982-83	1	0	1	0	0	—	0	0	—	0	0	—	0	0	0	0	0	0	0	0	0	0	0.0

History

Playoffs

Fourth Estate

World's Most Famous Arena

DeBusschere, David (Dave) • Forward • 6-6 • 235 • College: Detroit • Born Oct. 16, 1940 in Detroit, MI • Died May 14, 2003

Traded from Detroit for Walt Bellamy and Howard Komives on Dec. 19, 1968. Retired following 1973-74 season. Also played for Detroit (1962-63 – 1968-69). Elected to Naismith Memorial Basketball Hall of Fame in 1982.

Regular Season


Season	G	GS	Min	FG	FGA	Pct.	3P	3PA	Pct.	FT	FTA	Pct.	Off	Def	Tot	Ast	PF	Dq	Stl	TO	Blk	Pts	Avg
1968-69	47	47	1851	317	717	.442	-	-	-	135	198	.682	-	-	535	128	179	5	-	-	-	769	16.4
1969-70	79	79	2827	488	1082	.451	-	-	-	176	256	.688	-	-	790	194	244	2	-	-	-	1152	14.6
1970-71	81	81	2891	523	1243	.421	-	-	-	217	312	.696	-	-	901	220	237	2	-	-	-	1263	15.6
1971-72	80	80	3072	520	1218	.427	-	-	-	193	265	.728	-	-	901	291	219	1	-	-	-	1233	15.4
1972-73	77	77	2827	532	1224	.435	-	-	-	194	260	.746	-	-	787	259	215	1	-	-	-	1258	16.3
1973-74	71	71	2699	559	1212	.461	-	-	-	164	217	.756	134	623	755	253	222	2	67	-	39	1282	18.1
Totals	435	435	15967	2939	6696	.439	-	-	-	1079	1508	.716	134	623	4671	1345	1316	13	67	-	39	6957	16.0

Playoffs

Season	G	GS	Min	FG	FGA	Pct.	3P	3PA	Pct.	FT	FTA	Pct.	Off	Def	Tot	Ast	PF	Dq	Stl	TO	Blk	Pts	Avg
1968-69	10	10	419	61	174	.351	-	-	-	41	50	.820	-	-	148	33	43	0	-	-	-	163	16.3
1969-70	19	19	701	130	309	.421	-	-	-	45	68	.662	-	-	220	46	63	1	-	-	-	305	16.1
1970-71	12	12	488	84	202	.416	-	-	-	29	44	.659	-	-	156	22	40	1	-	-	-	197	16.4
1971-72	16	16	616	109	242	.450	-	-	-	48	64	.750	-	-	193	37	51	2	-	-	-	266	16.6
1972-73	17	17	632	117	265	.442	-	-	-	31	40	.775	-	-	179	58	57	0	-	-	-	265	15.6
1973-74	12	9	404	63	166	.380	-	-	-	18	29	.621	25	74	99	38	36	0	7	-	4	144	12.0
Totals	86	83	3260	564	1358	.415	-	-	-	212	295	.719	25	74	995	234	290	4	7	-	4	1340	15.6

NBA All-Star

Season	Min	FG	FGA	Pct.	3P	3PA	Pct.
--------	-----	----	-----	------	----	-----	------



From the lens of George Kalinsky

Donovan, Henry (Harry) • Guard • 6-2 • 190 • College: Muhlenberg • Born Sep. 10, 1926 in Union City, NJ

Selected in second round of 1949 NBA Draft. Signed on Aug. 19, 1949. Re-signed on Jun. 29, 1950.

Regular Season

Season	G	GS	Min	FG	FGA	Pct.	3P	3PA	Pct.	FT	FTA	Pct.	Off	Def	Tot	Ast	PF	Dq	Stl	TO	Blk	Pts	Avg
1949-50	45	-	-	90	275	.327	-	-	-	73	106	.689	-	-	-	38	107	-	-	-	-	253	5.6

Playoffs

Season	G	GS	Min	FG	FGA	Pct.	3P	3PA	Pct.	FT	FTA	Pct.	Off	Def	Tot	Ast	PF	Dq	Stl	TO	Blk	Pts	Avg
1949-50	3	-	-	0	4	.000	-	-	-	2	2	1.000	-	-	-	0	4	0	-	-	-	2	0.7

Donovan, William (Billy/Billy The Kid) • Guard • 5-11 • 171 • College: Providence • Born May 30, 1965 in Rockville Centre, NY

Signed as free agent on Dec. 11, 1987. Waived on Mar. 28, 1988.

Regular Season

Season	G	GS	Min	FG	FGA	Pct.	3P	3PA	Pct.	FT	FTA	Pct.	Off	Def	Tot	Ast	PF	Dq	Stl	TO	Blk	Pts	Avg
1987-88	44	0	364	44	109	.404	0	7	.000	17	21	.810	5	20	25	87	33	0	16	42	1	105	2.4

Douglas, Toney • Guard • 6-2 • 185 • College: Florida State • Born Mar. 16, 1986 in Tampa, FL

Selected by L.A. Lakers in first round (29th overall) of 2009 NBA Draft. Traded from L.A. Lakers for 2011 second-round draft choice and cash considerations on Jun. 25, 2009. Signed to contract on Jul. 9, 2009. Exercised third-year option on Oct. 24, 2010. Traded to Houston, with Josh Harrellson, Jerome Jordan and two future second-round draft choices, for Marcus Camby, via sign-and-trade, on Jul. 11, 2012. Also played for Houston (2012-13), Sacramento (2012-13), Golden State (2013-14), Miami (2013-14), New Orleans (2014-15 – 2015-16) and Memphis (2016-17).

Regular Season

Season	G	GS	Min	FG	FGA	Pct.	3P	3PA	Pct.	FT	FTA	Pct.	Off	Def	Tot	Ast	PF	Dq	Stl	TO	Blk	Pts	Avg
2009-10	56	12	1087	179	391	.458	68	175	.389	55	68	.809	40	68	108	112	116	0	42	55	3	481	8.6
2010-11	81	9	1971	314	755	.416	143	383	.373	85	107	.794	65	179	244	244	177	0	89	89	4	856	10.6
2011-12	38	9	656	94	290	.324	27	117	.231	22	26	.846	16	56	72	77	55	0	29	56	1	237	6.2
Totals	175	30	3714	587	1436	.409	238	675	.353	162	201	.806	121	303	424	433	348	0	160	200	8	1574	9.0

Playoffs

Season	G	GS	Min	FG	FGA	Pct.	3P	3PA	Pct.	FT	FTA	Pct.	Off	Def	Tot	Ast	PF	Dq	Stl	TO	Blk	Pts	Avg
2010-11	4	3	112	15	41	.366	7	18	.389	6	6	1.000	2	11	13	9	12	0	2	4	0	43	10.8
2011-12	1	0	8	1	1	1.000	0	0	---	0	0	---	0	0	0	0	0	0	0	0	0	2	2.0
Totals	5	3	120	16	42	.381	7	18	.389	6	6	1.000	2	11	14	9	12	0	2	4	0	45	9.0

Dudley, Chris (Duds/Dr. Crash) • Center • 6-11 • 260 • College: Yale • Born Feb. 22, 1965 in Stamford, CT

Traded from Portland for 1998 first-round draft choice in three-team deal for 1998 first-round draft choice on Oct. 10, 1997; Knicks traded John Wallace to Toronto for 1998 first-round draft choice; Toronto sent future second-round draft choice to Portland. Traded to Phoenix, with 2001 first-round draft choice, as part of four-team deal on Sep. 20, 2000; Knicks acquired Glen Rice, Travis Knight and 2001 first-round draft choice from L.A. Lakers, Luc Longley from Phoenix and Vladimir Stepania, Lazaro Borrell, Vernon Maxwell, a 2001 first-round draft choice and two 2001 second-round draft choices from Seattle; traded Patrick Ewing to Seattle. Also played for Cleveland (1987-88 – 1989-90), New Jersey (1989-90 – 1992-93), Portland (1993-94 – 1996-97, 2001-02 - 2002-03) and Phoenix (2000-01).

Regular Season

Season	G	GS	Min	FG	FGA	Pct.	3P	3PA	Pct.	FT	FTA	Pct.	Off	Def	Tot	Ast	PF	Dq	Stl	TO	Blk	Pts	Avg
1997-98	51	22	858	58	143	.406	0	0	---	41	92	.446	108	167	275	21	139	4	13	44	51	157	3.1
1998-99	46	16	685	48	109	.440	0	0	---	19	40	.475	79	114	193	7	116	1	13	24	38	115	2.5
1999-00	47	3	459	23	67	.343	0	0	---	9	27	.333	63	73	136	5	95	2	7	18	21	55	1.2
Totals	144	41	2002	129	319	.404	0	0	---	69	159	.434	250	354	604	33	350	7	33	86	110	327	2.3

Playoffs

Season	G	GS	Min	FG	FGA	Pct.	3P	3PA	Pct.	FT	FTA	Pct.	Off	Def	Tot	Ast	PF	Dq	Stl	TO	Blk	Pts	Avg
1997-98	6	3	53	3	9	.333	0	0	---	2	4	.500	6	12	18	0	16	0	2	2	1	8	1.3
1998-99	18	6	294	16	38	.421	0	0	---	11	28	.393	27	55	82	5	63	2	9	9	8	43	2.4
1999-00	5	2	43	1	2	.500	0	0	---	2	2	1.000	5	7	12	2	11	0	1	1	1	4	0.8
Totals	29	11	390	20	49	.408	0	0	---	15	34	.441	38	74	112	7	90	2	12	12	10	55	1.9

Duffy, Robert (Bob) • Guard • 6-3 • 185 • College: Colgate • Born Sep. 26, 1940 in Cold Springs, NY

Purchased from St. Louis on Nov. 11, 1963. Traded, with Donnis Butcher, to Detroit in three-team deal on Dec. 16, 1963; Cincinnati sent Bob Boozer and cash to New York; Detroit sent Larry Staverman to Cincinnati and Johnny Egan to New York. Also played for St. Louis (1962-63 - 1963-64) and Detroit (1963-64 – 1964-65).

Regular Season

Season	G	GS	Min	FG	FGA	Pct.	3P	3PA	Pct.	FT	FTA	Pct.	Off	Def	Tot	Ast	PF	Dq	Stl	TO	Blk	Pts	Avg
1963-64	4	-	50	5	19	.263	-	-	-	6	8	.750	-	-	6	5	0	0	-	-	-	16	4.0

Duhon, Chris (C-Du) • Guard • 6-1 • 185 • College: Duke • Born Aug. 31, 1982 in Mamou, LA

Signed as free agent on Jul. 9, 2009. Became free agent following 2009-10 season. Also played for Chicago (2004-05 – 2007-08), Orlando (2010-11 – 2011-12) and L.A. Lakers (2012-13).

Regular Season

Season	G	GS	Min	FG	FGA	Pct.	3P	3PA	Pct.	FT	FTA	Pct.	Off	Def	Tot	Ast	PF	Dq	Stl	TO	Blk	Pts	Avg
2008-09	79	78	2906	287	681	.421	127	325	.391	179	209	.856	45	201	246	566	126	1	72	221	7	880	11.1
2009-10	67	59	2072	168	251	.373	90	258	.349	68	95	.716	28	150	178	378	83	0	59	110	3	494	7.4
Totals	146	137	4978	455	1132	.402	217	583	.372	247	304	.813	73	351	424	944	209	1	131	331	10	1374	9.4

Dukes, Walter • Center • 7-0 • 220 • College: Seton Hall • Born Jun. 23, 1930 in Youngstown, OH • Died Mar. 14, 2001

Selected in first round (eighth overall — territorial choice) of 1953 NBA Draft. Purchased from the Harlem Globetrotters on Sep. 30, 1955. Traded to Minneapolis, with draft rights to Burdette Halderson, for Slater Martin, Jerry Bird and a player to be named later on Oct. 26, 1956. Also played for Harlem Globetrotters (1953-54 - 1954-55), Minneapolis (1956-57) and Detroit (1957-58 - 1962-63).

Regular Season																							
Season	G	GS	Min	FG	FGA	Pct.	3P	3PA	Pct.	FT	FTA	Pct.	Off	Def	Tot	Ast	PF	Dq	Stl	TO	Blk	Pts	Avg
1955-56	60	-	1290	149	370	.403	-	-	-	167	236	.708	-	-	443	39	211	12	-	-	-	465	7.8

Early, Cleanthony • Forward • 6-8 • 220 • College: Wichita State • Born Apr. 17, 1991 in Dec. 27, 1967 in The Bronx, NY

Selected in second round (34th pick overall) of 2014 NBA Draft. Signed on Aug. 1, 2014. Re-signed on Oct. 18, 2016. Waived on Oct. 21, 2016.

Regular Season																							
Season	G	GS	Min	FG	FGA	Pct.	3P	3PA	Pct.	FT	FTA	Pct.	Off	Def	Tot	Ast	PF	Dq	Stl	TO	Blk	Pts	Avg
2014-15	39	7	647	76	214	.355	22	84	.262	36	48	.750	22	75	97	36	57	0	24	40	12	210	5.4
2015-16	17	2	154	12	40	.300	4	15	.267	3	4	.750	4	22	26	6	16	1	2	9	3	31	1.8
Totals	56	9	801	88	254	.346	26	99	.263	39	52	.750	26	97	123	42	73	1	26	49	15	241	4.3

Eddie, Patrick • Center • 6-11 • 240 • College: Mississippi • Born Dec. 27, 1967 in Milwaukee, WI

Signed as free agent on Aug. 14, 1991. Became free agent following 1991-92 season.

Regular Season																							
Season	G	GS	Min	FG	FGA	Pct.	3P	3PA	Pct.	FT	FTA	Pct.	Off	Def	Tot	Ast	PF	Dq	Stl	TO	Blk	Pts	Avg
1991-92	4	0	13	2	9	.222	0	0	—	0	0	—	0	1	1	0	3	0	0	0	0	4	1.0

Egan, John (Johnny) • Guard • 6-0 • 180 • College: Providence • Born Jan. 31, 1939 in Hartford, CT

Traded from Detroit in three-team deal on Dec. 16, 1963; New York sent Donnis Butcher and Bob Duffy to Detroit; Cincinnati sent Bob Boozer and cash to New York; Detroit sent Larry Staverman to Cincinnati. Traded to Baltimore, with Johnny Green, Jim Barnes and cash, for Walt Bellamy on Nov. 1, 1965. Also played for Detroit (1961-62 — 1963-64), Baltimore (1965-66 - 1967-68), L.A. Lakers (1968-69 — 1969-70) Cleveland (1970-71) and San Diego/Houston (1970-71 - 1971-72).

Regular Season																							
Season	G	GS	Min	FG	FGA	Pct.	3P	3PA	Pct.	FT	FTA	Pct.	Off	Def	Tot	Ast	PF	Dq	Stl	TO	Blk	Pts	Avg
1963-64	42	-	1488	229	502	.456	-	-	-	136	175	.777	-	-	129	242	104	1	-	-	-	594	14.1
1964-65	74	26	1664	258	529	.488	-	-	-	162	199	.814	-	-	143	252	139	0	-	-	-	678	9.2
1965-66	7	0	58	5	16	.313	-	-	-	7	10	.700	-	-	2	14	4	0	-	-	-	17	2.4
Totals	123	26	3210	492	1047	.470	-	-	-	305	384	.794	-	-	274	508	247	1	-	-	-	1289	10.5

Eisley, Howard • Guard • 6-2 • 180 • College: Boston College • Born Dec. 4, 1972 in Detroit, MI

Traded from Dallas in three-team deal on Aug. 10, 2001; New York sent Glen Rice to Houston and Tyrone Bogues to Dallas; Houston signed and traded Shandon Anderson to New York; Dallas sent the draft rights to Kyle Hill to Houston. Traded to Phoenix, with Charlie Ward, Antonio McDyess, Maciej Lampe, draft right to Milos Vujanic, a 2004 first-round draft choice and a future first-round draft choice, for Anfernee Hardaway, Stephon Marbury and Cezary Trybanski on Jan. 5, 2004. Also played for Minnesota (1994-95), San Antonio (1994-95), Utah (1995-96 — 1999-2000, 2004-05), Dallas (2000-01), Phoenix (2003-04), L.A. Clippers (2005-06) and Denver (2005-06).

Regular Season																							
Season	G	GS	Min	FG	FGA	Pct.	3P	3PA	Pct.	FT	FTA	Pct.	Off	Def	Tot	Ast	PF	Dq	Stl	TO	Blk	Pts	Avg
2001-02	39	0	609	59	175	.337	14	58	.241	39	49	.796	9	40	49	100	55	0	24	53	3	171	4.4
2002-03	82	76	2243	262	628	.417	131	337	.389	89	105	.848	24	162	186	444	222	1	71	149	9	744	9.1
2003-04	33	23	730	80	202	.396	28	85	.329	32	36	.889	7	59	66	156	85	1	30	50	3	220	6.7
Totals	154	99	3582	401	1005	.399	173	480	.360	160	190	.842	40	261	301	700	362	2	125	252	15	1135	7.4

Elefson, Eugene (Ray) • Forward • 6-8 • 230 • College: West Texas A&M • Born Nov. 18, 1922 in Brookings, SD • Died Oct. 7, 1994

Traded from Rochester for Paul Noel on Aug. 10, 1950. Waived in December 1950. Also played for Minneapolis (1948-49) and Waterloo (1948-49).

Regular Season																							
Season	G	GS	Min	FG	FGA	Pct.	3P	3PA	Pct.	FT	FTA	Pct.	Off	Def	Tot	Ast	PF	Dq	Stl	TO	Blk	Pts	Avg
1950-51	3	-	-	0	4	.000	-	-	-	4	4	1.000	-	-	8	0	6	0	-	-	-	4	1.3

Elmore, Leonard (Len) • Center • 6-10 • 220 • College: Maryland • Born Mar. 28, 1952 in New York, NY

Signed to offer sheet on Jun. 23, 1983; New Jersey matched offer and traded for 1984 second-round draft choice on Jun. 24, 1983. Retired following 1983-84 season. Also played for Indiana of ABA (1974-75 — 1975-76), Indiana (1976-77 — 1978-79), Kansas City (1979-80), Milwaukee (1980-81) and New Jersey (1981-82 — 1982-83).

Regular Season																							
Season	G	GS	Min	FG	FGA	Pct.	3P	3PA	Pct.	FT	FTA	Pct.	Off	Def	Tot	Ast	PF	Dq	Stl	TO	Blk	Pts	Avg
1983-84	65	5	832	64	157	.408	0	0	—	27	38	.711	62	103	165	30	153	3	29	46	30	155	2.4

Playoffs																							
Season	G	GS	Min	FG	FGA	Pct.	3P	3PA	Pct.	FT	FTA	Pct.	Off	Def	Tot	Ast	PF	Dq	Stl	TO	Blk	Pts	Avg
1983-84	-	-	-	-	-	-	-	-	-	-	-	-	-	-	-	-	-	-	-	-	-	-	-

Did Not Play - Coach's Decision

Ewing, Patrick (The Big Fella/Beast) • Center • 7-0 • 255 • College: Georgetown • Born Aug. 5, 1962 in Kingston, Jamaica

Selected in first round (first pick overall) in 1985 NBA Draft. Signed to contract on Aug. 1, 1985. Traded to Seattle as part of four-team deal on Sep. 20, 2000. Knicks acquired Glen Rice, Travis Knight and 2001 first-round draft choice from L.A. Lakers, Luc Longley from Phoenix and Vladimir Stepania, Lazaro Borrell, Vernon Maxwell, 2001 first-round draft choice and two 2001 second-round draft choices from Seattle; sent Chris Dudley and 2001 first-round draft choice to Phoenix. Also played for Seattle (2000-01) and Orlando (2001-02). Elected to Naismith Memorial Basketball Hall of Fame in 2008.

Regular Season																									
Season	G	GS	Min	FG	FGA	Pct.	3P	3PA	Pct.	FT	FTA	Pct.	Off	Def	Tot	Ast	PF	Dq	Stl	TO	Blk	Pts	Avg		
1985-86	50	50	1771	386	814	.474	0	0	—	5	000	226	306	.739	124	327	451	102	191	7	54	172	103	998	20.0
1986-87	63	63	2206	530	1053	.503	0	0	—	7	000	296	415	.713	157	398	555	104	248	5	89	229	147	1356	21.5
1987-88	82	82	2546	656	1183	.555	0	0	—	3	000	341	476	.716	245	431	676	125	332	5	104	287	245	1653	20.2
1988-89	80	80	2896	727	1282	.567	0	0	—	6	000	361	484	.746	213	527	740	188	311	5	117	266	281	1815	22.7
1989-90	82	82	3165	922	1673	.551	1	4	.250	502	648	.775	235	658	893	182	325	7	78	278	327	2347	28.6		
1990-91	81	81	3104	845	1645	.514	0	0	—	6	000	464	623	.745	194	711	905	244	287	3	80	291	258	2154	26.6
1991-92	82	82	3150	796	1525	.522	1	6	.167	377	511	.738	228	693	921	156	277	2	88	209	245	1970	24.0		
1992-93	81	81	3003	779	1500	.503	1	7	.143	400	556	.719	191	789	980	151	286	2	74	265	161	1959	24.2		
1993-94	79	79	2972	745	1553	.496	4	14	.286	445	582	.765	219	666	885	179	275	3	90	260	217	1939	24.5		
1994-95	79	79	2920	730	1452	.503	6	21	.286	420	560	.750	157	710	867	212	272	3	68	256	159	1886	23.9		
1995-96	76	76	2783	678	1456	.466	4	28	.143	351	461	.761	157	649	806	160	247	2	68	221	184	1711	22.5		
1996-97	78	78	2887	655	1342	.488	2	9	.222	439	582	.754	175	659	834	156	250	2	69	269	189	1751	22.4		
1997-98	26	26	848	203	403	.504	0	0	—	2	000	134	186	.720	59	206	265	28	74	0	16	77	58	540	20.8
1998-99	38	38	1300	247	568	.435	0	0	—	2	000	163	231	.706	74	303	377	43	105	1	30	99	100	657	17.3
1999-00	62	62	2035	361	775	.466	0	0	—	2	000	207	283	.731	140	464	604	58	196	1	36	142	84	929	15.0
Totals	1039	1039	37586	9260	18224	.508	19	122	.156	5126	6904	.742	2568	8191	10759	2088	3676	48	1061	3321	27582	3665	22.8		

Playoffs																							
Season	G	GS	Min	FG	FGA	Pct.	3P	3PA	Pct.	FT	FTA	Pct.	Off	Def	Tot	Ast	PF	Dq	Stl	TO	Blk	Pts	Avg
1987-88	4	4	153	28	57	.491	0	0	—	19	22	.864	16	35	51	10	17	0	6	11	13	75	18.8
1988-89	9	9	340	70	144	.486	0	0	—	39	52	.750	23	67	90	20	35	0	9	15			



New York Knicks Archive

Felix, Raymond (Ray) • Center • 6-11 • 220 • College: Long Island University • Born Dec. 10, 1930 in New York, NY • Died Jul. 28, 1991

Traded from Baltimore, with Chuck Grigsby, for Connie Simmons and Al McGuire on Sep. 17, 1954. Signed on Oct. 26, 1954. Waived on Jan. 11, 1960. Traded to Minneapolis, with cash and future draft choice, for Dick Garmaker and 1960 second-round draft choice on Jan. 24, 1960. Also played for Baltimore (1953-54), Minneapolis/L.A. Lakers (1959-60 - 1961-62).

Regular Season

Season	G	GS	Min	FG	FGA	Pct.	3P	3PA	Pct.	FT	FTA	Pct.	Off	Def	Tot	Ast	PF	Dq	Stl	TO	Blk	Pts	Avg
1954-55	72	-	2024	364	832	.438	-	-	-	310	498	.622	-	-	818	67	286	11	-	-	-	1038	14.4
1955-56	72	-	1702	277	668	.415	-	-	-	331	469	.706	-	-	623	47	293	13	-	-	-	885	12.3
1956-57	72	-	1622	295	709	.416	-	-	-	277	371	.747	-	-	587	36	284	9	-	-	-	867	12.0
1957-58	72	-	1709	304	688	.442	-	-	-	271	389	.697	-	-	747	52	283	12	-	-	-	879	12.2
1958-59	72	-	1588	260	700	.371	-	-	-	229	321	.713	-	-	569	49	275	9	-	-	-	749	10.4
1959-60	16	-	186	31	94	.330	-	-	-	19	33	.576	-	-	82	2	44	0	-	-	-	81	5.1
Totals	376	-	8831	1531	3691	.415	-	-	-	1437	2081	.691	-	-	3426	253	3723	54	-	-	-	4499	12.0

Felton, Raymond • Guard • 6-1 • 205 • College: North Carolina • Born Jun. 26, 1984 in Marion, SC

Signed as a free agent on Jul. 12, 2010. Traded to Denver as part of three-team deal on Feb. 22, 2011; sent with Wilson Chandler, Danilo Gallinari, Timofey Mozgov, a future first-round draft selection, two future second-round selections and cash and future draft considerations to Denver for Carmelo Anthony, Renaldo Balkman, Chauncey Billups, Anthony Carter and Shelden Williams. Minnesota sent Corey Brewer to New York for Eddy Curry, Anthony Randolph and cash considerations, and sent Kosta Koufos to Denver in exchange for a future second round draft pick. Traded by Portland, via sign-and-trade, with Kurt Thomas, for Jared Jeffries, via sign-and-trade, Dan Gadzuric, the draft rights to Kostas Papanikolaou and Giorgos Printezis and protected future second-round draft pick on Jul. 16, 2012. Traded to Dallas, with Iyson Chandler, for Jose Calderon, Samuel Dalembert, Wayne Ellington, Shane Larkin and two 2014 second-round draft choices on Jun. 25, 2014. Also played for Charlotte (2005-2006 - 2009-10), Denver (2010-11), Portland (2011-12), Dallas (2014-15 - 2015-16) and L.A. Clippers (2016-17).

Regular Season

Season	G	GS	Min	FG	FGA	Pct.	3P	3PA	Pct.	FT	FTA	Pct.	Off	Def	Tot	Ast	PF	Dq	Stl	TO	Blk	Pts	Avg
2010-11	54	54	2074	339	801	.423	88	268	.328	157	181	.867	40	154	194	488	113	0	97	176	11	923	17.1
2012-13	68	68	2313	377	882	.427	93	258	.360	101	128	.789	51	143	194	372	130	0	94	155	14	948	13.9
2013-14	65	65	2017	240	608	.395	62	195	.318	88	122	.721	54	143	197	365	157	1	78	129	27	630	9.7
Totals	187	187	6404	956	2291	.417	243	721	.337	346	431	.803	145	440	585	1225	400	1	269	460	52	2501	13.4

Playoffs

Season	G	GS	Min	FG	FGA	Pct.	3P	3PA	Pct.	FT	FTA	Pct.	Off	Def	Tot	Ast	PF	Dq	Stl	TO	Blk	Pts	Avg
2012-13	12	12	454	72	162	.444	9	28	.321	16	24	.667	17	24	41	56	26	0	20	20	5	169	14.1

Fersten, Eric • Center • 6-10 • 205 • College: San Francisco • Born Nov. 1, 1953 in Oakland, CA

Signed as free agent on Sep. 28, 1983. Became free agent following 1983-84 season. Also played for Cleveland (1975-76), Chicago (1975-76 - 1976-77) and Boston (1979-80 - 1981-82).

Regular Season

Season	G	GS	Min	FG	FGA	Pct.	3P	3PA	Pct.	FT	FTA	Pct.	Off	Def	Tot	Ast	PF	Dq	Stl	TO	Blk	Pts	Avg
1983-84	32	0	402	29	52	.558	0	0	-	25	34	.735	29	57	86	11	49	0	16	19	8	83	2.6

Playoffs

Season	G	GS	Min	FG	FGA	Pct.	3P	3PA	Pct.	FT	FTA	Pct.	Off	Def	Tot	Ast	PF	Dq	Stl	TO	Blk	Pts	Avg
1983-84	2	0	3	1	2	.500	0	0	-	0	0	-	0	0	0	0	0	0	0	0	0	2	1.0

Fields, Landry • Guard/Forward • 6-7 • 205 • College: Stanford • Born Jun. 27, 1987 in Long Beach, CA

Selected in second round (39th pick overall) of 2010 NBA Draft. Signed to a contract on Aug. 26, 2010. Became restricted free agent following 2011-12 season. Also played for Toronto (2012-13 - 2014-15).

Regular Season

Season	G	GS	Min	FG	FGA	Pct.	3P	3PA	Pct.	FT	FTA	Pct.	Off	Def	Tot	Ast	PF	Dq	Stl	TO	Blk	Pts	Avg
2010-11	82	81	2541	299	602	.497	86	219	.393	113	147	.769	105	416	521	155	114	0	80	107	17	797	9.7
2011-12	66	62	1894	236	513	.460	31	121	.256	77	137	.562	59	219	278	169	99	0	79	102	17	580	8.8
Totals	148	143	4435	535	1115	.480	117	340	.344	190	284	.669	164	635	799	324	213	0	159	209	34	1377	9.3

Playoffs

Season	G	GS	Min	FG	FGA	Pct.	3P	3PA	Pct.	FT	FTA	Pct.	Off	Def	Tot	Ast	PF	Dq	Stl	TO	Blk	Pts	Avg
2010-11	4	4	71	3	15	.200	0	4	.000	1	6	.167	1	4	5	5	0	0	2	4	3	7	1.8
2011-12	5	4	115	15	31	.484	1	5	.200	5	7	.714	4	11	15	7	5	0	3	9	0	36	7.2
Totals	9	8	186	18	46	.391	1	9	.111	6	13	.462	5	15	20	12	5	0	5	13	3	43	4.8

Fillmore, Gregory (Greg) • Center • 7-1 • 250 • College: Cheyney State • Born Mar. 7, 1947 in Philadelphia, PA

Selected in eighth round (136th pick overall) of 1970 NBA Draft. Waived on Jul. 11, 1972.

Regular Season

Season	G	GS	Min	FG	FGA	Pct.	3P	3PA	Pct.	FT	FTA	Pct.	Off	Def	Tot	Ast	PF	Dq	Stl	TO	Blk	Pts	Avg
1970-71	39	3	271	45	102	.441	-	-	-	13	27	.481	-	-	93	17	80	0	-	-	-	103	2.6
1971-72	10	0	67	7	27	.259	-	-	-	1	3	.333	-	-	15	3	17	0	-	-	-	15	1.5
Totals	49	3	338	52	129	.403	-	-	-	14	30	.467	-	-	108	20	97	0	-	-	-	118	2.4

Playoffs

Season	G	GS	Min	FG	FGA	Pct.	3P	3PA	Pct.	FT	FTA	Pct.	Off	Def	Tot	Ast	PF	Dq	Stl	TO	Blk	Pts	Avg
1970-71	8	0	24	0	4	.000	-	-	-	0	0	-	-	-	8	1	9	0	-	-	-	0	0.0

Front Office

Players

Season in Review

NBA

Fish, Matt • Center • 6-11 • 235 • College: UNC Wilmington • Born Nov. 18, 1969 in Washington, IA

Signed to 10-day contract on Feb. 24, 1996. Waived on Mar. 5, 1996. Also played for L.A. Clippers (1994-95), Denver (1995-96), Washington (1996-97) and Miami (1996-97).

Regular Season

Season	G	GS	Min	FG	FGA	Pct.	3P	3PA	Pct.	FT	FTA	Pct.	Off	Def	Tot	Ast	PF	Dq	Stl	TO	Blk	Pts	Avg
1995-96	2	1	17	6	10	.600	0	0	—	0	1	.000	3	0	3	1	3	0	0	0	1	12	6.0

Fitzgerald, Robert (Bob) • Forward • 6-5 • 190 • College: Fordham • Born Mar. 14, 1923 in Queens, NY • Died Jul. 1, 1983

Traded from Toronto for Bob Mullens and cash on Jan. 21, 1947. Also played for Toronto (1946-47), Syracuse (1947-48) and Rochester (1948-49).

Regular Season

Season	G	GS	Min	FG	FGA	Pct.	3P	3PA	Pct.	FT	FTA	Pct.	Off	Def	Tot	Ast	PF	Dq	Stl	TO	Blk	Pts	Avg
1946-47	29	-	-	23	121	.190	-	-	-	36	60	.600	-	-	-	9	67	-	-	-	-	82	2.8

Playoffs

Season	G	GS	Min	FG	FGA	Pct.	3P	3PA	Pct.	FT	FTA	Pct.	Off	Def	Tot	Ast	PF	Dq	Stl	TO	Blk	Pts	Avg
1946-47	5	-	-	1	9	.111	-	-	-	3	4	.750	-	-	-	1	3	0	-	-	-	5	1.0

Fleishman, Jerome (Jerry) • Guard • 6-2 • 190 • College: New York University • Born Feb. 14, 1922 in Brooklyn, NY • Died Jun. 20, 2007

Added to playoff roster via NBA approval for 1953 NBA Playoffs due to manpower shortage on Apr. 7, 1953. Re-signed on Aug. 10, 1953. Also played for Philadelphia (1946-47 – 1949-50, 1952-53).

Playoffs

Season	G	GS	Min	FG	FGA	Pct.	3P	3PA	Pct.	FT	FTA	Pct.	Off	Def	Tot	Ast	PF	Dq	Stl	TO	Blk	Pts	Avg
1952-53	2	-	26	2	3	.667	-	-	-	6	13	.462	-	-	5	7	7	1	-	-	-	10	5.0

Fogle, Larry • Forward • 6-5 • 208 • College: Canisius • Born Mar. 19, 1953 in Brooklyn, NY

Selected in second round (34th pick overall) in the 1975 NBA Draft. Signed on Sep. 15, 1975. Waived on Dec. 2, 1975.

Regular Season

Season	G	GS	Min	FG	FGA	Pct.	3P	3PA	Pct.	FT	FTA	Pct.	Off	Def	Tot	Ast	PF	Dq	Stl	TO	Blk	Pts	Avg
1975-76	2	0	14	1	5	.200	-	-	-	0	0	—	1	2	3	0	4	0	1	-	0	2	1.0

Foley, John (Jack/The Shot) • Forward • 6-5 • 185 • College: Holy Cross • Born Apr. 19, 1939 in Worcester, MA

Purchased from Boston on Jan. 22, 1963. Waived on Oct. 1, 1963. Also played for Boston (1962-63).

Regular Season

Season	G	GS	Min	FG	FGA	Pct.	3P	3PA	Pct.	FT	FTA	Pct.	Off	Def	Tot	Ast	PF	Dq	Stl	TO	Blk	Pts	Avg
1962-63	6	-	37	7	25	.280	-	-	-	7	7	1.000	-	-	9	5	5	0	-	-	-	21	3.5

Francis, Steve (City, Franchise, Wink) • Guard • 6-3 • 195 • College: Maryland • Born Feb. 21, 1977 in Washington, D.C.

Traded from Orlando, for Anfernee Hardaway and Trevor Ariza on Feb. 22, 2006. Traded to Portland, with Channing Frye, for Dan Dickau, Fred Jones and Zach Randolph on Jun. 28, 2007. Also played for Houston (1999-2000 – 2003-04, 2007-08) and Orlando (2004-05 – 2005-06).

Regular Season

Season	G	GS	Min	FG	FGA	Pct.	3P	3PA	Pct.	FT	FTA	Pct.	Off	Def	Tot	Ast	PF	Dq	Stl	TO	Blk	Pts	Avg
2005-06	24	15	659	84	190	.442	7	13	.538	83	109	.761	14	57	71	83	62	0	23	58	6	258	10.8
2006-07	44	30	1237	140	343	.408	42	111	.378	175	211	.829	33	124	157	170	126	4	41	100	12	497	11.3
Totals	68	45	1896	224	533	.420	49	124	.395	258	320	.806	47	181	228	253	188	4	64	158	18	755	11.1

History

Playoffs

Fourth Estate

World's Most Famous Arena

Frazier, Walt (Clyde) • Guard • 6-4 • 205 • College: Southern Illinois • Born Mar. 29, 1945 in Atlanta, GA

Selected in first round (fifth pick overall) of 1967 NBA Draft. Signed on Jun. 22, 1967. Traded to Cleveland as compensation for signing veteran free agent Jim Clemons on Oct. 7, 1977. Also played for Cleveland (1977-78 - 1979-80). Elected to Naismith Memorial Basketball Hall of Fame in 1987.

Regular Season

Season	G	GS	Min	FG	FGA	Pct.	3P	3PA	Pct.	FT	FTA	Pct.	Off	Def	Tot	Ast	PF	Dq	Stl	TO	Blk	Pts	Avg
1967-68	74	15	1588	256	568	.451	-	-	-	154	235	.655	-	-	313	305	199	2	-	-	-	666	9.0
1968-69	80	55	2949	531	1052	.505	-	-	-	341	457	.746	-	-	499	635	245	2	-	-	-	1403	17.5
1969-70	77	77	3040	600	1158	.518	-	-	-	409	547	.748	-	-	465	629	203	1	-	-	-	1609	20.9
1970-71	80	80	3455	651	1317	.494	-	-	-	434	557	.779	-	-	544	536	240	1	-	-	-	1736	21.7
1971-72	77	77	3126	669	1307	.512	-	-	-	450	557	.808	-	-	513	446	185	0	-	-	-	1788	23.2
1972-73	78	78	3181	681	1389	.490	-	-	-	286	350	.817	-	-	570	461	186	0	-	-	-	1648	21.1
1973-74	80	80	3338	674	1429	.472	-	-	-	295	352	.838	120	416	536	551	212	2	161	-	-	151643	20.5
1974-75	78	78	3204	672	1391	.483	-	-	-	331	400	.828	90	375	465	474	205	2	190	-	-	141675	21.5
1975-76	59	59	2427	470	969	.485	-	-	-	186	226	.823	79	321	400	351	163	1	106	-	-	91126	19.1
1976-77	76	67	2687	532	1089	.489	-	-	-	259	336	.771	52	241	293	403	194	0	132	-	-	91323	17.4
Totals	759	666	28995	5736	11669	.492	-	-	-	3145	4017	.783	341	1353	4598	4791	2032	11	589	-	-	4714617	19.3

Playoffs

Season	G	GS	Min	FG	FGA	Pct.	3P	3PA	Pct.	FT	FTA	Pct.	Off	Def	Tot	Ast	PF	Dq	Stl	TO	Blk	Pts	Avg	
1967-68	4	0	119	12	33	.364	-	-	-	14	18	.778	-	-	22	25	12	0	-	-	-	38	9.5	
1968-69	10	10	415	89	177	.503	-	-	-	34	57	.596	-	-	74	91	30	0	-	-	-	212	21.2	
1969-70	19	19	834	118	247	.478	-	-	-	68	89	.764	-	-	149	156	53	0	-	-	-	304	16.0	
1970-71	12	12	501	108	204	.529	-	-	-	55	75	.733	-	-	70	54	45	0	-	-	-	271	22.6	
1971-72	16	16	704	148	276	.536	-	-	-	92	125	.736	-	-	112	98	48	0	-	-	-	388	24.3	
1972-73	17	17	765	150	292	.514	-	-	-	73	94	.777	-	-	124	106	52	1	-	-	-	373	21.9	
1973-74	12	12	491	113	225	.502	-	-	-	44	49	.898	21	74	95	48	41	1	21	-	-	4	270	22.5
1974-75	3	3	124	29	46	.630	-	-	-	13	16	.813	3	17	20	21	4	0	11	-	-	0	71	23.7
Totals	93	89	3953	767	1500	.511	-	-	-	393	523	.751	24	91	666	599	285	2	32	-	-	41927	20.7	

NBA All-Star

Season	Min	FG	FGA	Pct.	3P	3PA	Pct.	FT	FTA	Pct.	Off	Def	Tot	Ast	PF	Dq	Stl	TO	Blk	Pts	
1970	24	3	7	.429	-	-	-	1	2	.500	-	-	3	4	2	0	-	-	-	7	
1971	26	3	9	.333	-	-	-	0	0	—	-	-	6	5	2	0	-	-	-	6	
1972	25	7	11	.636	-	-	-	1	2	.500	-	-	3	5	2	0	-	-	-	15	
1973	26	5	15	.333	-	-	-	0	0	—	-	-	6	2	1	0	-	-	-	10	
1974	28	5	12	.417	-	-	-	2	2	1.000	1	1	2	5	1	0	3	-	-	0	12
1975	35	10	17	.588	-	-	-	10	11	.909	0	5	5	2	2	0	4	-	-	0	30
1976	19	2	7	.286	-	-	-	4	4	1.000	0	2	2	3	0	0	2	-	-	0	8
Totals	183	35	78	.449	-	-	-	18	21	.857	1	8	27	26	10	0	9	-	0	88	

Fredette, James (Jimmer) • Guard • 6-2 • 195 • College: Brigham Young • Born Feb. 25, 1989 in Glens Falls, NY

Called-up from Westchester Knicks of NBA D-League and signed to 10-day contract on Feb. 22, 2016. Also played for Sacramento (2011-12 – 2013-14), Chicago (2013-14) and New Orleans (2014-15 – 2015-16).

Regular Season

Season	G	GS	Min	FG	FGA	Pct.	3P	3PA	Pct.	FT	FTA	Pct.	Off	Def	Tot	Ast	PF	Dq	Stl	TO	Blk	Pts	Avg
2015-16	2	0	5	1	1	1.000	1	1	1.000	4	5	.800	0	0	0	0	1	0	0	1	0	7	3.5



New York Knicks Archive

History

Playoffs

Fourth Estate

World's Most Famous Arena

Gadzuric, Dan • Center • 6-11 • 240 • College: California, Los Angeles • Born Feb. 2, 1978 in Den Haag, Netherlands

Signed as free agent on Apr. 20, 2012. Traded to Portland, with Jared Jeffries, via sign-and-trade, the draft rights to Kostas Papanikolaou and Giorgos Printezis and protected future second-round draft pick for Raymond Felton, via sign-and-trade, and Kurt Thomas on Jul. 16, 2012. Also played for Milwaukee (2002-03 – 2009-10), Golden State (2010-11) and New Jersey (2010-11).

Regular Season

Season	G	GS	Min	FG	FGA	Pct.	3P	3PA	Pct.	FT	FTA	Pct.	Off	Def	Tot	Ast	PF	Dq	Stl	TO	Blk	Pts	Avg
2011-12	2	0	13	0	2	.000	0	0	---	0	2	.000	1	4	5	0	4	0	1	1	1	0	0.0

Playoffs

Season	G	GS	Min	FG	FGA	Pct.	3P	3PA	Pct.	FT	FTA	Pct.	Off	Def	Tot	Ast	PF	Dq	Stl	TO	Blk	Pts	Avg
2011-12																							
Did Not Play																							

Gaines, Corey • Guard • 6-4 • 195 • College: Loyola Marymount • Born Jun. 1, 1965 in Los Angeles, CA

Signed as free agent on Dec. 19, 1993. Became free agent following 1993-94 season. Also played for New Jersey (1988-89), Philadelphia (1989-90, 1994-95) and Denver (1990-1991).

Regular Season

Season	G	GS	Min	FG	FGA	Pct.	3P	3PA	Pct.	FT	FTA	Pct.	Off	Def	Tot	Ast	PF	Dq	Stl	TO	Blk	Pts	Avg
1993-94	18	0	78	9	20	.450	2	5	.400	13	15	.867	3	10	13	30	12	0	2	5	0	33	1.8

Playoffs

Season	G	GS	Min	FG	FGA	Pct.	3P	3PA	Pct.	FT	FTA	Pct.	Off	Def	Tot	Ast	PF	Dq	Stl	TO	Blk	Pts	Avg
1993-94	4	0	28	0	4	.000	0	1	.000	0	0	---	0	2	2	2	4	0	0	0	0	0	0.0

Gallatin, Harry (Harry The Horse) • F/C • 6-6 • 215 • College: Northeast Missouri State • Born Apr. 26, 1927 in Wood River, IL • Died Oct. 6, 2015

Selected in 1948 BAA Draft. Re-signed on Aug. 7, 1956. Re-signed on Sep. 23, 1950, Jun. 22, 1953, Aug. 2, 1954, Aug. 8, 1955 & Aug. 7, 1956. Traded, with Dick Atha and Nat Clifton, to Detroit for Mel Hutchins and first-round draft choice on Apr. 3, 1957. Also played for Detroit (1957-58). Elected to Naismith Memorial Basketball Hall of Fame in 1991.

Regular Season

Season	G	GS	Min	FG	FGA	Pct.	3P	3PA	Pct.	FT	FTA	Pct.	Off	Def	Tot	Ast	PF	Dq	Stl	TO	Blk	Pts	Avg
1948-49	52	-	-	157	479	.328	-	-	-	120	169	.710	-	-	-	63	127	-	-	-	-	434	8.3
1949-50	68	-	-	263	664	.396	-	-	-	277	366	.757	-	-	-	56	215	-	-	-	-	803	11.8
1950-51	66	-	-	293	705	.416	-	-	-	259	354	.732	-	-	800	180	244	4	-	-	-	845	12.8
1951-52	66	-	1931	233	527	.442	-	-	-	275	341	.806	-	-	661	115	223	5	-	-	-	741	11.2
1952-53	70	-	2333	282	635	.444	-	-	-	301	430	.700	-	-	916	126	224	6	-	-	-	865	12.4
1953-54	72	-	2690	258	639	.404	-	-	-	433	552	.784	-	-	1098	153	208	2	-	-	-	949	13.2
1954-55	72	-	2548	330	859	.384	-	-	-	393	483	.814	-	-	995	176	206	5	-	-	-	1053	14.6
1955-56	72	-	2378	322	834	.386	-	-	-	358	455	.787	-	-	740	168	220	6	-	-	-	1002	13.9
1956-57	72	-	1943	332	817	.406	-	-	-	415	519	.800	-	-	725	85	202	1	-	-	-	1079	15.0
Totals	610	-	13823	2470	6159	.401	-	-	-	2831	3669	.772	-	-	5935	1122	1869	29	-	-	-	7771	12.7

Playoffs

Season	G	GS	Min	FG	FGA	Pct.	3P	3PA	Pct.	FT	FTA	Pct.	Off	Def	Tot	Ast	PF	Dq	Stl	TO	Blk	Pts	Avg
1948-49	6	-	-	20	56	.357	-	-	-	32	39	.821	-	-	10	31	2	-	-	-	-	72	12.0
1949-50	5	-	-	20	52	.385	-	-	-	25	32	.781	-	-	6	23	1	-	-	-	-	65	13.0
1950-51	14	-	-	49	140	.350	-	-	-	67	87	.770	-	-	163	26	57	3	-	-	-	165	11.8
1951-52	14	-	471	50	122	.410	-	-	-	51	66	.773	-	-	134	19	45	1	-	-	-	151	10.8
1952-53	11	-	303	36	86	.419	-	-	-	44	59	.746	-	-	120	15	29	0	-	-	-	116	10.5
1953-54	4	4	151	16	35	.457	-	-	-	22	31	.710	-	-	61	6	12	0	-	-	-	54	13.5
1954-55	3	2	108	19	42	.452	-	-	-	17	22	.773	-	-	44	7	11	0	-	-	-	55	18.3
Totals	57	-	1033	210	533	.394	-	-	-	258	336	.768	-	-	522	89	208	7	-	-	-	678	11.9

NBA All-Star

Season	Min	FG	FGA	Pct.	3P	3PA	Pct.	FT	FTA	Pct.	Off	Def	Tot	Ast	PF	Dq	Stl	TO	Blk	Pts
1951	-	2	4	.500	-	-	-	1	1	1.000	-	-	5	2	4	0	-	-	-	5
1952	22	3	5	.600	-	-	-	1	4	.250	-	-	9	3	3	0	-	-	-	7
1953	19	1	4	.250	-	-	-	1	2	.500	-	-	3	2	1	0	-	-	-	3
1954	28	0	2	.000	-	-	-	5	6	.833	-	-	18	3	0	0	-	-	-	5
1955	36	4	7	.571	-	-	-	5	5	1.000	-	-	14	3	2	0	-	-	-	13
1956	30	5	12	.417	-	-	-	6	7	.857	-	-	5	2	4	0	-	-	-	16
1957	24	4	7	.571	-	-	-	0	2	.000	-	-	11	1	3	0	-	-	-	8
Totals	159	19	41	.463	-	-	-	19	27	.704	-	-	65	16	17	0	-	-	-	57

Gallinari, Danilo (Gallo, The Rooster) • Forward • 6-10 • 225 • College: none • Born Aug. 8, 1988 in Milan, Italy

Selected in first round (sixth pick overall) of 2008 NBA Draft. Signed on contract on Jul. 8, 2008. Exercised fourth-year option on Oct. 24, 2010. Traded to Denver as part of three-team deal on Feb. 22, 2011; sent with Wilson Chandler, Raymond Felton, Timofey Mozgov, a future first-round draft selection, two future second-round selections, cash and future draft considerations to Denver for Carmelo Anthony, Renaldo Balkman, Chauncey Billups, Anthony Carter and Shelden Williams; Minnesota sent Corey Brewer to New York for Eddy Curry, Anthony Randolph and cash considerations, and sent Kosta Koufos to Denver in exchange for a future second round draft pick. Also played for Denver (2010-11 – 2016-17).

Regular Season

Season	G	GS	Min	FG	FGA	Pct.	3P	3PA	Pct.	FT	FTA	Pct.	Off	Def	Tot	Ast	PF	Dq	Stl	TO	Blk	Pts	Avg
2008-09	28	2	412	56	125	.448	32	72	.444	26	27	.963	13	42	55	15	48	1	14	15	4	170	6.1
2009-10	81	74	2747	392	927	.423	186	488	.381	251	307	.818	65	333	398	135	191	1	75	110	58	1221	15.1
2010-11	48	48	1671	211	509	.415	83	239	.347	259	290	.893	48	181	229	82	117	0	38	58	18	764	15.9
Totals	157	124	4830	659	1561	.422	301	799	.377	536	624	.859	126	556	682	232	356	2	127	183	80	2155	13.7

All-Time Roster

Gadzuric, Dan – Gallinari, Danilo

Front Office

Players

Season in Review

NBA

Galloway, Langston • Guard • 6-2 • 200 • College: St. Joseph's • Born Dec. 9, 1991 in Baton Rouge, LA

Signed as free agent on Sep. 9, 2014. Waived on Oct. 25, 2014. Signed to first of two consecutive 10-day contracts on Jan. 7, 2015. Signed for remainder of season on Jan. 27, 2015. Became free agent following 2015-16 season. Also played for New Orleans (2016-17) and Sacramento (2016-17).

Regular Season

Season	G	GS	Min	FG	FGA	Pct.	3P	3PA	Pct.	FT	FTA	Pct.	Off	Def	Tot	Ast	PF	Dq	Stl	TO	Blk	Pts	Avg
2014-15	45	41	1457	204	511	.399	62	176	.352	63	78	.808	37	153	190	150	129	1	52	61	12	533	11.8
2015-16	82	7	2033	231	588	.393	77	224	.344	86	114	.754	43	245	288	207	177	2	77	61	22	625	7.6
Totals	127	48	3491	435	1099	.396	139	400	.348	149	192	.776	80	398	478	357	306	3	129	122	34	1158	9.1

Garmaker, Richard (Dick) • Guard • 6-3 • 205 • College: Minnesota • Born Oct. 29, 1932 in Hibbing, MN

Traded from Minneapolis, with a 1960 second-round draft choice, for Ray Felix, cash and a future draft choice on Jan. 24, 1960. Retired on Sep. 12, 1961. Also played for Minneapolis (1955-56 - 1959-60).

Regular Season

Season	G	GS	Min	FG	FGA	Pct.	3P	3PA	Pct.	FT	FTA	Pct.	Off	Def	Tot	Ast	PF	Dq	Stl	TO	Blk	Pts	Avg
1959-60	27	-	745	125	290	.431	-	-	-	86	100	.860	-	-	124	73	59	0	-	-	-	336	12.4
1960-61	71	-	2238	415	943	.440	-	-	-	275	358	.768	-	-	277	220	240	2	-	-	-	1105	15.6
Totals	98	-	2983	540	1233	.438	-	-	-	361	458	.788	-	-	401	293	299	2	-	-	-	1441	14.7

Garrett, Eldo (Dick) • Guard • 6-3 • 185 • College: Southern Illinois • Born Jan. 31, 1947 in Centralia, IL

Signed as free agent on Oct. 23, 1973. Waived on Dec. 26, 1973. Also played for L.A. Lakers (1969-70), Buffalo (1970-71) and Milwaukee (1973-74).

Regular Season

Season	G	GS	Min	FG	FGA	Pct.	3P	3PA	Pct.	FT	FTA	Pct.	Off	Def	Tot	Ast	PF	Dq	Stl	TO	Blk	Pts	Avg
1973-74	25	0	239	32	91	.352	-	-	-	10	13	.769	10	16	26	14	41	0	7	-	1	74	3.0

George, John (Jack) • Guard • 6-3 • 190 • College: LaSalle • Born Nov. 13, 1928 in Swissvale, PA • Died Jan. 30, 1989

Traded from Philadelphia for Guy Sparrow on Jan. 27, 1959. Re-signed on Aug. 31, 1959. Waived on Jan. 11, 1960. Also played for Philadelphia (1953-54 - 1958-59).

Regular Season

Season	G	GS	Min	FG	FGA	Pct.	3P	3PA	Pct.	FT	FTA	Pct.	Off	Def	Tot	Ast	PF	Dq	Stl	TO	Blk	Pts	Avg
1958-59	25	-	485	62	173	.358	-	-	-	42	51	.824	-	-	82	55	54	0	-	-	-	166	6.6
1959-60	69	-	1504	250	650	.385	-	-	-	155	202	.767	-	-	192	240	148	1	-	-	-	655	9.5
1960-61	16	-	268	31	93	.333	-	-	-	20	30	.667	-	-	32	39	37	0	-	-	-	82	5.1
Totals	110	-	2257	343	916	.374	-	-	-	217	283	.767	-	-	306	334	239	1	-	-	-	903	8.2

Playoffs

Season	G	GS	Min	FG	FGA	Pct.	3P	3PA	Pct.	FT	FTA	Pct.	Off	Def	Tot	Ast	PF	Dq	Stl	TO	Blk	Pts	Avg
1958-59	2	0	31	4	12	.333	-	-	-	0	0	—	-	-	4	3	4	0	-	-	-	8	4.0

Gianelli, John • Center • 6-10 • 220 • College: Pacific • Born Jun. 10, 1950 in Stockton, CA

Purchased from Houston on Sep. 19, 1972. Traded, with cash, to Buffalo for Bob McAdoo and Tom McMillen on Dec. 9, 1976. Also played for Buffalo (1976-77), Milwaukee (1977-78 - 1978-79) and Utah (1979-80).

Regular Season

Season	G	GS	Min	FG	FGA	Pct.	3P	3PA	Pct.	FT	FTA	Pct.	Off	Def	Tot	Ast	PF	Dq	Stl	TO	Blk	Pts	Avg
1972-73	52	1	516	79	175	.451	-	-	-	23	33	.697	-	-	150	25	72	0	-	-	-	181	3.5
1973-74	70	41	1423	208	434	.479	-	-	-	92	121	.760	110	233	343	77	159	1	23	-	42	508	7.3
1974-75	80	79	2797	343	726	.472	-	-	-	135	195	.692	214	475	689	163	263	3	38	-	118	821	10.3
1975-76	82	51	2332	325	687	.473	-	-	-	114	160	.713	187	365	552	115	194	1	25	-	62	764	9.3
1976-77	19	15	630	86	182	.473	-	-	-	35	48	.729	60	118	178	26	54	0	14	-	28	207	10.9
Totals	303	187	7698	1041	2204	.472	-	-	-	399	557	.716	571	1191	1912	406	742	5	100	-	250	2481	8.2

Playoffs

Season	G	GS	Min	FG	FGA	Pct.	3P	3PA	Pct.	FT	FTA	Pct.	Off	Def	Tot	Ast	PF	Dq	Stl	TO	Blk	Pts	Avg
1972-73	7	0	55	11	20	.550	-	-	-	3	7	.429	-	-	13	1	6	0	-	-	-	25	3.6
1973-74	12	12	338	35	86	.407	-	-	-	18	25	.720	39	49	88	23	41	0	4	-	6	88	7.3
1974-75	3	3	93	11	24	.458	-	-	-	3	3	1.000	5	9	14	2	10	0	0	-	4	25	8.3
Totals	22	15	486	57	130	.438	-	-	-	24	35	.686	44	58	115	26	57	0	4	-	10	138	6.3

Giddens, Justin Ray (J.R.) • Guard • 6-5 • 215 • College: New Mexico • Born Feb. 13, 1985 in Oklahoma City, OK

Traded from Boston, with Eddie House, Bill Walker and future conditional second round choice for Nate Robinson and Marcus Landry on Feb. 18, 2010. Became free agent following 2009-10 season. Also played for Boston (2008-09 - 2009-10)

Regular Season

Season	G	GS	Min	FG	FGA	Pct.	3P	3PA	Pct.	FT	FTA	Pct.	Off	Def	Tot	Ast	PF	Dq	Stl	TO	Blk	Pts	Avg
2009-10	11	0	140	19	39	.487	0	8	.000	7	11	.636	12	19	31	7	19	0	5	10	1	45	4.1

History

Playoffs

Fourth Estate

World's Most Famous Arena

Glenn, Mike (Stinger) • Guard • 6-2 • 189 • College: Southern Illinois • Born Sep. 10, 1955 in Rome, GA

Signed as veteran free agent on Jun. 12, 1978. Became free agent following 1980-81; agreed not to exercise its right of first refusal in exchange for 1982 second-round draft choice. Also played for Buffalo (1977-78), Atlanta (1981-82 - 1984-85) and Milwaukee (1985-86 - 1986-87).

Regular Season

Season	G	GS	Min	FG	FGA	Pct.	3P	3PA	Pct.	FT	FTA	Pct.	Off	Def	Tot	Ast	PF	Dq	Stl	TO	Blk	Pts	Avg
1978-79	75	11	1171	263	486	.541	-	-	-	57	63	.905	28	54	82	136	113	0	37	64	6	583	7.8
1979-80	75	0	800	188	364	.516	2	10	.200	63	73	.863	21	45	66	85	79	0	35	38	7	441	5.9
1980-81	82	6	1506	285	511	.558	4	11	.364	98	110	.891	27	61	88	108	126	0	72	62	5	672	8.2
Totals	232	17	3477	736	1361	.541	6	21	.286	218	246	.886	76	160	236	329	205	0	144	164	18	1696	7.3

Playoffs

Season	G	GS	Min	FG	FGA	Pct.	3P	3PA	Pct.	FT	FTA	Pct.	Off	Def	Tot	Ast	PF	Dq	Stl	TO	Blk	Pts	Avg
1980-81	2	0	26	4	7	.571	0	1	.000	3	3	1.000	1	3	4	1	0	0	1	2	0	11	5.5

Gola, Thomas (Tom) • Guard/Forward • 6-6 • 205 • College: LaSalle • Born Jan. 13, 1933 in Philadelphia, PA • Died Jan. 26, 2014

Traded from San Francisco for Willie Naulls and Ken Sears on Dec. 5, 1962. Retired following 1965-66 season. Also played for Philadelphia (1955-56 - 1961-62) and San Francisco (1962-63). Elected to Naismith Memorial Basketball Hall of Fame in 1975.

Regular Season

Season	G	GS	Min	FG	FGA	Pct.	3P	3PA	Pct.	FT	FTA	Pct.	Off	Def	Tot	Ast	PF	Dq	Stl	TO	Blk	Pts	Avg
1962-63	52	-	1848	252	548	.460	-	-	-	120	153	.784	-	-	369	225	202	5	-	-	-	624	12.0
1963-64	74	-	2156	258	602	.429	-	-	-	154	212	.726	-	-	469	257	278	7	-	-	-	670	9.1
1964-65	77	41	1727	204	455	.448	-	-	-	133	180	.739	-	-	312	220	269	8	-	-	-	541	7.0
1965-66	74	1	1127	122	271	.450	-	-	-	82	105	.781	-	-	289	191	207	3	-	-	-	326	4.4
Totals	277	42	6858	836	1876	.446	-	-	-	489	650	.752	-	-	1446	893	956	23	-	-	-	2161	7.8

NBA All-Star

Season	Min	FG	FGA	Pct.	3P	3PA	Pct.	FT	FTA	Pct.	Off	Def	Tot	Ast	PF	Dq	Stl	TO	Blk	Pts
1963	18	1																		

Front Office

Players

Season in Review

NBA

Granger, Stewart • Guard • 6-3 • 190 • College: Villanova • Born Oct. 27, 1961 in Montreal, Canada

Signed as free agent on Sep. 23, 1986. Waived on Dec. 23, 1986. Signed to first of two consecutive 10-day contracts on Jan. 3, 1987. Contract expired on Jan. 22, 1987. Also played for Cleveland (1983-84) and Atlanta (1984-85).

Regular Season

Season	G	GS	Min	FG	FGA	Pct.	3P	3PA	Pct.	FT	FTA	Pct.	Off	Def	Tot	Ast	PF	Dq	Stl	TO	Blk	Pts	Avg
1986-87	15	0	166	20	54	.370	0	3	.000	9	11	.818	6	11	17	27	17	0	7	22	1	49	3.3

Grant, Gary (The General) • Guard • 6-3 • 185 • College: Michigan • Born Apr. 21, 1965 in Canton, OH

Signed as free agent on Nov. 8, 1995. Became free agent following 1995-96 season. Rights renounced on Jul. 14, 1996. Also played for L.A. Clippers (1988-89 – 1994-95), Miami (1996-97) and Portland (1997-98 – 2000-01).

Regular Season

Season	G	GS	Min	FG	FGA	Pct.	3P	3PA	Pct.	FT	FTA	Pct.	Off	Def	Tot	Ast	PF	Dq	Stl	TO	Blk	Pts	Avg
1995-96	47	1	596	88	181	.486	8	24	.333	48	58	.828	12	40	52	69	91	0	39	45	3	232	4.9

Playoffs

Season	G	GS	Min	FG	FGA	Pct.	3P	3PA	Pct.	FT	FTA	Pct.	Off	Def	Tot	Ast	PF	Dq	Stl	TO	Blk	Pts	Avg
1995-96	1	0	8	2	5	.400	2	3	.667	0	0	—	2	1	3	0	0	0	1	1	0	6	6.0

Grant, Greg (Bug) • Guard • 5-7 • 140 • College: Trenton State • Born Aug. 29, 1966 in Trenton, NJ

Signed as unrestricted free agent on Oct. 1, 1990. Became free agent following 1990-91 season. Also played for Phoenix (1989-90), Charlotte (1991-92), Philadelphia (1991-92 – 1992-93, 1995-96), Denver (1994-95, 1995-96) and Washington (1995-96).

Regular Season

Season	G	GS	Min	FG	FGA	Pct.	3P	3PA	Pct.	FT	FTA	Pct.	Off	Def	Tot	Ast	PF	Dq	Stl	TO	Blk	Pts	Avg
1990-91	22	0	107	10	27	.370	1	3	.333	5	6	.833	1	9	10	20	12	0	9	10	0	26	1.2

Grant, Jerian • Guard • 6-4 • 195 • College: Notre Dame • Born Oct. 9, 1992 in Silver Spring, MD

Draft rights traded from Atlanta for Tim Hardaway Jr. on Jun. 25, 2015. Traded to Chicago, with Jose Calderon and Robin Lopez, for Justin Holiday, Derrick Rose and 2017 second-round draft choice on Jun. 22, 2016. Also played for Chicago (2016-17).

Regular Season

Season	G	GS	Min	FG	FGA	Pct.	3P	3PA	Pct.	FT	FTA	Pct.	Off	Def	Tot	Ast	PF	Dq	Stl	TO	Blk	Pts	Avg
2015-16	76	6	1265	154	391	.394	22	100	.220	96	123	.780	23	120	143	177	97	0	50	87	10	426	5.6

Gray, Stuart • Center • 7-0 • 245 • College: UCLA • Born May 27, 1963 in Panama Canal Zone

Traded from Charlotte for 1991 second-round draft choice on Feb. 22, 1990. Waived on Jan. 23, 1991. Also played for Indiana (1984-85 – 1988-89) and Charlotte (1989-90).

Regular Season

Season	G	GS	Min	FG	FGA	Pct.	3P	3PA	Pct.	FT	FTA	Pct.	Off	Def	Tot	Ast	PF	Dq	Stl	TO	Blk	Pts	Avg
1989-90	19	0	94	4	17	.235	0	3	.000	7	8	.875	2	12	14	2	26	0	3	5	2	15	0.8
1990-91	8	0	37	4	12	.333	0	0	—	3	3	1.000	2	8	10	0	6	0	0	2	1	11	1.4

Totals	27	0	131	8	29	.276	0	3	.000	10	11	.909	4	20	24	2	32	0	3	7	3	26	1.0
--------	----	---	-----	---	----	------	---	---	------	----	----	------	---	----	----	---	----	---	---	---	---	----	-----

Playoffs

Season	G	GS	Min	FG	FGA	Pct.	3P	3PA	Pct.	FT	FTA	Pct.	Off	Def	Tot	Ast	PF	Dq	Stl	TO	Blk	Pts	Avg
1989-90	4	0	12	2	5	.400	0	0	—	0	0	—	3	5	8	0	3	0	1	3	0	4	1.0

Green, John (Johnny/Jumpin') • Forward • 6-6 • 210 • College: Michigan State • Born Dec. 8, 1933 in Dayton, OH

Selected in first round (fifth pick overall) of 1959 NBA Draft. Re-signed on Jul. 9, 1962. Traded to Baltimore, with Johnny Egan, Jim Barnes and cash, for Walt Bellamy on Nov. 1, 1965. Also played for Baltimore (1965-66 – 1966-67), San Diego (1967-68), Philadelphia (1967-68 – 1968-69), Cincinnati (1969-70 – 1971-72) and Kansas City-Omaha (1972-73).

Regular Season

Season	G	GS	Min	FG	FGA	Pct.	3P	3PA	Pct.	FT	FTA	Pct.	Off	Def	Tot	Ast	PF	Dq	Stl	TO	Blk	Pts	Avg
1959-60	69	-	1225	209	468	.447	-	-	-	63	155	.406	-	-	545	48	194	3	-	-	-	481	7.0
1960-61	78	-	1784	326	758	.430	-	-	-	145	278	.522	-	-	838	97	194	3	-	-	-	797	10.2
1961-62	80	-	2789	507	1164	.436	-	-	-	261	434	.601	-	-	1066	191	265	4	-	-	-	1275	15.9
1962-63	80	-	2553	582	1261	.462	-	-	-	280	439	.638	-	-	964	152	243	5	-	-	-	1444	18.1
1963-64	80	-	2134	482	1026	.470	-	-	-	195	392	.497	-	-	799	157	246	4	-	-	-	1159	14.5
1964-65	78	33	1720	346	737	.469	-	-	-	165	301	.548	-	-	545	129	194	3	-	-	-	857	11.0
1965-66	7	7	208	43	79	.544	-	-	-	15	31	.484	-	-	74	11	21	0	-	-	-	101	14.4

Totals	472	40	12413	2495	5493	.454	-	-	-	1124	2030	.554	-	-	4831	785	1357	22	-	-	-	6114	13.0
--------	-----	----	-------	------	------	------	---	---	---	------	------	------	---	---	------	-----	------	----	---	---	---	------	------

NBA All-Star

Season	Min	FG	FGA	Pct.	3P	3PA	Pct.	FT	FTA	Pct.	Off	Def	Tot	Ast	PF	Dq	Stl	TO	Blk	Pts
1962	21	2	4	.500	-	-	-	3	3	1.000	-	2	0	1	0	-	-	-	-	7
1963	27	6	8	.750	-	-	-	1	1	1.000	-	5	0	1	0	-	-	-	-	13
1965	17	3	4	.750	-	-	-	2	3	.667	-	0	0	6	1	-	-	-	-	8

Totals	65	11	16	.688	-	-	-	6	7	.857	-	7	0	8	1	-	-	-	-	28
--------	----	----	----	------	---	---	---	---	---	------	---	---	---	---	---	---	---	---	---	----

Green, Kenneth (Ken/Apple) • Forward • 6-8 • 220 • College: Pan American • Born Sep. 19, 1959 in Newman, GA

Signed to 10-day contract on Mar. 25, 1986. Signed for remainder of season on Apr. 4, 1986. Became free agent following 1985-86 season.

Regular Season

Season	G	GS	Min	FG	FGA	Pct.	3P	3PA	Pct.	FT	FTA	Pct.	Off	Def	Tot	Ast	PF	Dq	Stl	TO	Blk	Pts	Avg
1985-86	7	0	72	13	27	.481	0	0	—	5	9	.556	12	15	27	2	8	0	4	1	0	31	4.4

History

Playoffs

Fourth Estate

World's Most Famous Arena

Green, Sidney • Forward • 6-9 • 250 • College: Nevada-Las Vegas • Born Jan. 4, 1961 in Brooklyn, NY

Traded from Detroit for Ron Moore and 1988 second-round draft choice on Oct. 29, 1987. Selected by Orlando in 1989 NBA Expansion Draft. Also played for Chicago (1983-84 – 1985-86), Detroit (1986-87), Orlando (1989-90), San Antonio (1990-91 – 1992-93) and Charlotte (1992-93).

Regular Season

Season	G	GS	Min	FG	FGA	Pct.	3P	3PA	Pct.	FT	FTA	Pct.	Off	Def	Tot	Ast	PF	Dq	Stl	TO	Blk	Pts	Avg
1987-88	82	65	2049	258	585	.441	0	2	.000	126	190	.663	221	421	642	93	218	9	65	148	32	642	7.8
1988-89	82	0	1277	194	422	.460	0	3	.000	129	170	.759	157	237	394	76	172	0	47	125	18	517	6.3

Totals	164	65	3326	452	1007	.449	0	5	.000	255	360	.708	378	658	1036	169	390	9	112	273	50	1159	7.1
--------	-----	----	------	-----	------	------	---	---	------	-----	-----	------	-----	-----	------	-----	-----	---	-----	-----	----	------	-----

Playoffs

Season	G	GS	Min	FG	FGA	Pct.	3P	3PA	Pct.	FT	FTA	Pct.	Off	Def	Tot	Ast	PF	Dq	Stl	TO	Blk	Pts	Avg
1987-88	4	4	93	8	17	.471	0	0	—	0	0	—	8	25	33	7	14	0	0	9	1	16	4.0
1988-89	9	0	128	13	30	.433	0	0	—	10	14	.714	14	22	36	5	23	0	2	7	1	36	4.0

Totals	13	4	221	21	47	.447	0	0	—	10	14	.714	22	47	69	12	37	0	2	16	2	52	4.0
--------	----	---	-----	----	----	------	---	---	---	----	----	------	----	----	----	----	----	---	---	----	---	----	-----

Grigsby, Charles (Chuck) • Forward • 6-5 • 190 • College: Dayton • Born Aug. 15, 1928 in Dayton, OH • Died Jul. 15, 2003

Traded from Baltimore, with Ray Felix, for Connie Simmons and Al McGuire on Sep. 17, 1954. Waived on Nov. 30, 1954.

Regular Season

Season	G	GS	Min	FG	FGA	Pct.	3P	3PA	Pct.	FT	FTA	Pct.	Off	Def	Tot	Ast	PF	Dq	Stl	TO	Blk	Pts	Avg
1954-55	7	-	45	7	19	.368	-	-	-	2	8	.250	-	-	11	7	9	0	-	-	-	16	2.3

Grunfeld, Ernest (Ernie) • Forward • 6-6 • 215 • College: Tennessee • Born Apr. 24, 1955 in Satu-Mare, Romania

Signed as veteran free agent on Sep. 10, 1982. Retired following 1985-86 season. Also played for Milwaukee (1977-78 – 1978-79) and Kansas City (1979-80 – 1981-82).

Regular Season

Season	G	GS	Min	FG	FGA	Pct.	3P	3PA	Pct.	FT	FTA	Pct.	Off	Def	Tot	Ast	PF	Dq	Stl	TO	Blk	Pts	Avg
1982-83	77	0	1422	167	377	.443	0	4	.000	81	98	.827	42	121	163	136	172	1	40	84	10	415	5.4
1983-84	76	6	1119	166	362	.459	2	9	.222	64	83	.771	24	97	121	108	151	0	43	71	7	398	5.2
1984-85	69	0	1061	188	384	.490	2	8	.250	77	104	.740	41	110	151</								

Front Office

Players

Season in Review

NBA

Hardaway, Anfernee (Penny) • Guard/Forward • 6-7 • 215 • College: Memphis • Born Jul. 18, 1971 in Memphis, TN

Traded from Phoenix, with Stephon Marbury and Cezary Trybanski, for Howard Easley, Charlie Ward, Antonio McDyess, Maciej Lampe, draft rights to Milos Vujanic, 2004 first-round draft choice and future first-round draft choice on Jan. 5, 2004. Traded, with Trevor Ariza, to Orlando for Steve Francis on Feb. 22, 2006. Also played for Orlando (1993-94 – 1998-99), Phoenix (1999-2000 – 2003-04) and Miami (2007-08).

Regular Season

Season	G	GS	Min	FG	FGA	Pct.	3P	3PA	Pct.	FT	FTA	Pct.	Off	Def	Tot	Ast	PF	Dq	Stl	TO	Blk	Pts	Avg
2003-04	42	4	1219	159	408	.390	16	44	.364	69	89	.775	42	147	189	79	81	0	42	65	12	403	9.6
2004-05	37	0	894	110	260	.423	15	50	.300	34	46	.739	19	70	89	74	79	0	28	50	3	269	7.7
2005-06	4	0	72	4	14	.286	0	1	.000	2	2	1.000	0	10	10	8	7	0	2	6	0	10	2.5
Totals	83	4	2185	273	682	.400	31	95	.326	105	137	.766	61	227	288	161	167	0	72	121	15	682	8.2

Playoffs

Season	G	GS	Min	FG	FGA	Pct.	3P	3PA	Pct.	FT	FTA	Pct.	Off	Def	Tot	Ast	PF	Dq	Stl	TO	Blk	Pts	Avg
2003-04	4	3	168	23	63	.365	5	14	.357	15	18	.833	4	14	18	23	8	0	6	10	1	66	16.5

Hardaway Jr., Tim • Guard • 6-6 • 205 • College: Michigan • Born Mar. 16, 1992 in Orinda, CA

Selected in first round (24th pick overall) of 2013 NBA Draft. Signed on Jul. 8, 2013. Exercised third-year option on Oct. 28, 2014. Traded to Atlanta for draft rights to Jerian Grant on Jun. 25, 2015. Signed to Offer Sheet on Jul. 7, 2017; Atlanta declines to exercise its Right of First Refusal on Jul. 8, 2017. Also played for Atlanta (2015-16 – 2016-17).

Regular Season

Season	G	GS	Min	FG	FGA	Pct.	3P	3PA	Pct.	FT	FTA	Pct.	Off	Def	Tot	Ast	PF	Dq	Stl	TO	Blk	Pts	Avg
2013-14	81	1	1875	294	687	.428	130	358	.363	106	128	.828	19	102	121	66	144	1	44	47	7	824	10.2
2014-15	70	30	1681	279	717	.389	121	354	.342	125	156	.801	12	144	156	127	119	1	20	82	14	804	11.5
Totals	151	31	3557	573	1404	.408	251	712	.353	231	284	.813	31	246	277	193	263	2	64	129	21	1628	10.8

Harkness, Jerald (Jerry) • Guard • 6-2 • 180 • College: Loyola (IL) • Born May 7, 1940 in The Bronx, NY

Selected in second round (ninth pick overall) of 1963 NBA Draft. Signed on Jun. 14, 1963. Waived on Oct. 29, 1963. Also played for Indiana of ABA (1967-68 – 1968-69).

Regular Season

Season	G	GS	Min	FG	FGA	Pct.	3P	3PA	Pct.	FT	FTA	Pct.	Off	Def	Tot	Ast	PF	Dq	Stl	TO	Blk	Pts	Avg
1963-64	5	-	59	13	30	.433	-	-	-	3	8	.375	-	-	6	6	4	0	-	-	-	29	5.8

Harper, Derek (Harp) • Guard • 6-4 • 206 • College: Illinois • Born Oct. 13, 1961 in Elberton, GA

Traded from Dallas for Tony Campbell and 1997 first-round draft choice on Jan. 6, 1994. Became free agent following 1995-96 season. Rights renounced on Jul. 14, 1996. Also played for Dallas (1983-84 – 1993-94, 1996-97), Orlando (1997-98) and L.A. Lakers (1998-99).

Regular Season

Season	G	GS	Min	FG	FGA	Pct.	3P	3PA	Pct.	FT	FTA	Pct.	Off	Def	Tot	Ast	PF	Dq	Stl	TO	Blk	Pts	Avg
1993-94	54	27	1311	173	402	.430	36	98	.367	84	113	.743	10	76	86	236	117	0	80	81	4	466	8.6
1994-95	80	80	2716	337	756	.446	106	292	.363	139	192	.724	31	163	194	458	219	0	79	151	10	919	11.5
1995-96	82	82	2893	436	939	.464	121	325	.372	156	206	.757	32	170	202	352	201	0	131	178	5	1149	14.0
Totals	216	189	6920	946	2097	.451	263	715	.368	379	511	.742	73	409	482	1046	537	0	290	410	19	2534	11.7

Playoffs

Season	G	GS	Min	FG	FGA	Pct.	3P	3PA	Pct.	FT	FTA	Pct.	Off	Def	Tot	Ast	PF	Dq	Stl	TO	Blk	Pts	Avg
1993-94	23	22	750	99	231	.429	29	85	.341	36	56	.643	13	41	54	103	63	1	42	41	1	263	11.4
1994-95	11	11	388	56	109	.514	27	47	.574	18	24	.750	5	33	38	62	29	0	11	26	1	157	14.3
1995-96	8	8	293	29	82	.354	11	35	.314	11	15	.733	0	17	17	38	24	0	10	14	1	80	10.0
Totals	42	41	1431	184	422	.436	67	167	.401	65	95	.684	18	91	109	203	116	1	63	81	3	500	11.9

Harrellson, Josh (Jorts) • Center • 6-10 • 275 • College: Kentucky • Born Feb. 12, 1989 in St. Charles, MO

Draft rights traded by New Orleans for cash considerations on Jun. 23, 2011. Traded to Houston, with Toney Douglas, Jerome Jordan and two future second-round draft choices for Marcus Camby, via sign-and-trade, on Jul. 11, 2012. Also played for Miami (2012-13) and Detroit (2013-14).

Regular Season

Season	G	GS	Min	FG	FGA	Pct.	3P	3PA	Pct.	FT	FTA	Pct.	Off	Def	Tot	Ast	PF	Dq	Stl	TO	Blk	Pts	Avg
2011-12	37	4	540	63	149	.423	20	59	.339	16	26	.615	47	97	144	11	48	0	23	20	20	162	4.4

Playoffs

Season	G	GS	Min	FG	FGA	Pct.	3P	3PA	Pct.	FT	FTA	Pct.	Off	Def	Tot	Ast	PF	Dq	Stl	TO	Blk	Pts	Avg
2011-12	4	0	25	4	9	.444	0	1	.000	2	2	1.000	3	5	8	0	6	0	0	2	0	10	2.5

Harrington, Albert (Al) • Forward • 6-9 • 250 • College: none • Born Feb. 17, 1980 in Orange, NJ

Traded from Golden State for Jamal Crawford on Nov. 21, 2008. Became free agent following 2009-10 season. Also played for Indiana (1998-99 – 2003-04, 2006-07), Atlanta (2004-2005 – 2005-06), Golden State (2006-07 – 2008-09), Denver (2010-11 – 2011-12), Orlando (2012-13) and Washington (2013-14).

Regular Season

Season	G	GS	Min	FG	FGA	Pct.	3P	3PA	Pct.	FT	FTA	Pct.	Off	Def	Tot	Ast	PF	Dq	Stl	TO	Blk	Pts	Avg
2008-09	68	51	2380	509	1142	.446	160	442	.362	229	285	.804	89	338	427	92	213	0	81	154	22	1407	20.7
2009-10	72	15	2195	448	1030	.435	140	409	.342	240	317	.757	88	317	405	110	209	1	62	132	26	1276	17.7
Totals	140	66	4575	957	2172	.441	300	851	.353	469	602	.779	177	655	832	202	422	1	143	286	48	2683	19.2

History

Playoffs

Fourth Estate

World's Most Famous Arena

Harrington, Othella (O) • Forward • 6-9 • 235 • College: Georgetown • Born Jan. 31, 1974 in Jackson, MS

Traded from Vancouver for Erick Strickland, 2001 first-round draft choice and 2001 second-round draft choice on Jan. 30, 2001. Traded to Chicago, with Dikembe Mutombo, Cezary Trybanski and Frank Williams, for Jamal Crawford and Jerome Williams on Aug. 5, 2004. Also played for Houston (1996-97 – 1998-99), Vancouver (1999-2000 – 2000-01), Chicago (2004-05 – 2005-06) and Charlotte (2006-07 – 2007-08).

Regular Season

Season	G	GS	Min	FG	FGA	Pct.	3P	3PA	Pct.	FT	FTA	Pct.	Off	Def	Tot	Ast	PF	Dq	Stl	TO	Blk	Pts	Avg
2000-01	30	5	548	67	121	.554	0	0	-	51	70	.729	37	62	99	20	101	1	15	41	19	185	6.2
2001-02	77	4	1563	237	450	.527	0	2	.000	122	172	.709	125	224	349	37	250	5	30	95	36	596	7.7
2002-03	74	64	1850	255	443	.508	0	0	-	123	150	.820	165	311	476	62	231	2	12	90	23	573	7.7
2003-04	56	3	872	100	202	.495	0	0	-	58	78	.744	58	119	177	29	134	3	12	65	14	258	4.6
Totals	237	76	4833	629	1216	.517	0	2	.000	354	470	.753	385	716	1101	148	716	11	69	291	92	1612	6.8

Playoffs

Season	G	GS	Min	FG	FGA	Pct.	3P	3PA	Pct.	FT	FTA	Pct.	Off	Def	Tot	Ast	PF	Dq	Stl	TO	Blk	Pts	Avg
2000-01	5	1	77	7	14	.500	0	0	-	4	5	.800	7	8	15	2	16	1	4	3	2	18	3.6
2003-04	-	-	-	-	-	-	-	-	-	-	-	-	-	-	-	-	-	-	-	-	-	-	-
Totals	5	1	77	7	14	.500	0	0	-	4	5	.800	7	8	15	2	16	1	4	3	2	18	3.6

Hastings, Scott • Forward/Center • 6-11 • 245 • College: Arkansas • Born Jun. 3, 1960 in Independence, KS

Selected in second round (29th pick overall) of 1982 NBA Draft. Traded to Atlanta, with cash, for Rory Sparrow on Feb. 12, 1983. Also played for Atlanta (1982-83 – 1987-88), Miami (1988-89), Detroit (1989-90 – 1990-91) and Denver (1991-92 – 1992-93).

Regular Season

Season	G	GS	Min	FG	FGA	Pct.	3P	3PA	Pct.	FT	FTA	Pct.	Off	Def	Tot	Ast	PF	Dq	Stl	TO	Blk	Pts	Avg
1982-83	21	0	98	8	22																		

Front Office

Players

Season in Review

NBA

Hertzberg, Sidney (Sonny) • Guard • 5-10 • 185 • College: CCNY • Born Jul. 29, 1922 in Brooklyn, NY • Died Jul. 24, 2005

Member of Original 1946-47 Knicks. Re-signed on Oct. 12, 1947. Waived on Nov. 24, 1947. Also played for Washington (1947-48 - 1948-49) and Boston (1949-50 - 1950-51).

Regular Season

Season	G	GS	Min	FG	FGA	Pct.	3P	3PA	Pct.	FT	FTA	Pct.	Off	Def	Tot	Ast	PF	Dq	Stl	TO	Blk	Pts	Avg
1946-47	59	-	-	201	695	.289	-	-	-	113	149	.758	-	-	-	37	109	-	-	-	-	515	8.7
1947-48	4	-	-	1	14	.071	-	-	-	3	4	.750	-	-	-	1	-	-	-	-	-	5	1.3
Totals	63	-	-	202	709	.285	-	-	-	116	153	.758	-	-	-	38	109	-	-	-	-	520	8.3

Playoffs

Season	G	GS	Min	FG	FGA	Pct.	3P	3PA	Pct.	FT	FTA	Pct.	Off	Def	Tot	Ast	PF	Dq	Stl	TO	Blk	Pts	Avg
1946-47	5	-	-	15	69	.217	-	-	-	6	8	.750	-	-	-	5	14	0	-	-	-	36	7.2

Heyman, Arthur (Art) • Guard/Forward • 6-5 • 205 • College: Duke • Born Jun. 24, 1941 in Rockaway Beach, NY • Died Aug. 29, 2012

Selected in first round (first pick overall) of 1963 NBA Draft. Waived on Oct. 14, 1965. Also played for Cincinnati (1965-66) and Philadelphia (1965-66) and New Jersey (1967-68), Pittsburgh (1967-68, 1969-70), Minnesota (1968-69) and Miami (1969-70) of ABA.

Regular Season

Season	G	GS	Min	FG	FGA	Pct.	3P	3PA	Pct.	FT	FTA	Pct.	Off	Def	Tot	Ast	PF	Dq	Stl	TO	Blk	Pts	Avg	
1963-64	75	-	-	2236	432	1003	.431	-	-	-	289	422	.685	-	-	-	298	256	229	2	-	-	1153	15.4
1964-65	55	1	663	114	267	.427	-	-	-	88	132	.667	-	-	99	79	96	0	-	-	-	316	5.7	
Totals	130	1	2899	546	1270	.430	-	-	-	377	554	.681	-	-	397	335	325	2	-	-	-	1469	11.3	

Hill, Jordan • Forward • 6-10 • 235 • College: Arizona • Born Jul. 27, 1987 in Newberry, SC

Selected in first round (eighth pick overall) of 2009 NBA Draft. Signed to a contract on Jul. 11, 2009. Traded to Houston as part of a three-team deal on Feb. 18, 2010. Houston sent Tracy McGrady to New York, and Carl Landry and Joey Dorsey to Sacramento. New York sent Larry Hughes to Sacramento and Jordan Hill, Jared Jeffries, and a protected 2012 first-round draft choice to Houston. Houston also received the right to exchange 2011 first-round draft choices with New York. Sacramento sent Sergio Rodriguez to New York, and Kevin Martin and Hilton Armstrong to Houston. Also played for Houston (2009-10 – 2011-12), L.A. Lakers (2011-12 – 2014-15), Indiana (2015-16) and Minnesota (2016-17).

Regular Season

Season	G	GS	Min	FG	FGA	Pct.	3P	3PA	Pct.	FT	FTA	Pct.	Off	Def	Tot	Ast	PF	Dq	Stl	TO	Blk	Pts	Avg
2009-10	24	0	252	41	92	.446	0	2	.000	15	21	.714	32	29	61	7	37	0	10	12	9	97	4.0

Hoffman, Paul (Bear/The Body) • Guard • 6-2 • 205 • College: Purdue • Born May 5, 1925 in Jasper, IN • Died Nov. 12, 1998

Selected in dispersal draft from Baltimore on Nov. 28, 1954. Sold to Philadelphia on Jan. 12, 1955. Also played for Baltimore (1947-48 – 1954-55) and Philadelphia (1954-55).

Regular Season

Season	G	GS	Min	FG	FGA	Pct.	3P	3PA	Pct.	FT	FTA	Pct.	Off	Def	Tot	Ast	PF	Dq	Stl	TO	Blk	Pts	Avg
1954-55	18	-	268	21	78	.269	-	-	-	17	31	.548	-	-	40	25	41	0	-	-	-	59	3.3

Hogue, Paul (Duke) • Center • 6-9 • 240 • College: Cincinnati • Born Apr. 28, 1940 in Knoxville, TN • Died Aug. 17, 2009

Selected in first round (second pick overall) of 1962 NBA Draft. Signed on May 14, 1962. Traded to Baltimore, with Gene Shue, for Bill McGill on Oct. 29, 1963. Also played for Baltimore (1963-64).

Regular Season

Season	G	GS	Min	FG	FGA	Pct.	3P	3PA	Pct.	FT	FTA	Pct.	Off	Def	Tot	Ast	PF	Dq	Stl	TO	Blk	Pts	Avg
1962-63	50	-	1340	152	419	.363	-	-	-	79	174	.454	-	-	430	42	220	12	-	-	-	383	7.7
1963-64	6	-	89	9	16	.563	-	-	-	1	5	.200	-	-	18	5	20	0	-	-	-	19	3.2
Totals	56	-	1429	161	435	.370	-	-	-	80	179	.447	-	-	448	47	240	12	-	-	-	402	7.2

Holiday, Justin • Guard • 6-6 • 185 • College: Washington • Born Oct. 15, 1985 in Los Angeles, CA

Traded from Chicago, with Derrick Rose and 2017 second-round draft choice in exchange for Joe Calderon, Jerian Grant and Robin Lopez on Jun. 22, 2016. Also played for Philadelphia (2012-13), Golden State (2014-15), Atlanta (2015-16) and Chicago (2015-16).

Regular Season

Season	G	GS	Min	FG	FGA	Pct.	3P	3PA	Pct.	FT	FTA	Pct.	Off	Def	Tot	Ast	PF	Dq	Stl	TO	Blk	Pts	Avg
2016-17	82	4	1639	233	538	.433	97	273	.355	66	80	.825	27	198	225	102	109	0	65	66	31	629	7.7

Holub, Richard (Dick) • Forward • 6-6 • 205 • College: Long Island University • Born Oct. 29, 1921 in Racine, WI • Died Jul. 27, 2009

Selected in first round (fifth overall) of 1947 BAA Draft. Signed on Sep. 22, 1947.

Regular Season

Season	G	GS	Min	FG	FGA	Pct.	3P	3PA	Pct.	FT	FTA	Pct.	Off	Def	Tot	Ast	PF	Dq	Stl	TO	Blk	Pts	Avg
1947-48	48	-	-	195	662	.295	-	-	-	114	180	.633	-	-	-	37	159	-	-	-	-	504	10.5

Playoffs

Season	G	GS	Min	FG	FGA	Pct.	3P	3PA	Pct.	FT	FTA	Pct.	Off	Def	Tot	Ast	PF	Dq	Stl	TO	Blk	Pts	Avg
1947-48	3	-	-	9	36	.250	-	-	-	8	14	.571	-	-	-	0	12	0	-	-	-	26	8.7

History

Playoffs

Fourth Estate

World's Most Famous Arena

Hoover, Thomas (Tom/Smooth Hoov) • Center • 6-10 • 240 • College: Villanova • Born Jan. 23, 1941 in Washington D.C.

Purchased from Philadelphia on Oct. 16, 1963. Became free agent following 1964-65 season. Also played for St. Louis (1966-67) and Denver (1967-68), Houston (1968-69), Minnesota (1968-69) and New York (1968-69) of ABA.

Regular Season

Season	G	GS	Min	FG	FGA	Pct.	3P	3PA	Pct.	FT	FTA	Pct.	Off	Def	Tot	Ast	PF	Dq	Stl	TO	Blk	Pts	Avg
1963-64	59	-	988	103	247	.413	-	-	-	81	132	.614	-	-	331	36	185	4	-	-	-	285	4.8
1964-65	24	0	153	13	32	.406	-	-	-	8	14	.571	-	-	58	12	37	0	-	-	-	34	1.4
Totals	83	0	1141	115	279	.412	-	-	-	89	146	.610	-	-	389	48	222	4	-	-	-	319	3.8

Hosket, Wilmer (Bill/Hoss) • Forward • 6-8 • 225 • College: Ohio State • Born Dec. 20, 1946 in Dayton, OH

Selected in first round (10th pick overall) of 1968 NBA Draft. Signed on Oct. 30, 1968. Selected by Buffalo in 1970 NBA Expansion Draft. Also played for Buffalo (1970-71 – 1971-72).

Regular Season

Season	G	GS	Min	FG	FGA	Pct.	3P	3PA	Pct.	FT	FTA	Pct.	Off	Def	Tot	Ast	PF	Dq	Stl	TO	Blk	Pts	Avg
1968-69	50	0	351	53	123	.431	-	-	-	24	42	.571	-	-	94	19	77	0	-	-	-	130	2.6
1969-70	36	0	235	46	91	.505	-	-	-	26	33	.788	-	-	63	17	36	0	-	-	-	118	3.3
Totals	86	0	586	99	214	.463	-	-	-	50	75	.667	-	-	157	36	113	0	-	-	-	248	2.9

Playoffs

Season	G	GS	Min	FG	FGA	Pct.	3P	3PA	Pct.	FT	FTA	Pct.	Off	Def	Tot	Ast	PF	Dq	Stl	TO	Blk	Pts	Avg
1968-69	4	0	22	3	6	.500	-	-	-	0	1	.000	-	-	7	2	3	0	-	-	-	6	1.5
1969-70	5	1	29	4	10	.400	-	-	-	3	4	.750	-	-	5	2	6	0	-	-	-	11	2.2
Totals	9	1	51	7	16	.438	-	-	-	3	5	.600	-	-	12	4	9	0	-	-	-	17	1.9

House, Eddie • Guard • 6-1 • 175 • College: Arizona State • Born May 14, 1978 in Berkeley, CA

Traded from Boston, with J.R. Giddens, Bill Walker and a future conditional second-round draft choice, in exchange for Nate Robinson and Marcus Landry on Feb. 18, 2010. Became free agent following 2009-10 season. Also played for Miami (2000-01 – 2002-03, 2010-11), L.A. Clippers (2003-04), Charlotte (2004-05), Milwaukee (2004-05), Sacramento (2004-05), Phoenix (2005-06), New Jersey (2006-07) and Boston (2007-08 – 2008-09).

Regular Season

Season	G	GS	Min	FG	FGA	Pct.	3P	3PA	Pct.	FT	FTA	Pct.	Off	Def	Tot	Ast	PF	Dq	Stl	TO	Blk	Pts	Avg
2009-10	18	0	371	44	133	.331	15	60	.250	12	12	1.000	6	34	40	37	20	0	12	20	0	115	6.4

Houston, Allan • Guard • 6-6 • 200 • College: Tennessee • Born Apr. 20, 1971 in Louisville, KY

Signed as free agent on Jul. 14, 1996. Re-signed on Jul. 23, 2001. Retired on Oct. 17, 2005. Signed as free agent on Oct. 10, 2007. Waived on Oct. 22, 2007. Signed as free agent on Sep. 25, 2008. Waived on Oct. 23, 2008. Also played for Detroit (1993-94 – 1995-96).

Regular Season

Season	G	GS	Min	FG	FGA	Pct.	3P	3PA	Pct.	FT	FTA	Pct.	Off	Def	Tot	Ast	PF	Dq	Stl	TO	Blk	Pts	Avg
1996-97	81	81	2681	437	1032	.423	148	384	.385	175	218	.803	43	197	240	179	233	6	41	167	18	1197	14.8
1997-98	82	82	2848	571	1277	.447	82	213	.385	285	335	.851	43	231	274	212	207	2	63	200	24	1509	18.4
1998-99	50	50	1815	294	703	.418	57	140	.407	168	195	.862	20	132	152	137	115	1	35				



Nathaniel S. Butler, NBAE/Getty Images

Hughes, Larry • Guard • 6-5 • 185 • College: Saint Louis • Born Jan. 23, 1979 in St. Louis, MO

Traded from Chicago in exchange for Jerome James, Anthony Roberson and Tim Thomas on Feb. 19, 2009. Traded to Sacramento as part of a three-team deal on Feb. 18, 2010. Houston sent Tracy McGrady to New York, and Carl Landry and Joey Dorsey to Sacramento. New York sent Larry Hughes to Sacramento and Jordan Hill, Jared Jeffries and a protected 2012 first-round draft choice to Houston. Houston also received the right to exchange 2011 first-round draft choices with Knicks. Sacramento sent Sergio Rodriguez to New York and Kevin Martin and Hilton Armstrong to Houston. Also played for Philadelphia (1998-99 – 1999-00), Golden State (1999-00 – 2001-02), Washington (2002-03 – 2004-05), Cleveland (2005-06 – 2007-08), Chicago (2007-08 – 2008-09), Charlotte (2009-10) and Orlando (2011-12).

Regular Season

Season	G	GS	Min	FG	FGA	Pct.	3P	3PA	Pct.	FT	FTA	Pct.	Off	Def	Tot	Ast	PF	Dq	Stl	TO	Blk	Pts	Avg
2008-09	25	14	687	97	249	.390	35	91	.385	50	63	.794	10	55	65	60	45	0	36	35	5	279	11.2
2009-10	31	14	820	102	279	.366	28	97	.289	65	79	.823	16	94	110	109	53	0	40	56	11	297	9.6
Totals	56	28	1507	199	528	.377	63	188	.335	115	142	.810	26	149	175	169	98	0	76	91	16	576	10.3

Huston, Geoff • Guard • 6-2 • 175 • College: Texas Tech • Born Nov. 8, 1957 in Brooklyn, NY

Selected in third round (50th pick overall) of 1979 NBA Draft. Signed to contract on Sep. 1, 1979. Selected by Dallas in 1980 NBA Expansion Draft. Also played for Dallas (1980-81), Cleveland (1980-81 – 1984-85), Golden State (1985-86) and L.A. Clippers (1986-87).

Regular Season

Season	G	GS	Min	FG	FGA	Pct.	3P	3PA	Pct.	FT	FTA	Pct.	Off	Def	Tot	Ast	PF	Dq	Stl	TO	Blk	Pts	Avg
1979-80	71	0	923	94	241	.390	3	17	.176	28	38	.737	14	44	58	159	83	0	39	73	5	219	3.1

Hutchins, Melvin (Mel/Hutch) • Forward • 6-6 • 200 • College: Brigham Young • Born Nov. 22, 1928 in Sacramento, CA

Traded from Detroit, with Charlie Tyra, for Harry Gallatin, Nat Clifton and Dick Atha on Apr. 3, 1957. Retired on Sep. 26, 1958. Also played for Milwaukee (1951-52 – 1952-53) and Fort Wayne (1953-54 – 1956-57).

Regular Season

Season	G	GS	Min	FG	FGA	Pct.	3P	3PA	Pct.	FT	FTA	Pct.	Off	Def	Tot	Ast	PF	Dq	Stl	TO	Blk	Pts	Avg
1957-58	18	-	384	51	131	.389	-	-	-	24	43	.558	-	-	86	34	31	0	-	-	-	126	7.0

Imhoff, Darrall (Big D/The Axe) • Center • 6-10 • 235 • College: California • Born Oct. 11, 1938 in San Gabriel, CA • Died Jun. 30, 2017

Selected in first round (third pick overall) of 1960 NBA Draft. Traded to Detroit for Gene Shue and cash on Aug. 29, 1962. Also played for Detroit (1962-63 – 1963-64), L.A. Lakers (1964-65- 1967-68), Philadelphia (1968-69 – 1969-70), Cincinnati (1970-71 – 1971-72) and Portland (1971-72).

Regular Season

Season	G	GS	Min	FG	FGA	Pct.	3P	3PA	Pct.	FT	FTA	Pct.	Off	Def	Tot	Ast	PF	Dq	Stl	TO	Blk	Pts	Avg
1960-61	62	-	994	122	310	.394	-	-	-	49	96	.510	-	-	296	51	143	2	-	-	-	293	4.7
1961-62	76	-	1481	186	482	.386	-	-	-	80	139	.576	-	-	470	82	230	10	-	-	-	452	5.9
Totals	138	-	2475	308	792	.389	-	-	-	129	235	.549	-	-	766	133	373	12	-	-	-	745	5.4

Jackson, Gregory (Greg) • Guard • 6-0 • 185 • College: Guilford • Born Aug. 2, 1952 in Brooklyn, NY • Died May 1, 2012

Selected in fifth round (86th pick overall) of 1974 NBA Draft. Waived on Oct. 28, 1974. Also played for Phoenix (1974-75).

Regular Season

Season	G	GS	Min	FG	FGA	Pct.	3P	3PA	Pct.	FT	FTA	Pct.	Off	Def	Tot	Ast	PF	Dq	Stl	TO	Blk	Pts	Avg
1974-75	5	0	27	4	10	.400	-	-	-	0	0	-	2	0	2	3	5	0	0	0	0	8	1.6

Jackson, Jermaine • Guard • 6-4 • 200 • College: Detroit Mercy • Born Jun. 7, 1976 in Detroit, MI

Signed to first of two consecutive 10-day contracts on Feb. 28, 2005. Signed for remainder of season on Mar. 20, 2005. Signed and traded to Chicago, with Tim Thomas, Michael Sweetney, a 2006 first-round draft choice, second-round draft choices in 2007 and 2009, and the opportunity to exchange 2007 first-round draft choices on Oct. 4, 2005, for Eddy Curry and Antonio Davis on Oct. 4, 2005. Also played for Detroit (1999-2000), Toronto (2001-02 - 2002-03), Atlanta (2002-03) and Milwaukee (2005-06).

Regular Season

Season	G	GS	Min	FG	FGA	Pct.	3P	3PA	Pct.	FT	FTA	Pct.	Off	Def	Tot	Ast	PF	Dq	Stl	TO	Blk	Pts	Avg
2004-05	21	0	230	17	33	.515	0	2	.000	8	13	.615	3	20	23	24	26	0	7	10	1	42	2.0

Jackson, Mark (Action/Jax) • Guard • 6-3 • 192 • College: St. John's (NY) • Born Apr. 1, 1965 in Brooklyn, NY

Selected in first round (18th pick overall) of 1987 NBA Draft. Signed to contract on Oct. 16, 1987. Signed extension on Jan. 28, 1989. Traded to L.A. Clippers, with 1995 second-round draft choice, on Sep. 22, 1992 in three-team deal in which New York received Bo Kimble, Glenn Rivers and Charles Smith from L.A. Clippers; L.A. Clippers received Stanley Roberts from Orlando; Orlando received 1993 first-round draft choice from New York and first-round draft choice from L.A. Clippers two first-round draft choices in either 1993 or 1994. Traded from Toronto, with Tyrone Bogues, for Chris Childs and 2001 first-round draft choice on Feb. 22, 2001. Traded to Denver, with Marcus Camby and draft rights to Maybryner Hilaro, for Antonio McDyess, draft rights to Frank Williams and 2003 second-round draft choice on Jun. 26, 2003. Also played for L.A. Clippers (1992-93 – 1993-94), Indiana (1994-95 – 1995-96, 1996-97 – 1999-00), Denver (1996-97), Toronto (2000-01), Utah (2002-03) and Houston (2003-04).

Regular Season

Season	G	GS	Min	FG	FGA	Pct.	3P	3PA	Pct.	FT	FTA	Pct.	Off	Def	Tot	Ast	PF	Dq	Stl	TO	Blk	Pts	Avg
1987-88	82	80	3249	438	1013	.432	32	126	.254	206	266	.774	120	276	396	868	244	2	205	258	6	1114	13.6
1988-89	72	72	2477	479	1025	.467	81	240	.338	180	258	.698	106	235	341	619	163	1	139	226	7	1219	16.9
1989-90	82	69	2428	327	749	.437	35	131	.267	120	165	.727	106	212	318	604	121	0	109	211	4	809	9.9
1990-91	72	21	1595	250	508	.492	13	51	.255	117	160	.731	62	135	197	452	81	0	60	135	9	630	8.8
1991-92	81	81	2461	367	747	.491	11	43	.256	171	222	.770	95	210	305	694	153	0	112	211	13	916	11.3
2000-01	29	28	786	74	180	.411	13	42	.310	9	17	.529	21	99	120	163	56	0	21	58	0	170	5.9
2001-02	82	82	2367	260	592	.439	79	195	.405	87	110	.791	56	253	309	605	162	0	74	150	1	686	8.4
Totals	500	433	15363	2195	4814	.456	264	828	.319	890	1198	.743	566	1420	1986	4005	980	3	7201	1249	40	5544	11.1

Playoffs

Season	G	GS	Min	FG	FGA	Pct.	3P	3PA	Pct.	FT	FTA	Pct.	Off	Def	Tot	Ast	PF	Dq	Stl	TO	Blk	Pts	Avg
1987-88	4	4	171	22	60	.367	5	12	.417	8	11	.727	6	13	19	39	13	0	10	14	0	57	14.3
1988-89	9	9	336	51	100	.510	11	28	.393	19	28	.679	7	24	31	91	9	0	10	28	3	132	14.7
1989-90	9	0	81	13	31	.419	0	2	.000	8	11	.727	1	4	5	21	5	0	2	7	0	34	3.8
1990-91	3	0	36	1	3	.333	0	0	—	0	0	—	0	0	0	8	1	0	1	5	1	2	0.7
1991-92	12	12	368	37	92	.402	4	21	.190	22	27	.815	12	15	27	86	26	0	10	30	0	100	8.3
2000-01	5	5	156	20	40	.500	2	8	.250	3	3	1.000	3	23	26	26	6	0	8	10	0	45	9.0
Totals	42	30	1148	144	326	.442	22	71	.310	60	80	.750	29	79	108	271	60	0	41	94	4	370	8.8

NBA All-Star

Season	Min	FG	FGA	Pct.	3P	3PA	Pct.	FT	FTA	Pct.	Off	Def	Tot	Ast	PF	Dq	Stl	TO	Blk	Pts
1989	16	3	5	.600	1	1	1.000	2	4	.500	1	1	2	4	1	0	1	2	1	9

Jackson, Philip (Phil/Action) • Forward • 6-8 • 230 • College: North Dakota • Bom Sep. 17, 1945 in Deer Lodge, MT

Selected in second round (17th pick overall) of 1967 NBA Draft. Traded, with 1978 first-round draft choice, to New Jersey for 1978 first-round draft and 1979 first-round draft choices, on Jun. 8, 1978. Also played for New Jersey (1978-79 - 1979-80). Elected to Naismith Memorial Basketball Hall of Fame in 2007.

Regular Season

Season	G	GS	Min	FG	FGA	Pct.	3P	3PA	Pct.	FT	FTA	Pct.	Off	Def	Tot	Ast	PF	Dq	Stl	TO	Blk	Pts	Avg	
1967-68	75	5	1093	182	455	.400	-	-	-	99	168	.589	-	-	338	55	212	3	-	-	-	463	6.2	
1968-69	47	4	924	126	294	.429	-	-	-	80	119	.672	-	-	246	43	168	6	-	-	-	332	7.1	
1969-70	Did Not Play - Injured																							
1970-71	71	7	771	118	263	.449	-	-	-	95	133	.714	-	-	238	31	169	4	-	-	-	331	4.7	
1971-72	80	6	1273	205	466	.440	-	-	-	167	228	.732	-	-	326	72	224	4	-	-	-	577	7.2	
1972-73	80	4	1393	245	553	.443	-	-	-	154	195	.790	-	-	344	94	218	2	-	-	-	644	8.1	
1973-74	82	21	2050	361	757	.477	-	-	-	191	246	.776	123	355	478	134	277	7	42	-	-	67	913	11.1
1974-75	78	61	2285	324	712	.455	-	-	-	193	253	.763	137	463	600	136	330	10	84	-	-	53	841	10.8
1975-76	80	3	1461	185	387	.478	-	-	-	110	150	.733	80	263	343	105	275	3	41	-	-	20	480	6.0
1976-77	76	2	1033	102	232	.440	-	-	-	51	71	.718	75	154	229	85	184	4	33	-	-	18	255	3.4
1977-78	63	0	654	55	115	.478	-	-	-	43	56	.768	29	81	110	46	106	0	31	47	15	153	2.4	
Totals	732	113	12937	1903	4234	.449	-	-	-	1183	1619	.731	444	1316	3252	801	2163	43	231	47	173	4989	6.8	

Playoffs

Season	G	GS	Min	FG	FGA	Pct.	3P	3PA	Pct.	FT	FTA	Pct.	Off	Def	Tot	Ast	PF	Dq	Stl	TO	Blk	Pts	Avg	
1967-68	6	0	90	10	35	.286	-	-	-	4	5	.800	-	-	25	2	23	0	-	-	-	24	4.0	
1968-69	Did Not Play																							
1969-70	Not On Playoff Roster																							
1970-71	5	0	30	4	14	.286	-	-	-	1	1	1.000	-	-	10	2	8	0	-	-	-	9	1.8	
1971-72	16	16	320	57	120	.475	-	-	-	42	57	.737	-	-	82	15	51	1	-	-	-	156	9.8	
1972-73	17	0	338	60	120	.500	-	-	-	28	38	.737	-	-	72	24	59	3	-	-	-	148	8.7	
1973-74	12	3	297	54	116	.466	-	-	-	27	30	.900	15	42	57	15	40	0	10	-	-	5	135	11.3
1974-75	3	3	78	10	21	.476	-	-	-	7	8	.875	5	20	25	2	15	0	4	-	-	3	27	9.0
1977-78	6	0	50	4	8	.500	-	-	-	4	6	.667	4	6	10	3	11	0	3	4	0	12	2.0	
Totals	65	22	1203	199	434	.459	-	-	-	113	145	.779	24	68	281	63	207	4	17	4	8	511	7.9	

James, Harold (Gene/Goose) • Forward • 6-4 • 180 • College: Marshall • Born Feb. 15, 1925 in Ironton, OH • Died Jul. 6, 1997

Signed in February 1949. Waived in November 1950. Also played for Baltimore (1950-51).

Regular Season

Season	G	GS	Min	FG	FGA	Pct.	3P	3PA	Pct.	FT	FTA	Pct.	Off	Def	Tot	Ast	PF	Dq	Stl	TO	Blk	Pts	Avg
1948-49	11	-	-	18	48	.375	-	-	-	6	12	.500	-	-	5	20	-	-	-	-	-	42	3.8
1949-50	29	-	-	19	64	.297	-	-	-	14	31	.452	-	-	20	53	-	-	-	-	-	52	1.8
1950-51	6	-	-	1	3	.333	-	-	-	1	1	1.000	-	-	4	4	-	-	-	-	-	3	0.5
Totals	46	-	-	38	115	.330	-	-	-	21	44	.477	-	-	4	29	73	-	-	-	-	97	2.1

Playoffs

Season	G	GS	Min	FG	FGA	Pct.	3P	3PA	Pct.	FT	FTA	Pct.	Off	Def	Tot	Ast	PF	Dq	Stl	TO	Blk	Pts	Avg
1948-49	3	-	-	0	6	.000	-	-	-	2	4	.500	-	-	2	6	0	-	-	-	-	2	0.7
1949-50	1	-	-	1	3	.333	-	-	-	0	0	—	-	-	0	0	0	-	-	-	-	2	2.0
Totals	4	-	-	1	9	.111	-	-	-	2	4	.500	-	-	2	6	0	-	-	-	-	4	1.0

James, Jerome • Center • 7-1 • 280 • College: Florida A&M • Born Nov. 17, 1975 in Tampa, FL

Signed as free agent on Aug. 2, 2005. Traded to Chicago, with Tim Thomas and Anthony Roberson, in exchange for Larry Hughes on Feb. 19, 2009. Also played for Sacramento (1998-99) and Seattle (2001-02 – 2004-05).

Regular Season

Season	G	GS	Min	FG	FGA	Pct.	3P	3PA
--------	---	----	-----	----	-----	------	----	-----

Front Office

Players

Season in Review

NBA

Johnson, Larry (L/J-Lster) • Forward • 6-7 • 235 • College: Nevada-Las Vegas • Born Mar. 14, 1969 in Tyler, TX

Traded from Charlotte for Anthony Mason and Brad Lohaus on Jul. 14, 1996. Waived and announced retirement, Oct. 10, 2001. Also played for Charlotte (1991-92 – 1995-96).

Regular Season

Season	G	GS	Min	FG	FGA	Pct.	3P	3PA	Pct.	FT	FTA	Pct.	Off	Def	Tot	Ast	PF	Dq	Stl	TO	Blk	Pts	Avg
1996-97	76	76	2613	376	735	.512	34	105	.324	190	274	.693	165	228	393	174	249	3	64	136	36	976	12.8
1997-98	70	70	2412	429	884	.485	15	63	.238	214	283	.756	175	226	401	150	193	2	40	127	13	1087	15.5
1998-99	49	48	1639	210	458	.459	33	92	.359	134	164	.817	91	193	284	119	147	1	34	89	10	587	12.0
1999-00	70	68	2281	282	652	.433	58	174	.333	128	167	.766	87	293	380	175	205	1	42	94	7	750	10.7
2000-01	65	65	2105	246	598	.411	51	163	.313	102	128	.797	90	273	363	127	209	2	39	97	29	645	9.9
Totals	330	327	11050	1543	3327	.464	191	597	.320	768	1016	.756	608	1213	1821	745	1003	9	219	543	95	4045	12.3

Playoffs

Season	G	GS	Min	FG	FGA	Pct.	3P	3PA	Pct.	FT	FTA	Pct.	Off	Def	Tot	Ast	PF	Dq	Stl	TO	Blk	Pts	Avg
1996-97	9	9	295	43	77	.558	6	17	.353	32	38	.842	11	25	36	23	27	0	7	15	1	124	13.8
1997-98	8	8	310	52	107	.486	2	10	.200	37	50	.740	25	28	53	13	30	0	10	25	3	143	17.9
1998-99	20	20	683	87	204	.426	24	82	.293	31	46	.674	22	75	97	31	64	2	21	33	1	229	11.5
1999-00	16	16	589	70	152	.461	13	33	.394	27	34	.794	15	65	80	26	47	1	8	23	2	180	11.3
2000-01	Did Not Play - Injured																						
Totals	53	53	1877	252	540	.467	45	142	.317	127	168	.756	73	193	266	93	168	3	46	96	7	676	12.8

Johnson, Neil • Center • 6-7 • 220 • College: Creighton • Born Apr. 17, 1943 in Jackson, MI

Purchased from Baltimore on Oct. 31, 1966. Re-signed on May 17, 1967. Selected by Phoenix in 1968 NBA Expansion Draft. Also played for Phoenix (1968-69 – 1969-70) and Virginia of ABA (1970-71 – 1972-73).

Regular Season

Season	G	GS	Min	FG	FGA	Pct.	3P	3PA	Pct.	FT	FTA	Pct.	Off	Def	Tot	Ast	PF	Dq	Stl	TO	Blk	Pts	Avg
1966-67	51	3	522	59	171	.345	-	-	-	57	86	.663	-	-	167	38	102	0	-	-	-	175	3.4
1967-68	43	1	286	44	106	.415	-	-	-	23	48	.479	-	-	75	33	63	0	-	-	-	111	2.6
Totals	94	4	808	103	277	.372	-	-	-	80	134	.597	-	-	242	71	165	0	-	-	-	286	3.0

Playoffs

Season	G	GS	Min	FG	FGA	Pct.	3P	3PA	Pct.	FT	FTA	Pct.	Off	Def	Tot	Ast	PF	Dq	Stl	TO	Blk	Pts	Avg
1966-67	4	0	64	8	27	.296	-	-	-	7	8	.875	-	-	23	5	8	0	-	-	-	23	5.8
1967-68	2	0	6	2	4	.500	-	-	-	0	0	-	-	-	3	0	1	0	-	-	-	4	2.0
Totals	6	0	70	10	31	.323	-	-	-	7	8	.875	-	-	26	5	9	0	-	-	-	27	4.5

Jones, Fred • Guard • 6-2 • 225 • College: Oregon • Born Mar. 11, 1979 in Malvern, OR

Traded from Portland, with Dan Dickau and Zach Randolph, for Channing Frye and Steve Francis on Jun. 28, 2007. Became free agent following 2007-08 season. Also played for Indiana (2002-03 – 2005-06), Toronto (2006-07), Portland (2006-07) and L.A. Clippers (2008-09).

Regular Season

Season	G	GS	Min	FG	FGA	Pct.	3P	3PA	Pct.	FT	FTA	Pct.	Off	Def	Tot	Ast	PF	Dq	Stl	TO	Blk	Pts	Avg
2007-08	70	26	1757	182	432	.421	74	192	.385	94	126	.746	30	140	170	166	140	1	48	78	18	532	7.6

Jones III, Solomon • Center • 6-10 • 230 • College: South Florida • Born Jul. 16, 1984 in Eustis, FL

Signed as free agent on Apr. 12, 2013. Waived on Apr. 15, 2013. Also played for Atlanta (2006-07 – 2008-09), Indiana (2009-10 – 2010-11), L.A. Clippers (2011-12), New Orleans (2011-12) and Orlando (2013-14).

Regular Season

Season	G	GS	Min	FG	FGA	Pct.	3P	3PA	Pct.	FT	FTA	Pct.	Off	Def	Tot	Ast	PF	Dq	Stl	TO	Blk	Pts	Avg
2012-13	2	1	26	0	1	.000	0	0	---	0	0	---	1	2	3	0	3	0	0	3	1	0	0.0

Jordan, Jerome • Center • 7-0 • 240 • College: Tulsa • Born Sep. 29, 1986 in Kingston, Jamaica

Acquired draft rights from Milwaukee for cash considerations on Jul. 8, 2010. Signed to contract on Dec. 15, 2011. Traded to Houston, with Toney Douglas, Josh Harrellson and two future second-round draft choices on Jul. 2012. Also played for Brooklyn (2014-15).

Regular Season

Season	G	GS	Min	FG	FGA	Pct.	3P	3PA	Pct.	FT	FTA	Pct.	Off	Def	Tot	Ast	PF	Dq	Stl	TO	Blk	Pts	Avg
2011-12	21	0	108	17	33	.515	0	0	---	8	10	.800	14	13	27	4	15	0	1	2	6	42	2.0

Playoffs

Season	G	GS	Min	FG	FGA	Pct.	3P	3PA	Pct.	FT	FTA	Pct.	Off	Def	Tot	Ast	PF	Dq	Stl	TO	Blk	Pts	Avg
2011-12	1	0	4	1	2	.500	0	0	---	0	0	---	2	0	2	0	0	0	0	0	0	2	2.0

Jordon, Phil • Center • 6-10 • 205 • College: Whitworth • Born Sep. 12, 1933 in Lakeport, CA • Died Jun. 7, 1965

Traded from Minneapolis as player-to-be-named-later on Dec. 29, 1956 in Dukes trade. Sold to Detroit on Dec. 10, 1957. Sold to Cincinnati on Jan. 18, 1961. Traded to Chicago, with Cliff Luyk, for Gene Conley on Sep. 10, 1962. Also played for Detroit (1957-58 – 1958-59), Cincinnati (1959-60 – 1960-61) and St. Louis (1962-63).

Regular Season

Season	G	GS	Min	FG	FGA	Pct.	3P	3PA	Pct.	FT	FTA	Pct.	Off	Def	Tot	Ast	PF	Dq	Stl	TO	Blk	Pts	Avg
1956-57	9	-	91	18	49	.367	-	-	-	8	12	.667	-	-	34	2	15	0	-	-	-	44	4.9
1957-58	12	-	75	16	34	.471	-	-	-	5	6	.833	-	-	24	5	17	0	-	-	-	37	3.1
1960-61	31	-	924	158	422	.374	-	-	-	89	127	.701	-	-	250	74	123	4	-	-	-	405	13.1
1961-62	76	-	2195	403	1028	.392	-	-	-	96	168	.571	-	-	482	156	258	7	-	-	-	902	11.9
Totals	128	-	3285	595	1533	.386	-	-	-	198	313	.633	-	-	790	237	413	11	-	-	-	1388	10.8

History

Playoffs

Fourth Estate

World's Most Famous Arena

Kaftan, George (The Golden Greek) • Forward • 6-3 • 190 • College: Holy Cross • Born Feb. 22, 1928 in New York, NY

Purchased from Boston on Jun. 21, 1950. Signed on Oct. 4, 1950. Sold to Baltimore on Nov. 20, 1952. Also played for Boston (1948-49 - 1949-50) and Baltimore (1952-53).

Regular Season

Season	G	GS	Min	FG	FGA	Pct.	3P	3PA	Pct.	FT	FTA	Pct.	Off	Def	Tot	Ast	PF	Dq	Stl	TO	Blk	Pts	Avg
1950-51	61	-	-	111	286	.388	-	-	-	78	125	.624	-	-	153	74	102	1	-	-	-	300	4.9
1951-52	52	-	955	115	307	.375	-	-	-	92	134	.687	-	-	196	88	107	0	-	-	-	322	6.2
Totals	113	-	955	226	593	.381	-	-	-	170	259	.656	-	-	349	162	209	1	-	-	-	622	5.5

Playoffs

Season	G	GS	Min	FG	FGA	Pct.	3P	3PA	Pct.	FT	FTA	Pct.	Off	Def	Tot	Ast	PF	Dq	Stl	TO	Blk	Pts	Avg
1950-51	8	-	-	6	18	.333	-	-	-	1	3	.333	-	-	6	2	7	0	-	-	-	13	1.6
1951-52	13	-	232	26	66	.394	-	-	-	28	42	.667	-	-	30	22	41	3	-	-	-	80	6.2
Totals	21	-	232	32	84	.381	-	-	-	29	45	.644	-	-	36	24	48	3	-	-	-	93	4.4

Kaplowitz, Ralph (Kappy) • Guard • 6-2 • 170 • College: New York University • Born May 18, 1919 in New York, NY • Died Feb. 2, 2009


Member of Original 1946-47 Knicks. Sold to Philadelphia on Jan. 16, 1947. Also played for Philadelphia (1946-47 – 1947-48).

Regular Season

Season	G	GS	Min	FG	FGA	Pct.	3P	3PA	Pct.	FT	FTA	Pct.	Off	Def	Tot	Ast	PF	Dq	Stl	TO	Blk	Pts	Avg
1946-47	27	-	-	71	274	.259	-	-	-	52	71	.732	-	-	25	-	-	-	-	-	-	194	7.2

Kidd,

KING of the hoop...



FEB. 1, 1984, N.Y. KNICK BERNARD KING SCORED 50 PTS. IN TWO STRAIGHT GAMES. THE LAST TIME ANYONE SCORED 50 OR MORE POINTS ON SUCCESSIVE NIGHTS IT WAS WILT CHAMBERLAIN OF PHILADELPHIA, WHO DID IT BACK IN 1967.

N.Y. KNICK BERNARD KING

WILT "THE STILT" CHAMBERLAIN

F. BECCERA

Courtesy of the Beccera family

Kite, Greg • Center • 6-11 • 263 • College: Brigham Young • Born Aug. 5, 1961 in Houston, TX

Signed as free agent on Jan. 3, 1995. Waived on Feb. 14, 1995. Also played for Boston (1983-84 – 1987-88), L.A. Clippers (1987-88 – 1988-89), Charlotte (1988-89), Sacramento (1989-90), Orlando (1990-91 – 1993-94) and Indiana (1994-95).

Regular Season

Season	G	GS	Min	FG	FGA	Pct.	3P	3PA	Pct.	FT	FTA	Pct.	Off	Def	Tot	Ast	PF	Dq	Stl	TO	Blk	Pts	Avg
1994-95	2	0	16	0	3	.000	0	0	—	0	0	—	2	2	4	0	2	0	0	1	0	0	0.0

Knight, Robert (Bob) • Guard • 6-2 • 185 • College: none • Born Apr. 14, 1931 in Hartford, CT • Died May 23, 2008

Signed on Nov. 26, 1954. Waived on Nov. 30, 1954. Also played for Harlem Globetrotters.

Regular Season

Season	G	GS	Min	FG	FGA	Pct.	3P	3PA	Pct.	FT	FTA	Pct.	Off	Def	Tot	Ast	PF	Dq	Stl	TO	Blk	Pts	Avg
1954-55	2	-	29	3	7	.429	-	-	-	1	1	1.000	-	-	1	8	6	0	-	-	-	7	3.5

Knight, Toby • Forward • 6-9 • 210 • College: Notre Dame • Born May 3, 1955 in The Bronx, NY

Selected in second round (32nd pick overall) of 1977 NBA Draft. Signed to contract on Jul. 11, 1977. Re-signed on Sep. 25, 1979. Waived on Jun. 1, 1983.

Regular Season

Season	G	GS	Min	FG	FGA	Pct.	3P	3PA	Pct.	FT	FTA	Pct.	Off	Def	Tot	Ast	PF	Dq	Stl	TO	Blk	Pts	Avg
1977-78	80	3	1169	222	465	.477	-	-	-	63	97	.649	121	200	321	38	211	1	50	97	28	507	6.3
1978-79	82	70	2667	609	1174	.519	-	-	-	145	206	.704	201	347	548	124	309	7	61	163	60	1363	16.6
1979-80	81	81	2945	669	1265	.529	0	2	.000	211	261	.808	201	292	493	150	302	4	117	163	86	1549	19.1
1980-81	-	-	-	-	-	-	-	-	-	-	-	-	-	-	-	-	-	-	-	-	-	-	-
1981-82	40	0	550	102	183	.557	0	0	—	17	25	.680	33	49	82	23	74	0	14	21	11	221	5.5
1982-83	-	-	-	-	-	-	-	-	-	-	-	-	-	-	-	-	-	-	-	-	-	-	-
Totals	283	154	7331	1602	3087	.519	0	2	.000	436	589	.740	556	888	1444	335	896	12	242	444	185	3640	12.9

Playoffs

Season	G	GS	Min	FG	FGA	Pct.	3P	3PA	Pct.	FT	FTA	Pct.	Off	Def	Tot	Ast	PF	Dq	Stl	TO	Blk	Pts	Avg
1977-78	6	0	48	6	20	.300	-	-	-	4	8	.500	9	10	19	1	9	0	1	3	4	16	2.7

Knight, Travis • Center • 7-0 • 235 • College: Connecticut • Born Sep. 13, 1974 in Salt Lake City, UT

Traded from L.A. Lakers, with Glen Rice and 2001 first-round draft choice, as part of four-team deal on Sep. 20, 2000; New York sent Patrick Ewing to Seattle and Chris Dudley and 2001 first-round draft choice to Phoenix; Phoenix sent Luc Longley to New York; Seattle sent Vladimir Stepania, Lazaro Borrell, Vernon Maxwell, 2001 first-round draft choice and two second-round draft choices to New York. Waived on Oct. 27, 2003. Also played for L.A. Lakers (1996-97, 1998-99 – 1999-2000) and Boston (1997-98).

Regular Season

Season	G	GS	Min	FG	FGA	Pct.	3P	3PA	Pct.	FT	FTA	Pct.	Off	Def	Tot	Ast	PF	Dq	Stl	TO	Blk	Pts	Avg
2000-01	45	0	256	10	53	.189	0	1	.000	9	18	.500	19	34	53	5	47	0	5	10	11	29	0.6
2001-02	49	0	429	41	113	.363	0	0	—	16	21	.762	48	56	104	8	95	0	11	27	10	98	2.0
2002-03	32	0	287	25	65	.385	0	1	.000	10	13	.769	18	44	62	14	44	0	8	10	9	60	1.9
Totals	126	0	972	76	231	.329	0	2	.000	35	52	.673	85	134	219	27	186	0	24	47	30	187	1.5

Playoffs

Season	G	GS	Min	FG	FGA	Pct.	3P	3PA	Pct.	FT	FTA	Pct.	Off	Def	Tot	Ast	PF	Dq	Stl	TO	Blk	Pts	Avg
2000-01	1	0	1	0	0	—	0	0	—	0	0	—	0	0	0	0	1	0	0	0	0	0	0.0

Knorek, Leonard (Lee/Stretch) • Center • 6-7 • 215 • College: Detroit • Born Jul. 15, 1921 in Warsaw, Poland • Died Jul. 22, 2003

Signed on Feb. 7, 1947. Re-signed on Sep. 4, 1947 & Aug. 19, 1949. Sold to Baltimore on Dec. 8, 1949. Also played for Baltimore (1949-50).

Regular Season

Season	G	GS	Min	FG	FGA	Pct.	3P	3PA	Pct.	FT	FTA	Pct.	Off	Def	Tot	Ast	PF	Dq	Stl	TO	Blk	Pts	Avg
1946-47	22	-	-	62	219	.283	-	-	-	47	72	.653	-	-	-	21	64	-	-	-	-	171	7.8
1947-48	48	-	-	99	369	.268	-	-	-	61	120	.508	-	-	-	50	171	-	-	-	-	259	5.4
1948-49	60	-	-	156	457	.341	-	-	-	131	183	.716	-	-	-	135	258	-	-	-	-	443	7.4
Totals	130	-	-	317	1045	.303	-	-	-	239	375	.637	-	-	-	206	493	-	-	-	-	873	6.7

Playoffs

Season	G	GS	Min	FG	FGA	Pct.	3P	3PA	Pct.	FT	FTA	Pct.	Off	Def	Tot	Ast	PF	Dq	Stl	TO	Blk	Pts	Avg
1946-47	5	-	-	21	58	.362	-	-	-	11	19	.579	-	-	-	8	22	0	-	-	-	53	10.6
1947-48	3	-	-	14	34	.412	-	-	-	10	13	.769	-	-	-	5	10	0	-	-	-	38	12.7
1948-49	6	-	-	15	37	.405	-	-	-	9	16	.563	-	-	-	10	25	3	-	-	-	39	6.5
Totals	14	-	-	50	129	.388	-	-	-	30	48	.625	-	-	-	23	57	3	-	-	-	130	9.3

Front Office

Players

Season in Review

NBA

Komives, Howard (Butch) • Guard • 6-1 • 185 • College: Bowling Green • Born May 9, 1941 in Toledo, OH • Died Mar. 22, 2009

Selected in second round (13th pick overall) of 1964 NBA Draft. Re-signed on Sep. 6, 1965. Traded to Detroit, with Walt Bellamy, for Dave DeBusschere on Dec. 19, 1968. Also played for Detroit (1968-69 – 1971-72), Buffalo (1972-73) and Kansas City-Omaha (1973-74).

Regular Season

Season	G	GS	Min	FG	FGA	Pct.	3P	3PA	Pct.	FT	FTA	Pct.	Off	Def	Tot	Ast	PF	Dq	Stl	TO	Blk	Pts	Avg
1964-65	80	63	2378	381	1020	.374	-	-	-	212	254	.835	-	-	195	265	246	2	-	-	-	974	12.2
1965-66	80	79	2612	436	1116	.391	-	-	-	241	280	.861	-	-	281	425	278	5	-	-	-	1113	13.9
1966-67	65	63	2282	402	995	.404	-	-	-	217	253	.858	-	-	183	401	213	1	-	-	-	1021	15.7
1967-68	78	36	1660	233	631	.369	-	-	-	132	161	.820	-	-	168	246	170	1	-	-	-	598	7.7
1968-69	32	26	836	107	309	.346	-	-	-	73	86	.849	-	-	95	137	96	0	-	-	-	287	9.0
Totals	335	267	9768	1559	4071	.383	-	-	-	875	1034	.846	-	-	922	1474	1003	9	-	-	-	3993	11.9

Playoffs

Season	G	GS	Min	FG	FGA	Pct.	3P	3PA	Pct.	FT	FTA	Pct.	Off	Def	Tot	Ast	PF	Dq	Stl	TO	Blk	Pts	Avg
1966-67	4	4	128	16	59	.271	-	-	-	10	13	.769	-	-	11	15	13	0	-	-	-	42	10.5
1967-68	6	6	135	15	44	.341	-	-	-	4	6	.667	-	-	14	23	22	1	-	-	-	34	5.7
Totals	10	10	263	31	103	.301	-	-	-	14	19	.737	-	-	25	38	35	1	-	-	-	76	7.6

Kramer, Barry • Guard • 6-4 • 200 • College: New York University • Born Nov. 10, 1942 in Schenectady, NY

Signed on Feb. 14, 1965. Retired following 1964-65 season. Also played for San Francisco (1964-65) and New York of ABA (1969-70).

Regular Season

Season	G	GS	Min	FG	FGA	Pct.	3P	3PA	Pct.	FT	FTA	Pct.	Off	Def	Tot	Ast	PF	Dq	Stl	TO	Blk	Pts	Avg
1964-65	19	0	231	27	86	.314	-	-	-	30	40	.750	-	-	41	15	31	1	-	-	-	84	4.4

Kuka, Raphael (Ray/Cookie) • Forward • 6-3 • 200 • College: Notre Dame • Born Feb. 17, 1922 in Havre, MT • Died Mar. 27, 1990

Signed on Jul. 21, 1947.

Regular Season

Season	G	GS	Min	FG	FGA	Pct.	3P	3PA	Pct.	FT	FTA	Pct.	Off	Def	Tot	Ast	PF	Dq	Stl	TO	Blk	Pts	Avg
1947-48	44	-	-	89	273	.326	-	-	-	50	84	.595	-	-	27	117	-	-	-	-	-	228	5.2
1948-49	8	-	-	10	36	.278	-	-	-	5	9	.556	-	-	11	16	-	-	-	-	-	25	3.1
Totals	52	-	-	99	309	.320	-	-	-	55	93	.591	-	-	38	133	-	-	-	-	-	253	4.9

Playoffs

Season	G	GS	Min	FG	FGA	Pct.	3P	3PA	Pct.	FT	FTA	Pct.	Off	Def	Tot	Ast	PF	Dq	Stl	TO	Blk	Pts	Avg
1947-48	3	-	-	3	10	.300	-	-	-	2	2	1.000	-	-	0	12	0	-	-	-	-	8	2.7

Kuzminskas, Mindaugas (Cheese) • Forward • 6-9 • 215 • Born Oct. 19, 1989 in Vinius, Lithuania

Signed as free agent on Jul. 8, 2017.

Regular Season

Season	G	GS	Min	FG	FGA	Pct.	3P	3PA	Pct.	FT	FTA	Pct.	Off	Def	Tot	Ast	PF	Dq	Stl	TO	Blk	Pts	Avg
2016-17	68	5	1016	158	369	.428	54	168	.321	55	68	.809	47	79	126	69	79	0	29	51	11	425	6.3

Landry, Marcus (Cheet) • Forward • 6-7 • 230 • College: Wisconsin • Born Nov. 1, 1985 in Milwaukee, WI

Signed as free agent on Sep. 24, 2009. Traded to Boston, with Nate Robinson, for Eddie House, J.R. Giddens, Bill Walker and future conditional second-round draft choice on Feb. 18, 2010. Also played for Boston (2009-10).

Regular Season

Season	G	GS	Min	FG	FGA	Pct.	3P	3PA	Pct.	FT	FTA	Pct.	Off	Def	Tot	Ast	PF	Dq	Stl	TO	Blk	Pts	Avg
2009-10	17	0	108	16	41	.390	9	26	.346	3	5	.600	5	14	19	0	14	0	1	6	2	44	2.6

Lang, Andrew • Center • 6-11 • 275 • College: Arkansas • Born Jun. 28, 1966 in Pine Bluff, AR

Signed as free agent on Sep. 28, 1999. Became free agent following 1999-2000 season. Also played for Phoenix (1988-89 – 1991-92), Philadelphia (1992-93), Atlanta (1993-94 - 1995-96), Minnesota (1995-96), Milwaukee (1996-97 – 1997-98) and Chicago (1998-99).

Regular Season

Season	G	GS	Min	FG	FGA	Pct.	3P	3PA	Pct.	FT	FTA	Pct.	Off	Def	Tot	Ast	PF	Dq	Stl	TO	Blk	Pts	Avg
1999-00	19	10	244	28	64	.438	0	0	—	3	7	.429	16	44	60	3	31	0	8	5	6	59	3.1

Playoffs

Season	G	GS	Min	FG	FGA	Pct.	3P	3PA	Pct.	FT	FTA	Pct.	Off	Def	Tot	Ast	PF	Dq	Stl	TO	Blk	Pts	Avg
1999-00																							

Larkin, Shane • Guard • 5-11 • 175 • College: Miami (FL) • Born Oct. 2, 1992 in Cincinnati, OH

Traded by Dallas, with Jose Calderon, Samuel Dalembert, Wayne Ellington and two second-round 2014 draft picks for Tyson Chandler and Raymond Felton on Jun. 25, 2014. Became free agent following 2014-15 season. Also played for Dallas (2013-14) and Brooklyn (2015-16).

Regular Season

Season	G	GS	Min	FG	FGA	Pct.	3P	3PA	Pct.	FT	FTA	Pct.	Off	Def	Tot	Ast	PF	Dq	Stl	TO	Blk	Pts	Avg
2014-15	76	22	1865	187	432	.433	35	116	.302	61	78	.782	29	147	176	226	150	1	93	83	9	470	6.2

History

Playoffs

Fourth Estate

World's Most Famous Arena

Lavelli, Anthony (Tony) • Forward • 6-3 • 185 • College: Yale • Born Jul. 11, 1926 in Somerville, MA • Died: Jan. 8, 1998

Signed on Nov. 22, 1950. Retired in September 1951. Also played for Boston (1949-50).

Regular Season

Season	G	GS	Min	FG	FGA	Pct.	3P	3PA	Pct.	FT	FTA	Pct.	Off	Def	Tot	Ast	PF	Dq	Stl	TO	Blk	Pts	Avg
1950-51	30	-	-	32	93	.344	-	-	-	35	41	.854	-	-	59	23	56	1	-	-	-	99	3.3

Playoffs

Season	G	GS	Min	FG	FGA	Pct.	3P	3PA	Pct.	FT	FTA	Pct.	Off	Def	Tot	Ast	PF	Dq	Stl	TO	Blk	Pts	Avg
1950-51	2	-	-	1	5	.200	-	-	-	2	2	1.000	-	-	1	1	2	0	-	-	-	4	2.0

Layton, Dennis (Mo) • Guard • 6-1 • 182 • College: Southern California • Born Dec. 24, 1948 in Newark, NJ

Signed as free agent in Oct. 1976. Waived on Oct. 14, 1977. Also played for Phoenix (1971-72 – 1972-73), Memphis of ABA (1973-74), Portland (1973-74) and San Antonio (1977-78).

Regular Season

Season	G	GS	Min	FG	FGA	Pct.	3P	3PA	Pct.	FT	FTA	Pct.	Off	Def	Tot	Ast	PF	Dq	Stl	TO	Blk	Pts	Avg
1976-77	56	11	765	134	277	.484	-	-	-	58	73	.795	11	36	47	154	87	0	21	-	6	326	5.8

Ledo, Ricky • Guard • 6-7 • 195 • College: Providence • Born Sep. 10, 1992 in Providence, RI

Signed to first of two consecutive 10-day contracts on Mar. 19, 2015. Signed for remainder of season on Apr. 8, 2015. Waived on Jul. 30, 2015. Also played for Dallas (2013-14 – 2014-15).

Regular Season

Season	G	GS	Min	FG	FGA	Pct.	3P	3PA	Pct.	FT	FTA	Pct.	Off	Def	Tot	Ast	PF	Dq	Stl	TO	Blk	Pts	Avg
2014-15	12	0	233	32	90	.356	10	24	.417	15	20	.750	15	19	34	18	20	0	6	24	1	89	7.4

Lee, Courtney • Guard • 6-5 • 200 • College: Western Kentucky • Born Oct. 3, 1985 in Indianapolis, IN

Signed as free agent on Jul. 8, 2016. Also played for Orlando (2008-09), New Jersey (2009-10), Houston (2010-11 – 2011-12), Boston (2012-13 – 2013-14), Memphis (2013-14 – 2015-16) and Charlotte (2015-16).

Regular Season

Season	G	GS	Min	FG	FGA	Pct.	3P	3PA	Pct.	FT	FTA	Pct.	Off	Def	Tot	Ast	PF	Dq	Stl	TO	Blk	Pts	Avg
2016-17	77	74	2459	321	704	.456	108	269	.401	85	98	.867	53	206	259	179	141	1	81	69	24	835	10.8

Lee, David • Forward • 6-9 • 235 • College: Florida • Born Apr. 29, 1983 in St. Louis, MO

Selected in first round (30th pick overall) of 2005 NBA Draft. Signed to contract on Jul. 1, 2005. Traded, via sign-and-trade, to Golden State for Kelenna Azubuike, Anthony Randolph and Ronny Turiaf on Jul. 9, 2010. Also played for Golden State (2010-11 – 2014-15), Boston (2015-16), Dallas (2015-16) and San Antonio (2016-17).

Regular Season

Season	G	GS	Min	FG	FGA	Pct.	3P	3PA	Pct.	FT	FTA	Pct.	Off	Def	Tot	Ast	PF	Dq	Stl	TO	Blk	Pts	Avg
2005-06	67	14	1129	137	230	.596	0	0	—	71	123	.577	109	194	303	43	124	1	30	51	20	345	5.1
2006-07	58	12	1731	240	400	.600	0	0	—	141	173	.815	196	406	602	104	155	3	48	92	23	621	10.7
2007-08	81	29	2356	341	618	.552	0	2	.000	194	237	.819	242	482	724	95	210	1	55	97	29	876	10.8
2008-09																							

Front Office

Players

Season in Review

NBA

Longley, Luc • Center • 7-2 • 260 • College: New Mexico • Born Jan. 19, 1969 in Melbourne, Australia

Traded from Phoenix as part of four-team deal on Sep. 20, 2000; L.A. Lakers sent Travis Knight, Glen Rice and 2001 first-round draft choice to New York; New York sent Patrick Ewing to Seattle and Chris Dudley and 2001 first-round draft choice to Phoenix; Seattle sent Vladimir Stepania, Lazaro Borrell, Vernon Maxwell, 2001 first-round draft choice and two second-round draft choices to New York. Waived and announced retirement on Sept. 25, 2001. Also played for Minnesota (1991-92 – 1993-94), Chicago (1993-94 – 1997-98) and Phoenix (1998-99 – 1999-2000).

Regular Season

Season	G	GS	Min	FG	FGA	Pct.	3P	3PA	Pct.	FT	FTA	Pct.	Off	Def	Tot	Ast	PF	Dq	Stl	TO	Blk	Pts	Avg
2000-01	25	2	301	18	54	.333	0	0	—	13	17	.765	26	40	66	7	51	0	3	22	9	49	2.0

Playoffs

Season	G	GS	Min	FG	FGA	Pct.	3P	3PA	Pct.	FT	FTA	Pct.	Off	Def	Tot	Ast	PF	Dq	Stl	TO	Blk	Pts	Avg
2000-01	Not On Playoff Roster																						

Lopez, Robin • Center • 7-0 • 265 • College: Stanford • Born Apr. 1, 1988 in North Hollywood, CA Signed as free agent on Jul. 9, 2015. Traded to Chicago, with Jose Calderon and Jerian Grant, for Justin Holiday, Derrick Rose and 2017 second-round draft choice on Jun. 22, 2016. Also played for Phoenix (2008-09 – 2011-12), New Orleans (2012-13), Portland (2013-14 – 2014-15) and Chicago (2016-17).

Regular Season

Season	G	GS	Min	FG	FGA	Pct.	3P	3PA	Pct.	FT	FTA	Pct.	Off	Def	Tot	Ast	PF	Dq	Stl	TO	Blk	Pts	Avg
2015-16	82	82	2219	357	662	.539	0	1	.000	128	161	.795	268	334	602	114	182	2	16	133	129	842	10.3

Lucas, Jerry (Luke) • Forward/Center • 6-8 • 235 • College: Ohio State • Born Mar. 30, 1940 in Middletown, OH

Traded from San Francisco for Cazzie Russell on May 7, 1971. Retired following 1973-74 season. Also played for Cincinnati (1963-64 – 1969-70), San Francisco (1969-70 – 1970-71). Elected to Naismith Memorial Basketball Hall of Fame in 1980.

Regular Season

Season	G	GS	Min	FG	FGA	Pct.	3P	3PA	Pct.	FT	FTA	Pct.	Off	Def	Tot	Ast	PF	Dq	Stl	TO	Blk	Pts	Avg
1971-72	77	68	2926	543	1060	.512	-	-	-	197	249	.791	-	-	1011	318	218	1	-	-	-	1283	16.7
1972-73	71	38	2001	312	608	.513	-	-	-	80	100	.800	-	-	510	317	157	0	-	-	-	704	9.9
1973-74	73	14	1627	194	420	.462	-	-	-	67	96	.698	62	312	374	230	134	0	28	-	24	455	6.2

Totals	221	120	6554	1049	2088	.502	-	-	-	344	445	.773	62	312	1895	865	509	1	28	-	24	2442	11.0
--------	-----	-----	------	------	------	------	---	---	---	-----	-----	------	----	-----	------	-----	-----	---	----	---	----	------	------

Playoffs

Season	G	GS	Min	FG	FGA	Pct.	3P	3PA	Pct.	FT	FTA	Pct.	Off	Def	Tot	Ast	PF	Dq	Stl	TO	Blk	Pts	Avg
1971-72	16	4	737	119	238	.500	-	-	-	59	71	.831	-	-	173	85	49	1	-	-	-	297	18.6
1972-73	17	1	368	54	112	.482	-	-	-	20	23	.870	-	-	85	39	47	0	-	-	-	128	7.5
1973-74	11	0	115	5	21	.238	-	-	-	0	0	—	6	16	22	9	9	0	4	-	0	10	0.9

Totals	44	5	1220	178	371	.480	-	-	-	79	94	.840	6	16	280	133	105	1	4	-	0	435	9.9
--------	----	---	------	-----	-----	------	---	---	---	----	----	------	---	----	-----	-----	-----	---	---	---	---	-----	-----

Lucas, Maurice (Mo/Luke) • Forward • 6-9 • 238 • College: Marquette • Born Feb. 18, 1952 in Pittsburgh, PA • Died Oct. 31, 2010

Traded from New Jersey in exchange for not exercising right of first refusal on Ray Williams on Oct. 25, 1981. Traded to Phoenix for Leonard Robinson on Jul. 7, 1982. Also played for St. Louis (1974-75 – 1975-76) and Kentucky (1975-76) of ABA, Portland (1976-77 – 1979-80, 1987-88), New Jersey (1979-80 – 1980-81), Phoenix (1982-83 – 1984-85), L.A. Lakers (1985-86) and Seattle (1986-87).

Regular Season

Season	G	GS	Min	FG	FGA	Pct.	3P	3PA	Pct.	FT	FTA	Pct.	Off	Def	Tot	Ast	PF	Dq	Stl	TO	Blk	Pts	Avg
1981-82	80	74	2671	505	1001	.504	0	3	.000	253	349	.725	274	629	903	179	309	4	68	173	70	1263	15.8

Lumpp, Raymond (Ray) • Guard • 6-1 • 180 • College: New York University • Born Jul. 11, 1923 in Brooklyn, NY • Died Jan. 16, 2015

Traded from Indianapolis for Tommy Byrnes and cash on Jan. 26, 1949. Re-signed on Jul. 7, 1950. Traded to Baltimore on Nov. 28, 1952 for cash and 1953 second-round draft choice. Also played for Indianapolis (1948-49) and Baltimore (1952-53).

Regular Season

Season	G	GS	Min	FG	FGA	Pct.	3P	3PA	Pct.	FT	FTA	Pct.	Off	Def	Tot	Ast	PF	Dq	Stl	TO	Blk	Pts	Avg
1948-49	24	-	-	117	311	.376	-	-	-	90	112	.804	-	-	-	34	74	-	-	-	-	324	13.5
1949-50	58	-	-	91	283	.322	-	-	-	86	108	.796	-	-	-	90	117	-	-	-	-	268	4.6
1950-51	64	-	-	153	379	.404	-	-	-	124	160	.775	-	-	-	125	115	160	2	-	-	430	6.7
1951-52	62	-	1317	184	476	.387	-	-	-	90	119	.756	-	-	-	125	123	165	4	-	-	458	7.4
1952-53	6	-	99	8	30	.267	-	-	-	12	12	1.000	-	-	-	18	12	-	-	-	-	28	4.7

Totals	214	-	1416	553	1479	.374	-	-	-	402	511	.787	-	-	268	374	516	6	-	-	-	1508	7.0
--------	-----	---	------	-----	------	------	---	---	---	-----	-----	------	---	---	-----	-----	-----	---	---	---	---	------	-----

Playoffs

Season	G	GS	Min	FG	FGA	Pct.	3P	3PA	Pct.	FT	FTA	Pct.	Off	Def	Tot	Ast	PF	Dq	Stl	TO	Blk	Pts	Avg
1948-49	6	-	-	21	73	.288	-	-	-	27	35	.771	-	-	-	11	26	2	-	-	-	69	11.5
1949-50	5	-	-	10	18	.556	-	-	-	2	3	.667	-	-	-	3	10	0	-	-	-	22	4.4
1950-51	13	-	-	24	67	.358	-	-	-	20	23	.870	-	-	20	23	40	3	-	-	-	68	5.2
1951-52	13	-	194	13	53	.245	-	-	-	23	25	.920	-	-	19	15	35	1	-	-	-	49	4.1

Totals	37	-	194	68	211	.322	-	-	-	72	86	.837	-	-	39	52	111	6	-	-	-	208	5.8
--------	----	---	-----	----	-----	------	---	---	---	----	----	------	---	---	----	----	-----	---	---	---	---	-----	-----

Macklin, Durand (Rudy) • Guard/Forward • 6-7 • 215 • College: Louisiana State • Born Feb. 19, 1953 in Louisville, KY

Traded from Atlanta for Sylvester Williams and cash on Jun. 29, 1983. Waived on Dec. 20, 1983. Also played for Atlanta (1981-82 – 1982-83).

Regular Season

Season	G	GS	Min	FG	FGA	Pct.	3P	3PA	Pct.	FT	FTA	Pct.	Off	Def	Tot	Ast	PF	Dq	Stl	TO	Blk	Pts	Avg
1983-84	8	0	65	12	30	.400	0	0	—	11	13	.846	5	6	11	3	17	0	1	6	0	35	4.4

History

Playoffs

Fourth Estate

World's Most Famous Arena

Mangiapane, Frank • Guard • 5-10 • 195 • College: New York Univ. • Born Aug. 21, 1925 in New York, NY • Died Jul. 31, 2005

Signed on Jan. 24, 1947. Waived on Feb. 6, 1947.

Regular Season

Season	G	GS	Min	FG	FGA	Pct.	3P	3PA	Pct.	FT	FTA	Pct.	Off	Def	Tot	Ast	PF	Dq	Stl	TO	Blk	Pts	Avg
1946-47	6	-	-	2	13	.154	-	-	-	1	3	.333	-	-	-	0	6	-	-	-	-	5	0.8

Marbury, Stephon (Starbury) • Guard • 6-2 • 205 • College: Georgia Tech • Born Feb. 20, 1977 in Brooklyn, NY

Traded from Phoenix, with Anfernee Hardaway and Cezary Trybanski, for Howard Easley, Charlie Ward, Antonio McDyess, Maciej Lampe, draft rights to Milos Vujanic, 2004 first-round draft choice and future first-round draft choice on Jan. 5, 2004. Waived on Feb. 24, 2009. Also played for Minnesota (1996-97 – 1998-99), New Jersey (1998-99 – 2000-01), Phoenix (2001-02 – 2003-04) and Boston (2008-09).

Regular Season

Season	G	GS	Min	FG	FGA	Pct.	3P	3PA	Pct.	FT	FTA	Pct.	Off	Def	Tot	Ast	PF	Dq	Stl	TO	Blk	Pts	Avg
2003-04	47	47	1839	336	780	.431	50	156	.321	209	251	.833	39	107	145	438	98	0	65	152	4	931	19.8
2004-05	82	82	3281	604	1308	.462	115	325	.354	458	549	.834	50	198	248	668	186	1	122	233	6	1781	21.7
2005-06	60	60	2193	349	774	.451	33	104	.317	246	326	.755	25	150	175	382	143	0	63	157	4	977	16.3
2006-07	74	74	2748	395	952	.415	123	345	.357	297	386	.769	36	177	213	403	185	3	71	179	10	1210	16.4
2007-08	24	19	805	111	265	.419	28	74	.378	83	116	.716	17	42	59	113	57	0	21	48	2	333	13.9
2008-09	Did Not Play																						

Totals	287	282	10866	1795	4079	.440	349	1004	.348	1293	1628	.794	167	674	841	2004	669	4	342	769	26	5232	18.2
--------	-----	-----	-------	------	------	------	-----	------	------	------	------	------	-----	-----	-----	------	-----	---	-----	-----	----	------	------

Playoffs

Season	G	GS	Min	FG	FGA	Pct.	3P	3PA	Pct.	FT	FTA	Pct.	Off	Def	Tot	Ast	PF	Dq	Stl	TO	Blk	Pts	Avg
2003-04	4	4	174	31	83	.373	6	20	.300	17	25	.680	5	12	17	26	9	0	7	14	0	85	21.3

Martin, Kenyon • Forward • 6-9 • 225 • College: Cincinnati • Born Dec. 30, 1977 in Saginaw, MI

Signed two consecutive 10-day contracts on Feb. 23, 2013. Signed for remainder of season on Mar. 15, 2013. Re-signed on Jul. 25, 2013. Became free agent following 2013-14 season. Also played for New Jersey (2000-01 – 2003-04), Denver (2004-05 – 2010-11), L.A. Clippers (2011-12) and Milwaukee (2014-15).

Regular Season

Season	G	GS	Min	FG	FGA	Pct.	3P	3PA	Pct.	FT	FTA	Pct.	Off	Def	Tot	Ast	PF	Dq	Stl	TO	Blk	Pts	Avg
2012-13	18	11</																					

Front Office

Players

Season in Review

NBA

Mason, Anthony (Mase) • Forward • 6-8 • 260 • College: Tennessee State • Born Dec. 14, 1966 in Miami, FL • Died Feb. 28, 2015

Signed as free agent on Jul. 30, 1991. Re-signed on Sep. 21, 1995. Traded to Charlotte, with Brad Lohaus, for Larry Johnson on Jul. 14, 1996. Also played for New Jersey (1989-90), Denver (1990-91), Charlotte (1996-97 – 1999-2000), Miami (2000-01) and Milwaukee (2001-02 - 2002-03).

Regular Season

Season	G	GS	Min	FG	FGA	Pct.	3P	3PA	Pct.	FT	FTA	Pct.	Off	Def	Tot	Ast	PF	Dq	Stl	TO	Blk	Pts	Avg
1991-92	82	0	2198	203	399	.509	0	0	—	167	260	.642	216	357	573	106	229	0	46	101	28	573	7.0
1992-93	81	0	2482	316	629	.502	0	0	—	199	292	.682	231	409	640	170	240	2	43	137	19	831	10.3
1993-94	73	12	1903	206	433	.476	0	1	.000	116	161	.720	158	269	427	151	190	2	31	107	9	528	7.2
1994-95	77	11	2496	287	507	.566	0	1	.000	191	298	.641	182	468	650	240	253	3	69	123	21	765	9.9
1995-96	82	82	3457	449	798	.563	0	0	—	298	414	.720	220	544	764	363	246	3	69	211	34	1196	14.6
Totals	395	105	12536	1461	2766	.528	0	2	.000	971	1425	.681	1007	2047	3054	1030	1158	10	258	679	111	3893	9.9

Playoffs

Season	G	GS	Min	FG	FGA	Pct.	3P	3PA	Pct.	FT	FTA	Pct.	Off	Def	Tot	Ast	PF	Dq	Stl	TO	Blk	Pts	Avg
1991-92	12	0	288	19	43	.442	0	0	—	22	28	.786	28	48	76	10	34	0	2	11	8	60	5.0
1992-93	15	0	510	72	122	.590	0	0	—	43	68	.632	55	54	109	41	50	2	10	23	6	187	12.5
1993-94	25	0	660	67	137	.489	0	0	—	55	77	.714	53	93	146	46	66	0	15	36	5	189	7.6
1994-95	11	0	352	31	51	.608	0	1	.000	43	69	.623	23	45	68	24	28	0	6	26	6	105	9.5
1995-96	8	8	350	41	78	.526	0	0	—	19	28	.679	17	45	62	26	20	0	4	20	1	101	12.6
Totals	71	8	2160	230	431	.534	0	1	.000	182	270	.674	176	285	461	147	198	2	37	116	26	642	9.0

Mason Jr., Roger Guard • 6-5 • 205 • College: Virginia • Born Sep. 10, 1980 in Washington, D.C.

Signed as a free agent on Aug. 10, 2010. Became free agent following 2010-11 season. Also played for Chicago (2002-03 – 2003-04), Toronto (2003-04), Washington (2006-07 – 2007-08, 2011-12) and San Antonio (2008-09 – 2009-10), New Orleans (2012-13) and Miami (2013-14).

Regular Season

Season	G	GS	Min	FG	FGA	Pct.	3P	3PA	Pct.	FT	FTA	Pct.	Off	Def	Tot	Ast	PF	Dq	Stl	TO	Blk	Pts	Avg
2010-11	26	0	319	26	77	.338	16	44	.364	7	10	.700	5	38	43	20	25	0	6	6	2	75	2.9

Playoffs

Season	G	GS	Min	FG	FGA	Pct.	3P	3PA	Pct.	FT	FTA	Pct.	Off	Def	Tot	Ast	PF	Dq	Stl	TO	Blk	Pts	Avg
2010-11	3	0	55	7	18	.389	5	13	.385	0	0	—	3	1	4	3	6	0	1	1	0	19	6.3

Mast, Edward (Eddie) • Forward/Center • 6-9 • 220 • College: Temple • Born Oct. 3, 1948 in Philadelphia, PA • Died Oct. 18, 1994

Selected in third round (40th pick overall) of 1969 NBA Draft. Traded to Atlanta for future draft choice on Oct. 9, 1972. Also played for Atlanta (1972-73).

Regular Season

Season	G	GS	Min	FG	FGA	Pct.	3P	3PA	Pct.	FT	FTA	Pct.	Off	Def	Tot	Ast	PF	Dq	Stl	TO	Blk	Pts	Avg
1970-71	30	0	164	25	66	.379	-	-	-	11	20	.550	-	-	56	4	25	0	-	-	-	61	2.0
1971-72	40	0	270	39	112	.348	-	-	-	25	41	.610	-	-	73	10	39	0	-	-	-	103	2.6
Totals	70	0	434	64	178	.360	-	-	-	36	61	.590	-	-	129	14	64	0	-	-	-	164	2.3

Playoffs

Season	G	GS	Min	FG	FGA	Pct.	3P	3PA	Pct.	FT	FTA	Pct.	Off	Def	Tot	Ast	PF	Dq	Stl	TO	Blk	Pts	Avg
1970-71	3	0	11	2	5	.400	-	-	-	0	0	—	-	-	3	0	2	0	-	-	-	4	1.3
1971-72	9	0	23	4	7	.571	-	-	-	1	5	.200	-	-	7	1	4	0	-	-	-	9	1.0
Totals	12	0	34	6	12	.500	-	-	-	1	5	.200	-	-	10	1	6	0	-	-	-	13	1.1

May, Donald (Don) • Forward • 6-4 • 200 • College: Dayton • Born Jan. 3, 1946 in Dayton, OH

Selected in third round (30th pick overall) of 1968 NBA Draft. Selected by Buffalo in 1970 NBA Expansion Draft. Also played for Buffalo (1970-71), Atlanta (1971-72 – 1972-73), Philadelphia (1972-73 – 1973-74) and Kansas City-Omaha (1974-75).

Regular Season

Season	G	GS	Min	FG	FGA	Pct.	3P	3PA	Pct.	FT	FTA	Pct.	Off	Def	Tot	Ast	PF	Dq	Stl	TO	Blk	Pts	Avg
1968-69	48	2	560	81	223	.363	-	-	-	42	58	.724	-	-	114	35	64	0	-	-	-	204	4.3
1969-70	37	0	238	39	101	.386	-	-	-	18	19	.947	-	-	52	17	42	0	-	-	-	96	2.6
Totals	85	2	798	120	324	.370	-	-	-	60	77	.779	-	-	166	52	106	0	-	-	-	300	3.5

Playoffs

Season	G	GS	Min	FG	FGA	Pct.	3P	3PA	Pct.	FT	FTA	Pct.	Off	Def	Tot	Ast	PF	Dq	Stl	TO	Blk	Pts	Avg
1968-69	9	0	88	9	30	.300	-	-	-	7	9	.778	-	-	23	8	7	0	-	-	-	25	2.8
1969-70	2	0	7	2	3	.667	-	-	-	0	0	—	-	-	0	0	2	0	-	-	-	4	2.0
Totals	11	0	95	11	33	.333	-	-	-	7	9	.778	-	-	23	8	9	0	-	-	-	29	2.6

Mayfield, Kendall (Ken) • Guard • 6-2 • 185 • College: Tuskegee • Born May 11, 1948 in Chicago, IL

Selected in third round (50th pick overall) of 1971 NBA Draft. Waived on Nov. 24, 1975.

Regular Season

Season	G	GS	Min	FG	FGA	Pct.	3P	3PA	Pct.	FT	FTA	Pct.	Off	Def	Tot	Ast	PF	Dq	Stl	TO	Blk	Pts	Avg
1975-76	13	0	64	17	46	.370	-	-	-	3	3	1.000	1	7	8	4	18	0	0	-	0	37	2.8



From the lens of George Kalinsky

Front Office

Players

Season in Review

NBA

McAdoo, Robert (Bob/Doo) • Center/Forward • 6-9 • 225 • College: North Carolina • Born Sep. 25, 1951 in Greensboro, NC

Traded from Buffalo, with Tom McMillen, for John Gianelli and cash on Dec. 9, 1976. Traded to Boston for three 1979 first-round draft choices and player to be named later (Tom Barker) on Feb. 12, 1979. Also played for Buffalo (1972-73 – 1976-77), Boston (1978-79), Detroit (1979-80 – 1980-81), New Jersey (1980-81), L.A. Lakers (1981-82 – 1984-85) and Philadelphia (1985-86). Elected to Naismith Memorial Basketball Hall of Fame in 2000.

Regular Season

Season	G	GS	Min	FG	FGA	Pct.	3P	3PA	Pct.	FT	FTA	Pct.	Off	Def	Tot	Ast	PF	Dq	Stl	TO	Blk	Pts	Avg
1976-77	52	49	2031	558	1045	.534	-	-	-	271	358	.757	133	529	662	140	188	2	61	-	65	1387	26.7
1977-78	79	78	3182	814	1564	.520	-	-	-	469	645	.727	236	774	1010	298	297	6	105	346	126	2097	26.5
1978-79	40	32	1597	429	793	.541	-	-	-	218	335	.651	94	285	379	128	134	2	62	153	47	1076	26.9
Totals	171	159	6810	1801	3402	.529	-	-	-	958	1338	.716	463	1588	2051	566	619	10	228	499	238	4560	26.7

Playoffs

Season	G	GS	Min	FG	FGA	Pct.	3P	3PA	Pct.	FT	FTA	Pct.	Off	Def	Tot	Ast	PF	Dq	Stl	TO	Blk	Pts	Avg
1977-78	6	6	238	61	126	.484	-	-	-	21	35	.600	11	47	58	23	19	0	7	23	12	143	23.8

NBA All-Star

Season	Min	FG	FGA	Pct.	3P	3PA	Pct.	FT	FTA	Pct.	Off	Def	Tot	Ast	PF	Dq	Stl	TO	Blk	Pts	Avg
1977	38	13	23	.565	-	-	-	4	4	1.000	3	7	10	2	3	0	3	-	1	30	
1978	20	7	14	.500	-	-	-	0	0	-	3	1	4	0	2	0	1	3	2	14	
Total	58	20	37	.541	-	-	-	4	4	1.000	6	8	14	2	5	0	4	3	3	44	

McCann, Brendan • Guard • 6-2 • 178 • College: St. Bonaventure • Born Jul. 5, 1935 in Brooklyn, NY

Selected in first round (fifth pick overall) of 1957 NBA Draft. Signed on May 14, 1957. Waived on Jan. 11, 1960.

Regular Season

Season	G	GS	Min	FG	FGA	Pct.	3P	3PA	Pct.	FT	FTA	Pct.	Off	Def	Tot	Ast	PF	Dq	Stl	TO	Blk	Pts	Avg
1957-58	36	-	295	22	100	.220	-	-	-	25	41	.610	-	-	45	54	34	0	-	-	-	69	1.9
1958-59	1	-	7	0	3	.000	-	-	-	0	0	-	-	-	1	1	1	0	-	-	-	0	0.0
1959-60	4	-	29	1	10	.100	-	-	-	3	3	1.000	-	-	4	10	2	0	-	-	-	5	1.3
Totals	41	-	331	23	113	.204	-	-	-	28	44	.636	-	-	50	65	37	0	-	-	-	74	1.8

McCarty, Walter • Forward • 6-10 • 230 • College: Kentucky • Born Feb. 1, 1974 in Evansville, IN

Selected in first round (19th pick overall) of 1996 NBA Draft. Traded to Boston, with John Thomas, Dontaé Jones, Scott Brooks, for Chris Mills and two future second-round draft choices on Oct. 22, 1997. Also played for Boston (1997-98 – 2004-05) and Phoenix (2004-05).

Regular Season

Season	G	GS	Min	FG	FGA	Pct.	3P	3PA	Pct.	FT	FTA	Pct.	Off	Def	Tot	Ast	PF	Dq	Stl	TO	Blk	Pts	Avg
1996-97	35	0	192	26	68	.382	4	14	.286	8	14	.571	8	15	23	13	38	0	7	17	9	64	1.8

Playoffs

Season	G	GS	Min	FG	FGA	Pct.	3P	3PA	Pct.	FT	FTA	Pct.	Off	Def	Tot	Ast	PF	Dq	Stl	TO	Blk	Pts	Avg
1996-97	2	0	4	2	2	1.000	0	0	-	0	0	-	0	0	0	0	0	0	1	0	0	4	2.0

McCormick, Tim • Center • 7-0 • 240 • College: Michigan • Born Mar. 10, 1962 in Detroit, MI

Traded from Atlanta for Maurice Cheeks on Oct. 2, 1991. Became free agent following 1993-94 season. Also played for Seattle (1984-85 – 1985-86), Philadelphia (1986-87 – 1987-88), New Jersey (1987-88), Houston (1988-89 – 1989-90) and Atlanta (1990-91).

Regular Season

Season	G	GS	Min	FG	FGA	Pct.	3P	3PA	Pct.	FT	FTA	Pct.	Off	Def	Tot	Ast	PF	Dq	Stl	TO	Blk	Pts	Avg
1991-92	22	0	108	14	33	.424	0	0	-	14	21	.667	14	20	34	9	18	0	2	8	0	42	1.9
1992-93	-	-	-	-	-	-	-	-	-	-	-	-	-	-	-	-	-	-	-	-	-	-	-
1993-94	-	-	-	-	-	-	-	-	-	-	-	-	-	-	-	-	-	-	-	-	-	-	-
Totals	22	0	108	14	33	.424	0	0	-	14	21	.667	14	20	34	9	18	0	2	8	0	42	1.9

Playoffs

Season	G	GS	Min	FG	FGA	Pct.	3P	3PA	Pct.	FT	FTA	Pct.	Off	Def	Tot	Ast	PF	Dq	Stl	TO	Blk	Pts	Avg
1991-92	1	0	6	0	2	.000	0	0	-	0	0	-	0	3	3	0	1	0	0	0	0	0	0.0

McDaniel, Xavier (X-Man) • Forward • 6-7 • 218 • College: Wichita State • Born Jun. 4, 1963 in Columbia, SC

Traded from Phoenix for Trent Tucker, Jerrod Mustaf and 1992 and 1994 second-round draft choices on Oct. 1, 1991. Became free agent following 1991-92 season. Also played for Seattle (1985-86 – 1990-91), Phoenix (1990-91), Boston (1992-93 – 1994-95) and New Jersey (1996-97 – 1997-98).

Regular Season

Season	G	GS	Min	FG	FGA	Pct.	3P	3PA	Pct.	FT	FTA	Pct.	Off	Def	Tot	Ast	PF	Dq	Stl	TO	Blk	Pts	Avg
1991-92	82	82	2344	488	1021	.478	12	39	.308	137	192	.714	176	284	460	149	241	3	57	147	24	1125	13.7

Playoffs

Season	G	GS	Min	FG	FGA	Pct.	3P	3PA	Pct.	FT	FTA	Pct.	Off	Def	Tot	Ast	PF	Dq	Stl	TO	Blk	Pts	Avg
1991-92	12	12	458	94	197	.477	2	8	.250	36	49	.735	43	43	86	23	34	1	9	27	2	226	18.8

History

Playoffs

Fourth Estate

World's Most Famous Arena

McDyess, Antonio • Forward • 6-9 • 245 • College: Alabama • Born Sep. 7, 1974 in Quitman, MS

Traded from Denver, with draft rights to Frank Williams and 2003 second-round draft choice, for Marcus Camby, Mark Jackson and draft rights to Maybyner Hilaro on Jun. 26, 2002. Traded to Phoenix, with Howard Easley, Charlie Ward, Maciej Lampe, draft rights to Milos Vujanic, 2004 first-round draft choice and future first-round draft choice, for Anternee Hardaway, Stephon Marbury and Cezary Trybanski on Jan. 5, 2004. Also played for Denver (1995-96 – 1996-97, 1998-99 – 2001-02), Phoenix (1997-98, 2003-04), Detroit (2004-05 – 2008-09) and San Antonio (2009-10 – 2010-11).

Regular Season

Season	G	GS	Min	FG	FGA	Pct.	3P	3PA	Pct.	FT	FTA	Pct.	Off	Def	Tot	Ast	PF	Dq	Stl	TO	Blk	Pts	Avg
2002-03	-	-	-	-	-	-	-	-	-	-	-	-	-	-	-	-	-	-	-	-	-	-	-
2003-04	18	6	421	65	145	.458	0	0	-	22	38	.579	31	88	119	20	46	0	12	27	11	152	8.4
Totals	18	6	421	65	145	.458	0	0	-	22	38	.579	31	88	119	20	46	0	12	27	11	152	8.4

McGaha, Melvin (Mel) • Guard • 6-1 • 190 • College: Arkansas • Born Sep. 26, 1926 in Bastrop, LA • Died Feb. 3, 2002

Selected in 1948 BAA Draft. Signed on Sep. 1, 1948.

Regular Season

Season	G	GS	Min	FG	FGA	Pct.	3P	3PA	Pct.	FT	FTA	Pct.	Off	Def	Tot	Ast	PF	Dq	Stl	TO	Blk	Pts	Avg
1948-49	51	-	-	62	195	.318	-	-	-	52	88	.591	-	-	-	51	104	-	-	-	-	176	3.5

Playoffs

Season	G	GS	Min	FG	FGA	Pct.	3P	3PA	Pct.	FT	FTA	Pct.	Off	Def	Tot	Ast	PF	Dq	Stl	TO	Blk	Pts	Avg
1948-49	2	-	-	0	3	.000	-	-	-	1	2	.500	-	-	-	2	6	-	-	-	-	1	0.5

McGill, Bill (The Hill) • Center • 6-9 • 225 • College: Utah • Born Sep. 16, 1939 in San Angelo, TX • Died Jul. 11, 2014

Traded from Baltimore for Gene Shue and Paul Hogue on Oct. 29, 1963. Traded to St. Louis for 1965 second-round draft choice and cash on Oct. 18, 1964. Also played for Chicago (1962-63), Baltimore (1963-64), St. Louis (1964-65) and L.A. Lakers (1964-65) and Denver (1968-69), Pittsburgh (1969-70), Los Angeles (1969-70) and Dallas (1969-70) of ABA.

Regular Season

Season	G	GS	Min	FG	FGA	Pct.	3P	3PA	Pct.	FT	FTA	Pct.	Off	Def	Tot	Ast	PF	Dq	Stl	TO	Blk	Pts	Avg
1963-64	68	-	1727	445	914	.487	-	-	-	195	271	.720	-	-	398	121	212	7	-	-	-	1085	16.0

McGrady, Tracy • Guard/Forward • 6-8 • 223 • College: None • Born May 24, 1979 in Bartow, FL

Traded from Houston as part of a three-team deal on Feb. 18, 2010. Houston sent Tracy McGrady to New York, and Carl Landry and Joey Dorsey to Sacramento. New York sent Larry Hughes to Sacramento and Jordan Hill, Jared Jeffries, and a protected 2012 first-round draft choice to Houston. Houston also received the right to exchange 2011 first-round draft choices with New York. Sacramento sent Sergio Rodriguez to New York and Kevin Martin and Hilton Armstrong to Houston. Became free agent following 2009-10 season. Also played for Toronto (1997-98 – 1999-00), Orlando (2000-01 – 2003-04), Houston (2004-05 – 2009-10), Detroit (2010-11), Atlanta (2011-12) and San Antonio (2012-13). Elected to Naismith Memorial Basketball Hall of Fame in 2017.

Regular Season

Season	G	GS	Min	FG	FGA	Pct.	3P	3PA	Pct.	FT	FTA	Pct.	Off	Def	Tot	Ast	PF	Dq	Stl	TO	Blk	Pts	Avg
2009-10	24	24	627	84	216	.389	15	62	.242	43	57	.754	22	67	89	93	38	0	15	43	12	226	9.4

McGuire, Alfred

Front Office

Players

Season in Review

NBA

McGuire, Richard (Dick/Tricky Dick/Dick The Knick) • Guard • 6-0 • 180 • College: St. John's (NY) • Born Jan. 26, 1926 in The Bronx, NY • Died Feb. 3, 2010

Selected in first round (eighth overall) of 1949 BAA Draft. Re-signed on Aug. 21, 1951, Nov. 5, 1952, Aug. 7, 1956 and Aug. 29, 1957. Traded to Fort Wayne for 1958 first-round draft choice on Apr. 3, 1957. Also played for Detroit (1957-58 - 1959-60). Elected to Naismith Memorial Basketball Hall of Fame in 1993.

Regular Season

Season	G	GS	Min	FG	FGA	Pct.	3P	3PA	Pct.	FT	FTA	Pct.	Off	Def	Tot	Ast	PF	Dq	Stl	TO	Blk	Pts	Avg
1949-50	68	-	-	190	563	.337	-	-	-	204	313	.652	-	-	-	386	160	-	-	-	-	584	8.6
1950-51	64	-	-	179	482	.371	-	-	-	179	276	.649	-	-	-	334	400	154	2	-	-	537	8.4
1951-52	64	-	2018	204	474	.430	-	-	-	183	290	.631	-	-	-	332	388	181	4	-	-	591	9.2
1952-53	61	-	1783	142	373	.381	-	-	-	153	269	.569	-	-	-	280	296	172	3	-	-	437	7.2
1953-54	68	-	2343	201	493	.408	-	-	-	220	345	.638	-	-	-	310	354	199	3	-	-	622	9.1
1954-55	71	-	2310	226	581	.389	-	-	-	195	303	.644	-	-	-	322	542	143	0	-	-	647	9.1
1955-56	62	-	1685	152	438	.347	-	-	-	121	193	.627	-	-	-	220	362	146	0	-	-	425	6.9
1956-57	72	-	1191	140	366	.383	-	-	-	105	163	.644	-	-	-	146	222	103	0	-	-	385	5.3
Totals	530	-	11330	1434	3770	.380	-	-	-	1360	2152	.632	-	-	1944	2950	1258	12	-	-	-	4228	8.0

Playoffs

Season	G	GS	Min	FG	FGA	Pct.	3P	3PA	Pct.	FT	FTA	Pct.	Off	Def	Tot	Ast	PF	Dq	Stl	TO	Blk	Pts	Avg
1949-50	5	-	-	22	52	.423	-	-	-	19	26	.731	-	-	-	27	21	1	-	-	-	63	12.6
1950-51	14	-	-	25	80	.313	-	-	-	24	53	.453	-	-	-	83	78	50	1	-	-	74	5.3
1951-52	14	-	546	48	107	.449	-	-	-	49	86	.570	-	-	-	71	90	46	1	-	-	145	10.4
1952-53	11	-	360	24	59	.407	-	-	-	35	55	.636	-	-	-	63	70	25	0	-	-	83	7.5
1953-54	4	0	68	4	16	.250	-	-	-	3	5	.600	-	-	-	4	5	12	0	-	-	11	2.8
1954-55	3	0	75	6	19	.316	-	-	-	8	12	.667	-	-	-	9	12	7	0	-	-	20	6.7
Totals	51	0	1049	129	333	.387	-	-	-	138	237	.582	-	-	230	282	161	3	-	-	-	396	7.8

NBA All-Star

Season	Min	FG	FGA	Pct.	3P	3PA	Pct.	FT	FTA	Pct.	Off	Def	Tot	Ast	PF	Dq	Stl	TO	Blk	Pts
1951	-	3	4	.750	-	-	-	0	0	—	-	-	5	10	2	0	-	-	-	6
1952	18	0	0	—	-	-	-	1	3	.333	-	-	1	4	0	0	-	-	-	1
1954	24	2	5	.400	-	-	-	0	0	—	-	-	4	2	1	0	-	-	-	4
1955	25	1	2	.500	-	-	-	1	2	.500	-	-	3	6	1	0	-	-	-	3
1956	29	2	9	.222	-	-	-	2	5	.400	-	-	0	3	1	0	-	-	-	6
Totals	96	8	20	.400	-	-	-	4	10	.400	-	-	13	25	5	0	-	-	-	20

McKinney, Carlton • Forward/Guard • 6-5 • 210 • College: Southern Methodist • Born Oct. 21, 1964 in San Diego, CA

Signed as free agent on Sep. 30, 1991. Waived on Nov. 14, 1991. Also played for L.A. Clippers (1989-90).

Regular Season

Season	G	GS	Min	FG	FGA	Pct.	3P	3PA	Pct.	FT	FTA	Pct.	Off	Def	Tot	Ast	PF	Dq	Stl	TO	Blk	Pts	Avg
1991-92	2	0	9	2	9	.222	0	0	—	0	0	—	0	1	1	0	0	0	0	0	0	4	2.0

McMillen, Charles (Tom) • Center • 6-11 • 235 • College: Maryland • Born May 26, 1952 in Mansfield, PA

Traded from Buffalo, with Bob McAdoo, for John Gianelli and cash on Dec. 9, 1976. Traded to Atlanta for 1978 second-round draft choice on Nov. 14, 1977. Also played for Buffalo (1975-76 – 1976-77), Atlanta (1977-78 – 1982-83) and Washington (1983-84 – 1985-86).

Regular Season

Season	G	GS	Min	FG	FGA	Pct.	3P	3PA	Pct.	FT	FTA	Pct.	Off	Def	Tot	Ast	PF	Dq	Stl	TO	Blk	Pts	Avg
1976-77	56	22	1222	229	471	.486	-	-	-	70	87	.805	85	232	317	51	134	0	10	-	4	528	9.4
1977-78	-	-	-	-	-	-	-	-	-	-	-	-	-	-	-	-	-	-	-	-	-	-	-
Totals	56	22	1222	229	471	.486	-	-	-	70	87	.805	85	232	317	51	134	0	10	-	4	528	9.4

McMillian, James (Jim) • Forward • 6-5 • 225 • College: Columbia • Born Mar. 11, 1948 in Raeford, NC • Died May 16, 2016

Purchased from Buffalo on Sep. 10, 1976. Became free agent following 1977-78 season; received from Portland future draft choice as compensation. Also played for L.A. Lakers (1970-71 – 1972-73), Buffalo (1973-74 – 1975-76) and Portland (1978-79).

Regular Season

Season	G	GS	Min	FG	FGA	Pct.	3P	3PA	Pct.	FT	FTA	Pct.	Off	Def	Tot	Ast	PF	Dq	Stl	TO	Blk	Pts	Avg
1976-77	67	60	2158	298	642	.464	-	-	-	67	86	.779	66	241	307	139	103	0	63	-	5	663	9.9
1977-78	81	63	1977	288	623	.462	-	-	-	115	134	.858	80	209	289	205	116	0	76	104	17	691	8.5
Totals	148	123	4135	586	1265	.463	-	-	-	182	220	.827	146	450	596	344	219	0	139	104	22	1354	9.1

Playoffs

Season	G	GS	Min	FG	FGA	Pct.	3P	3PA	Pct.	FT	FTA	Pct.	Off	Def	Tot	Ast	PF	Dq	Stl	TO	Blk	Pts	Avg
1977-78	6	6	134	24	53	.453	-	-	-	5	6	.833	9	12	21	11	3	0	7	7	0	53	8.8

McNealy, Chris • Forward • 6-7 • 215 • College: San Jose State • Born Jul. 15, 1961 in Fresno, CA

Signed to 10-day contract on Feb. 13, 1986. Signed for remainder of season on Feb. 23, 1986. Re-signed as free agent on Jun. 17, 1986. Waived on Dec. 15, 1987.

Regular Season

Season	G	GS	Min	FG	FGA	Pct.	3P	3PA	Pct.	FT	FTA	Pct.	Off	Def	Tot	Ast	PF	Dq	Stl	TO	Blk	Pts	Avg
1985-86	30	6	627	70	144	.486	0	0	—	31	47	.660	62	141	203	41	88	2	38	35	12	171	5.7
1986-87	59	16	972	88	179	.492	0	0	—	52	80	.650	74	153	227	46	136	1	36	64	16	228	3.9
1987-88	19	0	265	23	74	.311	0	0	—	21	31	.677	24	40	64	23	50	1	16	17	2	67	3.5
Totals	108	22	1864	181	397	.456	0	0	—	104	158	.658	160	334	494	110	274	4	90	116	30	466	4.3

History

Playoffs

Fourth Estate

World's Most Famous Arena

McNeill, Robert (Bob) • Guard • 6-1 • 180 • College: St. Joseph's (PA) • Born Oct. 22, 1938 in Philadelphia, PA

Selected in third round (19th pick overall) of 1960 NBA Draft. Traded to Chicago, with Charlie Tyra, for Dave Budd on May 16, 1961. Also played for Philadelphia (1961-62) and L.A. Lakers (1961-62).

Regular Season

Season	G	GS	Min	FG	FGA	Pct.	3P	3PA	Pct.	FT	FTA	Pct.	Off	Def	Tot	Ast	PF	Dq	Stl	TO	Blk	Pts	Avg
1960-61	75	-	1387	166	427	.389	-	-	-	105	126	.833	-	-	123	238	148	2	-	-	-	437	5.8

Meminger, Dean (The Dream) • Guard • 6-1 • 175 • College: Marquette • Born May 13, 1948 in Walterboro, SC • Died Aug. 23, 2013

Selected in first round (16th pick overall) of 1971 NBA Draft. Signed on May 20, 1971. Selected by New Orleans in 1974 NBA Expansion Draft. Signed as free agent on Jan. 19, 1977. Waived on Sep. 24, 1977. Also played for Atlanta (1974-75 – 1975-76).

Regular Season

Season	G	GS	Min	FG	FGA	Pct.	3P	3PA	Pct.	FT	FTA	Pct.	Off	Def	Tot	Ast	PF	Dq	Stl	TO	Blk	Pts	Avg
1971-72	78	3	1173	139	293	.474	-	-	-	79	140	.564	-	-	185	103	137	0	-	-	-	357	4.6
1972-73	80	8	1453	188	365	.515	-	-	-	81	129	.628	-	-	229	133	109	1	-	-	-	457	5.7
1973-74	78	50	2079	274	539	.508	-	-	-	103	160	.644	125	156	281	162	161	0	62	-	8	651	8.3
1976-77	32	0	254	15	36	.417	-	-	-	13	23	.565	12	14	26	29	17	8	62	-			

New York Knickerbockers

1973 NBA Champions



Knicks had the knack

What makes the New York Knicks so special in professional sports is they have polarized seven different playing styles into one.

They look for the open man, play the best switching defense in basketball and always have something extra. There were great individual efforts, but it was the team philosophy that was the key in the Knicks rise to their second National Basketball Association crown in four years.

Captain Willis Reed, the most valuable player of the playoffs, was instrumental in the four straight wins over the Los Angeles Lakers in the five game championship series. Dave

DeBusschere pulled out two victories with clutch shooting. Earl Monroe was the hero of the 4-1 regional win over the Baltimore Bullets. Walt Frazier was the dominating force against the Boston Celtics; and super-sub Phil Jackson ignited many second half rallies in all the games.

"I think what makes this club the best is that we have seven players that take responsibility for what goes on while we play," Bill Bradley said. "It's tough to stop a club when it has more than one or two players to rely on. We just have too many players with the same winning attitude to be stopped."

Courtesy of the Beccera family

Misaka, Wataru (Wat) • Guard • 5-7 • 150 • College: Utah • Born Dec. 21, 1923 in Ogden, UT
Selected in 1947 BAA Draft (negotiation list). Waived on Nov. 24, 1947.

Regular Season

Season	G	GS	Min	FG	FGA	Pct.	3P	3PA	Pct.	FT	FTA	Pct.	Off	Def	Tot	Ast	PF	Dq	Stl	TO	Blk	Pts	Avg
1947-48	3	-	-	3	13	.231	-	-	-	1	3	.333	-	-	-	0	7	-	-	-	-	7	2.3

Mohammed, Nazr • Center • 6-10 • 250 • College: Kentucky • Born Sep. 5, 1977 in Chicago, IL

Traded from Atlanta as part of three-team deal on Feb. 15, 2004; Knicks acquired Tim Thomas from Milwaukee; Atlanta acquired Joel Przybilla from Milwaukee and Michael Doleac from New York; Milwaukee acquired Keith Van Horn from New York. Traded to San Antonio, with Jamison Brewer, for Malik Rose and conditional first-round draft choices in 2005 and 2006 on Feb. 24, 2005. Also played for Philadelphia (1998-99 – 2000-01), Atlanta (2000-01 – 2003-04), San Antonio (2004-05 – 2005-06), Detroit (2006-07 – 2007-08), Charlotte (2007-08 – 2010-11), Oklahoma City (2010-11 – 2011-12) and Chicago (2012-13 – 2013-14).

Regular Season

Season	G	GS	Min	FG	FGA	Pct.	3P	3PA	Pct.	FT	FTA	Pct.	Off	Def	Tot	Ast	PF	Dq	Stl	TO	Blk	Pts	Avg
2003-04	27	23	673	108	192	.563	0	0	---	31	59	.525	77	130	207	16	82	1	33	41	25	247	9.1
2004-05	54	54	1519	234	460	.509	0	1	.000	121	171	.708	169	270	439	26	172	2	53	81	53	589	10.9
Totals	81	77	2192	342	652	.525	0	1	.000	152	230	.661	246	400	646	42	254	3	86	122	78	836	10.3

Playoffs

Season	G	GS	Min	FG	FGA	Pct.	3P	3PA	Pct.	FT	FTA	Pct.	Off	Def	Tot	Ast	PF	Dq	Stl	TO	Blk	Pts	Avg
2003-04	4	4	97	15	30	.500	0	0	---	11	16	.688	10	13	23	1	18	1	6	7	3	41	10.3

Molis, Wayne (Moe) • Forward • 6-8 • 230 • College: Lewis • Born Apr. 17, 1943 in Chicago, IL • Died Mar. 24, 2002

Selected by San Diego in 1967 NBA Expansion Draft. Also played for Oakland (1967-68) and Houston (1967-68) of ABA.

Regular Season

Season	G	GS	Min	FG	FGA	Pct.	3P	3PA	Pct.	FT	FTA	Pct.	Off	Def	Tot	Ast	PF	Dq	Stl	TO	Blk	Pts	Avg
1966-67	13	0	75	19	51	.373	-	-	-	7	13	.538	-	-	22	2	9	0	-	-	-	45	3.5

Playoffs

Season	G	GS	Min	FG	FGA	Pct.	3P	3PA	Pct.	FT	FTA	Pct.	Off	Def	Tot	Ast	PF	Dq	Stl	TO	Blk	Pts	Avg
1966-67	1	0	10	0	2	.000	-	-	-	0	0	---	-	-	1	1	1	0	-	-	0	0	0.0

Monroe, Earl (The Pearl) • Guard • 6-3 • 190 • College: Winston-Salem State • Born Nov. 21, 1944 in Philadelphia, PA

Traded from Baltimore for Mike Riordan, Dave Stallworth and cash on Nov. 10, 1971. Re-signed on Sep. 26, 1975. Retired following 1979-80 season. Also played for Baltimore (1967-68 – 1971-72). Elected to Naismith Memorial Basketball Hall of Fame in 1990.

Regular Season

Season	G	GS	Min	FG	FGA	Pct.	3P	3PA	Pct.	FT	FTA	Pct.	Off	Def	Tot	Ast	PF	Dq	Stl	TO	Blk	Pts	Avg	
1971-72	60	8	1234	261	598	.436	-	-	-	162	206	.786	-	-	92	132	130	1	-	-	-	684	11.4	
1972-73	75	74	2370	496	1016	.488	-	-	-	171	208	.822	-	-	245	288	195	1	-	-	-	1163	15.5	
1973-74	41	33	1194	240	513	.468	-	-	-	93	113	.823	22	99	121	110	97	0	34	-	-	19	573	14.0
1974-75	78	77	2814	668	1462	.457	-	-	-	297	359	.827	56	271	327	270	200	0	108	-	-	29	1633	20.9
1975-76	76	76	2889	647	1354	.478	-	-	-	280	356	.787	48	225	273	304	209	1	111	-	-	22	1574	20.7
1976-77	77	76	2656	613	1185	.517	-	-	-	307	366	.839	45	178	223	366	197	0	91	-	-	23	1533	19.9
1977-78	76	73	2369	556	1123	.495	-	-	-	242	291	.832	47	135	182	361	189	0	60	179	19	1384	17.8	
1978-79	64	24	1393	329	699	.471	-	-	-	129	154	.838	26	48	74	189	123	0	48	98	6	787	12.3	
1979-80	51	0	633	161	352	.457	0	0	---	56	64	.875	16	20	36	67	46	0	21	28	3	378	7.4	
Totals	598	441	17552	3971	8302	.478	0	0	---	1737	2117	.821	260	976	1573	2087	1386	3	473	305	121	9679	16.2	

Playoffs

Season	G	GS	Min	FG	FGA	Pct.	3P	3PA	Pct.	FT	FTA	Pct.	Off	Def	Tot	Ast	PF	Dq	Stl	TO	Blk	Pts	Avg	
1971-72	16	0	429	76	185	.411	-	-	-	45	57	.789	-	-	45	47	41	0	-	-	-	197	12.3	
1972-73	16	16	504	111	211	.526	-	-	-	36	48	.750	-	-	51	51	39	0	-	-	-	258	16.1	
1973-74	12	12	407	81	165	.491	-	-	-	47	55	.855	8	40	48	25	26	0	8	-	-	9	209	17.4
1974-75	3	3	89	12	45	.267	-	-	-	18	22	.818	1	8	9	6	6	0	4	-	-	2	42	14.0
1977-78	6	6	145	24	62	.387	-	-	-	11	18	.611	1	4	5	17	15	0	6	6	0	59	9.8	
Totals	53	37	1574	304	668	.455	-	-	---	157	200	.785	10	52	158	146	127	0	18	-	11	765	14.4	

NBA All-Star

Season	Min	FG	FGA	Pct.	3P	3PA	Pct.	FT	FTA	Pct.	Off	Def	Tot	Ast	PF	Dq	Stl	TO	Blk	Pts	
1975	25	3	8	.375	-	-	-	3	5	.600	0	3	3	2	2	0	1	-	-	0	9
1977	15	2	7	.286	-	-	-	0	0	---	0	0	0	3	1	0	0	-	-	0	4
Totals	40	5	15	.333	-	-	---	3	5	.600	0	3	3	5	3	0	1	-	0	13	

Morris, Randolph • Center/ Forward • 6-11 • 260 • College: Kentucky • Born Jan. 2, 1986 in Houston, TX

Signed as free agent on Mar. 23, 2007. Became free agent following 2007-08 season. Also played for Atlanta (2008-09 – 2009-10).

Regular Season

Season	G	GS	Min	FG	FGA	Pct.	3P	3PA	Pct.	FT	FTA	Pct.	Off	Def	Tot	Ast	PF	Dq	Stl	TO	Blk	Pts	Avg
2006-07	5	0	44	1	6	.167	0	0	---	2	6	.333	1	8	9	1	4	0	2	2	1	4	0.8
2007-08	18	2	181	21	58	.362	0	0	---	14	29	.483	12	25	37	2	37	1	4	9	2	56	3.1
Totals	23	2	225	22	64	.344	0	0	---	16	35	.457	13	33	46	3	41	1	6	11	3	60	2.6

Front Office

Players

Season in Review

NBA

Mozgov, Timofey • Center • 7-1 • 250 • College: none • Born Jul. 16, 1986 in St. Petersburg, Russia

Signed as a free agent on Jul. 13, 2010. Traded to Denver as part of three-team deal on Feb. 22, 2011; Sent with Wilson Chandler, Raymond Felton, Danilo Gallinari, a future first-round draft selection, two future second-round selections and cash and future draft considerations to Denver for Carmelo Anthony, Renaldo Balkman, Chauncey Billups, Anthony Carter and Shelden Williams. Minnesota sent Corey Brewer to New York for Eddy Curry, Anthony Randolph and cash considerations, and sent Kosta Koufos to Denver in exchange for a future second round draft pick. Also played for Denver (2010-11 – 2014-15), Cleveland (2014-15 – 2015-16) and L.A. Lakers (2016-17).

Regular Season

Season	G	GS	Min	FG	FGA	Pct.	3P	3PA	Pct.	FT	FTA	Pct.	Off	Def	Tot	Ast	PF	Dq	Stl	TO	Blk	Pts	Avg
2010-11	34	14	458	52	112	.464	0	0	---	31	44	.705	41	63	104	15	76	1	14	32	23	135	4.0

Mullens, Robert (Bob) • Guard • 6-1 • 175 • College: Fordham • Born Nov. 1, 1922 • Died Jul. 15, 1989

Member of Original 1946-47 Knicks. Traded to Toronto, with cash, for Bob Fitzgerald on Jan. 21, 1947. Also played for Toronto (1946-47).

Regular Season

Season	G	GS	Min	FG	FGA	Pct.	3P	3PA	Pct.	FT	FTA	Pct.	Off	Def	Tot	Ast	PF	Dq	Stl	TO	Blk	Pts	Avg
1946-47	26	-	-	27	104	.260	-	-	-	22	34	.647	-	-	18	-	-	-	-	-	-	76	2.9

Murphy, Richard (Dick) • Guard • 6-1 • 180 • College: Manhattan • Born Mar. 10, 1921 • Died Oct. 22, 1973

Member of Original 1946-47 Knicks. Traded to Brooklyn of ABL, with cash, for Frido Frey on Feb. 5, 1947. Also played for Boston (1946-47).

Regular Season

Season	G	GS	Min	FG	FGA	Pct.	3P	3PA	Pct.	FT	FTA	Pct.	Off	Def	Tot	Ast	PF	Dq	Stl	TO	Blk	Pts	Avg
1946-47	24	-	-	14	58	.241	-	-	-	4	5	.800	-	-	5	-	-	-	-	-	-	32	1.3

Murphy, John (Moe) • Guard • 6-2 • 180 • College: none • Born Sep. 13, 1924 • Died Jan. 29, 2003

Also played for Philadelphia (1946-47).

Regular Season

Season	G	GS	Min	FG	FGA	Pct.	3P	3PA	Pct.	FT	FTA	Pct.	Off	Def	Tot	Ast	PF	Dq	Stl	TO	Blk	Pts	Avg
1946-47	9	-	-	8	25	.320	-	-	-	8	12	.667	-	-	0	-	-	-	-	-	-	24	2.7

Murry, Toure • Guard • 6-5 • 195 • College: Wichita State • Born Nov. 8, 1989 in Houston, TX

Signed as free agent on Sep. 11, 2013. Became free agent following 2013-14 season. Also played for Utah (2014-15) and Washington (2014-15).

Regular Season

Season	G	GS	Min	FG	FGA	Pct.	3P	3PA	Pct.	FT	FTA	Pct.	Off	Def	Tot	Ast	PF	Dq	Stl	TO	Blk	Pts	Avg
2013-14	51	0	372	56	129	.434	5	12	.417	23	39	.590	13	31	44	49	46	0	19	34	1	140	2.7

Mustaf, Jerrod • Forward • 6-10 • 245 • College: Maryland • Born Oct. 28, 1969 in Whiteville, NC

Selected in first round (17th pick overall) of 1990 NBA Draft. Traded, with Trent Tucker and 1992 and 1994 second-round draft choices, to Phoenix for Xavier McDaniel on Oct. 1, 1991. Also played for Phoenix (1991-92 – 1993-94).

Regular Season

Season	G	GS	Min	FG	FGA	Pct.	3P	3PA	Pct.	FT	FTA	Pct.	Off	Def	Tot	Ast	PF	Dq	Stl	TO	Blk	Pts	Avg
1990-91	62	5	825	106	228	.465	0	1	.000	56	87	.644	51	118	169	36	109	0	15	61	14	268	4.3

Playoffs

Season	G	GS	Min	FG	FGA	Pct.	3P	3PA	Pct.	FT	FTA	Pct.	Off	Def	Tot	Ast	PF	Dq	Stl	TO	Blk	Pts	Avg
1990-91	3	0	22	4	5	.800	0	0	---	4	5	.800	3	2	5	0	2	0	0	1	1	12	4.0

Mutombo, Dikembe (Dike) • Center • 7-2 • 261 • College: Georgetown • Born Jun. 25, 1966 in Kinshasa, Zaire

Signed as free agent on Oct. 9, 2003. Traded to Chicago, with Othella Harrington, Cezary Trybanski and Frank Williams, for Jamal Crawford and Jerome Williams on Aug. 5, 2004. Also played for Denver (1991-92 – 1995-96), Atlanta (1996-97 – 2000-01), Philadelphia (2000-01 – 2001-02), New Jersey (2002-03) and Houston (2004-05 – 2008-09). Elected to Naismith Memorial Basketball Hall of Fame in 2015.

Regular Season

Season	G	GS	Min	FG	FGA	Pct.	3P	3PA	Pct.	FT	FTA	Pct.	Off	Def	Tot	Ast	PF	Dq	Stl	TO	Blk	Pts	Avg
2003-04	65	56	1494	141	295	.478	0	0	---	81	119	.681	145	292	437	25	141	0	17	54	123	363	5.6

Playoffs

Season	G	GS	Min	FG	FGA	Pct.	3P	3PA	Pct.	FT	FTA	Pct.	Off	Def	Tot	Ast	PF	Dq	Stl	TO	Blk	Pts	Avg
2003-04	3	0	38	2	6	.333	0	0	---	3	3	1.000	4	6	10	0	6	0	1	3	4	7	2.3

Myers, Peter (Pete/Skeeter Hawk) • Guard/Forward • 6-6 • 190 • College: Arkansas-Little Rock • Born Sep. 15, 1963 in Mobile, AL

Signed as free agent on Dec. 20, 1988. Waived on Feb. 23, 1990. Signed as free agent on Oct. 1, 1997. Waived on Jan. 6, 1998. Also played for Chicago (1986-87, 1993-94 – 1994-95), San Antonio (1987-88, 1990-91), Philadelphia (1988-89), New Jersey (1989-90), Charlotte (1995-96) and Miami (1995-96).

Regular Season

Season	G	GS	Min	FG	FGA	Pct.	3P	3PA	Pct.	FT	FTA	Pct.	Off	Def	Tot	Ast	PF	Dq	Stl	TO	Blk	Pts	Avg
1988-89	29	0	230	25	61	.410	0	2	.000	31	44	.705	12	11	23	46	41	0	17	19	2	81	2.8
1989-90	24	0	208	15	45	.333	0	1	.000	16	31	.516	10	18	28	35	39	0	15	18	2	46	1.9
1997-98	9	0	40	5	10	.500	0	0	---	4	6	.667	5	5	10	3	7	0	4	4	0	14	1.6
Totals	62	0	478	45	116	.388	0	3	.000	51	81	.630	27	34	61	84	87	0	36	41	4	141	2.3

Playoffs

Season	G	GS	Min	FG	FGA	Pct.	3P	3PA	Pct.	FT	FTA	Pct.	Off	Def	Tot	Ast	PF	Dq	Stl	TO	Blk	Pts	Avg
1988-89	4	0	14	0	0	---	0	0	---	4	6	.667	1	2	3	1	2	0	0	0	1	4	1.0

History

Playoffs

Fourth Estate

World's Most Famous Arena

Nailon, Lee • Forward • 6-8 • 241 • College: Texas Christian • Born Feb. 22, 1975 in South Bend, IN

Signed as free agent on Oct. 30, 2002. Became free agent following 2002-03 season. Also played for Charlotte (2000-01 - 2001-02), Atlanta (2003-04), Orlando (2003-04), Cleveland (2003-04), New Orleans (2004-05) and Philadelphia (2005-06).

Regular Season

Season	G	GS	Min	FG	FGA	Pct.	3P	3PA	Pct.	FT	FTA	Pct.	Off	Def	Tot	Ast	PF	Dq	Stl	TO	Blk	Pts	Avg
2002-03	38	0	405	84	190	.442	0	1	.000	42	51	.824	32	38	70	26	46	0	6	32	3	210	5.5

Naulls, William (Willie) • Forward • 6-6 • 225 • College: UCLA • Born Oct. 7, 1934 in Dallas, TX

Traded from St. Louis for Slater Martin on Dec. 12, 1956. Traded, with Kenny Sears, to San Francisco for Tom Gola on Dec. 5, 1962. Also played for St. Louis (1956-57), San Francisco (1962-63) and Boston (1963-64 – 1965-66).

Regular Season

Season	G	GS	Min	FG	FGA	Pct.	3P	3PA	Pct.	FT	FTA	Pct.	Off	Def	Tot	Ast	PF	Dq	Stl	TO	Blk	Pts	Avg
1956-57	52	-	1340	216	600	.360	-	-	-	91	132	.689	-	-	443	61	130	0	-	-	-	523	10.1
1957-58	68	-	2369	472	1189	.397	-	-	-	284	344	.826	-	-	799	97	220	4	-	-	-	1228	18.1
1958-59	68	-	2061	405	1072	.378	-	-	-	258	311	.830	-	-	723	102	233	8	-	-	-	1068	15.7
1959-60	65	-	2250	551	1286	.428	-	-	-	286	342	.836	-	-	921	136	214	4	-	-	-	1388	21.4
1960-61	79	-	2976	737	1723	.428	-	-	-	372	456	.816	-	-	1055	191	268	5	-	-	-	1846	23.4
1961-62	75	-	2978	747	1798	.415	-	-	-	383	455	.842	-	-	867	192	260	7	-	-	-	1877	25.0
1962-63	23	-	676	155	375	.413	-	-	-	78	96	.813	-	-	200	44	76	0	-	-	-	388	16.9
Totals	430	-	14650	3283	8043	.408	-	-	-	1752	2136	.820	-	-	5008	823	1401	28	-	-	-	8318	19.3

Playoffs

Season	G	GS	Min	FG	FGA	Pct.	3P	3PA	Pct.	FT	FTA	Pct.	Off	Def	Tot	Ast	PF	Dq	Stl	TO	Blk	Pts	Avg
1958-59	2	1	63	14	42	.333	-	-	-	6	8	.750	-	-	21	3	11	1	-	-	-	34	17.0

NBA All-Star

Season	Min	FG	FGA	Pct.	3P	3PA	Pct.	FT	FTA	Pct.	Off	Def	Tot	Ast	PF	Dq	Stl	TO	Blk	Pts
1958	15	3	9	.333	-	-	-	2	2	1.000	-	-	3	0	0	0	-	-	-	8
1960	26	5	19	.263	-	-	-	3	4	.750	-	-	10	0	1	0	-	-	-	13
1961	16	4	6	.667	-	-	-	0	1	.000	-	-	6	2	2	0	-	-	-	8
1962	21	5	16	.313	-	-	-	1	1	1.000	-	-	7	0	5	0	-	-	-	11
Totals	78	17	50	.340	-	-	-	6	8	.750	-	-	26	2	8	0	-	-	-	40

Ndour, Maurice • Forward • 6-9 • 200 • College: Ohio University • Born Jun. 18, 1992 in Sindia, Senegal

Signed as free agent on Jul. 13, 2016. Waived on Jun. 30, 2017.

Regular Season

Season	G	GS	Min	FG	FGA	Pct.	3P	3PA	Pct.	FT	FTA	Pct.	Off	Def	Tot	Ast	PF	Dq	Stl	TO	Blk	Pts	Avg
2016-17	32	4	331	39	86	.																	

Front Office

Players

Season in Review

NBA

Noah, Joakim Paul • Center • 6-11 • 230 • College: Florida • Born Feb. 25, 1985 in New York, NY

Signed as free agent on Jul. 8, 2016. Also played for Chicago (2007-08 – 2015-16).

Regular Season

Season	G	GS	Min	FG	FGA	Pct.	3P	3PA	Pct.	FT	FTA	Pct.	Off	Def	Tot	Ast	PF	Dq	Stl	TO	Blk	Pts	Avg
2016-17	46	46	1015	99	202	.490	0	1	.000	34	78	.436	162	241	403	103	127	3	30	58	37	232	5.0

Noel, Paul • Forward • 6-4 • 185 • College: Kentucky • Born Aug. 17, 1924 in Midway, KY • Died Nov. 16, 2005

Signed on Aug. 5, 1947. Traded to Rochester for Ray Ellefson on Aug. 10, 1950. Also played for Rochester (1950-51 – 1951-52).

Regular Season

Season	G	GS	Min	FG	FGA	Pct.	3P	3PA	Pct.	FT	FTA	Pct.	Off	Def	Tot	Ast	PF	Dq	Stl	TO	Blk	Pts	Avg
1947-48	29	-	-	40	138	.290	-	-	-	19	30	.633	-	-	-	3	41	-	-	-	-	99	3.4
1948-49	47	-	-	70	277	.253	-	-	-	37	60	.617	-	-	-	33	84	-	-	-	-	177	3.8
1949-50	65	-	-	98	291	.337	-	-	-	53	87	.609	-	-	-	67	132	-	-	-	-	249	3.8
Totals	141	-	-	208	706	.295	-	-	-	109	177	.616	-	-	-	103	257	-	-	-	-	525	3.7

Playoffs

Season	G	GS	Min	FG	FGA	Pct.	3P	3PA	Pct.	FT	FTA	Pct.	Off	Def	Tot	Ast	PF	Dq	Stl	TO	Blk	Pts	Avg
1947-48	3	-	-	0	7	.000	-	-	-	0	1	.000	-	-	-	0	4	-	-	-	-	0	0.0
1948-49	4	-	-	5	12	.417	-	-	-	4	5	.800	-	-	-	2	12	-	-	-	-	14	4.7
1949-50	5	-	-	1	7	.143	-	-	-	1	3	.333	-	-	-	1	8	-	-	-	-	3	0.6
Totals	12	-	-	6	26	.231	-	-	-	5	9	.556	-	-	-	3	24	-	-	-	-	17	1.5

Nordmann, Robert (Bob/Bevo) • Center • 6-10 • 255 • College: St. Louis • Born Dec. 11, 1939 in St. Louis, MO • Died Aug. 24, 2015

Signed on Jan. 1, 1963. Waived on Nov. 12, 1963. Also played for Cincinnati (1961-62), St. Louis (1962-63 - 1963-64) and Boston (1964-65).

Regular Season

Season	G	GS	Min	FG	FGA	Pct.	3P	3PA	Pct.	FT	FTA	Pct.	Off	Def	Tot	Ast	PF	Dq	Stl	TO	Blk	Pts	Avg
1962-63	26	-	729	120	239	.502	-	-	-	38	83	.458	-	-	231	39	107	6	-	-	-	278	10.7
1963-64	7	-	106	13	25	.520	-	-	-	8	14	.571	-	-	25	1	19	0	-	-	-	34	4.9
Totals	33	-	835	133	264	.504	-	-	-	46	97	.474	-	-	256	40	126	6	-	-	-	312	9.5

Norris, Martyn (Moochie) • Guard • 6-1 • 175 • College: West Florida • Born Jul. 23, 1973 in Washington, D.C.

Traded from Houston, with John Amaechi, for Clarence Weatherspoon on Dec. 30, 2003. Traded, with Vin Baker and 2006 second-round draft choice, to Houston for Maurice Taylor on Feb. 24, 2005. Also played for Vancouver (1996-97), Seattle (1988-99), Houston (1999-2000 - 2003-04, 2004-05 - 2005-06) and New Orleans/Oklahoma City (2005-06).

Regular Season

Season	G	GS	Min	FG	FGA	Pct.	3P	3PA	Pct.	FT	FTA	Pct.	Off	Def	Tot	Ast	PF	Dq	Stl	TO	Blk	Pts	Avg
2003-04	36	0	446	53	130	.408	12	35	.343	36	47	.766	8	27	35	73	35	0	28	34	3	154	4.3
2004-05	32	0	321	32	93	.344	0	12	.000	18	22	.818	9	33	42	34	42	0	17	25	2	82	2.6
Totals	68	0	767	85	223	.381	12	47	.255	54	69	.783	17	60	77	107	77	0	45	59	5	236	3.5

Playoffs

Season	G	GS	Min	FG	FGA	Pct.	3P	3PA	Pct.	FT	FTA	Pct.	Off	Def	Tot	Ast	PF	Dq	Stl	TO	Blk	Pts	Avg
2003-04																							
Not On Playoff Roster																							

Novak, Steve • Forward • 6-10 • 225 • College: Marquette • Born Jun. 13, 1983 in Libertyville, IL

Claimed off waivers from San Antonio on Dec. 21, 2012. Re-signed on Jul. 12, 2012. Traded to Toronto, with Marcus Camby, Quentin Richardson (via sign-and-trade), a first-round draft selection in the 2016 NBA Draft and second-round selections in 2014 and 2017 for Andrea Bargnani on Jul. 10, 2013. Also played for Houston (2006-07 – 2007-08), L.A. Clippers (2008-09 – 2009-10), Dallas (2010-11), San Antonio (2010-11), Toronto (2013-14), Utah (2014-15), Oklahoma City (2014-15 – 2015-16) and Milwaukee (2015-16 – 2016-17).

Regular Season

Season	G	GS	Min	FG	FGA	Pct.	3P	3PA	Pct.	FT	FTA	Pct.	Off	Def	Tot	Ast	PF	Dq	Stl	TO	Blk	Pts	Avg
2011-12	54	0	1020	161	337	.478	133	282	.472	22	26	.846	9	95	104	12	59	0	16	21	9	477	8.8
2012-13	81	1	1641	178	430	.414	149	351	.425	30	33	.909	17	135	152	35	97	0	28	12	8	535	6.6
Totals	135	1	2661	339	767	.442	282	633	.445	52	59	.881	26	230	256	47	156	0	44	33	17	1012	7.5

Playoffs

Season	G	GS	Min	FG	FGA	Pct.	3P	3PA	Pct.	FT	FTA	Pct.	Off	Def	Tot	Ast	PF	Dq	Stl	TO	Blk	Pts	Avg
2011-12	5	1	95	4	9	.444	4	7	.571	0	0	---	3	12	15	0	7	0	0	3	1	12	2.4
2012-13	9	0	50	7	13	.538	4	9	.444	0	0	---	2	2	4	0	5	0	1	0	0	18	2.0
Totals	14	1	145	11	22	.500	8	16	.500	0	0	---	5	14	19	0	12	0	1	3	1	30	2.1

History

Playoffs

Fourth Estate

World's Most Famous Arena

Oakley, Charles (Oak/Tree/Big Daddy) • Forward • 6-9 • 245 • College: Virginia Union • Born Dec. 18, 1963 in Cleveland, OH

Traded from Chicago, with 1988 first and third-round draft choices, for Bill Cartwright and 1988 first and third-round draft choices on Jun. 27, 1988. Traded, with draft rights to Sean Marks and cash, to Toronto for Marcus Camby on Jun. 25, 1998. Also played for Chicago (1985-86 – 1987-88, 2001-02), Toronto (1998-99 – 2000-01), Washington (2002-03) and Houston (2003-04).

Regular Season

Season	G	GS	Min	FG	FGA	Pct.	3P	3PA	Pct.	FT	FTA	Pct.	Off	Def	Tot	Ast	PF	Dq	Stl	TO	Blk	Pts	Avg
1988-89	82	82	2604	426	835	.510	12	48	.250	197	255	.773	343	518	861	187	270	1	104	248	14	1061	12.9
1989-90	61	61	2196	336	641	.524	0	3	.000	217	285	.761	258	469	727	146	220	3	64	165	16	889	14.6
1990-91	76	74	2739	307	595	.516	0	2	.000	239	305	.784	305	615	920	204	288	4	62	215	17	853	11.2
1991-92	82	82	2309	210	402	.522	0	3	.000	86	117	.735	256	444	700	133	258	2	67	123	15	506	6.2
1992-93	82	82	2230	219	431	.508	0	1	.000	127	176	.722	288	420	708	126	289	5	85	124	15	565	6.9
1993-94	82	82	2932	363	760	.478	0	3	.000	243	313	.776	349	616	965	218	293	4	110	193	18	969	11.8
1994-95	50	49	1567	192	393	.489	3	12	.250	119	150	.793	155	290	445	126	179	3	60	103	7	506	10.1
1995-96	53	51	1775	211	448	.471	7	26	.269	175	210	.833	162	298	460	137	195	6	58	104	14	604	11.4
1996-97	80	80	2873	339	694	.488	5	19	.263	181	224	.808	246	535	781	221	305	4	111	171	21	864	10.8
1997-98	79	79	2734	307	698	.440	0	6	.000	97	114	.851	218	506	724	201	280	4	123	126	22	711	9.0
Totals	727	722	23959	2910	5897	.493	27	123	.220	1681	2149	.782	2580	4711	7291	1699	2577	36	844	1572	159	7528	10.4

Playoffs

Season	G	GS	Min	FG	FGA	Pct.	3P	3PA	Pct.	FT	FTA	Pct.	Off	Def	Tot	Ast	PF	Dq	Stl	TO	Blk	Pts	Avg
1988-89	9	9	299	35	73	.479	1	2	.500	16	24	.667	43	58	101	11	31	1	12	22	1	87	9.7
1989-90	10	8	336	43	84	.512	1	1	1.000	34	52	.654	39	71	110	27	33	1	11	22	3	121	12.1
1990-91	3	3	100	10	21	.476	0	0	---	3	6	.500	15	16	31	3	13	0	2	7	1	23	7.7
1991-92	12	12	354	22	58	.379	0	0	---	20	27	.741	44	64	108	8	36</						

Front Office

Players

Season in Review

NBA

Paddio, Gerald • Forward • 6-7 • 205 • College: Nevada-Las Vegas • Born Apr. 21, 1965 in Lafayette, LA

Signed as free agent on Jan. 5, 1994. Waived on Jan. 20, 1994. Also played for Cleveland (1990-91), Seattle (1992-93), Indiana (1993-94) and Washington (1993-94).

Regular Season

Season	G	GS	Min	FG	FGA	Pct.	3P	3PA	Pct.	FT	FTA	Pct.	Off	Def	Tot	Ast	PF	Dq	Stl	TO	Blk	Pts	Avg
1993-94	3	0	8	2	5	.400	0	0	—	0	0	—	0	0	0	0	3	0	0	0	0	4	1.3

Palmer, James (Jim) • Forward/Center • 6-8 • 225 • College: Dayton • Born Jun. 8, 1933 in Keokee, VA • Died Sep. 16, 2013

Traded from Cincinnati for cash and a player to be named later on Dec. 4, 1959. Also played for Cincinnati (1958-59 - 1959-60).

Regular Season

Season	G	GS	Min	FG	FGA	Pct.	3P	3PA	Pct.	FT	FTA	Pct.	Off	Def	Tot	Ast	PF	Dq	Stl	TO	Blk	Pts	Avg
1959-60	54	-	1056	175	425	.412	-	-	-	80	119	.672	-	-	279	50	170	6	-	-	-	430	8.0
1960-61	55	-	688	125	310	.403	-	-	-	44	65	.677	-	-	179	30	128	0	-	-	-	294	5.3
Totals	109	-	1744	300	735	.408	-	-	-	124	184	.674	-	-	458	80	298	6	-	-	-	724	6.6

Palmer, John (Bud/Tiger) • Forward • 6-4 • 185 • College: Princeton • Born Sep. 14, 1921 in Hollywood, CA • Died Mar. 19, 2013

Signed in Dec. 18, 1946. Retired following 1948-49 season.

Regular Season

Season	G	GS	Min	FG	FGA	Pct.	3P	3PA	Pct.	FT	FTA	Pct.	Off	Def	Tot	Ast	PF	Dq	Stl	TO	Blk	Pts	Avg
1946-47	42	-	160	521	307	-	-	-	-	81	121	.669	-	-	34	110	-	-	-	-	-	401	9.5
1947-48	48	-	224	710	315	-	-	-	-	174	234	.744	-	-	45	149	-	-	-	-	-	622	13.0
1948-49	58	-	240	685	350	-	-	-	-	234	307	.762	-	-	108	206	-	-	-	-	-	714	12.3
Totals	148	-	624	1916	326	-	-	-	-	489	662	.739	-	-	187	465	-	-	-	-	-	1737	11.7

Playoffs

Season	G	GS	Min	FG	FGA	Pct.	3P	3PA	Pct.	FT	FTA	Pct.	Off	Def	Tot	Ast	PF	Dq	Stl	TO	Blk	Pts	Avg
1946-47	5	-	33	94	351	-	-	-	-	12	20	.600	-	-	4	8	0	-	-	-	-	78	15.6
1947-48	3	-	16	38	421	-	-	-	-	10	13	.769	-	-	0	17	2	-	-	-	-	42	14.0
1948-49	6	-	27	64	422	-	-	-	-	27	35	.771	-	-	10	31	3	-	-	-	-	81	13.5
Totals	14	-	76	196	388	-	-	-	-	49	68	.721	-	-	14	56	5	-	-	-	-	201	14.4

Paulk, Charles (Charlie) • Forward • 6-8 • 215 • College: Northeastern Oklahoma State • Born Jun. 14, 1946 in Fitzgerald, GA • Died Oct. 1, 2014

Traded from Chicago for cash and future draft choice on Dec. 10, 1971. Waived on Jun. 1972. Also played for Milwaukee (1968-69), Cincinnati (1970-71) and Chicago (1971-72).

Regular Season

Season	G	GS	Min	FG	FGA	Pct.	3P	3PA	Pct.	FT	FTA	Pct.	Off	Def	Tot	Ast	PF	Dq	Stl	TO	Blk	Pts	Avg
1971-72	28	0	151	16	60	.267	-	-	-	8	12	.667	-	-	49	7	24	0	-	-	-	40	1.4

Playoffs

Season	G	GS	Min	FG	FGA	Pct.	3P	3PA	Pct.	FT	FTA	Pct.	Off	Def	Tot	Ast	PF	Dq	Stl	TO	Blk	Pts	Avg
1971-72	7	0	13	3	10	.300	-	-	-	0	0	—	-	-	5	0	5	0	-	-	-	6	0.9

Plumlee, Marshall • Center • 7-0 • 250 • College: Duke • Born Jul. 14, 1992 in West Lafayette, IN

Signed as free agent on Jul. 8, 2016. Waived on Jul. 7, 2017.

Regular Season

Season	G	GS	Min	FG	FGA	Pct.	3P	3PA	Pct.	FT	FTA	Pct.	Off	Def	Tot	Ast	PF	Dq	Stl	TO	Blk	Pts	Avg
2016-17	21	1	170	16	30	.533	0	0	—	8	19	.421	23	28	51	10	23	0	4	12	4	40	1.9

Peterson, Robert (Blinky/Bob) • Forward • 6-5 • 210 • College: Oregon • Born Jan. 25, 1932 in San Mateo, CA • Died Jul. 30, 2011

Signed on Jan. 10, 1955. Re-signed on Sep. 19, 1955. Also played for Baltimore (1953-54) and Milwaukee (1953-54).

Regular Season

Season	G	GS	Min	FG	FGA	Pct.	3P	3PA	Pct.	FT	FTA	Pct.	Off	Def	Tot	Ast	PF	Dq	Stl	TO	Blk	Pts	Avg
1954-55	37	-	503	62	169	.367	-	-	-	30	45	.667	-	-	154	31	80	2	-	-	-	154	4.2
1955-56	58	-	779	121	303	.399	-	-	-	68	104	.654	-	-	233	44	123	0	-	-	-	310	5.3
Totals	95	-	1282	183	472	.388	-	-	-	98	149	.658	-	-	387	75	203	2	-	-	-	464	4.9

Playoffs

Season	G	GS	Min	FG	FGA	Pct.	3P	3PA	Pct.	FT	FTA	Pct.	Off	Def	Tot	Ast	PF	Dq	Stl	TO	Blk	Pts	Avg
1954-55	3	0	61	7	15	.467	-	-	-	10	11	.909	-	-	16	5	3	0	-	-	-	24	8.0

Polson, Ralph • Forward • 6-7 • 205 • College: Whitworth • Born Oct. 26, 1929 in Riverside, CA

Selected in first round (sixth overall) of 1952 NBA Draft. Sold to Philadelphia on Dec. 11, 1952. Also played for Philadelphia (1952-53).

Regular Season

Season	G	GS	Min	FG	FGA	Pct.	3P	3PA	Pct.	FT	FTA	Pct.	Off	Def	Tot	Ast	PF	Dq	Stl	TO	Blk	Pts	Avg
1952-53	3	-	37	3	9	.333	-	-	-	4	6	.667	-	-	8	2	8	1	-	-	-	10	3.3

History

Playoffs

Fourth Estate

World's Most Famous Arena

Porter, Howard (Geezer) • Forward • 6-8 • 220 • College: Villanova • Born Aug. 31, 1948 in Stuart, FL • Died May 25, 2007

Traded from Chicago, with 1975 second-round draft choice, for 1974 first-round draft choice on May 28, 1974. Traded to Detroit for 1975 first-round draft choice on Dec. 24, 1974. Also played for Chicago (1971-72 – 1973-74), Detroit (1974-75 – 1977-78) and New Jersey (1977-78).

Regular Season

Season	G	GS	Min	FG	FGA	Pct.	3P	3PA	Pct.	FT	FTA	Pct.	Off	Def	Tot	Ast	PF	Dq	Stl	TO	Blk	Pts	Avg
1974-75	17	0	133	13	36	.361	-	-	-	7	9	.778	13	25	38	2	17	0	3	-	1	33	1.9

Porzingis, Kristaps • Forward/Center • 7-3 • 240 • Born Aug. 2, 1995 in Liepaja, Latvia

Selected in first round (fourth overall) in 2015 NBA Draft. Signed contract on Jul. 29, 2016.

Regular Season

Season	G	GS	Min	FG	FGA	Pct.	3P	3PA	Pct.	FT	FTA	Pct.	Off	Def	Tot	Ast	PF	Dq	Stl	TO	Blk	Pts	Avg
2015-16	72	72	2047	373	886	.421	81	243	.333	201	240	.838	132	394	526	94	205	2	53	121	134	1028	14.3
2016-17	66	65	2164	443	985	.450	112	314	.357	198	252	.786	111	364	475	97	244	6	47	118	129	1196	18.1
Totals	138	137	4211	816	1871	.436	193	557	.346	399	492	.811	243	758	1001	191	449	8	100	239	263	2224	16.1

Postell, Lavar • Guard/Forward • 6-6 • 212 • College: St. John's (NY) • Born Feb. 26, 1978 in Albany, GA

Selected in second round (39th pick overall) in 2000 NBA Draft. Signed to contract on Oct. 3, 2003. Re-signed on Oct. 1, 2001. Became free agent following 2002-03 season.

Regular Season

Season	G	GS	Min	FG	FGA	Pct.	3P	3PA	Pct.	FT	FTA	Pct.	Off	Def	Tot	Ast	PF	Dq	Stl	TO	Blk	Pts	Avg
2000-01	26	0	169	17	54	.315	3	11	.273	22	27	.815	8	17	25	5	12	0	4	17	2	59	2.3
2001-02	23	0	179	28	84	.333	6	26	.231	31	41	.756	2	14	16	5	7	0	6	11	0	93	4.0
2002-03	12	0	98	14	38	.368	2	7	.286	13	15	.867	1	3	4	3	9	0	2	7	0	43	3.6
Totals	61	0	446	59	176	.335	11	44	.250	66	83	.795	11	34	45	13	28	0	12	35	2	195	3.2

Playoffs

Season	G	GS	Min	FG	FGA	Pct.	3P	3PA	Pct.	FT	FTA	Pct.	Off	Def	Tot	Ast	PF	Dq	Stl	TO	Blk	Pts	Avg
2000-01	-	-	-	-	-	-	-	-	-	-	-	-	-	-	-	-	-	-	-	-	-	-	-

Not On Playoff Roster

Price, Michael (Mike) • Guard • 6-3 • 200 • College: Illinois • Born Sep. 11, 1948 in Russellville, KY

Selected in first round (17th pick overall) of 1970 NBA Draft. Waived on Nov. 22, 1971. Also played for Indiana of ABA (1971-72).

Regular Season

Season	G	GS	Min	FG	FGA	Pct.	3P	3PA	Pct.	FT	FTA	Pct.	Off	Def	Tot	Ast	PF	Dq	Stl	TO	Blk	Pts	Avg
1970-71	56	0																					

Front Office

Players

Season in Review

NBA

Rackley, Luther (Luke) • Center • 6-10 • 225 • College: Xavier (OH) • Born Jun. 11, 1946 in Bainbridge, GA

Traded from Cleveland for future draft choices and cash on Nov. 15, 1971. Waived on Oct. 12, 1972. Also played for Cincinnati (1969-70), Cleveland (1970-71 – 1971-72), Memphis of ABA (1972-73) and Philadelphia (1973-74).

Regular Season

Season	G	GS	Min	FG	FGA	Pct.	3P	3PA	Pct.	FT	FTA	Pct.	Off	Def	Tot	Ast	PF	Dq	Stl	TO	Blk	Pts	Avg
1971-72	62	5	618	92	215	.428	-	-	-	49	84	.583	-	-	187	18	104	0	-	-	-	233	3.8
1972-73	1	0	2	0	0		-	-	-	0	0		-	-	1	0	2	0	-	-	-	0	0.0
Totals	63	5	620	92	215	.428	-	-	-	49	84	.583	-	-	188	18	106	0	-	-	-	233	3.7

Playoffs

Season	G	GS	Min	FG	FGA	Pct.	3P	3PA	Pct.	FT	FTA	Pct.	Off	Def	Tot	Ast	PF	Dq	Stl	TO	Blk	Pts	Avg
1971-72	11	0	29	2	14	.143	-	-	-	4	4	1.000	-	-	7	1	7	0	-	-	-	8	0.7

Raiken, Sherwin (Shy) • Guard • 6-2 • 185 • College: Villanova • Born Oct. 29, 1928 in Philadelphia, PA • Died Jan. 16, 2009

Signed on Feb. 6, 1953. Waived on Oct. 9, 1953.

Regular Season

Season	G	GS	Min	FG	FGA	Pct.	3P	3PA	Pct.	FT	FTA	Pct.	Off	Def	Tot	Ast	PF	Dq	Stl	TO	Blk	Pts	Avg
1952-53	6	-	63	3	21	.143	-	-	-	3	8	.375	-	-	8	6	10	0	-	-	-	9	1.5

Playoffs

Season	G	GS	Min	FG	FGA	Pct.	3P	3PA	Pct.	FT	FTA	Pct.	Off	Def	Tot	Ast	PF	Dq	Stl	TO	Blk	Pts	Avg
1952-53	4	-	19	4	5	.800	-	-	-	0	1	1.000	-	-	1	2	3	0	-	-	-	8	2.0

Ramsey, Calvin (Cal) • Forward • 6-4 • 200 • College: New York University • Born Jul. 13, 1937 in Selma, AL

Claimed off waivers from St. Louis on Dec. 1, 1959. Waived on Dec. 15, 1959. Sold to Syracuse on Sep. 21, 1960. Also played for St. Louis (1959-60) and Syracuse (1960-61).

Regular Season

Season	G	GS	Min	FG	FGA	Pct.	3P	3PA	Pct.	FT	FTA	Pct.	Off	Def	Tot	Ast	PF	Dq	Stl	TO	Blk	Pts	Avg
1959-60	7	-	160	32	77	.416	-	-	-	16	29	.552	-	-	52	7	21	1	-	-	-	80	11.4

Randle, Chasson • Guard • 6-2 • 218.5 • College: Stanford • Born Feb. 5, 1993 in Rock Island, IL

Signed as free agent on Aug. 4, 2016. Waived on Oct. 21, 2016. Signed on Feb. 27, 2017. Also played for Philadelphia (2016-17).

Regular Season

Season	G	GS	Min	FG	FGA	Pct.	3P	3PA	Pct.	FT	FTA	Pct.	Off	Def	Tot	Ast	PF	Dq	Stl	TO	Blk	Pts	Avg
2016-17	18	0	225	28	72	.389	10	32	.313	29	31	.935	6	21	27	28	28	0	6	16	1	95	5.3

Randolph, Anthony • Forward • 6-11 • 225 • College: Louisiana State • Born Jul. 15, 1989 in Wörzbach, Germany

Traded from Golden State, with Kelenna Azubuike and Ronny Turiaf, for David Lee on Jul. 9, 2010. Exercised fourth-year option on Oct. 24, 2010. Traded to Minnesota as part of three-team deal on Feb. 22, 2011; sent with Eddy Curry and cash considerations to Minnesota for Corey Brewer; Denver also sent Carmelo Anthony, Renaldo Balkman, Chauncey Billups, Anthony Carter and Shelden Williams to New York for Wilson Chandler, Danilo Gallinari, Raymond Felton, Timofey Mozgov, a future first-round draft selection, two future second-round selections, cash and future draft considerations; Minnesota also sent Kosta Koufos to Denver in exchange for a future second round draft pick. Also played for Golden State (2008-2009 – 2009-10), Minnesota (2010-11 – 2011-12) and Denver (2012-13 – 2013-14).

Regular Season

Season	G	GS	Min	FG	FGA	Pct.	3P	3PA	Pct.	FT	FTA	Pct.	Off	Def	Tot	Ast	PF	Dq	Stl	TO	Blk	Pts	Avg
2010-11	17	0	127	14	45	.311	1	4	.250	6	12	.500	11	29	40	7	15	0	4	10	8	35	2.1

Randolph, Zach (Z-Bo) • Forward • 6-9 • 260 • College: Michigan State • Born Jul. 16, 1981 in Marion, IN

Traded from Portland, with Dan Dickau and Fred Jones, for Channing Frye and Steve Francis on Jun. 28, 2007. Traded to L.A. Clippers, with Mardy Collins in exchange for Cuttino Mobley and Tim Thomas on Nov. 21, 2008. Also played for Portland (2001-02 - 2006-07), L.A. Clippers (2008-09) and Memphis (2009-10 – 2016-17).

Regular Season

Season	G	GS	Min	FG	FGA	Pct.	3P	3PA	Pct.	FT	FTA	Pct.	Off	Def	Tot	Ast	PF	Dq	Stl	TO	Blk	Pts	Avg
2007-08	69	68	2244	486	1058	.459	22	80	.275	223	289	.772	184	526	710	140	194	1	59	186	16	1217	17.6
2008-09	11	11	388	82	189	.434	7	24	.292	55	67	.821	40	97	137	15	28	0	13	23	3	226	20.5
Totals	80	79	2632	568	1247	.455	29	104	.279	278	356	.781	224	623	847	155	222	1	72	209	19	1443	18.0

Rautins, Andy • Guard • 6-4 • 190 • College: Syracuse • Born Nov. 2, 1986 in Syracuse, NY

Selected in second round (38th pick overall) of 2010 NBA Draft. Signed to a contract on Aug. 12, 2010. Traded to Dallas on Dec. 10, 2011 as part of three-team deal; New York signed-and-traded Tyson Chandler from Dallas; Ronny Turiaf, cash considerations and a 2013 second-round draft choice traded to Washington; Dallas traded 2012 second-round draft choice to Washington and the draft rights to Ahmad Nivins and Giorgos Printezis to New York; Washington traded conditional future second-round draft choice to Dallas.

Regular Season

Season	G	GS	Min	FG	FGA	Pct.	3P	3PA	Pct.	FT	FTA	Pct.	Off	Def	Tot	Ast	PF	Dq	Stl	TO	Blk	Pts	Avg
2010-11	5	0	24	3	7	.429	1	4	.250	1	2	.500	0	1	1	3	0	0	1	7	0	8	1.6

Playoffs

Season	G	GS	Min	FG	FGA	Pct.	3P	3PA	Pct.	FT	FTA	Pct.	Off	Def	Tot	Ast	PF	Dq	Stl	TO	Blk	Pts	Avg
2010-11																							

Did Not Play

History

Playoffs

Fourth Estate

World's Most Famous Arena

Reed, Willis (The Captain) • Center/Forward • 6-10 • 240 • College: Grambling State • Born Jun. 25, 1942 in Hico, LA

Selected in second round (eighth pick overall) of 1964 NBA Draft. Signed on Jun. 30, 1964. Retired following 1973-74 season. Elected to Naismith Memorial Basketball Hall of Fame in 1982.

Regular Season

Season	G	GS	Min	FG	FGA	Pct.	3P	3PA	Pct.	FT	FTA	Pct.	Off	Def	Tot	Ast	PF	Dq	Stl	TO	Blk	Pts	Avg
1964-65	80	80	3042	629	1457	.432	-	-	-	302	407	.742	-	-	1175	133	339	14	-	-	-	1560	19.5
1965-66	76	71	2537	438	1009	.434	-	-	-	302	399	.757	-	-	883	91	323	13	-	-	-	1178	15.5
1966-67	78	76	2824	635	1298	.489	-	-	-	358	487	.735	-	-	1136	126	293	9	-	-	-	1628	20.9
1967-68	81	81	2879	659	1346	.490	-	-	-	367	509	.721	-	-	1073	159	343	12	-	-	-	1685	20.8
1968-69	82	82	3108	704	1351	.521	-	-	-	325	435	.747	-	-	1191	190	314	7	-	-	-	1753	21.1
1969-70	81	81	3089	702	1385	.507	-	-	-	351	464	.756	-	-	1126	161	287	2	-	-	-	1735	21.7
1970-71	73	72	2855	614	1330	.462	-	-	-	299	381	.785	-	-	1003	148	228	1	-	-	-	1527	20.9
1971-72	11	9	363	60	137	.438	-	-	-	27	39	.692	-	-	96	22	30	0	-	-	-	147	13.4
1972-73	69	44	1876	334	705	.474	-	-	-	92	124	.742	-	-	590	126	205	0	-	-	-	760	11.0
1973-74	19	17	500	84	184	.457	-	-	-	42	53	.792	47	94	141	30	49	0	12	-	21	210	11.1
Totals	650	613	23073	4859	10202	.476	-	-	-	2465	3298	.747	47	94	8414	1186	2411	58	12	-	2112	183	18.7

Playoffs

Season	G	GS	Min	FG	FGA	Pct.	3P	3PA	Pct.	FT	FTA	Pct.	Off	Def	Tot	Ast	PF	Dq	Stl	TO	Blk	Pts	Avg
1966-67	4	4	148	43	80	.538	-	-	-	24	25	.960	-	-	55	7	19	1	-	-	-	110	27.5
1967-68	6	6	210	53	98	.541	-	-	-	22	30	.733	-	-	62	11	24	1	-	-	-	128	21.3
1968-69	10	10	429	101	198	.510	-	-	-	55	70	.786	-	-	141	19	40	1	-	-	-	257	25.7
1969-70	18	18	732	178	378	.471	-	-	-	70	95	.737	-	-	248	51	60	0	-	-	-	426	23.7
1970-71	12	12	504	81	196	.413	-	-	-	26	39	.667	-	-	144	27	41	0	-	-	-	188	15.7
1971-72																							
1972-73	17	17	486	97	208	.466	-	-	-	18	21	.857	-	-	129	30	65	1	-	-	-	212	12.5
1973-74	11	11	132	17	45	.378	-	-	-	3	5	.600	4	18	22	4	26	0	2	-	0	37	3.4
Totals	78	78	2641	570	1203	.474	-	-	-	218	285	.765	4	18	801	149	275	4	2	-	0	1358	17.4

NBA All-Star

Season	Min	FG	FGA	Pct.	3P	3PA	Pct.	FT	FTA	Pct.
--------	-----	----	-----	------	----	-----	------	----	-----	------



From the lens of George Kalinsky

History

Playoffs

Fourth Estate

World's Most Famous Arena

Richardson, Micheal Ray (Sugar) • Guard • 6-5 • 195 • College: Montana • Born Apr. 11, 1955 in Lubbock, TX

Selected in first round (fourth pick overall) of 1978 NBA Draft. Signed to contract on Sep. 5, 1978. Traded to Golden State, with 1984 fifth-round draft choice, for Bernard King on Oct. 22, 1982. Also played for Golden State (1982-83) and New Jersey (1982-83 – 1985-86). Known as Michael Ray. **Known as Michael Ray Richardson**

Regular Season																							
Season	G	GS	Min	FG	FGA	Pct.	3P	3PA	Pct.	FT	FTA	Pct.	Off	Def	Tot	Ast	PF	Dq	Stl	TO	Blk	Pts	Avg
1978-79	72	5	1218	200	483	.414	-	-	-	69	128	.539	78	155	233	213	188	2	100	141	18	469	6.5
1979-80	82	82	3060	502	1063	.472	27	110	.245	223	338	.660	151	388	539	832	260	3	265	359	35	1254	15.3
1980-81	79	79	3175	523	1116	.469	23	102	.225	224	338	.663	173	372	545	627	258	2	232	302	35	1293	16.4
1981-82	82	79	3044	619	1343	.461	19	101	.188	212	303	.700	177	388	565	572	317	3	213	291	41	1469	17.9
Totals	315	245	10497	1844	4005	.460	69	313	.220	728	1107	.658	579	1303	1882	2244	1023	10	810	1093	129	4485	14.2

Playoffs																							
Season	G	GS	Min	FG	FGA	Pct.	3P	3PA	Pct.	FT	FTA	Pct.	Off	Def	Tot	Ast	PF	Dq	Stl	TO	Blk	Pts	Avg
1980-81	2	2	86	8	33	.242	0	4	.000	7	12	.583	6	13	19	11	8	0	7	8	0	23	11.5

NBA All-Star																				
Season	Min	FG	FGA	Pct.	3P	3PA	Pct.	FT	FTA	Pct.	Off	Def	Tot	Ast	PF	Dq	Stl	TO	Blk	Pts
1980	13	3	7	.429	0	0	0	0	0	0	1	0	1	2	2	0	1	2	0	6
1981	24	5	7	.714	0	1	.000	1	2	.500	2	3	5	3	3	0	4	2	0	11
1982	20	5	10	.500	0	0	0	0	0	0	2	2	4	1	0	2	1	0	10	
Totals	57	13	24	.542	0	1	.000	1	2	.500	3	5	8	9	6	0	7	5	0	27

Richardson, Quentin • Guard/Forward • 6-6 • 235 • College: DePaul • Born Apr. 13, 1980 in Chicago, IL

Traded from Phoenix, with draft rights to Nate Robinson, for Kurt Thomas and draft right to Dijon Thompson on Jun. 28, 2005. Traded to Memphis, with cash considerations, for Darko Milicic on Jun. 25, 2009. Signed as free agent on Apr. 16, 2013. Became free agent following 2012-13 season. Also played for L.A. Clippers (2000-01 – 2003-04), Phoenix (2004-05), Miami (2009-10) and Orlando (2010-11 – 2011-12).

Regular Season																							
Season	G	GS	Min	FG	FGA	Pct.	3P	3PA	Pct.	FT	FTA	Pct.	Off	Def	Tot	Ast	PF	Dq	Stl	TO	Blk	Pts	Avg
2005-06	55	43	1442	163	459	.355	64	188	.340	61	91	.670	65	165	230	88	134	0	39	56	6	451	8.2
2006-07	49	47	1621	228	545	.418	97	258	.376	83	120	.692	65	287	352	108	133	2	36	40	7	636	13.0
2007-08	65	65	1841	199	555	.359	69	214	.322	60	88	.682	56	259	315	116	153	2	44	69	15	527	8.1
2008-09	72	51	1894	262	667	.393	120	329	.365	89	117	.761	71	248	319	117	132	1	47	74	7	733	10.2
2012-13	1	0	29	1	11	.091	1	4	.250	2	2	1.000	5	10	1	1	0	0	2	0	5	5.0	
Totals	241	206	6798	852	2226	.383	350	989	.354	293	416	.704	257	959	1216	429	552	5	166	271	35	2347	9.7

Playoffs																							
Season	G	GS	Min	FG	FGA	Pct.	3P	3PA	Pct.	FT	FTA	Pct.	Off	Def	Tot	Ast	PF	Dq	Stl	TO	Blk	Pts	Avg
2012-13	5	0	14	2	6	.333	2	5	.400	0	0	---	1	2	3	0	2	0	0	0	0	6	1.2

Riker, Thomas (Tom) • Center/Forward • 6-10 • 225 • College: South Carolina • Born Feb. 28, 1950 in Rockville Centre, NY

Selected in first round (eighth pick overall) of 1972 NBA Draft. Waived on Oct. 8, 1973. Waived on Jan. 31, 1973. Signed on Nov. 27, 1973. Waived on Sep. 6, 1974. Signed on Oct. 3, 1974. Waived on Oct. 22, 1975.

Regular Season																							
Season	G	GS	Min	FG	FGA	Pct.	3P	3PA	Pct.	FT	FTA	Pct.	Off	Def	Tot	Ast	PF	Dq	Stl	TO	Blk	Pts	Avg
1972-73	14	0	65	10	24	.417	-	-	-	15	24	.625	-	-	16	2	15	0	-	-	-	35	2.5
1973-74	17	0	57	13	29	.448	-	-	-	12	17	.706	9	6	15	3	6	0	0	-	0	38	2.2
1974-75	51	1	483	53	147	.361	-	-	-	46	82	.561	40	67	107	19	64	0	15	-	5	152	3.0
Totals	82	1	605	76	200	.380	-	-	-	73	123	.593	49	73	138	24	85	0	15	-	5	225	2.7

Playoffs																							
Season	G	GS	Min	FG	FGA	Pct.	3P	3PA	Pct.	FT	FTA	Pct.	Off	Def	Tot	Ast	PF	Dq	Stl	TO	Blk	Pts	Avg
1974-75	1	0	8	1	2	.500	-	-	-	0	0	---	1	1	2	1	1	0	0	-	0	2	2.0

Riordan, Michael (Mike/Bags) • Guard • 6-4 • 200 • College: Providence • Born Jul. 9, 1945 in New York, NY

Selected in 12th round (128th pick overall) of 1967 NBA Draft. Traded to Baltimore, with Dave Stallworth and cash, for Earl Monroe on Nov. 10, 1971. Also played for Baltimore/Capital/Washington (1971-72 – 1976-77).

Regular Season																							
Season	G	GS	Min	FG	FGA	Pct.	3P	3PA	Pct.	FT	FTA	Pct.	Off	Def	Tot	Ast	PF	Dq	Stl	TO	Blk	Pts	Avg
1968-69	54	1	397	49	144	.340	-	-	-	28	42	.667	-	-	57	46	93	1	-	-	-	126	2.3
1969-70	81	5	1677	255	549	.464	-	-	-	114	165	.691	-	-	194	201	192	1	-	-	-	624	7.7
1970-71	82	2	1320	162	388	.418	-	-	-	67	108	.620	-	-	169	121	151	0	-	-	-	391	4.8
1971-72	4	0	33	4	11	.364	-	-	-	0	1	.000	-	-	1	2	2	0	-	-	-	8	2.0
Totals	221	8	3427	470	1092	.430	-	-	-	209	316	.661	-	-	421	370	438	2	-	-	-	1149	5.2

Playoffs																							
Season	G	GS	Min	FG	FGA	Pct.	3P	3PA	Pct.	FT	FTA	Pct.	Off	Def	Tot	Ast	PF	Dq	Stl	TO	Blk	Pts	Avg
1968-69	10	0	108	20	39	.513	-	-	-	12	16	.750	-	-	12	3	27	0	-	-	-	52	5.2
1969-70	19	0	296	53	109	.486	-	-	-	25	35	.714	-	-	46	27	33	0	-	-	-	131	6.9
1970-71	12	0	168	20	52	.385	-	-	-	6	8	.750	-	-	30	9	26	0	-	-	-	46	3.8
Totals	41	0	572	93	200	.465	-	-	-	43	59	.729	-	-	93	39	86	0	-	-	-	229	5.6

All-Time Roster

Richardson, Micheal Ray – Riordan, Michael

Front Office

Players

Season in Review

NBA

Ritter, Goebel (Tex) • Guard • 6-2 • 185 • College: Eastern Kentucky • Born Feb. 26, 1924 in Richmond, KY • Died Oct. 15, 2004

Selected in 1948 BAA Draft.

Regular Season

Season	G	GS	Min	FG	FGA	Pct.	3P	3PA	Pct.	FT	FTA	Pct.	Off	Def	Tot	Ast	PF	Dq	Stl	TO	Blk	Pts	Avg
1948-49	55	-	-	123	353	.348	-	-	-	91	146	.623	-	-	-	57	71	-	-	-	-	337	6.1
1949-50	62	-	-	100	297	.337	-	-	-	125	176	.710	-	-	-	51	101	-	-	-	-	325	5.2
1950-51	34	-	-	39	103	.379	-	-	-	49	71	.690	-	-	-	65	37	52	1	-	-	127	3.7
Totals	151	-	-	262	753	.348	-	-	-	265	393	.674	-	-	65	145	224	1	-	-	-	789	5.2

Playoffs

Season	G	GS	Min	FG	FGA	Pct.	3P	3PA	Pct.	FT	FTA	Pct.	Off	Def	Tot	Ast	PF	Dq	Stl	TO	Blk	Pts	Avg
1948-49	5	-	-	10	33	.303	-	-	-	11	20	.550	-	-	-	2	15	0	-	-	-	31	6.2
1949-50	5	-	-	10	33	.303	-	-	-	25	28	.893	-	-	-	8	22	1	-	-	-	45	9.0
1950-51	3	-	-	1	5	.200	-	-	-	1	1	1.000	-	-	-	2	0	5	0	-	-	3	1.0
Totals	13	-	-	21	71	.296	-	-	-	37	49	.755	-	-	2	10	42	1	-	-	-	79	6.1

Rivers, Glenn (Doc) • Guard • 6-4 • 210 • College: Marquette • Born Oct. 13, 1961 in Chicago, IL

Traded from L.A. Clippers, with Charles Smith and Bo Kimble, on Sep. 22, 1992 in three-team deal; L.A. Clippers received Mark Jackson and 1995 second-round draft choice from New York and Stanley Roberts from Orlando; Orlando received 1993 first-round draft choice from New York and worst of L.A. Clippers two first round draft choices in either 1993 or 1994. Waived on Dec. 15, 1994. Also played for Atlanta (1983-84 – 1990-91), L.A. Clippers (1991-92) and San Antonio (1994-95 – 1995-96).

Regular Season

Season	G	GS	Min	FG	FGA	Pct.	3P	3PA	Pct.	FT	FTA	Pct.	Off	Def	Tot	Ast	PF	Dq	Stl	TO	Blk	Pts	Avg
1992-93	77	45	1886	216	494	.437	39	123	.317	133	162	.821	26	166	192	405	215	2	123	114	9	604	7.8
1993-94	19	19	499	55	127	.433	19	52	.365	14	22	.636	4	35	39	100	44	0	25	29	5	143	7.5
1994-95	3	0	47	4	13	.308	3	5	.600	8	11	.727	2	7	9	8	1	4	4	0	19	6.3	
Totals	99	64	2432	275	634	.434	61	180	.339	155	195	.795	32	208	240	513	267	3	152	147	14	766	7.7

Playoffs

Season	G	GS	Min	FG	FGA	Pct.	3P	3PA	Pct.	FT	FTA	Pct.	Off	Def	Tot	Ast	PF	Dq	Stl	TO	Blk	Pts	Avg
1992-93	15	15	458	48	106	.453	11	31	.355	46	60	.767	6	33	39	86	44	0	29	30	1	153	10.2
1993-94	Not on Playoff Roster																						
Totals	15	15	458	48	106	.453	11	31	.355	46	60	.767	6	33	39	86	44	0	29	30	1	153	10.2

Roberson, Anthony (Peep) • Guard • 6-2 • 195 • College: Florida • Born Feb. 14, 1983 in Saginaw, MI

Signed as free agent on Jul. 24, 2008. Traded to Chicago, with Jerome James and Tim Thomas, in exchange for Larry Hughes on Feb. 19, 2009. Also played for Memphis (2005-06), Golden State (2006-07) and Chicago (2008-09).

Regular Season

Season	G	GS	Min	FG	FGA	Pct.	3P	3PA	Pct.	FT	FTA	Pct.	Off	Def	Tot	Ast	PF	Dq	Stl	TO	Blk	Pts	Avg
2008-09	23	0	253	39	103	.379	24	71	.338	5	5	1.000	4	11	15	19	18	0	10	7	1	107	4.7

Robinson, Larry • Forward/Guard • 6-5 • 180 • College: Centenary • Born Jan. 11, 1968 in Bossier City, LA

Signed as free agent on Oct. 1, 2001. Became free agent following 2001-02 season. Also played for Washington (1990-91, 1992-93), Golden State (1990-91), Boston (1991-92), Houston (1993-93), Vancouver (1997-98), Atlanta (2000-01) and Cleveland (2000-01).

Regular Season

Season	G	GS	Min	FG	FGA	Pct.	3P	3PA	Pct.	FT	FTA	Pct.	Off	Def	Tot	Ast	PF	Dq	Stl	TO	Blk	Pts	Avg
2001-02	2	0	10	1	4	.250	1	2	.500	0	0	—	0	2	2	0	0	0	0	0	0	3	1.5

Robinson, Leonard (Truck) • Forward • 6-7 • 225 • College: Tennessee State • Born Oct. 4, 1951 in Jacksonville, FL

Traded from Phoenix for Maurice Lucas on Jul. 7, 1982. Became free agent following 1984-85 season. Also played for Washington (1974-75 – 1976-77), Atlanta (1976-77), New Orleans (1977-78 – 1978-79) and Phoenix (1978-79 – 1981-82).

Regular Season

Season	G	GS	Min	FG	FGA	Pct.	3P	3PA	Pct.	FT	FTA	Pct.	Off	Def	Tot	Ast	PF	Dq	Stl	TO	Blk	Pts	Avg
1982-83	81	76	2426	326	706	.462	0	0	—	118	201	.587	199	458	657	145	241	4	57	190	24	770	9.5
1983-84	65	63	2135	284	581	.489	0	0	—	133	206	.646	171	374	545	94	217	6	43	160	27	701	10.8
1984-85	2	1	35	2	5	.400	0	0	—	0	2	0.000	6	3	9	3	3	0	2	5	3	4	2.0
Totals	148	140	4596	612	1292	.474	0	0	—	251	409	.614	376	835	1211	242	461	10	102	355	54	1475	10.0

Playoffs

Season	G	GS	Min	FG	FGA	Pct.	3P	3PA	Pct.	FT	FTA	Pct.	Off	Def	Tot	Ast	PF	Dq	Stl	TO	Blk	Pts	Avg
1982-83	6	6	205	39	73	.534	0	0	—	16	28	.571	21	45	66	13	25	1	10	14	2	94	15.7
1983-84	12	12	362	38	74	.514	0	0	—	9	15	.600	31	66	97	7	41	2	7	27	9	85	7.1
Totals	18	18	567	77	147	.524	0	0	—	25	43	.581	52	111	163	20	66	3	17	41	11	179	9.9

History

Playoffs

Fourth Estate

World's Most Famous Arena

Robinson, Nate (Krypto-Nate) • Guard • 5-9 • 180 • College: Washington • Born May 31, 1984 in Seattle, WA

Draft rights traded from Phoenix, with Quentin Richardson, for Kurt Thomas and draft rights to Dijon Thompson on Jun. 28, 2005. Signed to contract on Jul. 2, 2005. Traded to Boston, with Marcus Landry, for Eddie House, J.R. Giddens, Bill Walker and future conditional second-round draft choice on Feb. 18, 2010. Also played for Boston (2009-10 – 2010-11), Oklahoma City (2010-11), Golden State (2011-12), Chicago (2012-13), Denver (2013-14 – 2014-15), L.A. Clippers (2014-15) and New Orleans (2015-16).

Regular Season

Season	G	GS	Min	FG	FGA	Pct.	3P	3PA	Pct.	FT	FTA	Pct.	Off	Def	Tot	Ast	PF	Dq	Stl	TO	Blk	Pts	Avg
2005-06	72	26	1544	230	565	.407	58	146	.397	152	202	.752	56	111	167	147	201	5	59	114	1	670	9.3
2006-07	64	5	1356	227	523	.434	83	213	.390	108	139	.777	55	97	152	90	160	2	50	72	6	645	10.1
2007-08	72	17	1883	331	782	.423	97	292	.332	154	196	.786	51	171	222	212	186	2	60	103	1	913	12.7
2008-09	74	11	2209	449	1028	.437	125	385	.325	249	296	.841	98	192	290	301	206	0	95	139	6	1272	17.2
2009-10	30	2	733	152	336	.452	51	136	.375	42	54	.778	23	49	72	112	66	1	27	53	5	397	13.2
Totals	312	61	7725	1389	3234	.429	414	1172	.353	705	887	.795	283	620	903	862	819	10	291	481	19	3897	12.5

Rodriguez, Sergio • Guard • 6-3 • 176 • College: None • Born Jun. 12, 1986 in Tenerife, Spain

Traded from Sacramento as part of a three-team deal on Feb. 18, 2010. Houston sent Tracy McGrady to New York, and Carl Landry and Jeffrey Dorsey to Sacramento. New York sent Larry Hughes to Sacramento and Jordan Hill, Jared Jeffries, and a protected 2012 first round draft choice to Houston. Houston also received the right to exchange 2011 first-round draft choices with New York. Sacramento sent Sergio Rodriguez to New York and Kevin Martin and Hilton Armstrong to Houston. Became free agent following 2009-10 season. Also played for Portland (2006-07 – 2008-09), Sacramento (2009-10) and Philadelphia (2016-17).

Regular Season

Season	G	GS	Min	FG	FGA	Pct.	3P	3PA	Pct.	FT	FTA	Pct.	Off	Def	Tot	Ast	PF	Dq	Stl	TO	Blk	Pts	Avg
2009-10	27	8	531	79	161	.491	17	49	.347	25	31	.806	9	30	39	91	38	0	21	55	2	200	7.4

Rollins, Philip (Phil) • Guard • 6-2 • 190 • College: Louisville • Born Jan. 19, 1934 in Wickliffe, KY

Purchased from St. Louis for cash on Dec. 17, 1960. Also played for Philadelphia (1958-59), Cincinnati (1958-59 – 1960-61) and St. Louis (1960-61).

Regular Season

Season	G	GS	Min	FG	FGA	Pct.	3P	3PA	Pct.	FT	FTA	Pct.	Off	Def	Tot	Ast	PF	Dq	Stl	TO	Blk	Pts	Avg
1960-61	40	-	659	90	241	.373	-	-	-	53	77	.688	-	-	85	101	94	1	-	-	-	233	5.8

Rose, Derrick • Guard • 6-3 • 190 • College: Memphis • Born Oct. 4, 1988 in Chicago, IL

Traded from Chicago, with Justin Holiday and 2017 second-round draft choice, for Jose Calderon, Jerian Grant and Robin Lopez on Jun. 22, 2016. Also played for Chicago (2008-09 – 2015-16).

Regular Season

Season	G	GS	Min	FG	FGA	Pct.	3P	3PA	Pct.	FT	FTA	Pct.	Off
--------	---	----	-----	----	-----	------	----	-----	------	----	-----	------	-----

Front Office

Players

Season in Review

NBA

Rudd, John • Forward • 6-7 • 230 • College: McNeese State • Born Aug. 7, 1955 in DeRidder, LA

Selected in second round (32nd pick overall) of 1978 NBA Draft. Became free agent following 1978-79 season.

Regular Season

Season	G	GS	Min	FG	FGA	Pct.	3P	3PA	Pct.	FT	FTA	Pct.	Off	Def	Tot	Ast	PF	Dq	Stl	TO	Blk	Pts	Avg
1978-79	58	3	723	59	133	.444	-	-	-	66	93	.710	69	98	167	35	95	1	17	59	8	184	3.2

Rudometkin, John (Rudo The Hart-Nosed Trojan) • Forward • 6-6 • 205 • College: Southern California • Born Jun. 6, 1940 in Santa Maria, CA • Died Aug. 4,

Selected in second round (ninth pick overall) of 1962 NBA Draft. Signed on May 23, 1962. Waived on Oct. 31, 1964. Also played for San Francisco (1964-65).

Regular Season

Season	G	GS	Min	FG	FGA	Pct.	3P	3PA	Pct.	FT	FTA	Pct.	Off	Def	Tot	Ast	PF	Dq	Stl	TO	Blk	Pts	Avg
1962-63	56	-	572	108	307	.352	-	-	-	73	95	.768	-	-	149	30	58	0	-	-	-	289	5.2
1963-64	52	-	696	154	326	.472	-	-	-	87	116	.750	-	-	164	26	86	0	-	-	-	395	7.6
1964-65	1	0	22	3	8	.375	-	-	-	0	0	---	-	-	7	0	5	0	-	-	-	6	6.0
Totals	109	0	1290	265	641	.413	-	-	-	160	211	.758	-	-	320	56	149	0	-	-	-	690	6.3

Russell, Cazzie (Snazzy) • Forward • 6-5 • 220 • College: Michigan • Born Jun. 7, 1944 in Chicago, IL

Selected in first round (first overall pick) of 1966 NBA Draft. Signed on Sep. 12, 1966. Traded to San Francisco for Jerry Lucas on May 7, 1971. Also played for Golden State (1971-72 – 1973-74), L.A. Lakers (1974-75 – 1976-77) and Chicago (1977-78).

Regular Season

Season	G	GS	Min	FG	FGA	Pct.	3P	3PA	Pct.	FT	FTA	Pct.	Off	Def	Tot	Ast	PF	Dq	Stl	TO	Blk	Pts	Avg
1966-67	77	25	1696	344	789	.436	-	-	-	179	228	.785	-	-	251	187	174	1	-	-	-	867	11.3
1967-68	82	45	2296	551	1192	.462	-	-	-	282	349	.808	-	-	374	195	223	2	-	-	-	1384	16.9
1968-69	50	46	1645	362	804	.450	-	-	-	191	240	.796	-	-	209	115	140	1	-	-	-	915	18.3
1969-70	78	18	1563	385	773	.498	-	-	-	124	160	.775	-	-	236	135	137	0	-	-	-	894	11.5
1970-71	57	15	1056	216	504	.429	-	-	-	92	119	.773	-	-	192	77	74	0	-	-	-	524	9.2
Totals	344	149	8256	1858	4062	.457	-	-	-	868	1096	.792	-	-	1262	709	748	4	-	-	-	4584	13.3

Playoffs

Season	G	GS	Min	FG	FGA	Pct.	3P	3PA	Pct.	FT	FTA	Pct.	Off	Def	Tot	Ast	PF	Dq	Stl	TO	Blk	Pts	Avg
1966-67	4	0	89	26	66	.394	-	-	-	10	13	.769	-	-	19	11	16	1	-	-	-	62	15.5
1967-68	6	4	209	55	98	.561	-	-	-	20	24	.833	-	-	23	10	16	0	-	-	-	130	21.7
1968-69	5	0	36	5	21	.238	-	-	-	2	2	1.000	-	-	5	1	4	0	-	-	-	12	2.4
1969-70	19	0	306	80	165	.485	-	-	-	18	19	.947	-	-	47	16	31	0	-	-	-	178	9.4
1970-71	11	0	120	25	64	.391	-	-	-	12	12	1.000	-	-	22	8	14	0	-	-	-	62	5.6
Totals	45	4	760	191	414	.461	-	-	-	62	70	.886	-	-	116	46	81	1	-	-	-	444	9.9

Russell, Michael Campanella (Campy) • Forward • 6-8 • 215 • College: Michigan • Born Jan. 12, 1952 in Jackson, TN

Traded from Cleveland in three-team deal on Sep. 25, 1980; New York sent Joe C. Meriweather and 1981 first-round draft choice to Kansas City; Kansas City sent Bill Robinson to Cleveland. Traded to Cleveland for 1985 conditional second-round draft choice on Sep. 29, 1984. Also played for Cleveland (1974-75 – 1979-80, 1984-85).

Regular Season

Season	G	GS	Min	FG	FGA	Pct.	3P	3PA	Pct.	FT	FTA	Pct.	Off	Def	Tot	Ast	PF	Dq	Stl	TO	Blk	Pts	Avg
1980-81	79	79	2865	508	1095	.464	8	26	.308	268	343	.781	109	244	353	257	248	2	99	212	8	1292	16.4
1981-82	77	63	2358	410	858	.478	25	57	.439	228	294	.776	86	150	236	284	221	1	77	195	12	1073	13.9
1982-83	Did Not Play - Injured																						
1983-84	Did Not Play - Injured																						
Totals	156	142	5223	918	1953	.470	33	83	.398	496	637	.779	195	394	589	541	469	3	176	407	20	2365	15.2

Playoffs

Season	G	GS	Min	FG	FGA	Pct.	3P	3PA	Pct.	FT	FTA	Pct.	Off	Def	Tot	Ast	PF	Dq	Stl	TO	Blk	Pts	Avg
1980-81	2	2	89	15	34	.441	0	2	.000	16	17	.941	1	8	9	9	9	0	4	8	1	46	23.0

Samb, Cheikh • Center • 7-1 • 245 • College: none • Born Oct. 22, 1984 in Dakar, Senegal

Signed to first of two 10-day contracts on Mar. 2, 2009. Became free agent following 2008-09 season. Also played for Detroit (2007-08), Denver (2008-09) and L.A. Clippers (2008-09).

Regular Season

Season	G	GS	Min	FG	FGA	Pct.	3P	3PA	Pct.	FT	FTA	Pct.	Off	Def	Tot	Ast	PF	Dq	Stl	TO	Blk	Pts	Avg
2008-09	2	0	8	0	3	.000	0	0	---	0	2	.000	1	1	2	0	0	0	0	0	0	0	0.0

Santini, Robert (Bob) • Forward • 6-5 • 191 • College: Iona • Born Feb. 17, 1932 in The Bronx, NY

Selected in fifth round of 1953 NBA Draft. Waived on Nov. 19, 1955.

Regular Season

Season	G	GS	Min	FG	FGA	Pct.	3P	3PA	Pct.	FT	FTA	Pct.	Off	Def	Tot	Ast	PF	Dq	Stl	TO	Blk	Pts	Avg
1955-56	4	-	23	5	10	.500	-	-	-	1	2	.500	-	-	3	1	4	0	-	-	-	11	2.8

History

Playoffs

Fourth Estate

World's Most Famous Arena

Scales, DeWayne (Hot Man) • Forward • 6-9 • 208 • College: Louisiana State • Born Dec. 28, 1958 in Dallas, TX

Selected in second round (36th pick overall) of 1980 NBA Draft. Signed to contract on Sep. 1, 1980. Waived on Nov. 10, 1981. Signed as free agent on Jul. 27, 1982. Waived on Oct. 21, 1982. Also played for Washington (1983-84).

Regular Season

Season	G	GS	Min	FG	FGA	Pct.	3P	3PA	Pct.	FT	FTA	Pct.	Off	Def	Tot	Ast	PF	Dq	Stl	TO	Blk	Pts	Avg
1980-81	44	7	484	94	225	.418	1	6	.167	26	39	.667	47	85	132	10	54	0	12	30	4	215	4.9
1981-82	3	0	24	1	5	.200	0	0	---	1	2	.500	2	3	5	0	3	0	1	2	1	3	1.0
Totals	47	7	508	95	230	.413	1	6	.167	27	41	.659	49	88	137	10	57	0	13	32	5	218	4.6

Schaus, Frederick (Fred) • Forward • 6-5 • 210 • College: West Virginia • Born Jun. 30, 1925 in Newark, OH • Died Feb. 10, 2010

Purchased from Fort Wayne on Dec. 29, 1953. Also played for Fort Wayne (1949-50 – 1953-54).

Regular Season

Season	G	GS	Min	FG	FGA	Pct.	3P	3PA	Pct.	FT	FTA	Pct.	Off	Def	Tot	Ast	PF	Dq	Stl	TO	Blk	Pts	Avg
1953-54	67	-	1515	161	415	.388	-	-	-	153	195	.785	-	-	267	109	-	-	-	-	-	475	7.1

Playoffs

Season	G	GS	Min	FG	FGA	Pct.	3P	3PA	Pct.	FT	FTA	Pct.	Off	Def	Tot	Ast	PF	Dq	Stl	TO	Blk	Pts	Avg
1953-54	4	3	119	7	25	.280	-	-	-	14	15	.933	-	-	12	8	18	2	-	-	-	28	7.0

Schectman, Benjamin (Ossie) • Guard • 6-0 • 175 • College: Long Island U. • Born May 30, 1919 in New Brunswick, NJ • Died Jul. 30, 2013

Member of Original 1946-47 Knicks. Signed on Jul. 30, 1946.

Regular Season

Season	G	GS	Min	FG	FGA	Pct.	3P	3PA	Pct.	FT	FTA	Pct.	Off	Def	Tot	Ast	PF	Dq	Stl	TO	Blk	Pts	Avg
1946-47	54	-	-	162	588	.276	-	-	-	111	179	.620	-	-	109	115	-	-	-	-	-	435	8.1

Scherer, Herbert (Herb) • Center • 6-9 • 212 • College: Long Island University • Born Dec. 21, 1928 in Maplewood, NJ • Died Jun. 28, 2012

Selected in second round of 1950 NBA Draft. Signed on Jun. 21, 1950. Also played for Tri-Cities (1950-51).

Regular Season

Season	G	GS	Min	FG	FGA	Pct.	3P	3PA	Pct.	FT	FTA	Pct.	Off	Def	Tot	Ast	PF	Dq	Stl	TO	Blk	Pts	Avg
1951-52	12	-	167	19	65	.292	-	-	-	9	14	.643	-	-	26	6	25	0	-	-	-	47	3.9

Scott, Dennis (3-D) • Guard/Forward • 6-8 • 229 • College: Georgia Tech • Born Sep. 5, 1968 in Hagerstown, MD

Signed as free agent on Jan. 24, 1999. Waived on Mar. 13, 1999. Also played for Orlando (1990-91 – 1996-97), Dallas (1997-98), Phoenix (1997-98), Minnesota (1998-99) and Vancouver (1999-2000).

Regular Season

Season	G	GS	Min	FG	FGA	Pct.	3P	3PA	Pct.	FT	FTA	Pct.	Off	Def	Tot	Ast	PF	Dq	Stl	TO
--------	---	----	-----	----	-----	------	----	-----	------	----	-----	------	-----	-----	-----	-----	----	----	-----	----

Front Office

Players

Season in Review

NBA

Selwy, Franklin (Frank/Fab) • Guard • 6-3 • 180 • College: Furman • Born Nov. 9, 1932 in Corbin, KY

Traded from St. Louis for a 1959 second-round draft choice on Oct. 22, 1958. Signed on Aug. 31, 1959. Waived on Oct. 25, 1959. Also played for Baltimore (1954-55), Milwaukee (1954-55), St. Louis (1955-56 - 1957-58), Minneapolis (1957-58, 1959-60), Syracuse (1959-60) and L.A. Lakers (1960-61 -1963-64).

Regular Season

Season	G	GS	Min	FG	FGA	Pct.	3P	3PA	Pct.	FT	FTA	Pct.	Off	Def	Tot	Ast	PF	Dq	Stl	TO	Blk	Pts	Avg
1958-59	68	-	1448	233	605	.385	-	-	-	201	262	.767	-	-	248	96	113	1	-	-	-	667	9.8

Playoffs

Season	G	GS	Min	FG	FGA	Pct.	3P	3PA	Pct.	FT	FTA	Pct.	Off	Def	Tot	Ast	PF	Dq	Stl	TO	Blk	Pts	Avg
1958-59	2	0	43	10	20	.500	-	-	-	9	11	.818	-	-	4	3	6	0	-	-	-	29	14.5

Sene, Mouhamed • Center • 6-11 • 230 • College: none • Born May 12, 1986 in Thies, Senegal

Signed as free agent on Apr. 9, 2009. Waived on Jul. 31, 2009. Also played for Seattle/Oklahoma City (2006-07 - 2008-09).

Regular Season

Season	G	GS	Min	FG	FGA	Pct.	3P	3PA	Pct.	FT	FTA	Pct.	Off	Def	Tot	Ast	PF	Dq	Stl	TO	Blk	Pts	Avg
2008-09	1	0	6	1	2	.500	0	0	---	1	1	1.000	2	3	5	0	0	0	0	1	1	3	3.0

Seraphin, Kevin • Center/Forward • 6-10 • 280 • Born Dec. 7, 1989 in Cayenne, French Guiana

Signed as a free agent on Aug. 6, 2015. Became free agent following 2015-16 season. Also played for Washington (2010-11 - 2014-15) and Indiana (2016-17).

Regular Season

Season	G	GS	Min	FG	FGA	Pct.	3P	3PA	Pct.	FT	FTA	Pct.	Off	Def	Tot	Ast	PF	Dq	Stl	TO	Blk	Pts	Avg
2015-16	48	0	526	84	205	.410	0	2	.000	19	23	.826	31	95	126	47	67	0	8	43	36	187	3.9

Shavlik, Ronald (Ron) • Forward • 6-8 • 200 • College: North Carolina State • Born Dec. 4, 1933 in Denver, CO • Died Jun. 27, 1983

Selected in first round (fourth overall) of 1956 NBA Draft. Signed on Jun. 18, 1956. Waived on Nov. 30, 1956. Signed on Sep. 17, 1957.

Regular Season

Season	G	GS	Min	FG	FGA	Pct.	3P	3PA	Pct.	FT	FTA	Pct.	Off	Def	Tot	Ast	PF	Dq	Stl	TO	Blk	Pts	Avg
1956-57	7	-	72	4	22	.182	-	-	-	2	5	.400	-	-	22	0	12	0	-	-	-	10	1.4
1957-58	1	-	2	0	1	.000	-	-	-	0	0	---	-	-	1	0	0	0	-	-	-	0	0.0

Totals	8	-	74	4	23	.174	-	-	-	2	5	.400	-	-	23	0	12	0	-	-	-	10	1.3
---------------	----------	----------	-----------	----------	-----------	-------------	----------	----------	----------	----------	----------	-------------	----------	----------	-----------	----------	-----------	----------	----------	----------	----------	-----------	------------

Shelton, Lonnie • Forward • 6-8 • 255 • College: Oregon State • Born Oct. 19, 1955 in Bakersfield, CA

Selected in second round (25th pick overall) of 1976 NBA Draft. Awarded to Seattle, with 1979 first-round draft choice and cash on Sep. 29, 1978 as compensation for signing veteran free agent Marvin Webster; received 1981 first-round draft choice and cash as part of transaction. Also played for Seattle (1978-79) and Cleveland (1983-84 - 1985-86).

Regular Season

Season	G	GS	Min	FG	FGA	Pct.	3P	3PA	Pct.	FT	FTA	Pct.	Off	Def	Tot	Ast	PF	Dq	Stl	TO	Blk	Pts	Avg
1976-77	82	57	2104	398	836	.476	-	-	-	159	225	.707	220	413	633	149	363	10	125	-	98	955	11.6
1977-78	82	45	2319	508	988	.514	-	-	-	203	276	.736	204	376	580	195	350	11	109	228	112	1219	14.9

Totals	164	102	4423	906	1824	.497	-	-	-	362	501	.723	424	789	1213	344	713	21	234	228	210	2174	13.3
---------------	------------	------------	-------------	------------	-------------	-------------	----------	----------	----------	------------	------------	-------------	------------	------------	-------------	------------	------------	-----------	------------	------------	------------	-------------	-------------

Playoffs

Season	G	GS	Min	FG	FGA	Pct.	3P	3PA	Pct.	FT	FTA	Pct.	Off	Def	Tot	Ast	PF	Dq	Stl	TO	Blk	Pts	Avg
1977-78	6	4	151	30	56	.536	-	-	-	6	8	.750	18	26	44	17	29	1	2	14	5	66	11.0

Sherod, Edmund (Ed) • Guard • 6-2 • 170 • College: Virginia Commonwealth • Born Sep. 13, 1959 in Richmond, VA

Traded from New Jersey for 1983 third-round draft choice on Sep. 30, 1982. Waived in Jun. 1983. Also played for New Jersey (1981-82).

Regular Season

Season	G	GS	Min	FG	FGA	Pct.	3P	3PA	Pct.	FT	FTA	Pct.	Off	Def	Tot	Ast	PF	Dq	Stl	TO	Blk	Pts	Avg
1982-83	64	37	1624	171	421	.406	1	13	.077	52	80	.650	43	106	149	311	112	2	96	104	14	395	6.2

Playoffs

Season	G	GS	Min	FG	FGA	Pct.	3P	3PA	Pct.	FT	FTA	Pct.	Off	Def	Tot	Ast	PF	Dq	Stl	TO	Blk	Pts	Avg
1982-83	4	0	15	1	4	.250	0	0	---	0	0	---	0	1	1	3	2	0	2	1	0	2	0.5

Short, Eugene • Forward • 6-6 • 200 • College: Jackson State • Born Aug. 7, 1953 in Macon, MS • Died Mar. 16, 2016

Selected in first round (ninth pick overall) of 1975 NBA Draft. Traded to Seattle, with cash and option for future draft choice, for Spencer Haywood on Oct. 24, 1975. Signed as free agent on Nov. 26, 1975. Also played for Seattle (1975-76).

Regular Season

Season	G	GS	Min	FG	FGA	Pct.	3P	3PA	Pct.	FT	FTA	Pct.	Off	Def	Tot	Ast	PF	Dq	Stl	TO	Blk	Pts	Avg
1975-76	27	0	185	26	80	.325	-	-	-	19	30	.633	17	24	41	8	31	0	8	-	3	71	2.6

Shrider, Richard (Dick) • Guard • 6-2 • 190 • College: Ohio • Born Feb. 7, 1923 in Glass Rock, OH • Died Jan. 21, 2014

Selected in 1948 BAA Draft. Also played for Detroit (1948-49).

Regular Season

Season	G	GS	Min	FG	FGA	Pct.	3P	3PA	Pct.	FT	FTA	Pct.	Off	Def	Tot	Ast	PF	Dq	Stl	TO	Blk	Pts	Avg
1948-49	4	-	-	0	0	---	-	-	-	1	3	.333	-	-	-	2	2	-	-	-	-	1	0.3

History

Playoffs

Fourth Estate

World's Most Famous Arena

Shue, Eugene (Gene) • Guard • 6-2 • 175 • College: Maryland • Born Dec. 18, 1931 in Baltimore, MD

Purchased from Philadelphia on Nov. 28, 1954. Re-signed on Sep. 19, 1955. Traded to Fort Wayne for Ron Sobie on Apr. 30, 1956. Traded from Detroit for Darrall Imhoff and cash on Aug. 29, 1962. Traded to Baltimore, with Paul Hogue, for Bill McGill on Oct. 30, 1963. Also played for Philadelphia (1954-55), Fort Wayne (1956-57), Detroit (1957-58 - 1961-62) and Baltimore (1963-64).

Regular Season

Season	G	GS	Min	FG	FGA	Pct.	3P	3PA	Pct.	FT	FTA	Pct.	Off	Def	Tot	Ast	PF	Dq	Stl	TO	Blk	Pts	Avg
1954-55	56	-	885	97	276	.351	-	-	-	55	73	.753	-	-	144	77	63	0	-	-	-	249	4.4
1955-56	72	-	1750	240	625	.384	-	-	-	181	237	.764	-	-	212	179	111	0	-	-	-	661	9.2
1962-63	78	-	2288	354	894	.396	-	-	-	208	302	.689	-	-	191	259	171	0	-	-	-	916	11.7

Totals	206	-	4923	691	1795	.385	-	-	-	444	612	.725	-	-	547	515	345	0	-	-	-	1825	8.9
---------------	------------	----------	-------------	------------	-------------	-------------	----------	----------	----------	------------	------------	-------------	----------	----------	------------	------------	------------	----------	----------	----------	----------	-------------	------------

Playoffs

Season	G	GS	Min	FG	FGA	Pct.	3P	3PA	Pct.	FT	FTA	Pct.	Off	Def	Tot	Ast	PF	Dq	Stl	TO	Blk	Pts	Avg
1954-55	3	0	49	8	17	.471	-	-	-	6	7	.857	-	-	12	4	5	0	-	-	-	22	7.3

Shumpert, Iman • Guard • 6-5 • 220 • College: Georgia Tech • Born Jun. 26, 1990 in Oak Park, IL

Selected in first round (17th overall pick) in 2011 NBA Draft. Signed to contract on Dec. 11, 2011. Exercised third-year option on Oct. 16, 2012. Exercised fourth-year option on Oct. 28, 2013. Traded to Cleveland, with J.R. Smith, as part of three-team deal on Jan. 5, 2015; acquired Lou Amundson, Alex Kirk and 2019 second-round draft choice from Cleveland and Lance Thomas from Oklahoma City. Dion Waiters was sent from Cleveland to Oklahoma City; Oklahoma City sent future first-round draft choice to Cleveland. Also played for Cleveland (2014-15 - 2016-17).

Regular Season

Season	G	GS	Min	FG	FGA	Pct.	3P	3PA	Pct.	FT	FTA	Pct.	Off	Def	Tot	Ast	PF	Dq	Stl	TO	Blk	Pts	Avg
2011-12	59	35	1705	214	534	.401	48	157	.306	87	109	.798	42	144	186	164	173	1	101	111	8	563	9.5
2012-13	45	45	996	109	275	.396	51	127	.402	36	47	.766	31	105	136	75	99	1	43	37	7	305	6.8
2013-14	74	58	1962	183	484	.378	76	228	.333	53	71	.746	81	227	308	129	209	1	92	79	13	495	6.7
2014-15	24	24	625	88	215	.409	23	66	.348	25	37	.676	22	59	81	78	67	2	30	42	3	224	9.3

Totals	202	162	5289	594	1508	.394	198	578	.343	201	264	.761	201	264	711	446	548	5	266	269	31	1587	7.9
---------------	------------	------------	-------------	------------	-------------	-------------	------------	------------	-------------	------------	------------	-------------	------------	------------	------------	------------	------------	----------	------------	------------	-----------	-------------	------------

Playoffs

Season	G	GS	Min	FG	FGA	Pct.	3P	3PA	Pct.	FT	FTA	Pct.	Off	Def	Tot	Ast	PF	Dq	Stl	TO	Blk	Pts	Avg
2011-12	1	1	19	0	2	.000	0	1	0.000	0	0	---	0	1	1	0	2	0	1	1	0	0	0.0
2012-13	12	12	337	41	100	.410	18	42	.429	12	14	.857	18	54	72	16	36	1	13	14	3	112	8.6

Front Office

Players

Season in Review

NBA

Smith, Bill • Forward • 6-5 • 190 • College: St. Peter's • Born Apr. 26, 1939

Selected in fifth round (42nd pick overall) of 1961 NBA Draft. Signed on Jun. 14, 1961.

Regular Season

Season	G	GS	Min	FG	FGA	Pct.	3P	3PA	Pct.	FT	FTA	Pct.	Off	Def	Tot	Ast	PF	Dq	Stl	TO	Blk	Pts	Avg
1961-62	9	-	83	8	33	.242	-	-	-	7	8	.875	-	-	16	7	6	0	-	-	-	23	2.6

Smith, Charles • Forward • 6-10 • 245 • College: Pittsburgh • Born Jul. 16, 1965 in Bridgeport, CT

Traded from L.A. Clippers, with Glenn Rivers and Bo Kimble, on Sep. 22, 1992 in three-team deal; L.A. Clippers received Mark Jackson and 1995 second-round draft choice from New York and Stanley Roberts from Orlando; Orlando received 1993 first-round draft choice from New York and worst of Clippers two first round draft choices in either 1993 or 1994. Traded to San Antonio, with Monty Williams, for J.R. Reid, Brad Lohaus and 1996 first-round draft choice on Feb. 8, 1996. Also played for L.A. Clippers (1988-89 – 1991-92) and San Antonio (1995-96 – 1996-97).

Regular Season

Season	G	GS	Min	FG	FGA	Pct.	3P	3PA	Pct.	FT	FTA	Pct.	Off	Def	Tot	Ast	PF	Dq	Stl	TO	Blk	Pts	Avg
1992-93	81	68	2172	358	764	.469	0	2	.000	287	367	.782	170	262	432	142	254	4	48	155	96	1003	12.4
1993-94	43	21	1105	176	397	.443	8	16	.500	87	121	.719	66	99	165	50	144	4	26	64	45	447	10.4
1994-95	76	58	2150	352	747	.471	7	31	.226	255	322	.792	144	180	324	120	286	6	49	147	95	966	12.7
1995-96	41	4	890	114	294	.388	2	15	.133	73	103	.709	59	101	160	29	124	2	18	61	51	303	7.4
Totals	241	151	6317	1000	2202	.454	17	64	.266	702	913	.769	439	642	1081	341	808	16	141	427	287	2719	11.3

Playoffs

Season	G	GS	Min	FG	FGA	Pct.	3P	3PA	Pct.	FT	FTA	Pct.	Off	Def	Tot	Ast	PF	Dq	Stl	TO	Blk	Pts	Avg
1992-93	15	15	388	65	138	.471	0	0	-	37	50	.740	27	33	60	20	52	1	9	29	14	167	11.1
1993-94	25	18	612	85	177	.480	0	3	.000	51	70	.729	34	61	95	25	92	0	12	32	24	221	8.8
1994-95	11	11	303	51	95	.537	0	2	.000	17	30	.567	20	22	42	13	44	1	13	24	17	119	10.8
Totals	51	44	1303	201	410	.490	0	5	.000	105	150	.700	81	116	197	58	188	2	34	85	55	507	9.9

Smith III, Earl (J.R.) • Guard • 6-6 • 220 • College: none • Born Sep. 9, 1985 in Freehold, NJ

Signed as free agent on Feb. 17, 2012. Re-signed on Jul. 11, 2012. Traded to Cleveland, with Iman Shumpert, as part of three-team deal on Jan. 5, 2015; acquired Lou Amundson, Alex Kirk and 2019 second-round draft choice from Cleveland and Lance Thomas from Oklahoma City. Dion Waiters was sent from Cleveland to Oklahoma City; Oklahoma City sent future first-round draft choice to Cleveland. Also played for New Orleans/Oklahoma City (2004-05 – 2005-06), Denver (2006-07 – 2010-11) and Cleveland (2014-15 – 2016-17).

Regular Season

Season	G	GS	Min	FG	FGA	Pct.	3P	3PA	Pct.	FT	FTA	Pct.	Off	Def	Tot	Ast	PF	Dq	Stl	TO	Blk	Pts	Avg
2011-12	35	1	967	165	405	.407	67	193	.347	39	55	.709	29	107	136	84	87	0	54	46	6	436	12.5
2012-13	80	0	2678	527	1249	.422	155	436	.356	237	311	.762	64	361	425	218	226	3	100	134	24	1446	18.1
2013-14	74	37	2421	396	955	.415	189	480	.394	90	138	.652	35	261	296	219	196	0	65	108	20	1071	14.5
2014-15	24	6	619	101	251	.402	32	90	.356	27	39	.692	4	54	58	81	44	0	18	45	4	261	10.9
Totals	213	44	6685	1189	2860	.416	443	1199	.369	393	543	.724	132	783	915	602	553	3	237	333	54	3214	15.1

Playoffs

Season	G	GS	Min	FG	FGA	Pct.	3P	3PA	Pct.	FT	FTA	Pct.	Off	Def	Tot	Ast	PF	Dq	Stl	TO	Blk	Pts	Avg
2011-12	5	0	175	24	76	.316	5	28	.179	8	8	1.000	2	11	13	11	19	0	6	11	1	61	12.2
2012-13	11	0	351	54	163	.331	18	66	.273	31	43	.721	6	46	52	15	27	0	11	20	5	157	14.3
Totals	16	0	526	78	239	.326	23	94	.245	39	51	.765	8	57	65	26	46	0	17	31	6	218	13.6

Smith, Edward (Ed) • Forward • 6-6 • 195 • College: Harvard • Born Jul. 5, 1929 in West Jefferson, OH • Died Nov. 26, 1998

Selected in 1951 NBA Draft. Signed on Sep. 9, 1953. Waived on Feb. 15, 1954. Signed on Aug. 30, 1954.

Regular Season

Season	G	GS	Min	FG	FGA	Pct.	3P	3PA	Pct.	FT	FTA	Pct.	Off	Def	Tot	Ast	PF	Dq	Stl	TO	Blk	Pts	Avg
1953-54	11	-	104	11	45	.244	-	-	-	6	10	.600	-	-	26	9	15	0	-	-	-	28	2.5

Smith, Jamahl (Chris) • Guard • 6-2 • 200 • College: Louisville • Born Oct. 13, 1987 in Millstone Township, NJ

Signed as free agent on Sep. 11, 2013. Waived on Dec. 31, 2013.

Regular Season

Season	G	GS	Min	FG	FGA	Pct.	3P	3PA	Pct.	FT	FTA	Pct.	Off	Def	Tot	Ast	PF	Dq	Stl	TO	Blk	Pts	Avg
2013-14	2	0	2	0	0	---	0	0	---	0	0	---	0	0	0	0	0	0	0	0	0	0	0.0

Smith, Jason • Center • 7-0 • 245 • College: Colorado State • Born Mar. 2, 1986 in Greeley, CO

Signed as free agent on Jul. 18, 2014. Became free agent following 2014-15 season. Also played for Philadelphia (2007-08 – 2009-10), New Orleans (2010-11 – 2013-14), Orlando (2015-16) and Washington (2016-17).

Regular Season

Season	G	GS	Min	FG	FGA	Pct.	3P	3PA	Pct.	FT	FTA	Pct.	Off	Def	Tot	Ast	PF	Dq	Stl	TO	Blk	Pts	Avg
2014-15	82	31	1785	257	592	.434	15	42	.357	127	153	.830	98	226	324	140	205	2	32	104	44	656	8.0

Smith, Randolph (Randy/Ironman) • Guard • 6-3 • 185 • College: Buffalo State • Born Dec. 12, 1948 in Bellport, NY • Died Jun. 4, 2009

Traded from Cleveland for 1981 first-round draft choice on May 20, 1981. Became free agent following 1981-82 season. Also played for Buffalo (1971-72 – 1977-78), San Diego (1978-79, 1982-83), Cleveland (1979-80 – 1980-81) and Atlanta (1982-83).

Regular Season

Season	G	GS	Min	FG	FGA	Pct.	3P	3PA	Pct.	FT	FTA	Pct.	Off	Def	Tot	Ast	PF	Dq	Stl	TO	Blk	Pts	Avg
1981-82	82	40	2033	348	748	.465	3	11	.273	122	151	.808	53	102	155	255	199	1	91	124	1	821	10.0

History

Playoffs

Fourth Estate

World's Most Famous Arena

Smith, William F. (Bill) • Forward • 6-5 • 190 • College: St. Peter's • Born Apr. 26, 1939

Selected in fifth round (42nd pick overall) of 1961 NBA Draft. Signed on Jun. 14, 1961.

Regular Season

Season	G	GS	Min	FG	FGA	Pct.	3P	3PA	Pct.	FT	FTA	Pct.	Off	Def	Tot	Ast	PF	Dq	Stl	TO	Blk	Pts	Avg
1961-62	9	-	83	8	33	.242	-	-	-	7	8	.875	-	-	16	7	6	0	-	-	-	23	2.6

Smyth, Joseph (Joe) • Guard • 6-3 • 215 • College: Niagara • Born May 22, 1929 in New York, NY • Died Jun. 10, 1999

Selected in 1953 NBA Draft. Recalled from the Washington Generals on Dec. 28, 1953. Also played for Baltimore (1953-54).

Regular Season

Season	G	GS	Min	FG	FGA	Pct.	3P	3PA	Pct.	FT	FTA	Pct.	Off	Def	Tot	Ast	PF	Dq	Stl	TO	Blk	Pts	Avg
1953-54	8	-	59	5	15	.333	-	-	-	5	9	.556	-	-	10	2	-	-	-	-	-	15	1.9

Sobieszczyk, Ronald (Ron Sobie) • Guard • 6-3 • 195 • College: DePaul • Born Sep. 21, 1934 in Chicago, IL • Died Oct. 23, 2009

Traded from Fort Wayne for Gene Shue on Apr. 30, 1956. Sold to Minneapolis on Dec. 1, 1959. Also played for Minneapolis (1959-60).

Regular Season

Season	G	GS	Min	FG	FGA	Pct.	3P	3PA	Pct.	FT	FTA	Pct.	Off	Def	Tot	Ast	PF	Dq	Stl	TO	Blk	Pts	Avg
1956-57	71	-	1378	166	442	.376	-	-	-	152	199	.764	-	-	326	129	158	0	-	-	-	484	6.8
1957-58	55	-	1399	217	539	.403	-	-	-	196	239	.820	-	-	263	125	147	3	-	-	-	630	11.5
1958-59	50	-	867	144	400	.360	-	-	-	112	133	.842	-	-	154	78	84	0	-	-	-	400	8.0
1959-60	15	-	223	36	104	.346	-	-	-	31	36	.861	-	-	44	19	28	0	-	-	-	103	6.9
Totals	191	-	3867	563	1485	.379	-	-	-	491	607	.809	-	787	789	351	417	3	-	-	-	1617	8.5

Sparrow, Guy (The Bird) • Forward • 6-6 • 218 • College: Detroit • Born Nov. 2, 1932 in Pontiac, MI

Selected in third round (21st overall) of 1955 NBA Draft. Traded to Philadelphia for Jack George on Jan. 27, 1959. Also played for Philadelphia (1959-60).

Regular Season

Season	G	GS	Min	FG	FGA	Pct.	3P	3PA	Pct.	FT	FTA	Pct.	Off	Def	Tot	Ast	PF	Dq	Stl	TO	Blk	Pts	Avg
1957-58	72	-	1661	318	838	.379	-	-	-	165													

Sprewell, Latrell (Spre) • Guard/Forward • 6-5 • 190 • College: Alabama • Born Sep. 8, 1970 in Milwaukee, WI

Traded from Golden State for Terry Cummings, Chris Mills and John Starks on Jan. 21, 1999. Traded to Minnesota as part of four-team deal on Jul. 23, 2003. New York acquired Keith Van Horn from Philadelphia; Minnesota sent Terrell Brandon to Atlanta and Marc Jackson to Philadelphia; Philadelphia sent draft rights to Randy Holcombe, a conditional first-round draft choice and a future second-round draft choice to Atlanta; Atlanta sent Glenn Robinson to Philadelphia. Also played for Golden State (1992-93 – 1997-98) and Minnesota (2003-04 - 2004-05).

Regular Season

Season	G	GS	Min	FG	FGA	Pct.	3P	3PA	Pct.	FT	FTA	Pct.	Off	Def	Tot	Ast	PF	Dq	Stl	TO	Blk	Pts	Avg
1998-99	37	4	1233	215	518	.415	21	77	.273	155	191	.812	41	115	156	91	65	0	46	79	2	606	16.4
1999-00	82	82	3276	568	1305	.435	44	127	.346	344	397	.866	49	300	349	332	184	0	109	226	22	1524	18.6
2000-01	77	77	3017	524	1219	.430	41	135	.304	275	351	.783	49	298	347	269	159	1	106	218	28	1364	17.7
2001-02	81	81	3326	573	1419	.404	145	403	.360	284	346	.821	59	239	298	313	161	0	94	223	14	1575	19.4
2002-03	74	73	2859	454	1127	.403	134	360	.372	173	218	.794	45	240	285	332	134	2	102	172	22	1215	16.4
Totals	351	317	13711	2334	5588	.418	385	1102	.349	1231	1503	.819	243	1192	1435	1337	703	3	457	918	88	6284	17.9

Playoffs

Season	G	GS	Min	FG	FGA	Pct.	3P	3PA	Pct.	FT	FTA	Pct.	Off	Def	Tot	Ast	PF	Dq	Stl	TO	Blk	Pts	Avg
1998-99	20	8	743	145	346	.419	4	25	.160	113	133	.850	24	72	96	43	40	1	19	58	6	407	20.4
1999-00	16	16	700	110	266	.414	10	30	.333	69	88	.784	12	58	70	58	28	0	18	37	5	299	18.7
2000-01	5	5	212	35	86	.407	3	14	.214	19	25	.760	3	12	15	17	17	0	5	20	1	92	18.4
Totals	41	29	1655	290	698	.415	17	69	.246	201	246	.817	39	142	181	118	85	1	42	115	12	798	19.5

NBA All-Star

Season	Min	FG	FGA	Pct.	3P	3PA	Pct.	FT	FTA	Pct.	Off	Def	Tot	Ast	PF	Dq	Stl	TO	Blk	Pts
2001	15	3	6	.500	1	3	.333	1	3	.333	1	0	1	4	1	0	0	1	0	7

Stallworth, David (Dave/The Rave) • Forward • 6-7 • 215 • College: Wichita State • Born Dec. 20, 1941 in Dallas, TX • Died Mar. 15, 2017

Selected in first round (third pick overall) of 1965 NBA Draft. Traded to Baltimore, with Mike Riordan and cash, for Earl Monroe on Nov. 10, 1971. Signed as free agent on Oct. 28, 1974. Waived on Nov. 14, 1974. Also played for Baltimore/Capital (1971-72 – 1973-74).

Regular Season

Season	G	GS	Min	FG	FGA	Pct.	3P	3PA	Pct.	FT	FTA	Pct.	Off	Def	Tot	Ast	PF	Dq	Stl	TO	Blk	Pts	Avg
1965-66	80	10	1893	373	820	.455	-	-	-	258	376	.686	-	-	492	186	237	4	-	-	-	1004	12.6
1966-67	76	8	1889	380	816	.466	-	-	-	229	320	.716	-	-	472	144	226	4	-	-	-	989	13.0
1969-70	82	3	1375	239	557	.429	-	-	-	161	225	.716	-	-	323	139	194	2	-	-	-	639	7.8
1970-71	81	2	1565	295	685	.431	-	-	-	169	230	.735	-	-	352	106	175	1	-	-	-	759	9.4
1971-72	14	0	225	33	88	.375	-	-	-	29	35	.829	-	-	35	25	31	0	-	-	-	95	6.8
1974-75	7	1	57	5	18	.278	-	-	-	0	0	-	6	14	20	2	10	0	3	-	3	10	1.4
Totals	340	24	7004	1325	2984	.444	-	-	-	846	1186	.713	6	14	1694	602	873	11	3	-	3	3496	10.3

Playoffs

Season	G	GS	Min	FG	FGA	Pct.	3P	3PA	Pct.	FT	FTA	Pct.	Off	Def	Tot	Ast	PF	Dq	Stl	TO	Blk	Pts	Avg
1969-70	19	0	275	61	133	.459	-	-	-	15	16	.938	-	-	77	20	35	0	-	-	-	137	7.2
1970-71	12	0	185	18	68	.265	-	-	-	28	39	.718	-	-	42	10	27	0	-	-	-	64	5.3
Totals	31	0	460	79	201	.393	-	-	-	43	55	.782	-	-	119	30	62	0	-	-	-	201	6.5

Starks, John (Stark) • Guard • 6-5 • 185 • College: Oklahoma State • Born Aug. 10, 1965 in Tulsa, OK

Signed as free agent on Oct. 1, 1990. Traded to Golden State, with Terry Cummings and Chris Mills, for Latrell Sprewell on Jan. 21, 1999. Also played for Golden State (1988-89, 1998-99 – 1999-2000), Chicago (1999-2000) and Utah (2000-01 - 2001-02).

Regular Season

Season	G	GS	Min	FG	FGA	Pct.	3P	3PA	Pct.	FT	FTA	Pct.	Off	Def	Tot	Ast	PF	Dq	Stl	TO	Blk	Pts	Avg
1990-91	61	10	1173	180	410	.439	27	93	.290	79	105	.752	30	101	131	204	137	1	59	74	17	466	7.6
1991-92	82	0	2118	405	902	.449	94	270	.348	235	302	.778	45	146	191	276	231	4	103	150	18	1139	13.9
1992-93	80	51	2477	513	1199	.428	108	336	.321	263	331	.795	54	150	204	404	234	3	91	173	12	1397	17.5
1993-94	59	54	2057	410	977	.420	113	337	.335	187	248	.754	37	148	185	348	191	4	95	184	6	1120	19.0
1994-95	80	78	2725	419	1062	.395	217	611	.355	168	228	.737	34	185	219	411	257	3	92	160	4	1223	15.3
1995-96	81	71	2491	375	846	.443	143	396	.361	131	174	.753	31	206	237	315	226	2	103	156	11	1024	12.6
1996-97	77	1	2042	369	856	.431	150	407	.369	173	225	.769	36	169	205	217	196	2	90	158	11	1061	13.8
1997-98	82	10	2188	372	947	.393	130	398	.327	185	235	.787	48	182	230	219	205	2	78	143	5	1059	12.9
Totals	602	275	17271	3043	7199	.423	982	2848	.345	1421	1848	.769	315	1287	1602	2394	1677	21	711	1198	84	8489	14.1

Playoffs

Season	G	GS	Min	FG	FGA	Pct.	3P	3PA	Pct.	FT	FTA	Pct.	Off	Def	Tot	Ast	PF	Dq	Stl	TO	Blk	Pts	Avg
1990-91	3	0	28	2	5	.400	0	0	.000	2	2	1.000	1	2	3	6	4	0	0	6	0	6	2.0
1991-92	12	0	295	46	123	.374	11	46	.239	42	52	.808	7	23	30	38	45	1	17	22	0	145	12.1
1992-93	15	15	575	88	200	.440	28	75	.373	43	60	.717	4	48	52	96	57	0	15	55	3	247	16.5
1993-94	25	18	840	110	289	.381	47	132	.356	97	126	.770	9	49	58	114	86	1	35	57	2	364	14.6
1994-95	11	11	380	58	129	.450	30	73	.411	26	42	.619	2	23	25	57	40	0	13	26	1	172	15.6
1995-96	8	8	314	39	87	.448	21	45	.467	29	39	.744	3	26	29	33	26	0	13	25	1	128	16.0
1996-97	9	1	253	44	99	.444	13	41	.317	25	31	.806	7	24	31	25	25	1	10	20	0	126	14.0
1997-98	10	2	314	59	125	.472	25	59	.424	21	24	.875	4	36	40	23	35	1	16	11	1	164	16.4
Totals	93	55	2999	446	1057	.422	175	471	.372	285	376	.758	37	231	268	392	318	4	119	222	8	1352	14.5

NBA All-Star

Season	Min	FG	FGA	Pct.	3P	3PA	Pct.	FT	FTA	Pct.	Off	Def	Tot	Ast	PF	Dq	Stl	TO	Blk	Pts
1994	20	4	9	.444	1	3	.333	0	0	-	1	2	3	3	1	0	1	2	0	9



Nathaniel S. Butler, NBAE/Getty Images

Front Office

Players

Season in Review

NBA

Stith, Samuel (Sam) • Guard • 6-2 • 185 • College: St. Bonaventure • Born Jul. 22, 1937 in Emporia, VA • Died Jun. 13, 2010

Purchased from Cincinnati on May 16, 1961. Waived on Nov. 28, 1961. Re-signed on Feb. 7, 1962.

Regular Season

Season	G	GS	Min	FG	FGA	Pct.	3P	3PA	Pct.	FT	FTA	Pct.	Off	Def	Tot	Ast	PF	Dq	Stl	TO	Blk	Pts	Avg
1961-62	32	-	440	59	162	.364	-	-	-	23	38	.605	-	-	51	60	55	0	-	-	-	141	4.4

Stith, Thomas (Tom) • Forward • 6-5 • 210 • College: St. Bonaventure • Born Jan. 21, 1939 in Emporia, VA

Selected in first round (second pick overall) of 1961 NBA Draft. Signed on Apr. 5, 1961.

Regular Season

Season	G	GS	Min	FG	FGA	Pct.	3P	3PA	Pct.	FT	FTA	Pct.	Off	Def	Tot	Ast	PF	Dq	Stl	TO	Blk	Pts	Avg
1962-63	25	-	209	37	110	.336	-	-	-	3	10	.300	-	-	39	18	23	0	-	-	-	77	3.1

Stoudemire, Amar'e Forward/Center • 6-10 • 245 • College: none • Born Nov. 16, 1982 in Lake Wales, FL

Traded from Phoenix via sign-and-trade for a protected future second-round draft pick on Jul. 9, 2010. Waived on Feb. 16, 2015. Re-signed and announced retirement on Jul. 26, 2016. Also played for Phoenix (2002-03 – 2009-10), Dallas (2014-15) and Miami (2015-16).

Regular Season

Season	G	GS	Min	FG	FGA	Pct.	3P	3PA	Pct.	FT	FTA	Pct.	Off	Def	Tot	Ast	PF	Dq	Stl	TO	Blk	Pts	Avg
2010-11	78	78	2870	744	1482	.502	10	23	.435	473	597	.792	198	438	636	202	274	2	71	250	150	1971	25.3
2011-12	47	47	1543	316	654	.483	5	21	.238	186	243	.765	106	261	367	52	138	1	38	112	45	823	17.5
2012-13	29	0	682	154	267	.577	0	0	---	105	130	.808	60	85	145	13	89	0	10	50	21	413	14.2
2013-14	65	21	1466	311	558	.557	0	0	---	150	203	.739	112	208	320	34	159	1	23	91	37	772	11.9
2014-15	36	14	865	169	311	.543	0	3	.000	94	127	.740	83	162	245	37	111	3	20	63	34	432	12.0
Totals	255	160	7426	1694	3272	.518	15	47	.319	1008	1300	.775	559	1154	1713	338	771	7	162	566	287	4411	17.3

Playoffs

Season	G	GS	Min	FG	FGA	Pct.	3P	3PA	Pct.	FT	FTA	Pct.	Off	Def	Tot	Ast	PF	Dq	Stl	TO	Blk	Pts	Avg
2010-11	4	4	134	21	55	.382	0	0	---	16	24	.667	11	20	31	7	10	0	1	12	3	58	14.5
2011-12	4	4	139	20	36	.556	0	0	---	21	28	.750	8	18	26	3	16	1	5	12	1	61	15.3
2012-13	4	0	33	5	13	.385	1	1	1.000	4	4	1.000	4	4	1.000	4	5	0	0	3	0	15	3.8
Totals	12	8	305	46	104	.442	1	1	1.000	41	56	.732	23	43	66	10	35	1	6	27	4	134	11.2

NBA All-Star

Season	Min	FG	FGA	Pct.	3P	3PA	Pct.	FT	FTA	Pct.	Off	Def	Tot	Ast	PF	Dq	Stl	TO	Blk	Pts
2011	28	11	20	.550	1	2	.500	6	6	1.000	3	3	6	2	0	0	0	1	1	29

Strickland, Erick (Strick) • Guard • 6-3 • 210 • College: Nebraska • Born Nov. 25, 1973 in Opelika, AL

Traded from Dallas, with draft rights to Pete Miceal, for John Wallace and draft rights to Donnell Harvey, on Jun. 28, 2000. Traded to Vancouver, with 2001 first-round draft choice and 2001 second-round draft choice, for Othella Harrington on Jan. 30, 2001. Also played for Dallas (1996-97 – 1999-2000), Vancouver (2000-01), Boston (2001-02), Indiana (2002-03) and Milwaukee (2003-04 - 2004-05).

Regular Season

Season	G	GS	Min	FG	FGA	Pct.	3P	3PA	Pct.	FT	FTA	Pct.	Off	Def	Tot	Ast	PF	Dq	Stl	TO	Blk	Pts	Avg
2000-01	28	0	421	40	131	.305	16	47	.340	24	28	.857	9	43	52	29	46	0	22	21	1	120	4.3

Strickland, Rod (Hot Rod) • Guard • 6-3 • 185 • College: DePaul • Born Jul. 11, 1966 in The Bronx, NY

Selected in first round (19th pick overall) of 1988 NBA Draft. Signed to contract Sep. 30, 1988. Traded to San Antonio for Maurice Cheeks on Feb. 21, 1990. Also played for San Antonio (1989-90 – 1991-92), Portland (1992-93 – 1995-96, 2000-01), Washington (1996-97 – 1999-00), Miami (2001-02), Minnesota (2002-03), Orlando (2003-04), Toronto (2003-04) and Houston (2004-05).

Regular Season

Season	G	GS	Min	FG	FGA	Pct.	3P	3PA	Pct.	FT	FTA	Pct.	Off	Def	Tot	Ast	PF	Dq	Stl	TO	Blk	Pts	Avg
1988-89	81	10	1358	265	567	.467	19	59	.322	172	231	.745	51	109	160	319	142	2	98	148	3	721	8.9
1989-90	51	0	1019	170	386	.440	6	21	.286	83	130	.638	43	83	126	219	71	0	70	85	8	429	8.4
Totals	132	10	2377	435	953	.456	25	80	.313	255	361	.706	94	192	286	538	213	2	168	233	11	1150	8.7

Playoffs

Season	G	GS	Min	FG	FGA	Pct.	3P	3PA	Pct.	FT	FTA	Pct.	Off	Def	Tot	Ast	PF	Dq	Stl	TO	Blk	Pts	Avg
1988-89	9	0	111	22	49	.449	1	1	1.000	9	17	.529	6	7	13	25	21	0	4	13	1	54	6.0

Stutz, Stanley (Stan) • Guard • 5-10 • 170 • College: Rhode Island • Born Apr. 14, 1920 in Worcester, MA • Died Oct. 28, 1975

Member of Original 1946-47 Knicks. Signed on Jul. 25, 1946. Sold to Boston on Oct. 13, 1948. Also played for Baltimore (1948-49). **Born Stanley Modzelewski.**

Regular Season

Season	G	GS	Min	FG	FGA	Pct.	3P	3PA	Pct.	FT	FTA	Pct.	Off	Def	Tot	Ast	PF	Dq	Stl	TO	Blk	Pts	Avg
1946-47	60	-	-	172	641	.268	-	-	-	133	170	.782	-	-	-	49	127	-	-	-	-	477	8.0
1947-48	47	-	-	109	501	.218	-	-	-	113	135	.837	-	-	-	57	121	-	-	-	-	331	7.0
Totals	107	-	-	281	1142	.246	-	-	-	246	305	.807	-	-	-	106	248	-	-	-	-	808	7.6

Playoffs

Season	G	GS	Min	FG	FGA	Pct.	3P	3PA	Pct.	FT	FTA	Pct.	Off	Def	Tot	Ast	PF	Dq	Stl	TO	Blk	Pts	Avg
1946-47	5	-	-	28	101	.277	-	-	-	28	32	.875	-	-	-	7	13	0	-	-	-	84	16.8
1947-48	3	-	-	3	11	.273	-	-	-	9	11	.818	-	-	-	1	9	0	-	-	-	15	5.0
Totals	8	-	-	31	112	.277	-	-	-	37	43	.860	-	-	-	8	22	0	-	-	-	99	12.4

History

Playoffs

Fourth Estate

World's Most Famous Arena

Sundov, Bruno Center • 7-2 • 260 • College: none • Born Feb. 10, 1980 in Split, Croatia

Signed to 10-day contract on Jan. 21, 2004. Signed as free agent on Sep. 8, 2004. Became free agent following 2004-05 season. Also played for Dallas (1998-99 – 1999-2000), Indiana (2000-01 – 2001-02), Boston (2002-03) and Cleveland (2003-04).

Regular Season

Season	G	GS	Min	FG	FGA	Pct.	3P	3PA	Pct.	FT	FTA	Pct.	Off	Def	Tot	Ast	PF	Dq	Stl	TO	Blk	Pts	Avg
2003-04	1	0	4	1	1	1.000	0	0	---	0	0	---	0	0	0	1	2	0	0	0	0	2	2.0
2004-05	21	0	73	11	37	.297	1	3	.333	2	2	1.000	6	7	13	2	16	0	2	6	2	25	1.2
Totals	22	0	77	12	38	.316	1	3	.333	2	2	1.000	6	7	13	3	18	0	2	6	2	27	1.2

Surhoff, Richard (Dick) • Guard • 6-4 • 210 • College: Long Island University • Born Nov. 16, 1929 in Weehawken, NJ • Died May 1, 1987

Selected in 1952 NBA Draft. Signed on Aug. 10, 1953. Waived on Oct. 28, 1953. Also played for Milwaukee (1953-54).

Regular Season

Season	G	GS	Min	FG	FGA	Pct.	3P	3PA	Pct.	FT	FTA	Pct.	Off	Def	Tot	Ast	PF	Dq	Stl	TO	Blk	Pts	Avg
1952-53	26	-	187	13	61	.213	-	-	-	19	30	.633	-	-	29	9	36	1	-	-	-	45	1.7

Playoffs

Season	G	GS	Min	FG	FGA	Pct.	3P	3PA	Pct.	FT	FTA	Pct.	Off	Def	Tot	Ast	PF	Dq	Stl	TO	Blk	Pts	Avg
1952-53	4	-	13	2	4	.500	-	-	-	0	0	---	-	-	2	2	2	0	-	-	-	4	1.0

Sweetney, Michael • Forward • 6-8 • 275 • College: Georgetown • Born Oct. 25, 1982 in Washington, D.C.

Selected after junior year in the first round (ninth overall) of 2003 NBA Draft. Signed to contract on Jul. 7, 2003. Team picked-up option for 2006-07 season on Jun. 30, 2005. Traded to Chicago, with Tim Thomas, Jermaine Jackson, a 2006 first-round draft choice, second-round draft choices in 2007 and 2009, and the opportunity to exchange 2007 first-round draft choices on Oct. 4, 2005, for Eddy Curry and Antonio Davis on Oct. 4, 2005. Also played for Chicago (2005-06 - 2006-07).

Regular Season

Thomas, Kurt (KT/Tank) • Forward/Center • 6-9 • 245 • College: Texas Christian • Born Oct. 4, 1972 in Dallas, TX

Signed as free agent on Jan. 22, 1999. Re-signed on Aug. 1, 2000. Re-signed on Mar. 9, 2004. Traded to Phoenix, with the draft rights to Dijon Thompson, for Quentin Richardson and the draft rights to Nate Robinson on Jun. 28, 2005. Traded from Portland, with Raymond Felton, via sign-and-trade, for Jared Jeffries, via sign-and-trade, Dan Gadzuric, the draft rights to Kostas Papanikolaou and Giorgos Printezis and protected future second-round draft pick on Jul. 16, 2012. Waived on Apr. 12, 2013. Also played for Miami (1995-96 – 1996-97), Dallas (1997-98), Phoenix (2005-06 – 2006-07), Seattle (2007-08), San Antonio (2007-08 – 2008-09), Milwaukee (2009-10), Chicago (2010-11) and Portland (2011-12).

Regular Season

Season	G	GS	Min	FG	FGA	Pct.	3P	3PA	Pct.	FT	FTA	Pct.	Off	Def	Tot	Ast	PF	Dq	Stl	TO	Blk	Pts	Avg
1998-99	50	44	1182	170	368	.462	0	1	.000	66	108	.611	82	204	286	55	159	3	45	73	17	406	8.1
1999-00	80	21	1971	270	535	.505	1	3	.333	100	128	.781	144	361	505	82	278	6	51	105	42	641	8.0
2000-01	77	29	2125	314	614	.511	1	3	.333	171	210	.814	172	343	515	63	287	6	61	99	69	800	10.4
2001-02	82	82	2771	463	938	.494	1	6	.167	216	265	.815	214	533	747	87	341	8	71	153	79	1143	13.9
2002-03	81	81	2577	497	1028	.483	2	3	.667	138	184	.750	160	477	637	162	344	12	81	138	97	1134	14.0
2003-04	80	75	2548	392	829	.473	0	3	.000	106	127	.835	145	517	662	149	298	4	56	132	80	890	11.1
2004-05	80	80	2855	424	901	.471	2	4	.500	66	84	.786	170	661	831	160	310	6	70	99	79	916	
11.5 2012-13	17	17	392	45	83	.542	1	1	1.000	6	13	.462	24	65	89	21	52	1	10	8	16	97	2.5
Totals	569	429	16421	2575	5296	.486	8	24	.333	869	1119	.777	1111	3161	4272	779	2069	46	445	807	479	6027	10.6

Playoffs

Season	G	GS	Min	FG	FGA	Pct.	3P	3PA	Pct.	FT	FTA	Pct.	Off	Def	Tot	Ast	PF	Dq	Stl	TO	Blk	Pts	Avg
1998-99	20	12	419	45	118	.381	0	0	---	16	23	.696	38	72	110	7	76	0	15	19	12	106	5.3
1999-00	16	5	251	31	61	.508	0	0	---	7	10	.700	18	32	50	5	44	1	3	14	6	69	4.3
2000-01	5	5	186	25	47	.532	0	0	---	22	31	.710	17	39	56	9	26	1	2	9	5	72	14.4
2003-04	4	4	139	21	49	.429	0	0	---	9	12	.750	9	37	46	6	17	0	7	10	3	51	12.8
Totals	45	21	995	122	275	.444	0	0	---	54	76	.711	82	180	262	27	163	2	27	52	26	298	6.6

Thomas, Lance • Forward • 6-8 • 225 • College: Duke • Born Apr. 24, 1988 in Brooklyn, NY

Traded from Oklahoma City as part of three-team deal on Jan. 5, 2015; Cleveland sent Lou Amundson, Alex Kirk and 2019 second-round draft choice to New York; New York sent Iman Shumpert and J.R. Smith to Cleveland; Cleveland sent Dion Waiters to Oklahoma City; Oklahoma City sent future first-round draft choice to Cleveland. Re-signed on Jul. 10, 2015 and Jul. 8, 2016. Also played for New Orleans (2011-12 – 2013-14) and Oklahoma City (2014-15).

Regular Season

Season	G	GS	Min	FG	FGA	Pct.	3P	3PA	Pct.	FT	FTA	Pct.	Off	Def	Tot	Ast	PF	Dq	Stl	TO	Blk	Pts	Avg
2014-15	40	24	1040	137	316	.434	7	21	.333	49	66	.742	37	83	120	49	63	0	26	57	8	330	8.3
2015-16	59	5	1313	169	382	.442	44	109	.404	102	119	.857	34	97	131	53	109	2	22	57	7	484	8.2
2016-17	46	15	968	97	244	.398	38	85	.447	43	51	.843	32	110	142	35	85	0	21	25	5	275	6.0
Totals	145	44	3321	403	942	.428	89	215	.414	194	236	.822	103	290	393	137	257	2	69	139	20	1089	7.5

Thomas, Tim • Forward • 6-10 • 240 • College: Villanova • Born Feb. 26, 1977 in Paterson, NJ

Traded from Milwaukee as part of three-team deal on Feb. 15, 2004; Knicks acquired Nazr Mohammed from Atlanta; Atlanta acquired Joel Przybilla from Milwaukee and Michael Doleac from New York; Milwaukee acquired Keith Van Horn from New York. Traded to Chicago, with Michael Sweetney, Jermaine Jackson, a 2006 first-round draft choice, second-round draft choices in 2007 and 2009, and the opportunity to exchange 2007 first-round draft choices on Oct. 4, 2005, for Eddy Curry and Antonio Davis on Oct. 4, 2005. Traded from L.A. Clippers, with Curtino Mobley, in exchange for Mardy Collins and Zach Randolph on Nov. 21, 2009. Traded to Chicago, with Jerome James and Anthony Roberson, in exchange for Larry Hughes on Feb. 19, 2009. Also played for Philadelphia (1997-98 – 1998-99), Milwaukee (1998-99 – 2003-04), Phoenix (2005-06), L.A. Clippers (2006-07 – 2008-09), Chicago (2008-09) and Dallas (2009-10).

Regular Season

Season	G	GS	Min	FG	FGA	Pct.	3P	3PA	Pct.	FT	FTA	Pct.	Off	Def	Tot	Ast	PF	Dq	Stl	TO	Blk	Pts	Avg
2003-04	24	23	746	137	303	.452	26	64	.406	78	96	.813	26	89	115	34	69	1	24	43	5	378	15.8
2004-05	71	68	1940	315	718	.439	85	208	.409	136	173	.786	45	192	237	110	222	3	41	113	17	851	12.0
2008-09	36	1	773	119	258	.461	53	126	.421	54	67	.806	20	93	113	46	91	3	22	46	10	345	9.6
Totals	131	92	3459	571	1279	.446	164	398	.412	268	336	.798	91	374	465	190	382	7	87	202	32	1574	12.0

Playoffs

Season	G	GS	Min	FG	FGA	Pct.	3P	3PA	Pct.	FT	FTA	Pct.	Off	Def	Tot	Ast	PF	Dq	Stl	TO	Blk	Pts	Avg
2003-04	1	1	22	4	10	.400	0	1	.000	4	5	.800	1	4	5	3	5	0	0	2	0	12	12.0

Thompson, Brooks • Guard • 6-4 • 195 • College: Oklahoma State • Born Jul. 19, 1970 in Dallas, TX • Died Jun. 9, 2016

Signed to 10-day contract on Jan. 30, 1998. Re-signed for remainder of season on Feb. 9, 1998. Became free agent following 1997-98 season. Also played for Orlando (1994-95 – 1995-96), Utah (1996-97), Denver (1996-97) and Phoenix (1997-98).

Regular Season

Season	G	GS	Min	FG	FGA	Pct.	3P	3PA	Pct.	FT	FTA	Pct.	Off	Def	Tot	Ast	PF	Dq	Stl	TO	Blk	Pts	Avg
1997-98	17	0	121	13	29	.448	4	14	.286	3	5	.600	0	10	10	24	16	0	6	11	1	33	1.9

Playoffs

Season	G	GS	Min	FG	FGA	Pct.	3P	3PA	Pct.	FT	FTA	Pct.	Off	Def	Tot	Ast	PF	Dq	Stl	TO	Blk	Pts	Avg
1997-98	Not On Playoff Roster																						



Gary Dineen, NBAE/Getty Images

Front Office

Players

Season in Review

NBA

History

Playoffs

Fourth Estate

World's Most Famous Arena

Thornton, Robert (Bob) • Forward/Center • 6-10 • 225 • College: California Irvine • Born Jul. 10, 1962 in Los Angeles, CA

Selected in fourth round (87th pick overall) of 1984 NBA Draft. Signed to contract on Aug. 1, 1985. Re-signed on Aug. 1, 1986. Waived on Dec. 16, 1987. Also played for Philadelphia (1987-88 – 1990-91), Minnesota (1990-91), Utah (1991-92) and Washington (1995-96).

Regular Season

Season	G	GS	Min	FG	FGA	Pct.	3P	3PA	Pct.	FT	FTA	Pct.	Off	Def	Tot	Ast	PF	Dq	Stl	TO	Blk	Pts	Avg
1985-86	71	23	1323	125	274	.456	0	0	—	86	162	.531	113	177	290	43	209	5	30	83	7	336	4.7
1986-87	33	4	282	29	67	.433	0	1	.000	13	20	.650	18	38	56	8	48	0	4	24	3	71	2.2
1987-88	7	0	85	6	19	.316	0	0	—	5	8	.625	5	8	13	4	23	0	2	8	0	17	2.4
Totals	111	27	1690	160	360	.444	0	1	.000	104	190	.547	136	223	359	55	280	5	36	115	10	424	3.8

Tolbert, Ray • Forward • 6-9 • 225 • College: Indiana • Born Sep. 10, 1958 in Anderson, IN

Signed as free agent on Oct. 9, 1987. Waived on Dec. 9, 1987. Also played for New Jersey (1981-82), Seattle (1981-82 – 1982-83), Detroit (1982-83 – 1983-84), L.A. Lakers (1987-88) and Atlanta (1988-89).

Regular Season

Season	G	GS	Min	FG	FGA	Pct.	3P	3PA	Pct.	FT	FTA	Pct.	Off	Def	Tot	Ast	PF	Dq	Stl	TO	Blk	Pts	Avg
1987-88	11	0	177	19	41	.463	0	0	—	9	17	.529	14	21	35	5	25	0	5	10	2	47	4.3

Toney, Sedric • Guard • 6-2 • 178 • College: Dayton • Born Apr. 13, 1962 in Columbus, MS

Signed to 10-day contract on Mar. 13, 1988. Re-signed for remainder of season on Mar. 23, 1988. Selected by Charlotte in 1988 NBA Expansion Draft. Also played for Atlanta (1985-86), Phoenix (1985-86), Indiana (1988-89), Atlanta (1989-90), Sacramento (1989-90) and Cleveland (1993-94).

Regular Season

Season	G	GS	Min	FG	FGA	Pct.	3P	3PA	Pct.	FT	FTA	Pct.	Off	Def	Tot	Ast	PF	Dq	Stl	TO	Blk	Pts	Avg
1987-88	21	0	139	21	48	.438	5	14	.357	10	11	.909	3	5	8	24	20	0	9	12	1	57	2.7

Playoffs

Season	G	GS	Min	FG	FGA	Pct.	3P	3PA	Pct.	FT	FTA	Pct.	Off	Def	Tot	Ast	PF	Dq	Stl	TO	Blk	Pts	Avg
1987-88	3	0	15	3	6	.500	3	6	.500	2	2	1.000	0	0	0	2	4	0	1	2	0	11	3.7

Trybanski, Cezary • Center • 7-2 • 240 • College: none • Born Sep. 22, 1979 in Warsaw, Poland

Traded from Phoenix, with Anfernee Hardaway and Stephon Marbury, for Howard Etsley, Charlie Ward, Antonio McDyess, Maciej Lampe, draft rights to Milos Vujanic, 2004 first-round draft choice and future first-round draft choice on Jan. 5, 2004. Traded to Chicago, with Othella Harrington, Dikembe Mutombo and Frank Williams, for Jamal Crawford and Jerome Williams on Aug. 5, 2004. Also played for Memphis (2002-03) and Phoenix (2003-04).

Regular Season

Season	G	GS	Min	FG	FGA	Pct.	3P	3PA	Pct.	FT	FTA	Pct.	Off	Def	Tot	Ast	PF	Dq	Stl	TO	Blk	Pts	Avg
2003-04	3	0	5	0	2	.000	0	0	—	1	2	.500	0	0	0	0	2	0	1	0	0	1	0.3

Playoffs

Season	G	GS	Min	FG	FGA	Pct.	3P	3PA	Pct.	FT	FTA	Pct.	Off	Def	Tot	Ast	PF	Dq	Stl	TO	Blk	Pts	Avg
2003-04	Not On Playoff Roster																						

Tucker, Kelvin (Trent/Doc) • Guard • 6-5 • 200 • College: Minnesota • Born Dec. 20, 1959 in Tarboro, NC

Selected in first round (sixth pick overall) of 1982 NBA Draft. Signed to contract on Oct. 5, 1982. Re-signed on Sep. 24, 1985. Re-signed on Oct. 28, 1987. Traded, with Jerrod Mustaf and 1992 and 1994 second round draft choices, to Phoenix for Xavier McDaniel on Oct. 1, 1991. Also played for San Antonio (1991-92) and Chicago (1992-93).

Regular Season

Season	G	GS	Min	FG	FGA	Pct.	3P	3PA	Pct.	FT	FTA	Pct.	Off	Def	Tot	Ast	PF	Dq	Stl	TO	Blk	Pts	Avg
1982-83	78	59	1830	299	647	.462	14	30	.467	43	64	.672	75	141	216	195	235	1	56	70	6	655	8.4
1983-84	63	21	1228	225	450	.500	6	16	.375	25	33	.758	43	87	130	138	124	0	63	54	8	481	7.6
1984-85	77	46	1819	293	606	.483	29	72	.403	38	48	.792	74	114	188	199	195	0	75	64	15	653	8.5
1985-86	77	23	1788	349	740	.472	41	91	.451	79	100	.790	70	99	169	192	167	0	65	70	8	818	10.6
1986-87	70	15	1691	325	691	.470	68	161	.422	77	101	.762	49	86	135	166	169	1	116	78	13	795	11.4
1987-88	71	4	1248	193	455	.424	69	167	.413	51	71	.718	32	87	119	117	158	3	53	47	6	506	7.1
1988-89	81	24	1824	263	579	.454	118	296	.399	43	55	.782	55	121	176	132	163	0	88	59	6	687	8.5
1989-90	81	2	1725	253	606	.417	95	245	.388	66	86	.767	57	117	174	173	159	0	74	73	8	667	8.2
1990-91	65	13	1194	191	434	.440	64	153	.418	17	27	.630	33	72	105	111	120	0	44	46	9	463	7.1
Totals	663	207	14347	2391	5208	.459	504	1231	.409	439	585	.750	488	924	1412	1423	1490	5	634	561	79	5725	8.6

Playoffs

Season	G	GS	Min	FG	FGA	Pct.	3P	3PA	Pct.	FT	FTA	Pct.	Off	Def	Tot	Ast	PF	Dq	Stl	TO	Blk	Pts	Avg
1982-83	6	0	85	9	15	.600	1	2	.500	7	10	.700	2	7	9	5	7	0	2	2	0	26	4.3
1983-84	12	6	254	42	84	.500	1	5	.200	6	10	.600	6	12	18	27	32	0	11	12	3	91	7.6
1987-88	4	0	71	8	19	.421	6	13	.462	3	4	.750	0	2	2	4	4	0	3	1	0	25	6.3
1988-89	9	0	159	27	58	.466	15	32	.469	2	4	.500	9	10	19	14	20	0	10	6	2	71	7.9
1989-90	10	0	178	22	55	.400	10	27	.370	6	6	1.000	5	9	14	20	19	0	10	6	0	60	6.0
1990-91	3	2	86	9	25	.360	4	10	.400	2	2	1.000	3	9	12	9	7	0	1	1	0	24	8.0
Totals	44	8	813	117	256	.457	37	89	.416	26	36	.722	25	49	74	79	89	0	37	28	5	297	6.8

Turiaf, Ronny • Center • 6-10 • 240 • College: Gonzaga • Born Jan 13, 1983 in Fort De France, Martinique

Traded from Golden State, with Kelenna Azubuike and Anthony Randolph, for David Lee on Jul. 9, 2010. Traded to Washington on Dec. 11, 2011 as part of three-team deal; New York signed and traded Tyson Chandler from Dallas; traded cash considerations and a 2013 second-round draft choice to Washington and Andy Rautins traded Dallas; Dallas traded 2012 second-round draft choice to Washington and draft rights to Ahmad Nivins and Giorgos Printezis to New York; Washington traded conditional future second-round draft choice to Dallas. Also played for L.A. Lakers (2005-2006 – 2007-08), Golden State (2008-09 – 2009-10), Washington (2011-12), Miami (2011-12), L.A. Clippers (2012-13) and Minnesota (2013-14 – 2014-15).

Regular Season

Season	G	GS	Min	FG	FGA	Pct.	3P	3PA	Pct.	FT	FTA	Pct.	Off	Def	Tot	Ast	PF	Dq	Stl	TO	Blk	Pts	Avg
2010-11	64	21	1141	103	163	.632	0	0	—	61	98	.622	64	143	207	92	160	1	35	41	73	267	4.2

Playoffs

Season	G	GS	Min	FG	FGA	Pct.	3P	3PA	Pct.	FT	FTA	Pct.	Off	Def	Tot	Ast	PF	Dq	Stl	TO	Blk	Pts	Avg
2010-11	4	4	75	8	12	.667	0	0	—	7	10	.700	4	7	11	4	4	0	1	3	6	23	5.8

Turkcan, Mirsad • Forward • 6-9 • 216 • College: none • Born Jun. 7, 1976 in Novi Pazar, Yugoslavia

Draft rights traded from Philadelphia for future first round draft choice on Mar. 11, 1999. Signed as free agent on Apr. 23, 1999. Waived on Feb. 9, 2000. Also played for Milwaukee (1999-2000).

Regular Season

Season	G	GS	Min	FG	FGA	Pct.	3P	3PA	Pct.	FT	FTA	Pct.	Off	Def	Tot	Ast	PF	Dq	Stl	TO	Blk	Pts	Avg
1998-99	Did Not Play - Injured																						
1999-00	7	0	25	2	10	.200	0	2	.000	0	0	—	2	8	10	1	4	0	2	1	0	4	0.6
Totals	7	0	25	2	10	.200	0	2	.000	0	0	—	2	8	10	1	4	0	2	1	0	4	0.6

Turner, Jack • Forward • 6-4 • 170 • College: Western Kentucky • Born Jun. 29, 1930 in Bedford, IN • Died Oct. 5, 2014

Selected in first round (eighth overall) of 1954 NBA Draft. Signed on Aug. 9, 1954.

Regular Season

Season	G	GS	Min	FG	FGA	Pct.	3P	3PA	Pct.	FT	FTA	Pct.	Off	Def	Tot	Ast	PF	Dq	Stl	TO	Blk	Pts	Avg
1954-55	65	-	922	111	308	.360	-	-	-	60	76	.789	-	-	154	77	76	0	-	-	-	282	4.3

Front Office

Players

Season in Review

NBA

Van Arsdale, Dick (Van) • Forward/Guard • 6-5 • 210 • College: Indiana • Born Feb. 22, 1943 in Indianapolis, IN

Selected in third round (15th pick overall) of 1965 NBA Draft. Selected by Phoenix in 1968 NBA Expansion Draft. Also played for Phoenix (1968-69 – 1976-77).

Regular Season

Season	G	GS	Min	FG	FGA	Pct.	3P	3PA	Pct.	FT	FTA	Pct.	Off	Def	Tot	Ast	PF	Dq	Stl	TO	Blk	Pts	Avg
1965-66	79	69	2289	359	838	.428	-	-	-	251	351	.715	-	-	376	184	235	5	-	-	-	969	12.3
1966-67	79	79	2892	410	913	.449	-	-	-	371	509	.729	-	-	555	247	264	3	-	-	-	1191	15.1
1967-68	78	50	2348	316	725	.436	-	-	-	227	339	.670	-	-	424	230	225	0	-	-	-	859	11.0
Totals	236	198	7529	1085	2476	.438	-	-	-	849	1199	.708	-	-	1355	661	724	8	-	-	-	3019	12.8

Playoffs

Season	G	GS	Min	FG	FGA	Pct.	3P	3PA	Pct.	FT	FTA	Pct.	Off	Def	Tot	Ast	PF	Dq	Stl	TO	Blk	Pts	Avg
1966-67	4	4	153	15	47	.319	-	-	-	16	22	.727	-	-	25	14	16	1	-	-	-	46	11.5
1967-68	4	2	88	5	22	.227	-	-	-	3	4	.750	-	-	16	13	9	0	-	-	-	13	3.3
Totals	8	6	241	20	69	.290	-	-	-	19	26	.731	-	-	41	27	25	1	-	-	-	59	7.4

Van Breda Kolff, Willem (Bill/Butch) • Guard • 6-3 • 185 • College: NYU • Born Oct. 28, 1922 in Glen Ridge, NJ • Died Aug. 22, 2007

Signed on Feb. 6, 1947. Retired following 1949-50 season.

Regular Season

Season	G	GS	Min	FG	FGA	Pct.	3P	3PA	Pct.	FT	FTA	Pct.	Off	Def	Tot	Ast	PF	Dq	Stl	TO	Blk	Pts	Avg
1946-47	16	-	-	7	34	.206	-	-	-	11	17	.647	-	-	-	6	10	-	-	-	-	25	1.6
1947-48	44	-	-	53	192	.276	-	-	-	74	120	.617	-	-	-	29	81	-	-	-	-	180	4.1
1948-49	59	-	-	127	401	.317	-	-	-	161	240	.671	-	-	-	143	148	-	-	-	-	415	7.0
1949-50	56	-	-	55	167	.329	-	-	-	96	134	.716	-	-	-	78	111	-	-	-	-	206	3.7
Totals	175	-	-	242	794	.305	-	-	-	342	511	.669	-	-	-	256	350	-	-	-	-	826	4.7

Playoffs

Season	G	GS	Min	FG	FGA	Pct.	3P	3PA	Pct.	FT	FTA	Pct.	Off	Def	Tot	Ast	PF	Dq	Stl	TO	Blk	Pts	Avg
1946-47	5	-	-	7	32	.219	-	-	-	7	13	.538	-	-	-	4	5	-	-	-	-	21	4.2
1947-48	3	-	-	6	16	.375	-	-	-	10	14	.714	-	-	-	2	8	-	-	-	-	22	7.3
1948-49	6	-	-	15	40	.375	-	-	-	19	23	.826	-	-	-	7	14	-	-	-	-	49	8.2
1949-50	1	-	-	0	0	—	-	-	-	0	0	—	-	-	-	0	2	-	-	-	-	0	0.0
Totals	15	-	-	28	88	.318	-	-	-	36	50	.720	-	-	-	13	29	-	-	-	-	92	6.1

Van Horn, Keith • Forward • 6-10 • 245 • College: Utah • Born Oct. 23, 1975 in Fullerton, CA

Traded from Philadelphia as part of four-team deal on Jul. 23, 2003; Minnesota sent Terrell Brandon to Atlanta and Marc Jackson to Philadelphia; Philadelphia sent draft rights to Randy Holcombe, a conditional first-round draft choice and a future second-round draft choice to Atlanta; Atlanta sent Glenn Robinson to Philadelphia. Traded to Milwaukee as part of three-team deal on Feb. 15, 2004; Knicks acquired Tim Thomas from Milwaukee and Nazr Mohammed from Atlanta; Atlanta acquired Joel Przybilla from Milwaukee and Michael Doleac from New York. Also played for New Jersey (1997-98 - 2001-02) Philadelphia (2002-03), Milwaukee (2004-05) and Dallas (2004-05 - 2005-06).

Regular Season

Season	G	GS	Min	FG	FGA	Pct.	3P	3PA	Pct.	FT	FTA	Pct.	Off	Def	Tot	Ast	PF	Dq	Stl	TO	Blk	Pts	Avg
2003-04	47	47	1574	273	613	.445	60	161	.373	163	199	.819	98	245	343	83	151	4	52	119	18	769	16.4

Vandeweghe Jr., Ernest (Emie/Doc) • Guard • 6-3 • 195 • College: Colgate • Born Sep. 12, 1928 in Montreal, Canada • Died Nov. 8, 2014

Selected in third round of 1949 NBA Draft. Signed on Oct. 18, 1949. Re-signed on Sep. 23, 1951. Released on Jan. 12, 1956.

Regular Season

Season	G	GS	Min	FG	FGA	Pct.	3P	3PA	Pct.	FT	FTA	Pct.	Off	Def	Tot	Ast	PF	Dq	Stl	TO	Blk	Pts	Avg
1949-50	42	-	-	164	390	.421	-	-	-	93	140	.664	-	-	-	78	126	-	-	-	-	421	10.0
1950-51	44	-	-	135	336	.402	-	-	-	68	97	.701	-	-	-	195	121	144	6	-	-	338	7.7
1951-52	57	-	-	1507	200	.457	.438	-	-	124	160	.775	-	-	-	264	164	188	3	-	-	524	9.2
1952-53	61	-	-	1745	272	.625	.435	-	-	187	244	.766	-	-	-	342	144	242	11	-	-	731	12.0
1953-54	15	-	-	271	37	103	.359	-	-	25	31	.806	-	-	-	39	29	38	1	-	-	99	6.6
1955-56	5	-	-	77	10	31	.323	-	-	2	2	1.000	-	-	-	13	12	15	0	-	-	22	4.4
Totals	224	-	3600	818	1942	.421	-	-	-	499	674	.740	-	-	-	853	548	753	21	-	-	2135	9.5

Playoffs

Season	G	GS	Min	FG	FGA	Pct.	3P	3PA	Pct.	FT	FTA	Pct.	Off	Def	Tot	Ast	PF	Dq	Stl	TO	Blk	Pts	Avg
1949-50	4	-	-	9	26	.346	-	-	-	14	16	.875	-	-	-	3	16	0	-	-	-	32	8.0
1950-51	14	-	-	37	91	.407	-	-	-	27	37	.730	-	-	-	66	34	55	4	-	-	101	7.2
1951-52	14	-	-	414	51	118	.432	-	-	49	60	.817	-	-	-	69	27	58	1	-	-	151	10.8
1952-53	11	-	-	340	49	112	.438	-	-	46	61	.754	-	-	-	64	27	50	0	-	-	144	13.1
Totals	43	-	754	146	347	.421	-	-	-	136	174	.782	-	-	-	199	91	179	5	-	-	428	10.0

History

Playoffs

Fourth Estate

World's Most Famous Arena

VanDeWeghe III, Ernest (Kiki) • Forward • 6-8 • 220 • College: UCLA • Born Aug. 1, 1958 in Weisbaden, West GermanyTraded from Portland for 1989 first-round draft choice on Feb. 23, 1989. Waived on Jun. 24, 1992. Also played for Denver (1980-81 - 1983-84), Portland (1984-85 – 1988-89) and L.A. Clippers (1992-93). **Known as Kiki Vandeweghe.**

Regular Season

Season	G	GS	Min	FG	FGA	Pct.	3P	3PA	Pct.	FT	FTA	Pct.	Off	Def	Tot	Ast	PF	Dq	Stl	TO	Blk	Pts	Avg
1988-89	27	0	502	97	209	.464	3	10	.300	51	56	.911	15	21	36	35	38	0	12	23	7	248	9.2
1989-90	22	13	563	102	231	.442	10	19	.526	44	48	.917	15	38	53	41	28	0	15	26	3	258	11.7
1990-91	75	72	2420	458	927	.494	51	141	.362	259	288	.899	78	102	180	110	122	0	42	108	10	1226	16.3
1991-92	67	0	956	188	383	.491	26	66	.394	65	81	.802	31	57	88	57	87	0	15	27	8	467	7.0
Totals	191	85	4441	845	1750	.483	90	236	.381	419	473	.886	139	218	357	243	275	0	84	184	28	2199	11.5

Playoffs

Season	G	GS	Min	FG	FGA	Pct.	3P	3PA	Pct.	FT	FTA	Pct.	Off	Def	Tot	Ast	PF	Dq	Stl	TO	Blk	Pts	Avg
1988-89	9	0	159	25	49	.510	3	8	.375	20	21	.952	2	9	11	7	10	0	3	5	2	73	8.1
1989-90	10	10	236	31	74	.419	6	13	.462	8	10	.800	7	5	12	14	0	5	7	2	7	76	7.6
1990-91	3	3	99	13	32	.406	3	5	.600	22	25	.880	1	7	8	4	8	0	1	12	0	51	17.0
1991-92	8	0	75	13	24	.542	4	5	.800	6	7	.857	3	6	4	10	0	2	1	1	1	36	4.5
Totals	30	13	569	82	179	.458	16	31	.516	56	63	.889	13	24	37	29	42	0	11	25	5	236	7.9

Vujacic, Sasha • Guard • 6-7 • 195 • Born Mar. 8, 1984 in Maribor, Slovenia

Signed as free agent on Aug. 7, 2015. Re-signed on Jul. 14, 2016. Also played for L.A. Lakers (200



New York Knicks Archive

History

Playoffs

Fourth Estate

World's Most Famous Arena

Walker, Kenneth (Kenny/Sky) • Forward • 6-8 • 220 • College: Kentucky • Born Aug. 18, 1964 in Roberta, GA

Selected in first round (fifth pick overall) of 1986 NBA Draft. Signed to contract Oct. 3, 1986. Became free agent following 1990-91 season. Also played for Washington (1993-94 – 1994-95).

Regular Season

Season	G	GS	Min	FG	FGA	Pct.	3P	3PA	Pct.	FT	FTA	Pct.	Off	Def	Tot	Ast	PF	Dq	Stl	TO	Blk	Pts	Avg
1986-87	68	64	1719	285	581	.491	0	4	.000	140	185	.757	118	120	338	75	236	7	49	75	49	710	10.4
1987-88	82	61	2139	344	728	.473	0	1	.000	138	178	.775	192	197	389	86	290	5	63	83	59	826	10.1
1988-89	79	2	1163	174	356	.489	5	20	.250	66	85	.776	101	129	230	36	190	1	41	44	45	419	5.3
1989-90	68	21	1595	204	384	.531	2	5	.400	125	173	.723	131	212	343	49	178	1	33	60	52	535	7.9
1990-91	54	8	771	83	191	.435	0	1	.000	64	82	.780	63	94	157	13	92	0	18	30	30	230	4.3
Totals	351	156	7387	1090	2240	.487	7	31	.226	533	703	.758	605	752	1457	259	986	14	204	292	235	2720	7.7

Playoffs

Season	G	GS	Min	FG	FGA	Pct.	3P	3PA	Pct.	FT	FTA	Pct.	Off	Def	Tot	Ast	PF	Dq	Stl	TO	Blk	Pts	Avg
1987-88	4	2	80	8	24	.333	0	0	—	2	2	1.000	3	6	9	5	11	0	2	1	3	18	4.5
1988-89	9	0	90	3	13	.231	0	0	—	14	19	.737	5	11	16	2	22	0	1	4	3	20	2.2
1989-90	10	2	154	16	29	.552	0	1	.000	9	14	.643	7	18	25	6	22	0	0	1	4	41	4.1
1990-91	3	0	31	4	8	.500	0	0	—	2	2	1.000	2	5	7	2	8	0	1	3	1	10	3.3
Totals	26	4	355	31	74	.419	0	1	.000	27	37	.730	17	40	57	15	63	0	4	9	11	89	3.4

Wallace, John (J-Dub) • Forward • 6-9 • 255 • College: Syracuse • Born Feb. 9, 1974 in Rochester, NY

Selected in first round (18th pick overall) of 1996 NBA Draft. Traded to Toronto for 1998 first-round draft choice, as part of three-team deal on Oct. 10, 1997; Portland sent Chris Dudley to New York 1998 first-round draft choice; Toronto sent future second-round draft choice to Portland. Signed as free agent on Aug. 6, 1999. Traded to Dallas, with draft rights to Donnell Harvey, for Erick Strickland and draft rights to Pete Mickeal on Jun. 28, 2000. Also played for Toronto (1997-98 – 1998-99), Detroit (2000-01), Phoenix (2001-02) and Miami (2003-07).

Regular Season

Season	G	GS	Min	FG	FGA	Pct.	3P	3PA	Pct.	FT	FTA	Pct.	Off	Def	Tot	Ast	PF	Dq	Stl	TO	Blk	Pts	Avg
1996-97	68	6	787	122	236	.517	2	4	.500	79	110	.718	51	104	155	37	102	0	21	76	25	325	4.8
1999-00	60	0	798	155	332	.467	0	3	.000	82	102	.804	42	93	135	22	103	0	10	63	14	392	6.5
Totals	128	6	1585	277	568	.488	2	7	.286	161	212	.759	93	197	290	59	205	0	31	139	39	717	5.6

Playoffs

Season	G	GS	Min	FG	FGA	Pct.	3P	3PA	Pct.	FT	FTA	Pct.	Off	Def	Tot	Ast	PF	Dq	Stl	TO	Blk	Pts	Avg
1996-97	4	1	40	4	15	.267	0	1	.000	2	2	1.000	2	5	7	5	6	0	1	2	2	10	2.5
1999-00	1	0	4	0	2	.000	0	0	—	0	0	—	0	1	1	0	1	0	1	1	0	0	0.0
Totals	5	1	44	4	17	.235	0	1	.000	2	2	1.000	2	6	8	5	7	0	2	3	2	10	2.0

Wallace, Rasheed (Sheed) • Forward/Center • 6-11 • 245 • College: North Carolina • Born Sep. 17, 1974 in Philadelphia, PA

Signed as free agent on Oct. 3, 2013. Announced retirement and waived on Apr. 17, 2013. Also played for Washington (1995-96), Portland (1996-97 – 2003-04), Atlanta (2003-04), Detroit (2003-04 – 2008-09) and Boston (2009-10).

Regular Season

Season	G	GS	Min	FG	FGA	Pct.	3P	3PA	Pct.	FT	FTA	Pct.	Off	Def	Tot	Ast	PF	Dq	Stl	TO	Blk	Pts	Avg
2012-13	21	0	296	55	142	.387	22	69	.319	14	20	.700	11	72	83	6	40	1	13	10	15	146	7.0

Ward, Charlie (C-Ward) • Guard • 6-2 • 190 • College: Florida State • Born Oct. 12, 1970 in Tallahassee, FL

Selected in first round (26th pick overall) of 1994 NBA Draft. Signed to contract on Oct. 6, 1994. Re-signed on Jan. 21, 1999. Traded to Phoenix, with Howard Easley, Antonio McDyess, Maciej Lampe, draft rights to Milos Vujanic, 2004 first-round draft choice and future first-round draft choice, for Anfernee Hardaway, Stephon Marbury and Cezary Trybanski on Jan. 5, 2004. Also played for San Antonio (2003-04) and Houston (2004-05).

Regular Season

Season	G	GS	Min	FG	FGA	Pct.	3P	3PA	Pct.	FT	FTA	Pct.	Off	Def	Tot	Ast	PF	Dq	Stl	TO	Blk	Pts	Avg
1994-95	10	0	44	4	19	.211	1	10	.100	7	10	.700	1	5	6	4	7	0	2	8	0	16	1.6
1995-96	62	1	787	87	218	.399	33	99	.333	37	54	.685	29	73	102	132	98	0	54	79	6	244	3.9
1996-97	79	21	1763	133	337	.395	48	154	.312	95	125	.760	45	175	220	326	188	2	83	147	15	409	5.2
1997-98	82	82	2317	235	516	.455	81	215	.377	91	113	.805	32	242	274	466	195	3	144	175	37	642	7.8
1998-99	50	50	1556	135	334	.404	53	149	.356	55	78	.705	23	149	172	271	105	0	103	131	8	378	7.6
1999-00	72	69	1986	189	447	.423	102	264	.386	48	58	.828	22	206	228	300	176	3	95	102	16	528	7.3
2000-01	61	33	1492	155	373	.416	67	175	.383	56	70	.800	32	127	159	273	132	0	70	112	10	433	7.1
2001-02	63	0	1058	113	303	.373	53	164	.323	47	58	.810	15	112	127	203	100	0	68	75	14	326	5.2
2002-03	66	6	1465	165	414	.399	101	267	.378	41	53	.774	25	152	177	306	146	1	78	95	11	472	7.2
2003-04	35	10	827	115	260	.442	59	138	.428	16	21	.762	10	86	96	170	74	2	47	69	8	305	8.7
Totals	580	272	13295	1331	3221	.413	598	1635	.366	493	640	.770	234	1327	1561	2451	1221	11	744	993	125	3753	6.5

Playoffs

Season	G	GS	Min	FG	FGA	Pct.	3P	3PA	Pct.	FT	FTA	Pct.	Off	Def	Tot	Ast	PF	Dq	Stl	TO	Blk	Pts	Avg
1994-95																							
1995-96	7	0	92	13	27	.481	3	12	.250	3	7	.429	2	7	9	17	9	0	11	6	0	32	4.6
1996-97	9	0	182	8	27	.296	1	9	.111	3	4	.750	3	22	25	39	18	1	13	15	0	20	2.2
1997-98	10	10	261	23	55	.418	9	21	.429	11	16	.688	3	25	28	60	24	0	20	17	2	66	6.6
1998-99	20	20	494	34	93	.366	18	56	.321	6	8	.750	12	34	46	75	45	0	35	24	3	92	4.6
1999-00	16	16	439	57	113	.504	21	53	.396	15	21	.714	11	57	68	65	40	1	22	20	5	150	9.4
2000-01	5	0	86	8	27	.296	3	12	.250	6	6	1.000	2	5	7	7	8	0	2	8	0	25	5.0
Totals	67	46	1554	143	342	.418	55	163	.337	44	62	.710	33	150	183	263	144	2	103	90	10	385	5.7

All-Time Roster

Walker, Kenneth – Ward, Charlie

Front Office

Players

Season in Review

NBA

Warren, John • Guard • 6-3 • 180 • College: St. John's (NY) • Born Jan. 7, 1947 in Sparta, GA

Selected in first round (11th pick overall) of 1969 NBA Draft. Selected by Cleveland in 1970 NBA Expansion Draft. Also played for Cleveland (1970-71 – 1973-74).

Regular Season

Season	G	GS	Min	FG	FGA	Pct.	3P	3PA	Pct.	FT	FTA	Pct.	Off	Def	Tot	Ast	PF	Dq	Stl	TO	Blk	Pts	Avg
1969-70	44	0	272	44	108	.407	0	0	—	24	35	.686	-	-	40	30	53	0	-	-	-	112	2.5

Playoffs

Season	G	GS	Min	FG	FGA	Pct.	3P	3PA	Pct.	FT	FTA	Pct.	Off	Def	Tot	Ast	PF	Dq	Stl	TO	Blk	Pts	Avg
1969-70	10	0	22	2	5	.400	0	0	—	0	0	—	-	-	3	2	6	0	-	-	-	4	0.4

Wear, Travis • Forward • 6-10 • 225 • College: California, Los Angeles • Born Sep. 21, 1990 in Huntington Beach, CA

Signed as free agent on Sep. 9, 2015. Became free agent following 2014-15 season.

Regular Season

Season	G	GS	Min	FG	FGA	Pct.	3P	3PA	Pct.	FT	FTA	Pct.	Off	Def	Tot	Ast	PF	Dq	Stl	TO	Blk	Pts	Avg
2014-15	51	1	672	84	209	.402	11	30	.367	20	26	.769	31	75	106	40	55	0	15	35	11	199	3.9

Weatherspoon, Clarence (Spoon) • Forward • 6-7 • 270 • College: Southern Mississippi • Born Sep. 8, 1970 in Crawford, MS

Signed as a free agent on Jul. 20, 2001. Traded to Houston for Moochie Norris and John Amaechi on Dec. 30, 2003. Also played for Philadelphia (1992-93 - 1997-98), Golden State (1997-98), Miami (1998-99 - 1999-2000), Cleveland (2000-01) and Houston (2003-04 - 2004-05).

Regular Season

Season	G	GS	Min	FG	FGA	Pct.	3P	3PA	Pct.	FT	FTA	Pct.	Off	Def	Tot	Ast	PF	Dq	Stl	TO	Blk	Pts	Avg
2001-02	56	41	1728	189	452	.418	0	0	—	116	146	.795	149	311	460	60	132	0	37	47	48	494	8.8
2002-03	79	19	2024	186	414	.449	0	0	—	149	194	.768	214	385	599	68	174	0	69	63	36	521	6.6
2003-04	15	1	216	18	40	.450	0	0	—	18	19	.947	14	36	50	13	19	0	8	9	2	54	3.6
Totals	150	61	3968	393	906	.434	0	0	—	283	359	.788	377	732	1109	141	325	0	114	119	86	1069	7.1

Weber, Forest (Jake) • Center • 6-6 • 225 • College: Purdue • Born Mar. 18, 1918 in Rushville, IN • Died: Jan. 6, 1990

Member of Original 1946-47 Knicks. Signed on Oct. 15, 1946. Sold to Providence on Dec. 2, 1946. Also played for Providence (1946-47).

Regular Season

Season	G	GS	Min	FG	FGA	Pct.	3P	3PA	Pct.	FT	FTA	Pct.	Off	Def	Tot	Ast	PF	Dq	Stl	TO	Blk	Pts	Avg
1946-47	11	0	-	7	24	.292	-	-	-	6	8	.750	-	-	1	-	-	-	-	-	-	20	1.8

Webster, Marvin (The Human Eraser) • Center • 7-1 • 240 • College: Morgan State • Born Apr. 13, 1952 in Baltimore, MD • Died Apr. 4, 2009

Signed as veteran free agent on Aug. 28, 1978; as compensation, Seattle awarded Lonnie Shelton, 1979 first-round draft choice and cash on Sep. 29, 1978; New York received 1981 first-round draft choice and cash as part of transaction. Exercised right of first refusal, who signed offer sheet with Boston on Jun. 29, 1983. Re-signed on Sep. 1, 1983. Voluntarily retired on Dec. 16, 1985. Also played for Denver of ABA (1975-76), Denver (1976-77), Seattle (1977-78) and Milwaukee (1986-87).

Regular Season

Season	G	GS	Min	FG	FGA	Pct.	3P	3PA	Pct.	FT	FTA	Pct.	Off	Def	Tot	Ast	PF	Dq	Stl	TO	Blk	Pts	Avg
1978-79	60	55	2027	264	558	.473	-	-	-	150	262	.573	198	457	655	172	183	6	24	170	112	678	11.3
1979-80	20	1	298	38	79	.481	0	0	—	12	16	.750	28	52	80	9	39	1	3	20	11	88	4.4
1980-81	82	3	1708	159	341	.466	1	4	.250	104	163	.638	162	303	465	72	187	2	27	103	97	423	5.2
1981-82	82	32	1883	199	405	.491	0	0	—	108	170	.635	184	306	490	99	211	2	22	90	90	506	6.2
1982-83	82	0	1472	168	331	.508	0	1	.000	106	180	.589	176	267	443	49	210	3	35	102	131	442	5.4
1983-84	76	5	1290	112	239	.469	0	0	—	66	117	.564	146	220	366	53	187	2	34	85	100	290	3.8
1984-85										Did Not Play - Injured													
1985-86										Did Not Play - Injured													
Totals	402	96	8678	940	1953	.481	1	4	.250	546	908	.601	894	1605	2499	454	1017	16	145	570	541	2427	6.0

Playoffs

Season	G	GS	Min	FG	FGA	Pct.	3P	3PA	Pct.	FT	FTA	Pct.	Off	Def	Tot	Ast	PF	Dq	Stl	TO	Blk	Pts	Avg
1980-81	2	0	63	6	12	.500	0	0	—	0	4	.000	4	6	10	1	6	0	0	3	1	12	6.0
1982-83	6	0	115	7	18	.389	0	0	—	14	22	.636	13	15	28	3	18	0	0	4	7	28	4.7
1983-84	12	0	204	14	29	.483	0	0	—	9	15	.600	24	32	56	3	32	0	4	2	17	37	3.1
Totals	20	0	382	27	59	.458	0	0	—	23	41	.561	41	53	94	7	56	0	4	9	25	77	3.9

Westphal, Paul • Guard • 6-4 • 195 • College: Southern California • Born Nov. 30, 1950 in Torrance, CA

Signed as veteran free agent on Mar. 12, 1982. Waived on Jun. 20, 1983. Also played for Boston (1972-73 – 1974-75), Phoenix (1975-76 – 1979-80, 1983-84) and Seattle (1980-81).

Regular Season

Season	G	GS	Min	FG	FGA	Pct.	3P	3PA	Pct.	FT	FTA	Pct.	Off	Def	Tot	Ast	PF	Dq	Stl	TO	Blk	Pts	Avg
1981-82	18	12	451	86	194	.443	2	8	.250	36	47	.766	9	13	22	100	61	1	19	47	8	210	11.7
1982-83	80	59	1978	318	693	.459	14	48	.292	148	184	.804	19	96	115	439	180	1	87	196	16	798	10.0
Totals	98	71	2429	404	887	.455	16	56	.286	184	231	.797	28	109	137	539	241	2	106	243	24	1008	10.3

Playoffs

Season	G	GS	Min	FG	FGA	Pct.	3P	3PA	Pct.	FT	FTA	Pct.	Off	Def	Tot	Ast	PF	Dq	Stl	TO	Blk	Pts	Avg
1982-83	6	-	156	22	50	.440	3	8	.375	10	13	.769	0	8	8	34	13	0	2	9	2	57	9.5

History

Playoffs

Fourth Estate

World's Most Famous Arena

White, James • Guard/Forward • 6-7 • 215 • College: Cincinnati • Born Oct. 21, 1982 in Washington, D.C.

Signed as free agent on Jul. 11, 2012. Waived on Jun. 30, 2013. Also played for San Antonio (2006-07) and Houston (2008-09).

Regular Season

Season	G	GS	Min	FG	FGA	Pct.	3P	3PA	Pct.	FT	FTA	Pct.	Off	Def	Tot	Ast	PF	Dq	Stl	TO	Blk	Pts	Avg
2012-13	57	16	435	50	116	.431	14	41	.341	11	19	.579	5	43	48	29	44	0	13	17	4	125	2.2

Playoffs

Season	G	GS	Min	FG	FGA	Pct.	3P	3PA	Pct.	FT	FTA	Pct.	Off	Def	Tot	Ast	PF	Dq	Stl	TO	Blk	Pts	Avg
2012-13	4	0	9	2	4	.500	0	2	.000	0	0	—	1	1	2	0	1	0	0	0	0	4	1.0

White, Tony • Guard • 6-2 • 170 • College: Tennessee • Born Feb. 15, 1965 in Charlotte, NC

Claimed off waivers on Nov. 16, 1987. Waived on Dec. 11, 1987. Also played for Chicago (1987-88) and Golden State (1987-88).

Regular Season

Season	G	GS	Min	FG	FGA	Pct.	3P	3PA	Pct.	FT	FTA	Pct.	Off	Def	Tot	Ast	PF	Dq	Stl	TO	Blk	Pts	Avg
1987-88	12	0	117	17	46	.370	0	1	.000	9	13	.692	1	2	3	10	14	0	1	13	0	43	3.6

Wilcox, Chris • Forward • 6-10 • 235 • College: Maryland • Born Sep. 3, 1982 in Whiteville, NC

Traded from Oklahoma City in exchange for Malik Rose and cash considerations on Feb. 19, 2009. Became free agent following 2008-09 season. Also played for L.A. Clippers (2002-03 – 2005-06), Seattle/Oklahoma City (2005-06 – 2008-09), Detroit (2009-10 – 2010-11) and Boston (2011-12 – 2012-13).

Regular Season

Season	G	GS	Min	FG	FGA	Pct.	3P	3PA	Pct.	FT	FTA	Pct.	Off	Def	Tot	Ast	PF	Dq	Stl	TO	Blk	Pts	Avg
2008-09	25	0	330	54	102	.529	0	1	.000	27	53	.509	31	51	82	14	48	1	8	20	5	135	5.4

Wilkins, Eddie Lee (Easy) • Forward/Center • 6-10 • 220 • College: Gardner-Webb • Born May 7, 1962 in Cartersville, GA

Selected in sixth round (133rd pick overall) of 1984 NBA Draft. Signed to contract on Sep. 1, 1984. Signed 10-day contract on Feb. 22, 1987. Signed for remainder of season on Mar. 4, 1987. Signed to contract on Oct. 3, 1988. Became free agent following 1990-91 season. Also played for Philadelphia (1992-93).

Regular Season

Season	G	GS	Min	FG	FGA	Pct.	3P	3PA	Pct.	FT	FTA	Pct.	Off	Def	Tot	Ast	PF	Dq	Stl	TO	Blk	Pts	Avg
1984-85	54	16	917	116	233	.498	0	2	.000	66	122	.541	86	176	262	16	155	3	21	6			

Front Office

Players

Season in Review

NBA

Williams, Charles (Buck) • Forward • 6-8 • 225 • College: Maryland • Born Mar. 8, 1960 in Rocky Mount, NC

Signed as free agent on Jul. 26, 1996. Retired on Jan. 27, 1999. Also played for New Jersey (1981-82 – 1988-89) and Portland (1989-90 – 1995-96).

Regular Season

Season	G	GS	Min	FG	FGA	Pct.	3P	3PA	Pct.	FT	FTA	Pct.	Off	Def	Tot	Ast	PF	Dq	Stl	TO	Blk	Pts	Avg
1996-97	74	4	1496	175	326	.537	0	1	.000	115	179	.642	166	231	397	53	204	2	40	79	38	465	6.3
1997-98	41	6	738	75	149	.503	0	0	—	52	71	.732	78	105	183	21	93	1	17	38	15	202	4.9
Totals	115	10	2234	250	475	.526	0	1	.000	167	250	.668	244	336	580	74	297	3	57	117	53	667	5.8

Playoffs

Season	G	GS	Min	FG	FGA	Pct.	3P	3PA	Pct.	FT	FTA	Pct.	Off	Def	Tot	Ast	PF	Dq	Stl	TO	Blk	Pts	Avg
1996-97	10	1	193	17	35	.486	0	0	—	9	17	.529	13	27	40	6	34	0	3	4	4	43	4.3
1997-98	3	0	45	4	9	.444	0	0	—	6	8	.750	7	9	16	1	5	0	0	3	1	14	4.7
Totals	13	1	238	21	44	.477	0	0	—	15	25	.600	20	36	56	7	39	0	3	7	5	57	4.4

Williams, Derrick • Forward • 6-8 • 240 • College: Arizona • Born May 25, 1991 in La Mirada, CA

Signed as free agent on Jul. 9, 2015. Became free agent following 2015-16 season. Also played for Minnesota (2011-12 – 2013-14) and Sacramento (2013-14 – 2014-15), Miami (2016-17) and Cleveland (2016-17).

Regular Season

Season	G	GS	Min	FG	FGA	Pct.	3P	3PA	Pct.	FT	FTA	Pct.	Off	Def	Tot	Ast	PF	Dq	Stl	TO	Blk	Pts	Avg
2015-16	80	9	1435	254	565	.450	44	150	.293	194	256	.758	47	249	296	75	69	0	29	61	9	746	9.3

Williams, Frank (Nitty) • Guard • 6-3 • 210 • College: Illinois • Born Feb. 25, 1980 in Peoria, IL

Traded from Denver, with Marcus Camby, Mark Jackson and draft rights for Maybner Hilario, for Antonio McDyess and 2003 second-round draft choice on Jun. 26, 2002. Signed to contract on Jul. 8, 2002. Traded to Chicago, with Othella Harrington, Dikembe Mutomb and, Cezary Trybanski, for Jamal Crawford and Jerome Williams on Aug. 5, 2004. Also played for Chicago (2004-05)

Regular Season

Season	G	GS	Min	FG	FGA	Pct.	3P	3PA	Pct.	FT	FTA	Pct.	Off	Def	Tot	Ast	PF	Dq	Stl	TO	Blk	Pts	Avg
2002-03	21	0	167	9	33	.273	6	16	.375	4	6	.667	3	15	18	34	20	0	7	17	2	28	1.3
2003-04	56	3	714	80	208	.385	18	60	.300	41	48	.854	8	45	53	121	58	0	25	63	6	219	3.9
Totals	77	3	881	89	241	.369	24	76	.316	45	54	.833	11	60	71	155	78	0	32	80	8	247	3.2

Playoffs

Season	G	GS	Min	FG	FGA	Pct.	3P	3PA	Pct.	FT	FTA	Pct.	Off	Def	Tot	Ast	PF	Dq	Stl	TO	Blk	Pts	Avg
2003-04	4	0	74	6	22	.273	4	13	.308	3	5	.600	1	1	2	5	13	0	3	4	0	19	4.8

Williams, Herbert (Herb) • Center • 6-11 • 260 • College: Ohio State • Born Feb. 16, 1958 in Columbus, OH

Signed as free agent on Nov. 15, 1992. Traded to Toronto, with Doug Christie and cash, for Willie Anderson and Victor Alexander on Feb. 18, 1996. Waived on Feb. 23, 1996; signed by NY, Feb. 28, 1996. Traded to Philadelphia, with Ronnie Grandison, for Terry Cummings on Feb. 19, 1998. Signed as free agent on Feb. 25, 1998. Became free agent following 1997-98 season. Signed as free agent on Jan. 22, 1999. Waived on Sep. 28, 1999. Also played for Indiana (1981-82 – 1988-89), Dallas (1988-89 – 1991-92) and Toronto (1995-96).

Regular Season

Season	G	GS	Min	FG	FGA	Pct.	3P	3PA	Pct.	FT	FTA	Pct.	Off	Def	Tot	Ast	PF	Dq	Stl	TO	Blk	Pts	Avg
1992-93	55	0	571	72	175	.411	0	0	—	14	21	.667	44	102	146	19	78	0	21	22	28	158	2.9
1993-94	70	3	774	103	233	.442	0	1	.000	27	42	.643	56	126	182	28	108	1	18	39	43	233	3.3
1994-95	56	3	743	82	180	.456	0	0	—	23	37	.622	23	109	132	27	108	0	13	40	45	187	3.3
1995-96	43	2	540	59	144	.410	1	4	.250	13	20	.650	14	68	82	27	75	0	13	22	31	132	3.1
1996-97	21	2	184	18	46	.391	0	1	.000	3	4	.750	9	22	31	5	18	0	4	5	5	39	1.9
1997-98	27	0	178	18	43	.419	0	0	—	1	8	.125	6	23	29	4	34	0	6	5	9	37	1.4
1998-99	6	0	34	4	8	.500	0	0	—	2	2	1.000	3	3	6	0	2	0	2	2	10	1.7	
Totals	278	10	3024	356	829	.429	1	6	.167	83	134	.619	155	453	608	110	423	1	75	135	163	796	2.9

Playoffs

Season	G	GS	Min	FG	FGA	Pct.	3P	3PA	Pct.	FT	FTA	Pct.	Off	Def	Tot	Ast	PF	Dq	Stl	TO	Blk	Pts	Avg
1992-93	7	0	69	5	14	.357	0	0	—	4	4	1.000	5	9	14	2	13	0	1	2	4	14	2.0
1993-94	19	0	127	13	31	.419	0	0	—	2	3	.667	10	10	20	3	19	0	3	7	11	28	1.5
1994-95	8	0	55	3	13	.231	0	0	—	2	2	1.000	3	4	7	0	13	0	5	1	5	8	1.0
1995-96	5	0	33	3	5	.600	0	0	—	3	4	.750	0	0	0	0	3	0	0	1	2	9	1.8
1996-97	3	0	23	2	5	.400	0	0	—	0	0	—	0	1	1	0	4	0	0	0	0	4	1.3
1997-98	Not On Playoff Roster																						
1998-99	8	0	16	1	5	.200	0	0	—	0	0	—	0	3	3	0	3	0	0	0	0	2	0.3
Totals	50	0	323	27	73	.370	0	0	—	11	13	.846	18	27	45	5	55	0	9	11	22	65	1.3

Williams, Jerome (Junkyard Dog) • Forward • 6-9 • 206 • College: Georgetown • Born May 10, 1973 in Washington, D.C.

Traded by Chicago, with Jamal Crawford, for Othella Harrington, Dikembe Mutombo, Cezary Trybanski and Frank Williams on Aug. 5, 2004. Waived on Aug. 15, 2005. Also played for Detroit (1996-97 – 2000-01), Toronto (2000-01 – 2002-03) and Chicago (2002-03).

Regular Season

Season	G	GS	Min	FG	FGA	Pct.	3P	3PA	Pct.	FT	FTA	Pct.	Off	Def	Tot	Ast	PF	Dq	Stl	TO	Blk	Pts	Avg
2004-05	79	4	1211	122	243	.502	0	5	.000	115	172	.669	115	168	283	41	155	0	55	65	10	359	4.5

History

Playoffs

Fourth Estate

World's Most Famous Arena

Williams, Milton (Milt) • Guard • 6-2 • 185 • College: Lincoln • Born Nov. 22, 1945 in Seattle, WA

Selected in 17th round (202nd pick overall) of 1968 NBA Draft. Waived to Atlanta on Oct. 13, 1971. Signed on Jun. 8, 1972. Waived on Sep. 19, 1972. Waived on Oct. 8, 1973. Also played for Atlanta (1971-72), Seattle (1973-74) and St. Louis of ABA (1974-75).

Regular Season

Season	G	GS	Min	FG	FGA	Pct.	3P	3PA	Pct.	FT	FTA	Pct.	Off	Def	Tot	Ast	PF	Dq	Stl	TO	Blk	Pts	Avg
1970-71	5	0	13	1	1	1.000	-	-	-	2	3	.667	-	-	0	2	3	0	-	-	-	4	0.8

Williams, Monty • Forward • 6-8 • 225 • College: Notre Dame • Born Oct. 8, 1971 in Fredericksburg, VA

Selected in first round (24th pick overall) of 1994 NBA Draft. Traded to San Antonio, with Charles Smith, for J.R. Reid, Brad Lohaus and 1996 first-round draft choice on Feb. 8, 1996. Also played for San Antonio (1995-96 – 1997-98), Denver (1998-99), Orlando (1999-2000 – 2001-02) and Philadelphia (2002-03).

Regular Season

Season	G	GS	Min	FG	FGA	Pct.	3P	3PA	Pct.	FT	FTA	Pct.	Off	Def	Tot	Ast	PF	Dq	Stl	TO	Blk	Pts	Avg
1994-95	41	23	503	60	133	.451	0	8	.000	17	38	.447	42	56	98	49	87	0	20	41	4	137	3.3
1995-96	14	0	62	7	22	.318	0	0	—	5	8	.625	9	8	17	4	9	0	2	5	0	19	1.4
Totals	55	23	565	67	155	.432	0	8	.000	22	46	.478	51	64	115	53	96	0	22	46	4	156	2.8

Playoffs

Season	G	GS	Min	FG	FGA	Pct.	3P	3PA	Pct.	FT	FTA	Pct.	Off	Def	Tot	Ast	PF	Dq	Stl	TO	Blk	Pts	Avg
1994-95	1	0	4	2	2	1.000	0	0	—	0	0	—	0	0	0	0	1	0	0	0	0	4	4.0

Williams, Shawne • Forward • 6-9 • 235 • College: Memphis • Born Feb. 16, 1986 in Memphis, TN.

Signed as a free agent on Sep. 23, 2010. Became free agent following 2010-11 season. Also played for Indiana (2006-07 – 2007-08), Dallas (2008-09), New Jersey (2011-12), L.A. Lakers (2013-14), Miami (2014-15) and Detroit (2014-15).

Regular Season

Season	G	GS	Min	FG	FGA	Pct.	3P	3PA	Pct.	FT	FTA	Pct.	Off	Def	Tot	Ast	PF	Dq	Stl	TO	Blk	Pts	Avg
2010-11	64	11	1323	164	385	.426																	

Williams, Thomas Ray (Ray) • Guard • 6-3 • 195 • College: Minnesota • Born Oct. 14, 1954 in Mount Vernon, NY • Died Mar. 22, 2013

Selected in first round (10th pick overall) of 1977 NBA Draft. Signed to contract on Jul. 13, 1977. Became free agent following 1980-81 season; agreed not to exercise right of first refusal in exchange for Maurice Lucas. Traded from Kansas City for Billy Knight and cash on Sep. 17, 1983. Became free agent following 1983-84 season. Agreed not to exercise right of first refusal in exchange for 1985 second-round draft choice from Boston on Feb. 21, 1985. Also played for New Jersey (1981-82, 1985-86 – 1986-87), Kansas City (1982-83), Boston (1984-85), Atlanta (1985-86) and San Antonio (1985-86).

Regular Season

Season	G	GS	Min	FG	FGA	Pct.	3P	3PA	Pct.	FT	FTA	Pct.	Off	Def	Tot	Ast	PF	Dq	Stl	TO	Blk	Pts	Avg
1977-78	81	10	1550	305	689	.443	-	-	-	146	207	.705	85	124	209	363	211	4	108	242	15	756	9.3
1978-79	81	53	2370	575	1257	.457	-	-	-	251	313	.802	104	187	291	504	274	4	128	285	19	1401	17.3
1979-80	82	82	2582	687	1384	.496	7	37	.189	333	423	.787	149	263	412	512	295	5	167	256	24	1714	20.9
1980-81	79	79	2742	616	1335	.461	16	68	.235	312	382	.817	122	199	321	432	270	4	185	235	37	1560	19.7
1983-84	76	63	2230	418	939	.445	25	81	.309	263	318	.827	67	200	267	449	274	5	162	219	26	1124	14.8
Totals	399	287	11474	2601	5604	.464	48	186	.258	1305	1643	.794	527	973	1500	2260	1324	22	750	1237	121	6555	16.4

Playoffs

Season	G	GS	Min	FG	FGA	Pct.	3P	3PA	Pct.	FT	FTA	Pct.	Off	Def	Tot	Ast	PF	Dq	Stl	TO	Blk	Pts	Avg
1977-78	6	0	140	41	78	.526	-	-	-	23	26	.885	6	9	15	31	25	0	6	17	0	105	17.5
1980-81	2	2	84	18	41	.439	1	3	.333	6	11	.545	3	5	8	9	10	0	4	9	0	43	21.5
1983-84	11	6	310	46	130	.354	2	12	.167	29	39	.744	8	31	39	88	39	1	17	41	1	123	11.2
Totals	19	8	534	105	249	.422	3	15	.200	58	76	.763	17	45	62	128	74	1	27	67	1	271	14.3

Winchester, Kennard • Guard • 6-5 • 212 • College: Averett • Born Sep. 3, 1966 in Chestertown, MD

Signed as free agent on Nov. 14, 1991. Became free agent following 1991-92 season. Also played for Houston (1990-91 – 1991-92, 1992-93).

Regular Season

Season	G	GS	Min	FG	FGA	Pct.	3P	3PA	Pct.	FT	FTA	Pct.	Off	Def	Tot	Ast	PF	Dq	Stl	TO	Blk	Pts	Avg
1991-92	15	0	64	12	27	.444	1	2	.500	8	10	.800	6	9	15	8	4	0	2	2	2	33	2.2

Playoffs

Season	G	GS	Min	FG	FGA	Pct.	3P	3PA	Pct.	FT	FTA	Pct.	Off	Def	Tot	Ast	PF	Dq	Stl	TO	Blk	Pts	Avg
1991-92	3	0	11	3	5	.600	0	0	—	0	1	.000	0	0	0	2	0	0	0	1	0	6	2.0

Wingate, David (Gate) • Guard/Forward • 6-5 • 187 • College: Georgetown • Born Dec. 15, 1963 in Baltimore, MD

Signed as free agent on Feb. 1, 1999. Re-signed on Sep. 1, 1999. Became free agent following 1999-2000 season. Also played for Philadelphia (1986-87 – 1988-89), San Antonio (1989-90 – 1990-91), Washington (1991-92), Charlotte (1992-93 – 1994-95) and Seattle (1995-96 – 1997-98, 2000-01).

Regular Season

Season	G	GS	Min	FG	FGA	Pct.	3P	3PA	Pct.	FT	FTA	Pct.	Off	Def	Tot	Ast	PF	Dq	Stl	TO	Blk	Pts	Avg
1998-99	20	0	92	7	16	.438	0	0	—	0	0	—	3	5	8	5	10	0	4	6	0	14	0.7
1999-00	7	0	32	1	9	.111	0	0	—	0	0	—	1	1	2	3	7	0	1	2	2	2	0.3
Totals	27	0	124	8	25	.320	0	0	—	0	0	—	4	6	10	8	17	0	5	8	2	16	0.6

Playoffs

Season	G	GS	Min	FG	FGA	Pct.	3P	3PA	Pct.	FT	FTA	Pct.	Off	Def	Tot	Ast	PF	Dq	Stl	TO	Blk	Pts	Avg
1998-99	Did Not Play																						
1999-00	Not On Playoff Roster																						

Wingo, Harthorne (Wingy) • Forward • 6-8 • 210 • College: Friendship JC • Born Sep. 9, 1948 in Tryon, NC

Purchased from Allentown of Eastern League on Feb. 1, 1973. Waived in Jun. 1976.

Regular Season

Season	G	GS	Min	FG	FGA	Pct.	3P	3PA	Pct.	FT	FTA	Pct.	Off	Def	Tot	Ast	PF	Dq	Stl	TO	Blk	Pts	Avg
1972-73	13	0	59	9	22	.409	-	-	-	2	6	.333	-	-	16	1	9	0	-	-	-	20	1.5
1973-74	60	0	536	82	172	.477	-	-	-	48	76	.632	72	94	166	25	85	0	7	-	14	212	3.5
1974-75	82	10	1686	233	506	.460	-	-	-	141	187	.754	163	293	456	84	215	2	48	-	35	607	7.4
1975-76	57	0	533	72	163	.442	-	-	-	40	60	.667	46	61	107	18	59	0	19	-	8	184	3.2
Totals	212	10	2814	396	863	.459	-	-	-	231	329	.702	281	448	745	128	368	2	74	-	57	1023	4.8

Playoffs


Season	G	GS	Min	FG	FGA	Pct.	3P	3PA	Pct.	FT	FTA	Pct.	Off	Def	Tot	Ast	PF	Dq	Stl	TO	Blk	Pts	Avg
1972-73	3	0	12	5	13	.385	-	-	-	1	2	.500	-	-	7	0	1	0	-	-	-	11	3.7
1973-74	5	0	16	6	11	.545	-	-	-	0	—	—	2	1	3	1	2	0	1	-	0	12	2.4
1974-75	3	0	76	10	23	.435	-	-	-	7	10	.700	9	13	22	7	7	0	4	-	0	27	9.0
Totals	11	0	104	21	47	.447	-	-	-	8	12	.667	11	14	32	8	10	0	5	-	0	50	4.5

Woods, Qyntel • Forward/Guard • 6-8 • 225 • College: Northeast Mississippi CC • Born Feb. 16, 1981 in Memphis, TN

Signed as free agent on Dec. 6, 2005. Became free agent following 2005-06 season. Also played for Portland (2002-03 - 2003-04) and Miami (2004-05).

Regular Season

Season	G	GS	Min	FG	FGA	Pct.	3P	3PA	Pct.	FT	FTA	Pct.	Off	Def	Tot	Ast	PF	Dq	Stl	TO	Blk	Pts	Avg
2005-06	49	16	1013	129	254	.508	22	60	.367	49	76	.645	44	146	190	47	96	1	32	61	13	329	6.7



New York Knicks Archive

Front Office

Players

Season in Review

NBA

Woodson, Michael (Mike) • Forward • 6-5 • 198 • College: Indiana • Born Mar. 24, 1958 in Indianapolis, IN

Selected in first round (12th pick overall) of 1980 NBA Draft. Signed on Jul. 16, 1980. Traded to New Jersey for Mike Newlin on Jun. 10, 1981. Also played for New Jersey (1981-82), Kansas City/Sacramento (1981-82 – 1985-86), L.A. Clippers (1986-87- 1987-88) and Houston (1988-89- 1990-91).

Regular Season

Season	G	GS	Min	FG	FGA	Pct.	3P	3PA	Pct.	FT	FTA	Pct.	Off	Def	Tot	Ast	PF	Dq	Stl	TO	Blk	Pts	Avg
1980-81	81	2	949	165	373	.442	1	5	.200	49	64	.766	33	64	97	75	95	0	36	54	12	380	4.7

Playoffs

Season	G	GS	Min	FG	FGA	Pct.	3P	3PA	Pct.	FT	FTA	Pct.	Off	Def	Tot	Ast	PF	Dq	Stl	TO	Blk	Pts	Avg
1980-81	2	0	8	1	3	.333	0	0	—	2	2	1.000	2	0	2	0	3	0	0	0	0	4	2.0

World Peace, Metta • Forward • 6-7 • 250 • College: St. John's (NY) • Born Nov. 13, 1979 in Long Island City, NY

Signed as free agent on Jul. 16, 2013. Waived on Feb. 24, 2014. Also played for Chicago (1999-02), Indiana (2001-06), Sacramento (2005-08), Houston (2008-09) and L.A. Lakers (2009-10 – 2012-13, 2015-16 – 2016-17). **Born Ron Artest.**

Regular Season

Season	G	GS	Min	FG	FGA	Pct.	3P	3PA	Pct.	FT	FTA	Pct.	Off	Def	Tot	Ast	PF	Dq	Stl	TO	Blk	Pts	Avg
2013-14	29	1	388	56	141	.397	17	54	.315	10	16	.625	18	41	59	17	44	0	24	19	8	139	4.8

Wright, Brad • Center • 6-11 • 225 • College: UCLA • Born Mar. 27, 1962 in Hollywood, CA

Signed as free agent on Mar. 21, 1987. Waived on Oct. 12, 1987. Also played for Denver (1987-88).

Regular Season

Season	G	GS	Min	FG	FGA	Pct.	3P	3PA	Pct.	FT	FTA	Pct.	Off	Def	Tot	Ast	PF	Dq	Stl	TO	Blk	Pts	Avg
1986-87	14	0	138	20	46	.435	0	1	.000	12	28	.429	25	28	53	1	20	0	3	13	6	52	3.7

Zaslofsky, Max (Slats) • Guard/Forward • 6-2 • 170 • College: St. John's (NY) • Born Dec. 7, 1925 in Brooklyn, NY • Died Oct. 15, 1985

Selected in dispersal draft from Chicago on Oct. 5, 1950. Re-signed on Nov. 5, 1952. Traded, with draft rights to Roy Belliveau and Jim Luisi, to Baltimore for Jim Baechtold on Aug. 24, 1953. Also played for Chicago (1946-47 – 1949-50), Baltimore (1953-54), Milwaukee (1953-54) and Fort Wayne (1953-54 – 1955-56).

Regular Season

Season	G	GS	Min	FG	FGA	Pct.	3P	3PA	Pct.	FT	FTA	Pct.	Off	Def	Tot	Ast	PF	Dq	Stl	TO	Blk	Pts	Avg
1950-51	66	-	-	302	853	.354	-	-	-	231	298	.775	-	-	228	136	150	3	-	-	-	835	12.7
1951-52	66	-	2113	322	958	.336	-	-	-	287	380	.755	-	-	194	156	183	5	-	-	-	931	14.1
1952-53	29	-	722	123	320	.384	-	-	-	98	142	.690	-	-	75	55	81	1	-	-	-	344	11.9
Totals	161	-	2835	747	2131	.351	-	-	-	616	820	.751	-	-	497	347	414	9	-	-	-	2110	13.1

Playoffs

Season	G	GS	Min	FG	FGA	Pct.	3P	3PA	Pct.	FT	FTA	Pct.	Off	Def	Tot	Ast	PF	Dq	Stl	TO	Blk	Pts	Avg
1950-51	14	-	-	88	217	.406	-	-	-	74	100	.740	-	-	58	38	43	2	-	-	-	250	17.9
1951-52	14	-	505	69	185	.373	-	-	-	89	110	.809	-	-	44	23	51	1	-	-	-	227	16.2
Totals	28	-	505	157	402	.391	-	-	-	163	210	.776	-	-	102	61	94	3	-	-	-	477	17.0

NBA All-Star

Season	Min	FG	FGA	Pct.	3P	3PA	Pct.	Off	Def	Tot	Ast	PF	Dq	Stl	TO	Blk	Pts				
1952	25	3	7	.429	-	-	-	5	5	1.000	-	-	-	4	2	0	0	-	-	-	11

History

Playoffs

Fourth Estate

World's Most Famous Arena

Players On Regular Season Roster Who Never Appeared In A Single Game

Alexander, Victor • Forward/Center • 6-10 • 265

College: Iowa State • Born Aug. 31, 1969 in Detroit, MI
Traded from Toronto, with Willie Anderson, for Doug Christie, Herb Williams and cash on Feb. 18, 1996. Waived on Mar. 12, 1996. Also played for Golden State (1991-92 – 1994-95) and Detroit (2001-02).

Amachi, John • Forward/Center • 6-10 • 270

College: Penn State • Born Nov. 26, 1970 in Boston, MA
Traded from Houston, with Moochie Norris, for Clarence Weatherspoon on Dec.30, 2003. Waived on Jan. 5, 2004. Also played for Cleveland (1995-96), Orlando (1999-2000 - 2000-01) and Utah (2001-02 - 2002-03).

Azubuike, Kelenna • Guard/Forward • 6-5 • 215

College: Kentucky • Born Dec. 16, 1983 in London, England
Traded from Golden State, with Anthony Randolph and Ronny Turiaf, for David Lee on Jul. 9, 2010. Waived on Feb. 28, 2011. Also played for Golden State (2006-07 – 2009-10) and Dallas (2011-12).

Bogues, Tyrone (Muggsy) • Guard • 5-3 • 141

College: Wake Forest • Born Jan. 9, 1965 in Baltimore, MD
Traded, with Mark Jackson, from Toronto for Chris Childs and 2001 first-round draft choice on Feb. 22, 2001. Traded to Dallas, as part of three team deal, in which Glen Rice was traded to Houston, Shandon Anderson went to New York from Houston, Howard Easley went to New York from Dallas, and the draft rights to Kyle Hill went from Dallas to Houston on Aug. 10, 2001; Houston received future considerations from New York and Dallas to complete trade on Aug. 17, 2001. Also played for Washington (1987-88), Charlotte (1988-89 – 1997-98), Golden State (1997-98 – 1998-99) and Toronto (1999-2000 – 2000-01).

Brewer, Corey Guard/Forward • 6-9 • 188

College: Florida • Born Mar. 5, 1986 in Portland, TN
Traded from Minnesota as part of three-team deal on Feb. 22, 2011; sent to New York for Eddy Curry, Anthony Randolph and cash considerations; Denver sent Carmelo Anthony, Renaldo Balkman, Chauncey Billups, Anthony Carter and Shelden Williams to New York for Wilson Chandler, Danilo Gallinari, Raymond Felton, Timofey Mozgov, a future first-round draft selection, two future second-round selections, cash and future draft considerations; Minnesota also sent Kosta Koufos to Denver in exchange for a future second round draft pick. Waived on Mar. 1, 2011. Also played for Minnesota (2007-08 – 2010-11, 2013-14 – 2014-15), Dallas (2010-11), Denver (2011-12 – 2012-13), Houston (2014-15 – 2016-17) and L.A. Lakers (2016-17).

Cardinal, Brian • Forward • 6-8 • 240

College: Purdue • Born May 2, 1977 in Tolono, IL
Traded from Minnesota for Darko Milicic and cash considerations on Feb. 17, 2010. Waived on Feb. 19, 2010. Also played for Detroit (2000-01 – 2001-02), Washington (2002-03), Golden State (2003-04), Memphis (2004-05 – 2007-08), Minnesota (2008-09 – 2009-10) and Dallas (2010-11 – 2011-12).

Gardner, William (Vee Willie, Dill) • Forward • 6-8 • 240

College: None • Born Oct. 30, 1933 in Elkton, TN • Died Sep. 28, 2000
Purchased contract from Harlem Globetrotters on Apr. 29, 1957. Retired on Nov. 7, 1957.

Hunter, Chris • Forward/Center • 6-11 • 240

College: Michigan • Born Jul. 7, 1984 in Gary, IN
Signed as free agent on Apr. 14, 2009. Waived on Oct. 22, 2009. Also played for Golden State (2009-10).

Jones, Dontaé • Forward • 6-8 • 220

College: Mississippi State • Born Jun. 2, 1975 in Nashville, TN
Selected in first round (21st pick overall) of 1996 NBA Draft. Traded to Boston, with Walter McCarty, John Thomas and Scott Brooks for Chris Mills and two future second-round draft choices, on Oct. 22, 1997. Also played for Boston (1997-98).

Kerner, Jonathan • Center • 6-11 • 245

College: East Carolina • Born Jun. 6, 1974 in Atlanta, GA
Signed as free agent on Oct. 3, 2000. Waived on Nov. 27, 2000. Also played for Orlando (1998-99).

Lampe, Maciej • Forward • 6-11 • 275

College: none • Born Feb. 5, 1985 in Lodz, Poland
Selected in second round (30th overall) of 2003 NBA Draft. Traded to Phoenix, with Howard Easley, Antonio McDyess, Charlie Ward, draft rights to Milos Vujanic, 2004 first-round draft choice and future first-round draft choice, for Arnetmee Hardaway, Stephon Marbury and Cezary Trybanski on Jan. 5, 2004. Also played for Phoenix (2003-04), New Orleans (2004-05 - 2005-06) and Houston (2005-06).

Leckner, Eric • Center • 6-11 • 265

College: Wyoming • Born May 27, 1966 in Inglewood, CA
Signed as free agent on Oct. 2, 1996. Waived on Jan. 6, 1997. Also played for Utah (1988-89 – 1989-90), Sacramento (1990-91), Charlotte (1990-91 – 1991-92, 1996-97), Philadelphia (1993-94), Detroit (1994-95 – 1995-96) and Vancouver (1996-97).

Mickeal, Pete • Forward • 6-5 • 230

College: Cincinnati • Born Feb. 22, 1978 in Rock Island, IL
Draft rights traded from Dallas, with Erick Strickland, for John Wallace and draft rights to Donnell Harvey on Jun. 28, 2000. Signed to contract on Oct. 3, 2000. Waived on Jan. 5, 2001.

Moble, Cuttino (Cat) • Guard • 6-4 • 215

College: Rhode Island • Born Sep. 1, 1975 in Philadelphia, PA
Traded from L.A. Clippers, with Tim Thomas, for Mardy Collins and Zach Randolph on Nov. 21, 2008. Retired on Dec. 11, 2008. Waived on Apr. 5, 2010. Also played for Houston (1998-99 – 2003-04), Orlando (2004-05), Sacramento (2004-05) and L.A. Clippers (2005-06 – 2008-09).

Odom, Lamar • Forward • 6-10 • 230

College: Rhode Island • Born Nov. 6, 1979 in South Jamaica, NY
Signed as free agent on Apr. 16, 2014. Waived on Jul. 11, 2014. Also played for L.A. Clippers (1999-00 – 2002-03, 2012-13), Miami (2003-04), L.A. Lakers (2004-05 – 2010-11) and Dallas (2011-12).

Pope, Mark • Forward • 6-10 • 235

College: Kentucky • Born Sep. 11, 1972 in Omaha, NE
Signed as free agent on Sep. 30, 2002. Became free agent following 2002-03. Also played for Indiana (1997-98 – 1998-99), Milwaukee (2000-01 – 2001-02) and Denver (2003-04 - 2004-05).

Rambis, Darrell (Kurt) • Forward • 6-8 • 215

College: Santa Clara • Born Feb. 25, 1958 in Terre Haute, IN
Selected in third round (58th pick overall) of 1980 NBA Draft. Waived on Sep. 18, 1980. Signed to 10-day contract on Jan. 16, 1981. Also played for L.A. Lakers (1981-82 – 1987-88, 1993-94 – 1994-95), Charlotte (1988-89 – 1989-90), Phoenix (1989-90 – 1991-92) and Sacramento (1992-93).

Smith, Tom • Guard • 6-1 • 165

College: St. Peter's • Born 1929 in Jersey City, NJ • Died May 31, 1996
Selected in 1951 NBA Draft. Signed on Sep. 21, 1951.

Tucker, Anthony • Forward • 6-8 • 220

College: Wake Forest • Born Apr. 4, 1969 in Washington D.C.
Signed as free agent on Oct. 5, 1995. Became free agent following 1995-96 season. Rights renounced on Jul. 14, 1996. Also played for Washington (1994-95).

Vranes, Slavko • Center • 7-5 • 276

College: none • Born Jan. 30, 1973 in Montenegro
Selected in second round (39th overall) of 2003 NBA Draft. Waived on Dec. 24, 2003. Also played for Portland (2003-04).

Walker, Paul • Forward • 6-3 • 210

College: Yale • Jul. 29, 1925 in Springfield, MO
Signed on Jan. 27, 1947.

Williams, Brandon • Guard • 6-8 • 220

College: Davidson • Born Feb. 27, 1975 in Collinston, LA
Signed to 10-day contract on Apr. 8, 2000. Waived on Apr. 14, 2000. Also played for Golden State (1997-98) and San Antonio (1998-99).

Wroten, Tony • Guard • 6-6 • 205

College: Washington • Born Apr. 13, 1993 in Seattle, WA
Signed as free agent on Mar. 16, 2016. Waived on Jun. 22, 2016. Also played for Memphis (2012-13) and Philadelphia (2013-14 – 2015-16).

Playoffs



Nathaniel S. Butler, NBAE/Getty Images



MADISON SQUARE
GARDEN

World Championship Teams



1969-70: (top row) Head Coach Red Holzman, Phil Jackson, Dave Stallworth, Dave DeBusschere, Willis Reed, Bill Hosket, Nate Bowman, Bill Bradley, Chief Scout & Assistant Coach Dick McGuire, Trainer Danny Whelan; (front row) John Warren, Don May, Walt Frazier, President Ned Irish, Chairman Irving Mitchell Felt, V.P. & GM Eddie Donovan, Dick Barnett, Mike Riordan, Cazzie Russell.



1972-73: (top row) Bill Bradley, Phil Jackson, John Gianelli, Dave DeBusschere, Willis Reed, Jerry Lucas, Tom Riker, Dean Meminger, Trainer Danny Whelan; (front row) Henry Bibby, Walt Frazier, President Ned Irish, Chairman Irving Mitchell Felt, General Manager & Head Coach Red Holzman, Earl Monroe, Dick Barnett, Harthorne Wingo (inset).

Division/Conference Champion Teams

Eastern Division Champions



1950-51: (second from left) Dick McGuire, Vince Boryla, Nat Clifton, Harry Gallatin, George Kaftan, Ray Lumppp, Connie Simmons; (seated) Tony Lavelli, Ernie Vandeweghe



1951-52: Vince Boryla, Nat Clifton, Harry Gallatin, George Kaftan, Ray Lumppp, Al McGuire, Dick McGuire, Herb Scherer, Connie Simmons, Ernie Vandeweghe, Max Zaslofsky, Executive Vice President Ned Irish, Head Coach Joe Lapchick, Trainer Don Friedrichs.



1952-53: (left to right) Connie Simmons, Carl Braun, Ernie Vandeweghe, Al McGuire, Dick McGuire, Head Coach Joe Lapchick, Dick Bunt, Max Zaslofsky, Vince Boryla, Nat Clifton, Harry Gallatin, Trainer Don Friederichs. Not shown: Jerry Fleishman, Sherwin Raiken, Dick Surhoff.

Eastern Conference Champions



1971-72: (top row) Trainer Danny Whelan, Eddie Miles, Eddie Mast, Charlie Paulk, Dave DeBusschere, Willis Reed, Jerry Lucas, Luther Rackley, Phil Jackson, Dean Meminger; (front row) Bill Bradley, Walt Frazier, President Ned Irish, Board Chairman Irving Mitchell Felt, Head Coach/GM Red Holzman, Dick Barnett, Earl Monroe. Not shown: Assistant Coach & Head Scout Dick McGuire.



1993-94: Eric Anderson, Greg Anthony, Rolando Blackman, Anthony Bonner, Hubert Davis, Patrick Ewing, Corey Gaines, Derek Harper, Anthony Mason, Tim McCormick, Charles Oakley, Glenn Rivers, Charles Smith, John Starks, Herb Williams, President David W. Checketts, Vice President & GM Ernie Grunfeld, Head Coach Pat Riley, Assistant Coach Dick Harter, Assistant Coach Jeff Nix, Assistant Coach Bob Salmi, Assistant Coach Jeff Van Gundy, Head Athletic Trainer Mike Saunders, Assistant Trainer Tim Walsh.



1998-99: (top row) Video Coordinator Jim Sann, Assistant Coach Tom Thibodeau, Head Coach Jeff Van Gundy, Latrell Sprewell, Chris Dudley, Marcus Camby, Kurt Thomas, Ben Davis, Rick Brunson, Assistant Coach Brendan Malone, Assistant Coach Don Chaney, Assistant Coach Greg Bitternham; (front row) Head Athletic Trainer Mike Saunders, Chris Childs, David Wingate, Larry Johnson, Patrick Ewing, Herb Williams, Allan Houston, Charlie Ward, Assistant Athletic Trainer Said Hamdan. Not shown: President & GM Ernie Grunfeld

Year-By-Year Playoff Results

1947 NBA Playoffs

Quarterfinals - Knicks Defeat Rebels (2-1)			
Apr. 2	at CLE	L	51 - 77
Apr. 5	at MSG	W	86 - 74
Apr. 9	at Armory	W	93 - 71
Semifinals - Warriors Defeat Knicks (0-2)			
Apr. 12	at PHI	L	70 - 82
Apr. 14	at Armory	L	53 - 72

1948 NBA Playoffs

Quarterfinals - Bullets Defeat Knicks (2-1)			
Mar. 27	at BAL	L	81 - 85
Mar. 28	at MSG	W	79 - 69
Apr. 1	at BAL	L	77 - 84

1949 NBA Playoffs

Eastern Division Semifinals - Knicks Defeat Bullets (2-1)			
Mar. 23	at BAL	L	81 - 82
Mar. 24	at MSG	W	84 - 74
Mar. 26	at MSG	W	103 - 99 *
Eastern Division Finals - Capitols Defeat Knicks (2-1)			
Mar. 29	at WAS	L	71 - 77
Mar. 31	at MSG	W	86 - 84 *
Apr. 2	at WAS	L	76 - 84

1950 NBA Playoffs

Eastern Division Semifinals - Knicks Defeat Capitols (2-0)			
Mar. 21	at WAS	W	90 - 87
Mar. 22	at MSG	W	103 - 83
Eastern Division Finals - Nationals Defeat Knicks (2-1)			
Mar. 26	at SYR	L	83 - 91 *
Mar. 30	at MSG	W	80 - 76
Apr. 2	at SYR	L	80 - 91

1951 NBA Playoffs

Eastern Division Semifinals - Knicks Defeat Celtics (2-0)			
Mar. 20	at BOS	W	83 - 69
Mar. 22	at MSG	W	92 - 78
Eastern Division Finals - Knicks Defeat Nationals (3-2)			
Mar. 28	at MSG	W	103 - 92
Mar. 29	at SYR	L	80 - 102
Mar. 31	at MSG	W	77 - 75 *
Apr. 1	at SYR	L	83 - 90
Apr. 4	at Armory	W	83 - 81
NBA Finals - Royals Defeat Knicks (4-3)			
Apr. 7	at ROC	L	65 - 92
Apr. 8	at ROC	L	84 - 99
Apr. 11	at Armory	L	71 - 78
Apr. 13	at Armory	W	79 - 73
Apr. 15	at ROC	W	92 - 89
Apr. 18	at Armory	W	80 - 73
Apr. 21	at ROC	L	75 - 79

1952 NBA Playoffs

Eastern Division Semifinals - Knicks Defeat Celtics (2-1)			
Mar. 19	at BOS	L	94 - 105
Mar. 23	at MSG	W	101 - 97
Mar. 26	at BOS	W	88 - 87 **
Eastern Division Finals - Knicks Defeat Nationals (3-1)			
Apr. 2	at SYR	W	87 - 85
Apr. 3	at SYR	L	92 - 102
Apr. 4	at Armory	W	99 - 92
Apr. 8	at Armory	W	100 - 93
NBA Finals - Lakers Defeat Knicks (4-3)			
Apr. 12	at STP	L	79 - 83 *
Apr. 13	at STP	W	80 - 72
Apr. 16	at Armory	L	77 - 82
Apr. 18	at Armory	W	90 - 89 *
Apr. 20	at STP	L	89 - 102
Apr. 23	at Armory	W	76 - 68
Apr. 25	at MIN	L	65 - 82

1953 NBA Playoffs

Eastern Division Semifinals - Knicks Defeat Bullets (2-0)			
Mar. 17	at MSG	W	80 - 62
Mar. 20	at BAL	W	90 - 81
Eastern Division Finals - Knicks Defeat Celtics (3-1)			
Mar. 25	at MSG	W	95 - 91
Mar. 26	at BOS	L	70 - 86
Mar. 28	at MSG	W	101 - 82
Mar. 29	at BOS	W	82 - 75
NBA Finals - Lakers Defeat Knicks (4-1)			
Apr. 4	at MIN	W	96 - 88
Apr. 5	at MIN	L	71 - 73
Apr. 7	at Armory	L	75 - 90
Apr. 8	at Armory	L	69 - 71
Apr. 10	at Armory	L	84 - 91

1954 NBA Playoffs

Eastern Division Round Robin - Knicks (0-4)			
Mar. 16	at MSG (BOS)	L	71 - 93
Mar. 18	at SYR	L	68 - 75
Mar. 20	at BOS	L	78 - 79
Mar. 21	at MSG (SYR)	L	99 - 103

1955 NBA Playoffs

Eastern Division Semifinals - Celtics Defeat Knicks (2-1)			
Mar. 15	at BOS	L	101 - 122
Mar. 16	at MSG	W	102 - 95
Mar. 19	at MSG	L	109 - 116

1956 NBA Playoffs

Eastern Division Third-Place Game - Nationals Defeat Knicks			
Mar. 15	at SYR	L	77 - 82
<i>Game not recognized by NBA as official playoff game</i>			

1959 NBA Playoffs

Eastern Division Semifinals - Nationals Defeat Knicks (2-0)			
Mar. 13	at Armory	L	123 - 129
Mar. 15	at SYR	L	115 - 131

1967 NBA Playoffs

Eastern Division Semifinals - Celtics Defeat Knicks (3-1)			
Mar. 21	at BOS	L	110 - 140
Mar. 25	at MSG	L	108 - 115
Mar. 26	at BOS	W	123 - 112
Mar. 28	at MSG	L	109 - 118

1968 NBA Playoffs

Eastern Division Semifinals - 76ers Defeat Knicks (4-2)			
Mar. 22	at PHI	L	110 - 118
Mar. 23	at MSG	W	128 - 117
Mar. 27	at PHI	L	132 - 138 **
Mar. 30	at MSG	W	107 - 98
Mar. 31	at PHI	L	107 - 123
Apr. 1	at MSG	L	97 - 113

1969 NBA Playoffs

Eastern Division Semifinals - Knicks Defeat Bullets (4-0)			
Mar. 27	at BAL	W	113 - 101
Mar. 29	at MSG	W	107 - 91
Mar. 30	at BAL	W	119 - 116
Apr. 2	at MSG	W	115 - 108
Eastern Division Finals - Celtics Defeat Knicks (4-2)			
Apr. 6	at MSG	L	100 - 108
Apr. 9	at BOS	L	97 - 112
Apr. 10	at MSG	W	101 - 91
Apr. 13	at BOS	L	96 - 97
Apr. 14	at MSG	W	112 - 104
Apr. 18	at BOS	L	105 - 106

1970 NBA Playoffs

Eastern Division Semifinals - Knicks Defeat Bullets (4-3)			
Mar. 26	at MSG	W	120 - 117 **
Mar. 27	at BAL	W	106 - 99
Mar. 29	at MSG	L	113 - 127
Mar. 31	at BAL	L	92 - 102
Apr. 2	at MSG	W	101 - 80
Apr. 5	at BAL	L	87 - 96
Apr. 6	at MSG	W	127 - 114
Eastern Division Finals - Knicks Defeat Bucks (4-1)			
Apr. 11	at MSG	W	110 - 102
Apr. 13	at MSG	W	112 - 111
Apr. 17	at MIL	L	96 - 101
Apr. 19	at MIL	W	117 - 105
Apr. 20	at MSG	W	132 - 96
NBA Finals - Knicks Defeat Lakers (4-3)			
Apr. 24	at MSG	W	124 - 112
Apr. 27	at MSG	L	103 - 105
Apr. 29	at LAL	W	111 - 108 *
May 1	at LAL	L	115 - 121 *
May 4	at MSG	W	107 - 100
May 6	at LAL	L	113 - 135
May 8	at MSG	W	113 - 99

1971 NBA Playoffs

Eastern Conference Semifinals - Knicks Defeat Hawks (4-1)			
Mar. 25	at MSG	W	112 - 101
Mar. 27	at MSG	L	104 - 113
Mar. 28	at ATL	W	110 - 95
Mar. 30	at ATL	W	113 - 107
Apr. 1	at MSG	W	111 - 107
Eastern Conference Finals - Bullets Defeat Knicks (4-3)			
Apr. 6	at MSG	W	112 - 111
Apr. 9	at MSG	W	107 - 88
Apr. 11	at BAL	L	88 - 114
Apr. 14	at BAL	L	80 - 101
Apr. 16	at MSG	W	89 - 84
Apr. 18	at BAL	L	96 - 113
Apr. 19	at MSG	L	91 - 93

1972 NBA Playoffs

Eastern Conference Semifinals - Knicks Defeat Bullets (4-2)			
Mar. 31	at BAL	L	105 - 108 *
Apr. 2	at MSG	W	110 - 88
Apr. 4	at BAL	L	103 - 104
Apr. 6	at MSG	W	104 - 98
Apr. 9	at BAL	W	106 - 82
Apr. 11	at MSG	W	107 - 101
Eastern Conference Finals - Knicks Defeat Celtics (4-1)			
Apr. 13	at BOS	W	116 - 94
Apr. 16	at MSG	W	106 - 105
Apr. 19	at BOS	L	109 - 115
Apr. 21	at MSG	W	116 - 98
Apr. 23	at BOS	W	111 - 103
NBA Finals - Lakers Defeat Knicks (4-1)			
Apr. 26	at LAL	W	114 - 92
Apr. 30	at LAL	L	92 - 106
May 3	at MSG	L	96 - 107
May 5	at MSG	L	111 - 116 *
May 7	at LAL	L	100 - 114

1973 NBA Playoffs

Eastern Conference Semifinals - Knicks Defeat Bullets (4-1)			
Mar. 30	at MSG	W	95 - 83
Apr. 1	at MSG	W	123 - 103
Apr. 4	at BAL	W	103 - 96
Apr. 6	at BAL	L	89 - 97
Apr. 8	at MSG	W	109 - 99
Eastern Conference Finals - Knicks Defeat Celtics (4-3)			
Apr. 15	at BOS	L	108 - 134
Apr. 18	at MSG	W	129 - 96
Apr. 20	at BOS	W	98 - 91
Apr. 22	at MSG	W	117 - 110 **
Apr. 25	at BOS	L	97 - 98
Apr. 27	at MSG	L	100 - 110
Apr. 29	at BOS	W	94 - 78
NBA Finals - Knicks Defeat Lakers (4-1)			
May 1	at LAL	L	112 - 115
May 3	at LAL	W	99 - 95
May 6	at MSG	W	87 - 83
May 8	at MSG	W	103 - 98
May 10	at LAL	W	102 - 93

1974 NBA Playoffs

Eastern Conference Semifinals - Knicks Defeat Bullets (4-3)			
Mar. 29	at MSG	W	102 - 91
Mar. 31	at CAP	L	87 - 99
Apr. 2	at MSG	L	79 - 88
Apr. 5	at CAP	W	101 - 93 *
Apr. 7	at MSG	W	106 - 105
Apr. 10	at CAP	L	92 - 109
Apr. 12	at MSG	W	91 - 81
Eastern Conference Finals - Celtics Defeat Knicks (4-1)			
Apr. 14	at BOS	L	88 - 113
Apr. 16	at MSG	L	99 - 111
Apr. 19	at BOS	W	103 - 100
Apr. 21	at MSG	L	91 - 98
Apr. 24	at BOS	L	94 - 105

1975 NBA Playoffs

Eastern Conference First Round - Rockets Defeat Knicks (2-1)			
Apr. 8	at HOU	L	84 - 99
Apr. 10	at MSG	W	106 - 96
Apr. 12	at HOU	L	86 - 118

1978 NBA Playoffs

Eastern Conference First Round - Knicks Defeat Cavaliers (2-0)			
Apr. 12	at CLE	W	132 - 114
Apr. 14	at MSG	W	109 - 107
Eastern Conference Semifinals - 76ers Defeat Knicks (4-0)			
Apr. 16	at PHI	L	90 - 130
Apr. 18	at PHI	L	100 - 119
Apr. 20	at MSG	L	126 - 137
Apr. 23	at MSG	L	107 - 112

1981 NBA Playoffs

Eastern Conference First Round - Bulls Defeat Knicks (2-0)			
Mar. 31	at MSG	L	80 - 90
Apr. 3	at CHI	L	114 - 115 *

1983 NBA Playoffs

Eastern Conference First Round - Knicks Defeat Nets (2-0)			
Apr. 20	at NJN	W	118 - 107
Apr. 21	at MSG	W	105 - 99
Eastern Conference Semifinals - 76ers Defeat Knicks (4-0)			
Apr. 24	at PHI	L	102 - 112
Apr. 27	at PHI	L	91 - 98
Apr. 30	at MSG	L	105 - 107
May 1	at MSG	L	102 - 105

1984 NBA Playoffs

Eastern Conference First Round - Knicks Defeat Pistons (3-2)			
Apr. 17	at DET	W	94 - 93
Apr. 19	at DET	L	105 - 113
Apr. 22	at MSG	W	120 - 113
Apr. 25	at MSG	L	112 - 119
Apr. 27	at DET	W	127 - 123 *
Eastern Conference Semifinals - Celtics Defeat Knicks (4-3)			
Apr. 29	at BOS	L	92 - 110
May 2	at BOS	L	102 - 116
May 4	at MSG	W	100 - 92
May 6	at MSG	W	118 - 113
May 9	at BOS	L	99 - 121
May 11	at MSG	W	106 - 104
May 13	at BOS	L	104 - 121

1988 NBA Playoffs

Eastern Conference First Round - Celtics Defeat Knicks (3-1)			
Apr. 29	at BOS	L	92 - 112
May 1	at BOS	L	102 - 128
May 4	at MSG	W	109 - 100
May 6	at MSG	L	94 - 102

1989 NBA Playoffs

Eastern Conference First Round - Knicks Defeat 76ers (3-0)			
Apr. 27	at MSG	W	102 - 96
Apr. 29	at MSG	W	107 - 106 *
May 2	at PHI	W	116 - 115 *
Eastern Conference Semifinals - Bulls Defeat Knicks (4-2)			
May 9	at MSG	L	109 - 120 *
May 11	at MSG	W	114 - 97
May 13	at CHI	L	88 - 111
May 14	at CHI	L	93 - 106
May 16	at MSG	W	121 - 114
May 19	at CHI	L	111 - 113

Year-By-Year Playoff Results

Year-By-Year Playoff Results

Playoffs

Playoffs

1990 NBA Playoffs		
Eastern Conference First Round - Knicks Defeat Celtics (3-2)		
Apr. 26	at BOS	L 105 - 116
Apr. 28	at BOS	L 128 - 157
May 2	at MSG	W 102 - 99
May 4	at MSG	W 135 - 108
May 6	at BOS	W 121 - 114
Eastern Conference Semifinals - Pistons Defeat Knicks (4-1)		
May 8	at DET	L 77 - 112
May 10	at DET	L 97 - 104
May 12	at MSG	W 111 - 103
May 13	at MSG	L 90 - 102
May 15	at DET	L 87 - 95

1991 NBA Playoffs		
Eastern Conference First Round - Bulls Defeat Knicks (3-0)		
Apr. 25	at CHI	L 85 - 126
Apr. 28	at CHI	L 79 - 89
Apr. 30	at MSG	L 94 - 103

1992 NBA Playoffs		
Eastern Conference First Round - Knicks Defeat Pistons (3-2)		
Apr. 24	at MSG	W 109 - 75
Apr. 26	at MSG	L 88 - 89
Apr. 28	at DET	W 90 - 87 *
May 1	at DET	L 82 - 86
May 3	at MSG	W 94 - 87
Eastern Conference Semifinals - Bulls Defeat Knicks (4-3)		
May 5	at CHI	W 94 - 89
May 7	at CHI	L 78 - 86
May 9	at MSG	L 86 - 94
May 10	at MSG	W 93 - 86
May 12	at CHI	L 88 - 96
May 14	at MSG	W 100 - 86
May 17	at CHI	L 81 - 110

1993 NBA Playoffs		
Eastern Conference First Round - Knicks Defeat Pacers (3-1)		
Apr. 30	at MSG	W 107 - 104
May 2	at MSG	W 101 - 91
May 4	at IND	L 93 - 116
May 6	at IND	W 109 - 100 *
Eastern Conference Semifinals - Knicks Defeat Hornets (4-1)		
May 9	at MSG	W 111 - 95
May 12	at MSG	W 105 - 101 *
May 14	at CHA	L 106 - 110 **
May 16	at CHA	W 94 - 92
May 18	at MSG	W 105 - 101
Eastern Conference Finals - Bulls Defeat Knicks (4-2)		
May 23	at MSG	W 98 - 90
May 25	at MSG	W 96 - 91
May 29	at CHI	L 83 - 103
May 31	at CHI	L 95 - 105
Jun. 2	at MSG	L 94 - 97
Jun. 4	at CHI	L 88 - 96

1994 NBA Playoffs		
Eastern Conference First Round - Knicks Defeat Nets (3-1)		
Apr. 29	at MSG	W 91 - 80
May 1	at MSG	W 90 - 81
May 4	at NJN	L 92 - 93 *
May 6	at NJN	W 102 - 92
Eastern Conference Semifinals - Knicks Defeat Bulls (4-3)		
May 8	at MSG	W 90 - 86
May 11	at MSG	W 96 - 91
May 13	at CHI	L 102 - 104
May 15	at CHI	L 83 - 95
May 18	at MSG	W 87 - 86
May 20	at CHI	L 79 - 93
May 22	at MSG	W 87 - 77
Eastern Conference Finals - Knicks Defeat Pacers (4-3)		
May 24	at MSG	W 100 - 89
May 26	at MSG	W 89 - 78
May 28	at IND	L 68 - 88
May 30	at IND	L 77 - 83
Jun. 1	at MSG	L 86 - 93
Jun. 3	at IND	W 98 - 91
Jun. 5	at MSG	W 94 - 90
NBA Finals - Rockets Defeat Knicks (4-3)		
Jun. 8	at HOU	L 78 - 85
Jun. 10	at HOU	W 91 - 83
Jun. 12	at MSG	L 89 - 93
Jun. 15	at MSG	W 91 - 82
Jun. 17	at MSG	W 91 - 84
Jun. 19	at HOU	L 84 - 86
Jun. 22	at HOU	L 84 - 90

1995 NBA Playoffs		
Eastern Conference First Round - Knicks Defeat Cavaliers (3-1)		
Apr. 27	at MSG	W 103 - 79
Apr. 29	at MSG	L 84 - 90
May 1	at CLE	W 83 - 81
May 4	at CLE	W 93 - 80
Eastern Conference Semifinals - Pacers Defeat Knicks (4-3)		
May 7	at MSG	L 105 - 107
May 9	at MSG	W 96 - 77
May 11	at IND	L 95 - 97 *
May 13	at IND	L 84 - 98
May 17	at MSG	W 96 - 95
May 19	at IND	W 92 - 82
May 21	at MSG	L 95 - 97

1996 NBA Playoffs		
Eastern Conference First Round - Knicks Defeat Cavaliers (3-0)		
Apr. 25	at CLE	W 106 - 83
Apr. 27	at CLE	W 84 - 80
May 1	at MSG	W 81 - 76
Eastern Conference Semifinals - Bulls Defeat Knicks (4-1)		
May 5	at CHI	L 84 - 91
May 7	at CHI	L 80 - 91
May 11	at MSG	W 102 - 99 *
May 12	at MSG	L 91 - 94
May 14	at CHI	L 81 - 94

1997 NBA Playoffs		
Eastern Conference First Round - Knicks Defeat Hornets (3-0)		
Apr. 24	at MSG	W 109 - 99
Apr. 25	at MSG	W 100 - 93
Apr. 28	at CHA	W 104 - 95
Eastern Conference Semifinals - Heat Defeat Knicks (4-3)		
May 7	at MIA	W 88 - 79
May 9	at MIA	L 84 - 88
May 11	at MSG	W 77 - 73
May 12	at MSG	W 89 - 76
May 14	at MIA	L 81 - 96
May 16	at MSG	L 90 - 95
May 18	at MIA	L 90 - 101

1998 NBA Playoffs		
Eastern Conference First Round - Knicks Defeat Heat (3-2)		
Apr. 24	at MIA	L 79 - 94
Apr. 26	at MIA	W 96 - 86
Apr. 28	at MIA	L 85 - 91
Apr. 30	at MIA	W 90 - 85
May 3	at MIA	W 98 - 81
Eastern Conference Semifinals - Pacers Defeat Knicks (4-1)		
May 5	at IND	L 83 - 93
May 7	at IND	L 77 - 85
May 9	at MSG	W 83 - 76
May 10	at MSG	L 107 - 118 *
May 13	at IND	L 88 - 99

1999 NBA Playoffs		
Eastern Conference First Round - Knicks Defeat Heat (3-2)		
May 8	at MIA	W 95 - 75
May 10	at MIA	L 73 - 83
May 12	at MSG	W 97 - 73
May 14	at MSG	L 72 - 87
May 16	at MIA	W 78 - 77
Eastern Conference Semifinals - Knicks Defeat Hawks (4-0)		
May 18	at ATL	W 100 - 92
May 20	at ATL	W 77 - 70
May 23	at MSG	W 90 - 78
May 24	at MSG	W 79 - 66
Eastern Conference Finals - Knicks Defeat Pacers (4-2)		
May 30	at IND	W 93 - 90
Jun. 1	at IND	L 86 - 88
Jun. 5	at MSG	W 92 - 91
Jun. 7	at MSG	L 78 - 90
Jun. 9	at IND	W 101 - 94
Jun. 11	at MSG	W 90 - 82
NBA Finals - Spurs Defeat Knicks (4-1)		
Jun. 16	at SAS	L 77 - 89
Jun. 18	at SAS	L 67 - 80
Jun. 21	at MSG	W 89 - 81
Jun. 23	at MSG	L 89 - 96
Jun. 25	at MSG	L 77 - 78

2000 NBA Playoffs		
Eastern Conference First Round - Knicks Defeat Raptors (3-0)		
Apr. 23	at MSG	W 92 - 88
Apr. 26	at MSG	W 84 - 83
Apr. 30	at TOR	W 87 - 80
Eastern Conference Semifinals - Knicks Defeat Heat (4-3)		
May 7	at MIA	L 83 - 87
May 9	at MIA	W 82 - 76
May 12	at MSG	L 76 - 77 *
May 14	at MSG	W 91 - 83
May 17	at MIA	L 81 - 87
May 19	at MSG	W 72 - 70
May 21	at MIA	W 83 - 82
Eastern Conference Finals - Pacers Defeat Knicks (4-2)		
May 23	at IND	L 88 - 102
May 25	at IND	L 84 - 88
May 27	at MSG	W 98 - 95
May 29	at MSG	W 91 - 89
May 31	at IND	L 79 - 88
Jun. 2	at MSG	L 80 - 93

2001 NBA Playoffs		
Eastern Conference First Round - Raptors Defeat Knicks (3-2)		
Apr. 22	at MSG	W 92 - 85
Apr. 26	at MSG	L 74 - 94
Apr. 29	at TOR	W 97 - 89
May 2	at TOR	L 93 - 100
May 4	at MSG	L 89 - 93

2004 NBA Playoffs		
Eastern Conference First Round - Nets Defeat Knicks (0-4)		
Apr. 17	at NJN	L 83 - 107
Apr. 20	at NJN	L 81 - 99
Apr. 22	at MSG	L 78 - 81
Apr. 25	at MSG	L 94 - 100

2011 NBA Playoffs		
Eastern Conference First Round - Celtics Defeat Knicks (0-4)		
Apr. 17	at BOS	L 85 - 87
Apr. 19	at BOS	L 93 - 96
Apr. 22	at MSG	L 96 - 113
Apr. 24	at MSG	L 101 - 89

2012 NBA Playoffs		
Eastern Conference First Round - Heat Defeat Knicks (1-4)		
Apr. 28	at MIA	L 67 - 100
Apr. 30	at MIA	L 94 - 104
May 3	at MSG	L 70 - 87
May 6	at MSG	W 89 - 87
May 9	at MIA	L 94 - 106

2013 NBA Playoffs		
Eastern Conference First Round - Knicks defeat Celtics (4-2)		
Apr. 20	at MSG	W 85 - 78
Apr. 23	at MSG	W 87 - 71
Apr. 26	at BOS	W 90 - 76
Apr. 28	at BOS	L 90 - 97 *
May 1	at MSG	L 86 - 92
May 3	at BOS	W 88 - 80
Eastern Conference Semifinals - Pacers defeat Knicks (2-4)		
May 5	at MSG	L 95 - 102
May 7	at MSG	W 105 - 79
May 11	at IND	L 71 - 82
May 14	at IND	L 82 - 93
May 16	at MSG	W 85 - 75
May 18	at IND	L 99 - 106

Playoff Coaching Records

Head Coach	Seasons	W	L	Pct.
Red Holzman	9	54	43	.557
Jeff Van Gundy	6	37	32	.536
Pat Riley	4	35	28	.556
Joe Lapchick	8	30	30	.500
Hubie Brown	2	8	10	.444
Mike Woodson	2	7	10	.418
Rick Pitino	2	6	7	.462
Stu Jackson	1	4	6	.400
Neil Cohalan	1	2	3	.400

Head Coach	Seasons	W	L	Pct.
Willis Reed	1	2	4	.333
Dick McGuire	1	1	3	.250
Vince Boryla	1	0	1	.000
Fuzzy Levane	1	0	2	.000
John MacLeod	1	0	3	.000
Mike D'Antoni	1	0	4	.000
Lenny Wilkens	1	0	4	.000
Totals		186	189	0.496

Playoff Team Statistics

Offense

Season	G	FG	FGA	Pct	3P	3PA	Pct	FT	FTA	Pct	Off	Def	Tot	Ast	PF	Stl	TO	Blk	Pts	RPG	APG	PPG
1947	5	136	500	.272				81	132	.614				40					353	8.0	70.6	
1948	3	85	253	.336				67	101	.663				16					237	5.3	79.0	
1949	6	157	476	.330				187	257	.728				80	213				501	13.3	83.5	
1950	5	135	355	.380				166	201	.826				81	173				436	16.2	87.2	
1951	14	410	1085	.378				327	476	.687			743	309	424				1147	53.1	22.1	81.9
1952	14	393	1001	.393				431	581	.742			711	256	432				1217	50.8	18.3	86.9
1953	11	309	801	.386				295	414	.713			640	247	304				913	58.2	22.5	83.0
1954	4	92	250	.368				132	179	.737			200	64	149				316	50.0	16.0	79.0
1955	3	103	262	.393				106	137	.774			177	76	72				312	59.0	25.3	104.0
1959	2	90	248	.363				58	76	.763			155	43	70				238	77.5	21.5	119.0
1967	4	174	441	.395				102	135	.756			288	91	123				450	72.0	22.8	112.5
1968	6	274	603	.454				131	182	.720			363	135	174				679	60.5	22.5	113.2
1969	10	422	964	.438				221	301	.734			555	227	240				1065	55.5	22.7	106.5
1970	19	877	1919	.457				345	455	.758			950	450	446				2099	50.0	23.7	110.5
1971	12	497	1151	.432				219	306	.716			569	217	296				1213	47.4	18.1	101.1
1972	16	671	1431	.469				364	483	.754			730	369	380				1706	45.6	23.1	106.6
1973	17	746	1542	.484				273	365	.748			756	396	424				1765	44.5	23.3	103.6
1974	12	470	1083	.434				193	239	.808	144	357	501	212	295	71	187	31	1133	41.8	17.7	94.4
1975	3	107	242	.442				62	78	.795	34	89	123	55	68	27	61	12	276	41.0	18.3	92.0
1978	6	281	591	.475				102	142	.718	96	169	265	171	182	52	111	28	664	44.2	28.5	110.7
1981	2	75	171	.439	1	10	.100	43	63	.683	31	52	83	37	57	20	42	4	194	41.5	18.5	97.0
1983	6	238	493	.483	7	19	.368	140	183	.765	76	157	233	136	155	44	102	25	623	38.8	22.7	103.8
1984	12	494	1014	.487	5	24	.208	286	381	.751	177	326	503	284	350	97	219	54	1279	41.9	23.7	106.6
1988	4	153	348	.440	16	47	.340	75	92	.815	54	109	163	102	115	33	63	21	397	40.8	25.5	99.3
1989	9	364	765	.476	39	109	.358	194	267	.727	137	252	389	235	230	71	145	36	961	43.2	26.1	106.8
1990	10	403	845	.477	25	69	.362	219	285	.768	130	264	394	268	231	84	133	34	1050	39.4	26.8	105.0
1991	3	97	219	.443	11	28	.393	53	66	.803	34	82	116	62	81	16	67	11	258	38.7	20.7	86.0
1992	12	409	940	.435	27	106	.255	238	320	.744	186	334	520	273	300	76	165	50	1083	43.3	22.8	90.3
1993	15	571	1194	.478	48	139	.345	295	420	.702	222	439	661	373	392	120	267	64	1485	44.1	24.9	99.0
1994	25	811	1894	.428	110	332	.331	487	666	.731	353	686	1039	507	637	203	412	135	2219	41.6	20.3	88.8
1995	11	368	765	.481	79	187	.422	211	307	.687	107	297	404	250	304	77	182	69	1026	36.7	22.7	93.3
1996	8	256	554	.462	51	129	.395	146	210	.695	69	227	296	149	162	52	142	30	709	37.0	18.6	88.6
1997	10	343	735	.467	55	148	.372	171	222	.770	97	298	395	211	234	86	157	35	912	39.5	21.1	91.2
1998	10	322	738	.436	53	136	.390	189	247	.765	105	292	397	188	268	86	161	20	886	39.7	18.8	88.6
1999	20	637	1485	.429	64	228	.281	362	478	.757	203	582	785	299	509	151	268	78	1700	39.3	15.0	85.0
2000	16	499	1158	.431	72	183	.393	281	368	.764	129	486	615	234	367	104	188	65	1351	38.4	14.6	84.4
2001	5	167	357	.468	20	59	.339	91	117	.778	39	143	182	78	121	31	73	19	445	36.4	15.6	89.0
2004	4	123	320	.384	17	58	.293	73	101	.723	49	105	154	78	112	37	65	16	336	38.5	19.5	84.0
2011	4	128	332	.386	33	95	.347	74	99	.747	58	104	162	67	75	26	61	27	363	40.5	16.8	90.8
2012	5	153	367	.417	25	91	.275	83	109	.761	62	140	202	63	121	30	92	11	414	40.4	12.6	82.8
2013	12	399	972	.410	96	280	.343	169	216	.782	128	346	474	181	285	106	139	51	1063	39.5	15.1	88.6

Defense

Season	G	FG	FGA	Pct	3P	3PA	Pct	FT	FTA	Pct	Off	Def	Tot	Ast	PF	Stl	TO	Blk	Pts	RPG	APG	PPG
1947	5																		376			75.2
1948	3																		238			79.3
1949	6																		508			84.7
1950	5																		428			85.6
1951	14																		1170			83.6
1952	14																		1239			88.5
1953	11																		890			80.9
1954	4																		350			87.5
1955	3																		333			111.0
1959	2																		260			130.0
1967	4																		485			121.3
1968	6																		707			117.8
1969	10																		1034			103.4
1970	19																		2030			106.8
1971	12	479	1092	.439				269	374	.719			680	204	253				1227	56.7	17.0	102.3
1972	16	613	1444	.425				405	525	.771			783	315	390				1631	48.9	19.7	101.9
1973	17	680	1513	.449				319	455	.701			807	329	387				1679	47.5	19.4	98.8
1974	12	482	1045	.461				229	294	.779	161	432	593	239	274	60	221	45	1193	49.4	19.9	98.4
1975	3	128	271	.472				57	70	.814	49	92	141	77	73	27	54	19	313	47.0	25.7	104.3
1978	6	273	560	.488				173	219	.790	93	210	303	153	140	50	121	39	719	50.5	25.5	119.8
1981	2	79	166	.476	0	0	---	47	56	.839	31	66	97	39	52	19	40	17	205	48.5	19.5	102.5
1983	6	250	508	.492	2	12	.167	126	173	.728	91	170	261	152	154	49	105	33	628	43.5	25.3	104.7
1984	12	508	1055	.482	8	26	.308	314	411	.764	193	334	527	280	327	112	201	66	1338	43.9	23.3	111.5
1988	4	160	316	.506	10	25	.400	112	136	.824	53	110	163	118	20	38	60	24	442	40.8	29.5	110.5
1989	9	369	742	.497	31	96	.323	209	273	.766	110	259	369	24	226	73	143	39	978	41.0	2.7	108.7
1990	10	439	837	.524	24	76	.316	208	262	.794	129	292	421	268	214	67	155	52	1110	42.1	26.8	111.0
1991	3	117	236	.496	9	16	.500	76	97	.784	33	80	113	67	59	37	9	318	37.7	22.3	106.0	
1992	12	401	893	.449	27	82	.329	242	306	.720	137	295	432	262	276	78	161	60	1071	36.0	21.8	89.3
1993	15	544	1175	.463	48	124	.387	356	468	.761	179	388	567	319	373	131	235	56	1492	37.8	21.3	99.5
1994	25	788	1855	.425	94	305	.308	523	690	.758	29											

Playoff Series' Highs

	Two-Game Series	Three-Game Series	Four-Game Series	Five-Game Series	Six-Game Series	Seven-Game Series	Combined Season
Minutes Played	88	136	178	230	278	308	1032
	Bob McAdoo	Latrell Sprewell	Willis Reed	Willis Reed	Jerry Lucas	Patrick Ewing	Patrick Ewing
	1978	2000	1969	1971	1972	1994	1994
	vs. CLE	vs. TOR	vs. BAL	vs. ATL	vs. BAL	vs. HOU	25 games
44	45.3	44.5	46	46.3	44	41.3	
Field Goals Made	28	30	45	84	65	78	210
	Bob McAdoo	Patrick Ewing	Willis Reed	Bernard King	Carmelo Anthony	Bernard King	Patrick Ewing
	1978	1989	1969	1984	2013	1984	1994
	vs. CLE	vs. PHI	vs. BAL	vs. DET	vs. IND	vs. BOS	25 games
Field Goals Attempted	47	52	88	139	160	160	481
	Bud Palmer	Nat Clifton	Done	Bernard King	Carmelo Anthony	Patrick Ewing	Patrick Ewing
	1947	1955	two times	1984	2013	1994	1994
	vs. PHI	vs. BOS		vs. DET	vs. BOS	vs. HOU	25 games
Free Throws Made	16	22	35	40 (2)	44	48	123
	Campy Russell	Kiki Vandeweghe	Carl Braun	Patrick Ewing	Carmelo Anthony	Bernard King	Patrick Ewing
	1981	1991	1952	1990	2013	vs. BOS	1994
	vs. CHI	vs. CHI	vs. SYR & BOS	vs. DET	vs. BOS	1984	25 games
Free Throws Attempted	17	25 (2)	44	55	49	63	163
	Campy Russell	K.Vandeweghe	Patrick Ewing	Walt Frazier	Carmelo Anthony	Bernard King	Patrick Ewing
	1981	1991	1994	1972	2013	1984	1994
	vs. CHI	vs. CHI	vs. NJN	vs. BOS	vs. BOS	vs. BOS	25 games
Rebounds	31	44	70	79	96	124	293
	Charlie Tyra	Harry Gallatin	D. DeBusschere	D. DeBusschere	Walt Bellamy	Willis Reed	Patrick Ewing
	1959	1955	1969	1971	vs. PHI	1970	1994
	vs. SYR	vs. BOS	vs. BAL	vs. ATL	1968	vs. BAL	25 games
15.5	14.7	17.5	15.8	16	17.7	11.72	
Assists	16	28	51	44	63	73	156
	Ray Williams	Mark Jackson	Walt Frazier	Maurice Cheeks	Mark Jackson	Walt Frazier	Walt Frazier
	1978	1989	1969	1990	1989	1970	1970
	vs. CLE	vs. PHI	vs. BAL	vs. BOS	vs. CHI	vs. LAL	19 games
8	9.3	12.8	8.8	10.5	10.4	8.2	
Steals	7	11	10	15	13	19	42
	M.R. Richardson	Walt Frazier	Mark Jackson	Darrell Walker	Marcus Camby	Derek Harper	Derek Harper
	1981	1975	1988	1984	1999	1994	1994
	vs. CHI	vs. HOU	vs. BOS	vs. DET	vs. IND	vs. IND	23 games
3.5	3.67	2.5	3	2.17	2.71	1.83	
Blocks	4	11	13 (2)	15	18	30	76
	Bill Cartwright	Patrick Ewing	Patrick Ewing	Patrick Ewing	Marcus Camby	Patrick Ewing	Patrick Ewing
	1983	1996	1994	1992	1999	1994	1994
	vs. NJN	vs. CLE	vs. NJN	vs. DET	vs. IND	vs. HOU	25 games
2	3.67	3.25	3	3	4.29	3.04	
Points Individual	68	71	113	213	175	204	547
	Bob McAdoo	Walt Frazier	Willis Reed	Bernard King	Carmelo Anthony	Bernard King	Patrick Ewing
	1978	1975	1969	1984	2013	1984	1994
	vs. CLE	vs. HOU	vs. BAL	vs. DET	vs. BOS	vs. BOS	25 games
34	23.7	28.3	42.6	29.2	29.1	21.9	
Points Team	241	325	454	591	679	786	2219
	1978	1989	1969	1990	1968	1970	1994
	vs. CLE	vs. PHI	vs. BAL	vs. BOS	vs. PHI	vs. LAL	25 games
	120.5	108.3	113.5	118.2	112.3	112.3	88.8
Fewest Points Team	170	230	336	395	520	546	170
	1953	1947	2004	1953	2000	1951	1953
	vs. BAL	vs. CLE	vs. NJN	vs. MIN	vs. IND	vs. ROC	vs. BAL
	85	76.7	84	79	86.7	78	85

Numbers in parentheses indicate the number of games in which a player or team has reached a given total (if more than one).

Single-Game Playoff Bests

Knickerbockers

Points	Points			Pts
	FG	3P	FT	
1. Bernard King, vs. Detroit, Apr. 22, 1984	19	0	8	46
Bernard King, at Detroit, Apr. 19, 1984	18	0	10	46
3. Patrick Ewing, vs. Detroit, May 12, 1990	14	0	17	45
4. Patrick Ewing, vs. Boston, May 4, 1990	18	0	8	44
Bernard King, vs. Boston, May 11, 1984	16	0	12	44
Bernard King, at Detroit, Apr. 27, 1984	17	0	10	44
7. Bernard King, vs. Boston, May 6, 1984	17	0	9	43
Willis Reed, vs. Baltimore, Apr. 2, 1969	15	0	13	43
9. Carmelo Anthony, at Boston, Apr. 19, 2011	14	4	10	42
10. Carmelo Anthony, vs. Miami, May 6, 2012	15	1	10	41
Bernard King, vs. Detroit, Apr. 25, 1984	15	0	11	41
Bob McAdoo, at Cleveland, Apr. 12, 1978	17	0	7	41
13. Bernard King, at New Jersey, Apr. 20, 1983	16	0	8	40
Cazzie Russell, vs. Philadelphia, Mar. 27, 1968	17	0	6	40

Rebounds

Rebounds	Total
1. Willis Reed, vs. Baltimore, Apr. 2, 1970	36
2. Dave DeBusschere, vs. Baltimore, Mar. 26, 1970**	24
3. Charles Oakley, vs. New Jersey, May 1, 1994	24
4. Harry Gallatin, at Boston, Mar. 20, 1951	23
5. Willis Reed, vs. Philadelphia, Mar. 22, 1968	23

Assists

Assists	Total
1. Walt Frazier, vs. L.A. Lakers, May 8, 1970	19
2. Walt Frazier, at Baltimore, Mar. 30, 1969	17
3. Mark Jackson, vs. Chicago, May 11, 1989	16
4. Mark Jackson, vs. Chicago, May 14, 1992	15
5. Done four times	14

Opponents

Points	Points			Pts
	FG	3P	FT	
1. Michael Jordan, at Chicago, May 31, 1993	18	6	12	54
2. Sam Jones, vs. Boston, Mar. 28, 1967	19	0	13	51
3. Michael Jordan, at Chicago, May 14, 1989	12	0	23	47
4. Michael Jordan, vs. Chicago, May 11, 1996	17	2	10	46
5. Wilt Chamberlain, at Los Angeles, May 6, 1970	20	0	5	45
6. Michael Jordan, at Chicago, May 5, 1996	17	1	9	44
7. Michael Jordan, at Chicago, May 17, 1992	15	0	12	42
8. Michael Jordan, at Chicago, May 19, 1989	14	1	11	40
Michael Jordan, at Chicago, May 13, 1989	14	1	11	40
Kelly Tripucka, vs. Detroit, Apr. 22, 1984	15	0	10	40
Elvin Hayes, vs. Capital, Mar. 29, 1974	19	0	2	40

Rebounds

Rebounds	Total
1. Bill Bridges, vs. Atlanta, Mar. 27, 1971	36
2. Wes Unseld, vs. Baltimore, Mar. 29, 1970	34
3. Kareem Abdul-Jabbar, at Milwaukee, Apr. 17, 1970	31
4. Wes Unseld, vs. Baltimore, Mar. 26, 1970**	31
5. Done three times	29

Assists

Assists	Total
1. Rajon Rondo, vs. Boston, Apr. 22, 2011	20
2. Jerry West, at L.A. Lakers, May 1, 1970*	18
3. Done four times	16

All-Time Individual Playoff Highs

Knickerbockers

Points.....	46.....	Bernard King.....	vs. Detroit.....	Apr. 22, 1984
Minutes.....	58.....	Bernard King.....	at Detroit.....	Apr. 19, 1984
Field Goals Made.....	19.....	Walt Bellamy.....	vs. Philadelphia**.....	Mar. 27, 1968
Field Goals Made, No Misses.....	7.....	Harry Gallatin.....	at Boston**.....	Mar. 26, 1952
Field Goals Attempts.....	35.....	Bernard King.....	vs. Detroit.....	Apr. 22, 1984
Field Goals Attempted, No Makes.....	11.....	Phil Jackson.....	vs. Boston.....	Apr. 18, 1973
3-Point Field Goals Made.....	7.....	Carmelo Anthony.....	at Boston*.....	Apr. 28, 2013
3-Point Field Goals Attempted.....	11.....	Bernard King.....	at Detroit.....	Apr. 19, 1984
Free Throws Made.....	17.....	Bill Walker.....	at Boston.....	Apr. 19, 2011
Free Throws Attempted.....	20.....	Harry Gallatin.....	vs. Rochester.....	Apr. 11, 1951
Offensive Rebounds.....	12.....	John Starks.....	at Indiana*.....	May 11, 1995
Defensive Rebounds.....	17.....	Derek Harper.....	at Cleveland.....	May 4, 1995
Total Rebounds.....	36.....	Allan Houston.....	at Miami.....	May 18, 1997
Assists.....	19.....	John Starks.....	at Indiana*.....	May 11, 1995
Assists, No Turnovers.....	11.....	John Starks.....	at Houston.....	Jun. 22, 1994
Steals.....	7.....	Patrick Ewing.....	vs. Detroit.....	May 12, 1990
Turnovers.....	9.....	Carmelo Anthony.....	at Boston*.....	Apr. 28, 2013
Blocked Shots.....	8.....	Latrell Sprewell.....	at Atlanta.....	May 20, 1999
		Charles Oakley.....	at Chicago.....	May 15, 1994
		Charles Oakley.....	vs. Detroit.....	May 12, 1990
		Willis Reed.....	vs. Baltimore.....	Apr. 2, 1970
		Walt Frazier.....	vs. L.A. Lakers.....	May 8, 1970
		Maurice Cheeks.....	vs. Boston.....	May 2, 1990
		Patrick Ewing.....	vs. Boston.....	May 4, 1990
		Darrell Walker.....	at Detroit.....	Apr. 17, 1984
		Anthony Mason.....	at Indiana.....	Jun. 3, 1994
		Patrick Ewing.....	vs. Houston.....	Jun. 17, 1994

Opponents

Points.....	54.....	Michael Jordan.....	at Chicago.....	May 31, 1993
Minutes.....	58.....	Wilt Chamberlain.....	vs. Philadelphia**.....	Mar. 27, 1968
Field Goals Made.....	20.....	Wilt Chamberlain.....	at L.A. Lakers.....	May 6, 1970
Field Goals Made, No Misses.....	8.....	Tom Kozelko.....	vs. Capital.....	Apr. 12, 1974
Field Goals Attempts.....	35.....	Michael Jordan.....	at Chicago*.....	May 11, 1996
3-Point Field Goals Made.....	8.....	Michael Jordan.....	at Chicago.....	May 5, 1996
3-Point Field Goals Attempted.....	13.....	Ray Allen.....	vs. Boston.....	Apr. 22, 2011
Free Throws Made.....	23.....	Reggie Miller.....	vs. Indiana.....	May 29, 2000
Free Throws Attempted.....	28.....	Reggie Miller.....	vs. Indiana*.....	May 10, 1998
Offensive Rebounds.....	10.....	Michael Jordan.....	at Chicago.....	May 14, 1989
Defensive Rebounds.....	17.....	Michael Jordan.....	at Chicago.....	May 14, 1989
Total Rebounds.....	36.....	Dennis Rodman.....	vs. Chicago.....	May 12, 1996
Assists.....	20.....	Elvin Hayes.....	at Capital.....	Apr. 10, 1974
Assists, Turnovers.....	12.....	Derrick Coleman.....	vs. New Jersey.....	May 1, 1994
Steals.....	6.....	Bill Bridges.....	vs. Atlanta.....	Mar. 27, 1971
Turnovers.....	9.....	Rajon Rondo.....	vs. Boston.....	Apr. 22, 2011
		Dennis Johnson.....	vs. Boston.....	May 6, 1988
		Done 7 times		
		Alonzo Mourning.....	vs. Miami.....	May 14, 2000
		Alonzo Mourning.....	at Miami.....	May 9, 1997
		Mark Price.....	vs. Cleveland.....	Apr. 29, 1995
		Hakeem Olajuwon.....	vs. Houston.....	Jun. 12, 1994
		Artis Gilmore.....	vs. Chicago.....	Mar. 31, 1981

Playoff Triple-Doubles

Knickerbockers

Player	Opponent	Date	Pts	Reb	Ast
Dick McGuire.....	vs. Syracuse.....	Apr. 5, 1952.....	14.....	12.....	13.....
Walt Frazier.....	vs. Boston.....	Apr. 10, 1969.....	26.....	11.....	12.....
Walt Frazier.....	vs. Milwaukee.....	Apr. 13, 1970.....	10.....	12.....	14.....
Walt Frazier.....	vs. L.A. Lakers.....	Apr. 27, 1970.....	11.....	12.....	11.....
Walt Frazier.....	at L.A. Lakers.....	Apr. 26, 1972.....	14.....	12.....	11.....

Opponents

Player	Opponent	Date	Pts	Reb	Ast
John Havlicek.....	at Boston.....	Apr. 9, 1969.....	15.....	12.....	12.....
Kareem Abdul-Jabbar.....	vs. Milwaukee.....	Apr. 13, 1970.....	38.....	23.....	11.....
Elgin Baylor.....	at L.A. Lakers*.....	Apr. 29, 1970.....	13.....	12.....	11.....
John Havlicek.....	at Boston.....	Apr. 19, 1972.....	26.....	13.....	11.....
Larry Bird.....	at Boston.....	May 13, 1984.....	39.....	12.....	10.....
Dennis Johnson.....	vs. Boston.....	May 6, 1988.....	19.....	10.....	12.....
Michael Jordan.....	vs. Chicago*.....	May 9, 1989.....	34.....	10.....	12.....
Larry Bird.....	at Boston.....	Apr. 26, 1990.....	24.....	18.....	10.....
Scottie Pippen.....	at Chicago.....	May 17, 1992.....	17.....	11.....	11.....
Michael Jordan.....	vs. Chicago.....	Jun. 2, 1993.....	29.....	10.....	14.....
Mark Jackson.....	at Indiana.....	May 13, 1998.....	22.....	14.....	13.....
Rajon Rondo.....	vs. Boston.....	Apr. 22, 2011.....	15.....	11.....	20.....

Playoff Four-Point Plays

Knickerbockers

Name	Opponent	Date	Fouled By
1. Trent Tucker.....	at Chicago.....	May 19, 1989.....	Craig Hodges
2. Larry Johnson.....	vs. Indiana.....	Jun. 5, 1999.....	Antonio Davis

Opponents

Name	Opponent	Date	Fouled By
1. Ron Harper.....	vs. Chicago.....	May 12, 1996.....	Willie Anderson
2. Dan Majerle.....	vs. Miami.....	May 14, 1999.....	Charlie Ward
3. Jason Kidd.....	at New Jersey.....	April. 20, 2004.....	Anfernee Hardaway

Playoff Comebacks and Leads Lost

Biggest Comeback from Halftime Deficit in Victory 15 points, May 19, 2000 vs. Miami
Trailed, 45-30 – Won, 72-70, Game Six – Eastern Conference Semifinals

Biggest Comeback After Three Quarters in Victory 16 points, Apr. 22, 1973 vs. Boston
Trailed, 72-56 – Won, 117-110 (2OT), Game Four – Eastern Conference Finals

Biggest Comebacks in Victory Since 1969-70

Deficit	Opponent	Date	Game	Series	Deficit Score	Quarter	Time	Final Score
18.....	vs. Miami.....	May 19, 2000.....	Game Six.....	Eastern Conference Semifinals.....	43-25.....	2.....	2:02.....	72-70
17.....	vs. Boston**.....	Apr. 22, 1973.....	Game Four.....	Eastern Conference Finals.....	72-55.....	3.....	0:43.....	117-110
16.....	vs. Toronto.....	Apr. 26, 2000.....	Game Two.....	Eastern Conference First Round.....	53-37.....	3.....	7:08.....	84-83
16.....	vs. L.A. Lakers.....	May 4, 1970.....	Game Five.....	NBA Finals.....	51-35.....	2.....	2:11.....	107-100

Largest Lead Lost at Halftime in Defeat 18 points, Apr. 27, 1983 at Philadelphia
Led, 59-41 – Lost, 98-91, Game Two – Eastern Conference Semifinals

Largest Lead Lost After Three Quarters in Defeat 12 points, Jun. 1, 1994 vs. Indiana
Led, 70-58 – Lost, 93-86 – Game Five – Eastern Conference Finals

All-Time Playoff Team Highs

Knicks			Opponents		
Field Goals Made	57	vs. Milwaukee Apr. 20, 1970	63	at Boston Apr. 28, 1990	
Field Goals Attempted	131	at Syracuse Mar. 15, 1959	120	at Boston Mar. 26, 1967	
Field Goal Percentage	630	vs. Cleveland Apr. 25, 1995	670	at Boston Apr. 28, 1990	
3-Point Field Goals Made	17	at Cleveland Apr. 25, 1996	14	vs. Boston Apr. 22, 2011	
3-Point Field Goals Attempted	30	Done three times	33	at Indiana May 11, 2013	
Free Throws Made	51	vs. Baltimore* Mar. 26, 1949	47	vs. Baltimore* Mar. 26, 1949	
Free Throws Attempted	64	vs. Baltimore* Mar. 26, 1949	66	vs. Philadelphia Mar. 30, 1968	
Offensive Rebounds	28	vs. Indiana Jun. 5, 1994	26	at Philadelphia Apr. 16, 1978	
Defensive Rebounds	44	at Detroit* Apr. 27, 1984	49	at Philadelphia Apr. 16, 1978	
Total Rebounds	87	vs. Baltimore Apr. 2, 1970	81	at Philadelphia** Mar. 27, 1968	
Assists	43	vs. Boston May 4, 1990	46	at Boston Apr. 28, 1990	
Personal Fouls	48	at Syracuse* Mar. 26, 1950	53	vs. Baltimore* Mar. 26, 1949	
Steals	18	vs. Boston May 4, 1990	17	at Charlotte** May 14, 1993	
Turnovers	27	Done three times	35	vs. Indiana May 9, 1995	
Blocked Shots	10	Done three times	12	at Philadelphia Apr. 18, 1978	
Points, Game	135	vs. Boston May 4, 1990	157	at Boston Apr. 28, 1990	
Points, First Quarter	38	Done four times	41	at Boston Apr. 28, 1990	
Points, Second Quarter	45	vs. Boston Mar. 19, 1955	42	at Chicago May 3, 1989	
Points Third Quarter	38	Done two times	42	at Boston Apr. 28, 1990	
Points, Fourth Quarter	39	vs. Baltimore Apr. 6, 1970	41	Done four times	
Points, Single Overtime Period	46	Done two times	22	at L.A. Lakers May 1, 1970	
Points, First Half	69	Done two times	74	at Boston Apr. 28, 1990	
Points, Second Half	83	at Philadelphia** March 27, 1968	83	at Boston Apr. 28, 1990	

All-Time Playoff Team Lows

Knicks			Opponents		
Field Goals Made	22	vs. Miami May 3, 2012 at Indiana May 28, 1994	21	at Cleveland May 1, 1995 vs. New Jersey May 1, 1994	
Field Goals Attempted	55	vs. Cleveland May 1, 1996	53	vs. Cleveland Apr. 29, 1995	
Field Goal Percentage	319	vs. Miami May 3, 2012	269	vs. Baltimore Apr. 2, 1970	
3-Point Field Goals Made	0	Done 12 times	0	Done 19 times	
3-Point Field Goals Attempted	0	Done two times	0	Done five times	
Free Throws Made	3	at Boston Apr. 26, 2013	6	at Baltimore Apr. 4, 1973	
Free Throws Attempted	8	at Boston Apr. 26, 2013	8	at Cleveland Apr. 25, 1996	
Offensive Rebounds	2	at Boston Apr. 19, 1974	2	vs. Cleveland Apr. 29, 1995	
Defensive Rebounds	16	at Indiana May 11, 1995	16	vs. Cleveland Apr. 27, 1995	
Total Rebounds	24	at Indiana May 11, 1995	23	vs. Detroit Apr. 24, 1992	
Assists	8	vs. Miami May 3, 2012 at San Antonio Jun. 18, 1999	7	at Atlanta May 20, 1999 vs. Baltimore Apr. 16, 1971	
Personal Fouls	12	vs. Charlotte May 9, 1993	13	vs. Baltimore Done two times	
Steals	1	Done three times	1	Done two times	
Turnovers	5	at Cleveland Apr. 25, 1996	6	Done three times	
Blocked Shots	0	Done nine times	0	Done five times	
Points, Game	67	at Miami Apr. 28, 2012 at San Antonio Jun. 18, 1999	66	vs. Atlanta May 24, 1999	
Points, First Quarter	12	at Cleveland May 1, 1995	10	at Boston May 3, 2013	
Points, Second Quarter	8	at Indiana May 31, 2000	11	vs. Miami May 12, 2000	
Points Third Quarter	9	at Philadelphia Apr. 27, 1983	10	vs. Capital Apr. 12, 1974	
Points, Fourth Quarter	10	vs. Miami May 14, 1999	8	vs. Boston Apr. 20, 2013	
Points, Single Overtime Period	4	at Charlotte** May 14, 1992	6	Done three times	
Points, First Half	30	vs. Miami May 19, 2000	27	at Boston May 3, 2013	
Points, Second Half	28	Done two times	23	vs. Boston Apr. 23, 2013	

Since 1954-55 Season

High/Low Scoring Playoff Games

Knicks Highest Scoring Games					Opponents Highest Scoring Games				
Pts.	Opponent	W/L	NYK-Opp	Date	Pts.	Opponent	W/L	NYK-Opp	Date
135	vs. Boston	W	135-108	May 4, 1990	157	at Boston	L	128-157	Apr. 28, 1990
132	at Cleveland	W	132-114	Apr. 12, 1978	140	at Boston	L	110-140	Mar. 21, 1967
132	vs. Milwaukee	W	132-96	Apr. 20, 1970	138	at Philadelphia**	L	132-138	Mar. 27, 1968
132	at Philadelphia**	L	132-138	Mar. 27, 1968	137	vs. Philadelphia	L	126-137	Apr. 20, 1978
129	vs. Boston	W	129-96	Apr. 18, 1973	135	at L.A. Lakers	L	113-135	May 6, 1970

Knicks Lowest Scoring Games (since 1954-55)					Opponents Lowest Scoring Games (since 1954-55)				
Pts.	Opponent	W/L	NYK-Opp	Date	Pts.	Opponent	W/L	NYK-Opp	Date
67	at Miami	L	67-100	Apr. 28, 2012	66	vs. Atlanta	W	79-66	May 24, 1999
67	at San Antonio	L	67-80	Jun. 18, 1999	70	vs. Miami	W	72-70	May 19, 2000
68	at Indiana	L	68-88	May 28, 1994	70	at Atlanta	W	77-70	May 20, 1999
70	vs. Miami	L	70-87	May 3, 2012	71	vs. Boston	W	87-71	Apr. 23, 2013
71	at Indiana	L	71-82	May 11, 2013	73	Done two times			

High/Low Combined Scoring Playoff Games

Highest Combined Score					Lowest Combined Score (since 1954-55)				
Pts.	Opponent	W/L	NYK-Opp	Date	Pts.	Opponent	W/L	NYK-Opp	Date
285	at Boston	L	123-157	Apr. 28, 1990	142	vs. Miami	W	72-70	May 19, 2000
270	at Philadelphia**	L	132-138	Mar. 27, 1968	145	vs. Atlanta	W	79-66	May 24, 1999
263	vs. Philadelphia	L	126-137	Apr. 20, 1978	147	at San Antonio	L	67-80	Jun. 18, 1999
252	vs. Syracuse	L	123-129	Mar. 13, 1959	147	at Atlanta	W	77-70	May 20, 1999
250	Done two times				150	vs. Miami	W	77-73	May 11, 1997

Playoff Scoring Margins

All-Time Biggest Wins					All-Time Worst Losses				
Pts.	Opponent	W/L	NYK-Opp	Date	Pts.	Opponent	W/L	NYK-Opp	Date
36	vs. Milwaukee	W	132-96	Apr. 20, 1970	41	at Chicago	L	85-126	Apr. 25, 1991
34	vs. Detroit	W	109-75	Apr. 24, 1992	40	at Philadelphia	L	90-130	Apr. 16, 1978
33	vs. Boston	W	129-96	Apr. 18, 1973	35	at Detroit	L	77-112	May 8, 1990
27	vs. Boston	W	135-108	May 4, 1990	33	at Miami	L	67-100	Apr. 28, 2012
26	vs. Indiana	W	105-79	May 7, 2013	32	at Houston	L	86-118	Apr. 12, 1975

All-Time Game Sevens (7-8)

Date	Opponent	W/L	Score	Round
Apr. 21, 1951	at Rochester	L	75-79	NBA Finals
Apr. 25, 1952	at Minneapolis	L	65-82	NBA Finals
Apr. 6, 1970	vs. Baltimore	W	127-114	Eastern Division Semifinals
May 8, 1970	vs. L.A. Lakers	W	113-99	NBA Finals
Apr. 19, 1971	vs. Baltimore	L	91-93	Eastern Conference Finals
Apr. 29, 1973	at Boston	W	94-78	Eastern Conference Finals
Apr. 12, 1974	vs. Capitol	W	91-81	Eastern Conference Semifinals
May 13, 1984	at Boston	L	104-121	Eastern Conference Semifinals
May 17, 1992	at Chicago	L	81-110	Eastern Conference Semifinals
May 22, 1994	vs. Chicago	W	87-77	Eastern Conference Semifinals
Jun. 5, 1994	vs. Indiana	W	94-90	Eastern Conference Finals
Jun. 22, 1994	at Houston	L	84-90	NBA Finals
May 21, 1995	vs. Indiana	L	95-97	Eastern Conference Semifinals
May 18, 1997	at Miami	L	90-101	Eastern Conference Semifinals
May 21, 2000	at Miami	W	83-82	Eastern Conference Semifinals

The Fourth Estate



Media Information

Jonathan Supranowitz (Vice President, Public Relations).....	(212) 465-6243
Gregg Schwartz (Director, Media Relations).....	(212) 465-6469
Derek Lapinski (Manager, Media Relations).....	(212) 465-6463
Shakeemah Simmons-Winter (Coordinator, Public Relations).....	(212) 631-5596
Ryan Watson (Vice President, Communications, MSG Sports).....	(212) 465-5945

Knicks PR office.....	(212) 465-6471	Training Center PR office.....	(212) 485-7061
John F.X. Condon Press Room.....	(212) 465-8893		

Welcome to the 2017-18 Knickerbockers season, the 50th anniversary of the team's move into the current Madison Square Garden. Here are a few guidelines which we hope will assist you in your coverage this season:

Credentials: Three media credentials are honored for admission to the Garden: 1) Knicks 2017-18 season working media passes; 2) Knicks daily passes (good for that specific game only), and 3) 2017-18 NBA identification card. Knicks and/or NBA season working media passes must include the headshot of the bearer. Holders of daily passes may be asked to submit a valid government-issued photo ID. **NO OTHER CREDENTIALS WILL BE HONORED.**

Application for season or game credentials may be made by emailing knicks.credentials@msg.com and must be submitted by your outlet's editor. Requests for single game credentials must be made by e-mail to the Knicks' office at least 48 hours prior to game time. **Day-of-game requests will likely not be honored.** When applying for the first time, requests from magazines and weekly newspapers, websites, radio and TV stations must be made by an editor and **must include copies of the publication and web analytics (if applicable).** Applying for credentials does not guarantee confirmation. When in the Garden, media members must wear their credentials in clear sight at all times. All credentials are non-transferable. **Please adhere to the above to avoid embarrassing situations for both yourself and for us.**

Coaches Pre and Post-Game: Knicks Head Coach Jeff Hornacek will conduct his pre and post-game media sessions in the Press Conference Room, located down the hall from the visitors' lockerroom, on the fifth floor. A multi-box/amplification system will be set up. The pregame session will take place 105 minutes prior to tip-off (for example, 5:45 p.m. for a 7:30 game). During post-game coach's media sessions, priority must be given to those media on deadline (print and live broadcast), and interviews should be limited to game comments during the deadline crunch.

Game-Day Interviews: Participating radio and TV stations/networks are strongly urged to conduct their game-day interviews at the morning shootaround, rather than at the arena prior to the game.

Locker Rooms: Both the Knicks and visitors' locker rooms are located at court level on the 33rd Street (player benches) side of the Garden. As per NBA regulations, the Knicks' locker room will be open for a 30-minute period, ending 45 minutes prior to game time (for example, the room will be open from 6:15 p.m. to 6:45 p.m. for a 7:30 start). The room will reopen within 15 minutes after the final buzzer. During post-game media sessions, priority must be given to those media on deadline (print and live broadcast), and interviews should be limited to game comments during the deadline crunch. **Your cooperation is asked in maintaining a working atmosphere in the locker rooms at all times. Any media members using their credentials for the purpose of obtaining autographs or taking photographs for personal use will have their credentials immediately revoked. Photos are not allowed to be taken in the locker room.**

Notes: Game notes are available in the John F.X. Condon Press Room beginning two hours prior to game time. (For visiting media, game notes, credentials, media guide and recent news clips will be delivered to their hotel the night before, or the morning of, the game.) Game notes, running sheets, quarter-by-quarter sheets and box scores are all available from the Knicks gamenight staff, as well as in the press workroom during and after the game. Post-game quotes, notes, practice information and boxscores of other NBA games will be available in the press workroom as soon as possible after the game.

Parking: There is no media parking area at Madison Square Garden. However, there are numerous pay indoor and outdoor parking areas in the immediate vicinity.

Phones: Media wishing to order a phone line for their exclusive use should call Paul Durante of Garden Telecommunications at (212) 465-6319, and must also inform Knicks PR so that a specific location can be assigned. Due to the quick changeover for other Garden events, all post-game stories should be filed from the press workroom and not from the press seats.

Photographers: Positions for credentialed photographers are numbered and located on the baselines at the Seventh Avenue and Eighth Avenue ends of the Garden, as well as in sections 108/109WC. There are no photo positions along the sidelines. Freelance photographers will not be credentialed unless they are on specific assignment from a magazine or daily newspaper. **No "roving" passes are issued and photographers cannot shoot from anywhere outside their assigned spot. If you do not have a spot, you will have to work out of the press room.**

Please Note The Following Photo Regulations:

- Please consult the posted photo charts for your assigned positions.
- Please do not move from your assigned photo positions during game action. Movement is permitted only during timeouts and quarter breaks.
- Please shoot only from your assigned positions unless cleared to move by a Knicks PR representative.
- Please do not move into any photo position marked "Reserved."
- Messengers are not permitted to sit at courtside.
- Please store all coats, jackets and extra equipment in the press room.
- Please keep your courtside equipment to a bare minimum.
- All still and TV photographers must observe the NBA's mandatory "Five-Foot Lane" rule.

Baseline photo positions are extremely limited. Due to frequent national TV coverage of Knicks home games, additional space must be reserved for hand-held TV cameras and will greatly reduce the available space for still photographers.

In addition to the "Five-Foot Lane" rule, please be aware of other NBA-enforced regulations: All still and TV cameras must have rubber-capped lenses. Cameras mounted on the basket stanchion must be set back at least four inches from the edge of the padding. Cameras mounted behind the backboard cannot be visible inside the target box from any angle. Tripods and remote cameras placed on the court surface are not permitted. Use of flash is not permitted.

Pre-Game Court Timing: The playing court and apron must be cleared of all credentialed media (other than courtside broadcast positions) with no more than thirty minutes (30:00) remaining on the pre-game clock. Only photographers with designated floor spots may remain on the baselines after the 30-minute pre-game mark.

The League Office may make exceptions to the above on a case-by-case basis for broadcasters doing stand-up live shots, which, if approved, must take place on the baselines inside the designated photographer boxes and may not interfere with other broadcasts or player warm-ups.

Mounted Camera Heights: In the continued interest of player safety, any camera mounted on a stanchion must be at least eight feet high and must be properly padded.

Photographer Vests: All local and national photographers and videographers shooting from the baselines must wear team-issued vests. Vests must be dark in color and marked with a team logo. Vests may be collected after games to be re-used throughout the season. Please note that no photographer will be provided a vest unless his or her camera has a rubber lens hood.

Practices: Knicks practice sessions are held at **Madison Square Garden Training Center in Greenburgh, NY**, located in Westchester County approximately 28 miles north of New York City.

Players will be available on the court for 15-30 minutes after practice. Player availability will be preceded by a media session with Coach Hornacek.

Knicks practices are always subject to last-minute change and/or cancellation. Media covering practice should always call the Knicks PR office to confirm times before trekking to Greenburgh.

The Road to Greenburgh: Here are the suggested routes to MSG Training Center:

Northbound, from Manhattan West Side: Henry Hudson Parkway to Saw Mill River Parkway North to exit marked "Saw Mill River Road-Eastview." Bear right on Saw Mill River Road for approximately ¼ mile.

Northbound, from Manhattan East Side: FDR Drive North over Willis Ave. Bridge to Major Deegan Expressway North to NY State Thruway North to Saw Mill River Parkway North to exit marked "Saw Mill River Road-Eastview." Bear right on Saw Mill River Road for approximately ¼ mile.

Northbound, from Long Island: Whitestone Bridge into the Bronx, then bear left off the bridge to the Hutchinson River Parkway North. Take northbound Hutchinson River Parkway to I-287 West (Cross Westchester Expressway) to Saw Mill River Parkway North. Take northbound Saw Mill River Parkway to exit marked "Saw Mill River Road-Eastview." Bear right on Saw Mill River Road for approximately ¼ mile.

Southbound from upstate NY: I-684 or Taconic State Parkway South to Saw Mill River Parkway South to exit marked "Saw Mill River Road-Eastview." Bear left on Saw Mill River Road for approximately ¼ mile.

Eastbound from New Jersey: New York State Thruway across Tappan Zee Bridge to Route 287 East (Cross Westchester Expressway) to Exit 1, "Saw Mill River Parkway-North." Stay on Saw Mill River Parkway for approximately two miles to exit marked "Saw Mill River Road-Eastview." Bear right on Saw Mill River Road for approximately ¼ mile.

Westbound from Connecticut: From Route 287 West, take Exit 3 onto Sprain Brook Parkway North to exit marked "100C-100 Eastview." Go left on Route 100C for approximately one mile. Bear right on Saw Mill River Road and follow for approximately ¼ mile.

Press Entrance: Madison Square Garden's press entrance (8 Penn Plaza) is located on the southeast corner of 33rd Street and 8th Avenue. Day-of-game credentials may be picked up there starting two hours prior to game time.

Use the press elevator to enter the Garden arena. The locker rooms and court are located on level five, the John F.X. Condon Press Room on level six.

Press Room: Named in memory of the legendary public address voice of the Garden, the John F.X. Condon Press Room is located on the first promenade level of the Garden at 33rd Street and Eighth Avenue (behind the Knicks' bench, one level up). From the press entrance, take the elevator directly to level six.

The **fifth floor** dining area (hot and cold entrees) opens 90 minutes prior to game time. The press workroom is located above the dining area, with work stations for print, photo and broadcast media. **The press workroom is for the exclusive use of working media filing on deadline. Please confine all social gatherings, arguments, debates and other such conversations to the dining area, so that a professional atmosphere can be maintained in the workroom. If you are not a working media member filing on deadline, please show a sense of professionalism and leave the work area for those who are.**

Your \$8 contribution to the press room will benefit "Garden of Dreams Foundation," the 501 C 3 non-profit charity that works closely with the Knicks and Rangers to make dreams come true for kids in crisis. Thank you for your support.

Your press room hosts are Joe Pinto, Tom Matthews, Anthony DiGiovanni, Jason Adamita, Melanie Jacknow, Nicole Aquila and Deb Van.

Seating: There are three working press sections: 215P, 31st Street Bridge (located between Tower A & B) and 223P. Home and visiting English radio remain in section 223P, while Spanish radio is on the 31st Street Bridge.

Please check the seating chart located in the Press Room to see where you will be seated. If you are not listed on the chart, you can watch the game from the press room.

Taxi: Taxi service is readily available virtually 24 hours a day at various points around the Garden, especially at the main entrance to Penn Station (Seventh Avenue between 31st and 33rd Streets) and immediately outside the 8 Penn Plaza press entrance (southeast corner of 33rd Street and Eighth Avenue, across from the Post Office).

Television Regulations:

Live Shots: Stations intending to produce live shots from the Garden must inform Knicks PR and MSG Electricians at (212) 465-6194 for appropriate coverage. All in-arena taping and live shots must be concluded by one hour prior to game time.

Game Footage: With the exception of NBA Entertainment, TV crews are not permitted to shoot game footage. All requests for game footage must be made through NBA Entertainment.

Electricians: Any TV stations or organizations whose equipment is not battery-operated must use MSG Electricians for connection to power. Call (212) 465-6194 for more information.

Public Relations


Jonathan Supranowitz Vice President, Public Relations

Currently in 18th season with Knickerbockers...Promoted to current position on Jun. 1, 2006...Joined Knicks in September 2000 as manager of media relations and promoted to director of media relations on Nov. 6, 2001, following five seasons with the original Charlotte Hornets, starting in the 1995-96 season...Responsible for all aspects of communication for the team and serves as main liaison for local and national media...Travels regularly with the team, and is also main club contact at MSG Training Center...Responsible for all day-to-day operations of the department...Brooklyn-native from historic Canarsie section, returned home after five years with the Hornets' PR staff, the last two as assistant director of public relations...Prior, worked three years with N.J. Nets, starting as PR intern in 1992...Has worked directly with 18 Naismith Memorial Basketball Hall of Famers over the past 25 NBA seasons...47 years old; holder of BA degree (Mathematics) from Brooklyn College and graduate of Canarsie HS...Prior to NBA career, worked two years as staff writer at New York Newsday and also served as PR coordinator for National Pro-Am City Leagues Association...Proudly resides in Westchester County, with wife Heather, sons Jakob Kyle and Reed Winfield and cat Mario Pistachio...Original Westchester Knicks season-ticket holder.


Gregg Schwartz Director, Media Relations

Entering 10th full-season, 11th season overall with the Knickerbockers...Joined the organization on Feb. 25, 2008 and promoted to manager prior to the 2011-12 season and director prior to the 2013-14 season...Travels with the team regularly and serves as a liaison to local, national and international media...Oversees pre- and post-game locker room access, as well as media coverage at All-Star Weekend, NBA Draft and NBA Summer League...Authors press releases, assists with various statistical and basketball operations projects and oversees setup of media work areas and the preparation of media hotel packets...Supervises the Game Night staff and stats crew...Creator of This Date In Knicks History...Previously, spent one year (2007-08) with the New York Jets PR staff as a graduate assistant after working as a producer for ABC Sports Radio Network (2005-07) and as a fantasy baseball writer for MLB.com (2006)...Graduated from Indiana University in 2005 with BS in Sports Communications and minor in business...Worked for the Hoosiers football team and student radio station, WIUS...Hosted a weekly sports talk show and did play-by-play for numerous IU basketball, baseball and soccer games...Born and raised in Marlboro, NJ...Resides in Morris County, New Jersey with wife Lauren and their golden doodle puppy Maddie.


Derek Lapinski Manager, Public Relations

Entering seventh season overall with the Knickerbockers...Joined the organization on December 29, 2011 and promoted to manager in September of 2014...Prepare and execute game notes, post-game notes, visiting team hotel packets and many different team and individual statistical projects...Implement and oversee the development and progression of the student associate program...Travel part-time and assist in the locker room pre/post game...Interned with the Knickerbockers in 2011 in the Public Relations Department...Spent time as a Public Relations intern with the Philadelphia 76ers after interning with 97.5 The Fanatic, a sports radio station based out of Philadelphia, PA...Graduated from Temple University with a BS in Sports Management and a minor in business...Born in Silver Spring, MD and raised in Cherry Hill, NJ...Currently reside in the Township of Lyndhurst in New Jersey.


Shakeemah Simmons-Winter Coordinator, Public Relations

Entering fourth full season with the Knickerbockers...Joined the organization on Oct. 13, 2014...Oversees all media credentialing and responsible for coordinating off the court publicity plans for players and the organization...Manages Sweetwater Clifton "City Spirit" Award and Dave DeBusschere Award...Former Knicks PR Student Associate, 2013-14...Former intern and production assistant at "The Wendy Williams Show", 2012...Attended High School in Bushkill, PA...Earned a Bachelor of Arts degree in Communications from Cheyney University of Pennsylvania in 2012 and a Master of Science degree in Public Relations and Corporate Communications from New York University in 2015...Member of Alpha Kappa Alpha Sorority Incorporated...Native of, and resides in, Jersey City, NJ with husband Matthew.


Dennis D'Agostino Team Historian and Writer

Based in Southern California, currently in 31st season with Knicks...Enjoyed 12-year fulltime tenure in team's PR department - ending as director of publications and broadcast services - prior to relocating in 1999...Honored by his peers with 2000 Marc Splaver/Howie McHugh "Tribute to Excellence" Award, given annually by NBA PR Directors Association for long and distinguished service (only recipient in award's two-decade history to be primarily associated with Knicks)...Primary contributor to Knicks publications and MSG Transformation 366 Days/Defining Moments projects; has appeared on *MSG Profiles*, *50 Greatest Moments at MSG* and *MSG Defining Moments*...Author of four books; his latest, *Keepers of the Game: When the Baseball Beat was the Best Job on the Paper* (Potomac Books 2013), was 2014 nominee for Seymour Media presented by SABR...Wrote highly-acclaimed *Garden Glory: An Oral History of the New York Knicks* (Triumph Books 2003)...Oversaw media arrangements for two NBA Finals (1994 and 1999) and 1998 NBA All-Star Game at MSG...Three-decade-plus association with Knicks surpassed only by late Jim Wergeles among all-time NYK PR personnel...Has assisted NBA PR staff at last 18 NBA Finals and 15 of last 16 All-Star Games...Joined Knicks in 1987 following five years (1983-87) as NY Mets' assistant PR director, earning World Championship ring in 1986...Served five years (1978-83) on NY sports desk of The Associated Press...Member of Society for American Baseball Research...In 2017, marked third season as an MLB official scorer at Dodger Stadium and second as statistician/historian on Dodgers Radio Network...Serves as statistician/historian on Fox, ABC, Turner and ESPN coverage of MLB and NBA...1978 Fordham graduate...NYC native lives in Huntington Beach, CA with his wife, Los Angeles Times sports columnist Helene Elliott, the 2005 winner of the Hockey Hall of Fame's Elmer Ferguson Award for distinguished hockey journalism.


Ryan Watson Vice President, Communications, MSG Sports

Currently in his sixth season at Madison Square Garden...In his role, he oversees all public relations activities for the business side of the Knicks, NHL's Rangers, WNBA's Liberty, NBA G League's Westchester Knicks and MSG's esports franchises, as well as the marketing partnership sales for the teams and the Arena. Additionally, he handles publicity opportunities for each team...Creates and executes media strategies for all teams, players and organization with a focus on garnering press coverage in trade, business, consumer and lifestyle media...Prior to joining Madison Square Garden, worked at SPORTS ILLUSTRATED as a Senior Publicist (2009-2012) after working at Dan Klores Communications (2005-2009)...Graduated from Marist College in 2005 with a BA degree in Communications...Born, raised and currently resides in Manhattan.



Rebecca Taylor, MSG Photos

Broadcast

**Mike Breen** TV Play-By-Play

One of basketball's signature voices celebrates his 26th season overall as MSG Network play-by-play announcer, his 14th campaign exclusively on the TV side...Served five years as radio play-by-play voice, then moved to TV side in 1997-98 and worked both medium thereafter...In addition to Knicks duties, calls NBA action on ABC and ESPN...Has called the last 12 NBA Finals (2006-17), working last year's Warriors/Cavs classic alongside former Knicks coach Jeff Van Gundy and floor leader Mark Jackson...Seven-time New York area Emmy winner: including 2008 and 2014 for live play-by-play... Winner of 2017 Dick McGuire Knicks Legacy Award...Prior to taking over Knicks radio play-by-play in 1992-93, hosted pre- and post-game shows over MSG Radio...1998 New York State Sportscaster of the Year...In past years, called NBA on Turner Sports, and NFL and Arena Football on NBC...Called NBC play-by-play of NBA for five years, as well as three WNBA Finals...Has worked five Olympics for NBC, including basketball at the 2008 Beijing Games...Fixture on WFAN's popular, nationally-syndicated "Imus In The Morning" show from 1988-99...Joined WFAN in 1989 after career at SportsChannel, co-hosting its "Sports Nightly" show...Fordham graduate...Heavily involved in The Garden of Dreams Foundation...Has completed three NYC Marathons.

**Walt Frazier** TV Analyst

Hall of Fame floor general of Knicks' two championship teams is now one of the League's senior broadcast analysts, currently in his 29th overall season on NYK broadcast team, 20th on the TV side...Following nine seasons as radio color analyst, moved to the television side in 1998-99...Iconic figure in Big Apple sports history...Named among the 50 Greatest Players in NBA History as part of the League's Golden Anniversary celebration in 1996...Seven-time NBA All-Star, his retired No. 10 hangs from the Garden rafters... Elected to Naismith Basketball Hall of Fame in 1987 and to the Garden's Walk of Fame in 1996; winner of 2016 Dick McGuire Knicks Legacy Award...Eight-time New York area Emmy winner (including in 2016 as subject of MSG's "Friday Night Knicks" groundbreaking documentary "Clyde: 70 Years of Cool")...Unique phrasemaster spearheads "Clyde's Classroom," a comprehensive program in which he visits schools throughout the city and addresses youngsters on the importance of education...Active in Garden of Dreams Foundation's charity efforts...Founded the Walt Frazier Youth Foundation in 1996...Georgia native was elected to Atlanta Sports Hall of Fame in 2009...Prior to joining MSG, "Clyde" served as color analyst on NBA coverage on SuperStation TBS...Maintains an interest in several business ventures, including a bed-and-breakfast in St. Croix, Virgin Islands...Off-season businesses and vacation time in St. Croix served as basis for "The Other Side of Clyde" feature on MSG's *NYK Way* in summer 2005...Spokesman for NBA's national Dribble to Stop Diabetes campaign...Opened his new restaurant-sports bar, Clyde Frazier's Wine and Dine, on West 37th St. in early 2012...In 2016, named president of the groundbreaking Champions Basketball League, in which retired NBA greats compete again in major league competition nationwide...Author of *The Game Within The Game* (Hyperion, 2006) and the legendary *Rockin' Steady: A Guide to Basketball and Cool*, originally published by Prentice-Hall in 1974 and re-released in an updated edition by Triumph Books in 2010.

**Ed Cohen** Radio Play-By-Play

Newest member of Knicks broadcast team joins NYK for his first season of radio play-by-play in 2017-18...Called NY Liberty WNBA games and Cosmos soccer on MSG Network in 2017...Worked Knicks 2017 Summer League games for MSG alongside analyst Brendan Brown...Joined MSG and MSG Varsity in 2009...Extensive on-air experience with CBS Sports Network, Sirius Satellite Radio, Big Ten Network, ESPN3, ONE World Sports, SNY and the Atlantic 10 Network, primarily in college basketball...Prior to joining Liberty, served as radio voice of Rutgers women's basketball team and Manhattan College men's team...For ONE World, had wide-ranging duties as voice for Chinese Basketball Association, Continental Hockey League, Champions Hockey League, Cosmos soccer and baseball's legendary Tokyo Yomiuri Giants...Has also worked for NBA-TV, NHL Network and mlb.com...Called weightlifting play-by-play for NBC at 2016 Rio Olympics...Ithaca College graduate.

**Brendan Brown** Radio Analyst

A member of the MSG Network team since 2008 as a basketball analyst and writer, Brendan is in his ninth overall season as Knicks radio analyst...After several seasons of part-time and road game duties, succeeded 2014 Curt Gowdy Award-winner John Andariese on a fulltime basis in 2012-13...A staple of MSG's pre- and post-game TV coverage as the host of "Out of Town with Brendan Brown", in which he provides coverage and scouting reports of upcoming Knicks road opponents...Main information content producer for in-house scouting reports provided to MSG Network personnel throughout the season...NBA fixture for two decades as coach, scout and analyst...NBA career began in 1996 with four seasons as video coordinator-scout for New Jersey Nets...Served for five seasons (2001-05) as an assistant coach and advance scout for the Vancouver and Memphis Grizzlies, the last three alongside his father, Hall of Fame coach/contributor Hubie Brown. Key member of coaching staff when Grizz registered a 22-game improvement in the standings (from 28 wins to 50) under NBA Coach of the Year Hubie Brown in 2003-04...Playoff advance scout for Detroit Pistons under Flip Saunders in 2005-06...Joined Knicks in 2006 and served two seasons as an NYK regional advance scout before joining MSG Network as a writer and analyst...Prior to NBA career, was a member of Dave Odom's staff for Wake Forest's back-to-back ACC Championship teams of 1995 and 1996, which were led by future NBA star Tim Duncan...1993 graduate of Northwestern University's famed Medill School of Journalism.

**Rebecca Haarlow** Sideline Reporter

Currently in third season as Knicks sideline reporter on MSG...Owns impressive resume on both national and local levels...Joined MSG after stints with NFL Network, Fox Sports Network and Big Ten Network...Hosted NFL Network Now and worked as sideline reporter on Thursday Night Football after joining NFL Network in August 2011...NBA veteran has worked as TV sideline reporter for Clippers, Lakers and Trail Blazers as well as on national TNT telecasts...Extensive college football, basketball and track experience with Pac-12 and Big Ten, including the Pac-12 Men's Basketball Tournament and the Big Ten Men's and Women's Track and Field Championships...Chicago native competed in soccer, gymnastics, diving and track and field...Won Ivy League Heptathlon in track and field at Princeton, where she majored in American History...Had cameo role in 2014 Kevin Costner film *Draft Day*.

**Al Trautwig** TV Host

The signature voice and face of MSG Network is currently in his 29th season as host of Knicks pre- and post-game cablecasts...24-time New York area Emmy winner (including twice for "Friday Night Knicks")...Hosts popular "MSG Vault" series, unearthing rare video of some of the Garden's greatest moments, along with "Knicks Night Live", "Rangers Night Live" and "Hockey Night Live"...In past years, hosted issue-oriented "Angles" as well as "Heineken Jets Journal" and "MSG SportsDesk"...Anchored MSG Network's renowned Yankees broadcast team from 1989-2001...2000 New York State Sportscaster of the Year...Has also worked special assignments for ABC Sports, CBS Sports and NBC Sports...As synonymous with the Olympics as the five rings: the 2016 NBC Summer Games in Rio marked his 16th Games...Has also hosted NBC's Arena Football League Game of the Week, tennis US Open from Flushing Meadows for USA Network (including USA's Open farewell in 2008) and the Tour de France for Versus...Has hosted six New York City Marathon telecasts...Participated in nine Emmy Award-winning programs at ABC (1984-89), prior to joining MSG...Heavily involved in Garden of Dreams Foundation; serves as host of Foundation's annual telethon...Has portrayed himself in several films including 2016 smash hit blockbuster "Patriots Day"...Long Island native served as ABA Nets ballboy under late, legendary trainer Fritz Massmann, as well as Islanders stickboy.



Jeff Filippi
Senior Vice
President, Executive
Producer



Kevin Meininger
Senior Coordinating
Producer



Howie Singer
TV Director



Spencer Julien
TV Producer



Kenny Albert
TV Play-By-Play



Jill Martin
Halftime Reporter



Ford Knicks Post Game show, featuring Bill Pidto, Alan Hahn and Wally Szczerbiak

Radio History

Season	Announcers	Primary Outlet
1946-47	Marty Glickman, Sarah Palfrey Cooke	WHN 1050
1947-48	Marty Glickman, Stan Lomax	WHN 1050
1948-49	Marty Glickman, Connie Desmond	WMGM 1050
1949-50 - 1950-51	Marty Glickman, Bud Palmer	WMGM 1050
1951-52 - 1952-53	Marty Glickman, Johnny Most	WMGM 1050
1953-54	Marty Glickman, Burt Lee Jr.	WMGM 1050
1954-55	Marty Glickman, Jim Gordon	WMGM 1050
1955-56	Les Keiter, Jim Gordon	WINS 1010
1956-57	Marty Glickman, Les Keiter	WINS 1010
1957-58 - 1958-59	Les Keiter, Jim Gordon	WINS 1010
1959-60	Les Keiter, John Condon	WINS 1010
1960-61		No Coverage
1961-62	Les Keiter	WINS 1010
1962-63	Marty Glickman	WCBS 880
1963-64		No Coverage
1964-65	Lester Smith, Stan Lomax	WOR 710
1965-66	Bill Mazer	WNBC 660
1966-67	Don Criqui	WHN 1050
1967-68 - 1969-70	Marv Albert	WHN 1050
1970-71 - 1971-72	Marv Albert	WNBC 660
1972-73 - 1973-74	Marv Albert, John Andariese	WNBC 660
1974-75 - 1975-76	Marv Albert, John Andariese	WNEW 1130
1976-77 - 1981-82	Marv Albert, Richie Guerin, Bob Wolff	WNEW 1130
1982-83 - 1983-84	Marv Albert, John Andariese, Bob Wolff	WNEW 1130
1984-85	Marv Albert, John Andariese, Bob Wolff	WPAT 930
1985-86	Marv Albert, John Andariese, Bob Wolff	WNBC 660
1986-87 - 1987-88	Jim Karvellas, Ernie Grunfeld	WNBC 660
1988-89	Jim Karvellas, Ernie Grunfeld	WFAN 660
1989-90 - 1991-92	Jim Karvellas, Walt Frazier	WFAN 660
1992-93 - 1996-97	Mike Breen, Walt Frazier, John Minko	WFAN 660
1997-98	Gus Johnson, Walt Frazier, John Minko	WFAN 660
1998-99	Marv Albert, John Andariese, John Minko	WFAN 660
1999-2000	Marv Albert, John Andariese, Gus Johnson, Spencer Ross	WFAN 660
2000-01 - 2001-02	Mike Breen, John Andariese, Gus Johnson, Spencer Ross	WFAN 660
2002-03	Mike Breen, John Andariese, Gus Johnson	WFAN 660
2003-04	Mike Breen, John Andariese, Gus Johnson	WFAN 660
2004-05	Gus Johnson, John Andariese, Spencer Ross	ESPN Radio 1050
2005-06	Gus Johnson, John Andariese, Spencer Ross	ESPN Radio 1050
2006-07	Gus Johnson, John Andariese, Spencer Ross	ESPN Radio 1050
2007-08	Gus Johnson, John Andariese, Mike Crispino	ESPN Radio 1050
2008-09	Gus Johnson, John Andariese, Mike Crispino	ESPN Radio 1050
2009-10	Gus Johnson, John Andariese, Mike Crispino	ESPN Radio 1050
2010-11	Mike Crispino, John Andariese, Kenny Albert	ESPN Radio 1050
2011-12	Spero Dedes, John Andariese, Brendan Brown	ESPN Radio 1050
2012-13	Spero Dedes, Brendan Brown	ESPN Radio 98.7
2013-14	Spero Dedes, Brendan Brown	ESPN Radio 98.7
2014-15	Mike Crispino, Brendan Brown	ESPN Radio 98.7
2015-16	Mike Crispino, Brendan Brown	ESPN Radio 98.7
2016-17	Mike Crispino, Brendan Brown	ESPN Radio 98.7

Original list compiled by Dave Halberstam & Dick Barhold

When usually I came to visit him at dusk there was nothing to do. He stood in the shack, counting tickets and rubbing his belly. The radio was always on. "Man, have you dug that mad Marty Glickman announcing basketball games – up-to-midcourt-bounce-fake-set-shot, swish, two points. Absolutely the greatest announcer I ever heard." He was reduced to simple pleasures like these.

– From "On The Road" by Jack Kerouac

Television History

Season	Announcers	Primary Outlet
1946-47	Jack O'Reilly	WCBS-2
1947-48	Stan Lomax	WJZ-7
1948-49	Don Kellett	WOR-9, WPIX-11
1949-50	Stan Lomax	WABD-5, WPIX-11
1950-51	Curt Gowdy, Don Dunphy	WPIX-11
1951-52 - 1953-54	Bud Palmer	WPIX-11
1954-55 - 1955-56	Bob Wolff, Bud Palmer	WPIX-11
1956-57 - 1957-58	Bob Wolff, Sonny Hertzberg	WPIX-11
1958-59 - 1959-60	Bob Wolff	WPIX-11
1960-61 - 1961-62		No Coverage
1962-63 - 1963-64	Bob Wolff	WPIX-11
	Marty Glickman	RKO Phonovision (cable)
1964-65 - 1965-66	Bob Wolff	WOR-9
1966-67	Don Criqui	WOR-9
1967-68 - 1968-69	Bob Wolff, Jim Gordon	WOR-9
1969-70	Bob Wolff	WOR-9, Manhattan Cable
	Marty Glickman	Manhattan Cable
1970-71	Bob Wolff, Jim Gordon	WOR-9, Manhattan Cable
1971-72	Bob Wolff, Tommy Byrnes	WOR-9, Manhattan Cable
1972-73 - 1974-75	Bob Wolff, Cal Ramsey	WOR-9, Manhattan Cable
1975-76	Dick Stockton, Cal Ramsey	WOR-9, Manhattan Cable
1976-77 - 1978-79	Andy Musser, Cal Ramsey	WOR-9, Manhattan Cable
1979-80	Marv Albert, Cal Ramsey	WOR-9 (road)
	Andy Musser, Cal Ramsey	Manhattan Cable (home)
1980-81 - 1981-82	Marv Albert, Cal Ramsey	WOR-9 (road)
	Jim Karvellas, Cal Ramsey	MSG Network (home)
1982-83 - 1985-86	Marv Albert, Butch Beard	WOR-9 (road)
	Jim Karvellas, Butch Beard	MSG Network (home)
1986-87 - 1988-89	Marv Albert, John Andariese	WWOR-9, MSG Network
1989-90 - 1996-97	Marv Albert, John Andariese	MSG Network
1997-98	Mike Breen, John Andariese	MSG Network
1998-99 - 1999-2000	Mike Breen, Walt Frazier	MSG Network
2000-01 - 2002-03	Marv Albert, Walt Frazier, Mike Breen	MSG Network
2003-04	Marv Albert, Walt Frazier, Mike Breen, Doug Collins	MSG Network
2004-05	Mike Breen, Walt Frazier	MSG Network
2005-06	Mike Breen, Walt Frazier, Gus Johnson	MSG Network
2006-07	Mike Breen, Walt Frazier, Gus Johnson	MSG Network
2007-08	Mike Breen, Walt Frazier, Gus Johnson	MSG Network
2008-09	Mike Breen, Walt Frazier, Gus Johnson	MSG Network
2009-10	Mike Breen, Walt Frazier, Kenny Albert	MSG Network
2010-11	Mike Breen, Walt Frazier, Kenny Albert	MSG Network
2011-12	Mike Breen, Walt Frazier, Spero Dedes	MSG Network
2012-13	Mike Breen, Walt Frazier, Spero Dedes	MSG Network
2013-14	Mike Breen, Walt Frazier, Spero Dedes	MSG Network
2014-15	Mike Breen, Walt Frazier, Kenny Albert	MSG Network
2015-16	Mike Breen, Walt Frazier, Kenny Albert	MSG Network
2016-17	Mike Breen, Walt Frazier, Kenny Albert	MSG Network

George Kalinsky, MSG Photos



The World's Most Famous Arena



Gilmore's Garden, New York.

NYC

The images are endless, burning, unforgettable...Hope and Crosby on Opening Night...
 Willis Reed out of the tunnel for Game Seven...Pete Stemkowski in triple OT...
 19 straight points against Milwaukee...Sinatra in The Main Event...Ali and Frazier in The Fight...
 Ed-die, Ed-die...The Dunk...Patrick Ewing slamdunking the Knicks into the Finals...
 Mark Messier, Cup in hand, wiping out 54 years of frustration...LJ's four-pointer...The Great One's farewell...
 The Stones and The Dead and The King and Billy Joel and Elton John...
 and The Pope and Streisand and Carter and Clinton and Bush...

It could all only happen in one place...Not a mere building but a state of mind, now gloriously transformed into a state-of-the-art rallying point for all New York...The greatest of the great in sports, arts and entertainment, summed up in three words

MADISON SQUARE GARDEN

The World's Most Famous Arena

BEGINNINGS

The current Garden - located between 31st and 33rd Streets and Seventh and Eighth Avenues on Manhattan's West Side - is the fourth building (third site) to be named Madison Square Garden.

Garden I was located at Madison Square: 26th Street and Madison Avenue. It was originally opened in 1874 (at a cost of \$35,000) by the legendary P.T. Barnum as "Barnum's Monster Classical and Geological Hippodrome." However, it was soon renamed "Gilmore's Garden" when the lease was auctioned off to bandmaster Patrick S. Gilmore (the term "Garden" was used often during this period to denote a place of public gathering and entertainment).

The building, which had 28-foot walls without a roof, hosted a varied schedule of social and fraternal meetings, flower shows and commercial exhibitions. When Gilmore's lease expired in 1878, it was picked up - briefly - by W. M. Tileson. The following year, William Vanderbilt of the New York Central Railroad assumed control of the facility and officially renamed it "Madison Square Garden" on May 31, 1879. Featuring a sports and entertainment program that stressed such events as boxing and the National Horse Show, Garden I stood until its demolition in 1889.

Garden II was constructed on the site of Garden I, opening on Jun. 16, 1890 at a cost of \$1.5 million. It contained an 8,000-seat main arena, 1,500-seat concert hall, 1,200-seat theatre and the world's largest indoor swimming pool. The Spanish Renaissance-style structure was topped by its most famous feature: a 32-story tower and roof garden atop which stood Augustus Saint-Gauden's gold statue of Diana, Goddess of the Hunt.

Stanford White, the renowned architect who designed Garden II, also figured in its most famous - and infamous - event. On the night of Jun. 25, 1906, White was gunned down in the Garden's rooftop garden by Pittsburgh millionaire Harry Thaw, allegedly in revenge for White's long-standing affair with Thaw's wife, showgirl Evelyn Nesbit. The White-Thaw-Nesbit love triangle was ultimately immortalized in the 1955 film *The Girl in the Red Velvet Swing* - starring Ray Milland as White and Joan Collins as Nesbit - and in the recent best-seller *American Eve* by Paula Uruburu (Riverhead Books, 2008). Nesbit died in obscurity in California at age 81 in 1967.

Garden II hosted a sporting card heavy with boxing, wrestling, six-day bicycle races and horse shows, along with national events such as the 1924 Democratic National Convention, a marathon that lasted through 16 days and 103 ballots. Movie buffs will recall that in Orson Welles' 1941 classic *Citizen Kane*, Charles Foster Kane's acceptance of the 1916 New York gubernatorial nomination takes place at Garden II (although, obviously, it wasn't actually filmed there).

Garden II closed with a boxing card on May 5, 1925, followed by a mournful eulogy by ring announcer Joe Humphreys: "*Farewell to thee, o temple of fistiana. Farewell to thee, o sweet Miss Diana...*" The New York

Life Insurance Building (51 Madison Avenue) occupies the former site of Gardens I and II, while Diana found a new home at the Philadelphia Museum of Art.

Garden III - the "Old Garden" was built in just 249 days at 49th Street and Eighth Avenue under the watchful eyes of promoter Tex Rickard and architect Thomas Lamb. The fabled 18,000-seat arena, built at a cost of \$5.6 million, opened with a six-day bicycle race on Nov. 24, 1925, and for 43 years was America's premier sports and entertainment showplace. Ironically, Rickard did not live to see the blossoming of Garden III, suffering a fatal appendicitis attack on Jan. 6, 1929.

Anyone who ever set foot in the Old Garden remembers its unforgettable atmosphere...the sky-high balcony...the haze from decades of cigarette smoke...the main lobby, a schmooser's paradise...the marquee...G.O. Cards...the organ (played first by Gladys Gooding, later by Virginia Thomas)...the unmistakable voice of John Condon...the Nedick's and Adam Hats stores that flanked the main entrance...

Sports - especially basketball, hockey, boxing and track - would be the lifeblood of the Old Garden. But it also hosted entertainment extravaganzas ranging from the Ringling Bros. and Barnum & Bailey Circus and the Gene Autry Rodeo to star-studded spectacles like Mike Todd's 1957 anniversary party for his film *Around the World in 80 Days* and President John F. Kennedy's May 19, 1962 birthday party which featured Marilyn Monroe's breathless version of "Happy Birthday." On the screen, the Garden provided the inspiration (and title) for the 1932 Paramount epic *Madison Square Garden*, starring Jack Oakie and ZaSu Pitts, as well as the on-location backdrop for the harrowing final reel of John Frankenheimer's 1962 classic *The Manchurian Candidate*.

The Knicks played their first game at Garden III on Nov. 11, 1946, losing to the Chicago Stags, 78-68, in overtime. In the 22 years the Knicks played on 49th Street, they would record just six sellouts, including the most famous of all - the long-awaited pro debut of Bill Bradley against Detroit before 18,499 fans and a worldwide media contingent on Dec. 9, 1967.

Garden III played host to three NBA All-Star Games: in 1954, 1955 and 1968. And although the Knicks made the NBA Finals three straight years in 1951-52-53, the Old Garden never hosted a Finals game. Due to circus scheduling conflicts, all Finals games in those three seasons were moved to the 69th Regiment Army on Lexington Ave. The Garden didn't host an NBA Finals game until 1970, two years after the move to 33rd and Seventh.

The Knicks played their final game at the Old Garden on February 10, 1968, a 115-97 win over Philadelphia. The last event ever was the Westminster Dog Show, over Feb. 12-13, 1968. After the Old Garden was demolished, the site was used for years as a Kinney parking lot. The Worldwide Plaza office/apartment complex, which opened in 1989, now occupies the site.



1879-1889: 26th Street and Madison Avenue



1890-1925: 26th St. and Madison Ave.



1925-1968: 49th Street and Eighth Avenue



1968-Present: 33rd Street and Eighth Avenue

GARDEN IV

On **Nov. 3, 1960**, Garden president Irving Mitchell Felt announced plans for a new Madison Square Garden - **Garden IV** - to eventually be built at 33rd Street between Seventh and Eighth Avenues, atop Pennsylvania Station.

Prospective sites for a New Garden had been discussed throughout the mid- and late-'50s, especially the area at Columbus Circle which would eventually house the New York Coliseum and, ultimately, the Time Warner Center.

Then the Garden Corporation obtained the coveted "air rights" above Penn Station from the Pennsylvania Railroad in 1961. The Railroad had entertained the idea of selling Penn Station's air rights as far back as 1951, when faced with a \$72 million deficit. In 1955, Railroad president James Symes and famed real estate developer William Zeckendorf signed an agreement to option the Station's air rights for an industrial-commercial "Palace of Progress," with a new, renovated Penn Station below street level. When the project fell through, the Railroad sold the air rights to the Garden Corporation. Above-ground demolition of Penn Station began on Oct. 28, 1963, with new concrete poured starting on May 1, 1964.

The effort was not without its critics, one of whom called the destruction of Penn Station "an act of irresponsible public vandalism." Ultimately, Penn Station's legacy was the New York City Landmarks Preservation Commission, the guiding force behind a series of laws that today protect more than 1,000 individual city landmarks.

Garden IV opened as a glittering sports and entertainment showplace, with its distinctive circular, cable-suspended roof above the 19,000-seat arena, its 5,000-seat Felt Forum, 48-lane Bowling Center, 500-seat cinema, Hall of Fame Club, National Art Museum of Sport, 50,000-square foot Exposition Rotunda and 29-story office building (Two Penn Plaza) attached by a pedestrian mall.

The first element of the New Garden complex to open its doors was the Bowling Center, on Oct. 30, 1967. On Nov. 26, 1967, the Felt Forum opened with a performance of the Welsh and Scots Guards.

The "New Garden" itself officially opened on **Feb. 11, 1968**, when Bob Hope and Bing Crosby hosted "The Night of the Century," a star-studded salute to the USO. Three days later - Feb. 14, 1968 - the Knicks played their first game in their new home, a 114-102 victory over the San Diego Rockets in the nightcap of an NBA doubleheader.

INSIDE THE GARDEN

- Cost for design and construction of the present Garden was \$43 million.
- Garden IV was built by Turner Construction and the Del E. Webb Corporation. The building was designed by Charles Luckman, the fabled entrepreneur and architect who died in 1999. Luckman also designed the Los Angeles Convention Center, CBS Television City, the Prudential Center in Boston, the Johnson Space Center in Houston, and perhaps fittingly, The Forum in Los Angeles...which The Madison Square Garden Company acquired in 2011 and reopened as a state-of-the-art entertainment showplace in 2014 following a massive renovation-transformation.
- The Garden arena is 425 feet in diameter, 13 stories high, and occupies 820,000-square feet of real estate.
- Each of the four entrance/exit towers is over 100 feet high and contains at least 10 escalators.
- Seating capacity for Knicks basketball is currently 19,812, the highest basketball capacity figure in Garden history. The current figure was established at the completion of the Garden Transformation in 2013-14; it had previously been 19,033 in 2012-13 and the familiar 19,763 since 1991-92 (concurrent with the first Garden renovation from 1989-91). When the building first opened in 1968, listed seating capacity was 19,500.
- From February 4, 1993 to November 2, 2002, the Knicks compiled a streak of 433 consecutive home sellouts (regular season plus Playoffs, all at 19,763), the sixth-longest sellout streak in NBA history. Later, the Knicks recorded a streak of 269 consecutive home sellouts (from December 15, 2010 to March 5, 2017). Overall, the Knicks have averaged 19,000+ in home attendance in 23 of the last 25 seasons.
- The 2017-18 campaign will mark the Knicks' 50th full season (51st season overall) in Garden IV. The Garden is currently the second-oldest arena in the NBA. Only Oakland's Oracle Arena (originally opened in 1966 as the Oakland Coliseum Arena) is older. The Garden and Oracle Arena have both undergone extensive renovations over the last three decades, and on January 17, 2017, the Golden State Warriors broke ground on their new state-of-the-art arena and entertainment center in San Francisco. .The Chase Center, tentatively scheduled to open for the 2019-20 season.

And even though the original Penn Station passed into history a half-century ago, several of its features survive. Sculptor Adolph Weinman's bronze statue of Pennsylvania Railroad President Samuel Rea, which once overlooked the main waiting room of Penn Station, now stands proudly at the Seventh Avenue entrance to Two Penn Plaza. Two of Weinman's 22 concrete eagles, which had adorned the Station's outside perimeter for 53 years, guard Seventh Avenue in front of Two Penn. And a vintage Penn Station four-sided clocks now hangs over the 34th Street entrance to the LIRR.



From the lens of George Kalinsky

Left: Legendary organist Eddie Layton tickled the Garden ivories throughout the 1970s **Top Middle:** Gone but never forgotten: Garden legends John Condon (right) and Nat "Feet" Broudy **Bottom Middle:** Remembrance of things past: One of the two original Penn Station eagles that now guard the entrance to 2 Penn Plaza **Right:** Howard Cosell interviews Bill Bradley and Wills Reed during the construction of the new Garden

THROUGH THE YEARS

A look at the improvements/enhancements at Garden IV over the years:

1972: Garden IV becomes the first New York sports venue to install luxury boxes, formally named "Hall of Fame Lounges." The original deck of 11 luxury suites - each measuring 23x15 feet and accommodating 10 people - is installed above the mezzanine level on the 33rd Street side...Due to the ongoing luxury suite construction, basketball broadcast locations are moved to courtside and directly above center-court exit tunnels. Previously, they had been located in a two-level booth suspended from the roof.

1977: Original end zone scoreboards replaced by new 36-foot long scoreboards in each end zone, and smaller auxiliary boards on the facing of the mezzanine at center court. New boards feature tenth-of-a-second timing capabilities and black-and-white animated matrix boards.

1983: To comply with NBA television regulations that require all telecast to "shoot the bench," the basketball team benches and scorers' table moved from 31st Street side to 33rd Street side, and have remained there ever since.

1989-91: Over a three-year span, the Garden complex undergoes an extensive renovation program. Initially announced on Jan. 26, 1989, it is a multi-million dollar effort in which

- Each of the original red, orange, yellow, green and blue seats is removed and replaced. Primary color scheme is now purple and teal.
- Existing scoreboards are replaced by a new computerized system that features the eight-sided Center Display Board (37 feet wide at the top, 34 feet wide at the bottom), complete with "GardenVision" color replay screens and multi-colored end zone boards, by White Way Company of Chicago. It is the first eight-sided scoreboard in a major U.S. arena. Original Garden sound system is also completely overhauled, including the replacement of the original center-hung "sound cluster" with an entirely new system of speaker clusters affixed to the arena ceiling.
- Original Hall of Fame Lounges (luxury boxes) are removed and replaced by a completely new deck of 89 Club Suites that encircles the entire arena, including a double-deck of suites on the Seventh Avenue end.
- The Paramount, a state-of-the-art, 5,600-seat theatre which quickly becomes a hub of Big Apple live entertainment, is constructed on the former site of the Felt Forum (renamed The Theatre in 1995, the WaMu Theatre in 2007, The Theatre at Madison Square Garden in 2009). Fronting the main entrance is the Garden Walk of Fame, which opens in 1992.
- Two major dining facilities - The Club Restaurant and the Play-By-Play sports bar and restaurant - are constructed on the former site of the Bowling Center and the Hall of Fame Club.

• Garden exterior completely renovated, including the installations of animated color matrix boards above the Seventh Avenue entrance to Penn Station and the Eighth Avenue facade.

• Dramatic upgrades and improvements in virtually all other facets of the Garden, especially concession stands (including all-new Food Courts), locker rooms, press room, box office, Garden Team Store and broadcast facilities.

1995: Knicks and Rangers locker room areas are further renovated and expanded, including increased player/locker space, expanded training and x-ray facilities and individual offices for all coaches.

2000-08: Ongoing improvement program in the new century featured "GardenVision" upgraded to HDTV format and continued expansion of locker rooms, coaches offices, arena sound system, video facilities and exterior advertising capability. Also added were fan amenities including an all-new Team Store at Gate 75, the Garden Pub at Gate 70, The Prime Rib at Gate 76, and the Live at the Garden music museum/pub at Gate 66. New courtside Club seating for Knicks basketball was established in 2006, with an entirely new LED and Matrix center scoreboard and side out-of-town boards installed the following year.

The improvements and upgrades that opened the 21st Century at the Garden served as the prelude to one of the most ambitious arena projects in American history, formally announced on April 3, 2008 and completed in the autumn of 2013.

"New York is not a city. It is a set of cities, dozens of them, divided by caste, class, taste and blood. Most of us are welcome in a few of these cities, barred from others by tradition, or fear, or indifference, or income. But all of us hold safe conduct passes to The Garden. It is a center of experience for the same reason New York is: nothing is out of place there. Walk through a neighborhood of New York and you will find people who would never dream of setting foot in Carnegie Hall, the Empire State Building, the Fillmore East, Sunnyside Gardens, The Four Seasons, or the Bronx Zoo. Madison Square Garden is alien to none of us."

-Jeff Greenfield, 1974

A NEW ERA DAWNS...


In fall 2013 the three-year, historic Transformation of Madison Square Garden was completed, providing a significantly enhanced experience for customers, athletes, entertainers, suite holders and marketing partners, from the first row to the last. The project involved over 2.6 million man hours of union labor, the equivalent of at least 1,300 full-time jobs, creating as many as 3,700 union construction jobs. It also restored The Garden's iconic ceiling and pay homage to the building's storied history. The project's architect was Brisbin Brook Beynon, Construction Manager was Turner and Project Manager was JLL.

Extensive research and focus groups were conducted and the feedback was used to develop the plans for the Transformation. The transformed Garden attracts even more high profile sports and entertainment events, major concerts and awards shows, as well as provide new and unique opportunities for marketing partners to drive their business objectives - JPMorgan Chase has become The Madison Square Garden Company's first ever Marquee Partner and Anheuser-Busch, Coca-Cola, Delta Air Lines, Kia Motors and Lexus have signed on as Signature Partners. Some of the many major upgrades that fans experience, include:

- Beautiful new Chase Square Seventh Avenue entrance, which is nearly doubled the previous size and features interactive kiosks, retail, climate controlled space, and broadcast studio
- Public concourses doubling and tripling in size, some with spectacular city views
- New first-class food and beverage options available throughout the building featuring some of the best chefs and restaurants of New York
- Larger, more comfortable seats
- Improved upper bowl sightlines that puts patrons seven to 10 feet, or three rows, closer to the action
- Two new Chase Bridges that will provide one-of-a-kind views of the arena floor and offer a unique perspective for fans
- State-of-the-art lighting, sound and LED video systems in HD, and new fiber-optic cabling throughout the building
- New dressing rooms, locker rooms, green rooms, and production offices
- 50-percent more restroom facilities and 60-percent more food and beverage points of sale
- Corporate offerings: 58 Madison Level Suites that will be 40-percent larger and half the distance to the events and includes seats in the arena bowl, 20 Event Level Suites that offer a lounge/entertaining atmosphere and the best seats in the house, and 18 remodeled ninth level Signature Suites. There will also be several new all-inclusive club spaces, the 1879 Club presented by J.P. Morgan, the Delta Sky360 Club on the event level, and the Madison Club presented by Foxwoods on the seventh floor of the Arena.

Phase I of the Garden Transformation debuted for the 2011-12 season and included:

- New Lower Bowl seating area with larger, more comfortable seats
- Expanded Madison Concourse (sixth floor) with city views, more restrooms, additional retail locations and enhanced concession stands with new menus featuring Coca-Cola products and MSG Signature Collection's exclusive food items from leading chefs Jean-Georges Vongerichten and Andrew Carmellini, renowned restaurateur Drew Nieporent and Aquagrill's chef and owner Jeremy Marshall, along with offerings from Carnegie Deli and Hill Country Barbeque
- 20 new Event Level Suites offering a sophisticated atmosphere for entertaining and prime seating
- New Delta Sky360 Club offering exclusive dining options and views of athletes entering and exiting the locker room area



MSG IV construction, 1966

- New 1879 Club Presented by J.P. Morgan, a prestigious club featuring exclusive dining options, luxury amenities and the best seats in the house
- Open areas on the eighth floor concourse and new West Balcony (10th floor), which provide fans with direct views into the Arena bowl, as well as new seating, walkways and concession stands
- New Knicks and Rangers locker rooms and star dressing rooms

Phase II of the Transformation debuted for the 2012-13 season and included:

- New Upper Bowl seating area with more comfortable seats and significantly improved sightlines moving fans seven to 10 feet or three rows closer to the action
- Expanded Garden Concourse (eighth floor) with city views, more restrooms, additional retail locations and enhanced concession stands with new menus featuring Coca-Cola products and MSG Signature Collection food options
- New Lexus Madison Suite Level that features 58 suites that are larger, feature bowl seating, and are 50-percent closer to the action than before
- New all-inclusive Madison Club presented by Foxwoods with seating in the Arena and exclusive club space available for corporations and individuals looking to entertain at Knicks and Rangers games as well as other sports events at the Arena
- Return of the beloved Blue Seats (ninth floor)
- Homage to The Garden's storied history on the Madison Concourse with new "Garden 366" and "Defining Moments" exhibits

Phase III marked the completion of the Transformation, amenities that debuted during the 2013-14 season and included:

- New Chase Square Seventh Avenue entrance nearly double in size, featuring new interactive zones, retail locations, box office and a broadcast location
- Two spectacular new Chase Bridges are suspended above the floor for a one-of-a-kind view of the action
- New EIGHTEEN/76 Balcony (10th floor) offering a selection of new food and beverage options and a unique social gathering space with direct views into the Arena bowl
- New state-of-the-art GardenVision center-hung scoreboard
- New Signature Suite Level (ninth floor) featuring 18 completely remodeled suites with "center stage" views for concerts
- Restoration of the iconic Garden ceiling

Attendance Information

Season	Dates	Total	Average	Sellouts
1946-47	7	82,001	11,714	-
1947-48	12	167,787	13,982	-
1948-49	20	211,284	10,564	-
1949-50	16	186,882	11,680	-
1950-51	18	151,742	8,430	-
1951-52	16	140,746	8,797	-
1952-53	18	195,240	10,847	-
1953-54	19	221,079	11,636	-
1954-55	21	214,125	10,196	-
1955-56	21	246,756	11,750	-
1956-57	23	266,998	11,609	-
1957-58	22	247,632	11,256	1
1958-59	27	317,924	11,775	1
1959-60	30	335,578	11,186	1
1960-61	32	326,895	10,215	1
1961-62	33	265,153	8,035	-
1962-63	34	302,775	8,905	-
1963-64	35	293,704	8,392	-
1964-65	35	322,870	9,225	-
1965-66	34	369,812	10,877	-
1966-67	35	410,057	11,716	-
1967-68	37	534,568	14,448	2
1968-69	37	569,153	15,383	14
1969-70	41	761,226	18,566	26
1970-71	41	763,487	18,622	25
1971-72	41	785,298	19,154	26
1972-73	41	790,031	19,269	31
1973-74	41	784,433	19,133	25
1974-75	41	760,786	18,556	19
1975-76	41	672,745	16,408	7
1976-77	41	644,811	15,727	7
1977-78	41	626,815	15,288	6
1978-79	41	545,715	13,310	3
1979-80	41	508,597	12,405	6
1980-81	41	546,441	13,328	4
1981-82	41	444,189	10,834	-
1982-83	41	438,823	10,703	3
1983-84	41	495,944	12,096	6
1984-85	41	457,317	11,154	-
1985-86	41	592,486	14,451	4
1986-87	41	538,058	13,123	1
1987-88	41	586,752	14,311	8
1988-89	41	746,851	18,216	20
1989-90	41	730,432	17,815	27
1990-91	41	654,962	15,975	8
1991-92	41	731,371	17,838	16
1992-93	41	804,840	19,630	39
1993-94	41	810,283	19,763	41
1994-95	41	810,283	19,763	41
1995-96	41	810,283	19,763	41
1996-97	41	810,283	19,763	41
1997-98	41	810,283	19,763	41
1998-99	25	494,075	19,763	25
1999-00	41	810,283	19,763	41
2000-01	41	810,283	19,763	41
2001-02	41	810,283	19,763	41
2002-03	41	779,479	19,012	17
2003-04	41	785,739	19,164	26
2004-05	41	800,144	19,516	32
2005-06	41	776,176	18,931	24
2006-07	41	771,017	18,805	22
2007-08	41	783,739	19,116	21
2008-09	41	790,801	19,288	23
2009-10	41	799,640	19,503	26
2010-11	41	808,879	19,729	39
2011-12	33	652,179	19,763	33
2012-13	41	780,353	19,033	41
2013-14	41	812,292	19,812	41
2014-15	41	812,292	19,812	41
2015-16	41	812,292	19,812	41
2016-17	41	810,741	19,774	40
Total	2,526	40,545,243	16,051	1,157

All-Time NBA Sellout Streaks

Here are the top 10 all-time home sellout streaks in NBA history, entering the 2017-18 season:

Team	Streak	Dates of Streak
Portland Trail Blazers	814	Apr. 9, 1977 - Nov. 16, 1995
Dallas Mavericks	704	Dec. 15, 2001 through present
Boston Celtics	662	Dec. 1980 - May 5, 1995
Chicago Bulls	610	Nov. 20, 1987 - Nov. 3, 2000
Sacramento Kings	497	Oct. 25, 1985 - Nov. 4, 1997
New York Knicks	433	Feb. 4, 1993 - Nov. 2, 2002
Phoenix Suns	390	Feb. 3, 1990 - Feb. 7, 1999
Charlotte Hornets	371	Dec. 23, 1988 - Nov. 21, 1997
Sacramento Kings	354	Nov. 26, 1999 - Apr. 18, 2007
Los Angeles Lakers	320	Dec. 8, 2006 - Nov. 10, 2013

Knicks Home Arena Evolution

1946-47 through 1959-60: Knicks split their home schedule between Garden III (49th St. and 8th Ave.) and the 69th Regiment Armory (25th Street and Lexington Avenue)...In their inaugural season of 1946-47, Knicks play just seven home games at MSG... Due to circus conflicts, each of the Knicks' nine home games in the 1951, 1952 and 1953 NBA Finals is played at the Armory (the Garden did not host an NBA Finals game until 1970).
Jan. 16, 1960: Last Knicks game at 69th Regiment Armory (Knicks 132, Cincinnati 106; A-3,000)
1960-61: For the first time, Knicks play their entire home schedule at MSG.
Feb. 10, 1968: Last game at Garden III (Knicks 115, Philadelphia 97; A-18,499)
Feb. 14, 1968: First games at Garden IV (Boston 118, Detroit 96; Knicks 114, San Diego 102; A-17,639)
Feb. 14, 1991: Reached 20-million mark in all-time MSG attendance.
Apr. 10, 1997: Reached 25-million mark in all-time MSG attendance.
Jan. 24, 2004: Reached 30-million mark in all-time MSG attendance.
Dec. 20, 2016: Reached 40-million mark in all-time MSG attendance.

Garden III Sellouts

Over 22 seasons, the Knicks recorded just six regular season sellouts at the old 49th St. Garden. Here's the breakdown:

Date	Attendance	Notes
Feb. 10, 1968	18,499	Final game at Old Garden (vs. Philadelphia)
Dec. 9, 1967	18,499	Bill Bradley's pro debut (vs. Detroit)
Nov. 11, 1960	18,449	Knicks vs. Syracuse; Boston vs. Cincinnati (Russell vs. Robertson)
Feb. 23, 1960	18,496	Knicks vs. Minneapolis (Baylor); Boston vs. Philadelphia (Russell vs. Wilt)
Feb. 3, 1959	18,496	Knicks vs. Syracuse; Boston vs. St. Louis ('57, '58 Finals rematch)
Dec. 27, 1957	18,225	Knicks vs. Detroit; Boston vs. Philadelphia

Lowest Crowds, Garden III

1,300	Feb. 4, 1961 vs. St. Louis (snowstorm)
1,701	Mar. 22, 1966 vs. St. Louis
2,636	Feb. 7, 1967 vs. Los Angeles
2,976	Mar. 1, 1960 vs. Syracuse
3,215	Dec. 2, 1951 vs. Philadelphia
3,585	Dec. 31, 1963 vs. San Francisco

Lowest Crowds, Garden IV

6,514	Jan. 25, 1983 vs. Cleveland
6,917	Apr. 15, 1982 vs. Chicago
7,179	Apr. 1, 1982 vs. Cleveland

Madison Square Garden Training Center

With today's professional athletes having to compete at a higher level than ever before, the New York Knicks, along with the NHL's Rangers and WNBA's Liberty started to train year-round in the state-of-the-art Madison Square Garden Training Center in Greenburgh, NY in September of 2002. This facility is another proactive element of the organizations' continuing commitment towards supplying Madison Square Garden sports fans with the most competitive teams in their respective leagues.


Madison Square Garden Training Center offers the Knicks, Rangers and Liberty the opportunity to utilize the best equipment, the best training regimen, the best diets, the best environment – to elevate their performances when they open their respective schedules in the NBA, NHL and WNBA. The 105,000 square foot facility, set on 16 acres of private land in Westchester County, is equipped with well-appointed private areas and office space, exercise rooms with dedicated equipment for each team, the latest technology and first-class amenities.

The facility features two basketball courts and one NHL regulation-sized hockey rink. Each team's area within the Madison Square Garden Training Center includes:

- 1,800 square foot complete cardiovascular and weight room
- Steam rooms, whirlpool and cold plunge
- Players' lounges with leather sofas, lounge chairs, 42" High Definition Television, pool and ping pong tables and refreshment center.
- Gated parking lots located adjacent to a private entrance into the players' lounge.
- Tiered classrooms with high-back theater style seating
- State of the art video editing rooms
- Coaches' lounge/offices

The training center also features amenities to be shared by all teams, including a Hydro Worx 1000 aquatic therapy pool, a dining room with seating for 40 people and auxiliary locker rooms which can be utilized for visiting teams in need of additional practice time during their stay in New York.

Media accommodations include dedicated media rooms with workstations, pre-wired for phone and internet access, an interview room for one-on-one or small group interviews, as well as cabled locations for remote broadcast. The basketball courts and hockey rink are all equipped with dedicated seating for attending media.



MSG Photos

Knicks City Dancers



KNICKS CITY DANCERS™



Jess

Teddi

Michelle

Cajai

Molly



Divinity

Jamilah

Emily

Danielle

Mattison



Chloe

Katy

Leslie

Andrea

Tara



Abbey

Norby

Taylor

Kerry

Sydney



Jason McDonald

The World's Most Famous Arena

The World's Most Famous Arena

New York Liberty

On Oct. 30, 1996, New York was selected as one of eight charter members of the Women's Basketball Association (WNBA). Within four months, Carol Blazejowski, a member of the Naismith Basketball Hall of Fame, was named Vice President and General Manager for the New York franchise. Rebecca Lobo and Teresa Weatherspoon joined as the team's first players and the franchise name and logo were introduced.

The Liberty's and WNBA's first game was played on Jun. 21, 1997 in Los Angeles. Led by Head Coach Nancy Darsch, the Liberty defeated the L.A. Sparks, 67-57, before a crowd of 14,284 at the Great Western Forum. On Jun. 29, 1997, in front of a crowd of 17,780, the Liberty scored their first win at home, defeating Phoenix, 65-57.

The 2017 season marked the 21st season for the Liberty and the WNBA. On May 5, 2015, Basketball Hall of Famer Isiah Thomas was named team president, with responsibility for basketball and business operations, and is committed to using his considerable expertise to help further develop the Liberty, both on and off the court.

The team has finished first in the Eastern Conference six times and reached the WNBA Finals four times.

Year-By-Year Results

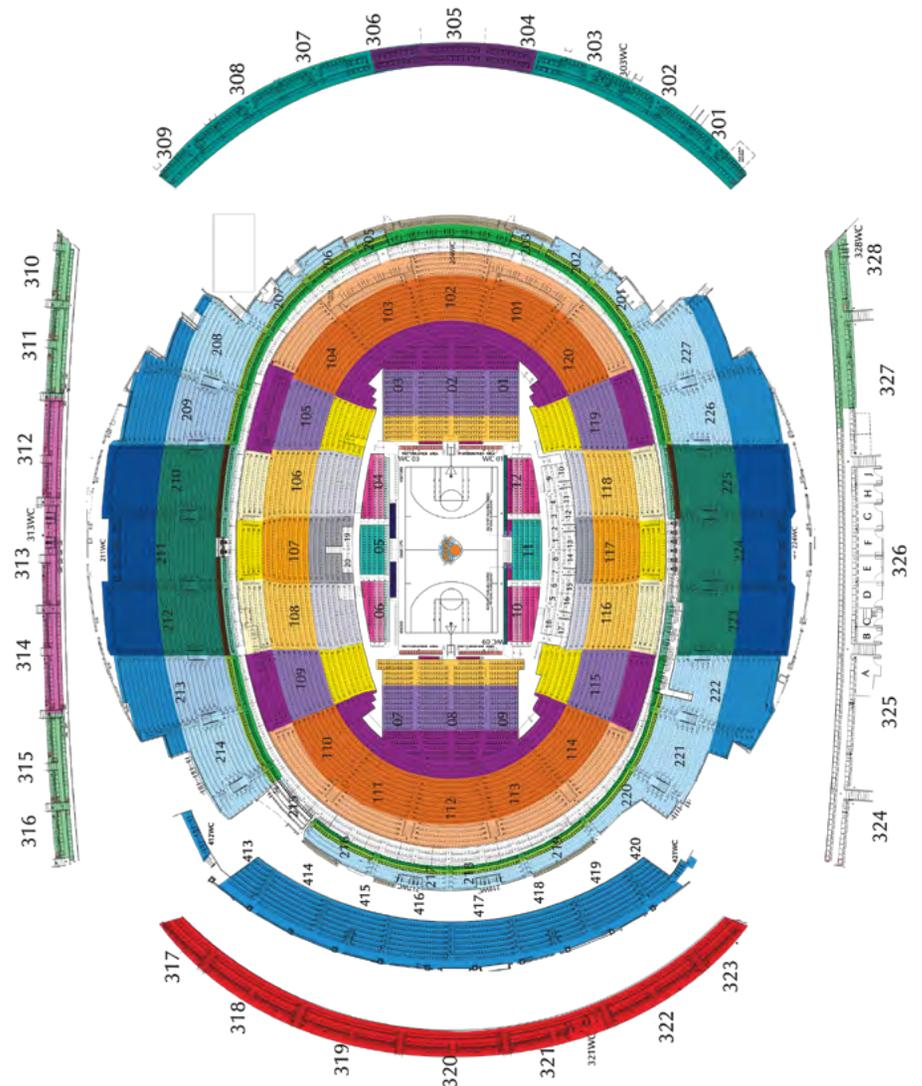
Season	Head Coach	Conference Finish	Regular Season			Playoffs		
			W	L	Pct.	W	L	Pct.
1997	Nancy Darsch	2nd/Eastern	17	11	.607	1	1	.500
1998	Nancy Darsch	3rd/Eastern	18	12	.600	-	-	-
1999	Richie Adubato	1st/Eastern	18	14	.563	3	3	.500
2000	Richie Adubato	1st/Eastern	20	12	.625	4	3	.571
2001	Richie Adubato	2nd/Eastern	21	11	.656	3	3	.500
2002	Richie Adubato	1st/Eastern	18	14	.563	4	4	.500
2003	Richie Adubato	6th/Eastern	16	18	.471	-	-	-
2004	Richie Adubato, 7-9 Pat Coyle, 11-7	2nd/Eastern	18	16	.529	2	3	.400
2005	Pat Coyle	3rd/Eastern	18	16	.529	0	2	.000
2006	Pat Coyle	5th/Eastern	11	23	.324	-	-	-
2007	Pat Coyle	4th/Eastern	16	18	.471	1	2	.333
2008	Pat Coyle	3rd/Eastern	19	15	.559	3	3	.500
2009	Pat Coyle, 6-11 Anne Donovan, 7-10	7th/Eastern	13	21	.382	-	-	-
2010	Anne Donovan	2nd/Eastern	22	12	.647	2	3	.400
2011	John Whisenant	4th/Eastern	19	15	.559	1	2	.333
2012	John Whisenant	4th/Eastern	15	19	.441	0	2	.000
2013	Bill Laimbeer	5th/Eastern	11	23	.324	-	-	-
2014	Bill Laimbeer	5th/Eastern	15	19	.441	-	-	-
2015	Bill Laimbeer	1st/Eastern	23	11	.676	3	3	.500
2016	Bill Laimbeer	1st/Eastern	21	13	.618	0	1	.000
2017	Bill Laimbeer	1st/Eastern	22	12	.647	0	1	.000
Totals			371	325	.533	25	33	.431

The World's Most Famous Arena



Rebecca Taylor, MSG Photos

2017-18 Seating Chart



The World's Most Famous Arena

Faces in the Crowd

Faces in the Crowd


The World's Most Famous Arena

The World's Most Famous Arena



Index

Topic	Pages	Topic	Pages
About The Madison Square Garden Company	4-5	MSG Network	302-303
Allen, Dr. Answorth	19	MSG Training Center	313
Arts, Jamal	72	Multiple Overtime Games	162
Atlanta Hawks	106	Naismith Memorial Basketball Hall of Fame	165
Attendance, 2016-17	93	National Basketball Association	100
Attendance, All-Time	312	NBA All-Star Game Participants	174
Award Winners, All-Time	170-171	NBA All-Star Weekend Participants	175
Award Winners, NBA 2016-17	103	NBA Championship Teams, Knicks	282
Baker, Ron	38-39, 181	NBA Court Dimensions	135
Basketball Operations	18	NBA Draft History - Top Five Picks	166-167
Beasley, Michael	40-41	NBA Draft, 2017	105
Boston Celtics	107	NBA Expansion & Dispersal Drafts	162
Brooklyn Nets	108	NBA Finals Teams, Knicks	283
Callahan, Dr. Lisa	19	NBA G League	100
Charlotte Hornets	109	NBA G League Assignments	156
Chicago Bulls	110	NBA G League Call-Ups	156
Chronology of Team Changes, 2016-17	96-97	NBA Officials	101
Cleveland Cavaliers	111	NBA Playoffs, 2017	102
Coaching Records, All-Time	139	New Orleans Pelicans	124
Coaching Records, Playoffs	287	New York Liberty	316
Comebacks & Leads Lost, All-Time	160	Noah, Joakim	55-58, 244
Comebacks, Playoffs	293	Ntilikina, Frank	59-60
Dallas Mavericks	112	Number of Players Used	156
Date Book	Special Insert	Numerical Roster	168-169
Denver Nuggets	113	O'Connor, David	9
Detroit Pistons	114	Oklahoma City Thunder	125
Dick McGuire Legacy Award	173	Olympic Team Participants	175
Different Starting Lineups	156	O'Quinn, Kyle	61-63, 245
Dolan, James L.	8	Orlando Magic	126
Dotson, Damyeen	42	Perry, Scott	11
Eisley, Howard	15, 206	Philadelphia 76ers	127
Faces In The Crowd	318-319	Phoenix Suns	128
Famous Firsts & Lasts	164	Portland Trail Blazers	129
Final Standings, 2016-17	101	Porzingis, Kristaps	64-66, 247
Foreign-Born Players	163	Postponed Games/Relocated Games	162
Forty-Point Club, All-Time	150	Public Relations Department	300-301
Four-Point Plays, All-Time	149	Radio History	304
Four-Point Plays, Playoffs	293	Rambis, Kurt	14, 279
Franchise Leaders, All-Time	147	Rathan-Mayes, Xavier	73
Franchise Leaders, Playoffs	289	Record When, 2016-17	91
Franchise Scoring, All-Time	146	Retired Jerseys	Special Insert
Front Office & Coaching Staff	138	Rookie Records	155
Games Core	16, 213	Roster, 2017-18	96
Game Sevens	295	Roster, All-Time	176-279
Game-By-Game, 2016-17	86-87	Sacramento Kings	130
Games Played Outside U.S. & Canada	163	San Antonio Spurs	131
Garden of Dreams Foundation	32-33	Scoring Margins, All-Time	157
Goenaga, Anthony	20	Scoring Margins, Playoffs	295
Golden State Warriors	115	Season Highlights, 2016-17	79-85
Hardaway Jr., Tim	43-44, 218	Season In Review, 2016-17	76-77
Hayes, Nigel	72	Seating Diagram	317
Hernandez, Willy	45-46, 219	Series' Highs, Playoffs	290
Highest/Lowest Combined Scoring Games, All-Time	157	Sessions, Ramon	67-68
Highest/Lowest Combined Scoring Games, Playoffs	295	Sichting, Jerry	17
Highest/Lowest Scoring Games, All-Time	157	Single-Game Bests, All-Time	150-151
Highest/Lowest Scoring Games, Playoffs	295	Single-Game Bests, Playoffs	291
Hinds, Roger	20	Starks, John	24, 260
Hornacek, Jeff	12-13	Streaks, Individual	160
Houston Rockets	116	Streaks, Team	161
Houston, Allan	22, 221	Table of Contents	3-3
In Memoriam	3	Team & Individual Superlatives, 2016-17	94-95
Index	320	Team Behind The Team	26-31
Indiana Pacers	117	Team Directory	6-7
Individual High Games, 2016-17	88	Team Highs & Lows at Present MSG	90
Individual Highs, 2016-17	89	Team Highs & Lows, 2016-17	90
Individual Highs, All-Time	152-153	Team Highs & Lows, All-Time	158
Individual Highs, Playoffs	292	Team Highs, Playoffs	294
Individual Leaders, NBA 2016-17	104	Team Statistics, 2016-17	78
Individual Miscellaneous Statistics, 2016-17	92	Team Statistics, All-Time	144-145
Individual Records at Present MSG, All-Time	154	Team Statistics, Playoffs	288
Ishikawa, Shimon	21	Television History	305
Jack, Jarrett	47	Ten-Day Contracts	156
Johnson, Larry	25, 226	Thomas, Lance	69-71, 264
Kanter, Enes	48	Top Individual Performances Off The Bench	151
Knickerbocker Story	Special Insert	Top Seasonal Marks	149
Knicks City Dancers	314-315	Toronto Raptors	132
Knicks In The Community	34-35	Triple-Double, Playoffs	293
Kornet, Luke	73	Triple-Doubles, All-Time	149
Kuzminskas, Mindaugas	49-50	Uniforms	Special Insert
Lee, Courtney	51-53, 231	Utah Jazz	133
Legends Night	172	Valencia, Ervin	19
Logos	Special Insert	Versus Opponents, Playoffs	289
Los Angeles Clippers	118	Washington Wizards	134
Los Angeles Lakers	119	Westchester Knicks	23
Madison Square Garden	308-311	What Is A Knickerbocker?	Special Insert
Malik, Mubarak	21	Whitman, Erika	21
Manpower Games Missed Due To Injury	156	Won-Loss Breakdown, All-Time	141
McDermott, Doug	54	Won-Lost Breakdown, 2016-17	78
Media Information	298-299	Year-By-Year Record	140
Memphis Grizzlies	120	Year-By-Year Results, Playoffs	284-287
Miami Heat	121	Year-By-Year Versus Opponents	142-143
Mills, Steve	10	Yearly Statistical Leaders	148
Milwaukee Bucks	122	Youngest/Oldest Players	155
Minnesota Timberwolves	123		



Andrew D. Bernstein, NBA/Getty Images

**NEW YORK
FOREVER**



2017-18 SEASON SCHEDULE

OCTOBER

SUN	MON	TUE	WED	THU	FRI	SAT
1	2	3	4	5	6	7
8	9	10	11	12	13	14
15	16	17	18	19 @OKC 8:00	20	21 DET 8:00
22	23	24 @BOS 7:30	25	26	27 BRO 7:30	28
29 @CLE 7:00	30 DEN 7:30	31				

NOVEMBER

SUN	MON	TUE	WED	THU	FRI	SAT
			1 ESP HOU 8:00	2	3 PHO 7:30	4
5 IND 7:30	6	7 CHH 7:30	8 @ORL 7:00	9	10	11 SAC 8:00
12	13 CLE 7:30	14	15 UTA 7:30	16	17 @TOR 7:30	18
19	20 LAC 7:30	21	22 TOR 7:30	23	24 @ATL 7:30	25 @HOU 8:00
26	27 POR 7:30	28	29 MIA 7:30	30		

DECEMBER

SUN	MON	TUE	WED	THU	FRI	SAT
					1	2
3 ORL 3:30	4 @IND 7:00	5	6 MEM 7:30	7	8	9 @CHI 8:00
10 ATL 7:30	11	12 ESP LAL 7:00	13	14 @BRO 7:30	15	16 OKC 7:30
17 @CHH 7:00	18	19	20	21 TNT BOS 8:00	22 @DET 7:00	23
24	25 PHI Noon	26	27 @CHI 8:00	28 @SAS 8:30	29	30 @NOP 7:00
31						

JANUARY

SUN	MON	TUE	WED	THU	FRI	SAT
	1	2 SAS 7:30	3 @WAS 7:00	4	5 ESP @MIA	6
7 @DAL 7:00	8	9	10 CHI 7:30	11	12 @MIN 8:00	13
14 NOP 3:30	15 @BRO 3:00	16	17 @MEM 8:00	18	19 @UTA 10:30	20
21 @LAL 3:30	22	23 @GSW 10:30	24	25 @DEN 9:00	26 @PHO 9:00	27
28	29 BRO 7:30	30 @BOS 8:00	31			

FEBRUARY

SUN	MON	TUE	WED	THU	FRI	SAT
				1	2 @MIL 8:00	3
4 ATL Noon	5	6 MIL 7:30	7	8 @TOR 7:30	9	10
11 @IND 5:00	12 @PHI 7:00	13	14 WAS 7:30	15	16 ★	17 ★
18 ★	19	20	21	22 @ORL 7:00	23	24 BOS 7:30
25 GSW 7:30	26	27	28			

MARCH

SUN	MON	TUE	WED	THU	FRI	SAT
				1	2 @LAC 10:30	3
4 @SAC 9:00	5	6 @POR 10:00	7	8	9 @MIL 8:00	10
11 TOR 1:00	12	13 DAL 7:30	14	15 PHI 7:30	16	17 CHH 7:30
18	19 CHI 7:30	20	21 @MIA 7:30	22	23 MIN 7:30	24
25 @WAS 5:00	26 @CHH 7:00	27	28 @PHI 7:00	29	30	31 DET 5:00

APRIL

SUN	MON	TUE	WED	THU	FRI	SAT
1	2	3 ORL 7:30	4	5	6 MIA 7:30	7 MIL 7:30
8	9 CLE 7:30	10	11 @CLE 8:00	12	13	14
15	16	17	18	19	20	21
22	23	24	25	26	27	28
29	30					

HOME AWAY

All games televised on MSG
Network unless otherwise noted.
All games listed are Eastern Standard Time.



KNICKS.COM @NYKNICKS #KNICKS



The city game. The city's team.

Seven decades of heroes and heroics.

That's the legacy and tradition of the New York Knickerbockers, a charter member of the National Basketball Association and one of the benchmark franchises of American sports.

— T H E —

KNICKERBOCKER

— S T O R Y —

It is a history that includes six of the 50 Greatest Players in NBA History - Patrick Ewing, Willis Reed, Walt Frazier, Dave DeBusschere, Earl Monroe and Jerry Lucas.

A tradition that embraces four of the 10 Greatest Coaches in League history, led by the legendary Red Holzman.

A legacy written across eight trips to the NBA Finals and two World Championships, with the fabled 1970 team cited as one of the 10 Greatest Teams in League annals.



THE BEGINNING

It all began on Jun. 6, 1946, when Madison Square Garden was granted a charter franchise

in the newly-formed Basketball Association of America. The legendary Ned Irish, who would

eventually be enshrined in the Basketball Hall of Fame in Springfield, was the Knicks' founding father and one of the infant circuit's pioneers.

The newly-christened Knickerbockers debuted on Nov. 1, 1946, edging the Toronto Huskies, 68-66, at famed Maple Leaf Gardens. Former Manhattan College mentor Neil Cohalan was the Knicks' first head coach, while Ossie Schectman, Stan Stutz, Jake Weber, Ralph Kaplowitz and Leo Gottlieb made up the inaugural starting lineup.


Ned Irish:
The Founding Father



LEAN YEARS

New York made the playoffs only once in a 10-year span from the late '50s into the '60s, a period in which Iona's Richie Guerin earned a permanent place in Knicks lore - and, in 2013, long-overdue election to the Basketball Hall of Fame - with his sensational scoring and hard-nosed play. A six-time All-Star with New York, Guerin was the first Knick to score 50 points in a game when he poured in 57 on Dec. 11, 1959 against Syracuse, just one of 13 40-point performances during his career. Willie Naulls, Ray Felix, Jumpin' Johnny Green and Ken Sears were also major Knick heroes in those days.

The head coaching assignments during that era were handled by Vince Boryla, Fuzzy Levane, Braun, Eddie Donovan, Gallatin and McGuire. Boryla, who played on the three straight East titlists of 1951-52-53, holds a unique place in Knicks history as the only man to serve the franchise as player, head coach and general manager.



THIS NEARLY WAS MINE

New York was playoff-bound in each of its first 10 seasons, nine of those under the leadership of Joe Lapchick, the coaching genius whose 326 career wins helped him carve a niche in the Hall of Fame.

The Knicks made three consecutive trips to the NBA Finals, in 1951, 1952 and 1953. But they would be denied the summit all three times: first by Rochester, and then by the dynastic Minneapolis Lakers in 1952 and 1953.

Carl Braun was the club's premier scorer during those early days, averaging 14.1 points over a career that spanned 12 seasons and five All-Star selections. Braun's teammates included Harry Gallatin, the ferocious rebounder who still holds the club record of 610 consecutive games played; the great Dick McGuire, who set a playmaking standard by leading the club in assists for seven straight seasons (1950-56), popular Ernie Vandeweghe and pioneer pro Nat "Sweetwater" Clifton. The greatness of the early Knicks has been certified with the enshrinements of Gallatin, Clifton and McGuire into the Hall of Fame, joining Lapchick and Irish.



Al Pucci



TAKE IT ALL!

Following a decade in the doldrums, the Knicks franchise would ultimately reach its zenith under William "Red" Holzman, the Hall of Fame coach who took over the reins in late 1967, just prior to the team's move from the venerable Old Garden on 49th Street to the gleaming New Garden above Penn Station. As Holzman assumed the helm, the team's "Golden Era" - which would include four 50-plus-win seasons, three Eastern Conference Championships and, of course, two NBA titles - was launched.

The Knicks climbed to basketball's pinnacle in 1969-70, riding a club record 18-game winning streak and a 60-22 regular season mark to the team's first NBA World Championship. Captain Willis Reed, the League's MVP, will forever be remembered for stepping onto the Garden court in spite of his severely injured

leg, to the deafening roar of a capacity crowd...the impetus for a stirring and decisive seventh game triumph in the Finals against the Los Angeles Lakers. With Reed scoring the Knicks' first two baskets and Walt Frazier adding 36 points and 19 assists, New York nailed down its first NBA title with a 113-99 Game Seven win, forever stamping May 8, 1970 as the ultimate red-letter day in team history.

Along with Reed's contributions, the unprecedented success was keyed by fabled teammates such as Frazier, Bill Bradley, Dave DeBusschere and Dick Barnett, along with "Minutemen" Mike Riordan, Cazzie Russell and Dave Stallworth. Smart drafting and shrewd trades by Holzman and General Manager Eddie Donovan - especially the fabled December 1968 acquisition of DeBusschere from Detroit - laid the foundation for success.



Holzman's club led the NBA in team defense five times over a six-year span from 1968-69 to 1973-74. The team captured the citizenry of the world's greatest basketball city, selling out the New Garden 26 times in 1969-70 after recording just six regular season sellouts in 22 seasons at the Old Garden.



From the lens of George Kalinsky

Earl "The Pearl" Monroe, a Knicks nemesis during his days with the Baltimore Bullets, joined the Knicks in 1971-72 and teamed with Frazier to form one of the greatest backcourts in NBA history. Also acquired to shore up the frontline was perennial All-Star Jerry Lucas.

In 1971-72, despite the season-long absence of Reed due to injury, the Knicks won the Eastern Conference title with Playoff wins over Baltimore and Boston. In 1972-73, Reed returned and a veteran Knick squad gutted its way to its second NBA Championship. They outlasted Boston in a classic Eastern Final series and then beat the Lakers in the Finals, becoming the first team in NBA history to defeat two 60-win teams en route to a title.

In tribute to the championship heroes, the retired numbers of Reed, Bradley, Frazier, Barnett, DeBusschere and Monroe hang from the Garden rafters. Reed, Bradley, Frazier, DeBusschere, Monroe and Lucas have all joined Holzman in the Springfield Hall of Fame.



From the lens of George Kalinsky



From the lens of George Kalinsky

SLUMP, THEN SURGE



Noren Trotman, NBAE/Getty Images

JACKPOT!


On Mother's Day 1985, the Knicks won the rights to Georgetown superstar Patrick Ewing in the first-ever NBA Draft Lottery. It would prove to be a major turning point in the club's history. Ewing authored 15 memorable years in New York, becoming an 11-time All-Star, the all-time club leader in virtually every category, and arguably, the greatest player to ever wear the orange and blue, a headline performer whose No. 33 would be hoisted to the Garden rafters in 2003. But a crippling 1985 knee injury to King set off a three-year dry spell in which the Knicks would win only 24, 23 and 24 games, missing the Playoffs all three years as Garden attendance plummeted.

But a decade-plus period in which the Knicks would again reign as one of the game's elite began in 1987-88. Under General Manager Al Bianchi and Hall of Fame-bound Head Coach Rick Pitino and buoyed by Rookie of the Year Mark Jackson, the Knicks gained a playoff spot in the season's final game. The next year, with newly-acquired Charles Oakley and Kiki VanDeWeghe on board, the Knicks won 52 games (including 26 straight at home) and the Atlantic Division title. In 1989-90, behind an

New York was a playoff force for nine straight seasons (1966-67 through 1974-75). But then a period of lean times befell the club as the '80s dawned, despite headline performances by future Hall of Famers Bob McAdoo and Spencer Haywood, along with Ray Williams and Micheal Ray Richardson. Holzman and Reed presided as coach as the Knicks made the Playoffs only twice in a seven-year span from 1976 to 1982.

Two dynamic and unforgettable personalities - both future Hall of Famers - played the central roles as the Knicks' fortunes turned in the early '80s... Head Coach Hubie Brown and scorer extraordinaire Bernard King. In 1984, Brown guided the Knicks to a memorable first-round playoff victory over Detroit. King developed into perhaps the greatest offensive force in club history, leading the NBA in scoring with a 32.9 average in 1984-85, becoming the Knicks' only League-leading scorer over the franchise's first 66 years.

MVP-caliber season by Ewing, the Knicks rose from an 0-2 hole and defeated the arch-rival Celtics in the first playoff round with an emotional Game Five triumph at Boston Garden.



Noren Trotman, NBAE/Getty Images


IT'S ALL ABOUT SOUL

Club president Dave Checketts - named on Mar. 1, 1991 - and eventual President and General Manager Ernie Grunfeld then guided the Knicks into an unforgettable era by hiring future Hall of Fame coach Pat Riley and adding the likes of Xavier McDaniel, Rolando Blackman, Anthony Mason, Doc Rivers, Charles Smith and Derek Harper. The Riley Era - 1991-92 through 1994-95 - resulted in an unprecedented four consecutive 50-plus-win seasons, two Atlantic Division titles, two trips to the Eastern Conference Finals, and a series of electrifying Playoff runs that captivated the entire nation.

In 1992-93, the Knicks rewrote the club record book with a franchise-record-tying 60 wins, a club record 37 home victories and, ultimately, their first appearance in the Eastern Conference Finals in nearly two decades.

Then, keyed by one of the greatest defensive units in NBA history (91.5 points allowed) and All-Star seasons from Ewing, Oakley and John Starks, the 1993-94 Knicks ended the three-year championship reign of the Chicago Bulls with an emotional playoff triumph, then bested Indiana to earn their first Eastern Conference Championship in 21 years, only to be denied the ultimate prize in a seven-game nail-biter NBA Finals series against Houston. A 55-win season in 1994-95 and a heartbreaking seven-game Playoff loss to Indiana were followed soon after by Riley's resignation as head coach.

As a final, fitting postscript to the Riley Era, both Ewing and Riley earned first-ballot election to the Basketball Hall of Fame with the Class of 2008.



From the lens of George Kalinsky

JEFF'S TIME

After seven years as an assistant coach, youthful Jeff Van Gundy succeeded future Hall of Famer Don Nelson as head coach on Mar. 8, 1996. Following the 1995-96 season, Grunfeld engineered an extensive off-season facelift that put Larry Johnson, Allan Houston, Chris Childs and Buck Williams in Knicks uniforms. The results were a 57-win season in 1996-97, followed by an emotional first-round Playoff triumph over Miami in 1997-98, a season marred by a wrist fracture suffered by Ewing that

sidelined the All-Star center for the final two-thirds of the regular season.

Electrifying Latrell Sprewell and youthful Marcus Camby came aboard in 1998-99 to help write one of the most memorable chapters in the club's storied history. Following a 27-23 regular season, the Knicks stormed from the East's eighth seed to win the Eastern Conference title with thrilling Playoff triumphs over arch-rivals Miami and Indiana and a decisive four-game sweep

of Atlanta, before the ultimate heartbreak of a five-game Finals loss to San Antonio.

In 2000, the Knicks made their second straight march to the East Finals, highlighted by their third straight Playoff triumph over Miami, as Ewing concluded his 15-year, Hall of Fame Knick career. Van Gundy, meanwhile, would ultimately log 248 career wins to become the third-winningest coach in franchise history, behind only the storied duo of Holzman and Lapchick.

THE KNICKS ARE BACK...

Following the end of both the Knicks' string of 14 consecutive Playoff appearances and their decade-long streak of 433 home sellouts, Hall of Famer Isiah Thomas was appointed president, basketball operations on Dec. 22, 2003. Over the next five seasons, Hall of Famers Lenny Wilkens, Larry Brown and ultimately Thomas would coach the Knicks, with Wilkens leading New York to a Playoff berth in 2004.

In spring 2008, New York native Donnie Walsh was named president, basketball operations and Mike D'Antoni was hired as head coach. In 2009-10, David Lee became the Knicks' first NBA All-Star since 2001 while Nate Robinson capped a span in which he won three NBA Slam Dunk Championships.

Meanwhile, Walsh presided over an extensive roster makeover climaxed by an eight-month period over 2010-11 in which the Knicks acquired perennial All-Stars Amar'e Stoudemire from Phoenix and Carmelo Anthony from Denver.

In 2010-11, the Knicks marched to their first winning record in a decade and their first Playoff berth since 2004. In 2011-12, newly-promoted general manager Glen Grunwald named Mike Woodson head coach on Mar. 14, 2012. The Knicks went 18-6 under Woodson and nailed down their second straight Playoff berth, lifted by Anthony, NBA Defensive Player of the Year Tyson Chandler and unheralded free agent signee Jeremy Lin.

The 2012-13 campaign turned out to be one of the most memorable in recent team history, as Woodson guided the Knicks to 54 wins and their first Atlantic Division title in nearly two decades. Anthony led the NBA with a 28.7 scoring average, joining newly-minted Hall of Famer Bernard King as the only Knicks ever to pace the League in scoring. J.R. Smith was named the League's Sixth Man of the Year, while Chandler earned NBA All-Star honors. In the Playoffs, the Knicks defeated the arch-rival Celtics to advance to the East Semis for the first time since 2000. The following season, Anthony poured in 62 points against Charlotte on Jan. 24, 2014, eclipsing King's fabled 60-pointer on Christmas Day 1984 as the greatest single-game scoring performance in franchise history, and further validating Stoudemire's original 2010 promise that, "The Knicks are back!"



Jennifer Pottheiser, NBAE/Getty Images

THE FUTURE



Rana Faure, MSG Photos

After 3½ seasons with Hall of Famer Phil Jackson in the president's seat, the summer of 2017 marks the opening of the team's future under newly appointed President Steve Mills, newest hire General Manager Scott Perry and Head Coach Jeff Hornacek. At a press conference in July, the trio promised a new beginning of a cultural shift, focusing on length, motor and athleticism and a core of young players composed of Kristaps Porzingis, Willy Hernangomez, Tim Hardaway Jr. and Frank Ntilikina. With the World's Most Famous Arena and the world's greatest basketball city behind it, New York's Team faces the future with the promise of even greater heights.

WHAT IS A KNICKERBOCKER?

The term "Knickerbockers" traces its origin to the Dutch settlers who came to the New World—and especially to what is now New York—in the 1600s. Specifically, it refers to the style of pants the settlers wore... pants that rolled up just below the knee, which became known as "Knickerbockers", or "knickers".

In 1809, legendary author Washington Irving solidified the knickerbocker name in New York lore when he wrote the satiric *A History of New York from the Beginning of the World to the End of the Dutch Dynasty* under the pseudonym Diedrich Knickerbocker. Later known as *Knickerbocker's History of New York*, Irving's book introduced the word "knickerbocker" to signify a New Yorker who could trace his or her ancestry to the original Dutch settlers.

With the publication of Irving's book, the Dutch settler "Knickerbocker" character became synonymous with New York City. The city's most popular symbol of the late 19th and early 20th centuries was "Father Knickerbocker", complete with cotton wig, three-cornered hat, buckled shoes, and, of course, knickered pants.

(In Meredith Willson's 1957 *The Music Man*, Professor Harold Hill makes reference to "The kids in the knickerbockers" in the show-stopping song "Ya Got Trouble", then refers to the ultimate in adolescent rebellion by asking "The minute your son leaves the house, does he rebuckle his knickerbockers below the knee?")

At the same time, the term "Knickerbocker" became indelibly linked to anything and everything New York...from Jacob Ruppert's Knickerbocker Beer to the 1938 Broadway musical *Knickerbocker Holiday* (which starred Walter Huston and featured the haunting "September Song") to famed society gossip columnists Cholly Knickerbocker (the nom de plume used by Maury Paul and Igor Cassini) and Suzy Knickerbocker (the late Aileen Mehle, who passed away at age 98 in November 2016).

The Knickerbocker name had its first use in the sports world in 1845, when Alexander Cartwright's



General Research Division, The New York Public Library, Astor, Lenox and Tilden Foundations

Manhattan-based baseball team—the first organized team in baseball history—was named the "New York Knickerbockers" or the "Knickerbocker Nine". The Knickerbocker name stayed with the team even after it moved its base of operations to Elysian Fields at Hoboken, N.J. in 1846. (The baseball link may have prompted Casey Stengel to joyously exclaim, "It's great to be back as the manager of the Knickerbockers!" when he was named pilot of the newborn Mets in 1961).

Thus, the Knickerbocker name had been an integral part of the New York scene for more than a century when the Basketball Association of America granted a charter franchise to the city in the summer of 1946. As can best be determined, the final decision to call the team the "Knickerbockers" was made by the club's founder, the legendary Ned Irish.

The late Fred Podesta, the longtime Garden executive who passed away in 1999, once recalled, "The name came out of a hat. We were all sitting in the office one day -- Irish, (publicity man) Lester Scott and a few others on the staff. We each put a name in the hat, and when we pulled them out, most of them said Knickerbockers, after Father Knickerbocker, the symbol of

New York City. It soon was shortened to Knicks."

In keeping with another New York tradition, the team's colors have always (except for the years from 1979-80 through 1982-83) been orange, blue and white...the official colors of New York City.

So now you know.



Print Collection, Miriam and Ira D. Wallach Division of Art, Prints and Photographs, The New York Public Library, Astor, Lenox and Tilden Foundations

PRIMARY LOGOS



1946-64



1964-80



1980-83



1983-89



1989-92



1992-95



1995-2011



2011-present

SECONDARY LOGOS



1960-69



1960's-70's



1978-79



1978-79



1979-82



circa
1954-91



1995-
present



2011-
present



1996-97



1999-2000



2016-17

UNIFORM PATCHES



NBA 25th
Anniversary



NBA 35th
Anniversary



NBA 50th
Anniversary



100th
Anniversary
of Basketball



September 11



Noche
Latina



Christmas



1999 NBA Finals



Red Holzman
(not approved
by NBA)



Dick McGuire



2015 All-Star Host City



All-Star
New York



Knicks 70th
Anniversary

THE LOGO

Including minor color and style alterations, the Knicks have used only three primary logos in their 72-year history.

FATHER KNICK

The original Knicks logo, used from the inaugural 1946-47 season through 1963-64, was that of a smiling Father Knickerbocker dribbling a basketball, the brainchild of famed sports cartoonist Willard Mullin of the New York World-Telegram. Aside from the original's frequent inclusion on "Throwback" and "Hardwood Classics" merchandise, a restyled Father Knick made a comeback in 2014-15 as the primary logo of the G League's Westchester Knicks.

OLD SCHOOL CLASSIC

For the 1964-65 season, the Knicks unveiled their "classic roundball" logo, created by artist Bud Freeman of the J.C. Bull advertising agency. It was the logo under which the Knicks won both of their NBA Championships, and, with minor color and style alterations, remained in use through 1991-92, a total of 28 seasons.

Alterations to the "classic roundball" logo included maroon lettering (1980-81 through 1982-83), and the "brown ball" (1983-84 through 1988-89) and "orange ball" (1989-90 through 1991-92) versions that were introduced to more closely conform to standard PMS colors.

During the late '60s and early '70s, the Knicks also used a secondary "ball-in-the-box" logo on game tickets and selected club merchandise.

THE TRIANGLE

On Jun. 17, 1992, the Knicks unveiled a unique, updated version of the club logo, featuring three-dimensional, modernized lettering newly framed in a triangle. The new logo was designed by NBA Marketing, an effort headed by creative director Tom O'Grady.

In 1995-96, the words "New York" were added at the top of the logo. In 2011-12, several subtle style changes were made, including bolder trim, a shade of silver and the elimination of the black dropshadow beneath the letters.

The "triangle" logo will be in use for its 26th season in 2017-18. Now one of the NBA's iconic symbols, the "triangle" is predated as an NBA primary logo in terms of continuous use only by those of the Celtics (Zang Auerbach), Bulls (Dean Wessel), Trail Blazers (original pinwheel design by Frank Glickman), Pacers, Lakers, Heat and Suns.

And a gentle reminder - While the Knicks logo has sometimes been depicted without the triangle, please note that the "triangle" version - and nothing else - is the definitive primary club symbol.

AND MORE

While the "triangle" logo remains the Knicks' primary trademark, the club has used several additional secondary logos, including the short-lived "Big Apple" logo in 1978-79, the Golden Anniversary logo in 1996-97, the "Knicks 2000" millennium logo in 1999-2000, the familiar "NYK Subway Token" logo, and - introduced in 2011-12 - a newly-designed "roundball" logo that updates the "ball-in-the-box" emblem of the late '60s and early '70s.

First introduced in 1995-96, the "NYK Subway Token" logo took on additional nostalgic value with the formal retirement of the subway token by the city's Transportation Authority in spring 2003. Several subtle changes, including a thinning of the letter font, were incorporated into the "Subway Token" logo in 2011-12. The "Subway Token" logo was added to the backs of the players' jerseys in 2002-03, then replaced by the new secondary "roundball" logo as part of a new uniform design unveiled on Sep. 6, 2012.

The latest secondary logo was the 70th Anniversary logo that was used throughout the 2016-17 season.



1946 through 1953



1953 through 1960



1960 through 1968



1968 through 1979



1979 through 1983



1983 through 1997



1997 through 2001



2001 through 2012



2012 through 2017



Green Alternate
2006



Christmas
2012



Orange Alternate
2013-14



Noches éne-bé-a
2013-14



Christmas
2013



Christmas
2014



2017 through present



Statement Edition
2017-18

UNIFORM TIDBITS

1951-52: Jersey numbers enlarged from previous seasons

1954-55: First known appearance of the interlocking NY logo on warm-ups

1960-61: 1. Jersey side panels removed, 2. NY added to the short's side panels

1967-68: Players' last names added to the back of jerseys

1968-69: Debut of new home uniforms

1969-70: Debut of new road uniforms to match home uniforms

1970-71: 1. Straight-cut added to the sides of shorts, 2. Logoman added to shorts in celebration of 25th anniversary

1978-79: Big Apple logo added to both sides of shorts

1979-80: Two interlocking NY logos added to home shorts side panels, one to front of road shorts

1980-81: 35th anniversary logo added to warm-ups and shorts

1982-83: Ode to the North American Soccer League's Washington Diplomats, owned and operated by Madison Square Garden, jersey numbers were added to shorts and remain for following five seasons

1986-87: Logoman added to front of jersey and shorts

1987-88: Numbers removed from shorts

1989-90: Black strap worn on left shoulder in memory of John F.X. Condon

1991-92: Roundball logo replaced interlocking NY logo from shorts

1992-93: Triangle logo replaced Roundball logo

1995-96: 1. Alternate road uniform with black panels added, 2. Triangle logo revised replaced Triangle logo

1996-97: Logoman's color changed to gold in celebration of 50th anniversary; 1946-47-style home & road uniforms worn for select games

1998-99: Black strap worn on left shoulder in memory of Red Holzman

2002-03: Token logo added to the back of jerseys

2003-04: Orange wristbands with No. 22 for Dave DeBusschere

2005-07: 1. Triangle revised logo moved to left side of shorts, 2. Home 1979-80 Hardwood Classics worn nine times

2007-08: Home 1972-73 Hardwood Classics worn six times

2010-11: Road 1969-70 Hardwood Classics worn five times

2014-15: Logoman moved and championship neck detail added to the back of jersey

2015-16: Home 1953-54 Hardwood Classics worn four times

Noche Latina: Starting on Mar. 4, 2009, the New York Knicks participated in the NBA's annual Latin night program, titled "Noches éne-bé-a" (eh-nay-bay-ah), to celebrate the growing support of NBA fans and players across Latin America and U.S.

Hispanic communities. From the 2008-09 season through 2014-15, "Nueva York" was emblazoned on the season's home white uniforms, and on the season's road blue uniforms starting in 2015-16. In 2013-14, the Noche Latina jerseys featured sleeves.

Green Uniforms: Mar. 17, 2006 marked the first time in franchise history that the New York Knicks wore the color green. For seven seasons - 2005-06 through 2011-12 - the team that traditionally wears orange and blue celebrated either St. Patrick's Day or Christmas Day with the non-traditional color on that season's road uniform, replacing blue. The dates included: Mar. 17, 2006, Mar. 16, 2007, Mar. 17, 2008, Mar. 18, 2009, Dec. 25, 2009, Dec. 25, 2010, Mar. 17, 2011, Mar. 17, 2012).



RED HOLZMAN
Number retired
Mar. 10, 1990



WALT FRAZIER
Number retired
Dec. 15, 1979



DICK BARNETT
Number retired
Mar. 10, 1990



EARL MONROE
Number retired
Mar. 1, 1986



DICK MCGUIRE
Number retired
Mar. 14, 1992



WILLIS REED
Number retired
Oct. 21, 1976



DAVE DEBUSSCHERE
Number retired
Mar. 24, 1981



BILL BRADLEY
Number retired
Feb. 18, 1984



PATRICK EWING
Number retired
Feb. 28, 2003

DATEBOOK

A listing of some of the milestone dates in the Knickerbockers' 71-year history as a charter member of the NBA

Jun. 6, 1946: The Knicks are born at the first organizational meeting of the Basketball Association of America. New York is granted a charter franchise, along with Boston (Celtics), Philadelphia (Warriors), Providence (Steamrollers), Toronto (Huskies), Washington (Capitols), Chicago (Stags), Cleveland (Rebels), Detroit (Falcons), Pittsburgh (Ironmen) and St. Louis (Bombers)...Of the 11 original NBA franchises, only the Knicks, Celtics and Warriors remain, with the Knicks and Celtics the only two charter members still in their original cities.

Jul. 23, 1946: New York's BAA entry announces it will be known as the Knickerbockers and will wear the City's official colors of orange and blue.

Nov. 1, 1946: The First Game in team and League history is played. The Knicks defeat Toronto, 68-66, at fabled Maple Leaf Gardens. Leo Gottlieb leads the Knicks with 12 points.

Nov. 11, 1946: The Big Apple sees its team for the first time, as the Knicks make their home debut before a crowd of 17,205 at the Old Garden on 49th Street. The Knicks lose to Chicago, 78-68, in overtime. Former CCNY star Sonny Hertzberg, leads the Knicks with 14 points.

May 24, 1950: Knicks purchase the contract of future Hall of Famer Nat "Sweetwater" Clifton from the Harlem Globetrotters... On Nov. 5, 1950 at Tri-Cities, he becomes the first African-American player to appear in a regular season game for the Knicks.

Apr. 12, 1952: In the first game of the NBA Finals against the Lakers at St. Paul, the Knicks are victimized by a legendary non-call by officials Sid Borgia and Stan Stutz. Late in the first period, New York's Al McGuire hits a driving layup, and is fouled. However, McGuire is sent to the line for two free throws...Borgia and Stutz merely called the foul, and neither saw the ball go in the basket! Despite the protest of coach Joe Lapchick (including a personal appeal to NBA commissioner Maurice Podoloff, seated courtside), the call stands. McGuire goes to the line and hits one of two free throws. So, instead of a possible three points on the play, the Knicks get just one. Ultimately, it proves most costly as the Lakers win in overtime, 83-79, en route to a seven-game series triumph.

Jan. 21, 1954: The Old Garden hosts the NBA All-Star Game for the first time, and 16,487 see the East triumph in overtime, 98-93, behind Bob Cousy's 20 points. George Mikan's two (underhanded) free throws with no time left in regulation send the game into the extra session. It's the first of three NBA All-Star Games that will be played at the Old Garden.

Mar. 2, 1962: In the greatest single-game scoring performance in NBA history, Philadelphia's Wilt Chamberlain scores 100 points as the Warriors defeat the Knicks, 169-147, at Hersheypark Arena in front of 4,124 fans.

Dec. 9, 1967: Before a packed Garden house of 18,499, and a worldwide press contingent, Bill Bradley makes his long-awaited Knicks debut. Entering the game at the start of the second quarter, Dollar Bill nails his first pro shot, a left-side baseline jumper. Bradley winds up with eight points in 20 minutes, but it isn't enough as the Knicks lose to Detroit, 124-121.

Dec. 27, 1967: Minutes following a 114-105 matinee home loss to the 76ers, Red Holzman is named head coach, replacing Dick McGuire.

Jan. 23, 1968: Three weeks before closing its doors forever, the Old Garden plays host to its third and last NBA All-Star Game. Before a sellout crowd of 18,422, Philadelphia's Hal Greer scores 21 points to lead the East to a 144-124 win. Of the 27 players and coaches selected to participate in the 1968 Game, 15 of them would be named among the NBA's 50 Greatest Players at the League's Golden Anniversary celebration in 1996-97. The '68 All-Star Game is the first NBA All-Star Game to be televised live from coast-to-coast on a major network (ABC) in prime time.

Feb. 10 and 14, 1968: Farewell to one home, hello to another. The Knicks play their last game at the Old Garden, and then, four days later, play their first game at the New Garden. The Knicks win both, taking the finale on 49th Street, 115-97, over the 76ers, then winning their first game at 33rd and 7th, 114-102, over San Diego.

Dec. 19, 1968: "The Trade" - General Manager Eddie Donovan acquires Dave DeBusschere from Detroit for Walt Bellamy and Howard Komives.

Nov. 28, 1969: "What a game! What a game!" shouts TV voice Bob Wolff. Knicks score six points in the final :16 to defeat Cincinnati, 106-105, and run their winning streak to a then-NBA record 18 straight games. The game against the Bob Cousy-coached Royals is played at the old Cleveland Arena, later the original home of the Cavs and immortal in rock 'n roll history as the site of Alan Freed's legendary 1952 Moondog Coronation Ball.

May 8, 1970: The greatest moment in franchise history and the Defining Moment in Madison Square Garden annals, the Knicks defeat the Lakers, 113-99, in Game Seven of the NBA Finals. Willis Reed's last-minute entrance ignites the Garden and provides the inspiration for the team's first NBA Championship. Walt Frazier provides the devastation with perhaps the greatest Finals performance in League history with 36 points and 19 assists.

Nov. 10, 1971: In a stunning trade engineered by Red Holzman, longtime nemesis Earl "The Pearl" Monroe is acquired from Baltimore, and the future Hall of Famer will team with Walt Frazier to form one of the deadliest backcourts in NBA history.

Nov. 18, 1972: Trailing Milwaukee, 86-68, late in the fourth quarter, Knicks run off 19 straight points in the game's final 5:11 to defeat the Bucks, 87-86, at MSG, in perhaps the most famous regular season game in club history.

Apr. 22, 1973: One of MSG's Defining Moments, roaring back from a 17-point second-half deficit, Knicks outlast Boston, 117-110, in a 2OT thriller in Game Four of the East Finals. Walt Frazier leads the way with 37 points, as Knicks take a 3-1 series lead over Boston.

Jan. 31-Feb. 1, 1984: Back-to-back 50-point games for Bernard King (at San Antonio and Dallas)

Apr. 29, 1973: After squandering a 3-1 series lead with losses in Games Five and Six, Knicks nail down the Eastern Conference title with a do-or-die 94-78 Game Seven triumph at Boston, becoming the first team ever to defeat the Celtics in Game Seven of a Playoff series.

May 10, 1973: CHAMPS AGAIN! Knicks 102, Lakers 93 in Game Five of the Finals at the LA Forum. Earl Monroe scores a game-high 23 points, while Willis Reed is named Finals MVP for the second time in four years.

Dec. 25, 1984: Bernard King pours in 60 points - a Knicks single-game record that would stand for nearly three decades - in a 120-114 Christmas Day loss to New Jersey at the Garden.

Mar. 23, 1985: On his way to becoming the first Knick to lead the League in scoring (32.9 ppg), Bernard King suffers a torn right anterior cruciate ligament in a game at Kansas City, an injury that will haunt the Knicks for years to come.

May 12, 1985: Knicks win the first-ever NBA Draft Lottery, enabling them to select Georgetown center Patrick Ewing in the upcoming NBA Draft.

Oct. 13, 1989: Cancer claims the life of John F.X. Condon, the beloved and legendary public address voice of the Knicks and the Garden, at age 75.

Jan. 15, 1990: Trent Tucker's three-point bomb off a Mark Jackson inbound (coming with the bare minimum of 0:00.1 showing on the clock) gives the Knicks a 109-106 Martin Luther King Day win over Chicago at the Garden and leads the following year to the institution of the 0.3-second "Trent Tucker Rule."

May 6, 1990: Knicks complete one of the most stunning turnarounds in Playoff history with a 121-114 Game Five victory at Boston, enabling them to snap an overall 26-game losing streak at Boston Garden and become just the third team in League history to rally from an 0-2 deficit to win a best-of-five series.

May 25, 1993: "The Dunk" - In the final minute of Game Two of the East Finals against Chicago, John Starks authors perhaps the single most famous play in Knicks history, splitting the Bulls defense for a driving, left-handed tomahawk slam that sends the Garden into a frenzy. Coming with :47.3 left, The Dunk gives the Knicks a five-point lead in their eventual 96-91 win. Famed NBA photographer Nathaniel S. Butler immortalizes the play with an amazing image.

Dec. 16, 1993: Patrick Ewing becomes the Knicks' all-time leading scorer with his 14,618th career point, passing Walt Frazier (14,617). Ewing's record-breaker is a 12-foot baseline jumper (Oakley assist) with 9:39 left in the third quarter of a 108-85 win over the Lakers at MSG.

Jun. 5, 1994: Knicks earn their first trip to the NBA Finals in 21 years, defeating Indiana, 94-90, in Game Seven of the East Finals at MSG. Ewing authors the game's key play, a follow-up, two-handed slam of Starks' missed layup, to give NY the lead for good with :26.9 left.

Mar. 28, 1995: The Double Nickel Game...Two weeks after returning to basketball, Chicago's Michael Jordan scores 55 points (21-37 FGA, 3-4 from Downtown, 10-11 FTA) to lead the Bulls to a 113-111 win over the Knicks at MSG.

Oct. 29, 1996: The NBA unveils its 50th Anniversary team to include Dave DeBusschere, Patrick Ewing, Walt Frazier, Jerry Lucas, Earl Monroe and Willis Reed.

Nov. 1, 1996: Fifty years to the day after playing their first game, the Knicks return to Toronto's Maple Leaf Gardens to open their 50th Anniversary season, defeating the Raptors, 107-99.

Dec. 30, 1996: Knicks record their 2,000th regular season win, defeating New Jersey, 98-86, at the Garden.

Feb. 8, 1998: Garden IV hosts its first NBA All-Star Game, the first mid-season classic in New York in 30 years. An All-Star for the 12th time, Chicago's Michael Jordan earns MVP honors with 23 points in the East's 135-114 win.

Nov. 13, 1998: Leukemia claims the life of Hall of Fame Coach Red Holzman at age 78.

May 16, 1999: "The Shot" - Allan Houston's running one-hander hits off both the rim and the backboard, then drops through with :00.8 left, giving the Knicks a thrilling 78-77 win in the deciding Game Five of the first Playoff round at Miami. Knicks become just the second eighth-seeded team in Playoff history to defeat a first-seed, and knock the arch-rival Heat out of the Playoffs for the second of three straight years.

Jun. 5, 1999: "The Four-Point Play" - Larry Johnson's first career four-point play (3PT FGM, fouled by Antonio Davis, FTM), with :05.7 left, echoes throughout the basketball world and gives the Knicks a 92-91 win over Indiana in Game Three of the East Finals at MSG.

Sep. 20, 2000: An era ends, as future Hall of Famer Patrick Ewing - the all-time franchise leader in virtually every category and arguably the greatest Knick of all time - is traded to the Seattle SuperSonics in a four-team, 12-player trade, at the time, the largest single trade in NBA history.

Oct. 17, 2005: Allan Houston announces his retirement as an NBA player, finishing his career as the franchise's fourth-leading scorer with 11,165 points.

Dec. 20, 2006: David Lee's soaring tip-in of Jamal Crawford's inbound (coming with bare-minimum of 0:00.1 left) completes a modern-day Miracle on 33rd Street, and gives the Knicks a 111-109 double-overtime win over Bobcats at the Garden.

Apr. 3, 2008: Plans for The Transformation of Madison Square Garden, one of the most ambitious arena projects in American history, are formally announced.

Feb. 22, 2011: Knicks acquire four-time NBA All-Star Carmelo Anthony to climax stunning eight-month makeover.

Apr. 9, 2013: Knicks clinch their first Atlantic Division Championship since 1993-94 with a 120-99 rout of Washington at the Garden, the final link in a 13-game winning streak.


Jan. 24, 2014: In the greatest single-game scoring performance in franchise history, Carmelo Anthony scores a Knicks single-game record 62 points in a victory over Charlotte, breaking Bernard King's all-time mark of 60, and establishing a new NBA scoring mark for Garden IV.

Feb. 15, 2015: Garden IV hosts the NBA All-Star Game for the second time, as Carmelo Anthony scores 14 points in the East's 163-158 loss to the West...Oklahoma City's Russell Westbrook earns MVP honors with a game-high 41 points.

WILLIS REED'S

**ALL-STAR
★ CAMP ★**

At New York Military Academy
Cornwall-on-Hudson, N. Y.



JULY 11-17
AUGUST 15-21
AUGUST 23-29



WILLIS REED KAREEM ABDUL-JABBAR KEVIN LOUGHERY

Baseball

The Official Magazine of the Major League Baseball

CONFIDENTIAL



Special Anniversary
1993-94:
A Season to Remember

Madison Square Garden


ALVIN KARPIS
HARRY GOLDEN
MADON VEGETER



NEW YORK KNICKS \$250

DARRELL WALKER

1984-85




NBA

KNICKS

15 EARL MONROE

NIGHT... March 1, 1986



SOUVENIR EDITION

Madison Square Garden \$2

CLEAR THE FRONT ROW,
HERE COMES GONDO

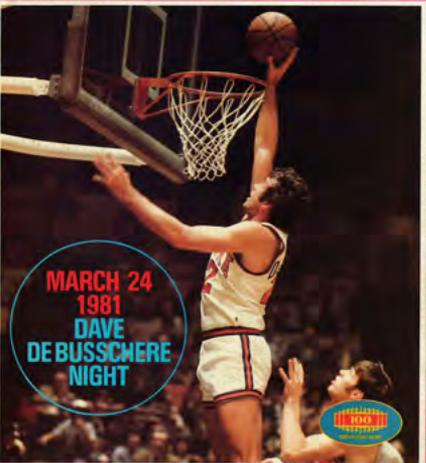


NEW YORK KNICKS



DAVE DEBUSSCHERE NIGHT

NEW YORK KNICKS \$2



MARCH 24 1981

DAVE DEBUSSCHERE NIGHT

STANLEY HOOD

EAST vs WEST



25c

POINTS



NEW YORK KNICKS vs. BOSTON CELTICS


25c

NATIONAL BASKETBALL ASSOCIATION ALL-STAR GAME



BOSTON GARDEN \$2

NEW YORK KNICKS \$2



WALT FRAZIER NIGHT

KNICKERBOCKERS

FRED HOLMANN & DICK BONNETT



WYLLIE WATKINS

KNICKS vs NETS \$2