2016 2017



MEDIA GUIDE



DECEMBER WED THU SUN TUE WED THU FRI 28 FSO 29 23 25 26 FSO 27 PHI PHX 30 FSO 31 NOP ATL HOU LAL LAC GSW MIN 11 FSO 12 14 FS 9 /50 10 12 13 FS BOS POR UTA **PHX** MIA **TOR** LAC 14 FS 16 FSO 17 18 FSO 19 20 21 FSC 23 FS 24 NOP BOS ORL DET HOU **BKN** ATL 25 FSO 26 30 20 FSO 23 FS 25 FS 27 28 29 FS 31 FSO 26 FSO MEM IND SAC **DEN DET** MIN MIA LAC 27 29 30 /FS WAS JANUARY **FEBRUARY** MON TUE WED THU FRI SAT MON FRI SUN SUN TUE WED THU SAT 3 FSO 4 CHI MIL CHA HOU DEN MEM 14 5 FSO 6 FSO 7 10 4 CHI **MEM** MIN POR IND CLE **GSW** 16 /Th 18 FS 20 12 13 FS 15 21 SAC LAC **GSW** WAS NYK 22 26 TNT 27 19 21 22 **UTA** NOP DAL of the LAL 26 FSO 27 29 A 30 28 / 55 31 **UTA** CLE SAS NOP APRIL MARCH THU FRI SAT WED THU FRI SAT SUN MON TUE WED SUN MON TUE POR PHX 4 FSO 5 FSO 6 CHA PHX DAL POR SAS UTA MIL MEM 12 18 /FSO 16 FSO 13 14 FS 11 F 12 **FSO** 13 **BKN TOR** SAC DEN MIN DEN 20/1 **21** 21 22 23 PHI **GSW** ALL TIMES CENTRAL (CT) HOME AWAY 26 ABC 27 FS 29 F 31 FS SAS HOU ORL DAL f > 0 P # 4 (EXX) OKLAHOMA. Chesapeake Arena

2016-17 Oklahoma City Thunder Media Guide

The 2016-17 Oklahoma City Thunder media guide was written and edited by Matt Tumbleson, Michael Ravina and John Read. Special statistical assistance was provided by Elias Sports Bureau. All photos were provided by NBA Entertainment unless otherwise noted. This publication was printed at Southwestern Stationery and Bank Supply, Inc., Oklahoma City, OK. Special thanks to Daren Shepherd for his work on the production, design and layout of the media guide.

The information contained in this publication was compiled by the Oklahoma City Thunder and is provided as a courtesy to fans and the press and may be used only for personal or editorial purposes. Any commercial use of this information is prohibited without the prior written consent of the Oklahoma City Thunder. All NBA and team insignias depicted in this publication are the property of NBA Properties, Inc. cold the respective teams of the NBA and may not be reproduced for commercial purposes without the prior written consent of NBA Properties, Inc. (c) Copyright 2016 Oklahoma City Thunder.

TABLE OF CONTENTS



.198

199

.200

.201

GENERAL INFORMATION	
General Information	
THUNDER OWNERSHIP GROUP	
Clayton I. Bennett	
PLAYERS	
Photo Roster	
Alex Abrines 12	
Steven Adams 14	
Semaj Christon	
Nick Collison	
Josh Huestis	
Ersan Ilyasova	
Enes Kanter	
Joffrey Lauvergne31	
Anthony Morrow33	
Victor Óladipo36	
Cameron Payne 40	
Andre Roberson	
Kyle Singler	
Russell Westbrook. 50	
How the Thunder was built	
BASKETBALL OPERATIONS	
Sam Presti	
Troy Weaver, Michael Winger58	
Billy Donovan	
Adrian Griffin, Maurice Cheeks	
Anthony Grant, Mark Bryant	
Billy Schmidt, Paul Rivers, Will Dawkins	
Dr. Donnie Strack, Joe Sharpe, David Howarth	
Brandon Barnett, Marc St. Yves	
Basketball Operations Staff	
Oklahoma City Blue67	
NBA D-Leage Directory69	
GENERAL INFORMATION	
NBA Cares	
Thunder in the Community	
Uniforms and Official Marks	
Rumble the Bison	
Chesapeake Energy Arena74	
Chesapeake Energy Arena Ticket Map76	
THUNDER STAFF	
Danny Barth, Brian Byrnes78	
Pete Winemiller, Christine Berney	
Tony Driscoll, Scott Loft	
Dan Mahoney, Katy Semtner81	
Stacy Plametrom, lim Prylowski, lody East 82	
Karina Henderson, Travis Herman, Karlis Kexbers, Tyler Lane83	
John Leach, Ron Matthews, Abby Morgan84	
Sacry Dioristorin, Imbyewski, 2004 Cast. Rarina Henderson, Travis Herman, Karlis Kexbers, Tyler Lane	
Thunder Staff86	
Staff Directory90	
REGULAR SEASON REVIEW	
Regular Season Statistics94	
Miscellaneous Statistics 95	
Game-By-Game Results96	
Game-By-Game Statistics98	
Team Highs and Lows	
Individual and Teem Highs 102	
Individual Highs 101 Individual and Team Highs 102 Game Leaders/Back-To-Back Sets 103	
Injuries/Starting Lineups 104	
Transactions 105	
NBA REVIEW	
Standings	
League Leaders	
Offense/Defense Statistics	
NBA Playoffs 113	
Playoff Structure/Attendance	
All-NBA Developement League Teams	
ALL-TIME RECORDS	
Year-By-Year Record	

All-Time Coaching Records	119	9
Dening Night. Al-Time Opening-Night Starting Lineups High-Low Scoring Games/Win-Loss Streaks Al-Time Winning-Losing Streaks/Win-Loss Margins	120	0
All-Time Opening-Night Starting Lineups	12	1
High-Low Scoring Games/Win-Loss Streaks	122	2
Overtime Results	12	٥ /
Feam Records	126	6
Opponent Team Records	12	7
ndividual Records	128	R
Opponent Individual Records	120	q
All-Time Career Leaders	130	0
Oklahoma City Team Records	132	2
Oklahoma City Opponent Team Records	133	3
Oklahoma City Individual Records Oklahoma City Opponent Individual Records	134	4
Greatest Individual Performances	136	6
Opponent Greatest Individual Performances	13	7
All-Time + Points Performances	138	8
All-Time + Rebounds Performances	139	9
All-Time - Club	140	0
All-Time Triple-Doubles	14	1
Award Winnerseague Leaders/All-Stars	142	2
eague Leaders/Ali-Stars/ear-By-Year Statistical Leaders	14	3
/ear-by-Year Statistics	1//	4 Q
All-Time High Performances	150	n
		•
ALL-TIME PLAYOFF RECORDS		
Oklahoma City Era Team Playoff Records	154	4
Oklahoma City Era Individual Playoff Records	15	5
Thunder Team Playoff Records Thunder Opponent Team Playoff Records	15	b
ndividual Playoff Pocords	159	/
Fon Single-Game Playoff Performances	150	q
Opponent Top Single-Game Playoff Performances	160	Ô
Thunder Career Playoff Leaders	16	1
n The Playoffs, The Last Time	162	2
Individual Playoff Records Top Single-Game Playoff Performances Top Single-Game Playoff Performances Topponent Top Single-Game Playoff Performances Thunder Career Playoff Leaders The Playoffs, The Last Time		
THUNDER OPPONENTS Atlanta Hawks	166	6
THUNDER OPPONENTS Atlanta Hawks. Joston Cellics.	16	6 7 8
THUNDER OPPONENTS Atlanta Hawks. Joston Cellics.	16	6 7 8
THUNDER OPPONENTS Atlanta Hawks. Joston Cellics.	16	6 7 8
THUNDER OPPONENTS Atlanta Hawks Boston Celtics Brooklyn Nets Charlotte Hornets Chicago Bulls. Cleveland Cavaliers.	166 165 168 170	6 7 8 9 0
THUNDER OPPONENTS Atlanta Hawks Joston Celtics Josokin Nets Charlotte Hornets Chicago Bulls Delevland Cavaliers Jallas Mayericks	166 165 169 170	6 7 8 9 0 1 2
THUNDER OPPONENTS Atlanta Hawks Boston Celtics Prooklyn Nets Charlotte Hornets Chicago Bulls Develand Cavaliers Dallas Mavericks Denver Nuggets	166 168 169 170 171	6 7 8 9 0 1 2 3
THUNDER OPPONENTS Atlanta Hawks Boston Celtics Brooklyn Nets Charlotte Hornets Chricago Bulls Cleveland Cavaliers Dallas Mavericks Denver Nuggets	168 168 168 170 173 173	6 7 8 9 0 1 2 3 4
THUNDER OPPONENTS Atlanta Hawks Boston Celtics Prooklyn Nets Charlotte Hornets Chicago Bulls Develand Cavaliers Dallas Mavericks Denver Nuggets	166 168 169 170 173 173	6 7 8 9 0 1 2 3 4 5
THUNDER OPPONENTS Atlanta Hawks Boston Celtics Brooklyn Nets Charlotte Hornets Chricago Bulls Cleveland Cavaliers Dallas Mavericks Denver Nuggets Detroit Pistons Solden State Warriors	168 168 170 170 170 170	6 7 8 9 0 1 2 3 4 5 6 7
THUNDER OPPONENTS Atlanta Hawks Boston Celtics Brooklyn Nets Charlotte Hornets Chicago Bulls Cleveland Cavaliers Delnoer Navericks Denver Nuggets Detroit Pistons Solden State Warriors Houston Rockets Indiana Pacers So Angeles Clippers	166 165 176 177 177 177	6 7 8 9 0 1 2 3 4 5 6 7 8
THUNDER OPPONENTS Atlanta Hawks Boston Celtics Brooklyn Nets Charlotte Hornets Chricago Bulls Develand Cavaliers Dallas Mavericks Delevel Mayericks Detroit Pistons Dolden State Warriors Oldouston Rockets Indiana Pacers	166 166 176 177 174 174 175 176	6 7 8 9 0 1 2 3 4 5 6 7 8 9
THUNDER OPPONENTS Atlanta Hawks Boston Celtics Brooklyn Nets Charlotte Hornets Chicago Bulls Lleveland Cavaliers Dallas Mavericks Denver Nuggets Detroit Pistons Solden State Warriors Houston Rockets Indiana Pacers Indiana Pac	166 166 176 177 174 176 176 178	6 7 8 9 0 1 2 3 4 5 6 7 8 9 0
THUNDER OPPONENTS Atlanta Hawks Boston Celtics Brooklyn Nets Charlotte Hornets Chicago Bulls Cleveland Cavaliers Dallas Mavericks Derorel Nuggels Detroit Pistons Golden State Warriors Houston Rockets Indiana Pacers Los Angeles Clippers Los Angeles Clippers Los Angeles Lakers Hemphis Grizzlies Illiami Heat	166 16. 170 170 170 170 170 170 170 170	6 7 8 9 0 1 2 3 4 5 6 7 8 9 0 1
THUNDER OPPONENTS Atlanta Hawks Boston Celtics Brooklyn Nets Charlotte Hornets Chicago Bulls Develand Cavaliers Dallas Mavericks Dehroer Nuggets Detroit Pistons Solden State Warriors Houston Rockets Indiana Pacers Dos Angeles Clippers Dos Angeles Clippers Dos Angeles Lakers Memphis Grizzlies Idiami Heat Idiwaukee Bucks	166 165 170 173 174 175 175 175 175 175 175	6 7 8 9 0 1 2 3 4 5 6 7 8 9 0 1 2
THUNDER OPPONENTS Atlanta Hawks Brooklyn Nets Brooklyn Nets Christog Bulls Leveland Cavaliers Delroir Nets Denver Nuggets Derroir Pistons Joden State Warriors Houston Rockets Indiana Pacers Os Angeles Lakers Miemi Heat Milwaukee Bucks Milmaukee Bucks Milmaukee Bucks Milmaukee Bucks Milmaukee Bucks Milmaukee Bucks Milmaukee Bucks	166 166 17 17 17 17 17 17 17 17 18	6 7 8 9 0 1 2 3 4 5 6 7 8 9 0 1 2 3
THUNDER OPPONENTS Atlanta Hawks Boston Celtics Brooklyn Nets Charlotte Hornets Chicago Bulls Dieveland Cavaliers Dallas Mavericks Dehrort Nuggets Detroit Pistons Didden State Warriors Jouston Rockets Indiana Pacers Os Angeles Clippers Os Angeles Lakers Memphis Grizzlies Milmaulteat Milwaukee Bucks Minnesota Timberwolves Wew Orfeans Pelicans	166 166 17 17 17 17 17 17 17 17 18 18 18	6 7 8 9 0 1 2 3 4 5 6 7 8 9 0 1 2 3 4
THUNDER OPPONENTS Atlanta Hawks Boston Celtics Brooklyn Nets Charlotte Hornets Chicago Bulls Cleveland Cavaliers Delroir Navericks Denver Nuggets Detroir Pistons Solden State Warriors Houston Rockets Indiana Pacers Los Angeles Lakers Los Angeles Lakers Milman Heat Milmanke Bucks Milmanke Bucks Milmanke Bucks Milmanke Bucks Milmanke Pelicans Mew Orleans Pelicans	166 166 176 176 176 176 176 186 186 186 186 186	678901234567890123456
THUNDER OPPONENTS Atlanta Hawks Boston Celtics Brooklyn Nets Charlotte Hornets Chicago Bulls Develand Cavaliers Dallas Mavericks Dehroit Pistons Dolden State Warriors Douston Rockets Indiana Pacers Os Angeles Clippers Os Angeles Lakers Memphis Grizzlies Milmar Heat Milwaukee Bucks New Orfeans Pelicans New York Knicks Drlando Magic Philadelphia 76ers	166167177177177177177177177177178187187187187	6789012345678901234567
THUNDER OPPONENTS Atlanta Hawks Brooklyn Nets Brooklyn N	166169170171172173174175176176176186186186187186186	67890123456789012345678
THUNDER OPPONENTS Atlanta Hawks Boston Celtics Brooklyn Nets Charlotte Hornets Chicago Bulls Cleveland Cavaliers Dallas Mavericks Deroir Nuggels Detroir Pistons Golden State Warriors Houston Rockets Indiana Pacers Los Angeles Clippers Los Angeles Clippers Los Angeles Lakers Hemphis Grizzlies Hilman Heat Horner Horn	166 167 17 17 17 17 17 17 18 18 18 18 18 18 18	678901234567890123456789
THUNDER OPPONENTS Atlanta Hawks Boston Celtics Brooklyn Nets Charlotte Hornets Chicago Bulls Cleveland Cavaliers Dallas Mavericks Delroit Pistons Dolden State Warriors Douston Rockets Indiana Pacers Os Angeles Clippers Os Angeles Clippers Os Angeles Lakers Memphis Grizzlies Milmis Heat Milwaukee Bucks Minnesota Timberwolves New Orleans Pelicans New York Knicks Driando Magic Philadelphia 76ers Phoenix Suns Porland Trail Blazers Dorland Trail Blazers Dorland Mings	166166176177176176176176176176186186186186186186186186187	6789012345678901234567890
THUNDER OPPONENTS Atlanta Hawks Brooklyn Nets Christian Christian Cleveland Cavaliers Delnorer Navericks Denver Nuggets Detroit Pistons Joden State Warriors Houston Rockets Indiana Pacers Los Angeles Lakers Memphis Grizzlies Milmaulkee Bucks Milmaulkee Bucks Milmaulkee Bucks Wer Orleans Pelicans New York Knicks Denver Nugge Philadelphia 76ers Phonenis Suns Portland Trail Blazers Bacar and notices Brooklyn Nugs Br	16617171717171717171818181818181818	67890123456789012345678901
THUNDER OPPONENTS Atlanta Hawks Boston Celtics Brooklyn Nets Charlotte Hornets Chicago Bulls Cleveland Cavaliers Dallas Mavericks Deroir Pistons Golden State Warriors Houston Rockets Housto	166176177177178188188188189189199	678901234567890123456789012
THUNDER OPPONENTS Atlanta Hawks Brooklyn Nets Christian Christian Cleveland Cavaliers Delnorer Navericks Denver Nuggets Detroit Pistons Joden State Warriors Houston Rockets Indiana Pacers Los Angeles Lakers Memphis Grizzlies Milmaulkee Bucks Milmaulkee Bucks Milmaulkee Bucks Wer Orleans Pelicans New York Knicks Denver Nugge Philadelphia 76ers Phonenis Suns Portland Trail Blazers Bacar and notices Brooklyn Nugs Br	166163173174175175176176186186186186187187189189	6789012345678901234567890123
THUNDER OPPONENTS Atlanta Hawks Boston Celtics Brooklyn Nets Charlotte Hornets Chicago Bulls Cleveland Cavaliers Dallas Mavericks Dehrer Nuggets Detroit Pistons Golden State Warriors Houston Rockets Indiana Pacers Os Angeles Clippers Os Angeles Clippers Os Angeles Clippers Orange Bucks Minnesota Timberwolves New Orfeans Pelicans New York Knicks Driand Magic Philadelphia 76ers Phoenix Suns Portand Trail Blazers Saramento Kings San Antonio Spurs Foronto Raptors Jah Jazz Mashington Wizards	166163173174175175176176186186186186187187189189	6789012345678901234567890123
THUNDER OPPONENTS titlanta Hawks Soston Celtics Brooklyn Nets Charlotte Hornets Chicago Bulls Cleveland Cavaliers Delroir Pistons Delroir Pistons Solden State Warriors - Jouston Rockets - notiana Pacers - os Angeles Clippers - os Angeles Clippers - os Angeles Lakers Milmaulkee Bucks Milmaulkee Milmau	166163173174175175175175175175186186186187189191191	678990123345567899012334 6778990123345567899012334

Basketball Communications.

Media Regularly Covering the Thunder.

INTEGRIS Thunder Delevlopment Center

Media Information .



GENERAL INFORMATION

Corporate Office Address

INTEGRIS Thunder Developement Center

Oklahoma City Thunder 208 Thunder Drive

Oklahoma City, OK 73102

405-208-4800

9600 N. Oklahoma Ave.

Oklahoma City, OK 73114

405-208-4800

Chesapeake Energy Arena (18,203) Thunder Blue, Sunset, Yellow and Dark Blue

Fox Sports Oklahoma WWLS, 640 AM, 98.1 FM

Brian Davis Michael Cage Lesley McCaslin Matt Pinto

okcthunder.com

Home Court Team Colors Television Radio

TV Play-by-Play Announcer TV Color Analyst Sideline Reporter

Radio Play-by-Play Announcer

Website

2016-17 NATIONAL BASKETBALL ASSOCIATION KEY DATE

October 24 .Rosters set for NBA Opening Day

.Start of the 2016-17 NBA Regular Season (NBA Tip-Off 2016) October 25

.10-day contracts may now be signed January 5.

.All contracts are guaranteed for the remainder of the season January 10.

February 17-19. .. NBA All-Star 2017 (New Orleans, LA) March 1. .Playoff Eligibility Waiver Deadline

April 12. .Regular Season ends

April 14 Rosters set for NBA Playoffs 2017, 3 p.m. ET

.NBA Playoffs 2017 begin April 15.

.NBA Early Entry Eligibility Deadline (11:59 p.m. ET) April 23.

May 1.... .Conference Semifinals begin May 9-15.. .NBA Draft Combine 2017 (Chicago)

.Conference Finals begin (possible move up to May 14 or 15)

..NBA Draft Lottery 2017 May 16.. ..NBA Finals 2017 begin June 1.

June 12. .NBA Draft Early Entry Entrant Withdrawal Deadline (5:00 p.m. ET)

June 22. .NBA Draft 2017

NBA ALIGNMENT

WESTERN CONFERENCE

NORTHWEST DIVISION Denver Nuggets

Minnesota Timberwolves Oklahoma City Thunder Portland Trail Blazers

Utah Jazz

EASTERN CONFERENCE

CENTRAL DIVISION

Chicago Bulls Cleveland Cavaliers **Detroit Pistons** Indiana Pacers Milwaukee Bucks

PACIFIC DIVISION

Golden State Warriors Los Angeles Clippers Los Angeles Lakers Phoenix Suns Sacramento Kings

SOUTHEAST DIVISION

Atlanta Hawks Charlotte Hornets Miami Heat Orlando Magic Washington Wizards SOUTHWEST DIVISION

Dallas Mavericks Houston Rockets Memphis Grizzlies New Orleans Pelicans San Antonio Spurs

ATLANTIC DIVISION

Boston Celtics New Jersey Nets New York Knicks Philadelphia 76ers Toronto Raptors

THUNDER OWNERSHIP GROUP THE PROFESSIONAL BASKETBALL CLUB, LLC

PROFESSIONAL BASKETBALL CLUB, LLC



CLAYTON I. BENNETT

Chairman, Oklahoman City Thunder Chairman, Dorchester Capital



BOARD OF DIRECTORS



GEORGE B. KAISER
President, GBK Corporation
Chairman, BOK Financial



G. JEFFREY RECORDS, JR. Chairman and CEO, MidFirst Bank



WILLIAM M. CAMERON
Chairman and CEO,
American Fidelity Assurance Company



ROBERT E. HOWARD II Chairman, Howard Investments



JAY SCARAMUCCI President, Balon Corporation



EVERETT R. DOBSON
Managing Partner,
Dobson Partnerships






PHOTO ROSTER



ALEX ABRINES



STEVEN ADAMS



SEMAJ CHRISTON



NICK COLLISON



JOSH HUESTIS



ERSAN IIYASOVA



ENES Kanter



JOFFREY Lauvergne



ANTHONY Morrow



VICTOR OLADIPO



CAMERON PAYNE



ANDRE ROBERSON



DOMANTAS SABONIS



KYLE SINGLER



R<mark>us</mark>s<mark>el</mark>l Westbrook







NO	PLAYER	POS	HT	WT	BIRTHDATE	FROM	YEARS PRO
8	Alex Abrines	G/F	6-6	190	08/01/1993	FC Barcelona/Spain	R
12	Steven Adams	С	7-0	255	07/20/1993	Pittsburgh/New Zealand	4
6	Semaj Christon	G	6-3	190	11/01/1992	Xavier/USA	R
4	Nick Collison	F	6-10	255	10/26/1980	Kansas/USA	13
34	Josh Huestis	F	6-7	230	12/19/1991	Stanford/USA	2
7	Ersan Ilyasova	F	6-10	235	05/15/1987	FC Barcelona/Turkey	9
11	Enes Kanter	С	6-11	245	05/20/1992	Kentucky/Turkey	6
77	Joffrey Lauvergne	C/F	6-11	220	09/30/1991	BC Khimki/France	3
2	Anthony Morrow	G	6-5	210	09/27/1985	Georgia Tech/USA	9
5	Victor Oladipo	G	6-4	210	05/04/1992	Indiana/USA	4
22	Cameron Payne	G	6-3	185	08/08/1994	Murray State/USA	2
21	Andre Roberson	G/F	6-7	210	12/04/1991	Colorado/USA	4
3	Domantas Sabonis	F	6-11	240	05/03/1996	Gonzaga/Lithuania	R
15	Kyle Singler	F	6-8	228	05/04/1988	Duke/USA	5
0	Russell Westbrook	G	6-3	200	11/12/1988	UCLA/USA	9

HEAD COACH

Billy Donovan (Providence)

ASSISTANT COACHES

Adrian Griffin (Seton Hall)
Maurice Cheeks (West Texas State)
Anthony Grant (Dayton)
Mark Bryant (Seton Hall)
Darko Rajakovic (BK University, Serbia)
Vin Bhavnani (USC)

Royal Ivey (Texas)

QUALITY CONTROL COACH

Billy Schmidt (Wake Forest) DIRECTOR OF MEDICAL SERVICES

Dr. Donnie Strack (Indianapolis)

ATHLETIC TRAINER

Joe Sharpe (Old Dominion)

ATHLETIC PERFORMANCE COORDINATOR

Dave Howarth (Western Sydney)





ALEX ABRINES

WEIGHT: 190 POSITION: Guard/Forward HEIGHT: 6-6

BIRTHDATE 8/1/93

BIRTHPLACE

Palma, Maiorca, Spain

HOW ACQUIRED

Signed by Oklahoma City on 7/23/16. Originally drafted by Oklahoma City as the 32nd overall pick of the 2013 NBA Draft

CURRENT NBA SEASON



CAREER HIGHLIGHTS

Began playing basketball professionally in his native Spain with Unicaja Malaga during the 2011-12 season. The following year, signed with FC Barcelona and played four seasons there. Named EuroLeague's Rising Star concluding the 2015-16 season. In the same year, received All-Spanish Liga Endesa Honorable Mention honors. As a member of the Spanish National Team, won a gold medal at the 2011 FIBA Europe Under-18 Championship, a bronze medal at the 2012 FIBA Europe Under-20 Championship, and a bronze medal at the 2016 Olympic Games in Rio de Janeiro, Brazil.

INTERNATIONAL CAREER

Appeared in 230 games and averaged 7.2 points and 1.6 rebounds in 16.9 minutes. 2015-16: Appeared in 52 games with FC Barcelona and averaged 9.6 points, 2.2 rebounds, 1.1 assists and 0.7 steals in 19.6 minutes. Made the Spanish National Team. Liga Endesa Finalist and Supercup Winner. 2014-15: Appeared in 50 games with FC Barcelona and averaged 8.5 points, 1.7 rebounds, 1.2 assists and 0.7 steals in 18.7 minutes. Made the Spanish National Team, Spanish Cup Finalist. Liga Endesa Champion. Played in six games during the World Cup in Spain. 2013-14: Appeared in 59 games with FC Barcelona and averaged 7.5 points. 1.5 rebounds and 0.8 assists in 18.1 minutes. Made the Spanish National Under-20 team for the second year and led team to the Euroleague Final Four and Spanish ACB Finals. 2012-13: Appeared in 45 games with FC Barcelona and averaged 4.0 points and 1.0 rebounds in 11.0 minutes. Made the Spanish National Under-20 Team and appeared in six European Championship Under-20 games in Slovenia. 2011-12: Appeared in 24 games with Unicaja Malaga and averaged 4.2 points and 1.5 assists in 15.2 minutes. Made the Spanish National Under-18 Team and led that team to the Spanish Under-18 Championship Semifinals and European Under-18 Championship Finals. Appeared at the FIBA Eurobasket Under-18 All-Star game in Lithuania.

INTERNATIONAL STATISTICS																			
					3-Pt. FG				R	eboun	ds						Averages		
SEASON/TEAM	G	MIN	FGM-FGA	PCT	FGM-FGA	PCT	FTM-FTA	PCT	OFF	DEF	TOT	AST	STL	TO	BLK	PTS	RPG	APG	PPG
11-12 Unicaja Malaga	24	365	34-98	.347	15-61	.246	18-26	.692	9	27	36	11	12	21	6	101	1.5	0.5	4.2
12-13 FC Barcelona	45	497	63-152	.414	27-88	.307	29-36	.806	10	37	47	11	15	26	8	182	1.0	0.2	4.0
13-14 FC Barcelona	59	1070	153-328	.466	81-193	.420	56-67	.836	29	62	91	45	31	37	15	443	1.5	0.8	7.5
14-15 FC Barcelona	50	933	143-309	.463	83-198	.419	56-66	.848	23	63	86	61	37	30	12	425	1.7	1.2	8.5
15-16 FC Barcelona	52	1020	162-330	.491	90-207	.435	85-98	.867	30	83	113	56	37	31	8	499	2.2	1.1	9.6
TOTALS	230	3885	555-1217	.456	90-207	.396	244-293	.833	101	272	373	184	132	145	49	1650	1.6	0.8	7.2
																-			





STEVEN ADAMS

BIRTHDATE 7/20/93

BIRTHPLACE

Rotorua, New Zealand

HIGH SCHOOL

Notre Dame Prep (Fitchburg, MA)


COLLEGE

Pittsburgh

HOW ACQUIRED

Selected by the Oklahoma City Thunder in the first round (No. 12 overall) of the 2013 NBA Draft.

CURRENT NBA SEASON 4th NBA season



CAREER AVERAGES

Appeared in 231 games (167 starts) and averaged 6.2 points, 6.0 rebounds and 1.0 blocks in 21.6 minutes.

2015-16 SEASON AVERAGES

Appeared in 80 games (80 starts) and averaged 7.9 points, 6.7 rebounds and 1.1 blocks in 25.2 minutes.

2015-16

Established new career-highs in points (636), rebounds (533), blocks (89), steals (42) and minutes (2014). Tied his career-high with 17 points at San Antonio (4/12). Scored 12 points and 11 rebounds at Philadelphia (3/18). Matched a scoring career-high with 17 points alongside 10 boards at Portland (1/10). Recorded his first double-double of the season with 11 points and 12 rebounds vs. Portland (12/16). 25 games of double-digit scoring. 12 games of doubledigit rebounds. Nine games with three-plus blocked shots. Six double-doubles. Led team in scoring once and rebounds 11 times. Two games DNP - Right Elbow Strain.

NBA CAREER

2014-15: Selected to participate in the BBVA Compass Rising Stars Challenge at All-Star Weekend for the second consecutive season. Set a career-high for blocked shots with six blocks vs. Houston on 11/16. Blocked multiple shots in three consecutive games from 11/14 to 11/18, a career-best multi-block streak. Secured a then-career-high 15 rebounds alongside 16 points in a win at San Antonio (12/25). Pulled down a career-best 20 rebounds at Washington (1/21). Career-best streak of four consecutive double-doubles from 3/18 to 3/25. Ten double-doubles. Grabbed 10plus rebounds in 24 games. Scored in double figures 22 times. Missed one game due to a migraine. Missed 11 games due to right hand, fourth metacarpal fracture. 2013-14: Appeared in 81 games (20 starts) and averaged 3.3 points, 4.1 rebounds (9th among NBA rookies) and 0.70 blocks (9th among NBA Rookies) in 14.8 minutes. Named to the NBA All-Rookie Second. Team. Oklahoma City went 11-9 during his 20 starts. On 1/29, named to the BBVA Compass Rising Stars Challenge as part of All-Star Weekend. Registered a blocked shot in 37 games. Recorded first career double-double with 17 points and 10 rebounds at Detroit (11/8). Made first career start at LA Clippers (11/13). Scored in double figures three times. Set a

career-high with four blocks vs. Memphis (2/3). Set a career-high with six steals at Dallas (3/24). One DNP-Coach's Decision.

PLAYOFFS

Appeared in 36 games (18 starts) and averaged 7.0 points, 6.8 rebounds and 1.1 blocks in 24.6 minutes. 2016: In 18 games (18 starts), averaging 10.1 points, 9.5 rebounds and 0.9 blocks in 30.7 minutes. Recorded nine consecutive games of double-digit rebounds, from Game 5 of the opening round vs. Dallas (4/25) to Game 2 of the Western Conference Finals (5/18). Scored a postseason career-best 16 points with 12 rebounds and two blocks in Game 1 of the Western Conference Finals (5/16). Notched 16 points (6-of-8 shooting) with 11 boards and two blocks vs. San Antonio on 5/8. Pulled down a playoff career-high 17 rebounds while scoring 12 points in a win at San Antonio on 5/2. Scored 15 points with 10 boards vs. Dallas on 4/25. Six double-doubles. 2014: Appeared in 18 games and averaged 3.9 points, 4.1 rebounds and 1.3 blocks in 18.4 minutes. Recorded 10 points (5 of 7 shooting) and 11 rebounds in a career-best 40 minutes during a series-clinching win at the Los Angeles Clippers in Game 6 of the Western Conference Semifinals.

COLLEGE

2012-13 (Freshman): Named to the Big East All-Rookie Team as well as Big East Preseason Rookie of the Year. Started in all 32 of his career games played. Ranked first all-time at Pitt in field goal percentage (.571), second in blocked shots (63), and sixth in


REGULAR SEASON Career Highs

Minutes	42 03/29/	2015	OKC at Phoenix
Field Goals	8 12/12/	2014	OKC at Minnesota
Field Goal Attempts	13 03/06/	2016	OKC at Milwaukee (Twice)
Three-Point Field Goals			
Three-Point Attempts	104/13/	2015	OKC vs. Portland (Twice)
Free Throws	6 11/16/	2015	OKC at Memphis (4 times)
Free Throw Attempts	12 12/25/	2014	OKC at San Antonio
Offensive Rebounds	704/11/	2016 OK	C vs. LA Lakers (5 times)
Defensive Rebounds	16 01/21/	2015	OKC at Washington
Rebounds	20 01/21/	2015	OKC at Washington
Assists	403/06/	2016	OKC at Milwaukee (Twice)
			OKC vs. Denver
Turnovers	403/11/	2016OK	C vs. Minnesota (8 times)
Blocked Shots	6 11/16/	2014	OKC vs. Houston
			at San Antonio (3 times)

rebounds for freshman seasons (192). Ranked first on team in rebounds (6.3 rpg) and blocks (2.0 bpg). Ranked fifth on team in scoring with 7.2 points per game. Scored in double figures on six occasions. Scored a career-high 16 points along with 10 rebounds against Bethune Cookman, Grabbed a season-high 14 rebounds along with eight points against Duguesne. Scored 13 points along with 11 rebounds in an NCAA Tournament game against Wichita State, Blocked a career-high five shots against South Florida.

PERSONAL

First lottery pick and first-round pick to come out of New Zealand in NBA Draft history. One of 18 siblings. six of whom played basketball for New Zealand. All of his brothers stand around 6-10 to 6-11 and his sisters. 6-5 to 6-6. His half-sister, Valerie, is a 2008 and 2016 Olympic champion and four-time world champion in the shot put.



NBA REGULAR SEASON STATISTICS

SEASON/TEAM G-SS MIN FGM-FGA PCT FGM-FGA PCT FTM-FTA PCT OFF DEF TOT AST STL TO BLK PTS RPG APG PPG PPG APG PPG APG PPG APG PPG APG PPG APG APG PPG APG AP																				
14-15 OKC 70-67 1771 217-399 544 0-2 0.00 103-205 5.02 199 324 523 66 38 99 86 537 7.5 0.9 7.7 15-16 OKC 80-80 2014 261-426 613 0-0 114-196 5.82 219 314 533 61 42 84 89 636 6.7 0.8 7.9 15-16 OKC 80-80 2014 261-426 613 0-0 286-537 .551 50 828 1388 171 120 254 232 1438 6.0 0.7 6.2 NBA PLAYOFF STATISTICS SEASONITEM G-GS MIN FGM-FGA PCT FM-FGA PCT FM-FTA PCT OFF DEF TOT AST STL TO BLK PTS RPG APG PPG 13-14 OKC 18-0 331 31-45 5.89 0-0 8-23 .348 22 25 274 4 1 1 10 24 70 4.1 0.2 3.9	SEASON/TEAM	I G-GS	MIN	FGM-FGA	PCT	FGM-FGA	PCT	FTM-FTA	PCT	OFF	DEF	TOT	AST	STL	TO	BLK	PTS	RPG	APG	PPG
15-16 OKC 80-80 2014 261-426 613 0-0 114-196 582 219 314 533 61 42 84 89 636 6.7 0.8 7.9 TOTALS 231-167 4982 571-1010 .565 0-2 .00 296-537 .551 560 828 1388 171 120 254 232 1438 6.0 0.7 0.5 0.2 NBAPLAYOFF STATISTICS SEASONITEAM G-GS MIN FGM-FGA PCT FGM-FGA PCT FTM-FTA PCT OFF DEF TOT AST STL TO BLK PTS RPG APG PPG 13-14 OKC 18-0 331 31-45 689 0-0 8-23 .348 22 52 57 44 1 10 24 70 4.1 0.2 3.9	13-14 OKC	81-20	1197	93-185	.503	0-0		79-136	.581	142	190	332	43	40	71	57	265	4.1	0.5	3.3
TOTALS 231-167 4982 571-1010 .565 0.2 .000 296-537 .551 560 828 1388 171 120 254 232 1438 6.0 0.7 6.2 NBA PLAYOFF STATISTICS Separate	14-15 OKC	70-67	1771	217-399	.544	0-2	.000	103-205	.502	199	324	523	66	38	99	86	537	7.5	0.9	7.7
NBA PLAYOFF STATISTICS 3-Pt. FG Rebounds SEASON/TEAM G-GS MIN FGM-FGA PCT FGM-FGA PCT FTM-FTA PCT FTM PCT FTM PCT FTM PCT FTM PCT PC	15-16 OKC	80-80	2014	261-426	.613	0-0		114-196	.582	219	314	533	61	42	84	89	636	6.7	0.8	7.9
Season/Team G-GS Min FGM-FGA PCT FGM-FGA PCT FTM-FTA PCT OFF DEF TOT AST STL TO BLK PTS RPG APG PPG PP	TOTALS	231-167	4982	571-1010	.565	0-2	.000	296-537	.551	560	828	1388	171	120	254	232	1438	6.0	0.7	6.2
SEASON/TEAM G-GS MIN FGM-FGA PCT FGM-FGA PCT FTM-FTA PCT OFF DEF TOT AST STL TO BLK PTS RPG APG PPG 13-14 OKC 18-0 331 31-45 .689 0-0 8-23 .348 22 52 74 4 1 10 24 70 4.1 0.2 3.9	NDA DI	AVOE	OTA	TICTICS																
13-14 OKC 18-0 331 31-45 .689 0-0 8-23 .348 22 52 74 4 1 10 24 70 4.1 0.2 3.9	NDAFL	ATUFF	. 214	11121162)															
	NDAPL	ATOFF	SIA	HISTICS	1	3-Pt. FG				R	ebour	ds						A	verage	s
15-16 OKC 18-18 553 68-111 .613 0-1 .000 46-73 .630 62 109 171 13 9 17 14 182 9.5 0.7 10.1							РСТ	FTM-FTA	РСТ				AST	STL	то	BLK	PTS			
	SEASON/TEAM	I G-GS	MIN	FGM-FGA	РСТ	FGM-FGA				OFF	DEF	тот	AST 4	STL 1				RPG	APG	PPG





SEMAJ CHRISTON

POSITION: Guard HEIGHT: 6-3 WEIGHT: 190

BIRTHDATE 11/1/92

BIRTHPLACE Cincinnati, OH


HIGH SCHOOL Brewster Academy (Wolfeboro, NH)

COLLEGE Xavier

HOW ACQUIRED

Signed by Oklahoma City on 8/20/16. Originally drafted by Miami as the 55th overall pick of the 2014 NBA Draft.

CURRENT NBA SEASON Rookie



INTERNATIONAL CAREER

2015-16: Played with Consultinvest Pesaro in Italy where he appeared in 30 games (30 starts) and averaged 14.3 points, 3.7 assists, 3.3 rebounds and 1.6 steals in 33.2 minutes.

NBA D-LEAGUE CAREER

2014-15: Appeared in 44 games (40 starts) with the Oklahoma City Blue and averaged 18.6 points, 5.7 assists, 3.7 rebounds and 1.6 steals in 35.4 minutes.

COLLEGE

2013-14 (Sophomore): Averaged 17.0 points, 4.2 assists, 2.7 rebounds, 1.3 steals and 35.3 minutes in 34 games. Ranked sixth in the Big East in scoring (17.0 ppg), second in assists (4.2 apg), fourth in steals (1.3 spg) and sixth in minutes (35.3 mpg). A unanimous 2014 First Team All-Big East Conference selection by the league coaches and member of the 2014 All-Big East Tournament Team. Named NABC First Team All-District 5. For Big East regular season play, averaged 18.7 points (third in the league). Scored 1,034 career points, only the second player in XU history to reach the 1,000-Point Club as a sophomore. The National Player of the Week according to ESPN's Andy Katz after averaging 18.0 points, 4.0 rebounds, 4.5 assists and 2.0 steals in wins at St. John's on 2/25 and No. 9 Creighton on 3/1. Selected to the five-member Big East Weekly Honor Roll six times. Collected a career-high tying 28 points at Seton Hall (24 in the second half) and a careerhigh 28 points on 8-of-10 shooting from the field vs. Marguette, hitting a careerhigh three threepointers. Had a game-high 27 points at DePaul on 9-of-12 shooting from the field. Notched 27 points on 10-of-17 shooting at Creighton. Recorded back-to-back eightassist, no-turnover games vs. St. John's and Butler. 2012-13 (Freshman): Averaged 15.2 points, 4.6 assists, 2.9 rebounds, 1.5 steals

and 34.3 minutes in 30 games. Topped all Atlantic 10 freshman in scoring (15.2 ppg). Ranked fifth in the conference in assists (4.6 apg). The Atlantic 10 Conference Rookie of the Year. An All-Conference Second Team choice, the first Xavier freshman ever named to the A-10 All- League team. Also received A-10 All-Rookie Team and NABC District 4 Second Team accolades. A CollegeInsider.com Freshman All-America selection as well. Tied an XU freshman record for assists (139). Ranked fourth in the A-10 in scoring for conference games only at 17.0 ppg. A seven-time A-10 Rookie of the Week pick. Scored in double figures in 27 games.

including 19 straight games to end the season. Totaled 20 points, seven assists and a careerhigh tying seven rebounds vs. Saint Louis. Tallied 20 points and five assists at Butler. Led Xavier with 19 points and a career-high 10 assists at St. Bonaventure. Posted a seasonhigh 25 points at Purdue.

PERSONAL

Given name is Semaj Rakem Christon. Pronounced Sa-MAH-jay Christian. Mother's name is Toni-Carr; Father's name is William. Prep school teammate of Thunder forward Mitch McGary at Brewster Academy in Wolfeboro, N.H.



	NBA D-LE	EAGU	E ST	ATISTIC	S															
						3-Pt. FG				R	ebound	ds						ρ	verage	s
	SEASON/TEAM	G-GS	MIN	FGM-FGA	PCT	FGM-FGA	PCT	FTM-FTA	PCT	OFF	DEF	TOT	AST	STL	TO	BLK	PTS	RPG	APG	PPG
=	15-16 OKC	44-40	1554	300-691	.434	11-47	.234	206-262	.786	37	124	161	251	70	138	7	817	3.7	5.7	18.6
	TOTALS	44-40	1554	300-691	.434	11-47	.234	206-262	.786	37	124	161	251	70	138	7	817	3.7	5.7	18.6



NICK COLLISON

POSITION: Forward HEIGHT: 6-10 WEIGHT: 255

BIRTHDATE 10/26/80

BIRTHPLACE Orange City, IA

HIGH SCHOOL Iowa Falls (Iowa Falls, IA)

COLLEGE Kansas

HOW ACQUIRED/DRAFT BACKGROUND Selected by the OKC franchise in the first round (No. 12 overall) of the 2003 NBA Draft.

CURRENT NBA SEASON 13th NBA season



CAREER AVERAGES

Appeared in 875 games (177 starts) and averaged 6.1 points, 5.3 rebounds and 1.1 assists in 21.0

2015-16 SEASON AVERAGES

Appeared in 59 games (four starts) and averaged 2.1 points and 2.9 rebounds in 11.8 minutes.

2015-16

Pulled down a season-best 11 rebounds (including six on the offensive end) in his first start of the season at Dallas (1/22). Scored a season-high 10 points (4of-6 shooting) with five rebounds vs. Dallas (11/22). One game of double-digit scoring. 10-plus rebounds once. Twenty-two games DNP - Coach's Decision.

NBA CAREER

2014-15: His 16 made three pointers on the year trumped his previous career-best total of four in the 2013-14 season. Matched a career-high with two three-point field goals at Utah (11/18), his fourth game in the season with multiple made threepointers. Notched 10 points on 5-of-7 shooting along with five rebounds in 16 minutes in a win over Washington (1/2). Tallied a season-high 15 points with nine rebounds and two blocks in 28 minutes vs. Memphis (2/11). Totaled 13 points on 6-for-9 shooting along with five rebounds and two blocks vs. Atlanta (3/20). Scored in double figures 10 times. Six games DNP - Coach's Decision. Nine games DNP - Left Ankle Sprain. 2013-14: Appeared in 81 games and averaged 4.2 points, 3.6 rebounds and 1.3 assists in 16.7 minutes. Scored in double figures three times. Posted a season-high 12 points on 5-of-6 shooting at Philadelphia (1/25). One game on Inactive List. 2012-13: Averaged 5.1 points, 4.1 rebounds and 1.5 assists in 19.5 minutes. On the season, shot 59.5% from the field (176-296 FG). Scored in doubles figures on 11 occasions (including back to back outings on 12/29 & 12/3 and later on 3/22 & 3/24). OKC went a perfect 11-0 when Collision scored 10 or more points. Set a season-high with 14 points on 5-of-6 shooting during Oklahoma City win at Philadelphia (11/24). Recorded a season-high 10 rebounds on two separate occasions vs. San Antonio (12/17) and at Houston (12/29). Posted lone doubledouble of the year during win at Houston (12/29). One game DNP - Inactive. 2011-12: Scored in double figures on four occasions. Registered one doubledouble with 12 points on 6-of-7 shooting and 10

rebounds on 1/8 vs. San Antonio, Drew 28 offensive fouls (15th most in the NBA). 2010-11: Ranked 5th in two double-doubles (10 points and 10 rebounds) vs. New Jersey (12/28). Scored in double-figures 2/26 seconds remaining in OKC win vs. Utah (12/31).

the NBA in offensive fouls drawn. Scored in double figures six times, including back-to-back outings 3/4 at Atlanta and 3/6 vs. Phoenix. Pulled-down 10+ rebounds on three occasions. Started game a perfect 6-of-6 from the field en route to 13 points 3/25 vs. Minnesota. Recorded lone double-double of the season with 13 points and 10 rebounds during OT win at Philadelphia (3/9). Pulled-in a team-high 10 rebounds 2/13 at Golden State. Set a season-high with 19 points on 8-of-10 shooting to go along with a team-high nine rebounds 12/19 vs. Phoenix just one game after setting his previous season-high with 12 points on 5-of-6 shooting during win vs. Sacramento (12/17). 2009-10: Appeared in 75 games and averaged 5.9 points, 5.1 rebounds, and .64 blocks in 20.8 minutes per contest. Scored in double-figures 13 times including outing vs. Denver (4/7) in which he led all reserves with 12 points on 4-of-7 FGs. Posted Dallas (1/15) and (11 points and 10 rebounds) at vs. Minnesota as he converted 5-of-6 FG's en route to 10 points. Hit game-winning free throws with 4.5 Led all OKC reserves with 14 points on 5-of-8 FG's

REGULAR	SEASON Career H	lighs
Minutes	4901/12/2007	
Field Goals	12 01/31/2007	Seattle at

Field Goal Attempts...... 19 ... 01/31/2007 .. Seattle at Houston Three-Point Field Goals . 2 11/18/2014 . OKC at Utah (4 times) Three-Point Attempts 5 11/18/2014 . ..OKC at Utah (Twice) 9 ... 01/12/2007 .Seattle vs. Utah Free Throw Attempts..... 10 ... 04/07/2007 .. Seattle at Utah (Twice) Offensive Rebounds...... 8 04/08/2011 . .OKC vs. Denver (6 times) Defensive Rebounds 16 ... 12/05/2007 Seattle vs. L.A. Clippers ..21 ...03/26/2008 . .. Seattle vs. Washington (Twice) ..5.....01/27/2014 .. OKC vs. Atlanta (9 times) .4....04/15/2009 .OKC at L.A. Clippers 5 01/07/2015 OKC at Sacramento (3 times) .4....12/03/2008

at Denver (12/14). After missing the previous four games due to injury (right knee), returned 12/2 vs. Philadelphia and led all OKC reserves with a seasonhigh 18 points on 8-of-9 FG's while pulling-down a team-high seven rebounds. 2008-09: Appeared in 71 games (40 starts). Recorded 11 double-doubles. Scored 10 or more points 27 times. 20 or more points three times. Grabbed 10-plus rebounds 14 times. Led or co-led team in rebounding 22 times. Seasonhigh tying 21 points and 13 rebounds vs. Portland on 2/6. Tied career-high five assists at San Antonio on 12/14. Tied career-high four blocks at Charlotte on



oints	2901/09/2007	Seattle
NBA REC	GULAR SEASON STA	TISTICS

164-294

15-16 OKC

					3-Pt. FG				R	eboun	ds						-	Average	es
SEASON/TEAM	I G-GS	MIN	FGM-FGA	PCT	FGM-FGA	PCT	FTM-FTA	PCT	OFF	DEF	TOT	AST	STL	TO	BLK	PTS	RPG	APG	PPG
03-04 Seattle	Out for	r seasor	- surgery on	both sh	oulders														
04-05 Seattle	82-4	1396	190-354	.537	0-3	.000	83-118	.703	156	220	376	32	34	62	50	463	4.6	0.4	5.6
05-06 Seattle	66-27	1448	207-394	.525	0-3	.000	79-113	.699	143	225	368	74	21	77	35	493	5.6	1.1	7.5
06-07 Seattle	82-56	2378	318-636	.500	0-2	.000	154-199	.774	229	437	666	82	48	123	66	790	8.1	1.0	9.6
07-08 Seattle	78-35	2223	322-641	.502	0-2	.000	123-167	.737	254	476	730	113	47	118	60	767	9.4	1.4	9.8
08-09 OKC	71-40	1831	243-428	.568	0-2	.000	98-136	.721	181	308	489	66	51	73	50	584	6.9	0.9	8.2
09-10 OKC	75-5	1557	182-309	.589	1-4	.250	74-107	.692	152	232	384	38	37	63	48	439	5.1	0.5	5.9
10-11 OKC	71-2	1524	137-242	.566	0-0		55-73	.753	119	197	316	69	42	55	31	329	4.5	1.0	4.6
11-12 OKC	63-0	1307	120-201	.597	0-1	.000	44-62	.710	119	155	274	82	33	61	28	284	4.3	1.3	4.5
12-13 OKC	81-2	1583	176-296	.595	0-4	.000	60-78	.769	123	210	333	121	51	69	30	412	4.1	1.5	5.1
13-14 OKC	81-0	1353	134-241	.556	4-17	.235	66-93	.710	116	177	293	104	30	71	28	338	3.6	1.3	4.2
14-15 OKC	66-2	1101	106-253	.419	16-60	.267	45-65	.692	90	160	250	90	35	45	25	273	3.8	1.4	4.1
15-16 OKC	59-4	699	50-109	.459	0-2	.000	23-33	.697	68	103	171	52	15	50	16	123	2.9	0.9	2.1
TOTALS	875-177	18400	2185-4104	.532	21-100	.210	904-1244	.727	1750	2900	4650	923	444	867	467	5295	5.3	1.1	6.1
NBA PL	AVOE	E OTA	TISTICS																
NDAFL	ATUL	- 31 <i>F</i>	11101100	,															

.Seattle vs. Utah

Houston (Twice)

. Seattle at Phoenix

SEASON/TEAM G-GS 04-05 Seattle 11-0 FGM-FGA PCT FGM-FGA 1-1 37-61 09-10 OKC 6-0 128 413 8-24 4.7 5.8 4.6 0.9 0.8 1.1 10-11 OKC 17-0 48-76 .632 0-0 13 12 20-0 332 69 55 11-12 OKC 33-51 12-13 OKC 22-47 0-0 26 38 8 11 **197 348** 13-14 OKC 17-2 183 12-29 2-5 12 13 33

0-0 **3-7**

12/3. Five games on Inactive list, Missed 11 games due to injury/illness. 2007-08: Appeared in 78 games (35 starts). Averaged career highs in points (9.8), rebounds (9.4) and assists (1.4). Led or co-led the team in rebounding 41 times. Registered a team-high 23 double-doubles. Shot 50.2 percent (322-641) from the field (T-27th in NBA). Tied career highs with 21 rebounds and five assists vs. Washington on 3/26. Blocked a career-high tying four shots at Charlotte on 11/17. 2006-07: One of three players on the team to appear in all 82 games (Wilcox and Wilkins), starting 56. Averaged 9.6 points, 8.1 rebounds, 1.0 assists, 0.8 blocks and 29.0 minutes. Led team with 66 blocks. Averaged 8.1 rpg (T-18th in NBA). Led or co-led the team in rebounding 33 times. Registered 18 doubledoubles. Shot 50.0 percent (318-of-636) from the field (27th in NBA). Posted career highs of 29 points and 21 rebounds at Phoenix on 1/9 to become the 10th player in franchise history to record a 20/20 game, and the 40th overall 20/20 game in team history. Registered 25 points and 13 rebounds vs. Utah on 1/12. 2005-06: Appeared in 66 games. Averaged 7.5 points and 5.6 rebounds. Led the team in rebounding 17 times. Registered eight double-doubles. Shot 52.5 percent (207-394) from the field. Recorded 20 points and 11 rebounds 4/18 at Sacramento. Suffered a partially-torn plantar fascia in his left foot vs. Utah on 3/5 and missed the ensuing 14 games. Recorded back-to-back double-doubles for the first time in his career with 17 points and a career-high 15 rebounds vs. Atlanta on 2/10 and 12 points and 11 rebounds at New Orleans/Oklahoma City on 2/8. Scored 20 points and grabbed 12 rebounds at Toronto on 11/13. 2004-05: One of only two players on the team to appear in all 82 games (Ridnour), Averaged 5.6 points and 4.6 rebounds in 17.0 minutes. Shot 53.7 percent (190-354) from the field (1st among rookies). Averaged 4.6 rebounds (10th among rookies). Scored in double figures 13 times. Grabbed 10-plus rebounds five times. Led or co-led the team in rebounds 15 times. Registered four double-doubles. Scored 16 points twice (vs. Golden State on 2/16 and vs. the Lakers on 4/8). Grabbed 12 rebounds vs. Golden State on 2/16. Suffered a broken nose vs. Phoenix on 3/6, 2003-04: Missed entire rookie season due to surgery on both shoulders. Had successful left shoulder surgery on 10/14. Had successful surgery on his right shoulder on 2/13.

PLAYOFFS

Appeared in postseason play in seven of his 12 NBA seasons while appearing in 91 playoff games (two starts) and recording averages of 4.3 points and 3.8 rebounds in 16.8 minutes. 2016: In nine games, averaging 1.0 points, 1.2 rebounds and 0.9 steals in 8.8 minutes. 2014: Appeared in 17 games (two starts) and averaged 1.9 points and 2.2 rebounds in 10.8 minutes. 2013: During 2013 postseason, appeared in 11 games and averaged 5.0 points, 4.6 rebounds and 1.1 assists in 16.2 minutes. Scored in double figures twice. 2012: Appeared in 20 games and averaged 3.5 points, 3.4 rebounds and 1.0 assist in 16.6 minutes. Set a 2012 playoff-high with 10 rebounds vs. Miami in Game 1 of the NBA Finals. 2011: In 17 games averaged 6.7 points and 5.8 rebounds in 24.3 minutes. 2010: Averaged 3.2 points and 4.7 rebounds in six first round playoff games versus the LA Lakers. 2005: Averaged 8.4 points and 5.0 rebounds in 11 games. Shot 60.7 percent from the floor (37-61). Scored a playoff-high 15 points and grabbed nine rebounds in Game 5 against Sacramento on 5/3.

COLLEGE HIGHLIGHTS


2003: NCAA All-Final Four Team. NABC National Player of the Year. Associated Press First-Team All-America. John R. Wooden All-American Team, Baskethall Times First-Team All-American, USBWA First-Team All-American. Big 12 Player of the Year (Coaches). NABC First-Team All-American, First-Team All-Big 12 (AP and Coaches). First-Team Academic All-Big 12. Three-time Big 12 Player of the Week. 2002: Honorable Mention AP All-America. Big 12 All-Tournament Team. Secondteam All-Big 12. 2001; Second-team AP All-Big 12. First-team All-Big 12 (coaches). Sporting News firstteam All-Big 12. Second-team Academic All-Big 12. Two-time Big 12 Player of the Week. 2000: Honorable Mention All-Big 12 (AP). Big 12 All-Freshman Team. Two-time Big 12 Rookie of the Week.

COLLEGE

2002-03 (Senior): Led Kansas to the NCAA title game against Syracuse. Averaged 18.5 points (2nd in Big 12), 10.0 rebounds (3rd in Big 12, 18th in the nation) and 1.9 blocks. Totaled 702 points, the seventh highest singleseason total in school history. Scored a career-high 33 points against Duke in the Jayhawks' NCAA Sweet 16 win. Grabbed a career-high 23 rebounds vs. Texas. 2001-02 (Junior): Named to the All-Big 12 Academic Second Team. Averaged 15.6 points, 8.3 rebounds and 2.2 blocks (1st in Big 12). Shot 59.2 percent from the field (245-414). 2000-01 (Sophomore): Averaged 14.0 points, 6.7 rebounds and 1.6 blocks. Shot a career-high 59.7 percent from the field (187-313), 1999-2000 (Freshman); Averaged 10.5 points and 6.9 rebounds. Started every game with the exception of Senior Day.

PERSONAL

Full name is Nicholas John Collison, Served as a member of 2003 USA Basketball World Championship Team that participated in Puerto Rico. Father Dave coached on the high-school level for 23 years, including Nick's team at lowa Falls. Lists favorite movie as Anchorman and he says that if he could appear on any reality show it would be The Amazing Race. Visited South Africa as part of the NBA's Without Borders program in 2012. Claimed Curb Your Enthusiasm as his favorite show of all-time. Favorite subject as a kid in school was history.





JOSH HUESTIS

BIRTHDATE 12/19/91

BIRTHPLACE

Webster TX

HIGH SCHOOL

C.M. Russell (Great Falls, MT)

COLLEGE


Stanford

HOW ACQUIRED

Selected by Oklahoma City in the first round (No. 29 overall) of the 2014 NBA Draft.

CURRENT NBA SEASON

2nd NBA season



2015-16 SEASON AVERAGES

Appeared in five games and averaged 2.8 points and 2.0 rebounds in 11.0 minutes per game.

2015-16

Made his NBA debut vs. Utah (3/24), sinking a threepointer in the fourth quarter for his first NBA bucket. After not appearing in the first 71 games, he saw action in five of the final 11 games of the season. Registered five points in 16 minutes at Detriot (3/29). Recorded a career-high six points and career-high six rebounds in career-high 21 minutes at Portland (4/6). Seven games DNP - Coach's Decision. Seventy-one games DNP - Inactive.

NBA D-LEAGUE

2015-16: Appeared in 25 games (25 starts) with the Blue and averaged 12.7 points, 5.3 rebounds and 1.44 blocks in 32.1 minutes. Scored in double-figures 17 times including 20-plus points three times. One 10plus rebounds game. One double-double. Led team in scoing twice and rebounds once. 2014-15: In 44 games (43 starts) with the Oklahoma City Blue, averaged 10.3 points, 5.7 rebounds, 1.1 assists and 1.6 blocks in 33.1 minutes. Finished 13th overall in the NBADL for blocks per game (1.6) and 21st in three-pointers made per game (1.9). His 1.6 blocks per game ranked second among NBADL players listed at or below a height of 6-7. One of only two players in the NBADL to average over 1.5 blocks and 1.5 three-point field goals per game. Sunk a career-high seven three-pointers en route to a career-best 24 points at lowa on 1/31. Swatted a careerbest six shots to go with 17 points and seven rebounds at Austin on 12/6. Scored a then career-high 21 points on 7-of-9 shooting (including 4-of-5 from three) in a win over Rio Grande Valley on 12/10. Grabbed a careerbest 11 boards on 1/3 at Texas. Tallied 21 points on 7-of-10 shooting (5-of-8 from three) in a win over Austin on 1/24. Scored in double figures in 23 games. Three games of 20+ points. Three double-doubles. Four games of 10+ rebounds.

PLAYOFFS

2016: Logged 10 minutes of play and averaged 1.5 points and 1.5 rebounds. Scored his first playoff bucket at Dallas on 4/21. Made his NBA postseason debut in Game 1 vs Dallas on 4/16.

COLLEGE

2013-14 (Senior): Averaged 11.2 points, 8.2 rebounds,

1.2 assists, 1.9 blocks and 35.2 minutes in 36 games. Named to Pac-12 Defensive Team. Stanford's all-time leading shot blocker. Blocked 69 shots in 2013-14 and 190 over his career. Scored in double figures in 19 of 36 games played. Scored a season-high 22 points twice. against Arizona and UCLA. Scored 18 points twice. against Texas Southern and Northwestern. Blocked a season-high five shots against UCLA. Grabbed a season-high 18 rebounds against USC. Grabbed double digit rebounds in 10 of 36 games played. 2012-13 (Junior): Averaged 10.5 points, 9.0 rebounds, 2.1 blocks and 32.1 minutes in 34 games. Named to Pac-12 Defensive Team. Scored a season-high 22 points against USC. Blocked a season-high 10 shots against Seattle, Blocked eight shots against Belmont, Grabbed a season-high 14 rebounds twice, against Belmont and Lafayette. 2011-12 (Sophomore): Averaged 5.3 points, 4.8 rebounds, 2.1 blocks and 20.1 minutes in 37 games, Named Pac-12 Defensive Team Honorable Mention and Pac-12 All-Academic Honorable Mention. Scored a season-high 13 points twice, against Colorado and Utah. Grabbed a season-high 11 rebounds against Fresno State. 2010-11 (Freshman): Averaged 2.2 points and 2.0 rebounds in 9.9 minutes per game. Scored a season-high 11 points against USC. Grabbed a season-high six rebounds against UC Riverside.

PERSONAL .

Given name is Josh Sutton Huestis Pronounced HUFstiss. Born in Webster, Texas, Parents are Gary Walsh and Bonnie Huestis. 2010 graduate of C.M. Russell High School in Great Falls, Mont. Has three brothers -Christian, Derius and Holden, and one sister, Kava. His brother, Christian Dean, is a defender for the Vancouver Whitecaps of Major League Soccer.

	REGULAR SEAS	SON Cai	eer Highs
	Minutes2	104/06/2016	OKC at Portland
	Field Goals2	04/06/2016	OKC at Portland (Twice)
	Field Goal Attempts3	04/11/2016	OKC vs. LA Lakers (3 times)
	Three-Point Field Goals . 2	04/06/2016	OKC at Portland
	Three-Point Attempts 2	04/06/2016	OKC at Portland
	Free Throws		
	Free Throw Attempts2	04/06/2016	OKC at Portland (Twice)
	Offensive Rebounds1	04/11/2016	OKC vs. LA Lakers (Twice)
	Defensive Rebounds 6	04/06/2016	OKC at Portland
	Rebounds6	04/06/2016	OKC at Portland
	Assists		
Ξ	Steals1	04/06/2016	OKC at Portland
ĺ	Turnovers2	04/06/2016	OKC at Portland
ĺ	Blocked Shots1	04/06/2016	OKC at Portland (Twice)



NBA REGULAR SEASON STATISTICS

3-Pt. FG Rebounds SEASON/TEAM G-GS MIN FGM-FGA PCT FGM-FGA PCT FTM-FTA PCT OFF DEF TOT AST STL TO														Averages						
	SEASON/TEAM	G-GS	MIN	FGM-FGA	PCT	FGM-FGA	PCT	FTM-FTA	PCT	OFF	DEF	TOT	AST	STL	TO	BLK	PTS	RPG	APG	PPG
	15-16 OKC	5-0	55	5-12	.417	4-6	.667	0-4	.000	2	8	10	0	1	3	2	14	2.0	0.0	2.8
	TOTALS	5-0	55	5-12	.417	4-6	.667	0-4	.000	2	8	10	0	1	3	2	14	2.0	0.0	2.8
	NDA DLA	VOEE	OTA	TIOTIOO																

NBA PLAYOFF STATISTICS

					3-Pt. FG				F	Reboun	ds						Α	verage	s
SEASON/TEAM	G-GS	MIN	FGM-FGA	PCT	FGM-FGA	PCT	FTM-FTA	PCT	OFF	DEF	TOT	AST	STL	TO	BLK	PTS	RPG	APG	PPG
15-16 OKC	2-0	10	1-3	.333	1-2	.500	0-0		1	2	3	0	0	0	0	3	1.5	0.0	1.5
TOTALS	2-0	10	1-3	.333	1-2	.500	0-0		1	2	3	0	0	0	0	3	1.5	0.0	1.5





ERSAN ILYASOVA

POSITION: Forward HEIGHT: 6-10 WEIGHT: 235


BIRTHDATE 5/15/87

BIRTHPLACE Eskisehir, Turkey

HOW ACQUIRED

Acquired from the Orlando Magic on Draft Night 2016 along with Victor Oladipo and the draft rights to Domantas Sabonis in exchange for Serge Ibaka.

CURRENT NBA SEASON 9th NBA season



CAREER AVERAGES

Appeared in 527 games (313 starts) and averaged 10.6 points, 6.0 rebounds and 1.1 assists in 24.1 minutes.

2015-16 SEASON AVERAGES

Played in 74 games (56 starts) with both Detroit and Orlando, averaging 10.4 points and 5.4 rebounds in 25.4 minutes.

2015-16

Shot .371 (96-259) from three-point range. In 52 games with Detroit (all starts), averaged 11.3 points, 5.4 rebounds and 1.1 assists in 27.6 minutes. Traded to Orlando along with Brandon Jennings on 2/16. In 22 games with Orlando (four starts), averaged 8.1 points and 5.5 rebounds in 20.3 minutes. As a starter with the Magic, averaged 8.3 points and 5.3 rebounds in 24.5 minutes. Led (or tied) the Magic in scoring twice and in rebounding five times. Led (or tied) the Pistons in scoring four times and in rebounding three times. Scored in double figures 37 times (seven times with Orlando) and had 20+ points six times (twice with Orlando), including a season-high 23 points on 12/2 vs. Phoenix. Scored his 5,000th career NBA point on 11/29 at Brooklyn...Had 10+ rebounds five times (twice with Orlando), including a seasonhigh 13 rebounds twice, the last time on 1/9 vs. Brooklyn. Pulled down 3,000th career NBA rebound on 1/29 vs. Cleveland. Had four double-doubles (one with Orlando). Recorded at least one steal 43 times (11 times with Orlando) and had two-or-more steals eight times (three times with Orlando), including a season-high three steals on 12/29 at New York. Recorded at least one blocked shot 24 times (four times with Orlando) and had two-or-more blocks seven times (once with Orlando), including a career-high-tying three blocked shots on 12/9 vs. Memphis and 4/11 vs. Milwaukee. Played in his 500th career NBA game on 1/29 vs.

Cleveland. Missed seven total games due to injury - missed one game due to a left adductor strain, one game due to an illness, one game due to a sore left knee and three games due to a sprained right SC joint. DNP-Coach's Decision four times.

NBA CAREER

2014-15: Appeared in 58 games (36 starts) with Milwaukee, averaging 11.5 points, 4.8 rebounds and 1.0 assists in 22.7 minutes, while shooting .389 (74-190) from three-point range. Scored in double figures 34 times, had 20+ points seven times and 30+ points once, including a careerhigh 34 points on 3/26 vs. Indiana. Pulled down 10+ rebounds six times. Recorded six doubledoubles. Recorded a career-high three blocked shots on 3/24 vs. Miami. Missed 19 games due to injury/illness: missed ten games due to a concussion and nine games due to a nasal fracture. 2013-14: Played in 55 games (47 starts) with Milwaukee, averaging 11.2 points, 6.2 rebounds and 1.3 assists in 26.9 minutes, while shooting .823 (107-130) from the free throw line. Scored in double figures 31 times, had 20+ points seven times and 30+ points once, including a

FG). Had 10+ rebounds 11 times. Recorded eight double-doubles. Dished out a career-high-tying six assists on 11/22 at Philadelphia. Missed 15 games due to a sprained right ankle, one game with a hamstring injury and one game due to an NBA suspension. 2012-13: Appeared in 73 games (54 starts) with Milwaukee, averaging a career-high 13.2 points, 7.1 rebounds and 1.6 assists in 27.6 minutes, while shooting .444 (95-214) from three-point range. Ranked fourth in the NBA in three-point FG percentage and tied for 33rd in rebounding. Scored in double figures 44 times, had 20+ points 17 times and 30+ points once, including a season-high 30 points on 1/25 at Cleveland. Had 10+ rebounds 20 times. Recorded 18 double-doubles. Had a career-hightying four steals on 3/28 vs. L.A. Lakers. Missed eight games due to injury and had one DNP-Coach's Decision. 2011-12: Played in 60 games (41 starts) with Milwaukee, averaging 13.0 points, a career-high 8.8 rebounds and 1.2 assists in 27.6 minutes, while shooting a career-best .455 (51-112) from three-point range. Ranked second in the NBA in three-point FG percentage and 18th in rebounding. Recorded the fifth-best singleseason three-point FG percentage in Bucks history and the highest since the 2003-04 season. Became the first player to average 12+ ppg. and 8+ rpg. in fewer than 28 minpg. since Arvydas Sabonis in 1995-96. Led (or tied) the team in rebounding 31 times. Scored a then-career-high 32 points on 3/7 vs. Chicago. Recorded a teamhigh 20 double-doubles. Tallied 29 points and a career-high 25 rebounds on 2/19 at New Jersey, becoming just the third player in franchise history to record a 25+ point/25+ rebound game (Kareem

Abdul-Jabbar, Swen Nater). His 13 offensive

season-high 31 points on 3/3 vs. Utah (13-of-14

Chicago
Chicago
Jersey
Atlanta
harlotte
Phoenix
lemphis
/ Jersey
3 times)
/ Jersey
3 times)
5 times)
(Twice)
3 times)
Indiana
֡

20-61 **64-157**

5-23 14-47

14-15 Milwaukee

TOTALS

					3-Pt. FG				R	eboun	ds						4	verage	es
SEASON/TEAM	G-GS	MIN	FGM-FGA	PCT	FGM-FGA	PCT	FTM-FTA	PCT	OFF	DEF	TOT	AST	STL	то	BLK	PTS	RPG	APG	PPG
06-07 Milwaukee	66-14	973	139-363	.383	54-148	.365	70-89	.787	58	131	189	49	27	51	17	402	2.9	0.7	6.1
09-10 Milwaukee	81-31	1898	323-729	.443	81-241	.336	113-158	.715	157	360	517	84	53	71	23	840	6.4	1.0	10.4
10-11 Milwaukee	60-34	1505	221-507	.436	36-121	.298	93-104	.894	105	260	365	56	51	63	24	571	6.1	0.9	9.5
11-12 Milwaukee	60-41	1655	294-597	.492	51-112	.455	143-183	.781	196	333	529	71	42	76	44	782	8.8	1.2	13.0
12-13 Milwaukee	73-54	2012	371-803	.462	95-214	.444	125-157	.796	154	366	520	117	68	75	36	962	7.1	1.6	13.
13-14 Milwaukee	55-47	1478	237-579	.409	37-131	.282	107-130	.823	107	235	342	72	46	61	8	618	6.2	1.3	11.2
14-15 Milwaukee	58-36	1319	263-557	.472	74-190	.389	69-107	.645	80	197	277	56	36	45	19	669	4.8	1.0	11.5
15-16 Detroit/Orland	o 74-56	1881	280-661	.424	96-259	.371	111-154	.721	114	259	403	67	52	71	33	767	5.4	0.9	10.4
TOTALS 5	27-313	12721	2128-4796	.444	524-1416	.370	831-1082	.768	1001	2141	3142	572	375	513	204	5611	6.0	1.1	10.6
NBA PLA	YOF	F ST/	ATISTICS	3															
					3-Pt. FG				R	eboun	ds						4	verage	es
SEASON/TEAM	G-GS	MIN	FGM-FGA	PCT	FGM-FGA	PCT	FTM-FTA	PCT	OFF	DEF	TOT	AST	STL	TO	BLK	PTS	RPG	APG	PPC
09-10 Milwaukee	7-0	157	24-50	.480	5-14	.357	15-18	.833	21	32	53	3	5	10	1	68	7.6	0.4	9.

rebounds in that game were the most by a Bucks player in more than 25 years and just two shy of Nater's team record of 15. Named the NBA's Eastern Conference Player of the Week for the period ending 3/11, after averaging 25.0 points and 10.8 rebounds, while shooting .638 from the floor and .667 from three-point rang. Missed five games due to injury. 2010-11: Appeared in 60 games (34 starts) with Milwaukee, averaging 9.5 points and 6.1 rebounds in 25.1 minutes, while shooting a career-high .894 (93-104) from the free throw line. Led (or tied) the team in scoring twice and in rebounding 11 times. Scored in double figures 27 times and had 20+ points four times. Had 10+ rebounds eight times. Recorded eight double-doubles. Missed 21 games due to a concussion and one game due to a right eye contusion. 2009-10: Played in a career-high 81 games (31 starts) with Milwaukee, averaging 10.4 points, 6.4 rebounds and 1.0 assists in 23.4 minutes. Led (or tied) the team in scoring six times and in rebounding 15 times. Scored in double figures 38 times and had 20+ points six times. Missed one game due to the flu. 2006-07: Appeared in 66 games (14 starts) during his rookie campaign with Milwaukee, averaging 6.1 points and 2.9 rebounds in 14.7 minutes. Became the youngest player to ever appear in a game for the Bucks when he made his NBA debut on 11/1 at Detroit at 19 years and 170 days old. Also became the youngest player ever to start for the Bucks on 11/18 vs. Indiana at 19 years and 187 days old. Scored his first NBA points on 11/4 vs. Sacramento. DNP-Coach's Decision 16 times.

NBA D-LEAGUE

During the 2005-06 season, played in 46 games (19 starts) with Tulsa, averaging 12.5 points, a team-high 7.0 rebounds and 1.0 assists in 28.2 minutes. Was assigned to the 66ers on 11/13. Ranked seventh in the D-League in rebounding.

PLAYOFFS


Appeared in NBA postseason play with Milwaukee three different years including 2010, 2013 and 2015. Played in 17 games (10 starts) and averaged 9.8 points, 6.2 rebounds and 0.9 steals in 24.5 minutes of play.

INTERNATIONAL CAREER

Played for host Turkey at the 2010 FIBA World Championships. Grew up playing for Ulker Spor Kulubu Istanbul youth team in Turkey. Was a member of the Turkish Cadets National Team and the Turkish Junior National Team. During the 2011 postseason, appeared in eight games with Anadolu Efes of the Turkish Basketball League, averaging 13.4 points, 6.8 rebounds and 1.4 steals, while shooting .435 from threepoint range. Also played in eight Euroleague contests, averaging 9.5 points, 5.5 rebounds, 1.5 steals and 1.5 blocks. 2008-09: Appeared in 31 regular season games with FC Barcelona, averaging 10.5 points, 7.6 rebounds and 1.1 steals in 22.3 minutes, while shooting .523 from the floor and .456 from three-point range. Also played in 22 Euroleague contests, averaging 10.5 points and 7.0 rebounds, while shooting .486 from the floor and .403 from three-point range. 2007-08: Played in 33 regular season games with FC Barcelona, averaging 6.2 points and 2.9 rebounds. Also played in 22 Euroleague contests, averaging 6.1 points and 4.7 rebounds in 18.0 minutes. 2004-05: Played with Ulker of the Turkish Basketball League, averaging 3.9 points and 3.5 rebounds in 12.4 minutes. Also played in six Euroleague contests, averaging 1.6 points. 2003-04: Played for Yesilyurt Istanbul in the Turkish second division. Played in the 2004 European Championship for Junior Men (U18), averaging 17.4 points, 9.0 rebounds and 1.0 steals in 25.8 minutes during five outings. Won a silver medal at the 2003 European Championship for Cadets (U16). Averaged 20.5 points, 10.0 rebounds and 3.3 steals in 26.0 minutes in four contests during the Challenge

PERSONAL

Has one sister and speaks multiple languages fluently. Began playing basketball professionally at age 15. Besides Turkish cooking, his favorite food is Italian and steak. Favorite sport other than basketball is baseball. Loves to swim. In his early teens, participated in track, running the 400 meters and other short distances. Enjoys listening to classical music and his favorite performer is Sarah Brightman. Favorite movie is "Lord of the Rings: The Return of the King."





ENES KANTER

POSITION: Center HEIGHT: 6-11 WEIGHT: 245

BIRTHDATE

5/20/92

COLLEGE Kentucky


BIRTHPLACE

Zurich, Switzerland

HOW ACQUIRED

From the Utah Jazz on 2/19/15 along with forward Steve Novak in exchange for Kendrick Perkins, Grant Jerrett and the draft rights to center Tibor Pleiss. Additionally, as part of a three team trade, the Thunder acquired D.J. Augustin and Kyle Singler from the Detroit Pistons in exchange for Reggie Jackson.

CURRENT NBA SEASON 5th NBA season



CAREER AVERAGES

Appeared in 373 games (114 starts) and averaged 10.7 points and 6.7 rebounds in 21.3 minutes.

2015-16 SEASON AVERAGES

Appeared in 82 games (one start) and averaged 12.7 points on .576 shooting from the field (414of-719 FG, 4th in the NBA) and 8.1 rebounds in 21.0 minutes.

2015-16

Only Thunder player to appear in all 82 games which represented the first time he had accomplished the feat in his career. Careerhigh PER of 24.1 (10th in the NBA and highest amongst bench players). He was the only player in the NBA to average 12-plus points and eightplus rebounds off the bench. His 8.1 rebounds per game represented the highest amongst bench players. Established new career-highs in points (1038) and rebounds (664). Led all reserves with 25 double-doubles. Recorded career-high 33 points while pulling down 20 rebounds at Portland (4/6), becoming the first Thunder player to put together a 30-20 game in the Oklahoma City era. Scored 26 points in 22 minutes vs. Portland (3/14). Shot 11-of-11 from the field for 23 points at Sacramento (2/29). Notched 25 points on 10-of-14 shooting at Denver (1/19). Back-to-back games of 20-plus points on 12/27-12/29. Produced 24 points and 13 rebounds vs. New Orleans (11/18). Opened the season with 15 points and 16 rebounds vs. San Antonio (10/28). One game of 30-plus points. 11 games of 20-plus points. Scored in double figures in 57 games. 27 games of double-digit rebounds. Led team in scoring twice and rebounding 21 times.

NBA CAREER

2014-15: In his Thunder debut, recorded 10 points and 13 rebounds at Charlotte (2/21) followed by 20 points and 12 boards vs. Denver

(2/22) the next night. Posted 23 points and 15 boards vs. Minnesota (3/13). Totaled 18 points and 18 boards in a win vs. Chicago (3/15). Scored 27 points on a career-high-tying 12 field goals with 12 rebounds vs. Miami (3/22). Totaled a career-high 30 points (9-of-13 shooting) with 16 rebounds vs. Dallas (4/1). Notched 25 points and 16 rebounds in a win over LA Lakers (3/24). Scored 27 points to go with 13 rebounds in a win over Portland (4/13). Registered 25 points and 15 boards in the Thunder's season finale at Minnesota (4/15). Acquired by Oklahoma City from the Utah Jazz through trade on 2/19. Scored a then career-high 29 points at New Orleans (12/16). Put together a double-double of 23 points and 16 rebounds at Milwaukee (1/22). Had a team-high 21 points and 11 rebounds vs. LA Clippers (1/28). Scored in double figures in 58 games. Scored 20-plus points on 18 occasions. Has recorded 30 double-doubles this season (16 with the Thunder). Grabbed 10-plus rebounds in 30 games. One game DNP - Right Thigh Contusion. One game DNP - Left Ankle Sprain. 2013-14: Appeared in 80 games (37 starts) and averaged 12.3 points and 7.5 rebounds in 26.7 minutes, all career-high marks. Posted a careerhigh 24 double-doubles. Led Utah in rebounding 24 times and in scoring 11 times. Recorded 10 or more points in 53 games and 20-plus points in 12

REGULAR SEASON Career Highs

Minutes	.4403/01/2013	Utah vs. Charlotte
Field Goals	.1304/06/2016	OKC at Portland (Twice)
Field Goal Attempts	.2212/16/2014	Utah at New Orleans (Twice)
Three-Point Field Goals	.211/12/2014	Utah at Atlanta
Three-Point Attempts	.411/12/2014	Utah at Atlanta
Free Throws	.1104/01/2015	OKC vs. Dallas (Twice)
Free Throw Attempts	.1211/18/2015	OKC vs. New Orleans (3 times)
Offensive Rebounds	.1004/05/2015	OKC vs. Houston (Twice)
Defensive Rebounds	.1703/01/2013	Utah vs. Charlotte
Rebounds	.2203/01/2013	Utah vs. Charlotte
Assists	.503/01/2015	OKC at LA Lakers
Steals	.301/16/2015	Utah vs. LA Lakers (Twice)
Turnovers	.711/05/2013	Utah at Brooklyn
Blocked Shots	.412/07/2013	Utah vs. Sacramento (Twice)
Points	.3304/06/2016	OKC at Portland



NBA REGULAR SEASON STATISTICS

					3-Pt. FG				R	epoun	as						μ	werage	35
SEASON/TEAM	G-GS	MIN	FGM-FGA	PCT	FGM-FGA	PCT	FTM-FTA	PCT	OFF	DEF	TOT	AST	STL	TO	BLK	PTS	RPG	APG	PPG
11-12 Utah	66-0	874	117-236	.496	0-1	.000	70-105	.667	107	171	278	8	18	54	23	304	4.2	0.1	4.6
12-13 Utah	70-2	1078	206-379	.544	1-1	1.000	93-117	.795	135	169	304	31	28	101	32	506	4.3	0.4	7.2
13-14 Utah	80-37	2138	419-853	.491	0-1	.000	149-204	.730	222	376	598	75	28	144	42	987	7.5	0.9	12.3
14-15 OKC/Utah	75-74	2135	482-928	.519	16-45	.356	183-234	.782	277	394	671	55	36	145	29	1163	8.9	0.7	15.5
15-16 OKC	82-1	1721	414-719	.576	10-21	.476	200-251	.797	249	415	664	33	26	115	33	1038	8.1	0.4	12.7
TOTALS	373-114	7946	1638-3115	.526	27-69	.391	695-911	.763	990	1525	2515	202	136	559	159	3998	6.7	0.5	10.7
NBA PL	AYOF	STA	TISTICS																

					3-Pt. FG				F	Rebour	ıds						-	verage	es
SEASON/TEAM	G-GS	MIN	FGM-FGA	PCT	FGM-FGA	PCT	FTM-FTA	PCT	OFF	DEF	TOT	AST	STL	TO	BLK	PTS	RPG	APG	PPG
11-12 Utah	4-0	43	7-16	.438	0-0		0-1	.000	8	8	16	1	0	4	4	14	4.0	0.3	3.5
15-16 OKC	18-0	323	65-118	.551	2-14	.143	38-45	.844	47	64	111	5	5	17	11	170	6.2	0.3	9.4
TOTALS	22-0	366	72-134	.537	2-14	.143	38-46	.826	55	72	127	6	5	21	15	184	5.8	0.3	8.4

games. Pulled down 10 or more rebounds in 27 contests. Recorded a then career-high 27 points and 14 rebounds at Milwaukee (3/3). Pulled down a career-high tying 10 offensive rebounds (12 total rebounds), while contributing 20 points at Phoenix (11/1). Missed one game due to right quadriceps tendinitis. Inactive one other game. 2012-13: Appeared in 70 games (two starts) and averaged 7.2 points and 4.3 rebounds in 15.4 minutes. Scored in double-figures 22 times. Grabbed 10-plus rebounds twice. Had two double-doubles. Registered a then careerhigh 23 points and career-high 22 rebounds vs. Charlotte (3/1). Missed two games due to a sprained right ankle. Missed 10 games due to a dislocated left shoulder. 2011-12: Appeared in 66 games and averaged 4.6 points and 4.2 rebounds in 13.2 minutes. Became the 10th Jazz rookie in franchise history to appear in every regular season game. Scored in double figures seven times. Pulled down 10-plus rebounds four times. Had 11 rebounds at LA Lakers (12/27). the most in a Jazz rookie debut since the team moved to Utah.

PLAYOFFS

In 22 games averaged 8.4 points and 5.8 rebounds in 16.6 minutes. 2016: In 18 games, averaging 9.4 points and 6.2 rebounds in 17.9 minutes. Tied a playoff-high 13 rebounds and three blocks on 5/10 at San Antonio. Tallied a postseason career-high 28 points on 12-of-13 shooting at Dallas on 4/24. Scored 21 points (6-of-7 shooting) with eight boards at Dallas on 4/21. Collected the first postseason doubledouble of his career with 16 points and a playoff career-high 13 rebounds vs. Dallas on 4/16. Two games of 20+ points. Two double-doubles 2012: With Utah, appeared in four games against San Antonio, averaging 3.5 points, 4.0 rebounds and 1.00 block in 10.8 minutes.

INTERNATIONAL CAREER

Played for the Turkish national team at EuroBasket 2011 in Lithuania, averaging 9.6 points and 3.9 rebounds. Played for the Turkish U18 national team in 2009 and was named the championship's MVP after averaging 18.6 points and a tournament-best 16.4 rebounds, leading Turkey to the bronze medal at the European Championships in France. Named Best Player and Best Center at the 2009 European Championships by eurobasket.com. Won a bronze medal at the European Championships in the U16 division in 2008. Shot an event record 13-21 from the field, scoring 34 points and grabbing 13 rebounds at the 2010 Nike Hoops Summit in Portland, Ore.. His 34-point scoring effort for the World Team broke the individual record of 33 points previously set by Dirk Nowitzki in 1998.

COLLEGE

Enrolled as freshman at the University of Kentucky in 2010-11, but ruled ineligible to play by the NCAA. Though unable to compete, stayed at Kentucky as a special assistant, attending classes and working out with the team.





JOFFREY LAUVERGNE

POSITION: Center/Forward HEIGHT: 6-11 WEIGHT: 220

BIRTHDATE 9/30/91

BIRTHPLACE

Mulhouse. France

HOW ACQUIRED

Acquired from the Denver Nuggets in exchange for two protected 2017 second round draft picks.

CURRENT NBA SEASON 3rd NBA season



Appeared in 83 games (16 starts) for Denver and averaged 6.7 points and 4.4 rebounds in 15.8 minutes.

2015-16 SEASON AVERAGES

Appeared in 59 games (19 starts) posting averages of 7.9 points, 4.9 rebounds and 0.9 assists.

2015-16

Shot 51.3% from the field. Posted a doubledouble in five contests and 10+ points in 26 games. Had 12 points to go along with 10 rebounds in 28 minutes vs. Oklahoma City on 4/5. Tallied 16 points, six rebounds and one block in 30 minutes at Atlanta on 3/17. Registered a career-high 22 points (10-14 FG's) and seven rebounds in 25 minutes at Sacramento on 2/19. Recorded 12 points and 10 rebounds in 29 minutes at New York on 2/7. Posted 18 points along with four rebounds in a career-high 31 minutes at Oklahoma City on 12/27. Recorded 12 points and grabbed a career-high 13 rebounds at Utah on 12/18. Had 14 points and pulled down 11 rebounds vs. Houston on 12/14. Registered 14 points to go along with 10 rebounds in 25 minutes at Toronto on 12/3. Recorded 11 points and grabbed seven rebounds in 21 minutes at Chicago on 12/2. Tallied 11 points to go along with seven rebounds and three assists in 19 minutes at Oklahoma City on 11/1. Registered nine DNP-Coach's Decisions. Missed 12 games from 11/3 to 11/24 due to a low back strain. Missed two games on 1/27 and 1/28 due to a right toe injury. Appeared in six games holding averages of 9.8 points, 4.2 rebounds and 0.8 assists in 17.9 minutes per game for the French National Team at the 2016 Olympic games in Rio De Janeiro, Brazil.

NBA CAREER

2014-15: Played in 24 games (one start) averaging 3.9 points, 3.2 rebounds and 0.4 blocks in 11.2 minutes during his rookie season. Tied his career-high with 11 points while pulling down



seven rebounds at Golden State on 4/15. Posted eight points, eight rebounds and three blocks in 23 minutes at Utah on 4/1. Recorded nine points and grabbed six rebounds in his first career start vs. Utah on 2/27. Posted a career-high 11 points while tying a career-high with nine rebounds vs. Phoenix on 2/26. Grabbed a season-high and career-high nine rebounds vs. Brooklyn on 2/23. Recorded eight points, three rebounds and two blocks in his NBA debut at Oklahoma City on 2/22. Had five DNP-Coach's Decision. Appeared in 27 games (7 starts) averaging 9.4 points, 4.4 rebounds and 1.1 assists for Khimki BC of the VTB United League. Played for France during the 2014 FIBA World Cup of Basketball, in nine games registered 9.2 points, 5.3 rebounds and 0.4 assists while capturing the Bronze medal.

INTERNATIONAL CAREER

2013-14: Played in a total of 69 games (68 starts) and averaged 11.2 points, 7.8 rebounds and 1.5 assists in 32.1 minutes for KK Partizan of the Liga ABA. Led the Euroleague in rebounding (8.6 rpg). 2012-13: Between three different teams (KK Partizan, Chalon-Sur-Saone, Valencia) appeared in a total of 54 games (34 starts), holding averages of 7.7 points, 4.8 rebounds and 0.9 assists. Won the gold medal at the 2013 European Championship. 2011-12: Appeared in 47 games for Chalon-Sur-Saone averaging 5.7 points, 4.2 rebounds and 0.5 assists.


PERSONAL

Has been member of the French U-16 and U-20 National Team. Father was also a professional basketball player.

REGULAR SE	ASON Care	er Highs
Minutes	3112/27/2015	Denver at OKC
Field Goals	1002/19/2016	Denver at Sacramento
Field Goal Attempts	15 12/27/2015	Denver at OKC
Three-Point Field Goals	. 2 12/18/2015	Denver at Utah (Twice)
Three-Point Attempts	412/18/2015	Denver at Utah
Free Throws	404/08/2016	Denver vs. San Antonio (5 times)
Free Throw Attempts	602/27/2015	Denver vs. Utah
Offensive Rebounds	612/18/2015	Denver at Utah
Defensive Rebounds	903/02/2016	Denver vs. LA Lakers (Twice)
		Denver at Utah
Assists	403/08/2016	Denver vs. New York
Steals	212/30/2015	Denver at Portland (Twice)
		Denver vs. San Antonio (Twice)
Blocked Shots	304/01/2015	Denver at Utah

NBA REC	ULA	R SE	ASON S	TATI	STICS														
					3-Pt. FG				Re	boune	ds						4	verage	as
SEASON/TEAM	G-GS	MIN	FGM-FGA	PCT	FGM-FGA	PCT	FTM-FTA	PCT	OFF	DEF	TOT	AST	STL	TO	BLK	PTS	RPG	APG	PPG
14-15 Denver	24-1	268	36-89	.404	3-16	.188	18-28	.643	27	50	77	13	8	22	10	93	10.3	0.5	3.9
15-16 Denver	59-15	1041	195-380	.513	13-53	.245	62-69	.899	77	213	290	56	13	54	15	465	10.0	0.9	7.9
TOTALS	83-16	1309	231-469	.493	16-69	.232	80-97	.825	104	263	367	69	21	76	25	558	10.1	0.8	6.7

.Denver at San Antonio





ANTHONY MORROW

POSITION: Guard HEIGHT: 6-5 WEIGHT: 210

BIRTHDATE 9/27/85


HIGH SCHOOL Charlotte Latin (Charlotte, NC)

COLLEGE Georgia Tech

BIRTHPLACE Charlotte, NC

HOW ACQUIRED Signed as a free agent on 7/16/14.

CURRENT NBA SEASON 9th NBA seasons



CAREER AVERAGES

Appeared in 515 games (135 starts) and averaged 9.8 points, 2.3 rebounds and 0.9 assists in 22.5 minutes.

2015-16 SEASON AVERAGES

Appeared in 68 games (six starts) and averaged 5.6 points in 13.6 minutes.

2015-16

Connected on multiple three-pointers in 23 games this season, including 10 games of three or more. Notched 19 points at Portland (4/6). Scored season-high 20 points on 8-of-11 shooting vs. Sacramento (1/4). Fourteen games of double-digit scoring including one game of 20-plus points. Thirteen games DNP - Coach's Decision. One game DNP - Personal.

NBA CAREER

2014-15: Shot 11-for-16 from the field and 4-for-5 from beyond the arc to score 28 points (including 19 in the fourth quarter) in a win at Boston (11/12). Pulled down a season-high 11 rebounds vs. Golden State (11/23). Tallied 16 points (including 14 in the first half) in a home win over Dallas (2/19). Shot 8-of-12 from the field (6-of-9 from three) to score 26 points vs. LA Clippers (3/11). Sunk six threes and scored 21 points (12 in the fourth quarter) in a win over Atlanta (3/20). Scored a season-high 32 points (6-of-9 shooting from three-point range) vs. Dallas (4/1). Scored in double figures in 39 games. Scored 20-plus points five times. Two double-doubles. Seven games DNP - Left MCL Sprain. One game DNP - Right Shoulder Soreness. 2013-14: Scored in double digits on 19 occasions, including seven

games of 20 or more points. Posted 20 or more points in four games during a six-game stretch from 3/26 to 4/4. Scored 26 points to lead the team on nine made field goals on 4/4 at Utah. Led the team in scoring with 23 points on 3/31 vs. Sacramento. Scored 20 points on 3/28 vs. Utah. Led the Pelicans in scoring on 3/26 vs. LA Clippers with 27 points on 9 FGM. Scored 14 points, including a game-tying jumper with 0.9 seconds left to send the game into overtime on 3/9 vs. Denver. Led New Orleans with 20 points on 2/3 vs. San Antonio. Scored 21 points to lead the team to a victory on 1/24 at Detroit. Scored 11 points off the bench on 3-3 from beyond the arc on 12/18 at LA Clippers. Came off the bench to score 14 pts (including 4-4 3PT FG) at Orlando on 11/1. DNP - Coach's Decision - 4 times. NWT - 2 times - illness. 2012-13: In 41 games (one start) with the Atlanta Hawks and Dallas Mavericks, averaged 4.0 points in 9.3 minutes. Shot 44.1% (61-145 FGs) from the field, 37.2% (16-43 3FGs) from 3-point range and 90.9% (20-22 FTs) from the line. In 24 games (one start) with

Atlanta, averaged 5.2 points, 1.1 rebounds and 12.5 minutes. In 17 games with Dallas, averaged 2.3 points and 4.8 minutes while shooting 50.0% (17-34 FGs) from the field. 2011-12: In 62 games (18 starts) with the New Jersey Nets, averaged 12.0 points, 2.0 rebounds and 1.0 assists in 26.4 minutes (.413 FGs, .371 3FGs, .933 FTs). Scored 20-or-more points 10 times. Missed three games due to injury and one due to personal reasons. Scored a season-high 42 points vs. Minnesota on 2/3. 2010-11: In 58 games (47 starts) with the New Jersey Nets, averaged 13.2 points and 3.0 rebounds in 32.0 minutes (.450 FG%, .423 3FG%, .897 FT%). Ranked 10th in the NBA in 3FG%, tying for the fifth-best mark in Nets history. 2009-10: Appeared in 69 games (35 starts) with the Golden State Warriors, averaging 13.0 points, 3.8 rebounds and 1.5 assists in 29.2 minutes (.468 FG%, .456 3FG%, .886 FT%). Averaged 14.3 points, 4.4 rebounds, 2.0 assists and 1.2 steals in his 35 starting assignments. Ranked fifth in the NBA in 3FG% (.456), and became one of only four players in NBA history to convert at least 80 3-pointers and shoot at least 45% from 3-point territory in back-to-back seasons. 2008-09: Appeared in 67 games (17 starts) with the Golden State Warriors, posting 10.1 points, 3.0 rebounds and 1.2 assists in 22.6 minutes (.478 FG%, .467 3FG%, .870 FT%). Started in 17 games and averaged 16.6 points and 4.6 rebounds in 34.9 minutes in those contests. Led the NBA in 3FG%, becoming the first rookie in NBA history (and the first Golden State player) to lead the league in that category. His .467 3-point

REGULAR SEASON Career Highs . 52 12/01/2010 Golden State vs. OKC . 16 04/02/2010 . .Golden State vs. New York Field Goal Attempts......... 23 ... 04/02/2010Golden State vs. New York Three-Point Field Goals 8 02/03/2012 . .New Jersey vs. Minnesota Three-Point Attempts 13 12/11/2009 . ..Golden State at Chicago .. 8 12/31/2014 . .OKC vs. Phoenix (4 times) Free Throw Attempts......9....12/31/2014... ...OKC vs. Phoenix (Twice) Offensive Rebounds........ 6..... 01/05/2015....... OKC at Golden State (3 times) Defensive Rebounds 10 11/23/2014OKC at Golden State . 12.... 04/15/2009 Golden State at Phoenix ... 6 02/10/2010 .. Golden State vs. LA Clippers (twice) ... 6 02/27/2010Golden State vs. Detroit .. 5 12/09/2009 . .. Golden State at New Jersey .. 2 03/19/2010 ... Golden State at San Antonio (3 times) .. 42 02/03/2012 New Jersey vs. Minnesota

11-24

NBA REGULA	AR SE	ASON S	TAT	ISTICS														
				3-Pt. FG				F	Reboun	ıds					Α	verage	8	
SEASON/TEAM G-GS	MIN	FGM-FGA	PCT	FGM-FGA	PCT	FTM-FTA	PCT	OFF	DEF	TOT	AST	STL	TO	BLK	PTS	RPG	APG	PPG
08-09 Golden State 67-17	1515	255-534	.478	86-184	.467	80-92	.870	78	121	199	80	36	52	12	676	3.0	1.2	10.1
09-10 Golden State 69-37	2018	329-703	.468	140-307	.456	101-114	.886	61	198	259	104	65	84	16	899	3.8	1.5	13.0
10-11 New Jersey 58-47	1856	279-620	.450	110-260	.423	96-107	.897	37	135	172	68	19	54	7	764	3.0	1.2	13.2
11-12 New Jersey 62-18	1636	272-658	.413	106-286	.371	97-104	.933	31	96	127	61	46	70	9	747	2.0	1.0	12.0
12-13 Atlanta/Dallas 41-1	383	64-145	.441	16-43	.372	20-22	.909	11	19	30	13	13	8	1	164	0.7	0.3	4.0
13-14 New Orleans 76-9	1426	238-520	.458	88-195	.451	72-87	.828	29	111	140	59	38	51	12	636	1.8	0.8	8.4
14-15 OKC 74-0	1806	285-615	.463	141-325	.434	79-89	.888	40	155	195	60	54	38	11	790	2.6	0.8	10.7
15-16 OKC 68-6	926	136-333	.408	79-204	.387	29-39	.744	10	52	62	24	22	17	5	380	0.9	0.4	5.6
TOTALS 515-135	11566	1858-4128	.425	766-1804	.425	574-654	.878	297	887	1184	469	293	374	73	5056	2.3	0.9	9.8
NBA PLAYOF	F STA	ATISTICS	}															
				3-Pt. FG				R	Reboun	ıds						Α	verage	s
SEASON/TEAM G-GS	MIN	FGM-FGA	PCT	FGM-FGA	PCT	FTM-FTA	PCT	OFF	DEF	TOT	AST	STL	TO	BLK	PTS	RPG	APG	PPG

10-10 1.000

field goal percentage was the highest mark ever by an NBA rookie with at least 150 attempts.

PLAYOFFS

2016: In 14 games, averaging 2.6 points in 5.4 minutes. Shot a perfect 4-for-4 from the field to score a postseason career-best 10 points in Game 5 at Golden State (5/26). Made his NBA Playoffs debut on 4/16 vs. Dallas, scoring six points in 11 minutes.

COLLEGE

Played four seasons at Georgia Tech, averaging 11.4 points and 3.0 rebounds and 24.7 minutes in 123 games (70 starts). His career free throw percentage of 86.7% established a school record. His 258 career 3-point field goals were tied for third all-time at Tech with Travis Best (16th in ACC history). As a senior in 2007-08, finished as Tech's scoring leader (14.3 ppg, 15th in ACC), while hitting an ACC-best 44.8% of his 3s (ranked 14th nationally). In 2005-06, earned Honorable mention All-Atlantic Coast Conference and was Tech's top scorer at 16.0 points per game (13th in ACC).

PERSONAL

Full name is Anthony Jarrad Morrow. Nicknamed "A-Mo". Son of Larry Mayhew and Angela Morrow. Majored in science, technology and culture. Named "Mr. Basketball" in North Carolina as a senior. Three-time all-state performer who led his Charlotte Latin High School team to state championships each of his last two years among North Carolina 3A Independent Schools. Lettered four years for coach Jerry Faulkner and served as team captain two years. Averaged 22.4 points, 9.8 rebounds and 3.1 assists as a senior as Latin went 27-4, and won MVP honors in the state tournament. Junior year averages were 24 points and eight rebounds per game while Latin went 26-1. Played for Team USA in the Global Games in Dallas, Texas.





POSITION: Guard HEIGHT: 6-4 WEIGHT: 210

BIRTHDATE 5/4/92

BIRTHPLACE Silver Spring, MD

HIGH SCHOOL DeMatha (Hyattsville, MD)

COLLEGE Indiana

HOW ACQUIRED

Acquired from the Orlando Magic on Draft Night 2016 along with Ersan Ilyasova and the draft rights to Domantas Sabonis in exchange for Serge Ibaka.

CURRENT NBA SEASON 4th NBA season



CAREER AVERAGES

Appeared in 224 games (167 starts) and averaged 15.9 points, 4.4 rebounds, 4.0 assists and 1.6 steals in 21.4 minutes.

2015-16 SEASON AVERAGES

Appeared in 72 games (52 starts) with Orlando, averaging 16.0 points, 4.8 rebounds, 3.9 assists and 1.61 steals in 33.0 minutes.

2015-16

Shot a career-high .830 (205-247) from the free throw line. Ranked 19th in the NBA in steals and tied for 38th in minutes played. Became just the third player since 1985-86 to begin his NBA career with 1,100+ points. 110+ steals and 70+ three-point field goals made in three straight seasons. Led (or tied) the team in scoring 20 times, in rebounding seven times and in assists 15 times. Scored in double figures 60 times, had 20+ points 18 times and had 30+ points twice, including a career-high 45 points (16-22 FG, 6-7 3FG, 7-8 FT) on 3/18 vs. Cleveland. Set all-time mark for most points scored by a Magic player against Cleveland and became the seventh player in team history to score 45+ points in a game. Connected on a career-high six threepointers on 1/8 at Brooklyn (6-of-8 3FG) and 3/18 vs. Cleveland (6-of-7 3FG). Had triple-double (second of career) on 10/30 vs. Oklahoma City with 21 points, a careerhigh-tying 13 rebounds and 10 assists. Had three double-doubles. Pulled down a careerhigh-tying 13 rebounds on 2/19 vs. Dallas. Recorded at least one steal 57 times and had two-or-more steals 32 times, including a career-high-tying five steals four times, the last on 4/1 at Milwaukee. Recorded at least one blocked shot 35 times and had two-ormore blocked shots 12 times, including a career-high four blocks on 12/8 at Denver and 4/1 at Milwaukee. Missed ten total games due to injury - missed five games due to a concussion, two games due to a sprained right knee, one game due to a low back contusion and two games due to a sore right wrist.

NBA CAREER

2014-15: Played in 72 games (71 starts) with Orlando, averaging a career-high 17.9 points, 4.2 rebounds, 4.1 assists and 1.67 steals in a team-high and career-high 35.7 minutes, while shooting a team-best .819 (262-320) from the free throw line. As a starter, averaged 18.0 points, 4.2 rebounds, 4.1 assists and 1.69 steals in 35.9 minutes. Tied for eighth in the NBA in minutes played. ranked 16th in steals, 21st in scoring and tied for 36th in assists. Led (or tied) the team in scoring a team-best 31 times, in rebounding once and in assists 18 times. Scored in double figures 67 times, had 20+ points 26 times and had 30+ points five times, including 38 points on 3/4 vs. Phoenix. Hit eventual gamewinning free throw with 6.6 seconds left on 12/29 at Miami. Had game-winning layup with 1.5 seconds remaining on 4/8 vs. Chicago. Recorded three double-doubles. Pulled down a career-high-tying 13 rebounds on 2/25 vs. Miami. Dished out a season-high 10 assists on 3/6 vs. Sacramento. In same game, tallied 32 points and five steals, becoming only second player in the NBA this season with 30+ points, 10+ assists and five-plus steals

just the second player in Magic history with 30+ points, 10+ assists and five-plus steals in same game (Armstrong, Nov. 24, 1999). Recorded at least one steal 62 times and two-or-more steals 38 times, including a career-high-tying five steals on 3/6 vs. Sacramento. During 2015 NBA All-Star Weekend, tallied a team-high-tying 22 points, four assists, three rebounds and team-hightying four steals for the United States during the BBVA Compass Rising Stars Challenge. Also finished second in the Sprite Slam Dunk contest to Minnesota's Zach Lavine, Missed ten games due to injury: missed nine games due to a facial fracture and once due to a sore right Achilles. 2013-14: Played in 80 games (44 starts) during his rookie campaign with Orlando, averaging 13.8 points, 4.1 rebounds, 4.1 assists and a team-high 1.61 steals in 31.1 minutes. As a starter, averaged 14.7 points, 4.6 rebounds, 4.5 assists and 1.93 steals in 35.5 minutes. Tied for 15th in the NBA in steals. Also ranked among all NBA rookies in scoring (2nd), rebounding (T-8th), assists (3rd), FG percentage (.419, 8th), three-point FG percentage (.327, T-7th), FT percentage (.780, 6th), steals (2nd) and minutes played (3rd). Named to the 2013-14 NBA All-Rookie First Team. Named NBA's Rookie of the Month for both December 2013 and February 2014. Became just the second rookie in Magic history with 1,000+ points, 300+ assists and 100+ steals in a season (Hardaway). Led (or tied) the team in scoring 13 times, in rebounding twice and in assists 18 times. Scored in double figures 62 times had 20+ points 12 times and 30+ points twice, including 35 points on 1/15 vs. Chicago. Became the first Magic rookie to have 35+ points and eight-plus assists in the same game on 1/15 vs. Chicago. Also logged a career-high 57 minutes in the same game. the most ever by a Magic rookie and the most by an NBA rookie since Feb. 22, 1954. On

in same game (Westbrook). Also became

Minutes	. 57 .	01/15/2014	Orlando vs. Chicago
Field Goals	16.	03/18/2016	Orlando vs. Cleveland
Field Goal Attempts	. 27 .	10/30/2015	Orlando vs. Oklahoma City
Three-Point Field Goals	.6	03/18/2016	Orlando vs. Cleveland (Twice)
Three-Point Attempts	10.	10/30/2015	Orlando vs. Oklahoma City
Free Throws	13.	11/25/2015	Orlando vs. New York
Free Throw Attempts	15.	11/25/2015	Orlando vs. New York
Offensive Rebounds	4	03/20/2015	Orlando vs. Portland
Defensive Rebounds	13.	10/30/2015	Orlando vs. Oklahoma City
Rebounds	13.	02/19/2016	Orlando vs. Dallas (3 times)
Assists	14.	02/21/2014	Orlando vs. New York
Steals	5	04/01/2016	Orlando vs. Milwaukee (9 times)
Turnovers	9	11/16/2013	Orlando vs. Dallas

45...03/18/2016..

REGULAR SEASON Career Highs

NBA RE	GULA	R SE	ASON S	TATI	STICS														
					3-Pt. FG				R	ebound	ds						Α	verage	as
SEASON/TEAN	M G-GS	MIN	FGM-FGA	PCT	FGM-FGA	PCT	FTM-FTA	PCT	OFF	DEF	TOT	AST	STL	TO	BLK	PTS	RPG	APG	PPG
13-14 Orlando	80-44	2487	392-936	.419	74-226	.327	248-318	.780	43	286	329	327	129	256	37	1106	4.1	4.1	13.8
14-15 Orlando	72-71	2573	473-1086	.436	84-248	.339	262-320	.819	51	251	302	295	120	204	19	1292	4.2	4.1	17.9
15-16 Orlando	72-52	2379	425-970	.438	98-282	.348	205-247	.830	48	297	345	282	116	153	54	1153	4.8	3.9	16.0
TOTALS	224-167	7439	1290-2992	.431	256-756	.339	715-885	.808	142	834	976	904	365	613	110	3551	4.4	4.0	15.9

2/21 vs. New York, recorded 30 points and a career-high 14 assists, becoming just the fourth NBA rookie over the last 20 years with 30+ points and 14+ assists in the same game (Kidd, Iverson, Francis). Recorded first tripledouble of NBA career on 12/3 at Philadelphia with 26 points, 10 rebounds and 10 assists in 52 minutes. Had six double-doubles. Tallied double figures in rebounding three times. Dished out 10+ assists in six games. Had at least one steal in 66 games and two-ormore steals 38 times, including a career-high five steals four times, the last time on 2/23 at Toronto. Had at least one blocked shot 27 times and two-or-more blocks eight times. Participated in the 2014 BBVA Rising Stars Challenge at NBA All-Star Weekend, tallying 13 points, four assists and one rebound in 20 minutes. Also participated in the Taco Bell Skills Challenge with Philadelphia's Michael Carter-Williams, finishing in second place just 0.1 seconds behind the winning time. Made his NBA debut on 10/29 at Indiana, tallying 12 points, three rebounds, two assists and one steal in 23 minutes. Scored first NBA points on a three-pointer (first shot attempt) with 2:57 left in the first quarter. Made first NBA start on 11/20 vs. Miami, recording 20 points, four rebounds, two assists, five steals and two blocks in 36 minutes. Missed two games due to a sore left ankle.


COLLEGE

Appeared in 104 career games at Indiana University, averaging 10.7 points, 5.2 rebounds, 1.7 assists and 1.55 steals in 24.6 minutes and shot .538 (406-754) from the field during his collegiate career...Ranks third in IU history in career steals (161) and scored 1,117 points with the Hoosiers. 2012-13 (Junior): Played and started in all 36 games, averaging 13.6 points, 6.3 rebounds, 2.1 assists and 2.17 steals in 28.4 minutes while shooting .599 (182-304) from the field and .441 (30-68) from three-point range. Helped the Hoosiers reach their second straight trip to the NCAA Sweet Sixteen and Indiana's first outright Big Ten regular season championship since 1993. Set an Indiana single-season record in steals (78) while leading the Big Ten in field goal percentage

and steals. Named First Team All-American by The Associated Press, The Sporting News and the NABC, earned The Sporting News National Player of the Year, and was named Big Ten Defensive Player of the Year. Also a finalist for the Wooden Award and the Oscar Robertson Trophy, given to the National Player of the Year. Scored in double figures 30 times, including a career-high 26 points on 2/10 at Ohio State. 2011-12 (Sophomore): Appeared in 36 games (34 starts), averaging 10.8 points, 5.3 rebounds, 2.0 assists and 1.36 steals in 26.7 minutes. Earned Big Ten All-Defensive Team honors and was named Honorable Mention All-Big Ten. Finished eighth in the conference in steals. 2010-11 (Freshman): Played in 32 games (five starts), averaging 7.4 points, 3.7 rebounds and 1.06 steals in 18.0 minutes, while shooting .547 from the field.

PERSONAL

Son of Chris and Joan Oladipo. Has three sisters, Kristine, Kendra and Victoria, who is his twin. Chosen to the 2014 USA Men's Select Team. Was a sports communications/ broadcast major at Indiana. Recognized for his tremendous efforts in the Central Florida community as the winner of the Rich and Helen DeVos Community Enrichment Award in both 2015 (co-winner with Tobias Harris) and 2016. Served Thanksgiving breakfast to residents at the Coalition for the Homeless in 2015. Surprised an underprivileged Central Florida family with a KIA car during the 2015 holidays. Hosted a holiday party in 2015 for hearing impaired youth and their families at the UCF Listening Center. Assisted the Magic and UnitedHealthcare staff in assembling 12,500 Hi-Five Kids Packs for Second Harvest Food Bank in 2016. During the summer of 2014, hosted an Orlando Magic youth basketball camp. Played high school basketball at famed DeMatha High School, which has produced 13 NBA players, including Adrian Dantley, Danny Ferry, Sidney Lowe and former Magic swingman Keith Bogans. Enjoys to sing and watch movies during his spare time. Fan of the NFL's Washington Redskins.





CAMERON PAYNE

BIRTHDATE 8/08/94

BIRTHPLACE Memphis, TN

HIGH SCHOOL

Lausanne Collegiate School (Memphis, TN)

COLLEGE Murray State

HOW ACQUIRED

Selected by Oklahoma City in the first round (No. 14 overall) of the 2015 NBA Draft.

CURRENT NBA SEASON 2nd NBA season



2015-16 SEASON AVERAGES

Appeared in 57 games (one start) and averaged 5.0 points, 1.5 rebounds and 1.9 assists in 12.2 minutes.

2015-16

Made his first NBA start at San Antonio (4/12), scoring a career-best 17 points with seven assists and three rebounds in 40 minutes. Dished out a career-best eight assists vs. New Orleans (2/11). Scored a career-high 16 points (5-6 shooting) in 16 minutes vs. Milwaukee (12/29). Made his NBA debut in the Thunder's third game of the season vs. Denver (11/1). dishing out three assists and picking up one steal in four minutes. Ten games of double-digit scoring. Led team in scoring once and assists twice. Twenty-two games DNP - Coach's Decision. Two games DNP -Inactive. One game DNP - Concussion.

NBA D-LEAGUE

2015-16: In two games (two starts) with the Oklahoma City Blue, averaged 23.5 points, 7.0 assists, 3.5 rebounds and 2.0 steals in 34.0 minutes.

PLAYOFFS

In 10 games, averaging 1.8 points and 0.8 assists in 6.4 minutes. Scored his first postseason points by scoring five in six minutes on 4/25 vs. Dallas. Made his NBA postseason debut on 4/21 at Dallas, registering an assist in four minutes of play.

COLLEGE

In 69 games at Murray State, averaged 18.5 points, 5.7 assists, 3.7 rebounds and 1.8 steals in 32.4 minutes. Sophomore (2014-15): Averaged 20.2 points and dished out 6.0 assists to rank 13th and 15th among NCAA Division I players, respectively. Finished first in the Ohio Valley Conference in points and second in both assists and steals. Ranked 34th in the country in steals per game (1.9). Shot 45.6 percent from the field, 78.7 from the line and 37.7 from three-point range. Named the Lute Olson Player of the Year, an award given to the top NCAA player with at least two seasons of experience. Selected as the Ohio Valley Conference MVP. Named an AP All-America Honorable Mention and a CBS Sports

Third Team All-American. Selected to the Cousy Award Watch List for the nation's top point guard and Naismith Trophy Semifinalist for the country's top player. Finished the year three assists shy of the school's single-season assist mark (212). Became the second fastest Murray State player to score 1,000 career points, reaching the mark in only 57 games. Helped the Racers to a 29-6 season, which included an OVC championship and a 25-game winning streak (second-longest in the nation). Scored 30+ points on three occasions. Freshman (2013-14): Averaged 16.8 points, 5.4 assists and 1.7 steals. Ranked 33rd in the nation in assists per game. Named All-Ohio Valley Conference First Team and Ohio Valley Conference Freshman of the Year. Earned a MSU record nine OVC Freshman of the Week awards Selected to the OVC All-Tournament Team. Voted NABC All-District 19 and College Sports Madness Freshman of the Year for the mid-major level. Named CollegeInsider.com Tournament MVP. Shot 40.4 percent from the field, 77.4 from the line and 34.1 percent from three-point range.

PERSONAL:

Son of Tony and Leshawn Payne. As a high school senior at Lausanne Collegiate School in Memphis, was rated the 41st-best point guard in the 2013 recruiting class by ESPN.com. Helped lead Lausanne Collegiate to the Tennessee 2A Private School championship, Named Mr. Basketball & Tennessee Sports Writer's Association All-State. Named to the Memphis Commercial Appeal Best of Preps All-City Team three times.

REGULAR SEAS	ON Care	er Highs
Minutes40	04/12/2016	OKC at San Antonio
Field Goals8	04/12/2016	OKC at San Antonio
Field Goal Attempts20	04/12/2016	OKC at San Antonio
Three-Point Field Goals . 4	01/26/2016	OKC at New York
Three-Point Attempts 6	04/12/2016	OKC at San Antonio (Twice)
Free Throws4	12/29/2015	OKC vs. Milwaukee
Free Throw Attempts4	02/03/2016	OKC vs. Orlando (Twice)
Offensive Rebounds1	04/12/2016	OKC at San Antonio (9 times)
		OKC vs. Charlotte
		OKC vs. Charlotte (Twice)
Assists8	02/11/2016	OKC vs. New Orleans
		OKC at Denver (Twice)
Turnovers6	04/12/2016	OKC at San Antonio
Blocked Shots 1	03/16/2016	OKC at Boston (6 times)



NBA REGULAR SEASON STATISTICS

					3-Pt. FG				F	Reboun	ıds						-	Average	es
SEASON/TEAM	G-GS	MIN	FGM-FGA	PCT	FGM-FGA	PCT	FTM-FTA	PCT	OFF	DEF	TOT	AST	STL	TO	BLK	PTS	RPG	APG	PPG
15-16 OKC	57-1	698	114-278	.410	36-111	.324	19-24	.792	9	76	85	108	36	44	6	283	1.5	1.9	5.0
TOTALS	57-1	698	114-278	.410	36-111	.324	19-24	.792	9	76	85	108	36	44	6	283	1.5	1.9	5.0

NBA PLAYOFF STATISTICS

i						3-Pt. FG				F	Reboun	ds						Α	verage	s
Ξ	SEASON/TEAM	G-GS	MIN	FGM-FGA	PCT	FGM-FGA	PCT	FTM-FTA	PCT	OFF	DEF	TOT	AST	STL	TO	BLK	PTS	RPG	APG	PPG
=	15-16 OKC	10-0	64	7-26	.269	2-10	.200	2-4	.500	0	4	4	8	2	8	2	18	0.4	8.0	1.8
ä	TOTALS	10-0	64	7-26	.269	2-10	.200	2-4	.500	0	4	4	8	2	8	2	18	0.4	8.0	1.8





ANDRE ROBERSON

POSITION: Guard HEIGHT: 6-7 WEIGHT: 210

BIRTHDATE 12/04/91

BIRTHPLACE

Las Cruces, N.M.

HIGH SCHOOL

Wagner (San Antonio, TX)


COLLEGE

Colorado

HOW ACQUIRED

Drafted by Minnesota as the 26th overall pick of the 2013 NBA Draft. Oklahoma City acquired Roberson's draft rights from Golden State (who acquired the pick earlier in the evening from Minnesota) in exchange for the draft rights to Archie Goodwin (selected No. 29 overall) and cash considerations.

CURRENT NBA SEASON 4th NBA season



CAREER AVERAGES

Appeared in 177 games (151 starts) and averaged 3.6 points and 3.4 rebounds in 18.3 minutes.

2015-16 AVERAGES

Appeared in 70 games (70 starts) and averaged 4.8 points and 3.6 rebounds in 22.2 minutes.

2015-16

Established new career-highs in points (337), field goal percentage (.496), three-point field goal percentage (.311), blocks (42), games played (70) and minutes (1553). Shot 28-79 (.354) from corner 3 this season. For the second consecutive season, he increased his threepoint field goal perctange by six-plus percentage points. During the month of April he averaged 5.2 points, on .706 shooting from the floor (12-of-17) FG), and 5.4 rebounds in 20.2 minutes per game. Shot 6-of-7 from the field to score 13 points vs. LA Clippers (3/9). Pulled down a season-best 11 boards at Golden State (3/3). Scored a careerhigh 15 points on 7-of-9 shooting at LA Lakers (12/23). Seven games of double-digit scoring. Two game of double-digit rebounds. Led team in rebounding twice. One game DNP - Flu-Like Symptoms. Nine games DNP - Right Knee Sprain. One game DNP - Rest.

NBA CAREER

2014-15: Recorded his first career double-double with career highs in points (10) and rebounds (12) against Golden State (12/18). Followed up the next night by tying his then-career high of 10 points while holding Kobe Bryant to nine points on 3-of-15 shooting at LA Lakers (12/19). Blocked a career-high four shots vs. Brooklyn (11/21). Shot 5-of-6 from the field (2-of-3 from three) to score a career-best 12 points at Denver (2/9). Tied his career high of 12 rebounds in a win over Dallas (2/19). One double-double. Scored in double figures in four games. Two games of 10-plus rebounds. Eight games DNP - Left Foot

Sprain. Seven games DNP - Left Ankle Sprain. 2013-14: Oklahoma City was 12-4 with Roberson in the starting lineup. Only player to start 10 or more games at both the NBA and D-League levels. 26 DNP's - Coach's Decision. 16 DNP's - Inactive.

PLAYOFFS

In 20 games (18 starts) averaged 5.0 points, 5.2 rebounds, 1.2 steals and 1.0 blocks in 24.0 minutes. 2016: In 18 games (18 starts), averaging 5.6 points, 5.6 rebounds, 1.3 steals and 1.1 blocks in 26.2 minutes. Notched his first career postseason double-double with playoff career highs in points (17) and rebounds (12) alongside a career-best five steals in Game 4 vs. Golden State (5/24). Sunk three three-pointers en route to 13 points vs. Golden State in Game 3 (5/22). Produced 14 points and seven rebounds vs. San Antonio in Game 6 (5/12) - shooting 5-of-8 from the field and 3-of-5 from three-point range. One double-double. 2014: Appeared in two games and averaged 1.0 rebound in 4.5 minutes.

NBA D-LEAGUE

During eight assignments with the Tulsa 66ers, appeared in 17 games (all starts) and averaged 15.9 points, 9.6 rebounds, 1.6 assists, 2.47 steals, 1.29 blocks and 31.7 minutes per contest.

REGULAR SEASON Career Highs

1	Minutes	3702/27/2016	OKC vs. Golden State (Twice
ı	Field Goals	7 12/23/2015	OKC at LA Lakers
i	Field Goal Attempts	9 02/27/2016 O	KC vs. Golden State (3 times)
i	Three-Point Field Goals .	2 03/31/2016 0	OKC vs. LA Clippers (9 times)
Ī	Three-Point Attempts	502/24/2016	OKC at Dallas (Twice)
į	Free Throws	411/01/2014	OKC vs. Denve
i	Free Throw Attempts	612/25/2014	OKC at San Antonio
	Offensive Rebounds	602/19/2015	OKC vs. Dallas
Ī	Defensive Rebounds	1012/18/2014	OKC at Golden State
i	Rebounds	1202/19/2015	OKC vs. Dallas (Twice
i	Assists	511/01/2014	OKC vs. Denvei
	Steals	312/31/2015	OKC vs. Phoenix (Twice
ı	Turnovers	411/25/2015	OKC vs. Brooklyn (Twice
ĺ	Blocked Shots	412/23/2015	OKC at LA Lakers (Twice
	Points	1512/23/2015	OKC at LA Lakers
=			

COLLEGE

The first Colorado player to lead the team in rebounding, blocked shots and steals for three consecutive seasons. The only CU player with career 1,000 points (1,012) and rebounds (1,045), 150 blocks (150) and steals (164), and 100 assists (119). Just 10 boards shy of becoming the school's all-time leading rebounder before leaving Colorado. In his tenure, the Buffs put together a school-record three consecutive 20-win seasons. 2012-13 (Junior): The Pac-12 Conference's Defensive Player of The Year and a First-Team All Conference pick. Became the first CU player



NBA REGULAR SEASON STATISTICS

					3-Pt. FG				R	eboun	ıds					A	verage:	s	
SEASON/TEAM	/ G-GS	MIN	FGM-FGA	PCT	FGM-FGA	PCT	FTM-FTA	PCT	OFF	DEF	TOT	AST	STL	TO	BLK	PTS	RPG	APG	PPG
13-14 OKC	40-16	399	33-68	.485	2-13	.154	7-10	.700	36	58	94	15	19	19	10	75	2.4	0.4	1.9
14-15 OKC	67-65	1286	92-201	.458	21-85	.247	23-48	.479	60	195	255	70	53	46	29	228	3.8	1.0	3.4
15-16 OKC	70-70	1553	136-274	.496	32-103	.311	33-54	.611	79	172	251	47	53	35	42	337	3.6	0.7	4.8
TOTALS	177-151	3238	261-543	.481	55-201	274	63-112	.563	175	425	600	132	125	100	81	640	3.4	0.7	3.6

NBA POSTSEASON STATISTICS

					3-Pt. FG				F	Reboun	ıds					Α	verage	s	
SEASON/TEAM	G-GS	MIN	FGM-FGA	PCT	FGM-FGA	PCT	FTM-FTA	PCT	OFF	DEF	TOT	AST	STL	TO	BLK	PTS	RPG	APG	PPG
13-14 OKC	2-0	9	0-3	.000	0-0		0-0		0	2	2	0	0	0	0	0	1.0	0.0	0.0
15-16 OKC	18-18	471	40-86	.465	12-37	.324	8-20	.400	25	76	101	14	23	11	19	100	5.6	0.8	5.6
TOTALS	20-18	480	40-89	.449	12-37	.324	8-20	.400	25	78	103	14	23	11	19	100	5.2	0.7	5.0

in 22 years to average a double-double (10.9 ppg, 11.2 rpg) in consecutive years. Finished second nationally in rebounding. Posted two 20-rebound games. His average of 2.2 steals per game ranked 30th in NCAA D-1 and second in the Pac-12. His 1.3 bpg average ranked eighth in the conference. Selected to the John R. Wooden and the Naismith Player of the Year preseason Top-50 Watch lists. 2011-12 (Sophomore): All-Pac-12 First Team, All-Defensive Team and All-Tournament Team. Averaged a double-double on the year (11.6 ppg, 11.1 rpg). Set the CU singleseason rebounding record (401). Ranked third nationally and first in the Pac-12 in rebounds per game (11.1). Led the Pac-12 in blocks (1.9 bpg). Finished tied for fifth in NCAA D-1 in doubledoubles (20). 2010-11 (Freshman): Set the CU freshman record for rebounds (297) and blocks (42). Only the fourth freshman in Big 12 history to lead his team in rebounds, steals (51) and blocks (42). Tied for second in the league in rebounding

despite not starting a single game.

PERSONAL

Full name is Andre Lee Roberson. Son of John and Lisa Roberson. Father played basketball collegiately at New Mexico State (1985-89) and professionally overseas for 12 years. Mother played volleyball at New Mexico State (1985-89). Has five sisters, Ashlee (a three-year basketball letterwinner at Texas Tech University and played professionally overseas); Amber (four-year volleyball letterwinner with the University of Texas); Arielle (as a member of the Colorado women's basketball team, was the 2013 Pac-12 Freshman of the Year and five-time conference Freshman of the Week recipient); Aaliyah; Arianna and one brother, Anthony. Sister, Arielle and Andre were the only brother-sister basketball siblings in the Pac-12 Conference in 2012-2013, and one of five nationally. Majored in Communication.





DOMANTAS SABONIS

POSITION: Forward HEIGHT: 6-11 WEIGHT: 240

BIRTHDATE 5/3/96

BIRTHPLACE Portland, OR

COLLEGE Gonzaga

HOW ACQUIRED

Draft rights acquired from the Orlando Magic on Draft Night 2016 along with Victor Oladipo and Ersan Ilyasova in exchange for Serge Ibaka.

CURRENT NBA SEASON Rookie

CAREER HIGHLIGHTS

Earned All-WCC First Team honors as a sophomore. Earned All-WCC Second Team, All-WCC Freshman Team, NIT All-Tournament Team, and NCAA South Regional All-Tournament Team honors as a freshman. At 18 was youngest member of Unicaja Malaga, but did not sign a contract with the Spanish club because of his desire to play collegiately in the United States. Played for Lithuania in the 2016 Olympics in Rio de Janeiro, Brazil

INTERNATIONAL CAREER

Played in 35 games in 2013-14 for Unicaja Malaga, averaging 2.7 points and 2.2 rebounds. Was the youngest Unicaja player to debut in ACB (first-tier pro league in Spain) at 17 years, 5 months, 10 days. Played for Lithuania in the 2012 FIBA U-16 European tournament, averaging 14.1 points, 14.4 rebounds and 2.4 assists. Grabbed a tournament-high 27 rebounds against Poland in the tournament. Averaged 14.0 points, a tournament high 11.4 rebounds and 1.4 assists in the 2013 FIBA U-18 European tournament where he had a double-double of 22 points and 22 rebounds against Serbia in a 74-70 overtime victory. As 16-year-old, made debut with Unicaja Malaga in 2012 in a game against Cibona Zagreb. On Oct. 18, 2013, he debuted in the Euroleague against the two-time defending champions Olympiacos Piraeus. Named as one of best young European players in 2014.

COLLEGE


2015-16 (Sophomore): Scored a season-high 25 points along with 14 rebounds and four assists against San Francisco. Grabbed a season-high 20 rebounds along with 12 points against Pacific. Scored 21 points along with 16 rebounds in an NCAA Tournament game against Seton Hall. Scored 19 points along with 17 rebounds and five blocks in an NCAA Tournament game against Syracuse. Dished out a season-high seven assists along with 17 points and 13 rebounds against Saint Mary's. 2014-15 (Freshman): Scored a season-high 19 points against St. Thomas Aquinas. Scored 14 points along with eight rebounds in his collegiate debut against Sacramento State. Grabbed a season-high 13 rebounds along with seven points against Saint Mary's. Scored 18 points along with nine rebounds in an NCAA Tournament game against Iowa. Scored 12 points along with eight rebounds in an NCAA Tournament game against UCLA.



Son of NBA Hall of Famer and former Portland Trail Blazer Arvydas Sabonis. Born in 1996 between games four and five of the Trail Blazers' first-round playoff matchup with the Utah Jazz.



COLLEGI	E STA	TIST	ICS																
					3-Pt. FG				R	eboun	ds						-	verage	s
SEASON/TEAM	G-GS	MIN	FGM-FGA	PCT	FGM-FGA	PCT	FTM-FTA	PCT	OFF	DEF	TOT	AST	STL	TO	BLK	PTS	RPG	APG	PPG
14-15 Gonzaga	38-1	822	145-217	.668	0-0		79-119	.664	82	186	268	33	17	59	12	369	7.1	0.9	9.7
15-16 Gonzaga	36-31	1149	239-391	.611	5-14	.357	150-195	.769	110	316	426	64	22	92	31	633	11.8	1.8	17.6
TOTALS	74-32	1971	384-608	.632	5-14	.357	229-314	.729	192	502	694	97	39	151	43	1002	9.4	1.3	13.5





KYLE SINGLER

BIRTHDATE

5/4/88

BIRTHPLACE

Medford, OR

HIGH SCHOOL

South Medford (Medford, OR)

COLLEGE

Duke

HOW ACQUIRED

Acquired from Detroit Pistons on 2/19/15 along with D.J. Augustin in exchange for Reggie

CURRENT NBA SEASON

5th NBA season



CAREER AVERAGES

Appeared in 312 games (170 starts) and averaged 7.1 points, 3.1 rebounds and 0.8 assists in 23.6 minutes.

2015-16 SEASON AVERAGES

Appeared in 68 games (two starts) and averaged 3.4 points and 2.1 rebounds in 14.4 minutes.

2015-16

Tallied 11 points on 3-of-5 shooting from behind the three-point line at Sacramento (2/29). Scored a season-high 11 points on 4-of-4 shooting (3-of-3 from three) vs. Charlotte (1/20). Three games of double-digit scoring. Ten games DNP - Coach's Decision. Three games DNP -Lower Back Soreness.

NBA CAREER

2014-15: Acquired by Oklahoma City from the Detroit Pistons through trade on 2/19. Swiped a season-high three steals vs. Houston (1/31). Tied a season-high six rebounds vs. Cleveland (1/27). Connected on a career-high six three-pointers vs. Philadelphia (1/17). Dished out a career-high five assists vs. Atlanta (1/9). Scored a season-hightying 21 points vs. Philadelphia (12/6). Recorded his 200th career assist at Toronto (1/25) and recorded his 700th career rebound at Brooklyn (12/21). Scored in double figures in 12 games. Scored 20-plus points on three occasions. One game DNP - Coach's Decision. 2013-14: Played in all 82 games (36 starts) averaging a careerhigh 9.6 points and 3.7 rebounds in 28.5 minutes per game. Played in all 82 games for the second consecutive season - one of only two Pistons (Greg Monroe) to do so this season. In 36 games as a starter, averaged 11.3 points, 3.8 rebounds and 1.3 assists. Led the team in scoring twice.

Scored 10-plus points 42 times and 20-plus four times. Grabbed 10-plus rebounds once and recorded one points/rebounds double-double. Scored a career-high 22 points (9-13 FG) vs. Atlanta (11/22). Tied career-high 10 rebounds vs. Philadelphia (2/1) and dished out a season-high three assists six times. Recorded career-high five steals vs. Sacramento (3/11) and blocked a season-high three shots at New Orleans (3/11). Made a career-high four 3-pointers three times [at Miami (12/3), vs. Atlanta (2/21) and vs. Cleveland (3/26)]. 2012-13: Named to the 2012-13 NBA All-Rookie Second Team. Played in all 82 games (74 starts) averaging 8.8 points and 4.0 rebounds in 28.0 minutes per game. Was the only Piston to play in all 82 games. His 74 starts were the second-most by a rookie since 1981-82 (Kelly Tripucka - 82). Among NBA rookie league leaders, ranked fourth in scoring (8.8 ppg), sixth in rebounds (4.0 rpg), 10th in assists (0.9 apg), fifth in 3-point field goal percentage (.350), fifth in steals (0.7 spg), sixth in blocks (0.5 bpg) and second in minutes (28.0 mpg). Led the team in scoring once, in rebounds once and in assists twice. Scored 10-plus points 35 times and 20-plus once. Recorded one points/rebounds doubledouble. Scored then career-high 20 points vs.

REGULAR SE	AS	ON Care	er Highs
Minutes	46.	03/15/2014	Detroit vs. Indiana (Twice)
Field Goals	9	11/22/2013	Detroit vs. Atlanta (Twice)
Field Goal Attempts	17 .	01/10/2014	Detroit at Philadelphia (Twice)
Three-Point Field Goals	s.6	01/17/2015	Detroit vs. Philadelphia
Three-Point Attempts	8	01/17/2015	Detroit vs. Philadelphia
Free Throws	8	02/12/2014	Detroit vs. Cleveland
Free Throw Attempts	8	02/12/2014	Detroit vs. Cleveland (3 times)
Offensive Rebounds	5	02/01/2014	Detroit vs. Philadelphia (6 times)
Defensive Rebounds	8	11/26/2012	Detroit vs. Portland
Rebounds	10.	02/01/2014	Detroit vs. Philadelphia (Twice)
Assists	5	03/29/2015	OKC at Phoenix (4 times)
Steals	5	03/11/2014	Detroit vs. Sacramento
Turnovers	6	01/11/2014	Detroit vs. Phoenix
Blocked Shots	4	11/10/2012	Detroit at Houston
Points	22 .	11/22/2013	Detroit vs. Atlanta



	NBA REG	ULA	R SE	ASON S	TATI	STICS														
Е						3-Pt. FG				R	eboun	ds						A	verage	es
=	SEASON/TEAM	G-GS	MIN	FGM-FGA	PCT	FGM-FGA	PCT	FTM-FTA	PCT	OFF	DEF	TOT	AST	STL	TO	BLK	PTS	RPG	APG	PPG
=	12-13 Detroit	82-74	2293	275-642	.428	70-200	.350	100-124	.806	109	221	330	77	57	98	37	720	4.0	0.9	8.8
	13-14 Detroit	82-36	2337	269-602	.447	94-246	.382	152-184	.826	116	187	303	75	61	79	38	784	3.7	0.9	9.6
	14-15 OKC/Detroit	80-58	1743	172-446	.386	96-241	.398	40-52	.769	33	161	194	85	47	55	21	480	2.4	1.1	6.0
=	15-16 OKC	68-2	997	86-221	.389	30-97	.309	29-44	.659	50	91	141	24	30	32	9	231	2.1	0.4	3.4
	TOTALS 3	12-170	7350	802-1911	.420	290-784	.370	321-404	.795	308	660	968	261	195	264	105	2215	3.1	0.8	7.1
E	NBA PLA	YOFF	STA	TISTICS	;															
						3-Pt. FG				R	eboun	ds						Α	verage	s
=	SEASON/TEAM	G-GS	MIN	FGM-FGA	PCT	FGM-FGA	PCT	FTM-FTA	PCT	OFF	DEF	TOT	AST	STL	TO	BLK	PTS	RPG	APG	PPG
	15-16 OKC	6-0	51	3-9	.333	2-4	.500	0-2	.000	1	6	7	0	1	0	0	8	1.2	0.0	1.3
₹	TOTALS	6-0	51	3-9	.333	2-4	.500	0-2	.000	1	6	7	0	1	0	0	8	1.2	0.0	1.3

Cleveland (2/1), grabbed then career-high 10 rebounds vs. Portland (11/26) and dished out career-high tying five assists twice [vs. Portland (11/26) and vs. Boston (1/20)]. Blocked careerhigh four shots at Houston(11/10) and swiped career-high three steals five times. His 70 3-point field goals are the second most made by a rookie in franchise history (Brandon Knight - 105).

INTERNATIONAL CAREER

Played the 2011-12 season in Spain with CB Lucentum Alicante (10 games) and Real Madrid (32 games including eight Euroleague games). In 10 games with Alicante, averaged 14.4 points while shooting 46.7% from the field and 3.4 rebounds. Averaged 7.8 points and 2.2 rebounds in 24 Spanish League games for Real Madrid. Played in eight Euroleague games and averaged 8.1 points and 4.3 rebounds while helping Real Madrid reach the Spanish League championship finals.

PLAYOFFS

In 2016, appeared in six games, averaging 1.3 points and 1.2 rebounds in 8.5 minutes. Made his NBA postseason debut vs. Dallas on 4/16, registering six points (2-of-2 from three-point range) with three rebounds.

COLLEGE

Set Duke career records for games played (148-tied), consecutive games played (148), games started (147) and minutes played (4,887). Played in 125 Duke victories throughout his career which ranks second alltime in ACC history. Ranks fourth on Duke's all-time scoring list (2,392) and tied Johnny Dawkins for the school record for double-figure scoring games (129). Joined Art Heyman and Christian Laettner as the only three players in Duke history to top 600 points in three straight seasons and is the 11th player in school history to score 2,000-plus points. Named a honorable mention All-American by The Associated Press twice (sophomore and senior year) and first team All-ACC twice (junior and

senior for the Wooden Award, Oscar Robertson Trophy, Naismith Trophy and Lowe's Senior Class Award. Led Duke to an NCAA title his junior year and was named NCAA Final Four Most Outstanding Player. Was named a second team All-ACC selection as a sophomore as well as ACC Rookie of the Year and third team All-ACC as a freshman. Is the only player in ACC history to amass over 2,000 points, 1,000 rebounds, 300 offensive rebounds, 250 threepoint field goals, 200 assists, 100 blocked shots and 100 steals. 2010-11 (Senior): Averaged 16.9 points, 6.8 rebounds, 1.6 assists and 34.8 minutes in 37 games. Finished fifth in the ACC in scoring, was selected to the ACC All-Tournament first team following Duke's threegame championship run and was a USBWA and NABC First Team All-District choice. Scored 20-plus points 12 times during the year. Matched a career-high with 30 points (5-5 3FG) against Oregon at the Rose Garden in Portland. 2009-10 (Junior): Averaged a career-high 17.7 points, 7.0 rebounds, 2.4 assists, 1.0 steals and 35.9 minutes per game in a school-record-tying 40 starts. Shot a career-high 39.9% (85-213 3FG) from three-point range. Posted 19 points, nine rebounds and two blocks in the NCAA Championship game win over Butler en route to being named Final Four Most Outstanding Player. Claimed MVP honors in the ACC Tournament by scoring 20 points (season-high 14-16 FT) vs. Georgia Tech, 27 points, eight rebounds and six assists vs. Miami and 25 points, 10 rebounds and two steals vs. Virginia Tech. Scored a career-high 30 points (8-10 3FG) earlier in the season vs. Georgia Tech in league play. 2008-09 (Sophomore): Averaged 16.5 points, 7.7 rebounds, 2.4 assists, 1.5 steals, 1.0 blocks and 32.2 minutes per game in 37 games. Recorded nine double-doubles. 2007-08 (Freshman): Started all 34 games as a freshman and ranked second on the team in scoring (13.3 ppg), three-pointers (51) and minutes played (28.6 mpg). Tied for the team lead in rebounds (5.8 rpg).

senior seasons). Was named as a finalist as a



RUSSELL WESTBROOK

POSITION: Guard HEIGHT: 6-3 WEIGHT: 200

BIRTHDATE 11/12/88

BIRTHPLACE Long Beach, CA


HIGH SCHOOL Leuzinger (Lawndale, CA)

COLLEGE UCLA

HOW ACQUIRED

Selected by the Oklahoma City Thunder in the first round (No. 4 overall) of the 2008 NBA Draft.

CURRENT NBA SEASON 9th NBA season



CAREER AVERAGES

Appeared in 587 games (570 starts) and averaged 21.5 points, 5.6 rebounds, 7.6 assists and 1.7 steals in 34.0

2015-16 SEASON AVERAGES

Appeared in 80 games (80 starts) and averaged 23.5 points (8th in the NBA), 10.4 assists (2nd in the NBA), 7.8 rebounds and 2.04 steals (5th in the NBA) in 34.4 minutes

Established new career-highs in assists (834), rebounds

2015-16

(626) and steals (163). Recorded 18 triple-doubles incuding 54 double-doubles. His 18 triple-doubles are tied for the most in one season since 1981-82 when Magic Johnson also recorded 18, OKC was 18-0 when he recorded a triple-double - the longest winning streak by a player in games in which he had a triple-double in a single season in NBA history and the longest such streak overall since the Lakers won 24 consecutive games when Magic Johnson had a triple-double from Nov. 1984 to Nov. 1987. Recorded a triple-double by halftime vs. LAL (4/11), becoming the first player since Kevin Johnson in 1997 to register one in the first half. It marked the second time in his career that he has recorded a triple double in less than 24 minutes. His seven tripledoubles in the month of March matches Michael Jordan (April 1989) for the most triple-doubles in a calendar month in the past 40 years and helped propel Westbrook to earn Western Conference Player of the Month honors for the second time this season. Voted a starter for the 2016 NBA All-Star Game and totaled 31 points, eight rebounds and five assists in the West's 196-173 win. Pulled down a career-high 19 rebounds vs. Orlando (2/3), joining Jason Kidd as the only two guards with a 19 rebound game in the last 25 NBA seasons. Named Western Conference Player of the Month for December alongside teammate Kevin Durant after averaging 23.8 points, 8.9 assists, 5.9 rebounds and a league-best 2.73 steals while tallying three 30-point games and seven double-digit assist contests. After talling 121 points and 37 assists in his first week of the season, became the first player with at least 120 points and 35 assists through four games since Nate Archibald in 1972. Totaled 48 points, 11 rebounds and 8 assists at Orlando (10/30) alongside 43 points from Kevin Durant. The duo has scored 40-plus points in the same game on three occasions throughout their careers, the most by any two

teammates in NBA history. Scored 40-plus points four times. Scored 30-plus points 13 times. Scored 20-plus points 58 times. Scored in double figures in 77 games. Forty-eight games of double-digit assists. Twenty-four games of double-digit rebounds. Fifty-four doubledoubles. DNP - Rest twice. During the he opened three Russell's Reading Rooms in Oklahoma City bringing his grand total to eight. In March, hosted his 6th annual Why Not? Foundation Bowl. In December, hosted 65 homeless children at his 4th Annual Christmas Party at City Rescue Mission, giving away new shoes and backpacks. For Thanksgiving, Westbrook hosted his annual Thanksgiving Dinner at the Boys and Girls Club in Oklahoma City.

NBA CAREER

2014-15: Led the NBA in scoring with an average of 28.1 points and ranked second in steals (2.1) and fourth in assists (8.6). Named to the Western Conference All-Star team for the fourth time. Named the 2015 Kia All-Star MVP after leading the West to a 163-158 win on 41 points, five rebounds and three steals in 26 minutes at Madison Square Garden, Joined Wilt Chamberlain and Michael Jordan as the only three players to score 40 or more points in an NBA All-Star Game, finishing one point shy of Chamberlain's ASG scoring record of 42 points. Named Western Conference Player of Month for April after averaging 32.5 points, 8.0 rebounds, 8.1

high 30.9 points while ranking second in assists (10.20) and steals (2.5) and totaling four triple-doubles. Named Western Conference Player of the Month for February after averaging 31.2 points, 9.1 rebounds and 10.3 assists, joining Oscar Robertson as the only two players in NBA history to average 30 points, 10 assists and eight rebounds in a calendar month. Scored 20-plus points in a career-best 15 consecutive games (11/28-12/26). Recorded 20-plus points. 5-plus rebounds and 5-plus assists in a career-best nine consecutive games (11/28-12/16). Opened the 2014-15 season with a 38-point performance at Portland (10/29) which represented the second-most points for a Thunder player on opening night in the OKC era. Scored a thencareer-high-tying 45 points on a career-best 18 made field goals (31 attempts) alongside six rebounds and six assists in a win at New Orleans (2/4). With that performance, he became the first player in the 2014-15 season to post 40-plus points, five-plus rebounds and five-plus assists. Became the fourth player in NBA history with at least 45 points, five rebounds and five assists in back-to-back games (joins Kobe Bryant, Wilt Chamberlain and Elgin Baylor) with performances on 2/4 and 2/6, both against New Orleans. Recorded 21 points, a career-high 17 assists and eight rebounds in just 27 minutes vs. Denver (2/22), joining Magic Johnson as the only two players in NBA history to finish with 20plus points, 15-plus assists and five-plus rebounds in under 30 minutes played. Recorded his third tripledouble of the season with 20 points, 11 rebounds and 10 assists in 28 minutes on vs. Indiana (2/24), becoming the fourth player (Larry Bird, Magic Johnson, Fat Lever) in the shot clock era to produce a triple-double in under 30 minutes played on three occasions. Used a careerhigh 49 points and 15 rebounds along with 10 assists to become the first player since Michael Jordan to four straight triple-doubles vs. Philadelphia (3/4). His 49 points marked the most in a triple-double performance in the past 30 years (tied with Larry Bird). First player in

Thunder history to score 40-plus points in three

assists and 1.63 steals in. Earned Western Conference

Player of the Month for March after averaging an NBA-

REGULAR	SEASON Career	Highs
	EA 00/00/00/0	01/0

minutes	50 03/23/2012	. OKC vs. Minnesota (Twice)
Field Goals	21 04/12/2015	OKC at Indiana
Field Goal Attempts	43 04/12/2015	OKC at Indiana
Three-Point Field Goals	5 11/16/2015	OKC at Memphis (3 times)
Three-Point Attempts	15 04/12/2015	OKC at Indiana
Free Throws	20 02/01/2009	OKC at Sacramento
Free Throw Attempts	22 03/18/2015	OKC vs. Boston (Twice)
Offensive Rebounds	8 02/11/2009	OKC at Portland
Defensive Rebounds	13 11/13/2015	OKC vs. Philadelphia
Rebounds	19 02/03/2016	OKC vs. Orlando
Assists	19 03/09/2016	OKC vs. LA Clippers
Steals	8 02/06/2010	OKC at Golden State
Turnovers	11 11/27/2015	OKC vs. Detroit
		OKC vs. Denver
Points	54 04/12/2015	OKC at Indiana

N	IBA REG	ULA	R SE	ASON S	TATI	STICS														
						3-Pt. FG				R	eboun	ds						4	verage	es
SEA	ASON/TEAM	G-GS	MIN	FGM-FGA	PCT	FGM-FGA	PCT	FTM-FTA	PCT	OFF	DEF	TOT	AST	STL	TO	BLK	PTS	RPG	APG	PPG
08-0	9 OKC	82-65	2668	436-1095	.398	35-129	.271	349-428	.815	178	221	399	435	110	274	16	1256	4.9	5.3	15.3
09-1	10 OKC	82-82	2812	485-1160	.418	23-104	.221	329-422	.780	143	258	401	652	108	268	34	1322	4.9	8.0	16.1
10-1	I1 OKC	82-82	2847	614-1390	.442	34-103	.330	531-631	.842	121	258	379	670	155	316	30	1793	4.6	8.2	21.9
11-1	12 OKC	66-66	2331	578-1266	.457	62-196	.316	340-413	.823	96	205	301	362	112	239	21	1558	4.6	5.5	23.6
12-1	13 OKC	82-82	2861	673-1535	.438	97-300	.323	460-575	.800	111	317	428	607	145	273	24	1903	5.2	7.4	23.2
13-1	14 OKC	46-46	1412	346-791	.437	68-214	.318	242-293	.826	55	208	263	319	88	177	7	1002	5.7	6.9	21.8
14-1	15 OKC	67-67	2302	627-1471	.426	86-288	.299	546-654	.835	124	364	488	574	140	293	14	1886	7.3	8.6	28.1
15-1	16 OKC	80-80	2749	656-1444	.454	101-341	.296	465-573	.812	145	481	626	834	163	342	20	1878	7.8	10.4	23.5
TOT	TALS 5	87-570	19983	4415-10152	.435	506-1675	.302	3262-3989	.818	973	2312	3285	4453	1021	2182	166	12598	5.6	7.6	21.5

TOTALS 5	87-570	19983	4415-10152	.435	506-1675	.302	3262-3989	.818	973	2312	3285	4453	1021	2182	166	12598	5.6	7.6	21.5
NBA PLA	YOFF	STA	TISTICS																
					3-Pt. FG					eboun								verage	
SEASON/TEAM	G-GS	MIN	FGM-FGA	PCT	FGM-FGA	PCT	FTM-FTA	PCT	OFF	DEF	TOT	AST	STL	то	BLK	PTS	RPG	APG	PPC
09-10 OKC	6-6	212	43-91	.473	5-12	.417	32-38	.842	10	26	36	36	10	14	1	123	6.0	6.0	20.
10-11 OKC	17-17	638	135-343	.394	14-48	.292	121-142	.852	36	55	91	108	24	78	6	405	5.4	6.4	23.
11-12 OKC	20-20	767	177-407	.435	18-65	.277	89-111	.802	22	87	109	117	31	45	8	461	5.5	5.8	23.
12-13 OKC	2-2	68	17-41	.415	2-9	.222	12-14	.857	1	12	13	14	6	8	0	48	6.5	7.0	24.
13-14 OKC	19-19	735	167-398	.420	28-100	.280	145-164	.884	45	93	138	153	41	83	6	507	7.3	8.1	26.
15-16 OKC	18-18	674	159-393	.405	34-105	.324	116-140	.829	41	83	124	198	46	78	2	468	6.9	11.0	26.
TOTALS	82-82	3094	698-1673	.417	101-339	.298	515-609	.846	155	356	511	626	158	306	23	2012	6.2	7.6	24.

consecutive games (2/28-3/5). Joined Magic Johnson as the only players in NBA history to post 30 points, 11 rebounds, 17 assists and four steals in a game (3/8 vs. Toronto). Recorded his sixth triple-double in an eight game stretch with 29 points, 12 assists and 10 boards vs. Minnesota (3/14). First player since Jason Kidd (2007-08) to have eight or more triple-doubles in a season. Scored a career-high 54 points with nine rebounds and eight assists at Indiana (4/12). Scored in double figures 66 times. Fifty-two games of 20-plus points. Twenty-nine games of 30-plus points. Eight games of 40-plus points. Thirty-one double-doubles. Eleven triple-doubles. Fourteen games DNP - Right Second Metacarpal Fracture. One game DNP - Right Zygomatic arch fracture. 2013-14: Scored in double figures on 45 occasions, including 30 20-plus point efforts and seven 30-plus point outings. Posted 11 double-doubles, including two triple-doubles (eight career triple-doubles). Made season-debut vs. Phoenix (11/3) and recorded 21 points to go along with seven assists in 33 minutes. Registered a triple-double vs. New York (12/25), becoming fifth player to post a tripledouble on Christmas Day, Returned to Thunder lineup vs. Miami (2/20) after missing the previous 27 games and scored 16 points to go along with five rebounds and three steals in 24 minutes. Recorded the second fastest triple-double in NBA history, logging just 20 minutes of action vs. Philadelphia (3/4) and finishing with 13 points, 10 rebounds and 14 assists. Posted a season-high 36 points on 13-of-22 shooting at Phoenix (3/6). Recorded 34 points, including a game-winning 3-point field goal in OT with 0.1 seconds remaining vs. Golden State (11/29). 2012-13: In 82 games (82 starts), averaged 23.2 points (ranked sixth in the NBA), 5.2 rebounds, 7.4 assits (ranked seventh in NBA), 1.77 steals (ranked ninth in NBA) in 34.9 minutes. Named to the All-NBA Second Team for a third consecutive season. Scored 20-plus points 56 times including 16 30-plus point efforts (Oklahoma City was 12-4 this season when Westbrook scored 30-plus points). Recorded a team-best 23 double-doubles on the season. Registered first tripledouble of the season (sixth of his career) on at Milwaukee (3/30) with 23 points, 13 rebounds and 10 assists. Posted 10 or more assists on 16 occasions. Set a season-high with 38 points (12-23 FGs) on at Denver (3/1). Registered a career-high with 27 points during the first half alone on vs. LA Lakers (12/7). On the night, finished with a career-high five made 3-point field goals. At the end of the 2012-13 season, played in 394 consecutive games (longest streak in the NBA). Scored 30-plus points in four consecutive games (1/14-1/20) for the first time in his career. Set a season-high with 14 assists on at Sacramento (1/25). Named a reserve on the 2013 Western Conference All-Star Team (his 3rd consecutive appearance). In All-Star game, recorded 14 points four rebounds three assists and a steal in 18 minutes, 2011-12: Named to the All-NBA Second Team for a second consecutive season. Finished the 2011-12 season with the fifth-highest scoring average in the league (23.6 ppg). Currently has the longest active games played streak in the NBA (312 games). Set a career-high with 45 points scored during 20T win vs. Minnesota (3/23) after recording a career-high 17 made field goals. Along with teammate Kevin Durant, scored 40-plus points in the same game on two occasions (first duo to each score 40-plus points since Michael Jordan and Scottie Pippen accomplished the feat during the 1995-96 season). Recorded 21 points and five rebounds during his second career All-Star appearance in Orlando, Named the NBA's Western Conference Player of the Week on two occasions. Recorded 20-plus points in seven consecutive games (longest streak of his career) from 1/10-1/23. Scored 20-plus points on 43 occasions (Oklahoma City went 31-12 in those games). including 16 30-point efforts and two 40-point efforts. Handed out 10-plus assists four times. Registered 10plus rebounds three times and tallied seven doubledoubles on the season. Led the Thunder with 5.5 assists. per game. 2010-11: Received All-NBA Second Team honors after becoming just the fifth player in NBA history to record 4.000 points, 1.500 assists and 1.000 rebounds through three NBA seasons (Chris Paul, LeBron James, Anfernee Hardaway and Oscar Roberston), Registered three triple-doubles (tied for 2nd most in the NBA) and 31 double-doubles. Ranked 13th in the NBA in scoring. 9th in assists and 4th in steals. Only player to start every game for OKC. Scored 12 points during his first All-Star appearance at STAPLES Center in Los Angeles, Placed second in the Taco Bell Skills Challenge during All-Star weekend. Recorded third triple-double of the season (fifth of his career) during 2OT win vs. Washington (1/28). With his 35 points, 13 rebounds and 13 assists vs. Washington he becomes just the third player in the last 25 years to hit all three of those statistical marks. Scored 20+ points on 47 occasions and 30+ 12 times (11-1 OKC record). Scored 20+ points in six straight contests for the first time in his career (1/8 vs. Memphis - 1/22 vs. New York) and then again 2/27 vs. the L.A. Lakers - 3/9 at Philadelphia). Recorded five straight double-doubles for the first time in his career (1/8 vs. Memphis - 1/19 at Denver). Received the NBA's Player of the Week honors for the West Conference on five separate occasions. Scored 38 points including all 13 of OKC's triple overtime points to go along with a careerhigh 15 rebounds during OKC 3OT win at New Jersey on 12/1. Became the sixth player and just the second quard (Vince Carter) in the last 20 years to record 35+ points. 15+ rebounds and 9+ rebounds in a single game. Netted a career-high 43 points (13-14 FGs; 17-18 FTs) during OT win at Indiana (11/26), 2009-10: One of four players to start all 82 games for Oklahoma City. Recorded 24 double-doubles on the season. Set a career-high with 16 assists 4/4 vs. Minnesota. Thunder went 23-5 when Westbrook recorded 10+ assists.

Posted team-high assists totals in 67-of-82 games Tallied 20+ points 24 times and 30+ points 4 times Posted second career triple-double at Minnesota (2/21) In 38 minutes, tallied 22 points, 10 rebounds and 14 assists. Came one rebound shy of triple-double and finished with 31 points and 10 assists for his 12th double-double of the season at NY (2/20). Participated in T-Mobile Rookie-Sophomore Challenge and Youth Jam at All-Star Weekend in Dallas and led all scorers with 40 points on 18-29 FGs. Named NBA player of the week for contests played between February 1-7. During the seven day span Westbrook helped lead Oklahoma City to a 3-0 week, including two wins on the road (Golden State & New Orleans) while averaging 19.7 points, 9.7 assists, 8.0 rebounds and 3.3 steals, Posted double-figure assist totals in four straight games (12/28) - 1/4) and becomes first OKC player to accomplished the feat since Gary Payton did so in January of 2002 (1/3/02 - 1/10/02). Recorded 8th double-double of the season on 1/2 at Milwaukee with 17 points and 13 assists. With zero turnovers vs. the Bucks he recorded the most assists (13) without a turnover (in franchise history) since April 8, 2001 (Gary Payton; 15 assists, 0 TO's). On 12/26 vs. Charlotte, tallied 22 points and game-high six assists while committing zero turnovers in 35 min. Notched 4th double-double in OKC win at San Antonio (19 pts/11 asst) on 11/14. With his 11 assists and zero turnovers, matched NBA season-high for most assists without a TO (Andre Miller). Recorded a then career-high with 13 assists during season opener 10/28 vs. Sacramento. With his 13 assists, he matched the entire assist total for the entire Kings' team. Recorded back-to-back double-doubles (pts/ast) in first two games of season. On 11/6 at Houston, set career-high with 14 made field goals and finished with a game-high 33 points. On 11/8 vs. Orlando, recorded third doubledouble of the season (17 points, 10 assists) and matched career-high with three made 3-point FG's. 2008-09: Named to NBA's All-Rookie First Team. Ranked among rookie league-leaders in a number of statistical categories including scoring (4th. 15.3). assists (2nd, 5.3) steals (2nd, 1.36), minutes played (4th, 32.5), rebounds (7th, 4.9) and field-goal percentage (10th. .398). 10 or more points 71 times. 20-plus points 18 times, 30-plus points six times, 10 or more rebounds four times. 10 or more assists nine times. Ten doubledoubles. One triple-double. Five-plus steals three times. Scored 10+ points in 25 consecutive games (1/16 vs. Detroit through 3/14 at Phoenix). Recorded first tripledouble in Thunder franchise history with 17 points, 10 rebounds and 10 assists vs. Dallas (3/2). Career-high 12 assists at Minnesota 1/7. Career-high 34 points including career-high 20 free throw makes (20-22 FT) at Sacramento (2/1). The 20 free throw makes represent the most a Kings opponent since they moved to Sacramento. Was named NBA T-Mobile Rookie of the Month in December and February.



PLAYOFFS

54

Appeared in 82 games (82 starts) and averaged 24.5 points, 6.2 rebounds, 7.6 assists and 1.9 steals in 37.7 minutes, 2016; In 18 games (18 starts), averaging 26.0 points, 11.0 assists, 6.9 rebounds and 2.6 steals in 37.7 minutes. Became the first player with a 35-point postseason triple-double vs the defending champions since Jerry West in 1969 - posting 36 points, 11 rebounds and 11 assists in Game 4 vs. Golden State (5/24). Scored 19 points in the third guarter of Game 1 of the Western Conference Finals (5/16) - the most points scored in a quarter by a Thunder player during the OKC era. In the same game, swiped a seven steals - a career-high and franchise record. Totaled 10 points. four rebounds and three assists in the fourth quarter of Game 5 at San Antonio (5/10), finishing with 35 points. 11 boards and nine assists. The first player since Isaiah Thomas in 1985 to score 25 points with 15 assists in back-to-back playoff games with 26 points and 15 assists at Dallas on 4/21 followed by 25 points and 15 assists two nights later. Six games of 30+ points. Thirteen games of 20+ points. One triple-double. Fifteen doubledoubles. Twelve games of 10+ assists, including three with 15+ assists. Four games of 10+ rebounds. 2014: During the 2014 postseason, appeared in 19 games (19 starts) and averaged 26.7 points, 7.3 rebounds, 8.1 assists and 2.2 steals in 38.7 minutes. Recorded three triple-doubles (only player in 2014 playoffs to record a single triple-double), eight double-doubles, 16 games of 20+ points and six games of 30+ points. Dished out a franchise postseason-record 16 assists vs. Memphis on 5/3. 2013: Underwent successful surgery on Apr. 27 to repair a lateral meniscus tear which was suffered in Game 2 vs. Houston in the opening round. Appeared in two games (two starts) during 2013 playoffs and averaged 24.0 points, 6.5 rebounds, 7.0 assists and 3.0 steals in 34.0 minutes. Recorded one double-double with 19 points to go along with 10 assists and eight rebounds during Game 1 vs. HOU. Nine DNP - lateral meniscus tear. 2012: Posted a playoff career-high with 43 points on 20-of-32 shooting during Game 4 of the Finals at Miami. During the Thunder's second round series vs. the L.A. Lakers, Westbrook played a total of 178 minutes and committed a total of four turnovers. Recorded a 2012 playoff-high 12 assists during Game 5 win at San Antonio in the Western Conference Finals. Scored 20+ points 11 times during the 2012 playoffs. 2011: Recorded a triple-double in Game 7 of the second round vs. Memphis with 14 points, 14 assists (playoff career-high) and 10 rebounds (playoff careerhigh) in 35 minutes. Westbrook becomes the fifth player in NBA history to register a triple-double in a playoff Game 7 (Scottie Pippen, James Worthy, Larry Bird and Jerry West). Scored a playoff career-high 40 points during Game 4 triple overtime victory over Memphis. Scored 20+ points 11 times while scoring 30+ on five occasions.

ALL-STAR

Selected to appear on the Western Conference All-Star team five times and started in his most recent appearance. Named the All-Star MVP in both 2015 and 2016, the first time a player has received the award two consecutive years since Bob Pettit who won it outright in 1958 and shared the honor with Elgin Baylor in 1959. In his five All-Star appearances, averaged 23.8 points, 5.4 rebounds, 2.6 assists and 2.2 steals in 21.4 minutes.

USA BASKETBALL

Won a gold medal in 2012 as a member of the United States Olympic team as the US squad went a perfect 8-0 during Olympic competition. In London, Westbrook appeared in all eight games and posted averages of 8.5 points, 1.6 assists and 1.6 rebounds. In 2010, helped lead the USA Men's National Team to a gold medal during the 2010 FIBA World Championships played in Turkey. Westbrook received player of the game honors during the US win over Lithuania and proved to be integral part of the United States perfect 9-0 mark at the World Championships. He appeared in all nine games and averaged 9.1 points, 2.8 rebounds and 2.6 assists per contest.

COLLEGE

Named Pac-10 Defensive Player of the Year as a sophomore. Earned Third Team All-Pac-10 honors and was named to the conference All-Defensive Team. 2007-08 (Sophomore): Averaged 12.7 points, a team-leading 4.3 assists, 3.9 rebounds and 1.6 steals in each game. Played 1,318 minutes, the most by a Bruin since 1979 (when minutes began being tracked as a statistic). Led team with a career-high 22 points vs. Memphis in the Final Four on 4/5. Posted first career double-double with 14 points and a career-hightying 11 rebounds vs. Western Kentucky in the Sweet Sixteen of the NCAA Tournament on 3/27. Tallied 16 points, four rebounds, five assists and a career-high five steals vs. Oregon on 2/23. Dished out a careerhigh nine assists vs. Youngstown State on 11/12. Pulled down a career-high-tying 11 rebounds vs. Stanford in the title game of the Pac-10 Tournament on 3/15. 2006-07 (Freshman): Averaged 3.4 points and 0.7 assists in 9.0 minutes in each game. Scored a season-high 11 points twice. Recorded season highs of five rebounds, four assists and two steals in 32 minutes at West Virginia in his first career start on 2/10.

PERSONAL

Parents are Russell Westbrook and Shannon Horton. Has one younger brother, Raynard. Attended Fashion Week in New York and Paris this past year. Admires Earvin "Magic" Johnson. Predominantly left handed except when it comes to shooting a basketball. Favorite subject in school growing up was math.



HOW THE THUNDER WAS BUILT

VIA DRAFT:	Steven Adams	2013 NBA Draft – 12th overall pick
	Nick Collison	2003 NBA Draft – 12th overall pick
	Josh Huestis	2014 NBA Draft – 29th overall pick
	Cameron Payne	2015 NBA Draft – 14th overall pick
	Andre Roberson	013 NBA Draft - Acquired Roberson's draft rights from Golden State (selected #26 overall) in exchange for the draft rights to Archie Goodwin (selected #29 overall) and cash considerations.
	Domantas Sabonis	2016 NBA Draft – Acquired Sabonis' draft rights from Orlando (selected #11 overall) along with Victor Oladipo and Ersan Ilyasova in exchange for Serge Ibaka.
	Russell Westbrook	2008 NBA Draft – 4th overall pick
VIA TRADE:	Ersan Ilyasova	Acquired from the Orlando Magic along with Victor Oladipo and the draft rights to Domantas Sabonis in exchange for Serge Ibaka.
	Enes Kanter	Acquired from the Utah Jazz along with Steve Novak in exchange for Kendrick Perkins, Grant Jerrett and the draft rights to Tibor Pleiss. Additionally, as part of a three team trade, the Thunder acquired D.J. Augustin and Kyle Singler from the Detroit Pistons in exchange for Reggie Jackson.
	Joffrey Lauvergne	Acquired from the Denver Nuggets in exchange for two protected 2017 second round draft picks.
	Victor Oladipo	Acquired from the Orlando Magic along with Ersan Ilyasova and the draft rights to Domantas Sabonis in exchange for Serge Ibaka.
	Kyle Singler	Acquired from the Detroit Pistons along with D.J Augustin in exchange for Reggie Jackson. Additionally, as part of a three team trade, the Thunder acquired Enes Kanter and Steve Novak in exchange for Kendrick Perkins, Grant Jerrett and the draft rights to Tibor Pleiss.
VIA FREE AGENCY:	Alex Abrines	Signed on 7/23/16
	Semaj Christon	Signed on 8/20/16
	Anthony Morrow	Signed on 7/16/14







Sam Presti enters his 10th season with the Oklahoma City Thunder after being named the 11th General Manager in club history on June 7, 2007. A year into his tenure with the Thunder, Presti was promoted to Executive Vice President and General Manager by Professional Basketball Club Chairman, Clayton Bennett,

During his nine seasons with the Thunder, Presti has worked diligently to assemble the building blocks for long term success both on and off the court. Dating back to the start of the 2009-10 season, Presti and his staff have watched the Thunder amass the second best record in the NBA (.665: 371-187) during this span (behind only San Antonio).

With Presti at the helm, the Thunder has captured five Northwest Division Championships and has finished the regular season with a winning percentage of .610 (equivalent to 50 wins) in six of the last seven seasons. Additionally, the Thunder has finished with a top five record in four of the last five seasons.

Presti's consistent focus has been to utilize the NBA Draft to establish the foundation for sustained success on the floor and in the community. He selected Russell Westbrook with the 4th overall in the 2008 draft. Westbrook has since become a five-time All-Star, and this past year became the first player to win back-to-back All-Star MVP awards since Bob Pettit in 1958 and 1959. Meanwhile, Steven Adams was named to the two consecutive BBVA Rising Stars teams after being selected by the Thunder with the 12th overall pick in the 2013 NBA Draft. Most recently, Presti acquired the second overall pick in the 2013 NBA Draft, Victor Oladipo, also a member of two consecutive BBVA Rising Stars teams.

After moving to Oklahoma City in July of 2008, Presti has stressed the importance of community involvement for both Thunder players and staff. Under his leadership, Thunder players have made more than 1,950 community appearances in and around Oklahoma City. Presti has also made it policy for every new player and staff member to tour the Oklahoma City Memorial and Museum soon after joining the organization.

Under Presti's guidance, the Thunder has advanced to postseason in six of the last seven seasons including five straight years (2010-2014) and at the conclusion 2012-13 season, Oklahoma City became just the second team in NBA history (Boston Celtics; 1955-1960) to increase its winning percentage for five consecutive seasons (while maintaining a winning percentage of .700 or better in two of those seasons). Dating back to the 2011-12 season, the Thunder became Western Conference Champions on the heels of the 2010-11 season in which the Thunder became the youngest team in the prior quarter century to reach the NBA's Western

During the 2009-10 season, Presti's third year at the helm, Oklahoma City experienced one of the largest turnarounds in NBA history. A year after winning 23 games, the Thunder concluded the 2009-10 season with a 50-32 record (.610) and captured the franchise's first playoff berth in Oklahoma City. The 27-win improvement was tied for the eighth largest improvement in NBA history. Presti was named NBA Executive of the Year by The Sporting News at the conclusion of the season.

Presti has been on the NBA's Instant Replay Committee since 2009 and has served on the league's Competition Committee dating back to the 2011-12 season.

Prior to joining the Thunder, the 39-year-old Presti held a variety of roles with the San Antonio Spurs. After starting in 2000 as a video intern for Gregg Popovich, Presti moved up through the front office ranks in San Antonio before being elevated to the position of Vice President and Assistant General Manager, As a member of the Spurs, Presti was part of NBA Championship teams in 2003. 2005 and 2007, as well as five division titles.

Presti earned his bachelor's degree in 2000 in communications, politics and law and a minor in psychology from Emerson College in Boston, where he was the first Rhodes Scholar nominee in school history. The Concord, Mass, native served as team captain of the Emerson College basketball team during both his junior and senior seasons. In addition, Presti earned All-Academic honors two times and was twice selected to the Great Northeast Athletic Conference All-Tournament team. He was honored with the Emerson College Young Alumnus Award in 2005. Presti has also completed Harvard University's Continuing Education program on leadership and decision making.

Presti currently resides on the board of the Oklahoma City National Memorial and served as chairman of the Oklahoma Standard campaign, a movement built on the foundation of resilience, compassion, consistent acts of honor, service and kindness,

With the support of the Thunder, Presti has established the Forward Thinking Leadership Development Program within the Oklahoma City public schools. Additionally, Presti is actively involved with PeacePlayers International (PPI), a global outreach program focused on bringing children and communities together through the game of basketball. He also serves on the Board of Directors of Shooting Touch, an organization that grants graduating college seniors the opportunity to travel the world and use the platform of basketball to help foster education and influence positive social change in third world global communities.

This past summer. Presti was presented with the Humanitarian Award from the Oklahoma Center for Community and Justice. Presti was recognized as Oklahoma City University's 2012-13 recipient of the Abe Lemons/Paul Hansen Award for Sports Excellence and he also won the Oklahoma March of Dimes Sports Headliner Special Award for 2013.

An accomplished drummer. Presti has produced three music CDs with all proceeds benefiting the Extra Ordinary Needs Fund at Children's Hospital in Boston, Also, Presti established the Keenan Smith-Anthony Halls Scholarship Fund at his former high school. Concord-Carlisle, to assist students with their college tuition.

Presti and his wife. Shannon, have a son, Nicholas Ruben, Shannon continues to serve as the Director of Teen Leadership Initiatives for the YMCA of Greater Oklahoma City.

BASKETBALL OPERATIONS





TROY WEAVER **VICE PRESIDENT / ASSISTANT GENERAL MANAGER**

Troy Weaver begins his ninth season with Oklahoma City and his seventh as the team's Vice President/Assistant General Manager. Weaver ioined the Thunder in May of 2008 and assists General Manager Sam Presti with roster development and day-to-day basketball operations. In addition, he coordinates the team's player personnel matters including NBA Draft preparation, player free agency and summer league roster.

Weaver held the position of director of player personnel for the Utah Jazz in 2007-08. He spent three seasons (2004-07) as head scout for the Jazz before his promotion to director of player personnel.

Prior to joining the Jazz, Weaver was an assistant coach at Syracuse University for four seasons (2000-04). The Orangemen won the 2003 NCAA National Championship led by Weaver recruit Carmelo Anthony. In addition to his experience at Syracuse, Weaver spent time as an assistant coach at New Mexico (1999-2000) and Pittsburgh (1996-99).

Prior to his collegiate coaching days, Weaver amassed an 85-17 record as an AAU coach in Washington, D.C. He guided the DC Assault to the 1996 AAU Tournament of Champions.

Weaver graduated with an associate's degree from Prince George's Community College (MD) in 1991, where he also played one season of basketball.



MICHAEL WINGER ASSISTANT GENERAL MANAGER & TEAM COUNSEL

The 2016-17 season is Michael Winger's seventh in Oklahoma City. Winger assists Executive Vice President & General Manager Sam Presti on all facets of roster planning, player acquisition, salary cap and strategic management. Winger is chiefly responsible for operational and player acquisition process development, progressive salary cap strategy implementation, tactical CBA application and maneuverability, contract and trade negotiation and preparation, legal and administrative processes and execution.

Prior to joining the Thunder, Winger spent five seasons (2005-06 through 2009-10) in the front office with the Cleveland Cavaliers, earning several promotions during his tenure. Winger began his career in Cleveland as its Basketball Operations Coordinator. Winger was promoted to Basketball Operations Manager / Team Counsel, and shortly thereafter to the Cavaliers' Director of Basketball Operations & Team Counsel. Winger's role in Cleveland was extensive, and included instituting organizational processes and working closely with Cavaliers' management and ownership on all team matters. He joined the Cavaliers in July of 2005 after spending two years working for renowned sports agent and attorney, Ron Shapiro in Baltimore, Maryland.

Originally from Cleveland, Ohio, Winger is a graduate of Miami University (OH) and holds a law degree, having attended both The University of Toledo College of Law and the University of Maryland School of Law.







Billy Donovan is set to embark on his second season as Thunder head coach after leading Oklahoma City to a 55-win season, a Northwest Division title and a spot in the Western Conference Finals during his first NBA campaign.

By winning 55 games during the 2015-16 season, Donovan became the only firstyear NBA head coach in league history to accomplish such a feat after coming directly from the college ranks. Additionally, Donovan became just the third first year head coach in the last 15 years to win 55 or more games during his first season (Kerr & Thibodeau).

After being named head coach on April 30, 2105, Donovan became the third head coach in Thunder history after enjoying an incredibly successful college coaching career that spanned more than two decades.

During the previous 19 years as head coach at the University of Florida, Donovan led the Gators to two National Championships and four trips to the Final Four while amassing a record of 467-186 (.715). During the 2014-15 season, Donovan became the second youngest coach in NCAA history (Bob Knight) to claim 500 wins.

During his tenure at Florida, Donovan led the program to 16 straight 20-win seasons, three 30-win seasons, 17 consecutive trips to the postseason and six SEC Championships. Under Donovan, Florida advanced to the Elite Eight in six of the past 10 seasons.

Donovan concluded his time at Florida with the second most wins for a SEC program (467) in the history of the conference. Additionally, his 35 NCAA tournament wins rank as the most all-time among SEC coaches. Donovan's win total is more than twice that of any other coach in Florida history.

After winning back-to-back national championships (2006 and 2007), Donovan led Florida to 18 straight postseason wins, the longest run for any program since John Wooden led UCLA to 28 straight postseason wins.

Donovan has been the recipient of numerous collegiate coaching awards including ESPN.com's National Coach of the Year (2001), the Wooden Award's "Legends of Coaching" Honor (2010) and SEC Coach of the Year (2011, 2013, 2014).

In addition to his responsibilities at Florida, Donovan has served as head coach of USA Basketball's U18 and U19 National Teams in previous summers. As a head coach with USAB, Donovan's teams have captured three gold medals while going a perfect 19-0 during national team competition. Prior to leading the 2014 FIBA Americas U18 Team to the gold medal last summer in Colorado Springs, CO, Donovan guided the 2013 USA U19 World Championship Team to a perfect 9-0 record and the gold medal in Prague, Czech Republic, and the 2012 USA U18 National Team to a 5-0 slate and gold in Sao Sebastiáo do Paraiso, Brazil.

Donovan's coaching experience dates back to the 1989-90 season where he served as a graduate assistant coach at Kentucky. After five years with the Wildcats, Donovan was hired as head coach at Marshall, where he spent two years before leaving for Florida.

Prior to joining the coaching ranks, Donovan enjoyed a four-year playing career at Providence where he helped lead the Friars to their best season in school history and a trip to the Final Four in 1987. In addition, Donovan appeared in 44 games as a member of the New York Knicks during the 1987-88 season.





ADRIAN GRIFFIN ASSISTANT COACH

Adrian Griffin is set to begin his first season with the Thunder after previously serving as assistant coach with the Orlando Magic during the 2015-16 season.

Griffin spent five seasons (2010-15) as an assistant coach with Chicago. During the summer of 2014, he worked with the USA Basketball Men's National Team that captured the gold medal at the FIBA Basketball World Cup. Prior to joining the Bulls, he served as assistant coach/player development for two seasons (2008-10) with Milwaukee.

As a player, Griffin appeared in 477 career NBA games (179 starts) during nine seasons with Boston, Dallas, Houston, Chicago and Seattle, averaging 4.0 points, 3.2 rebounds and 1.4 assists in 16.8 minutes. He also played in 48 career playoff outings, averaging 3.4 points and 3.0 rebounds in 13.2 minutes and helped Dallas reach the 2006 NBA Finals. Griffin also played one season in Italy and three seasons with Connecticut of the CBA. In 1998-99, he was named CBA Most Valuable Player and also earned CBA Finals MVP, leading Connecticut to the league championship.

Born on July 4, 1974 and a native of Wichita, Kansas, Griffin was a three-year starter at Seton Hall University. He has two daughters, Vanessa and Aubrey, and two sons, Alan and Adrian, Jr.



MAURICE CHEEKS ASSISTANT COACH

Maurice Cheeks is set to begin his second year after returning to the Thunder bench after the start of the 2015-16 season. Cheeks brings more than 30 years of NBA experience to the Thunder bench. Cheeks, who spent four seasons on the Thunder's staff from 2009-2013, returned to Oklahoma City after serving as the head coach of the Detroit Pistons during the 2013-14 season. Overall, Cheeks has amassed a head coaching record of 305-315 (.492) with the Pistons, Philadelphia 76ers and Portland Trail Blazers.

Before joining the Thunder in 2009, Cheeks served as head coach of the 76ers from 2005-2009, amassing a record of 122-147 and securing a playoff appearance in Philadelphia's 2007-08 campaign. Prior to joining the Sixers, Cheeks spent three-plus seasons as head coach of the Portland Trail Blazers (2001-05). During his time in Portland, he posted a 162-139 (.538) mark, accounting for the fourth-highest win total in Blazers coaching history. He helped the Blazers reach the NBA Playoffs twice, and his 2002-03 squad tied for second in the Pacific Division with a 50-32 record.

Preceding his work in Portland, Cheeks spent seven seasons as an assistant coach for the Sixers, working under head coaches John Lucas (1994-96), Johnny Davis (1996-97), and Larry Brown (1997-2001). In 2000-01 under Brown, Cheeks helped guide the 76ers to a record of 56-26 (.683) and a spot in the NBA Finals.

A 15-year NBA veteran, Cheeks retired from the NBA as its all-time leader in steals after playing with Philadelphia, San Antonio, New York, Atlanta and New Jersey. He was selected to the NBA's All-Defensive Team five times (First Team: 1983, 1984, 1985, 1986; Second Team: 1987) and played in four All-Star games (1983, 1986, 1987, 1988). A member of the 76ers' 1983 World Championship team, Cheeks was honored by the club through having his number (10) retired.

As an NBA player, Cheeks compiled career averages of 11.1 ppg, 6.7 apg and 2.1 spg in 1,101 games while shooting .523 from the field and .793 from the free throw line. A native of Chicago, he began his coaching career with the Quad City Thunder of the CBA. In his only season with Quad City, Cheeks helped guide the club to the CBA Championship.

The 1978 West Texas State (currently West Texas A&M) graduate was a four-year starter and three-time MVP in college. He finished his collegiate career third on the Buffs' all-time scoring list, averaging 16.8 points per game while shooting 56.8 percent from the field as a senior. Cheeks was selected in the second round of the 1978 NBA Draft (36th overall by the Sixers).



BASKETBALL OPERATIONS

ANTHONY GRANT

ASSISTANT COACH

Anthony Grant enters his second year on the Thunder bench after spending the previous nine years serving as head coach at the University of Alabama and Virginia Commonwealth University. In nine seasons at Alabama and VCU, Grant compiled a record of 193-110 (.637) at the two schools.

During the past six years at Alabama, Grant amassed a record of 117-85 (.579) while guiding the Crimson Tide to the 2012 NCAA tournament, their first tournament berth since the 2006 season. Alabama also advanced to the NIT

tournament on three occasions during Grant's tenure.

In addition to leading Alabama to three straight 20-win campaigns, Grant also led the Tide to a winning record in SEC play for three consecutive seasons (2011-13). It marked the first time since the 1994-1996 seasons that Alabama had compiled three consecutive winning seasons in conference play.

Prior to Alabama, Grant spent three seasons as the head coach of VCU where he led the Rams to a 76-25 (.752) record while winning three consecutive Colonial Athletic Association Championships. Grant's time at VCU was highlighted by a pair of NCAA tournament appearances and a 45-9 (.833) mark in CAA games.

A Miami native, Grant spent 10 years at the University of Florida (1996-2006) where he served under Billy Donovan. Grant helped lead the Gators to their first national title in 2006 before departing for VCU.

Prior to joining the coaching ranks, Grant enjoyed a successful collegiate playing career at the University of Dayton (1983-87). The Flyers went 70-49 (.588), with a pair of NCAA Tournament appearances and one NIT berth during Grant's time in uniform. In 105 games at Dayton, Grant averaged 11.6 points and 6.7 rebounds per game and was named the team's most valuable player as a senior.



MARK BRYANT ASSISTANT COACH

Mark Bryant is set to enter his tenth season as a Thunder assistant coach. During July of 2012, Bryant served as Head Coach of the Thunder's summer league team.

Prior to joining the Thunder's coaching staff, Bryant served as assistant coach/player development with the Orlando Magic from 2005-07.

Before his time in Orlando, Bryant spent the 2004-05 season with the

Dallas Mavericks as a member of its player development staff.

Bryant enjoyed a 15-year playing career as the New Jersey native was a member of 10 different teams during his NBA playing tenure (1988-2003). Originally selected by Portland in the first round (21st pick overall) of the 1988 NBA Draft, Bryant helped the Blazers reach the NBA Finals in 1990 and 1992. He appeared in 797 regular season games during his NBA career with Portland, Houston, Phoenix, Chicago, Cleveland, Dallas, San Antonio, Philadelphia, Denver and Boston, averaging 5.4 ppg and 3.8 rpg in 16.9 mpg. Bryant also appeared in 79 career playoff games, averaging 3.5 ppg and 2.5 rpg in 12.2 mpg.

Bryant was a First Team All-Big East selection as a senior at Seton Hall in 1987-88, averaging 20.5 ppg and 9.1 rpg for the Pirates. The 6-9 forward led the school to it's first-ever berth into the NCAA Tournament.





DARKO RAJAKOVIC

ASSISTANT COACH

Darko Rajakovic enters his fifth season with the Oklahoma City Thunder organization and third as assistant coach. A Serbian native, Rajakovic spent his first two seasons with the organization as head coach of the Tulsa 66ers. Rajakovic became the first head coach born outside of North America in NBA D-League history. The 36-year-old boasts a diverse coaching background with an emphasis in player development.

Rajakovic holds a career NBA D-League record of 51-49. During his two seasons with the 66ers, Tulsa has been assigned seven players from Oklahoma City a total of 50 times (the most in the league during that stretch).

Rajakovic has also seen five of his 66ers players receive NBA GATORADE Call-Ups to the NBA, including four to the Thunder (Grant Jerrett, Daniel Orton, Mustafa Shakur and Reggie Williams). He coached 11 Tulsa players over the past two years who were on an NBA roster in the 2013-14 season.

Prior to joining the 66ers, Rajakovic had spent the previous three years as the head coach of Espacio Torrelodones of the Spanish EBA League.

Rajakovic began his coaching career at 16 years old with BC Borac Cacak in Cacak, Serbia where he coached the club to two national tournaments.

Rajakovic received a basketball coaching degree from the Belgrade Basketball Academy in 2004 and a degree in sports management from BK University in Belgrade in 2006. Rajakovic speaks Serbian, Croatian and Bosnian languages as native, but is also fluent in English, Spanish and basic Greek.



VIN BHAVNANI ASSISTANT COACH

Vin Bhavnani enters his ninth season with Oklahoma City and his first as an assistant coach. Bhavnani spent his past five years with the Thunder organization as Manager of Advance Scouting/Player Development and his first two years serving as the team's Video Coordinator. Prior to joining the Thunder, Bhavnani spent two seasons with the San Antonio Spurs as the assistant video coordinator. He started his NBA career with the Los Angeles Clippers as an intern in the video department in 2004.

Prior to joining the Clippers, Bhavnani spent one season as an assistant coach for the women's basketball team at Santa Monica Junior College. The Los Angeles, California, native is a 2003 graduate of the University of Southern California.



ROYAL IVEY ASSISTANT COACH

Royal Ivey is set to begin his first season with the Oklahoma City Thunder as an assistant coach after spending the 2015-16 season as a player development assistant and the 2014-15 season as an assistant coach with the Oklahoma City Blue of the NBA Development League. In his role as a player development assistant, Ivey became the first former Oklahoma City player to join the Thunder's coaching ranks.

During his season with the Blue, Ivey helped guide the team to a 28-22 record and an appearance in the NBA D-League Playoffs.

Ivey enjoyed a 10-year NBA playing career that included 61 appearances as a member of the Oklahoma City Thunder. In 492 career NBA games (114 starts) with Oklahoma City, Atlanta, Milwaukee and Philadelphia, Ivey averaged 3.3 points, 1.1 rebounds and 1.1 assists. Ivey was a member of the Thunder for a combined 208 regular season and playoff games. After playing Oklahoma City in 2010-11 and 2011-12, Ivey most recently joined the Thunder via a 10-day contract during the 2013-14 season.

Ivey was originally selected with the 37th overall pick in the 2004 NBA Draft by the Atlanta Hawks.

Born in New York City, Ivey attended the University of Texas as a four-year starter for the Longhorns basketball team. He holds a bachelor's degree in applied learning and science.



BASKETBALL OPERATIONS



BILLY SCHMIDT QUALITY CONTROL COACH

Billy Schmidt is set to begin his second season with the Thunder as a quality control coach after spending the past two decades coaching at the collegiate level.

Most recently, Schmidt spent the 2014-15 season at the University of Florida where he served under Billy Donovan as assistant to the head coach.

Before making the move to Gainesville, Schmidt spent the prior three seasons at Georgia Tech and eight seasons at the University of Dayton.

During his tenure at Dayton, Schmidt was named associate head coach prior to the start of the 2009-10 season. This came shortly after Schmidt was voted the Atlantic 10's top assistant coach in a poll of league coaches. During his eight seasons with Dayton, Schmidt helped lead the Flyers to 172 victories, two NCAA Tournament appearances and three NIT berths.

Schmidt moved to Dayton after nine seasons coaching in the SEC, Big East and Big Ten. Schmidt enjoyed a pair of coaching stops under Tommy Amaker at Seaton Hall and Michigan.

Prior to Seton Hall, Schmidt worked under former Kevin O'Neill at Northwestern, where he was an assistant coach from 1997-2000, and at Tennessee from 1994-1997. Schmidt joined the Volunteer staff as an administrative assistant in 1994 and was promoted to an assistant coach in 1996.

A native of Stamford, Conn., Schmidt began his coaching career in the high school ranks, serving as an assistant coach to Steve Smith at Oak Hill Academy in Mouth of Wilson, Virginia, for two years (1992-94). During his tenure, Oak Hill won back-to-back national championships.

Schmidt graduated with honors from Wake Forest in 1992 with a Bachelor of Science degree in secondary education. While at Wake Forest, Schmidt was a manager and coaches' aide for the Demon Deacons program for four years (1988-92). He holds a Master's Degree in Sport Management from the University of Tennessee.



PAUL RIVERS

DIRECTOR OF BASKETBALL OPERATIONS

Paul Rivers enters his ninth season with the Oklahoma City Thunder and his fourth as the team's Director of Basketball Operations. Prior to assuming his elevated position with the Thunder, Rivers spent the previous three seasons with the club serving as Director of Basketball Administration & Technology.

In his current role with the team, Rivers works closely with various facets of the front office and basketball operations while overseeing both long term and day to day initiatives for the club. Rivers also oversees all aspects of the Thunder technology program and works

closely with the Thunder coaching staff and leadership team to keep the organization on the leading edge of technological advances.

The Bloomfield Hills, MI. native was an integral part of the design and construction of the Integris Thunder Development Center in Northeast Oklahoma City. Rivers oversaw the layout design and overall construction of the facility on behalf of the Thunder organization.

Rivers served as a video coordinator with the Detroit Pistons from 2005-07, assisting the coaching staff during practices and games while also handling all of the club's video operations and footage.

Rivers began his NBA career with the San Antonio Spurs as a video coordinator during the 2004-05 season. Prior to joining the Spurs, he spent two years at Michigan State University. Rivers served as video coordinator under head coach Tom Izzo and the men's basketball team in 2003-04, and for the Spartans' women's basketball team during the 2002-03 season.



WILL DAWKINS

DIRECTOR OF COLLEGE PLAYER PERSONNEL

Will Dawkins begins his ninth year with the Thunder organization and his fourth as the team's Director of College Player Personnel. Dawkins first joined the Thunder as a front office intern in the summer of 2008 and has since served as assistant video coordinator and scouting coordinator before assuming his current position. In his current capacity, Dawkins is responsible for overseeing the college and international evaluation departments in preparation for the NBA draft.

A native of Springfield, MA Dawkins led the High School of Commerce to the Division I State Championship, while earning the honor of Western Massachusetts Player of the Year. He went on to graduate from Emerson College with a degree in Broadcast Journalism. While at Emerson he served as captain of the men's basketball team and became a two time Arthur Ashe Sports Scholar.

Dawkins and his wife, Tara currently reside in Edmond.





DR. DONNIE STRACK DIRECTOR OF MEDICAL SERVICES

Dr. Strack begins his ninth season in Oklahoma City as the Director of Medical Services. He is responsible for leading the medical staff in providing comprehensive, evidence-based services for Thunder players through innovation, research, and integration of multiple health care professionals.

From 2005-2008, Dr. Strack was in private practice as a physical therapist at Orthopaedic Physical Therapy Services in Wellesley Hills, Mass. Dr. Strack graduated with a Doctor of Physical Therapy degree from the University of Indianapolis in 2005. He earned his undergraduate degree from the University of Indianapolis in 2002 and was awarded the

Athletic Training Department Performance Award that same year. Dr. Strack's first role with an NBA team came in the sixth grade as a ball-boy for the Indiana Pacers. He later served as a Graduate Assistant athletic trainer for the Indiana Pacers from 2002-2005. Dr. Strack also served as an athletic trainer during the 2002 World Basketball Championships in Indianapolis and the RCA Tennis Championships in 2001 and 2002.

In 2010, Dr. Strack completed his post doctorate fellowship in manual therapy from Regis University. He is board certified in Orthopaedic Physical Therapy (OCS) by the American Board of Physical Therapy Specialties and is a Fellow in the American Academy of Orthopaedic Manual Physical Therapists (FAAOMPT). In addition to being a licensed physical therapist and athletic trainer, he is also a certified strength and conditioning specialist.

Dr. Strack is active in the Oklahoma City community, serving on the Board of Directors for Special CARE, an early intervention and specialized care school serving children with and without special needs. He lives in Edmond with his wife, Sarah, and their 5 children - Ellabeth (9), Anderson (7), Lilajean (6), Evaleigh (3) and Harrison (2).



JOE SHARPE HEAD ATHLETIC TRAINER

Joe Sharpe enters his ninth season as head athletic trainer for the Thunder. Before ioining the Thunder organization. Sharpe spent four seasons as head athletic trainer for the Charlotte Bobcats. Prior to Charlotte, Sharpe was the head strength and conditioning coach/assistant athletic trainer with the Minnesota Timberwolves for two seasons, which included the team's Midwest Division title and run to the Western Conference Finals.

Sharpe has been an active participant in the USA Basketball program dating back to 2002. During the summer of 2012 and 2016, Sharpe won a gold medal while serving as athletic trainer for the men's USA Basketball Olympic team.

During his time with USAB, Sharpe served on staff for one Olympic gold medal and two gold medals at the FIBA World championships. His involvement with USAB dates back more than a decade and includes volunteer service at the Under-18. Under-19, and men's national team levels.

In 2007, Sharpe participated in the NBA's Basketball Without Borders camp held in Johannesburg, South Africa.

Sharpe was previously the head basketball athletic trainer at the University of Connecticut during a nineyear stint with the Huskies that included its 1999 NCAA Championship season.

Joe and his wife, Jennifer, have two children, Joseph and Jayme.



DAVID HOWARTH ATHLETIC PERFORMANCE COORDINATOR

David Howarth is set to begin his third season with the Thunder where he serves as Athletic Performance Coordinator. In his role with the club, Howarth is responsible for the development and implementation of strength, conditioning and nutritional programs for all Thunder players. In addition, Howarth also arranges offseason training programs and monitors each player's physical progress between seasons.

After concluding his rugby playing career, Howarth worked for the Australian Rugby Union, Northern Suburbs Rugby Union (Sydney), and Surfing Australia as a Strength and Conditioning Coach. Prior to joining the Thunder, Howarth worked in a private practice

at Sparta Performance Science in Menlo Park CA, where he trained professional and collegiate athletes and consulted with NFL, MLB, NBA, Division 1 collegiate and Super Rugby clubs.

A native of Sydney, Australia, Howarth earned a Bachelor's degree in Applied Science/ Sport and Exercise Science and completed Post Grad research in biomechanics at the University of Western Sydney.

Howarth resides in Edmond with his wife, Danielle and daughter, Zoe.



BASKETBALL OPERATIONS

BRANDON BARNETT

DIRECTOR OF MINOR LEAGUE OPERATIONS/PRO SCOUT

Brandon Barnett begins his ninth season with the Thunder organization. Barnett oversees the D-League operations for the Blue, including scouting talent, player contracts and working to execute the Thunder system at the D-League level. In 2012, Barnett was also named a pro scout by Oklahoma City, scouting NBA games for the Thunder basketball operations staff in addition to his duties with the Blue.

Barnett joined the organization after working for the NBA League office in New York City for the previous five years. While with the league office. Barnett served most recently as Senior Coordinator of Basketball Operations for the NBA Development League. He joined the D-League during the 2004-05 season as an intern and quickly solidified his value to the Basketball Operations department. Barnett's role in the D-League, among other things, involved evaluating, recruiting and signing players for the

A native of Shaker Heights, Ohio, Barnett graduated cum laude from Emerson College in Boston, Mass., in 2003, with a Bachelor's degree in Broadcast Journalism.



MARC ST. YVES

DIRECTOR OF TEAM OPERATIONS

Marc St. Yves enters his 38th season with the club and his ninth year as the Director of Team Operations. St. Yves previously held the title of equipment manager for 25 years before being promoted in the summer of 2008.

St. Yves is responsible for all team operations including travel, equipment and team events. St. Yves travels fulltime with the team and is responsible for all of the club's logistical needs while on the road. He started his association with the Thunder organization as a 13-year-old ball boy during the team's 1979-80 season in Seattle. Five years later, he was named assistant equipment manager and became the franchise's

primary equipment manager in 1985.

Marc and his wife, Karie, have one son Skylar (27). St. Yves hobbies include fly fishing, golf and outdoor pursuits.



BASKETBALL OPERATIONS STAFF



MICHAEL ASHTON PHYSICAL THERAPIST / ATHLETIC



OJ AVWORO **BUSINESS OPERATIONS**



ANGELA CHARLTON DIRECTOR OF TEAM WELLNESS



MICHAEL CHATMAN DIRECTOR OF TEAM SECURITY



CHRIS CONDIT MANAGER OF TEAM OPERATIONS



MIKE DAVIS PHYSICAL THERAPIST /
PERFORMANCE SPECIALIST



JESSE GOULD



AMANDA GREEN BASKETBALL OPERATIONS COORD LEGAL & ADMIN



LARRY GREER



PAUL JOHNSON





TONY KATZENMEIER



RYAN LAMBERT



AYANA LAWSON DIRECTOR, PLAYER APPEARANCES & SERVICES



BLAKE MCLEAN



BRANDON MILLER



ATHLETIC PERFORMANCE SPECIALIST



TOM PERRY DATA SCIENTIST - ANALYTICS



SEBASTIAN PRUITI VIDEO ANALYST / PERSONNEL



JUDY RIDDLE



STEVE SCALZI



RYAN SHEA BASKETBALL DATA ANALYST



JOHNNY SHULTS FACILITY OPERATIONS



WYNN SULLIVAN BASKETBALL DATA ANALYST



WILSON TAYLOR MANAGER OF TEAM OPERATIONS



MIKE WILKS JR. PRO SCOUT



GLENN WONG ASSISTANT TO THE EXECUTIVE



➡he Oklahoma City Blue will begin its ninth season as the Thunder's NBA D-League affiliate. Originally purchased in 2008 by the Professional Basketball Club, LLC, the Thunder's development team played its first six seasons as the Tulsa 66ers before being relocated to Oklahoma City in 2014.

The Thunder has displayed a strong history of utilizing its D-League affiliate and developing both players and staff. Since Oklahoma City entered a single-affiliate relationship before the 2008-09 season, the Thunder has assigned a player to its D-league club 102 times - the most assignments by an NBA team during that span. Eighteen different Thunder players have been assigned in the past eight seasons.

Oklahoma City has been active in "calling up" players from its D-League affiliate. The Thunder has called up a player from this club on 12 occasions since 2008 - the most call-ups between associated teams in that stretch.

The Thunder has also utilized its D-League team through developing NBA coaches. The past three coaches of this team have received "call-ups" to the NBA ranks. Darko Rajakovic (2012-14) is an assistant coach with Oklahoma City and Dale Osbourne (2011-12) and Nate Tibbets (2009-11) are both assistants with Portland. This past season, current Head Coach Mark Daigneault was elevated to the Thunder bench on Feb. 17 and the Blue finished the season playing under Jarell Christian.

Throughout last season, Thunder forwards Mitch McGary and Josh Huestis and guard Cameron Payne were assigned to the Blue. Huestis was on assignment for 25 games where he averaged 12.7 points, 5.3 rebounds and 1.4 blocks in 32.0 minutes of play. McGary was assigned for 26 games, averaging 14.7 points, 8.8 rebounds and 1.5 assists in 24.9 minutes while shooting 45.7 percent from the floor. Payne appeared in two games and averaged 23.5 points, 7.0 assists, 3.5 rebounds and 2.0 steals in each game. The Blue also worked in developing non-Thunder-roster players this year with guard Jean-Pierre Tokoto signing with the New York Knicks on Aug. 1.

The Blue will host 24 home games this upcoming season, with 23 games at the Cox Convention Center and a contest across the street at Chesapeake Energy Arena.



MARK DAIGNEAULT HEAD COACH

Mark Daigneault (DAYG-nalt) returns for his third season as head coach of the Oklahoma City Blue after being elevated to the Thunder bench midway through the 2015-16 season. In his first season at the helm of the Thunder's NBA D-League team, Daigneault led the Blue to a 28-22 record and an appearance in the NBADL Western Conference Semifinals. Under his watch, the Blue had four players called up to NBA rosters (Josh Huestis, Dwight Buycks, Reggie Williams and Jean-Pierre Tokoto) and four Thunder players assigned a combined 37 times (Grant Jerrett, Mitch McGary, Josh

Huestis and Cameron Payne). Daigneault came to Oklahoma City after spending his previous four years working under Billy Donovan at the University of Florida, where he most recently held the position of Assistant to the Head Coach. Throughout his four years at Florida, the Gators totaled a record of 120-30 (.800), won three SEC titles and advanced to the Elite Eight each year. In his final season with UF (2013-14), the Gators became the first SEC team to go 18-0 in conference play and went on to win the SEC Championship and advance to the Final Four.

Prior to his time at Florida, Daigneault spent three seasons as an assistant coach at Holy Cross. During Daigneault's tenure, the Crusaders finished as runner-up of the Patriot League Championship in 2008-09.

A 2007 graduate of the University of Connecticut, Daigneault served as a student manager with the Huskies under Jim Calhoun from 2003-07. While at UCONN, the Huskies won the 2004 NCAA Championship and claimed three Big East titles, posting a combined record of 103-32 (.763). A native of Leominster, Mass., Daigneault holds a master's degree in sports management from the University of Florida.



DAVID AKINYOOYE



TRAVON BRYANT



JARRELL CHRISTIAN ASSISTANT COACH



2016-17 NBA OFFICE DIRECTORY

NEW YORK

Olympic Tower 645 Fifth Avenue New York, NY 10022 Telephone: (212) 407-8000 Fax: (212) 832-3861

NEW JERSEY

100 Plaza Drive Secaucus, NJ 07094 Telephone: (201) 865-1500 Fax: (201) 974-5973

INTERNATIONAL OFFICES

EUROPE

Headquarters - NBA EMEA

Endeavour House 189 Shaftesbury Avenue London, United Kingdom WC2H 8JR Telephone: +44-20-7420-8900

SPAIN

Pge. Empresarial "La Finca" Edif. 17A, 1a 28223 Pozuelo de Alarcon, Madrid, Spain Telephone: +34-911-517-101 Fax: +34-911-517-120

AFRICA

6th Floor GreenPark Corner, Cnr West Road South and Lower Road Morningside 2196 Johannesburg, South Africa Telephone: +27-100-072-668

INDIA

Tower 1, 10th Floor Indiabulls Finance Center Senapati Bapat Marq Mumbai Maharashtra 400013 Telephone: +91-22-6124-6100

LATIN AMERICA

BRAZIL

Av Borges de Medeiros, 633 Sala 301 – Leblon Rio de Janeiro, RJ, Brazil 22430-041 Telephone: +55-21-3206-6400 Fax: +55-21-2586-6001

MEXICO

Av Santa Fe 94, Torre A Piso 8, Colonia Zedec Santa Fe Mexico DF Mexico 01210 Telephone: +52-55-88511159 Fax: +52-55-88511111

CANADA

50 Bay Street Suite 1402

Toronto, Ontario Canada M5J 3A5 Telephone: (416) 682-2000 Fax: (416) 364-0205

ASIA/PACIFIC

HONG KONG

Room 3101. Lee Gardens One 33 Hysan Avenue Causeway Bay, Hong Kong Telephone: +852-2843-9600 Fax: +852-2536-4808

TAIWAN

Suite 1303, No. 88, Section 2 Chung Hsiao East Road Taipei. Taiwan ROC 100 Telephone: +886-2-2397-8000 Fax: +886-2-2358-1098

PHILIPPINES

9/F Regus Office, Net Park 5th Avenue Fort Bonifacio Global City Taquiq, Philippines Telephone: +63-2-795-2446

CHINA—BEIJING

19th Floor, Office Tower 2. China Central Place No. 79 Jianguo Road, Chaoyang District Beijing, China 100025 Telephone: +86-10-5200-8200 Fax: +86-10-5200-8202

CHINA—SHANGHAI

Unit 2703-2708, 27F, Tower 2 Plaza 66 1366 Nanjing West Road, Jing An District Shanghai, China 200040 Telephone: +86-21-6137-2200 Fax: +86-21-6288-9920

2016-17 NBA DEVELOPMENT LEAGUE DIRECTORY



NBA D-League Office

Olympic Tower, 645 5th Avenue; New York, NY 10022 Media Relations: Joanna Shapiro (jshapiro@nba.com); Mike Perrelli (mperrelli@nba.com)

Austin Spurs

13581 Pond Springs Road, Suite 108, Austin, TX Tel: (512) 236-8333; Fax: (512) 236-8444 Arena: Cedar Park Center Media Relations Contact: Perri Travillion (ptravillion@attcenter.com) Website: www.austinspurs.com NRA Affiliation: San Antonio

Canton Charge

1101 Market Avenue North; Canton, OH 44702 Tel: (866) 444-1944; Fax: (330) 489-1703 Arena: Canton Memorial Civic Center Media Relations Contact: Sean Wyatt (swyatt@cantoncharge.com) Website: www.cantoncharge.com NBA Affiliation: Cleveland

Delaware 87ers

300 Martin Luther King Blvd, Ste. 200; Wilmington, Tel: (302) 504-7587; Fax: (302)351-5370 Arena: Bob Carpenter Center Media Relations Contact: Alex Yoh (alexyoh@sevens.com) Website: www.sevens.com NBA Affiliation: Philadelphia

Erie BayHawks

110 East 8th Street; Erie, PA 16501 Tel: (814) 790-5600; Fax: (814) 790-5608 Arena: Erie Insurance Arena Media Relations Contact: Iris Rayburn (iris.ravburn@nbaerie.com) Website: www.nbaerie.com NBA Affiliation: Orlando

Fort Wavne Mad Ants 1910 St. Joe Center Rd, Suite 61; Fort Wayne, IN

Tel: (260) 469-4667; Fax: (260) 469-4674 Arena: Allen County War Memorial Coliseum Media Relations Contact: Vinessa Needham (vneedham@fortwavnehoops.com) Website: www.fortwaynehoops.com NBA Affiliations: Indiana

Grand Rapids Drive

40 Monroe Center NW, Ste 11; Grand Rapids MI Tel: (844) 473-7483 Arena: DeltaPlex Arena Media Relations Contact: Sarah Parfet Jbara (spi@ nhagrandrapids com) Website: www.nbagrandrapids.com NBA Affiliation: Detroit

Greenshoro Swarm

2411 West Gate City Blvd.: Greensboro, NC 27403 Tel: (336) 907-3600 Arena: The Fieldhouse at the Greensboro Coliseum Complex Media Relations Contact: Katerina Kienle (kkienle@gsoswarm.com) Website: www.gsoswarm.com NBA Affiliation: Charlotte

Iowa Energy

730 3rd Street; Des Moines, Iowa 50309 Tel: (515) 564-8550; Fax: (515) 564-8551 Arena: Wells Fargo Arena Media Relations Contact: Seth Nutting (sethn@iowanba.com) Website: www.iowanba.com NRA Affiliation: Memphis

Long Island Nets

168 39th Street, 8th Floor; Brooklyn, NY 11232 Tel: (718) 215-2299; Fax: (718) 522-3544 Arena: Barclays Center Media Relations Contact: Megan Walsh (mwalsh@brooklynnets.com) Website: www.longislandnets.com NBA Affiliation: Brooklyn

Los Angeles D-Fenders

555 North Nash Street: El Segundo, CA 90245 Tel: (310) 426-6000; Fax: (310) 426-6031 Arena: Toyota Sports Center Media Relations Contact: T.C. Greene (tgreene@d-fenders.com) Website: www.d-fenders.com NBA Affiliation: Los Angeles Lakers

Maine Red Claws

413 Congress Street; Portland, ME 04101 Tel: (207) 210-6655; Fax: (207) 210-6659 Arena: Portland Exposition Building Media Relations Contact: Evans Boston (eboston@ maineredclaws.com) Website: www.maineredclaws.com NBA Affiliation: Boston

Northern Arizona Suns

3201 N. Main Street; Prescott Valley, AZ 86314 Tel: (928) 772-7867 Arena: Prescott Valley Event Center Media Relations Contact: Ashley Stovall (astovall@nazsuns.com) Website: www.nazsuns.com NRA Affiliation: Phoenix

Oklahoma City Blue

208 Thunder Drive, Oklahoma City, OK 73102 Tel: (405) 208-4800; Fax: (405) 429-7900 Arena: Cox Convention Center Website: www.oklahomacityblue.com NBA Affiliation: Oklahoma City

Raptors 905

5600 Rose Cherry Place; Mississauga, ON L4Z4B6 Tel: (416) 815-5600 Fax: (416) 357-9205 Arena: Hershey Centre Media Relations Contact: Stefano Toniutti (Stefano.toniutti@mlse.com) Website: www.raptors905.com NBA Affiliation: Toronto

Reno Bighorns

50 West Liberty Street, Ste. 201; Reno, NV 89501 Tel: (775) 853-8200 Arena: Reno Event Center Media Relations Contact: Kyle Jones (kjones@ renobighorns.com) Website: www.renobighorns.com NBA Affiliation: Sacramento

Rio Grande Valley Vipers

4500 North 10th Street, Suite 315; McAllen, TX 78504 Tel:(956) 972-1144; Fax: (956) 972-1150 Arena: State Farm Arena Media Relations Contact: Anwar Chagollan (anwar@rqvfc.com) Website: www.rgvipers.com NRA Affiliation: Houston

Salt Lake City Stars

301 West South Temple; Salt Lake City, UT 84101 Tel: (801) 325-2500 Arena: Lifetime Activities Center - Bruin Arena Media Relations: Gina Calvert (gina.calvert@slcstars.com) NBA Affiliation: Utah

Santa Cruz Warriors

903 Pacific Avenue, Suite 101; Santa Cruz, CA 95060 Tel: (831) 731-4396; Fax: (831) 466-3201 Arena: Kaiser Permanente Arena Media Relations Contact: Gina Antoniello (gantoniello@santacruzbasketball.com) Website: www.santacruzbasketball.com NRA Affiliation: Golden State

Sioux Falls Skyforce

2131 South Minnesota Ave: Sioux Falls SD 57105 Tel: (605) 332-0605; Fax: (605) 332-2305 Arena: Sanford Pentagon Media Relations Contact: Matt Dykstra (mdykstra@skyforceonline.com) Website: www.skvforceonline.com NBA Affiliation: Miami

Texas Legends

2601 Avenue of the Stars, Suite 300; Frisco, TX Tel: (214) 469-0822: Fax: (214) 469-0823 Arena: Dr. Pepper Arena Media Relations Contact: Britney Wynn (bwynn@texlegends.com) Website: www.texlegends.com NBA Affiliation: Dallas

Westchester Knicks

198 Central Ave.; White Plains, NY 10606 Tel: (914) 559-6888 Arena: Westchester County Center Media Relations Contact: Katie Hatch (Katie.hatch@ msq.com) Website: www.westchesterknicks.com NRA Affiliation: New York

Windy City Bulls

5333 Prairie Stone Parkway, Hoffman Estates, IL 60192 Tel: (847) 396-7070 Arena: Sears Centre Media Relations Contact: Cedric Quackenbush (cquackenbush@bulls.com) Website: www.windycitybulls.com NBA Affiliation: Chicago



IBA CARES





NBA Cares NBA Cares is the league's global social responsibility program that builds on the NBA's mission of addressing important social issues. This season, as part of the 10th anniversary of its creation, NBA Cares is renewing its commitment to communities around the world by inspiring play and teaching basketball's values to more than 15 million youth, providing an additional 3 million hours of hands-on service to others, and leaving a lasting legacy in communities by building 1,000 more safe places to live, learn or play by 2025. NBA Cares works with internationally recognized youth-serving programs that support education, youth and family development, and health-related causes, including: Special Olympics, YMCA of the USA, Boys and Girls Clubs of America, UNICEF, the Make-A-Wish Foundation, Share Our Strength and GLSEN.



OKLAHOMA CITY THUNDER IN THE COMMUNITY





Through about 20 annual and ongoing Thunder Cares community programs and additional outreach efforts, the Thunder directly impacts individuals and organizations throughout the state every day of the year. In all, our organization - including players, coaches and staff - has worked with more than 500 community partners since the team started in 2008, benefiting countless individuals.

From schools to shelters, from building homes to honoring heroes, the team's impact on the community is as diverse as our community itself, with one common thread running through all that we do: our fans. Since arriving in Oklahoma City, Thunder players have made more than 1,750 community appearances in and around Oklahoma City.

You can find more information on our Thunder Cares programs okcthunder.com.













BIRTHDATE

Unknown

BIRTHPLACE

Arbuckle Mountains

DEBUT

02/12/2009

TALENTS/SKILLS

Drums, stilt walking, mini-trampoline dunking, juggling, unicycle, inline skating, belaying

AWARDS

2009 NBA Mascot of the Year (voted by NBA



For Rumble appearances, please call 405.208.4800 or go to RumbleTheBison.com.

RUMBLE'S STORY:

For hundreds of years the tale has been told around Native American campfires. A great herd of American bison was lost in the Arbuckle Mountains during a ferocious storm - the kind only Oklahoma can produce.

Hail fell and tornadoes spun all around the herd as they stampeded, trying to find their way down to the safety of the plains.

One lone bison stayed behind as he helped each of his friends escape down a treacherous ravine. Once all of his friends were safe he began his descent only to find his way blocked by fallen boulders.

Lost, he climbed to the tallest peak; left to face the storm alone and searching for a way down the mountain, he was struck by a bolt of lightning.

The bolt did not destroy him, but, by the power of the god of thunder, changed him. Suddenly, he walked on two legs like a man. He possessed amazing strength and agility - he could jump higher, run faster, think more clearly than any beast.

But because he was no longer just a bison - and yet not a man - he was alone.

With many sightings, the legend grew through the years, of a mighty bison, with remarkable powers, roaming the hills alone.

Not until a group of men who carried similar powers came to Oklahoma City did he find somewhere he belonged. These men also possessed the power to jump higher, run faster, and perform acrobatic dunks more spectacular than anyone in the land. They too carried the roar of Thunder every time they took to

So he joined their team. And the new legend of Rumble was born.





IESAPEAKE ENERGY ARENA



CHESAPEAKE ENERGY ARENA

Home to the NBA's Oklahoma City Thunder. Chesapeake Energy Arena also plays host to major concerts, family shows, sporting events and the latest in show-stopping entertainment. While it is managed by SMG, Chesapeake Energy Arena is owned by the City of Oklahoma City and was the premier project of its visionary capital improvement program (MAPS) to finance new and upgraded sports. entertainment, cultural and convention facilities with a onecent sales tax.

IMPROVEMENTS

Oklahoma City voters overwhelmingly approved a one-cent sales tax in 2008 to fund major upgrades to Chesapeake Energy Arena. A series of renovations to the facility were completed in 2013. Upgrades include new state-of-the-art digital signage, a grand entrance, renovated concourses, new concession and restaurant options, team offices and a kids zone

LOCATION

Located near two major interstates, Chesapeake Energy Arena sits in the heart of a downtown renaissance, just

steps away from the Cox Convention Center, as well as hotels, restaurants and entertainment venues in downtown Oklahoma City and Bricktown.

SEATING CAPACITIES

As a multi-purpose sports and entertainment facility, Chesapeake Energy Arena offers a variety of seating configurations with capacities ranging from less than 4.000 to over 18,000. The spacious 586,000-square-foot arena seats up to:

Basketball:	18,203
Concert (360-degree):	16,591
Concert (180-degree):	11,555
Concert (Theatre Style):	3,613

Accessible seats are available on each level of Chesapeake Energy Arena. The arena has a permanent ice floor. portable insulated flooring system and portable basketball floor to accommodate diverse event configurations. Chesapeake Energy Arena also offers an arena curtaining system with rigging capabilities for maximum flexibility.

CHESAPEAKE ENERGY ARENA



SUITES

Suite members enjoy an elevated view of the action and elite privileges from the comfort of a private suite. Suite members enjoy a personal suite attendant for in-suite food and beverage service, perfect for private dining and entertaining quests.

TERRACE SUITES

Our terrace suites serve as an outstanding destination for the best in entertainment, networking, amenities and service. Perched "above the rim" atop Chesapeake Energy Arena's north and south baseline sections, terrace suites offer unparalleled luxury and astounding proximity to the sights, sounds and thrills generated from the action on the floor.

CLUB SEATS

Cox Club Level members enjoy an elevated view of the action, elite privileges and many conveniences offered by our premier facility. These members have exclusive access to the Cox Club Level and its premium restaurants and bars, which are perfect for dining, entertaining and mingling with other club quests.

LOCAL GASTROPUB

Located on the Cox Club Level, the new Local Gastropub offers upscale versions of traditional pub foods, plus a fullservice bar with beer, wine and specialty cocktails. Along with the modern atmosphere, the gastropub features HDTVs and digital video boards. Guests can cap off their experience with a trip to the gelato case.

THE COMMONS

The renovated The Commons features a dynamic central bar, upscale bar seating and fresh food options for fans on the Cox Club Level. The space connects the Grand Entrance to the Club Level on the south side of the arena.

COURTSIDE CLUBS AND IN-SEAT SERVICE

Courtside members experience the game in the closest and most personal way possible. In addition to offering unparalleled proximity to the court, courtside memberships come with exclusive access to our premium courtside spaces the Continental Courtside Club and the Pub as well as behind-the-scenes views of the action and other exclusive privileges.

THUNDER BOX

Located above Section 305, the Thunder Box offers a unique way to experience events at Chesapeake Energy Arena, perfect for company outings or other group events. With sightlines above all other seats in the arena, this location provides a private, all-inclusive environment, complete with added comfort and amenities not available in other locations.

SKYBOXES AND SUMMIT SPACES

Skyboxes and Summit locations are private suites located above the 300 level, offering a view of every area of the inner bowl. These spaces are available for rent every game night and provide exclusive areas for smaller groups to gather.

OLD NO. 7 CLUB

The Jack Daniel's Old No. 7 Club has transformed into a downtown destination for every event at Chesapeake Energy Arena. Guests at this upscale urban bar can enjoy a fun and energetic atmosphere, which transforms from a contemporary bar during game nights to an intimate postgame club. Top-shelf cocktails and premium beer are served alongside an updated menu of light appetizers to complement each quest's beverage of choice.

BUDWEISER BREW HOUSE

The Budweiser Brew House is the largest restaurant in the arena open to all fans attending Thunder games. Located on the southwest side of Chesapeake Energy Arena and just inside the Grand Entrance, Budweiser Brew House is open on all Thunder game nights. For reservations, fans can call 405 601 4459

CONCESSION STANDS

Chesapeake Energy Arena features numerous concession stands and specialty vendors throughout the facility, offering quests a wide variety of food and beverage choices.

SCOREBOARD

The scoreboard features a total of 10 full-motion video panels, providing an enhanced video and graphics presentation that keeps every fan in the middle of the action. The board also includes an LED ring to display video and text.

PRESS FACILITIES

Media facilities include courtside seating and a working press area, as well as interview areas, dining areas and provisions for TV broadcast.

LOCKER ROOMS

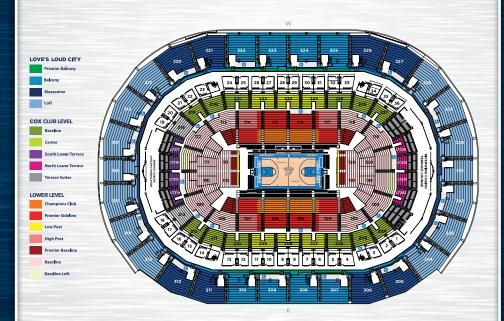
Chesapeake Energy Arena features four locker rooms. including one for the Oklahoma City Thunder and one for visiting NBA teams.

BOX OFFICE

Chesapeake Energy Arena has a full-service box office located near the northeast entrance. For your convenience, the box office is open Monday through Friday from 10 a.m. to 6 p.m. Evening, weekend and holiday hours vary according to the Chesapeake Energy Arena event schedule. For further information or to purchase tickets online, please visit chesapeakearena.com.



CHESAPEAKE ENERGY ARENA TICKET MAP



For season or group ticket information, call the Thunder office at 405.208.4800. For single-game tickets sold by the team and authentic tickets from other fans, go to okcthunder.com/tickets.

CHESAPEAKE ENERGY ARENA FACTS AND FIGURES

CHESAPEAKE ENERGY ARENA OWNERSHIP	Chesapeake Energy Arena is owned by the City of Oklahoma City and managed by SMG, which is headquartered in Philadelphia, Pennsylvania.
OPENED	After breaking ground in the spring of 1999, construction began on the new downtown arena funded by MAPS, Oklahoma City's visionary capital improvement program designed to finance new and upgraded sports, entertainment, cultural and convention facilities with a one-cent sales tax. Doors opened June 8, 2002.
FIRST NBA GAME	New Orleans Hornets vs. Sacramento Kings, Nov. 1, 2005.
SEATING CAPACITY FOR THUNDER GAMES	18,203
LOCATION	Located near two major interstates, Chesapeake Energy Arena sits in the heart of a downtown renaissance, just steps away from the Cox Convention Center.
BOX OFFICE	Chesapeake Energy Arena has a full-service box office located near the northeast entrance.
ADDRESS	100 W. Reno Ave. • OKC, OK 73102
PHONE	405.602.8700





BUSINESS OPERATIONS





An NBA executive since 1997, Danny Barth has served in his current position of executive vice president and chief administrative officer of the Oklahoma City Thunder since the team's inaugural season in 2008. In this role, he oversees all aspects of the team's business operations, driving its emphasis on building community partnerships and creating a first-class fan experience.

After overseeing the moving of the franchise's business operations to Oklahoma City. Barth shifted his focus to the team's growth and development, including overseeing the remodeling of Chesapeake Energy Arena to not only meet NBA requirements, but also to provide a strong fan-focused environment. The facility upgrades, which were completed in 2013, included new hospitality areas, enhanced seating and sightlines. modernized common areas and concourses, and the team's permanent corporate office.

Under Barth's leadership, the Thunder has become regarded throughout the industry as a leader in sports business and a model for best practices. Within its first five seasons, the team was recognized by ESPN The Magazine in its Ultimate Standings as the No. 1 professional sports franchise in North America and awarded Sports Team of the Year by the Sports Business Awards, presented by the Sports Business Journal. The national Make-A-Wish Foundation has honored the team with a Chris Greicius Celebrity Award, and Leadership Oklahoma has recognized the team with its Statewide Community Leadership Award.

Prior to his work with the Thunder, Barth served as interim president and CEO for two seasons with the Seattle Supersonics, having previously held positions as chief financial officer, vice president and controller for the team. He began his career with Price Waterhouse LLC, spending six years in the audit division in the corporation's Seattle and New York offices, where he specialized in retail and investment banking.

A graduate of Seattle University, Barth resides with his wife Julie and their two sons in Edmond.



Brian Byrnes joined the Thunder organization in April 2005, and developed and executed the strategic sales and marketing efforts to launch business operations in Oklahoma City in 2008. Byrnes' current responsibilities include oversight of ticket sales, retention and operations; luxury suite sales and hospitality; marketing and communications strategies such as brand management, advertising, promotions, graphic design, digital media, e-commerce and event presentation.

Capitalizing on the unique platform of being Oklahoma's first permanent major-league sports team, Byrnes continues to foster programming that

extends the reach of the Thunder brand to fans throughout the region. Initiatives such as Thunder Alley and the Thunder Rewards Zone make the game-day experience accessible to all Thunder fans visiting Chesapeake Energy Arena. Year-round, the Blue Alliance connects local fans in towns across Oklahoma, while the OG&E ThunderBolt brings an interactive Thunder experience to regional fairs and neighborhood celebrations.

Previously, Byrnes served as executive vice president of business operations for the NHL's Phoenix Coyotes, guiding the organization through a rebranding that included a new corporate identity, logos and team uniforms. Prior to joining the Coyotes, Byrnes built nearly 10 years of experience with the NHL's Dallas Stars and MLB's Texas Rangers.

Byrnes is actively involved in the Thunder Cares Foundation, Allied Arts, Leadership Oklahoma City, the National Sports Forum and the Greater Oklahoma City Sports Consortium. A graduate of St. Mary's University in San Antonio, Byrnes and his wife Ashley reside with their three children in Edmond.

BUSINESS OPERATIONS





PETE WINEMILLER SENIOR VICE PRESIDENT, GUEST RELATIONS

An NBA franchise executive since 1995, Pete Winemiller currently serves as senior vice president of Guest Relations for the Thunder.

Winemiller is charged with creating repeat customers in a business environment where you cannot control the level of success on the basketball court (the purchased product), but you can control what happens in the stands (the customer experience).

In 2008 Winemiller and his staff led the implementation of a resultsproducing customer service program leading into the inaugural season for the Thunder, during what former NBA Commissioner David Stern called "the

most compressed beginning ever in professional sports."

The Thunder was recognized in 2014 by the Customer Experience Professionals Association as a winner of its CX Innovation Award, which recognizes organizations implementing new practices that improve customer experience, resulting in strong business impact. The team also received the 2014 All-Star Award from the National Customer Service Association. The Thunder has previously been honored by the American Business Awards as Front-Line Customer Service Team of the Year in 2012 and as a Gold Award winner in the Customer Experience Excellence category of the Gartner & 1to1 Media CRM Excellence Awards.

Winemiller has been a keynote speaker and featured presenter at numerous customer service conferences throughout the country. He has served as adjunct professor at both Arizona State University and the University of Washington, sharing his business perspective with undergraduate students, graduate students and business executives.

Winemiller was selected in 2013 as Chief Customer Officer of the Year by the Chief Customer Officer Council. A graduate of Washington State University, he is an alumnus of the Disney Institute in Orlando, Fla., and the Ritz-Carlton Leadership Center in Chevy Chase, Maryland. He received his professional certification in Customer Experience Management in 2010. He is a member of the Make-A-Wish Oklahoma board of directors and serves on the Junior League of Oklahoma City advisory board.

CHRISTINE BERNEY VICE PRESIDENT, COMMUNITY RELATIONS AND EX-**ECUTIVE DIRECTOR. THUNDER CARES FOUNDATION**

Christine Berney joined the Oklahoma City Thunder in 2008 and currently serves as vice president of Community Relations and executive director of the Thunder Cares Foundation.

During her tenure, Berney has helped establish the Thunder as a leader in the Oklahoma City community and as a partner with nonprofits across the state.

She oversees the many ongoing community outreach programs and events the Thunder runs, as well as the Thunder Cares Foundation, which focuses on building and refurbishing community basketball courts across Oklahoma.

Berney's professional background includes public relations and community relations positions in both the corporate and nonprofit sectors. Originally from California, Berney earned her B.A. in English from Oregon State University and her M.F.A. in Creative Writing from the University of Massachusetts at Amherst.



BUSINESS OPERATIONS



okcthunder.com 81



TONY DRISCOLL VICE PRESIDENT, BUSINESS DEVELOPMENT

Tony Driscoll serves the Thunder organization as vice president of Business Development, having joined the team in 2012. He leads the organization's efforts to foster relationships with existing business partners and to expand sponsorship opportunities.

Driscoll previously worked as vice president of sales and business development for the National Hot Rod Association (NHRA), headquartering out of Charlotte for the California-based organization.

Prior to that, he worked in several roles with the International Speedway Corporation (ISC), which owns and/or operates 13 NASCAR racetracks around the country. Over the course of 10 years with ISC, Driscoll rose to the position of senior director of partnership and integrated media sales, where he successfully developed and executed an expansive strategy to cultivate new partners, renew existing sponsorships and integrate sales for numerous media outlets into the organization's corporate sales unit.

Driscoll is a graduate of Eastern Michigan University in Ypsilanti, Michigan.



SCOTT LOFT VICE PRESIDENT, TICKET SALES, RETENTION AND DATABASE OPERATIONS

Scott Loft is an industry veteran with more than 25 years of professional sports leadership experience in the National Football League, National Hockey League and National Basketball Association.

Loft joined the Thunder in 2010 after three seasons with the Miami Dolphins and is responsible for the Thunder's overall strategy and tactics for all ticket sales, retention and database operations including season ticket sales, group ticket sales, executive suites and Club Level memberships.

Loft's sports career started with the NBA's Philadelphia 76ers, where he spent nine seasons, culminating as the director of ticket sales. After his stint with the NBA, Loft became one of the first employees with the NHL's expansion Nashville Predators, where his ticket sales team became the first NHL or NBA franchise to qualify for expansion by selling more than 12,000 season tickets before the NHL franchise was awarded to the city of Nashville.

After five seasons in the NHL, Loft joined the NFL's Jacksonville Jaguars as executive director of ticket sales and marketing. Loft was chosen to be the Jaguars' sole attendee at the inaugural NFL Management Program at Stanford during the 2003 season, and his five years in Jacksonville were highlighted by the local oversight of the ticketing functions for Super Bowl XXXIX, which was played in Jacksonville in 2005. Loft then continued his NFL career with the Miami Dolphins, where he stayed until he joined the Thunder.

Prior to his career in sports, Loft received his undergraduate degree from Ball State University in Muncie, Indiana, and his master's degree from Temple University in Philadelphia. Loft currently lives in Edmond with his wife Cathy; their son, Josh, attends the University of Oklahoma.



DAN MAHONEY VICE PRESIDENT, BROADCASTING AND CORPORATE COMMUNICATIONS

Dan Mahoney joined the Oklahoma City Thunder in August 2008. In his role of vice president of Broadcasting and Corporate Communications, he oversees the Thunder business public relations efforts, website (okcthunder. com) and broadcasting operations.

Previously Mahoney served as a public relations consultant for the Professional Basketball Club, LLC and the New Orleans Hornets. From 1995-2003 he was director of communications for Oklahoma Governor Frank Keating. He later worked with Gov. Keating as senior vice president of communications and public affairs at the American Council of Life Insurers in Washington, D.C.

Consulting with Gooden Group of Edmond, Okla., Mahoney coordinated public relations efforts for the Skirvin Hilton Hotel, a historic Oklahoma City landmark which reopened in 2007 after being closed for 18 years. He also assisted the Hornets during their relocation and two-year stay in Oklahoma City from 2005-07.

As director of communications for Gov. Keating, Mahoney was responsible for public information coordination for the State of Oklahoma and the Governor's office. That included public information efforts during the 1995 bombing of the Murrah Federal Building in Oklahoma City. Following that tragedy, he consulted for businesses and other government agencies on crisis communications.

Mahoney spent 18 years in radio and television as a news director, news reporter and sportscaster in Richmond, Va.; Albuquerque, N.M.; and Oklahoma City. He is a native of Philadelphia and attended Virginia Commonwealth University and the University of New Mexico.

Mahoney served on the 20-year anniversary committee for the Oklahoma City National Memorial. He has two adult daughters who live in New York City.



KATY SEMTNER VICE PRESIDENT, HUMAN RESOURCES

Katy Semtner joined the Oklahoma City franchise in January 2003. She serves as the team's vice president of Human Resources. Semtner's responsibilities include oversight of payroll, benefits, employee relations, recruitment, selection, orientation, performance management, compensation, policy creation, employment-law compliance and employee development.

Prior to joining the franchise, Semtner worked in human resources in the hospitality and nonprofit industries. She is a certified Senior Professional in Human Resources.

Semtner is a member of the Society for Human Resources Management, the Oklahoma City Human Resources Society and EWF International. The Seattle native is a graduate of the University of California at San Diego and an alumna of Leadership Oklahoma City.

80



USINESS OPERATIONS

BUSINESS OPERATIONS



STACY BLOMSTROM CONTROLLER

Stacy Blomstrom began with the Thunder in 2009 as the organization's assistant controller, moving into her current position in 2012. Prior to working for the Thunder, Blomstrom was controller for a set of five LLCs at CNI (Chickasaw Nation Industries) in Norman.

Previously, she served as CFO for the Moore Medical Center and as the director of finance/operations at Eagle Ridge Institute, a nonprofit social-

service agency.

Blomstrom earned her Bachelor of Science degree in accounting from Regis University in Denver in 2001. A native of Colorado, she spent 14 years working with healthcare organizations in that state before moving to Oklahoma in 2003.



JIM BRYLEWSKI

DIRECTOR, DEVELOPMENT TEAM BUSINESS OPERATIONS

Jim Brylewski has served with the Thunder NBA D-League team since 2008 and currently leads business operations for the Oklahoma City Blue. Brylewski, a graduate of Michigan State University, previously worked with the Youngstown SteelHounds of the Central Hockey League as assistant general manager.

Previous to Youngstown, Brylewski worked with the San Jose Sharks organization, serving as vice president of marketing and sales for the Cleveland Barons AHL franchise and assisting the Sharks organization in the relocation of the Barons business operations to Worcester, Massachusetts.

Brylewski began his career in 1988 as an event promotions supervisor with the Detroit Tigers. From 1996-2000 he served as the advertising and promotions manager with the Baltimore Orioles, when the team set franchise records in attendance and corporate sales revenue. In his final season with the Orioles. Brylewski was also responsible for the day-to-day operations of the team's ballpark entertainment, most notably the planning and scripting of Cal Ripken's 3,000-hit ceremony.



JODY EAST DIRECTOR, CORPORATE HOSPITALITY

Jody East was born and raised in Miami, Oklahoma. She is a graduate of Oklahoma State University, where she earned her Bachelor of Human Environmental Sciences, a degree in hotel and restaurant administration. Jody began her career at the then-named Ford Center, where she managed executive suites for three years until being recruited by the New Orleans/ Oklahoma City Hornets. After a taste of the NBA. East was hooked and has been a proud member of the Oklahoma City Thunder organization since

2008.

In her current role, she is directly responsible for the department that manages all Thunder game-night hospitality areas, as well as providing additional services for staff and externalgroup events. East also oversees renovation enhancements to in-arena premium areas and owner relations.

East has lived in the Oklahoma City area since 2003 and currently resides in Edmond.



KARINA HENDERSON

DIRECTOR. CORPORATE COMMUNICATIONS

Karina Henderson joined the Thunder in 2011 and currently serves as Director, Corporate Communications, providing a consistent and creative voice across social media, email, media outreach and all other fan-engagement platforms.

Prior to joining the Thunder, Henderson worked for several years in Oklahoma state politics and government, including with the state House of Representatives and the Insurance Department.

A native of Wisconsin, Henderson attended the University of Pennsylvania, graduating with a political science degree. She moved to Oklahoma to marry her husband, Brady, a local attorney and native of Enid. The couple resides in Oklahoma City with their two children.



TRAVIS HERMAN

DIRECTOR, TICKET AND PREMIUM SALES

Travis Herman has been with the Oklahoma City franchise since 2001, taking on his current title as director of Ticket and Premium Sales in 2011. In this role, he is responsible for the development, implementation and execution of all sales strategies in order to maximize the generation of ticket and premium revenue for both the Oklahoma City Thunder and the Oklahoma City Blue

Originally from Hays, Kansas, Travis earned his degree in finance from Kansas State University in the fall of 2001.



KARLIS KEZBERS

DIRECTOR, BUSINESS INTELLIGENCE AND TICKET STRATEGY

Karlis Kezbers joined the Thunder in September 2008 and currently serves as the team's director of Business Intelligence and Ticket Strategy. The Bloomington, Minnesota, native grew up in Oklahoma City and graduated from the University of Oklahoma in 2004. Upon graduating, he joined the sales and retention team for the NBA's Phoenix Suns. After four seasons with the Suns.

Kezbers jumped at the opportunity to help build a franchise in his hometown.

In his time at the Thunder, Kezbers has overseen season ticket retention, premium service, ticket operations and the newly developed business analytics team. In his current role, Karlis takes the lead on the development and management of the team's CRM platform and database warehouse strategy. Kezbers, his wife Emily and their daughter Brynn reside in Edmond.



TYLER LANE

DIRECTOR, INFORMATION TECHNOLOGY

Tyler Lane joined the Thunder in 2009 as director of Information Technology. Lane began his career in the U.S. Navy as an aviation electronics technician, maintaining radar systems on F/A-18 Hornets and serving aboard the USS Nimitz. He later held several IT positions at the University of Oklahoma, including within the Athletics department and the College of Engineering.

Lane earned his bachelor's in aviation management from Southeastern Oklahoma State University, as well as an MBA from the University of Oklahoma.

He and his wife Alisa reside in Norman with their sons. Ben and Jack.



BUSINESS OPERATIONS





DIRECTOR, EVENTS AND ENTERTAINMENT

John Leach joined the franchise in 2007 as the director of Events and Entertainment. Leach began his career as an on-air personality in radio for eight years in both Houston and San Diego. He was hired full-time by the Houston Rockets in 2000 in their Game Operations department.

Prior to joining the Rockets full-time, Leach was responsible for game music in Houston during their championship seasons in 1994 and 1995, and actually has a ring to prove it. He helped move the Rockets into the new Toyota Center and played

an integral role in creating a new interactive NBA experience with a variety of performance teams including drummers, breakdancers and tumblers – that were all part of the Rockets' branded game-night entertainment.

Leach was recruited by the then Charlotte Bobcats to start the game presentation/entertainment department when Charlotte was awarded a franchise in 2004. Looking at his current position, Leach notes how exciting it is to produce an NBA experience for the enthusiastic Thunder fans.



RON MATTHEWS

DIRECTOR, INTERACTIVE MEDIA AND PUBLICATIONS

Ron Matthews joined the Oklahoma City franchise in 2006 as the director of Interactive Media and Publications. Matthews oversees the team website (okcthunder.com), mobile apps (Oklahoma City Thunder, Thunder Plus) and publications (Game Night program, Thunder Magazine and the annual Thunder Cares report). He is active in developing content across all platforms - online, print, video and photography.

Prior to joining the club, Matthews was sports editor at the Seattle Post-Intelligencer. He was named to that position in 2001, following five years as the assistant sports editor. He held similar positions at various newspapers in California, New York, Washington, Vermont and Utah. Matthews graduated from Oregon State University in 1985 with a degree in journalism.



ABBY MORGAN

DIRECTOR, PARTNERSHIP ACTIVATION

Abby Morgan began with the Thunder in 2008 as a senior account services manager, taking on her current role as director of Partnership Activation in 2010. In her current role, she is responsible for the management of corporate partnership fulfillment and its activation staff.

Before her move to the Thunder, Morgan was the corporate promotions and events manager for the Dallas Mavericks. From 2005 to 2007, she served as corporate partnerships marketing manager for the New Orleans/Oklahoma City

Hornets. Prior to beginning her NBA career, Morgan was a special assistant to the Oklahoma State men's basketball coaching staff.

Born in Stillwater, Morgan graduated from Oklahoma State University with a bachelor's and an MBA.



reside with their three children in Edmond.

CHRIS SORRELS

DIRECTOR, SEASON TICKET RETENTION AND PREMIUM SERVICES

Chris Sorrels serves the Thunder organization as Director, Season Ticket Retention and Premium Account Services, having joined the team in 2009. He leads the organization's efforts to build and foster relationships with existing Season Ticket Members and to deliver an unparalleled professional sports experience through proactive, customized service.

Sorrels had previously worked as the inside sales manager and customer account manager for the Frisco Roughriders, AA baseball team for the Texas Rangers.

Prior to that, he worked for the Coppell Copperheads of the Texas Collegiate League where he

directed the day-to-day operations of the ball club as the team's general manager. Prior to his career in sports, Sorrels received his undergraduate degree from Oklahoma State University and his master's degree from the University of North Texas. Sorrels and his wife, Jennifer,

BUSINESS OPERATIONS



DAWN TUNER

DIRECTOR, MARKETING AND BRAND MANAGEMENT

Dawn Turner joined the Thunder in 2014 as director of Marketing and Brand Management, leading the team that is responsible for all of the graphic design. advertising, brand promotions, segment marketing and merchandising for the

Prior to joining the Thunder, Turner spent seven years in entertainment and sports marketing for American Airlines. Her primary duties involved overseeing all

entertainment properties, including American Airlines Center in Dallas, American Airlines Arena in Miami, major-league sports teams and product integration for TV and motion pictures.

Turner previously served as director of Corporate Communications and Community Relations for the Dallas Mavericks. She began her career as media director with the Professional Bowlers Association (PBA Tour).

Born and raised in Cuyahoga Falls, Ohio, Turner holds a bachelor's degree in sports medicine from the University of Akron and a master's in sport administration from Kent State University. She currently resides in Edmond with her husband. Kevin, and their children, Siri and Finn.



MATTHEW WELLS

DIRECTOR, BROADCAST PRODUCTION

Matthew Wells joined the Thunder during the team's first season in Oklahoma City, being named director of Broadcast Production in 2013. When he joined the team, Wells brought with him a decade of experience in TV journalism. He previously worked in local news at OETA and KWTV-News 9 in Oklahoma City, after starting his career as a sports anchor/reporter with KXII in Sherman Texas

Wells has earned wide recognition for his work as a storyteller, photographer and editor, including being a-part of a four-time Emmy award winning team for his contributions in Live Sports Broadcasting.

A Texas native, Wells graduated in Journalism/Communications from Stephen F. Austin State University in Nacogdoches, Texas, where he also played as a walk-on for the Lumberjack football team. He now calls Oklahoma his home, along with his wife, Kelly, and three children, Spencer, Maggie and Evan.



KATRINA WILEY

DIRECTOR. HUMAN RESOURCES

Katrina Wiley joined the franchise in 2006 and has been a proud member of the Thunder organization since the team's first season. A native of the Northwest. Wiley came to the team with over 10 years of experience in human resources and payroll, including seven years with a Seattle-based property management company.

In her current role, Wiley directs HR and payroll for the Oklahoma City Thunder and the Oklahoma City Blue, the team's NBA Development League franchise. Her primary areas of focus include employee onboarding and orientation programs, the Thunder internship program, employee events and recognition, recruiting and employee relations.

Wiley is a graduate of UCO with a major in Human Resource Management. She currently serves as a mentor in UCO's 2BLeaders program. She and her husband, David, reside in Edmond.



2016-17 THUNDER DIRECTORY



Ade Amuda



Sarah Amvx



Brandon Ankney



Chris Battle



Becky Bauman



Marla Hibdon



Matt Hinderman



2016-17 THUNDER DIRECTORY



Sean Heusel Sr. Account Exec, Bus. Develop



Kim Heussner



Jay Beauchamp





Account Executive, Development Team Sales



Jason Bilger



Matt Bishop



Manager, Broadcast & Technical



Justin Jordan



Ryan Hock

Josh Karnett Account Executive, Development



Bill Hooker



Krystal Jones

Matt Keller Manager, IT Operations



Season Ticket Account Manage



Dana Bressler Manager, Premium Ticket Operations





Blake Broaddus

Thunder Mobile Experience

Coordinator

Janaki Cash Account Executive, Season Ticket Sales



Danielle Brown

Kyle Cofer Manager, Premium Sales



Account Executive, Business



Todd Lawson



Katherine Logan



Kaylee Lonsinger





Heather Brown

Clinton Corley Video Photographer / Editor



Joseph Crall Front-End Developer & Manager of Digital Prod



Eric Date Executive Producer & Director, TV



Morgan Dickenson Game Presentation & Entertainment



Website & Publications Coordinator



Mac Maddox

Manager, Group & Season Ticket Sales

Branden Morrow



Kyle Murphy Inside Sales Representative



Haley McCaleb



Broadcast Producer



Cole Douglas Account Executive, Season Ticket Sales











Kaitlyn Motycka Marketing Programs & Promotions Coordinator



Amy Neff





2016-17 THUNDER DIRECTORY



Ryan O'Toole Account Executive, Business Development



Jennifer Pearson



Tim Pederson Account Executive, Business Development



Alana Peery Partnership Activation Account Manager



Jason Quintero Sr Manager, Game Presentation



Carla Root Payroll Specialist Austin Ryan Inside Sales Representative



Kelsey Schaefer Partnership Activation Account Manager



Elizabeth Sellers



Clay Shewey Account Executive, Development Team Sales



David Simmons



Jennifer Sorrels Office Manager & Executive Assistant



Rayna Stewart



Lindsay Stockton Group Events & Ticket Sales Co



Tyrus Taylor Manager, Digital Media Production



Coby Van Loan Season Ticket Account Manager



Lisa Waite Creative Services Director



Jennifer Watson Community Relations Events Manager



Brittany Weaver Guest Relations Assistant



Keli White Guest Experience Coordinator




Debbie Williams Community Relations Programs Manager



Jennifer Young Group Events & Ticket Sales Coordinator



Tanna Zach Manager, Marketing Outreach





2016-17 OKLAHOMA CITY THUNDER FRONT OFFICE STAFF

Executive Vice President & General Manager	Sam Presti
Vice President / Assistant General Manager	. Troy Weaver
Assistant General Manager & Team Counsel	Michael Winger

COACHES

Head Coach	Billy Donovan
Assistant Coach	Adrian Griffin
Assistant Coach	Maurice Cheeks
Assistant Coach	Anthony Grant
Assistant Coach	Mark Bryant
Assistant Coach	Darko Rajakovic
Assistant Coach	Vin Bhavnani
Assistant Coach	Royal Ivey
Quality Control Coach	Billy Śchmidt

MEDICAL AND PERFORMANCE

Director of Medical Services	Donald Strack, DPT, ATC
Head Athletic Trainer	
Athletic Performance Coordinator	David Howarth
Athletic Performance Specialist	Andrew Paul
Performance Scientist	Blake McLean
Physical Therapist / Performance Specialist	Mike Davis, DPT
Assistant Athletic Trainer	Tony Katzenmeier
Head Team Primary Care Physician	Daniel Clinkenbeard
Head Team Orthopedic Physician	

SCOUTING

Director of College Player Personnel	
Opposition Scout	
Coordinator of International Scouting / Amateur	
Pro Scout.	
College Scout	Ryan Lambert, Brandon Miller
Amateur Scout	
Special Assignment Scout	
Scouting Assistant	

BASKETBALL OPERATIONS AND TECHNOLOGY

Director of Basketball Operations	Paul Rivers
Director of Basketball Research & Analytics	Jesse Gould
Director of Team Research & Development	
Basketball Operations Coordinator / Legal & Administration	Amanda Green
Basketball Data Analyst	Ryan Shea, Wynn Sullivan
Basketball Operations Coordinator	OJ Avworo

DATA SCIENCE

Data Scientist – Analytics Information Systems To	om Perry
---	----------

VIDEO COACHING

Video Analyst / Player Development	Drew Jones
Video Analyst / Personnel	Sebastian Pruit
Video Analyst	

TEAM OPERATIONS

Director of Team Operations	
Manager of Team Operations.	Wilson Taylor
Director of Team Security	Michael Chatman
Director of Player Appearances and Services	Ayana Lawson
Director of Team Wellness	Angela Charlton, Ph. D.

BASKETBALL COMMUNICATIONS

Director of Basketball Communications	Matt Tumbleson
Manager of Basketball CommunicationsMichael	Ravina, John Read

ADMINISTRATION

Team Travel Coordinator	Judy	Riddle
	· ouuj	
Assistant to the Executive Vice President and General Manager	Glenn	1 Wond

FACILITIES

I ACILITIES	
Facility Operations Manager	 y Shults

2016-17 OKLAHOMA CITY THUNDER FRONT OFFICE STAFF



DEVELOPMENT TEAM OPERATIONS

Director of Development Team Operations/Pro Scout	Brandon Barneti
Head Coach	Mark Daigneault
Assistant Coach	David Akinyooye, Travon Bryant, Jarell Christian
Physical Therapist / Athletic Trainer	
Manager of Team Operations	

EXECUTIVE TEAM

Barth
rnes
niller
rney
scoll
Loft
oney
ntner
1

ADMINISTRATION

Office Manager & Executive Assistant	Jennifer Sorrels	s
Executive Assistant to the Chairman	Marla Hibdor	n
Facilities Coordinator	David Simmons	s

BROADCASTING

Play-by-Play Announcer	Brian Davis
Broadcast Analyst	Michael Cage
Sideline and Broadcast Host	Lesley McCaslin
Radio Play-by-Play Announcer	Matt Pinto
Executive Producer and Director, Television Game Broadcasts	Eric Date
Broadcast Producer	
Director, Broadcast Production	Matthew Wells
Manager, Broadcast & Technical Operations	
Broadcast Production Manager	Matt Hinderman
Senior Photojournalist/Video Editor	Jay Beauchamp
Video Photographer / Editor	Ćlinton Corley

BUSINESS DEVELOPMENT

Senior Account Executive, Business Development	Sean Heusel
Business Development Account Executive	Whitney Emde, Samantha Krafft, Ryan O'Toole, Tim Pederson
Director, Partnership Activation	Abby Morgan
Senior Partnership Activation Account Manager	Ashley McClain, Megan Salomone
Partnership Activation Account Manager	Alana Peery, Kelsey Schaefer
Business Development Coordinator	Lauren Doggett

COMMUNICATIONS

Director, Corporate Communications	Karina Henderson
Corporate Communications Coordinator	Erica George

COMMUNITY RELATIONS

Community Relations Events Manager	Jennifer Watso
Communitý Relations Programs Manager	Debbie William
Community Relations Coordinator	Elizabeth Seller

CORPORATE HOSPITALITY

Director, Corporate Hospitality	Jody East
Coordinator, Corporate Hospitality and Services	Aimee Canavan

DEVELOPMENT TEAM

Director, Development Team Business Operations	Jim Brylewski
Manager, Development Team Sales & Retention	Michelle Matthews
Account Executive, Development Team Sales	Terah Bernardi, Taylor Mask, Clay Shewey
Marketing & Events Coordinator, Development Team	
Business Operations Coordinator, Development Team	Kaylan Lowrie

EVENTS & ENTERTAINMENT

Director, Events & Entertainment	John Leach
Senior Manager, Game Presentation & Entertainment	Jason Quintero
Fan Interaction Specialist	Kerry Adderly
Mascot Coordinator	
Manager, Live Event Presentation	Tyler Cofer
Game Presentation & Entertainment Coordinator	Morgan Dickenson
Event Presentation Coordinator	Heather Brown
Thunder Mobile Experience Coordinator	Blake Broaddus
Dance Team Manager	Paige Carter



2016-17 OKLAHOMA CITY THUNDER FRONT OFFICE STAFF

Producer, Media Production. Manager, Digital Media Production. .. Tyrus Taylor Digital Media Production Coordinator Benjamin Sledge Video Production Coordinator. Juan Fonseca

FINANCE

Controller. Stacy Blomstrom Assistant Controller . Sarah Amyx Revenue Accountant . Ashley Karther Accounts Payable Specialist Katherine Logan Staff Accountant.

GUEST RELATIONS

Guest Experience Coordinator... . Keli White Guest Communication Coordinator. . Kaylee Lonsinger Guest Relations Training Coordinator Joy Dyer Haley Burr, Brittany Weaver Guest Relations Assistant

HUMAN RESOURCES

Director, Human Resources. Payroll Specialist. .Carla Root HR & Payroll Coordinator Amy Neff

INFORMATION TECHNOLOGY

Director, Information TechnologyTyler Lane .Matt Keller IT Operations Manager... IT Applications Coordinator. Todd Lawson IT Support Coordinator . Phillip Riggs

MARKETING

Director, Marketing & Brand Management ... Dawn Turner Manager, Brand Marketing..... . Erin Lewis Manager, Marketing Outreach..... ...Tanna Zach Marketing Programs & Promotions Coordinator..... .Kaitlyn Motycka Branden Morrow Marketing Services Coordinator Creative Services Director..... . Lisa Waite Senior Graphic Designer.. Brandon Ankney Graphic Designer... Krystal Jones, Adrienne Samuel Zachary Beeker Staff Photographer & Archivist ..

PREMIUM SALES

Manager, Premium Sales. . Kyle Cofer Account Executive, Premium Sales... Lonnie Nichols

SEASON TICKET MEMBER RETENTION

Director, Season Ticket Retention & Premium Account Services Chris Sorrels Manager, Season Ticket Retention..... ..Brent Coffman Manager, Courtside Services Jessica Summers Manager, Suite Services. Rayna Stewart Senior Account Manager. Chris Battle .. Rachel Bradley, Scott Brinson, Nicole Doyle, Robyn Dumas, Laura Flinton, Season Ticket Account Manager..... Anna Mariutto, Derek Murray, Chris O'Shea, Coby Van Loan

TICKET OPERATIONS & BUSINESS INTELLIGENCE

Director, Business Intelligence and Ticket Strategy Karlis Kezbers Manager, Ticket Operations ... Becky Bauman Manager, Premium Ticket Operations.. Dana Bressler Ticket Operations Coordinator..... ...Joe Denny Business Intelligence Analyst... Alex Beene. Danielle Brown

TICKET SALES

Director, Ticket and Premium Sales Travis Herman Manager, Group & Season Ticket Sales Mac Maddox Account Executive, Season Ticket Sales Janaki Cash, Cole Douglas, Jennifer Hromek Account Executive, Group SalesKim Heussner, Ryan Hock Group Events & Ticket Sales Coordinator..... . Lindsay Stockton Manager, Inside Sales... ... Justin Jordan Jason Bilger, Josh Karnett, Kyle Murphy, Jennifer Pearson, Austin Ryan Inside Sales Representative......

WEBSITE

Director, Interactive Media & Publications... Front-End Developer & Manager of Digital ProductsJoseph Crall Digital Content Reporter... .. Nick Gallo .Matt Bishop, Jimmy Do Websites & Publications Coordinator

2015-16 REGULAR SEASON REVIEW



2015-16 REGULAR SEASON STATISTICS

2015-16 FINAL STATISTICS (55-27)

				-FIE	LD GO	ALS-	-3-1	POINT	FG	-FRE	E THR	ows-	RE	BOUN	DS								
PLAYER	G	GS	MIN	FG	FGA	PCT	FG	FGA	PCT	FT	FTA	PCT	OFF	DEF	TOT	AST	PF	DQ	STL	TO	BLK	PTS	AVG
Durant	72	72	2578	698	1381	.505	186	482	.386	447	498	.898	45	544	589	361	137	1	69	250	85	2029	28.2
Westbrook	80	80	2750	656	1444	.454	101	341	.296	465	573	.812	145	481	626	834	200	2	163	342	20	1878	23.5
Kanter	82	1	1721	414	719	.576	10	21	.476	200	251	.797	249	415	664	33	166	1	26	115	33	1038	12.7
Ibaka	78	78	2500	416	869	.479	60	184	.326	91	121	.752	141	392	533	66	211	1	38	108	148	983	12.6
Waiters	78	15	2152	282	706	.399	86	240	.358	112	157	.713	36	166	202	154	143	0	81	120	15	762	9.8
Adams	80	80	2014	261	426	.613	0	0		114	196	.582	219	314	533	62	223	2	42	84	89	636	8.0
Foye (TOT)	81	8	1642	169	482	.351	75	250	.300	61	74	.824	24	132	156	161	131	0	39	86	29	474	5.9
Foye (OKC)	27	1	572	52	149	.349	25	81	.309	22	27	.815	8	43	51	49	48	0	13	28	13	151	5.6
Morrow	68	6	926	136	333	.408	79	204	.387	29	39	.744	10	52	62	24	64	0	22	17	5	380	5.6
Payne	57	1	698	114	278	.410	36	111	.324	19	24	.792	9	76	85	108	80	0	36	44	6	283	5.0
Roberson	70	70	1553	136	274	.496	32	103	.311	33	54	.611	79	172	251	47	133	0	53	35	42	337	4.8
Augustin	34	0	519	46	121	.380	24	61	.393	26	34	.765	5	38	43	66	41	0	13	30	2	142	4.2
Singler	68	2	977	86	221	.389	30	97	.309	29	44	.659	50	91	141	24	120	0	30	32	9	231	3.4
Huestis	5	0	55	5	12	.417	4	6	.667	0	4	.000	2	8	10	0	3	0	1	3	2	14	2.8
Novak	7	0	24	6	12	.500	5	9	.556	0	0		0	4	4	0	1	0	0	1	0	17	2.4
Collison	59	4	699	50	109	.459	0	2	.000	23	33	.697	68	103	171	52	107	0	15	50	16	123	2.1
Mohammed	5	0	19	3	5	.600	0	0		2	2	1.000	1	3	4	0	4	0	0	3	0	8	1.6
McGary	20	0	72	11	23	.478	0	4	.000	4	10	.400	4	14	18	3	10	0	1	7	2	26	1.3
THUNDER	82		19830	3372	7082	.476	678	1946	.348	1616	2067	.782	1071	2916	3987	1883	1691	7	603	1305	487	9038	110.2
OPPONENTS	82	_	10830	3150	7102	438	667	10/10	342	1474	1950	756	923	2373	3206	1767	1653	12	710	1068	373	8441	102 0

2015-16 FINAL HOME GAME STATISTICS (32-9)

				-FIE	LD GO	ALS-	-3-1	POINT	FG	-FRE	E THR	ows-	RE	BOUN	DS								
PLAYER	G	GS	MIN	FG	FGA	PCT	FG	FGA	PCT	FT	FTA	PCT	OFF	DEF	TOT	AST	PF	DQ	STL	TO	BLK	PTS	AVG
Durant	35	35	1221	331	641	.516	94	229	.410	198	224	.884	23	247	270	166	62	1	27	127	31	954	27.3
Westbrook	41	41	1382	328	725	.452	39	167	.234	214	266	.805	67	252	319	447	88	1	98	161	14	909	22.2
Kanter	41	0	837	199	349	.570	4	6	.667	118	151	.781	124	200	324	17	70	0	16	57	15	520	12.7
Ibaka	41	41	1290	222	457	.486	27	93	.290	42	58	.724	77	201	278	43	109	1	20	58	98	513	12.5
Waiters	38	8	1012	141	359	.393	36	115	.313	60	77	.779	22	77	99	69	65	0	38	54	6	378	9.9
Adams	41	41	1038	130	212	.613	0	0		62	103	.602	109	174	283	28	109	0	22	48	53	322	7.9
Morrow	36	4	523	84	204	.412	48	127	.378	18	24	.750	5	27	32	13	28	0	12	7	5	234	6.5
Foye (TOT)	36	1	641	71	185	.384	32	94	.340	20	29	.690	10	51	61	67	60	0	18	32	13	194	5.4
Foye (OKC)	10	0	202	16	50	.320	7	26	.269	2	4	.500	1	10	11	15	17	0	6	9	4	41	4.1
Roberson	35	35	819	74	152	.487	18	58	.310	17	30	.567	40	77	117	29	62	0	31	20	16	183	5.2
Payne	29	0	347	60	132	.455	16	48	.333	12	14	.857	4	44	48	56	43	0	21	21	3	148	5.1
Augustin	20	0	292	23	62	.371	13	33	.394	14	19	.737	2	19	21	39	21	0	10	20	0	73	3.7
Singler	32	0	472	45	112	.402	16	48	.333	8	18	.444	20	52	72	13	56	0	17	15	5	114	3.6
Novak	4	0	12	4	7	.571	4	7	.571	0	0		0	3	3	0	0	0	0	1	0	12	3.0
Collison	29	0	375	27	61	.443	0	1	.000	14	17	.824	35	57	92	28	57	0	12	28	7	68	2.3
Huestis	2	0	13	1	4	.250	1	2	.500	0	2	.000	1	1	2	0	2	0	0	1	0	3	1.5
Mohammed	3	0	12	1	2	.500	0	0		2	2	1.000	0	1	1	0	3	0	0	2	0	4	1.3
McGary	14	0	45	6	14	.429	0	4	.000	3	8	.375	2	7	9	2	7	0	1	6	1	15	1.1
TEAM	41		9890	1692	3543	.478	323	964	.335	784	1017	.771	532	1449	1981	965	799	3	331	647	258	4491	109.5
OPPONENTS	41	-	9890	1540	3548	.434	331	950	.348	676	906	.746	424	1184	1608	831	822	5	354	579	175	4087	99.7

2015-16 FINAL ROAD GAME STATISTICS (23-18)

				-FIE	LD GO	ALS-	-3-F	POINT	FG	-FRE	E THR	OWS-	RE	BOUN	DS								
PLAYER	G	GS	MIN	FG	FGA	PCT	FG	FGA	PCT	FT	FTA	PCT	OFF	DEF	TOT	AST	PF	DQ	STL	TO	BLK	PTS	AVG
Durant	37	37	1357	367	740	.496	92	253	.364	249	274	.909	22	297	319	195	75	0	42	123	54	1075	29.1
Westbrook	39	39	1367	328	719	.456	62	174	.356	251	307	.818	78	229	307	387	112	1	65	181	6	969	24.8
Ibaka	37	37	1211	194	412	.471	33	91	.363	49	63	.778	64	191	255	23	102	0	18	50	50	470	12.7
Kanter	41	1	884	215	370	.581	6	15	.400	82	100	.820	125	215	340	16	96	1	10	58	18	518	12.6
Waiters	40	7	1140	141	347	.406	50	125	.400	52	80	.650	14	89	103	85	78	0	43	66	9	384	9.6
Adams	39	39	976	131	214	.612	0	0		52	93	.559	110	140	250	34	114	2	20	36	36	314	8.1
Foye (TOT)	45	7	1000	98	297	.330	43	156	.276	41	45	.911	14	81	95	94	71	0	21	54	16	280	6.2
Foye (OKC)	17	1	370	36	99	.364	18	55	.327	20	23	.870	7	33	40	34	31	0	7	19	9	110	6.5
Augustin	14	0	227	23	59	.390	11	28	.393	12	15	.800	3	19	22	27	20	0	3	10	2	69	4.9
Payne	28	1	351	54	146	.370	20	63	.317	7	10	.700	5	32	37	52	37	0	15	23	3	135	4.8
Morrow	32	2	404	52	129	.403	31	77	.403	11	15	.733	5	25	30	11	36	0	10	10	0	146	4.6
Roberson	35	35	735	62	122	.508	14	45	.311	16	24	.667	39	95	134	18	71	0	22	15	26	154	4.4
Huestis	3	0	42	4	8	.500	3	4	.750	0	2	.000	1	7	8	0	1	0	1	2	2	11	3.7
Singler	36	2	505	41	109	.376	14	49	.286	21	26	.808	30	39	69	- 11	64	0	13	17	4	117	3.3
Mohammed	2	0	8	2	3	.667	0	0		0	0		1	2	3	0	1	0	0	1	0	4	2.0
Collison	30	4	325	23	48	.479	0	- 1	.000	9	16	.563	33	46	79	24	50	0	3	22	9	55	1.8
McGary	6	0	27	5	9	.556	0	0		- 1	2	.500	2	7	9	1	3	0	0	1	1	11	1.8
Novak	3	0	12	2	5	.400	1	2	.500	0	0		0	1	1	0	1	0	0	0	0	5	1.7
TEAM	41	-	9940	1680	3539	.475	355	982	.362		1050	.792	539	1467	2006	918	892	4	272	658	229		110.9
OPPONENTS	41		9940	1610	3644	442	336	aga	336	708	1044	764	400	1180	1688	936	831	7	365	480	108	4354	106 2

2015-16 MISCELLANEOUS STATISTICS



THUNDER VS. THE	NBA IN 2015-16			
	RECORD	HOME	ROAD	OT
OVERALL	55-27	32-9	23-18	3-2
Atlantic	6- 4	2-3	4- 1	1-0
Central	4- 6	2-3	2-3	
Southeast	8- 2	5- 0	3-2	1-0
EASTERN	18-12	9- 6	9- 6	2- 0
Southwest	12- 6	9-0	3-6	0- 1
Northwest	13- 3	7- 1	6-2	1-0
Pacific	12- 6	7-2	5- 4	0- 1
WESTERN	37-15	23- 3	14-12	1-2

Head Coach: Billy Donovan Overall: 1 Year, 55 Won, 27 Lost .671 Pct. W/Club: 1 Year, 55 Won, 27 Lost .671 Pct.

TEAM WINNING AND LOSING STREAKS

OVERALL	HOME	ROAD
Loss-1	Win-6	Loss-3
Long:Win-8	Win-9	Win -4
Loss-3	Loss-3	Loss- 3

	WON	LOST	OFFENSE	VsOPP	HOME ATTENDANCE
Oct.	2	0			
Nov.	9	7	100+ 52-14	If Opp W/L to date:	41 Games
Dec.	12	3	100<	3-13	.500+ 25-18 746,323 Total
Jan.	13	3	Defense	.500- 29- 9	18,203 Average
Feb.	6	5	100+ 26-22	18,203	High
Mar.	11	5	100< 29- 5	41 Sellouts	
Apr	2	4			

Bottom Chart: THUNDER MARGINS OF VICTORY/DEFEAT

MARGINS	1	2	3	4	5	6	7	8	9	10	11	12	13	14	15	16	17	18	19	20	21	22	23
Won By:	1	1	6	5	1	4	1	3	1	1	1	2	2	1	4	1	1	4	1	2	3		
Lost By:	2	4	3	5	3	4	1	1	1	2	1												
Won By:	24	25	26	27	28	29	30	31	32	33	34	35	36	37	38	39	40	41	42	43	44	45	46+
Lost By:	2	1	1	1	1	1	1	1															

At Start Of:	OVERALL	HOME	ROAD	FG%	OVERALL	HOME	ROAD	
2nd- Ahead:	40-12	22-4	18-8	-44%	8-14	5- 7	3-7	
-Behind:	12-13	8-3	4-10	45-49%	21-11	11-2	10-9	
- Tied:	3- 2	2-2	1-0	50-54%	22-2	14- 0	8-2	
3rd- Ahead:	42-13	25-4	17-9	55-59%	4-0	2-0	2-0	
-Behind:	12-14	7- 5	5-9	+60%	0-0	0-0	0-0	
- Tied:	1- 0	0-0	1-0					
4th- Ahead:	48-14	29-5	19-9					
-Behind:	7-13	3-4	4-9					
- Tied:	0-0	0-0	0-0					



2015-16 GAME-BY-GAME RESULTS

Date	Opponent	Team/Opp	Home		Total	High Scoring	High Rebounds	High Assists	Opponent Scoring	Atten.
Oct 28	SAN ANTONIO	W112-106	1-0	0-0	1-0	Westbrook-33	Kanter-16	Westbrook-10	Leonard-32	18,203
Oct 30	@Orlando	W139-136(2OT)	1-0	1-0	2-0	Westbrook-48	Ibaka-12/Durant-12	Westbrook-8	Harris-30	18,846
Nov 1	DENVER	W117- 93	2-0	1-0	3-0	Durant-25	Kanter-10	Westbrook-8	Gallinari-15/ Barton-15	18,203
No 2	@Houston	L105-110	2-0	1-1	3-1	Durant-29	Ibaka-14	Westbrook-11	Harden-37	17,224
Nov 4	TORONTO	L 98-103	2-1	1-1	3-2	Durant-27	Adams-7/Durant-7	Westbrook-16	DeRozan-28	18,203
Nov 5	@Chicago	L 98-104	2-1	1-2	3-3	Durant-33	Kanter/Westbrook-8	Westbrook-10	Rose-29	21,861
Nov 8	PHOENIX	W124-103	3-1	1-2	4-3	Durant-32	Durant-11	Westbrook-13	Bledsoe-28	18,203
Nov 10	@Washington	W125-101	3-1	2-2	5-3	Waiters-25	Westbrook-11	Westbrook-11	Sessions/Gortat-15	20,356
Nov 13	PHILADELPHIA	W102- 85	4-1	2-2	6-3	Westbrook-21	Westbrook-17	Westbrook-11	Wood-15	18,203
Nov 15	BOSTON	L 85-100	4-2	2-2	6-4	Westbrook-27	Ibaka-10	Westbrook-5	Smart-26	18,203
Nov 16	@Memphis	L114-122	4-2	2-3	6-5	Westbrook-40	Ibaka-9	Westbrook-14	Chalmers-29	17,270
Nov 18	NEW ORLEANS	W110-103	5-2	2-3	7-5	Westbrook-43	Kanter-14	Westbrook-8	Anderson-30	18,203
Nov 20	NEW YORK	L 90- 93	5-3	2-3	7-6	Westbrook-34	Kanter-13	Westbrook-7	Anthony-25	18,203
Nov 22	DALLAS	W117-114	6-3	2-3	8-6	Westbrook-31	Ibaka-9	Westbrook-11	Williams-20	18,203
Nov 23	@Utah	W111-89	6-3	3-3	9-6	Durant-27	Westbrook-7	Westbrook-9	Hayward-19	19,911
Nov 25	BROOKLYN	W110- 99	7-3	3-3	10-6	Durant-30	Kanter-9	Westbrook-13	Lopez-26	18,203
Nov 27	DETROIT	W103-87	8-3	3-3	11-6	Durant-34	Adams-13/Durant-13	Durant-5	Morris-17	18,203
Nov 30	@Atlanta	L100-106	8-3	3-4	11-7	Westbrook-34	Westbrook-11	Westbrook-7	Millsap-26	17,768
Dec 3	@Miami	L 95- 97	8-3	3-5	11-8	Durant/Westbrook-25	Durant/Roberson-9	Durant/Westbrook-6	Wade-28	19,600
Dec 6	•	W 98- 95	9-3	3-5	12-8	Durant-20	Adams-12	Westbrook-10		18,203
		W125-88	9-3	4-5					Gay-20	
Dec 8	@Memphis				13-8	Durant-32	Durant-10	Westbrook-16	Chalmers-19	16,415
	ATLANTA	W107- 94	10-3	4-5	14-8	Durant-25	Durant-12	Westbrook/Durant-10	Bazemore-22	18,203
Dec 11	@Utah	W 94- 90	10-3	5-5	15-8	Westbrook-24	Ibaka/Durant-8	Westbrook-7	Hayward-19	19,911
Dec 13	UTAH	W104- 98(OT) 11		5-5	16-8	Durant-31	Westbrook-11	Durant-6	Hood-23	18,203
Dec 16	PORTLAND	W106- 90	12-3	5-5	17-8	Durant-24	Kanter-13	Westbrook-5	McCollum-24	18,203
Dec 17	@Cleveland	L100-104		5-6	17-9	Westbrook-27	lbaka-9	Westbrook-10	James-33	20,562
Dec 19	L.A. LAKERS	W118- 78	13-3	5-6	18-9	Durant-22	Kanter-14	Westbrook-11	Williams-20	18,203
Dec 21	@L.A. Clipper	W100- 99	13-3	6-6	19-9	Westbrook-33	Adams-11	Westbrook/Durant-7	Paul-32	19,415
Dec 23	@L.A. Lakers	W120- 85	13-3	7-6	20-9	Westbrook-23	Kanter-11	Westbrook-8	Bryant-19	18,997
Dec 25	CHICAGO	L 96-105	13-4	7-6	20-10	Durant-29	Kanter-13	Westbrook-8	Butler-23	18,203
Dec 27	DENVER	W122-112	14-4	7-6	21-10 V	Vestbrook-30	Westbrook-9	Westbrook-12	Faried-25	18,203
Dec 29	MILWAUKEE	W131-123	15-4	7-6	22-10 V	Vestbrook-27	Kanter-8	Durant-8	Middleton-36	18,203
Dec 31	PHOENIX	W110-106	16-4	7-6	23-10 V	Vestbrook-36	Adams-8	Westbrook-12	Warren-29	18,203
Jan 2	@Charlotte	W109- 90	16-4	8-6	24-10	Durant-29	Durant-11	Westbrook-7	Walker-32	19,387
Jan 4	SACRAMENTO	L104-116	16-5	8-6	24-11 lb	paka-25	Adams-10	Westbrook-15	Cousins-33	18,203
Jan 6	MEMPHIS	W112-94	17-5	8-6	25-11	Durant-26	Durant-17	Westbrook-7	Chalmers-23	18,203
Jan 8	@L.A. Lakers	W117-113	17-5	9-6	26-11 V	Vestbrook-36	Westbrook-12	Westbrook-7	Williams-44	18,997
Jan 10	@Portland	L110-115	17-5	9-7	26-12	Durant-28	Adams-10	Westbrook-15	Lillard-31	19,393
Jan 12	@Minnesota	W101-96	17-5	10-7	27-12	Durant-30	Ibaka-8	Westbrook-11	Wiggins-22	14,791
Jan 13	DALLAS	W108-89	18-5	10-7	28-12	Durant-29	Ibaka-11	Westbrook-8	Barea-18	18,203
Jan 15	MINNESOTA	W113- 93	19-5	10-7	29-12	Durant-21	Westbrook-11	Westbrook-10	Wiggins-25	18,203

2015-16 GAME-BY-GAME RESULTS



	Date	Opponent	Team/Opp	Home	Road Total	High Scoring	High Rebounds	High Assists	Opponent Scoring	Atten.
	Jan 17	MIAMI	W 99- 74	20-5	10-7 30-12	Durant-24	Westbrook/Durant-10	Westbrook-15	Wade-22	18,203
	Jan 19	@Denver	W110-104	20-5	11-7 31-12	Durant-30	Durant-12	Westbrook-12	Gallinari-27	12,844
	Jan 20	CHARLOTTE	W109- 95	21-5	11-7 32-12	Durant-26	Adams-10	Westbrook-15	Walker-21	18,203
	Jan 22	@Dallas	W109-106	21-5	12-7 33-12	Durant-24	Collison-11	Durant/Westbrook-7	Parsons-26	20,284
	Jan 24	@Brooklyn	L106-116	21-5	12-8 33-13	Durant-32	Westbrook-11	Westbrook/Durant-7	Lopez-31	16,019
	Jan 26	@New York	W128-122(OT) 2	1-5	13-8 34-13	Durant-44	Ibaka-17	Westbrook-10	Galloway-21	19,812
	Jan 27	@Minnesota	W126-123	21-5	14-8 35-13	Durant-27	Kanter-10	Westbrook-15	LaVine-35	13,337
	Jan 29	HOUSTON	W116-108	22-5	14-8 36-13	Durant-33	Durant-12	Westbrook-14	Harden-33	18,203
	Feb 1	WASHINGTON	W114- 98	23-5	14-8 37-13	Durant-28	Westbrook-13	Westbrook-11	Beal-18	18,203
	Feb 3	ORLANDO	W117-114	24-5	14-8 38-13	Durant-37	Westbrook-19	Westbrook-14	Oladipo-37	18,203
	Feb 6	@Golden State	L108-116	24-5	14-9 38-14	Durant-40	Kanter-15	Westbrook-12	Curry-26	19,596
	Feb 8	@Phoenix	W122-106	24-5	15-9 39-14	Durant-32	Westbrook-8	Westbrook-8	Morris-23	16,316
٦	Feb 11	NEW ORLEANS	W121-95	25-5	15-9 40-14 W	/estbrook-23	Kanter-12	Westbrook-10	Holiday/Durant-23/Davis-23	18,203
	Feb 19	INDIANA	L 98-101	25-6	15-9 40-15	Durant-31	Ibaka-11	Westbrook-18	Ellis-27	18,203
	Feb 21	CLEVELAND	L 92-115	25-7	15-9 40-16	Durant-26	Adams/Westbrook-9	Westbrook-11	Love-29	18,203
	Feb 24	@Dallas	W116-103	25-7	16-9 41-16	Westbrook/Durant-24	Kanter-9	Westbrook-13	Nowitzki-33	19,805
П	Feb 25	@New Orleans	L119-123	25-7	16-10 41-17 W	/estbrook-44	Durant-14	Westbrook-9	Davis-30	16,974
	Feb 27	GOLDEN STATE	L118-121(OT) 25	-8	16-10 41-18	Durant-37	Ibaka-20	Westbrook-13	Curry-46	18,203
ī	Feb 29	@Sacramento	W131-116	25-8	17-10 42-18	Durant-27	Westbrook-13	Westbrook-15	Cousins-35	17,317
	Mar 2	@L.A. Clipper L 9	8-103	25-8	17-11 42-19	Durant-30	Ibaka-11/Durant-11	Westbrook-12	Paul-21	19,304
	Mar 3	@Golden State L	106-121	25-8	17-12 42-20	Durant-32	Roberson-11	Durant-9	Curry-33	19,596
	Mar 6	@Milwaukee	W104- 96	25-8	18-12 43-20	Durant-32	Durant-13	Westbrook-11	Antetokounmpo/ Parker-26	16,565
	Mar 9	L.A. CLIPPERS V	V120-108	26-8	18-12 44-20	Durant-30	Durant-12	Westbrook-19	Green-23	18,203
	Mar 11	MINNESOTA	L 96- 99	26-9	18-12 44-21	Durant-28	Kanter-14	Westbrook-8	Dieng-25	18,203
	Mar 12	@San Antonio	L 85- 93	26-9	18-13 44-22	Durant-28	Kanter-17	Durant-8	Leonard-26	18,418
	Mar 14	PORTLAND	W128- 94	27-9	18-13 45-22 K	anter-26	Westbrook-10	Westbrook-16	Lillard-21	18,203
ī	Mar 16	@Boston	W130-109	27-9	19-13 46-22	Durant-28	Kanter-12	Durant-9	Thomas-29	18,624
	Mar 18	@Philadelphia W	111- 97	27-9	20-13 47-22	Durant-26	Westbrook-15	Westbrook-10	Stauskas-23	20,388
ī	Mar 19	@Indiana	W115-111	27-9	21-13 48-22	Durant-33	Durant-13	Westbrook-14	George-45	18,165
	Mar 22	HOUSTON	W111-107	28-9	21-13 49-22	Durant-23	Westbrook-12	Westbrook-15	Harden-24	18,203
	Mar 24	UTAH	W113-91	29-9	21-13 50-22	Durant-20	Durant-8	Westbrook-9	Burke-17	18,203
	Mar 26	SAN ANTONIO	W111-92	30-9	21-13 51-22	Durant-31	Kanter/Durant-10	Westbrook-8	West/Simmons-17	18,203
	Mar 28	@Toronto	W119-100	30-9	22-13 52-22	Durant-34	Westbrook-10	Westbrook-12	DeRozan-19	19,800
	Mar 29	@Detroit	L 82- 88	30-9	22-14 52-23	Westbrook-24	Kanter-14	Westbrook-6	Morris-24	18,201
	Mar 31	L.A. CLIPPERS	W119-117	31-9	22-14 53-23	Durant-31	lbaka-9	Westbrook-11	Rivers/Crawford-32	18,203
	Apr 3	@Houston	L110-118	31-9	22-15 53-24	Durant-33	Westbrook-13	Westbrook-9	Harden-41	18,462
	Apr 5	@Denver	W124-102	31-9	23-15 54-24	Durant-26	Westbrook-14	Westbrook-12	Harris-17	12,611
	Apr 6	@Portland	L115-120	31-9	23-16 54-25 K		Kanter-20	Payne-6	Aminu-27	19,393
	Apr 9	@Sacramento	L112-114	31-9	23-17 54-26	Durant-31	Ibaka-8/ Adams-8	Westbrook-10	Collison-27	17,317
	Apr 11	L.A. LAKERS	W112- 79	32-9	23-17 55-26	Durant-34	Adams-15	Westbrook-14	Bryant-13	18,203
	Apr 12	@San Antonio	L 98-102(OT) 32-	.9	23-18 55-27 T		Kanter-16	Payne-7	Leonard-26	18,765





W - 42 240 40 88 .455 7 22 .318 12 12 1.000 13 31 44 24 13 0 11 14 8 99 108.5

2015-16 GAME-BY-GAME STATISTICS



01/17 OKC v MIA



2015-16 THUNDER HIGHS AND LOWS

2015-16 THUNDER TEAM HIGHS/LOWS

	TEAM HIGHS	OPPONENT	TEAM LOWS	OPPONENT
Points	139	at ORL; 10/30	82	at DET; 3/29
1st Quarter	39	vs. LAC; 3/9	16	vs. UTA; 12/13
2nd Quarter	40	at UTA; 11/23	16	vs. TOR; 11/4
3rd Quarter	42 (2x) MR:	at BOS; 3/16	9	at DET; 3/29
4th Quarter	42	at ORL; 10/30	11	vs. BOS; 11/15
1st Half	68 (2x) MR:	at DEN; 4/5	38	vs. UTA; 12/13
2nd Half	70	at SAC; 2/29	33	vs. BOS; 11/15
Overtime	15 (2x) MR:	vs. GSW; 2/27	5	at SAS; 4/12
FG Made	51	at LAL; 12/23	28	vs. BOS; 11/15
FG attempted	110	at ORL; 10/30	74	at CLE; 12/17
FG Percentage	59.0%	vs. POR; 3/14	36.4%	vs. BOS; 11/15
3P Made	15 (4x) MR:	at DEN; 4/5	2 (2x) MR:	at SAS; 3/12
3P attempted	37	vs. LAL; 4/11	13	at CHI; 11/5
3P Percentage	65.2%	at WAS; 11/10	10.3%	vs. NYK; 11/20
FT Made	37	vs. MIL; 12/29	9	vs. IND; 2/19
FT attempted	43	at MIL; 3/6	11	at LAC; 3/2
FT Percentage	100.0%	vs. MIA; 1/17	59.3%	vs. LAL; 4/11
Off. Rebounds	22	at ORL; 10/30	4	vs. BKN; 11/25
Def. Rebounds	47	at PHI; 3/18	24	at PHX; 2/8
Tot. Rebounds	63 (2x) MR:	at PHI; 3/18	34	vs. BOS; 11/15
Assists	33	at LAC; 3/9	12	vs. NYK; 11/20
Steals	14	vs. PHX; 11/8	0	at MIN; 1/27
Turnovers	25	at HOU; 11/2	6	vs. MIN; 1/15
Blocks	15	at CHA; 1/2	1 (2x) MR:	vs. LAC; 3/31

2015-16 OPPONENT HIGHS AND LOWS

	TEAM HIGHS	OPPONENT	TEAM LOWS	OPPONENT
Points	136	at ORL; 10/30	74	vs. MIA; 1/17
1st Quarter	36	at GSW; 2/6	12	at MIL; 3/6
2nd Quarter	39 (2x) MR:	at POR; 4/6	13	vs. LAL; 4/11
3rd Quarter	34	vs. MIL; 12/29	14	vs. LAL; 12/19
4th Quarter	43	at MEM; 11/16	14	at CHA; 1/2
1st Half	73	at GSW; 2/6	36	vs. MEM; 1/6
2nd Half	69	vs. MIL; 12/29	31	vs. LAL; 4/11
Overtime	18	vs. GSW; 2/27	2	vs. UTA; 12/13
FG Made	50	at MIN; 1/27	23	vs. LAL; 4/11
FG attempted	107	at SAC; 2/29	72 (2x) MR:	vs. MIA; 1/17
FG Percentage	55.6%	at MIN; 1/27	28.4%	vs. LAL; 4/11
3P Made	19	at POR; 1/10	1	at PHX; 2/8
3P attempted	44	at POR; 1/10	11	at PHX; 2/8
3P Percentage	70.6%	at MEM; 11/16	9.1%	at PHX; 2/8
FT Made	36	at MEM; 11/16	9	vs. NOP; 11/18
FT attempted	43	vs. HOU; 1/29	9	vs. NOP; 11/18
FT Percentage	100%	vs. NOP; 11/18	55.0%	at SAC; 4/9
Off. Rebounds	22 (2x) MR:	at HOU; 4/3	2 (2x) MR:	vs. LAC; 3/9
Def. Rebounds	38	vs. LAL; 4/11	20	vs. DEN; 12/27
Tot. Rebounds	53 (2x) MR:	at DET; 3/29	26	vs. LAC; 3/31
Assists	33	at GSW; 3/3	12 (2x) MR:	vs. MIA; 1/17
Steals	18	at HOU; 11/2	3 (3x) MR:	vs. ORL; 2/3
Turnovers	23	vs. PHX; 11/8	4	at CHA; 1/2
Blocks	10	at ORL; 10/30	0	at SAC; 2/29

2015-16 INDIVIDUAL HIGHS



2015-16 THUNDER INDIVIDUAL HIGHS/LOWS

	HIGHS	PLAYER	OPPONENT	DATE
Minutes	54	Kevin Durant	at Orlando	10/30
FG Made	17	Russell Westbrook	at Orlando	10/30
FG Attempted	36	Russell Westbrook	at Orlando	10/30
3P Made	7	Kevin Durant	Golden State	2/27
3P Attempted	12 (2x)	MR: Kevin Durant	at Sacramento	4/9
FT Made	16	Kevin Durant	at Milwaukee	3/6
FT Attempted	20	Russell Westbrook	New Orleans	11/18
Off. Rebounds	9	Enes Kanter	at Portland	4/6
Def. Rebounds	15	Serge Ibaka	Golden State	2/27
Tot. Rebounds	20 (2x)	MR: Enes Kanter	at Portland	4/6
Assists	19	Russell Westbrook	LA Clippers	3/9
Steals	6	Russell Westbrook	Chicago	12/25
Blocks	7	Serge Ibaka	Philadelphia	11/13
Points	48	Russell Westbrook	at Orlando	10/30
Points in Quarter	17 (2x)	MR: Russell Westbrook	at Atlanta	11/30
Points in a Half	29	Russell Westbrook	at Memphis	11/16

2015-16 OPPONENT INDIVIDUAL HIGHS AND LOWS

2013-10 OPF	OILLIA! III	DIVIDUAL IIIGIIS	AND LONG	
	HIGHS	PLAYER	OPPONENT	DATE
Minutes	51	Victor Oladipo	at Orlando	10/30
FG Made	14 (3x)	MR: DeMarcus Cousins	at Sacramento	2/29
FG Attempted	33	MR: DeMarcus Cousins	at Sacramento	2/29
3P Made	12	Stephen Curry	Golden State	2/27
3P Attempted	16	Stephen Curry	Golden State	2/27
FT Made	15 (2x)	MR: James Harden	Houston	1/29
FT Attempted	17	James Harden	Houston	1/29
Off. Rebounds	11	Tristan Thompson	at Cleveland	12/17
Def. Rebounds	15	DeMarcus Cousins	Sacramento	1/4
Tot. Rebounds	19	DeMarcus Cousins	Sacramento	1/4
Assists	19	Rajon Rondo	Sacramento	1/4
Steals	6	Draymond Green	Golden State	2/27
Blocks	6	Myles Turner	Indiana	2/19
Points	46	Stephen Curry	Golden State	2/27
Points in Quarter	23	Lou Williams	at LA Lakers	1/8
Points in a Half	30	Lou Williams	at LA Lakers	1/8



2015-16 INDIVIDUAL AND TEAM HIGHS

/ ~											
PLAYER	MINUTES	FIELD GOALS	FREE THROWS	OFFENSIVE	BOUNDS DEFENSIVE	TOTAL	ASSISTS	STEALS	TURNOVERS	BLOCKED SHOTS	POINTS
STEVEN ADAMS	38 APR. 12 at S.A.	7 (3) APR. 12 at S.A.	6T(2) NOV. 16 at Mem.	7T(2) APR. 11 vs LA-L	9 (2) MAR. 11 vs Minn.	15 APR. 11 vs LA-L	4T MAR. 6 at Milw.	3 (3) MAR. 29 at Det.	4T(2) MAR. 11 vs Minn.	5 NOV. 8 vs Phoe.	17T(2) APR. 12 at S.A.
D.J. AUGUSTIN	28 OCT. 30 at Orl.	5 NOV. 1 vs Den.	4 OCT. 28 vs S.A.	1 (5) NOV. 30 at Atl.	5 (2) JAN. 29 vs Hou.	5 (2) JAN. 29 vs Hou.	5 (2) JAN. 29 vs Hou.	3 (2) NOV. 8 vs Phoe.	6 NOV. 2 at Hou.	1T(2) DEC. 21 at LA-C	14 NOV. 1 vs Den.
NICK COLLISON	30 APR. 12 at S.A.	4 NOV. 22 vs Dall.	4 JAN. 22 at Dall.	6 JAN. 22 at Dall.	6 (2) APR. 12 at S.A.	11 JAN. 22 at Dall.	4 (3) APR. 12 at S.A.	NOV. 4 vs Tor.	3 (4) APR. 12 at S.A.	3 JAN. 27 at Minn.	10 NOV. 22 vs Dall.
KEVIN DURANT	54C OCT. 30 at Orl.	15 OCT. 30 at Orl.	16 (2) MAR. 6 at Milw.	4T JAN. 6 vs Mem.	13 (2) FEB. 25 at N.O.	17 JAN. 6 vs Mem.	10 (2) DEC. 27 vs Den.	4 NOV. 23 at Utah	10 DEC. 6 vs Sac.	5T MAR. 2 at LA-C	44 JAN. 26 at N.Y.
RANDY FOYE DenOKC.	40 DEC. 23 at Phoe.	12 DEC. 23 at Phoe.	5 DEC. 3 at Tor.	3 NOV. 30 at Milw.	5 (2) MAR. 29 at Det.	7 NOV. 30 at Milw.	6 (3) FEB. 5 vs Chi.	3 DEC. 18 at Utah	4 (2) DEC. 23 at Phoe.	2 (7) APR. 11 vs LA-L	31 DEC. 23 at Phoe.
JOSH HUESTIS	21C APR. 6 at Port.	2C(2) APR. 6 at Port.	0C	1C(2) APR. 11 vs LA-L	6C APR. 6 at Port.	6C APR. 6 at Port.	0C APR. 6 at Port.	1C	2C APR. 6 at Port.	1C(2) APR. 6 at Port.	6C APR. 6 at Port.
SERGE IBAKA	47T JAN. 26 at N.Y.	JAN. 4 vs Sac.	10C JAN. 2 at Cha.	6 (3) JAN. 26 at N.Y.	15 FEB. 27 vs G.S.	20 FEB. 27 vs G.S.	4 (2) JAN. 15 vs Minn.	3T(2) MAR. 24 vs Utah	5T JAN. 13 vs Dall.	7 NOV. 13 vs Phil.	25 JAN. 4 vs Sac.
ENES KANTER	38 APR. 12 at S.A.	13T APR. 6 at Port.	8 (3) MAR. 14 vs Port.	9 APR. 6 at Port.	13 MAR. 12 at S.A.	20 APR. 6 at Port.	3 NOV. 2 at Hou.	2 (5) MAR. 14 vs Port.	6 (2) MAR. 18 at Phil.	JAN. 2 at Cha.	33C APR. 6 at Port.
MITCH MCGARY	13 NOV. 10 at Wash.	2 (4) MAR. 18 at Phil.	1 (4) JAN. 13 vs Dall.	1 (4) JAN. 20 vs Cha.	3 NOV. 10 at Wash.	4 NOV. 10 at Wash.	1 (3) FEB. 21 vs Clev.	1 FEB. 11 vs N.O.	3 NOV. 8 vs Phoe.	1 (2) JAN. 20 vs Cha.	5 NOV. 10 at Wash.
NAZR MOHAMMED	7 MAR. 14 vs Port.	1 (3) APR. 5 at Den.	2 MAR. 24 vs Utah	1 APR. 5 at Den.	1 (3) APR. 5 at Den.	2 APR. 5 at Den.	0	0	2 MAR. 14 vs Port.	0	2 (4) APR. 5 at Den.
ANTHONY MORROW	34 JAN. 4 vs Sac.	8 JAN. 4 vs Sac.	6 JAN. 6 vs Mem.	2 DEC. 16 vs Port.	3 (7) APR. 11 vs LA-L	4 (2) JAN. 27 at Minn.	2 (3) APR. 6 at Port.	2 (3) MAR. 14 vs Port.	2 (3) APR. 6 at Port.	1 (5) APR. 11 vs LA-L	JAN. 4 vs Sac.
STEVE NOVAK	6 (2) DEC. 23 at LA-L	2 FEB. 11 vs N.O.	0	0	1 (4) FEB. 11 vs N.O.	1 (4) FEB. 11 vs N.O.	0	0	1 FEB. 11 vs N.O.	0	6 FEB. 11 vs N.O.
CAMERON PAYNE	40C APR. 12 at S.A.	8C APR. 12 at S.A.	4C DEC. 29 vs Milw.	1C(9) APR. 12 at S.A.	5C JAN. 20 vs Cha.	5C(2) JAN. 20 vs Cha.	8C FEB. 11 vs N.O.	4C(2) JAN. 19 at Den.	6C APR. 12 at S.A.	1C(6) MAR. 16 at Bos.	17C APR. 12 at S.A.
ANDRE ROBERSON	37T FEB. 27 vs G.S.	7C DEC. 23 at LA-L	3 (3) MAR. 28 at Tor.	5 MAR. 3 at G.S.	8 (2) APR. 12 at S.A.	11 MAR. 3 at G.S.	3 DEC. 23 at LA-L	3T DEC. 31 vs Phoe.	4T NOV. 25 vs Brk.	4T DEC. 23 at LA-L	15C DEC. 23 at LA-L
KYLE SINGLER	26 (2) APR. 11 vs LA-L	4 (4) MAR. 16 at Bos.	4 (2) APR. 3 at Hou.	3 (4) MAR. 18 at Phil.	5 (2) APR. 11 vs LA-L	5 (6) APR. 11 vs LA-L	2 (5) APR. 11 vs LA-L	2 (3) FEB. 3 vs Orl.	3 NOV. 15 vs Bos.	2 NOV. 1 vs Den.	11 (2) FEB. 29 at Sac.
DION WAITERS	43 JAN. 26 at N.Y.	10 APR. 6 at Port.	7 NOV. 10 at Wash.	3T NOV. 4 vs Tor.	7 OCT. 30 at Orl.	7 (2) NOV. 16 at Mem.	6 NOV. 23 at Utah	4 (2) APR. 5 at Den.	7C APR. 6 at Port.	1 (15) APR. 12 at S.A.	25 (2) APR. 6 at Port.
RUSSELL WESTBROOK	48 OCT. 30 at Orl.	17 OCT. 30 at Orl.	15 (2) NOV. 18 vs N.O.	7 FEB. 3 vs Orl.	13C NOV. 13 vs Phil.	19C FEB. 3 vs Orl.	19C MAR. 9 vs LA-C	6 DEC. 25 vs Chi.	11C NOV. 27 vs Det.	2 (4) MAR. 18 at Phil.	48 OCT. 30 at Orl.
THUNDER High Games	290 OCT. 30 at Orl.	51 DEC. 23 at LA-L	37 DEC. 29 vs Milw.	22 OCT. 30 at Orl.	47 MAR. 18 at Phil.	63 (2) MAR. 18 at Phil.	33 MAR. 9 vs LA-C	14 NOV. 8 vs Phoe.	25 NOV. 2 at Hou.	15 JAN. 2 at Cha.	139 OCT. 30 at Orl.
THUNDER Low Games	240 (77) APR. 11 vs LA-L	28 NOV. 15 vs Bos.	9 FEB. 19 vs Ind.	4 NOV. 25 vs Brk.	24 (2) FEB. 8 at Phoe.	34 NOV. 15 vs Bos.	12 NOV. 20 vs N.Y.	0 JAN. 27 at Minn.	6 JAN. 15 vs Minn.	1 (2) MAR. 31 vs LA-C	82 MAR. 29 at Det.
OPPONENTS High Games	290 OCT. 30 at Orl.	50 JAN. 27 at Minn.	36 NOV. 16 at Mem.	22 (2) APR. 3 at Hou.	38 APR. 11 vs LA-L	53 (2) MAR. 29 at Det.	33 MAR. 3 at G.S.	18 NOV. 2 at Hou.	23 NOV. 8 vs Phoe.	10 OCT. 30 at Orl.	136 OCT. 30 at Orl.
OPPONENTS Low Games	240 (77) APR. 11 vs LA-L	23 APR. 11 vs LA-L	9 NOV. 18 vs N.O.	2 (2) MAR. 9 vs LA-C	20 DEC. 27 vs Den.	26 MAR. 31 vs LA-C	12 (2) JAN. 17 vs Miami	3 (3) FEB. 3 vs Orl.	4 JAN. 2 at Cha.	0 FEB. 29 at Sac.	74 JAN. 17 vs Miami

"C" indicates a new career-high, "T" a tied career-high.

Numbers in parentheses indicate the number of games in which a player or team has reached a given total (if more than one).

2015-16 LEADERS/BACK-TO-BACK



2015-16 THUNDER GAME LEADERS											
		Totals		Double	e-Doubles	Game L	.eaders				
	10+ Pts	20+ Pts	30+ Pts	10+ Reb	10+ Ast	Pt/Reb	Pt/Ast	Pts	Reb	Ast	
Steven Adams	25	0	0	12	0	6	0	1	11	0	
Nick Collison	1	0	0	1	0	0	0	0	0	0	
Kevin Durant*	72	71	29	26	2	26	2	50	17	9	
Randy Foye	4	0	0	0	0	0	0	0	0	0	
Serge Ibaka	56	6	0	12	0	9	0	0	14	0	
Josh Huestis	0	0	0	0	0	0	0	0	0	0	
Enes Kanter	57	11	1	27	0	25	0	2	21	0	
Mitch McGary	0	0	0	0	0	0	0	0	0	0	
Nazr Mohammed	0	0	0	0	0	0	0	0	0	0	
Anthony Morrow	14	1	0	0	0	0	0	0	0	0	
Cameron Payne	10	0	0	0	0	0	0	1	0	2	
Andre Roberson	7	0	0	2	0	0	0	0	2	0	
Kyle Singler	3	0	0	0	0	0	0	0	0	0	
Dion Waiters	34	4	0	0	0	0	0	2	0	0	
Russell Westbrook**	79	59	13	24	48	24	48	24	21	67	

*Durant: One triple-double, three games of 40+ points
**Westbrook: Eighteen triple-doubles, four games of 40+ points

DER BACK-TO-BACK S	ETS			
11/1 vs. Denver	W, 93-117	11/2 at Houston	L, 105-110	1-1
11/4 vs. Toronto	L, 103-98	11/5 at Chicago	L, 90-93	0-2
11/15 vs. Boston	L, 100-85	11/16 at Memphis	L, 114-122	0-2
11/22 vs. Dallas	W, 114-117	11/23 at Utah	W, 111-89	2-0
12/10 vs. Atlanta	W, 94-107	12/11 at Utah	W, 94-90	2-0
12/16 vs. Portland	W, 90-106	12/17 at Cleveland	L, 100-104	1-1
1/12 at Minnesota	W, 101-96	1/13 vs. Dallas	W, 89-108	2-0
1/19 at Denver	W, 110-104	1/20 vs. Charlotte	W, 95-109	2-0
1/26 at New York	W, 128-122	(OT1/27 at Minnesota	W, 126-123	2-0
2/24 at Dallas	W, 116-103	2/25 at New Orleans	L, 119-123	1-1
3/2 at L.A. Clippers	L, 98-103	3/3 at Golden State	L, 106-121	0-2
3/11 vs. Minnesota	L, 99-96	3/12 at San Antonio	L, 85-93	0-2
3/18 at Philadelphia	W, 111-97	3/19 at Indiana	W, 115-111	2-0
3/28 at Toronto	W, 119-100	3/29 at Detroit	L, 82-88	1-1
4/5 at Denver	W, 124-102	4/6 at Portland	L, 115-120	1-1
4/11 vs. L.A. Lakers	W, 79-112	4/12 at San Antonio	L, 98-102(OT)	1-1
	11/1 vs. Denver 11/4 vs. Toronto 11/15 vs. Boston 11/12 vs. Dallas 12/10 vs. Atlanta 12/16 vs. Portland 1/12 at Minnesota 1/19 at Denver 1/26 at New York 2/24 at Dallas 3/2 at L.A. Clippers 3/11 vs. Minnesota 3/18 at Philadelphia 3/28 at Toronto 4/5 at Denver	11/4 vs. Toronto L, 103-98 11/15 vs. Boston L, 100-85 11/22 vs. Dallas W, 114-117 12/10 vs. Atlanta W, 94-107 12/16 vs. Portland W, 90-106 1/12 at Minnesota W, 101-96 1/19 at Denver W, 110-104 1/26 at New York W, 128-122 2/24 at Dallas W, 116-103 3/2 at L.A. Clippers L, 98-103 3/11 vs. Minnesota L, 99-96 3/18 at Philadelphia W, 111-97 3/28 at Toronto W, 119-100 4/5 at Denver W, 124-102	11/1 vs. Denver W, 93-117 11/2 at Houston 11/4 vs. Toronto L, 103-98 11/5 at Chicago 11/15 vs. Boston L, 100-85 11/16 at Memphis 11/22 vs. Dallas W, 114-117 11/23 at Utah 12/10 vs. Atlanta W, 94-107 12/11 at Utah 12/16 vs. Portland W, 90-106 12/17 at Cleveland 1/12 at Minnesota W, 101-96 1/13 vs. Dallas 1/19 at Denver W, 110-104 1/20 vs. Charlotte 1/26 at New York W, 128-122 (OT1/27 at Minnesota 2/24 at Dallas W, 116-103 2/25 at New Orleans 3/2 at L.A. Clippers L, 98-103 3/3 at Golden State 3/11 vs. Minnesota L, 99-96 3/12 at San Antonio 3/18 at Philadelphia W, 111-97 3/19 at Indiana 3/28 at Toronto W, 119-100 3/29 at Detroit 4/5 at Denver W, 124-102 4/6 at Portland	11/1 vs. Denver W, 93-117 11/2 at Houston L, 105-110 11/4 vs. Toronto L, 103-98 11/5 at Chicago L, 90-93 11/15 vs. Boston L, 100-85 11/16 at Memphis L, 114-122 11/22 vs. Dallas W, 114-117 11/23 at Utah W, 111-89 12/10 vs. Atlanta W, 94-107 12/11 at Utah W, 99-90 12/16 vs. Portland W, 90-106 12/17 at Cleveland L, 100-104 1/12 at Minnesota W, 101-96 1/3 vs. Dallas W, 89-108 1/19 at Denver W, 110-104 1/20 vs. Charlotte W, 95-109 1/26 at New York W, 128-122 (OT1/27 at Minnesota W, 126-123 2/24 at Dallas W, 116-103 2/25 at New Orleans L, 119-123 3/2 at L.A. Clippers L, 98-103 3/3 at Golden State L, 106-121 3/11 vs. Minnesota L, 99-96 3/12 at San Antonio L, 85-83 3/18 at Philadelphia W, 111-97 3/19 at Indiana W, 115-111 3/28 at Toronto W, 119-100 3/29 at Detroit L, 82-88 4/5 at Denver W, 124-102 4/6 at Portland L, 115-120

(16 back-to-backs: 18-14 record total; 12-4 on the first night and 10-6 on the second night)



2015-16 INJURIES/STARTING LINEUPS

2015-16 THUN	IDER GAMES LOST DUE	TO INJURY OR ILLNESS
Player	Date(s)	Games

Injury or Illness Kevin Durant 11/13-11/22 left hamstring strain Andre Roberson 11/16 flu-like symptoms Anthony Morrow 12/17 personal Kevin Durant 1/4 right big toe sprain Steven Adams 1/22-1/24 right elbow strain Andre Roberson 1/26-2/19 right knee sprain Cameron Payne 1/29 concussion 3/9-3/14 Dion Waiters personal Serge Ibaka 3/18 Kyle Singler 3/19-3/24 low back soreness Kevin Durant 3/29 & 4/6 & 4/12 Serge Ibaka 3/29 & 4/6 & 4/12 rest Mitch McGary 4/3-4/12 personal Andre Roberson 4/6 rest Russell Westbrook 4/6 & 4/12 rest

THUNDER STA	ARTING LINEUPS						
FORWARD	FORWARD	CENTER	GUARD	GUARD	GS	W	L
Durant	Ibaka	Adams	Roberson	Westbrook	60	43	17
Roberson	lbaka	Adams	Morrow	Westbrook	4	2	2
Singler	Ibaka	Adams	Morrow	Westbrook	1	0	1
Roberson	Ibaka	Adams	Waiters	Westbrook	2	1	1
Durant	Ibaka	Collison	Roberson	Westbrook	2	1	1
Durant	lbaka	Adams	Waiters	Westbrook	10	7	3
Durant	Collison	Adams	Roberson	Westbrook	1	1	0
Morrow	Kanter	Adams	Waiters	Foye	1	0	1
Dohorson	Collison	Adams	Maitore	Dayno	1	Λ	1

Total: 9 Different	Starting Lineups
STADTED	GS

STARTER	GS	W	L
Adams	80	54	26
Collison	4	2	2
Durant	72	52	20
Foye	1	0	1
Huestis		-	-
Ibaka	78	54	24
Kanter	1	0	1
McGary			-
Mohammed	-		-
Morrow	6	2	4
Payne	1	0	1
Roberson	70	48	22
Singler	2	0	2
Waiters	15	9	6
Westbrook	80	55	25

2015-16 TRANSACTIONS



June 25 June 29	Selected Cameron Payne and Dakari Johnson with the 14th and 48th overall picks in the 2015 NBA Draft Added Monty Williams, Maurice Cheeks and Anthony Grant as assistant coaches and Billy Schmidt as quality control coach
June 30	Acquired a trade exception and the rights to Tomislav Zubcic from the Toronto Raptors in exchange for Luke Ridnour and cash considerations
July 9	Re-signed Kyle Singler

	and oddin odnioradiations
July 9	Re-signed Kyle Singler
July 10	Signed Cameron Payne
July 12	Do signed Engs Kantor

July 14 Acquired a trade exception and a protected 2018 second round draft pick from the Boston Celtics in exchange for Perry Jones, a 2019 second round draft pick and cash considerations

July 30

Sept. 25 Signed Julyan Stone, Dez Wells and Talib Zanna

Signed Michael Qualls Sept. 29

Oct. 22 Waived Michael Qualls, Julyan Stone, Dez Wells and Talib Zanna

Oct. 22 Signed Michael Cobbins and Mustapha Farrakhan

Oct. 23 Exercised fourth-year options on Steven Adams and Andre Roberson in addition to a third-year option on Mitch

Waived Michael Cobbins and Mustapha Farrakhan Oct. 24 Nov. 13 Josh Huestis assigned to the Oklahoma City Blue Nov. 15 Josh Huestis recalled from the Oklahoma City Blue Nov. 18 Josh Huestis assigned to the Oklahoma City Blue Josh Huestis recalled from the Oklahoma City Blue Nov. 22

Nov. 24 Josh Huestis assigned to the Oklahoma City Blue Josh Huestis recalled from the Oklahoma City Blue Nov. 25

Nov. 30 Josh Huestis and Mitch McGary assigned to the Oklahoma City Blue

Dec. 5 Cameron Payne assigned to the Oklahoma City Blue

Dec. 6 Josh Huestis, Mitch McGary and Cameron Payne recalled from the Oklahoma City Blue

Mitch McGary assigned to the Oklahoma City Blue Dec. 7 Dec. 10 Mitch McGary recalled from the Oklahoma City Blue Dec. 11 Mitch McGary assigned to the Oklahoma City Blue Josh Huestis assigned to the Oklahoma City Blue Dec. 12

Josh Huestis and Mitch McGary recalled from the Oklahoma City Blue Dec. 13

Dec. 14 Mitch McGary assigned to the Oklahoma City Blue

Dec. 15 Josh Huestis and Cameron Payne assigned to the Oklahoma City Blue Josh Huestis and Cameron Payne recalled from the Oklahoma City Blue Dec. 16

Josh Huestis assigned to the Oklahoma City Blue Dec. 20 Dec. 21 Josh Huestis recalled from the Oklahoma City Blue Mitch McGary recalled from the Oklahoma City Blue Dec. 31 Jan. 5 Josh Huestis assigned to the Oklahoma City Blue Jan. 8 Josh Huestis recalled from the Oklahoma City Blue

Jan. 22 Josh Huestis and Mitch McGary assigned to the Oklahoma City Blue Josh Huestis and Mitch McGary recalled from the Oklahoma City Blue Jan. 26

Acquired Randy Foye from the Denver Nuggets along with a trade exception in exchange for D.J. Augustin Feb. 18 Steve Novak, two second round draft picks and cash considerations

Feb. 19 Mitch McGary assigned to the Oklahoma City Blue Feb. 21 Mitch McGary recalled from the Oklahoma City Blue

Feb. 26 Josh Huestis and Mitch McGary assigned to the Oklahoma City Blue Josh Huestis and Mitch McGary recalled from the Oklahoma City Blue Feb. 27 Mar. 4 Josh Huestis and Mitch McGary assigned to the Oklahoma City Blue

Mar. 5 Signed Nazr Mohammed Josh Huestis and Mitch McGary recalled from the Oklahoma City Blue Mar. 7

Josh Huestis and Mitch McGary assigned to the Oklahoma City Blue Mar. 10 Josh Huestis recalled from the Oklahoma City Blue Mar. 12 Mar. 14 Josh Huestis assigned to the Oklahoma City Blue Mitch McGary recalled from the Oklahoma City Blue Mar. 17 Mitch McGary assigned to the Oklahoma City Blue Mar. 21 Mar. 22 Josh Huestis recalled from the Oklahoma City Blue

Mar. 25 Josh Huestis assigned to the Oklahoma City Blue Josh Huestis recalled from the Oklahoma City Blue Mar. 26 Josh Huestis assigned to the Oklahoma City Blue Mar. 31 Mitch McGary recalled from the Oklahoma City Blue Apr. 1 Josh Huestis recalled from the Oklahoma City Blue Apr. 2





2015-16 STANDINGS/HEAD-TO-HEAD

2015-16 LEAGUE LEADERS



•	NBA EASTERN CONFI	ERENCE						
	ATLANTIC DIVISION Toronto Boston New York Brooklyn Philadelphia CENTRAL DIVISION Cleveland Indiana Detroit Chicago Milwaukee SOUTHEAST DIVISION Miami Atlanta Charlotte Washington Orlando NBA WESTERN CONF SOUTHWEST DIVISION San Antonio Dallas	W L 56 26 48 34 32 50 21 61 10 72 W L 57 25 45 37 44 38 42 40 33 49 W L 48 34 48 34 48 34 41 35 47 ERENCE W L 67 15	PCT .683 .585 .390 .256 .122 .PCT .695 .549 .537 .512 .402 .PCT .585 .585 .585 .580 .427	GB - 8 8 24 35 46 GB - 12 13 15 24 GB - 7 13 GB - 25	HOME 32-9 28-13 18-23 14-27 7-34 HOME 33-8 26-15 26-15 26-15 23-18 HOME 28-13 27-14 30-11 22-19 23-18	ROAD 24-17 20-21 14-27 7-34 3-38 ROAD 24-17 19-22 16-25 10-31 ROAD 20-21 21-20 18-23 19-22 12-29 ROAD 27-14 19-22	LAST-10 7-3 6-4 3-7 0-10 1-9 LAST-10 6-4 7-3 6-4 6-4 3-7 LAST-10 6-4 6-4 7-3 6-4 6-4 7-3	STREAK Won 4 Won 1 Lost 2 Lost 10 Lost 2 Lost 10 Lost 4 STREAK Lost 1 Won 3 Lost 2 STREAK Lost 1 Won 3 Lost 2 Won 2 Won 2 Won 2 Lost 1
	Dalias Memphis Houston New Orleans NORTHWEST DIVISION Oklahoma City Portland Utah Denver Minnesota PACIFIC DIVISION Golden State L.A. Clippers Sacramento Phoenix L.A. Lakers	42 40 41 41 30 52 W L 55 27 44 38 40 42 33 49 29 53 W L 73 9 53 9 53 49 23 59 17 65		25 26 37 GB - 11 15 22 26 GB - 20 40 50 56	26-15 23-18 21-20 HOME 32- 9 28-13 24-17 18-23 14-27 HOME 39- 2 29-12 18-23 14-27 12-29	19-22 16-25 18-23 9-32 ROAD 23-18 16-25 16-25 15-26 15-26 ROAD 34-7 24-17 15-26 9-32 5-36	7-3 1-9 6-4 4-6 LAST-10 5-5 7-3 5-5 3-7 5-5 LAST-10 8-2 8-2 8-2 5-5 3-7 2-8	Lost 1 Won 3 Lost 3 STREAK Lost 1 Won 1 Lost 2 Lost 2 Won 1 STREAK Won 4 Lost 1 Lost 1 Won 4
	ATL BOS CHA CHI CLE DAL DEN ATLANTIC DIVISION TOR 3 3 4 2 0 2 2 BOS 1 2 2 2 1 0 2 NY 2 1 2 1 3 0 0 BON 1 2 - 0 1 1 0	DET GS HOU IND LAC LI 0 2 0 0 3 2 2 1 1 1 1 1 0 2 0 1 0 2 1 0 2 1	2 2 2 3 4 1 1 3 3 1 0 2 0 1 2 0 0 0 1 0	NJ NO NY OKC 1 2 3 1 2 3 1 2 2 1 - 1 0 0 2 1	ORL PHI PHO POR 2 4 1 2 4 2 1 2 1 4 2 1 0 2 2 0	SAC SA TOR UTA WAS 0 1 - 1 4 0 1 1 4 0 0 1 1 1 1 0 0 1 0	W L PCT GE 56 26 .683 48 34 .565 8 32 50 .390 24 21 61 .256 35	7-3 Won 4 6-4 Won 1 4 3-7 Lost 2 5 0-10 Lost 10
	PHI 0 0 2 0 0 0 0 0 0 0 0 0 0 0 0 0 0 0 0	2 1 0 1 3 1	2 2 1 1 3 1 2 0 2 3 0 1 0 2 3 1 2 1 0 3 0 1 1 2 -	2 1 4 2 2 2 3 1 2 0 1 1 0 2 1 2 2 1 2 0	4 4 2 1 3 3 2 0 3 4 2 2 1 4 1 1 2 3 2 1	2 1 1 1 2 0 1 1 0 2 1 0 1 2 1 2 1 4 1 1 0 0 0 0 1	57 25 695 - 45 37 549 12 44 38 537 13 42 40 512 15 33 49 402 24	64 Lost 1
	SOUTHEAST DIVISION MA	2 3 0 2 2 0 0 2 3	0 1 1 - 1 1 2 2 1 1 0 2 2 2 3 0 1 1 2 3 0 1 1 2	1 2 3 1 0 2 2 1 2 1 3 0 1 1 2 0 2 2 2 0	3 3 2 1 2 3 1 2 3 4 1 1 4 4 2 0 - 3 0 1	2 0 1 1 2 1 0 1 1 2 2 1 1 1 2 1 1 0 1 - 1 0 1 2 0	48 34 585 - 48 34 585 - 48 34 585 - 41 41 500 7 35 47 42713 64	64 Lost 1 64 Lost 2 7-3 Won 2 64 Won 3 4 Lost 1
	SOUTHWEST DIVISION SA	3 2 1 3 1 3 3 3 3 3 3 4 3 4 4 4 4 4 4 4 4 4	2 4 4 2 2 1 3 3 0 1 1 3 - 1 1 2 4 2 1 1 1 1 0 0 1	3 3 2 2 4 2 2 0 2 4 2 1 3 3 1 2 2 - 1 1	2 2 4 3 1 2 3 2 1 2 2 2 1 2 2 2 0 1 2 1	3 - 1 4 1 1 0 0 2 1 3 0 0 1 1 3 1 2 2 1 4 1 0 2 1	67 15 817 - 42 40 512 25 42 40 512 25 41 41 500 26 30 52 366 37	6-4 Won 2 i 7-3 Lost 1 i 1-9 Lost 4 6-4 Won 3 4-6 Lost 3
	NORTHWEST DIVISION OKC	4 1 0 2 1 3 0 1 2 2 4 0 0 2 2 - 2 1 3 1 1 0 1 0 0	3 4 2 1 2 1 3 2 1 1 1 3 2 1 2 1 3 1 0 1 1 2 2 1 0	3 2 1 - 3 3 1 2 3 2 1 0 3 1 2 0 - 2 0 1	2 2 3 2 1 1 1 1 - 0 2 4 1 0 2 2 1 0 1 2 1	2 2 1 4 2 4 0 0 3 2 1 0 1 - 1 0 1 2 0 2 4 0 1 1	55 27 .671 - 44 38 .537 11 40 42 488 15 33 49 402 22 29 53 .354 26	5-5 Lost 1 7-3 Won 1 5-55 Lost 2 2 3-7 Lost 2 5-5 Won 1
	PACIFIC DIVISION 6S 2 1 2 2 2 3 LAC 1 1 2 2 1 0 3 SAC 1 0 1 0 0 3 PHO 1 0 0 1 1 0 0 LAL 0 1 2 0 0 0 0	3 1 - 3 2 2 2 0 2 1 3 1 0 1 2 2 0 0 1 0 1 1 0 0	4 3 4 2 1 - 4 2 2 2 1 4 0 0 2 2 3 2 0 0 0 - 1 1	2 3 2 3 3 3 2 1 0 0 2 2 2 2 0 0 1 2 0 0	2 2 4 3 2 2 2 3 1 1 3 0 2 0 - 2 1 1 1 0	4 3 2 4 2 3 1 0 2 2 - 0 2 2 1 1 0 1 0 0 0 0 0 1	73 9 890 - 53 29 646 20 33 49 402 40 23 59 280 50 17 65 207 56	8-2 Won 4 8-2 Lost 1 5-5 Lost 1 3-7 Won 1 2-8 Won 1

COODING AVERAGE	^		FT	DTC	AVG	
SCORING AVERAGE	G	FG	FT	PTS		
Curry, G.S.	79	805	363	2375	30.1	
Harden, Hou.	82	710	720	2376	29.0	
Durant, OKC.	72	698	447	2029	28.2	
Durant, ONG.						
Cousins, Sac.	65	601	476	1748	26.9	
James, Cle.	76	737	359	1920	25.3	
Cousins, Sac. James, Cle. Lillard, Por.	75	618	414	1879	25.1	
Davis N.O.						
Davis, N.O.	61	560	326	1481	24.3	
Westbrook, OKC.	80	656	465	1878	23.5	
DeRozan, Tor.	78	614	555	1830	23.5	
			454			
George, Ind.	81	605		1874	23.1	
Thomas, Bos.	82	591	474	1823	22.2	
K. Thompson, G.S.	80	651	193	1771	22.1	
Anthony M V			334		21.8	
Anthony, N.Y.	72	567		1573		
Lowry, Tor.	77	512	398	1634	21.2	
Leonard, S.A.	72	551	292	1523	21.2	
Butler, Chi.	67	470	395	1399	20.9	
Walker, Cha.	81	568	371	1689	20.9	
McCollum, Por.	80	641	187	1666	20.8	
	81	594	430	1675	20.7	
Wiggins, Min.						
Lopez, Bkn.	73	591	317	1501	20.6	
		0.55		=c=	4110	
REBOUNDS PER GAME	G	OFF	DEF	TOT	AVG	
Drummond, Det.	81	395	803	1198	14.8	
Jordan, LA-C	77	267	792	1059	13.8	
Whiteside, Mia.	73	238	627	865	11.8	
Howard, Hou.	71	238	597	835	11.8	
Cousins, Sac.	65	158	589	747	11.5	
					11.0	
Gasol, Chi.	72	155	638	793	11.0	
Gobert, Utah	61	208	460	668	11.0	
Towns, Min.	82	228	629	857	10.5	
TOWIS, IVIII.						
Davis, N.O.	61	130	497	627	10.3	
Randle, LA-L	81	172	657	829	10.2	
Love, Cle.	77	149	613	762	9.9	
Gortat, Was.	75	222	519	741	9.9	
Green, G.S.	81	134	635	769	9.5	
Pachulia, Dal.	76	249	469	718	9.4	
Valanciunas, Tor.	60	184	363	547	9.1	
Young, Bkn.	73	176	484	660	9.0	
Millsap, Atl.	81	198	534	732	9.0	
	82	268	470	738	9.0	
Thompson, Cle.						
Vucevic, Orl.	65	174	402	576	8.9	
Monroe, Mil.	79	218	478	696	8.8	
					5.0	
ASSISTS PER GAME	^					
	G	AST	AVG			
Rondo, Sac.	72	839	11.7			
Rondo, Sac. Westbrook, OKC.	72 80	839 834	11.7 10.4			
Rondo, Sac. Westbrook, OKC.	72	839	11.7			
Rondo, Sac. Westbrook, OKC. Wall, Was.	72 80 77	839 834 789	11.7 10.4 10.2			
Rondo, Sac. Westbrook, OKC. Wall, Was. Paul, LA-C	72 80 77 74	839 834 789 738	11.7 10.4 10.2 10.0			
Rondo, Sac. Westbrook, OKC. Wall, Was. Paul, LA-C Rubio, Min.	72 80 77 74 76	839 834 789 738 657	11.7 10.4 10.2 10.0 8.6			
Rondo, Sac. Westbrook, OKC. Wall, Was. Paul, LA-C Rubio, Min.	72 80 77 74	839 834 789 738	11.7 10.4 10.2 10.0			
Rondo, Sac. Westbrook, OKC. Wall, Was. Paul, LA-C Rubio, Min. Harden, Hou.	72 80 77 74 76 82	839 834 789 738 657 612	11.7 10.4 10.2 10.0 8.6 7.5			
Rondo, Sac. Westbrook, OKC. Wall, Was. Paul, LA-C Rubio, Min. Harden, Hou. Green, G.S.	72 80 77 74 76 82 81	839 834 789 738 657 612 598	11.7 10.4 10.2 10.0 8.6 7.5 7.4			
Rondo, Sac. Westbrook, OKC. Wall, Was. Paul, LA-C Rubio, Min. Harden, Hou. Green, G.S. Lillard, Por.	72 80 77 74 76 82 81 75	839 834 789 738 657 612 598 512	11.7 10.4 10.2 10.0 8.6 7.5 7.4 6.8			
Rondo, Sac. Westbrook, OKC. Wall, Was. Paul, LA-C Rubio, Min. Harden, Hou. Green, G.S.	72 80 77 74 76 82 81	839 834 789 738 657 612 598	11.7 10.4 10.2 10.0 8.6 7.5 7.4			
Rondo, Sac. Westbrook, OKC. Wall, Was. Paul, LA-C Rubio, Min. Harden, Hou. Green, G.S. Lillard, Por. James, Cle.	72 80 77 74 76 82 81 75 76	839 834 789 738 657 612 598 512 514	11.7 10.4 10.2 10.0 8.6 7.5 7.4 6.8 6.8			
Rondo, Sac. Westbrook, OKC. Wall, Was. Paul, LA-C Rubio, Min. Harden, Hou. Green, G.S. Lillard, Por. James, Cle. Curry, G.S.	72 80 77 74 76 82 81 75 76 79	839 834 789 738 657 612 598 512 514 527	11.7 10.4 10.2 10.0 8.6 7.5 7.4 6.8 6.8 6.7			
Rondo, Sac. Westbrook, OKC. Wall, Was. Paul, LA-C Rubio, Min. Harden, Hou. Green, G.S. Lillard, Por. James, Cle. Curry, G.S. Smith, N.OPhi.	72 80 77 74 76 82 81 75 76 79	839 834 789 738 657 612 598 512 514 527 502	11.7 10.4 10.2 10.0 8.6 7.5 7.4 6.8 6.8 6.7 6.5			
Rondo, Sac. Westbrook, OKC. Wall, Was. Paul, LA-C Rubio, Min. Harden, Hou. Green, G.S. Lillard, Por. James, Cle. Curry, G.S. Smith, N.OPhi.	72 80 77 74 76 82 81 75 76 79	839 834 789 738 657 612 598 512 514 527	11.7 10.4 10.2 10.0 8.6 7.5 7.4 6.8 6.8 6.7			
Rondo, Sac. Westbrook, OKC. Wall, Was. Paul, LA-C Rubio, Min. Harden, Hou. Green, G.S. Lillard, Por. James, Cle. Curry, G.S. Smith, N.OPhi. Lowry, Tor.	72 80 77 74 76 82 81 75 76 79 77	839 834 789 738 657 612 598 512 514 527 502 494	11.7 10.4 10.2 10.0 8.6 7.5 7.4 6.8 6.8 6.7 6.5 6.4			
Rondo, Sac. Westbrook, OKC. Wall, Was. Paul, LA-C Rubio, Min. Harden, Hou. Green, G.S. Lillard, Por. James, Cle. Curry, G.S. Smith, N.OPhi. Lowry, Tor. Payton, Orl.	72 80 77 74 76 82 81 75 76 79 77 77	839 834 789 738 657 612 598 512 514 527 502 494 467	11.7 10.4 10.2 10.0 8.6 7.5 7.4 6.8 6.8 6.7 6.5 6.4			
Rondo, Sac. Westbrook, OKC. Wall, Was. Paul, LA-C Rubio, Min. Harden, Hou. Green, G.S. Lillard, Por. James, Cle. Curry, G.S. Smith, N.OPhi. Lowry, Tor. Paylon, Orl. Jackson Det	72 80 77 74 76 82 81 75 76 79 77 77 73 79	839 834 789 738 657 612 598 512 514 527 502 494 467 492	11.7 10.4 10.2 10.0 8.6 7.5 7.4 6.8 6.7 6.5 6.4 6.4 6.2			
Rondo, Sac. Westbrook, OKC. Wall, Was. Paul, LA-C Rubio, Min. Harden, Hou. Green, G.S. Lillard, Por. James, Cle. Curry, G.S. Smith, N.OPhi. Lowry, Tor. Paylon, Orl. Jackson Det	72 80 77 74 76 82 81 75 76 79 77 77	839 834 789 738 657 612 598 512 514 527 502 494 467	11.7 10.4 10.2 10.0 8.6 7.5 7.4 6.8 6.8 6.7 6.5 6.4			
Rondo, Sac. Westbrook, OKC. Wall, Was. Paul, LA-C Rubio, Min. Harden, Hou. Green, G.S. Lillard, Por. James, Cle. Curry, G.S. Smith, N.OPhi. Lowry, Tor. Payton, Orl. Jackson, Det. Thomas, Bos.	72 80 77 74 76 82 81 75 76 79 77 77 73 79 82	839 834 789 738 657 612 598 512 514 527 502 494 467 492 509	11.7 10.4 10.2 10.0 8.6 7.5 7.4 6.8 6.7 6.5 6.4 6.4 6.2 6.2			
Rondo, Sac. Westbrook, OKC. Wall, Was. Paul, LA-C Rubio, Min. Harden, Hou. Green, G.S. Lillard, Por. James, Cle. Curry, G.S. Smith, N.OPhi. Lowry, Tor. Payton, Orl. Jackson, Det. Thomas, Bos. Holiday, N.O.	72 80 77 74 76 82 81 75 76 79 77 77 73 79 82 65	839 834 789 738 657 612 598 512 514 527 502 494 467 492 509 391	11.7 10.4 10.2 10.0 8.6 7.5 7.4 6.8 6.7 6.5 6.4 6.2 6.2 6.0			
Rondo, Sac. Westbrook, OKC. Wall, Was. Paul, LA-C Rubio, Min. Harden, Hou. Green, G.S. Lillard, Por. James, Cle. Curry, G.S. Smith, N.OPhi. Lowry, Tor. Payton, Orl. Jackson, Det. Thomas, Bos. Holiday, N.O. Teague, Atl.	72 80 77 74 76 82 81 75 76 79 77 77 73 79 82 65 79	839 834 789 738 657 612 598 512 514 527 502 494 467 492 509 391 470	11.7 10.4 10.2 10.0 8.6 7.5 7.4 6.8 6.7 6.5 6.4 6.2 6.2 6.0 5.9			
Rondo, Sac. Westbrook, OKC. Wall, Was. Paul, LA-C Rubio, Min. Harden, Hou. Green, G.S. Lillard, Por. James, Cle. Curry, G.S. Smith, N.OPhi. Lowry, Tor. Payton, Orl. Jackson, Det. Thomas, Bos. Holiday, N.O.	72 80 77 74 76 82 81 75 76 79 77 77 73 79 82 65	839 834 789 738 657 612 598 512 514 527 502 494 467 492 509 391	11.7 10.4 10.2 10.0 8.6 7.5 7.4 6.8 6.7 6.5 6.4 6.2 6.2 6.0			
Rondo, Sac. Westbrook, OKC. Wall, Was. Paul, LA-C Rubio, Min. Harden, Hou. Green, G.S. Lillard, Por. James, Cle. Curry, G.S. Smith, N.OPhi. Lowry, Tor. Payton, Orl. Jackson, Det. Thomas, Bos. Holiday, N.O. Teague, Atl. Dragie, Mia.	72 80 77 74 76 82 81 75 76 79 77 73 79 82 65 79 72	839 834 789 738 657 612 598 512 514 527 502 494 467 492 509 391 470 419	11.7 10.4 10.2 10.0 8.6 7.5 7.4 6.8 6.7 6.5 6.4 6.4 6.2 6.2 6.0 5.9 5.8			
Rondo, Sac. Westbrook, OKC. Wall, Was. Paul, LA-C Rubio, Min. Harden, Hou. Green, G.S. Lillard, Por. James, Cle. Curry, G.S. Smith, N.OPhi. Lowry, Tor. Payton, Orl. Jackson, Det. Thomas, Bos. Holiday, N.O. Teague, Atl. Dragic, Mia. Williams, Dal.	72 80 77 74 76 82 81 75 76 79 77 77 73 79 82 65 79 72 65	839 834 789 738 657 612 598 512 514 527 502 494 467 492 509 391 470 419 378	11.7 10.4 10.2 10.0 8.6 7.5 7.4 6.8 6.7 6.5 6.4 6.2 6.2 6.2 6.0 5.8 5.8			
Rondo, Sac. Westbrook, OKC. Wall, Was. Paul, LA-C Rubio, Min. Harden, Hou. Green, G.S. Lillard, Por. James, Cle. Curry, G.S. Smith, N.OPhi. Lowry, Tor. Payton, Orl. Jackson, Det. Thomas, Bos. Holiday, N.O. Teague, Atl. Dragie, Mia.	72 80 77 74 76 82 81 75 76 79 77 73 79 82 65 79 72	839 834 789 738 657 612 598 512 514 527 502 494 467 492 509 391 470 419	11.7 10.4 10.2 10.0 8.6 7.5 7.4 6.8 6.7 6.5 6.4 6.4 6.2 6.2 6.0 5.9 5.8			

FIELD COAL DOT		F0.4	DOT	
FIELD GOAL PCT.	FG	FGA	PCT	
Jordan, LA-C	357	508	.703	
Howard, Hou.	372	600	620	
noward, nou.			.620	
Whiteside, Mia.	413	682	.606	
Kanter OKC	414	719	.576	
Whiteside, Mia. Kanter, OKC. Gortat, Was.				
Gortat, was.	433	764	.567	
Valanciunas, Tor.	303	536	.565	
	349	000	.000	
Faried, Den.		626	.558	
Towns, Min. Lopez, N.Y.	625	1153	.542	
Long NV	357	662	.539	
Lopez, IV. T.	337		.559	
Dieng, Min.	308	579	.532	
0.				
A DT FIELD COAL DOT	050	004	DOT	
3-PT FIELD GOAL PCT.	3FG	3GA	PCT	
Redick, LA-C	200	421	.475	
	402	886	.454	
Curry, G.S.			.404	
Leonard, S.A. Bayless, Mil.	129	291	.443	
Rayless Mil	101	231	.437	
M.D. W.O.				
McDermott, Chi.	110	259	.425	
K. Thompson, G.S.	276	650 238	.425	
Dudley Wee	100	220	.420	
Dudley, Was.		230		
McCollum, Por.	197	472	.417	
Parsons, Dal.	104	251	.414	
alsons, Dal.			-717	
Calderon, N.Y.	84	203	.414	
EDEE TUDOW DCT	FT	FTA	DCT	ĺ
FREE THROW PCT.			PCT	
Curry, G.S.	363	400	.908	
Crawford, LA-C	245	271	.904	
		2/1		
Durant, OKC.	447	498	.898	
Paul, LA-C	294	328	.896	
	250			
Nowitzki, Dal.		280	.893	
Lillard, Por.	414	464	.892	
Martin, MinS.A.	153	172	.890	
Middleton, Mil.	277	312	.888	
Redick, LA-C	182	205	.888	
Irving, Cle.	169	191	.885	
II VIII U. CIE.	109	191	.000	
	G	STI	ΔVG	_
STEALS PER GAME	G	STL	AVG	
STEALS PER GAME Curry, G.S.	79	169	2.14	
STEALS PER GAME Curry, G.S. Rubio, Min	79	169	2.14	
STEALS PER GAME Curry, G.S. Rubio, Min	79 76	169 162	2.14 2.13	
STEALS PER GAME Curry, G.S. Rubio, Min. Paul J.A-C	79 76 74	169 162	2.14 2.13 2.05	
STEALS PER GAME Curry, G.S. Rubio, Min. Paul J.A-C	79 76	169 162	2.14 2.13	
STEALS PER GAME Curry, G.S. Rubio, Min. Paul, LA-C Lowry, Tor.	79 76 74 77	169 162 152 158	2.14 2.13 2.05 2.05	
STEALS PER GAME Curry, G.S. Rubio, Min. Paul, LA-C Lowry, Tor. Westbrook, OKC.	79 76 74 77 80	169 162 152 158 163	2.14 2.13 2.05 2.05 2.04	
STEALS PER GAME Curry, G.S. Rubio, Min. Paul, LA-C Lowry, Tor. Westbrook, OKC. Ariza, Hou.	79 76 74 77 80	169 162 152 158 163 160	2.14 2.13 2.05 2.05 2.04 1.98	
STEALS PER GAME Curry, G.S. Rubio, Min. Paul, LA-C Lowry, Tor. Westbrook, OKC. Ariza, Hou.	79 76 74 77 80	169 162 152 158 163	2.14 2.13 2.05 2.05 2.04 1.98	
STEALS PER GAME Curry, G.S. Rubio, Min. Paul, LA-C Lowry, Tor. Westbrook, OKC. Ariza, Hou.	79 76 74 77 80 81 72	169 162 152 158 163 160 141	2.14 2.13 2.05 2.05 2.04 1.98 1.96	
STEALS PER GAME Curry, G.S. Rubio, Min. Paul, LA-C Lowry, Tor. Westbrook, OKC. Ariza, Hou. Rondo, Sac. Wall, Was.	79 76 74 77 80 81 72 77	169 162 152 158 163 160 141 145	2.14 2.13 2.05 2.05 2.04 1.98 1.96 1.88	
STEALS PER GAME Curry, G.S. Rubio, Min. Paul, LA-C Lowry, Tor. Westbrook, OKC. Ariza, Hou. Rondo, Sac. Wall, Was. George, Ind.	79 76 74 77 80 81 72 77 81	169 162 152 158 163 160 141 145	2.14 2.13 2.05 2.05 2.04 1.98 1.96 1.88 1.88	
STEALS PER GAME Curry, G.S. Rubio, Min. Paul, LA-C Lowry, Tor. Westbrook, OKC. Ariza, Hou. Rondo, Sac. Wall, Was. George, Ind.	79 76 74 77 80 81 72 77	169 162 152 158 163 160 141 145	2.14 2.13 2.05 2.05 2.04 1.98 1.96 1.88 1.88	
STEALS PER GAME Curry, G.S. Rubio, Min. Paul, LA-C Lowry, Tor. Westbrook, OKC. Ariza, Hou. Rondo, Sac. Wall, Was.	79 76 74 77 80 81 72 77 81	169 162 152 158 163 160 141 145	2.14 2.13 2.05 2.05 2.04 1.98 1.96 1.88	
STEALS PER GAME Curry, G.S. Rubio, Min. Paul, LA-C Lowry, Tor. Westbrook, OKC. Ariza, Hou. Rondo, Sac. Wall, Was. George, Ind. Ellis, Ind.	79 76 74 77 80 81 72 77 81 81	169 162 152 158 163 160 141 145 152 150	2.14 2.13 2.05 2.05 2.04 1.98 1.96 1.88 1.88	
STEALS PER GAME Curry, G.S. Rubio, Min. Paul, LA-C Lowry, Tor. Westbrook, OKC. Ariza, Hou. Rondo, Sac. Wall, Was. George, Ind.	79 76 74 77 80 81 72 77 81 81	169 162 152 158 163 160 141 145	2.14 2.13 2.05 2.05 2.04 1.98 1.96 1.88 1.88	
STEALS PER GAME Curry, G.S. Rubio, Min. Paul, LA-C Lowry, Tor. Westbrook, OKC. Ariza, Hou. Rondo, Sac. Wall, Was. George, Ind. Ellis, Ind. BLOCKS PER GAME	79 76 74 77 80 81 72 77 81 81	169 162 152 158 163 160 141 145 152 150	2.14 2.13 2.05 2.05 2.04 1.98 1.96 1.88 1.88 1.85	
STEALS PER GAME Curry, G.S. Rubio, Min. Paul, LA-C Lowry, Tor. Westbrook, OKC. Ariza, Hou. Rondo, Sac. Wall, Was. George, Ind. Ellis, Ind. BLOCKS PER GAME Whiteside, Mia.	79 76 74 77 80 81 72 77 81 81 81	169 162 152 158 163 160 141 145 152 150 BLK 269	2.14 2.13 2.05 2.05 2.04 1.98 1.96 1.88 1.85 AVG 3.68	
STEALS PER GAME Curry, G.S. Rubio, Min. Paul, LA-C Lowry, Tor. Westbrook, OKC. Ariza, Hou. Rondo, Sac. Wall, Was. George, Ind. Ellis, Ind. BLOCKS PER GAME Whiteside, Mia. Jordan, LA-C	79 76 74 77 80 81 72 77 81 81 81	169 162 152 158 163 160 141 145 152 150 BLK 269 177	2.14 2.13 2.05 2.05 2.04 1.98 1.96 1.88 1.85 AVG 3.68 2.30	
STEALS PER GAME Curry, G.S. Rubio, Min. Paul, LA-C Lowry, Tor. Westbrook, OKC. Ariza, Hou. Rondo, Sac. Wall, Was. George, Ind. Ellis, Ind. BLOCKS PER GAME Whiteside, Mia. Jordan, LA-C Gobert. Utah	79 76 74 77 80 81 72 77 81 81 81	169 162 152 158 163 160 141 145 152 150 BLK 269	2.14 2.13 2.05 2.05 2.04 1.98 1.96 1.88 1.85 AVG 3.68	
STEALS PER GAME Curry, G.S. Rubio, Min. Paul, LA-C Lowry, Tor. Westbrook, OKC. Ariza, Hou. Rondo, Sac. Wall, Was. George, Ind. Ellis, Ind. BLOCKS PER GAME Whiteside, Mia. Jordan, LA-C Gobert. Utah	79 76 74 77 80 81 72 77 81 81 81 G 73 77 61	169 162 152 158 163 160 141 145 152 150 BLK 269 177 135	2.14 2.13 2.05 2.05 2.04 1.98 1.96 1.88 1.85 AVG 3.68 2.30 2.21	
STEALS PER GAME Curry, G.S. Rubio, Min. Paul, LA-C Lowry, Tor. Westbrook, OKC. Ariza, Hou. Rondo, Sac. Wall, Was. George, Ind. Ellis, Ind. BLOCKS PER GAME Whiteside, Mia. Jordan, LA-C Gobert, Utah Davis, N.O.	79 76 74 77 80 81 72 77 81 81 81 G 73 77 61 61	169 162 152 158 163 160 141 145 152 150 BLK 269 177 135 125	2.14 2.13 2.05 2.05 2.04 1.98 1.96 1.88 1.85 AVG 3.68 2.30 2.21 2.05	
STEALS PER GAME Curry, G.S. Rubio, Min. Paul, LA-C Lowry, Tor. Westbrook, OKC. Ariza, Hou. Rondo, Sac. Wall, Was. George, Ind. Ellis, Ind. BLOCKS PER GAME Whiteside, Mia. Jordan, LA-C Gobert, Utah Davis, N.O. Gasol, Chi.	79 76 74 77 80 81 72 77 81 81 81 G 73 77 61 61 72	169 162 152 158 163 160 141 145 152 150 BLK 269 177 135	2.14 2.13 2.05 2.05 2.04 1.98 1.96 1.88 1.85 AVG 3.68 2.30 2.21 2.05 2.03	
STEALS PER GAME Curry, G.S. Rubio, Min. Paul, LA-C Lowry, Tor. Westbrook, OKC. Ariza, Hou. Rondo, Sac. Wall, Was. George, Ind. Ellis, Ind. BLOCKS PER GAME Whiteside, Mia. Jordan, LA-C Gobert, Utah Davis, N.O. Gasol, Chi.	79 76 74 77 80 81 72 77 81 81 81 G 73 77 61 61 72	169 162 152 158 163 160 141 145 152 150 BLK 269 177 135 125 146	2.14 2.13 2.05 2.05 2.04 1.98 1.96 1.88 1.85 AVG 3.68 2.30 2.21 2.05 2.03	
STEALS PER GAME Curry, G.S. Rubio, Min. Paul, LA-C Lowry, Tor. Westbrook, OKC. Ariza, Hou. Rondo, Sac. Wall, Was. George, Ind. Ellis, Ind. BLOCKS PER GAME Whiteside, Mia. Jordan, LA-C Gobert, Utah Davis, N.O. Gasol, Chi. Ibaka, OKC.	79 76 74 77 80 81 72 77 81 81 81 73 77 61 61 72 78	169 162 152 158 163 160 141 145 152 150 BLK 269 177 135 125 146 148	2.14 2.13 2.05 2.05 2.04 1.98 1.96 1.88 1.85 AVG 3.68 2.30 2.21 2.05 2.03 1.90	
STEALS PER GAME Curry, G.S. Rubio, Min. Paul, LA-C Lowry, Tor. Westbrook, OKC. Ariza, Hou. Rondo, Sac. Wall, Was. George, Ind. Ellis, Ind. BLOCKS PER GAME Whiteside, Mia. Jordan, LA-C Gobert, Utah Davis, N.O. Gasol, Chi. Ibaka, OKC. Porzinojis, N.Y.	79 76 74 77 80 81 72 77 81 81 61 73 77 61 72 78 72	169 162 152 158 163 160 141 145 152 150 BLK 269 177 135 125 146 148 134	2.14 2.13 2.05 2.04 1.98 1.96 1.88 1.85 AVG 3.68 2.30 2.21 2.05 2.03 1.90 1.86	
STEALS PER GAME Curry, G.S. Rubio, Min. Paul, LA-C Lowry, Tor. Westbrook, OKC. Ariza, Hou. Rondo, Sac. Wall, Was. George, Ind. Ellis, Ind. BLOCKS PER GAME Whiteside, Mia. Jordan, LA-C Gobert, Utah Davis, N.O. Gasol, Chi. Ibaka, OKC. Porzinojis, N.Y.	79 76 74 77 80 81 72 77 81 81 G 73 77 61 61 72 78 72 81	169 162 152 158 163 160 141 145 152 150 BLK 269 177 135 125 146 148 134 139	2.14 2.13 2.05 2.04 1.98 1.96 1.88 1.85 AVG 3.68 2.30 2.21 2.05 2.03 1.90 1.86	
STEALS PER GAME Curry, G.S. Rubio, Min. Paul, LA-C Lowry, Tor. Westbrook, OKC. Ariza, Hou. Rondo, Sac. Wall, Was. George, Ind. Ellis, Ind. BLOCKS PER GAME Whiteside, Mia. Jordan, LA-C Gobert, Utah Davis, N.O. Gasol, Chi. Ibaka, OKC. Porzinojis, N.Y.	79 76 74 77 80 81 72 77 81 81 G 73 77 61 61 72 78 72 81	169 162 152 158 163 160 141 145 152 150 BLK 269 177 135 125 146 148 134 139	2.14 2.13 2.05 2.04 1.98 1.96 1.88 1.85 AVG 3.68 2.30 2.21 2.05 2.03 1.90 1.86	
STEALS PER GAME Curry, G.S. Rubio, Min. Paul, LA-C Lowry, Tor. Westbrook, OKC. Ariza, Hou. Rondo, Sac. Wall, Was. George, Ind. Ellis, Ind. BLOCKS PER GAME Whiteside, Mia. Jordan, LA-C Gobert, Utah Davis, N.O. Gasol, Chi. Ibaka, OKC. Porzinojis, N.Y.	79 76 74 77 80 81 72 77 81 81 G 73 77 61 61 72 78 72 81	169 162 152 158 163 160 141 145 152 150 BLK 269 177 135 125 146 148 134 139 124	2.14 2.13 2.05 2.04 1.98 1.96 1.88 1.85 AVG 3.68 2.30 2.21 2.05 2.03 1.90 1.86	
STEALS PER GAME Curry, G.S. Rubio, Min. Paul, LA-C Lowry, Tor. Westbrook, OKC. Ariza, Hou. Rondo, Sac. Wall, Was. George, Ind. Ellis, Ind. BLOCKS PER GAME Whiteside, Mia. Jordan, LA-C Gobert, Utah Davis, N.O. Gasol, Chi. Ibaka, OKC.	79 76 74 77 80 81 72 77 81 81 61 73 77 61 72 78 72	169 162 152 158 163 160 141 145 152 150 BLK 269 177 135 125 146 148 134 139	2.14 2.13 2.05 2.05 2.04 1.98 1.96 1.88 1.85 AVG 3.68 2.30 2.21 2.05 2.03 1.90	
STEALS PER GAME Curry, G.S. Rubio, Min. Paul, LA-C Lowry, Tor. Westbrook, OKC. Ariza, Hou. Rondo, Sac. Wall, Was. George, Ind. Ellis, Ind. BLOCKS PER GAME Whiteside, Mia. Jordan, LA-C Gobert, Utah Davis, N.O. Gasol, Chi. Ibaka, OKC. Porzinojis, N.Y.	79 76 74 77 80 81 72 77 81 81 61 61 72 78 72 78 72 81 72 81	169 162 152 158 163 160 141 145 152 150 BLK 269 177 135 125 146 148 134 139 124	2.14 2.13 2.05 2.04 1.98 1.96 1.88 1.85 AVG 3.68 2.30 2.21 2.05 2.03 1.90 1.86	
STEALS PER GAME Curry, G.S. Rubio, Min. Paul, LA-C Lowry, Tor. Westbrook, OKC. Ariza, Hou. Rondo, Sac. Wall, Was. George, Ind. Ellis, Ind. BLOCKS PER GAME Whiteside, Mia. Jordan, LA-C Gobert, Utah Davis, N.O. Gasol, Chi. Ibaka, OKC. Porzingis, N.Y. Millsap, Att. Lopez, Bkn. Towns, Min.	79 76 74 77 80 81 72 77 81 81 61 61 72 78 72 78 72 81 72 81	169 162 152 158 163 160 141 145 152 150 BLK 269 177 135 125 146 148 134 139 124 138	2.14 2.13 2.05 2.05 2.04 1.96 1.88 1.85 AVG 3.68 2.30 2.21 2.05 2.03 1.96 1.86 1.85	
STEALS PER GAME Curry, G.S. Rubio, Min. Paul, LA-C Lowry, Tor. Westbrook, OKC. Ariza, Hou. Rondo, Sac. Wall, Was. George, Ind. Ellis, Ind. BLOCKS PER GAME Whiteside, Mia. Jordan, LA-C Gobert, Utah Davis, N.O. Gasol, Chi. Ibaka, OKC. Porzingis, N.Y. Millsap, Att. Lopez, Bkn. Towns, Min.	79 76 74 77 80 81 72 77 81 81 81 61 61 72 78 72 78 81 73 82 6	169 162 152 158 163 160 141 145 150 BLK 269 177 135 125 146 148 134 139 124 138	2.14 2.13 2.05 2.05 2.04 1.96 1.88 1.88 1.85 3.68 2.30 2.21 2.05 2.03 1.90 1.86 1.72 1.70 1.68	
STEALS PER GAME Curry, G.S. Rubio, Min. Paul, LA-C Lowry, Tor. Westbrook, OKC. Ariza, Hou. Rondo, Sac. Wall, Was. George, Ind. Ellis, Ind. BLOCKS PER GAME Whiteside, Mia. Jordan, LA-C Gobert, Utah Davis, N.O. Gasol, Chi. Ibaka, OKC. Porzingis, N.Y. Millsap, Atl. Lopez, Bkn. Towns, Min.	79 76 74 77 80 81 72 77 81 81 61 61 72 78 73 77 61 61 62 78 78 72 88 62 66	169 162 152 158 163 160 141 145 152 150 BLK 269 177 135 125 146 148 134 139 124 138	2.14 2.13 2.05 2.05 2.04 1.96 1.88 1.85 AVG 3.68 2.30 2.21 2.05 2.03 1.90 1.86 1.72 1.72 1.72 1.68	
STEALS PER GAME Curry, G.S. Rubio, Min. Paul, LA-C Lowry, Tor. Westbrook, OKC. Ariza, Hou. Rondo, Sac. Wall, Was. George, Ind. Ellis, Ind. BLOCKS PER GAME Whiteside, Mia. Jordan, LA-C Gobert, Utah Davis, N.O. Gasol, Chi. Ibaka, OKC. Porzingis, N.Y. Millsap, Atl. Lopez, Bkn. Towns, Min.	79 76 74 77 80 81 72 77 81 81 61 61 72 78 73 77 61 61 62 78 78 72 88 62 66	169 162 152 158 163 160 141 145 152 150 BLK 269 177 135 125 146 148 134 139 124 138	2.14 2.13 2.05 2.05 2.04 1.96 1.88 1.85 AVG 3.68 2.30 2.21 2.05 2.03 1.90 1.86 1.72 1.72 1.72 1.68	
STEALS PER GAME Curry, G.S. Rubio, Min. Paul, LA-C Lowry, Tor. Westbrook, OKC. Ariza, Hou. Rondo, Sac. Wall, Was. George, Ind. Ellis, Ind. BLOCKS PER GAME Whiteside, Mia. Jordan, LA-C Gobert, Utah Davis, N.O. Gasol, Chi. Ibaka, OKC. Porzingis, N.Y. Millsap, Atl. Lopez, Bkn. Towns, Min. MINUTES PER GAME Harden, Hou. Lowry, Tor.	79 76 74 77 80 81 81 81 81 6 6 73 77 76 61 61 61 72 81 81 81	169 162 152 158 163 160 141 145 150 150 BLK 269 177 135 125 146 148 139 124 139 124 139 124 139 124 139	2.14 2.13 2.05 2.05 2.04 1.96 1.88 1.85 AVG 3.68 2.30 2.21 2.05 2.03 1.90 1.86 1.72 1.70 1.68 AVG 38.1 37.0	
STEALS PER GAME Curry, G.S. Rubio, Min. Paul, LA-C Lowry, Tor. Westbrook, OKC. Ariza, Hou. Rondo, Sac. Wall, Was. George, Ind. Ellis, Ind. BLOCKS PER GAME Whiteside, Mia. Jordan, LA-C Gobert, Utah Davis, N.O. Gasol, Chi. Ibaka, OKC. Porzingis, N.Y. Millsap, Atl. Lopez, Bkn. Towns, Min. MINUTES PER GAME Harden, Hou. Lowry, Tor. Butler, Chi.	79 76 77 80 81 77 81 81 72 77 81 81 81 61 72 78 81 73 77 61 61 62 78 82 62 82 77 67	169 162 152 158 163 160 141 145 152 150 BLK 269 177 135 125 148 134 139 124 138 MIN 3125 2851 2474	2.14 2.13 2.05 2.05 2.04 1.96 1.88 1.85 AVG 3.68 2.30 2.21 2.05 2.03 1.90 1.86 1.72 1.70 1.68 AVG 38.1 37.0	
STEALS PER GAME Curry, G.S. Rubio, Min. Paul, LA-C Lowry, Tor. Westbrook, OKC. Ariza, Hou. Rondo, Sac. Wall, Was. George, Ind. Ellis, Ind. BLOCKS PER GAME Whiteside, Mia. Jordan, LA-C Gobert, Utah Davis, N.O. Gasol, Chi. Ibaka, OKC. Porzingis, N.Y. Millsap, Atl. Lopez, Bkn. Towns, Min. MINUTES PER GAME Harden, Hou. Lowry, Tor. Butler, Chi.	79 76 74 77 80 81 81 81 81 6 6 73 77 76 61 61 61 72 81 81 81	169 162 152 158 163 160 141 145 152 150 BLK 269 177 135 125 148 134 139 124 138 MIN 3125 2851 2474	2.14 2.13 2.05 2.05 2.04 1.96 1.88 1.85 AVG 3.68 2.30 2.21 2.05 2.03 1.90 1.86 1.72 1.70 1.68 AVG 38.1 37.0	
STEALS PER GAME Curry, G.S. Rubio, Min. Paul, LA-C Lowry, Tor. Westbrook, OKC. Ariza, Hou. Rondo, Sac. Wall, Was. George, Ind. Ellis, Ind. BLOCKS PER GAME Whiteside, Mia. Jordan, LA-C Gobert, Utah Davis, N.O. Gasol, Chi. Ibaka, OKC. Porzingis, N.Y. Millsap, Atl. Lopez, Bkn. Towns, Min. MINUTES PER GAME Harden, Hou. Lowy, Tor. Butler, Chi. Caldwell-Pope, Det.	79 76 74 74 77 80 81 72 77 81 81 81 61 72 73 77 61 61 72 81 73 77 82 82 77 67 67	169 162 152 158 163 160 141 145 150 BLK 269 177 135 125 146 148 134 139 124 138 MIN 3125 2851 2474 2789	2.14 2.13 2.05 2.05 2.04 1.96 1.88 1.85 AVG 3.68 2.30 2.21 2.05 2.03 1.90 1.86 1.72 1.72 1.70 1.68 AVG 38.1 37.0 36.9	
STEALS PER GAME Curry, G.S. Rubio, Min. Paul, LA-C Lowry, Tor. Westbrook, OKC. Ariza, Hou. Rondo, Sac. Wall, Was. George, Ind. Ellis, Ind. BLOCKS PER GAME Whiteside, Mia. Jordan, LA-C Gobert, Utah Davis, N.O. Gasol, Chi. Ibaka, OKC. Porzingis, N.Y. Millsap, Atl. Lopez, Bkn. Towns, Min. MINUTES PER GAME Harden, Hou. Lowry, Tor. Butler, Chi. Caldwell-Pope, Det. Hayward, Utah	79 76 74 77 80 81 72 77 81 81 81 73 77 61 61 72 78 82 6 82 77 66 80	169 162 152 158 163 160 141 145 150 BLK 269 177 135 146 148 139 124 139 124 138 MIN 3125 2851 2474 2789 2893	2.14 2.13 2.05 2.04 1.98 1.96 1.88 1.85 AVG 3.68 2.30 2.21 2.05 2.03 1.90 1.86 1.72 1.70 1.68 38.1 37.0 36.9 36.7 36.7 36.7 36.2	
STEALS PER GAME Curry, G.S. Rubio, Min. Paul, LA-C Lowry, Tor. Westbrook, OKC. Ariza, Hou. Rondo, Sac. Wall, Was. George, Ind. Ellis, Ind. BLOCKS PER GAME Whiteside, Mia. Jordan, LA-C Gobert, Utah Davis, N.O. Gasol, Chi. Ibaka, OKC. Porzingis, N.Y. Milisap, Att. Lopez, Bkn. Towns, Min. MINUTES PER GAME Harden, Hou. Lowry, Tor. Butler, Chi. Caldwell-Pope, Det. Hayward, Utah Wali, Was.	79 76 74 77 80 81 72 77 81 81 81 61 61 72 78 81 73 77 61 61 72 78 81 73 82 6 82 77 76 67 76 80 80 77	169 162 152 158 163 160 141 145 150 150 BLK 269 177 135 125 146 148 139 124 138 MIN 3125 2851 2474 2789 2893 2784	2.14 2.13 2.05 2.05 2.04 1.96 1.88 1.85 AVG 3.68 2.30 2.21 2.03 1.90 1.68 AVG 38.1 37.0 36.9 36.7 36.2	
STEALS PER GAME Curry, G.S. Rubio, Min. Paul, LA-C Lowry, Tor. Westbrook, OKC. Ariza, Hou. Rondo, Sac. Wall, Was. George, Ind. Ellis, Ind. BLOCKS PER GAME Whiteside, Mia. Jordan, LA-C Gobert, Utah Davis, N.O. Gasol, Chi. Ibaka, OKC. Porzingis, N.Y. Milisap, Att. Lopez, Bkn. Towns, Min. MINUTES PER GAME Harden, Hou. Lowry, Tor. Butler, Chi. Caldwell-Pope, Det. Hayward, Utah Wali, Was.	79 76 74 77 80 81 72 77 81 81 81 61 61 72 78 81 73 77 61 61 72 78 81 73 82 6 82 77 76 67 76 80 80 77	169 162 152 158 163 160 141 145 150 150 BLK 269 177 135 125 146 148 139 124 138 MIN 3125 2851 2474 2789 2893 2784	2.14 2.13 2.05 2.05 2.04 1.96 1.88 1.85 AVG 3.68 2.30 2.21 2.03 1.90 1.68 AVG 38.1 37.0 36.9 36.7 36.2	
STEALS PER GAME Curry, G.S. Rubio, Min. Paul, LA-C Lowry, Tor. Westbrook, OKC. Ariza, Hou. Rondo, Sac. Wall, Was. George, Ind. Ellis, Ind. BLOCKS PER GAME Whiteside, Mia. Jordan, LA-C Gobert, Utah Davis, N.O. Gasol, Chi. Ibaka, OKC. Porzingis, N.Y. Millsap, Atl. Lopez, Bkn. Towns, Min. MINUTES PER GAME Harden, Hou. Lowry, Tor. Butler, Chi. Caldwell-Pope, Det. Hayward, Utah Wall, Was. Middleton, Mil.	79 76 77 80 81 72 77 81 81 81 63 77 61 61 72 81 73 78 82 62 77 67 76 80 80 77 79	169 162 152 158 163 160 141 145 152 150 BLK 269 177 135 125 146 148 139 124 138 MIN 3125 2851 2474 2789 2893 2784 2852	2.14 2.13 2.05 2.05 2.04 1.96 1.88 1.85 AVG 3.68 2.30 2.21 2.05 2.03 1.90 1.86 1.72 1.70 1.68 AVG 38.1 37.0 36.7 36.2 36.2 36.2 36.2	
STEALS PER GAME Curry, G.S. Rubio, Min. Paul, LA-C Lowry, Tor. Westbrook, OKC. Ariza, Hou. Rondo, Sac. Wall, Was. George, Ind. Ellis, Ind. BLOCKS PER GAME Whiteside, Mia. Jordan, LA-C Gobert, Utah Davis, N.O. Gasol, Chi. Ibaka, OKC. Porzingis, N.Y. Millsap, Atl. Lopez, Bkn. Towns, Min. MINUTES PER GAME Harden, Hou. Lowry, Tor. Butler, Chi. Caldwell-Pope, Det. Hayward, Utah Wall, Was. Middleton, Mil. DeRozan, Tor.	79 76 74 77 80 81 72 77 81 81 81 62 73 77 61 61 72 78 82 6 82 77 66 80 77 79 78	169 162 152 158 163 160 141 145 150 BLK 269 177 135 146 148 139 124 139 124 138 139 124 2851 2474 2789 2784 2893 2784 2854	2.14 2.13 2.05 2.05 2.04 1.96 1.88 1.88 1.85 AVG 3.68 2.30 2.21 2.05 2.03 1.96 1.86 1.72 1.70 1.68 38.1 37.0 36.9 36.7 36.2 36.2 36.2 36.2 36.2 36.2 36.2 36.2	
STEALS PER GAME Curry, G.S. Rubio, Min. Paul, LA-C Lowry, Tor. Westbrook, OKC. Ariza, Hou. Rondo, Sac. Wall, Was. George, Ind. Ellis, Ind. BLOCKS PER GAME Whiteside, Mia. Jordan, LA-C Gobert, Utah Davis, N.O. Gasol, Chi. Ibaka, OKC. Porzingis, N.Y. Millsap, Atl. Lopez, Bkn. Towns, Min. MINUTES PER GAME Harden, Hou. Lowry, Tor. Butler, Chi. Caldwell-Pope, Det. Hayward, Utah Wall, Was. Middleton, Mil.	79 76 77 80 81 77 81 81 72 77 81 81 61 73 77 61 61 72 78 82 6 82 77 67 76 76 78 80 77 79 78 78	169 162 152 158 163 160 141 145 150 150 8LK 269 177 135 125 146 148 139 124 138 MIN 3125 2851 2474 2789 2893 2784 2893 2784 2804 2578	2.14 2.13 2.05 2.05 2.04 1.96 1.88 1.85 AVG 3.68 2.30 2.21 2.05 2.03 1.90 1.86 1.72 1.70 1.68 AVG 38.1 37.0 36.7 36.2 36.2 36.2 36.2	
STEALS PER GAME Curry, G.S. Rubio, Min. Paul, LA-C Lowry, Tor. Westbrook, OKC. Ariza, Hou. Rondo, Sac. Wall, Was. George, Ind. Ellis, Ind. BLOCKS PER GAME Whiteside, Mia. Jordan, LA-C Gobert, Utah Davis, N.O. Gasol, Chi. Ibaka, OKC. Porzingis, N.Y. Millisap, Att. Lopez, Bkn. Towns, Min. MINUTES PER GAME Harden, Hou. Lowry, Tor. Butler, Chi. Caldwell-Pope, Det. Hayward, Utah Wall, Was. Middleton, Mil. DeRozan, Tor. Durant, OKC.	79 76 77 80 81 77 81 81 72 77 81 81 61 73 77 61 61 72 78 82 6 82 77 67 76 76 78 80 77 79 78 78	169 162 152 158 163 160 141 145 150 150 8LK 269 177 135 125 146 148 139 124 138 MIN 3125 2851 2474 2789 2893 2784 2893 2784 2804 2578	2.14 2.13 2.05 2.05 2.04 1.96 1.88 1.85 AVG 3.68 2.30 2.21 2.05 2.03 1.90 1.86 1.72 1.70 1.68 AVG 38.1 37.0 36.9 36.7 36.2 36.2 36.2 36.2 36.2 35.9 35.8	
STEALS PER GAME Curry, G.S. Rubio, Min. Paul, LA-C Lowry, Tor. Westbrook, OKC. Ariza, Hou. Rondo, Sac. Wall, Was. George, Ind. Ellis, Ind. BLOCKS PER GAME Whiteside, Mia. Jordan, LA-C Gobert, Utah Davis, N.O. Gasol, Chi. Ibaka, OKC. Porzingis, N.Y. Millsap, Atl. Lopez, Bkn. Towns, Min. MINUTES PER GAME Harden, Hou. Lowry, Tor. Butler, Chi. Caldwell-Pope, Det. Hayward, Utah Wall, Was. Middleton, Mil. DeRozan, Tor.	79 76 74 77 80 81 72 77 81 81 81 62 73 77 61 61 72 78 82 6 82 77 66 80 77 79 78	169 162 152 158 163 160 141 145 150 BLK 269 177 135 146 148 139 124 139 124 138 139 124 2851 2474 2789 2784 2893 2784 2854	2.14 2.13 2.05 2.05 2.04 1.96 1.88 1.88 1.85 AVG 3.68 2.30 2.21 2.05 2.03 1.96 1.86 1.72 1.70 1.68 38.1 37.0 36.9 36.7 36.2 36.2 36.2 36.2 36.2 36.2 36.2 36.2	



OFFENSIVE/DEFENSIVE STATS

OFFENSIVE/DEFENSIVE STATS



TEAMS	ST	ΑТІ	ISTI	CS
-------	----	-----	------	----

		FIELI	D GOA	LS	3	-PT FG	S	FREE	THRO	WS	F	EBOUN	DS		M	ISCELI	LANEOL	JS		-SCO	RING-
TEAM	G	MADE	ATT.	PCT.	MADE	ATT.	PCT.	MADE	ATT.	PCT.	OFF.	DEF.	TOT.	AST	PF	DQ	STL	TO	BLK	PTS	AVG.
G.S.	82	3489	7159	.487	1077	2592	.416	1366	1790	.763	816	2972	3788	2373	1701	9	689	1245	498	9421	114.9
OKC.	82	3372	7082	.476	678	1946	.348	1616	2067	.782	1071	2916	3987	1883	1691	7	603	1305	487	9038	110.2
Sac.	82	3283	7083	.464	660	1839	.359	1514	2089	.725	868	2760	3628	2009	1676	12	733	1326	368	8740	106.6
Hou.	82	3094	6847	.452	878	2533	.347	1671	2407	.694	930	2601	3531	1821	1790	12	821	1307	430	8737	106.5
Bos.	82	3216	7318	.439	717	2142	.335	1520	1929	.788	950	2733	3683	1981	1796	17	752	1127	348	8669	105.7
Port.	82	3167	7040	.450	864	2335	.370	1424	1889	.754	948	2782	3730	1748	1782	12	562	1200	380	8622	105.1
LA-C	82	3141	6759	.465	797	2190	.364	1490	2152	.692	721	2727	3448	1873	1746	5	709	1063	460	8569	104.5
Clev.	82	3171	6888	.460	880	2428	.362	1333	1783	.748	873	2777	3650	1861	1666	4	551	1114	317	8555	104.3
Wash.	82	3238	7033	.460	709	1983	.358	1349	1849	.730	743	2688	3431	2005	1708	8	708	1186	323	8534	104.1
S.A.	82	3289	6797	.484	570	1518	.375	1342	1672	.803	770	2831	3601	2010	1433	1	677	1071	485	8490	103.5
Cha.	82	3036	6922	.439	873	2410	.362	1534	1941	.790	734	2869	3603	1778	1487	10	595	1029	438	8479	103.4
Atl.	82	3168	6923	.458	815	2326	.350	1282	1638	.783	679	2772	3451	2100	1570	8	747	1226	486	8433	102.8
N.O.	82	3153	7040	.448	702	1952	.360	1415	1823	.776	782	2712	3494	1818	1713	6	633	1102	342	8423	102.7
Tor.	82	3006	6669	.451	708	1915	.370	1702	2190	.777	836	2724	3560	1536	1610	6	636	1073	449	8422	102.7
Minn.	82	3095	6668	.464	455	1347	.338	1753	2213	.792	821	2587	3408	1916	1696	7	656	1231	375	8398	102.4
Dall.	82	3064	6900	.444	806	2342	.344	1454	1831	.794	751	2781	3532	1813	1595	4	560	1047	306	8388	102.3
Ind.	82	3142	6985	.450	663	1889	.351	1430	1872	.764	847	2779	3626	1741	1641	7	742	1219	391	8377	102.2
Orl.	82	3242	7120	.455	636	1818	.350	1249	1649	.757	843	2709	3552	1933	1701	13	673	1155	417	8369	102.1
Det.	82	3111	7087	.439	740	2148	.345	1399	2095	.668	1021	2777	3798	1594	1557	5	573	1110	304	8361	102.0
Den.	82	3093	7003	.442	656	1943	.338	1513	1974	.766	941	2718	3659	1858	1723	8	609	1202	395	8355	101.9
Chi.	82	3165	7170	.441	651	1753	.371	1354	1720	.787	907	2889	3796	1870	1545	6	495	1141	470	8335	101.6
Phoe.	82	3051	7018	.435	738	2118	.348	1431	1905	.751	943	2733	3676	1701	1858	17	632	1410	313	8271	100.9
Miami	82	3150	6697	.470	498	1480	.336	1406	1889	.744	807	2811	3618	1709	1502	4	553	1155	531	8204	100.0
Mem.	82	3019	6859	.440	504	1521	.331	1584	2024	.783	916	2497	3413	1697	1783	4	724	1090	350	8126	99.1
Milw.	82	3145	6740	.467	440	1277	.345	1392	1863	.747	858	2559	3417	1895	1695	11	672	1247	475	8122	99.0
Bkn.	82	3136	6920	.453	531	1508	.352	1286	1699	.757	863	2614	3477	1829	1476	7	627	1212	332	8089	98.6
N.Y.	82	3022	6886	.439	610	1762	.346	1411	1753	.805	850	2788	3638	1682	1616	13	467	1099	466	8065	98.4
Utah	82	2957	6593	.449	694	1955	.355	1402	1885	.744	880	2665	3545	1554	1655	.9	631	1224	425	8010	97.7
Phil.	82	2970	6887	.431	764	2255	.339	1284	1850	.694	777	2605	3382	1765	1780	10	680	1343	495	7988	97.4
LA-L	82	2880	6956	.414	639	2016	.317	1583	2028	.781	878	2645	3523	1478	1662	10	593	1124	337	7982	97.3

OPPO	ONE	YTS'	ST	ATIS	TICS																
		FIEL	D GOA	LS	3-	PT FC	S	FREE	THRO	OWS	R	BOUN	DS		N	MISCEL	LANEOU	S		-SCOF	RING-
TEAM S.A. Utah Tor. Clev. Miami Atl. LA-C Ind.	G 2928 2920 2991 3019 3054 3046 3015 3065	6709 6549 6732 6736 6914 7058 6946 6962	ATT. 436 .446 .444 .448 .442 .432 .434 .440	PCT. 541 649 717 647 605 679 645 679	MADE 1634 1819 1922 1862 1742 2008 1910 2035	ATT .331 .357 .373 .347 .347 .338 .338 .334	1221 1374 1354 1378 1356 1366 1543 1428	MADE 1611 1842 1809 1855 1761 1810 2055 1901	ATT. .758 .746 .748 .743 .770 .755 .751	PCT. 747 764 782 760 803 944 968 877	OFF. 2576 2522 2561 2604 2580 2869 2861 2774	DEF. 3323 3286 3343 3364 3383 3813 3829 3651	TOT. 1707 1568 1781 1756 1657 1808 1740 1707	AST 1597 1629 1801 1690 1608 1500 1842 1676	PF 3 12 10 13 10 5 11	592 652 534 590 612 706 583 634	1214 1146 1094 1092 1060 1324 1260 1297	317 385 442 362 337 411 259 366	7618 7863 8053 8063 8069 8137 8218 8237	92.9 95.9 98.2 98.3 98.4 99.2 100.2 100.5	AVG. +10.6 +1.8 +4.5 +6.0 +1.6 +3.6 +4.3 +1.7
Cha. N.Y. Mem. Det. Bos. Dall. OKC. Chi. Milw. Orl. G.S. Port. Wash. Den. Minn. Bkn. N.O. LA-L Phoe. Phill. Sac.	3098 31147 3182 3075 3144 3150 3234 3097 3150 3188 3170 3182 3276 3290 3218 3200 3218 3208 3253 3327	6971 7035 6459 6903 6973 6973 7171 6850 6945 6868 6904 6962 6984 6962 6984 6977 7023 6870 7023	444 443 456 461 441 451 438 441 454 460 435 453 462 461 471 479 468 473 467 467 462	726 626 797 596 643 743 667 651 765 640 700 737 754 742 775 796 754 700 770 638	2080 1837 2185 1679 1911 2170 1949 1885 2171 2041 1928 1888 1987 2034 2089 2100 2206 2043 2014 11776 2293	.349 .341 .365 .336 .342 .345 .352 .371 .371 .371 .355 .369 .369 .347 .359 .369 .369	1334 1435 1619 1351 1613 1382 1474 1337 1506 1470 1523 1562 1498 1491 1394 1427 1525 1544 1420 1631 1683 1450	1735 1904 2107 1726 2136 1873 1950 1813 1961 1971 2013 2129 1947 1952 168 2018 2018 2177 2177 2141 1902	.769 .754 .768 .755 .738 .755 .737 .768 .746 .757 .763 .757 .763 .757 .763 .757 .763 .757 .763	726 890 725 932 868 923 969 942 832 937 773 779 877 840 970 730 730 897 813 913	2936 2733 2711 2763 2838 2887 2373 2798 2583 2800 2662 2716 2858 2700 2558 2719 2690 2912 2915 2770 2987 2765	3662 3623 3541 3488 3770 3755 3296 3767 3525 3632 3599 3583 3631 3499 3435 3559 3642 3812 3583 3900 3691	1901 1703 1792 1766 1716 1800 1767 1848 2013 1899 1823 1770 1846 1924 1857 2006 2015 1899 2022 1836 1919	1670 1520 1732 1773 1718 1757 1653 1535 1600 1497 1627 1768 1510 1712 1768 1510 1847 1633 1770 1857 1871 1871	969910912168746812411653910	553 589 576 583 622 617 719 655 679 620 710 638 720 638 720 617 782 711 722	1102 927 1327 1099 1348 1142 1068 974 1269 1240 1185 1185 1122 1220 1210 1361 1162 1361 1162 1361 1162 1361 1162 1361 1162	448 343 469 363 373 465 462 448 336 424 356 517 427 430 448 449 449 449 4437	8256 8289 8310 8311 8406 8413 8446 8465 8505 8539 8554 8575 8608 8692 8721 8734 8766 8817 8843	100.7 101.1 101.3 101.4 102.5 102.6 103.7 103.7 104.1 104.3 105.0 106.0 106.0 106.0 106.4 106.5 106.9	+2.7 -2.2 +0.6 +3.2 -0.3 -1.5 -1.6 +10.8 +0.5 -3.1 -3.5 -7.4 +0.2 -3.6 -6.7 -10.2 -3.6

MISCELLANEOUS TEAM STATISTICS POINTS FIELD GOAL TURNOVERS REBOUND

	PER (SAME	PERCE	NTAGE	PER C	SAME	PER	RCENTA	GES	100	PTS.	GAN	IES	OR L	ESS	OR	MORE
TFAM	OWN	OPP.	OWN	OPP.	OWN	OPP.	OFF.	DEF.	TOT.	OWN	OPP.	W		W		W	
Atlanta	102.8	99.2	.458	.432*	15.0	16.1	.191	.746	.469	34	42	0	5	5	7	29	17
Boston	105.7	102.5	.439	.441	13.7	16.4	.251	746	.498	22	36	1	2	5	7	26	13
Brooklyn	98.6	106.0	.453	.479	14.8	14.2	.251 .241	.746 .757	.499	22 44	16	1	2	7	4	26 6	13 34
Charlotte	103.4	100.7	.439	.444	12.5*	13.4	.200	.798*	.499	34	41	5	ō	6	5	25	17
Chicago	101.6	103.1	.441	.441	13.9	11.9	.245	.749	.497	36	28	2	4	10	4	14	19
Cleveland	104.3	98.3	.460	.448	13.6	13.3	.251	.785	.518	28	41	3	3	4	7	32	8
Dallas	102.3	102.6	.444	.451	12.8	13.9	.206	.762	.484	37	35	8	4	6	11	19	18
Denver	101.9	105.0	.442	.461	14.7	13.7	258	.773	.516	28 37	27 38	2	4	10 6	5	11	21
Detroit	102.0	101.4	.439	.461	13.5	13.4	.258 .270	.793	.531	37	38	4	1	6	5	21	20
Golden State	114.9*	104.1	.487*	.435	15.2	14.5	.235	.760	.497	7	28	6	1	7	2	44	5
Houston	106.5	106.4	.452	.459	15.9	16.6*	.257	.728	.493	19	28 20	4	2	5	8	44 14	5 18
Indiana	102.2	100.5	.450	.440	14.9	15.8	.234	.760	.497	35	38 43	1	7	9	9	21 28 4	13 15 44
I.A. Clippers	104.5	100.2	465	.434	13.0	15.4	201	.738	470	24	43	5	1	8	4	28	15
L.A. Clippers L.A. Lakers	97.3	106.9	.414	.473	13.7	12.6	.201 .231	.747	.489	48	19	1	1	Ž	7	4	44
Memphis	99.1	101.3	.440	.456	13.3	16.2	253	.751	.502	38	39	3	3	8	3	15	23
Miami	100.0	98.4	.470	.442	14.1	12.9	.253 .238	.778	.508	38 39	39 48	3	3	7	5	15 24	23 20
Milwaukee	99.0	103.2	.467	.454	15.2	15.5	.249	.731	.490	46 33 37	27	4	0	6	4	12	27
Minnesota	102.4 102.7	106.0	.464	.471	15.0	14.9	.243 .212	.747	.495	33	23 22	4	3	7	7	9	23 23
New Orleans	102.7	106.5	.448	.468	13.4	13.7	.212	.788	.500	37	22	1	3	5	5	11	23
New York	98.4	101.1	.439	.443	13.4	11.3	.237	.758	.498	48	40	2	2	4	7	14	23
Oklahoma City	110.2	102.9	.476	.438	15.9	13.0	.311*	.760	.535*	16 30	34 31	3	2	8	6	33	5 20
Orlando	102.1	103.7	.455	.460	14.1	15.1	.231	.765	.498	30	31	3	5	6	10	12	20
Philadelphia	97.4	107.6	.431	.464	16.4	15.1	.206	.740	.473	46 40	22 15	0	4	0	6	33 12 5 10	41 32
Phoenix	100.9	107.5	.435	.467	17.2	14.9	.254	.771	.512	40	15	0	1	4	5	10	32
Portland	105.1	104.3	.450	.453	14.6	13.3	.259	.762	.511	23	27	2	3	2	7	23	21
Sacramento	106.6	109.1	.464	.462	16.2	16.0	.239 .230	.749	.494 .511	24	15	0	3	8	4	11	19
San Antonio	103.5	92.9*	.484	.436	13.1	14.8	.230	.791	.511	30	62	- 1	0	4	4	44	6
Toronto	102.7	98.2	.451	.444	13.1	13.3	.246	.777	.512	25 53	50 50	3	1	6	6	28 23 22	10 13
Utah	97.7	95.9	.449	.446	14.9	14.0	.259	.777	.518	53	50	5	5	6	8	23	13
Washington	104.1	104.6	.460	.462	14.5	16.2	.206	.777	.491	28	32	0	2	7	6	22	22
COMPOSITE;			-														
2460 games	102.7	.452	14.4	.238	.762	989	989	77	178	590							

BELOW

OVERTIME

10 PTS. 10 PTS.

* - League LeaderREBOUND PERCENTAGES
OFF. - Percentage of a given leam's missed shots which that team rebounds.
DEF. - Percentage of opponents' missed shots which a given team rebounds.
TOI. - Average of offensive and defensive rebound percentages.

	TICS (PER	

TEAMS	STA	TIST	ics (PER	GAM	E)														
		FIE	LD GOA	LS	3-	PT. F.G.	'S	FRE	E THRO	NS	R	EBOUNI	DS			MISC	ELLAN	IEOUS -		
TEAM	G	MADE	ATT	PCT	MADE	ATT	PCT	MADE	ATT	PCT	OFF	DEF	TOT	AST	PF	DQ	STL	TO	BLK	PTS
Atl.	82	38.63	84.43	.458	9.94	28.37	.350	15.63	19.98	.783	8.28	33.80	42.09	25.61	19.15	0.10	9.11	14.95	5.93	102.8
Bos.	82	39.22	89.24	.439	8.74	26.12	.335	18.54	23.52	.788	11.59	33.33	44.91	24.16	21.90	0.21	9.17	13.74	4.24	105.7
Bkn.	82	38.24	84.39	.453	6.48	18.39	.352	15.68	20.72	.757	10.52	31.88	42.40	22.30	18.00	0.09	7.65	14.78	4.05	98.6
Cha.	82	37.02	84.41	.439	10.65	29.39	.362	18.71	23.67	.790	8.95	34.99	43.94	21.68	18.13	0.12	7.26	12.55	5.34	103.4
Chi.	82	38.60	87.44	.441	7.94	21.38	.371	16.51	20.98	.787	11.06	35.23	46.29	22.80	18.84	0.07	6.04	13.91	5.73	101.6
Clev.	82	38.67	84.00	.460	10.73	29.61	.362	16.26	21.74	.748	10.65	33.87	44.51	22.70	20.32	0.05	6.72	13.59	3.87	104.3
Dall.	82	37.37	84.15	.444	9.83	28.56	.344	17.73	22.33	.794	9.16	33.91	43.07	22.11	19.45	0.05	6.83	12.77	3.73	102.3
Den.	82	37.72	85.40	.442	8.00	23.70	.338	18.45	24.07	.766	11.48	33.15	44.62	22.66	21.01	0.10	7.43	14.66	4.82	101.9
Det.	82	37.94	86.43	.439	9.02	26.20	.345	17.06	25.55	.668	12.45	33.87	46.32	19.44	18.99	0.06	6.99	13.54	3.71	102.0
G.S.	82 82	42.55 37.73	87.30 83.50	.487 .452	13.13 10.71	31.61 30.89	.416 .347	16.66 20.38	21.83 29.35	.763 .694	9.95 11.34	36.24 31.72	46.20 43.06	28.94 22.21	20.74 21.83	0.11	8.40 10.01	15.18 15.94	6.07 5.24	114.9 106.5
Hou. Ind.	82	38.32	85.18		8.09	23.04	.351	17.44	29.35	.764	10.33	33.89	44.22	21.23	20.01	0.15	9.05	14.87	4.77	100.5
LA-C	82	38.30	82.43	.450 .465	9.72	26.71	.364	18.17	26.24	.692	8.79	33.26	42.05	22.84	21.29	0.09	8.65	12.96	5.61	104.5
LA-L	82	35.12	84.83	.414	7.79	24.59	.304	19.30	24.73	.781	10.71	32.26	42.05	18.02	20.27	0.00	7.23	13.71	4.11	97.3
Mem.	82	36.82	83.65	.440	6.15	18.55	.331	19.30	24.73	.783	11.17	30.45	41.62	20.70	21.74	0.12	8.83	13.29	4.11	99.1
Miami	82	38.41	81.67	.470	6.07	18.05	.336	17.15	23.04	.744	9.84	34.28	44.12	20.84	18.32	0.05	6.74	14.09	6.48	100.0
Milw.	82	38.35	82.20	.467	5.37	15.57	.345	16.98	22.72	.747	10.46	31.21	41.67	23.11	20.67	0.13	8.20	15.21	5.79	99.0
Minn.	82	37.74	81.32	.464	5.55	16.43	.338	21.38	26.99	.792	10.01	31.55	41.56	23.37	20.68	0.09	8.00	15.01	4.57	102.4
N.O.	82	38.45	85.85	.448	8.56	23.80	.360	17.26	22.23	.776	9.54	33.07	42.61	22.17	20.89	0.07	7.72	13.44	4.17	102.7
N.Y.	82	36.85	83.98	.439	7.44	21.49	.346	17.21	21.38	.805	10.37	34.00	44.37	20.51	19.71	0.16	5.70	13.40	5.68	98.4
OKC.	82	41.12	86.37	.476	8.27	23.73	.348	19.71	25.21	.782	13.06	35.56	48.62	22.96	20.62	0.09	7.35	15.91	5.94	110.2
Orl.	82	39.54	86.83	.455	7.76	22.17	.350	15.23	20.11	.757	10.28	33.04	43.32	23.57	20.74	0.16	8.21	14.09	5.09	102.1
Phil.	82	36.22	83.99	.431	9.32	27.50	.339	15.66	22.56	.694	9.48	31.77	41.24	21.52	21.71	0.12	8.29	16.38	6.04	97.4
Phoe.	82	37.21	85.59	.435	9.00	25.83	.348	17.45	23.23	.751	11.50	33.33	44.83	20.74	22.66	0.21	7.71	17.20	3.82	100.9
Port.	82	38.62	85.85	.450	10.54	28.48	.370	17.37	23.04	.754	11.56	33.93	45.49	21.32	21.73	0.15	6.85	14.63	4.63	105.1
Sac.	82	40.04	86.38	.464	8.05	22.43	.359	18.46	25.48	.725	10.59	33.66	44.24	24.50	20.44	0.15	8.94	16.17	4.49	106.6
S.A.	82	40.11	82.89	.484	6.95	18.51	.375	16.37	20.39	.803	9.39	34.52	43.91	24.51	17.48	0.01	8.26	13.06	5.91	103.5
Tor.	82	36.66	81.33	.451	8.63	23.35	.370	20.76	26.71	.777	10.20	33.22	43.41	18.73	19.63	0.07	7.76	13.09	5.48	102.7
Utah	82	36.06	80.40	.449	8.46	23.84	.355	17.10	22.99	.744	10.73	32.50	43.23	18.95	20.18	0.11	7.70	14.93	5.18	97.7
Wash.	82	39.49	85.77	.460	8.65	24.18	.358	16.45	22.55	.730	9.06	32.78	41.84	24.45	20.83	0.10	8.63	14.46	3.94	104.1

OPPONENTS' STATISTICS (PER GAME)

		FIFI	LD GOAI	S	3	PT. F.G.	S	FRE	E THRO	NS	R	REBOUNI	ns			MISC	ELLAN	IFOLIS		
TEAM	G	MADE	ATT	PCT	MADE	ATT	PCT	MADE	ATT	PCT	OFF	DEF	TOT	AST	PF	DQ	STL	TO	BLK	PTS
Atl.	82	37.15	86.07	.432	8.28	24.49	.338	16.66	22.07	.755	11.51	34.99	46.50	22.05	18.29	0.06	8.61	16.15	5.01	99.2
Bos.	82	37.50	85.04	.441	7.84	23.30	.336	19.67	26.05	.755	11.37	34.61	45.98	20.91	20.95	0.12	7.59	16.44	5.49	102.5
Bkn.	82	40.79	85.17	.479	9.45	25.61	.369	14.96	19.61	.763	10.24	33.16	43.40	24.46	18.41	0.05	8.78	14.17	5.24	106.0
Cha.	82	37.78	85.01	.444	8.85	25.37	.349	16.27	21.16	.769	8.85	35.80	44.66	23.18	20.37	0.11	6.74	13.44	5.46	100.7
Chi.	82	39.44	89.43	.441	7.94	22.99	.345	16.30	22.11	.737	11.82	34.12	45.94	22.54	18.72	0.18	7.99	11.88	5.67	103.1
Clev.	82	36.82	82.15	.448	7.89	22.71	.347	16.80	22.62	.743	9.27	31.76	41.02	21.41	20.61	0.16	7.20	13.32	4.41	98.3
Dall.	82	38.34	85.01	.451	9.06	26.46	.342	16.85	22.84	.738	10.59	35.21	45.79	21.95	21.43	0.11	7.52	13.93	4.43	102.6
Den.	82	38.80	84.20	.461	9.20	24.80	.371	18.18	23.88	.761	9.74	32.93	42.67	23.46	20.88	0.10	8.05	13.68	6.30	105.0
Det.	82	38.80	84.18	.461	7.27	20.48	.355	16.48	21.05	.783	8.84	33.70	42.54	21.54	21.62	0.11	7.11	13.40	4.46	101.4
G.S.	82	38.88	89.39	.435	7.80	23.51	.332	18.57	24.55	.757	11.43	32.46	43.89	22.23	19.84	0.09	8.66	14.45	4.10	104.1
Hou.	82	39.02	85.09	.459	9.71	26.90	.361	18.60	24.61	.756	11.83	32.80	44.63	24.57	22.52	0.13	8.95	16.60	4.93	106.4
Ind.	82	37.38	84.90	.440	8.28	24.82	.334	17.41	23.18	.751	10.70	33.83	44.52	20.82	20.44	0.12	7.73	15.82	4.46	100.5
LA-C	82	36.77	84.71	.434	7.87	23.29	.338	18.82	25.06	.751	11.80	34.89	46.70	21.22	22.46	0.13	7.11	15.37	3.16	100.2
LA-L	82	40.52	85.65	.473	8.54	24.59	.347	17.32	23.68	.731	10.94	35.55	46.49	24.66	19.18	0.06	7.52	12.65	5.59	106.9
Mem.	82	35.94	78.77	.456	9.72	26.65	.365	19.74	25.70	.768	10.12	33.06	43.18	21.85	21.12	0.11	7.02	16.18	5.72	101.3
Miami	82	37.24	84.32	.442	7.38	21.24	.347	16.54	21.48	.770	9.79	31.46	41.26	20.21	19.61	0.12	7.46	12.93	4.11	98.4
Milw.	82	37.77	83.13	.454	9.33	26.48	.352	18.37	23.91	.768	11.49	31.50	42.99	24.55	19.51	0.07	8.28	15.48	5.63	103.2
Minn.	82	39.95	84.90	.471	9.05	25.48	.355	17.00	22.46	.757	10.70	31.20	41.89	22.65	21.56	0.15	7.78	14.88	5.21	106.0
N.O.	82	39.24	83.87	.468	9.20	24.91	.369	18.83	24.05	.783	8.90	35.51	44.41	23.16	19.88	0.07	7.34	13.74	5.16	106.5
N.Y.	82	37.98	85.79	.443	7.63	22.40	.341	17.50	23.22	.754	10.85	33.33	44.18	20.77	18.54	0.07	7.18	11.30	4.18	101.1
OKC.	82	38.41	87.71	.438	8.13	23.77	.342	17.98	23.78	.756	11.26	28.94	40.20	21.55	20.16	0.15	8.77	13.02	4.55	102.9
Orl.	82	38.41	83.54	.460	8.93	24.89	.359	17.93	24.04	.746	10.15	34.15	44.29	23.16	18.26	0.10	7.56	15.12	5.46	103.7
Phil.	82	39.67	85.43	.464	7.78	21.66	.359	20.52	26.11	.786	11.13	36.43	47.56	23.40	19.16	0.11	8.67	15.13	5.68	107.6
Phoe.	82	39.12	83.78	.467	9.39	24.89	.377	19.89	26.55	.749	9.91	33.78	43.70	22.39	21.59	0.04	9.54	14.93	5.48	107.5
Port.	82	38.37	84.70	.453	8.54	23.02	.371	19.05	25.96	.734	10.57	33.12	43.70	21.59	19.48	0.05	7.68	13.27	5.17	104.3
Sac.	82	40.57	87.73	.462	10.23	27.96	.366	17.68	23.20	.762	11.29	33.72	45.01	24.22	21.95	0.12	8.80	15.95	5.33	109.1
S.A.	82	35.71	81.82	.436	6.60	19.93	.331	14.89	19.65	.758	9.11	31.41	40.52	20.82	19.48	0.04	7.22	14.80	3.87	92.9
Tor.	82	36.48	82.10	.444	8.74	23.44	.373	16.51	22.06	.748	9.54	31.23	40.77	21.72	21.96	0.12	6.51	13.34	5.39	98.2
Utah	82	35.61	79.87	.446	7.91	22.18	.357	16.76	22.46	.746	9.32	30.76	40.07	19.12	19.87	0.15	7.95	13.98	4.70	95.9
Wash.	82	38.66	83.76	.462	8.99	24.23	.371	18.27	23.74	.769	9.43	34.85	44.28	22.51	20.13	0.07	8.06	16.16	4.34	104.6
ONE	TEAM	38.24	84.57	.452	8.52	24.08	.354	17.68	23.36	.757	10.42	33.34	43.76	22.29	20.27	0.10	7.85	14.38	4.96	102.7
BOTH	TEAMS	76.48	169.15	.452	17.03	48.16	.354	35.36	46.72	.757	20.83	66.68	87.52	44.58	40.53	0.10	15.69	28.77	9.91	205.3
DOIL	ILAIVIO	10.40	103.13	.432	17.03	40.10	.004	00.00	40.72	.131	20.00	00.00	01.32	44.00	40.00	0.20	10.09	20.11	3.91	200.0

TEAMS' STATISTICS, RANK WITHIN LEAGUE

	ATL	BOS	CHA	CHI	CLE	DAL	DEN	DET	GS	HOU	IND	LAC	LAL	MEM	MIA	MIL	MIN	NJ	NO	NY	OKC	ORL	PHI	PHO	POR	SAC	SA	TOR	UTA	WAS
Points/game	10	13	21	28	15	8	3	12	18	1	6	24	2	19	20	27	22	23	16	30	5	25	29	11	9	14	7	4	26	17
FG pct.	4	21	16	29	22	8	5	26	27	- 1	20	23	2	25	9	11	7	24	10	28	18	14	30	15	17	13	3	12	19	6
FT pct.	5	14	20	19	3	18	16	24	29	9	27	13	28	23	7	22	12	6	17	8	15	25	30	11	- 1	10	4	2	26	21
3-pt FG pct.	2	27	26	30	10	5	13	28	18	1	14	12	3	17	22	24	7	25	4	15	23	16	29	21	8	20	6	-11	19	9
Off. Reb./gm	30	12	24	26	6	11	20	3	2	23	7	21t	28	8	21t	29	17	9	10	18	1	25	5	13	16	14	27	15	4	19
Def. Reb./gm	22	11	17	6	7	21	23	12	16	4	18	3	10	13	15	28	25	30		29	2	24	26	14	- 1	9	8	27	20	5
Rebounds/game	28	13	22	10	3	18	23	7	4	6	14	5	20	12	21	30	24	27	16	29	1_	25	19	17	2	9	15	26	11	8
Assists/game	2	4	20	28	14	10	8	13	16t	- 1	9	18	3	21	15	30	7	16t	11	19	25	23	24	27	12	26	5	22	29	6
Steals/game	5	- 8	23	30	28	19	10	14	16t	4	3	29	15	22	6t	13	1t	9	25	24	21	12	1t	6t	27	26	11	18	16t	20
Turnovers/gm	16	10t	10t	1	12	17	4	15	8	18	28	14	2	5	7.	21	29	23	6	20	19	22	30	25	9	27	13	3	26	24
Blocks/gm	15	30	25t	7	5	25t	20	21	13	2	10	17	9	22	24	18t	11	27	1	14	6	29	4	12	18t	28	8	23	3	16
Pers.Fouls/gm	1	20	11	2t	4	5	15	30	/	13	2/	22	24	21	9	14	28	10	6	25	29	19	26	23	2t	16	8	18	12	17
DQ/game	٦t	10t	1t	5t	13t	5t	13t	28	24	16t	21t	5t	21t	30	16t	16t	13t	٦t	10t	25t	25t	19t	21t	27	8t	29	4	19t	8t	10t

OPPONENTS' STATISTICS, RANK WITHIN LEAGUE

	ATL	BOS	CHA	CHI	CLE	DAL	DEN	DET	GS	HOU	IND	LAC	LAL	MEM	MIA	MIL	MIN	NJ	NO	NY	OKC	ORL	PHI	PHO	POR	SAC	SA	TOR	UTA	WAS
Points/game	5	21t	18	7	9	13	25	27	14	15	17	4	16	29	2	6	8	30		21t	24	23	20	26	11t	28	3	19	1	10
FG pct.	6	17	22	8	4	20	16	25	21	-1	12	3	-11	29	10	19	5	30	23	27	9	28	15	18	7	24	13	26	14	2
FT pct.	28	20	2	30	15	12	19	14	29	27	17	18	5	9	- 7	-1	6	26	24	25	10	16	21	23	22	13	11	3	- 8	4
3-pt FG pct.	7	4	23	22	3	9	27	12	21	5	1	11	15	26	18	20	8	28	2	30	10	29	17	19	6	16	24	13	25	14
Off. Reb./gm	24	13	21	1	27t	12	30	17	11	27t	29	2	9	6	8	14	22	26	10	15t	19	7	23	25	18	15t	4	20	3	5
Def. Reb./gm	14	25	19	30	9	4	26	28	22	18	13	20	16	27	11	2	7	12	5	17	8	21	29	24	23	3	15	6	-1	10
Rebounds/game	18	26	23	21	14	3	29	27	20	24	19	10t	13	22	8	2	12	17	5	16	10t	15	30	28	25	4	7	9	1	6
Assists/game	24	14	27	15t	5	30	17	20	28	9	12	2	21	29	4	11	18	25	8	13	15t	23	26	10	6	22	7	19	1	3
Steals/game	8t	6	17	-1	12	15t	7	10t	5	25	29	13	2	10t	8t	18	27	26	3	23	15t	14	30	20	21t	28	19	4	24	21t
Turnovers/gm	6	10	20	27	29	22	4	14	18	5	3	26	15	24	8	11	1	9	28	17	21	12	2	7	30	25	16	13	23	19
Blocks/gm	18	21	11	23	25	10	4	29	15	2	22	14	1	17	20	8	16	26	28	7	12	24	27	5	3	30	9	19	13	6
Pers.Fouls/gm	20	26	18	9	6	11	2	10	24	27	7	4	3	23	15	8	17	5	29	25	12	30	16	14	28	1	19	13	22	21
DQ/game	2	9t	11t	27t	1	11t	4t	14t	23t	23t	9t	8	16t	23t	4t	16t	11t	6t	27t	20t	6t	27t	27t	14t	20t	3	20t	16t	16t	23t

COMBINATION TEAM/OPPONENT STATISTICS, RANK WITHIN LEAGUE

	ATL	BOS	CHA	CHI	CLE	DAL	DEN	DET	GS	HOU	IND	LAC	LAL	MEM	MIA	MIL								PHO	POR	SAC	SA	TOR	UTA	WA:
Pts/game/diff.	4	18	22	23	10	5	11	24	20	1	7	16	2	27	8	21	15	28	13	30	12	26	29	19	6	25	3	9	17	14
Off. Reb. Pct.	30	16	23	29	5	6	24	9	3	21	7	22	28	13	17	26	14	8	4	18	2	27	12	19	20	10	25	11	1	15
Def. Reb. Pct.	22	14	20	1	19	16	29	17	15	18	28	2	9	6	11	23	24	30	13	26	10	8	27	21	7	12	4	25	- 5	3
Total Reb. Pct.	30	16	27	10	-11	9	29	12	3	22	17	6	21	- 8	15	28	20	24	5	26	2	18	23	25	14	7	13	19	1	- 4



2015-16 AWARD WINNERS

Kia NBA Most Valuable Player Award	Stephen Curry, Golden State Warriors
Kia NBA Rookie of the Year Award	Karl Anthony-Towns, Minnesota Timberwolves
Kia NBA Defensive Player of the Year Award	Kawhi Leonard, San Antonio Spurs
Kia NBA Sixth Man Award	Jamal Crawford, Los Angeles Clippers
Kia NBA Most Improved Player	
J. Walter Kennedy Citizenship Award	Wayne Ellington, Brooklyn Nets
NBA Sportsmanship Award	Mike Conley, Memphis Grizzlies
Twyman-Stokes Teammate of the Year Award	Vince Carter, Memphis Grizzlies
Seasonlong Kia Community Assist Award	John Wall, Washington Wizards
NBA Coach of the Year	Steve Kerr, Golden State Warriors
NBA Executive of the Year Award	R.C. Buford, San Antonio Spurs
NBA All-Star Game Most Valuable Player	Russell Westbrook, Oklahoma City Thunder
Bill Russell NBA Finals Most Valuable Player	LeBron James, Cleveland Cavaliers

2015-16	ALL-NBA	TEAMS

	Team votes in parentheses.							
	TEAM			OND TEAM			D TEAM	
Pos.	Player	Pts.	Pos.	Player	Pts.	Pos.	Player	Pts.
F	LeBron James, Cleveland (125)	637	F	Kevin Durant, Oklahoma City (36)	452	F	Paul George, Indiana	157
F	Kawhi Leonard, San Antonio (94)	575	F	Draymond Green, Golden State (40)	431	F	LaMarcus Aldridge, San Antonio (3)	103
С	DeAndre Jordan, L.A. Clippers (39)	317	C	DeMarcus Cousins, Sacramento (32)	277	С	Andre Drummond, Detroit (13)	173
G	Stephen Curry, Golden State (129)	645	G	Chris Paul, L.A. Clippers (8)	353	G	Klay Thompson, Golden State	164
G	Russell Westbrook, Oklahoma City (120)	627	G	Damian Lillard, Portland	217	G	Kyle Lowry, Toronto	155

2015-16 NBA ALL-DEFENSIVE TEAM

First	Team votes	in parentheses.	
-------	------------	-----------------	--

FI	rst Team votes in	parentheses.				
FI	RST TEAM			SECONI	D TEAM	
Po	os. Player		Pts.	Pos.	Player	Pts.
F	Kawhi	Leonard, San Antonio (130)	260	F	Paul Millsap, Atlanta (11)	97
F	Draym	ond Green, Golden State (123)	251	F	Paul George, Indiana (5)	48
C	DeÁno	re Jordan, L.A. Clippers (47)	137	С	Hassan Whiteside, Miami (44)	126
G	Avery	Bradley, Boston (62)	149	G	Tony Allen, Memphis (44)	121
G	Chris F	Paul, L.A. Clippers (59)	148	G	Jimmy Butler, Chicago (18)	62

2015-16 NBA ALL-ROOKIE TEAM

First Team votes in parentheses. Chosen without regard to position.

FIRST TEAM Plaver	Pts.	SECOND TEAM Player	Pts.
Karl-Anthony Towns, Minnesota (130)	260	Justice Winslow, Miami (44)	151
Kristaps Porzingis, New York (130)	260	D'Angelo Russell, L.A. Lakers (25)	142
Devin Booker, Phoenix (103)	231	Emmanual Mudiay, Denver (35)	140
Nikola Jokic, Denver (73)	186	Myles Turner, Indiana (28)	139
Jahlil Okafor, Philadelphía (71)	186	Willie Cauley-Stein, Sacramento (2)	50

2015-16 MONTHLY AWARD WINNERS

October/	RS OF THE MONTH
November:	Paul George, Indiana Pacers (Eastern) Stephen Curry, Golden State Warriors (Western)
December:	John Wall, Washington Wizards (Eastern)
January:	Kevin Durant/Russell Westbrook, Oklahoma City Thunder (Western) Demar DeRozan, Toronto Raptors (Eastern) Kevin Durant, Oklahoma City Thunder (Western)
February:	LeBron James, Cleveland Cavaliers (Eastern) Stephen Curry, Golden State Warriors (Western)
March:	LeBron James, Cleveland Cavaliers (Eastern) Russell Westbrook, Oklahoma City Thunder (Western)
April:	LeBron James, Cleveland Cavaliers (Eastern) James Harden, Houston Rockets (Western)

	KIES OF THE MONTH
October/	
November:	Kristaps Porzingis, New York Knicks (Eastern)
	Karl-Anthony Towns, Minnesota Timberwolves (Western)
December:	Kristaps Porzingis, New York Knicks (Eastern)
	Karl-Anthony Towns, Minnesota Timberwolves (Western)
January:	Kristaps Porzingis, New York Knicks (Eastern)
	Karl-Anthony Towns, Minnesota Timberwolves (Western)
February:	Myles Turner, Indiana Pacers (Eastern)
i obiudiy.	Karl-Anthony Towns, Minnesota Timberwolves (Western)
March:	Josh Richardson, Miami Heat (Eastern)
March.	
	Karl-Anthony Towns, Minnesota Timberwolves (Western)
April:	Norman Powell, Toronto Raptors (Eastern)
	Karl-Anthony Towns, Minnesota Timberwolves (Western)

October/	HE MONTH
November:	David Blatt, Cleveland Cavaliers (Eastern) Luke Walton, Golden State Warriors (Western)
December:	Scott Skiles, Orlando Magic (Eastern) Gregg Popovich, San Antonio Spurs (Western)
January:	Dwane Casey, Toronto Raptors (Eastern) Doc Rivers, Los Angeles Clippers (Western)
February:	Brad Stevens, Boston Celtics (Eastern) Terry Stotts, Portland Trail Blazers (Western)
March:	Steve Clifford, Charlotte Hornets (Eastern) Steve Kerr, Golden State Warriors (Western)
April:	Frank Vogel, Indiana Pacers (Eastern) Doc Rivers, Los Angeles Clippers (Western)

COMMUNITY ASSIST AWARD

October:	John Wall, Washington Wizards
November:	Carmelo Anthony, New York Knicks
December:	Victor Oladipo, Orlando Magic
January:	Mike Conley, Memphis Grizzlies
February:	Draymond Green, Golden State Warriors
March:	Anthony Davis, New Orleans Pelicans
April:	Zach Lavine, Minnesota Timberwolves
. 4	

2016 NBA PLAYOFFS



EASTERN CONFERENCE FIRST ROUND

	D VS. DETROIT
(CAVALIER:	
Apr. 17	DET 101 at CLE 10
Apr. 20	DET 90 at CLE 107
Apr. 22	CLE 101 at DET 91
Apr. 24	CEL 100 at DET 98

TORONTO VS. INDIANA

(KAPIUKS)	
Apr. 16	IND 100 at TOR 90
Apr. 18	IND 87 at TOR 98
Apr. 21	TOR 101 at IND 85
Apr. 23	TOR 83 at IND 100
Apr. 26	IND 99 at TOR 102
Apr. 29	TOR 83 at IND 101
May 1	IND 84 at TOR 89

MIAMI VS. CHARLOTTE

(HEAT WIN 4-3)	
Apr. 17	CHA 91 at MIA 123
Apr. 20	CHA 103 at MIA 11
Apr. 23	MIA 80 at CHA 96
Apr. 25	MIA 85 at CHA 89
Apr. 27	CHA 90 at MIA 88
Apr. 29	MIA 97 at CHA 90
May 1	CHA 73 at MIA 106

ATLANTA VS. BOSTON

(LIWAAL/O AAI	
Àpr. 16	BOS 101 at ATL 102
Apr. 19	BOS 72 at ATL 89
Apr. 22	ATL 103 at BOS 111
Apr. 24	ATL 95 at BOS 104 (OT
Apr. 26	BOS 83 at ATL 110
Apr. 28	ATL 104 at BOS 92

EASTERN CONFERENCE SEMIFINALS

CLEVELAND VS. ATLANTA

(CAVALIERS WIN 4-0)		
May 2	ATL 93 at CLE 104	
May 4	ATL 98 at CLE 123	
May 6	CLE 121 at ATL 10	
May 8	CLF 100 at ATL 90	

TORONTO VS. MIAMI

INAL IONO MI	¥ 4-3)
May 3	MIA 102 at TOR 96 (OT
May 5	MIA 92 at TOR 96 (OT)
May 7	TOR 95 at MIA 91
May 9	TOR 87 at MIA 94 (OT)
May 11	MIA 91 at TOR 99
May 13	TOR 91 at MIA 103
May 15	MIA 89 at TOR 116

EASTERN CONFERENCE FINALS

CLEVELAND VS. TORONTO (CAVALIERS WIN 4-2)

May 17	TOR 84 at CLE 115
May 19	TOR 89 at CLE 108
May 21	CLE 84 at TOR 99
May 23	CLE 99 at TOR 105
May 25	TOR 78 at CLE 116
May 27	CLE 113 at TOR 87

WESTERN CONFERENCE FIRST ROUND

GOLDEN STATE VS. HOUSTON

(WARRIORS WIN 4-1)		
Apr. 16	HOU 78 at GSW 104	
Apr. 18	HOU 106 at GSW 115	
Apr. 21	GSW 96 at HOU 97	
Apr. 24	GSW 121 at HOU 94	
Apr. 27	HOU 81 at GSW 114	

SAN ANTONIO VS. MEMPHIS

(SPURS WIN 4-U)		
Apr. 17	MEM 74 at SAS 106	
Apr. 19	MEM 68 at SAS 94	
Apr. 22	SAS 96 at MEM 87	
Apr 24	SAS 116 at MFM 95	

OKLAHOMA CITY VS. DALLAS

Àpr. 16	DAL 70 at OKC 108
Apr. 18	DAL 85 at OKC 84
Apr. 21	OKC 131 at DAL 10
Apr. 23	OKC 119 at DAL 10
Apr. 25	DAL 104 at OKC 118

LOS ANGELES CLIPPERS VS. PORTLAND

(TRAIL BLAZERS WIN 4-2)		
Apr. 17	POR 95 at LAC 115	
Apr. 20	POR 81 at LAC 102	
Apr. 23	LAC 88 at POR 96	
Apr. 25	LAC 84 at POR 98	
Apr. 27	POR 108 at LAC 98	
Anr 29	LAC 103 at POR 106	

WESTERN CONFERENCE SEMIFINALS

GOLDEN STATE VS. PORTLAND

(WARRIOR	S WIN 4-1)
May 1	POR 106 at GSW 118
May 3	POR 99 at GSW 110
May 7	GSW 108 at POR 120
May 9	GSW 132 at POR 125 (OT)
May 11	POR 121 at GSW 125 `

SAN ANTONIO VS. OKLAHOMA CITY

(THUNDER WIN 4-2)		
Àpr. 30	OKĆ 92 at SAS 12	
May 2	OKC 98 at SAS 97	
May 6	SAS 100 at OKC 9	
May 8	SAS 97 at OKC 11	
May 10	OKC 95 at SAS 91	
May 12	SAS 99 at OKC 11	

WESTERN CONFERENCE FINALS

GOLDEN STATE VS. OKLAHOMA CITY

(WARRIORS	WIN 4-3)
May 16	OKC 108 at GSW 102
May 18	OKC 91 at GSW 118
May 22	GSW 105 at OKC 133
May 24	GSW 94 at OKC 118
May 26	OKC 111 at GSW 120
May 28	GSW 108 at OKC 101
May 30	OKC 88 at GSW 96

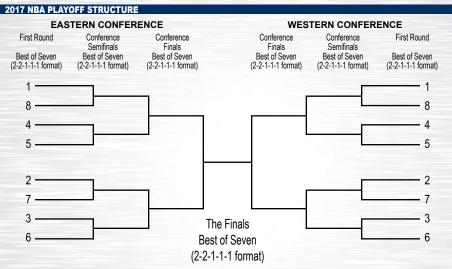
2016 NBA FINALS

GOLDEN STATE VS. CLEVELAND

(CAVALILING WIN 4-3)									
June 2	CLE 89 at GSW 104								
June 5	CLE 77 at GSW 110								
June 8	GSW 90 at CLE 120								
June 10	GSW 108 at CLE 97								
June 13	CLE 112 at GSW 97								
June 16	GSW 101 at CLE 115								
June 19	CLE 93 at GSW 89								



NBA PLAYOFF STRUCTURE/ATTENDANCE



Eight teams from each conference qualify for the NBA Playoffs. The three division winners and the team with the next-best record from each conference will receive the top four seeds and will be ranked Nos. 1-4 according to their regular-season records. The remaining four teams in each conference will be seeded 5-8 according to their won-lost records. In each round of the playoffs, the team with the better regular-season won-lost record gets the home-court advantage.

ROAD ATTENDANCE

All rounds of the playoffs are a best-of-seven series. Each best-of-seven series will play 2-2-1-1-1 format.

41

1230

747,796

21.926.318

21,926,318

18,239

17.826

17,826

41

1230

1230

748.386

21.926.318

21,926,318

18.253

17.826

17,826

2015-16 FINAL REGULAR SEASON ATTENDANCE

Washington Wizards

TOTALS

National Basketball Association

		11011	LAIILIDA	ITOL	110	AD AT ILITOR	TITOL
ŀ	TEAM	G	ATT	AVG	G	ATT	AVG
Ē	Atlanta Hawks	41	713,909	17,412	41	720,873	17,582
	Boston Celtics	41	721,350	17,594	41	727,404	17,742
ī	Brooklyn Nets	41	698,529	17,037	41	739,614	18,039
E	Charlotte Hornets	41	704,886	17,192	41	723,833	17,654
	Chicago Bulls	41	896,525	21,866	41	754,592	18,405
	Cleveland Cavaliers	41	843,042	20,562	41	775,537	18,916
	Dallas Mavericks	41	827,702	20,188	41	723,792	17,653
	Denver Nuggets	41	602,707	14,700	41	714,593	17,429
	Detroit Pistons	41	625,917	15,266	41	732,519	17,866
F	Golden State Warriors	41	803,436	19,596	41	750,793	18,312
į	Houston Rockets	41	747,412	18,230	41	736,761	17,970
	Indiana Pacers	41	691,434	16,864	41	733,593	17,893
	Los Angeles Clippers	41	785,892	19,168	41	741,245	18,079
Ē	Los Angeles Lakers	41	768,244	18,738	41	732,881	17,875
E	Memphis Grizzlies	41	710,502	17,329	41	738,717	18,017
F	Miami Heat	41	808,223	19,713	41	725,609	17,698
Ē	Milwaukee Bucks	41	611,226	14,908	41	725,841	17,703
E	Minnesota Timberwolves	41	595,652	14,528	41	738,032	18,001
E	New Orleans Pelicans	41	683,757	16,677	41	723,265	17,641
	New York Knickerbockers	41	812,292	19,812	41	715,966	17,463
	Oklahoma City Thunder	41	746,323	18,203	41	736,220	17,957
į	Orlando Magic	41	688,194	16,785	41	721,024	17,586
	Philadelphia 76ers	41	571,342	13,935	41	724,272	17,665
	Phoenix Suns	41	693,862	16,923	41	721,033	17,586
	Portland Trail Blazers	41	801,377	19,546	41	723,952	17,657
	Sacramento Kings	41	680,049	16,587	41	718,130	17,515
	San Antonio Spurs	41	762,855	18,606	41	736,866	17,972
Ė	Toronto Raptors	41	809,824	19,752	41	718,430	17,523
ı	Utah Jazz	41	772,059	18,831	41	702,545	17,135

HOME ATTENDANCE

ALL-NBA DEVELOPEMENT LEAGUE TEAMS



FIRST TEAM

Erick Green - Reno Vander Blue - Los Angeles Jarnell Stokes - Sioux Falls Jeff Ayres -Los Angeles Alex Stepheson - Iowa

SECOND TEAM

Jimmer Fredette - Westchester Will Cummings - Rio Grande Valley Coty Clarke - Maine Nick Minnerath - Canton DeAndre Liggins - Sioux Falls

THIRD TEAM

Sean Kilpatrick - Delaware **Quinn Cook - Canton** Devin Ebanks - Grand Rapids Ryan Gomes - Los Angeles Jordan Bachynski - Westchester

2015-16 All-NBA DEVELOPMENT LEAGUE ALL-ROOKIE TEAM

Quinn Cook - Canton Charge Will Cummings - Rio Grande Valley Dakari Johnson - Oklahoma City JJ O'Brien - Idaho Greg Whittington - Sioux Falls

2015-16 ALL-NBA DEVELOPMENT LEAGUE ALL-DEFENSIVE TEAM

Aaron Craft - Santa Cruz Keith Appling - Erie Jordan Bachynski - Westchester DeAndre Liggins - Sioux Falls Micheal Eric - Texas





YEAR-BY-YEAR RECORD

_				
Season	Home	Road	Neutral	Overall
1967-68	9-19	7-24	7-16	23-59
1968-69	18-18	6-29	6-5	30-52
1969-70	22-14	10-26	4-6	36-46
1970-71	27-13	11-30	0-1	38-44
1971-72	28-12	18-22	1-1	47-35
1972-73	16-25	10-29	0-2	26-56
1973-74	22-19	14-27	0-0	36-46
1974-75	24-17	19-22	0-0	43-39
1975-76	31-10	12-29	0-0	43-39
1976-77	27-14	13-28	0-0	40-42
1977-78	31-10	16-25	0-0	47-35
1978-79*	31-10	21-20	0-0	52-30
1979-80	33-8	23-18	0-0	56-26
1980-81	22-19	12-29	0-0	34-48
1981-82	31-10	21-20	0-0	52-30
1982-83	29-12	19-22	0-0	48-34
1983-84	32-9	10-31	0-0	42-40
1984-85	20-21	11-30	0-0	31-51
1985-86	24-17	7-34	0-0	31-51
1986-87	25-16	14-27	0-0	39-43
1987-88	32-9	12-29	0-0	44-38
1988-89	31-10	16-25	0-0	47-35
1989-90	30-11	11-30	0-0	41-41
1990-91	28-13	13-28	0-0	41-41
1991-92	28-13	19-22	0-0	47-35
1992-93	32-8	21-19	2-0	55-27
1993-94	37-4	26-15	0-0	63-19
1994-95	32-9	25-16	0-0	57-25
1995-96	38-3	26-15	0-0	64-18
1996-97	31-10	26-15	0-0	57-25
1997-98	35-6	26-15	0-0	61-21
1998-99	17-8	8-17	0-0	25-25
1999-00	24-17	21-20	0-0	45-37
2000-01	26-15	18-23	0-0	44-38
2001-02	26-15	19-22	0-0	45-37
2002-03	25-16	15-26	0-0	40-42
2003-04	20-20	15-25	2-0	37-45
2004-05	26-15	26-15	0-0	52-30
2005-06	22-19	13-28	0-0	35-47
2006-07	20-21	11-30	0-0	31-51
2007-08	13-28	7-34	0-0	20-62
2008-09	15-26	8-33	0-0	23-59
2009-10	27-14	23-18	0-0	50-32
2010-11	30-11	25-16	0-0	55-27
2011-12	26-7	21-12	0-0	47-19
2012-13	34-7	26-15	0-0	60-22
2013-14	34-7	25-16	0-0	59-23
2014-15	29-12	16-25	0-0	45-37
2015-16	32-9	23-18	0-0	55-27
	1302-656	815-1144	22-31	2139-1831
	.665	.416	.415	.539

* Won NBA Championship Club records in bold

TOTALS

COACHES RECORDS



COACHES	YEAR-BY-YEAR					
SEASON		COACH	W-L	PCT	FINISH	PLAYOFFS PCT
1967-68	Al Bianchi	23-59	.280	5th/West	Did not qualify	
1968-69	Al Bianchi	30-52	.366	6th/West	Did not qualify	
1969-70	Lenny Wilkens	36-46	.439	5th/West	Did not qualify	
1970-71	Lenny Wilkens	38-44	.463	4th/Pacific	Did not qualify	
1971-72	Lenny Wilkens	47-35	.573	3rd/Pacific	Did not qualify	
1972-73	Tom Nissalke	13-32	.575	JIU/Facilic	Did not quality	
1912-13						
	Bucky Buckwalter	13-24	047	411.75 75	D: 1 1 17	
	Total	26-56	.317	4th/Pacific	Did not qualify	
1973-74	Bill Russell	36-46	.439	3rd/Pacific	Did not qualify 4-5	
1974-75	Bill Russell	43-39	.524	2nd/Pacific		.444
1975-76 1976-77	Bill Russell	43-39	.524	2nd/Pacific	2-4	.333
1976-77	Bill Russell	40-42	.488	4th/Pacific	Did not qualify	
1977-78	Bob Hopkins	5-17				
	Lenny Wilkens	42-18				
	Total	47-35	.573	3rd/Pacific	13-9	.590
1978-79	Lenny Wilkens	52-30	.634	1st/Pacific	12-5	.706
1979-80	Lenny Wilkens	56-26	.683	2nd/Pacific	7-8	.467
1980-81	Lenny Wilkens	34-48	.415	6th/Pacific	Did not qualify	
1981-82	Lenny Wilkens	52-30	.634	2nd/Pacific	3-5	.375
1982-83	Lenny Wilkens	48-34	.585	3rd/Pacific	0-2	.000
1983-84	Lenny Wilkens	42-40	.512	3rd/Pacific	2-3	.400
1984-85	Lenny Wilkens	31-51	.378	4th/Pacific	Did not qualify	.400
1985-86	Bernie Bickerstaff	31-51	.378	5th/Pacific		
					Did not qualify	F00
1986-87	Bernie Bickerstaff	39-43	.475	4th/Pacific	7-7	.500
1987-88	Bernie Bickerstaff	44-38	.537	3rd/Pacific	2-3	.400
1988-89	Bernie Bickerstaff	47-35	.573	3rd/Pacific	3-5	.375
1989-90	Bernie Bickerstaff	41-41	.500	4th/Pacific	Did not qualify	
1990-91	K.C. Jones	41-41	.500	5th/Pacific	2-3	.400
1991-92	K.C. Jones	18-18				
	Bob Kloppenburg	2-2				
	George Karl	27-15				
	Total	47-35	.573	4th/Pacific	4-5	.444
1992-93	George Karl	55-27	.670	2nd/Pacific	10-9	.526
1993-94	George Karl	63-19	.768	1st/Pacific	2-3	.400
1994-95	George Karl	57-25	.695	2nd/Pacific	1-3	.250
1995-96	George Karl	64-18	.780	1st/Pacific	13-8	.619
1996-97	George Karl	57-25	.695	1st/Pacific	6-6	.500
1997-98	George Karl	61-21	.753	1st/Pacific	4-6	.400
1998-99	Paul Westphal	25-25	.500	5th/Pacific	Did not qualify	.400
1999-00	Paul Westphal	45-37	.549	4th/Pacific	2-3	.400
2000-01	Paul Westphal	6-9	.545	4ti/Facilic	2-3	.400
2000-01	Nate McMillan	38-29				
	Total	44-38	.537	5th/Pacific	Did not muslify	
0004.00					Did not qualify	100
2001-02	Nate McMillan	45-37	.549	4th/Pacific	2-3	.400
2002-03	Nate McMillan	40-42	.488	5th/Pacific	Did not qualify	
2003-04	Nate McMillan	37-45	.451	5th/Pacific	Did not qualify	
2004-05	Nate McMillan	52-30	.634	1st/Northwest	6-5	.545
2005-06	Bob Weiss	13-17	.433			
	Bob Hill	22-30	.423			
	Total	35-47	.427	3rd/Northwest	Did not qualify	
2006-07	Bob Hill	31-51	.378	5th/Northwest	Did not qualify	
2007-08	P.J. Carlesimo	20-62	.244	5th/Northwest	Did not qualify	
2008-09	P.J. Carlesimo	1-12				
	Scott Brooks	22-47				
	Total	23-59	.280	5th/Northwest	Did not qualify	
2009-10	Scott Brooks	23-59 50-32	.610	4th/Northwest	2-4	.333
2010-11	Scott Brooks	55-27	.671	1st/Northwest	9-8	.529
2011-12	Scott Brooks	47-19	.712	1st/Northwest	13-7	.650
2012-13	Scott Brooks	60-22	.732	1st/Northwest	5-6	.455
2012-13	Scott Brooks	EO 22		1st/Northwest	10-9	
		59-23	.720			.526
2014-15	Scott Brooks	45-37	.549	2nd/Northwest	Did not qualify	C44
2015-16	Billy Donovan	55-27	.671	1st/Northwest	11-7	.611
TOTALS		2139-1831	.539		157-153	.506

Note: Bickerstaff's 1988-89 total includes six games he did not coach due to illness (Tom Newell, 0-1/Bob Kloppenburg, 1-4). McMillan's 2001-02 total includes one game he did not coach due to a family illness (Dowane Casey, 1-0). McMillan's 2004-05 total includes four games he did not coach due to family circumstances (Dwane Casey, 2-2). Hill's 2006-07 total includes one game he did not coach due to illness (Gordon Chiesa, 0-1).

\sim \sim	CHE	=0 (WE		10	EC	םר	
	νспі	- O L	ᄼ	KAL	ᆫᅐ	EU	υĸ	

COA	CH	REGULAR SEASON RECORD	PCT	PLAYOFF RECORD	PCT
Al Bi	anchi	53-111	.323	0-0	
Lenn	ny Wilkens	478-402	.543	37-32	.536
	Nissalke	13-32	.289	0-0	
Buck	y Buckwalter	13-24	.351	0-0	
Bill F	Russell	162-166	.494	6-9	.400
Bob	Hopkins	5-17	.227	0-0	
Bern	ie Bickerstaff	202-208	.493	12-15	.444
K.C.	Jones	59-59	.500	2-3	.400
Bob	Kloppenburg	2-2	.500	0-0	
	rge Karl	384-150	.719	40-40	.500
Paul	Westphal	76-71	.517	2-3	.400
Nate	McMillan	212-183	.551	8-8	.500
Bob	Weiss	13-17	.433	0-0	
Bob	Hill	53-81	.396	0-0	
P.J. (Carlesimo	21-74	.221	0-0	
Scot	t Brooks	338-207	.620	39-36	.520
	Donovan	55-27	.671	11-7	.611
TOTA	ALS	2139-1831	539	157-153	506



ON OPENING NIGHT

HOME OP	ENERS (29-16)		ROAD OF	ENERS (18-27)		
DATE	OPPONENT	RESULT	SCORE	DATE	OPPONENT	RESULT	SCORE
10/20/67	San Diego	L	114-121	*10/13/67	San Francisco	L	116-144
10/19/68	San Francisco	L	95-107	*10/7/68	San Diego	L	110-128
10/25/69	L.A. Lakers	L	106-130	*10/14/69	New York	L	101-126
*10/14/70	Detroit	L	117-123	10/25/70	Milwaukee	L	107-126
10/16/71	Milwaukee	L	91-98	*10/12/71	Buffalo	W	123-90
10/20/72	Golden State	L	92-101	*10/10/72	New York	L	89-113
10/12/73	Capital (Wash.)	W	103-102	*10/10/73	Phoenix	L	111-115
10/18/74	Detroit	L	95-100	*10/17/74	Phoenix	L	97-114
*10/24/75	Portland	W	105-97	10/28/75	Chicago	L	90-101
*10/24/76	N.Y. Nets	W	104-93	10/26/76	Indiana	L	90-120
10/21/77	Portland	Ĺ	99-106	*10/19/77	Golden State	L	84-116
*10/13/78	Chicago	W	104-86	10/17/78	New York	w	120-109
10/17/79	L.A. Lakers	W	112-110	*10/14/79	San Diego	ï	93-98
*10/10/80	L.A. Lakers	ï -	98-99	10/12/80	Portland	L	96-107
*10/31/81	Phoenix	W	94-84	11/1/81	Portland	ì	94-104
*10/29/82	Houston	W	128-95	10/31/82	San Diego	W	127-109
*10/28/83	Golden State	L	109-110	10/30/83	Kansas City	W	128-116
	Utah	W	102-94		Portland	L	83-115
*10/26/84		W		10/30/84	Dallas	Ĺ	
11/2/85	Chicago Sacramento	W	118-100	*10/26/85	Portland	W	95-101
11/1/86			114-103	*10/31/86			127-110
11/7/87	Phoenix	W	112-96	*11/6/87	L.A. Lakers	L	109-113
11/5/88	Denver	W	142-141 (OT)	*11/4/88	Utah	W	104-97
*11/3/89	Minnesota	W	106-94	11/4/89	Sacramento	L	100-107
*11/3/90	Houston	W	118-106	11/9/90	Denver	W	135-129
*11/1/91	Phoenix	L	95-99	11/7/91	Utah	W	103-95
11/7/92	Houston	W	89-85	*11/6/92	at Houston	W	111-94
*11/6/93	L.A. Lakers	W	129-101	11/8/93	Utah	W	101-100
*11/4/94	Utah	W	110-103	11/15/94	New Jersey	L	106-112
11/4/95	L.A. Lakers	W	103-89	*11/3/95	Utah	L	94-112
11/2/96	Portland	W	104-93	*11/1/96	Utah	L	91-99
11/1/97	Dallas	L	81-89	*10/31/97	Portland	W	91-83
*2/5/99	Dallas	W	92-86 (OT)	2/10/99	Golden State	W	89-82
11/4/99	Dallas	W	106-96	*11/2/99	L.A. Clippers	W	104-92
11/1/00	Denver	W	112-99	*10/31/00	Vancouver	- L	88-94
11/1/01	San Antonio	W	114-108	*10/30/01	Sacramento	L	95-101
*10/30/02	Phoenix	W	86-73	11/1/02	Golden State	W	106-93
*10/30/03	L.A. Clippers	W	109-100	10/31/03	L.A. Clippers	W	124-105
11/5/04	Atlanta	W	106-85	*11/3/04	L.A. Clippers	L	84-114
*11/2/05	L.A. Clippers	L	93-101	11/8/05	Memphis	L	69-94
*11/1/06	Portland	L	106-110	11/3/06	L.A. Lakers	L	112-118
11/1/07	Phoenix	L	99-106	*10/31/07	Denver	L	103-120
*10/29/08	Milwaukee	L	87-98	11/1/08	Houston	L	77-89
*10/28/09	Sacramento	W	102-89	10/30/09	Detroit	W	91-83
*10/27/10	Chicago	W	106-95	10/29/10	Detroit	W	105-104
*12/25/11	Orlando	W	97-89	12/26/11	Minnesota	W	104-100
11/2/12	Portland	W	106-92	*11/1/12	San Antonio	ï	84-86
11/3/13	Phoenix	W	103-96	*10/30/13	Utah	w	101-98
11/1/14	Denver	W	102-91	10/29/14	Portland	- i	89-106
*10/28/15	San Antonio	W	112-106	10/30/15	Orlando	W	139-136 (2OT)
	ening Games (24-2		112-100	10/00/10	Jilaliao	**	100-100 (201)

Note: In 1992, the team played their opening game in Yokohama, Japan, defeating the Houston Rockets 111-94. In 2003, the team played their opening game in Saitama, Japan, defeating the L.A. Clippers 109-100.

ALL-TIME OPENING-NIGHT STARTING LINEUPS



1967	Walt Hazzard Rod Thorn Bob Rule Bud Olsen Tom Meschery	1977	Don "Slick" Watts Fred Brown Mike Green Paul Silas Bruce Seals	1987	Nate McMillan Dale Ellis Alton Lister Xavier McDaniel Tom Chambers	1997	Gary Payton Hersey Hawkins Aaron Williams Detlef Schrempf Vin Baker
1968	Art Harris Rod Thorn Bob Rule Al Tucker Tom Meschery	1978	Dick Snyder Fred Brown Tom LaGarde Jack Sikma John Johnson	1988	Nate McMillan Dale Ellis Alton Lister Michael Cage Derrick McKey	1998	Gary Payton Billy Owens Olden Polynice Detlef Schrempf Vin Baker
1969	Lenny Wilkens Art Harris Bob Rule Bob Boozer Tom Meschery	1979	Dennis Johnson Gus Williams Jack Sikma John Johnson Lonnie Shelton	1989	Nate McMillan Dale Ellis Michael Cage Derrick McKey Xavier McDaniel	1999	Gary Payton Brent Barry Horace Grant Ruben Patterson Vin Baker
1970	Lenny Wilkens Dick Snyder Bob Rule Don Kojis Tom Meschery	1980	Paul Westphal Vinnie Johnson Jack Sikma Lonnie Shelton John Johnson	1990	Gary Payton Sedale Threatt Michael Cage Derrick McKey Xavier McDaniel	2000	Gary Payton Desmond Mason Patrick Ewing Rashard Lewis Vin Baker
1971	Lenny Wilkens Dick Snyder Bob Rule Garfield Heard Spencer Haywood	1981	Gus Williams Bill Hanzlik Jack Sikma Wally Walker Lonnie Shelton	1991	Nate McMillan Ricky Pierce Benoit Benjamin Derrick McKey Michael Cage	2001	Gary Payton Brent Barry Calvin Booth Rashard Lewis Vin Baker
1972	Butch Beard Dick Snyder Jim McDaniels John Brisker Spencer Haywood	1982	Gus Williams David Thompson Jack Sikma Danny Vranes Lonnie Shelton	1992	Gary Payton Ricky Pierce Benoit Benjamin Derrick McKey Shawn Kemp	2002	Gary Payton Brent Barry Predrag Drobnjak Rashard Lewis Reggie Evans
1973	Fred Brown Dick Snyder Spencer Haywood Jim McDaniels John Brisker	1983	Al Wood Gus Williams Jack Sikma Danny Vranes Tom Chambers	1993	Gary Payton Kendall Gill Sam Perkins Detlef Schrempf Shawn Kemp	2003	Brent Barry Ronald Murray Calvin Booth Rashard Lewis Vladimir Radmanovic
1974	Fred Brown Archie Clark Jim Fox Kennedy McIntosh Spencer Haywood	1984	Al Wood Gerald Henderson Jack Sikma Danny Vranes Tom Chambers	1994	Gary Payton Kendall Gill Sam Perkins Detlef Schrempf Shawn Kemp	2004	Luke Ridnour Ray Allen Jerome James Rashard Lewis Reggie Evans
1975	Don "Slick" Watts Fred Brown Tom Burleson Talvin Skinner Leonard Gray	1985	Al Wood Gerald Henderson Jack Sikma Danny Vranes Tom Chambers	1995	Gary Payton Hersey Hawkins Ervin Johnson Detlef Schrempf Shawn Kemp	2005	Luke Ridnour Ray Allen Johan Petro Rashard Lewis Reggie Evans
1976	Don "Slick" Watts Fred Brown Tom Burleson Bruce Seals Leonard Gray	1986	Michael Phelps Gerald Henderson Alton Lister Xavier McDaniel Tom Chambers	1996	Gary Payton Hersey Hawkins Jim McIlvaine Detlef Schrempf Shawn Kemp	2006	Luke Ridnour Ray Allen Mouhamed Sene Rashard Lewis Chris Wilcox
2007	Earl Watson Kevin Durant Nick Collison Damien Wilkins Chris Wilcox	2008	Earl Watson Kevin Durant Johan Petro Jeff Green Nick Collison	2009	Russell Westbrook Thabo Sefolosha Kevin Durant Jeff Green Nenad Krstic	2010	Russell Westbrook Thabo Sefolosha Kevin Durant Jeff Green Nenad Krstic
2011	Russell Westbrook Thabo Sefolosha Kevin Durant Serge Ibaka Kendrick Perkins	2012	Russell Westbrook Thabo Sefolosha Kevin Durant Serge Ibaka Kendrick Perkins	2013	Reggie Jackson Thabo Sefolosha Kevin Durant Serge Ibaka Kendrick Perkins	2014	Russell Westbrook Andre Roberson Perry Jones Serge Ibaka Steven Adams
2011	Russell Westbrook Andre Roberson Kevin Durant Serge Ibaka Steven Adams						

LEADERS FOR MOST STARTS ON OPENING NIGHT											
Gary Payton	12	Fred Brown	6	Vin Baker	5	Derrick McKey	5				
Kevin Durant	8	Detlef Schrempf	6	Tom Chambers	5	Dick Snyder	5				
Jack Sikma	8	Russell Westbrook	6	Serge Ibaka	5						
Rashard Lewis	7	Thabo Sefolosha	5	Shawn Kemp	5						



HIGH/LOW SCORING GAMES - WIN/LOSS STREAKS

PONENT illiwaukee (50T) i. Clippers Phoenix (20T) penix i. Clippers nesota (20T) ladelphia nver n Francisco ladelphia n Francisco ladelphia n Francisco DRING GAMES PONENT uston i.A. Clippers uston	DATE 11/19/14 DATE 11/16/14 3/7/104	SCORE 154-155 154-104 152-149 151-147 151-107 150-101 149-140 149-93 147-117 146-99 146-101 146-136 146-118	POINTS 168 160 155 153 151 150 149 149 148 147 147 OPPONE	OPPONENT at Denver Philadelphia at Milwaukee (5OT) Cin. in Clev. at L.A. Lakers at L.A. Lakers St. Louis in Port. at Phoenix (2OT) at L.A. Lakers Philadelphia at San Diego Denver (2OT) Dallas at Baltimore	DATE 3/16/08 12/20/67 11/9/89 11/24/67 2/2/68 1/21/68 3/7/68 1/22/06 11/22/70 2/14/68 11/14/69 4/6/08 11/6/86 2/16/68	SCORE 168-116 122-160 154-155 133-153 113-151 123-151 133-150 152-149 125-149 112-148 151-147 118-14
Clippers Color Co	12/2/88 1/22/06 4/6/08 4/2/88 4/14/94 3/23/12 3/6/93 3/18/83 1/15/91 2/14/71 11/15/69 2/11/68	154-104 152-149 151-147 151-107 150-101 149-140 149-93 147-117 146-99 146-101 146-118	160 155 153 151 151 150 149 149 148 147 147	Philadelphia at Milwaukee (50T) Cin. in Clev. at L.A. Lakers at L.A. Lakers St. Louis in Port. at Phoenix (20T) at L.A. Lakers Philadelphia at San Diego Denver (20T) Dallas	12/20/67 11/9/89 11/24/67 2/2/68 1/21/68 3/7/68 1/22/06 11/22/70 2/14/68 11/14/69 4/6/08 11/6/86	122-160 154-155 133-153 113-151 123-151 133-150 152-149 125-149 125-149 151-147
Phoenix (2OT) nverix (2OT) nverix . Clippers nnesota (2OT) ladelphia nver n Francisco ladelphia n Francisco DRING GAMES PONENT ustonA. Clippers	1/22/06 4/6/08 4/2/88 4/2/88 4/14/94 3/23/12 3/6/93 3/18/83 1/15/91 2/14/71 11/15/69 2/11/68	152-149 151-147 151-107 150-101 149-140 149-93 147-117 146-99 146-101 146-136 146-118	155 153 151 151 150 149 149 148 147 147	at Milwaukee (5OT) Cin. in Clev. at L.A. Lakers at L.A. Lakers St. Louis in Port. at Phoenix (2OT) at L.A. Lakers Philadelphia at San Diego Denver (2OT) Dallas	11/9/89 11/24/67 2/2/68 1/21/68 3/7/68 1/22/06 11/22/70 2/14/68 11/14/69 4/6/08 11/6/86	154-155 133-153 113-151 123-151 133-150 152-149 124-149 125-149 112-148 151-147 124-147
over (20T) obenix Clippers nesota (20T) ladelphia nver nver nver nver nver specification ladelphia n Francisco ladelphia n Francisco PRING GAMES PONENT uston troitA. Clippers	4/6/08 4/2/88 4/14/94 3/23/12 3/6/93 3/18/83 1/15/91 2/14/71 11/15/69 2/11/68	151-147 151-107 150-101 149-140 149-93 147-117 146-99 146-101 146-136 146-118	153 151 151 150 149 149 148 147 147	Cin. in Clev. at L.A. Lakers at L.A. Lakers St. Louis in Port. at Phoenix (20T) at L.A. Lakers Philadelphia at San Diego Denver (20T) Dallas	11/24/67 2/2/68 1/21/68 3/7/68 1/22/06 11/22/70 2/14/68 11/14/69 4/6/08 11/6/86	133-153 113-151 123-151 133-150 152-149 124-149 125-149 112-148 151-147
penix C. Clippers Inesota (2OT) Iadelphia Inver In Francisco Iadelphia In Francisco Iadelphia In Francisco Iadelphia In Francisco In F	4/2/88 4/14/94 3/23/12 3/6/93 3/18/83 1/15/91 2/14/71 11/15/69 2/11/68	151-107 150-101 149-140 149-93 147-117 146-99 146-101 146-136 146-118	151 151 150 149 149 149 148 147 147	at L.A. Lakers at L.A. Lakers St. Louis in Port. at Phoenix (2OT) at L.A. Lakers Philadelphia at San Diego Denver (2OT) Dallas	2/2/68 1/21/68 3/7/68 1/22/06 11/22/70 2/14/68 11/14/69 4/6/08 11/6/86	113-151 123-151 133-150 152-149 124-149 125-149 112-148 151-147 124-147
Clippers Clippers Clippers Clippers Clippers Clippers Clippers Clippers Clippers	4/14/94 3/23/12 3/6/93 3/18/83 1/15/91 2/14/71 11/15/69 2/11/68 DATE 11/16/14	150-101 149-140 149-93 147-117 146-99 146-101 146-136 146-118	151 150 149 149 149 148 147 147	at L.A. Lakers St. Louis in Port. at Phoenix (2OT) at L.A. Lakers Philadelphia at San Diego Denver (2OT) Dallas	1/21/68 3/7/68 1/22/06 11/22/70 2/14/68 11/14/69 4/6/08 11/6/86	123-151 133-150 152-149 124-149 125-149 112-148 151-147 124-147
Clippers Clippers Clippers Clippers Clippers Clippers Clippers Clippers Clippers	4/14/94 3/23/12 3/6/93 3/18/83 1/15/91 2/14/71 11/15/69 2/11/68 DATE 11/16/14	150-101 149-140 149-93 147-117 146-99 146-101 146-136 146-118	151 150 149 149 149 148 147 147	at L.A. Lakers St. Louis in Port. at Phoenix (2OT) at L.A. Lakers Philadelphia at San Diego Denver (2OT) Dallas	1/21/68 3/7/68 1/22/06 11/22/70 2/14/68 11/14/69 4/6/08 11/6/86	123-151 133-150 152-149 124-149 125-149 112-148 151-147 124-147
nnesota (20T) ladelphia nver nver n Francisco n Francisco PRING GAMES PONENT uston L.A. Clippers	3/23/12 3/6/93 3/18/83 1/15/91 2/14/71 11/15/69 2/11/68 DATE 11/16/14	149-140 149-93 147-117 146-99 146-101 146-136 146-118	150 149 149 149 148 147 147	St. Louis in Port. at Phoenix (2OT) at L.A. Lakers Philadelphia at San Diego Denver (2OT) Dallas	3/7/68 1/22/06 11/22/70 2/14/68 11/14/69 4/6/08 11/6/86	133-150 152-149 124-149 125-149 112-148 151-147 124-147
ladelphià nver n Francisco ladelphia n Francisco PRING GAMES PONENT uston troitA. Clippers	3/6/93 3/18/83 1/15/91 2/14/71 11/15/69 2/11/68 DATE 11/16/14	149-93 147-117 146-99 146-101 146-136 146-118	149 149 149 148 147 147	at Phoenix (2OT) at L.A. Lakers Philadelphia at San Diego Denver (2OT) Dallas	1/22/06 11/22/70 2/14/68 11/14/69 4/6/08 11/6/86	152-149 124-149 125-149 112-148 151-147 124-147
nver nver nver nver nver nver nver nver	3/18/83 1/15/91 2/14/71 11/15/69 2/11/68 DATE 11/16/14	147-117 146-99 146-101 146-136 146-118	149 149 148 147 147 147	at L.A. Lakers Philadelphia at San Diego Denver (2OT) Dallas	11/22/70 2/14/68 11/14/69 4/6/08 11/6/86	124-149 125-149 112-148 151-147 124-147
nver n Francisco ladelphia n Francisco DRING GAMES PONENT uston troitA. Clippers	1/15/91 2/14/71 11/15/69 2/11/68 DATE 11/16/14	146-99 146-101 146-136 146-118	149 148 147 147 147	Philadelphia at San Diego Denver (2OT) Dallas	2/14/68 11/14/69 4/6/08 11/6/86	125-149 112-148 151-147 124-147
n Francisco ladelphia n Francisco DRING GAMES PONENT uston troitA. Clippers	2/14/71 11/15/69 2/11/68 DATE 11/16/14	146-101 146-136 146-118	148 147 147 147	Philadelphia at San Diego Denver (2OT) Dallas	11/14/69 4/6/08 11/6/86	112-148 151-147 124-147
n Francisco ladelphia n Francisco DRING GAMES PONENT uston troitA. Clippers	2/14/71 11/15/69 2/11/68 DATE 11/16/14	146-101 146-136 146-118	148 147 147 147	at San Diego Denver (2OT) Dallas	11/14/69 4/6/08 11/6/86	112-148 151-147 124-147
ladelphia n Francisco DRING GAMES PONENT uston troit A. Clippers	11/15/69 2/11/68 DATE 11/16/14	146-136 146-118 SCORE	147 147 147	Denver (2ÕT) Dallas	4/6/08 11/6/86	151-147 124-147
DRING GAMES PONENT uston troitA. Clippers	2/11/68 DATE 11/16/14	146-118 SCORE	147 147	Dallas `	11/6/86	124-147
DRING GAMES PONENT uston troit A. Clippers	DATE 11/16/14	SCORE	147			
PONENT uston troit A. Clippers	11/16/14			at Baltimore	2/16/68	118 14
PONENT uston troit A. Clippers	11/16/14		OPPONE			110-14
PONENT uston troit A. Clippers	11/16/14		OPPONE	NTO 1 OWEST SOOD!		
uston troit A. Clippers	11/16/14			NTS LOWEST SCORI		
troit A. Clippers			POINTS	OPPONENT	DATE	SCORE
.A. Clippers	2/7/04	65-69	56	Utah	2/16/99	71-56
.A. Clippers	3/1/04	65-86	58	Milwaukee	2/21/03	88-58
	11/18/90	65-78	64	New York	2/21/97	84-64
นรเบา	4/4/08	66-79	66	at Cleveland	2/25/97	72-66
Memphis	11/8/05	69-94	67	San Antonio	4/18/01	105-67
w Jersey	11/25/03	70-93	68	at New Jersey	11/17/04	79-68
San Antonio	2/24/07	71-102	68	Denver	2/22/98	88-68
ih	2/16/99	71-56	68	Vancouver	12/21/95	92-68
A. Lakers	3/19/96	71-94	69	Houston	11/16/14	69-65
	3/13/30					
rtland	4/3/09	72-107	69	at Phoenix	2/10/13	97-69
uston	11/29/02	72-83	69	Charlotte	11/26/12	114-69
Cleveland	2/25/97	72-66	70	Phoenix	4/16/03	84-70
Milwaukee	2/27/05	73-99	70	at Charlotte	2/18/90	85-70
n Antonio	12/19/03	73-87	70	at Dallas	11/25/89	117-70
n Antonio	3/6/01	73-101	71	Memphis	3/28/03	95-71
Houston	4/13/97	73-113	71	Miami	12/7/02	100-71
Denver	10/31/85	73-90	71	Golden State	2/9/99	90-71
	.5	DATES OF STREAM	END OF	TDEAK CTDEAK	CHDED BY	SCORE
						88-99
Scott Brooks		11/16/12 to 12/19/12	12/20/12	2 at Minn	esota	93-99
enny Wilkens			11/21/82	New Je		91-111
						89-97
					iiigton	81-96
						108-120
George Karl		11/6/93 to 11/26/93	11/27/93	at Clev	eland	90-101
						99-105
Scott Brooks						98-104
						102-104
						83-102
George Karl		1/2/97 to 1/22/97	1/23/97	at L.A.	Clippers	100-102
						92-95
						90-104
						90-104
		0/20/10 to 10/20/10	10/20/10	at Office	190	00 101
two seasons						
SING STREAKS	3					
						SCORE
110-1	cott Brooks	11/5/08 to 11/28/08	11/29/08	Memph Memph	is	111-103
'J. Carlesimo/S						88-85
						104-95
P.J. Carlesimo			11/14/0/	ai Mian	JI	104-90
	Miller	3/15/69 to 10/28/70	10/31/70			129-121
	NING STREAK OACH eorge Karl cott Brooks enny Wilkens eorge Karl cott Brooks eorge Karl eorge Sarl eorge Sarl J. Carlesimo/S J. Carlesimo	NING STREAKS OACH eorge Karl cott Brooks eorge Karl cott Brooks eorge Karl tott Brooks ate McMillan eorge Karl oorge Karl eorge Karl oorge Karl eorge Karl oorge Karl	NING STREAKS	NINING STREAKS DATES OF STREAK END OF STREAK SOACH DATES OF STREAK 2/3/96 to 3/5/96 3/6/95 3/6/	NINING STREAKS DATES OF STREAK STREAK STREAK SOACH DATES OF STREAK SINING STREAKS DATES OF STREAK STREAK Sories Sining Stream Sining S	NINING STREAKS DATES OF STREAK STREAK ENDED BY

10/29/72 to 11/15/72

2/4/87 to 2/19/87 4/5/85 to 10/31/85

12/30/82 to 1/14/83

11/1/67 to 11/14/67

3/25/89 to 4/6/89

3/22/85 to 4/2/85

3/15/81 to 3/27/81

12/13/72 to 12/25/72

12/30/68 11/17/72

2/21/87 11/2/85

1/16/83

4/8/89

4/4/85

3/29/81 12/26/72

11/17/67

105-92

110-93 118-100

111-96 130-124 114-90

119-118

Charlotte

11/7/89

128-88

96-92 97-95

Philadelphia

Washington Chicago Kansas City

San Diego

at Dallas

Golden State

at Golden State

at Utah

Bernie Bickerstaff
L. Wilkens/B. Bickerstaff

Tom Nissalke

Lenny Wilkens

Lenny Wilkens

Lenny Wilkens

Tom Nissalke

Bernie Bickerstaff

Al Bianchi

WINNING/LOSING STREAKS & MARGINS OF VICTORY



								-
LONGEST	HOME WINNING STR	EAKS						
STREAK	COACH		DATES OF STREAK		STREAK	STREAK ENDE	D BY	SCORE
29*	Bill Russell		2/11/76 to 12/10/76	12/12/7	6	Houston		92-96
17	George Karl		11/11/94 to 1/24/95	1/26/95		Utah		108-120
17	Bernie Bickerstaff		11/29/88 to 1/29/89	1/31/89		New Jersey		112-118
17	Bernie Bickerstaff		11/18/87 to 1/22/88	1/24/88		L.A. Lakers		109-116
17*	Lenny Wilkens		2/10/78 to 10/27/79	11/8/79		New York		100-104
14	Scott Brooks		1/6/12 to 3/7/12	3/9/12		Cleveland		90-96
14*	George Karl		4/19/93 to 12/21/93	12/23/9		Phoenix		86-87
14	George Karl		11/21/92 to 1/18/93	1/27/93		San Antonio		99-119
13	Scott Brooks		11/3/13 to 12/19/13	12/22/1	3	Toronto		98-104
13*	George Karl		3/13/97 to 11/2/97	11/5/97		Atlanta		95-117
13*	George Karl		3/22/94 to 11/5/94	11/9/94		Sacramento		100-108
12 12 12	Scott Brooks		11/18/12 to 12/31/12	1/2/13		Brooklyn		93-110
12	George Karl		2/22/98 to 4/2/98	4/6/98	7	Phoenix		92-102
11	George Karl		11/4/97 to 12/20/97 12/17/96 to 1/22/97	12/23/9	1	Minnesota L.A. Lakers		103-112
11	George Karl			1/26/97 3/10/96		San Antonio		103-104
11	George Karl		1/21/96 to 2/28/96 1/6/84 to 2/15/84	2/17/84		Boston		105-106 100-111
10	Lenny Wilkens George Karl		12/1/95 to 1/16/96	1/19/96		New York		97-100
10	Lenny Wilkens		1/6/82 to 2/18/82	2/19/82		Atlanta		122-127
10	Lenny Wilkens		10/02 to 2/10/02 10/28/79 to 12/5/79	12/9/79		Chicago		112-121
10*	Lenny Wilkens		3/4/79 to 10/24/79	10/26/7	0	Phoenix		86-92
	ver two seasons		3/4/13 (0 10/24/13	10/20/7	9	FIIOEIIIX		00-32
LONGEST Streak	ROAD WINNING STRI	EAKS	DATES OF STREAK	END OF	STREAK	STREAK ENDE	D BY	SCORE
10	George Karl		1/3/95 to 2/5/95	2/15/95	UINLAN	at L.A. Lakers		96-102
	Scott Brooks		12/6/13 to 1/4/14	1/7/14		at Utah		101-112
á	Nate McMillan		1/24/02 to 2/27/02	3/1/02		at New York		87-89
š	George Karl		12/9/97 to 1/9/98	1/11/98		at New York		91-92
š	George Karl		11/7/96 to 11/24/96	11/26/9	6	at Charlotte		89-97
8 8 8 8 8 8 7 6 6	Lenny Wilkens		10/31/82 to 11/27/82	12/5/82		at Kansas Cit	v	103-106
7	George Karl		2/3/96 to 3/5/96	3/6/96		at Washington		88-99
6	Scott Brooks		1/16/14 to 1/31/14	2/1/14		at Washington		81-96
ô	Nate McMillan		12/8/04 to 1/3/05	1/5/05		at Orlando		87-105
6	Paul Westphal		1/4/00 to 1/20/00	1/21/00		at Boston		86-111
Ś	George Karl		2/6/93 to 2/26/93	3/8/93		at Indiana		99-105
3	Lenny Wilkens		1/2/79 to 1/25/79	1/26/79		at San Antoni	0	108-125
STREAK	HOME LOSING STRE	AKS	DATES OF STREAK	END OF	STREAK	STREAK ENDE	D BY	SCORE
11	P.J.Carlesimo/Scott	Brooks	11/5/08 to 12/16/08	12/19/0		Toronto		91-83
9	P.J. Carlesimo/Bob		4/9/07 to 11/28/07	11/30/07		Indiana		95-93
á	Al Bianchi		2/14/68 to 3/18/68	3/19/68		Chicago		122-104
966666666	P.J. Carlesimo		12/31/07 to 1/27/08	1/29/08		San Antonio		88-85
6	Lenny Wilkens		3/22/85 to 4/11/85	11/2/85		Chicago		118-100
6	Tom Nissalke		10/29/72 to 11/12/72	11/17/7:	2	Philadelphia		105-92
Š	Al Bianchi		12/24/67 to 1/8/68	1/28/68		Baltimore		135-126
5	Paul Westphal		3/18/00 to 3/29/00	3/31/00		Sacramento		123-108
5	Al Bianchi		12/12/68 to 12/29/68	12/30/6	8	Phoenix		120-118
ONCEST	ROAD LOSING STRE	VK6						
STREAK	COACH	ANO	DATES OF STREAK	END OF	STREAK	STREAK ENDE	D BY	SCORE
15	Bob Hill		12/2/07 to 2/5/07	2/7/07		at Indiana		103-102
14*	Bill Russell		12/2/07 to 2/5/07 3/23/76 to 12/1/76	12/3/76		at Philadelphi	а	121-112
i3 i2	Tom Nissalke		11/21/72 to 12/25/72	12/26/7	2	at GoldenStat	e	97-95
12	P.J. Carlesimo		3/4/08 to 4/11/08	4/16/08		at Golden Sta		126-121
12	Bernie Bickerstaff		11/28/89 to 1/31/90 3/15/69 to 11/2/69	2/2/90		at Indiana		87-86
11*	Al Bianchi/Lenny W	ilkens	3/15/69 to 11/2/69	11/4/69		at Detroit		116-102
10	P.J. Carlesimo		12/15/07 to 2/4/08	2/6/08		at Sacrament		105-92
10	Lenny Wilkens		3/4/84 to 3/29/84	3/31/84		at San Antoni	0	124-106
Streak o	ver two seasons							
	MARGINS OF VICTORY				RGINS OF DEF	EAT		
MARGIN	OPPONENT [DATE	SCORE	MARGIN	OPPONENT	D.	ATE	SCORE
56		3/6/93	149-93	52	at Denver		16/08	116-168
6		12/6/86	136-80	47	Boston		1/20/68	92-139
0		12/2/88	154-104	44	Dallas		11/85	80-124
19		1/14/94	150-101	44	at Milwauke		2/19/72	77-121
17		1/15/91	146-99	42	at Minnesota		7/09	87-129
17		11/25/89	117-70	42	Denver		27/08	96-138
15		2/27/13	119-74	41	San Antonio		25/07	79-120
15		11/26/12	114-69	41	at Washingto	ווכ 1	1/11/05	96-137
45 44		2/14/71	146-101	40	at Boston		5/03	74-114 73-113
		1/15/97	122-78	40	at Houston	4/ 2/	13/97	73-113
14	Phoenix 4	1/2/88	151-107	39	at San Antor		25/15 2/11/73	91-130
11 10	at L.A. Clippers 4	1/15/09 12/19/15	126-85 118-78	39 38	at Milwaukee		15/72	91-130 96-134
10	L.A. Lakers 1 at Vancouver 4	1/3/98	138-98	38	at Atlanta at L.A. Lake	5/ re 2/	2/68	113-151
10		12/17/96	123-83	38	Philadelphia		2/20/67	122-160
10		3/23/96	129-89	30	rilladelpilla	12	120/01	122-100
10	at Detroit 3	3/12/95	134-94					
10	Orlando 1	12/17/94	124-84					
10	Charlotto 1	1/7/00	120 00					

^{*} Streak over two seasons



ALL-TIME OVERTIME RESULTS

DATE	OPPONENT	RESULT	12/14/82	Phoenix	L, 109-114
10/21/67	at San Diego	W, 117-110	3/13/83	at Kansas City	W, 120-115 (2OT)
11/19/67	Detroit	W, 132-130	4/5/83	at San Diego	W, 115-109 (2OT)
2/5/68	Cincinnati (at Phoenix)	W, 132-129	4/16/83	at Golden State	L, 122-133
11/15/68	Phoenix	W, 128-124 (2OT)	12/30/83	Philadelphia	W, 97-93
12/6/68	San Francisco	W, 109-100	1/31/84	at Utah	L, 94-98
1/29/69	Boston (at Philadelphia)	W, 124-122	2/29/84	at Dallas	W, 127-124 (2OT)
2/25/69	at L.A. Lakers	L, 111-114	12/13/84	Los Angeles	W, 124-122
3/16/69	at Atlanta	L, 127-131	11/16/85	at San Antonio	L, 95-97
12/6/69	Baltimore (at Philadelphia)	W, 132-129	11/30/85	at Denver	W, 131-123 (OT)
1/24/70	L.A. Lakers	L, 121-122	1/18/86	at Sacramento	L, 96-98
1/30/70	at San Diego	L, 117-119	1/23/86	at Portland	L, 107-117 (2OT)
1/22/71	Cincinnati	W, 132-131	2/4/86	at San Antonio	L, 119-124
2/5/71	Atlanta	L, 120-121	2/22/86	at Chicago	L, 125-129 (3OT)
12/19/71	Phoenix	W, 130-127	12/2/86	Chicago	
2/13/72	at Portland	W, 127-117		•	L, 109-115
2/13/72			1/21/87	at Philadelphia	L, 123-129
	at Baltimore	W, 118-117	1/31/87	Phoenix	W, 118-112
10/22/72	Portland	W, 120-119	3/10/87	at Houston	W, 136-127 (2OT)
12/3/72	at Cleveland	L, 103-105	3/23/87	at New York	W, 126-121
12/13/72	Milwaukee	L, 103-104	4/7/87	Phoenix	L, 125-127
2/16/73	Golden State	W, 114-108	1/16/88	at L.A. Clippers	W, 114-112
12/19/73	at Houston	W, 124-118	1/30/88	at San Antonio	L, 102-112 (2OT)
1/4/74	Chicago	W, 103-101	2/15/88	Dallas	L, 122-128
3/8/74	at Buffalo	W, 123-117	2/23/88	at Chicago	L, 97-104
11/29/74	at Philadelphia	W, 121-119	3/8/88	at Golden State	W, 121-116
1/1/75	Washington	W, 123-118	3/18/88	at San Antonio	W, 118-110
1/12/75	Chicago	L, 123-127 (2OT)	4/16/88	at Phoenix	L, 119-121
1/16/75	at Houston	W, 127-125	11/5/88	Denver	W, 142-141
2/9/75	Buffalo	L, 93-99	12/23/88	at Cleveland	L, 107-119
3/11/75	at Houston	W, 122-117	4/17/89	at Golden State	W, 116-109
3/21/75	at L.A. Lakers	L, 109-112	4/21/89	at L.A. Clippers	W, 139-136
11/14/75	Cleveland	W, 100-97	11/9/89	at Milwaukee	L, 154-155 (5OT)
11/25/75	at New York	W, 128-127	11/14/89	Dallas	L, 109-113
1/9/76	at Phoenix	W, 112-110	2/16/90	at Philadelphia	L, 96-100
2/8/76	Phoenix	L, 101-107	4/3/90	Portland	W, 136-134
12/21/76	at Chicago	L, 101-103 (2OT)	4/19/90	at Sacramento	W, 130-118
1/30/77	San Antonio	L, 118-126	11/13/90	New York	L, 110-116
2/11/77	Golden State	W, 114-107	12/1/90	Portland	L, 124-130 (3OT)
2/15/77	at San Antonio	L, 106-109	2/19/91	at Philadelphia	L, 104-107
11/2/77	at Indiana	W, 106-104	3/5/91	Cleveland	L, 111-113
12/18/77	Washington	W, 111-109	3/15/91	Minnesota	L, 96-100
2/10/78	Denver	W, 126-123	3/16/91	Utah	L, 98-104
2/28/78	at Kansas City	W, 114-107	11/14/91	at Cleveland	L, 109-115
2/9/79	at Milwaukee	L, 116-118	11/22/91	Chicago	L, 109-112
3/11/79	at Atlanta	L, 111-113	11/26/91	Golden State	W, 136-130
3/30/79	at Phoenix	L, 111-113	12/26/91	at Sacramento	W, 115-106
11/30/79	at Kansas City	W, 107-102	1/2/92	Miami	W, 113-109
1/2/80	Washington	L, 134-139 (2OT)	1/14/92	Charlotte	L, 116-117
1/20/80	at Boston	W, 108-106 (2OT)	2/27/92	at Utah	W, 130-124
2/27/80	Philadelphia	L, 98-101	1/22/93	at Golden State	W, 118-114 (2OT)
11/15/80	Houston	W, 143-139	2/4/93	at New Jersey	L, 103-113
1/2/81	Philadelphia	L, 117-120	3/2/93	Cleveland	W, 108-105
1/21/81	at New Jersey	L, 122-126	11/13/93	Atlanta	W, 97-89
2/10/81	Boston	W, 108-107	12/8/93	at San Antonio	W, 109-107
2/19/82	Atlanta	L, 122-127 (4OT)	DATE	OPPONENT	RESULT
3/30/82	at Denver	L, 142-145	12/10/94	at L.A. Clippers	W, 132-127 (2OT)
DATE	OPPONENT	RESULT	1/10/95	at Golden State	W, 128-118
4/8/82	at San Diego	W, 117-115	1/28/95	L.A. Lakers	L, 121-128

ALL-TIME OVERTIME RESULTS



					/ ~
2/9/95	Chicago	W, 126-118	11/16/07	at Atlanta	W, 126-123 (2OT)
3/3/95	at Phoenix	L, 118-122	1/14/08	L.A. Lakers	L, 121-123
12/12/95	at Dallas	L, 101-112	3/2/08	at Minnesota	W, 111-108
12/30/95	at Phoenix	W, 123-112	4/6/08	Denver	W, 151-147 (2OT)
1/19/96	New York	L, 97-100	1/10/09	at Chicago	W, 109-98
2/3/96	at Houston	W, 104-103	1/12/09	at New Jersey	L, 99-103
3/5/96	at Cleveland	W, 107-101 (2OT)	1/28/09	Memphis	W, 114-102
4/5/96	Phoenix	W, 130-121 (2OT)	2/1/09	at Sacramento	L, 118-122
11/20/96	at Washington	W, 115-110 (2OT)	2/27/09	at Dallas	L, 108-100
2/23/97	at Utah	W, 89-87	11/3/09	L.A. Lakers	L, 98-101
3/18/97	at Chicago	L, 87-89	1/2/10	at Milwaukee	L, 97-103
2/13/98	at L.A. Lakers	W, 113-108	1/13/10	San Antonio	L, 108-109
3/3/98	at Miami	W, 97-91	2/20/10	at New York	W, 121-118
3/8/98	at Minnesota	W, 99-98	4/6/10	at Utah	L, 139-140
2/5/99	Dallas	W, 92-86	11/4/10	at Portland	W, 107-106
2/17/99	Sacramento	L, 106-109	11/26/10	at Indiana	W, 110-106
4/6/99	Sacramento	L, 106-112	12/1/10	at New Jersey	W, 123-120 (3OT)
4/15/99	at Sacramento	W, 99-98	1/26/11	at Minnesota	W, 118-117
1/9/00	at Golden State	W, 100-95	1/28/11	Washington	W, 124-117 (2OT)
3/5/00	at Minnesota	L, 100-105	2/8/11	Memphia	L, 101-105
4/10/00	at L.A. Lakers	L, 103-106	3/6/11	Phoenix	
	at Sacramento		3/9/11		W, 122-118
4/18/00	at L.A. Clippers	W, 119-112	3/29/11	at Philadelphia Golden State	W, 110-105
1/24/01	· · ·	W, 114-110			W, 115-114
3/1/01	at Cleveland	W, 101-99	4/13/11	Milwaukee	L, 106-110
3/4/01	at Minnesota	L, 111-119	2/6/12	at Portland	W, 111-107
3/11/01	at L.A. Lakers	W, 109-97	2/19/12	Denver	W, 124-118
4/15/01	Dallas	L, 99-107	3/23/12	Minnesota	W, 149-140 (2OT)
11/5/01	at Orlando	W, 123-119 (2OT)	4/22/12	at L.A. Lakers	L, 106-114 (2OT)
11/6/01	at Miami	L, 85-87	11/21/12	L.A. Clippers	W, 117-111
12/7/01	Miami	L, 94-98	11/24/12	at Philadelphia	W, 116-109
12/21/01	at Golden State	W, 111-108	12/27/12	Dallas	W, 111-105
3/7/02	Charlotte	W, 92-89	1/18/13	at Dallas	W, 117-114
11/26/02	at Atlanta	L, 116-119	1/20/13	at Denver	L, 118-121
12/4/02	Indiana	L, 111-114	3/20/13	at Memphis	L, 89-90
12/20/02	New Orleans	L, 86-88	11/10/13	Washington	W, 106-105
1/17/03	Memphis	W, 103-97	11/29/13	Golden State	W, 113-112
2/3/03	at New Jersey	L, 108-109	3/21/14	at Toronto	W, 119-118 (2OT)
3/21/03	Denver	W, 101-99	3/25/14	at Dallas	L, 119-128
4/1/03	at Chicago	W, 101-94	11/14/14	Detroit	L, 89-96
12/16/03	at Phoenix	L, 91-92	12/23/14	Portland	L, 111-115
1/5/04	Portland	W, 119-108	12/31/14	Phoenix	W, 137-134
1/10/04	at Golden State	L, 110-113	1/21/15	at Washington	W, 105-103
2/25/04	Utah	L, 92-93	2/26/15	at Phoenix	L, 113-117
3/27/04	at Portland	L, 108-115	3/4/15	Philadelphia	W, 123-118
12/1/04	Utah	W, 129-119	10/30/15	at Orlando	W, 139-136 (2OT)
1/18/05	at Denver	L, 110-116	12/13/15	Utah	W, 104-98
3/25/05	New York	W, 109-101	1/26/16	at New York	W, 128-122
11/4/05	Minnesota	W, 107-102	2/27/16	Golden State	L, 119-123
11/13/05	at Toronto	W, 126-121	4/12/16	at San Antonio	L, 98-102
12/13/05	Golden State	L, 107-110			
1/22/06	at Phoenix	W, 152-149 (2OT)	TOTALS	221 OVERTIME GAMES	121-100 (.548)
2/12/06	Denver	L, 112-120		ROAD: 67-57, NEUTRAL: 3-0)	
11/11/06	at Atlanta	W, 113-112			
12/18/06	at Memphis	L, 126-134 (2OT)	DOUBLE-OVER	TIME: 19-6	
1/12/07	Utah	W, 122-114	TRIPLE-OVERTI		
DATE	OPPONENT	RESULT	QUADRUPLE-O		
3/11/07	at Toronto	L, 119-120	QUINTUPLE-OV		
4/4/07	at New Orleans/Oklahoma City				

124



TEAM RECORDS

	154	RED at Milwaukee (5OT)	11/9/8
Game:	154	L.A. Clippers	12/2/8
Half:	86	L.A. Clippers Miami	1/5/9
ı ıalı.	86	Baltimore	2/13/7
Quarter	51		
Quarter:	51	Baltimore	2/13/7
FEWEST P			
Game:	65	Detroit	3/7/0
	65	at L.A. Clippers	11/18/9
Half:	25	at L.A. Clippers	4/16/1
	25	Houston	4/4/0
	25	at Miami	3/12/0
Quarter:	6	Houston	3/8/0
FIELD GOA	LS MADE		
Game:	67	Denver	3/18/8
Half:	38	Denver	3/18/8
Quarter:	20	5 times, last, at L.A. Lakers	3/4/8
Low game:		Houston	11/16/1
LOW Gaille.	20	110401011	. 17 10/ 1
FIELD GOA			
Game:		Baltimore (at Philadelphia)	12/6/6
Half:	75	Cincinnati	1/22/7
Quarter:			11/20/6
Low game:		at Golden State	2/13/1
	59	Detroit	3/7/0
	59	Denver	2/24/9
FIELD GOA	L PERCE	NTAGE	
FIELD GOA Highest:	AL PERCE .661	NTAGE at Philadelphia	1/21/0
	.661 (41-62)	at Philadelphia	1/21/0
Highest:	.661	at Philadelphia	
	.661 (41-62)	at Philadelphia	
Highest: Lowest:	.661 (41-62) .294 (20-68)	at Philadelphia 2 times, last, Houston	
Highest: Lowest: FREE THRE	.661 (41-62) .294 (20-68)	at Philadelphia 2 times, last, Houston	11/16/14
Highest: Lowest: FREE THROGAME:	.661 (41-62) .294 (20-68) OWS MAD 52	at Philadelphia 2 times, last, Houston E Philadelphia	11/16/14
Highest: Lowest: FREE THROGAME: Half:	.661 (41-62) .294 (20-68) OWS MAD 52 *36	at Philadelphia 2 times, last, Houston E Philadelphia at Denver	11/16/14 11/15/6 4/7/9
Highest: Lowest: FREE THROGAME:	.661 (41-62) .294 (20-68) DWS MAD 52 *36 20	at Philadelphia 2 times, last, Houston E Philadelphia	11/16/14 11/15/6 4/7/9 ate12/5/1
Highest: Lowest: FREE THROGAME: Half: Quarter: Low game:	.661 (41-62) .294 (20-68) DWS MAD 52 *36 20	at Philadelphia 2 times, last, Houston E Philadelphia at Denver 4 times, last, vs. Golden Sta	11/16/14 11/15/6 4/7/9 ate12/5/1
Highest: Lowest: FREE THRG Game: Half: Quarter: Low game: FREE THRG	.661 (41-62) .294 (20-68) DWS MAD 52 *36 20 1	at Philadelphia 2 times, last, Houston E Philadelphia at Denver 4 times, last, vs. Golden Sta Detroit EMPTED	11/16/1- 11/15/6 4/7/9 ite12/5/1- 11/14/1-
Highest: Lowest: FREE THRI Game: Half: Quarter: Low game: FREE THRI Game:	.661 (41-62) .294 (20-68) DWS MAD 52 *36 20 1	at Philadelphia 2 times, last, Houston E Philadelphia at Denver 4 times, last, vs. Golden Sta Detroit EMPTED Philadelphia	11/16/1- 11/15/6 4/7/9 ite12/5/1 11/14/1-
Highest: Lowest: FREE THRI Game: Half: Quarter: Low game: FREE THRI Game: Half:	.661 (41-62) .294 (20-68) DWS MAD 52 *36 20 1 1	at Philadelphia 2 times, last, Houston E Philadelphia at Denver 4 times, last, vs. Golden Sta Detroit EMPTED Philadelphia at New York	11/15/6: 11/15/6: 4/7/9 ate 12/5/1: 11/14/1: 11/15/6: 2/17/6:
Highest: Lowest: FREE THRI Game: Half: Quarter: Low game: FREE THRI Game: Half: Quarter: Quarter:	.661 (41-62) .294 (20-68) DWS MAD 52 *36 20 1 1 DWS ATTI 67 45 30	at Philadelphia 2 times, last, Houston E Philadelphia at Denver 4 times, last, vs. Golden Sta Detroit EMPTED Philadelphia at New York Dallas	11/16/1- 11/15/6: 4/7/9 tte12/5/1: 11/14/1: 11/15/6: 2/17/6: 3/15/9:
Highest: Lowest: FREE THRI Game: Half: Quarter: Low game: FREE THRI Game:	.661 (41-62) .294 (20-68) DWS MAD 52 *36 20 1 1 DWS ATTI 67 45 30	at Philadelphia 2 times, last, Houston E Philadelphia at Denver 4 times, last, vs. Golden Sta Detroit EMPTED Philadelphia at New York	11/16/1- 11/15/6: 4/7/9 tte12/5/1: 11/14/1: 11/15/6: 2/17/6: 3/15/9:
Highest: Lowest: FREE THRI Game: Half: Quarter: Low game: FREE THRI Game: Half: Quarter: Quarter:	.661 (41-62) .294 (20-68) DWS MAD 52 *36 20 1 1 DWS ATTI 67 45 30 4	at Philadelphia 2 times, last, Houston E Philadelphia at Denver 4 times, last, vs. Golden Sta Detroit EMPTED Philadelphia at New York Dallas Dallas ENTAGE	11/16/1- 11/15/6: 4/7/9 tte12/5/1: 11/14/1: 11/15/6: 2/17/6: 3/15/9:
Highest: Lowest: FREE THRI Game: Half: Quarter: Low game: Half: Quarter: Low game: Low game:	.661 (41-62) .294 (20-68) DWS MAD 52 *36 20 1 1 DWS ATTI 67 45 30 4	at Philadelphia 2 times, last, Houston E Philadelphia at Denver 4 times, last, vs. Golden Sta Detroit EMPTED Philadelphia at New York Dallas Dallas	11/15/6 4/7/9 tte12/5/1 11/14/1 11/15/6 2/17/6 3/15/9 1/7/8
Highest: Lowest: FREE THRI Game: Half: Quarter: Low game: Half: Quarter: Low game: Half: Quarter: Low game: FREE THRI FREE THRI	.661 (41-62) .294 (20-68) DWS MAD 52 *36 20 1 1 DWS ATTI 67 45 30 4	at Philadelphia 2 times, last, Houston E Philadelphia at Denver 4 times, last, vs. Golden Sta Detroit EMPTED Philadelphia at New York Dallas Dallas ENTAGE	11/15/6 4/7/9 tte12/5/1 11/14/1 11/15/6 2/17/6 3/15/9 1/7/8
Highest: Lowest: FREE THRI Game: Half: Quarter: Low game: Half: Quarter: Low game: Half: Quarter: Low game: FREE THRI FREE THRI	.661 (41-62) .294 (20-68) DWS MAD 52 *36 .20 .1	at Philadelphia 2 times, last, Houston E Philadelphia at Denver 4 times, last, vs. Golden Sta Detroit EMPTED Philadelphia at New York Dallas Dallas ENTAGE	11/16/1 11/15/6 4/7/9 tte 12/5/1 11/14/1 11/15/6 2/17/6 3/15/9 1/7/8
Highest: Lowest: FREE THRG Game: Half: Quarter: Low game: Half: Quarter: Low game: Half: Highest:	.661 (41-62) .294 (20-68) DWS MAD 52 *36 .20 .1	at Philadelphia 2 times, last, Houston E Philadelphia at Denver 4 times, last, vs. Golden Sta Detroit EMPTED Philadelphia at New York Dallas Dallas ENTAGE 13 times, last, Miami	11/15/6: 4/7/9 ite12/5/1 11/14/1: 11/15/6: 2/17/6: 3/15/9: 1/7/8:
Highest: Lowest: FREE THRI Game: Half: Quarter: Low game: Half: Quarter: Low game: FREE THRI Highest: Low game:	.661 (41-62) 294 (20-68) 52 *36 20 1 1 DWS ATTI 67 45 30 4 DW PERC 1.000 (12-12) 167 (1-6)	at Philadelphia 2 times, last, Houston E Philadelphia at Denver 4 times, last, vs. Golden Sta Detroit EMPTED Philadelphia at New York Dallas Dallas ENTAGE 13 times, last, Miami Detroit	11/15/6: 4/7/9 ite12/5/1 11/14/1: 11/15/6: 2/17/6: 3/15/9: 1/7/8:
Highest: Lowest: FREE THRI Game: Half: Quarter: Low game: Half: Quarter: Low game: FREE THRI Highest: Low game:	.661 (41-62) 294 (20-68) 52 *36 20 1 1 DWS ATTI 67 45 30 4 DW PERC 1.000 (12-12) 167 (1-6)	at Philadelphia 2 times, last, Houston E Philadelphia at Denver 4 times, last, vs. Golden Sta Detroit EMPTED Philadelphia at New York Dallas Dallas ENTAGE 13 times, last, Miami	1/21/0. 11/16/1. 11/15/6. 4/7/9 tet 2/5/1. 11/14/1. 11/15/6. 2/17/6. 1/17/1. 11/14/1.

Game:	41	at Boston	12/10/0
REBOUNDS			
Game:	94	Phoenix (2OT)	11/15/6
Half:	52	L.A. Lakers	2/8/6
Quarter:	28	5 times, last, at Detroit	2/7/8
Low game:	19	Phoenix	4/14/9
ASSISTS			
Game:	52	Denver	3/18/8
Half:	28	Milwaukee	11/24/6
Quarter:	16	Kansas City	3/31/8
Low game:	6	Portland	11/1/0
PERSONAL F	OULS		
Game:	48	Atlanta (4OT)	2/19/8
DISQUALIFIC	ATIONS	3	
Game:	4	4 times, last, at Denver	11/30/8
STEALS			
Game:	**27	Toronto	1/15/9
Half:	15	Toronto	1/15/9
	15	Minnesota	4/13/9
Quarter:	11	Toronto	1/15/9
Low game:	0	2 times, last, at Minnesota	1/15/1
BLOCKED SI	HOTS		
Game:	16	2 times, last, Golden State	2/6/1
Low game:	0	Many times, last, Dallas	2/19/1
TURNOVERS			
Game:	36	Atlanta	10/24/7
	36	at New York	2/17/6
Half:	23	New York	2/22/7
Quarter:	16	at Buffalo	3/4/7
Low game:	2	L.A. Lakers	3/5/1
* Tied NBA F	Record		
** NBA Reco	rd		

OPPONENT TEAM RECORDS



MOST POIN	TS SCC	DRED		REBOUNDS			
Game:	168	at Denver	3/16/08	Game:	99	Philadelphia (at New York)	12/12/67
Half:	95	Philadelphia	12/20/67	Half:	52	at Detroit	1/19/68
Quarter:	53	New York (at Philadelphia)	12/26/67	Quarter:	36	at Detroit	1/19/68
	53	Philadelphia	12/20/67	Low game:	23	Minnesota	2/14/96
FEWEST PO	INTS S	CORED		ASSISTS			
Game:	56	Utah	2/16/99	Game:	45	L.A. Lakers	2/21/84
Half:	20	New Orleans	1/4/75	Half:	26	Philadelphia	12/20/67
Quarter:	6	New Orleans/Oklahoma City	4/4/07	Quarter:	15	4 times, last, at L.A. Lakers	10/24/80
				Low game:	7	twice, last L.A. Lakers	3/26/10
FIELD GOAL	LS MAD	Œ					
Game:	64	L.A. Lakers	4/12/85	STEALS			
Half:	38	Philadelphia	12/20/67	Game:	23	at Golden State	12/6/75
Quarter:	20	4 times, last, Cleveland	2/5/80	Half:	13	at Golden State	12/6/75
Low game:	20	New York	2/21/97	Low game:	0	L.A. Lakers	3/5/13
FIELD GOAL	LS ATT	EMPTED		BLOCKED SI	HOTS		
Game:	131	Boston	10/17/70	Game:	20	at Philadelphia	3/9/84
Half:	72	Boston	10/17/70	Half:	15	at New Jersey	2/1/94
Low game:	61	at Cleveland	2/25/97	Low game:	0	Many times, last, Sacramento	2/29/16
	61	at Sacramento	4/21/95				
				TURNOVERS	;		
FIELD GOAL	L PERC	ENTAGE		Game:	43	at L.A. Lakers	2/15/74
Highest:	.671	Phoenix	1/6/86	Half:	23	New Orleans	1/4/75
(4	7-70)						
Lowest:	.284	L.A. Lakers	4/11/16				

FREE THROWS MADE						
Game:	51	Dallas				

(23-81)

Game:	51	Dallas	11/6/86
Half:	31	at L.A. Lakers	4/5/88
Quarter:	20	Brooklyn	1/2/13
Low game:	2	3 times, last, at Miami	11/9/02

FREE THR	OWS AT	TEMPTED	
Game:	65	Detroit	

Game:	65	Detroit	2/16/7
	65	San Diego	12/28/6
Half:	40	Philadelphia	12/20/6
Quarter:	24	4 times, last, L.A. Clippers	3/11/1
Low game:	4	3 times, last, Portland	2/26/0

FREE THROW PERCENTAGE

Highest:	1.000	19 times, last, New Orleans	11/18/15			
	(9-9)					

THREE-POINT FIELD GOALS MADE

Game:	19	Portland	1/10/1

THREE-POINT FIELD GOALS ATTEMPTED

Game:	45	at Golden State	4/16/08



INDIVIDUAL RECORDS

-				
POINTS				
Game:	58	Fred Brown	at Golden State	3/23/74
Half:	34	Russell Westbrook	at Minnesota	4/15/15
riuii.	34	Bob Rule	Philadelphia	11/15/69
Quarter:	25	Bob Rule	Philadelphia	11/15/69
Quarter.	25	Bob Rule	Fillaueipilla	11/13/09
REBOUNDS				
Game:	30	Jim Fox	L.A. Lakers	12/26/73
Half:	21	Marvin Webster	at Atlanta	11/1/77
Quarter:	12	Jim Fox	at Buffalo	3/2/73
Quarter.	12	Don Smith	Phoenix	1/15/72
	12	Bob Rule	New York	12/22/67
		200 1 (010	11011 10111	12/22/01
ASSISTS				
Game:	25	Nate McMillan	L.A. Clippers	2/23/87
Half:	17	Nate McMillan	L.A. Clippers	2/23/87
Quarter:	11	Avery Johnson	Miami	1/5/90
	11	Nate McMillan	L.A. Clippers	2/23/87
STEALS				
Game:	10	Gus Williams	New Jersey	2/22/78
	10	Fred Brown	at Philadelphia	12/3/76
Half:	8	Gus Williams	at Washington	1/23/79
	8	Fred Brown	at Philadelphia	12/3/76
BLOCKED SHOTS				
Game:	10	Calvin Booth	Cleveland	1/13/04
	10	Shawn Kemp	at L.A. Lakers	1/18/91
FIELD GOALS MA				
Game:	24	Fred Brown	at Golden State	3/23/74
Half:	13	Gary Payton	L.A. Clippers	12/27/01
	13	Fred Brown	at Golden State	3/23/74
	13	Spencer Haywood	at Golden State	12/26/72
Quarter:	10	Gus Williams	at Golden State	11/10/81
	10	Bob Rule	Philadelphia	11/15/69
FIELD GOALS AT Game:	TEMPTED 43	Russell Westbrook	at Indiana	4/40/45
Half:		Fred Brown		4/12/15
нап:	23	Fred Brown	at Buffalo	3/8/74
THREE-POINT FIE	ELD GOALS MADE			
Game:	9	Dale Ellis	L.A. Clippers	4/20/90
	ELD GOALS ATTEMPTE			
Game:	17	Ray Allen	Denver	1/23/07
	17	Gary Payton	at Minnesota	12/23/99
EDEE TUBBURG	LADE			
FREE THROWS N	IADE 22	Kovin Durant	at I Itah	10/20/42
Game:		Kevin Durant	at Utah	10/30/13
Half:	16	Russell Westbrook	Boston	3/18/15
Quarter:	12	Shawn Kemp	at Phoenix	4/14/92
FREE THROWS A	TTEMPTED			
Game:	27	Spencer Haywood	Kansas City-Omaha	1/1/73
Half:	18	Russell Westbrook	Boston	3/18/15
	18	Lenny Wilkens	at Philadelphia	11/8/69
Quarter:	15	Shawn Kemp	at Phoenix	4/14/92
Quartor.	10	Glawii Keliip	at i flodiix	7/14/32

OPPONENT INDIVIDUAL RECORDS



POINTS				
Game:	60	Tom Chambers	at Phoenix	3/24/90
Half:	35	Tom Chambers	at Phoenix	3/24/90
Quarter:	25	Gerald Green	at Phoenix	3/6/14
Quarter.				
	25	Steve Smith	at Atlanta	3/14/97
REBOUNDS				
Game:	38	Wilt Chamberlain	Philadelphia	12/20/67
Half:	24	Wilt Chamberlain	Philadelphia	12/20/67
Quarter:	14	Bill Russell	at Boston	11/8/68
Quartor.	14	Wilt Chamberlain	Philadelphia	12/20/67
		Wilt Onambonain	Тинасогрина	12/20/01
ASSISTS	00	March Library		0/04/04
Game:	23	Magic Johnson	at L.A. Lakers	2/21/84
Half:	18	Magic Johnson	at L.A. Lakers	2/21/84
Quarter:	12	Magic Johnson	at L.A. Lakers	2/21/84
STEALS				
Game:	10	Jerry West	at L.A. Lakers	12/7/73
Half:	6	Thaddeus Young	at Philadelphia	1/25/14
	6	Michael Williams	at Minnesota	2/24/93
BLOCKED SHOTS	3			
Game:	12	Hakeem Olajuwon	at Houston (OT)	3/10/87
Half:	7	Hakeem Olajuwon	Houston (at Japan)	11/7/92
i iaii.	7			
	1	Joel Przybilla	Portland	4/2/06
FIELD GOALS MA	ADE			
Game:	23	Antawn Jamison	Golden State	12/3/00
Half:	15	Tom Chambers	at Phoenix	3/24/90
Quarter:	10	Ralph Sampson	Houston	1/6/84
FIELD GOALS AT	TEMPTED			
Game:	44	Kobe Bryant	L.A. Lakers (OT)	1/14/08
Gaine.	39			
		Nate Archibald	at Kansas City-Omaha	11/15/72
Half:	24	Elvin Hayes	at San Diego	11/22/68
	ELD GOALS MADE			
Game:	*12	Stephen Curry	Golden State (OT)	2/27/16
	*12	Kobe Bryant	at L.A. Lakers	1/7/03
TUDEE DOINT EI	ELD GOALS ATTEMPTED			
Game:	18	Kobe Bryant	at L.A. Lakers	1/7/03
FREE THROWS N	IADE			
Game:	21	Connie Hawkins	at Phoenix	1/17/70
Half:	15	Dwight Howard	vs. Orlando	1/13/11
riull.	15	Allen Leavell	at Houston	11/14/82
	15	Connie Hawkins	at Phoenix	1/17/70
Quarter:	12	Allen Leavell	at Houston	11/14/82
FREE THROWS A	TTEMPTED			
I LE I I LONG A		Wilt Chamberlain	Philadelphia (at Boston)	12/1/67
Como:				
Game:	30			
Game: Half: Quarter:	30 18 15	Wilt Chamberlain Wilt Chamberlain	Philadelphia (at New York) Philadelphia (at New York) Philadelphia (at New York)	12/12/67

^{*} Tied NBA Record

128 okcthunder.com 129



ALL-TIME CAREER LEADERS

	ALL-III	IL CARLLR	LLADLI	13	
POINTS				AVERAGE (MINIMUM 200 (
1.	Gary Payton	18,207	1.	Kevin Durant	27.4
2.	Kevin Durant	17,566	2.	Spencer Haywood	24.9
3.	Fred Brown	14,018	3.	Ray Allen	24.6
4.	Russell Westbrook	12,598	4.	Russell Westbrook	21.5
5.	Jack Sikma	12,034	5.	Bob Rule	21.4
6.	Rashard Lewis	10,251	6.	Dale Ellis	20.9
7.	Shawn Kemp	10,148	7.	Xavier McDaniel	20.7
8.	Gus Williams	9,676	8.	Tom Chambers	20.4
9.	Dale Ellis	9,405	9.	Gus Williams	20.3
10.	Xavier McDaniel	8,438	10.	Lenny Wilkens	19.5
REBOUND	\$		ASSISTS		
1.	Jack Sikma	7,729	1.	Gary Payton	7,384
2.	Shawn Kemp	5,978	2.	Nate McMillan	4,893
3.	Nick Collison	4,650	3.	Russell Westbrook	4,453
4.	Kevin Durant	4,518	4.	Fred Brown	3,160
5.	Gary Payton	4,240	5.	Gus Williams	2,865
6.			5. 6.	Lenny Wilkens	
	Michael Cage	3,975	0. 7.	,	2,777
7.	Spencer Haywood	3,954		Jack Sikma	2,345
8.	Serge Ibaka	3,875	8.	Kevin Durant	2,363
9.	Rashard Lewis	3,595	9.	Don "Slick" Watts	2,274
10.	Russell Westbrook	3,285	10.	Luke Ridnour	1,805
STEALS			BLOCKE	SHOTS	
1.	Gary Payton	2,107	1.	Serge Ibaka	1,300
2.	Nate McMillan	1,544	2.	Shawn Kemp	959
3.	Fred Brown	1,149	3.	Jack Sikma	705
4.	Gus Williams	1,086	4.	Kevin Durant	639
5.	Russell Westbrook	1,021	5.	Alton Lister	500
6.	Don "Slick" Watts	833	6.	Nick Collison	467
7.	Shawn Kemp	775	7.	Tom Burleson	420
8.	Jack Sikma	755	8.	Derrick McKey	375
9.	Rashard Lewis	708	9.	Rashard Lewis	362
10.	Kevin Durant	774	10.	Nate McMillan	356
OAMEO DI	AVED		MINUTEO		
GAMES PL 1.		999	MINUTES	Carri Davidan	20.000
	Gary Payton		1. 2.	Gary Payton	36,858
2.	Fred Brown	963		Jack Sikma	24,707
3.	Nick Collison	875	3.	Fred Brown	24,422
4.	Nate McMillan	796	4.	Kevin Durant	24,208
5.	Jack Sikma	715	5.	Rashard Lewis	20,921
6.	Kevin Durant	641	6.	Nate McMillan	20,462
7.	Shawn Kemp	625	7.	Russell Westbrook	19,983
8.	Rashard Lewis	617	8.	Shawn Kemp	18,609
9.	Russell Westbrook	587	9.	Nick Collison	18,400
10.	Serge Ibaka	524	10.	Gus Williams	16,262
PERSONAL	FOULS		DISQUAL	IFICATIONS	
1.	Gary Payton	2,577	1.	Shawn Kemp	79
2.	Nick Collison	2,483	2.	Nate McMillan	43
3.	Jack Sikma	2,473	3.	Jack Sikma	40
4.	Nate McMillan	2,408	4.	Lonnie Shelton	38
5.	Shawn Kemp	2,379	5.	Tom Meschery	36
5. 6.	Fred Brown			Tom Chambers	
		1,937	6.		31
7.	Rashard Lewis	1,477	7.	Nick Collison	29
8.	Tom Chambers	1,473	8T.	Bob Rule	24
9.	Serge Ibaka	1,491	8T.	Don "Slick" Watts	24
10.	Russell Westbrook	1,426	10T.	Alton Lister	22
			10T.	Dick Snyder	22

ALL-TIME CAREER LEADERS



FIELD G	GOALS MADE		FIELD (GOALS ATTEMPTED	
1.	Gary Payton	7,292	1.	Gary Payton	15,562
2.	Fred Brown	6.006	2.	Fred Brown	12,568
3.	Kevin Durant	5,912	3.	Kevin Durant	12,228
4.	Jack Sikma	4,493	4.	Russell Westbrook	10,152
5.	Russell Westbrook	4,415	5.	Jack Sikma	9,539
6.	Gus Williams	3,978	6.	Gus Williams	8,374
7.	Rashard Lewis	3,762	7.	Rashard Lewis	8,162
8.	Shawn Kemp	3,672	8.	Dale Ellis	7,246
9.	Dale Ellis	3,611	9.	Xavier McDaniel	7,074
10.	Xavier McDaniel	3,496	10.	Shawn Kemp	7,074
10.	Advier McDanier	3,490	10.	Snawn Kemp	7,054
FREE T	HROWS MADE		FREE T	HROWS ATTEMPTED	
1.	Kevin Durant	4,599	1.	Kevin Durant	5,212
2.	Russell Westbrook	3,262	2.	Russell Westbrook	3,989
3.	Jack Sikma	3,044	3.	Shawn Kemp	3,808
4.	Shawn Kemp	2,780	4.	Gary Payton	3,726
5.	Gary Payton	2,706	5.	Jack Sikma	3,641
6.	Tom Chambers	2,150	6.	Tom Chambers	2,603
7.	Lenny Wilkens	1,926	7.	Lenny Wilkens	2,460
8.	Fred Brown	1,896	8.	Gus Williams	2,400
9.			9.	Fred Brown	
9.	Spencer Haywood	1,795	9. 10.		2,211
10.	Detlef Schrempf	1,774	10.	Spencer Haywood	2,207
THREE-	POINT FIELD GOALS MADE		THREE	POINT FIELD GOALS ATTEM	PTED
1.	Kevin Durant	1,143	1.	Kevin Durant	3,008
2.	Rashard Lewis	973	2.	Gary Payton	2,855
3.	Gary Payton	917	3.	Rashard Lewis	2,519
4.	Ray Allen	869	4.	Ray Allen	2,252
5.	Dale Ellis	699	5.	Russell Westbrook	1,675
6.	Brent Barry	669	6.	Dale Ellis	1,674
7.	Sam Perkins	592	7.	Brent Barry	1,560
8.	Vladimir Radmanovic	510	8.	Sam Perkins	1,549
9.	Russell Westbrook	506	9.	Vladimir Radmanovic	1,352
10.	Hersey Hawkins	469	10.	Hersey Hawkins	1,216
	,			,	-,
	GOAL PERCENTAGE (MINIMUM	M 1,000 ATTS.)	FREE T	HROW PERCENTAGE (MINIM	
1.	James Donaldson	.584	1.	Ricky Pierce	.906
2.	Steven Adams	.565	2.	Ray Allen	.899
3.	Nick Collison	.532	3.	Eddie A. Johnson	.891
4.	Chris Wilcox	.537	4.	Kevin Durant	.882
5.	Serge Ibaka	.523	5.	Hersey Hawkins	.876
6.	Michael Cage	.522	6.	Kevin Durant	.867
7.	Shawn Kemp	.521	7.	Fred Brown	.858
8.	Sedale Threatt	.509	8.	Luke Ridnour	.855
9.	Olden Polynice	.505	9.	Dick Snyder	.843
10.	Danny Vranes	.504	10.	Jack Sikma	.836
	,				



OKLAHOMA CITY TEAM RECORDS

MOOT DO	INTO 0001	NED.		TURES DO		OOALO ATTEMPTED	
Game:	INTS SCOF 149		3/23/12	Game:	NI FIELL 37	D GOALS ATTEMPTED L.A. Lakers	4/11/16
Half:	79	Minnesota (2OT)		Half:	24		
		Orlando	1/18/15			Houston	3/22/16
Quarter:	47	Minnesota	4/15/15	Quarter:	16	Houston	3/22/16
				Low:	3	Minnesota	11/2/08
FEWEST	POINTS SC	ORED		THREE-POI	NT FIELD	GOAL PERCENTAGE	
Game:	72	Portland	4/3/09	Highest:	.667	4 times, last, Portland	1/21/14
Half:	25	at L.A. Clippers	4/16/12		(10-15)		
Quarter:	9	at Detroit	3/29/16	Lowest:	.000	2 times, last at New Jersey	12/28/09
FIFI D GO	ALS MADE				(0 .)		
Game:	60	Minnesota (2OT)	3/23/12	REBOUNDS	:		
Half:	32	at Orlando	1/18/15	Game:	71	Dallas	2/19/15
Quarter:	18	Golden State	1/17/14	Half:	43	Orlando	11/12/08
Low:	20	Houston	11/16/14	Quarter:	24	3 times, last, Chicago	3/15/15
20		110001011		Low:	26	at Utah	2/12/13
FIELD GO	ALS ATTE	MPTED		20		at otali	2/12/10
Game:	113	Minnesota (2OT)	3/23/12	ASSISTS			
Half:	59	L.A. Clippers	4/6/11	Game:	36	at L.A. Clippers	4/15/09
Quarter:	33	at Golden State	4/11/10	Half:	21	Denver	2/22/15
Low:	59	at Golden State	2/13/11	Quarter:	13	3 times, last, at Denver	4/5/16
				Low:	6	Portland	11/1/09
FIELD GO	AL PERCE	NTAGE					
Highest:	.636	Brooklyn	1/31/14	PERSONAL	FOULS		
	(49-77)			Game:	34	2 times, last, at Dallas	3/16/15
Lowest:	.294	Houston	11/16/14				
	(20-68)			DISQUALIFI	CATIONS	S	
				Game:	2	5 times, last, at Dallas	3/16/15
FREE THE	ROWS MAD	E					
Game:	44	Phoenix (OT)	12/13/14	STEALS			
Half:	30	Golden State	12/5/10	Game:	17	at L.A. Clippers	4/15/09
Quarter:	20	Golden State	12/5/10	Half:	11	3 times, last, Minnesota	3/25/11
Low:	1	Detroit (OT)	11/14/14	Quarter:	8	at Memphis	12/8/15
				Low:	0	at Minnesota	1/15/16
FREE THE	ROWS ATT	EMPTED					
Game:	49	Phoenix (OT)	12/31/14	BLOCKED S	SHOTS		
Half:	33	vs. Golden State	12/5/10	Game:	17	at Sacramento	2/9/12
Quarter:	22	at Denver	4/5/11	Half:	11	Houston	11/16/14
Low:	6	Detroit (OT)	11/14/14	Quarter:	8	Houston	11/16/14
				Low:	0	6 times, last, Dallas	2/19/15
FREE THE	ROW PERC	ENTAGE					
Highest:	1.000	6 times, last, Miami	1/17/16	TURNOVER	S:		
	(12-12)			Game:	27	at L.A. Clippers	10/30/14
Lowest:	.167	Detroit (OT)	11/14/14	Half:	18	Dallas	11/6/13
	(1-6)			Quarter:	11	2 times, last, Charlotte	4/10/09
				Low:	2	L.A. Lakers	3/5/13
		GOALS MADE					
Game:	16	at Miami	1/29/14				
Half:	11	2 times, last, Houston	4/5/15				
			410140				

OKLAHOMA CITY OPPONENT TEAM RECORDS



							/ +
MOST PO	INTS SC	DRED		THREE-PC	INT FIEL	D GOAL PERCENTAGE	
Game:	140	3 times, last Minnesota (20T)	3/23/12	Highest:	.714	at Charlotte	3/17/10
Half:	79	at Phoenix	2/20/09		(5-7)		
Quarter:	44	L.A. Clippers	2/23/14	Lowest:	.000	2 times, last, at Washington	3/14/11
					(0-9)		
FEWEST	POINTS S	CORED					
Game:	69	2 times, last, at Phoenix	2/10/13	REBOUND	S		
Half:	24	Charlotte	11/26/12	Game:	68	Washington (OT)	1/21/15
Quarter:	7	at Portland	4/12/13	Half:	41	at Memphis	12/11/09
				Quarter:	26	at Memphis	12/11/09
FIELD GO	ALS MAD	DE		Low:	25	New Orleans	2/27/13
Game:	56	Dallas	4/1/15				
Half:	30	2 times, last, Dallas	4/1/15	ASSISTS			
Quarter:	17	Boston	3/31/10	Game:	36	at Phoenix	2/20/09
Low:	23	2 times, L.A. Lakers	4/11/16	Half:	22	at Utah	1/30/09
				Quarter:	12	7 times, last, at San Antonio	12/25/14
FIELD GO	ALS ATT	EMPTED		Low:	7	L.A. Lakers	3/26/10
Game:	108	Washington (2OT)	1/28/11				
Half:	57	at Houston	4/3/16	PERSONA	L FOULS		
Quarter:	33	Denver	2/4/09	Game:	35	Phoenix (OT)	12/31/14
Low:	67	2 times, last, Brooklyn	11/21/15				
				DISQUALI	FICATION	IS	
FIELD GO	AL PERC	ENTAGE		Game:	2	3 times, last, Phoenix (OT)	12/31/14
Highest:	.615	Dallas	4/1/15				
	(56-91)			STEALS			
Lowest:	.284	L.A. Lakers	4/11/16	Game:	18	at Houston	11/2/15
	(23-81)			Half:	11	2 times, last, at L.A. Clippers	11/13/13
				Quarter:	8	2 times, last, Sacramento	11/9/14
FREE THE	ROWS MA	ADE .		Low:	0	L.A. Lakers	3/5/13
Game:	38	2 times, last, at Sacramento	4/11/11				
Half:	26	at Sacramento	4/11/11	BLOCKED	SHOTS		
Quarter:	20	Brooklyn	1/2/13	Game:	16	2 times, last, L.A. Lakers	11/3/09
Low:	3	Detroit	1/16/09	Half:	9	Orlando	11/12/08
				Quarter:	6	Indiana	2/19/16
FREE THE	ROWS AT	TEMPTED		Low:	0	9 times, last, Sacramento	2/29/16
Game:	50	Houston	4/5/15				
Half:	34	Houston	4/5/15	TURNOVE	RS:		
Quarter:	24	L.A. Clippers	3/11/15	Game:	26	L.A. Lakers	11/3/09
Low:	8	2 times, last, Chicago	1/27/10	Half:	16	2 times, last, at L.A. Clippers	3/3/13
				Quarter:	12	New Jersey	12/29/10
FREE THE	ROW PER	CENTAGE		Low:	4	at Charlotte	1/2/16
Highest:	1.000	11 times, last, New Orleans	11/18/15				
	(9-9)						
Lowest:	.375	Detroit	1/16/09				
	(3-8)						
THREE-PO		.D GOALS MADE					
Game:	19	Portland	1/10/16				
Half:	12	2 times, last, Portland	1/10/16				

0 2 times, last, at Washington 3/14/11

1/10/16 4/3/16

4/3/16

2/8/11

THREE-POINT FIELD GOALS ATTEMPTED 44 Portland

> 25 at Houston 14 3 times, last, at Houston

5 Memphis (OT)

Quarter:

0 2 times, last, at New Jersey 12/28/09



OKLAHOMA CITY INDIVIDUAL RECORDS

_					
Р	POINTS				
	Game:	54	Russell Westbrook	at Indiana	4/12/15
	Jun 101	54	Kevin Durant	Golden State	1/17/14
H	lalf:	34	Russell Westbrook	at Minnesota	4/15/15
	Quarter:	23	Kevin Durant	at Minnesota	1/4/14
	guartor.	23	Russell Westbrook	at Minnesota	4/15/15
			Traccon TrocksTook	at the mooda	.,
F	REBOUNDS				
(Game:	22	Serge Ibaka	Dallas	2/19/15
H	Half:	13	Steven Adams	at Phoenix	3/29/15
C	Quarter:	10	3 times, last, Enes Kanter	at Minnesota	4/15/15
,	ASSISTS				
	Game:	19	Russell Westbrook	L.A. Clippers	3/9/16
	Half:	12	4 times, last, Russell Westbrook		3/9/16
	Quarter:	10	Russell Westbrook	Denver	2/22/15
	Qualiter.	10	Kusseli Wesibiook	Deriver	2/22/13
S	STEALS				
(Game:	8	Russell Westbrook	at Golden State	2/6/10
H	Half:	5	5 times, last, Russell Westbrook	San Antonio	4/7/15
C	Quarter:	4	3 times, last, Reggie Jackson	at Houston	1/16/14
	BLOCKED SHOTS				
	Game:	11	Serge Ibaka	Portland (OT)	2/6/12
,	Jane.	11	Oeige ibaka	Totalia (OT)	2/0/12
F	FIELD GOALS MADE				
(Game:	21	Russell Westbrook	at Indiana	4/12/15
H	Half:	15	Kevin Durant	at L.A. Clippers	1/23/09
C	Quarter:	9	2 times, last, Russell Westbrook	at Indiana	4/12/15
F	ELD GOAL ATTEMPTED				
	Game:	43	Russell Westbrook	at Indiana	4/12/15
	Half:	22	Russell Westbrook	at Indiana	4/12/15
	Quarter:	15	Kevin Durant	at Golden State	4/11/10
Š	guai or.	10	TOTILDUCIE	ut colucii cuto	1/11/10
-	HREE-POINT FIELD GOAL				
	Same:	7	4 times, last, Kevin Durant	Golden State (OT)	2/27/16
	Half:	5	11 times, last, Kevin Durant	Orlando	2/3/16
C	Quarter:	4	9 times, last, Anthony Morrow	Atlanta	3/20/15
Т	HREE-POINT FIELD GOAL	S ATTEMPTED			
(Same:	15	3 times, last, Russell Westbrook	at Indiana	4/12/15
H	Half:	10	Kevin Durant	at L.A. Lakers	2/13/14
		10	Kevin Durant	at Utah	1/7/14
C	Quarter:	7	Russell Westbrook	Houston	4/5/15
	REE THROWS MADE				
	REE THROWS MADE	24	Kevin Durant	att A Clianan	4/00/00
	same: Half:	16	Russell Westbrook	at L.A. Clippers Boston	1/23/09 3/18/15
	nair: Quarter:	16	Kevin Durant	at Utah	3/18/15
(Quarier:	11	Kevin Durant	at Utan	1///14
F	REE THROWS ATTEMPTE	_			
	Game:	26	Kevin Durant	Golden State	12/8/08
H	Half:	18	Russell Westbrook	Boston	3/18/15
(Quarter:	11	Kevin Durant	Utah	3/23/11

OKLAHOMA CITY OPPONENT INDIVIDUAL RECORDS



POINTS				
Game:	51	Kevin Love	Minnesota (2OT)	3/23/12
Half:	32	Tyreke Evans	at New Orleans	4/14/14
Quarter:	25	Gerald Green	at Phoenix	3/6/14
REBOUNDS				
Game:	23	Dwight Howard	at Orlando	12/5/08
Half:	16	Zach Randolph	at Mempis	12/11/09
Quarter:	13	Zach Randolph	at Memphis	12/11/09
4001070				
ASSISTS	19	Deise Deede	Coordinate	4/4/40
Game: Half:	13	Rajon Rondo	Sacramento Sacramento	1/4/16 1/4/16
Quarter:	8	Rajon Rondo 4 times, last, Chris Paul		11/21/13
Quarter.	0	4 tilles, last, Ollis Paul	L.A. Clippers	11/21/13
STEALS				
Game:	8	Thaddeus Young	at Philadelphia	1/25/14
Half:	6	Thaddeus Young	at Philadelphia	1/25/14
Quarter:	4	10 times, last, James Johnson	Toronto	3/8/15
		,,		
BLOCKED SHOTS				
Game:	10	Dwight Howard	Orlando	11/12/08
FIELD GOALS MAD	E			
Game:	18	Monta Ellis	at Golden State	2/7/12
Half:	12	LaMarcus Aldridge	at Portland	12/4/13
Quarter:	9	Isaiah Thomas	Sacramento	12/14/12
FIELD GOAL ATTE				
Game:	33	2 times, last, DeMarcus Cousins	at Sacramento	2/29/16
Half:	19	Gerald Wallace	Portland	3/27/11
Quarter:	15	Lou Williams	at L.A. Lakers	1/8/15
THREE-POINT FIEL	D CO	ALC MADE		
Game:	ש. 12	Stephen Curry	Golden State (OT)	2/27/16
Half:	7	Damian Lillard	at Portland	1/10/16
Quarter:	6	Gerald Green	at Phoenix	3/6/14
Quarter.	U	Geraid Green	at i nocilix	3/0/14
THREE-POINT FIEL	D GO	ALS ATTEMPTED		
Game:	16	Stephen Curry	Golden State (OT)	2/27/16
Half:	11	Damian Lillard	at Portland	1/10/16
Quarter:	8	4 times, last, Kobe Bryant	L.A. Lakers	4/11/16
		, , , , , , , , , , , , , , , , , , , ,		
FREE THROWS MA	DE			
Game:	18	DeMarcus Cousins	at Sacramento	4/11/11
Half:	15	Dwight Howard	Orlando	1/13/11
Quarter:	9	3 times, last, Kevin Love	Cleveland	2/21/16
FREE THROWS AT				
Game:	22	DeAndre Jordan	L.A. Clippers	3/11/15
Half:	17	2 times, last, DeMarcus Cousins	at Sacramento	4/11/11
Quarter:	16	DeAndre Jordan	L.A. Clippers	3/11/15



GREATEST INDIVIDUAL PERFORMANCES

POINTS			
58	Fred Brown	at Golden State	3/23/74
54	Russell Westbrook	at Indiana	4/12/15
54	Kevin Durant	vs. Golden State	1/17/14
54	Ray Allen	Utah (OT)	1/12/07
53	Dale Ellis	at Milwaukee (3OT)	11/9/89
52	Kevin Durant	at Dallas (OT)	1/18/13
51	Kevin Durant	at Toronto (2OT)	3/21/14
51	Kevin Durant	Denver (OT)	2/19/12
51	Spencer Haywood	Kansas City-Omaha	1/3/73
50	Rashard Lewis		
		L.A. Clippers (at Japan)	10/31/03
49	Russell Westbrook	Philadelphia (OT)	3/4/15
49	Dale Ellis	Sacramento	1/5/89
49	Bob Rule	Philadelphia	11/15/69
48	Russell Westbrook	at Memphis	11/16/15
48	Russell Westbrook	New Orleans	2/6/15
48	Spencer Haywood	Cleveland	1/7/72
48	Kevin Durant	at Utah	1/7/14
48	Kevin Durant	at Minnesota	1/4/14
10	Noviii Balant	at Milliosota	., ., .
REBOUNDS			
30	Jim Fox	L.A. Lakers	12/26/73
29	Marvin Webster		
29		at Atlanta	11/1/77
	Jim Fox	Golden State	2/16/73
27	Bob Rule	New York	12/22/67
25	Jack Sikma	at Utah	2/10/83
25	Jack Sikma	Kansas City	12/17/82
25	Spencer Haywood	L.A. Lakers	3/25/73
25	Pete Cross	Portland	1/1/71
24	Chris Wilcox	Houston	4/4/06
24	Marvin Webster	at Indiana (OT)	11/2/77
24	Spencer Haywood	Capital (Washington)	12/14/73
24	Spencer Haywood	at Philadelphia	12/12/73
24	Spencer Haywood	Portland	12/18/71
24	Pete Cross		
		Cleveland	11/13/70
24	Don Smith	Phoenix	10/21/70
ASSISTS			
25	Nate McMillan	L.A. Clipppers	2/23/87
21	Nate McMillan	Sacramento	3/31/87
20	Gus Williams	Dallas	12/9/83
19	Russell Westbrook	L.A. Clippers	3/9/16
19	Nate McMillan	at Portland	2/18/89
19	Lenny Wilkens	L.A. Lakers	10/30/71
19	Lenny Wilkens	Portland	10/23/70
18	Russell Westbrook	Indiana	2/19/16
18	Gary Payton	at Houston	11/5/02
18		Miami	1/5/90
	Avery Johnson		
18	Don "Slick" Watts	at Chicago (2OT)	12/21/76
18	Lenny Wilkens	Phoenix	11/29/69
17	Russell Westbrook	Miami	3/22/15
17	Russell Westbrook	Toronto	3/8/15
17	Russell Westbrook	Denver	2/22/15
17	Gary Payton	at Washington	11/10/99
17	Gary Payton	Charlotte	3/27/96
17	Nate McMillan	at Orlando	2/20/90
17	Nate McMillan	L.A. Lakers	3/1/88
17	Don "Slick" Watts	Cleveland	12/11/74
17	Don "Slick" Watts	Chicago (OT)	1/4/74
17	Lenny Wilkens	Buffalo	1/28/71
17			
	Lenny Wilkens	Chicago	10/28/69
17	Walt Hazzard	New York (at Philadelphia)	12/26/67

OPPONENT GREATEST INDIVIDUAL PERFORMANCES



POINTS	T 01 1		0.10.4.10.0
60	Tom Chambers	at Phoenix	3/24/90
53	Wilt Chamberlain	Philadelphia	12/20/67
52	Bob McAdoo	Buffalo	3/17/76
52	Wilt Chamberlain	Philadelphia (at Boston)	12/1/67
51	Kevin Love	Minnesota (2OT)	3/23/12
51	Antawn Jamison	Golden State	12/3/00
51	Lew Alcindor	Milwaukee	2/19/71
50	Kobe Bryant	at L.A. Lakers	4/15/07
50	Elvin Hayes	at San Diego	11/20/70
49	Elvin Hayes	at San Diego (OT)	1/30/70
48	Monta Ellis	at Golden State	2/7/12
48	Kobe Bryant	L.A. Lakers (OT)	1/14/08
48	Kiki Vandeweghe	Portland	3/5/87
48	Nate Archibald	at Kansas City-Omaha	1/16/73
48	Hal Greer	Philadelphia	2/5/69
REBOUNDS			
38	Wilt Chamberlain	Philadelphia	12/20/67
37	Wilt Chamberlain	Philadelphia (at Boston)	12/1/67
33	Bob Lanier	at Detroit	12/22/72
33	Wilt Chamberlain	L.A. Lakers	2/12/69
32	Moses Malone	at Houston	2/11/82
32	Bill Bridges	at Philadelphia	3/19/72
30	Michael Cage	at L.A. Clippers	4/24/88
29	Lew Alcindor	Milwaukee	2/19/71
29	Nate Thurmond	San Francisco	11/25/69
29	Nate Thurmond	San Francisco	12/24/67
ASSISTS			
23	Magic Johnson	at L.A. Lakers	2/21/84
21	Gary Grant	at L.A. Clippers	1/18/90
21	Magic Johnson	at L.A. Lakers	4/23/89
20	Nick Van Exel	at Denver	12/2/00
20	Lenny Wilkens	at Cleveland	11/27/73
19	Rajon Rondo	Sacramento	1/4/16
19	Jason Kidd	Phoenix	3/4/99
19	Tim Hardaway	at Golden State	2/18/95
19	John Stockton	Utah	2/27/92
19	Magic Johnson	at L.A. Lakers	3/4/87
19	Nate Archibald	Kansas City	11/10/72
18	Mike Bibby	Vancouver	1/12/01
18	Jason Kidd	at Dallas (OT)	12/12/95
18	John Stockton	at Utah	1/24/94
18	Tim Hardaway	at Golden State	4/25/93
18	Magic Johnson	L.A. Lakers	4/4/89
18	Reggie Theus	Sacramento	2/25/86
18	Johnny Moore	at San Antonio	11/6/83
18	Nate Archibald	Boston	2/16/83
18	Magic Johnson	at L.A. Lakers	2/16/82
18	Wes Matthews	at Atlanta	3/1/81
10	WES MAINIEWS	αι Λιιατια	3/1/01



ALL-TIME 40+ POINTS PERFORMANCES

PLAYER	OPPONENT	DATE	POINTS	PLAYER	OPPONENT	DATE	POINTS
Fred Brown Russell Westbrook	at Golden State	3/23/74 4/12/15	58 54	Dale Ellis Tom Chambers	at Sacramento Sacramento	1/26/88 12/17/87	42 42
Kevin Durant	vs. Golden State	1/17/14	54	Tom Chambers	at Houston (20T)	3/10/87	42
Ray Allen	Utah (OT)	1/12/07	54	Gus Williams	Utah	1/15/82	42
Dale Ellis	at Milwaukee	11/11/89	53	Fred Brown	at Cleveland	12/30/76	42
Kevin Durant	at Dallas (OT)	1/18/13	52	Spencer Haywood		12/26/72	42
Kevin Durant	at Toronto (2OT)	3/21/14	51	Bob Rule	San Diego (at Eugene	2/18/70	42
Kevin Durant	Denver (OT)	2/19/12	51	Bob Rule	Detroit	11/16/68	42
Spencer Haywood	Kansas City-Omaha	1/3/73	51	Kevin Durant	New York	2/9/14	41
Rashard Lewis	L.A. Clippers (at Japan)	10/31/03	50	Kevin Durant	Atlanta	1/27/14	41
Russell Westbrook		3/4/15	49	Kevin Durant	at Phoenix	1/14/13	41
Dale Ellis	Sacramento	1/5/89	49	Kevin Durant	at Atlanta	12/19/12	41
Bob Rule	Philadelphia	11/15/69	49	Kevin Durant	Golden State	12/8/08	41
Russell Westbrook		2/6/15	48	Damien Wilkins	at Atlanta (20T)	11/16/97	41
Kevin Durant	at Utah	1/7/14	48	Rashard Lewis	at Toronto (OT)	11/13/05	41
Kevin Durant	at Minnesota	1/4/14	48	Ray Allen	L.A. Clippers	1/24/04	41
Spencer Haywood		1/7/72	48	Gary Payton	Washington	2/15/00	41 41
Kevin Durant Dale Ellis	at Minnesota (OT) Detroit	1/26/11 1/22/88	47 47	Vin Baker Xavier McDaniel	Indiana	2/4/98 12/1/90	41
Dale Ellis	San Antonio	1/9/88	47	Xavier McDaniel	Portland (3OT) New York	1/20/88	41
John Brisker	at Kansas City-Omaha	11/25/73	47	Dale Ellis	at L.A. Clippers (OT)	1/16/88	41
Bob Rule	L.A. Lakers	11/21/69	47	Dale Ellis	at L.A. Clippers	4/16/87	41
Bob Rule	Cincinnati	3/1/69	47	Gus Williams	at San Diego (OT)	4/8/82	41
Kevin Durant	New Orleans	2/17/09	47	Gus Williams	at Phoenix	3/21/82	41
Kevin Durant	Portland	1/21/14	46	Gus Williams	Phoenix	11/28/79	41
Kevin Durant	at L.A. Clippers	1/23/09	46	Fred Brown	at New Orleans	11/9/75	41
Dale Ellis	at Utah	11/4/88	46	Dick Snyder	at Atlanta	1/1974	41
Tom Chambers	Houston	1/6/88	46	Lenny Wilkens	Atlanta	11/29/70	41
Bob Rule	at Cincinnati	3/13/68	46	Bob Rule	Boston	12/26/69	41
Russell Westbrook	at New Orleans	2/4/15	45	Walt Hazzard	at Detroit	1/19/68	41
Russell Westbrook	Minnesota (2OT)	3/23/12	45	Russell Westbrook		4/5/15	40
Kevin Durant	at Utah (OT)	4/6/10	45	Russell Westbrook		2/27/15	40
Kevin Durant	San Antonio	3/22/10	45	Russell Westbrook		2/9/15	40
Kevin Durant	Golden State	1/31/10	45	Russell Westbrook		1/28/15	40
Rashard Lewis	Orlando	1/11/06	45	Russell Westbrook		12/23/14	40
Walt Hazzard	Cincinnati (at Phoenix)(OT)		45 45	Kevin Durant	Miami	2/14/13	40 40
Walt Hazzard Bob Rule	San Diego at L.A. Lakers	12/28/67 12/14/69	45 45	Kevin Durant James Harden	Dallas	12/27/12	40
Kevin Durant	Phoenix (OT)	12/14/09	43	Kevin Durant	at Phoenix Minnesota (2OT)	4/18/12 3/23/12	40
Kevin Durant	at Indiana	4/6/12	44	Russell Westbrook		2/19/12	40
Kevin Durant	Denver	12/25/10	44	Kevin Durant	Washington (2OT)	1/28/11	40
Ray Allen	Denver	1/23/07	44	Kevin Durant	Memphis	1/8/11	40
Gary Payton	at Minnesota (OT)	3/4/01	44	Kevin Durant	at Golden State	4/11/10	40
Spencer Haywood		2/13/72	44	Kevin Durant	Minnesota	4/4/10	40
Russell Westbrook		3/5/15	43	Kevin Durant	Indiana	1/9/10	40
Kevin Durant	at Dallas (OT)	3/25/14	43	Kevin Durant	at New Jersey	12/28/09	40
Kevin Durant	at L.A. Lakers	2/13/14	43	Kevin Durant	L.A. Clippers	11/15/09	40
Kevin Durant	at Minnesota (2OT)	3/23/12	43	Ray Allen	New York (OT)	3/25/05	40
Kevin Durant	New Orleans	2/2/11	43	Ray Allen	Utah (OT)	2/25/04	40
Russell Westbrook		11/26/10	43	Ray Allen	at L.A. Clippers	3/1/03	40
Gary Payton	L.A. Clippers	12/27/01	43	Gary Payton	Indiana (OT)	12/4/02	40
Gary Payton	at Houston	4/16/00	43	Gary Payton	at Vancouver	3/13/00	40
Dale Ellis	at Sacramento (OT)	4/19/90	43	Dale Ellis	at Utah	2/1/88	40
Kevin Durant	Detroit	4/16/14	42	Xavier McDaniel	at New York (OT)	3/23/87	40
Kevin Durant	Houston	3/11/14	42 42	Dale Ellis	at Sacramento	3/15/87	40 40
Kevin Durant Kevin Durant	Philadelphia LA Clippora	3/4/14 2/23/14	42	Dale Ellis	at Phoenix	2/28/87	40
Kevin Durant	L.A. Clippers at Utah	10/30/13	42	Dale Ellis Spencer Haywood	at Philadelphia (OT) Portland	1/21/87 3/30/75	40
Kevin Durant	at L.A. Lakers	1/11/13	42	Fred Brown	at Philadelphia (OT)	11/29/74	40
Kevin Duant	at Golden State	4/16/08	42	Fred Brown	at Portland	11/23/74	40
Ray Allen	at Phoenix (20T)	1/22/06	42	Spencer Haywood		10/30/74	40
Ray Allen	Portland (OT)	1/5/04	42	Spencer Haywood		2/11/73	40
Shawn Kemp	at L.A. Clippers (2OT)	12/10/94	42	TOTAL: 115		2	.,
Dale Ellis	L.A. Lakers	1/3/89	42				
40+ POINTS L	EADERS						
Kevin Durant	43 Gary Pa	ayton	6	Walt Hazzard	3 Shawn K	emp	1
Dala Ellia	14 Frod Br	OWO	5	Yavior McDaniel	3 Dick Sny	dor	1

Xavier McDaniel

James Harden

Vin Baker

John Brisker

Dick Snyder

TOTAL:

Lenny Wilkens

Damien Wilkins

ALL-TIME 20+ REBOUNDS PERFORMANCES



PLAYER	OPPONENT	DATE	REBOUNDS	PLAYER	OPPONENT	DATE	REBOUNDS
Jim Fox	L.A. Lakers	12/26/73	30	James Bailey	L.A. Lakers	12/12/80	21
Marvin Webster	at Atlanta	11/1/77	29	Jack Sikma	at Kansas City (OT)	11/30/79	21
Jim Fox	Golden State (OT)	2/16/73	29	Marvin Webster	at Philadelphia	2/12/78	21
Bob Rule	New York	12/22/67	27	Marvin Webster	at L.A. Lakers	12/16/77	21
Jack Sikma	at Utah	2/10/83	25	Spencer Haywood	at Buffalo	3/8/74	21
Jack Sikma	Kansas City	12/17/82	25	Spencer Haywood	at Detroit	3/1/74	21
Spencer Haywood	L.A. Lakers	3/25/73	25	Jim Fox	Chicago	1/4/74	21
Pete Cross	Portland	1/1/71	25	Spencer Haywood	Cincinnati	2/26/72	21
Chris Wilcox	Houston	4/4/06	24	Pete Cross	Cincinnati	2/10/72	21
Marvin Webster	at Indiana (OT)	11/2/77	24	Don Smith	at Philadelphia	12/01/71	21
Spencer Haywood	Capital	12/14/73	24	Pete Cross	at Cincinnati	1/9/71	21
Spencer Haywood	at Philadelphia	12/12/73	24	Tom Black	San Diego	12/20/70	21
Spencer Haywood	Portland	12/18/71	24	Don Smith	Portland	10/23/70	21
Pete Cross	Cleveland	11/13/70	24	Bob Rule	Detroit	11/19/67	21
Don Smith	Phoenix	10/21/70	24	George Wilson	at St. Louis	11/8/67	21
Michael Cage	Minnesota	12/6/91	23	Enes Kanter	at Portland	4/6/16	20
Jack Sikma	Denver	1/5/79	23	Serge Ibaka	Golden State (OT)	2/27/16	20
Marvin Webster	Washington	12/18/77	23	Steven Adams	at Washington (OT)	1/21/15	20
Spencer Haywood	at L.A. Lakers	12/7/73	23	Serge Ibaka	at Milwaukee	11/16/13	20
Spencer Haywood	Detroit	10/28/73	23	Serge Ibaka	Phoenix	3/7/12	20
Serge Ibaka	Dallas	2/19/15	22	Shawn Kemp	at Houston (in Japan)	11/7/92	20
Chris Wilcox	Washington	3/21/07	22	Michael Cage	at Washington	11/19/91	20
Shawn Kemp	at Dallas (OT)	12/12/95	22	Michael Cage	Sacramento	2/23/90	20
Michael Cage	Indiana	11/9/91	22	Michael Cage	Phoenix	12/13/88	20
Jack Sikma	Portland	12/18/84	22	Jack Sikma	Houston	4/8/84	20
Jack Sikma	Cleveland	3/2/79	22	Jack Sikma	Denver	2/7/84	20
Spencer Haywood	Atlanta	10/24/73	22	Jack Sikma	Utah	12/28/83	20
Jim Fox	at Buffalo	3/2/73	22	Jack Sikma	at Detroit	1/26/83	20
Spencer Haywood	Atlanta	2/23/73	22	Jack Sikma	at L.A. Lakers	1/3/82	20
Spencer Haywood	Boston	2/16/72	22	Jack Sikma	Phoenix	10/25/80	20
Don Smith	Phoenix	1/15/72	22	Jack Sikma	San Antonio	11/2/79	20
Pete Cross	Cincinnati	1/22/71	22	Jack Sikma	at San Diego (OT)	4/4/79	20
Pete Cross	at Portland	10/30/70	22	Jack Sikma	at Philadelphia	12/2/78	20
Pete Cross	San Francisco	11/27/70	22	Jack Sikma	at Kansas City	2/28/78	20
Tom Meschery	Phoenix (2OT)	11/15/68	22	Tom Burleson	at Philadelphia	12/3/76	20
Bob Rule	Philadelphia	12/18/68	22	Tom Burleson	at Golden State	2/7/76	20
Nick Collison	Washington	3/26/08	21	Spencer Haywood	Philadelphia	2/25/74	20
Nick Collison	at Phoenix	1/9/07	21	Spencer Haywood	at Detroit	1/17/73	20
Reggie Evans	Charlotte	2/5/05	21	Pete Cross	Detroit	2/23/72	20
Shawn Kemp	at Detroit	11/15/95	21	Spencer Haywood	Detroit	2/23/72	20
Shawn Kemp	at Charlotte	1/31/92	21	Don Smith	Buffalo	10/28/71	20
Michael Cage	at L.A. Clippers	4/1/90	21	Spencer Haywood	Detroit	3/11/71	20
Alton Lister	Cleveland	3/2/87	21	Spencer Haywood	San Francisco	2/14/71	20
Alton Lister	Phoenix (OT)	1/31/87	21	Spencer Haywood	at Detroit	1/19/71	20
Jack Sikma	Houston	12/9/84	21	Pete Cross	Baltimore	1/17/71	20
Jack Sikma	Portland	4/13/82	21	Pete Cross	L.A. Lakers	12/11/70	20
Jack Sikma	Phoenix	4/6/82	21	Bob Rule	Milwaukee	11/28/68	20
Jack Sikma	at Denver	1/9/82	21	Bob Rule	at Milwaukee	11/12/68	20
Jack Sikma	Portland	11/25/81	21	TOTAL: 97			

20+ REBOUNDS LEADERS

		_						
Jack Sikma	21	Marvin Webster	5	Alton Lister	2	Enes Kanter	1	
Spencer Haywood	18	Jim Fox	4	Chris Wilcox	2	Tom Meschery	1	
Pete Cross	10	Shawn Kemp	4	Steven Adams	1	George Wilson	1	
Michael Cage	6	Serge Ibaka	4	James Bailey	1	TOTAL:	97	
Bob Rule	5	Tom Burleson	2	Tom Black	1			
Don Smith	5	Nick Collison	2	Reggie Evans	1			

Russell Westbrook 12

Spencer Haywood 7

Dale Ellis

Ray Allen

14

Fred Brown

Gus Williams

Rashard Lewis

Tom Chambers



ALL-TIME 20-20 CLUB

PLAYER		DATE		OPPONENT		POINTS	REBOUND
Bob Rule		11/19/67		New York (OT)		31	21
Bob Rule		11/12/68		at Milwaukee		28	20
Bob Rule		11/28/68		Milwaukee		27	20
Bob Rule		12/18/68		Philadelphia		36	22
Spencer Haywood		1/19/71		at Detroit		24	20
Spencer Haywood		2/14/71		San Francisco		25	20
Spencer Haywood		3/11/71		Detroit		28	20
Spencer Haywood		12/18/71		Portland		32	24
Spencer Haywood		2/16/72		Boston		26	22
Spencer Haywood		2/23/72		Detroit		38	20
Spencer Haywood		2/26/72		Cincinnati		38	21
Spencer Haywood		1/17/73		at Detroit		28	20
Spencer Haywood		2/23/73		Atlanta		29	22
Spencer Haywood		3/25/73		L.A. Lakers		25	25
Spencer Haywood		10/24/73		Atlanta		21	22
Spencer Haywood		10/28/73		Detroit		22	23
Spencer Haywood		12/7/73		at L.A. Lakers		29	23
Spencer Haywood		12/14/73		Capital (Washington)		26	24
Jim Fox		12/26/73		L.A. Lakers		25	30
Spencer Haywood		2/23/74		Philadelphia		37	20
Spencer Haywood		3/8/74		at Buffalo (OT)		31	21
Tom Burleson		2/7/76		at Golden State		26	20
Marvin Webster		12/18/77		Washington		21	23
Jack Sikma		12/2/78		at Philadelphia		29	20
Jack Sikma		1/5/79		Denver		23	23
Jack Sikma		10/25/80		Phoenix		22	20
Jack Sikma		4/13/82		Portland		22	21
Jack Sikma		12/12/82		Kansas City		26	25
Jack Sikma		1/26/83		at Detroit		26	20
Jack Sikma		2/10/83		at Utah		39	25
Jack Sikma		12/28/83		Utah		20	20
Jack Sikma		4/8/84		Houston		29	20
Jack Sikma		12/18/84		Portland		27	22
Michael Cage		11/9/91		Indiana		23	22
Michael Cage		11/19/91		at Washington		20	20
Shawn Kemp		1/31/92		at Charlotte		22	21
		11/7/92				29	20
Shawn Kemp		11/15/95		at Houston (in Japan)		29	20
Shawn Kemp				at Detroit		26	21
Chris Wilcox		4/4/06		Houston			
Nick Collison		1/9/07		at Phoenix		29	21
Chris Wilcox		3/21/07		Washington		27	22
Serge Ibaka		2/19/15		Dallas		21	22
Enes Kanter		4/6/16		at Portland		33	20
TOTAL: 43							
Spencer Haywood		Chris Wilcox	2	Enes Kanter	1		
Jack Sikma	10	Serge Ibaka	1	Marvin Webster	1		
Bob Rule	4	Tom Burleson	1	TOTAL:	43		
Shawn Kemp	3	Nick Collison	1				
14:1 10	•						

ALL-TIME TRIPLE-DOUBLES

PLAYER Lenny Wilkens Lenny Wil	DATE	OPPONENT	POINTS	REBOUNDS	ASSISTS	
Lenny Wilkens Lenny Wilkens	DATE 11/15/68 12/7/68 12/30/68	OPPONENT Phoenix (2OT) at San Francisco Phoenix	30 18 18	12 10 10	14 12	
Lenný Wilkens Lenny Wilkens	12/30/68 2/16/69	Cincinnati	18 34	10 14	12 12 12	
Lenny Wilkens	3/12/69	San Diego (at Vancouve	r) 36	14	14 11	
Lenny Wilkens	12/6/69	at Baltimore (OT)	33	10 13	11	
Lenny Wilkens	2/15/060 2/16/69 3/12/69 11/2/69 12/6/69 1/24/70 1/30/70	at San Diego (OT)	22	11	11 12 14	
Lee Winfield	12/26/72	at Portland Milwaukee	35 11	10 10	10 15 10	
Jim Fox Jim Fox	10/30/172 10/30/172 10/30/172 12/27/4 12/27/4 12/21/74 12/21/74 12/21/75 33/37/6 12/21/75 33/37/6 12/21/75 33/37/6 12/21/21/21/21/21/21/21/21/21/21/21/21/2	at Alianta at Baltimore (OT) L.A. Lakers (OT) at San Diego (OT) at Portland Milwaukee Chicago Buffalo Atlanta	r)	10 18 16 10	10	
Don "Slick" Watts Leonard Gray	2/21/75 2/15/76	Detroit	12 16	18	10	
Don "Slick" Watts	3/3/76	at Detroit	21 20	10	16	
Don "Slick" Watts	4/3/77	at Washington Portland at Houston	13	10	16 12 13 10 10	
Jack Sikma	1/22/82	at Boston Denver	11	10 14 10	10	
Jack Sikma	3/18/83 2/14/84	at Golden State	21	10	10	
Jack Sikma Nate McMillan	12/16/84 1/18/88	at Golden State at Denver Indiana San Antonio Washington at San Antonio Phoenix Golden State	17 16	16 14 11	10 15 12 16 14	
Nate McMillan	2/14/89 2/17/89	San Antonio Washington	10 16	14 13 11	12 16	
Nate McMillan	71/28/89	at San Antonio	12 18	11 10	14	
Gary Payton	12/21/91	Litah	17	11	11 12 13 12 10	
Shawn Kemp	3/20/94	at Charlotte	15	11	12	
Gary Payton Gary Payton	3/18/96 3/9/97	at Charlotte L.A. Clippers at Portland	20 16	10 10 12	11	
Garý Paýton Garý Payton	3/18/97 12/30/97	at Chicago (OT) at Golden State at Sacramento Toronto	14 22	12 10	14 11 12	
Gary Payton	3/1/99	at Sacramento	28	10 10	12	
Gary Payton	4/18/00	at Sacramento (OT)	32	10	10 14 11	
Gary Payton	10/31/00		27 27	14	10	
Gary Payton Gary Payton	12/20/00 12/5/01	at vancouver Sacramento at Detroit at Houston San Antonio* L.A. Lakers at L.A. Lakers at Sacramento Dallas at Minnesota	19 21	14 12 15	10	
Garý Paýton Gary Payton	4/2/02 5/1/02	at Houston San Antonio*	25 28	10 12 10	11	
Ray Allen	2/28/03 1/28/04	L.A. Lakers	29 18	10	11 10 10	
Earl Watson	2/6/08	at Sacramento	23	18	18	
Doll Silko watas Gus Williams Jaons Sikma Jaons	2/21/10		22	10	14	
Russell Westbrook	1/13/11	Atlanta Orlando	23 32	Ϊ́δ	14 10 13 13	
Russell Westbrook Russell Westbrook*	1/28/11 5/15/11	Washington (2OT) Memphis	35 14	13 10	13 14 10	
Russell Westbrook* Kevin Durant Kevin Durant	11/18/12 2/20/12	Memphis Golden State at Houston New Orleans at Milwaukee	25 16	10 13 12 11 13	10 11	
Kevin Durant Kevin Durant Russell Westbrook	2/27/13	New Orleans	18	11	18	
Kevin Durant	12/1/13	Minnesota at New York at Philadelphia Philadelphia at L.A. Lakers	32	10	12	
Kevin Durant	1/25/14	at New York at Philadelphia	32 32	13	18	
Russell Westbrook Kevin Durant	3/4/14 3/9/14	Philadelphia at L.A. Lakers	13 27	10 10	14 12	
Russell Westbrook*	4/29/14 5/3/14	Memphis Memphis L.A. Clippers Golden State Orlando	30 27	18	14 12 13 16 10	
Russell Westbrook*	5/7/14 1/16/15	L.A. Clippers	31 17	10 15	10 16	
Russell Westbrook	2/2/15	Orlando	25	15 11	16 14	
Russell Westbrook	2/26/15	Indiana at Phoenix	20 39	14	10 11	
Russell Westbrook	3/4/15	Philadelphia (OT)	40 49	16	10	
Russell Westbrook Russell Westbrook	3/8/15 3/13/15	Toronto \ Minnesota	30 29	11	17	
Rüssell Westbrook Kevin Durant Rüssell Westbrook Kevin Durant Rüssell Westbrook Kevin Durant Rüssell Westbrook	3/20/15 4/1/15	at Phoenix at Phoenix at Porland Philadelphia (OT) Toronto Minnesota Atlanta Dallas Houston at Weshington	36 31	10 11	14 11	
Russell Westbrook	4/5/15	Houston at Washington	40 22	11	13	
Russell Westprook	11/13/15	at Washington Philadelphia Sacramento	21	17	11	
Russell Westbrook Kevin Durant Russell Westbrook	4/5/15 11/10/15 11/13/15 12/6/15 12/10/16 1/15/16 1/17/16 1/29/16	Aliania	25	12	10 10	
Russell Westbrook Russell Westbrook	1/15/16 1/17/16	Minnesota Miami	12	10	10 15 14	
Russell Westbrook	1/29/16 2/1/16	Houston Washington Orlando	26 17	10 13 19	14 11	
Russell Westbrook	1/29/16 2/3/16 2/29/16 3/6/16 3/9/16 3/14/16 3/19/16	Orlando at Sacramento	24 20	19 13	14 15	
Russell Westbrook	3/6/16	at Sacramento at Milwaukee L.A. Clippers	15	įβ		
Russell Westbrook	3/14/16	Portland	17	jģ	11 19 16 10	
Russell Westbrook	3/19/16	Portland at Philadelphia at Indiana	20 14	15		
Russell Westbrook Russell Westbrook	3/22/16 3/28/16	Houston	21 26	12 10	15 12	
Russell Westbrook	3/22/16 3/28/16 4/5/16 4/11/16	at Toronto at Denver L.A. Lakers	21 26 13 13 36	12 10 14 10	15 12 12 14 11	
	5/24/16	Golden State	36	iĭ	11	
TOTAL: 96 * Playoffs						
TRIPLE-DOUBLE	LEADERS					
Russell Westbrook		ick Sikma 3	Earl Watson	1		
Gary Payton		ay Allen 2 m Fox 2	Gus Williams Lee Winfield	1		
Lenny Wilkens Kevin Durant		m Fox 2 eonard Gray 1	TOTAL:	96		
Nate McMillan	4 SI	nawn Kemp 1	* Includes Play			
Don "Slick" Watts	4 Lo	onnie Shelton 1	oludoo i luj	,		

Michael Cage 2 Jim Fox



Diff.	AWARD	WINNER
ALL-NBA TEAM		

ALL-NBA TEA	M
1971-72	Spencer Haywood (First Team)
1972-73	Spencer Haywood (First Team)
1973-74	Spencer Haywood (Second Team)
1974-75	Spencer Haywood (Second Team)
1979-80	Dennis Johnson (Second Team)
	Gus Williams (Second Team)
1981-82	Gus Williams (First Team)
1988-89	Dale Ellis (Third Team)
1993-94	Shawn Kemp (Second Team)
	Gary Payton (Third Team)
1994-95	Shawn Kemp (Second Team)
	Gary Payton (Second Team)
	Detlef Schrempf (Third Team)
1995-96	Shawn Kemp (Second Team)
	Gary Payton (Second Team)
1996-97	Gary Payton (Second Team)
1997-98	Gary Payton (First Team)
	Vin Baker (Second Team)
1998-99	Gary Payton (Second Team)
1999-00	Gary Payton (First Team)
2000-01	Gary Payton (Third Team)
2001-02	Gary Payton (Second Team)
2004-05	Ray Allen (Second Team)
2009-10	Kevin Durant (First Team)
2010-11	Kevin Durant (First Team)
	Russell Westbrook (Second Team)
2011-12	Kevin Durant (First Team)
	Russell Westbrook (Second Team)
2012-13	Kevin Durant (First Team)
	Russell Westbrook (Second Team)
2013-14	Kevin Durant (First Team)
2014-15	Russell Westbrook (Second Team)

2015-16

NBA ALL-DEF	ENSIVE TEAM
1975-76	Don "Slick" Watts (First Team)
1978-79	Dennis Johnson (First Team)
1979-80	Dennis Johnson (First Team)
1981-82	Lonnie Shelton (Second Team)
	Jack Sikma (Second Team)
1984-85	Danny Vranes (Second Team)
1993-94	Gary Payton (First Team)
	Nate McMillan (Second Team)
1994-95	Gary Payton (First Team)
	Nate McMillan (Second Team)
1995-96	Gary Payton (First Team)
1996-97	Gary Payton (First Team)
1997-98	Gary Payton (First Team)
1998-99	Gary Payton (First Team)
1999-00	Gary Payton (First Team)
2000-01	Gary Payton (First Team)
2001-02	Gary Payton (First Team)
2009-10	Thabo Sefolosha (Second Team)
2011-12	Serge Ibaka (First Team)

Russell Westbrook (First Team) Kevin Durant (Second Team)

2012-13	Serge Ibaka (First Team)
2013-14	Serge Ibaka (First Team)
NBA ALL-ROC	KIE TEAM
1967-68	Bob Rule (First Team)
	Al Tucker (First Team)
1968-69	Art Harris (First Team)
1974-75	Tom Burleson (First Team)
1977-78	Jack Sikma (First Team)
1985-86	Xavier McDaniel (First Team)
1987-88	Derrick McKey (First Team)
1990-91	Gary Payton (Second Team)
2000-01	Desmond Mason (Second Team)
2001-02	Vladimir Radmanovic (Second Team)
2007-08	Kevin Durant (First Team)
	Jeff Green (First Team)
2008-09	Russell Westbrook (First Team)
2009-10	James Harden (Second Team)
2013-14	Steven Adams (Second Team)
KIA NRA MOS	T VAI LIARI E PLAYER
2013-14	Kevin Durant
	A ROOKIE OF THE YEAR
2007-08	Kevin Durant

NBA DEFENSIVE PLAYER OF THE YEAR 1995-96 Gary Payton

NBA MOST	IMPROVED PLAYER
1986-87	Dale Ellis

KIA SIXTH MAN OF THE YEAR 2011-12 James Harden

NBA COACH	OF THE YEAR
1986-87	Bernie Bickerstaff
2009-10	Scott Brooks

NBA FINALS MOST VALUABLE PLAYER

1979	Dennis Johnson
------	----------------

J. WALTER KENNEDY CITIZENSHIP AWARD 1975-76 Don "Slick" Watts

ALL-STAR SATURDAY LONG-DISTANCE
SHOOTOUT CHAMPION

1988-89	Dale Ellis

NBA SLAM	DUNK CHAMPION
2000-01	Desmond Mason

NBA EXECU	TIVE OF THE YEA
1982-83	Zollie Volchok
1002 04	Dob Whiteitt

1990-94	DOD WIIISILL
NBA SPORT	MANSHIP AWARD

Hersey Hawkins Ray Allen

SEASONLONG KIA COMMUNITY ASSIST AWARD 2014-15 Russell Westbrook

LEAGUE LEADERS/ALL-STARS

RECORD



IFΔ	GU	FI	FΔ	DFR

PLAYER	YEAR	CATEGORY	AVG/PCT
Lenny Wilkens	1969-70	Assists	9.1
Don "Slick" Watts	1975-76	Assists	8.1
Don "Slick" Watts	1975-76	Steals	3.18
Fred Brown	1979-80	Three-Point FG Pct.	.443
Dana Barros	1991-92	Three-Point FG Pct.	.446
Nate McMillan	1993-94	Steals	2.96
Gary Payton	1995-96	Steals	2.85
Dale Ellis	1997-98	Three-Point FG Pct.	.464
Brent Barry	2000-01	Three-Point FG Pct.	.476
Kevin Durant	2009-10	Points	30.1
Kevin Durant	2010-11	Points	27.7
Kevin Durant	2011-12	Points	28.0
Serge Ibaka	2011-12	Blocks	3.65
Kevin Durant	2012-13	Free Throw Pct.	.905
Serge Ibaka	2012-13	Blocks	3.03
Kevin Durant	2013-14	Points	32.0
Russell Westbrook	2014-15	Points	28.1

NBA RECORD HOLDERS

DATE/SEASON

PLAYER

Nate McMillan	2/23/87	Assists	Tied rookie single-game record: 25
Dale Ellis	11/9/89	Minutes	Broke record for most minutes played in a single game: 69
Ray Allen	2005-06	Three-pointers made	Broke record for most three- pointers made in a season: 269

CATEGORY

ALL-STAR GAME	PARTICIPANTS	1997	Shawn Kemp*, Gary Payton*,
1968	Walt Hazzard		Detlef Schrempf

ALL-STAR G	AIVIE PARTICIPANTO	1991	Shawii Kellip , Gary Fayton ,
1968	Walt Hazzard		Detlef Schrempf
1969	Lenny Wilkens*	1998	Gary Payton*, Vin Baker
1970	Bob Rule, Lenny Wilkens		Coaches George Karl,
1971	Lenny Wilkens#		Dwane Casey, Tim Grgurich,
1972	Spencer Haywood*		Terry Stotts, Bob Weiss,
1973	Spencer Haywood*		Trainer Frank Furtado
1974	Spencer Haywood	2000	Gary Payton
1975	Spencer Haywood*	2001	Gary Payton
1976	Fred Brown	2002	Gary Payton
1979	Dennis Johnson, Jack Sikma		Trainer Mike Shimensky
	Coaches Lenny Wilkens,	2003	Gary Payton
	Les Habegger	2004	Ray Allen
1980	Dennis Johnson, Jack Sikma	2005	Ray Allen
	Coaches Lenny Wilkens,		Rashard Lewis
	Les Habeger,	2006	Ray Allen
	Trainer Frank Furtado	2007	Ray Allen
1981	Paul Westphal*, Jack Sikma	2010	Kevin Durant
1982	Lonnie Shelton*, Jack Sikma,	2011	Kevin Durant*
.002	Gus Williams*		Russell Westbrook
1983	David Thompson*, Jack Sikma,	2012	Kevin Durant*#
	Gus Williams		Russell Westbrook
1984	Jack Sikma		Coaches Scott Brooks
1985	Jack Sikma		Maurice Cheeks, Rex Kalamian
1987	Tom Chambers*#		Mark Bryant, Brian Keefe
	Trainer Frank Furtado	2013	Kevin Durant*
1988	Xavier McDaniel		Russell Westbrook
1989	Dale Ellis*	2014	Kevin Durant*
1993	Shawn Kemp		Coaches Scott Brooks
1994	Shawn Kemp*, Gary Payton		Rex Kalamian, Robert Pack,
	Coaches George Karl,		Mark Bryant, Brian Keefe
	Bob Kloppenburg,	2015	Kevin Durant
	Tim Grgurich, Terry Stotts		Russell Westbrook#
1995	Shawn Kemp*, Gary Payton	2016	Kevin Durant*
	Detlef Schrempf		Russell Westbrook*#
1996	Shawn Kemp*, Gary Payton,	* Starter	
	Coaches George Karl,	# All-Star Game	e Most Valuable Player
	Dwane Casey, Tim Grgurich,		
	Terry Stotts, Bob Weiss		
_			



YEAR-BY-YEAR STATISTICAL LEADERS

YEAR-BY-YEAR STATISTICAL LEADERS



S				

MINIMUM 7	0 GAMES OR 1,400 POINTS								
YEAR	PLAYER	G	PTS	AVG	YEAR	PLAYER	G	PTS	AVG
67-68	Walt Hazzard	79	1894	24.0	92-93	Ricky Pierce	77	1403	18.2
68-69	Bob Rule	82	1965	24.0	93-94	Shawn Kemp	79	1431	18.1
69-70	Bob Rule	80	1695	24.6	94-95	Gary Payton	82	1689	20.6
70-71	Lenny Wilkens	71	1403	19.8	95-96	Shawn Kemp	79	1550	19.6
71-72	Spencer Haywood	73	1914	26.2	96-97	Gary Payton	82	1785	21.8
72-73	Spencer Haywood	77	2251	29.2	97-98	Vin Baker	82	1574	19.2
73-74	Spencer Haywood	75	1761	23.5	98-99	Gary Payton	50	1084	21.7
74-75	Spencer Haywood	68	1525	22.4	99-00	Gary Payton	82	1982	24.2
75-76	Fred Brown	76	1757	23.1	00-01	Gary Payton	79	1823	23.1
76-77	Fred Brown	72	1236	17.2	01-02	Gary Payton	82	1815	22.1
77-78	Gus Williams	79	1431	18.1	02-03	Rashard Lewis	77	1396	18.1
78-79	Gus Williams	76	1457	19.2	03-04	Rashard Lewis	80	1421	17.8
79-80	Gus Williams	82	1816	22.1	04-05	Ray Allen	78	1867	23.9
80-81	Jack Sikma	82	1530	18.7	05-06	Ray Allen	78	1955	25.1
81-82	Gus Williams	80	1875	23.4	06-07	Ray Allen	55	1454	26.4
82-83	Gus Williams	80	1600	20.0	07-08	Kevin Durant	80	1624	20.3
83-84	Jack Sikma	82	1563	19.1	08-09	Kevin Durant	74	1871	25.3
84-85	Tom Chambers	81	1739	21.5	09-10	Kevin Durant	82	2472	30.1
85-86	Jack Sikma	80	1371	17.1	10-11	Kevin Durant	78	2161	27.7
86-87	Dale Ellis	82	2041	24.9	11-12	Kevin Durant	66	1850	28.0
87-88	Dale Ellis	75	1938	25.8	12-13	Kevin Durant	81	2280	28.1
88-89	Dale Ellis	82	2253	27.5	13-14	Kevin Durant	81	2593	32.0
89-90	Xavier McDaniel	69	1471	21.3	14-15	Russell Westbrook	67	1886	28.1
90-91	Derrick McKey	73	1115	15.3	15-16	Kevin Durant	72	2029	28.2
91-92	Ricky Pierce	78	1690	21.7					

REBOUNDING

MINIMUM 70 GAMES OR 800 REBOUNDS

YEAR	PLAYER	G	REB	AVG	YEAR	PLAYER	G	REB	AVG
67-68	Tom Meschery	82	840	10.2	92-93	Shawn Kemp	78	833	10.7
68-69	Bob Rule	82	941	11.5	93-94	Shawn Kemp	79	851	10.8
69-70	Bob Rule	80	825	10.3	94-95	Shawn Kemp	82	893	10.9
70-71	Pete Cross	79	949	12.0	95-96	Shawn Kemp	79	904	11.4
71-72	Spencer Haywood	73	926	12.7	96-97	Shawn Kemp	81	807	10.0
72-73	Spencer Haywood	77	995	12.9	97-98	Vin Baker	82	656	8.0
73-74	Spencer Haywood	75	1007	13.4	98-99	Olden Polynice	50	488	8.9
74-75	Tom Burleson	82	572	7.0	99-00	Horace Grant	76	593	7.8
75-76	Tom Burleson	82	742	9.0	00-01	Patrick Ewing	79	585	7.4
76-77	Tom Burleson	82	551	6.7	01-02	Rashard Lewis	71	498	7.0
77-78	Marvin Webster	82	1035	12.6	02-03	Rashard Lewis	77	503	6.5
78-79	Jack Sikma	82	1013	12.4	03-04	Rashard Lewis	80	518	6.5
79-80	Jack Sikma	82	908	11.1	04-05	Reggie Evans	79	736	9.3
80-81	Jack Sikma	82	852	10.4	05-06	Rashard Lewis	78	390	5.0
81-82	Jack Sikma	82	1038	12.7	06-07	Nick Collison	82	666	8.1
82-83	Jack Sikma	75	856	11.4	07-08	Nick Collison	78	730	9.4
83-84	Jack Sikma	82	911	11.1	08-09	Jeff Geen	78	519	6.7
84-85	Tom Chambers	81	579	7.1	09-10	Kevin Durant	82	623	7.6
85-86	Jack Sikma	80	748	9.4	10-11	Serge Ibaka	82	622	7.6
86-87	Alton Lister	75	705	9.4	11-12	Kevin Durant	66	527	8.0
87-88	Alton Lister	82	627	7.6	12-13	Kevin Durant	81	640	7.9
88-89	Michael Cage	80	765	9.6	13-14	Serge Ibaka	81	709	8.8
89-90	Michael Cage	82	821	10.0	14-15	Steven Adams	70	523	7.5
90-91	Shawn Kemp	81	679	8.4	15-16	Enes Kanter	78	664	8.1
91-92	Michael Cage	82	728	8.9					

MINIMUM 7	70 GAMES OR 400 ASSIST	S
YEAR	PLAYER	G
67-68	Walt Hazzard	79

ITIII TIII TI	CAMILO OIL 400 AGGIOTO								
YEAR	PLAYER	G	AST	AVG	YEAR	PLAYER	G	AST	AVG
67-68	Walt Hazzard	79	493	6.2					
68-69	Lenny Wilkens	82	674	8.2	92-93	Nate McMillan	73	384	5.3
69-70	Lenny Wilkens	75	683	9.1	93-94	Gary Payton	82	494	6.0
70-71	Lenny Wilkens	71	654	9.2	94-95	Gary Payton	82	583	7.1
71-72	Lenny Wilkens	80	766	9.6	95-96	Gary Payton	81	608	7.5
72-73	Fred Brown	79	438	5.5	96-97	Gary Payton	82	583	7.1
73-74	Fred Brown	82	414	5.1	97-98	Gary Payton	82	679	8.3
74-75	Don "Slick" Watts	82	499	6.1	98-99	Gary Payton	50	436	8.7
75-76	Don "Slick" Watts	82	661	8.1	99-00	Gary Payton	82	732	8.9
76-77	Don "Slick" Watts	79	630	8.0	00-01	Gary Payton	79	642	8.1
77-78	Gus Williams	79	294	3.7	01-02	Gary Payton	82	737	9.0
78-79	John Johnson	82	358	4.4	02-03	Gary Payton	52	457	8.8
79-80	John Johnson	81	424	5.2	03-04	Antonio Daniels	71	298	4.2
80-81	Vinnie Johnson	81	341	4.2	04-05	Luke Ridnour	82	483	5.9
81-82	Gus Williams	80	547	6.8	05-06	Luke Ridnour	79	550	7.0
82-83	Gus Williams	80	643	8.0	06-07	Earl Watson	77	437	5.7
83-84	Gus Williams	80	675	8.4	07-08	Earl Watson	78	531	6.8
84-85	Gerald Henderson	79	559	7.1	08-09	Russell Westbrook	82	435	5.3
85-86	Gerald Henderson	82	487	5.9	09-10	Russell Westbrook	82	652	8.0
86-87	Nate McMillan	71	583	8.2	10-11	Russell Westbrook	82	670	8.2
87-88	Nate McMillan	82	702	8.6	11-12	Russell Westbrook	66	362	5.5
88-89	Nate McMillan	75	696	9.3	12-13	Russell Westbrook	82	607	7.4
89-90	Nate McMillan	82	598	7.3	13-14	Kevin Durant	81	445	5.5
90-91	Gary Payton	82	528	6.4	14-15	Russell Westbrook	67	574	8.6
91-92	Gary Payton	81	506	6.2	15-16	Russell Westbrook	80	834	10.4

MINUTES PLAYED

MINIMUM 7	70 GAMES OR 2,000 MINUTE	S							
YEAR	PLAYER	G	MIN	AVG	YEAR	PLAYER	G	MIN	AVG
67-68	Tom Meschery	82	2857	34.8	92-93	Shawn Kemp	78	2582	33.1
68-69	Lenny Wilkens	82	3463	42.2	93-94	Gary Payton	82	2881	35.1
69-70	Bob Rule	80	2959	37.0	94-95	Gary Payton	82	3015	36.8
70-71	Lenny Wilkens	71	2641	37.2	95-96	Gary Payton	81	3162	39.0
71-72	Spencer Haywood	73	3167	43.4	96-97	Gary Payton	82	3213	39.2
72-73	Spencer Haywood	77	3259	42.3	97-98	Gary Payton	82	3145	38.4
73-74	Spencer Haywood	75	3038	40.5	98-99	Gary Payton	50	2008	40.2
74-75	Spencer Haywood	68	2529	37.2	99-00	Gary Payton	82	3425	41.8
75-76	Don "Slick" Watts	82	2776	33.8	00-01	Gary Payton	79	3244	41.1
76-77	Don "Slick" Watts	79	2627	33.3	01-02	Gary Payton	82	3301	40.3
77-78	Marvin Webster	82	2910	35.5	02-03	Gary Payton	52	2123	40.8
78-79	Jack Sikma	82	2958	36.1	03-04	Rashard Lewis	80	2931	36.6
79-80	Dennis Johnson	81	2937	36.3	04-05	Ray Allen	78	3064	39.3
80-81	Jack Sikma	82	2920	35.6	05-06	Ray Allen	76	3022	38.3
81-82	Jack Sikma	82	3049	37.2	06-07	Ray Allen	55	2219	40.3
82-83	Gus Williams	80	2761	34.6	07-08	Kevin Durant	80	2768	34.6
83-84	Jack Sikma	82	2993	36.5	08-09	Kevin Durant	74	2885	39.0
84-85	Tom Chambers	81	2923	36.1	09-10	Kevin Durant	82	3239	39.5
85-86	Jack Sikma	80	2790	34.9	10-11	Kevin Durant	78	3038	38.9
86-87	Dale Ellis	82	3073	37.5	11-12	Kevin Durant	66	2546	38.6
87-88	Dale Ellis	75	2790	37.2	12-13	Kevin Durant	81	3119	38.5
88-89	Dale Ellis	82	3193	38.9	13-14	Kevin Durant	81	3122	38.5
89-90	Xavier McDaniel	69	2432	35.2	14-15	Russell Westbrook	67	2302	34.4
90-91	Derrick McKey	73	2503	34.3	15-16	Russell Westbrook	80	2750	34.4
91-92	Ricky Pierce	78	2658	34.1					



YEAR-BY-YEAR STATISTICAL LEADERS

YEAR-BY-YEAR STATISTICAL LEADERS



MINIMUM 70	GAMES OR 125 STEALS								
YEAR	PLAYER	G	ST	AVG	YEAR	PLAYER	G	ST	AVG
73-74	Fred Brown	82	136	1.66	95-96	Gary Payton	81	231	2.85
74-75	Don "Slick" Watts	82	190	2.32	96-97	Gary Payton	82	197	2.40
75-76	Don "Slick" Watts	82	261	3.18	97-98	Gary Payton	82	185	2.26
76-77	Don "Slick" Watts	79	214	2.71	98-99	Gary Payton	50	109	2.18
77-78	Gus Williams	79	185	2.34	99-00	Gary Payton	82	153	1.87
78-79	Gus Williams	76	158	2.10	00-01	Gary Payton	79	127	1.61
79-80	Gus Williams	82	200	2.44	01-02	Brent Barry	81	147	1.81
80-81	Fred Brown	78	88	1.13	02-03	Brent Barry	75	113	1.51
81-82	Gus Williams	80	172	2.15	03-04	Rashard Lewis	80	99	1.24
82-83	Gus Williams	80	182	2.28	04-05	Luke Ridnour	82	94	1.15
83-84	Gus Williams	80	189	2.36	05-06	Luke Ridnour	79	123	1.56
84-85	Gerald Henderson	79	140	1.77	06-07	Earl Watson	77	99	1.29
85-86	Gerald Henderson	82	138	1.68	07-08	Kevin Durant	80	78	0.98
86-87	Nate McMillan	71	125	1.76	08-09	Russell Westbrook	82	110	1.34
87-88	Nate McMillan	82	169	2.06	09-10	Kevin Durant	82	112	1.37
88-89	Nate McMillan	75	156	2.08	10-11	Russell Westbrook	82	155	1.89
89-90	Nate McMillan	82	140	1.71	11-12	Russell Westbrook	66	112	1.70
90-91	Gary Payton	82	165	2.01	12-13	Russell Westbrook	82	145	1.77
91-92	Gary Payton	81	165	2.04	13-14	Kevin Durant	81	103	1.27
92-93	Nate McMillan	73	173	2.37	14-15	Russell Westbrook	67	140	2.09
93-94	Nate McMillan	73	216	2.96	15-16	Russell Westbrook	80	163	2.04
94-95	Gary Payton	82	204	2.49					

BLOCKED SHOTS

MINIMUM 70	GAMES OR 100 BLOCKED S	HOTS							
YEAR	PLAYER	G	BS	AVG	YEAR	PLAYER	G	BS	AVG
73-74	Spencer Haywood	75	106	1.41	95-96	Shawn Kemp	79	127	1.61
74-75	Tom Burleson	82	153	1.87	96-97	Jim McIlvaine	82	164	2.00
75-76	Tom Burleson	82	150	1.83	97-98	Jim McIlvaine	78	137	1.76
76-77	Mike Green	76	129	1.70	98-99	Vin Baker	34	34	1.00
77-78	Marvin Webster	82	162	1.98	99-00	Vin Baker	79	66	0.84
78-79	Dennis Johnson	80	97	1.21	00-01	Patrick Ewing	79	91	1.15
79-80	Dennis Johnson	81	82	1.01	01-02	Rashard Lewis	71	40	0.56
80-81	James Bailey	82	143	1.74	02-03	Predrag Drobnjak	82	38	0.46
81-82	James Donaldson	82	139	1.70	03-04	Calvin Booth	71	101	1.42
82-83	James Donaldson	82	101	1.23	04-05	Jerome James	80	111	1.39
83-84	Jack Sikma	82	92	1.12	05-06	Rashard Lewis	78	50	0.64
84-85	Jack Sikma	68	91	1.34	06-07	Nick Collison	82	66	0.80
85-86	Jack Sikma	80	73	0.91	07-08	Kevin Durant	80	75	0.94
86-87	Alton Lister	75	180	2.40	08-09	Kevin Durant	74	53	0.72
87-88	Alton Lister	82	139	1.70	09-10	Serge Ibaka	73	97	1.33
88-89	Alton Lister	82	180	2.20	10-11	Serge Ibaka	82	198	2.41
89-90	Derrick McKey	80	81	1.01	11-12	Serge Ibaka	66	241	3.65
90-91	Shawn Kemp	81	123	1.52	12-13	Serge Ibaka	80	243	3.03
91-92	Shawn Kemp	64	124	1.94	13-14	Serge Ibaka	81	219	2.70
92-93	Shawn Kemp	78	146	1.87	14-15	Serge Ibaka	64	155	2.42
93-94	Shawn Kemp	79	166	2.10	15-16	Serge Ibaka	78	148	1.90
94-95	Shawn Kemp	82	122	1.49					

FIELD GOAL PERCENTAGE

MINIMUM	250 FG MADE								
YEAR	PLAYER	FG	FGA	PCT	YEAR	PLAYER	FG	FGA	PCT
67-68	Bob Rule	568	1162	.489	92-93	Derrick McKey	387	780	.496
68-69	Bob Rule	776	1655	.469	93-94	Shawn Kemp	533	990	.538
69-70	Dick Snyder	456	863	.528	94-95	Shawn Kemp	545	997	.547
70-71	Dick Snyder	645	1215	.531	95-96	Shawn Kemp	526	937	.561
71-72	Dick Snyder	496	937	.529	96-97	Shawn Kemp	526	1032	.510
72-73	Jim Fox	316	613	.515	97-98	Vin Baker	631	1164	.542

69-70	Dick Snyder	456	863	.528	94-95	Shawn Kemp	545	997	.547
70-71	Dick Snyder	645	1215	.531	95-96	Shawn Kemp	526	937	.561
71-72	Dick Snyder	496	937	.529	96-97	Shawn Kemp	526	1032	.510
72-73	Jim Fox	316	613	.515	97-98	Vin Baker	631	1164	.542
73-74	Dick Snyder	572	1189	.481	98-99	Detlef Schrempf	259	549	.472
74-75	Archie Clark	455	919	.495	99-00	Ruben Patterson	354	661	.536
75-76	Fred Brown	742	1522	.488	00-01	Ruben Patterson	370	749	.494
76-77	Fred Brown	534	1114	.479	01-02	Brent Barry	401	790	.508
77-78	Marvin Webster	427	851	.502	02-03	Brent Barry	264	577	.458
78-79	Lonnie Shelton	446	859	.519	03-04	Ray Allen	447	1017	.440
79-80	Lonnie Shelton	425	802	.530	04-05	Rashard Lewis	532	1151	.462
80-81	Vinnie Johnson	419	785	.534	05-06	Rashard Lewis	538	1151	.467
81-82	James Donaldson	255	419	.609	06-07	Chris Wilcox	433	819	.529
82-83	James Donaldson	289	496	.583	07-08	Chris Wilcox	334	638	.524
83-84	Danny Vranes	258	495	.521	08-09	Kevin Durant	661	1390	.476
84-85	Tim McCormick	269	483	.557	09-10	Nenad Krstic	281	560	.502
85-86	Tim McCormick	253	444	.570	10-11	Serge Ibaka	335	617	.543
86-87	Dale Ellis	785	1530	.516	11-12	Serge Ibaka	262	490	.535
87-88	Dale Ellis	764	1519	.503	12-13	Serge Ibaka	446	778	.595
88-89	Derrick McKey	487	970	.502	13-14	Serge Ibaka	524	978	.536
89-90	Sedale Threatt	303	599	.506	14-15	Serge Ibaka	374	786	.476
90-91	Sedale Threatt	433	835	.519	15-16	Steven Adams	261	426	.613
91-92	Michael Cage	307	542	.566					

91-92 Michael Cage FREE THROW PERCENTAGE

MINIMUM 125 FT MADE

IVIIIVIIVIOIVI	123 FT WADE								
YEAR	PLAYER	FT	FTA	PCT	YEAR	PLAYER	FT	FTA	PCT
67-68	Bob Weiss	213	254	.838	92-93	Eddie Johnson	234	257	.911
68-69	Lenny Wilkens	547	710	.770	93-94	Ricky Pierce	189	211	.896
69-70	Bob Boozer	263	320	.822	94-95	Detlef Schrempf	437	521	.839
70-71	Dick Snyder	302	361	.837	95-96	Hersey Hawkins	247	283	.873
71-72	Dick Snyder	218	259	.842	96-97	Hersey Hawkins	258	295	.875
72-73	Dick Snyder	186	216	.861	97-98	Hersey Hawkins	177	204	.868
73-74	Dick Snyder	194	224	.866	98-99	Hersey Hawkins	119	132	.902
74-75	Archie Clark	161	193	.834	99-00	Brent Barry	127	157	.809
75-76	Fred Brown	273	314	.869	00-01	Rashard Lewis	176	213	.826
76-77	Fred Brown	168	190	.884	01-02	Desmond Mason	201	237	.848
77-78	Fred Brown	176	196	.898	02-03	Ray Allen	138	150	.920
78-79	Fred Brown	183	206	.888	03-04	Ray Allen	245	271	.904
79-80	Jack Sikma	235	292	.805	04-05	Luke Ridnour	159	180	.883
80-81	Fred Brown	173	208	.832	05-06	Ray Allen	324	359	.903
81-82	Jack Sikma	447	523	.855	06-07	Ray Allen	279	309	.903
82-83	Jack Sikma	400	478	.837	07-08	Kevin Durant	391	448	.873
83-84	Jack Sikma	411	480	.856	08-09	Kevin Durant	452	524	.863
84-85	Jack Sikma	335	393	.852	09-10	Kevin Durant	756	840	.900
85-86	Jack Sikma	355	411	.864	10-11	Kevin Durant	594	675	.880
86-87	Tom Chambers	535	630	.849	11-12	Kevin Durant	431	501	.860
87-88	Tom Chambers	419	519	.807	12-13	Kevin Durant	679	750	.905
88-89	Dale Ellis	377	462	.816	13-14	Reggie Jackson	158	177	.893
89-90	Sedale Threatt	130	157	.828	14-15	Kevin Durant	146	171	.854
90-91	Ricky Pierce	148	160	.925	15-16	Kevin Durant	447	498	.898
91-92	Ricky Pierce	417	455	.916					



YEAR-BY-YEAR STATISTICS

 Year	G	FGM	FGA	РСТ3	FGM	3FGA	PCT	FTM	FTA	PCT	REB	AST	STL	то	BS	PTS	AVG
67-68	82	3772	8593	.439				2188	3042	.719	5338	1998				9732	118.7
68-69	82	3543	8149	.435	-	-	-	2105	2979	.707	4498	1927		-		9191	112.1
69-70	82	3709	8029	.462				2171	2851	.761	4312	2214				9589	116.9
70-71	82	3664	8034	.456				2101	2790	.753	4456	2049				9429	115.0
71-72	82	3461	7457	.464				2035	2659	.765	4123	1976				8957	109.2
72-73	82	3447	7681	.449			-	1606	2080	.772	4161	1958		-		8500	103.7
73-74	82	3584	8056	.445	-			1606	2095	.767	4029	2106	689	1622	294	8774	107.0
74-75	82	3488	7653	.456				1475	1970	.749	3721	1997	837	1610	378	8451	103.1
75-76	82	3542	7730	.458				1642	2309	.711	3715	1935	866	1615	355	8726	106.4
76-77	82	3439	7639	.450				1646	2386	.690	3788	1772	932	1759	503	8524	104.0
77-78	82	3445	7715	.447				1675	2352	.712	4057	1799	782	1636	429	8565	104.5
78-79	82	3504	7484	.468				1732	2298	.754	3901	1973	690	1586	398	8740	106.6
79-80	82	3554	7565	.470	59	189	.312	1730	2253	.768	3930	2043	750	1496	428	8897	108.5
80-81	82	3343	7145	.468	32	117	.274	1813	2376	.763	3601	1945	628	1524	438	8531	104.0
81-82	82	3505	7178	.488	38	153	.248	1747	2362	.740	3647	2103	691	1351	460	8795	107.3
82-83	82	3597	7277	.494	29	138	.210	1796	2459	.730	3721	2278	677	1533	437	9019	110.0
83-84	82	3460	7083	.488	27	140	.193	1918	2460	.780	3396	2233	636	1360	350	8865	108.1
84-85	82	3277	6910	.474	45	185	.243	1777	2305	.771	3306	2185	649	1493	343	8376	102.1
85-86	82	3335	7059	.472	79	300	.263	1815	2331	.779	3401	1977	745	1435	295	8564	104.4
86-87	82	3593	7451	.482	191	571	.335	1948	2571	.758	3768	2184	705	1509	450	9325	113.7
87-88	82	3544	7443	.476	221	638	.346	1826	2442	.748	3627	2146	775	1376	447	9135	111.4
88-89	82	3564	7478	.477	293	774	.379	1775	2379	.746	3635	2083	864	1403	494	9196	112.1
89-90	82	3466	7243	.479	231	650	.355	1606	2167	.741	3578	1874	701	1336	335	8769	106.9
90-91	82	3500	7117	.492	136	427	.319	1608	2143	.750	3395	2042	861	1404	380	8744	106.6
91-92	82	3380	7128	.474	205	647	.317	1772	2263	.783	3539	1877	775	1323	448	8737	106.5

YEAR-BY-YEAR STATISTICS



	Year	G	FGM	FGA	РСТ3	FGM	3FGA	PCT	FTM	FTA	PCT	REB	AST	STL	то	BS	PTS	AVG
	92-93	82	3473	7140	.486	218	610	.357	1720	2259	.761	3476	1906	944	1267	409	8884	108.3
Ī	93-94	82	3338	6901	.484	242	722	.335	1769	2374	.745	3381	2112	1053	1262	365	8687	105.9
	94-95	82	3310	6741	.491	491	1305	.376	1944	2564	.758	3405	2115	917	1295	392	9055	110.4
Ì	95-96	82	3074	6401	.480	581	1596	.364	1843	2424	.760	3403	1999	882	1441	393	8572	104.5
	96-97	82	2995	6415	.467	559	1583	.353	1725	2295	.752	3281	1931	904	1231	388	8274	100.9
Ì	97-98	82	3052	6458	.473	621	1569	.396	1521	2109	.721	3156	1986	804	1145	376	8246	100.6
	98-99	50	1756	3976	.442	309	899	.344	922	1354	.681	2098	1087	393	765	201	4743	94.9
I	99-00	82	3108	6946	.447	546	1611	.339	1363	1960	.695	3525	1878	657	1152	345	8125	99.1
	00-01	82	3029	6649	.456	466	1169	.399	1454	1986	.732	3421	1792	657	1252	409	7978	97.3
	01-02	82	3131	6681	.469	489	1292	.378	1263	1672	.755	3301	1926	698	1124	364	8014	97.7
	02-03	82	2887	6599	.437	456	1291	.353	1325	1780	.744	3348	1775	679	1085	295	7555	92.1
	03-04	82	2939	6590	.446	723	1936	.373	1363	1782	.765	3225	1782	661	1188	387	7964	97.1
	04-05	82	2882	6498	.444	666	1824	.365	1683	2131	.790	3352	1487	553	1113	338	8113	98.9
	05-06	82	3077	6711	.459	605	1631	.371	1652	2104	.785	3246	1696	622	1208	306	8411	102.6
	06-07	82	3047	6628	.460	525	1451	.362	1511	1911	.791	3250	1695	631	1268	301	8130	99.1
	07-08	82	3125	7032	.444	313	939	.333	1436	1866	.770	3659	1748	531	1310	400	7999	97.5
	08-09	82	2999	6716	.447	328	949	.346	1626	2069	.786	3469	1663	608	1330	371	7952	97.0
I	09-10	82	3063	6629	.462	418	1229	.340	1778	2210	.805	3567	1639	654	1227	481	8322	101.5
	10-11	82	3066	6609	.464	487	1403	.347	1977	2401	.823	3507	1672	654	1156	487	8596	104.8
	11-12	66	2462	5228	.471	472	1317	.358	1406	1744	.806	2883	1224	498	1079	539	6802	103.1
	12-13	82	3126	6504	.481	598	1588	.377	1819	2196	.828	3579	1753	679	1253	624	8669	105.7
	13-14	82	3194	6782	.471	664	1839	.361	1653	2052	.806	3668	1794	678	1256	501	8705	106.2
	14-15	82	3184	7119	.447	632	1864	.339	1524	2020	.754	3896	1681	598	1205	454	8524	104.0
	15-16	82	3372	7082	.476	678	1946	.348	1616	2067	.782	3987	1883	603	1305	487	9038	110.2



ALL-TIME HIGH PERFORMANCES

ALL-TIME SEASON-HIGH TEAM PERFORMANCES


Points	9,732	1967-68	Avg. 118.7
Field Goals Made	3,772	1967-68	Avg. 46.0
Field Goals Attempted	8,593	1967-68	Avg. 104.8
Field Goal Percentage	.494	1982-83	
Three-Point Field Goals Made	723	2003-04	Avg. 8.8
Three-Point Field Goals Attempted	1,946	2015-16	Avg. 23.7
Three-Point Field Goal Percentage	.399	2000-01	
Free Throws Made	2,171	1969-70	Avg. 26.5
Free Throws Attempted	3,042	1967-68	Avg. 37.1
Free Throw Percentage	.828	2012-13	
Offensive Rebounds	1,456	1977-78	Avg. 17.8
Defensive Rebounds	2,916	2015-16	Avg. 35.6
Total Rebounds	5,338	1967-68	Avg. 65.1
Assists	2,278	1982-83	Avg. 27.8
Steals	1,053	1993-94	Avg. 12.8
Blocked Shots	624	2012-13	Avg. 7.61
Most Turnovers	1,759	1976-77	Avg. 21.5
Fewest Turnovers	1,085	2002-03	Avg. 13.2
Personal Fouls	2,380	1987-88	Avg. 29.0
Disqualifications	54	1968-69	


ALL-TIME SEASON-HIGH INDIVIDUAL PERFORMANCES

Points	2,593	Kevin Durant	2013-14
Scoring Average	32.0	Kevin Durant	2013-14
Field Goals Made	889	Spencer Haywood	1972-73
Field Goals Attempted	1,868	Spencer Haywood	1972-73
Field Goal Percentage	.613	Steven Adams	2015-16
Three-Point Field Goals Made	269	Ray Allen	2005-06
Three-Point Field Goals Attempted	653	Ray Allen	2005-06
Three-Point Field Goal Percentage	.514	Detlef Schrempf	1994-95
Free Throws Made	756	Kevin Durant	2009-10
Free Throws Attempted	840	Kevin Durant	2009-10
Free Throw Percentage	.925	Ricky Pierce	1990-91
Offensive Rebounds	361	Marvin Webster	1977-78
Defensive Rebounds	815	Jack Sikma	1981-82
Total Rebounds	1,038	Jack Sikma	1981-82
Average Rebounds	13.4	Spencer Haywood	1973-74
Assists	834	Russell Westbrook	2015-16
Average Assists	10.4	Russell Westbrook	2015-16
Steals	261	Don "Slick" Watts	1975-76
Average Steals	3.18	Don "Slick" Watts	1975-76
Blocked Shots	242	Serge Ibaka	2012-13
Average Blocked Shots	3.65	Serge Ibaka	2011-12
Minutes Played	3,463	Lenny Wilkens	1968-69
Average Minutes Played	43.4	Spencer Haywood	1971-72

MISCELLANEOUS INDIVIDUAL RECORDS

Most Consecutive Free Throws Made:	75	Ricky Pierce	11/15/91 to 12/11/91
Most Consecutive Field Goals Made in a Game:	14	Gary Payton	1/4/95 at Cleveland
Most Consecutive Field Goals Made:	17	Lonnie Shelton	3/15/79 to 3/17/79







154

OKLAHOMA CITY ERA TEAM PLAYOFF RECORDS

Thunder Records

Inunae	r Records		
MOST POI	NTS SCORED:		
Game:	133	Golden State	5/22/1
	133	at Memphis (3OT)	5/9/11
Half:	73	at Dallas	4/21/1
Quarter:	45	Golden State	5/22/1
	ALS MADE:		
Game:	46	Golden State	5/22/1
Half:	28	Dallas	5/23/1
Quarter:	17	Golden State	5/22/1
	ALS ATTEMPTI		
Game:	95	at Memphis (3OT)	5/9/11
Half:	51	LA Lakers	5/21/1:
Quarter:	27	LA Lakers	5/21/1
FREE THO	RWS MADE:		
Game:	42	at Memphis (3OT)	5/9/11
	42	LA Lakers	4/24/1
Half:	27	at Dallas	5/17/1
Quarter:	15	Golden State	5/24/1
	15	at Dallas	5/17/1
	15	at Memphis	5/9/11
FREE THR	OWS ATTEMP	TED:	
Game:	50	at Memphis (3OT)	5/9/11
Half:	31	at Dallas	5/17/1
Quarter:	20	Golden State	5/24/1
THREE-PO	OINT FIELD GO	ALS MADE:	
Game:	15	at Dallas	4/21/1
REBOUND	S:		
Game:	62	at Memphis (3OT)	5/9/11
Half:	34	Dallas	5/23/1
Quarter:	23	Lakers	5/21/1
ASSISTS:			
Game:	28	Houston	4/21/1
Half:	16	at Dallas	4/21/1
Quarter:	10	at LA Clippers	5/9/14
STEALS:			
Game:	16	Golden State	5/24/1
Half:	9	Golden State	5/24/1
	9	at San Antonio	5/27/1
Quarter:	6	Golden State	5/24/1
	6	at Miami	6/17/1
	6	at San Antonio	6/4/12
BLOCKS:			
Game:	17	at L.A. Lakers	4/20/1
Half:	10	Houston	5/1/13
Quarter:	8	Houston	5/1/13
TURNOVE	RS:		
Game:	26	Dallas	5/23/1
Half:	13	at Memphis	4/26/1
	13	Dallas	5/23/1
Low Game:	4	LA Lakers	5/14/1
Low Half:	1	LA Lakers	5/14/1
	1	Memphis	4/21/1

Opponent Records

MOST POI	NTS SCORED:		
Game:	124	at San Antonio	4/30/16
Half:	73	at San Antonio	4/30/16
Quarter:	43	at San Antonio	4/30/16
Quartor.	10	at oarry intorno	1700/10
FIELD GO	ALS MADE:		
Game:	51	at San Antonio	4/30/16
Half:	29	at San Antonio	4/30/16
	29	at San Antonio	5/19/14
Quarter:	18	at San Antonio	4/30/16
Quartor.	10	at Garry Mitorilo	4/00/10
FIELD GO	ALS ATTEMPTED	:	
Game:	111	at Memphis (3OT)	5/9/11
Half:	49	Houston	4/24/13
	28		4/24/13
Quarter:	20	Houston	4/24/13
FREE THO	RWS MADE:		
Game:	41	at LA Lakers	5/18/12
Half:	26	at LA Lakers	5/18/12
Quarter:	17	at LA Lakers	5/18/12
EDEE TUD	OWS ATTEMPTE	D.	
			4/00/44
Game:	45	at Denver	4/23/11
Half:	30	at Denver	4/23/11
Quarter:	20	at Denver	4/23/11
TUDEE DO	NUT EIEL D 0041	0.144.D.E	
THREE-PC	INT FIELD GOAL	S MADE:	
Game:	21	Golden State	5/28/16
REBOUND	S:		
Game:	64	at Memphis (3OT)	5/9/11
Half:	31	Houston	4/24/13
	31	Memphis	5/7/11
	31	LA Lakers	4/20/10 (2nd
	31	LA Lakers	4/20/10 (1st)
Quarter:	17 (7x)	MR: Houston	4/24/13
ASSISTS:			
Game:	39	at San Antonio	4/30/16
Half:	22	at San Antonio	4/30/16
Quarter:	13	at San Antonio	4/30/16
STEALS:			
Game:	15	Dallas (OT)	5/23/11
Half:	9	Dallas `	5/23/11
Quarter:	6	Denver	4/22/11
	6	at LA Lakers	4/27/10
BLOCKS:			
Game:	12	at Houston	4/27/13
Half:	7	at L.A. Lakers	4/27/10
Quarter:	5	at Houston	4/27/13
	5	at L.A. Lakers	4/27/10
TURNOVE	RS:		
Game:	22	at Houston	4/29/13
	13	Golden State	5/24/16
Half:	10		
наіт:	13	at San Antonio	5/27/12
	13 13	San Antonio	5/31/12
Low Game:	13 13 6	San Antonio Memphis	5/31/12 4/19/14
	13 13	San Antonio	5/31/12

Memphis

4/19/14

Low Half: 1

OKLAHOMA CITY ERA INDIVIDUAL PLAYOFF RECORDS



Thun	der R	ecords	
POINTS	:		
Game:	43	Russell Westbrook at Miami	6/19/12
Half:	28	Kevin Durant vs. San Antonio	6/2/12
Quarter:	18	Kevin Durant vs. Houston	5/1/13
	18	Kevin Durant vs. San Antonio	6/2/12
REBOU	NDS:		
Game:	19	Kevin Durant vs. LA Lakers	4/22/10
Half:	12	Kevin Durant at LA Clippers	5/15/14
	12	Kevin Durant vs. Dallas	5/23/11
Quarter:	8	Kevin Durant at LA Clippers	5/15/14
	8	Kevin Durant vs. Dallas	5/23/11
ASSIST	S:		
Game:	16	Russell Westbrook vs. Memphis	5/3/14
Half:	8	Russell Westbrook at LA Clippers	5/15/1
	8	Russell Westbrook vs. Memphis	5/3/14
Quarter:	7	Russell Westbrook at LA Clippers	5/15/1
STEALS	S:		
Game:	6	Russell Westbrook vs. San Antonio	5/31/1
		Thabo Sefolosha vs. San Antonio	5/31/12
Half:	4 (3x)	MR: Russell Westbrook vs. San Antonio	5/31/14
Quarter:	4	Thabo Sefolosha vs. San Antonio	5/31/12
	4	Thabo Sefolosha vs. San Antonio	5/27/12
BLOCK	S:		
Game:	9	Serge Ibaka vs. Denver	4/27/11
Half:	5	Serge Ibaka vs. LA Lakers	5/16/12
	5	Serge Ibaka vs. Denver	4/27/11
Quarter:	5	Serge Ibaka vs. Denver	4/27/11
FIELD (GOALS	MADE:	
Game:	20	Russell Westbrook at Miami	6/19/12
Half:	11	Russell Westbrook at Miami	6/19/12
	11	Kevin Durant vs. San Antonio	6/2/12
Quarter:	7	Russell Westbrook at Miami	6/19/12
Quality.	7	Kevin Durant vs. San Antonio	6/2/12

33 Russell Westbrook at Memphis 18 Russell Westbrook vs Houston

18 Russell Westbrook at Denver

11 Russell Westbrook at Denver

11 Kevin Durant vs. Houston

18 Kevin Durant at Dallas

14 Kevin Durant at Dallas

8 Kevin Durant at Dallas

19 Kevin Durant at Dallas 14 Kevin Durant at Dallas

9 Kevin Durant vs. Houston

4/24/13

4/25/11

4/24/13

4/25/10

5/17/11

5/17/11

5/17/11

5/17/11

5/17/11

5/1/13

Game:

Opponent Records

Game: 48 Dirk Nowitzki at Dallas 5/17/1 Half: 27 Dirk Nowitzki at Dallas 5/17/1 Quarter: 17 Tony Parker vs. San Antonio 6/6/12 17 Dirk Nowitzki vs. Dallas 5/23/1 17 Dirk Nowitzki vs. Dallas 5/23/1 REBOUNDS: Game: 21 Marc Gasol at Memphis (3OT) 5/9/11 Half: 14 Marc Gasol at Memphis 5/9/11 Half: 14 Marc Gasol at Memphis 5/9/14 ASSISTS: Game: 16 Chris Paul at LA Clippers 5/9/14 Half: 10 Tony Parker vs. San Antonio 6/6/12 Quarter: 6 Lebron James at Miami 6/21/1 STEALS: Game: 7 Jason Kidd vs. Dallas 4/28/1 Half: 5 Jason Kidd vs. Dallas 4/28/1 Half: 5 Jason Kidd vs. Dallas 4/28/1 Game: 7 Jason Kidd vs. Dallas 4/28/1 Half: 4 <t< th=""><th>POINTS</th><th></th><th></th><th></th></t<>	POINTS			
Half: 27			Dirk Newitzki at Dallas	E /4 7 /4
Quarter: 17 Tony Parker vs. San Antonio 6/6/12 17 Dirk Nowitzki vs. Dallas 5/23/1 17 Dirk Nowitzki vs. Dallas 5/23/1 17 Dirk Nowitzki at Dallas 5/17/1 REBOUNDS: Game: 21 Marc Gasol at Memphis (OT) 5/9/11 Half: 14 Marc Gasol at Memphis 5/9/11 ASSISTS: Game: 16 Chris Paul at LA Clippers 5/9/14 Half: 10 Tony Parker vs. San Antonio 6/6/12 Quarter: 6 Lebron James at Miami 6/21/1 STEALS: Game: 7 Jason Kidd vs. Dallas 4/28/1 Half: 5 Jason Kidd vs. Dallas 4/28/1 Quarter: 3 (7x) MR: Marc Gasol vs. Memphis 5/3/14 BLOCKS: Game: 5 Tim Duncan vs. San Antonio 5/3/15 Half: 4 Tim Duncan vs. San Antonio 5/3/15 Half: 4 Tim Duncan vs. San An				
17				
REBOUNDS: Game: 21	Quarter:			
REBOUNDS: Game: 21 Marc Gasol at Memphis (3OT) 5/9/11 21 Zach Randolph at Memphis (OT) 5/7/11 Half: 14 Marc Gasol at Memphis 5/9/11 Quarter: 10 Marc Gasol at Memphis 5/9/11 ASSISTS: Game: 16 Chris Paul at LA Clippers 5/9/14 Half: 10 Tony Parker vs. San Antonio 6/6/12 Quarter: 6 Lebron James at Miami 6/21/1 STEALS: Game: 7 Jason Kidd vs. Dallas 4/28/1 Half: 5 Jason Kidd vs. Dallas 4/28/1 Quarter: 3 (7x) MR: Marc Gasol vs. Memphis 5/3/14 BLOCKS: Game: 5 Tim Duncan vs. San Antonio 5/3/11 Half: 4 Tim Duncan vs. San Antonio 5/3/11 Quarter: 2 (29x) MR: James Harden at Houston 5/3/13 FIELD GOALS MADE: Game: 18 Kobe Bryant vs. LA Lakers <t< td=""><td></td><td></td><td></td><td></td></t<>				
Game: 21 Marc Gasol at Memphis (3OT) 5/9/11 Half: 21 Zach Randolph at Memphis (OT) 5/7/11 Half: 14 Marc Gasol at Memphis 5/9/11 Quarter: 10 Marc Gasol at Memphis 5/9/14 ASSISTS: Game: 16 Chris Paul at LA Clippers 5/9/14 Half: 10 Tony Parker vs. San Antonio 6/6/12 Quarter: 6 Lebron James at Miami 6/21/1 STEALS: Game: 7 Jason Kidd vs. Dallas 4/28/1 Quarter: 3 (7x) MR: Marc Gasol vs. Memphis 5/3/14 BLOCKS: Game: 5 Tim Duncan vs. San Antonio 5/3/11 Half: 4 Tim Duncan vs. San Antonio 5/3/11 Quarter: 2 (29x) MR: James Harden at Houston 5/3/13 FIELD GOALS MADE: Game: 18 Kobe Bryant vs. LA Lakers 5/21/1 Quarter: 7 Tony Parker vs. San Antonio 6/6/12		17	Dirk Nowitzki at Dallas	5/17/1
21 Zach Randolph at Memphis (OT) 5/71/1 Half: 14 Marc Gasol at Memphis 5/9/1 Quarter: 10 Marc Gasol at Memphis 5/9/1 ASSISTS: Game: 16 Chris Paul at LA Clippers 5/9/14 Half: 10 Tony Parker vs. San Antonio 6/6/12 Quarter: 6 Lebron James at Miami 6/21/1 STEALS: Game: 7 Jason Kidd vs. Dallas 4/28/1 Half: 5 Jason Kidd vs. Dallas 4/28/1 Half: 5 Jason Kidd vs. Dallas 4/28/1 Half: 5 Jason Kidd vs. Dallas 5/3/14 BLOCKS: Game: 5 Tim Duncan vs. San Antonio 5/31/1 Guarter: 2 (29x) MR: James Harden at Houston 5/3/13 FIELD GOALS MADE: Game: 18 Kobe Bryant vs. LA Lakers 5/21/1 Quarter: 7 Tony Parker vs. San Antonio 6/6/12 Quarter: 7 Tony Parker vs. San Antonio 6/6/12 Game: 18 Kobe Bryant vs. LA Lakers 5/21/1 Quarter: 7 Tony Parker vs. San Antonio 6/6/12 FIELD GOALS ATTEMPTED: Game: 33 Kobe Bryant vs. LA Lakers 5/21/1 Quarter: 10 Dwayne Wade at Miami 6/17/1 Lowayne Wade at Miami 6/17/1	REBOU	NDS:		
Half: 14 Marc Gasol at Memphis 5/9/11	Game:	21	Marc Gasol at Memphis (3OT)	5/9/11
Quarter: 10 Marc Gasol at Memphis 5/9/1 ASSISTS: Game: 16 Chris Paul at LA Clippers 5/9/14 Half: 10 Tony Parker vs. San Antonio 6/6/12 Quarter: 6 Lebron James at Miami 6/21/1 STEALS: Game: 7 Jason Kidd vs. Dallas 4/28/1 Half: 5 Jason Kidd vs. Dallas 4/28/1 Quarter: 3 (7x) MR: Marc Gasol vs. Memphis 5/3/14 BLOCKS: Game: 5 Tim Duncan vs. San Antonio 5/3/11 Half: 4 Tim Duncan vs. San Antonio 5/3/11 Quarter: 2 (29x) MR: James Harden at Houston 5/3/13 FIELD GOALS MADE: Game: 18 Kobe Bryant vs. LA Lakers 5/21/1 Quarter: 7 Tony Parker vs. San Antonio 6/6/12 Quarter: 7 Tony Parker vs. San Antonio 6/6/12 Game: 18 Kobe Bryant vs. LA Lakers 5/21/1 Game: 3 Kobe Bryant vs. LA Lakers 5/21/1		21	Zach Randolph at Memphis (OT)	5/7/1
Quarter: 10 Marc Gasol at Memphis 5/9/1 ASSISTS: Game: 16 Chris Paul at LA Clippers 5/9/14 Half: 10 Tony Parker vs. San Antonio 6/6/12 Quarter: 6 Lebron James at Miami 6/21/1 STEALS: Game: 7 Jason Kidd vs. Dallas 4/28/1 Half: 5 Jason Kidd vs. Dallas 4/28/1 Quarter: 3 (7x) MR: Marc Gasol vs. Memphis 5/3/14 BLOCKS: Game: 5 Tim Duncan vs. San Antonio 5/3/11 Half: 4 Tim Duncan vs. San Antonio 5/3/11 Quarter: 2 (29x) MR: James Harden at Houston 5/3/13 FIELD GOALS MADE: Game: 18 Kobe Bryant vs. LA Lakers 5/21/1 Quarter: 7 Tony Parker vs. San Antonio 6/6/12 Quarter: 7 Tony Parker vs. San Antonio 6/6/12 Game: 18 Kobe Bryant vs. LA Lakers 5/21/1 Game: 3 Kobe Bryant vs. LA Lakers 5/21/1	Half:	14	Marc Gasol at Memphis	5/9/1
Game: 16 Chris Paul at LA Clippers 5/9/14 Half: 10 Tony Parker vs. San Antonio 6/6/12 Quarter: 6 Lebron James at Miami 6/21/1 STEALS: Game: 7 Jason Kidd vs. Dallas 4/28/1 Half: 5 Jason Kidd vs. Dallas 4/28/1 Quarter: 3 (7x) MR: Marc Gasol vs. Memphis 5/3/14 BLOCKS: Game: 5 Tim Duncan vs. San Antonio 5/3/11 Half: 4 Tim Duncan vs. San Antonio 5/3/11 Quarter: 2 (29x) MR: James Harden at Houston 5/3/13 FIELD GOALS MADE: Game: 18 Kobe Bryant vs. LA Lakers 5/21/1 Half: 10 Kobe Bryant vs. LA Lakers 5/21/1 Quarter: 7 Tony Parker vs. San Antonio 6/6/12 7 Dirk Nowitzki at Dallas 5/17/1 FIELD GOALS ATTEMPTED: Game: 3 Game: 3 Kobe Bryant vs. LA Lakers 5/21/1	Quarter:	10		5/9/1
Game: 16 Chris Paul at LA Clippers 5/9/14 Half: 10 Tony Parker vs. San Antonio 6/6/12 Quarter: 6 Lebron James at Miami 6/21/1 STEALS: Game: 7 Jason Kidd vs. Dallas 4/28/1 Half: 5 Jason Kidd vs. Dallas 4/28/1 Quarter: 3 (7x) MR: Marc Gasol vs. Memphis 5/3/14 BLOCKS: Game: 5 Tim Duncan vs. San Antonio 5/3/11 Half: 4 Tim Duncan vs. San Antonio 5/3/11 Quarter: 2 (29x) MR: James Harden at Houston 5/3/13 FIELD GOALS MADE: Game: 18 Kobe Bryant vs. LA Lakers 5/21/1 Quarter: 7 Tony Parker vs. San Antonio 6/6/12 7 Dirk Nowitzki at Dallas 5/19/1 FIELD GOALS ATTEMPTED: Game: 3 Kobe Bryant vs. LA Lakers 5/21/1 Game: 3 Kobe Bryant vs. LA Lakers 5/21/1 H	ASSIST	S:		
Half: 10			Chris Paul at I A Clippers	5/9/14
Quarter: 6 Lebron James at Miami 6/21/1 STEALS: Game: 7 Jason Kidd vs. Dallas 4/28/1 Half: 5 Jason Kidd vs. Dallas 4/28/1 Quarter: 3 (7x) MR: Marc Gasol vs. Memphis 5/3/14 BLOCKS: Game: 5 Tim Duncan vs. San Antonio 5/3/17 Half: 4 Tim Duncan vs. San Antonio 5/3/17 Quarter: 2 (29x) MR: James Harden at Houston 5/3/15 FIELD GOALS MADE: 5/21/1 Game: 18 Kobe Bryant vs. LA Lakers 5/21/1 Half: 10 Kobe Bryant vs. LA Lakers 5/21/1 Quarter: 7 Tony Parker vs. San Antonio 6/6/12 7 Dirk Nowitzki at Dallas 5/17/1 Quarter: 13 Kobe Bryant vs. LA Lakers 5/21/1 Half: 18 Kobe Bryant vs. LA Lakers 5/21/1 Quarter: 11 Dwayne Wade at Miami 6/17/1 11 Kobe Bryant vs. LA Lakers				
## STEALS: Game: 7				
Game: 7 Jason Kidd vs. Dallas 4/28/1 Half: 5 Jason Kidd vs. Dallas 4/28/1 Quarter: 3 (7x) MR: Marc Gasol vs. Memphis 5/3/14 BLOCKS: Game: 5 Tim Duncan vs. San Antonio 5/3/11 Half: 4 Tim Duncan vs. San Antonio 5/3/11 Half: 4 Tim Duncan vs. San Antonio 5/3/13 FIELD GOALS MADE: 5/21/1 Game: 18 Kobe Bryant vs. LA Lakers 5/21/1 Half: 10 Kobe Bryant vs. LA Lakers 5/21/1 Quarter: 7 Tony Parker vs. San Antonio 6/6/12 7 Dirk Nowitzki at Dallas 5/19/1 FIELD GOALS ATTEMPTED: Game: 3 Kobe Bryant vs. LA Lakers 5/21/1 Game: 3 Kobe Bryant vs. LA Lakers 5/21/1 Half: 18 Kobe Bryant vs. LA Lakers 5/21/1 Game: 11 Dwayne Wade at Miami 6/17/1 11 Kobe Bryant vs. LA Lake	Quarter.	U	Lebion James at Main	0/21/1
Half: 5				
Quarter: 3 (7x) MR: Marc Gasol vs. Memphis 5/3/14 BLOCKS: Game: 5 Tim Duncan vs. San Antonio 5/3/11 Half: 4 Tim Duncan vs. San Antonio 5/3/11 Half: 4 Tim Duncan vs. San Antonio 5/3/13 FIELD GOALS MADE: Game: 18 Kobe Bryant vs. LA Lakers 5/21/1 Quarter: 7 Tony Parker vs. San Antonio 6/6/12 Quarter: 7 Tony Parker vs. San Antonio 5/6/12 FIELD GOALS ATTEMPTED: Game: 3 Kobe Bryant vs. LA Lakers 5/21/1 Half: 18 Kobe Bryant vs. LA Lakers 5/21/1 Quarter: 11 Dwayne Wade at Miami 6/17/1 Quarter: 11 Dwayne Wade at Miami 6/17/1 11 Kobe Bryant vs. LA Lakers 5/14/1 FREE THROWS MADE: Game: 24 Dirk Nowitzki at Dallas 5/17/1 Half: 19 Dirk Nowitzki at Dallas 5/17/1 Quart	Game:	7	Jason Kidd vs. Dallas	4/28/1
BLOCKS: Game: 5 Tim Duncan vs. San Antonio 5/31/1 15 Marc Gasol vs. Memphis 5/3/11 16 4 Tim Duncan vs. San Antonio 5/31/1 17 Quarter: 2 (29x) MR: James Harden at Houston 5/3/13 18 FIELD GOALS MADE: 19 Game: 18 Kobe Bryant vs. LA Lakers 5/21/1 10 Kobe Bryant vs. LA Lakers 5/21/1 11 Cobe Bryant vs. LA Lakers 5/21/1 12 Cuarter: 7 Tony Parker vs. San Antonio 6/6/12 17 Tony Parker vs. San Antonio 6/6/12 18 Tony Parker vs. San Antonio 6/6/12 19 Game: 33 Kobe Bryant vs. LA Lakers 5/21/1 10 Lakers 5/21/1 11 Lakers 5/21/1 12 Cuarter: 11 Dwayne Wade at Miami 6/17/1 11 Kobe Bryant vs. LA Lakers 5/14/1 12 FREE THROWS MADE: 13 Campair vs. LA Lakers 5/17/1 14 Campair vs. LA Lakers 5/17/1 15 Campair vs. LA Lakers 5/17/1 16 Campair vs. LA Lakers 5/17/1 17 Campair vs. LA Lakers 5/17/1 18 Campair vs. LA Lakers 5/17/1 19 Dirk Nowitzki at Dallas 5/17/1 19 Dirk Nowitzki at Dallas 5/17/1 19 Campair vs. LA Dallas 5/17/1 10 Campair vs. LA Dallas 5/17/1 11 Campair vs. LA Dallas 5/17/1 12 Campair vs. LA Dallas 5/17/1 13 Dirk Nowitzki at Dallas 5/17/1 14 Campair vs. LA Dallas 5/17/1 15 Campair vs. LA Dallas 5/17/1 16 Campair vs. LA Dallas 5/17/1 17 Campair vs. LA Dallas 5/17/1 17 Campair vs. LA Dallas 5/17/1 18 Campair vs. LA Dallas 5/17/1 19 Campair vs. LA Dallas 5/17/1 10 Campair vs. LA Dallas 5/17/1 11 Campair vs. LA Dallas 5/17/1 12 Campair vs. LA Dallas 5/17/1 13 Campair vs. LA Dallas 5/17/1 14 Campair vs. LA Dallas 5/17/1 15 Campair vs. LA Dallas 5/17/1 17 Campair vs. LA Dallas 5/17/1 17 Campair vs. LA Dallas 5/17/1 18 Campair vs. LA Dallas 5/17/1	Half:	5	Jason Kidd vs. Dallas	4/28/1
Game: 5 Tim Duncan vs. San Antonio 5/31/1 5 Marc Gasol vs. Memphis 5/3/11 Half: 4 Tim Duncan vs. San Antonio 5/3/17 Quarter: 2 (29x) MR: James Harden at Houston 5/3/13 FIELD GOALS MADE: Game: 18 Kobe Bryant vs. LA Lakers 5/21/1 Half: 10 Kobe Bryant vs. LA Lakers 5/21/1 Quarter: 7 Tony Parker vs. San Antonio 6/6/12 7 Dirk Nowitzki at Dallas 5/19/1 FIELD GOALS ATTEMPTED: Game: 33 Kobe Bryant vs. LA Lakers 5/21/1 Half: 18 Kobe Bryant vs. LA Lakers 5/21/1 Quarter: 11 Dwayne Wade at Miami 6/17/1 11 Kobe Bryant vs. LA Lakers 5/14/1 FREE THROWS MADE: Game: 24 Dirk Nowitzki at Dallas 5/17/1 Half: 19 Dirk Nowitzki at Dallas 5/17/1 Quarter: 13 Dirk Nowitzki at Dallas 5/17/1	Quarter:	3 (7x)	MR: Marc Gasol vs. Memphis	5/3/14
5	BLOCK	S:		
Half: 4 Tim Duncan vs. San Antonio 5/31/1	Game:	5	Tim Duncan vs. San Antonio	5/31/1
Quarter: 2 (29x) MR: James Harden at Houston 5/3/13 FIELD GOALS MADE: Game: 18 Kobe Bryant vs. LA Lakers 5/21/1 Half: 10 Kobe Bryant vs. LA Lakers 5/21/1 Quarter: 7 Tony Parker vs. San Antonio 6/6/12 7 Dirk Nowitzki at Dallas 5/19/1 FIELD GOALS ATTEMPTED: Game: 33 Kobe Bryant vs. LA Lakers 5/21/1 Half: 18 Kobe Bryant vs. LA Lakers 5/21/1 Quarter: 11 Dwayne Wade at Miami 6/17/1 11 Kobe Bryant vs. LA Lakers 5/14/1 FREE THROWS MADE: Game: 24 Dirk Nowitzki at Dallas 5/17/1 Half: 19 Dirk Nowitzki at Dallas 5/17/1 Quarter: 13 Dirk Nowitzki at Dallas 5/17/1		5	Marc Gasol vs. Memphis	5/3/11
Quarter: 2 (29x) MR: James Harden at Houston 5/3/13 FIELD GOALS MADE: Game: 18 Kobe Bryant vs. LA Lakers 5/21/1 Half: 10 Kobe Bryant vs. LA Lakers 5/21/1 Quarter: 7 Tony Parker vs. San Antonio 6/6/12 7 Dirk Nowitzki at Dallas 5/19/1 FIELD GOALS ATTEMPTED: Game: 33 Kobe Bryant vs. LA Lakers 5/21/1 Half: 18 Kobe Bryant vs. LA Lakers 5/21/1 Quarter: 11 Dwayne Wade at Miami 6/17/1 11 Kobe Bryant vs. LA Lakers 5/14/1 FREE THROWS MADE: Game: 24 Dirk Nowitzki at Dallas 5/17/1 Half: 19 Dirk Nowitzki at Dallas 5/17/1 Quarter: 13 Dirk Nowitzki at Dallas 5/17/1	Half:	4	Tim Duncan vs. San Antonio	5/31/1
Game: 18 Kobe Bryant vs. LA Lakers 5/21/1 Half: 10 Kobe Bryant vs. LA Lakers 5/21/1 Quarter: 7 Tony Parker vs. San Antonio 6/6/12 7 Dirk Nowitzki at Dallas 5/19/1 FIELD GOALS ATTEMPTED: Game: 33 Kobe Bryant vs. LA Lakers 5/21/1 Half: 18 Kobe Bryant vs. LA Lakers 5/21/1 Quarter: 11 Dwayne Wade at Miami 6/17/1 11 Kobe Bryant vs. LA Lakers 5/14/1 FREE THROWS MADE: Game: 24 Dirk Nowitzki at Dallas 5/17/1 Half: 19 Dirk Nowitzki at Dallas 5/17/1 Quarter: 13 Dirk Nowitzki at Dallas 5/17/1	Quarter:	2 (29		
Game: 18 Kobe Bryant vs. LA Lakers 5/21/1 Half: 10 Kobe Bryant vs. LA Lakers 5/21/1 Quarter: 7 Tony Parker vs. San Antonio 6/6/12 7 Dirk Nowitzki at Dallas 5/19/1 FIELD GOALS ATTEMPTED: Game: 33 Kobe Bryant vs. LA Lakers 5/21/1 Half: 18 Kobe Bryant vs. LA Lakers 5/21/1 Quarter: 11 Dwayne Wade at Miami 6/17/1 11 Kobe Bryant vs. LA Lakers 5/14/1 FREE THROWS MADE: Game: 24 Dirk Nowitzki at Dallas 5/17/1 Half: 19 Dirk Nowitzki at Dallas 5/17/1 Quarter: 13 Dirk Nowitzki at Dallas 5/17/1	FIFI D G	OALS	S MADE:	
Half: 10 Kobe Bryant vs. LA Lakers 5/21/1 Quarter: 7 Tony Parker vs. San Antonio 6/6/12 7 Dirk Nowitzki at Dallas 5/19/1 FIELD GOALS ATTEMPTED: Game: 33 Kobe Bryant vs. LA Lakers 5/21/1 Half: 18 Kobe Bryant vs. LA Lakers 5/21/1 Quarter: 11 Dwayne Wade at Miami 6/17/1 11 Kobe Bryant vs. LA Lakers 5/14/1 FREE THROWS MADE: Game: 24 Dirk Nowitzki at Dallas 5/17/1 Half: 19 Dirk Nowitzki at Dallas 5/17/1 Quarter: 13 Dirk Nowitzki at Dallas 5/17/1				5/21/1
Quarter: 7 Tony Parker vs. San Antonio 6/6/12 7 Dirk Nowitzki at Dallas 5/19/1 FIELD GOALS ATTEMPTED: Game: 33 Kobe Bryant vs. LA Lakers 5/21/1 Half: 18 Kobe Bryant vs. LA Lakers 5/21/1 Quarter: 11 Dwayne Wade at Miami 6/17/1 11 Kobe Bryant vs. LA Lakers 5/14/1 FREE THROWS MADE: Game: 24 Dirk Nowitzki at Dallas 5/17/1 Half: 19 Dirk Nowitzki at Dallas 5/17/1 Quarter: 13 Dirk Nowitzki at Dallas 5/17/1				
7 Dirk Nowitzki at Dallas 5/19/1 FIELD GOALS ATTEMPTED: Game: 33 Kobe Bryant vs. LA Lakers 5/21/1 Half: 18 Kobe Bryant vs. LA Lakers 5/21/1 Quarter: 11 Dwayne Wade at Miami 6/17/1 11 Kobe Bryant vs. LA Lakers 5/14/1 FREE THROWS MADE: Game: 24 Dirk Nowitzki at Dallas 5/17/1 Half: 19 Dirk Nowitzki at Dallas 5/17/1 Quarter: 13 Dirk Nowitzki at Dallas 5/17/1				
FIELD GOALS ATTEMPTED: Game: 33 Kobe Bryant vs. LA Lakers 5/21/1 Half: 18 Kobe Bryant vs. LA Lakers 5/21/1 Quarter: 11 Dwayne Wade at Miami 6/17/1 11 Kobe Bryant vs. LA Lakers 5/14/1 FREE THROWS MADE: Game: 24 Dirk Nowitzki at Dallas 5/17/1 Half: 19 Dirk Nowitzki at Dallas 5/17/1 Quarter: 13 Dirk Nowitzki at Dallas 5/17/1	Qualter.			
Game: 33 Kobe Bryant vs. LA Lakers 5/21/1 Half: 18 Kobe Bryant vs. LA Lakers 5/21/1 Quarter: 11 Dwayne Wade at Miami 6/17/1 11 Kobe Bryant vs. LA Lakers 5/14/1 FREE THROWS MADE: Game: 24 Dirk Nowitzki at Dallas 5/17/1 Half: 19 Dirk Nowitzki at Dallas 5/17/1 Quarter: 13 Dirk Nowitzki at Dallas 5/17/1		'	DIIK NOWILZKI AL DAIIAS	3/19/1
Half: 18 Kobe Bryant vs. LA Lakers 5/21/1 Quarter: 11 Dwayne Wade at Miami 6/17/1 11 Kobe Bryant vs. LA Lakers 5/14/1 FREE THROWS MADE: Game: 24 Dirk Nowitzki at Dallas 5/17/1 Half: 19 Dirk Nowitzki at Dallas 5/17/1 Quarter: 13 Dirk Nowitzki at Dallas 5/17/1				
Quarter: 11 Dwayne Wade at Miami 6/17/1 11 Kobe Bryant vs. LA Lakers 5/14/1 FREE THROWS MADE: Game: 24 Dirk Nowitzki at Dallas 5/17/1 Half: 19 Dirk Nowitzki at Dallas 5/17/1 Quarter: 13 Dirk Nowitzki at Dallas 5/17/1	Game:			
11 Kobe Bryant vs. LA Lakers 5/14/1 FREE THROWS MADE: Game: 24 Dirk Nowitzki at Dallas 5/17/1 Half: 19 Dirk Nowitzki at Dallas 5/17/1 Quarter: 13 Dirk Nowitzki at Dallas 5/17/1	Half:	18	Kobe Bryant vs. LA Lakers	5/21/1
FREE THROWS MADE: Game: 24 Dirk Nowitzki at Dallas 5/17/1 Half: 19 Dirk Nowitzki at Dallas 5/17/1 Quarter: 13 Dirk Nowitzki at Dallas 5/17/1	Quarter:	11	Dwayne Wade at Miami	6/17/1
Game: 24 Dirk Nowitzki at Dallas 5/17/1 Half: 19 Dirk Nowitzki at Dallas 5/17/1 Quarter: 13 Dirk Nowitzki at Dallas 5/17/1		11	Kobe Bryant vs. LA Lakers	5/14/1
Game: 24 Dirk Nowitzki at Dallas 5/17/1 Half: 19 Dirk Nowitzki at Dallas 5/17/1 Quarter: 13 Dirk Nowitzki at Dallas 5/17/1	FREE T	HROV	VS MADE:	
Half: 19 Dirk Nowitzki at Dallas 5/17/1 Quarter: 13 Dirk Nowitzki at Dallas 5/17/1				5/17/1
Quarter: 13 Dirk Nowitzki at Dallas 5/17/1	Half:			
	Quarter:			

24 Dirk Nowitzki at Dallas

Quarter: 16 Omer Asik vs. Houston

Dirk Nowitzki at Dallas

Half:

Half:

Quarter:

Quarter:

Quarter:

FREE THROWS MADE:

FREE THROWS ATTEMPTED:

5/17/11

5/17/11

5/1/13



ALL-TIME THUNDER POSTSEASON RECORDS

MOST POINT	S SCORE	:D:		REBOUNDS:			
Game:	133	Golden State	5/22/16	Game:	71	Portland	4/23/78
	133	at Memphis (3OT)	5/9/11	Half:	37	at Dallas	4/24/84
Half:	73	at Dallas	4/21/16	Quarter:	23	LA Lakers	5/21/12
Quarter:	45	Golden State	5/22/16	Fewest Game:	25	at Denver	5/2/94
					25	at Phoenix	6/1/93
FEWEST POI	NTS SCO	RED:					
Game:	68	L.A. Lakers	5/6/98	ASSISTS:			
Half:	26	at San Antonio	5/3/02	Game:	38	Houston	5/14/87
Quarter:	10	2 times, MR at MEM	5/7/11	Half:	24	Houston	4/21/82
				Quarter:	14	Houston	4/21/82
FIELD GOAL	S MADE:			Fewest Game:	10	at Chicago	6/7/96
Game:	52	at Dallas	4/23/87				
Half:	29	Houston	4/21/82	PERSONAL F	OULS:		
Quarter:	17	Golden State	5/22/16	Game:	38	at Phoenix	6/5/93
Fewest Game:	25	L.A. Lakers	5/6/98		38	at Denver	5/5/78
FIELD GOAL	S ATTEMI	PTED:		DISQUALIFIC	ATIONS	:	
Game:	107	at Dallas	4/23/87	Game	3	at Phoenix	6/5/93
Half:	63	at Dallas	4/23/87		3	Washington	5/29/79
Quarter:	35	Milwaukee	4/15/80		3	Denver	5/12/78
Fewest Game:	53	at Utah	5/26/96				
				STEALS:			
FIELD GOAL	PERCEN	TAGE:		Game:	18	at Golden State	4/16/75
Highest:	.615	Golden State	4/28/92	Fewest Game:	1	at LA Clippers	5/9/14
Lowest:	.318	L.A. Lakers	4/29/95				
				BLOCKS:			
FREE THORV	VS MADE	:		Games:	17	at L.A. Lakers	4/20/10
Game:	47	at Denver	5/5/78	Half:	10	Houston	5/1/13
Half:	32	Portland	4/2/80	Fewest Game:	1	16 times, MR: MEM	5/3/14
Quarter:	20	Phoenix	5/17/79				
Fewest Game:	5	at San Antonio	5/21/14	TURNOVERS	:		
				Game:	31	at Phoenix	5/6/79
FREE THROV	VS ATTE	MPTED:		Half:	18	at Phoenix	4/18/76
Game:	62	at Denver	5/5/78	Quarter:	11	at Phoenix	5/8/79
Half:	36	Portland	4/2/80		11	at Phoenix	4/20/76
Quarter:	25	at Phoenix	5/17/79		11	at Golden State	4/16/75
Fewest Game:	9	at Utah	5/6/93	Fewest Game:	4	LA Lakers	5/14/12
EDEC TURO	V DEDAE	NTAGE					
FREE THROV							
Highest:	1.000	at Houston	5/3/13				
Lowest:	.478	at Washington	5/20/79				

ALL-TIME OPPONENT POSTSESON RECORDS



							•
MOST POINT	S SCORE	D:		REBOUNDS:			
Game:	151	at Dallas	4/23/87	Game:	64	at Memphis (3OT)	5/9/11
Half:	77	at Dallas	4/23/87		64	at L.A. Lakers	4/14/78
Quarter:	43	at San Antonio	4/30/16	Half:	39	at Washington	6/4/78
	43	at Dallas	4/23/87	Quarter:	21	Detroit	4/8/75
				Fewest Game:	22	Golden State	4/28/92
FEWEST POI	NTS SCO	RED:					
Game:	70	Dallas	4/16/16	ASSISTS:			
Half:	29	L.A. Lakers	4/27/96	Game:	36	at Dallas	4/23/87
Quarter:	10	Houston	4/25/82	Half:	20	at Houston	5/5/97
					20	at Houston	5/12/87
FIELD GOAL	S MADE:				20	at L.A. Lakers	4/22/80
Game:	59	at Dallas	4/23/87	Quarter:	12	at Utah	5/30/96
Half:	31	at Dallas	4/23/87		12	at Houston	5/20/93
Quarter:	18	at San Antonio	4/30/16		12	L.A. Lakers	4/25/80
Fewest Game:	21	Phoenix	4/27/97		12	at Phoenix	4/27/76
			-	Fewest Game:	11	LA Lakers	5/16/12
FIELD GOAL	S ATTEM	PTED:			11	at San Antonio	4/22/02
Game:	114	at Golden State	4/22/75		11	Portland	4/6/80
Half:	62	at Golden State	4/22/75	DED001141			
Quarter:	32	at Golden State	4/22/75	PERSONAL F			
Fewest Game:	64	L.A. Lakers	5/12/98	Game:	38	at Denver	5/5/78
FIELD GOAL	PERCEN	TAGE:		DISQUALIFIC	ATIONS:		
Highest:	.615	at Phoenix	4/27/76	Game:	3	Washington	5/29/79
Lowest:	.269	Phoenix	4/27/97		3	Denver	5/12/78
FREE THORY	VS MADE	:		STEALS:			
Game:	57	at Phoenix	6/5/93	Game:	22	at Golden State	4/14/75
Half:	39	at Phoenix	6/5/93	Half:	13	at Golden State	4/14/75
Quarter:	24	at Phoenix	6/5/93	Fewest Game:	0	Phoenix	4/15/76
Fewest Game:	5	at Golden State	5/30/16				
				BLOCKS:			
FREE THROWS	ATTEMPTE	D:		Games:	16	at Phoenix	5/24/93
Game:	64	at Phoenix	6/5/93	Half:	9	at Phoenix	5/24/93
Half:	41	at Phoenix	6/5/93	Fewest Game:	0 (3x)	MR: Dallas	4/16/16
Quarter:	24	at Phoenix	6/5/93				
Fewest Game:	8	at Golden State	5/30/16	TURNOVERS:			
				Game:	27	Detroit	4/12/75
FREE THROV	V PERCE	NTAGE:		Half:	18	Detroit	4/12/75
Highest:	1.000	at Dallas	4/19/84	Quarter:	12	Sacramento	4/26/96
Lowest:	.462	Houston	5/4/96	Fewest Game:	6	3x, MR: at LAC	5/9/14



ALL-TIME INDIVIDUAL POSTSEASON RECORDS

Thunder Records

POINTS			
Game:	45	Fred Brown vs. Phoenix	4/15/
Half:	31	Gus Williams at Dallas	4/17/
	31	Fred Brown vs. Phoenix	4/15/
Quarter:	23	Gus Williams at Dallas	4/17/
POINTS	:		
Game:	50	Karl Malone at Utah	4/22/
Half:	27	Dirk Nowitzki at Dallas	5/17/
	27	Michael Jordan vs. Chicago	6/9/9
Quarter:	19 (4x)	MR: Klay Thompson vs. Golden State	5/28/10
REBOU	NDS:		
Game:	23	Marvin Webster at Denver	4/6/8
Half:	15	Marvin Webster vs. Portland	4/23/
Quarter:	10	Paul Silas at Milwaukee	4/18/
ASSIST	S:		
Game:	16	Russell Westbrook vs. Memphis	5/3/1
	16	Nate McMillan vs. Houston	5/14/
Half:	11	Nate McMillan vs. LA Lakers	5/25/
Quarter:	8	Gus Williams vs. Dallas	4/21/
STEALS	S:		
Game:	7	Russell Westbrook at Golden State	5/16/
Half:	5	Nate McMillan vs. Phoenix	5/20/
	5	Gus Williams vs. Dallas	4/21/
	5	Lonnie Shelton vs. LA Lakers	4/27/
BLOCK	S:		
Game:	9	Serge Ibaka vs. Denver	4/27/
Half:	5	Serge Ibaka vs. LA Lakers	5/16/
	5	Serge Ibaka vs. Denver	4/27/
	5	Shawn Kemp at Phoenix	5/26/
	5	Dennis Johnson at Washington	5/28/
FIELD (COALS	MADE:	
Game:	20	Xavier McDaniel vs. LA Lakers	5/23/
Half:	14	Gus Williams at Dallas	4/27/
Quarter:	11	Gus Williams at Dallas	4/17/
EIELD (2 IAO	ATTEMPTED:	
Game:	35	Fred Brown vs. Phoenix	4/15/
Half:	24	Fred Brown vs. Phoenix	4/15/
пан.	24	FIEU DIOWII VS. PIIOEIIIX	4/15/
		S MADE:	
Game:	18	Kevin Durant at Dallas	5/17/
Half:	14	Kevin Durant at Dallas	5/17/
Quarter:	10	Shawn Kemp vs. Golden State	4/28/
	10	Gus Williams vs. LA Lakers	4/25/
FREE T	HROW	S ATTEMPTED:	
Game:	19	Kevin Durant at Dallas	5/17/
Half:	15	Kevin Durant at Dallas	5/17/
		Darant at Dallao	5/11/

Quarter: 11 Shawn Kemp vs. Golden State

Opponent Records

Half: 18

4/28/92

FREE THROWS MADE: Game: 24 Dirk Nowitzki at Dallas

19

Oppo	iieii (Records	
POINTS	:		
Game:	50	Karl Malone at Utah	4/22/00
Half:	27	Dirk Nowitzki at Dallas	5/17/11
	27	Michael Jordan vs. Chicago	6/9/96
Quarter:	19	Rex Chapman vs. Phoenix	4/25/97
	19	James Worthy at LA Lakers	5/19/87
REBOU	NDS:		
Game:	25	Hakeem Olajuwon vs. Houston	5/14/87
Half:	15	Charles Barkley at Phoenix	6/5/93
Quarter:	12	Charles Barkley at Phoenix	6/5/93
ASSIST	S:		
Game:	19	Norm Nixon at LA Lakers	4/22/79
Half:	11	Magic Johnson vs. LA Lakers	5/25/87
	11	Norm Nixon at LA Lakers	4/22/79
Quarter:	8	Magic Johnson vs. LA Lakers	5/25/87
			0.=0.0
STEALS			
Game:	8	Tim Hardaway vs. Golden State	4/30/92
	8	Rick Barry at Golden State	4/14/75
Half:	5	Jason Kidd vs. Dallas	4/28/12
	5	Tim Hardaway vs. Golden State	4/30/92
	5	Rick Barry at Golden State	4/14/75
	5	Dave Bing at Detroit	4/10/75
BLOCK	S:		
Game:	8	Shaquille O'Neal vs. LA Lakers	5/12/98
	8	Dikembe Mutombo vs. Denver	5/7/94
	8	Hakeem Olajuwon vs. Houston	5/16/93
	8	George Johnson vs. Golden State	4/24/75
Half:	6	George Johnson vs. Golden State	4/24/75
FIELD (GOALS	S MADE:	
Game:	19	Hakeem Olajuwon vs. Houston	5/14/87
Half:	12	LaMarcus Aldridge at San Antonio	4/30/16
Quarter:	8	James Worthy at LA Lakers	5/19/87
FIELD (GOALS	S ATTEMPTED:	
Game:	33	Kobe Bryant vs. LA Lakers	5/21/12
	33	Hakeem Olajuwon vs. Houston	5/14/87
Light.	10	Koho Bright vo. I. A Lakero	E/04/40

Kobe Bryant vs. LA Lakers

Dirk Nowitzki at Dallas

19 Charles Barkley at Phoenix

Quarter: 13 Dirk Nowitzki at Dallas

Half: 20 Charles Barkley at Phoenix

Quarter: 16 Omer Asik vs. Houston

FREE THROWS ATTEMPTED: Game: 24 Dirk Nowitzki at Dallas 5/21/12

5/17/11

5/17/11

6/5/93

5/17/11

5/17/11

6/5/93

5/1/13

ALL-TIME INDIVIDUAL POSTSEASON RECORDS



POINTS:		
45	Fred Brown vs. Phoenix	4/15/76
43	Russell Westbrook at Miami Heat	6/19/12
43	Dale Ellis vs. Dallas	4/28/87
42	Xavier McDaniel vs. LA Lakers	5/23/87
41	Kevin Durant vs. San Antonio	5/8/16
41	Kevin Durant at Houston	4/27/13
41	Kevin Durant vs. Denver	4/27/11
41	Kevin Durant vs. Denver	4/17/11
40 40	Russell Westbrook vs. San Antonio Kevin Durant at LA Clippers	5/27/14 5/11/14
40	Kevin Durant at LA Clippers Kevin Durant at Dallas	5/17/11
40	Russell Westbrook at Memphis	5/9/11
39	Kevin Durant at LA Clippers	5/15/14
39	Kevin Durant vs. Memphis	5/15/11
REBOUN	IDS:	
23	Marvin Webster vs. Portland	4/23/78
20	Shawn Kemp at Phoenix	5/1/97
20	Shawn Kemp vs. Golden State	4/20/92
20	Tom Burlson at Phoenix	4/20/76
19 19	Kevin Durant vs. LA Lakers	4/22/10 4/25/92
19	Shawn Kemp at Golden State Marvin Webster vs. Washington	6/7/78
18	Shawn Kemp at LA Lakers	5/4/95
18	Shawn Kemp at Houston	5/10/96
18	Shawn Kemp at LA Lakers	5/4/95
ASSISTS	i:	
16	Russell Westbrook vs. Memphis	5/3/14
16	Nate McMillan vs. Houston	5/14/87
15	Russell Westbrook vs. San Antonio	5/8/16
15 15	Russell Westbrook at Dallas Russell Westbrook at Dallas	4/23/16 4/21/16
15	Nate McMillan vs. LA Lakers	5/23/87
15	Gus Williams vs. Dallas	4/21/84
14	Russell Westbrook vs. Memphis	5/15/11
14	Gary Payton at Phoenix	5/1/97
14	Gus Williams vs. Dallas	4/26/84
13	Russell Westbrook at Golden State	5/30/16
13	Russell Westbrook at LA Clippers	5/9/14
13 13	Russell Westbrook vs. Memphis	4/29/14
13	Gary Payton at LA Lakers Gary Payton at LA Lakers	5/10/98 5/8/98
13	Gary Payton vs. Houston	5/15/97
13	John Johnson vs. Washington	5/27/79
	•	
STEALS		
7	Russell Westbrook at Golden State	5/16/16
6	Russell Westbrook vs. San Antonio	5/31/14
6	Thabo Sefolosha vs. San Antonio	5/31/12
6	Hersey Hawkins at Houston	5/7/97 5/2/96
6	Shawn Kemp at Sacramento Nate McMillan vs. Phoenix	5/2/96
6	Sedale Threatt vs. LA Lakers	5/12/89
6	Dennis Johnson vs. Portland	4/6/80
6	Slick Watts at Detroit	4/10/75
FIELD G	OALS MADE:	
20	Russell Westbrook at Miami	6/19/12
20	Xavier McDaniel vs. LA Lakers	5/23/87
19 18	Fred Brown vs. Phoenix Dale Ellis vs. Dallas	4/15/76 4/28/87
17	Gus Williams at Dallas	4/20/07
17	Gus Williams vs. LA Lakers	4/18/79
15	Russell Westbrook at LA Lakers	5/19/12
15	Russell Westbrook at Memphis	5/9/11
15	Dale Ellis vs. Dallas	5/14/87
15		
	Fred Brown at LA Lakers	4/22/80
15 15		4/22/80 5/14/78 4/21/78

FIELD (GOALS ATTEMPTED:	
35	Fred Brown vs. Phoenix	4/15/76
33	Kevin Durant vs. Dallas	4/18/16
33	Russell Westbrook at Memphis	5/9/11
33	Gus Williams vs. LA Lakers	4/18/79
32	Russell Westbrook at Miami	6/19/12
31	Kevin Durant vs. Golden State	5/28/16
31	Russell Westbrook vs. Memphis	4/29/14
30	Kevin Durant at Golden State	5/16/16
30	Kevin Durant at Houston	4/27/13
30	Russell Westbrook at Denver	4/25/11
30	Dale Ellis at Houston	5/12/87
30	Fred Brown vs. Washington	5/21/78

FREE	THROWS MADE:	
18	Kevin Durant at Dallas	5/17/11
17	Russell Westbrook vs. San Antonio	5/31/14
16	Kevin Durant at Memphis	5/9/11
15	Kevin Durant at LA Clippers	5/11/14
14	Russell Westbrook vs. San Antonio	5/27/14
14	Russell Westbrook vs. LA Clippers	5/13/14
14	Kevin Durant at Memphis	5/1/14
14	Kevin Durant vs. Dallas	4/30/12
14	Russell Westbrook at Dallas	5/17/11
14	Kevin Durant vs. LA Lakers	4/30/10
14	Shawn Kemp vs. Houston	5/9/97
14	Shawn Kemp at Chicago	6/5/96
14	Benoit Benjamin vs. Portland	4/30/91
14	Tom Chambers vs. Houston	5/14/87
14	Jack Sikma vs. San Antonio	4/27/82

FREE	THORWS ATTEMPTED:	
19	Kevin Durant at Dallas	5/17/11
18	Russell Westbrook vs. San Antonio	5/31/14
18	Kevin Durant at LA Clippers	5/11/14
18	Russell Westbrook at Dallas	5/17/11
18	Kevin Durant at Memphis	5/9/11
17	Marvin Webster at Denver	5/5/78
16	Russell Westbrook vs. LA Clippers	5/13/14
16	Kevin Durant vs. Houston	5/1/13
16	Kevin Durant vs. Dallas	4/30/12
16	Shawn Kemp vs. Houston	5/9/97
16	Shawn Kemp at Phoenix	5/1/97
16	Shawn Kemp at Chicago	6/7/96
16	Shawn Kemp at Chicago	6/5/96
16	Gary Payton vs. Sacramento	4/46/96
16	Tom Chambers vs. Houston	5/14/87
16	Gus Williams at Phoenix	4/6/79
16	Marvin Webster at Phoenix	6/7/78



Dave Bing at Detroit

ALL-TIME INDIVIDUAL OPPONENT POSTSEASON RECORDS

POINT	٠.		EIEL D	GOALS MADE:	
_		4/00/00			E14.410.7
50 49	Karl Malone at Utah	4/22/00	19 18	Hakeem Olajuwon vs. Houston	5/14/87
49	Hakeem Olajuwon vs. Houston	5/14/87	18	LaMarcus Aldridge at San Antonio	4/30/16 5/21/12
	Dirk Nowitzki at Dallas	5/17/11	18	Kobe Bryant vs. LA Lakers	
44 43	Charles Barkley at Phoenix	6/5/93	16	Karl Malone at Utah	4/22/00
	Charles Barkley at Phoenix	6/1/93		Tony Parker at San Antonio	5/29/12
42	Kobe Bryant vs. LA Lakers	5/21/12	16	Charles Barkley at Phoenix	6/1/93
42 41	Rex Chapman vs. Phoenix	4/25/97	16 16	James Worthy vs. LA Lakers	5/23/87
41	Klay Thompson vs. Golden State	5/28/16	16	David Thompson at Denver	5/14/78
40	LaMarcus Aldridge at San Antonio	5/2/16		Paul Westphal at Phoenix	4/20/76
	Dirk Nowitzki vs. Dallas	5/23/11	16	Rick Barry at Golden State	4/14/75
39 39	Kobe Bryant at LA Lakers	4/20/10	15 15	LaMarcus Aldridge at San Antonio	5/2/16
39	Shaquille O'Neal at LA Lakers	5/10/98 4/26/91	15	Shaquille O'Neal at LA Lakers	5/10/98 5/14/89
39	Clyde Drexler at Portland	5/23/87	15	James Worthy vs. LA Lakers	4/30/82
39	James Worthy vs. LA Lakers Paul Westphal at Phoenix	4/20/76	15	George Gervin at San Antonio Kareem Abdul-Jabbar at LA Lakers	4/30/62
39		4/14/75	15	Lionel Hollins vs. Portland	4/25/60
39	Rick Barry at Golden State	4/14/75	15	Kareem Abdul-Jabbar vs. LA Lakers	
PERO	UNDS:		15	Kareem Abdul-Jabbar Vs. LA Lakers	4/16/78
25	Hakeem Olajuwon vs. Houston	5/14/87	FIELD	GOALS ATTEMPTED:	
24	Charles Barkley at Phoenix	6/5/93	33	Kobe Bryant vs. LA Lakers	5/21/12
23	Moses Malone at Houston	4/23/82	33	Hakeem Olajuwon vs. Houston	5/14/87
21	Marc Gasol at Memphis	5/9/11	32	Karl Malone at Utah	4/22/00
21	Zach Randolph at Memphis	5/7/11	31	Klay Thompson vs. Golden State	5/28/16
20	Charles Barkley at Houston	5/13/97	31	George Gervin at San Antonio	4/30/82
20	Dennis Rodman at Chicago	6/7/96	30	Alex English at Denver	4/29/88
20	Elvin Hayes at Washington	5/28/78	30	Paul Westphal vs. Phoenix	5/4/79
19	Dennis Rodman at Chicago	6/16/96	29	Kobe Bryant vs. LA Lakers	4/22/10
19	Brian Williams vs. Denver	5/7/94	29	Karl Malone at Utah	5/24/96
10	Briair Williams Vo. Borivor	0/1/01	29	Tim Hardaway vs. Golden State	4/30/92
ASSIS	T9.		28	Kobe Bryant at LA Lakers	5/19/12
		4/00/70	28	Kobe Bryant at LA Lakers	4/20/10
19	Norm Nixon at LA Lakers	4/22/79	28	Moses Malone at Houston	4/23/82
17	John Stockton at Utah	5/14/92	28	Kareem Abdul-Jabbar at LA Lakers	4/23/80
16	Chris Paul at LA Clippers	5/9/14	28	Lionel Hollins vs. Portland	4/26/78
15	John Stockton at Utah	5/6/93	28	Kareem Abdul-Jabbar at LA Lakers	4/16/78
15	John Stockton at Utah	5/6/92		Tarour Jaca Jacoba at Er Editoro	.,
14	Chris Paul vs. LA Clippers	5/13/14	EDEE	THROWS MADE:	
14	Jason Kidd at Phoenix	5/1/97			F147144
14	John Stockton at Utah	5/8/92	24	Dirk Nowitzki at Dallas	5/17/11
14	Magic Johnson vs. LA Lakers	5/12/89	19	Charles Barkley at Phoenix	6/5/93
14	Magic Johnson vs. LA Lakers	5/7/89	18	Kobe Bryant at LA Lakers	5/18/12
14	Johnny Moore vs. San Antonio	4/28/82	17	James Harden vs. Houston	4/24/13
13	Lebron James at Miami	6/21/12	17	Karl Malone at Utah	5/14/92
13	John Stockton vs. Utah	5/12/92	16	Zach Randolph at Memphis	5/9/11
_			15	Sarunas Marciulionis vs. Golden State	4/28/92
STEAL	LS:		14	Kobe Bryant at LA Lakers	5/19/12
8	Tim Hardaway vs. Golden State	4/30/92	14	Dirk Nowitzki vs. Dallas	5/23/11
7	Jason Kidd vs. Dallas	4/28/12	14	Tim Duncan at San Antonio	4/22/02
6	Magic Johnson at LA Lakers	4/23/80	14	Kevin Johnson vs. Phoenix	6/5/93
5	Tony Allen vs. Memphis	5/7/13	_		
5	James Harden at Houston	4/29/13	FREE	THROWS ATTEMPTED:	
5	Jason Kidd at Dallas	5/19/11	24	Dirk Nowitzki at Dallas	5/17/11
5	John Stockton at Utah	5/14/92	22	Charles Barkley at Phoenix	6/5/93
5	Magic Johnson at LA Lakers	5/7/89	20	James Harden vs. Houston	4/24/13
5	Quinn Buckner vs. Milwaukee	4/20/80	20	Shaquille O'Neal at LA Lakers	5/10/98
5	Paul Westphal vs. Phoenix	4/25/76	18	Omer Asik vs. Houston	5/1/13
5	Paul Westphal at Phoenix	4/20/76	18	Kobe Bryant at LA Lakers	5/18/12
5	Butch Beard at Golden State	4/16/75	18	Karl Malone at Utah	5/14/92
5	Rick Barry at Golden State	4/22/75	17	Kobe Bryant at LA Lakers	5/19/12

ALL-TIME POSTSEASON LEADERS



POI	POINTS				
1.	Kevin Durant	2,620			
2.	Russell Westbrook	2,012			
3.	Gary Payton	1,668			
4.	Gus Williams	1,602			
5.	Shawn Kemp	1,386			
6.	Fred Brown	1,197			
7.	Jack Sikma	1,035			
8.	Serge Ibaka	971			
9.	Dennis Johnson	967			
10.	Detlef Schrempf	868			

	7.00.010			
1.	Russell Westbrook	626		
2.	Gary Payton	572		
3.	Nate McMillan	505		
4.	Gus Williams	365		
5.	Kevin Durant	340		
6.	John Johnson	266		
7.	Dennis Johnson	198		
8.	Fred Brown	193		
9.	Detlef Schrempf	169		
10.	Jack Sikma	165		
BLO	OCKED SHOTS			

FRE	EE THROWS MADE	
1.	Kevin Durant	682
2.	Russell Westbrook	515
3.	Shawn Kemp	411
4.	Gus Williams	301
5.	Gary Payton	250
6.	Dennis Johnson	248
7.	Jack Sikma	235
8.	Detlef Schrempf	211
9.	James Harden	190
10.	Fred Brown	186

OUNDS	
Shawn Kemp	789
Kevin Durant	730
Jack Sikma	677
Serge Ibaka	599
Russell Westbrook	511
Gary Payton	412
Sam Perkins	375
Kendrick Perkins	364
Paul Silas	360
Nick Collison	348
	Kevin Durant Jack Sikma Serge Ibaka Russell Westbrook Gary Payton Sam Perkins Kendrick Perkins Paul Silas

DLC	CKED SHOTS	
1.	Serge Ibaka	222
2.	Shawn Kemp	133
3.	Kevin Durant	106
4.	Dennis Johnson	59
5.	Marvin Webster	58
6.	Jack Sikma	57
7.	Sam Perkins	55
8T.	Kendrick Perkins	49
8T.	Derrick McKey	49
10.	Nick Collison	44

FRE	EE THROWS ATTEN	<u>IPTED</u>
1.	Kevin Durant	804
2.	Russell Westbrook	609
3.	Shawn Kemp	555
4.	Gus Williams	411
5.	Gary Payton	357
6.	Dennis Johnson	330
7.	Jack Sikma	290
8.	Detlef Schrempf	264
9.	Fred Brown	227
10.	James Harden	225

STE	ALS		L
1.	Russell Westbrook	158	
2.	Gary Payton	156	
3.	Gus Williams	139	
4.	Nate McMillan	131	
5.	Kevin Durant	99	
6.	Shawn Kemp	93	
7.	Dennis Johnson	78	
8.	Hersey Hawkins	75	
9.	Fred Brown	74	
10.	Thabo Sefolosha	73	

MIN	UTES	
1.	Kevin Durant	3,816
2.	Gary Payton	3,627
3.	Russell Westbrook	3,094
4.	Serge Ibaka	2,761
5.	Shawn Kemp	2,678
6.	Gus Williams	2,485
7.	Jack Sikma	2,473
8.	Nate McMillan	2,186
9.	Sam Perkins	2,112
10.	Dennis Johnson	2,100

3-PC	INT FIELD GOALS	MADE
1.	Kevin Durant	184
2.	Gary Payton	104
3.	Sam Perkins	102
4.	Russell Westbrook	101
5.	Hershey Hawkins	66
6.	James Harden	61
7.	Derek Fisher	54
8.	Detlef Schrempf	51
9.	Thabo Sefolosha	43
10.	Dale Ellis	42

GAI	MES PLAYED	
1.	Nate McMillan	98
2.	Gary Payton	94
T3.	Nick Collison	91
T3.	Kevin Durant	91
5.	Serge Ibaka	89
6.	Fred Brown	83
7.	Russell Westbrook	82
8.	Shawn Kemp	74
9.	Sam Perkins	71
10T.	Jack Sikma	69
10T.	Gus Williams	69

नान	LD GOALS MADE		
FIE	LD GUALS MADE		
1.	Kevin Durant	877	
2.	Russell Westbrook	698	
3.	Gary Payton	657	
4.	Gus Williams	648	
5.	Fred Brown	499	
6.	Shawn Kemp	471	
7.	Serge Ibaka	402	
8.	Jack Sikma	400	
9.	Dennis Johnson	357	
10.	Detlef Schrempf	303	

3-P	OINT FIELD GOALS	S ATT.
1.	Kevin Durant	559
2.	Russell Westbrook	339
3.	Gary Payton	291
4.	Sam Perkins	271
5.	James Harden	170
5.	Hersehy Hawkins	166
7.	Thabo Sefolosha	147
8.	Derek Fisher	140
9.	Nate McMillan	128
10.	Detlef Schrempf	124

1.	Kevin Durant	28.8
2.	Ray Allen	26.5
3.	Russell Westbrook	24.5
4.	Gus Williams	23.2
5.	Tom Chambers	21.6
6.	Tom Burleson	20.7
7.	Xavier McDaniel	20.0

18.8

18.2 17.9

Dale Ellis

10. Dennis Johnson

9. Shawn Kemp

SCORING AVG (MIN. 10 GMS)

FIEL	D GOALS ATTEMP	TED
1.	Kevin Durant	1,926
2.	Russell Westbrook	1,673
3.	Gary Payton	1,447
4.	Gus Williams	1,339
5.	Fred Brown	1,082
6.	Shawn Kemp	933
7.	Jack Sikma	891
8.	Dennis Johnson	840
9.	Serge Ibaka	784
10.	Sam Perkins	645

5/9/11

4/22/83

Zach Randolph at Memphis

Calvin Natt vs. Portland

17



IN THE PLAYOFFS, THE LAST TIME THE THUNDER...

Scored 110+ points	at Golden State, 5/26/16	L, 111-120
Scored 120+ points	Golden State, 5/22/16	W, 133-105
Shot 50% or higher	Golden State, 5/22/16	.500 (46-92); W, 133-105
Shot 55% or higher	at Dallas, 4/21/16	.577 (45-78); W, 131-102
Shot 60% or higher	Memphis, 5/3/14	.609 (42-69); W, 120-109
Shot 80% from the free throw line	at Golden State, 5/26/16	.833 (20-24); L, 111-120
Shot 90% from the free throw line	San Antonio, 5/6/16	.900 (18-20); L, 96-100
Made 10+ three-pointers	at Golden State, 5/26/16	13 3-PT FG; L, 111-120
Made 15+ three-pointers	at Dallas; 4/21/16	15 3-PT FG; W, 131-102
Shot 50% or higher from three-point range	at Dallas; 4/21/16	.556 (15-27); W, 131-102
Shot 60% or higher from three-point range	at L.A. Lakers, 5/10/98	.615 (8-13); L, 100-112
Grabbed 50+ rebounds	Golden State, 5/24/16	54 rebounds; W, 118-94
Grabbed 55+ rebounds	Dallas; 4/18/16	56 rebounds; W, 108-70
Grabbed 60+ rebounds	at Memphis, 5/9/12	62 rebounds; W, 133-123 (3OT)
Handed out 25+ assists	at Dallas, 4/23/16	26 assists; W, 119-108
Handed out 30+ assists	at Phoenix, 5/1/97	33 assists; W, 122-115 (OT)
Had 10+ steals	Golden State, 5/24/16	16 steals; W, 118-94
Had 15+ steals	Golden State, 5/24/16	16 steals; W, 118-94
Had 10+ blocks	Golden State, 5/28/16	10 blocks; L, 101-108
Had five starters score in double-figures	Golden State, 5/24/16	Adams, Durant, Ibaka, Roberson, Westbrook
Had six players score in double-figures	Golden State, 5/24/16	Adams, Durant, Ibaka, Roberson, Waiters, Westbrook
Had two players score 20+ points	Golden State, 5/28/16	Durant (29), Westbrook (28)
Had three players score 20+ points	at Dallas, 4/21/16	Durant (34), Westbrook (26, Kanter (21)
Had four players score 20+ points	at Phoenix, 4/27/76	Seals (24), Watts (24), Brown (22), Burleson (22)
Had two players score 30+ points	at Golden State, 5/26/16	Durant (40), Westbrook (31)
Had a player score 20+ points and 30+ points	at Golden State, 5/26/16	Durant (40), Westbrook (31)
Had a player score 30+ points and 40+ points	at Golden State, 5/26/16	Durant (40), Westbrook (31)
Had two players record a double-double	Golden State, 5/24/16	Westbrook (36 pts/11 ast/11 reb)
	Durant (26 pts, 11 reb)	Roberson (17 pts/12 reb)
Had three players record a double-double	Golden State, 5/24/16	Westbrook (36 pts/11 ast/11 reb)
		Durant (26 pts, 11 reb) Roberson (17 pts/12 reb)
Had a reserve score 20+ points	at Dallas, 4/23/16	Kanter (28)
Had a reserve score 30+ points	at Memphis, 4/26/14	Jackson (32)
Had a player foul out	at Golden State, 5/26/16	Roberson

at Dallas, 4/23/16

Durant

IN THE PLAYOFFS, THE LAST TIME THE THUNDER...



IN THE PLAYOFFS, THE LAST TIME A THUNDER PLAYER...


Scored 30+ points	Kevin Durant, at Golden State, 5/26/16	40 points
Russell Westbrook, at Golden State, 5/26/16	31 points	
Scored 40+ points	Kevin Durant, at Golden State, 5/26/16	40 points
Grabbed 15+ rebounds	Steven Adams, at San Antonio, 5/2/16	17 rebounds
Grabbed 20+ rebounds	Shawn Kemp, at Phoenix, 5/1/97	20 rebounds
Handed out 10+ assists	Russell Westbrook, at Golden State, 5/30/16	13 assists
Handed out 15+ assists	Russell Westbrook, vs. San Antonio, 5/8/16	15 assists
Had a 20/20 game	Shawn Kemp, at Phoenix, 5/1/97	24 pts/20 rebs

IN THE PLAYOFFS, THE LAST TIME A THUNDER OPPONENT PLAYER...

Scored 30+ points	Stephen Curry, at Golden State, 5/30/16	36 points
Scored 40+ points	Klay Thompson, vs. Golden State, 5/28/16	41 points
Scored 50+ points	Karl Malone, at Utah, 4/22/00	50 points
Grabbed 15+ rebounds	Tim Duncan, vs. San Antonio, 5/31/14	16 rebounds
Grabbed 20+ rebounds	Marc Gasol, at Memphis, 5/9/11	21 rebounds
Handed out 10+ assists	Tony Parker, at San Antonio, 4/30/16	12 assists
Handed out 15+ assists	Chris Paul, at LA Clippers, 5/9/14	16 assists
Had a 20/20 game	Marc Gazol, at Memphis, 5/9/11	26 pts/21 rebs

162

Had a player ejected





ATLANTA HAWKS

12/5/16

Date

11/13/15

12/10/15

YEAR

1967-68

1968-69

1969-70

1970-71

1971-72

1972-73

1973-74

1974-75

1975-76

1976-77

1977-78

1978-79

1979-80

1980-81

1981-82

1982-83

1983-84

1984-85

1985-86

1986-87

1987-88

1988-89

1989-90

1990-91

1991-92

1992-93

12/19/16

2015-16 VS. HAWKS

Site

Atlanta

OKC

CENTENNIAL TOWER

101 Marietta Street, Suite 1900 Atlanta, GA 30303 • 404-878-3800

Mike Budenholzer Head Coach

at Atlanta

Score

100-106

107-94

YEAR

1993-94

1994-95

1995-96

1996-97

1997-98

1998-99

1999-00

2000-01

2001-02

2002-03

2003-04

2004-05

2005-06

2006-07

2007-08

2008-09

2009-10

2010-11

2011-12

2012-13

2013-14

2014-15

2015-16

vs. St. Louis

vs. Atlanta

Totals

at Oklahoma City

2016-17 VS. HAWKS (All TIMES CENTRAL)

W/L

Monday

Monday

THUNDER VS. HAWKS ALL-TIME

TOTAL

0-8

2-4

2-5

2-3

4-1

1-3

0-4

1-3

3-1

2-1

1-2

3-1

2-0

1-1

1-1

1-1

1-1

1-1

1-1

0-2

0-2

1-1

1-1

1-1

1-1

1-1



6:30 p.m.

7:00 p.m.

TOTAL

1-1

2-0

2-0

1-1

1-1

Did Not Play

1-1

1-1

2-0

1-1

1_1

2-0

2-0

2-0

1-1

1-1

2-0

2-0

0-1

1-1

2-0

1-1

64-64

0-8

64-56

DIRECTORY

Principal Owner & Chair of Board of Directors/NBA Governor: Tony Ressler

Vice Chair of Board of Directors: Grant Hill Alternate NBA Governor: Steven Price

President of Basketball Operations/Head Coach:

Mike Budenholzer

Assistant Coaches: Darvin Ham, Taylor Jenkins.

Charles Lee, Neven Spahija, Ben Sullivan

Head Athletic Trainer: Art Horne

Senior Vice President of Communications: Garin Narain

Director of Media Relations: Jon Steinberg

Senior Manager of Media Relations: Jason Roose

GENERAL INFORMATION

Home Court: Philips Arena (18.047)

Radio: 92.9 The Game

Steve Holman Television: FOX Sports Southeast

Bob Rathbun, Dominique Wilkens, Andre Aldridge, Olivia

Harlan

Team Colors: Torch Red, Georgia Granite Gray, Volt Green

LARGEST WINNING MARGIN

OKC:	24	4/3/93	at Seattle	129-105
Atlanta:	38	3/15/72	at Atlanta	96-134

CURRENT STREAKS VS. HAWKS

SITE	LAST WIN	SCORE	LAST LOSS	SCORE	STREAK
At Home	12/10/15	107-94	11/4/12	95-104	Won 3
At Atlanta	12/10/13	101-92	11/30/15	100-106	Lost 2
Overall	12/10/15	107-94	11/30/15	100-106	Won 1

ALL-TIME OKLAHOMA CITY VS. ATLANTA

11/9/08 12/23/08 2008-09 Or	VS @ verall 0-2 Home 0-	ATL ATL 1 Road 0-1	L 85-89 L 88-99
1/18/10 2/2/10 2009-10 O	Ø VS Iverall 2-0 Home 1	ATL ATL I-0 Road 1-0	W 94-91 W 106-99
12/31/10 3/4/11 2010-11	VS @ Overall 2-0 Home	ATL ATL 1-0 Road 1-0	W 103-94 W 111-104
3/3/12	@ Overall 0-1 Home	ATL 0-0 Road 0-1	L 90-97

11/4/12 12/19/12	vs @		ATL ATL	L 95- W 10	
2012-13	Overall 1-1	Home 1-0	Road 0-1		
12/10/13 1/27/14	@ vs		ATL ATL	W 10 W 11	
	Overall 2-0	Home 1-0		VV 11	1-109
1/23/15	@		ATL	L 93-	103
3/20/15	VS		ATL	W 12	3-115
	Overall 1-1	Home 1-0			
11/30/15	@ vs		ATL ATL	L 100 W 10	
	Overall 1-1	Home 1-0		** 10	



BOSTON CELTICS

226 Causeway Street, 4th Floor Boston, MA 02114 • 617-854-8000

12/11/16

12/23/16

Date

11/15/15

3/16/16

YEAR

1967-68

1968-69

1969-70

1970-71

1971-72

1972-73

1973-74

1974-75

1975-76

1976-77

1977-78

1978-79

1979-80

1980-81

1981-82

1982-83

1983-84

1984-85

1985-86

1986-87

1987-88

1988-89

1989-90

1990-91

1991-92

Brad Stevens Head Coach

at Oklahoma City

Score

85-100

130-109

YEAR

1992-93

1993-94

1994-95

1995-96

1996-97

1997-98

1998-99

1999-00

2000-01

2001-02

2002-03

2003-04

2004-05

2005-06

2006-07

2007-08

2008-09

2009-10

2010-11

2011-12

2012-13

2013-14

2014-15

2015-16

Totals

at Boston

2016-17 VS. CELTICS (ALL TIMES CENTRAL)

W

THUNDER VS. CELTICS ALL-TIME

TOTAL

1-6

3-3

1-5

2-3

3-2

0-4

2-2

2-2

2-2

2-2

4-0

2-2

2-0

1-1

2-0

1-1

0-2

1-1

0-2

0-2

1-1

2-0

0-2

0-2

0-2

STREAK

Sunday

Friday

2015-16 VS. CELTICS

Site

OKC

Boston



6:00 p.m.

6:30 p.m.

TOTAL

2-0

2-0

1-1

2-0

2-0

1-1

Did Not Play

1-1

0-2

1-1

0-2

1-1

0 - 2

2-0

1-1

0 - 2

0-2

1-1

1-1

2-0

1-1

2-0

2-0

1-1

60-69

DIRECTORY

Managing Partner, Governor & Chief Executive Officer: Wyc Grousbeck

President of Basketball Operations: Danny Ainge

Head Coach: Brad Stevens

Assistant Coaches: Jay Larranaga, Walter McCarty, Micah Shrewsberry, Jamie Young, Jerome Allen

Athletic Trainer: Ed Lacerte

Vice President of Media Services/Alumni Relations:

Jeff Twiss

Senior Director of Public Relations: Heather Walker

Media Services Manager: Brian Olive

GENERAL INFORMATION

Home Court: TD Garden (18,624) Radio: CBS Radio Boston Sean Grande, Cedric Maxwell Television: Comcast SportsNet

Mike Gorman, Tom Heinsohn, Brian Scalabrine, Abby Chin

Team Colors: Green, Gold, Black, Brown, Beige and Whtie

LARGEST WINNING MARGIN

OKC:	39	12/29/95	at Seattle	124-85
Boston:	47	11/20/68	at Seattle	92-139

CURRENT STREAKS VS. CELTICS SITE LAST WIN SCORE LAST LOSS SCORE

At Home 122-118 11/15/15 85-100 Lost 1 3/18/15 At Boston 3/16/16 130-109 11/23/12 100-108 Won 2 130-109 Overall 3/16/16 11/15/15 85-100 Won 1

ALL-TIME OKLAHOMA CITY VS. BOSTON

11/5/08 OKC vs	BOS L 83-96	11/23/12 OKC		OS L 100-108
3/29/09 OKC @	BOS L 84-103	3/10/13 OKC		OS W 91-79
2008-09 Overall 0-2 Home 0-1	Road 0-1	2012-13 Overall 1-1	Home 1-0 Ro	ad 0-1
12/4/09 OKC vs	BOS L 87-105	1/5/14 OKC		OS W 119-96
3/31/10 OKC @	BOS W 109-104	1/24/14 OKC		OS W 101-83
2009-10 Overall 1-1 Home 0-1	Road 1-0	2013-14 Overall 2-0	Home 1-0 Ro	ad 1-0
11/7/10 OKC vs	BOS L 83-92	11/12/14 OKC		OS W 109-94
11/19/10 OKC @	BOS W 89-84	3/18/15 OKC		OS W 122-118
2010-11 Overall 1-1 Home 0-1	Road 1-0	2014-15 Overall 2-0	Home 1-0 Ro	ad 1-0
1/16/12 OKC @	BOS W 97-88	11/15/15 OKC		OS L 85-100
2/22/12 OKC vs	BOS W 119-104	3/16/16 OKC		OS W 130-109
2011-12 Overall 2-0 Home 1-0	Road 1-0	2015-16 Overall 1-1	Home 0-1 Ro	ad 1-0



BROOKLYN NETS

390 Murray Hill Parkway East Rutherford, NJ 07073 • 201-935-8888

11/18/16

2015-16 VS. NETS

3/14/17

YEAR

Kenny Atkinson Head Coach

at Oklahoma City

YEAR

at Brooklyn



7:00 p.m.

6:30 p.m.

TOTAL

DIRECTORY

Principal Owner: Mikhail Prokhorov General Manager: Sean Marks Head Coach: Kenny Atkinson

Assistant Coaches: Jacque Vaughn, Chris Fleming,

Public Relations Coordinator: Megan Walsh

Head Athletic Trainer/Physical Therapist: Lloyd Beckett Senior Director of Public Relations: Aaron Harris Senior Manager of Public Relations: Eli Pearlstein Senior Manager of Public Relations: Mitch Heckart

GENERAL INFORMATION

Home Court: Barclays Center (17,732) Radio: WFAN (660AM/101.9 FM) Chris Carrino, Tim Capstraw Television: YES Network

Ian Eagle, Mike Fratello, Sarah Kustok, Donny Marshall

Ryan Ruocco, Jim Spanarkel Team Colors: Black, White

LARGEST WINNING MARGIN

114-84 30 11/21/89 at Seattle 11/11/00 91-126 Date Site W/L Score OKC 11/25/15 W 110-99 1/24/16 Brooklyn 106-116

THUNDER VS. NETS ALL-TIME

TOTAL

2016-17 VS. NETS (ALL TIMES CENTRAL)

Friday

Tuesday

1976-77 3-1 1997-98 2-0 1998-99 1977-78 2-2 0-1 1978-79 4-0 1999-00 2-0 1979-80 1-1 2000-01 1-1 1980-81 1-1 2001-02 1-1 1981-82 2-0 2002-03 1-1 1982-83 0-2 2003-04 0-21983-84 1-1 2004-05 2-0 0-2 1984-85 2005-06 1-1 1985-86 2-0 2006-07 2-0 1986-87 2007-08 2-0 0-2 1987-88 2-0 2008-09 1-1 1988-89 0-2 2009-10 2-0 1989-90 2010-11 2-0 2-0 1990-91 1-1 2011-12 1-0 1991-92 2-0 2012-13 1-1 1992-93 1-1 2013-14 1-1 1993-94 1-1 2014-15 0-2 1994-95 1-1 2015-16 1-1 1995-96 2-0 **Totals** 52-32 1996-97 1-1

CURRENT STREAKS VS. NETS

LAST LOSS SCORE SCORE STREAK SITE LAST WIN 11/25/15 11/21/14 92-94 At Home 110-99 Won 1 1/31/14 120-95 1/24/16 106-116 Lost 2 At Brooklyn Overall 11/25/15 110-99 1/24/16 106-116 Lost 1

ALL-TIME OKLAHOMA CITY VS. BROOKLYN

L 99-103 (OT) 1/2/13 OKC BRK L 93-110 @ VS OKC NJN W 94-85 2012-13 Overall 0-1 Home 0-1 Road 0-0 1/26/09 VS 2008-09 Overall 1-1 Home 1-0 Road 0-1 L 93-95 1/2/14 OKC BRK VS 12/28/09 OKC @ W 105-89 OKC W 120-95 1/31/14 @ BRK 3/12/10 OKC NJN W 104-102 VS 2013-14 Overall 1-1 Home 0-1 Road 1-0 2009-10 Overall 2-0 Home 1-0 Road 1-0 11/3/14 OKC @ vs BRK L 85-116 W 123-120 (3OT) OKC L 92-94 @ 11/21/14 BRK 12/29/10 W 114-93 VS 2014-15 Overall 0-2 Home 0-1 Road 0-1 2010-11 Overall 2-0 Home 1-0 Road 1-0 11/25/15 W 110-99 W 84-74 L 106-116 12/4/12 OKC **BRK** W 117-111 2015-16 Overall 1-1 Home 1-0 Road 0-1 2011-12 Overall 2-0 Home 1-0 Road 1-0



CHARLOTTE HORNETS

TIME WARNER CABLE ARENA

333 East Trade Street Charlotte, NC 28202 • (704) 688-8600

Steve Clifford Head Coach



DIRECTORY

Chairman: Michael Jordan General Manager: Rich Cho Head Coach: Steve Clifford

Associate Head Coach: Patrick Ewing

Assistant Coaches: Stephen Silas, Pat Delany, Bob Weiss,

Steve Hetzel, Bruce Kruetzer

Head Athletic Trainer: Steve Stricker

Communications: Mike Cristaldi, Josh Rosen, Brian Travis,

Danny Franks

2016-17 VS. HORNETS (ALL TIMES CENTRAL)

Wednesday at Charlotte 6:00 p.m. 1/4/17 4/2/17 2:00 p.m. Sunday at OKC

2015-16 VS. HORNETS

Date Site W/I Score 1/2/16 Charlotte W 109-90 109-95 1/20/16 OKC W

GENERAL INFORMATION

Home Court: Time Warner Cable Arena (19,077)

Radio: WFNZ

Steve Martin, Matt Carroll

Television: FOX Sports Southeast Eric Collins, Dell Curry, Stephanie Ready

Team Colors: Purple, Teal, Black, Cool Gray, and Light Blue

LARGEST WINNING MARGIN OKC: 3/10/12 at OKC 27 122-95 Charlotte: 13 2/6/06 at Charlotte 106-119

THUNDER VS. HORNETS ALL-TIME

YEAR	TOTAL
2004-05	2-0
2005-06	1-1
2006-07	2-0
2007-08	0-2
2008-09	1-1
2009-10	1-1
2010-11	2-0
2011-12	1-0
2012-13	2-0
2013-14	2-0
2014-15	2-0
2015-16	2-0
Totals	18-5

CURRENT STREAKS VS. HORNETS

SITE	LAST WIN	SCORE	LAST LOSS	SCORE	STREAK
At Home	1/20/16	109-95	3/28/08	93-96	Won 8
At Charlotte	1/2/16	109-90	3/17/10	92-100	Won 5
Overall	1/20/16	109-95	3/17/10	92-100	Won 11

ALL-TIME OKLAHOMA CITY VS. CHARLOTTE

4/10/09 O	C @ C VS III 1-1 Home 1-0	CHA CHA Road 0-1	L 97-103 W 84-81	11/26/12 3/8/13 2012-13	OKC OKC Overall 2-0 H	VS @ ome 1-0	CHA CHA Road 1-0	W 114-69 W 116-94
3/17/10 O	KC VS KC @ all 1-1 Home 1-0	CHA CHA Road 0-1	W 98-91 L 92-100	12/27/13 3/2/14 2013-14	OKC OKC Overall 2-0 H	@ VS ome 1-0	CHA CHA Road 1-0	W 89-85 W 116-99
3/18/11 O	⟨C @ ⟨C ∨S ıll 2-0 Home 1-0	CHA CHA Road 1-0	W 99-81 W 99-82	12/26/14 2/21/15 2014-15	OKC OKC Overall 2-0 H	VS @ ome 1-0	CHA CHA Road 1-0	W 98-75 W 110-103
	KC VS III 1-0 Home 1-0	CHA Road 0-0	W 122-95	1/2/16 1/20/16 2015-16	OKC OKC Overall 2-0 H	@ VS ome 1-0	CHA CHA Road 1-0	W 109-90 W 109-95



CHICAGO BULLS

1901 West Madison Street Chicago, IL 60612 • 312-455-4000

1/9/17

2/1/17

Date

11/5/15

YEAR

1967-6

1968-69

1969-70

1970-71

1974-75

1975-76

1976-77

1977-78

1978-79

1979-80

1980-81

1981-82

1982-83

1983-84

1984-85

1985-86

1986-87

1987-88

1988-89

1989-90

1990-91

1991-92

1992-93

1993-94

12/25/15

2015-16 VS. BULLS

Site

OKC

Chicago

Fred Hoiberg Head Coach

at Chicago

Score

98-104

96-105

1994-95

1995-96

1996-97

1997-98

1998-99

1999-00

2000-01

2001-02

2002-03

2003-04

2004-05

2005-06

2006-07

2007-08

2008-09

2009-10

2010-11

2011-12

2012-13

2013-14

2014-15

2015-16

Totals

at Oklahoma City

2016-17 VS. BULLS (ALL TIMES CENTRAL)

W/L

L

Monday

Wednesday

THUNDER VS. BULLS ALL-TIME

TOTAL

5-3

3-4

3-4

2-4

3-2

2-2

2-2

4-0

4-2

1-1

1-1

2-0

2-0

0-2

1-1

0-2

1-1

0-2

1-1

0-2

0-2

0-2

1-1



7:00 p.m.

8:30 p.m.

TOTAL

2-0

1-1

0-2

1-1

1-0

1-1

2-0

1-1

2-0

2-0

1-1

2-0

0-2

0-2

1-1

1-1

1-1

1-0

2-0

2-0

1-1

0-2

69-72

DIRECTORY

Chairman: Jerry Reinsdorf
Executive Vice President-Basketball Operations:
John Paxson

Head Coach: Fred Hoiberg

Associate Head Coach: Jim Boylen

Assistant Coaches: Pete Myers, Randy Brown,

Mike Wilhelm, Charlie Henry

Head Athletic Trainer: Jeff Tanaka

Senior Director of Public and Media Relations: Tim Hallam Senior Manager of Public and Media Relations: Matt Yob Manager of Public and Media Relations: Beth Esler

Coordinator of Public and Media Relations: Kristen Deahl

GENERAL INFORMATION

Home Court: United Center (20,917) Radio: WLS (AM 890)

Chuck Swirsky, Bill Wennington Spanish Radio: WRTO (1200 AM)

Omar Ramos, Matt Moreno

Television: WGN (Ch. 9), Comcast SportsNet Chicago

Neil Funk, Stacey King

Team Colors: Red, Black, White

LARGEST WINNING MARGIN

OKC:	36	2/28/70	at Seattle	140-104
Chicago:	33	1/11/69	at Chicago	86-119

CURRENT STREAKS VS. BULLS

SITE	LAST WIN	SCORE	LAST LOSS	SCORE	STREAM
At Home	3/15/15	109-100	12/25/15	96-105	Lost 1
At Chicago	3/17/14	97-85	11/5/15	98-104	Lost 2
Overall	3/15/15	109-100	12/25/15	96-105	Lost 2

ALL-TIME OKLAHOMA CITY VS. CHICAGO

1/10/09	OKC	@	CHI	W 109-98 (O
3/18/09	OKC	VS	CHI	L 96-103
2008-09	Overall 1-1	Home 0-1	Road 1-0	
1/4/10	OKC	@	CHI	W 98-85
1/27/10	OKC	vs	CHI	L 86-96
2009-10	Overall 1-1	Home 0-1	Road 1-0	
10/27/10	OKC	VS	CHI	W 106-95
12/6/10	OKC	@	CHI	L 90-99
2010-11	Overall 1-1	Home 1-0	Road 0-1	
4/1/12	OKC	VS	CHI	W 92-78
2011-12	Overall 1-0	Home 1-0	Road 0-0	

11/8/12 2/24/13	OKC OKC	@ vs	CHI	W 97-91 W 102-72
2012-13	Overall 2-0	Home 1-0	Road 1-0	
12/19/13 3/17/14	OKC OKC	vs @	CHI CHI	W 107-95 W 97-85
2013-14	Overall 2-0	Home 1-0	Road 1-0	
3/5/15 3/15/15	OKC OKC	@ vs	CHI	L 105-108 W 109-100
2014-15	Overall 1-1	Home 1-0	Road 0-1	
11/5/15 12/25/15	OKC OKC	@ vs	CHI	L 98-104 L 96-105
2015-16	Overall 0-2	Home 0-1	Road 0-1	



CLEVELAND CAVALIERS

QUICKEN LOANS ARENA

One Center Court Cleveland, OH 44115 • 216-420-2000 216-420-2000

1/29/17

2/9/17

Date

12/17/15

12/21/16

YEAR

1970-71

1971-72

1972-73

1973-74

1974-75

1975-76

1976-77

1977-78

1978-79

1979-80

1980-81

1981-82

1982-83

1983-84

1984-85

1985-86

1986-87

1988-89

1989-90

1990-91

1991-92

1992-93

1993-94

Tyronn Lue Head Coach

at Cleveland

at Oklahoma City

Score

92-115

YEAR

1994-95

1995-96

1996-97

1997-98

1998-99

1999-00

2000-01

2001-02

2002-03

2003-04

2004-05

2005-06

2006-07

2007-08

2008-09

2009-10

2010-11

2011-12

2012-13

2013-14

2014-15

2015-16

Totals

100-104

2016-17 VS. CAVALIERS (ALL TIMES CENTRAL)

W/L

THUNDER VS. CAVALIERS ALL-TIME

Sunday

2015-16 VS. CAVALIERS

Site

OKC

Thursday

Cleveland L

TOTAL

4-0

4-0

1-3

2-2

2-2

1-3

1-3

1-3

2-2

2-0

2-0

2-0

1-1

1-1

1-1

1-1

1-1

1-1

1-1

1-1

1-1

1-1



2:30 p.m.

7:00 p.m.

TOTAL

2-0

2-0

2-0

2-0

Did Not Play

2-0

2-0

2-0

1-1

0-2

2-0

1-1

1-1

1-1

0-2

0-2

2-0

0-1

1-1

1-1

1-1

0-2

61-46

DIRECTORY

Majority Owner/Chairman: Dan Gilbert General Manager: David Griffin Head Coach: Tyronn Lue

Associate Head Coach: Larry Drew

Assistant Coaches: Jim Boylan, Mike Longabardi,

James Posey, Damon Jones
Head Athletic Trainer: Stephen Spiro

Senior Vice President, Communications: Tad Carper Director of Basketball Communications: B.J. Evans

Basketball Communications Senior Manager:

Jeff Schaefer

Basketball Communications Coordinator: Cherome Owens Basketball Communications Assistant: Alyssa Dombrowski

GENERAL INFORMATION

Home Court: Quicken Loans Arena (20,562) Radio: WTAM (1100 AM) John Michael, Jim Chones, Mike Snyder Spanish Radio: LA MEGA (87.7 FM) Rafael Hernández Brito Television: FOX Sports Ohio Fred McLeod, Austin Carr, Allie Clifton Team Colors: Wine, Gold

LARGEST WINNING MARGIN

OKC:	35	11/3/80	at Seattle	118-83
Cleveland:	35	11/26/08	at Cleveland	82-117

CURRENT STREAKS VS. CAVALIERS

At Home 12/11/14 103-94 12/17/15 100-104 Los	REAK
	st 1
At Cleveland 3/20/14 102-95 2/21/16 92-115 Los	st 2
Overall 12/11/14 103-94 2/21/16 92-115 Los	st 3

ALL-TIME OKLAHOMA CITY VS. CLEVELAND

11/26/08 12/21/08 2008-09	OKC OKC Overall 0-2	@ VS Home 0-1	CLE CLE Road 0-1	L 82-117 L 91-102	11/11/12 OKC vs CLE W 106-91 2/2/13 OKC @ CLE L 110-115 2012-13 Overall 1-1 Home 1-0 Road 0-1
12/13/09 1/23/10 2009-10	OKC OKC Overall 0-2	VS @ Home 0-1	CLE CLE Road 0-1	L 89-102 L 99-100	2/26/14 OKC vs CLE L 104-114 3/20/14 OKC @ CLE W 102-95 2013-14 Overall 1-1 Home 1-0 Road 0-1
12/12/10 3/13/11 2010-11	OKC OKC Overall 2-0	VS @ Home 1-0	CLE CLE Road 1-0	W 106-77 W 95-75	12/11/14 OKC vs CLE W 103-94 1/25/15 OKC @ CLE L 98-108 2014-15 Overall 1-1 Home 1-0 Road 0-1
3/9/12 2011-12	OKC Overall 0-1	VS Home 0-1	CLE Road 0-0	L 90-96	12/17/15 OKC @ CLE L 100-104 2/21/16 OKC vs CLE L 92-115 2015-16 Overall 0-2 Home 0-1 Road 0-1



DALLAS MAVERICKS

AMERICAN AIRLINES CENTER

2500 Victory Avenue Dallas, TX 75219 • 214-665-4660

1/26/17

3/5/17

3/27/17

Date

11/22/15

1/13/16

1/22/16

2/24/16

YEAR

1980-81

1981-82

1982-83

1983-84

1984-85

1985-86

1986-87

1987-88

1988-89

1989-90

1990-91

1991-92

1992-93

1993-94

1994-95

1995-96

1996-97

1997-98

1998-99



at Oklahoma City

Score

117-114

108-89

109-106

116-103

YEAR

1999-00

2000-01

2001-02

2002-03

2003-04

2004-05

2005-06

2006-07

2007-08

2008-09

2009-10

2010-11

2011-12

2012-13

2013-14

2014-15

2015-16

Totals

at Dallas

at Dallas

2016-17 VS. MAVERICKS (ALL TIMES CENTRAL)

W/L

W

W

W

THUNDER VS. MAVERICKS ALL-TIME

TOTAL

4-1

4-1

3-2

4-1

0-5

2-3

0-5

2-3

2-2

2-2

2-2

4-0

3-1

4-0

4-0

2-2

3-1

2-2

3-0

Thursday

Sunday

Monday

2015-16 VS. MAVERICKS

Site

OKC

OKC

Dallas

Dallas



7:00 p.m.

7:30 p.m.

7:30 p.m.

TOTAL

3-1

1-3

1-3

2-2

1-3

1-3

0-3

0-4

1-3

1-2

2-2

1-2

3-1

4-0

1-2

1-3

4-0

77-70

DIRECTORY

Owner: Mark Cuban President of Basketball Operations/GM: Donn Nelson

Head Coach: Rick Carlisle

Assistant Coaches: Kaleb Canales, Melvin Hunt, Jamahl Mosley, Darrell Armstrong, Larry Shyatt

Head Athletic Trainer: Casey Smith

Vice President of Basketball Communications:

Sarah Melton

Director of Basketball Communications: Scott Tomlin

Basketball Communications Manager:

Alan Rakowski

GENERAL INFORMATION

Home Court: American Airlines Center (19.200)

Radio: ESPN Radio (103.3 FM) Chuck Cooperstein, Brad Davis

Spanish Radio: ESPN Deportes (1540 AM)

Victor Villalba

Television: FOX Sports Southwest

Mark Followill, Derek Harper, Jeff Wade

Team Colors: Blue, Black, Silver

LARGEST WINNING MARGIN

OKC:	47	11/25/89	at Dallas	117-70
Dallas:	44	4/11/85	at Seattle	80-124

CURRENT STREAKS VS. MAVERICKS

SITE	LAST WIN	SCORE	LAST LOSS	SCORE	STREAM
At Home	1/13/16	108-89	4/1/15	131-135	Won 2
At Dallas	2/24/16	116-103	3/16/15	115-119	Won 2
Overall	2/24/16	116-103	4/1/15	131-135	Won 4

ALL-TIME OKLAHOMA CITY VS. DALLAS

12/13/08 2/27/09 3/2/09	OKC OKC OKC	@ %s	DAL DAL DAL	L 99-103 L 108-110 (OT W 96-87
2008-09	Overall 1-2	Home 1	-0 Road 0-2	
12/16/09 1/15/10 2/16/10 4/3/10 2009-10	OKC OKC OKC OKC	VS @ VS @ Home 1	DAL DAL DAL DAL	L 86-100 L 98-99 W 99-86 W 121-116
11/24/10 12/27/10 1/6/11 2010-11	OKC OKC OKC Overall 1-2	VS VS @ Home 0	DAL DAL DAL -2 Road 1-0	L 103-111 L 93-103 W 99-95
12/29/11 1/2/12 2/1/12 3/5/12	OKC OKC OKC OKC	VS @ WS	DAL DAL DAL DAL	W 104-102 L 87-100 W 95-86 W 95-91

12/27/12 1/18/13 2/4/13 3/17/13 2012-13	OKC OKC OKC OKC	VS @ VS @ Home 2-4	DAL DAL DAL DAL O Road 2-0	W 111-105 (OT) W 117-114 (OT) W 112-91 W 107-101
11/6/13 3/16/14 3/25/14 2013-14	OKC OKC OKC Overall 1-2	VS VS @ Home 1-	DAL DAL DAL 1 Road 0-1	W 107-93 L 86-109 L 119-128 (OT)
12/28/14 2/19/15 3/16/15 4/1/15 2014-15	OKC OKC OKC OKC	© VS @ VS Home 1-	DAL DAL DAL DAL 1 Road 0-2	L 107-112 W 104-89 L 115-119 L 131-135
11/22/15 1/13/16 1/22/16 2/24/16 2015-16	OKC OKC OKC OKC Overall 4-0	VS VS @ @ Home 2-4	DAL DAL DAL DAL D Road 2-0	W 117-114 W 108-89 W 109-106 W 116-103



DENVER NUGGETS

1000 Chopper Circle

Denver, CO 80204 • 303-405-1100

YEAR

1/16/13

1/20/13

12/17/13

1/9/14

OKC

OKC

OKC OKC

Michael Malone Head Coach

YEAR



TOTAL

DIRECTORY

Owner: E. Stanley Kroenke

General Manager and Executive Vice President of

Basketball Operations: Tim Connelly

Head Coach: Michael Malone

Assistant Coaches: Wes Unseld Jr., Micah Nori,

Jordi Fernandez, Ryan Bowen, Chris Finch Head Athletic Trainer: Dan Shimensky Media Relations Director: Tim Gelt

Media Relations Manager: Nick O'Hayre Media Relations Coordinator: Cody Wise Media Realtions Associate: Steven Blevins

GENERAL INFORMATION Home Court: Pepsi Center (19.718) Radio: Altitude Radio Network

Jason Kosmicki

Television: Altitude Sports & Entertainment Chris Marlowe, Scott Hastings, Ally Strum

Team Colors: Blue, Gold

LARGEST WINNING MARGIN

OKC

OKC

2/4/09

3/11/09

UNC.	47	1/13/91	at Seattle	140-99
Denver:	54	3/16/08	at Denver	116-168

CURRENT STREAKS VS. NUGGETS

DEN

DEN

SITE	LAST WIN	SCORE	LAST LOSS	SCORE	STREA
At Home	2/22/15	119-94	3/19/13	104-114	Won 4
At Denver	2/9/15	124-114	11/19/14	100-107	Won 1
Overall	2/22/15	119-94	11/19/14	100-107	Won 2

L 113-114

L 99-112

ALL-TIME OKLAHOMA CITY VS. DENVER 1/2/09 OKC L 120 122 VS DEN VS

@

4/8/09	OKC	@	DEN	L 112-122
2008-09	Overall 0-4	Home 0-	2 Road 0-2	
12/14/09 1/29/10 3/3/10 4/7/10	OKC OKC OKC	@ vs @ vs	DEN DEN DEN DEN	L 93-102 W 101-84 L 90-119 L 94-98
2009-10	Overall 1-3	Home 1-	1 Road 0-2	
12/25/10 1/19/11 4/5/11 4/8/11	OKC OKC OKC	vs @ vs	DEN DEN DEN DEN	W 114-106 L 107-112 W 101-94 W 104-89
2010-11	Overall 3-1	Home 2-	0 Road 1-1	
2/19/12 3/15/12 4/25/12	OKC OKC OKC	vs @ vs	DEN DEN DEN	W 124-118 (O' W 103-90 L 101-106

2011-12 Overall 2-1 Home 1-1 Road 1-0

2016-17 VS. NUGGETS (ALL TIMES CENTRAL)

11/25/15	Friday	at Denver	8:00 p.m.
1/7/17	Saturday	at Oklahoma City	7:00 p.m.
4/9/17	Sunday	at Denver	4:00 p.m.
4/12/17	Wednesday	at Oklahoma City	7:00 p.m.

2015-16 VS. NUGGETS

Date	Site	W/L	Score
11/1/14	OKC	W	113-93
11/19/14	Denver	W	122-112
2/9/15	Denver	W	110-104
2/22/15	OKC	W	124-102

TOTAL

THUNDER VS. NUGGETS ALL-TIME

1976-77	0-4	1998-99	2-2
1977-78	3-1	1999-00	3-1
1978-79	1-3	2000-01	2-2
1979-80	5-1	2001-02	1-3
1980-81	2-3	2002-03	3-1
1981-82	2-3	2003-04	2-2
1985-86	3-2	2004-05	2-2
1986-87	3-2	2005-06	2-2
1987-88	1-4	2006-07	1-3
1988-89	2-2	2007-08	1-3
1989-90	2-2	2008-09	0-4
1990-91	4-0	2009-10	1-3
1991-92	3-1	2010-11	3-1
1992-93	3-1	2011-12	2-1
1993-94	2-2	2012-13	1-3
1994-95	3-1	2013-14	3-1
1995-96	3-1	2014-15	3-1
1996-97	4-0	2015-16	4-0
1997-98	4-0	Totals	92-75

DEN W 117-97 DEN DEN L 118-121 (OT) L 103-105

L 88-101

8008 3/1/13 OKC 3/19/13 OKC DEN L 104-114 2012-13 DEN W 115-113 W 105-93 11/18/13 OKC

DEN DEN

٧S

00

3/24/14	OILO	VO	DLIN	VV 117-30
2013-14	Overall 3-1	Home 2-0	Road 1-1	
11/1/14 11/19/14 2/9/15 2/22/15 2014-15	OKC OKC OKC OKC	VS @ WS VS	DEN DEN DEN DEN Road 1-1	W 102-91 L 100-107 W 124-114 W 119-94

12/27/2015 OKC DEN

٧S W 122-112 DEN W 110-104 W 124-102 2015-16 Overall 4-0 Home 2-0 Road 2-0



DETROIT PISTONS

11/14/16

11/26/16

Date

11/27/15

3/29/16

YEAR

1967-68

1968-69

1969-70

1970-71

1971-72

1972-73

1973-74

1974-75

1975-76

1976-77

1977-78

1978-79

1979-80

1980-81

1981-82

1982-83

1983-84

1984-85

1985-86

1986-87

1987-88

1988-89

1989-90

1990-91

1990-91

1991-92

2015-16 VS. PISTONS

Site

OKC

Detroit

THE PALACE OF AUBURN HILLS

6 Championship Dr. Auburn Hills, MI 48326 • 248-377-0100

Stan Van Gundy Head Coach

at Oklahoma City

Score

103-87

YEAR

1992-93

1993-94

1994-95

1995-96

1996-97

1997-98

1998-99

1999-00

2000-01

2001-02

2002-03

2003-04

2004-05

2005-06

2006-07

2007-08

2008-09

2009-10

2010-11

2011-12

2012-13

2013-14

2014-15

2015-16

Totals

82-88

at Detroit

2016-17 VS. PISTONS (ALL TIMES CENTRAL)

W/L

W

THUNDER VS. PISTONS ALL-TIME

TOTAL

1-6

2-4

3-3

1-3

4-0

4-2

1-5

2-2

2-3

3-1

3-1

3-0

2-0

2-0

1-1

2-0

1-1

1-1

0-2

0-2

1-1

0-2

1-1

1-1

1-1

1-1

Monday

Saturday



6:30 p.m.

7:00 p.m.

TOTAL

2-0

1-1

2-0

1-1

1-1

2-0

0-1

0-2

0-2

1-1

1-1

1-1

1-1

0-2

0-2

0-2

1-1

2-0

2-0

1-0

2-0

2-0

1-1

1-1

67-64

DIRECTORY

Owner: Tom Gores President of Basketball Operations/Head Coach: Stan Van Gundy

Assistant Coaches: Malik Allen, Tim Hardaway, Charles Klask, Aaron Gray

Director of Sports Medicine/Head Athletic Trainer: Jon Ishop

Vice President, Public Relations: Kevin Grigg Senior Director, Public Relations: Cletus Lewis Manager, Public Relations: Michelle Fikany Manager, Public Relations: Michael Horan

GENERAL INFORMATION

Home Court: The Palace of Auburn Hills (21,165)

Radio: WGMC 105.1 FM

George Blaha, Mark Champion, Rick Mahorn

Television: FS Detroit George Blaha, Greg Kelser Team Colors: Red, White, Blue

LARGEST WINNING MARGIN

OKC:	40	3/12/95	at Detroit	134-94
Detroit:	31	10/26/70	at Detroit	111-142

OKC:	40	3/12/95	at Detroit	134-94
Detroit:	31	10/26/70	at Detroit	111-142

Detroit:	31	10/26/70	at Detroit	111-142

CURRENT STREAKS VS. PISTONS

SITE	LAST WIN	SCORE	LAST LOSS	SCORE	STREAK
At Home	11/27/15	103-87	11/14/14	89-96 (OT)	Won 1
At Detroit	12/7/14	96-94	3/29/16	82-88	Lost 2
Overall	11/27/15	103-87	3/29/16	82-88	Lost 1

ALL-TIME OKLAHOMA CITY VS. DETROIT

12/26/08 1/16/09 2008-09	OKC OKC Overall 1-1	@ VS Home 1-0	DET DET Road 0-1	L 88-90 W 89-79
10/30/09 12/18/09 2009-10	OKC OKC Overall 2-0	Ø VS Home 1-0	DET DET Road 1-0	W 91-83 W 109-98
10/29/10 3/11/11 2010-11	OKC OKC Overall 2-0	@ VS Home 1-0	DET DET Road 1-0	W 105-104 W 104-94
1/23/12 2011-12	OKC Overall 1-0	VS Home 1-0	DET Road 0-0	W 99-79

11/9/12 11/12/12	OKC OKC	vs @		
2012-13	Overall 2-0	Home 1-0	Road 1-0	

12/7/14	OKC	•	DETU 9	
2014-15	Overall 1-1	Home 0-1	Road 1-0	

11/27/15 OKC vs DETW 103-8 3/29/16 OKC @ DETL 82-88		Overall 1-1	_		
11/27/15 OKC VC DETW/ 103 9					"
	11/27/15	OKC	VC	DETW/ 103 8	7



GOLDEN STATE WARRIORS

1011 Broadway Oakland, CA 94607 • 510-986-2200

Steve Kerr Head Coach



TOTAL

DIRECTORY

Owner & CEO: Joe Lacob

Owner: Peter Guber

President, Basketball Operations/General Manager:

Bob Myers

Tim Roye

Head Coach: Steve Kerr

Assistant Coaches: Ron Adams, Mike Brown, Jarron Collins

Head Athletic Trainer: Drew Yoder

Vice President, Communications: Raymond Ridder Senior Director, Public Relations: Dan Martinez

Director, Publications & Statistical Information: Darryl Arata

GENERAL INFORMATION

Team Colors: Warriors Royal Blue, California Golden Yellow

45 2/14/71 at Seattle

Golden State: 36 3/15/75 at Golden State 84-120

Senior Manager, Public Relations: Brett Winkler

Assistant, Public Relations: Matt de Nesnera

Home Court: ORACLE Arena (19,596)

Television: Comcast SportsNet Bay Area

LARGEST WINNING MARGIN

Bob Fitzgerald, Jim Barnett, Rosalyn Gold-Onwude

Radio: KGMZ (95.7 The Game)

2046 47 VC WADDIODS (ALL TIMES CENTRAL)

2010-17	VO. WARRIORS	(ALL TIMES CENT	(AL)
11/3/16	Thursday	at Golden State	9:30 p.m.
1/18/17	Wednesday	at Golden State	9:30 p.m.
2/11/17	Saturday	at OKC	7:30 p.m.
3/20/17	Monday	at OKC	7:00 p.m.

2015-16 VS. WARRIORS

Date	Site	W/L	Score
2/6/16	Golden State	L	108-116
2/27/16	OKC	L	118-121 (OT)
3/3/16	Golden State	L	106-121

THUNDER VS. WARRIORS ALL-TIME YEAR YEAR TOTAL

1967-68	1-7	1993-94	4-1
1968-69	3-4	1994-95	4-1
1969-70	4-3	1995-96	4-0
1970-71	3-3	1996-97	4-0
1971-72	2-4	1997-98	3-1
1972-73	3-4	1998-99	2-1
1973-74	3-3	1999-00	4-0
1974-75	3-4	2000-01	4-0
1975-76	3-4	2001-02	4-0
1976-77	3-1	2002-03	2-2
1977-78	2-2	2003-04	1-3
1978-79	1-3	2004-05	2-2
1979-80	6-0	2005-06	1-2
1980-81	3-3	2006-07	1-3
1981-82	5-1	2007-08	1-2
1982-83	3-3	2008-09	2-2
1983-84	2-4	2009-10	3-1
1984-85	3-3	2010-11	2-1
1985-86	4-2	2011-12	3-0
1986-87	2-4	2012-13	3-1
1987-88	5-1	2013-14	2-1
1988-89	4-2	2014-15	1-3
1989-90	3-2	2015-16	0-3
1990-91	1-3	Totals	135-104
1991-92	2-3	vs. San Fran.	11-17
1992-93	4-1	vs. G.S.	124-87

CURRENT STREAKS VS. WARRIORS

SITE	LAST WIN	SCORE	LAST LOSS	SCORE	STREAK
At Home	1/16/15	127-115	2/27/16	118-121 (OT)	Lost 1
At Golden State	4/11/13	116-97	3/3/16	106-121	Lost 5
Overall	1/16/15	127-115	3/3/16	106-121	Lost 3

146-101

ALL-TIME OKLAHOMA CITY VS. GOLDEN STATE

40/0/00	OKO		GSW	1 400 440	11/18/12	OKC	VS	GSW	W 119-109
12/8/08	OKC	VS		L 102-112	1/23/13	OKC		GSW	L 99-104
12/31/08	OKC	VS	GSW	W 107-100			@		
1/21/09	OKC	@	GSW	W 122-121	2/6/13	OKC	VS	GSW	W 119-98
2/21/09	OKC	@	GSW	L 120-133	4/11/13	OKC	@	GSW	W 116-97
2008-09	Overall 2-2	Home 1-1	Road 1-1		2012-13	Overall 3-1	Home 2-	0 Road 1-1	
12/7/09	OKC	VS	GSW	W 104-88	11/14/13	OKC	@	GSW	L 115-116
1/31/10	OKC	VS	GSW	W 112-104	11/29/13	OKC	VS	GSW	W 113-112 (OT)
2/6/10	OKC	@	GSW	W 104-95	1/17/14	OKC	VS	GSW	W 127-121
4/11/10	OKC	@	GSW	L 117-120	2013-14	Overall 2-1	Home 1-	0 Road 1-0	
	Overall 3-1			220					
2000 10	Overam o .	2 (rtoud i i		11/23/14	OKC	VS	GSW	L 86-91
12/5/10	OKC	VS	GSW	W 114-109	12/18/14	OKC	0	GSW	L 109-114
2/13/11	OKC	@	GSW	L 94-100	1/5/15	OKC	@	GSW	L 91-117
3/29/11	OKC		GSW		1/16/15	OKC	VS	GSW	W 127-115
0.20		VS		W 115-114 (OT)					VV 127-113
2010-11	Overall 2-1	Home 2-0	Road 0-1		2014-15	Overall 1-3	Home 1-	1 Road 0-2	
4107140	01/0	_	00144	14/ 400 400	2/6/16	ОКС	•	GSW	L 108-116
1/27/12	OKC	0	GSW	W 120-109			@		
2/7/12	OKC		GSW	W 119-116	2/27/16	OKC	VS	GSW	L 118-121 (OT)
2/17/12	OKC	VS	GSW	W 110-87	3/3/16	OKC	@	GSW	L 106-121
2011-12	Overall 3-0	Home 1-0	Road 2-0		2015-16	Overall 0-3	Home 0-	1 Road 0-2	



HOUSTON ROCKETS TOYOTA CENTER

1510 Polk Street Houston, TX 77002 • 713-758-7200

Mike D'Antoni Head Coach



DIRECTORY

Owner: Leslie Alexander General Manager: Daryl Morey Head Coach: Mike D'Antoni

Assistant Coaches: Jeff Bzdelik, Roy Rogers, Brett Gunning

Head Athletic Trainer: Jason Biles

Home Court: Toyota Center (18,055)

Television: ROOT Sports Southwest

Team Colors: Red, White, Silver

LARGEST WINNING MARGIN

56

40

Craig Ackerman, Matt Thomas

Adrian Chavarria

OKC:

Houston:

Radio: Sports Talk 790 (KBME 790 AM)

Spanish Radio: La Ranchera (KEYH 850 AM)

Bill Worrell, Matt Bullard, Clyde Drexler, Craig Ackerman

12/6/86

4/13/97

Senior Director, Media & Player Relations: Tracey Hughes

GENERAL INFORMATION

Manager, Media Relations: Sean McCloskey Coordinator, Media Relations: Jenny Zehentner

2016-17 VS. RO	OCKETS (ALI	L TIMES CENTRA
----------------	-------------	----------------

11/16/16	Wednesday	at Oklahoma City	7:00 p.m.
12/9/16 1/5/17	Friday Thursday	at Oklahoma City at Houston	7:00 p.m. 7:00 p.m.
3/26/17	Sunday	at Houston	2:30 p.m.

2015-16 VS. ROCKETS

Date	Site	W/L	Score
11/2/15	Houston	L	105-110
1/29/16	OKC	W	116-108
3/22/16	OKC	W	111-107
4/3/16	Houston	L	110-118

THUNDER VS. ROCKETS ALL-TIME

YEAR	TOTAL	YEAR	TOTAL
1967-68	5-3	1993-94	2-2
1968-69	3-3	1994-95	4-0
1969-70	2-4	1995-96	4-0
1970-71	1-5	1996-97	1-3
1971-72	3-3	1997-98	3-1
1972-73	2-2	1998-99	1-2
1973-74	3-1	1999-00	3-1
1974-75	3-1	2000-01	2-2
1975-76	2-2	2001-02	2-2
1976-77	1-3	2002-03	2-2
1977-78	4-0	2003-04	3-1
1978-79	2-2	2004-05	1-3
1979-80	1-1	2005-06	1-3
1980-81	1-4	2006-07	0-3
1981-82	3-2	2007-08	0-4
1982-83	4-1	2008-09	0-3
1983-84	2-3	2009-10	1-3
1984-85	2-3	2010-11	3-1
1985-86	2-3	2011-12	2-2
1986-87	4-1	2012-13	2-1
1987-88	2-3	2013-14	3-1
1988-89	2-2	2014-15	0-3
1989-90	2-2	2015-16	2-2
1990-91	2-2	TOTALS	106-97
1991-92	3-1	vs. San Diego	11-17
1992-93	3-1	vs. Houston	95-80

CURRENT STREAKS VS. ROCKETS

SITE	LAST WIN	SCORE	LAST LOSS	SCORE	STREAK
At Home	3/22/16	111-107	4/5/15	112-115	Won 2
At Houston	1/16/14	104-92	4/3/16	110-118	Lost 4
Overall	3/22/16	111-107	4/3/16	110-118	Lost 1

136-80

73-113

at Houston

at Houston

ALL-TIME OKLAHOMA CITY VS. HOUSTON

11/1/08 11/17/08 1/9/09 2008-09	OKC OKC OKC Overall 0-3	@ VS VS Home 0-:	HOU HOU HOU 2 Road 0-1	L 77-89 L 89-100 L 96-98	11/28/12 12/29/12 2/20/13 2012-13	OKC OKC OKC	VS @ @ Home 1-4	HOU HOU HOU Road 1-1	W 120-98 W 124-94 L 119-122
11/6/09 11/29/09 12/19/09 3/24/10	OKC OKC OKC	@ vs @ vs	HOU HOU HOU	L 94-105 L 91-100 L 90-95 W 122-104	12/29/13 1/16/14 3/11/14 4/4/14	OKC OKC OKC	vs @ vs @	HOU HOU HOU	W 117-86 W 104-92 W 106-98 L 107-111
2009-10	Overall 1-3	Home 1-	1 Road 0-2		2013-14	Overall 3-1	Home 2-4	Road 1-1	
11/17/10 11/28/10 12/15/10 1/12/11	OKC OKC OKC	vs @ vs @	HOU HOU HOU	W 116-99 L 98-99 W 117-105 W 118-112	11/16/14 1/15/15 4/5/15 2014-15	OKC OKC OKC	VS @ VS Home 0-2	HOU HOU HOU Road 0-1	L 65-69 L 101-112 L 112-115
2010-11	Overall 3-1	Home 2-	0 Road 1-1						
1/6/12 1/7/12 2/15/12 3/13/12	OKC OKC OKC OKC	vs @ @ vs	HOU HOU HOU	W 109-94 W 98-95 L 95-96 L 103-104	11/2/15 1/29/16 3/22/16 4/3/2016 2015-16	OKC OKC OKC OKC	@ VS VS @ Home 2-4	HOU HOU HOU HOU Road 0-2	L 105-110 W 116-108 W 111-107 L 110-118
2011-12	Overall 2-2	Home 1-	1 Road 1-1						



INDIANA PACERS

BANKERS LIFE FIELDHOUSE

125 S. Pennsylvania St. Indianapolis, IN 46204 • 317-917-2500

Nate McMillan Head Coach

at Oklahoma City

at Indiana



6:00 p.m.

6:00 p.m.

DIRECTORY

Owner, Chariman & CEO: Herbert Simon President of Basketball Operations: Larry Bird Head Coach: Nate McMillan Assistant Coaches: Bill Bayno, Dan Burke, Popeye Jones Senior Director of Medical Operations/

Head Athletic Trainer: Josh Corbeil

Director of Indiana Pacers Media Relations: David Benner Senior Media Relations Manager: Krissy Myers Media Relations Assistant: Wes Kaminski

GENERAL INFORMATION

Home Court: Bankers Life Fieldhouse (18,165)

Quinn Buckner, Chris Denari, Jeremiah Johnson

12/8/13

10/26/77

at OKC

Radio: 1070 The Fan/93.5 FM

Team Colors: Navy Blue, Gold

LARGEST WINNING MARGIN

24

Mark Boyle, Bob Leonard

Television: FSN Indiana

OKC:

2015-16 VS. PACERS

11/20/16

2/6/17

Date Site W/L Score 2/19/16 OKC 98-101 3/19/16 Indiana W 115-111

Sunday

Monday

2016-17 VS. PACERS (ALL TIMES CENTRAL)

THUNDER VS. PACERS ALL-TIME

YEAR	TOTAL	YEAR	TOTAL
1976-77	2-2	1997-98	2-0
1977-78	3-1	1998-99	Did Not Play
1978-79	4-0	1999-00	1-1
1979-80	2-0	2000-01	1-1
1980-81	2-0	2001-02	2-0
1981-82	1-1	2002-03	0-2
1982-83	1-1	2003-04	0-2
1983-84	1-1	2004-05	2-0
1984-85	2-0	2005-06	1-1
1985-86	0-2	2006-07	2-0
1986-87	1-1	2007-08	1-1
1987-88	1-1	2008-09	0-2
1988-89	1-1	2009-10	1-1
1989-90	1-1	2010-11	2-0
1990-91	1-1	2011-12	0-1
1991-92	2-0	2012-13	2-0
1992-93	0-2	2013-14	1-1
1993-94	1-1	2014-15	1-1
1994-95	1-1	2015-16	1-1
1995-96	0-2	Totals	48-35
1996-97	1-1		

CURRENT STREAKS VS. PACERS

At Home 2/24/15 105-92 2/19/16 98-101 Lost 1	
At Indiana 3/19/16 115-111 4/12/15 104-116 Won 1	
Overall 3/19/16 115-111 2/19/16 98-101 Won 1	

118-94

ALL-TIME OKLAHOMA CITY VS. INDIANA

11/10/08 4/5/09 2008-09	OKC OKC VS	s IND	L 99-107 L 99-117	12/9/12 4/5/13 2012-13	OKC (/S IND @ IND ne 1-0 Road 1-0	W 104-93 W 97-75
1/9/10 3/21/10 2009-10	OKC VS OKC @) IND	W 108-102 L 101-121	12/8/13 4/13/14 2013-14	OKC (/S IND @ IND ne 1-0 Road 0-1	W 118-94 L 97-102
11/26/10 3/2/11 2010-11	OKC 000000000000000000000000000000000000	s IND	W 110-106 (OT) W 113-89	2/24/15 4/12/15 2014-15	OKC (/S IND @ IND me 1-0 Road 0-1	W 105-92 L 104-116
4/6/12 2011-12	OKC @ Overall 0-1 Hom		L 98-103	2/19/16 3/19/16 2015-16	OKC (/S IND @ IND ne 0-1 Road 1-0	L 98-101 W 115-111



LOS ANGELES CLIPPERS LOS ANGELES CLIPPERS TRAINING CENTER

6951 S. Centinela Ave.

Playa Vista, CA 90094 • (310) 862-6000 Glenn "Doc" Rivers Head Coach



DIRECTORY

Owner: Steve Ballmer

President, Basketball Operations & Head Coach:

Glenn "Doc" Rivers

Assistant Coaches: Mike Woodson, Sam Cassell,

Brenden O'Connor, Armond Hill, Patrick Sullivan, John Welch Director of Medical Services/Head Athletic Trainer:

Jasen Powell

Vice President, Basketball Communications: Seth Burton

Director, Communications: Dennis Rogers

Assistant Director, Communications: Ta'Nisha Cooper Assistant Director, Communications: Steven Esparza

Communications Manager: Aubrey Freckmman Communications Assistant: Brandon Ehrlich

GENERAL INFORMATION

Home Court: STAPLES Center (19,060)

Radio: AM 570 Brian Sieman

Spanish Radio: ESPN Deportes (1330 AM)

Armando Garcia

Televison: Prime Ticket Ralph Lawler, Michael Smith

Team Colors: Red, White, Blue, Black

LARGEST WINNING MARGIN

OKC:	50	12/2/88	at Seattle	154-104
L.A. Clippers:	30	11/3/04	at Los Angel	es 84-114

2016-17 VS. CLIPPERS (ALL TIMES CENTRAL)

11/2/16	Wednesday	at Los Angeles	9:30 p.m
11/11/16	Friday	at Oklahoma City	7:00 p.m
12/31/16	Saturday	at Oklahoma City	7:00 p.m
1/16/17	Monday	at Los Angeles	9:30 p.m

2015-16 VS. CLIPPERS

Date	Site	W/L	Score
12/21/15	L.A.	W	100-99
3/2/16	L.A.	L	98-103
3/9/16	OKC	W	120-108
3/31/16	OKC	W	119-117

THUNDER VS. CLIPPERS ALL-TIME

YEAR	TOTAL	YEAR	TOTAL
1970-71	3-1	1995-96	4-0
1971-72	4-0	1996-97	3-1
1972-73	2-2	1997-98	4-0
1973-74	2-2	1998-99	3-0
1974-75	1-3	1999-00	3-1
1975-76	2-2	2000-01	4-0
1976-77	1-3	2001-02	3-1
1977-78	3-1	2002-03	3-1
1978-79	2-2	2003-04	4-0
1979-80	3-3	2004-05	1-2
1980-81	1-5	2005-06	1-3
1981-82	5-1	2006-07	2-2
1982-83	6-0	2007-08	1-2
1983-84	3-3	2008-09	1-3
1984-85	4-2	2009-10	2-1
1985-86	3-3	2010-11	2-2
1986-87	4-2	2011-12	1-3
1987-88	5-1	2012-13	3-0
1988-89	4-1	2013-14	2-2
1989-90	2-3	2014-15	1-2
1990-91	3-2	2015-16	3-1
1991-92	3-2	Totals	130-73
1992-93	4-1	vs. Buffalo	18-14
1993-94	4-1	vs. San Diego	20-14
1994-95	5-0	vs. L.A.	92-45

CURRENT STREAKS VS. CLIPPERS

SITE	LAST WIN	SCORE	LAST LOSS	SCORE	STREAM
At Home	3/31/16	119-117	3/11/15	108-120	Won 2
At L.A.	12/21/15	100-99	3/2/16	98-103	Won 1
Overall	3/31/16	119-117	3/2/16	98-103	Won 2

ALL-TIME OKLAHOMA CITY VS. L.A. CLIPPERS

11/19/08 12/16/08 1/23/09 4/15/09	OKC OKC OKC	vs vs @	LAC LAC LAC LAC	L 88-108 L 88-98 L 104-107 W 126-85	11/21/12 1/22/13 3/3/13 2012-13	OKC OKC OKC	VS @ @ dome 1-0	LAC LAC LAC Road 2-0	W 117-111 (OT) W 109-97 W 108-104
2008-09	Overall 1-3	Home 0-2	Road 1-1						
11/11/09 11/15/09 3/5/10	OKC OKC OKC	@ vs @	LAC LAC LAC	W 83-79 L 93-101 W 104-87	11/13/13 11/21/13 2/23/14 4/9/14	OKC OKC OKC	@ vs vs @	LAC LAC LAC LAC	L 103-111 W 105-91 L 117-125 W 107-101
2009-10	Overall 2-1	Home 0-1	Road 2-0		2013-14	Overall 2-2 H	lome 1-1	Road 1-1	
11/3/10 2/22/11 4/2/11 4/6/11	OKC OKC OKC	@ vs @ vs	LAC LAC LAC LAC	L 92-107 W 111-88 L 92-98 W 112-108	10/30/14 2/8/15 3/11/15 2014-15	OKC OKC OKC Overall 1-2	@ VS VS Home 1-1	LAC LAC LAC Road 0-1	L 90-93 W 131-108 L 108-120
2010-11	Overall 2-2	Home 2-0	Road 0-2						
1/30/12 3/21/12 4/11/12 4/16/12 2011-12	OKC OKC OKC OKC Overall 1-3	@ VS VS @ Home 1-1	LAC LAC LAC LAC Road 0-2	L 100-112 W 114-91 L 98-100 L 77-92	12/21/15 3/2/16 3/9/16 3/31/16 2015-16	OKC OKC OKC OKC Overall 3-1	@ VS VS Home 2-0	LAC LAC LAC LAC Road 1-1	W 100-99 L 98-103 W 120-108 W 119-117



LOS ANGELES LAKERS

555 N. Nash St. El Segundo, CA 90245 • 310-426-6000

10/30/16

11/22/16

2/24/17

YEAR

1991-92

Luke Walton Head Coach

at Oklahoma City

at Oklahoma City

YEAR

Totals

at Los Angeles



6:00 p.m.

9:30 p.m.

7:00 p.m.

TOTAL

100-139

DIRECTORY

President/Governor: Jeanie Buss
General Manager: Mitch Kupchak
Head Coach: Luke Walton
Associate Head Coach: Brian Shaw
Assistant Coaches: Brian Keefe, Jesse Mermuys,
Mark Madsen
Athletic Trainer: Marco Nunez

Vice President, Public Relations: John Black Senior Manager, Public Relations: Alison Bogli Senior Manager, Public Relations: Calder Hynes Coordinator, Public Relations: Will Patterson Assistant, Public Relations: Matt Fleer

Date	Site	W/L	Score
12/19/15	OKC	W	104-103
12/23/15	L.A.	W	108-10
1/8/16	L.A.	W	127-117
4/11/16	OKC	W	112-79

THUNDER VS. LAKERS ALL-TIME

TOTAL

4-1

2015-16 Overall 4-0 Home 2-0 Road 2-0

Sunday

Tuesday

Friday

2015-16 VS. LAKERS

2016-17 VS. LAKERS (ALL TIMES CENTRAL)

GENERAL INFORMATION

Home Court: STAPLES Center (18,997)
Radio: ESPNLA Radio (710 AM)
John Ireland, Mychal Thompson
Spanish Radio: ESPN Deportes (1330 AM)
Fernando Gonzalez, Jose "Pepe" Mantilla
Television: Spectrum SportsNet
Bill McDonald, Stu Lantz
Spanish Television: Spectrum Deportes
Adrian Garcia Marquez, Francisco Pinto
Team Colors: Purple, Gold

LARGEST WINNING MARGIN

OKC: L.A. Lakers:	40 38	at Oklahoma City at Los Angeles	

1	IOIAL		
1967-68	4-4	1992-93	4-1
1968-69	1-5	1993-94	5-0
1969-70	0-6	1994-95	1-4
1970-71	2-4	1995-96	2-2
1971-72	1-5	1996-97	1-3
1972-73	0-6	1997-98	3-1
1973-74	3-4	1998-99	2-2
1974-75	6-2	1999-00	1-3
1975-76	3-3	2000-01	4-0
1976-77	1-3	2001-02	1-3
1977-78	3-1	2002-03	2-2
1978-79	2-2	2003-04	1-3
1979-80	2-4	2004-05	3-1
1980-81	0-6	2005-06	1-2
1981-82	2-4	2006-07	1-3
1982-83	1-5	2007-08	0-4
1983-84	3-3	2008-09	0-3
1984-85	3-3	2009-10	1-3
1985-86	2-4	2010-11	1-2
1986-87	2-4	2011-12	2-1
1987-88	2-4	2012-13	3-1
1988-89	2-4	2013-14	3-1
1989-90	0-4	2014-15	3-0
1990-91	2-3	2015-16	4-0

CURRENT STREAKS VS. LAKERS

SITE LAST WIN	SCORE	LAST LOSS	SCORE	STREAK
At Home 4/11/16	112-79	2/27/11	87-90	Won 8
At L.A. 1/8/16	117-113	3/9/14	110-114	Won 4
Overall 4/11/16	112-79	3/9/14	110-114	Won 8

ALL-TIME OKLAHOMA CITY VS. L.A. LAKERS

2/10/09 2/24/09 3/24/09	OKC OKC OKC	@ vs vs	LAL LAL LAL	L 98-105 L 93-107 L 89-107	12/7/12 1/11/13 1/27/13	OKC OKC	vs @	LAL LAL	W 114-108 W 116-101 L 96-105
2008-09	Overall 0-3	Home 0-	2 Road 0-1		3/5/13	OKC	VS	LAL	W 122-105
					2012-13	Overall 3-1	Home 2-0	Road 1-1	
11/3/09 11/22/09 12/22/09 3/26/10	OKC OKC OKC OKC	VS @ VS Home 1-	LAL LAL LAL LAL	L 98-101 (OT) L 85-101 L 108-111 W 91-75	12/13/13 2/13/14 3/9/14 3/13/14	OKC OKC OKC	vs @ @ vs	LAL LAL LAL LAL	W 122-97 W 107-103 L 110-114 W 131-102
					2013-14	Overall 3-1	Home 2-0	Road 1-1	
1/17/11 2/27/11 4/10/11	OKC OKC	@ vs @	LAL LAL LAL	L 94-101 L 87-90 W 120-106	12/19/14 3/1/15 3/24/15	OKC OKC OKC	@ @ vs	LAL LAL	W 104-103 W 108-101 W 127-117
2010-11	Overall 1-2	Home 0-	1 Road 1-1			Overall 3-0			VV 127-117
2/23/12 3/29/12 4/22/12 2011-12	OKC OKC OKC Overall 2-1	VS @ @ Home 1-	LAL LAL LAL 0 Road 1-1	W 100-85 W 102-93 L 106-114 (2OT)	12/19/15 12/23/15 1/8/16 4/11/16	OKC OKC OKC OKC	vs @ @ vs	LAL LAL LAL LAL	W 118-78 W 120-85 W 117-113 W 112-79



MEMPHIS GRIZZLIES

191 Beale Street

12/29/16

1/11/17

2/3/17

4/5/17

Date

11/16/15

12/8/15

1/6/16

YEAR

1995-96

1996-97

1997-98

1998-99

1999-00

2000-01

2001-02

2002-03

2003-04

2004-05

2005-06

2006-07

Memphis. TN 38103 • 901-205-1234

David Fizdale Head Coach

at Memphis

at Memphis

at Oklahoma City

at Oklahoma City

Score

114-122

125-88

112-94

YEAR

2007-08

2008-09

2009-10

2010-11

2011-12

2012-13

2013-14

2014-15

2015-16

vs. Vancouver

vs. Memphis

Totals

2016-17 VS. GRIZZLIES (ALL TIMES CENTRAL)

W/I

W

W

THUNDER VS. GRIZZLIES ALL-TIME

TOTAL

3-1

4-0

4-0

2-1

4-0

3-1

4-0

3-1

3-1

3-0

1-3

2-1

Thursday

Friday

2015-16 VS. GRIZZLIES

Site

OKC

Memphis

Memphis

Wednesday

Wednesday



7:00 p.m.

7:00 p.m.

8:30 p.m.

7:00 p.m.

TOTAL

1-3

3-1

2-1

1-3

3-1

1-2

3-1

1-3

2-1

53-25

20-3

33-22

DIRECTORY

Controlling Owner: Robert Pera General Manager: Chris Wallace Head Coach: David Fizdale

Associate Head Coach: J.B. Bickerstaff

Assistant Coaches: Keith Smart, Bob Bender, Nick Van Exel,

Adam Mazarei

Head Athletic Trainer: Jim Scholler

Director of Communications and Publications:

Jason Wallace

Manager of Communications and Publications:

Ross Wooden

Senior Coordinator of Communications and Publications:

Kerri Harper

GENERAL INFORMATION

Home Court: FedExForum (18,119) Radio: ESPN (92.9 FM/680 AM) Eric Hasseltine, Hank McDowell, Elliot Perry

Television: FOX Sports Southeast

Pete Pranica, Brevin Knight, Sean Tuohy, Rob Fischer,

Chris Vernon

Team Colors: Memphis Midnight, Beale Street Blue.

Smoke Blue, Grizzlies Gold

LARGEST WINNING MARGIN

OKC:	40	4/3/98	at Vancouver	138-98
Memphis:	25	3/8/06	at Seattle	74-99
	25	11/8/05	at Memphis	69-94

CURRENT STREAKS VS. GRIZZLIES

SITE	LAST WIN	SCORE	LAST LOSS	SCORE	STREAK
At Home	1/6/16	112-94	11/7/14	89-91	Won 2
At Memphis	12/8/15	125-88	11/16/15	114-122	Won 1
Overall	1/6/16	112-94	4/3/15	92-100	Won 2

ALL-TIME OKLAHOMA CITY VS. MEMPHIS

11/29/08	OKC	@	MEM	W 111-103	11/14/12	OKC	VS	MEM	L 97-107
12/10/08	OKC	vs	MEM	L 102-108	1/31/13	OKC	VS	MEM	W 106-89
1/28/09	OKC	VS	MEM	W 114-102 (OT)	3/20/13	OKC	@	MEM	L 89-90 (OT)
2/28/09	OKC	@	MEM	W 99-92	2012-13	Overall 1-2	Home 1-	1 Road 0-1	` '
	Overall 3-1			00 02					
2000 00	Overan o .				12/11/13	OKC	@	MEM	W 116-100
12/11/09	OKC	0	MEM	W 102-94	1/14/14	OKC	@	MEM	L 87-90
1/22/10	OKC	@	MEM	L 84-86	2/3/14	OKC	vs	MEM	W 86-77
4/14/10	OKC	VS	MEM	W 114-105	2/28/14	OKC	VS	MEM	W 113-107
	Overall 2-1				2013-14	Overall 3-1	Home 2-	0 Road 1-1	
2000 10	010.02								
1/4/11	OKC	@	MEM	L 105-110	11/7/14	OKC	VS	MEM	L 89-91
1/8/11	OKC	VS	MEM	W 109-100	1/31/15	OKC	@	MEM	L 74-85
2/8/11	OKC	VS	MEM	L 101-105 (OT)	2/11/15	OKC	vs	MEM	W 105-89
3/7/11	OKC	@	MEM	L 101-107	4/3/15	OKC	@	MEM	L 92-100
	Overall 1-3				2014-15	Overall 1-3		1 Road 0-2	
12/28/11	OKC	@	MEM	W 98-95	11/16/15	OKC	@	MEM	L 114-122
1/10/12	OKC	@	MEM	W 100-95	12/8/15	OKC	@	MEM	W 125-88
2/3/12	OKC	VS	MEM	W 101-94	1/6/2016	OKC	VS	MEM	W 112-94
4/2/12	OKC	VS	MEM	L 88-94	2015-16	Overall 2-1	Home 1-	0 Road 1-1	
2011-12	Overall 3-1	Home 1-	1 Road 2-0						



AMERICANAIRLINES ARENA 601 Biscayne Blvd. Miami, FL 33132 • 786-777-4328

Erik Spoelstra Head Coach

at Miami

YEAR

2003-04

2004-05

2005-06

2006-07

2007-08

2008-09

2009-10

2010-11

2011-12

2012-13

2013-14



7:00 p.m.

6:30 p.m.

TOTAL

0-2

2-0

0-2

0-2

1-1

0-2

2-0

1-1

1-1

0-2

1-1

2-0

1-1

34-22

DIRECTORY

Managing General Partner: Micky Arison President: Pat Riley Head Coach: Erik Spoelstra

Assistant Coaches: Dan Craig, Juwan Howard

Head Athletic Trainer: Jay Sabol

Vice President, Sports Media Relations: Tim Donovan Senior Director of Sports Media Relations: Rob Wilson Director of Sports Media Relations: Michael Lissack Sports Media Relations Manager: Nick Maiorana

2016-17 VS. HEAT (ALL TIMES CENTRAL) 11/7/16 Monday at Oklahoma City

12/27/16

YEAR

1988-89

1989-90

1990-91

1991-92

1992-93

1993-94

1994-95

1995-96

1996-97

1997-98

1998-99

2015-16 VS. HEAT

THUNDER VS. HEAT ALL-TIME

TOTAL

4-0

2-0

2-0

1-1

1-1

1-1

2-0

2-0

2-0

2-0

Did Not Play

Tuesday

W/L Date Site Score 12/3/15 Miami 95-97 OKC W 1/17/16 99-74

GENERAL INFORMATION

Home Court: AmericanAirlines Arena (19,600)
Radio: 790 The Ticket (AM 790/FM 104.3 HD-2)
Mike Inglis, John Crotty, Ron Rothstein
Spanish Radio: WAQI (710 AM)
Jose Paneda, Joe Pujala
Television: FOX Sports Sun
Eric Reid, Tony Fiorentino, Jason Jackson
Team Colors: Red, Yellow, Black, White

IARC	GEST	WINNI	NG IV	IARGIN

OKC:	32	1/12/96	at Seattle	113-81
Miami:	22	2/20/14	at OKC	81-103

1999-00		2014-15
2000-01	1-1	2015-16
2001-02	0-2	Totals
2002-03	2-0	

CURRENT STREAKS VS. HEAT

SITE	LAST WIN	SCORE	LAST LOSS	SCORE	STREAK
At Home	1/17/16	99-74	2/20/14	81-103	Won 2
At Miami	1/20/15	94-86	12/3/15	95-97	Lost 1
Overall	1/17/16	99-74	12/3/15	95-97	Won 1

ALL-TIME OKLAHOMA CITY VS. MIAMI

12/6/08 OKC 1/18/09 OKC	@ MIA vs MIA	L 99-105 L 94-104	12/25/12 2/14/13			MIA MIA	L 97-103 L 100-110
2008-09 Overall 0-2 Ho	ome 0-1 Road 0-1		2012-13	Overall 0-2 Hor	me 0-1 R	oad 0-1	
11/17/09 OKC 1/16/10 OKC	@ MIA vs MIA	W 100-87 W 98-80	1/29/14 2/20/14			MIA MIA	W 112-95 L 81-103
2009-10 Overall 2-0 Ho	ome 1-0 Road 1-0		2013-14	Overall 1-1 Hor	me 0-1 R	oad 1-0	
1/30/11 OKC 3/16/11 OKC	vs MIA @ MIA	L 103-108 W 96-85	1/20/15 3/22/15			MIA MIA	W 94-86 W 93-75
2010-11 Overall 1-1 Ho	ome 0-1 Road 1-0		2014-15	Overall 2-0 Hor	me 1-0 R	oad 1-0	
3/25/12 OKC 4/4/12 OKC	vs MIA @ MIA	W 103-87 L 93-98	12/3/15 1/17/16		VS	MIA MIA	L 95-97 W 99-74
2011-12 Overall 1-1 Ho	ome 1-0 Road 0-1		2015-16	overan 1-1 Hor	ille 1-0 R	uau u-1	



MILWAUKEE BUCKS

BMO HARRIS BRADLEY CENTER

1001 N. Fourth Street Milwaukee, WI 53203 • 414-227-0500

1/2/17

4/4/17

Date

3/6/16

YEAR

1968-69

1969-70

1970-71

1971-72

1972-73

1973-74

1974-75

1975-76

1976-77

1977-78

1978-79

1979-80

1980-81

1981-82

1982-83

1983-84

1984-85

1985-86

1986-87

1987-88

1988-89

1989-90

1989-90

1990-91

1991-92

12/29/15

2015-16 VS. BUCKS

Site

OKC

Jason Kidd Head Coach

at Milwaukee

at Oklahoma City

Score

131-123

104-96

YEAR

1992-93

1993-94

1994-95

1995-96

1996-97

1997-98

1998-99

1999-00

2000-01

2001-02

2002-03

2003-04

2004-05

2005-06

2006-07

2007-08

2008-09

2009-10

2010-11

2011-12

2012-13

2013-14

2014-15

2015-16

Totals

2016-17 VS. BUCKS (ALL TIMES CENTRAL)

W/L

W

Monday

Tuesday

Milwaukee W

THUNDER VS. BUCKS ALL-TIME

TOTAL

5-3

1-5

1-5

0-6

1-5

2-4

3-1

3-2

3-1

3-1

2-2

4-2

0-2

2-0

2-0

1-1

0-2

0-2

0-2

1-1

1-1

0-2

0-2

1-1

1-1



6:00 p.m.

7:00 p.m.

TOTAL

2-0

2-0

2-0

2-0

1-1

1-1

0-1

1-1

2-0

2-0

1-1

1-1

1-1

1-1

1-1

1-1

0-2

1-1

1-1

1-0

1-1

2-0

1-1

2-0

68-67

W 100-00

L 89-95

W 92-79 W 101-85

L 78-85 W 114-101 W 131-123 W 104-96

DIRECTORY

Owners: Wes Edens, Marc Lasry, and Jamie Dinan General Manager: John Hammond

Head Coach: Jason Kidd

Assistant Coaches: Joe Prunty, Eric Hughes, Greg Foster,

Sean Sweeney, Stacey Augmon

Head Athletic Trainer: Scott Faust

Vice President of Public Relations: Dan Smyczek Director of Communications: Mark Rosenberg Public Relations Coorindator: Erika Johnson Public Relations Assistant: Eric Kohlbeck

GENERAL INFORMATION

Home Court: BMO Harris Bradley Center (18,717)

Radio: 620 WTMJ

Ted Davis, Dennis Krause

Television: FOX Sports Wisconsin

Jim Paschke, Gus Johson, Marques Johnson, Jon McGlocklin Team Colors: Good Land Green, Cream City Cream,

Great Lakes Blue, Bucks Black

IAD	CEST	WINNING	MADGIN

OKC:	31	1/22/91	at Seattle	132-101	
Milwaukee:	44	12/19/72	at Milwaukee	77-121	

CURRENT STREAKS VS. BUCKS

SITE	LAST WIN	SCORE	LAST LOSS	SCORE	STREAK
At Home	12/29/15	131-123	4/17/13	89-95	Won 3
At Milwaukee	3/6/16	104-96	11/11/14	78-85	Won 1
Overall	3/6/16	104-96	11/11/14	78-85	Won 3

ALL-TIME OKLAHOMA CITY VS. MILWAUKEE

10/29/08 4/11/09 2008-09	OKC OKC Overall 0-2	VS @ Home 0-1	MIL MIL Road 0-1	L 87-98 L 98-115	3/30/13 4/17/13 2012-13	OKC OKC Overall 1-1	VS Home 0-1	MIL MIL Road 1-0	
11/27/09 1/2/10 2009-10	OKC OKC Overall 1-1	VS @ Home 1-0	MIL MIL Road 0-1	W 108-90 L 97-103 (OT)	11/16/13 1/11/14 2013-14	OKC OKC Overall 2-0	© VS Home 1-0	MIL MIL Road 1-0	
11/20/10 4/13/11 2010-11	OKC OKC Overall 1-1	@ VS Home 0-1	MIL MIL Road 1-0	W 82-81 L 106-110 (OT)	11/11/14 12/9/14 2014-15	OKC OKC Overall 1-1	@ VS Home 1-0	MIL MIL Road 0-1	
4/9/12 2011-12	OKC Overall 1-0	@ Home 0-0	MIL Road 1-0	W 109-89	12/29/15 3/6/16	OKC OKC	VS @	MIL MIL Road 1-0	



MINNESOTA TIMBERWOLVES

11/5/16

1/13/17

4/11/17

YEAR

1989-90

1990-91

1991-92

1992-93

1993-94

1994-95

1995-96

1996-97

1997-98

1998-99

1999-00

2000-01

2001-02

2002-03

12/25/16

TARGET CENTER

600 First Avenue North Minneapolis, MN 55403 • 612-673-1600

Tom Thibodeau Head Coach

at Oklahoma City

at Oklahoma City

at Minnesota

at Minnesota

YEAR

2003-04

2004-05

2005-06

2006-07

2007-08

2008-09

2009-10

2010-11

2011-12

2012-13

2013-14

2014-15

2015-16

Totals

2016-17 VS. TIMBERWOLVES (ALL TIMES CENTRAL)

THUNDER VS. TIMBERWOLVES ALL-TIME



5:00 p.m.

7:00 p.m.

7:00 p.m.

7:00 p.m.

TOTAL

1-3

3-1

2-2

3-1

3-1

2-2

4-0

4-0

3-0

2-2

3-1

4-0

3-1

77-29

DIRECTORY

Owner: Glen Taylor President of Basketball Operations/Head Coach:

Tom Thibodeau

Assistant Coaches: Andy Greer, Ryan Saunders,

Director of Medical Operations/Head Athletic Trainer:

Gregg Farnam

Vice President of Communications: Brad Ruiter Senior Public Relations Manager: Aaron Seehusen

Communications Manager: Dan Bell

Public Relations Coordinator: Alex King

2015 16 VS TIMBEDWOLVES

	Date	Site	W/L	Score		
	1/12/16	Minnesota	W	101-96		
	1/15/16	OKC	W	113-93		
	1/27/16	Minnesota	W	126-123		
	3/11/16	OKC	1	96-99		

TOTAL

3-1

2-2

4-0

4-0

4-0

4-0

4-0

4-0

3-1

1-2

2-2

1-3

2-2

2-2

Saturday

Sunday

Tuesday

Friday

GENERAL INFORMATION

Home Court: Target Center (19,356) Radio: WCCO-AM 830

Alan Horton

Television: Fox Sports North

Dave Benz, Jim Peterson

Team Colors: Blue, Green, Silver

LARGEST WINNING MARGIN

OKC:	37	2/14/96	at Seattle	130-93
	37	12/5/92	at Seattle	124-87
Minnesota:	42	1/7/09	at Minnesota	87-129

CURRENT STREAKS VS. TIMBERWOLVES

At Home	1/15/16	113-93	3/11/16
At Minnesota	1/27/16	126-123	11/1/13
Overall	1/27/16	126-123	11/1/13

96-99	Lost 1
81-100	Won 5
81-100	Lost 1

ALL-TIME OKLAHOMA CITY VS. MINNESOTA

OKC ve MIN

11/2/00	UNC	VS	IVIIIN	VV 00-00
11/28/08	OKC	VS	MIN	L 103-105
1/7/09	OKC	@	MIN	L 87-129
3/22/09	OKC	@	MIN	W 97-90
2008-09	Overall 2-2		Road 1-1	
1/20/10	OKC	@	MIN	W 94-92
2/21/10	OKC	@	MIN	W 109-107
2/26/10	OKC	vs	MIN	W 109-92
4/4/10	OKC	VS	MIN	W 116-108
2009-10	Overall 4-0	Home 2-0	Road 2-0	
11/22/10	OKC	VS	MIN	W 117-107
12/8/10	OKC	@	MIN	W 111-103
1/26/11	OKC	@	MIN	W 118-117 (OT)
3/25/11	OKC	VS	MIN	W 111-103
2010-11	Overall 4-0	Home 2-0	Road 2-0	
12/26/11	OKC	@	MIN	W 104-100
3/23/12	OKC	VS	MIN	W 149-140 (2OT)
4/14/12	OKC	@	MIN	W 115-110
	Overall 3-0			

12/20/12 1/9/13 2/22/13 3/29/13 2012-13	OKC OKC OKC OKC	@ VS VS @ Home 2-	MIN MIN MIN MIN 0 Road 0-2	L 93-99 W 106-84 W 127-111 L 93-101	
11/1/13 12/1/13 1/4/14 2/5/14 2013-14	OKC OKC OKC OKC Overall 3-1	@ VS @ VS Home 2-	MIN MIN MIN MIN 0 Road 1-1	L 81-100 W 113-103 W 115-111 W 106-97	
12/12/14 1/26/15	OKC	@ vs	MIN MIN	W 111-92 W 92-84	

4/15/15	OKC	@	MIN	W 138-113
2014-15	Overall 4-0	Home 2-0	Road 2-0	
4/40/40	OVO	_	MAINI	W 404 00
1/12/16	OKC	@	MIN	W 101-96
1/15/2016	OKC	VS	MIN	W 113-93
1/27/2016	OKC	@	MIN	W 126-123
3/11/2016	OKC	VS	MIN	L 96-99
2015-16	Overall 3-1	Home 1-1	Road 2-0	



NEW ORLEANS PELICANS

5800 Airline Drive Metairie, LA 70003 • 504-593-4700

12/4/16

1/25/17

2/26/17

Date

11/18/15

2/11/16

2/25/16

YEAR

1988-89

1989-90

1990-91

1991-92

1992-93

1993-94

1994-95

1995-96

1996-97

1997-98

1998-99

1999-00

2000-01

12/21/16

Alvin Gentry Head Coach

at Oklahoma City

at Oklahoma City

YEAR

2004-05

2005-06

2006-07

2007-08

2008-09

2009-10

2010-11

2011-12

2012-13

2013-14

2014-15

2015-16

vs. Charlotte

vs. New Orleans 25-21

Totals

Score

110-103

121-95

119-123

2016-17 VS. PELICANS (ALL TIMES CENTRAL)

Wednesday at New Orleans

Wednesday at New Orleans

W/L

W

W

Sunday

Sunday

New Orleans

1-1

4-0

2-0

1-1

1-1

2-0

2-0

0-2

1-1

Did Not Play

1-1

2-0

1-1

0-2

2-0

THUNDER VS. PELICANS ALL-TIME TOTAL

2015-16 VS. PELICANS

Site

OKC

OKC



7:00 p.m.

7:00 p.m.

7:00 p.m.

6:00 p.m.

TOTAL

3-0

1-3

2-2

0-3

0-4

2-1

3-1

3-0

4-0

2-1

1-3

2-1

43-31

18-10

DIRECTORY

Owner: Tom Benson General Manager: Dell Demps Head Coach: Alvin Gentry

Associate Head Coach: Darren Erman Assistant Coaches: Phil Weber, Robert Pack, Fred Vinson,

Kevin Hanson

Head Athletic Trainer: Duane Brooks

Director of Basketball Communications: Matt Ryan Basketball Communications Manager: Will McClaran Basketball Communications Coordinator: Chris Trahant

GENERAL INFORMATION

Home Court: Smoothie King Center (16.867) Radio: WRNO (99.5 FM) Sean Kelley, John DeShazier Television: Fox Sports New Orleans Joel Myers, David Wesley, Jen Hale Team Colors: Blue, Gold, Red

LARGEST WINNING MARGIN

OKC: 40 11/7/89 at Seattle Now Orleans: 31 1/16/08 at New Orleans 02 123

New Orleans:	31	1/16/08	at New Orleans 92-123	2001-02
				2002-03
				2003-04

CURRENT STREAKS VS. PELICANS

SITE	LAST WIN	SCORE	LAST LOSS	SCORE	STREAM
At Home	2/11/16	121-95	2/6/15	113-116	Won 2
At New Orleans	2/4/15	102-91	2/25/16	119-123	Lost 1
Overall	2/11/16	121-95	2/25/16	119-123	Lost 1

ALL-TIME OKLAHOMA CITY VS. NEW ORLEANS

11/21/08 11/22/08 2/17/09 3/7/09	OKC OKC OKC	vs @ vs @	NOH NOH NOH	L 80-105 L 97-109 L 98-100 L 90-108	11/16/12 OKC @ NOH W 110-95 12/1/12 OKC @ NOH W 100-79 12/12/12 OKC vs NOH W 92-88 2/27/13 OKC vs NOH W 119-74 2012-13 Overall 4-0 Home 2-0 Road 2-0
2008-09	Overall 0-4	Home 0-2	Road 0-2		2012-13 Overall 4-0 Home 2-0 Road 2-0
1/6/10 2/3/10 3/10/10	OKC OKC OKC	vs @ vs	NOH NOH NOH	L 92-97 W 103-99 W 98-83	12/6/13 OKC @ NOP W 109-95 4/11/14 OKC vs NOP W 116-94 4/14/14 OKC @ NOP L 89-101
2009-10	Overall 2-1	Home 1-1	Road 1-0		2013-14 Overall 2-1 Home 1-0 Road 1-1
11/29/10 12/10/10 1/24/11 2/2/11	OKC OKC OKC	vs @ @ vs	NOH NOH NOH	W 95-89 W 97-92 L 89-91 W 104-93	12/2/14 OKC @ NOP L 104-112 12/21/14 OKC vs NOP L 99-101 2/4/15 OKC @ NOP W 102-91 2/6/15 OKC vs NOP L 113-116
2010-11	Overall 3-1	Home 2-0	Road 1-1		2014-15 Overall 1-3 Home 0-2 Road 1-1
1/11/12 1/25/12 2/20/12	OKC OKC OKC	@ vs vs	NOH NOH NOH	W 95-85 W 101-91 W 101-93	11/18/15 OKC vs NOP W 110-103 2/11/16 OKC vs NOP W 121-95 2/25/16 OKC @ NOP L 119-123
2011-12	Overall 3-0	Home 2-0	Road 1-0		2015-16 Overall 2-1 Home 2-0 Road 0-1



YORK KNICKS MADISON SQUARE GARDEN

Two Pennsylvania Plaza New York, NY 10121 • 212-465-6471

Jeff Hornacek Head Coach



TOTAL

DIRECTORY

Executive Chairman, The Madison Square Garden Company: James L. Dolan President: Phil Jackson Head Coach: Jeff Hornacek

Associate Head Coach: Kurt Rambis Assistant Coaches: Howard Eisley, Corey Gaines,

Joshua Longstaff, Jerry Sichting Head Athletic Trainer: Roger Hinds

Vice President, Public Relations: Jonathan Supranowitz

Director, Media Relations: Gregg Schwartz Manager, Media Relations: Derek Lapinski

GENERAL INFORMATION

Home Court: Madison Square Garden (19.812) Radio: ESPN Radio (98.7 FM) Mike Crispino, Brendan Brown Television: MSG Network Mike Breen, Walt Frazier Team Colors: Orange, Blue, White

LARGEST WINNING MARGIN

OKC:	29	12/25/13	at New York	123-94
New York:	34	11/3/67	at Seattle	100-134

2016-17 VS. KNICKS (ALL TIMES CENTRAL)

6:30 p.m. 11/28/16 Monday at New York 2/15/17 Wednesday at Oklahoma City 8:30 p.m.

2015-16 VS. KNICKS

VEAD

Date	Site	W/L	Score
11/20/15	OKC	L	90-93
1//26/16	New York	W	128-122 (OT

THUNDER VS. KNICKS ALL-TIME TOTAL

ILAK	IUIAL	TEAR	IUIAL
1967-68	3-4	1991-92	0-2
1968-69	0-6	1992-93	1-1
1969-70	2-4	1993-94	1-1
1970-71	3-2	1994-95	2-0
1971-72	2-3	1995-96	1-1
1972-73	0-4	1996-97	2-0
1973-74	0-4	1997-98	1-1
1974-75	2-2	1998-99	Did Not Play
1975-76	4-0	1999-00	0-2
1976-77	2-1	2000-01	1-1
1977-78	1-2	2004-05	2-0
1978-79	2-2	2005-06	0-2
1979-80	2-0	2006-07	1-1
1980-81	0-2	2007-08	2-0
1981-82	2-0	2008-09	1-1
1982-83	1-1	2009-10	2-0
1983-84	1-1	2010-11	1-1
1984-85	0-2	2011-12	1-0
1985-86	1-1	2012-13	1-1
1986-87	2-0	2013-14	2-0
1987-88	2-0	2014-15	1-1
1988-89	1-1	2015-16	1-1
1989-90	1-1	Totals	61-65
1990-91	1-1		

CURRENT STREAKS VS. KNICKS

SITE	LAST WIN	SCORE	LAST LOSS	SCORE	STREAK
At Home	11/28/14	105-78	11/20/15	90-93	Lost 1
At New York	1/26/16	128-122 (OT)	1/28/15	92-100	Won 1
Overall	1/26/16	128-122 (OT)	11/20/15	90-93	Won 1

ALL-TIME OKLAHOMA CITY VS. NEW YORK

11/14/08 1/6/09	OKC OKC	@ vs	NYK NYK	L 106-116 W 107-99	3/7/13 4/7/13	OKC OKC	@ vs	NYK NYK	W 95-94 L 120-125
2008-09	Overall 1-1	Home 1-	0 Road 0-1		2012-13	Overall 1-1	Home 0-1	1 Road 1-0	
1/11/10 2/20/10 2009-10	OKC OKC Overall 2-0	VS @ Home 1-	NYK NYK 0 Road 1-0	W 106-88 W 121-118 (OT)	12/25/13 2/9/14 2013-14	OKC OKC Overall 2-0	@ VS Home 1-0	NYK NYK D Road 1-0	W 123-94 W 112-100
12/22/10 1/22/11 2010-11	OKC OKC	@ vs	NYK NYK	L 98-112 W 101-98	11/28/14 1/28/15	OKC OKC	VS @	NYK NYK	W 105-78 L 92-100
1/14/12	OKC	vs	NYK	W 104-92	11/20/15 1/26/16	OKC OKC	vs @	NYK NYK	L 90-93 W 128-122 (OT)



ORLANDO MAGIC

AMWAY CENTER

8701 Maitland Summit Blvd. Orlando, FL 32810 • 407-916-2400





YEAR

2003-04

2004-05

2005-06

2006-07

2007-08

2008-09

2009-10

2010-11

2011-12

2012-13

2013-14

2014-15

2015-16

Totals

TOTAL

2-0

1-1

1-1

0-2

0-2

0-2

1-1

1-1

2-0

2-0

1-1

2-0

2-0

33-21

DIRECTORY

Senior Chairman: Rich DeVos General Manager: Rob Hennigan Head Coach: Frank Vogel

Assistant Coaches: Chad Forcier, Corliss Willliamson,

David Adelman

Athletic Trainer: Keon Weise

Chief Communications Officer: Joel Glass Director of Communications: George Galante

Assistant Director of Communications: Trish Wingerson

Communications Manager: Melanie Curtsinger

2016-17 VS. MAGIC (ALL TIMES CENTRAL)

at Oklahoma City 11/13/16 Sunday 6:00 p.m. 3/29/17 Wednesday at Orlando 6:00 p.m.

2015-16 VS. MAGIC

YEAR

1989-90

1990-91

1991-92

1992-93

1993-94

1994-95

1995-96

1996-97

1997-98

1998-99

1999-00

2000-01

2001-02

2002-03

Date	Site	W/L	Score
10/30/15	Orlando	W	127-99
2/3/16	OKC	W	104-97

THUNDER VS. MAGIC ALL-TIME

TOTAL

2-0

3-1

1-1

2-0

1-1

2-0

1-1

1-1

1-1

Did Not Play

1-1

1-1

2-0

0-2

GENERAL INFORMATION

Home Court: Amway Center (18,846) Radio: ESPN 580 Orlando (580 AM) Dennis Neumann, Richie Adubato

Spanish Radio: TBA

Joey Colon

Television: FOX Sports Florida David Steele, Jeff Turner

Team Colors: Blue, Silver, and Black

LARGEST WINNING MARGIN

OKC:	40	12/17/94	at Seattle	124-84
Orlando:	31	2/18/94	at Orlando	93-124

OKC:	40	12/17/94	at Seattle	124-84
Orlando:	31	2/18/94	at Orlando	93-124

CURRENT STREAKS VS. MAGIC

SITE	LAST WIN	SCORE	LAST LOSS	SCORE	STREAK
At Home	10/30/15	139-136 (2OT)	11/12/08	92-109	Won 7
At Orlando	2/3/16	117-114	2/7/14	102-103	Won 2
Overall	2/3/16	117-114	2/7/14	102-103	Won 4

ALL-TIME OKLAHOMA CITY VS. ORLANDO

11/12/08 12/5/08	OKC OKC	vs @	ORL ORL	L 92-109 L 89-98	3/15/13 OKC vs ORL W 117-104 3/22/13 OKC @ ORL W 97-89
2008-09	Overall 0-2	Home 0-1	Road 0-1		2012-13 Overall 2-0 Home 1-0 Road 1-0
11/8/09 11/18/09 2009-10	OKC OKC Overall 1-1	VS @ Home 1-0	ORL ORL Road 0-1	W 102-74 L 94-108	12/15/13 OKC vs ORL W 101-98 2/7/14 OKC @ ORL L 102-103 2013-14 Overall 2-0 Home 1-0 Road 0-1
1/13/11 2/25/11 2010-11	OKC OKC Overall 2-0	VS @ Home 1-0	ORL ORL Road 0-1	W 125-124 L 88-111	1/18/15 OKC @ ORL W 127-99 2/2/15 OKC vs ORL W 104-97 2014-15 Overall 2-0 Home 1-0 Road 1-0
12/25/11 3/1/12 2011-12	OKC OKC Overall 2-0	VS @ Home 1-0	ORL ORL Road 1-0	W 97-89 W 105-102	10/30/15 OKC @ ORL W 139-136 (2OT) 2/3/16 OKC vs ORL W 117-114 2015-16 Overall 2-0 Home 1-0 Road 1-0



PHILADELPHIA 76ERS

WELLS FARGO CENTER 3601 South Broad Street

Philadelphia, PA 19148 • 215-339-7666

10/26/16

2015-16 VS. 76ERS

OKC

Phialdelphia W

THUNDER VS. 76ERS ALL-TIME

1-1

1-1

0-2

3/22/17

11/13/15 3/18/16

1989-90

1990-91

1991-92

Date

Brett Brown Head Coach

Score

102-85

111-97

2014-15

2015-16

Totals

2-0

2-0 65-63



7:00 p.m.

7:00 p.m.

DIRECTORY

Co-Managing Owner: Josh Harris Co-Managing Owner: David Blitzer

Presdient of Basketball Operations: Bryan Colangelo

Head Coach: Brett Brown

Assistant Coach: Jim O'Brien, Lloyd Pierce, Kevin Young,

GENERAL INFORMATION

Television: Comcast SportsNet, The Comcast Network

Billy Lange, John Townsend, Todd Wright Head Athletic Trainer: Kevin Johnson Director of Public Relations: Mike Preston

Home Court: Wells Fargo Center (20,328)

Mark Zumoff, Alaa Abdelnaby, Molly Sullivan

Radio: The Fanatic (95.7 FM)

Team Colors: Red, White, Blue

Tom McGinnis

YEAR	TOTAL	YEAR	TOTAL
1967-68	0-7	1992-93	1-1
1968-69	0-6	1993-94	2-0
1969-70	6-0	1994-95	2-0
1970-71	2-3	1995-96	2-0
1971-72	1-4	1996-97	2-0
1972-73	3-1	1997-98	2-0
1973-74	4-0	1998-99	1-0
1974-75	2-2	1999-00	0-2
1975-76	2-2	2000-01	1-1
1976-77	2-2	2001-02	1-1
1977-78	1-3	2002-03	1-1
1978-79	3-1	2003-04	1-1
1979-80	1-1	2004-05	1-1
1980-81	0-2	2005-06	1-1
1981-82	0-2	2006-07	0-2
1982-83	0-2	2007-08	0-2
1983-84	1-1	2008-09	1-1
1984-85	0-2	2009-10	2-0
1985-86	1-1	2010-11	2-0
1986-87	0-2	2011-12	1-0
1987-88	1-1	2012-13	2-0
1988-89	1-1	2013-14	2-0

2016-17 VS. 76ERS (ALL TIMES CENTRAL)

W

Wednesday at Philadelphia

Wednesday at Oklahoma City

LARGEST WINNING MARGIN

OKC:	56	3/6/93	at Seattle	149-93
Philade	elphia: 38	12/20/67	at Seattle	122-160

CURRENT STREAKS VS. 76ERS

SITE	LAST WIN	SCORE	LAST LOSS	SCORE	STREAK
At Home	11/13/15	102-85	12/31/07	90-98	Won 7
At Philadelphia	3/18/16	111-97	11/15/08	85-110	Won 7
Overall	3/18/16	111-97	11/15/08	85-110	Won 14

ALL-TIME OKLAHOMA CITY VS. PHILADELPHIA

11/15/08 3/8/09	OKC OKC	@ vs	PHI PHI	L 85-110 W 89-74	11/24/12 1/4/13	OKC OKC	@ vs	PHI PHI	W 116-109 (OT) W 109-85
2008-09	Overall 2-0	Home 1-	Road 1-0		2012-13	Overall 2-0	Home 1-	0 Road 1-0	
12/2/09 3/30/10 2009-10	OKC OKC Overall 2-0	VS @ Home 1-4	PHI PHI Road 1-0	W 117-106 W 111-93	1/25/14 3/4/14 2013-14	OKC OKC Overall 2-0	@ VS Home 1-	PHI PHI 0 Road 1-0	W 103-91 W 125-92
11/10/10 3/9/11 2010-11	OKC OKC Overall 2-0	VS @ Home 1-4	PHI PHI D Road 1-0	W 109-103 W 110-105 (OT)	12/5/14 3/4/15 2014-15	OKC OKC Overall 2-0	@ VS Home 1-	PHI PHI 0 Road 1-0	W 103-91 W 123-118 (OT)
2/29/12 2011-12	OKC Overall 2-0	@ Home 1-4	PHI Road 1-0	W 92-88	11/13/15 3/18/16	OKC OKC	VS @	PHI PHI	W 102-85 W 111-97



PHOENIX SUNS

201 E. Jefferson Street Phoenix, AZ 85004 • 602-379-7900

10/28/16

12/17/16

2015-16 VS. SUNS

3/3/17

4/7/17

Date

11/8/14

12/31/15

2/8/16

YEAR

1968-69

1969-70

1970-71

1971-72

1972-73

1973-74

1974-75

1975-76

1976-77

1977-78

1978-79

1979-80

1980-81

1981-82

1982-83

1983-84

1984-85

1985-86

1986-87

1987-88

1988-89

1989-90

1990-91

1992-93



at Oklahoma City

at Oklahoma City

Score

124-103

110-106

122-106

YEAR

1993-94

1994-95

1995-96

1996-97

1997-98

1998-99

1999-00

2000-01

2001-02

2002-03

2003-04

2004-05

2005-06

2006-07

2007-08

2008-09

2009-10

2010-11

2011-12

2012-13

2013-14

2014-15

2015-16

Totals

at Phoenix

at Phoenix

2016-17 VS. SUNS (ALL TIMES CENTRAL)

W/L

W

W

W

Friday

Friday

Friday

Site

OKC

OKC

Phoenix

THUNDER VS. SUNS ALL-TIME

TOTAL

3-3 3-4 2-3 2-3 2-4 3-4 3-4 1-3 2-2 3-1

2-4 1-5 3-3 1-5 4-2 1-5 1-5 5-1 4-2

1-4 2-3 2-3 2-3

Saturday



7:00 p.m.

4:00 p.m.

8:00 p.m.

9:00 p.m.

TOTAL

3-2 1-4 4-0

2-2

0-3

2-2

1-3 2-2 3-1 2-2

1-2 2-2

1-2 0-4 0-4 2-1 3-1

3-0

4-0

1-2

3-1

3-0

104-124

DIRECTORY

Managing Partner: Robert Sarver General Manager: Ryan McDonough

Head Coach: Earl Watson

Assistant Coaches: Tyrone Corbin, Nate Bjorkgren,

Marlon Garnett

Vice President of Athletic Care/Head Athletic Trainer:

Aaron Nelson

Vice President, Basketball Communications: Julie Fie Senior Manager, Basketball Communications:

Cole Mickelson

Manager, Basketball Communications: DC Headley Assistant to VP Basketball Communications: Lori Cook

GENERAL INFORMATION

Home Court: Talking Stick Resort Arena (18,055)

Radio: Arizona Sports 98.7 FM Al McCoy, Tim Kempton

Spanish Radio: KSUN 1400 AM

Arturo Ochoa, Jorge Moreno, Enrique Cortez

Television: Fox Sports Arizona

Steve Albert, Eddie Johnson, Ann Meyers Drysdale,

Kevin Rav

Team Colors: Purple, Orange, Black, Gray, Yellow

LARGEST WINNING MARGIN

OKC:	44	4/2/88	at Seattle	151-107
Phoenix:	30	12/25/71	at Phoenix	86-116

CURRENT STREAKS VS. SUNS

SITE	LAST WIN	SCORE	LAST LOSS	SCORE	STREAK
At Home	12/31/15	110-106	12/19/10	110-113	Won 10
At Phoenix	2/8/16	122-106	2/26/15	113-117 (OT)	Won 2
Overall	2/8/16	122-106	2/26/15	113-117 (OT)	Won 4

ALL-TIME OKLAHOMA CITY VS. PHOENIX

11/25/08 12/29/08 2/20/09 3/14/09 2008-09	OKC OKC OKC OKC Overall 0-4	VS VS @ @ Home 0-2	PHO PHO PHO PHO Road 0-2	L 98-99 L 102-110 L 118-140 L 95-106	12/31/12 1/14/13 2/8/13 2/10/13 2012-13	OKC OKC OKC OKC	VS @ VS @ lome 2-0	PHO PHO PHO PHO Road 2-0	W 114-96 W 102-90 W 127-96 W 97-69
12/23/09 2/23/10 4/9/10 2010-11	OKC OKC OKC Overall 2-1	@ VS VS Home 1-1	PHO PHO PHO Road 0-1	W 117-113 L 102-104 W 96-91	11/3/13 3/6/14 4/6/14 2013-14	OKC OKC OKC Overall 1-2	VS @ @ Iome 1-0	PHO PHO PHO Road 0-2	W 103-96 L 122-128 L 115-122
12/19/10 2/4/11 3/6/11 3/30/11	OKC OKC OKC OKC	VS @ VS @ Home 1-1	PHO PHO PHO PHO Road 2-0	L 110-113 W 111-107 W 122-118 (OT) W 116-98	12/14/14 12/31/14 2/26/15 3/29/15	OKC OKC OKC OKC	VS VS @ @	PHO PHO PHO PHO	W 112-88 W 137-134 (OT) L 113-117 (OT) W 109-97
12/31/11 3/7/12 4/18/12	OKC OKC OKC	vs vs @	PHO PHO PHO	W 107-97 W 115-104 W 109-97	11/8/15 12/31/15 2/8/16	OKC OKC OKC OVerall 3-0	vs vs @	PHO PHO PHO	W 124-103 W 110-106 W 122-106



PORTLAND TRAIL BLAZERS

THE ROSE GARDEN

One Center Court, Suite 200 Portland, OR 97227 • 503-234-9291

Terry Stotts Head Coach



DIRECTORY

Owner: Paul Allen

President of Basketball Operations: Neil Olshey

Head Coach: Terry Stotts

Assistant Coaches: David Vanterpool, Nate Tibbetts, Dale Osbourne, John McCullough, Jim Moran

Head Athletic Trainer: Geoff Clark

Vice President of Basketball Communications: Jim Taylor Basketball Communications Director: Collin Romer

2016-17 V	S. TRAIL BLAZERS	(ALL TIMES CENTRA
-----------	------------------	-------------------

12/13/16	Tuesday	at Portland 9:30 p.m.	
2/5/17	Sunday	at Oklahoma City	2:00 p.m.
3/2/17	Thursday	at Portland	9:30 p.m.
3/7/17	Tuesday	at Oklahoma City	7:00 n m

2015-16 VS. TRAIL BLAZERS

Date	Site	W/L	Score
12/16/15	OKC	W	106-90
1/10/16	Portland	L	110-115
3/14/16	OKC	W	128-94
4/6/16	Portland	L	115-120

GENERAL INFORMATION

Home Court: Moda Center (19,441) Radio: Rip City Radio 620 AM

Brian Wheeler

OKC:

Portland:

Television: KGW (Ch. 8), Comcast SportsNet Northwest

4/2/06

4/28/99

Kevin Calabro, Lamar Hurd

Team Colors: Scarlet, Black, White

LARGEST WINNING MARGIN

39

THUNDER VS. TRAIL BLAZERS ALL-TIME TOTAL YEAR YEAR TOTAL

1970-71	4-2	1994-95	3-2
1971-72	6-0	1995-96	3-1 3-1
1972-73	4-3	1996-97	3-1
1973-74	3-3	1997-98	4-0
1974-75	6-2	1998-99	2-2
1975-76	3-3	1999-00	0-4
1976-77	1-3	2000-01	2-2
1977-78	1-3 1-3	2001-02	1-3
1978-79	3-1	2002-03	0-4
1979-80	5-1	2003-04	2-2
1980-81	2-4	2004-05	3-1
1981-82	3-3	2005-06	3-1
1982-83	3-3	2006-07	3-1 2-2
1983-84	2-4	2007-08	2-2
1984-85	2-4	2007-08	1 3
1985-86	1-5	2009-10	1-3 1-3
1986-87	2-4	2010-11	2 1
1987-88	3-3	2010-11	3-1 3-1
1988-89	4-2	2011-12	4-0
	2-3	2012-13	2-2
1989-90	0-4		1-3
1990-91		2014-15	
1991-92	1-4	2015-16	2-2
1992-93	3-2	Totals	115-109
1993-94	4-1		

CURRENT STREAKS VS. TRAIL BLAZERS

SITE	LAST WIN	SCORE	LAST LOSS	SCORE	STREAK
At Home	3/14/16	128-94	12/23/14	111-115 (OT)	Won 3
At Portland	2/11/14	98-95	4/6/16	115-120	Lost 4
Overall	3/14/16	128-94	4/6/16	115-120	Lost 1

122-83

at Seattle

at Portland

ALL-TIME OKLAHOMA CITY VS. PORTLAND

в										
	2/6/09 2/11/09 4/3/09 4/13/09	OKC OKC OKC	vs @ vs @	POR POR POR POR	W 102-93 L 92-106 L 72-107 L 83-113	11/2/12 1/13/13 3/24/13 4/12/13	OKC OKC OKC	vs @ vs @	POR POR POR POR	W 106-92 W 87-83 W 103-83 W 106-90
E	2008-09	Overall 1-3	Home 1-	1 Road 0-2		2012-13	Overall 4-0	Home 2-	0 Road 2-0	
Е										
	11/1/09 2/9/10 3/28/10 4/12/10	OKC OKC OKC	vs @ vs @	POR POR POR POR	L 74-83 W 89-77 L 87-92 L 95-103	12/4/13 12/31/13 1/21/14 2/11/14	OKC OKC OKC	@ vs vs @	POR POR POR POR	L 104-111 L 94-98 W 105-97 W 98-95
li	2009-10	Overall 1-3	Home 0-	2 Road 1-1		2013-14	Overall 2-2	Home 1-	1 Road 1-1	
Е										
	11/4/10 11/12/10 3/27/11 4/1/11	OKC OKC OKC	@ vs vs @	POR POR POR POR	W 107-106 (OT) W 110-108 W 99-90 L 91-98	10/29/14 12/23/14 2/27/15 4/13/15	OKC OKC OKC	@ vs @ vs	POR POR POR POR	L 89-106 L 111-115 (OT) L 112-115 W 101-90
B	2010-11	Overall 3-1	Home 2-	0 Road 1-1		2014-15 (Overall 1-3	Home 1-	1 Road 0-2	
Е										
	1/3/12 2/6/12 3/18/12 3/27/12	OKC OKC OKC	vs @ vs @	POR POR POR POR	L 93-103 W 111-107 (OT) W 111-95 W 109-95	12/16/2015 1/10/2016 3/14/2016 4/6/2016	OKC OKC OKC	vs @ vs @	POR POR POR POR	W 106-90 L 110-115 W 128-94 L 115-120
Е	2011-12	Overall 3-1	Home 1.	1 Road 2-0		2015-16	Overall 2-2	Home 2	Dood 0-2	



SACRAMENTO KINGS SLEEP TRAIN ARENA

One Sports Parkway Sacramento, CA 95834 • 916-928-0000

Dave Joerger Head Coach



DIRECTORY

Ownership: Vivek Ranadive Vice President of Basketball Operations &

General Manager: Vlade Divac Head Coach: Dave Joerger

Assistant Coaches: Elston Turner, Bryan Gates,

Bob Thornton, Jason March, Duane Ticknor Head Athletic Trainer: Manny Romero Vice President, Communications: Joelle Terry

Director, Media Relations: Chris Clark Coordinator, Media Relations: Rahsaan Gethers

2016-17	VS.	KINGS	(ALL	TIMES	CENTRAL	_)

11/23/16	Wednesday	at Sacramento	9:30 p.m.
1/15/17	Sunday	at Sacramento	8:00 p.m.
3/18/17	Saturday	at Oklahoma City	2:00 p.m.

2015-16 VS. KINGS

Date	Site	W/L	Score
12/6/15	OKC	W	98-95
1/4/16	OKC	L	104-116
2/29/16	Sacramento	W	131-116
4/9/16	Sacramento	L	112-114

THUNDER VS. KINGS ALL-TIME

GENERAL INFORMATION
Home Court: Golden 1 Center (17,500)
Radio: KHTK 1140 (1140 AM)

Gary Gerould

Television: Comcast SportsNet Grant Napear, Jerry Reynolds, Kayte Christensen

Team Colors: Black, Silver, White

LARGEST WINNING MARGIN

OKC:	35	12/20/90	at Sacramento 110-75
Cooramonto:	22	2/19/00	at Cooramonto 95 110

INUNDER VS. KINGS ALL-TIME						
YEAR 1967-68	TOTAL 1-6	YEAR 1995-96	TOTAL 4-0			
1968-69	3-3	1996-97	3-1			
1969-70	2-4	1997-98	3-1			
1973-74	4-2 3-1	1998-99	2-2			
1974-75 1975-76	3-1	1999-00 2000-01	2-2 2-2			
1976-77	3-1	2001-02	2-2			
1977-78	3-1	2002-03	1-3			
1978-79	2-2	2003-04	1-3			
1979-80	3-3 3-2	2004-05	3-1			
1980-81	3-2	2005-06	1-3 1-2			
1981-82 1982-83	3-2 4-1	2006-07 2007-08	1-2			
1983-84	4-1	2008-09	2-1			
1984-85	2-3	2009-10	3-1			
1985-86	0-5	2010-11	4-0			
1986-87	3-2	2011-12	3-1			
1987-88 1988-89	4-1 5-1	2012-13 2013-14	3-0 4-0			
1989-90	2-2	2013-14	3-1			
1990-91	4-1	2015-16	2-2			
1991-92	4-1	Totals	141-84			
1992-93	4-1	vs. Cincinnati	18-11			
1993-94	5-0	vs. K.C./Omaha	39-25			
1994-95	2-3	vs. Sacramento	84-48			

CURRENT STREAKS VS. KINGS

SITE	LAST WIN	SCORE	LAST LOSS	SCORE	STREAK
At Home	12/6/16	98-95	1/4/16	104-116	Lost 1
At Sacramento	2/29/16	131-116	4/9/16	112-114	Lost 1
Overall	2/29/16	131-116	4/9/16	112-114	Lost 1

ALL-TIME OKLAHOMA CITY VS. SACRAMENTO

2/1/09 2/8/09 3/10/09 2008-09 Ov	OKC	vs :	SAC SAC SAC oad 1-1	L 118-122 (OT) W 116-113 W 99-98	12/14/12 1/25/13 4/15/13 2012-13 O	OKC OKC OKC verall 3-0 He	VS @ VS ome 2-0	SAC SAC SAC Road 1-0	W 113-103 W 105-95 W 104-95
10/28/09 11/10/09 3/2/10 3/7/10	OKC OKC	@ vs @	SAC SAC SAC SAC	W 102-89 L 98-101 W 113-107 W 108-102	12/3/13 1/19/14 3/28/14 4/8/14	OKC OKC OKC OKC	@ vs vs @	SAC SAC SAC SAC	W 97-95 W 108-93 W 94-81 W 107-92
2003-10 00	veran 3-1 110	1110 2-0 10	oau i-i		2013-14 0	verali 4-0 H	ome 2-u	Road 2-0	
12/17/10 2/12/11 2/15/11 4/11/11	OKC OKC	@ vs	SAC SAC SAC SAC	W 102-87 W 99-97 W 126-96 W 120-112	11/9/14 12/16/14 1/7/15 4/10/15	OKC OKC OKC	vs @ @ vs	SAC SAC SAC SAC	W 101-93 W 104-92 L 83-104 W 116-103
2010-11 Ov	verall 4-0 Ho	me 2-0 R	oad 2-0		2014-15 O	verall 3-1 He	ome 2-0	Road 1-1	
2/9/12 4/13/12 4/20/12 4/24/12 2011-12 0v	OKC OKC	vs @ vs	SAC SAC SAC SAC oad 1-1	L 101-106 W 115-89 W 103-92 W 118-110	12/6/15 1/4/16 2/29/16 4/9/16	OKC OKC OKC OKC	VS VS @ @	SAC SAC SAC SAC	W 98-95 L 104-116 W 131-116 L 112-114



SAN ANTONIO SPURS

One AT&T Center

San Antonio, TX 78219 • 210-444-5500 Gregg Popovich



TOTAL

DIRECTORY

Chairman & CEO: Julianna Hawn Holt President of Basketball Operations/Head Coach: Gregg Popovich

President of Sports Franchises/General Manager: R.C. Buford

Assistant Coaches: Ettore Messina, Ime Udoka,

James Borrego, Chip Engelland, Becky Hammon, Will Hardy

Head Athletic Trainer: Will Sevening

Senior Director of Basketball Communications:

Tom James

Basketball Communications Manager: Kris Davis

Basketball Communications Coordinator:

Jordan Howenstine

2016-17 VS. SPURS (ALL TIMES CENTRAL)

1/31/17 Tuesday at San Antonio 7:3	O
1/31/1/ Tuesday at Sall Antonio 7.5	0 p.m.
3/9/17 Thursday at Oklahoma City 7:0	0 p.m.
3/31/17 Friday at Oklahoma City 8:3	0 p.m.

YEAR

2015-16 VS. SPURS

Date	Site	W/L	Score
10/28/15	OKC	W	112-106
3/12/16	San Antonio	L	85-93
3/26/16	OKC	W	111-92
4/12/16	San Antonio	L	98-102 (OT)

TOTAL

THUNDER VS. SPURS ALL-TIME YEAR 1976-77 1977-78

GENERAL INFURIMATION	
Home Court: AT&T Center (18,418)	
Radio: WOAI (1200 AM)	
Bill Schoening	
Spanish Radio: KCOR (1350 AM)	
Paul Castro	
Television: KENS (Ch. 5), KMYS (Ch. 35), FOX Sports	
Southwest (Ch. 26)	
Bill Land, Sean Elliott, Andrew Monaco	
Team Colors: Silver, Black, White	

LARGEST WINNING MARGIN

OKC:	38	4/18/01	at Seattle	105-67
San Antonio:	41	3/25/07	at Seattle	79-120

ILAN	IOIAL	ILAN	IOIAL
1976-77	1-3	1997-98	2-2
1977-78	2-2	1998-99	1-2
1978-79	2-2	1999-00	2-2
1979-80	1-1	2000-01	1-3
1980-81	2-3	2001-02	2-2
1981-82	1-4	2002-03	1-3
1982-83	4-1	2003-04	0-4
1983-84	3-2	2004-05	2-2
1984-85	1-4	2005-06	1-2
1985-86	3-2	2006-07	0-4
1986-87	4-1	2007-08	1-2
1987-88	2-3	2008-09	2-2
1988-89	4-0	2009-10	1-3
1989-90	1-3	2010-11	0-3
1990-91	1-3	2011-12	1-2
1991-92	1-3	2012-13	2-2
1992-93	1-3	2013-14	4-0
1993-94	4-0	2014-15	1-2
1994-95	2-2	2015-16	2-2
1995-96	2-2	Totals	72-88
1996-97	4-0		

CURRENT STREAKS VS. SPURS

SITE	LAST WIN	SCORE	LAST LOSS	SCORE	STREAK
At Home	3/26/16	111-92	4/7/15	88-113	Won 2
At San Antonio	12/25/14	114-106	4/12/16	98-102 (OT)	Lost 3
Overall	3/26/16	111-92	4/12/16	98-102 (OT)	Lost 1

ALL-TIME	OKLAHOM	A CITY VS	S. SAN ANTONIO					
12/14/08 3/16/09 3/31/09 4/7/09 2008-09 O	OKC @ OKC vs OKC @ OKC vs verall 2-2 Home 1	SAS SAS SAS SAS -1 Road 1-1	L 104-109 W 78-76 W 96-95 L 89-99	11/1/12 12/17/12 3/11/13 4/4/13 2012-13	OKC OKC OKC OKC Overall 2-2	@ VS @ VS Home 2-0	SAS SAS SAS SAS Road 0-2	L 84-86 W 107-93 L 93-105 W 100-88
11/14/09 1/13/10 2/24/10 3/22/10 2009-10 O	OKC @ OKC vs OKC @ OKC vs verall 1-3 Home 0	SAS SAS SAS SAS -2 Road 1-1	W 101-98 L 108-109 (OT) L 87-95 L 96-99	11/27/13 12/21/13 1/22/14 4/3/14 2013-14	OKC OKC OKC OKC	VS @ @ VS Home 2-0	SAS SAS SAS SAS Road 2-0	W 94-88 W 113-100 W 111-105 W 106-94
11/14/10 1/1/11 2/23/11 20010-11 O	OKC VS OKC @ OKC @ verall 0-3 Home 0	SAS SAS SAS -1 Road 0-2	L 104-117 L 74-101 L 105-109	12/25/14 3/25/15 4/7/15 2013-14	OKC OKC OKC	@ @ VS Home 0-1	SAS SAS SAS Road 1-1	W 114-106 L 91-130 L 88-113
1/8/12 2/4/12 3/16/12 2011-12 O	OKC VS OKC @ OKC VS verall 1-2 Home 1	SAS SAS SAS -1 Road 0-1	W 108-96 L 96-107 L 105-114	10/28/15 3/12/16 3/26/16 4/12/2016 2015-16	OKC OKC OKC OKC	VS @ VS @ Home 2-0	SAS SAS SAS SAS Road 0-2	W 112-106 L 85-93 W 111-92 L 98-102 (OT)



TORONTO RAPTORS

AIR CANADA CENTRE

50 Bay Street, Suite 500 Toronto, Canada M5J 2L2 • 416-815-5600



YEAR

2006-07

2007-08

2008-09

2009-10

2010-11

2011-12

2012-13

2013-14

2014-15

2015-16

Totals



TOTAL

1-1

1-1

1-1

2-0

0-2

1-0

2-0

1-1

1-1

1-1

24-15

DIRECTORY

Chairman of the Board & NBA Governor: Lawrence M. Tanenbaum, O.C.

President: Masai Ujiri Head Coach: Dwane Casey

Assistant Coaches: Rex Kalamian, Nick Nurse, Jama

Mahlalela, Patrick Mutombo, Jlm Sann Head Athletic Trainer: Scott McCullough Director, Media Relations: Jim LaBumbard Manager, Media Relations: Roven Yau Coordinator, Media Relations: Phil Summers

2016-17 VS. RAPTORS (ALL TIMES CENTRAL)

7:00 p.m. 11/9/16 Wednesday at Oklahoma City 3/16/17 Thursday at Toronto 6:00 p.m.

2015-16 VS. RAPTORS

YEAR

1995-96

1996-97

1997-98

1998-99

1999-00

2000-01

2001-02

2002-03

2003-04

2004-05

2005-06

Date	Site	W/L	Score
11/4/15	OKC	L	98-103
3/28/16	Toronto	W	119-100

THUNDER VS. RAPTORS ALL-TIME

TOTAL

1-1

2-0

2-0

Did Not Play

0-2

0-2

2-0

2-0

1-1

2-0

1-1

GENERAL INFORMATION

Home Court: Air Canada Centre (19.800) Radio: TSN Radio 1050. Sportsnet 590 The FAN

Paul Jones, Eric Smith, Jack Armstrong, Sherman Hamilton Television: TSN, TSN 2, Sportsnet, Sportsnet ONE,

Matt Devlin, Leo Rautins, Jack Armstrong, Sherman Hamilton Team Colors: Red, Black, Silver

LARGEST WINNING MARGIN

OKC:	44	1/15/97	at Seattle	122-78
Toronto:	17	1/23/00	at Toronto	77-94

OKC:	44	1/15/97	at Seattle	122-78
Toronto:	17	1/23/00	at Toronto	77-94

CURRENT STREAKS VS. RAPTORS

SITE	LAST WIN	SCORE	LAST LOSS	SCORE	STREAK
At Home	3/28/16	119-100	11/4/15	98-103	Won 1
At Toronto	3/21/14	119-118 (2OT)	11/4/14	88-100	Lost 1
Overall	3/28/16	119-100	11/4/15	98-103	Won 1

ALL-TIME OKLAHOMA CITY VS. TORONTO

12/19/08 3/27/09 2008-09	OKC OKC Overall 1-1	VS @ Home 1-0	TOR TOR Road 0-1	W 91-83 L 96-112	11/6/12 OKC vs TOR W 108-88 1/6/13 OKC @ TOR W 104-92 2012-13 Overall 2-0 Home 1-9 Road 1-0
2/28/10 3/19/10 2009-10	OKC OKC Overall 2-0	VS @ Home 1-0	TOR TOR Road 1-0	W 119-99 W 115-89	12/22/13 OKC vs TOR L 98-104 3/21/14 OKC @ TOR W 119-118 (20T) 2013-14 Overall 1-1 Home 0-1 Road 1-0
12/3/10 3/20/11 2010-11	OKC OKC Overall 0-2	@ VS Home 0-1	TOR TOR Road 0-1	L 99-111 L 93-95	11/4/14 OKC @ TOR L 88-100 3/8/15 OKC vs TOR W 108-104 2014-15 Overall 1-1 Home 1-0 Road 0-1
4/8/12 2011-12	OKC Overall 1-0	VS Home 1-0	TOR Road 0-0	W 91-75	11/4/15 OKC vs TOR L 98-103 3/28/16 OKC @ TOR W 119-100



ENERGYSOULTIONS ARENA

310 W. South Temple Salt Lake City, UT 84101 • 801-325-2500

3/11/17

3/24/16



at Oklahoma City

113-91



8:00 p.m.

8:00 p.m.

7:00 p.m.

2:00 p.m.

DIRECTORY

Owner: Gail Miller General Manager: Dennis Lindsey

Head Coach: Quin Snyder Assistant Coaches: Johnnie Bryant, Alex Jensen,

Igor Kokoskov, Antonio Lang, Mike Wells Head Athletic Trainer: Brian Zettler

Senior Vice President, Communications: Jonathan Rinehart

Director, Communications: Derek Garduño Manager, Communications: Caroline Burleson

U16-1/ V	S. JAZZ (ALL	TIMES CENTRAL)	
2/14/16	Wednesday	at Utah	
23/17	Monday	at Utah	
120/17	Tucaday	at Oklahama City	

2015-16 VS. JAZZ Score Date 11/23/15 111-89 Utah 12/11/15 Utah W 94-90 12/13/15 OKC W 104-98 (OT)

Saturday

OKC

GENERAL INFORMATION

Home Court: Vivint Smart Home Arena (19,911)
Radio: KZNS (1280 AM/95.7 FM "The Zone")
David Locke, Ron Boone
Toloviniana POOT Sports

Craig Boleriack, Matt Harpring, Kristen Kenney Team Colors: Navy, Dark Green, Dark Yellow

LADGEST WINNING MADGIN

LAILOL		III O III AI CO	114	
OKC:	34	11/13/77	at Seattle	117-83
Utah:	36	11/26/86	at Utah	91-127

THUNDER VS. JAZZ ALL-TIME

YEAR	TOTAL	YEAR	TOTAL
1974-75	3-1	1997-98	2-2
1975-76	3-1	1998-99	2-2
1976-77	3-1	1999-00	2-2
1977-78	2-2	2000-01	0-4
1978-79	3-0	2001-02	1-3
1979-80	5-1	2002-03	2-2
1980-81	4-1	2003-04	1-3
1981-82	5-0	2004-05	3-1
1982-83	5-0	2005-06	3-1
1983-84	1-4	2006-07	2-2
1984-85	3-2	2007-08	0-4
1985-86	2-3	2008-09	1-3
1986-87	3-2	2009-10	3-1
1987-88	1-4	2010-11	3-1 2-1
1988-89	3-1	2011-12	2-1
1989-90	1-3	2012-13	3-1 3-1
1990-91	1-3	2013-14	3-1
1991-92	3-1	2014-15	2-2
1992-93	2-2	2015-16	4-0
1993-94	3-1	Totals	100-76
1994-95	1-3	vs. New Orleans	14-5
1995-96	3-1	vs. Utah	86-71
1996-97	1-3		

CURRENT STREAKS VS. JAZZ

SITE	LAST WIN	SCORE	LAST LOSS	SCORE	STREAK
At Home	3/24/16	113-91	10/31/10	99-120	Won 10
At Utah	12/11/15	94-90	3/28/15	89-94	Won 2
Overall	3/24/16	113-91	3/28/15	89-94	Won 4

ALL-TIME OKLAHOMA CITY VS. UTAH

11/7/08 1/14/09	OKC OKC	@ vs	UTA UTA	L 97-104 W 114-93	11/30/12 2/12/13	OKC OKC	vs @	UTA UTA	W 106-94 L 94-109
1/30/09 3/20/09	OKC OKC	@ vs	UTA UTA	L 90-110 L 94-101	3/13/13 4/9/13	OKC OKC	vs @	UTA UTA	W 110-87 W 90-80
2008-09	Overall 1-3	Home 1-1	Road 0-2		2012-13	Overall 3-1	Home 2-0	Road 1-1	
11/24/09 12/31/09 3/14/10 4/6/10	OKC OKC OKC	@ vs vs @	UTA UTA UTA UTA	W 104-94 W 87-86 W 119-111 L 139-140 (OT)	10/30/13 11/24/13 1/7/14 3/30/14	OKC OKC OKC	@ vs @ vs	UTA UTA UTA UTA	W 101-98 W 95-73 L 101-112 W 116-96
2009-10	Overall 3-1	Home 2-0	Road 1-1		2013-14	Overall 3-1	Home 2-0	Road 1-1	
10/31/10 11/15/10 2/5/11 3/23/11	OKC OKC OKC	vs @ ws	UTA UTA UTA UTA	L 99-120 W 115-108 W 121-105 W 106-94	11/18/14 11/26/14 1/9/15 3/28/15	OKC OKC OKC	@ vs vs @	UTA UTA UTA UTA	L 81-98 W 97-82 W 99-94 L 89-94
2010-11	Overall 3-1	Home 1-1	Road 2-0		2014-15	Overall 2-2	Home 2-0	Road 0-2	
2/10/12 2/14/12 3/20/12	OKC OKC OKC	@ VS @ Home 1-0	UTA UTA UTA Road 1-1	W 101-87 W 111-85 L 90-97	11/23/15 12/11/15 12/13/15 3/24/2016	OKC OKC OKC	@ vs vs	UTA UTA UTA UTA	W 111-89 W 94-90 W 104-98 (OT) W 113-91
					2015-16	Overall 4-0	Home 2-0	Road 2-0	



WASHINGTON WIZARDS

601 F Street NW Washington, DC 20004 • 202-661-5000

Scott Brooks Head Coach



DIRECTORY

Majority Owner: Ted Leonsis President: Ernie Grunfeld Head Coach: Scott Brooks

Assistant Coaches: Tony Brown, Sidney Lowe, Chad Iske,

Mike Terpstra, Maz Trakh

Athletic Trainer: Corey Bennett

Senior Director, Communications: Scott Hall Director, Communications: Patrick Rees Manager, Communications: Daren Jenkins

GENERAL INFORMATION

Home Court: Verizon Center (20,356)

Radio: TBD

Dave Johnson, Glenn Consor Television: Comcast SportsNet

Steve Buckhantz, Phil Chenier, Chris Miller

Team Colors: Red, White, Blue

LARGEST WINNING MARGIN

OKC:	29	10/25/78	at Seattle	121-92
	29	2/15/00	at Seattle	114-85
Washington:	41	11/11/05	at Washington	96-137

2016-17 VS. WIZARDS (ALL TIMES CENTRAL)

11/30/16	Wednesday	at Oklahoma City	7:00 p.m.
2/13/17	Monday	at Washington	6:00 p.m.

2015-16 VS. WIZARDS

Date	Site	W/L	Score
11/10/15	Washington	W	125-101
2/1/16	OKC	W	114-98

THUNDER VS. WIZARDS ALL-TIME

YEAR	TOTAL	YEAR	TOTAL
1967-68	2-5	1992-93	2-0
1968-69	2-4	1993-94	2-0
1969-70	4-2	1994-95	2-0
1970-71	2-3	1995-96	1-1
1971-72	3-2	1996-97	2-0
1972-73	0-4	1997-98	1-1
1973-74	2-2	1998-99	0-1
1974-75	1-3	1999-00	2-0
1975-76	1-3	2000-01	2-0
1976-77	3-1	2001-02	1-1
1977-78	1-3	2002-03	1-1
1978-79	2-2	2003-04	1-1
1979-80	1-1	2004-05	0-2
1980-81	1-1	2005-06	1-1
1981-82	1-1	2006-07	0-2
1982-83	1-1	2007-08	0-2
1983-84	1-1	2008-09	1-1
1984-85	2-0	2009-10	2-0
1985-86	1-1	2010-11	2-0
1986-87	1-1	2011-12	0-1
1987-88	2-0	2012-13	1-1
1988-89	1-1	2013-14	1-1
1989-90	2-0	2014-15	2-0
1990-91	2-0	2015-16	2-0
1991-92	2-0	Totals	70-59

CURRENT STREAKS VS. WIZARDS

SITE	LAST WIN	SCORE	LAST LOSS	SCORE	STREAK
At Home	2/1/16	114-98	3/26/08	99-104	Won 7
At Washington	11/10/15	125-101	2/1/14	81-96	Won 2
Overall	2/1/16	114-98	2/1/14	81-96	Won 4

ALL-TIME OKLAHOMA CITY VS. WASHINGTON

12/27/08 3/4/09	OKC OKC	@ vs	WAS WAS	L 95-104 W 88-83	1/7/13 3/27/13	OKC OKC	@ vs	WAS WAS	L 99-101 W 103-80
2008-09	Overall 1-1	Home 1-0	Road 0-1		2012-13	Overall 1-1	Home 1-0	Road 0-1	
11/20/09 12/29/09 2009-10	OKC OKC Overall 2-0	VS @ Home 1-0	WAS WAS Road 1-0	W 127-108 W 110-98	11/10/13 2/1/14 2013-14	OKC OKC Overall 1-1	VS @ Home 1-0	WAS WAS Road 0-1	W 106-105 (OT) L 81-96
1/28/11 3/14/11 2010-11	OKC OKC Overall 2-0	VS @ Home 1-0	WAS WAS Road 1-0	W 124-117 (2OT) W 116-89	1/2/15 1/21/15 2014-15	OKC OKC Overall 2-0	VS @ Home 1-0	WAS WAS Road 1-0	W 109-102 W 105-103 (OT)
1/18/12 2011-12	OKC Overall 1-0	@ Home 0-0	WAS Road 1-0	L 102-105	11/10/15 2/1/16 2015-16	OKC OKC Overall 2-0	@ VS Home 1-0	WAS WAS Road 1-0	W 125-101 W 114-98





HUNDER BROADCASTERS

THUNDER BROADCASTERS





BRIAN DAVIS THUNDER BROADCASTER

Brian Davis is entering his ninth season as the television voice for the Oklahoma City Thunder. He serves as part of a Thunder broadcasting team on FOX Sports Oklahoma that has been awarded four regional Heartland Emmy Awards since 2008.

A veteran basketball broadcaster, Davis returned to the NBA in 2004 as host of Seattle Sonics broadcasts. He regularly covered the Chicago Bulls during the Michael Jordan era and became a contributor to NBA Radio, hosting game broadcasts and

serving as sideline reporter for the network during the Playoffs, including the NBA Finals. He later hosted Bulls broadcasts on FSN Chicago and occasionally called Sonics games in Seattle. He has an extensive play-by-play resume at the college level, including the Big Ten, Pac-10, Conference USA and the Mid-American Conference.

Davis has called games at the professional level in three other sports: football, as radio voice of the Seattle Seahawks; hockey, in a reserve role with Chicago Blackhawks; and soccer, with Major League Soccer's Chicago Fire. He has also worked as a preseason play-by-play announcer for the NFL's Arizona Cardinals.

As a sports anchor for CBS Radio and its Chicago all-news affiliate. Davis covered major events including the Olympics, NBA Finals and Stanley Cup Finals. His resume includes play-by-play on national college football broadcasts for Westwood One Radio. He is an accomplished interviewer and talk show host and has won several professional awards, including one for investigative journalism during his days as a news reporter in Chicago.

Davis holds a journalism degree from Northwestern University. He and his wife, Judy, have two adult children and make their home in Oklahoma City.



MICHAEL CAGE THUNDER TELEVISION ANALYST

Michael Cage joined the Thunder broadcasting team in 2014 as its television analyst for all FOX Sports Oklahoma broadcasts.

Cage played 15 seasons from 1984-2000 as a power forward in the NBA with the Los Angeles Clippers, Seattle Supersonics, Cleveland Cavaliers, Philadelphia 76ers and New Jersey Nets. He led the NBA in rebounding in 1988, capturing the title by grabbing 30 rebounds in the final game of the regular season.

A native of West Memphis, Arkansas, Cage was a first-round draft pick of the Clippers in 1984 following a successful career at San Diego State University. At SDSU he was named a second-team All-American in 1984 and twice was selected as Western Athletic Conference Player of the Year. The Aztecs retired his jersey (No. 44) in 1984. He was also a member of the gold-medal winning 1983 United States team in the Pan American Games, and he is a member of both the Arkansas Sports Hall of Fame and the San Diego State Hall of Fame.

Following his playing career, Cage has worked as both a broadcaster and a high school and AAU basketball coach. His broadcasting experience includes serving as TV analyst for the Memphis Grizzlies, FOX Sports West, ESPN, Prime Ticket and Westwood One radio. Cage coached Mater Dei High School in Los Angeles to back-to-back state titles in 2013-14 and a national championship in 2014. He also served as a quest coach for the Cleveland Cavaliers at the 2013 NBA Summer League in Las Vegas.

Cage has a long history of giving back to the community during and after his NBA playing career. The Michael Cage Foundation works with young athletes to mentor, teach and share life lessons.



LESLEY MCCASLIN

THUNDER BROADCAST HOST AND SIDELINE REPORTER

Lesley McCaslin joined the Thunder in 2012 and serves as the team's broadcast host and sideline reporter on FOX Sports Oklahoma.

McCaslin came to the Thunder from Dallas, where she has worked as an anchor and reporter on FOX Sports Southwest, covering the Dallas Mavericks, Texas Rangers, and Big 12 and Conference USA football. Her career also includes Texas high school football broadcasts and local TV sports reporting in Texas markets Austin and Abilene. She grew up in Lubbock. Texas, and graduated from the University of

Texas at Austin. In addition to her duties with the Thunder, she covers college football as a sideline reporter for FOX Sports.

In her current role, McCaslin anchors the team's pregame and postgame "Thunder Live" programs. provides courtside reports during the game broadcasts and is a frequent video contributor to the team website, okcthunder.com, covering Thunder Basketball and community events

MATT PINTO



THUNDER RADIO BROADCASTER

Oklahoma City Thunder radio broadcaster Matt Pinto is a veteran NBA playby-play announcer who has been with the franchise since 2007.

Prior to joining the franchise, Pinto was in Los Angeles, where he has served as the radio voice of the NBA's Clippers for two seasons. From 1997-2005, Pinto was on the Dallas Mavericks' broadcast team, serving as the radio play-by-play voice from 1997-2001 and the television voice from 2001-05. While in Dallas, Pinto

also worked as a talk show host for KESN radio and was the play-by-play announcer of the NCAA Division IAA regional game of the week for The Football Network. In 1997, Pinto was named best play-by-play announcer for the state of Texas by the Associated Press.

From 1990-97, Pinto was the radio play-by-play voice of the NBA's Charlotte Hornets, where he was recognized in 1992 as the Premier Sportscaster in North Carolina by the Charlotte Observer. Pinto was also the television play-by-play voice of UNC-Charlotte basketball games and was an occasional host of ESPN national sports talk shows, as well as serving as the play-by-play voice of Westwood One college basketball.

Before joining the NBA ranks, Pinto worked in the sports broadcasting field in Honolulu, Boston, Los Angeles and Amarillo, Texas.

During his time with the Thunder. Pinto has been twice honored with a Heartland Regional Emmy Award for his contributions to Oklahoma City Thunder telecasts. The broadcaster has four children, Tamara, Daryl, Nash and Gabriela.

ELENO ORNELAS

THUNDER SPANISH RADIO PLAY-BY-PLAY ANNOUNCER

Eleno Ornelas joined the Thunder in 2009 as the Spanish radio play-by-play announcer, calling all Thunder home games.

Ornelas also serves as the Texas Rangers coordinator of Spanish broadcasting and the play-by-play announcer for all Rangers Spanish radio broadcasts. He joined the Rangers Spanish radio broadcast team in 2000, contributing both play-by-play and analysis before becoming the full-time play-by-

play announcer in 2003. He has done radio play-by-play for the Dallas Mavericks and covered the Dallas Cowboys.

Ornelas, is a native of Juarez. Mexico and was a professional baseball announcer in that country before coming to Texas. He has an extensive background as an administrator in the Mexican amateur baseball leagues in north Texas, serving as president of the Dallas League from 1993-98.

2016-17 OKLAHOMA CITY THUNDER RADIO NETWORK

Flagship:	
KWPN	(640 AM) ESPN Radio Oklahoma City
WKY(9	30 AM) Oklahoma City (Spanish-language broadcast – home games only)
KJCM	(100.3 FM) Sports Animal Altus/Hobart
KVSO	(1240 AM) Sports Animal Ardmore
KKBI	(106.1 FM) Broken Bow/Idabel
KADS	(1240 AM) Sports Animal Elk City
KCRC	(1390 AM) Enid
	(1210 AM) Guymon
	(1380 AM) The Ticket, Lawton
KSEK	(1340 AM) FOX Sports Radio, Pittsburg, Kansas
KYAL	(97.1 FM, 1550 AM) Sports Animal Tulsa/Sapulpa/Muskogee
KITO, KGND	(96.1 FM, 1470 AM) Sports Animal Vinita
KSIW	(1450 AM) Sports Animal Woodward

Live stream available within 75-mile radius of OKC via the Thunder Mobile App and

WWLS - The Sports Animal app and website.



BASKETBALL COMMUNICATIONS STAFF

MEDIA INFORMATION



MATT TUMBLESON

DIRECTOR OF BASKETBALL COMMUNICATIONS

Matt Tumbleson begins his sixth season as the Thunder's Director of Basketball Communications. Tumbleson and the Basketball Communications staff are responsible for promoting the endeavors of the Thunder players, coaches and front office staff both on and off the court. He is also responsible for managing the day-to-day requests from local, national and international media.

Prior to joining the Thunder, Tumbleson served three-plus years as the primary media contact for the Memphis Grizzlies for all business operations, FedExForum and team content away from the court. During the 2010-11 season, Tumbleson took over all team oncourt communications initiatives in addition to his previous responsibilities as the Senior Manager of Communications and Publications. Before his stint in Memphis, the Illinois native worked on the team side of communications for the New Jersey Nets and San Antonio Spurs. During the 2005-06 season, Tumbleson worked for both the Spurs media relations and basketball operations department.

Matt resides in Edmond with his wife, Christina and their three children, Teddy, Audrey and Liv.

PR HOTLINE 405-208-4801

The following information has been established to assist in your coverage of the Oklahoma City

Thunder and to provide a professional working environment for all members of the media.

The Oklahoma City Thunder PR Hotline is updated daily with practice times, shoot-around times and media availability times.

CHESAPEAKE ENERGY ARENA is located in downtown Oklahoma City at the corner of Reno Avenue and Robinson Avenue. Chesapeake Energy Arena sits in the heart of a downtown renaissance, just steps away from the Cox Convention Center, as well as hotels, restaurants and entertainment venues in downtown Oklahoma City and Bricktown.

PARKING is available on a limited basis and can be requested by calling the Basketball Communications Department. Please confirm your credential and parking spot prior to arriving at the game. Media parking is located in the Cox Convention Center parking garage located just north of the Chesapeake Energy Arena. Media with confirmed parking should enter the Cox Center parking garage off Robinson street just north of Reno.

TELEPHONES are provided in the media workroom and, on a limited basis, courtside. A request for a dedicated phone line can be made by calling the public relations department 24 hours prior to tip-off.

MEDIA SEATING is located on the scorer's table, the second row scorer's table, setion 116 and section 103. Media seats will be assigned by the Basketball Communications department and we ask that you please do not switch assigned seats without prior approval from the Basketball Communications department. Seating charts can be found in the media workroom.

MEDIA DINING is provided to working media and will be served in the media dining area 3 hours prior to tip-off on game day.

PHOTOGRAPHERS can find photo charts with their assigned spots in the media workroom. All lanes are assigned and photographers cannot switch assigned lanes without approval from a member of the Basketball Communications department. Please be considerate of fans seated directly behind you. For the safety of players, and in accordance with league rules, rubber lenses must be used and photographers are not allowed on the floor at anytime during the game. Remote cameras and tripods are not allowed on the floor. Use of a flash bulb is prohibited. PHOTOGRAPHERS ARE PROHIBITED TO SHOOT FROM THE GRANDSTAND AREA WITHOUT PRIOR APPROVAL FROM THE PUBLIC RELATIONS DEPARTMENT.

INTERVIEW REQUESTS requiring special accommodations should be made in advance by contacting the public relations department. For player and coach interview requests, please contact Matt Tumbleson at mtumbleson@okcthunder.com.

GAME NOTES AND STATISTICS are available in the media room two hours before each game, during the game and after the game. Statistics are distributed to the media seating areas after each guarter. Statisticians for radio and television broadcasts can be arranged by contacting the basketball communications department.



MICHAEL RAVINA MANAGER OF BASKETBALL COMMUNICATIONS

Michael Ravina enters his ninth season with the club as Manager of Basketball Communications. The San Rafael, CA native came to Oklahoma City after spending the previous three seasons with the Golden State Warriors Public Relations department.

In his current role, Ravina will serve as a liaison between the Thunder and local, national and international media. Additionally, Ravina assists in the teams credentialing process, and share duties associated with team travel.

Ravina is a 2005 graduate of Syracuse University with a degree in Communications and Rhetorical Studies and a minor in Spanish Language, Literature and Linguistics.

He and his wife, Laci, reside in Oklahoma City with their daughter, Gia.



JOHN READ MANAGER OF BASKETBALL COMMUNICATIONS

John Read enters his ninth season with the Oklahoma City Thunder after joining the organization in March of 2009. The Mission Viejo, CA native is a 2006 graduate of Loyola Marymount University with a degree in Business Finance.

Read joined the Thunder after starting the 2008-09 NBA season with the Dallas Mavericks front office. His NBA experience dates back to 2004 when he began working as an intern with the Los Angeles Lakers Public Relations Department.



MEDIA INFORMATION

MEDIA COVERING THE THUNDER



DEAN BLEVINS KWTV-TV



BRIAN BRINKLEY KFOR-TV



JENNI CARLSON THE OKLAHOMAN



BRETT DAWSON THE OKLAHOMAN



ERIK HORNE THE OKLAHOMAN



FRED KATZ NORMAN TRANSCRIPT



BRYAN KEATING KOCO-TV



MICHAEL KINNEY THE SPORTS EXCHANGE



DARNELL MAYBERRY THE OKLAHOMAN



STEVE McGEHEE KWTV-TV



MYRON PATTON KOKH-TV



RANDY RENNER INSIDETHUNDER.COM



JOHN ROHDE BLEACHER REPORT



BERRY TRAMEL THE OKLAHOMAN



ROYCE YOUNG ESPN.COM



INTEGRIS Thunder Development Center

The Oklahoma City Thunder began calling the INTEGRIS Thunder Development Center home just prior to the start of the 2011-12 season. The 53,000 square foot state-of-the-art practice facility features two full-sized basketball courts, a

27-seat team classroom and a hydrotherapy which area was designed to benefit the Thunder's medical and training staff in the prevention and rehabilitation of injuries.

Funding for

the construction of the practice facility and renovations to the team's Chesapeake Energy Arena comes from a one-cent sales tax approved by Oklahoma City voters on March 4, 2008. The 15-month tax took effect on January 1, 2009 and ran through March 31, 2010. As part of the lease agreement, the Thunder will make an annual rent payment to the City of Oklahoma City.

During the groundbreaking ceremony in August of 2009, Oklahoma City Mayor

> Mick Cornett commented. "Having Thunder Oklahoma City has been a tremendous sense pride for our community. When the citizens of Oklahoma City passed

Big League City initiative to renovate the city's downtown arena and build an NBAleading practice facility, we all looked forward to this day."

INTEGRIS is the official health care provider of the Oklahoma City Thunder.

