AUGUST 8, 2010 TINA THOMPSON BECOMES WINBA ALL-TIME LEADING SCORER

TOLER

JULY 5, 2006/AUGUST 10, 2010 Penny Toler & Lisa Leslie Jersey Retirement

997-2011

TAILUE

LESLIE

IND SPARKS IRAL WINBA GAME WESTERN FORUM 112 TIP-OFF

GREAT WESTER

2008 CANDACE PARKER BECOMES FIRST PLAYER IN WINBA HISTORY TO BE NAMED BOTH MVP AND ROOKIE OF THE YEAR

presented by FARMERS INSURANCE

15TH SEASON

JUNE 22, 2008 ANDACE PARKER

Sauces

13

2001/2002 SPARKS BACK-TO-BACK CHAMPIONS

No

SPARK

JULY 30, 2002 LISA LESLIE BECOMES FIRST PLAYER TO DUNK IN WNBA HISTORY

JUNE 21, 1997 PENNY TOLER SCORES FIRST BASKET IN WNBA HISTORY

AUGUST 31, 2002 NIKKI TEASLEY HITS GAME-WINNING SHOT TO WIN WINBA CHAMPIONSHIP



2011 MEDIA GUIDI





1999 STATS

DIRECTORY

64 69 76

79

81

DIRECTORY	2	1998 STATS	5
TICKETS	3	1997 STATS	5
MEDIA INFORMATION	4	PLAYOFFS	5
STAFF DIRECTORY	6	TEAM RECORDS	5
PAULA WILLIAMS MAIDSON	7	INDIVIDUAL RECORDS	6
OWNERSHIP	8	OPPONENTS	6
EXECUTIVES	9	WNBA HISTORY	7
HEAD COACH	10	WNBA CARES	7
ASSISTANTS	11	WNBA TIMELINE	8
SCHEDULE	12		
RADIO AND TV ROSTER	14	All WNBA and team insignia depict	ed in this
TINA THOMPSON	16	publication are the property of WNE LLC., and the respective teams and a	
TICHA PENICHEIRO	18	reproduced for commercial purposes	s without the
DELISHA MILTON-JONES	20	prior written consent of WNBA Ente The information contained in this pu	
EBONY HOFFMAN	22	compiled by the Los Angeles Sparks	and is provided
NOELLE QUINN	24	as a courtesy to our fans and the pre- used only for personal or editorial pu	
CANDACE PARKER	26	commercial use of this information i without the prior written consent of	
KRISTI TOLIVER	28	Sparks.	ule Los Aligeles
LINDSAY WISDOM-HYLTON	29		
LATOYA PRINGLE	30		
COURTNEY PARIS	31		
NATASHA LACY	32		
JANTEL LAVENDER	33		
JENNA O'HEA	34		
2010 STATS	36		
SPARKS HISTORY	40		
2009 STATS	43		
2008 STATS	44		
2007 STATS	45		
2006 STATS	46		
2005 STATS	47		
2004 STATS	48		
2003 STATS	49		
2002 STATS	50		
2001 STATS	51		
2000 STATS	52		

53



TICKETS

MEDIA INFORMATION

CREDENTIALS

All requests should be made via e-mail to the Sparks Communication at least 24 hours PRIOR to the game you wish to cover. NO CREDENTIAL REQUESTS WILL BE HONORED ON GAME DAY. Please make certain all requests for credentials are confirmed by a Sparks representative prior to arriving at STAPLES Center. Credentials may be picked up at the primary entrance adjacent to 11th street (between Figueroa and Georgia streets) beginning two hours prior to game time. Credentials must be worn and visble at all times and are non-transferrable.

CHICK HEARN PRESS ROOM

The Chick Hearn Press Room is located near the primary media entrance adjacent to 11th street on the Event Level. The stairway from the primary entrance as well as the elevator leads directly to the press room.

PRE AND POST GAME INTERVIEWS

In accordance with WNBA policy, the Sparks and the visitors' locker rooms will be open to members of the media for 30 minutes ending 1 hour before the start of the game (e.g., media access shall be granted from 5:30–6:00 P.M. for a 7:00 P.M. game). Locker rooms are re-opened to the media after the game following a 10-minute cooling down period and will remain open for 30 minutes. Players and coaches are available for inter views at those times. Only working members of the press with valid credentials will be admitted to the locker rooms. ABSOLUTELY NO AUTOGRAPHS OR PERSONAL PHOTOS ALLOWED DURING MEDIA ACCESS PERIOD.

GAME NOTES AND STATISTICS

Game notes, rosters, etc. are available in the press room two hours prior to game time. Statistics are distributed to the working media at the conclusion of each quarter as well as first half boxes and final boxes. Post-game notes and quotes are distributed as quickly as possible following the game.

PHOTOGRAPHERS

Limited space is available for still photographers along each baseline, with exact locations to be determined on game day. ABSOLUTELY NO TRIPODS ALLOWED. Photographers must stay in their designated areas, and are asked to be considerate of print media and fans directly in their viewing area.

MEALS

Beverages and snacks will be available in the press room during the game.

TELEPHONE COMPANY CONTACTS

For lines and instruments, please contact Laura Geery, STAPLES Center Telecommunications Manager at (213) 742-7246.

RADI0/TELEVISION Technical Contact Ben Alkaly, (213) 929-1313 or balkaly@la-sparks.com

PRACTICE POLICY

Approximately the final 30 minutes of each practice will be open to the media, with players and coaches available for brief interviews immediately following practice. Please contact Ben Alkaly or Patrick Hayes in the the Sparks Communications Department to confirm practice times, sites and the availability of players and coaches.

QUICK INFORMATION

Address: 865 South Figueroa St., Suite 104 Los Angeles, CA 90017 (213) 929-1300

Home Court: STAPLES Center (Opened 1999) Capacity for WNBA games: 13,154

Primary Practice Facility: Velodrome at the Home Depot Center 18400 Avalon Blvd. Carson, CA 90746 *Parking is in Lot 16

Colors: Sparks Purple, Gold and Teal

Ticket Prices: \$175, \$55, \$36, \$24, \$16, \$10

Ticket Outlets:

STAPLES Center Box Office and all Ticketmaster outlets, including Macy's and f.y.e. retailers. Tickets can be purchased by calling 877-44-SPARKS (772757) or by visiting the Ticketmaster web site at www.ticketmaster.com


WEBSITE www.LASparks.com

FACEBOOK facebook.com/LosAngelesSparks

TWITTER @LA_SPARKS

LOS ANGELES SPARKS COMMUNICATIONS

Ben Alkaly Director, Communications p: (213) 929-1313 c: (310) 430-8134 balkaly@la-sparks.com Patrick Hayes Coordinator, Media Relations p: (213) 929-1324 c: (928) 581-1406 phayes@la-sparks.com





STAFF DIRECTORY

BOARD AND CHAIRPERSON

EXECUTIVE

Chairperson	Paula Wiliams Madison
OwnershipWilliams Group Holdings LLC, Carla C	hristofferson and Kathy Goodman
President	Mike Levy
Vice President / General Manager	Penny Toler

BASKETBALL OPERATIONS

Head Coach	Jennifer Gillom
Assistant Coach	Sandy Brondello
Assistant Coach	Joe Bryant
Executive Assistant / Office Manager	Angela Bryant
Equipment Manager	Thomas Archie
Athletic Trainer	Courtney Watson
Video Coordinator	Michael McIntyre
Basketball Operations	Kevin McConnell

BUSINESS OPERATIONS

Vice President, Marketing Partnerships	Diana Imhof
Director, Communications	Ben Alkaly
Director, Marketing	Christopher Forres
Director, Finance	Aaron McLennar
Manager, Marketing Partnerships	Greg Mundwei
Manager, Marketing	Michelle Duncar
Coordinator, Community Relations and Special Events	Annie Choi
Coordinator, Media Relations	Patrick Hayes
Coordinator, Game Operations	Chris Cunanaı
Marketing Assistant	Lindsav Andersor

TICKET SALES AND SERVICE

Director, Sales	Lou Rosenberg
Manager, Ticket Sales & Service	Benny Garcia
Senior Account Executive	Joe Bucz
Account Executive	Aminah Mills
Account Executive	Janel Bullard
Account Executive	Gabe Alfred
Account Executive	Don Gore
Account Executive	Stephen Robbins
Inside Sales Representative	Ashley Canfield
Inside Sales Representative	Rvan Leshtz

GAME ENTERTAINMENT

Game Entertainment Manager	Conrad Williams
In-Arena DJ	Daniel Carranza
Public Address Announcer	John Tyler
In-Arena Host	McCall Hall
Ole Skool Crew Director	Traci Hawkins
SparKids Director	Dani Clement

BROADCAST TEAM

Play-by-Play	Larry Burnett
Color Analyst	Krista Blunk
Sideline Reporter	Courtney Jones



Paula Williams Madison is Chairman and CEO of Madison Media Management LLC, a division of Williams Group Holdings LLC, a Chicago-based investment company wholly owned by her family. Madison Media Management LLC is a Los Angeles limited liability company which invests primarily in emerging media, entertainment and communication businesses.

Williams Group Holdings manages its significant investments in media (The Africa Channel), a sports franchise (WNBA's Los Angeles team, The LA Sparks), banking (LA's Broadway Federal Bank), and various real estate, consumer, financial and trading businesses.

Chairman of The LA Sparks, she's also a member of the WNBA Board of Governors.

Madison recently retired from NBCUniversal, where she had been Executive Vice President of Diversity as well as a Vice President of the General Electric Company (GE).

During her 22 years with NBCU, she held a number of successful leadership roles, including President and General Manager of NBC4 Los Angeles, Los Angeles Regional General Manager for NBCU's Telemundo TV stations and Vice President and News Director of NBC4 New York.

In 2007, she was appointed to lead diversity for NBCU. It was the first time a company officer assumed a full-time responsibility as the business-lead for diversity. That same year, Madison was named a Company Officer for GE, then the parent company of NBCU, now operated by the Comcast Corporation.

After Vassar College, her early career was spent as a newspaper reporter in New York and Texas, then a TV news manager and executive in Dallas, Tulsa and Houston. Finally, she returned to her native New York City as NBC4's Assistant News Director, becoming the station's Vice President and News Director in March 1996.

Her career as a journalist led to a 1996 Peabody Award for NBC4 New York's investigation, "A License to Kill." Madison's continued dedication to quality journalism helped NBC4 Los Angeles earn numerous Emmy, Golden Mike and Regional Edward R. Murrow Awards.

Honored for corporate leadership and community outreach, Madison was named one of the "75 Most Powerful African Americans in Corporate America" by Black Enterprise Magazine in 2005 and included in the Hollywood Reporter's "Power 100."

A marathoner, Madison also received the "Citizen of the Year Award" from the City of Los Angeles Marathon in 2004 and the Anti-Defamation League's "2003 Deborah Award." Ebony Magazine listed her in the "Power 150 in Media."

In 2010, Los Angeles Mayor Antonio R. Villaraigosa appointed her one of five Library Commissioners for the nation's second largest public library system.

Madison is a Board Member of the Friends of the California African American Museum, Greater Los Angeles United Way, the Los Angeles Library Foundation, Chairman of the California Science Center Foundation, Vice Chair of National Medical Fellowships, the Center for Public Integrity, the Maynard Institute for Journalism Education, the Los Angeles Public Library Commission, Cardinal Spellman High School, Vassar College Board of Trustees and Chair of The Nell Williams Family Foundation.

A native of Harlem, Madison and her husband reside in Los Angeles.

OWNERSHIP

CARLA CHRISTOFFERSON

Carla Christofferson is currently the Managing Partner of the O'Melveny & Myers Los Angeles office, where she has spent the last 20 years as a trial lawyer, specializing in energy, accounting, and contract disputes. In addition to her law practice, Christofferson is active in the community, serving on the Board of the Library Foundation. She is a frequent speaker on topics related to leadership and motivation.

In December 2006, Christofferson, together with Kathy Goodman, purchased the Los Angeles Sparks WNBA Franchise. As she enters her fifth season as co-owner of the Sparks, she continues to lead the organization in a direction that Los Angeles and the WNBA has not seen before. Christofferson has a wealth of understanding to improve the experiences of Sparks fans and to strengthen the Los Angeles community. Her enthusiasm for the team paired with her creative mind has already elevated the team to new heights.

A graduate of the University of North Dakota, summa cum laude, and Yale Law School, Christofferson is a native of Tolna, N.D where she played basketball, softball and ran track in high school and played basketball in community college. Christofferson lives with her husband Adam Shell and son Jackson in the Hollywood Hills. The couple is expecting their second child this August.



KATHY GOODMAN

A season seat holder since the team's inception in 1997, Kathy Goodman – together with Carla Christofferson – formed Gemini Basketball LLC and acquired the Los Angeles Sparks in 2006 after 10 seasons as a loyal and dedicated fan. Goodman envisioned creating the ultimate atmosphere in entertainment and community service for her favorite professional sports team and since purchasing the team, and has seen that vision through.

Goodman currently teaches high school English and Social Studies at High Tech-LA, an independent charter school in the San Fernando Valley. Prior to her teaching career, she was a motion picture industry executive, serving as President, West Coast Operations, of Intermedia Films, an independent motion picture production and finance company which she helped found in 1996.

During her tenure at Intermedia, the company produced and financed more than 25 feature films, including "Sliding Doors,""Hilary and Jackie" and "The Wedding Planner," and went public on the German Neue Markt in 2000. Prior to her experience at Intermedia, Goodman was a partner at the law firm of Katten Muchin Zavis and Weitzman, where she specialized in representing entertainment financiers and distributors.

Goodman is a cum laude graduate of Harvard University (Class of 1983) and the University of Chicago Law School (Class of 1986), with honors. She is a member of the Leadership Council for the Posse Foundation.



PRESIDENT MIKE LEVY

Beginning his first full season as Team President of the Los Angeles Sparks is Mike Levy, who boasts over 25 years of experience in sports and entertainment marketing, sales, communications, operations and management

Levy joined the franchise in August 2010, bringing with him a wealth of knowledge from time spent in the National Basketball Association, Major League Baseball and the National Football League, among other sports leagues and organizations.

EXECUTIVES

Early in his Sparks' tenure, Levy has already spearheaded the renewal of the Sparks' partnership with Farmers' Insurance, elevating it to a presenting partnership. He has also implemented several innovative ticket sales programs to help drive revenue.

Prior to joining the Sparks, he served as Special Advisor, Business Development with the Cleveland Browns where he was responsible for transitioning the dub's ticket sales and customer retention efforts in 2009 and 2010. Prior to the Browns, he was General Manager and COO for the Cleveland Gladiators of the Arena Football League, where he oversaw all business operations including marketing, advertising, communications, ticket sales and community relations.

Levy spent two years as Chief Marketing Officer with the International Tennis Hall of Fame where he oversaw business development and marketing. Before his tenure with the Tennis Hall of Fame, he served as Senior Vice President of Sales and Marketing for the NBA's Memphis Grizzlies, where he was responsible for overall ticket sales, tickets services and marketing including the relocation of the franchise to Memphis and the team's transition form The Pyramid to FedExform.

Levy also spent 10 years in Major League Baseball including five seasons as both the Vice President, Marketing and Communications for the Kansas City Royals and Director of Sales for the Houston Astros.

Levy's other sales and marketing experience included overseeing the start-up and operations of a racetrack in Houston and working in his hometown of Pittsburgh for the Penguins (NHL), Spirit (MISL) and Pittsburgh Maulers (USFL).

Levy and his wife Bennie have two children, Madison and Michael. He enjoys playing tennis in his spare time.

VP/GENERAL MANAGER PENNY TOLER



Penny Toler is in her 12th season as General Manager and second as Vice President of the Los Angeles Sparks. Her skill at roster-building – bringing some of the most talented female athletes in the world to Los Angeles – and keen sense of basketball operations are complimented by her years as a professional athlete. Through her experience she has assembled the rosters of two back-to-back WNBA championship teams with the Sparks in 2001 and 2002.

Tolers' duties include a variety of responsibilities year-round, with overall attention to the day-to-day management of the team. Her areas of oversight include contract negotiations, salary cap relations and strategy, and the scouting of collegiate and international players. In addition to those tasks, she also works in various marketing, public relations and other management functions.

Toler retired from playing professional basketball in November 1999 with a combined 13 years overseas/WNBA experience to become the second general manager in team history. In just two years, Toler became the fastest person in any men's or women's professional sports league to win a championship after transitioning from a playing career to general manager. Toler delivered the first WNBA championship to the city of Los Angeles by dethroning four-time WNBA champion Houston Comets (2001).

In her 11 seasons as General Manager, Toler has guided the team to the WNBA Playoffs 10 times (2000-06 and 2008-10), as well as three conference championships in 2001, 2002 and 2003, to go along with the two WNBA titles. In an effort to advance the women's game, Toler was a strong advocate in implementing the 24 second shot clock and turning the two; Infourt, Orienters.

Toler has also been a member of the USA Basketball Women's Competition Committee where she assisted in the selection of three gold medal winning teams: the 2002 World University Championship games, the 2004 Olympic team and the 2008 Olympic team.

Toler graduated from Long Beach State University in 1989 where she set several school records including career assists (513) and career free-throw percentage (.795). A member of two Final Four teams, (1987 and 1988) under Coach Joan Bonvicini, Toler earned Kodak All-America honors, Pacific Coast Athletic Association Player of the Year and Co-Big West Player of the Year recorguition in 1988 and 1989. She scored 2,193 points in three seasons of play at LBSU (she sat out the 1965-86 score) after transferring from San Diego State). Toler's impressive collegiate career was recognized with her induction into the LBSU Hall of Fame in 1995 and a jersey retirement ceremony in 2007 by the 49er Athletics Department.

Toler made history again in 2006 when her number 11 Sparks jersey became the first female athlete's jersey to be retired at the STAPLES Center in recognition both of her playing and management career.

She scored the first basket in WNBA history on June 21, 1997 vs. the New York Liberty, and finished the inaugural season as the Sparks' second leading scorer with 13.1 ppg. Toler also shot 41.7% from three-point range in 1997 – ranking her second in the WNBA – while she finished fifth in the league in assists at 4.8 per game. Toler again ranked among the league leaders in assists and three-point accuracy in 1998, and retired after the 1999 season with WNBA career averages of 10.0 points, 2.8 rebounds and 2.0 assists in 88 games played.

Beyond the WNBA, Toter combined her sense of community and business savy and began her "Points from Penny" program in 1998. The goal of the program is to teach youth in the los Angeles and Las Vegas areas the fundamentals of basketball, the importance of teamwork and the value of competition. The program was nominated for several awards during its tenure, including the American Express Entrepreneurial Spirit Award. Since that time she has focused on bringing the same type of community oriented programs to the Sparks front office. For the past six seasons, the Sparks players, coaches and staff have participated in the Academic Skills Basketball Clinic, a program created by Toler that emphasizes the importance of academics as well as athletic success.

Toler's hobbies include going to the movies, getting interior design tips from HGTV, and working with underprivileged youth and donating to battered women's programs. She also sits on the Long Beach State Advisory Committee for the Sports Management program. Raised in Washington D.C. with three brothers and four sisters, Toler currently resides in Los Angeles.



HEAD COACH

ASSISTANT COACHES



JENNIFER GILLOM

Jennifer Gillom enters her second season as the head coach of the Los Angeles Sparks.

The Women's Basketball Hall of Fame inductee was hired by the Sparks as head coach on Dec. 14, 2010, after spending two years with the Minnesota Lynx. Last year, she guided Los Angeles to the 11th WNBA Playoff appearance in franchise history despite losing star forward Candace Parker to a shoulder injury just 10 games into the season.

Gillom spent the 2008 season as an assistant coach for the Minnesota Lynx before being elevated to interim head coach of the Lynx three days before the start of the 2009 season. She compiled a 14-20 record with Minnesota, but lost star forward Seimone Augustus six games into the season. Not only did she become a WNBA head coach in 2009, but Gillom was also inducted into the Women's Basketball Hall of Fame on June 13, 2009, her 45th birthday.

Gillom began her coaching career in 2004 with the girl's basketball team at Xavier College Preparatory, a private high school in Phoenix. During her six years as head coach, Gillom has compiled a 130-25 record (.839 winning percentage).

Gillom - one of the first players signed by the WNBA - played

seven seasons in the league, six with the Phoenix Mercury before a final season with the Sparks in 2003. She led the Mercury to three playoff berths (1997, 1998 and 2000), and reached the 1998 WNBA Finals, losing to the Houston Comets.

Gillom retired from the WNBA in 2003 with career averages of 13.4 points and 4.5 rebounds per game. Her best season came in 1998, posting career-high averages of 20.8 points and 7.3 rebounds per game.

The league's 2002 Kim Perrot Sportsmanship Award recipient, Gillom participated in the inaugural WNBA All-Star Game in 1999 and was also named to the 1997 All-WNBA first team and 1998 All-WNBA second team. She was named USA Basketball's 1985 Female Athlete of the Year and collected a total of six gold medals including the 1988 Olympic Games, plus one silver medal as a member of USA Basketball.

Collegiately, Gillom played for former Houston Comets coach Van Chancellor at Mississippi, where she was the 1986 Southeastern Conference (SEC) Female Athlete of the Year. A 1986 Kodak All-American, Gillom earned 1986 NCAA Midwest Regional MVP and 1985 NCAA All-Mideast Regional honors and was a four-time All-SEC first team selection. She led the Lady Rebels in scoring her final three seasons and finished (behind her sister Peggie) as Ole Miss' all-time second leading scorer with 2,186 points. During her four-year Ole Miss career, Gillom helped her teams to a 103-23 record with four NCAA Tournament appearances, including two Sweet 16s (1983, 1984) and two trips to the Elite Eight (1985, 1986) plus three SEC West titles.

Gillom was named one of Arizona's top athletes of the 20th century (No. 74). The Gillom's Sports Center for Women's Athletics at Ole Miss is named in recognition of Jennifer and her sister Peggie.

Gillom also enjoyed a lengthy professional career overseas prior to joining the WNBA, playing for teams in Italy, Greece, Spain and Turkey. Spending most of her time in Italy, Gillom played in Ansona, Messina, Milan and Taranto and was selected to several Italian League All-Star teams.

SANDY BRONDELLO



A fresh face on the Sparks' coaching staff is Sandy Brondello, who boasts 11 total years of WNBA experience as a player and coach and has also competed internationally at the highest levels.

Brondello comes to Los

Angeles after serving as the San Antonio Silver Stars' head coach in 2010, guiding them to a Western Conference Semifinal berth. Previously she served as an assistant in San Antonio for five years (2005-2009), helping the team earn its first Western Conference Championship and trip to the WNBA Finals in 2008.

A WNBA veteran, she played five seasons with the Seattle Storm (2003), Miami Sol (2001-02) and the Detroit Shock (1998-99), averaging 11.4 points and 2.3 assists in 155 career games. Brondello played in the inaugural WNBA All-Star Game in 1999, and ranks fourth in league history with her 41.0% career threepoint percentage.

The native Australian played for the Australia National Team for 18 years and is a four-time Olympian. She is a two-time silver medalist (2000 and 2004) and took home a bronze medal at the 1996 Olympics in Atlanta. She also represented Australia at the 1988 Olympics, while in 1992 Brondello was named the Australian International Player of the Year. She helped Australia bring home the bronze medal from both the 1998 and 2002 FIBA World Championships and also competed at the 1994 and 1990 World Championships and the 1990 Goodwill Games.

Prior to playing in the WNBA, Brondello played in the Women's National Basketball League (WNBL) in Australia from 1986-96, earning league MVP acclaim in 1995. She also played in Germany for BTV Wuppertal from 1992-2002, helping the team win 10 German Cup Championships. In 1996, Brondello was named the European Cup MVP after leading Wuppertal to the European Cup title and earned three European Cup All-Star selections1994, 1996 and 1997.

Brondello earned a degree in teaching from the University of Western Sydney in 1990. She and Lange have a four-year-old son, Brody Max Lange, and welcomed Jayda Grace Lange to their family on May 31, 2010.

JOE BRYANT Joe "Jellybean" Bryant



returns to Los Angeles for his second tour of duty as a member of the Sparks' coaching staff.

Bryant first joined the Sparks in 2005 as an assistant coach, and was

promoted to head coach over the final five games of that season. He made an immediate impact as the team posted a 4-1 record over that span and gualified for the Western Conference Semifinals.

The following year, Los Angeles finished atop the Western Conference at 25-9 - the second-best record in the league and reached the Conference Finals. Bryant was at the helm of the Sparks as Lisa Leslie earned her third and final WNBA MVP award in 2006.

Most recently, Bryant served as head coach of Raru Kamuy Hokkaido, a Japanese first division men's team, and taught at a private basketball academy in Japan. Since 2006 he's also held head coaching positions with the Tokyo Apache and Italy's Sebastiani Rieti. Bryant's coaching experience began as an assistant coach at his alma mater, LaSalle University in 1993, and continued with head coaching positions in the American Basketball Association (Las Vegas Rattlers and Boston Frenzy) and in the Slamball league.

In 1975, Bryant was the 14th overall selection in the NBA Draft by Golden State Warriors and was traded before the season to his hometown Philadelphia 76ers, where he played three seasons. Bryant headed back to the West Coast when he was traded by the 76ers to the San Diego Clippers, for whom he played from 1980-82. After a final NBA season with the Houston Rockets in 1983, Bryant continued his career in Italy for eight years in both the A1 and A2 Leagues.

Bryant and his wife Pam have two daughters, Sharia and Shayla, while their son Kobe has led the Los Angeles Lakers to five NBA Championships in his 15-year NBA career.



15 15 15 1	INNE					
		$\langle \rangle$	\bigcirc			
		(\sim /	
		//			\rightarrow	/
		1.				
_	9	ン 🛯	II SCHE			
	1/N	X	ALL XXIX	$\langle \mathbf{N} \rangle = \langle \mathbf{N} \rangle$	XIVI	1
		X		H	$< \times \vee$	
	JUNE	- \		\mathcal{X}	$\setminus X$	
	FRI	3	MINNESOTA	8:00PM	PRIMETICKET	
	SUN	5	@MINNESOTA	12:30PM	PRIMETICKET	
	FRI	10	PHOENIX	7:30PM	FULLE TONET.	
	SUN	19	SEATTLE	5:30PM	PRIMETICKET.	
	TUE	21	NEW YORK	7:00PM	ESFTI 2	
	FRI	24	@SAN ANTONIO	5:00PM		
	SUN	26	<u>@NEW YORK</u>	I:00PM		
		28	@CONNECTICUT	<u>5:00PM</u>	ESPN 2	
	TUE	5	@PHOENIX	6:00PM	ESPN 2	
	SAT	9	@SEATTLE	7:00PM		
	TUE	12	@SAN ANTONIO	5:00PM	PRIME TICKET.	
					PROMISTICAET.	
		15	@TULSA	5:00PM		
	SUN	17	WASHINGTON	5:30PM		
	MON	18	SAN ANTONIO	7:30PM		
	TUE	26	@MINNESOTA	5:00PM		
	THU	28	@ATLANTA			
	SAT	30	@CHICAGO	5:00PM		
	SUN	3	@INDIANA	3:00PM		
	AUG					
	WED	2	CONNECTICUT	12:00PM		
		3 7	CONNECTICUT			
	SUN		MINNESOTA	5:30PM		
	TUE	9	TULSA	7:30PM	PRIMETICKET	
	FRI	12	PHOENIX	7:30PM		
	TUE	16	ATLANTA	7:30PM	PRIMETICKET	
	THU	18	INDIANA	7:30PM		
	SAT	20	@MINNESOTA	5:00PM		
	SUN	21	@TULSA	4:00PM		
	TUE	23	@WASHINGTON	4:00PM		
1111	FRI	26	TULSA	7:30PM		
	SUN	28	@SEATTLE	6:00PM	ESFN 2	
	TUE	30	SEATTLE	7:30PM	PRIMETICKET	
	▐▐▌▓▃▟▓▌					
	I SEPT			7.0001		
	SAT	3	@PHOENIX	7:00PM	PD///	
PLES	TUE	6	SAN ANTONIO	7:30PM	PRIMETICKET	WNBA
**	FRI	9	TULSA	7:30PM		
	SAT	10	CHICAÇO	7:30PM		
nter	*ALL TIME	SPST *A	LL DATES AND TIMES SUBJECT TO CHA	NGE HOME	AWAY	



NEED TO CLEAN UP?

THE BAGSTER® BAG CAN DALLE DONN Get started at thebagster.com to find your participating home improvement retailer.



The Bagster bag is provided by WM Bagoo, LLC, is Waste Management company. Collection services provided by a local operating subsidiary of Waste Management, Inc. Bagster®, Dumpster in a Bag®, BUY, FLL, GONE,®, and Tale It On[™] are marks of WM Bagoo, LLC.



RADIO AND TV ROSTER

#6

JENNA O'HEA

6-1/174

AUSTRALIA

ROOKIE

#20

KRISTI TOLIVER

5-7/130

MARYLAND

3rd WNBA Season

3rd WNBA Season



#1 NATASHA LACY 5-10/165 TEXAS-EL PASO 2nd WNBA Season





#14 LINDSAY WISDOM-HYLTON 6-2/186 PURDUE



#30 LATOYA PRINGLE 6-3/170 NORTH CAROLINA 3rd WNBA Season



#45 NOELLE QUINN 6-0/175 UCLA 5th WNBA Season



#16 EBONY HOFFMAN 6-2/215

USC 8th WNBA Season



#32 TINA THOMPSON 6-2/178 USC 15th WNBA Season







#42 JANTEL LAVENDER 6-4/220 OHIO STATE ROOKIE

Pronnunciation Guide

Ticha Penicheiro......TEE-sha Pen-ih-CHAIR-oh DeLisha Milton-Jones......Du-LEE-sha Jenna O'Hea......OH-HAY Jantel Lavender.....Jan-TEL




#8

DELISHA MILTON-JONES

6-1/185

#21 TICHA PENICHEIRO 5-11/146 OLD DOMINION 14th WNBA Season



TINA THOMPSON



BIOGRAPHY Pro: 2011 (Los Angeles): The WNBA's all-time leader in scoring and games played, Tina Thompson returns for her third year on the Sparks and 15th in the league... The Southern California native is the only player to play all 14 previous WNBA seasons.

2010 (Los Angeles): Surpassed Lisa Leslie's career total of 6,263 points during a 23-point outing on Aug. 8 vs. San Antonio to become the WNBA's all-time scoring leader...Record came on a 16-footer with 5:01 left in the third guarter...Ranked ninth in the WNBA in points per game (16.6), total points (548.0) free throw percentage (0.90) and three-point field goals made (57.0)... Became the second player in WNBA history to record 6,000 career points on June 18.

2009 (Los Angeles): Named to her ninth All-WNBA Team...Played and started in all 34 regular season Sparks games...Averaged 13.0 points, 5.9 rebounds and 2.3 assists per game.

2008 (Houston): Became just the second player in history to reach the 5.000 point milestone...Ranked seventh in points per game (17.6) with 511 total points and tenth in rebounds per game (7.0) with 203 total rebounds.... Earned her second gold medal while representing the United States at the Summer Olympics in Beijing.

2007 (Houston): Named second team All-WNBA... Ranked third in total points (617) and sixth in points per game (18.7)...Ranked eighth in rebounds per game (6.7) and total rebounds (222).

2006 (Houston): Named to the WNBA All-Decade Team...Tallied her 4.000th career point...Ranked seventh in points per game (18.7) in 21 games played...Averaged 5.6 rebounds and 2.2 assists per game.

2005 (Houston): Thompson averaged 10.1 points. 3.8 rebounds and 1.5 assists in 15 games played... Missed the beginning of the season after giving birth to her son Dyllan in May.

2004 (Houston): Thompson was named First Team All-WNBA...Ranked second in points per game (20.0) and sixth in total points (520)... Averaged 6.2 rebounds per game and had 154 total rebounds...Earned a gold medal while representing the United States at the Summer Olympics in Athens.

2003 (Houston): Thompson become the second player in WNBA history to reach 3,000 point milestone...Ranked sixth in points per game (16.9) and eighth in total points (472)... Averaged 5.9 rebounds per game in 28 games played.

2002 (Houston): Thompson was named Second Team All-WNBA...Ranked seventh in points per game (16.7) and had 485 total points...Ranked

THOMPSON



PERSONAL FACTS

Forward POSITION 6'2" HEIGHT WEIGHT 178 February 10, 1975 DATE OF BIRTH College USC YEARS PRO 14

sixth in rebounds per game (7.5) and had 217 total rebounds.

2001 (Houston): Thompson was named second team All-WNBA...Ranked third in points per game (19.3) and fourth in total points (579)...Ranked sixth in rebounds per game (7.8) and ninth in total rebounds (233).

2000 (Houston): Thompson was named Second Team All-WNBA...Ranked fifth in rebounds per game (7.7) and total rebounds (245)...Ranked sixth in points per game (17.7) and seventh in total points (550).

1999 (Houston): Thompson was named Second Team All-WNBA... Averaged 12.2 points, 6.4 rebounds... Ranked ninth in total blocks (32) and tenth in blocks per game (1).

1998 (Houston): Thompson was named First Team All-WNBA...Ranked sixth in rebounds per game (7.1) and seventh in total rebounds (192)... Ranked eighth in blocks per game (.93) and total blocks (25)... Averaged 12.7 points per game.

1997 (Houston): Thompson was the first draft pick in WNBA history...Named First Team All-WNBA...Ranked fifth in total blocks (28) and sixth in blocks per game (1)...Finished seventh in rebounds per game (6.6) and total rebounds (184)... Ranked ninth in points per game (13.2) and total points (370).

College: Attended the University of Southern California... A three-time All-Pac 10 selection at USC, Thompson was a second-team All-American as a senior in 1997...Finished fifth on the school's career lists in scoring (2,248 points) and rebounding (1,168), and helped USC to three NCAA tournaments and one Elite Eight appearance, the latter as a freshman in 1994.

Personal: Full name is Tina Marie Thompson...Born on February 10, 1975, in Los Angeles, California...Has a son, Dyllan...Her older brother, Tommy Thompson, Jr. got her started in basketball when she was nine and she followed him to the local recreation center to play. ... Has several game-day superstitions, including taking a shower after shootaround, taking a 45-minute nap, wearing lipstick to play every game and dressing in a specific order...Attended the same high school (Inglewood's Morningside) as former Los Angeles Sparks center Lisa Leslie.

REGULAR SEASON

SEASON TEAM G MINS EGM EGA EG% ETM ETA ET% 3PTM 3PTA 3PT% ORER DRER TRER R/G AST A/G PE DO STI BLK PTS AVG 1997 HOU 28 885 133 318 .418 67 80 .838 37 100 .370 67 117 184 6.6 32 1.1 107 1 21 28 370 13.2 1998 HOU 27 874 121 289 419 63 74 851 37 103 359 65 127 192 7.1 24 0.9 89 0 31 25 342 12.7 1999 HOU 32 1074 142 339 419 68 87 782 39 111 .351 67 139 206 6.4 28 0.9 95 0 31 31 391 12.2 2000 HOU 32 1087 191 407 .469 103 123 .837 55 132 .417 68 177 245 7.7 48 1.5 88 0 47 25 540 16.9 44 150 .293 84 2001 HOLL 30 1102 199 528 .377 137 163 .840 149 233 7.8 58 1.9 74 0 29 2002 HOU 29 1052 176 408 .431 93 113 .823 40 108 .370 67 150 217 7.5 62 2.1 76 0 25 20 485 16.7 2003 HOU 28 974 176 426 .413 81 104 .779 39 114 .342 39 126 165 5.9 47 1.7 65 0 18 23 472 16.9 2004 HOU 26 943 180 448 .402 116 147 .789 44 108 .407 44 113 157 6.0 48 1.8 68 0 22 23 520 20.0 2005 HOU 15 439 62 150 .413 16 21 .762 12 40 .300 17 40 57 3.8 22 1.5 32 0 12 4 152 101 2006 HOU 21 696 139 304 .457 74 92 .804 40 96 .417 31 87 118 5.6 47 2.2 53 0 20 13 392 18.7 2007 HOU 34 1234 208 495 .420 171 205 .834 52 130 .400 65 164 229 6.7 94 2.8 62 0 29 23 639 18.8 2008 HOU 30 1074 188 456 .412 110 128 .859 56 139 .403 48 160 208 6.9 64 2.1 74 0 33 20 542 18.1 2009 LA 34 1182 152 395 .385 85 98 .867 52 141 .369 46 153 199 5.9 78 2.3 71 0 26 24 441 13.0 LA 33 1095 198 444 .446 95 109 .872 57 162 .352 63 143 206 6.2 60 1.8 98 2 38 24 548 16.6 2010

TOTALS 399 13711 2265 5407 .419 1279 1544 .828 604 1634 .370 771 1845 2616 6.6 712 1.8 1052 3 382 305 6413 16.1

TICHA PENICHEIRO



BIOGRAPHY

Pro: 2011 (Los Angeles): Penicheiro begins her 14th WNBA season and second with the Sparks as the league's all-time leader in steals (728), assists (2,398) and assists per game (6.0)...Four-time WNBA All-Star from

1999-2002...Played in her native Portugal this offseason (Alges)...Averaged 9.2 points, an impressive 8.6 rebounds and 5.8 assists...Ranked first in Portugal in assists.

2010 (Los Angeles): Averaged 4.9 points and league-best 6.9 assists per contest in her first season as a Spark... Also ranked first in assists per 40 minutes (10.4) and total assists with 220... Ranked second in the league in assist-to-turnover ratio (3.1).

2009 (Sacramento): Posted averages of 4.9 points and 5.2 assists per game in her final season with the Monarchs.

2008 (Sacramento): Averaged 8.6 points, 3.0 rebounds, 5.2 assists and 2.0 steals in 24.7 minutes per game...Started 32 of 33 contests...Became the first player in WNBA history to record 2,000 career assists...Became the WNBA's all-time leader in steals.

2007 (Sacramento): Averaged 5.7 points, 2.6 rebounds, 4.5 assists and 1.5 steals in 23.7 minutes per game.

2006 (Sacramento): Named to the WNBA All-Decade Team ...Ranked ninth in the WNBA in steals per game and total steals (58)... Named to WNBA's All-Decade Team.

2005 (Sacramento): Helped lead the Monarchs to the team's only WNBA Championship...Ranked sixth in WNBA in total assists (149).

2004 (Sacramento): Ranked fourth in WNBA in total assists (163).

2003 (Sacramento): Set a new WNBA/careerhigh with 10 steals on July 10 ...Earned the 2003 WNBA Cascade Dish & Assist Award

2002 (Sacramento): All-WNBA Second Team honoree after averaging 8.0 assists per game, which still ranks as her career-high...2.7 steals per game were her personal best in a single season...Passed the 1,000 mark in total assists in her career

total assists in her career



PERSONAL FACTS

 Position
 Guard

 HEIGHT
 5'11"

 WEIGHT
 146

 DATE OF BIRTH
 Septen

 College
 Tennes

 YEARS PRO
 13

5'11" 146 September 18, 1974 Tennessee 13

2001 (Sacramento): Ranked first in WNBA in assists per game, 10th in steals per game...Ranked first in WNBA with 192 total assists, despite missing eight contests.

2000 (Sacramento): Led the WNBA in assists and finished fourth in steals...she named to the 2000 Western Conference All-Star Team as a starter...Recorded her 500th career assist at Seattle (6/15)

1999 (Sacramento): Named First-Team All-WNBA after averaging 7.3 ppg, 4.8 rpg, 7.1 apg, 2.1 spg in 35.0 mpg, starting all 32 games ...Led the WNBA in assists for the second straight season...Ranked third in minutes and sixth in steals...Participated in inaugural WNBA All-Star Game.

1998 (Sacramento): Selected second overall in the 1998 WNBA Draft by the Monarchs...Finished third in Rookie of the Year balloting after averaging 6.3 ppg...Led the WNBA in assists per game with 7.5...Averaged 2.2 steal per game for fourth in league...Recorded 10 or more assists eight times.

College: Penicheiro led Old Dominion to the 1997 NCAA Championship game...During her Lady Monarchs career, collected 1,304 points, finished as ODU's all-time steal leader with 591, and ranked second all-time in assists with 939... As a senior, earned the Wade Trophy as the nation's top player and was a two-time Kodak First Team All-American (1997 and 1998)...Completed degrees in communications and interdisciplinary studies.

Personal: Full name is Patricia Nunes Penicheiro... Her Father, Joao, was a former basketball player and now coaches her older brother, Paulo, who plays professionally in Portugal...Became an aunt during the 2008-09 off-season as her brother and his wife welcomed their first child, Joao Miguel.

SEASON	TEAM	G	MINS	FGM	FGA	FG%	FTM	FTA	FT%	3PTM	3PTA	3PT%	OREB	DREB	TREB	R/G	AST	A/G	PF	DQ	STL	BLK	PTS	AVG
1998	SAC	30	1080	55	165	.333	70	109	.642	10	43	.233	13	128	141	4.7	224	7.5	90	1	67	3	190	6.3
1999	SAC	32	1120	71	222	.320	87	131	.664	6	38	.158	29	126	155	4.8	226	7.1	87	1	67	5	235	7.3
2000	SAC	30	936	68	185	.368	62	107	.579	10	50	.200	12	77	89	3.0	236	7.9	71	1	70	6	208	6.9
2001	SAC	23	744	42	124	.339	49	64	.766	11	42	.262	6	80	86	3.7	172	7.5	58	1	40	8	144	6.3
2002	SAC	24	853	60	159	.377	75	103	.728	8	32	.250	7	95	102	4.3	192	8.0	49	0	64	1	203	8.5
2003	SAC	34	1089	62	205	.302	44	76	.579	15	60	.250	29	90	119	3.5	229	6.7	76	1	61	1	183	5.4
2004	SAC	33	970	63	178	.354	50	70	.714	23	68	.338	14	88	102	3.1	163	4.9	64	0	64	2	199	6.0
2005	SAC	34	927	54	172	.314	79	100	.790	8	41	.195	8	89	97	2.9	149	4.4	64	0	48	б	195	5.7
2006	SAC	34	848	58	171	.339	61	77	.792	6	31	.194	10	81	91	2.7	116	3.4	56	0	58	2	183	5.4
2007	SAC	32	757	59	188	.314	60	73	.822	3	14	.214	18	65	83	2.6	144	4.5	59	1	49	1	181	5.7
2008	SAC	33	856	83	222	.374	110	136	.809	8	28	.286	19	80	99	3.0	172	5.2	80	1	67	4	284	8.6
2009	SAC	30	724	45	139	.324	57	70	.814	1	9	.111	12	69	81	2.7	155	5.2	45	0	30	4	148	4.9
2010	LA	32	843	48	117	.410	59	72	.819	1	9	.111	17	110	127	4.0	220	6.9	57	0	43	2	156	4.9
TOTALS		401	11748	768	224.7	347	863 1	1188	726	110	465	237	194	1178	1372	3.4	7398	60	856	7	728	45	2509	63

DELISHA MILTON-JONES





Pro: 2011 (Los Angeles): After a stellar off-season overseas, Milton-Jones begins her 13th season in the league and 10th overall with the Sparks... Ranked second in the Czech League with 19.4 points per game - scoring in

FARMERS

double-figures all but once – as well as fifth in rebounding (7.6 rpg).

2010 (Los Angeles): Ranked 12th in the WNBA in total points (522) while averaging a career-high 15.4 ppg...Eclipsed 4,000 career points on Aug. 20 against Minnesota.

2009 (Los Angeles): Averaged 10.2 points, 4.8 rebounds, 2.2 assists and 1.2 steals per game... Started, 33 games, missing one.

2008 (Los Angeles): Ranked 15th in the league in rebounds per game (6.3)... Averaged 13.9 points and 1.1 steals in 31 games with the Sparks...Acquired in a trade with the Washington Mystics... Earned her second gold medal while representing the United States at the Summer Olympics in Beijing.

2007 (Washington): Eclipsed the 3,000 point milestone...Named a Western Conference All-Star...Ranked seventh in the league and tied a career high in blocks per game (1.1)...Finished second on the Mystics in points (13.4), rebounds (6.4) and steals (1.53) per game

2006 (Washington): Averaged 14.6 points per game...Ranked second on Mystics in points and steals (1.52) per game... In 23 contests, she averaged 4.9 rebounds

2005 (Washington): Eclipsed 2,000 point milestone in first season with Washington... Ranked seventh in the league and career high in steals per game (1.73)...Ranked second on Mystics in points (11.9) and rebounds (5.2) per game

2004 (Los Angeles): Played 19 games before spraining MCL...Averaged 9.8 points and 4.7 rebounds per game before the injury

DeLISHA **MILTON-JONES**



PERSONAL FACTS

Forward POSITION HEIGHT WEIGHT DATE OF BIRTH College 12 YEARS PRO

6'1" 185 September 11, 1974 Florida

2003 (Los Angeles): Ranked eighth in the league and led the Sparks in steals per game (1.58)...Recorded a career high 7.1 rebounds per game...Averaged 13.4 points in 31 games

2002 (Los Angeles): Led the Sparks with 1.56 steals per game... Averaged 11.3 points and 6.6 rebounds in 32 games.

2001 (Los Angeles): Led the Sparks steals per game (1.53)...Recorded a career high 1.1 blocks per game...Averaged 10.3 points and 5.3 rebounds in 32 games

2000 (Los Angeles): Named a Western Conference All-Star... Averaged 11.8 points, 6.1 rebounds and 2.1 assists in 32 games... Earned a gold medal while representing the United States at the Summer Olympics in Sydney.

1999 (Los Angeles): Started all 32 games as a rookie... Averaged 9.9 points with a 0.530 field goal percentage... Notched 5.5 rebounds, 1.6 assists and 1.5 steals

College: During her collegiate career at Florida, Jones helped the Gators to a 91-34 record and four NCAA tournaments, highlighted by a 1997 Elite Eight appearance...Received the 1997 Wade Trophy as the nation's top female basketball player...Was a 1997 All-America selection while averaging 19.4 points and 8.8 rebounds per game ... Two-time first-team All-SEC selection in 1996 and 1997, a second-team selection in 1995, and a Freshman All-SEC choice in 1994...Earned her degree in sports management with a minor in mass communications.

Personal: Nicknamed "Sunshine" because she's always smiling...Can play the piano by ear, but can't read music...Has an 84-inch wingspan, which is equal to that of someone who is 7 feet tall...Likes to cook, clean and play tennis...Became the second woman to coach a men's professional basketball team when, in 2005, she took over the ABA's Los Angeles Stars... Appeared in the 2000 film Love and Basketball...Credits Florida coach Carol Ross for helping her basketball development.

REGULAR SEASON

SEASON TEAM G MINS FGM FGA FG% FTM FTA FT% 3PTM 3PTA 3PT% OREB DREB TREB R/G AST A/G PF DQ STL BLK PTS AVG 1999 LA 32 835 125 236 .530 68 86 .791 0 1 .000 60 116 176 5.5 50 1.6 112 0 47 17 318 9.9 2000 LA 32 983 150 293 .512 76 102 .745 2 8 .250 55 139 194 6.1 68 2.1 124 3 44 29 378 11.8 2001 LA 32 938 134 296 .453 50 63 .794 12 35 .343 71 98 169 5.3 68 2.1 101 0 49 29 330 10.3 2002 LA 32 966 132 271 .487 77 104 .740 21 50 .420 65 146 211 6.6 45 1.4 122 3 35 362 11.3 2003 LA 31 1086 139 328 .424 115 143 .804 23 61 .377 59 161 220 7.1 64 2.1 109 3 49 41 416 13.4 11 37 .297 35 55 90 4.7 31 1.6 63 1 23 10 186 9.8 2004 LA 19 604 65 161 .404 45 62 .726 2005 WAS 33 1069 138 331 .417 79 99 .798 39 119 .328 45 127 172 5.2 58 1.8 117 4 57 18 394 11.9 2006 WAS 23 675 125 265 .472 51 63 .810 34 79 .430 23 89 112 4.9 48 2.1 87 2 2007 WAS 34 1141 165 473 .349 98 116 .845 28 119 .235 45 172 217 6.4 55 1.6 107 2 52 38 456 13.4 2008 LA 31 1016 165 344 .480 72 93 .774 29 81 .358 64 132 196 6.3 73 2.4 109 0 34 18 431 13.9 2009 LA 33 1043 129 322 .401 56 74 .757 24 82 .293 51 106 157 4.8 71 2.2 84 1 41 8 338 10.2 2010 LA 34 1096 193 411 .470 110 127 .866 26 82 .317 34 127 161 4.7 86 2.5 107 0 37 22 522 15.4

TOTALS 366 11453 1660 3731 .445 897 1132 .792 249 754 .330 607 1468 2075 5.7 717 2.01242 19 518 282 4466 12.2

EBONY HOFFMAN



BIOGRAPHY

Pro: 2011 (Los Angeles): After winning a state title at Narbonne High in Harbor City, Calif., and then playing collegiately at USC, Hoffman is excited to return home to Southern California...This off-season she averaged over

26 points and nine boards per game with the Zhejiang Province Chozhou Bank Golden Bulls in China... Played in the league's All-Star Game.

2010 (Indiana): Averaged 8.0 points and 4.2 rebounds while helping lead the Fever to the Eastern Conference Semi-finals... Ranked 18th in the WNBA in Steals Per Turnover (0.8)...Started 33 of 34 contests...Left Indiana ranked second in franchise history in rebounds (1,112).

2009 (Indiana): One of just two Fever players to start all 34 games, Hoffman averaged 9.9 points, 5.9 rebounds, 1.68 steals and 1.5 assists per game...On June 26 at New York, Hoffman had 17 points and tied a career-high with 14 rebounds...Led

SPALDI

1

the Fever with a career best 89.6 percent shooting from the free-throw line...Ranked fifth in the WNBA in free throw percentage and she was ninth in the WNBA in steals... Posted a career-high 57 steals to help Indiana become the first team in league history with four players to post 50+ steals.

2008 (Indiana): Averaged 10.4 points and a team-leading 7.8 rebounds per game while earning the WNBA Most Improved Player Award... Registered career-highs in points, rebounds, assists and steals per game... Finished fifth in the WNBA in rebounding average (7.8) and second with a 45.6 percent 3-point shooting percentage.

2007 (Indiana): Averaged 4.2 points and 4.0 rebounds per game playing in all 34 contests...Started 10 games...In 24 games off the bench, she averaged 4.8 ppg and shot nearly 50 percent (.494) from the floor... Blocked 16 shots, including nine in the last 10 games.

2006 (Indiana): Started 33 of 34 games while averaging 6.4 points and 5.7 rebounds per contest...Recorded the first double-double of her career with a 13-point, 13-rebound effort while coming off the bench in the season opener against Detroit on May 20...Started

EBONY

HOFFMAN



PERSONAL FACTS

PositionForwardHEIGHT6'2"WEIGHT215DATE OF BIRTHAugust 27, 1982COLLEGEUSCYEARS PRO7

every game thereafter, and nearly doubled her point and rebound production from either of her previous seasons.

2005 (Indiana): Averaged 15.1 mpg and played in 33 games while averaging 3.6 ppg and 2.9 rpg...Saw her playing time increase as she provided consistent relief of Natalie Williams in the post...Scored a career-high 16 points in the Fever's overtime win vs. Detroit, 6/15...Added a season-high seven rebounds to lead the Indiana bench against the Shock.

2004 (Indiana): Played in 30 games as a rookie while averaging 2.0 ppg and 2.9 rpg...Started 13 games...Ranked fifth in the WNBA with an average of 10.4 rebounds per 40 minutes – second among all rookies.

College: As a senior in 2003-04, led USC in scoring (14.7 ppg) and rebounding (8.1 rpg)...Earned her second-straight Kodak/WBCA All-Region honor, as well as her third-straight All-Pac-10 First Team honor. .. In 2002-03, averaged a team-leading 16.3 ppg, 9.8 rpg, 2.3 spg and 1.1 bpg...Posted 2.3 apg and shot 76.0 percent from the line. 2001-02, She led the team with 8.9 rpg, 1.3 bpg and 2.4 spg...Finished second on the team in scoring, averaging 14.9 ppg on 45.2 percent FG shooting... As a freshman in 2000-01, started 26 of 28 games...Led the team in scoring (12.5 ppg) and rebounding (8.0 rpg) - the first USC freshman to do so since Lisa Leslie in 1991.

Personal: Full name is Ebony Vernice Hoffman...Married Ronald Cass on Oct. 20, 2007, in Los Angeles, with former teammate Tamika Catchings as her maid of honor...The daughter of Floyd and Marsha Hoffman...Has one sister, Erika, and one brother, Elliot, whom she refers to as her "inspiration" and "motivation" to excel on the basketball court...Commonly known as "Big Dog."

SEASON	TEAM	G	MINS	FGM	FGA	FG%	FTM	FTA	FT%	3PTM	3PTA	3PT%	OREB	DREB	TREB	R/G	AST	A/G	PF	DQ	STL	BLK	PTS	AVG
2004	IND	30	334	26	83	.313	3	4	.750	5	17	.294	34	53	87	2.9	21	0.7	51	1	15	5	60	2.0
2005	IND	33	497	47	116	.405	25	30	.833	1	2	.500	34	63	97	2.9	16	0.5	59	0	21	10	120	3.6
2006	IND	34	854	82	208	.394	54	70	.771	0	8	.000	73	120	193	5.7	46	1.4	104	1	37	16	218	6.4
2007	IND	34	582	57	128	.445	28	34	.824	2	5	.400	40	97	137	4.0	26	0.8	69	0	21	18	144	4.2
2008	IND	33	1013	141	303	.465	34	41	.829	26	57	.456	94	164	258	7.8	61	1.8	121	3	47	26	342	10.4
2009	IND	34	1005	122	313	.390	69	77	.896	25	72	.347	56	143	199	5.9	52	1.5	106	3	57	12	338	9.9
2010	IND	34	815	106	267	.397	34	40	.850	26	82	.317	44	100	144	4.2	43	1.3	91	1	40	13	272	8.0
TOTALS		232	5100	581	1418	.410	247	296	.834	85	243	.350	375	740	1115	4.8	265	1.1	601	9	238	100	1494	6.4

NOELLE QUINN



BIOGRAPHY

Pro: 2011 (Los Angeles): Noelle Quinn, a Southern California native, begins her third year with the Sparks less than 160 points shy of the 1,000 career point milestone...Played for Russian powerhouse Spartak MR Vidnoe this offseason...Averaged 6.1 points, 2.9 rebounds and 1.8 assists in domestic play and 5.9 points, 3.8 boards and 2.0 assists in the

EuroLeague...Finished runners-up in both competitions.

2010 (Los Angeles): Averaged career highs in points (10.2), rebounds (4.0) and minutes (32.5)... Ranked fifth in the WNBA in total minutes (1104.0) and ninth in three-point field-goal percentage (40.2%)...Scored a career-high 24 points vs. New York on June 29.

2009 (Los Angeles): Averaged 8.4 points, 3.6 rebounds, 3.5 assists in 27.3 minutes per game... Played in 34 games, starting in nine of them.

2008 (Minnesota): Averaged 3.6 points, 2.2 rebounds, 2.5 assists in 16.7 minutes per game... Recorded a season high eight assists vs. Atlanta July 9...Started 25 games for the Lynx, where Jennifer Gillom was an assistant coach.

2007 (Minnesota): Missed part of rookie season with injury...Grabbed a career high 14 assist vs. San Antonio on Aug. 19... Averaged 2.8 points, 2.6 rebounds, 4.4 assists in 19.7 minutes per game.

College: In 2006-07 Quinn was one of 12 finalists for the State Farm Wade Trophy as a UCLA senior... Named to the WBCA/Kodak All-Region 8 team... Earned First-Team All-Pac-10 recognition for the third time in her career...Named honorable mention All-America (AP)...Named honorable mention WBCA/Kodak All-America team...Left Westwood with her name on the Bruins' top-10 charts for career points, rebounds and assists, as well as eight other categories...In 2005-2006 she earned honorable mention AP All-America status...Was one of 30 mid-season finalists for the Naismith Trophy...In 2004-2005 she was a top 20 finalist for the John R. Wooden Award and honorable mention All-Pac-10 selection...Invited

NOELLE OUINN





PERSONAL FACTS

Guard POSITION HEIGHT 6'0" WEIGHT 175 January 3, 1985 DATE OF BIRTH College UCLA YEARS PRO 4

to the USA Basketball World University Games Trials...In 2003-04, selected Pac-10 Freshman of the Year and first-team All-Pac-10...

Personal: Her full name is Noelle Monique Quinn...Born on January 3, 1985 in Los Angeles...Parents are Eugene Jackson and Golden Quinn...Mother has been a Sparks' season ticket holder since the inaugural WNBA season in 1997... Has one older sister (Elonte)

SEASON	TEAM	G	MINS	FGM	FGA	FG%	FTM	FTA	FT%	3PTM	3PTA	3PT%	OREB	DREB	TREB	R/G	AST	A/G	PF	DQ	STL	BLK	PTS	AVG
2007	MIN	34	670	37	124	.298	15	24	.625	7	38	.184	18	71	89	2.6	148	4.4	40	0	29	13	96	2.8
2008	MIN	32	533	47	118	.398	12	18	.667	10	32	.313	12	57	69	2.2	81	2.5	33	0	21	2	116	3.6
2009	LA	34	929	115	244	.471	30	37	.811	24	77	.312	33	89	122	3.6	118	3.5	59	0	40	11	284	8.4
2010	LA	34	1104	137	309	.443	38	49	.776	35	87	.402	26	109	135	4.0	96	2.8	55	0	35	11	347	10.2
TOTALS		12/	2726	226	705	122	05	170	742	76	224	225	00	276	415	2 1	442	22	107	0	125	27	0/2	62

CANDACE PARKER



BIOGRAPHY

Pro: 2011 (Los Angeles): After a season-ending injury in 2010, Parker looks forward to competing in her first full season since 2008...Now fully healthy, Parker is one of the most dynamic and versatile players in the world...This

off-season, led UMMC Ekaterinburg to its second-straight Russian League title... Averaged 15.9 points and 5.9 rebounds per contest...Named Player of the Year in that country by Eurobasket.com.

2010 (Los Angeles): Played in 10 games before dislocating her left shoulder against the Minnesota Lynx... At the time of her injury, Parker was averaging a career-high 20.6 points and 10.1 boards per game...Team's leading rebounder in each of those 10 contests, and leading scorer seven times.

2009 (Los Angeles): Missed the first month (nine games) of the 2009 WNBA season following the birth of her first child, Lailaa...Named second team All-WNBA...Ranked second on team in scoring with 13.1 points per game...Led the league in rebounds per game (9.8) and blocks per game (2.12)...Ranked second in total blocks (53) . . . Twice named WNBA Player of the Week... Earned the 2009 WNBA Peak Performer Award for rebounding...Selected to play for Team USA in the 2010 FIBA World Championships, but missed competition due t aforementioned shoulder injury.

2008 (Los Angeles): No. 1 pick in the WNBA Draft... Posted 34 points, 12 rebounds and eight assists in her debut... Became the first player to earn WNBA MVP and Rookie of the Year in the same season...This goes without saying, but she was Named First Team All-WNBA and All-Rookie Team...Earn the May and July Rookie of the Month awards...Led all rookies in scoring (18.5 ppg.), rebounding (9.5 rpg.), blocks (2.3 bpg.) and minutes (33.6 mpg.)...Led the league in double-doubles (17), rebounds per game and total rebounds (313)...Ranked second in blocks and fifth in points...Became the second player to dunk during the regular season on June 22 vs. Indiana...She would go on to dunk two nights later vs. Seattle on June 24...Earned a gold medal while representing the United States at the Summer Olympics in Beijing.

College: Attended the University of Tennessee where she led the Lady Vols to consecutive NCAA Championships (2007 and 2008)...Named the

CANDACE PARKER





PERSONAL FACTS

Forward POSITION HEIGHT Weight DATE OF BIRTH College YEARS PRO

6'4" 175 April 19, 1986 Tennessee 3

National Player of the Year in both of those seasons by every major award committee...In 2006-07, she became the youngest woman ever to earn the State Farm Wade Trophy Player of the Year...Two-time Final Four MVP...Also named a WBCA/Kodak All-American as a redshirt freshman in 2005-06, in addition to Second Team AP All-America status... The fastest UT player to reach 1,000 career points... As a freshman vs. Army, became the first female to dunk in an NCAA Tournament game and the first woman to dunk twice in any game... Named the SEC Freshman of the Year, a first-team All-SEC selection in 2005-06...Capped collegiate career with SEC Player of the Year accolades in 2007-08... Earned SEC All-Academic honors. In 2004-05, Parker joined teammate Alex Fuller as the first-ever redshirt freshmen in Lady Vol History while recovering from a pair of surgeries as a prepster...she earned a spot on the Lady Vol Honor Roll and was named to the SEC All-Academic Freshman Team.

Personal: Parker is married to Sheldon Williams, forward for the New York Knicks...Couple has one daughter, Lailaa...Has two brothers, Anthony and Marcus...Anthony is a starting quard for the Cleveland Cavaliers...Born on April 19, 1986 in St. Louis, Mo.... Parents are Larry Parker and Sara Parker.

SEASON	TEAM	G	MINS	FGM	FGA	FG%	FTM	FTA	FT%	3PTM	3PTA	3PT%	OREB	DREB	TREB	R/G	AST	A/G	PF	DQ	STL	BLK	PTS	AVG	
2008	LA	33	1109	231	442	.523	137	187	.733	11	26	.423	84	229	313	9.5	113	3.4	91	2	42	75	610	18.5	
2009	LA	25	815	131	270	.485	61	80	.763	5	24	.208	60	184	244	9.8	64	2.6	53	1	15	53	328	13.1	
2010	LA	10	335	81	162	.500	41	56	.732	3	12	.250	19	82	101	10.1	22	2.2	18	0	10	22	206	20.6	
TOTALS		68	2259	443	874	.507	239	323	.740	19	62	.306	163	495	658	9.7	199	2.9	162	3	67	150	1144	16.8	



KRISTI TOLIVER

LINDSAY WISDOM HYLTON

PERSONAL FACTS

PositionGuardHEIGHT5'7"WEIGHT130DATE OF BIRTHJanuary 27, 1987COLLEGEMarylandYEARS PRO2



BIOGRAPHY

Pro: 2011 (Los Angeles): Kristi Toliver embarks on her second season with the Sparks, focused on being one of the team's leading threats from behind

the arc...Joined Samsun of the Turkish League this offseason...Averaged 12.0 points, 3.1 assists and 2.7 rebounds.

2010 (Los Angeles): Traded to the Sparks from the Chicago Sky on May 13...Averaged career highs in points (8.6), rebounds (2.2) and minutes (20.7)...Totaled 19 points against Atlanta on June 27.

2009 (Chicago): Drafted third overall by the Sky...Played in 27 games off the bench, averagings 7.6 points, 1.4 rebounds and 1.9 assists in 14.3 minutes per game...Scored a total of 205 points...Led all WNBA rookies and was second overall in the WNBA with a 44.4 percent mark from three-point range...Scored a career-best 25 points in a 96-77 win against New York on Aug. 28...Had a career-high seven assists and 22 points in an 86-81 win at Seattle on July 12.

College: Capped her stand-out career at Maryland with First Team AP All-America accolades as senior in 2008-09...Was a Second Team All-American as a junior...Earned similar accolades from the WBCA both years...As a freshman in 2006, nailed a game-tying three-pointer against Duke to send the NCAA Championship game into overtime, eventually leading Maryland's first national title...Broke the ACC's single-season assist record in 2008, a mark which had stood for 28 years.

Personal: Daughter of Peggy Toliver and NBA referee George Toliver...Has an older sister, Carli, who lettered at Lehigh in basketball from 2001-05... Majored in the College of Letters & Sciences...Hobbies include playing jazz on the trumpet.

REGULAR SEASON

SEASON	TEAM	G	MINS	FGM	FGA	FG%	FTM	FTA	FT%	3PTM	3PTA	3PT%	OREB	DREB	TREB	R/G	AST	A/G	PF	DQ	STL	BLK	PTS	AVG	
2009	CHI	27	386	72	159	.453	21	23	.913	40	90	.444	6	31	37	1.4	51	1.9	33	0	10	3	205	7.6	
2010	LA	34	703	105	240	.438	44	54	.815	37	106	.349	23	52	75	2.2	44	1.3	63	2	18	2	291	8.6	
TOTALS		61	1090	177	399	.444	65	77	.844	77	196	.393	29	83	112	1.8	112	1.6	96	2	28	5	496	8.1	



PERSONAL FACTS

 Position
 Forward

 Height
 6'2"

 Weight
 186

 Date of Birth
 May 26, 1986

 College
 Purdue

 Years Pro
 2



BIOGRAPHY

Pro: 2011 (Los Angeles): Enters her third season with the Sparks...Played 11 games this offseason with first-place Elitzur Ramla of the Israeli League... e shooting a blistering 63.8% from the floor.

Averaged 11.9 points and 7.2 rebounds while shooting a blistering 63.8% from the floor.

2010 (Los Angeles): Averaged 4.5 points and 3.4 rebounds per game in 32 total contests...Played an average of 8.3 minutes more per game than her rookie season...Ranked eighth in the league in offensive rebounds per 40 minutes (3.8) and in blocks per 40 minutes (2.0)...Scored a career-high 16 points against the Chicago Sky on Aug. 4.

2009 (Los Angeles): Drafted 13th overall by the Sparks... Averaged 2.4 points and 1.4 boards in her rookie season, appearing in 29 contests.

College: Averaged 13.3 points and 9.2 rebounds per game in her senior season at Purdue (2008-09) after sitting out 2007-08 while recovering from ACL surgery....Named to the All-Big Ten First Team for the second time and the All-Defensive Big Ten team for the third time in her career...Left Purdue as the Boilermakers' all-time leader in rebounds and blocked shots, and ranked second in career double-doubles with 25.

Personal: Full name is Lindsay Marie Wisdom-Hylton...Born May 26, 1986...Parents are Elaine and Antonio Hylton...Has three younger sisters: Kristin, Zoe and Sydney... The Naperville, III., native played alongside current Sparks' teammate Candace Parker in junior leagues before the two attended rival high schools...Served as an assistant coach at Purdue during the 2009-10 season.

REGULAR SEASON

 SEASON TEAM
 G
 MINS
 FGM
 FGA
 FG%
 FTM
 FTA
 FT%
 3PTM
 3PTA
 3PTM
 OREB
 DREB
 TREB
 R/G
 AS
 A/G
 PF DQ
 STL
 BLK
 PTS
 AVG

 2009
 LA
 29
 197
 28
 61
 .459
 12
 19
 .632
 1
 1
 1.000
 14
 27
 41
 1.4
 8
 0.3
 12
 0
 3
 8
 69
 2.4

 2010
 LA
 32
 482
 60
 120
 .500
 24
 34
 .706
 0
 2
 .000
 46
 63
 109
 3.4
 14
 0.4
 50
 0
 18
 24
 144
 4.5

TOTALS 399 13711 2265 5407 .419 1279 1544 .828 604 1634 .370 771 1845 2616 6.6 712 1.81052 3 382 305 6413 16.1

LINDSAY WISDOM-HYLTON



LATOYA PRINGLE

COURTNEY PARIS

PERSONAL FACTS

Forward/Center POSITION 6'3" Height WEIGHT 170 September 11, 1986 DATE OF BIRTH North Carolina College YEARS PRO 2



BIOGRAPHY Pro: 2011 (Los Angeles): Defensive specialist reunites with Coach Jennifer

Gillom, whom she played for as a rookie in 2009...Played in the Turkish

League this off-season, averaging 13.8 points, 8.5 rebounds and 1.9 blocks per game for TED Kayseri...League-leader in blocks, while posting the seventh-highest rebounding average.

2009 (Minnesota): Played in 17 games for the Lynx and averaged 2.2 points and 2.2 rebounds in 9.4 minutes.

2008 (Phoenix): Drafted 13th overall by the Phoenix Mercury in the 2008 WNBA Draft...Saw action in 29 games...Averaged 4.4 points and 3.5 rebounds... ranked fifth in the WNBA in blocked shots (1.52 bpg) and first in the WNBA in blocks per 40 minutes (4.66).

College: Left North Carolina as the school record holder with 336 career blocks...Career-high 14.6 points per game as a senior in 2007-08, with career averages of 8.8 points, 5.7 boards and 2.4 blocks...As a junior in 2006-07, set a singleseason Tarheel record with 121 swats...Started all 38 games for the Tar Heels, establishing school records for games started and games played in a campaign...Her 3.18 blocks per game were good for fifth in the NCAA...Second player in UNC history (Dawn Royster, 1985) to record 100 blocks in a season.

Personal: Born LaToya Antoinette Pringle on Sept. 11, 1986, in Nuremberg, Germany, where her parents were stationed in the Army...Daughter of Reece and Sharon Pringle...Has a younger sister, Shanice (14).

REGULAR SEASON

SEASON	TEAM	G	MINS	FGM	FGA	FG%	FTM	FTA	FT%	3PTM	3PTA	3PT%	OREB	DREB	TREB	R/G	AST	A/G	PF	DQ	STL	BLK	PTS	AVG	
2008	PHO	29	377	43	96	.448	42	51	.824	0	0		52	50	102	3.5	9	0.3	71	0	10	44	128	4.4	
2009	MIN	17	159	13	30	.433	11	15	.733	0	0		14	23	37	2.2	8	0.5	22	0	3	14	37	2.2	
TOTALS		46	536	56	126	.444	53	66	.803	0	0		66	73	139	3.0	17	0.4	93	0	13	58	165	3.6	



PERSONAL FACTS

POSITION Center 6'4" Height 250 WEIGHT DATE OF BIRTH September 21, 1987 COLLEGE Oklahoma YEARS PRO 1



BIOGRAPHY

Pro: 2011 (Los Angeles): California native signed with the Sparks on Feb. 8 and hopes to make an immediate impact...Played with Spanish powerhouse Rivas Ecopolis this offseason... Averaged 9.8 points and 8.5 rebounds per contest.

2010 (Chicago): Spent the preseason with the Chicago Sky after being claimed in Sacramento's dispersal draft.

2009 (Sacramento): Paris started six of 33 games played for the Sacramento Monarchs as a rookie after being drafted seventh overall ... Averaged 4.8 points and 4.1 rebounds in 13.4 minutes per game... Scored a career-high 19 points in a 84-66 a loss to New York...Grabbed a season-high 14 rebounds in an 88-66 season-ending 88-66 win over Minnesota ...Ranked second among WNBA rookies in rebounding.

College: First-ever four-time Associated Press and USBWA All-American while starring at Oklahoma University from 2005-05 through 2008-09... Established 20 NCAA Division I records, including career rebounds (2,034) and career double-doubles (128)...Consecutive double-double streak ended at 112 games...First college basketball player in history -- any gender, any membership, any division -- to reach 2,500 points and 2,000 rebounds...Ended her college career averaging 19.9 points, 14.8 rebounds and 3.3 blocks... Finalist for Naismith Trophy, Wade Trophy and Wooden Award as a senior.

Personal: Born Courtney Lynne Paris in San Jose, Calif. ... Daughter of Lynne Harris and William "Bubba" Paris...Twin sister, Ashley, was played alongside her at OU and was drafted by the Sparks in 2009... Stepfather, Larry Harris, played football at Stanford...Has four brothers (Wayne, David, Austin and Brandon)...Father was an All-Pro for the San Francisco 49ers.

REGULAR SEASON

SEASON TEAM G MINS FGM FGA FG% FTM FTA FT% 3PTM 3PTA 3PT% OREB DREB TREB R/G AST A/G PF DO STL BLK PTS AVG 2009 SAC 33 442 68 132 .515 24 33 .727 0 1 .000 56 78 134 4.1 22 0.7 48 0 11 10 160 4.8

TOTALS 33 442 68 132 .515 24 33 .727 0 1 .000 56 78 134 4.1 22 0.7 48 0 11 10 160 4.8

COURTNEY PARIS



NATASHA LACY

JANTEL LAVENDER

PERSONAL FACTS

POSITION Guard Height 5'10" WEIGHT 165 July 8, 1985 DATE OF BIRTH College Texas-El Paso YEARS PRO 1



BIOGRAPHY

Pro: 2011 (Los Angeles): On February 2, the Sparks announced the free agent signing of Natasha Lacy... Played overseas with Spain's Hondarribia-Irun, and averaged 11.2 points, 5.3 rebounds, 3.1 assists and 2.1 steals per

game...Notched double-digit point totals in 15 separate contests.

2010 (Tulsa): Averaged 6.3 points, 3.5 assists and 2.3 boards per contests...Totaled a career-high 15 points vs. Indiana on 5/29...Started three games for the Shock during her rookie season, making 16 total appearances.

College: In three seasons with TCU and one with Texas El-Paso, Lacy finished with more than 1,300 points, 750 rebounds, 600 assists and 300 steals...Named a 2008 AP Honorable-Mention All-American and played a large role in UTEP's record-setting 28-4 campaign. . . Finished eighth in the country in steals per game, setting the single-season school record with 108 total thefts in the process. . . The 2008 Conference USA Newcomer of the Year was second on the squad in assists (156) and scoring (13.0 ppg), and third in rebounding (5.9 rpg) and total blocks (20)... Transferred to Texas El-Paso following three seasons at TCU...Left TCU as one of the more decorated players in school history...Ranked among the career leaders in scoring (11th, 945), rebounding (sixth, 579), assists (first, 456) and steals (second, 223)...Only player in TCU history with more than 700 points, 500 rebounds and 400 assists... Was a Second-team All-Mountain West selection as junior... As a freshman, she was an Conference USA All-Freshman honoree and C-USA All-Tournament Team selection.

Personal: Her full name is Natasha Lacy...Born in El Paso, Texas...Daughter of Austin and Pauline Lacy...Has three older siblings, Keota Maryuen, Marcus and Austin.

REGULAR SEASON

NATASHA

LACY

SEASON	TEAM	G	MINS	FGM	FGA	FG%	FTM	FTA	FT%	3PTM	3PTA	3PT%	OREB	DREB	TREB	R/G	AST	A/G	PF	DQ	STL	BLK	PTS	AVG	
2010	TUL	16	293	38	80	.475	22	37	.595	3	12	.250	5	32	37	2.3	56	3.5	30	0	23	3	101	6.3	
TOTALS		16	293	38	80	.475	22	37	.595	3	12	.250	5	32	37	2.3	56	3.5	30	0	23	3	101	6.3	

PERSONAL FACTS

POSITION Center Height 6'4" WEIGHT 185 DATE OF BIRTH November 12, 1988 College Ohio State YEARS PRO Rookie



BIOGRAPHY Pro: 2011 (Los Angeles): Selected in the first round, fifth overall in the 2011 WNBA Draft by the Los Angeles Sparks.

College: Lavender attended Ohio State where she was the only player, male or female, to be selected Big Ten Conference Player of the Year four straight seasons (2007-08 through 2010-11)...Scored in double-figures in each of her 136 games as a Buckeye, an NCAA record...Schools all-time career scoring leader (2,818 points), while 1,422 rebounds are a Big Ten record... Holds OSU's record for most consecutive starts (136), which she obtained while leading the Buckeyes to three consecutive Big Ten tournament championships...Four-year career averages of 20.7 points, 10.5 rebounds and 1.4 blocks per game... Led Buckeves to four straight NCAA Tournaments, including the Sweet 16 her final two years...As a senior in 2010-2011, was Named WBCA/State Farm and USBWA All-America for the third consecutive year ... Associated Press First Team All-America for the second straight season... In 2009-2010, Lavender was named Big Ten Tournament Most Outstanding player for the second year in a row...First-ever Buckeye to eclipse 2,000 points as a junior...In 2007-2008, became the first Big Ten freshman male or female – to win Player of the Year honors while averaging 17.6 ppg, 9.9 ppg and shot 51% from the field.

Personal: Born Nov. 12. 1988 in Cleveland, Ohio ... Parents are Freddie and Robin Lavender. ... Has one brother, Freddie, and a twin sister, Jazmine...Brother played college football and basketball.

JANTEL LAVENDER



JENNA O[']HEA

PERSONAL FACTS

PositionGuardHeight6'1"Weight174Date of BirthApril 19, 1986CollegeAustraliaYears ProRookie



BIOGRAPHY

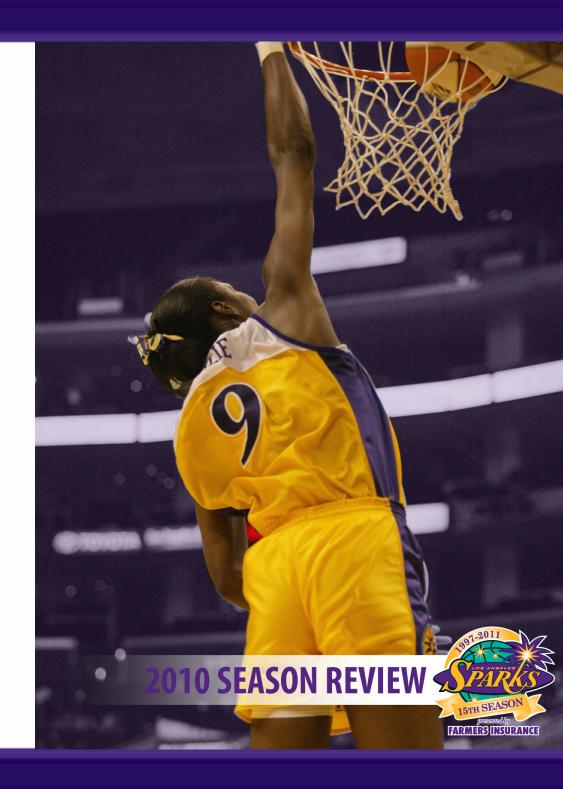
Club: In 2010-11, O'Hea averaged 12.1 points, 4.0 rebounds and 5.1 assists over 15 games in her second season with the Bulleen Melbourne Boomers,

helping the club win the first WNBL title in its 26-year history...Earned her back-to-back selections to the WNBL's All-Star Five (2010-11 and 2009-10), which is analogous to the All-WNBA First Team...In 2009-10, ranked amongst the league's top ten players in assists (3rd-4.7), free throw percentage (3rd -83.6%), defensive rebounds (10th-4.6)... Also in 2009, she played with French club Arras...In 2004, O'Hea was named WNBL Betty Watson Rookie of the Year while playing with the Australian Institute of Sport.

Australian National Team: Made her debut with the Senior National Team in 2009 and was named to the Opals' 2010 FIBA World Championship squad...Over nine tournament games in Spain she averaged 5.9 points, 2.8 rebounds and 1.4 assists en route to Australia's fifth-place finish...Scored six points in 22 minutes in a group stage loss to the United States on Sept. 29, 2010...In a pre-World Championships exhibition win over the Americans 12 days earlier she poured in a game-high 24 points...Led the Australian U-20 Sapphires in scoring at the 2007 World Championship, averaging 16.5 points per game which was also fourth best in the tournament.

Personal: Born on June 6, 1987 in Traralgon, Victoria, Australia...Grew up in Melbourne...The daughter of John and Marie O'Hea has two brothers, Matthew and Luke...Enjoys shopping and going to the beach, as well as rooting on the Carlton Blues of Australian Rules Football.

JENNA O'HEA





2010 FINAL STATS

Date	Opponent	Team/Opp	Home	Road	Total	High Scoring	High Rebounds	High Assists	Opponent Scoring	Atten.
May 15	@Phoenix	L 77-78	0-0	0-1	0-1	Parker-24	Parker-12	Riley-4	Dupree-17	14,772
May 16	@Seattle	L 67-81	0-0	0-2	0-2	Thompson-19	Parker-11	Penicheiro-6	Jackson-23	9,686
May 22	@San Antonio	L 81-88	0-0	0-3	0-3	Milton-Jones-20	Parker-10 Thompson-10	Milton-Jones-6	Holdsclaw-19	7,862
May 28	WASHINGTON	W 81-75	1-0	0-3	1-3	Parker-30	Parker-10	Parker-5	K. Smith-15	13,154
May 30	ATLANTA	L 82-101	1-1	0-3	1-4	Parker-33	Parker-12	Penicheiro-6	McCoughtry-32	8,404
Jun 4	@Phoenix	L 89-90	1-1	0-4	1-5	Parker-26	Parker-12	Penicheiro-10	Bonner-24	6,485
Jun 5	SEATTLE	L 75- 79	1-2	0-4	1-6	Parker-24	Parker-8	Lennox-4 Parker-4	Bird-22	6,026
Jun 8	PHOENIX	W 92- 91	2-2	0-4	2-6	Parker-22	Parker-12	Quinn-7	Taurasi-21	7,993
lun 11	@Seattle	L 60- 82	2-2	0-5	2-7	Parker-13	Parker-7	Tied with-2	Jackson-17	7,286
Jun 13	MINNESOTA	W 88- 84	3-2	0-5	3-7	Milton-Jones-22	Parker-7	Penicheiro-5	Houston-21	7,005
lun 18	CONNECTICUT	L 75- 78	3-3	0-5	3-8	Thompson-24	Milton-Jones-6 Quinn-6	Penicheiro-8	Charles-26	8,852
un 24	@Washington	L 53-68	3-3	0-6	3-9	Toliver-11	Quinn-7	Penicheiro-6	Langhorne-27	8,160
Jun 27	@Atlanta	L 81- 89	3-3	0-7	3-10	Milton-Jones-19 Toliver-19	Milton-Jones-11	Penicheiro-10	Castro Marques-2	5 7,855
lun 29	NEW YORK	L 68- 80	3-4	0-7	3-11	Quinn-24	Thompson-6	Ferdinand-Harris- Quinn-4	4 Pondexter-19	8,602
ul 1	SAN ANTONIO	W 73-63	4-4	0-7	4-11	Thompson-24	Thompson-10	Penicheiro-4	Snow-16	7,803
ul 3	SEATTLE	L 62- 75	4-5	0-7	4-12	Toliver-18	Thompson-10 Wisdom-Hylton-10	Penicheiro-5)	Jackson-20	9,319
ul 6	PHOENIX	L 89-98	4-6	0-7	4-13	Milton-Jones-20	Milton-Jones-8	Milton-Jones-6	Taurasi-30	8,336
ul 13	@Tulsa	W 87-71	4-6	1-7	5-13	Thompson-24	Penicheiro-7	Penicheiro-9	Brown-14	7,073
ul 16	@Chicago	L 68-80	4-6	1-8	5-14	Milton-Jones-21	Quinn-6	Penicheiro-9	Thorn-15	4,841
ul 18	@San Antonio	L 73- 83	4-6	1-9	5-15	Thompson-23	Thompson-8	Quinn-6 Penicheiro-6	Hodges-24	6,542
ul 20	TULSA	W 86-83(OT)	5-6	1-9	6-15	Milton-Jones-23	Penicheiro-7	Penicheiro-13	Robinson-19	14,413
ul 22	@Indiana	L 57- 76	5-6	1-10	6-16	Thompson-19	Milton-Jones-8 Thompson-8	Penicheiro-6	Hoffman-16	7,898
ul 24	@Connecticut	W 89- 80	5-6	2-10	7-16	Milton-Jones-20	Quinn-7 Penicheiro-7	Milton-Jones-7 Penicheiro-7	Montgomery-14	8,097
lul 27	@Minnesota	W 71- 58	5-6	3-10	8-16	Thompson-24	Milton-Jones-8 Quinn-8 Thompson-8	Penicheiro-9	Wright-12 Whalen-12	6,215
ul 30	@New York	L 79-88	5-6	3-11	8-17	Thompson-18	Wisdom-Hylton-6	Penicheiro-7	Pondexter-20	14,307
Aug 4	CHICAGO	W 82-77	6-6	3-11	9-17	Milton-Jones-22	Wisdom-Hylton-1		Perkins-16	9,732
Aug 6	TULSA	W 77- 70	7-6	3-11	10-17	Milton-Jones-23	Milton-Jones-7 Quinn-7	Penicheiro-13	Latta-16	8,962
Aug 8	SAN ANTONIO	L 83- 92	7-7	3-11	10-18	Thompson-23	Penicheiro-7 Penicheiro-9	Penicheiro-8	Hodges-19	9,793
Aug 10	INDIANA	L 76-82	7-8	3-11	10-19	Thompson-21	Thompson-13	Riley-6	Sutton-Brown-18	10,586
Aug 12	@Minnesota	W 78- 77	7-8	4-11	11-19	Milton-Jones-21	Thompson-8	Penicheiro-10	Houston-24	, 7,867
Aug 14	@Tulsa	W 92- 87	7-8	5-11	12-19	Thompson-24	Thompson-11	Penicheiro-9	Latta-26	5,719
Aug 17	PHOENIX	L 84-90	7-9	5-11	12-20	Thompson-33	Penicheiro-9	Penicheiro-11	Braxton-16	8,817
5	MINNESOTA	W 98- 91	8-9	5-11	13-20	Thompson-26	Thompson-9	Penicheiro-12	Houston-21	, 13,154
Aug 20	MININLJUIA		0,	J-11	15 20	111011103011-20		I CHICHCHO 12		

Record

	RECORD	HOME	ROAD	OT
Overall	13-21	8-9	5-12	1-0
EASTERN	3-9	2-4	1-5	
WESTERN	10-12	6-5	4-7	1-0

Team Winning and Losing Streaks

OVERALL	HOME	ROAD
Loss- 1	Win - 1	Loss- 1
Long: Win - 2	Win - 3	Win - 2
Loss- 4	Loss- 3	Loss- 7

Attendance High: 13,865

h: 13,865 Average: 10,387

Point differentials

MARGINS	1	2	3	4	5	6	7	8	9	10	11	12	13	14	15	16	17	18	19	20	21	22	23	
Won By:	2		1	1	2	1	2		1	1			1			1								
Lost By:	3		1	1		2	1	1	3	1		2	1	1	1				2			1		

Total: 176,587 Overall

Record When

At Start Of:	OVERALL	HOME	ROAD	FG%	OVERALL	HOME	ROAD
2nd- Ahead:	8-6	5-3	3-3	-44%	3-16	1-7	2-9
-Behind:	5-14	3-6	2-8	45-49%	6-5	5-2	1-3
- Tied:	0-1	0-0	0-1	50-54%	4-0	2-0	2-0
3rd-Ahead:	9-5	6-2	3-3	55-59%	0-0	0-0	0-0
-Behind:	4-16	2-7	2-9	+60%	0-0	0-0	0-0
- Tied:	0-0	0-0	0-0				
4th- Ahead:	8-3	4-0	4-3				
-Behind:	4-16	3-9	1-7				
- Tied:	1-2	1-0	0-2				

2010 PLAYER STATS

-FIELD GOALS- -3-POINT FG-- -FREE THROW-- --REBOUNDS--

FRAMES INCOMMENT


2010 HIGHS

Parker 10 10 33 35 81 162 500 3 12 250 41 56 732 19 82 101 22 23 77 24 568 666 666 Intempore 33 34 1056 193 357 81 102 357 81 102 103 25 85 56 23 87 71 103 76 26 101 135 96 55 12 11 347 102 103 85 87 402 84 45 15 15 15 15 15 15 15 15 15 15 17 17 101 10 12 10 12 10 12 10 12 10 10 12 10													
Thompson 33 33 1055 198 444 446 57 162 352 95 109 8/22 63 143 200 93 95 23 87 24 548 166 Pertinand-Hamis 30 24 128 90 43 85 27 24 58 77 14 58 25 15 400 77 14 710										-		PTS AVG	
Million-Jones 34 34 1096 193 411 470 26 82 317 110 127 866 34 127 161 66 107 0 37 96 22 522 524 134 101 Quinn 34 34 1104 137 309 447 32 87 402 22 52 35 101 37 40 34 40 705 260 103 37 40 37 40 34 41 701													
Qaim 34 34 1104 137 399 443 35 87 402 35 49 776 26 109 135 66 55 0 35 47 11 347 10.2 Ferdimand-Hamis 10 127 20 10.4 14 48 22 2 2.80 89 16 10 17 14 10 1 30 36 15 5 6 833 4 15 19 17 44 10 1 2.2 14 40 10 1 9 11 10 1 2.2 4 14 4.5 44 4.5 10 10 1 2.2 4 14 4.4 4.5 3.0 0 0 0 0 0 0 0 0 0 10 1 10 2.2 4.5 10.5 1.0 10 10 10 10 10 1													
Ferdinand-Harris 30 24 728 101 247 409 14 48 292 52 62 839 19 61 80 37 64 0 26 33 5 268 8.9 Talmer 10 128 44 439 13 53 45 5 5 57 44 2 18 50 2 7 0 54 49 Peairchein 32 30 843 48 17 400 1 9 11 59 72 819 17 10 12 20 57 0 43 72 2 156 49 Wedom-Hubro 2 14 482 60 120 50 0 14 70 66 63 33 5 16 9 13 11 10 2 144 44 42 144 44 42 144 44 42 144 44 42 142 44 42 144 44 44 44			nes										
Toliner 34 4 703 105 240 43 37 106 349 44 54 815 23 52 75 44 63 2 291 8.6 tennow 11 0 128 18 46 391 13 36 361 5 6 833 41 15 19 17 10 18 22 21 56 49 Wisdom-Hylton 32 1 482 60 120 500 0 2 000 2 000 1 2 20 0 14 24 17 100 34 37 383 5 17 22 23 0 14 24 49 45 34 .06 30 30 30 10 1 2 500 0 0 0 1 10 1 2 48 49 102 37 30 30 11 15 10 11 1 10 14 10 10 14													
Lennox 11 0 128 18 46 391 13 36 361 5 6 833 4 15 19 17 24 0 2 7 0 54 4.9 Penichein 32 10 843 84 117 10 12 20 7 10 110 12 2 156 4.9 Weiden-Hyton 32 1 484 17 10 12 20 24 20 24 24 76 66 333 1 17 10 12 2 13 36 37 78 38 5 17 22 29 33 10 1 10 12 2 0 3 4 15 17 12 14 44 45 10 3 33 10 10 11 10 12 10 3 34 10 22 10 3 35 35 12 13 34 33 33 33 33 33 33 </td <td></td> <td></td> <td>l-Harris</td> <td></td> <td>101 247 .409</td> <td></td> <td></td> <td></td> <td></td> <td></td> <td></td> <td></td> <td></td>			l-Harris		101 247 .409								
Perichetion 32 30 843 48 117 40 1 9 111 59 72 819 17 110 127 220 57 0 43 72 2 156 49 Wisdom-Hylton 32 1 422 87 305 51 294 31 73 73 72 22 92 44 44 45 Standbury 5 0 14 1 3 333 15 51 294 31 77 10 12 2 0 34 4 750 4 9 13 1 1 0 14 24 406 123 248 77 9 0.4 4 9 13 1 1 0 2 5 10 9 0.4 Standbury 24 - 6825 712 24 125 71 70 812 53 73 20 10 12 200 10 11 10 15 8 40 1	4 70	34 4		34 4 703			49 44 54			44 63 2			
Wisdom-Hylton 32 1 482 60 120 500 0 2 000 24 34 766 46 63 109 14 50 0 14 24 1 100 3.4 Biley 29 0 224 27 89 303 15 51 24 31 37 838 5 17 22 29 20 14 2 50 0 1 0 1 2 200 3 4 750 4 9 13 111 0 1 2 50 0 3 4 750 4 913 111 0 1 2 50 3 0 3 4 750 4 913 111 0 1 4 44 6 12 244 46 12 240 8 3									4 15 19				
Riley 29 0 224 27 89 303 15 51 294 31 37 838 5 17 22 29 23 0 1 2 0 0 0 1 2 200 0 0 0 0 1 2 2 0 3 4 1 100 3.4 0.5 10 0 1 2 0 0 0 1 0 1 2 0 3 0.6 SMARS 34 - 6625 702 205 441 201 597 337 503 612 522 206 88 1048 626 571 4 24 496 123 2648 779 PLAYER MIN REB AST ST TO BL PTS MIN REB AST ST 0 32 200 337 335 10 21 100 3.6 14 11 11 16 16 87 75 17 13 100	30 84	32 3)	32 30 843	48 117 .410) 19.1	11 59 72	.819 1	7 110 127	220 57 0	43 72 2	156 4.9	
Standbury 5 0 14 1 3 333 0 0 - 1 2 500 0 0 0 1 0 1 2 0 3 0.6 Standbury 21 0 72 3 17 176 0 2 000 3 4 750 4 9 1 1 1 0 1 2 0 3 0.6 SPARKS 34 - 6825 972 2205 Atl< 121 737 503 612 822 207 788 108 626 571 4 244 496 123 240 88 77 616 84 97 2761 81.2 - SINGLE-GAME HIGHS	1 48	32 1	lylton	32 1 482	60 120 .50	002.0	00 24 34	.706 4	6 63 109	14 50 0	18 22 24	144 4.5	
Mokango 21 0 72 3 17 .176 0 2 000 3 4 .750 4 9 13 1 10 2 5 10 9 0.4 SPARKS 34 - 6625 972 2205 .441 217 621 349 494 627 .788 357 842 1199 594 622 5 275 484 97 2761 81.2 PENPER MIN REB AST ST 00 B PTS MIN REB AST ST D BL PTS MIN REB AST ST D BL PTS PTS FG FG FG FG FG SE AT TS PTS	0 22	29 (29 0 224	27 89 .303	3 15 51 .2	94 31 37	.838	5 17 22	29 23 0	14 24 1	100 3.4	
SPARKS 34 - 6625 972 2205 441 201 597 337 503 612 582 260 788 1048 626 571 4 244 496 123 2648 779 OPPONENTS 34 - 6825 1025 2322 441 217 621 349 494 627 .788 357 842 1199 594 622 5 275 484 97 2761 81.2 PLAYER MIN REB AST T TO BL PTS MIN REB AST ST TO BL PTS PTS PTA Playter 40 12 5 2 6 6 33 332 62.1 13.15 23.073 166 144 27 17 18 16 8 40 Dimpson 38 5 5 1 24 322.1 12.0 13.0 14 13.2 10.7 10.2 10.1 11.4 49 7 7 7 7 10.1	0 1	5	1	5 0 14	1 3 .333	300	- 12	.500	0 0 0	0 1 0	1 2 0	3 0.6	
OPPONENTS 34 - 6825 1025 2322 2.4.1 217 621 349 494 627 7.88 357 842 1199 594 622 5 275 484 97 2761 81.2 PLAYER MIN REB AST T 0 L 7 0 BL PTS MIN REB AST ST 10 BL PTS MIN REB AST ST 10 BL 8 401 12 11 16 16 8 401 Thompson 38 13 5 3 6 3 333 33.2 6.2 1.8 1.15 2.3 0.73 16.6 14 2.4 17 38.0 Quinn 39 8 7 5 1 2.4 2.2 1.0 0.4 1.0 1.0 1.0 1.0 1.0 1.0 1.0 1.0 1.0 1.0	0 7	21 (21 0 72	3 17 .176	0 2.0	00 3 4	.750	4 9 13	1 11 0	2 5 10	9 0.4	
Image: Single-Game Highs-result - AVERAGE PER GAME - CAREER HIGHS (C-SET, T-TIED THIS SEASON)- FG FGA FG FG FGA FT FTA REB AST PTS PLAYER MIN REB AST ST TO BL PTS MIN REB AST ST TO BL PTS FG FGA FGA FT FTA REB AST PTS PLAYER MIN REB AST ST TO BL PTS MIN REB AST ST TO BL PTS FG FGA FT FFA REB AST PTS Playter 40 11 7 4 8 4 24 322 42 10 32 200 11 12 14 77 38 Quinn 39 8 7 5 5 1 24 32 10 10 17 89 12 14 14 12 14 14 12 14 12 14 14 12 12 15 84 6 14 14 11 12 12	- 682	34 -		34 - 6825 9	972 2205 .44 [°]	1 201 597 .3	37 503 612	.822 26	0 788 1048	626 571 4	244 496 123	2648 77.9	
PLAYER MIN REB AST ST TO BL PTS MIN REB AST STL TO BLK PTS F6 FA FT FA REB AST PTS Parker 40 12 5 2 6 6 33 33.5 10.1 2.2 1.00 3.2 2.0 0.6 15 23 11 16 16 8 40 Thompson 38 13 5 1 2.4 3.2.2 4.7 2.5 1.09 2.8 0.65 15.4 12 14 7T 38 Quinn 36 5 4 2 4 11 9 7 2.7 1.2 0.86 1.6 1.6 1.7 1.5 0.18 0.6 0.00 4.9 1.7 1.2 1.5 1.6 1.7 1.8 0.6 9.0 1.7 1.2 1.4 1.4 1 1.6 1.7	- 682	34 -	TS	34 - 6825 1	025 2322 .441	l 217 621 .34	49 494 627	.788 35	57 842 1199	594 622 5	275 484 97	2761 81.2	
PLAYER MIN REB AST ST TO BL PTS MIN REB AST STL TO BLK PTS FG FG <td>SINGLE-GA</td> <td> SIN</td> <td></td> <td> SINGLE-GAME </td> <td>HIGHS</td> <td>- </td> <td>AVERAGE PER G/</td> <td>AME</td> <td>-CAI</td> <td>REER HIGHS (C</td> <td>=SET, T=TIED THIS</td> <td>SEASON)-</td> <td></td>	SINGLE-GA	SIN		SINGLE-GAME	HIGHS	-	AVERAGE PER G/	AME	-CAI	REER HIGHS (C	=SET, T=TIED THIS	SEASON)-	
Parker 40 12 5 2 6 6 33 33.5 10.1 2.2 1.00 3.2 2.20 2.0.6 15 2.3 11 16 16 8 40 Ihompson 38 13 5 3 6 3 33.2 6.2 1.8 1.15 2.3 0.73 16.6 14C 27 17 18 16 8 37 Milton-Jones 40 11 7 4 8 4 24 32.2 47 2.5 1.09 2.8 0.65 15.4 13 24 11 12 14 9 7 727 Toliver 36 5 4 2 4 1 19 20.7 2.1 10.0 1.0 17 2.1 11 12 12 14 49 7 72 10.0 48 0.0 49 9 17 12 15 14 6 70.7 75 4.5 88 11 12 12 2.4 14 <t< td=""><td></td><td></td><td>N</td><td></td><td></td><td></td><td></td><td></td><td></td><td></td><td></td><td></td><td></td></t<>			N										
Thompson 38 13 5 3 6 3 33 33.2 6.2 1.8 1.15 2.3 0.73 16.6 14C 27 17 18 16 8 37 Milton-Jones 40 11 7 4 8 4 24 32.2 4.7 2.5 1.09 2.8 0.65 15.4 13 24 11 12 14 7T 38 Quinn 39 8 7 5 5 1 24 32.7 1.2 0.87 1.1 0.17 8.9 12.201 11 14 9 7 2.7 Toliver 36 6 4 2 4 1 19 20.7 2.2 13 0.53 1.5 0.66 8.6 6.6 6.7 6.7 5.7 2.5 4.4 2.4 16 2.7 2.5 11 12 12 15 4.4 16 2.7 2.5 16.6 15.7 3.4 0.4 0.56 0.7 0.75 4.5													
Milton-Jones 40 11 7 4 8 4 24 32.2 4.7 2.5 1.09 2.8 0.65 15.4 13 24 11 12 14 7T 38 Quinn 39 8 7 5 5 1 24 32.5 4.0 2.8 1.03 1.4 0.32 10.2 9C 15 6 8 8C 14 24C Toliver 36 5 4 2 4 1 9 7 27 10 17 15 16 17 15 0.18 0.6 8.0 6.6 8.16C 6T 6T 6T 5C 7 25 14 14 12 14 7T 38 Lennox 25 6 1 16 17 15 0.16 0.6 0.00 4.9 9 17 12 18 44 16 27 Wisdom-Hylton 38 13 2 2 3 2 13 2 14 2			ı										
Quinn 39 8 7 5 5 1 24 32.5 4.0 2.8 1.03 1.4 0.32 10.2 9C 15 6 8 8C 14 24C Ferdimand-Harris 35 6 4 3 5 1 21 24.3 2.7 1.2 0.87 1.1 0.17 8.9 1.2 0.1 1.4 9 7 2.7 Toliver 36 5 4 2 4 1 19 20.7 2.2 1.3 0.53 1.5 0.06 8.6 8 16 1.5 1.8 0.4 0.0 9 1.7 2.1 1.4 1.6 2.7 1.0 0.48 0.8 0.03 3.4 C4 1.4C 1.6 1.7 0.8 0.48 0.8 0.48 0.4 1.6 1.6 1.6 1.6 1.6 0.48 0.8 0.03 1.4 1.4 1.4 1.6													
Ferdinand-Harris 35 6 4 3 5 1 21 24.3 2.7 1.2 0.87 1.1 0.17 8.9 12 201 11 14 9 7 27 Toliver 36 5 4 2 4 1 19 20.7 2.2 1.3 0.53 1.5 0.06 8.6 8 16C 6T 6T 5C 7 25 Lennox 25 8 6 1 3 0 16 11.6 1.7 15 0.18 0.6 0.00 4.9 17 32 11 12 12 8 44 Penicheiro 37 9 15 5 6 1 17 26.3 40 6.9 0.34 2.3 0.06 4.9 87 82 12 14 16 27 25 16 13 2 13 24 13 22 13 23 21 16 16 16 16 17 16 10 22 23 </td <td></td>													
Toliver 36 5 4 2 4 1 19 20.7 2.2 1.3 0.53 1.5 0.06 8.6 8 16 6 7 25 Lennox 25 8 6 1 3 0 16 11.6 1.7 1.5 0.18 0.6 0.00 4.9 17 32 11 12 12 8 44 Penicheiro 37 9 15 5 6 1 17 26.3 4.0 6.9 1.34 2.3 0.06 4.9 9 17 12 15 14 16 27 Wisdom-Hylton 38 13 2 2 3 2 16 15.1 3.4 0.4 0.56 0.7 0.75 4.5 82.16C 27 47 13 20 2 2.8 0.0 0.0 0.20 0.4 0.0 0.6 6 10 4 8 13 2 13 Mokango 11 4 1 1 1			-Harris										
Lennox 25 8 6 1 3 0 16 1.7 1.5 0.18 0.6 0.00 4.9 17 32 11 12 12 8 44 Penicheiro 37 9 15 5 6 1 17 26.3 4.0 6.9 1.34 2.3 0.06 4.9 9 17 12 15 14 16 27 Wisdom-Hylton 38 13 2 2 3 2 16 15.1 3.4 0.4 0.56 0.7 0.75 4.5 8C 16C 2T 4T 13C 2C 16C 16C 17 1.5 0.18 0.48 0.8 0.03 3.4 4C 14C 6C 7C 4Z 6C 16C 17 1.5 1.4 0.4 0.6 0.0 0.0 0.0 0.6 6 10 4 8 13 2 13 Midenago 11 4 1 1 2 4 3.6 10.0 10.0 2.0													
Penicheiro 37 9 15 5 6 1 17 26.3 4.0 6.9 1.34 2.3 0.06 4.9 9 17 12 15 14 16 27 Wisdom-Hylton 38 13 2 2 3 2 16 15.1 3.4 0.4 0.56 0.7 0.75 4.5 8C 16C 2T 4T 13C 2C 16C Riley 28 4 6 4 3 1 16 7.7 0.8 1.0 0.48 0.8 0.03 3.4 4C 14C 6C 7C 4C 6C 16C 16C Stansbury 5 0 0 1 2 4 3.4 0.4 0.6 0.0 0.0 0.0 0.6 6 10 4 8 13 2 13 Mokango 11 4 1 1 2 2 3.3 17.5 8.0 14.2 2.85 81.2 44C 95 55 56 51 30<													
Wisdom-Hylton 38 13 2 2 3 2 16 15.1 3.4 0.4 0.56 0.7 0.75 4.5 8C 16C 2T 4T 13C 2C 16C Riley 28 4 6 4 3 1 16 7.7 0.8 1.0 0.48 0.0 3.4 4C 14C 6C 7C 4C 6C 16C 16C Stansbury 5 0 0 1 2 0 2 2.8 0.0 0.0 0.20 0.4 0.00 0.6 6 10 4 8 13 2 13 Mokango 11 4 1 1 1 2 4 3.4 0.6 0.0 0.10 0.2 0.48 0.4 1C 5C 2C 2C 4C 1C 4C 36 31 32 13 30 114 PLOENT FREE)										
Riley 28 4 6 4 3 1 16 7.7 0.8 1.0 0.48 0.8 0.03 3.4 4C 14C 6C 7C 4C 6C 16C 16C Stansbury 5 0 0 1 2 0 2 2.8 0.0 0.0 0.20 0.4 0.00 0.6 6 10 4 8 13 2 13 Mokango 11 4 1 1 2 4 3.4 0.6 0.0 0.10 0.2 0.48 0.4 1C 5C 2C 2C 4C 1C 4C SPARKS 225 4 26 13 24 7 98 200.7 35.3 17.5 8.09 14.2 2.85 81.2 44C 93 40 51 52 29 105 OPPONENTS 225 36 26 14 37 43 26(3) 13 24 7(2) PIAYER MIngh Games JUL 20 JUN.8													
Stansbury 5 0 0 1 2 0 2 2.8 0.0 0.0 0.20 0.4 0.00 0.6 6 10 4 8 13 2 13 Mokango 11 4 1 1 2 4 3.4 0.6 0.0 0.10 0.2 0.48 0.4 1C 5C 2C 2C 4C 1C 4C SPARKS 225 4 26 13 24 7 98 200.7 35.3 17.5 8.09 14.2 2.85 81.2 44C 93 42 56 51 30 114			91001										
Mokango 11 4 1 1 2 4 3.4 0.6 0.0 0.10 0.2 0.48 0.4 1C 5C 2C 2C 4C 1C 4C SPARKS 225 4 26 13 24 7 98 200.7 30.8 18.4 7.18 14.6 3.62 77.9 42 93 40 51 52 29 105 OPPONENTS 225 45 23 13 23 7 101 200.7 35.3 17.5 8.09 14.2 2.85 81.2 44C 93 42 56 51 30 114 PLAYER FIELD FREE			,										
SPARKS 225 4 26 13 24 7 98 200.7 30.8 18.4 7.18 14.6 3.62 77.9 42 93 40 51 52 29 105 OPPONENTS 225 45 23 13 23 7 101 200.7 35.3 17.5 8.09 14.2 2.85 81.2 44C 93 42 56 51 30 114													
OPPONENTS 225 45 23 13 23 7 101 200.7 35.3 17.5 8.09 14.2 2.85 81.2 44C 93 42 56 51 30 114 PLAYER MINUTES GOALS THROWS OFFENSIVE DEFENSIVE TOTAL ASSISTS STEALS TURNOVERS SHOTS PL SPARKS 225 36 26 14 37 43 26 (3) 13 24 7 (2) MAY. 30 A High Games JUL. 20 JUN. 8 JUN. 13 MAY. 15 JUL. 27 JUL. 27 JUL. 27 JUL. 27 JUL. 27 AUG. 14 MAY. 15 JUN. 27 vs Atl.	1 1				. 2 7	5.4 (V.L U.T	0.1	10 50 20		T	
FIELD FREE REBOUNDS ASSISTS STEALS TURNOVERS SHOTS PI PLAYER MINUTES GOALS THROWS OFFENSIVE DEFENSIVE TOTAL ASSISTS STEALS TURNOVERS SHOTS PI SPARKS 225 36 26 14 37 43 26 (3) 13 24 7 (2) High Games JUL.20 JUN.8 JUN.13 MAY.15 JUL.27 JUL.27 AUG.14 MAY.15 JUN.27 MAY.30 A vs Tulsa vs Phoe. vs Minn. at Phoe. at Minn. at Tulsa at Phoe. at Atl. vs Minn. at Phoe. at Minn. at Minn. at Minn. at Chi. vs Atl. vs Conn.								14.6 3.6	2 77.9			105	
PLAYER MINUTES GOALS THROWS OFFENSIVE DEFENSIVE TOTAL ASSISTS STEALS TURNOVERS SHOTS PL SPARKS 225 36 26 14 37 43 26 (3) 13 24 7 (2) MAY. 30 A High Games JUL. 20 JUN. 8 JUN. 13 MAY. 15 JUL. 27 JUL. 27 AUG. 14 MAY. 15 JUN. 27 MAY. 30 A vs Tulsa vs Phoe. vs Minn. at Phoe. at Minn. at Minn. at Tulsa at Phoe. at Atl. vs Atl. vs Atl. vs SPARKS 200 (33) 19 6 3 (2) 14 21 10 2 (2) 4 1 (5) Low Games AUG. 21 JUN. 24 JUL. 27 JUL. 16 JUN. 29 AUG. 8 JUN. 24 JUL. 3 JUL. 16 AUG. 20 J at Sea. at Wash. at Chi. vs N.Y. vs S.A. at Wash. vs Sea. at	45 23	225 4	TS 2	225 45 23 13	23 7 101	200.7 35	.3 17.5 8.09	14.2 2.8	85 81.2	44C 93 42	56 51 30	114	
PLAYER MINUTES GOALS THROWS OFFENSIVE DEFENSIVE TOTAL ASSISTS STEALS TURNOVERS SHOTS PL SPARKS 225 36 26 14 37 43 26 (3) 13 24 7 (2) MAY. 30 A High Games JUL. 20 JUN. 8 JUN. 13 MAY. 15 JUL. 27 JUL. 27 AUG. 14 MAY. 15 JUN. 27 MAY. 30 A vs Tulsa vs Phoe. vs Minn. at Phoe. at Minn. at Minn. at Tulsa at Phoe. at Atl. vs Atl. vs Atl. vs SPARKS 200 (33) 19 6 3 (2) 14 21 10 2 (2) 4 1 (5) Low Games AUG. 21 JUN. 24 JUL. 27 JUL. 16 JUN. 29 AUG. 8 JUN. 24 JUL. 3 JUL. 16 AUG. 20 J at Sea. at Wash. at Chi. vs N.Y. vs S.A. at Wash. vs Sea. at	CICI			EIEL D	EDEE	D						RIGCKED	
SPARKS 225 36 26 14 37 43 26 (3) 13 24 7 (2) High Games JUL. 20 JUN. 8 JUN. 13 MAY. 15 JUL. 27 JUL. 27 AUG. 14 MAY. 15 JUN. 27 MAY. 30 A vs Tulsa vs Phoe. vs Minn. at Phoe. at Minn. at Tulsa at Phoe. at Atl. vs Atl. vs SPARKS 200 (33) 19 6 3 (2) 14 21 10 2 (2) 4 1 (5) Low Games AUG. 21 JUN. 24 JUL. 27 JUL. 16 JUN. 29 AUG. 8 JUN. 24 JUL. 16 AUG. 20 J at Sea. at Wash. at Chi. vs N.Y. vs S.A. at Wash. vs Sea. at Chi. vs Minn. a OPPONENTS 225 44 30 18 35 (2) 45 23 13 23 7 (2) High Games JUL. 20 MAY. 30 MAY. 16 JUN. 17 JUL. 6 JUN. 11 JUL. 20 JUL. 16 N <		INUTES	R MIN						ASSISTS	STEALS	TURNOVERS		POINTS
High Games JUL. 20 JUN. 18 JUN. 13 MAY. 15 JUL. 27 JUL. 27 AUG. 14 MAY. 15 JUN. 27 MAY. 30 A v vs Tulsa vs Phoe. vs Minn. at Phoe. at Minn. at Minn. at Tulsa at Phoe. at Atl. vs Conn. vs Phoe. vs Tulsa v													98
vs Tulsa vs Phoe. vs Minn. at Phoe. at Minn. at Minn. at Tulsa at Phoe. at Atl. vs Conn. at Phoe. at Sea. vs Tulsa at Chi. vs Conn. at Phoe. vs Phoe. at Sea. vs Tulsa at Chi. vs Conn.											JUN. 27		AUG. 20
Low Games AUG. 21 JUL. 24 JUL. 27 JUL. 16 JUN. 29 AUG. 8 JUN. 24 JUL. 3 JUL. 16 AUG. 20 J at Sea. at Wash. at Minn. at Chi. vs N.Y. vs S.A. at Wash. vs Sea. at Chi. vs Minn. a OPPONENTS 225 44 30 18 35 (2) 45 23 13 23 7 (2) High Games JUL. 20 MAY. 30 MAY. 16 JUN. 18 MAY. 15 JUL. 6 JUN. 11 JUL. 20 JUL. 16 N vs Tulsa vs Atl. at Sea. at Atl. vs Conn. at Phoe. at Sea. vs Tulsa at Chi. v													vs Minn.
Low Games AUG. 21 JUL. 24 JUL. 27 JUL. 16 JUN. 29 AUG. 8 JUN. 24 JUL. 3 JUL. 16 AUG. 20 J at Sea. at Wash. at Minn. at Chi. vs N.Y. vs S.A. at Wash. vs Sea. at Chi. vs Minn. a OPPONENTS 225 44 30 18 35 (2) 45 23 13 23 7 (2) High Games JUL. 20 MAY. 30 MAY. 16 JUN. 18 MAY. 15 JUL. 6 JUN. 11 JUL. 20 JUL. 16 N vs Tulsa vs Atl. at Sea. at Atl. vs Conn. at Phoe. at Sea. vs Tulsa at Chi. v) 19	200 (33)	20	200 (33) 19	6	3 (2)	14	21	10	2 (2)	4	1 (5)	53
at Sea. at Wash. at Minn. at Chi. vs N.Y. vs S.A. at Wash. vs Sea. at Chi. vs Minn. a OPPONENTS 225 44 30 18 35 (2) 45 23 13 23 7 (2) High Games JUL. 20 MAY. 30 MAY. 16 JUN. 18 MAY. 15 JUL. 6 JUN. 11 JUL. 20 JUL. 16 N vs Tulsa vs Atl. at Sea. at Chi. vs Conn. at Phoe. at Sea. vs Tulsa at Chi. v													JUN. 24
High Games JUL. 20 MAY. 30 MAY. 16 JUN. 27 JUN. 18 MAY. 15 JUL. 6 JUN. 11 JUL. 20 JUL. 16 N vs Tulsa vs Atl. at Sea. at Atl. vs Conn. at Phoe. vs Phoe. at Sea. vs Tulsa at Chi. v													at Wash.
High Games JUL. 20 MAY. 30 MAY. 16 JUN. 27 JUN. 18 MAY. 15 JUL. 6 JUN. 11 JUL. 20 JUL. 16 N vs Tulsa vs Atl. at Sea. at Atl. vs Conn. at Phoe. vs Phoe. at Sea. vs Tulsa at Chi. v	44	225	TS 22	225 44	30	18	35 (2)	45	23	13	23	7 (2)	101
vs Tulsa vs Atl. at Sea. at Atl. vs Conn. at Phoe. vs Phoe. at Sea. vs Tulsa at Chi. v							. ,						MAY. 30
NPPNNENTS 2001 (33) 20 6 (4) 3 18 (2) 23 8 3 (2) 0 (4) 0													vs Atl.
) 20	200 (33)	TS 201	200 (33) 20	6 (4)	3	18 (2)	23	8	3 (3)	9 (4)	0	58
													JUL. 27
													at Minn.

PLAYER	MINUTES	FIELD GOALS		RE OFFENSIVE			ASSISTS	STEALS T	URNOVERS	BLOCKED SHOTS	POINTS
MARIE FERDINAND-HARRI 		AUG. 1						3 (2) JUL. 30 at N.Y.	5 JUN. 13 vs Minn.	1 (5) AUG. 4 vs Chi.	21 AUG. 17 vs Phoe.
BETTY LENNOX	25 JUN. 8 vs Phoe.		JUN. 4	2 JUN. 8 vs Phoe.			JUN. 8	1 (2) JUN. 11 at Sea.	3 JUN. 8 vs Phoe.	0	16 JUN. 8 vs Phoe.
DELISHA MILTON-JONES 		10 JUL. 20 vs Tulsa	AUG. 14	4 MAY. 15 at Phoe.					JUL. 18	4 JUN. 18 vs Conn.	
CHANEL MOKANGO	11C JUN. 29 vs N.Y.			2C JUN. 29 vs N.Y.						2C(2) JUL. 27 at Minn.	4C JUL. 20 vs Tulsa
CANDACE PARKER		12 MAY. 30 vs Atl.		3 (2) JUN. 8 vs Phoe						6T MAY. 30 vs Atl.	33 MAY. 30 vs Atl.
TICHA PENICHEIRO 	37 (2) AUG. 6 vs Tulsa	5 (2) AUG. 8 vs S.A.	8 JUL. 20 vs Tulsa	3 JUL. 20 vs Tulsa	8 (2) AUG. 17 vs Phoe.	9 (2) AUG. 17 vs Phoe.	15 AUG. 4 vs Chi.	5 JUL. 20 vs Tulsa	6 (2) AUG. 20 vs Minn.	1 (2) JUL. 27 at Minn.	
NOELLE QUINN				3 (2) JUL. 24 at Conn.				5T AUG. 1 at Tulsa		1 (11) AUG. 6 vs Tulsa	24C JUN. 29 vs N.Y.
RILEY	28C MAY. 15 at Phoe.	AUG. 12	AUG. 10	2C AUG. 10 vs Ind.	AUG. 10	AUG. 10	AUG. 10	MAY.	15 MAY. 16	MAY. 16	16C MAY. 15 at Phoe.
STANSBURY I	5 MAY. 22 M at S.A. a	NAY. 22 N	1AY. 30	0	0	0	0		2 5 MAY. 15 e. at Phoe.	0	2 MAY. 22 at S.A.
THOMPSON M	38 IAY. 28 Al s Wash. vs	UG. 17 N		5 AUG. 10 vs Ind.			AUG. 14	AUG. 1	6 0 MAY. 22 at S.A.		AUG. 17
TOLIVER	36C 7 IUL. 3 JU vs Sea. vs F	L.6	6T(2) AUG. 4 vs Chi.	2C(6) AUG. 10 vs Ind.	JUL. 3		AUG. 8	JUL. 20	4 (2)) AUG. 10 a vs Ind.	AUG. 10	
WISDOM-HYLTON		JG. 4 J	2T(8) UL. 30 at N.Y.	6C AUG. 4 vs Chi.			. ,	AUG. 1		AUG. 10	AUG. 4

"C" indicates a new career-high, "T" a tied career-high. Numbers in parentheses indicate the number of games in which a player or team has reached a given total (if more than one).





Established in 1997 as one of eight original teams in the WNBA, the Los Angeles Sparks tipped off the WNBA Inaugural season on June 21, 1997 versus the New York Liberty at the Great Western Forum in Inglewood, CA. A crowd of 14,284 watched as Sparks guard Penny Toler scored the first basket in WNBA history, although the Liberty prevailed 67-57. The League concluded the inaugural season with a league-wide attendance average of 10,207 fans per game. Los Angeles compiled an impressive 45-17 record in four seasons at the Great Western Forum before following their NBA counterparts, the Los Angeles Lakers, to STAPLES Center, located in the heart of downtown Los Angeles.

Led by former WNBA Coach of the Year, Michael Cooper, the Sparks went on to tie a League record and franchise best 28 wins in their WNBA debut at STAPLES Center in 2001. Posting a record-breaking 9-0 start to the 2001 campaign, Los Angeles completed the regular season undefeated at home with a WNBA best 16-0 mark. The Sparks also topped the League at No. 1 in points (76.3), defensive rebounds (.720), total rebounds (.39) and assists (18.3) per game and captured their first ever WNBA championship – sweeping the Eastern Conference Champion Charlotte Sting in the championship series. Former team point guard, Penny Toler retired from basketball in November 1999 to become the fastest player-turned-manager in any men's or women's league to assemble a championship team (two years). Toler is also the first WNBA player in the league's history to go from the hardwood to the executive suite as General Manager of Player Personnel.

In 2002, the Sparks became the second team in WNBA history to repeat as Champions – going undefeated (6-0) through the playoffs en route to a sweep of the Eastern Conference Champion New York Liberty. The Los Angeles Sparks held an impressive 12-1 playoff record during their back-to-back championship seasons.

The 2003 season proved to be an injury riddled one for the Los Angeles Sparks. Resiliently, the Sparks overcame their injuries and went on to win the Western Conference Championship for a third consecutive season. The Sparks had a convincing Game 1 victory over the Detroit Shock 75-63. They were then faced with the scenario of trying to become the first team in WNBA history to win the Championship on the road. This feat nearly came to fruition as the Sparks overcame a 19 point deficit in Game 2 at Detroit; however, the Shock pulled out the nail-biter 62-61 to force a deciding Game 3. The championship game, held at The Palace at Auburn Hills, proved to be a historic event as it was home to the largest crowd in WNBA history – 22,076. The Detroit Shock's victory was sealed by Deanna Nolan'sthreepoint basket with 53 seconds remaining and perfect free throw shooting down the stretch. The 2004 Sparks continued their impressive streak of playoff appearances by making it to postseason play for the sixthstraight year with a 25-9 regular-season record. However, the Sacramento Monarchs ended the Sparks' chances of repeating as Western Conference Champions with a first-round series victory over Los Angeles. 2004 WNBA MVP Lisa Leslie led the league in rebounds per game and was third in scoring. Leslie and teammate Nikki Teasley each received All-WNBA recognition.

2005 introduced Los Angeles to six-time WNBA All-Star Chamique Holdsclaw, who led the '05 Sparks in points, freethrows made and consistently ranked in the top three in the league for points, minutes, and field goals. Sparks veteran Lisa Leslie continued to impress fans in Los Angeles with her 15.2 points per game and 71 total blocked shots. A 2005 All-Star, Leslie made history as the first player to dunk in a WNBA All-Star game. With 13 wins and 16 losses under head coach Henry Bibby, assistant coach Joe "Jellybean" Bryant took over for the final five games (4-1) allowing the team to finish squarely at .500 (17-17). With a perfectly split record, the Sparks caught a glimpse of the postseason but their tireless efforts were outmatched by the Monarch's for the second straight year.

2006 proved to be a historic year for the Sparks as players reached career milestones and as the organization changed ownership. Lisa Leslie became the first WNBA player to reach 5.000 career points and was named the WNBA's Most Valuable Player for the third time. Leslie's illustrious career was honored in an on-court celebration in which then-team president Johnny Buss dedicated the court to the record-breaking center. Milestones by the Sparks did not cease there. In a historic presentation, Penny Toler's decade of involvement with the Sparks as an exceptional player and as a dedicated General Manager was recognized when her No. 11 jersey was retired during a Sparks game, marking the first female jersey to be retired at STAPLES Center. With Coach Bryant at the helm, the 2006 Sparks boasted a 25-9 regular season record and came back to beat the Seattle Storm after a first game loss in the Western Conference Semi-finals. The Sparks concluded the '06 season when they were defeated at the Honda Center (formerly the Arrowhead Pond of Anaheim) when the Sacramento Monarchs came to visit in a battle to advance to the WNBA Finals.

After a decade of commitment, the Los Angeles Lakers and the Buss family sold the Sparks to a group of investors led by Carla Christofferson and Katherine Goodman. Fans themselves, Christofferson and Goodman are focused on connecting Sparks fans through fun and engaging experiences. The Sparks are now one of seven WNBA teams to be owned and operated independently of NBA teams.



The 2007 season had its share of ups-and-downs. With Coach Cooper in place but star center and team captain Lisa Leslie out for the season, on maternity leave, other players worked to fill the void. The team was hit by another surprise when star forward Chamique Holdsclaw announced her abrupt retirement from the WNBA just five games into the season. The 2007 season ended with the Sparks finishing with the worst regular-season record in the league and franchise history at 10-24, and for the first time in nine seasons the team failed to make the playoffs. One bright spot in the 2007 season was the spectacular play of rookie Sidney Spencer who led the Sparks in points (327), led WNBA rookies in free-throw percentage (88.1%), and in double-doubles (2).

The 2008 season brought excitement back to Los Angeles. After a disappointing season in 2007, the Sparks returned three-time MVP Lisa Leslie and all-star forward DeLisha Milton-Jones to the floor. The addition of rookie sensation Candace Parker had Sparks fans hoping for their third WNBA Championship in the fall of 2008. The Sparks were lead all season long by the big three as Parker led the team in scoring (18.5ppg) and rebounds (9.5rpg), Leslie chipped in 15.5 ppg and led the team in blocked shots (3.1bpg) and Milton-Jones was also solid averaging 13.9 ppg and 6.3 rebounds. The Sparks finished the regular season in third place in the Western Conference and returned to the playoffs. The Sparks took on the Seattle Storm in the first round and won the series 2-1 and were back in the Western Conference Finals hoping to contend for the Championship. Fate had a different plan for the Sparks, as they were 1.3 seconds away from returning to the WNBA Finals when the San Antonio Silver Stars converted on a game winning basket. The Sparks lost game three in San Antonio and with that, the season was over. Although the Sparks did not win their third WNBA Championship in 2008, they did take home three of the most prestigious individual league awards. Lisa Leslie won the 2008 Defensive Player of the Year award and Candace Parker became the first player in WNBA history to win both the Rookie of the Year award and the league MVP award in the same year. The Sparks finished 2008 with a 20-14 regular season record.

In 2009, the Sparks seemingly had the greatest team ever assembled on paper. With the additions of Tina Thompson, Betty Lennox, Los Angeles native Noelle Quinn and a strong draft class, the Sparks had only one goal – to bring home a championship to the city of Los Angeles.

The Sparks had another reason to win last season as in early 2009, Lisa Leslie announced that it would be her final season in the WNBA. With the game's greatest player retiring, the Sparks planned to send the face of their franchise out with a spectacular championship celebration. The team came up just short again, losing to the eventual champion Phoenix Mercury.

An up-and-down, injury-plagued 2010 campaign still resulted in the Sparks' 11th WNBA Playoff appearance in franchise history. Star forward Candace Parker was off to a torrid start – averaging a double-double – before her season was derailed by a separated shoulder after just 10 games. With nagging injuries to free-agent point guard signee Ticha Penicheiro, as well as other key players, the Sparks struggled to a 6-16 start before rallying for a 7-6 finish to qualify for the Western Conference Semifinals in head coach Jennifer Gillom's first season at the helm.

One highlight of 2010 was forward Tina Thompson becoming the WNBA's all-time scoring leader, surpassing the previous record of 6,263 points held by Sparks' legend Lisa Leslie. Thompson's record-breaking moment came with 5:01 remaining in the third quarter of the Sparks' Aug. 8 game vs. San Antonio, when she buried a 16-footern in front of a roaring STAPLES Center crowd.

					FIF	LD GO		3-POIN	T FG	FRI	FTHR	ows	RF	EBOUI	IDS								
Leslie 32 21 638 144 27 51 64 75 1 15 55 53 33 33 15.4 Parker 33 34 131 200 485 5 24 400 61 100 750 66 164 130 19 78 10 26 94 24 41 130 85 55 53 333 334 15.4 100<	PLAYER	G	GS	MIN												AST	PF	DO	STL	TO	BLK	PTS	AVG
Thompon Milton-Jones 33 33 34 34 34 34 34 34 128 129 322 322 340 345 232 340 34 34 34 34 34 129 342 34 34 34 34 34 129 342 34 34 34 34 34 129 342 34 34 34 34 34 34 34 129 342 34 34 34 34 34 34 34 129 34 34 34 34 34 34 34 34 34 34 34 34 34	Leslie			638	144	278	.518		.167	65	90	.722							16	59			
Nilion-Jones 33 33 104 12 232 44 12 232 44 12 233 55 54 75 51 16 15 71 84 14 8 333 102 11 266 102 Quinn 44 9 92 115 244 47 24 77 312 33 313 13 35 91 24 14 14 9 44 15 12 24 14 14 14 44 15 12 24 14 12 44 44 15 12 24 14 14 14 44 15 12 24 41 15 22 1 15 14 24 44 14 14 14 44 41 15 24 14 14 14 33	Parker	25	24	815	131	270	.485	5 24	.208	61	80	.763	60	184	244	64	53	1	15	55	53	328	13.1
Lenox 30 13 64 10 12 84 47 24 77 312 30 31 83 18 18 54 70 0 60 70 4 905 102 Quinn 34 9 929 115 244 471 24 77 312 30 31 83 102 11 12 11 12 12 12 12 12 12 12 12 12 12 12 12 12 12 12 12 </td <td>Thompson</td> <td>34</td> <td></td> <td>46</td> <td>153</td> <td>199</td> <td></td> <td></td> <td>0</td> <td>26</td> <td></td> <td></td> <td>441</td> <td>13.0</td>	Thompson	34											46	153	199			0	26			441	13.0
Quin 54 9 929 115 244 27 24 77 312 30 31 33 89 122 118 59 0 40 51 11 284 84 Ferdinand-Harris 28 6 339 55 11 00 155 440 7 67 69 0 4 90 44 90 170 220 170 200 170 200 170 200 170 200 170 200 170 200 170 200 170 200 170 200<	Milton-Jones	33		1043	129					56			51	106			84	1			8		10.2
Ferdinand-Harris 28 6 339 58 135 4.20 4 22 182 31 37 838 17 24 41 15 22 2 15 5.4 Hayden 25 1 269 39 95 411 0 0 16 25 640 27 40 67 6 49 0 419 22 94 38 Midden 29 0 197 28 61 459 11 10 52 14 27 41 8 12 0 15 8 69 24 Bobbit 33 330 35 8 0 12 19 42 41 8 12 17 12 23 43 4 15 28 77 65 20 70 10 12 13 16 27 16 20 70 16 13 15 16 16 27 16 13 15 16 16 27 13 15																		-					
Haden 25 1 269 39 95 411 0.0			-															-					
Harrower Wisdom-Hyton 29 0 197 28 61 459 1 11 300 8 39 205 9 11 818 17 40 57 69 32 0 16 27 0 97 3.1 Wisdom-Hyton 29 0 197 28 61 459 1 11 000 12 19 632 14 27 41 8 12 03 15 8 69 24 bobbit 33 3 32 68 5.306 8 37 .216 11 3.846 11 22 33 44 34 0 15 28 17 17 22 SPARS 34 - 6925 93 2264 40 152 512 297 455 550 .791 365 88 1248 587 583 4 217 568 166 233 745 OPPONENTS 34 - 6925 93 2262 399 213 66 335 479 623 .799 320 730 1050 516 622 6 300 463 115 2498 735 																							
Wisdom-Hytton 29 0 197 28 61 459 1 11 000 12 19 632 14 27 41 8 12 0 3 15 8 69 24 Boldhitt 33 33 35 26 85 306 8 37 265 11 13 A4 44 0 12 26 26 30 45 50 791 365 83 12 85 83 785 83 785 83 785 785 79 320 730 1050 516 622 6 300 463 15 2498 73.5 PLAYER MIN REB AST ST 10 BL PTS MIN REB AST ST 10 BL ST 11 12 11 10 10 11 11 11 11 11 11 11 12 11																-							
bobbit 33 3 353 26 85 306 8 37 216 11 38.46 11 22 33 4 4 0 15 28 1 71 22.2 SPARKS 34 - 6925 903 2262 399 213 636 335 479 623 769 30 700 150 516 622 630 43 15 28.9 71.5 CHARE HIGHS AVERAGE PER GAME										-								-			-		
SPARKS 34 - 6925 973 2264 4.30 152 512 2.97 455 550 791 365 883 1248 587 583 4 2.17 568 166 2.533 74.5 OPPONENTS 34 - 6925 903 2262 399 21 636 335 479 623 769 320 730 1050 516 622 6 300 463 115 280 73.5 PUNCER MIN REB AST TO BL PTS MIN REB AST PTS EASON FG	/																						
OPPONENTS 34 - 6925 903 2262 399 213 636 335 479 623 769 320 730 1050 516 622 6 043 115 2498 73.5 CAREER HIGHS																							
PLAYER MIN REB AST ST TO BL PTS MIN REB AST TI TO AST TO AST																							
PLAYER MIN REB AST ST TO BL PTS MIN REB AST TT TO BL PTS MIN REB AST TT TO BL PTS MIN REB AST TT TO BL PTS MIN RES AST TT TO BL PTS MIN ST TI I DE TO IT ST </td <td>OFFORLINTS</td> <td>74</td> <td></td> <td>0725</td> <td>203</td> <td>2202</td> <td>.)))</td> <td>213 030</td> <td>.)))</td> <td>4/)</td> <td>025</td> <td>.709</td> <td>520</td> <td>/30</td> <td>1050</td> <td>510</td> <td>022</td> <td>0</td> <td>500</td> <td>403</td> <td>IIJ</td> <td>2470</td> <td>/3.5</td>	OFFORLINTS	74		0725	203	2202	.)))	213 030	.)))	4/)	025	.709	520	/30	1050	510	022	0	500	403	IIJ	2470	/3.5
Leslie 39 13 4 2 5 3 28 27.7 6.6 2.1 0.70 2.6 1.43 15.4 16 24 15 19 21 9 41 Parker 48 14 8 3 6 6 24 32.6 9.8 2.6 0.60 2.2 1.1 16 16 81 40 Ihompson 52 14 10 5 4 9 1 19 31.6 4.8 2.2 12.4 2.2 0.24 10.2 13 24 11 12 14 7 38 Lennox 44 12 6 3 9 1 22 23 23.3 45 18 0.8 23.0 11 12 14 7 38 Lennox 44 12 6 3 5 15 12.1 15 0.0 0.23 28.4 80.75 14 20.2 11 12 12 7 7 7 15 15 14 <td></td> <td>-CAI</td> <td></td> <td></td> <td></td> <td></td> <td></td> <td></td> <td></td> <td>N)-</td>															-CAI								N)-
Parker 48 14 8 3 6 6 24 32.6 9.8 2.6 0.00 2.2 2.12 13.1 15 23 11 16 16 81 40 Ihompson 52 14 7 3 6 3 30 34.8 5.9 2.0 0.7 13.0 24 11 12 14 7 38 Lennox 44 10 5 4 9 1 19 31.6 4.8 2.2 1.24 11 12 12 12 12 14 7 38 Lennox 44 12 7 9 4 7 2 23 27.3 3.6 35 11.8 15 0.32 8.4 80.15 8 18 8 8 8 8 8 8 8 8 8 8 8 8 8 8 8 8 8 11 12 12 7 7 9 20 11 14 9 7 13<																							
Thompson 52 14 7 3 6 3 30 34.8 5.9 2.3 0.76 2.8 0.71 13.0 13 27 17 18 16 8 37 Miton-Jones 44 10 5 4 9 1 19 31.6 4.8 2.2 0.24 10.2 17 32 11 12 14 7 38 Lenox 44 12 6 3 9 1 2.2 2.3 2.73 3.6 3.5 1.18 15 0.32 8.4 86 15.6 61 8 77 14 9 7 2.7 14 49 7 2.7 14 40 6 10 11 10 10.7 10.16 8 8.03 8 8 8 8 8 1 3 18 14 0.3 10 11 12 12 7 9 20 11 12 12 7 7 12 14 14 14 12 11 </td <td></td>																							
Milton-Jones 44 10 5 4 9 1 19 31.6 4.8 2.2 1.24 2.2 0.24 10.2 13 24 11 12 14 7 38 Lennox 44 12 6 3 9 4 7 2 23 0.13 10.2 11 12 11 12 14 7 38 Lennox 44 12 6 3 9 4 7 2 23 0.13 10.2 11.1 12 12 11 22 14 72 27 Harrower 31 5 7 3 0 12 16.8 18 2.2 0.2 0.00 31 51 11 12 17 9 20 11 14 23 8 11 12 12 17 9 20 11 12 12 12 17 9 20 11 13 13 13 13 13 13 13 11 12 11				-																			
Lennox 44 12 6 3 9 1 25 21.3 4.5 1.8 0.87 2.3 0.13 10.2 17 32 11 12 12T 8 44 Quinn 42 7 9 4 7 2 23 37.3 36 35 1.15 0.32 8.4 8C 15C 6T 8 7T 14 29 7 27 Handmark 8 68.8 1.8 82.5 8 1.8 5 8 1 3 18 5 8 1 3 18 5 8 1.8 2.2 0.2 0.16 0.8 0.08 8.3.8 8 8 8 1.3 18 18 5 8 1.3 11 10 10.7 1.0 1.4 0.45 0.8 0.03 2.2 4T 12 0.6 10 11 11 23 8 1.4 0.3 0.03 2.2 4T 12 14 9 7 7 14 11 11																							
Quinn 42 7 9 4 7 2 23 273 3.6 3.5 1.18 1.5 0.32 8.4 8C 15C 61 8 7T 14 22C Hayden 25 9 1 2 2 4 12 0.8 2.7 0.2 0.16 0.8 0.88 3.8 8 18 5 8 11 4 9 7 27 Hayden 25 9 1 2 2 4 12 0.8 2.7 0.2 0.16 0.8 0.88 3.8 8 18 5 8 11 3 18 Harower 31 5 1 1 2 3 8 6.8 1.4 0.3 0.10 0.5 0.28 2.4 4C 8C 2C 4C 6 6 10 11 Stoppone 275 42 3 13 22 8 104 203.7 30.9 15.2 8.8 13.6 3.38 7.5.3 39 9.3 <t< td=""><td></td><td></td><td></td><td></td><td></td><td></td><td></td><td></td><td></td><td></td><td></td><td></td><td></td><td></td><td></td><td></td><td></td><td></td><td></td><td></td><td></td><td></td><td></td></t<>																							
Ferdinand-Harris 30 5 4 3 5 1 15 12.1 1.5 0.9 0.54 0.8 0.07 5.4 12 20 11 14 9 7 27 Hayden 25 9 1 2 2 4 12 0.8 2.7 0.2 0.16 0.8 0.88 3.8 8 18 5 8 11 3 18 Harrower 31 5 7 3 0 12 16.8 18 2.2 0.28 2.4 4C 6C 6 10 8C Bobbitt 25 5 8 4 3 1 10 10.7 1.0 1.4 0.45 0.8 0.03 2.2 4T 12 4 6 6 10 11 SPARKS 275 49 2.8 13 3.2 8 104 203.7 30.9 15.2 8.2 9.3 42 56 51 30C 114 Jun Perponetris L52																					-		
Harrower 31 5 7 3 3 0 12 16.8 1.8 2.2 0.52 0.9 0.00 3.1 5T 11 12 12 7 9 20 Wisdom-Hylton 16 5 1 1 2 3 8 6.8 1.4 0.3 0.10 0.5 0.28 2.4 4C 8C 2C 4C 5C 1C 8C Bobbitt 25 5 8 4 3 1 10 10.7 1.0 1.4 0.45 0.8 0.03 2.2 4T 12 4 6 6 10 11 SPARKS 275 49 28 13 27 11 91 203.7 30.9 15.2 8.82 13.6 3.38 73.5 39 93 42 56 51 30C 114 June Aug Scamento W 59-56 June 26 Aug Scamento W 79-75(0T) Jun 19 @Phoenix L80-89 Aug 10 NDIAIA W 75-63									1.5	0.9								11					
Wisdom-Hylton 16 5 1 1 2 3 8 6.8 1.4 0.3 0.10 0.5 0.28 2.4 4C 8C 2C 4C SC T 1 2 3 8 6.8 1.4 0.3 0.10 0.5 0.28 2.4 4C 8C 2C 4C SC T 1 <td>Hayden</td> <td>25</td> <td>9</td> <td>1</td> <td>2</td> <td>2 4</td> <td>12</td> <td>0.8</td> <td>2.7</td> <td>0.2</td> <td>0.16</td> <td>0.8</td> <td>0.88</td> <td>3.8</td> <td></td> <td>8</td> <td>18</td> <td>5</td> <td>8</td> <td>11</td> <td>3</td> <td>18</td> <td></td>	Hayden	25	9	1	2	2 4	12	0.8	2.7	0.2	0.16	0.8	0.88	3.8		8	18	5	8	11	3	18	
Bobbit 25 5 8 4 3 1 10 10.7 1.0 1.4 0.45 0.8 0.03 2.2 4T 12 4 6 6 10 11 SPARKS 275 49 28 13 27 11 91 203.7 36.7 17.3 6.38 16.7 4.88 74.5 42 93 40 51 52 29 105 OPPONENTS 275 42 3 13 22 8 104 203.7 30.9 15.2 8.82 13.6 3.38 73.5 39 93 42 56 51 30.C 114 June August August Muse	Harrower		-		-			16.8	1.8												-		
SPARKS 275 49 28 13 27 11 91 203.7 36.7 17.3 6.38 16.7 4.88 74.5 42 93 40 51 52 29 105 OPPONENTS 275 42 3 13 22 8 104 203.7 30.9 15.2 8.82 13.6 3.38 73.5 39 93 42 56 51 30C 114 Jun Dune Aug 48aramento W 59-56 Jun 10 Mini 100 L59-63 Jun 10 Mini 100 L59-63 Jun 10 Mini 100 L17-87 Aug 65&ATTLE W 79-75(0T) Jun 12 Mini 100 L76-87 Aug 14 SACRAMENTO L76-83 Jun 19 Phoenix L80-89 Aug 11 <new th="" york<=""> L61-65 Jun 26 Gesartle L67-69 Aug 15 Sacramento W 78-61 Jun 26 Mini 200.81 W 78-61 Jun 26 Mini 200.81 W 78-61 Jun 20 Mini 200.81 W 78-61 Jun 20 Mini 200.81 W 78-63 Jun 20 Mini 200.81 W 78-61 Jun 20</new>					-																		
OPPONENTS 275 42 3 13 22 8 104 203.7 30.9 15.2 8.82 13.6 3.38 73.5 39 93 42 56 51 30C 114 June August	Bobbitt	25	5	8	4	3 1	10	10./	1.0	1.4	0.45	0.8	0.03	2.2		41	12	4	6	6	10	11	
June August Jun 6 DETROIT W 78-58 Aug 1@Saramento W 59-56 Jun 8 @Detroit L 52-81 Aug 4 SAN ANTONIO L 59-63 Jun 10 @Minnesota L 76-87 Aug 5 ESATTLE W 79-75(0T) Jun 12 @Indinana L 61-73 Aug 10 INDIANA W 75-63 Jun 12 @Ghonexix L 80-89 Aug 11 NEW YORK L 61-65 Jun 21 SACRAMENTO W 67-47 Aug 15 @Saramento W 78-61 Jun 28 SEATTLE W 82-55 Aug 19 MINESTOTA W 78-63 Jun 28 SEATTLE W 82-55 Aug 19 MINESTOTA W 78-63 Jul 9 @New York L 89-104 Aug 23 @Atlanta W 91-87 Jul 9 @New York L 89-104 Aug 23 @Atlanta W 91-87 Jul 9 @New York L 89-104 Aug 23 @Atlanta W 91-87 Jul 1 @Vashington L 63-75 Aug 27 PHOENIX L 90- 98 Jul 1 @Vashington L 63-75 Aug 27 PHOENIX L 90- 98 Jul 1 @Questroit L 77-82 Aug 30 ONNECTICUT W 91-81 Jul 29 @Chicago L 63-75	SPARKS	275	49	28	13 2	27 11	91	203.7	36.7	17.3	6.38	16.7	4.88	74.5		42	93	40	51	52	29	105	
Jun 6 DETROIT W 78-58 Aug 1 @Saramento W 59-56 Jun 8 @Detroit L52-81 Aug 4 SAN ANTONIO L59-63 Jun 10 @Minnesota L76-87 Aug 6 SEATTLE W 79-563 Jun 12 @Indiana L61-73 Aug 10 NDIANA W 75-63 Jun 19 @Phenix L80-89 Aug 11 NEW Y08K L61-65 Jun 12 @Steattle L67-69 Aug 15 @Saramento W 78-61 Jun 26 @Sasttle L67-69 Aug 15 @Saramento W 78-63 Jun 26 @Sasttle L67-69 Aug 15 @Saramento W 78-61 Jun 28 @StattLE W 82-55 Aug 18 WASINGTON W 72-69 Jun 29 @StattLE W 82-55 Aug 12 @Saramento W 78-61 Jun 20 @StattLE W 82-55 Aug 12 @Saramento W 78-63 Jul 19 @NEW York L89-104 Aug 21 @Saramento W 78-63 Jul 19 @NEW York L89-104 Aug 22 @Atlanta W 91-87 Jul 29 @New York K 69-60 Aug 22 PHOENIX L 90-98 Jul 14 @Connectiont L71-82 Aug 30 ONNECTICUT W 91-81 J	OPPONENTS	275	42	3	13 2	2 8	104	203.7	30.9	15.2	8.82	13.6	3.38	73.5		39	93	42	56	51	30C	114	
Jun 6 DETROIT W 78-58 Aug 1 @Saramento W 59-56 Jun 8 @Detroit L52-81 Aug 4 SAN ANTONIO L59-63 Jun 10 @Minnesota L76-87 Aug 6 SEATTLE W 79-563 Jun 12 @Indiana L61-73 Aug 10 NDIANA W 75-63 Jun 19 @Phenix L80-89 Aug 11 NEW Y08K L61-65 Jun 12 @Steattle L67-69 Aug 15 @Saramento W 78-61 Jun 26 @Sasttle L67-69 Aug 15 @Saramento W 78-63 Jun 26 @Sasttle L67-69 Aug 15 @Saramento W 78-61 Jun 28 @StattLE W 82-55 Aug 18 WASINGTON W 72-69 Jun 29 @StattLE W 82-55 Aug 12 @Saramento W 78-61 Jun 20 @StattLE W 82-55 Aug 12 @Saramento W 78-63 Jul 19 @NEW York L89-104 Aug 21 @Saramento W 78-63 Jul 19 @NEW York L89-104 Aug 22 @Atlanta W 91-87 Jul 29 @New York K 69-60 Aug 22 PHOENIX L 90-98 Jul 14 @Connectiont L71-82 Aug 30 ONNECTICUT W 91-81 J	June						Au	ust															
Jun 10 @Minnesota L 76- 87 Aug 6 SEATLE W 79- 75(0T) Jun 12 @Indiana L 61- 73 Aug 10 INDIANA W 75- 63 Jun 12 @Phoenix L 80- 89 Aug 11 NEW YORK L 61- 65 Jun 21 SACRAMENTO W 67- 47 Aug 15 & ACRAMENTO L 79- 85 Jun 26 @Seattle L 67- 69 Aug 15 @Sacramento W 78- 61 Jun 28 SEATLE W 82- 55 Aug 18 WSHINGTON W 72- 69 Jul 29 MINESOTA W 78- 63 Jul 29 @San Antonio W 67- 66(0T) Jul 9 @New York L 89-104 Aug 22 @Atlanta W 91- 87 Jul 9 @New York W 69- 60 Aug 22 GHLAGO W 75- 63 Jul 14 @Connecticut L 71- 82 Aug 30 CONNECTICUT W 91- 81 Jul 28 @Minnesota W 76- 70 September Jul 29 @Chicago L 63- 75 Sep 1 ATLANTA L 79- 84 Sep 5 @San Antonio L 72- 89 Sep 5 @San Antonio L 72- 89 Sep 5 @San Antonio L 72- 89 Sep 5 @San Antonio L 72- 89 Sep 5 @San Antonio L 72- 89 Sep 5 @San Antonio L 72- 89 Sep 11 MINNESOTA W 90- 61 Y 90- 61 Y 90- 61	Jun 6 DETROIT			W	78-58			·	nento			W	59-56										
Jun 12 @Indiana L 61-73 Aug 10 INDIANA W 75- 63 Jun 19 @Phoenix L80-89 Aug 11 NEW YORK L 61- 65 Jun 21 SACRAMENTO W 67- 47 Aug 14 SACRAMENTO L 79- 85 Jun 26 @Seattle L 67- 69 Aug 15 @Sacramento W 78- 61 Jun 28 SEATTLE W 82- 55 Aug 19 WaSHINGTON W 72- 69 Aug 19 MINNESOTA W 78- 63 Aug 19 MINNESOTA W 78- 63 Jul 9 Mew York L 89- 104 Aug 23 @Atlanta W 91- 87 Jul 9 @New York L 89- 104 Aug 23 @Atlanta W 91- 87 Jul 19 @New York L 69- 75 Aug 20 CONNECTICUT W 91- 81 Jul 12 @Seattle L 87- 98 (30T) Jug 30 CONNECTICUT W 91- 81 Jul 29 @Chicago L 63- 75 Sep 1 TALNATA L 79- 84 Sep 5 @San Antonio L 72- 89 Sep 5 @San Antonio L 72- 89 Jul 29 @Chicago L 63- 75 Sep 1 TALNATA L 79- 84 Sep 5 @San Antonio L 72- 89 Sep 5 @San Antonio W 76- 68 Sep 11 MINNESOTA W 90- 61	Jun 8@Detroit			LS	2-81		Aug	4 SAN AN	IONIO			L S	9-63										
Jun 19 @Phoenix L 80-89 Aug 11 NEW Y0RK L 61-65 Jun 21 SACRAMENTO W 67-47 Aug 14 SACRAMENTO L 79-85 Jun 26 @Seattle L 67-69 Aug 15 @Sacramento W 72-69 Jun 25 SEATTLE W 82-55 Aug 18 WASHINGTON W 72-69 Jun 19 @PhoeNIX L 89-104 Aug 23 @Atlanta W 73-63 Jul y Aug 10 MINNESOTA W 73-63 Jul 9 @New York L 89-104 Aug 23 @Atlanta W 91-87 Jul 9 @New York L 63-75 Aug 20 CONNECTICUT W 91-87 Jul 14 @Atlanection L 63-75 Aug 20 CONNECTICUT W 91-81 Jul 22 @Seattle L 87-98(30T) L 93-98 Jul 24 @Gneesta Jul 22 @Chicago L 63-75 Sep 1 ATLANTA L 79- 84 Sep 5 @San Antonio L 72- 89 Sep 8 SAN ANTONIO W 76-68 Sep 11 MINNESOTA W 70-61 Sep 11 MINNESOTA W 90-61	Jun 10 @Minnesota			L7	6-87		Aug	6 SEATTLE				W	79- 75(C)T)									
Jun 21 SACRAMENTO W 67-47 Aug 14 SACRAMENTO L 79- 85 Jun 26 @Seattle L 67-69 Aug 15 @Sacramento W 78- 61 Jun 26 @Seattle W 82-55 Aug 18 WASHINGTON W 72- 69 Jun 26 @Seattle W 82-55 Aug 19 WINNESOTA W 78- 63 July Aug 19 MINNESOTA W 78- 63 Jul 19 @New York L 89-104 Aug 23 @Atlanta W 91- 87 Jul 9 @New York W 69- 60 Aug 25 CHICAGO W 75- 63 Jul 11 4@Connectitut L 71- 82 Aug 30 CONNECTICUT W 91- 81 Jul 22 @Seattle L 87- 98(30T) Jul 22 @Seattle L 87- 98(30T) Jul 22 @Chicago L 63-75 Sep 1 ATLANTA L 79- 84 Sep 5 @San Antonio L 72- 89 Sep 8 SAN ANTONIO W 76- 68 Sep 11 MINNESOTA W 76- 68 Sep 11 MINNESOTA W 90- 61																							
Jun 26 @Seattle L67-69 Aug 15 @Saramento W 78-61 Jun 28 SEATTLE W 82-55 Aug 18 WKSHINGTON W 72-69 Aug 19 MINNESOTA W 78-63 Aug 19 MINNESOTA W 78-63 July Aug 12 @San Antonio W 67-66(0T) Jul S PHOENIX L89-104 Aug 23 @Attanta W 91-87 Jul 9 @New York W 69-60 Aug 25 CHICAGO W 75-63 Jul 11 @Connecticut L71-82 Aug 30 CONNECTICUT W 91-81 Jul 12 @Sattle L87-98(30T) U U Jul 28 @Minnesota W 76-70 September U Jul 29 @Chicago L63-75 Sep 1 ATLANTA L79- 84 Sep 5 @San Antonio V 72- 69 Sep 1 SAN ANTONIO W 76- 68	-																						
Jun 28 SEATTLE W 82-55 Aug 18 WASHINGTON W 72-69 July Aug 19 MINNESOTA W 78-63 July Aug 21 @San Antonio W 67-66(0T) Jul 9 @New York L 89-104 Aug 23 @Atlanta W 91-87 Jul 9 @New York W 66-60 Aug 23 @Atlanta W 91-87 Jul 19 @New York W 66-60 Aug 27 PIOENIX L 90-98 Jul 11 @Washington L 63-75 Aug 20 ONNECTICUT W 91-81 Jul 22 @Seattle L 87-98(30T) E E Jul 28 @Minnesota W 76-70 September E Jul 29 @Chicago L 63-75 Sep 1 AtLANTA L 79- 84 Sep 5 @San Antonio L 72- 89 Sep 8 SAN ANTONIO W 76- 68 Sep 11 MINNESOTA W 90- 61 W 90- 61																							
July Aug 19 MINNESOTA W 78-63 July Aug 21 @San Antonio W 67-66(0T) Jul SPMENIX L 89-104 Aug 23 @Atlanta W 91-87 Jul 9 @New York W 69-60 Aug 23 @Atlanta W 91-87 Jul 19 @NewShington L 63-75 Aug 25 CHICAGO W 75-63 Jul 14 @Connecticut L 71-82 Aug 30 CONNECTICUT W 91-81 Jul 22 @Seattle L 87-98(30T) E Jul 28 @Minnesota W 76-70 September Jul 29 @Chicago L 63-75 Sep 1 ATLANTA L 79- 84 Sep 5 @San Antonio L 72- 89 Sep 8 SAN ANTONIO W 76- 68 Sep 11 MINNESOTA W 90-61 W 90-61	-																						
July Aug 21 @San Antonio W 67-66(0T) Jul 5 PHOENIX L 89-104 Aug 23 @Atlanta W 91-87 Jul 9 @New York W 69-60 Aug 23 @Atlanta W 75-63 Jul 11 @Washington L 63-75 Aug 27 PHOENIX L 90-98 Jul 14 @Connecticut L 71-82 Aug 30 ONINECTICUT W 91-81 Jul 22 @Seattle L 87-98(30T) J Sep tember Jul 28 @Minnesota W 76-70 Sep tember Sep 5 @San Antonio Jul 29 @Chicago L 63-75 Sep 1 ATLANTA L 79- 84 Sep 8 SAM ANTONIO W 76-68 Sep 11 MINNESOTA W 90-61	JUIT 20 JEATTLE			"	02- 77																		
Jul 5 PHOENIX L 89-104 Aug 23 @Atlanta W 91-87 Jul 9 @New York W 69-60 Aug 25 CHICAGO W 75-63 Jul 11 @Washington L 63-75 Aug 27 PHOENIX L 90-98 Jul 14 @Connecticut L 71-82 Aug 30 CONNECTICUT W 91-81 Jul 22 @Ceattle L 87-98(30T) Jul 22 @Chicago L 63-75 Jul 29 @Chicago L 63-75 Sep tafLanta L 79-84 Sep 5 @San Antonio L 72-89 Sep 8 SAN ANTONIO W 76-68 Sep 11 MINNESOTA W 90-61 Y 76-68 Sep 11 MINNESOTA W 90-61	July)T)									
Jul 9 @New York W 69-60 Aug 25 CHICAGO W 75-63 Jul 11 @Washington L 63-75 Aug 27 PHOENIX L 90-98 Jul 14 @Connecticut L 71-82 Aug 30 CONNECTICUT W 91-81 Jul 22 @Seattle L 87-98(30T) Jul 22 @Seattle L 87-98(30T) Jul 28 @Minnesota W 76-70 September Jul 29 @Chicago L 63-75 Sep 1 ATLANTA L 79- 84 Sep 5 g San Antonio L 72- 89 Sep 8 SAN ANTONIO W 76-68 Sep 11 MINNESOTA W 90-61 M 90-61 M 90-61				L 8	9-104									,									
Jul 14 @Connecticut L 71-82 Aug 30 CONNECTICUT W 91-81 Jul 22 @Seattle L 87-98(30T) Jul 28 @Minnesota W 76-70 September Jul 29 @Chicago L 63-75 Sep 1 ATLANTA L 79- 84 Sep 5 @San Antonio L 72- 89 Sep 8 SAN ANTONIO W 76- 68 Sep 11 MINNESOTA W 90- 61 Sep 11 Sep 5 @San Antonio	Jul 9@New York			W	69-60							W	75-63										
Jul 22 @Seattle L 87-98(30T) Jul 28 @Minnesota W 76-70 September Jul 29 @Chicago L 63-75 Sep 1 ATLANTA L 79-84 Sep 5 @San Antonio L 72-89 Sep 8 SAN ANTONIO W 76-68 Sep 11 MINNESOTA W 90-61	Jul 11 @Washington						Aug	27 PHOEN	Х														
Jul 28 @Minnesota W 76-70 September Jul 29 @Chicago L 63-75 Sep 1 ATLANTA L 79-84 Sep 5 @San Antonio L 72-89 Sep 8 SAN ANTONIO W 76-68 Sep 11 MINNESOTA W 90-61	-						Aug	30 CONNE	CTICUT			W	91-81										
Jul 29 @Chicago L 63-75 Sep 1 ATLANTA L 79-84 Sep 5 @San Antonio L 72-89 Sep 8 SAN ANTONIO W 76-68 Sep 11 MINNESOTA W 90-61						UT)																	
Sep 5 @San Antonio L 72- 89 Sep 8 SAN ANTONIO W 76- 68 Sep 11 MINNESOTA W 90- 61												1.7	0.04										
Sep 8 SAN ANTONIO W 76-68 Sep 11 MINNESOTA W 90-61	Jui 29 (@CIIICago			10	כ/ -נו																		
Sep 11 MINNESOTA W 90-61								-															
												W	81-78										



SUBANCE					LD GO		3-POII	IT 56	CD	EE THR	owc	DER	OUND	c								
PLAYER Parker Leslie Milton-Jones Ferdinand-Harnis Spencer Brown Masciadrii Johnson Bobbitt Dydek Jacobs (TOT) Jacobs (LA) Page Thomas Moore Gissendanner	G 33 33 31 33 32 29 23 26 2 2 11 5 5 27 20 28 2	GS 33 31 25 2 17 1 8 8 17 0 3 0 1 0 2 0	MII 11059 10166 680 451 530 41 392 552 14 144 6 244 155 300 14	N FG 9 231 9 188 5 1655 9 91 6 32 9 35 1 32 2 35 3 16 1 33 16 99 9 12 9 14	FGA 442 406 34 246 155 146 135 101 127 5 23	PCT 523 463 480 .370 406 .356 .348 .347 276 400 .261 273 .327 .353 .326 .000	FG FG / 11 26 4 17 29 81 12 44 31 8 23 67 16 68 0 10 20 71 0 0 5 15 2 5 2 8 1 6 0 0 0 0	PCT 423 235 358 273 383 235 .000 282 .235 .000 .282 .233 .400 .250 .167	FT 137 117 72 82 17 31 16 26 16 0 3 2 8 4 4 11 0	FTA 187 177 93 92 18 34 20 36 22 0 36 22 0 4 4 21 12 8 8 16 0	PCT .733 .661 .774 .891 .944 .912 .800 .722 .727 .727 .750 .000 .667 .500 .688 	OFF D 84 2 64 30 28 8 15 12 16 2 2 1 13 10	DEF T 229 3 209 2 132 1 55 34 51 25 31 48 1 7 7 1	DT I 13 1 93 96 85 62 59 40 43 64 3 9 2 35 40	113 80	PF 91 117 109 71 48 41 35 38 40 0 14 7 33 3 48 2	DQ 2 2 0 0 0 0 0 0 0 0 0 0 0 0 0 0 0 0 0	STL 42 49 34 25 14 19 8 24 25 0 3 0 5 2 4 0	T0 93 119 99 41 23 39 16 37 63 0 16 8 11 8 17 1	BLK 75 97 18 4 4 0 1 2 1 0 0 0 0 1 8 5 0	PTS 610 497 431 276 174 158 126 96 106 4 20 10 42 29 39 0	AVG 18.5 15.1 13.9 8.4 5.3 4.9 4.3 4.2 4.1 2.0 1.8 2.0 1.6 1.5 1.4 0.0
SPARKS OPPONENTS	34 34	-	700 7000		2248 2310	.424 .384	151 485 185 547		539 562	717 751	.752 .748		896 12 768 11		613 513		4 7	251 303	608 523	216 141	2598 2523	76.4 74.2
		SING	LE-GAI	ME HIG	HS			AVI	RAGE	PER G	AME			CAR	EERI	HIGH	IS (C	=SET,	T=TIE	D THIS	SEASO	V)-
PLAYER Parker Leslie Milton-Jones Ferdinand-Harris Spencer Brown Masciadri Johnson Bobbitt Dydek Jacobs (TOT) Jacobs (LA) Page Thomas Moore Gissendanner	MIN 46 45 42 38 28 38 28 38 29 31 44 12 26 19 22 20 34 11	REB 16 15 10 5 7 9 4 6 6 3 4 6 3 4 1 4 6 9 1	AST 8 8 6 4 3 11 3 7 10 0 4 2 3 0	ST 5 5 5 4 3 2 4 2 4 2 4 3 0 1 0 2 1 1	TO E 7 6 9 8 7 2 4 1	26 38 19 1 14 13 15 1 11 1 14 15 1 11 1 11 0 4 0 5 0 5 10 4 7	S MIN 33.6 32.1 32.8 20.6 13.7 16.6 14.2 17.1 21.2 7.0 13.0 12.2 9.0 8.0 11.0 7.0		AST 3.4 2.4 1.3 0.5 2.1 0.6 3.1 3.5 0.0 1.5 1.2 0.5 0.3 0.6 0.0	STL 1.27 1.48 1.10 0.76 0.42 0.59 0.28 1.04 0.96 0.00 0.27 0.00 0.27 0.00 0.19 0.10 0.14 0.00	TO 2.8 3.6 3.2 1.2 0.7 1.2 0.6 1.6 2.4 0.0 1.5 1.6 0.4 0.4 0.5	0.12 0.00 0.03 0.09 0.04 0.00 0.00 0.00 0.00 0.00 0.04 0.40 0.18	PTS 18.5 15.1 13.9 8.4 5.3	1 1 1	FG I 11.3 11.1 7.7 5.0 5.5 4.5 3.9 4.4 4.6 8.6 2.5 1.3 5.8 0.1 5.8	FGA 4.1 3.0 2.9 2.5 1.6 5.0 1.6 5.0 1.6 7.2 6.5 0.0 4.8 3.9 2.3 1.5 2.2	FT 3.3 4.4 4.3 4.2 4.3 3.1 3.4 3.9 2.9 0.0 3.9 4.6 5.4 8.3 6.2	FTA 1.51 1.85 1.34 1.47 1.24 1.43 0.78 2.44 1.81 0.00 0.84 0.00	REB 3.4 4.5 3.9 2.4 2.0 2.9 1.6 3.8 4.6 0.0 4.5 5.2 1.8 2.0	AST 2.71 3.66 0.71 0.24 0.35 0.00 0.10 0.20 0.07 0.00 0.00 0.00 0.00 0.00 0.0	PTS 22.0 18.8 17.0 16.2 15.4 11.9 12.2 9.8 7.7 11.4 5.6 6.6 6.9 7.3 5.0 0.0	
SPARKS OPPONENTS	250 250	47 48	26 21		27 1 26 1		205.9 205.9		18.0 15.1	7.38 8.91	17.9 15.4	6.35 7 4.15 7						7.17 8.66	17.4 14.9		74.2 72.1	
May 1 May 12 @Phoenix May 25 @Atlanta May 29 @Idiana May 31 @Washington Jun 8 @Chicago Jun 10 PEROIT Jun 13 CONNECTCUT Jun 13 CONNECTCUT Jun 13 CONNECTCUT Jun 13 CONNECTCUT Jun 13 CONNECTCUT Jun 20 @San Antonio Jun 20 @San Antonio Jun 24 SATTLE Jun 26 WASHINGTON			W L' W L' W W W W U L' W W W	99-94 74-56 78-82(2 170-59 81-77(79-85 80-73 98-93(6180-67 75-77 75-77 75-77 77-63 176-62 74-77(C	DT) DT)		July Jul 1 NEW Jul 3 MINN Jul 6 PhOLS Jul 9 HOUSS Jul 10 @Sace Jul 12 @Sece Jul 12 @Sece Jul 12 @Sece Jul 12 @Sece Jul 22 @De Jul 22 @De Sece Jul 35 Sece Jul	ESOTA VIX TON ramento NTTONIO Penix JATONIO Penix JATONIO Penix JATONIO RAMENTO RAMENTO RAMENTO RAMENTO ILESOTA A Antonio Juston NTA)			.78-89 .70-88 N 91-80 N 82-74((.69-87 S 52-70 N 75-62 .92-99 .72-75(01 N 84-81 .68-69 N 92-84((N 78-63 N 58-53 N 82-58 S 8-76 N 84-66 .72-83 N 65-48	T)									

PLAYER Holdsclaw McWilliams-Frank Spencer Ermandez C. Thomas Mabika Baker (LA) L. Thomas Johnson Page Brown (LA) Moore Willis Fluker (LA) Tillis	G 5 29 34 34 34 33 24 27 11 34 27 29 8 12 3	GS 5 27 22 20 19 23 11 7 11 8 0 17 0 0 0	MIN 150 851 828 891 640 762 492 487 206 627 327 440 777 114 8	31 125 2 118 3 107 2 0 114 2 0 114 2 4 3 1 77 1 39 48 1 7 17	GOALS SA PCT 63 .492 55 .490 00 .393 82 .379 37 .481 58 .364 92 .328 74 .443 88 .330 70 .418 99 .394 21 .397 20 .350 44 .386 2 .000	54 123 12 49 6 17 36 116 7 33 16 38 1 3 2 10	PCT .667 .231 .439 .245 .353 .310 .212 .421 .333 .200 .450 .222 .500	FRR FT 15 68 37 71 53 43 70 38 11 19 35 27 2 4 0	E THR FTA 18 88 42 89 70 57 84 46 16 24 40 42 4 7 0	OWS PCT .833 .773 .881 .757 .754 .833 .826 .688 .792 .875 .643 .500 .571	REBOUNDS OFF DEF TOT 9 19 28 69 101 170 48 90 138 12 60 72 66 113 179 16 110 126 17 52 69 27 34 61 4 25 29 33 78 111 8 31 39 36 52 88 2 7 9 9 10 19 0 1 1	AST PF 15 14 49 75 42 86 101 31 18 119 72 90 77 58 32 63 30 17 45 68 48 21 18 64 4 10 3 13 0 3	DQ 0 1 0 2 1 1 0 0 0 0 1 0 0 0 0	STL 6 34 27 36 22 28 36 9 8 14 12 6 4 3 0	TO 26 50 35 90 46 73 65 29 31 25 25 33 10 9 4	BLK 3 30 11 14 9 4 2 7 1 9 3 6 1 7 0	PTS 79 321 327 297 267 203 208 70 163 131 123 18 39 0	AVG 15.8 11.1 9.6 8.7 8.4 8.1 8.5 7.7 6.4 4.8 4.9 4.2 2.3 3.3 0.0
SPARKS OPPONENTS	34 34	-	6900 6900			160 456 191 537		493 609	627 800	.786 .761	356 783 1139 343 836 1179	554 732 616 605	6 2	245 290	571 550	107 137	2533 2708	74.5 79.6
		SING	LE-GAN	NE HIGHS	-		AV	ERAGE	PER G	AME	-CA	REER HIG	HS (C	=SET.	T=TIE	D THIS	SEASO	N)-
PLAYER Holdsclaw McWilliams-Frank Spencer Fernandez C. Thomas Mabika Baker (LA) L. Thomas Johnson Page Brown (LA) Moore Willis Fluker (LA) Tillis	MIN 36 44 37 47 34 37 34 32 27 34 26 27 19 23 4		AST 4 5 7 3 7 8 3 7 8 3 7 4 7 3 2 1	ST TO 2 7 3 6 3 3 3 7 3 4 4 7 5 6 2 4 2 6 2 3 2 4 1 3 1 3 0 2	BL PT 1 23 5 21 2 25 3 26 2 25 1 21 1 16 3 23 1 13 2 13 1 18 2 13 1 7 2 11 0 0	S MIN 30.0 29.3 24.4 26.2 18.8 23.1 20.5 18.0 18.7 18.4 12.1 15.2 9.6 9.5 2.7		AST 3.0 1.7 1.2 3.0 0.5 2.2 3.2 1.2 2.7 1.3 1.8 0.6 0.5	STL 1.20 1.17 0.79 1.06 0.65 0.85 1.50 0.33 0.73 0.41 0.44 0.21 0.50 0.25 0.00	T0 5.2 1.7 1.0 2.6 1.4 2.2 2.7 1.1 2.8 0.7 0.9 1.1 1.3 0.8 1.3	BLK PTS 0.60 15.8 1.03 11.1 0.32 9.6 0.41 8.7 0.26 8.4 0.12 8.1 0.08 8.5 0.26 4.8 0.11 4.9 0.21 4.2 0.13 2.3 0.58 3.3 0.00 0.0	FG FGA 7.5 4.0 8.0 2.3 6.7 2.0 3.2 4.5 11.2 1.1 6.6 3.8 5.0 2.6 5.0 2.6 5.0 5.8 7.1 2.9 4.8 5.9 8.0 1.6 4.7 2.1 6.7 1.1	FT 3.7 3.5 4.2 1.4 7.4 4.7 4.7 5.2 3.3	FTA 1.60 1.30 1.62 1.38 1.47 2.93 0.74 1.55 0.89 1.47 0.55 2.08 1.05	REB 6.9 2.4 1.7 4.0 2.9 3.8 5.3 2.4 6.0 1.6 3.1	AST 0.80 1.41 0.53 0.63 0.21 0.16 0.57 0.19 0.57 0.57 0.52 2.46	PTS 21.1 15.1 15.8 13.3 17.9 14.0 16.5 17.1 13.6 10.4 16.0 11.2 9.4 13.7 0.0	
SPARKS OPPONENTS May 22 @Chicago May 24 @Indiana May 26 @Connecticut Jun 2 @Sacramento Jun 2 @Sacramento Jun 10 @Minnesota Jun 13 HOUSTON Jun 15 @Washington Jun 15 @Washington Jun 15 @Washington Jun 25 SACRAMENTO Jun 25 SACRAMENTO Jun 25 SACRAMENTO Jun 29 NEW YORK	250	52 50	25 1 W L7 W W W W W W U S S S C 7 C 7 W W U S S C 7 W W U 7 C 8 C 8 C 8 C 8 C 8 C 8 C 8 C 8 C 8 C	12 26 5 24 81-64 0-83 88-68 90-87 74-71 89-80 3-79 4-74 96-88(201) 1-83 74-66 8-80	8 96 10 110	Jul 10 S Jul 17 S Jul 20 (Jul 24 (Jul 29 (Jul 29 (Jul 31 (Aug 3 (Aug 4 (Aug 7 1 Aug 91 Aug 11 Aug 12 Aug 14	Seattle DIANA DNNECTI EATTLE AN ANTO Phoeniz Sacram Minnes Detroit New Yo	18.1 CUT ONIO c ento ota rk n tonio STON ix OTA TONIO 2	7.21 8.53	16.8	3.15 74.5 4.03 79.6 L71-74(0T) L71-90 L56-57 L89-110 L47-82 L61-63 W 87-77 L59-67 L76-85 L73-75 W 73-63 L56-66 L67-86 L93-96 L75-80 L83-100 W 89-80 L77-84(0T) L77-97 L72-82	33.0 16.1			16.6		73.4 78.5	



							_		_													
				F	IELD G	OALS	3-P(DINT FG	FI	REE TH	ROWS	RE	BOUI	IDS								
PLAYER	G	GS	MI	NF	FG FG	A PCT	FG F	GA PC	T FI	FTA	PCT	OFF	DEF	TOT	AST	PF	DQ	STL	TO	BLK	PTS	AVG
Leslie	34	34	104	8 25	57 50	3 .511	8	20 .40) 15	3 243	.650	83	240	323	108	115	4	51	126	57	680	20.0
Holdsclaw	25	0	73	7 14	48 31	5.470	3	15 .20	0 76	i 86	.884	57	95	152	56	58	0	34	57	9	375	15.0
Mabika	32	32	67	79	92 24	4.377	32	96.33	3 56	63	.889	17	47	64	48	77	0	19	37	6	272	8.5
Johnson	32	30	81	0 10)2 25	4 .402	3	26 .11	54	8 60	.800	15	82	97	161	57	0	47	70	1	255	8.0
Thomas	27	1	54	1	65 13	3.489	4	20 .20	0 30) 47	.638	43	100	143	26	80	1	20	42	14	164	6.1
T. Moore	34	33	63	7 1	68 14	5.469	17	49.34	7 53	66	.803	16	55	71	65	59	0	33	38	8	206	6.1
Page	34	4	68	9 (66 14	0.471	0	3.00	0 35	46	.761	40	81	121	33	63	1	17	30	9	167	4.9
Willis	24	0	31	9 3	35 9	1.385	19	52 .36	5 22	2 31	.710	13	30	43	10	25	0	26	17	0	111	4.6
J. Moore	34	33	65	5	59 13	6.434	0	2 .00	0 29	38	.763	35	63	98	24	79	1	22	28	9	147	4.3
Lewis	34	3	45	6	46 14	4 .319	18	61 .29	5 2	23	.913	9	33	42	66	26	0	14	43	4	131	3.9
Davis	14	0	11	6	14 5	3.264	7	33 .21	26	i 10	.600	1	12	13	8	11	0	5	5	1	41	2.9
Udoka	1	0		7	0	1 .000	0	0	, i	2 21	.000	3	0	3	1	0	0	0	0	0	2	2.0
Stansbury	4	0	2	2		8.375	0	0	(0 0		6	1	7	2	4	0	1	2	2	6	1.5
Ndongue	16	0	10	0	7 2	6 .269	0	0	4		.364	12	11	23	2	23	0	7	6	8	18	1.1
Vilipic	2	0	1	1	0	2 .000	0	0	() ()		0	2	2	0	2	0	0	1	1	0	0.0
SPARKS	34	-	682	5 96	62 219	5 .438	111 3	77 .29	4 54) 726	.744	350	852	1202	610	679	7	296	534	129	2575	75.7
OPPONENTS	34	-	682	5 87	73 218	4 .400	196 5	70 .34	14 53	4 721	.741	336	746	1082	565	636	6	284	556	128	2476	72.8
		SIN	GLE-G	AME	HIGHS				AVERA	GE PER	GAME			-CA	REER	HIG	HS (C	=SET,	T=TIE	D THI	S SEASO	N)-
PLAYER	MIN	REB	AST	ST	TO	BL P1	S M	IN REE	AST	STL	TO	BLK	PTS		FG F	GA	FT	FTA	REB /	I ST	PTS	
Leslie	40	16	8	5	9	4 4			5 3.2	1.50	3.7	1.68			12.3	4.1		1.95		2.18	26.0	
Holdsclaw	36	12	5	4	5	3 23	2	9.5 6	1 2.2	1.36	2.3	0.36	15.0		8.2	3.0	3.1	1.85	3.1	0.49	20.4	
Mabika	39	5	6	3	4	1 27		1.2 2			1.2	0.19				2.8	4.5	1.12	2.2	0.35	16.1	
Johnson	37	8	11	4	5	1 19	2	5.3 3.	0 5.0	1.47	2.2	0.03	8.0		4.8	8.0	2.8	2.32	3.5	0.05	12.6	
Thomas	39	12	3	3	4	2 18	2	0.0 5.	3 1.0	0.74	1.6	0.52	6.1		10.6	1.9	5.9	1.48	3.1	1.04	12.1	
T. Moore	35	7	5	3	6	2 18	1	8.7 2	.1 1.	9 0.97	1.1	0.24	6.1		4.5	4.1	3.7	2.07	2.4	0.50	12.9	
Page	39	12	3	2	5	2 16	2	0.3 3	.6 1.0	0.50	0.9	0.26	4.9		7.0	1.9	3.7	0.99	1.7	0.52	9.7	
Willis	33	6	2	4	2	0 13	1	3.3 1	.8 0.4	4 1.08	0.7	0.00	4.6		5.4	1.3	3.1	3.26	2.1	0.00	13.9	
J. Moore	37	9	3	4	2	2 12	1	9.3 2.	.9 0.	7 0.65	0.8	0.26	4.3		6.0	1.5	4.8	1.34	1.7	0.55	9.0	
Lewis	31	6	9	2	5	1 14	13	3.4 1.	21.	9 0.41	1.3	0.12	3.9		3.7	5.8	2.3	1.23	3.8	0.35	11.5	
Davis	22	4	3	1	2	1 7		8.3 0.	.9 0.	5 0.36	0.4	0.07	2.9		4.5	2.8	3.8	1.72	1.7	0.34	14.1	
Udoka	7	3	1	0	0	0 2		7.0 3.	0 1.0	0.00	0.0	0.00	2.0		17.1	5.7	0.0	0.00	0.0	0.00	11.4	
Stansbury	17	4	1	1	2	2 6		5.5 1.	80.	5 0.25	0.5	0.50	1.5		12.7	3.6	7.3	1.82	3.6	3.64	10.9	
Ndongue	19	5	1	2	1	3 5			.4 0.		0.4	0.50	1.1			0.8		2.80		3.20	7.2	
Vilipic	6	1	0	0	1	1 0		5.5 1.	.0 0.0	0.00	0.5	0.50	0.0		7.3	0.0	7.3	0.00	3.6	3.64	0.0	
SPARKS	225	/0	27	16	24	7 105	20	0.7 35.	4 17.9	8.71	15.7	3 70	75.7		35.2	170	10 0	8.67	15.6	2 70	75.5	
					24																	
OPPONENTS	225	45	29	15	23	8 114		0.7 31.	8 16.	5 8.35	16.4	3./0	72.8		31.7	10.0	18.0	8.32	16.3	3./5	72.6	
May							uly															
May 21 @Seattle				67-90			ul 1WASH					80-75										
May 23 @Charlotte				172-6			ul 3 SAN A					63-85										
May 25 @San Antonio				/ 80- 7			ul 5 HOUS					74-62										
May 30 @Chicago				164-5			ul 7 INDIA					72-60										
May 31 @Minnesota			L	71-11	4		ul 8 CHAR					66-64										
							ul 14 @Ph					95-85										
June				70.00	(OT)		ul 16 @Mi					90-78										
Jun 3@New York				79-89			ul 18 NEW					70-62										
Jun 7 DETROIT				186-7			ul 21 @De					59-73										
Jun 9 CHICAGO Jun 13 PHOENIX				V 73-6 V 98-8			ul 22 @lno ul 25 @lno					73-68 56-52										
Jun 13 PHOENIX Jun 17 CONNECTICUT							ul 25 @Ho ul 26 @So															
Jun 17 CONNECTICUT Jun 18 SACRAMENTO				V 82-7 V 80-6			ul 26 @Sa ul 30 @Se		,			81-67 71-70										
Jun 21 HOUSTON				v ou- d V 75- 5		,	11 JO @36	ullC			11	/ 1- / U										
Jun 23 @Sacramento				l 77-6			ugust															
Jun 25 SAN ANTONIO				/105-1			ugusi ug 1@W	achinato			1	74-84										
Jun 28 SEATTLE				67-75			ug 1@W ug 3@Co				-	63-72										
Jun 30 PHOENIX				07-71 185-8			ug 5@CC ug 5@Ph					80-96										
JUILJOT HULINA			V	• UJ- 0			ug 9 SAC)			69-58										
							ug 13 MI					78-59										
							. ,															

				FIEL	D GOAL	s	3-POIN	r FG	FRF	ETHR	ows	RE	BOUI	NDS								
PLAYER Holdsclaw Leslie Whitmore Teasley Mabika Lewis Dixon Macchi Thomas Masciadri Curry Nieuwveen Moore (LA) Grubin	G 333 344 344 344 344 344 199 177 322 300 133 322 333 133 77 155 9	GS 33 34 19 14 11 23 1 0 1 0 0 0 0 0 0	MIN 1183 1096 917 551 367 669 607 148 520 463 113 16 109 41	FG 216 204 115 45 39 65 63 21 48 44 7 2 4 0	450 464 265 135 122 157 154 53 96 104 23 3 8	PCT 480 440 434 333 320 .414 .409 396 500 423 .304 667 500 000	FG FGA 3 13 7 34 5 19 29 94 11 49 31 69 0 5 9 28 4 12 19 46 6 16 0 0 0 0	PCT .231 .206 .263 .309 .224 .449 .000 .321 .333 .413 .375 .000	FT 126 102 92 22 10 17 34 12 22 15 3 0 0 1	FTA 160 174 106 26 20 25 40 17 32 20 6 0 0 4	PCT .788 .586 .868 .846 .500 .680 .850 .706 .688 .750 .500 .250		DEF 137 178 89 47 19 39 43 12 76 27 7 0 4 5	TOT 223 248 143 53 27 47 67 18 104 47 11 2 8 6	104 87 42 70 29 77 77 77 7	94 122 110 38 43 35 73 23 102	DQ 2 1 0 0 0 0 0 0 0 0 0 0 0 0 0	STL 38 67 33 23 15 18 24 8 11 15 7 0 4 1	T0 99 100 57 47 14 48 40 13 25 21 10 2 5 2	BLK 16 71 14 4 0 7 2 1 19 1 1 9 1 1 0 0 0	PTS 561 517 327 141 99 178 160 63 122 122 23 4 8 1	AVG 17.0 15.2 9.6 7.4 5.8 5.6 5.3 4.8 3.8 3.7 1.8 0.6 0.5 0.1
SPARKS	34	-	6800	873		428	124 387	.320	456	630	.724			1004			6	264	492	136	2326	68.4
OPPONENTS	34	-	6800	818	1955 .	418	182 519	.351	527	709	.743	332	709	1041	567	654	6	247	544	115	2345	69.0
		SIN	GLE-GA	ME HIG	iHS			A	VERAG	E PER	GAME			-0	AREE	R HI	GHS	C=SE	I, T=T	IED TH	IS SEAS	ON)-
PLAYER	MIN			ST T(PT:	5 MIN	REB	AST	STL	TO	BLK	PTS						REB		PTS	,
Holdsclaw	40	14		4 6	4	27	35.8	6.8	3.2	1.15	3.0	0.48				3.5	3.2	1.28		0.54	19.0	
Leslie Whitmore	40 39	14 9		57 35	7 2	26 21	32.2 27.0	7.3 4.2	2.6 1.2	1.97 0.97	2.9 1.7	2.09 0.41				3.2 1.8		2.45 1.44	3.6 2.5	2.59 0.61	18.9 14.3	
Teasley	40	7		35	1	17	29.0	2.8	3.7	1.21	2.5	0.21			3.8	5.1		1.67	3.4	0.29	10.2	
Mabika	38	7		43	0	17	21.6	1.6	1.7	0.88	0.8	0.00	5.8		2.9	3.2		1.63	1.5	0.00	10.8	
Lewis	38	4		3 5	1	17	20.9	1.5	2.4		1.5	0.22					2.1			0.42	10.6	
Dixon Macchi	37 18	7 3		33 44	1	12 12	20.2 11.4	2.2 1.4	2.6 0.5	0.80 0.62	1.3 1.0	0.07 0.08			4.4 4.9	5.1 1.9	4.8	1.58 2.16	2.6 3.5	0.13 0.27	10.5 17.0	
Thomas	29	8		2 3	2	11	16.3	3.3	0.5	0.34	0.8		3.8					0.85	1.9	1.46	9.4	
Masciadri	32	4		33	1	10	14.0	1.4	0.7	0.45	0.6		3.7			2.0		1.30		0.09	10.5	
Curry	14	3		2 3	1	6	8.7	0.8	0.9		0.8	0.08					5.7	2.48	3.5	0.35	8.1	
Nieuwveen Moore (LA)	7 18	2	0 (0	2	2.3 7.3	0.3 0.5	0.0	0.00 0.27	0.3 0.3	0.00	0.6 0.5		5.U 2.9	0.0	12.5 7.7	0.00 1.47	5.0 1.8	0.00	10.0 2.9	
Grubin	9	2		1 1	0	1	4.6	0.5	0.6	0.11	0.2	0.00	0.1		5.9			0.98		0.00	1.0	
SPARKS	200	45	26 1	5 2 [.]	1 10	86	200.0	29.5	16.2	7.76	14.5	4.00	68.4		29.5	16.2	21.7	7.76	14.5	4.00	68.4	
OPPONENTS	200	42		6 24		90	200.0	30.6		7.26	16.0	3.38								3.38	69.0	
May						uly																
May 21 @Seattle				i8-50 5-68			HOENIX EW YORK				W 86-63 L 55-67	3										
May 25 @Minnesota May 26 @Washington				- 00 4- 75			HARLOTTE				W 71- 5	9										
May 28 @Charlotte				5-84			EATTLE				L 70- 78											
May 31 SAN ANTONIO			W 8	1-70			VASHINGTON				L 68-74											
June							⊉Houston ⊉Phoenix				W 69-59 L 60-77	9										
Jun 4@Sacramento			L 53	8-81			@Sacramento)			L 59-79											
Jun 8 PHOENIX				8-66	J	ul 31 (@Seattle				L 72- 77											
Jun 11 SACRAMENTO				1-74																		
Jun 15 HOUSTON Jun 18 MINNESOTA				13-64 i9-56		ugus	t @San Antoni	0			W 66-63	3										
Jun 20 CONNECTICUT)- 90			@Minnesota	•			L 72-76											
Jun 24 SEATTLE				6-65			@Connecticu	t			L 51-64											
Jun 26 @Detroit				3-79			@New York				L 69-74 W 69-5											
Jun 28 @Indiana			WG	61-58			INDIANA SACRAMENT	0			W 69-55											
							DETROIT				W 74-6											
							HOUSTON				W 55-5											
							MINNESOTA	io			W 74-63 W 70-63											
							@San Anton @Houston	IJ			W 70-6.											



URANCE				FII	LD GOA	LS	-3-POINT	FG	FRE	ETHR	ows	RE	BOUNDS								
PLAVER Leslie Mabika Teasley Milton-Jones Dixon Whitmore Macchi Thomas Lewis Masciadri Coker Weatherspoon Udoka	G 34 31 34 19 32 34 25 31 24 17 3 34 3	GS 34 31 34 19 21 5 15 8 3 0 0 0	MII 115 96: 110: 60 91 59 41 54 24: 11: 1, 29: 1	223 5 159 5 108 4 65 3 119 5 77 0 52 7 66 5 106 65 16 65 10 4 1 2 8	451 383 278 161 269 173 106 143 52 25 11	.494 .415 .388	11 37 5 11 7 16 7 26 5 11 4 17 4 11	PCT .273 .404 .412 .297 .455 .438 .269 .455 .364 .000 .333 	FT 146 89 52 45 68 49 41 28 7 4 0 0 1	FTA 205 108 68 62 87 72 55 41 10 10 0 0 4	PCT .712 .824 .765 .726 .782 .681 .745 .683 .700 .400 .250	OFF 60 39 29 35 32 38 23 43 3 1 1 6 2	4	6 88 2 79 6 207 0 3 0 112 0 112 0 11 1 14 0 23 2 10 5 8 1 3	130 88 89 63 86 773 56 80 59 23 2 27	DQ 5 0 1 0 0 0 0 0 0 0 0 0 0 0	STL 50 36 43 23 36 12 21 18 10 1 0 12 0	TO 110 48 103 48 71 34 29 27 17 5 3 26 1	BLK 98 3 7 10 1 5 6 14 2 0 1 1 1 0	PTS 598 445 336 186 311 210 152 165 43 28 3 17 1	AVG 17.6 14.4 9.9 9.8 9.7 6.2 6.1 5.3 1.8 1.6 1.0 0.5 0.3
SPARKS OPPONENTS	34 34	-	697. 697.		2069 2095			.379 .341	530 557	722 761	.734 .732	312 339	809 112 727 106		731 704	6 8	262 288	529 523	148 114	2495 2361	73.4 69.4
PLAYER Leslie Mabika Teasley Milton-Jones Dixon Whitmore Macchi Thomas Lewis Masciadri Coker Weatherspoon Udoka	MIN 48 44 41 41 35 33 34 36 17 6 16 13		LE-GA AST 6 7 11 6 8 2 2 3 5 3 2 6 0	6 5 3 4 5 3 4 2 3 1 0 2	HS B 8 10 5 1 9 2 8 2 8 1 4 2 3 2 1 0) 31 26 25 20 20 18 16 14	MIN 33.8 31.1 32.5 31.8 28.5 17.5 16.4 17.6 10.2 6.8 4.7 8.6 6.3		AST	PER G STL 1.47 1.16 1.26 1.21 1.13 0.35 0.84 0.35 0.06 0.00 0.35 0.00	AME 3.2 1.5 3.0 2.5 2.2 1.0 1.2 0.9 0.7 0.3 1.0 0.8 0.3	2.88	PTS 17.6 14.4 9.9 9.8 9.7 6.2 6.1 5.3 1.8 1.6 1.0 0.5 0.3		FGA 3.1 3.1 7.5 2.1 4.9 1.1 1.4 1.7 2.6 2.8 8.6 4.4	FT 4.5 3.6 3.2 4.2 3.8 4.9 5.5 5.9 1.5 7.9 5.7 3.7		REB 3.8 2.0 3.7 3.2 3.1 2.3 2.8 2.0 2.8 1.7 8.6	D THIS AST 3.41 0.12 0.25 0.66 0.04 0.34 0.34 0.33 0.00 2.86 0.14 0.00	SEASO 20.8 18.4 12.2 12.3 13.6 14.1 14.8 12.1 7.0 9.7 8.6 2.3 2.1	N)-
SPARKS OPPONENTS	250 250	46 51	27 23		28 1. 22 9		205.1 205.1		18.4 15.6	7.71 8.47	15.6 15.4	4.35 3.35			17.9 15.3		7.51 8.26	15.2 15.0		71.5 67.7	
May 22 @Seattle May 22 @Seattle May 25 @Connecticut May 29 @Detroit June Unn SEATTLE Jun 3 @Sacramento Jun 5 @Houston Jun 9 CHARLOTTE Jun 11 MINNESOTA Jun 18 @Pheenix Jun 18 @Pheenix Jun 28 @Charlotte Jun 29 @Charlotte Jun 29 @Charlotte Jun 22 @New York Jun 22 @Indiana Jun 29 @Minnesota Jun 29 WORK			W L W U U W W W W U U W W W W W W W W W	67-93 195-79 73-82 63-60 173-70 51-68 71-75 82-68 82-68 (69-55 176-74 176-74 63-68 (2 65-49 67-71 83-67 (83-67) 83-67 169-65	(TO)	Jul Jul Jul Jul Jul Jul Sep Sep Sep Sep Sep	y 2 SAN ANT 7 PHOENIX 9 @San An 10 @Houst 17 SACRAM 19 INDIANA 21 WASHIN 23 HOUSTO 29 @Sacrar 31 @San Ar 1 SAN ANT 3 SEATTLE 8 @Phoen 12 SACRAM 14 PHOEN	tonio on LENTO L GTON N nento ntonio			W W U W W W W W W W V U U U V V V V V V	87-80((0 73-71 66-61 59-56 70-79 82-51 96-76 70-67 85-80(1 779-67 85-80(1 779-67 177-69 82-81 58-72 181-63 165-52 173-60									

Sep 17 MINNESOTA

Sep 18 @Seattle

L 66-78

W 83-80

		FIELD GOA	LS3-POINT FG	FREE THROWS	REBOUNDS	
PLAVER Leslie Mabika Dixon Milton-Jones Teasley Byears Nygaard Gillom Mapp Witherspoon McCrimmon Williams Pride (LA) Johnson Mowe	$\begin{array}{ccccc} {\bf G} & {\bf GS} \\ 23 & 23 \\ 32 & 30 \\ 30 & 30 \\ 31 & 30 \\ 34 & 34 \\ 5 & 0 \\ 11 & 3 \\ 33 & 10 \\ 24 & 4 \\ 23 & 2 \\ 33 & 11 \\ 25 & 3 \\ 4 & 0 \\ 8 & 0 \\ 1 & 0 \end{array}$	$\begin{array}{c ccccccccccccccccccccccccccccccccccc$	PCT FG FGA PCT .442 12 37 .324 .407 28 106 .264 .437 11 52 .212 .424 23 61 .377 .389 70 165 .424 .400 0 1 .000 .444 6 17 .353 .412 7 26 .269 .500 0 1 .000 .211 10 29 .345 .444 5 12 .417 .358 1 16 .063 .000 0 0 .200 1 5 .200 .000 0 0	FF FTA PCT 82 133 617 97 112 .866 83 94 .883 115 143 .804 98 112 .875 16 21 .762 2 4 .500 12 14 .857 10 14 .714 1 4 .250 3 4 .750 10 14 .714 1 4 .250 3 4 .750 0 0	OFF DEF TOT AST PF DQ 76 155 231 46 93 3 34 107 141 82 105 3 41 85 126 89 83 0 59 161 220 64 109 3 30 145 175 214 68 0 12 9 21 2 2 1 18 37 55 21 65 1 26 42 68 6 45 0 6 13 19 4 17 0 7 22 29 32 20 0 11 21 32 19 25 0 3 6 0 9 1 2 4 6 3 6 0 0 1 1 0 3 0 0 1 1	STL TO BLK PTS AVG 31 65 63 424 18.4 30 74 18 441 13.8 35 69 10 412 13.7 49 79 41 416 13.4 39 108 15 392 11.5 0 2 2 28 5.6 3 4 0 41 3.7 16 9 3 103 3.1 7 12 6 62 2.6 7 7 0 56 2.4 19 17 1 68 2.1 6 7 0 49 2.0 0 3 0 1 0.3 0 1 0 4 1 6 0.8 0 0 1 1 0 0.0 0
SPARKS OPPONENTS	34 - 34 -	6900894 21406900866 2147	.418 174 528 .330 .403 196 540 .363	537 678 .792 504 702 .718	336 813 1149 587 682 12 316 789 1105 572 654 6	242470161249973.5241468127243271.5
		E-GAME HIGHS		RAGE PER GAME		=SET, T=TIED THIS SEASON)-
PLAVER Leslie Mabika Dixon Milton-Jones Teasley Byears Nygaard Gillom Mapp Witherspoon McCrimmon Williams Pride (LA) Johnson Mowe	45 14 45 10 45 8 45 13 50 11 19 7 26 5 29 9 35 11 24 8 32 4 34 5 14 4 15 4	$\begin{array}{cccccccccccccccccccccccccccccccccccc$	31 34.4 10.0 28 32.6 4.4 28 34.7 4.2 23 35.0 7.1	AST STL TO 2.0 135 2.8 2.6 0.94 2.3 3.0 1.17 2.3 2.1 1.58 2.5 6.3 1.15 3.2 0.4 0.00 0.4 0.5 0.27 0.4 0.6 0.48 0.3 0.3 0.29 0.5 0.2 0.30 0.3 1.0 0.58 0.5 0.8 0.24 0.3 0.0 0.00 0.8 0.4 0.00 0.5 0.4 0.00 0.5 0.4 0.00 0.5 0.4 0.00 0.5	$\begin{array}{cccccccccccccccccccccccccccccccccccc$	$\begin{array}{cccccccccccccccccccccccccccccccccccc$
SPARKS OPPONENTS	250 43 2 250 47 2		97 202.9 33.8 92 202.9 32.5	17.37.1213.816.87.0913.8	4.7473.533.317.019.83.7471.532.016.619.0	
May May 24 @Connecticut May 27 @Cleveland May 28 @Minnesota May 30 @Seattle Jun 5 SACRAMENTO Jun 7 @Sacramento Jun 10 MINNESOTA Jun 12 INDIANA Jun 14 @New York Jun 19 SEATTLE Jun 21 @Phoenix Jun 24 @Houston Jun 26 @San Antonio Jun 28 SACRAMENTO		W 82-73 W 79-71 W 83-80 W 77-74(0T) W 76-61 W 76-75 W 76-60 L 78-87(0T) L 67-69 W 54-48 W 71-62 W 67-58 L 60-69	July Jul 5 SEATLE Jul 7 CLEVELAND Jul 9 @Washington Jul 15 PHOENIX Jul 18 HOUSTON Jul 20 CONNECTICUT Jul 22 WASHINGTON Jul 24 WHOENIX Jul 24 WHOENIX Jul 31 @Sacramento Aug 2 CHARLOTTE Aug 6 @Seattle Aug 8 @Phoenix Aug 9 @San Antonio Aug 14 @Minnesota Aug 16 @Houston Aug 25 AN ANTONIO Aug 25 AN ANTONIO Aug 25 HOUSTON	W 84 W 81 W 97 W 86 L 74- L 73 W 77 W 82 L 62 L 56- W 67 L 52 W 67 W 68 W 88 W 88 W 88 W 88 W 88 W 86 W 67	1- 75 7- 91 0- 77 (201) - 79 - 76 - 76 - 77 2- 65 - 70 - 83 - 84 - 92 - 64 - 69 - 7- 83 - 4- 63 8- 65 3- 70	



SUBBRICE			-CIELL) GOALS		OINT F	c	CDEE	THRO	wc.	DEI	BOUNDS										
PLAYER Leslie Mabika Milton-Jones Dixon Byears Teasley Witherspoon Askamp (LA) Grgin-Fonseca Hall McCrimmon Desouza Gaither	G 31 32 30 26 32 31 20 12 3 32 11 1	GS 31 32 25 30 5 32 1 4 0 0 0 0 0	MIN 1060 1050 966 958 486 882 358 215 79 19 356 41 5	FG I 189 4 188 4 132 2 125 2 76 67	GA P 06 .4 144 .4 271 .4 320 .3 123 .6 66 .4 155 .4 31 .3 4 .5 49 .4 14 .3	T FG i6 12 i3 64 i37 21 i4 20 i8 0 i4 40 i5 28 i5 28 i5 0 i6 0 i73 0 i8 4	FGA 37 175 50 57 0 100 67 1 12 1 15 0	PCT .324 .366 .420 .351 .400 .418 .000 .417 .000 .267 	FT 133 99 77 49 30 30 35 9 2 3 7 2 0	FTA 183 118 104 59 53 40 46 14 3 4 11 10 0	PCT .727 .839 .740 .831 .566 .750 .761 .643 .667 .750 .636 .200 	OFF D 78 32 65 18 65 17	244 135 146 74	TOT 322 167 211 92 141 84 29 8 2 23 14 1	92	123 90 122 74 89 63 27 25 11 2 22 14	DQ 7 1 3 2 4 1 0 0 0 0 0 0 0 0 0	STL 46 38 50 28 19 25 13 11 1 1 22 3 0	TO 108 62 94 82 20 68 22 11 8 1 24 6 1	BLK 90 9 35 5 4 9 2 4 0 0 3 0 0	PTS 523 539 362 319 182 204 161 61 31 7 51 12 0	AVG 16.9 16.8 11.3 10.6 7.0 6.4 5.2 3.1 2.6 2.3 1.6 1.1 0.0
SPARKS OPPONENTS	32 32	-	6475 6475			15 194 10 163	515 521	.377 .313	476 480	645 649	.738 .740	329 314			583 508		18 6	257 275	517 453	161 111	2452 2235	76.6 69.8
		SING	F-GAN	E HIGHS				AVF	RAGE	PER G	AMF			-CA	RFFR	HIG	15 (0	=SFT	T=TIF	D THI	S SEASO	N)-
PLAYER Leslie Mabika Milton-Jones Dixon Byears Teasley Witherspoon Askamp (TOT) Askamp (TOT) Askamp (LA) Grgin-Fonseca Hall McCrimmon Desouza Gaither	MIN 44 43 42 42 39 21 38 38 12 12 33 8 5	REB 21 10 14 5 11 7 4 12 12 2 1 3 4 1	AST 8 9 3 4 9 4 1 1 1	ST TO 5 7 5 6 4 7 3 6 2 2 3 5 2 3 2 3 1 1 4 3 1 2	BL 7 1 3 2 2 2 1 1	PTS 0 2 3 3 0 5 5 8 9 12 2 8 4 7 4 0	MIN 34.2 32.8 30.2 31.9 18.7 27.6 11.5 11.0 10.8 6.6 6.3 11.1 3.7 5.0	REB 10.4 5.2 6.6 3.1 5.4 2.6 0.9 2.3 2.5 0.7 0.7 0.7 1.3 1.0	AST 2.7 2.9	STL 1.48 1.19 1.56 0.93 0.73	TO 3.5 1.9 2.9 2.7 0.8 2.1 0.7 0.5 0.6 0.7 0.3 0.8 0.5 1.0	0.28 1 1.09 2 0.17 1 0.15 0.28 0.06 0.19 0.20 0.00 0.00 0.00 0.09 0.00	16.9 16.8 11.3 10.6 7.0 6.4 5.2 2.8		FG 12.2 6.4 8.7 3.8 11.6 3.8 3.2 8.4 9.1 4.1 4.2 2.6 13.7	FGA 3.1 3.5 1.9 5.0 1.1 6.3 3.2 1.0 0.7 0.5 2.1 6.0	FT 4.6 3.4 5.1 7.3 2.9 3.0 4.7 4.7 5.6 4.2 2.5 13.7	FTA 1.74 1.45 2.07 1.17 1.56 1.13 1.45 1.67 2.05 0.51 2.11 2.47	REB 4.1 2.4 3.9 3.4 1.6 3.1 2.5 1.7 2.0 4.1 2.1 2.7 5.9	AST 3.40 0.34 1.45 0.21 0.33	PTS 19.7 20.5 15.0 13.3 15.0 9.3 18.0 10.0 11.3 15.7 14.7 5.7 11.7 0.0	,
SPARKS OPPONENTS	225 225			14 27 16 20		-	202.3 202.3	35.7 30.0	18.2 15.9	8.03 8.59	16.2 14.2	5.03 7 3.47 6						7.94 8.49	16.0 14.0		75.7 69.0	
May May 25 NEW YORK May 27 @Houston May 30 @Miami Jun 1 @Charlotte Jun 3 PORTLAND Jun 8 @Minnesota Jun 115 @Sacarmento Jun 15 @Sacarmento Jun 18 @Scattle Jun 21 MINNESOTA Jun 25 PHOENIX Jun 25 PHOENIX Jun 26 @Phoenix Jun 30 HOUSTON			W (W (W) W) W) W) W) W) W) W) W) W)	72-64 i8-55 i9-65 77-94(0T) 19-72 76-72 76-72 76-72 72-66(0T) 10-80 72-66(0T) 10-80 72-66(0T) 13-64 19-66 13-69 14-72 3-60		July 5 SA Jul 5 SA Jul 7 UT. Jul 11 @ Jul 12 @ Jul 12 @ Jul 12 @ Jul 12 @ Jul 22 Of Jul 22 Of Aug 1 SI Aug 3 @ Aug 11 @ Aug 13 @	AH Seattle Portlan Indiana New Yo Clevelai RLANDC CRTLAN DIANA DIANA IAMI EATTLE Sacran TAH OUSTOP Utah ⊕Minne	d rk nd D D			W11 L6C W8 W7 U5 W6 W9 W7 W8 L73 L76 W8 L73 L76 W8 W9 L66 W8 W9 L66 W8 W8 W8 W8 W8 W8 W8 W8 W8 W8 W8 W8 W8	2-76(0T) 3-58 9-72 3-50 2-84 3-69 0-62										

			-FIE	LD G	OALS-	-3	-POII	NT FO	j	-FREE	THRO	WS-	REB	OUND	S									
PLAYER	G	GS	MI	N	FG F	GA	PCT	FG	FGA	PCT	FT	FTA	PCT	OFF	DEF	TOT	AST	PF	DQ	STL	T0	BLK	PTS	AVG
Leslie	31	31	103			67	.473	22	60	.367	142	193	.736	88	210	298	73		3	34	98	71	606	19.5
Dixon	29	29	92				.417	6		.176	68	86	.791	19	66	85	114	52	2	27	71	2	340	11.7
Mabika	28	24	82			56	.387	47	123		68	79	.861		108	130		74	0	39	44	11	313	11.2
Milton-Jones	32	27 13	93 73			96	.453 .602	12 1	35 3	.343 .333	50 30	63 52	.794 .577	71 80	98 103	169 183	68	101	0 4	49 42	58	29	330 297	10.3
Byears Figgs	32 32	29	930	-		21 79	.002	54	د 117	.333 .462	50 51	63	.810	00 14	86	100	126	112 42	4	42	38 55	13 4	297	9.3 8.0
Mapp	30	0	39				.415	۴ر (3	.402	24	32	.750	34	45	79	120	42 60	0	16	25	6	126	4.2
Grgin-Fonseca	24	7	22				.431	6	19	.316	9	14	.643	13	22	35	12	21	Ő	4	15	1	71	3.0
McCrimmon	28	0	350			63	.444	5	12	.417	3	7	.429	3	9	12	63	19	0	21	22	0	64	2.3
Levandusky	13	0	67				.318	5	17	.294	1	11	.000	5	4	9	7	3	0	5	5	1	20	1.5
Willits	13	0	4	7	6	20	.300	2	13	.154	3	4	.750	1	4	5	3	0	0	1	2	0	17	1.3
SPARKS	32	-	647	59	16 20	031	.451	160	436	.367	449	594	.756	350	755	1105	596	616	9	281	438	138	2441	76.3
OPPONENTS	32	-	647	57	79 19	985	.392	192	603	.318	416	547	.761	294	627	921	538	591	8	234	453	114	2166	67.7
		SING	LE-GA	ME	HIGHS						RAGE	PER G	AME			-CA	REER	HIG	IS (C	=SET,	T=TIE	D THIS	SEASO	N)-
PLAYER		REB	AST	ST	TO	BI		5	MIN	REB	AST	STL	TO	BLK				FGA		FTA	REB		PTS	
Leslie	43	16	7	3	8	7	32		33.3	9.6			3.2	2.29			11.5			1.32		2.75	23.5	
Dixon Mabika	40 40	5 9	8 8	4 4	6 4	1	24 23		31.9 29.6	2.9 4.6	3.9 3.1	0.93 1.39	2.4 1.6	0.07 0.39					2.2 3.6	1.1/		0.09 0.53	14.7 15.1	
Milton-Jones	40	11	o 4	5	5	2	20		29.0	4.0	2.1	1.59	1.0	0.39					5.0 4.3	2.09		1.24	14.1	
Byears	35	17	3	6	6	3	17		23.1	5.7		1.31	1.2	0.41					6.1	2.27	2.1	0.70	16.1	
Figgs	40	6	9	4	5	1	17		29.1	3.1	3.9	1.34	1.7	0.13	8.0		4.3	5.4	1.8	1.85	2.4	0.17	11.1	
Марр	27	7	2	4	3	2	12		13.2	2.6	0.5	0.53	0.8	0.20	4.2		8.0	1.4		1.62		0.61	12.8	
Grgin-Fonseca	19	4	3	1	3	1	12		9.3	1.5	0.5	0.17	0.6	0.04	3.0			2.2		0.72		0.18	12.7	
McCrimmon	25 9	3 2	7 3	4 2	3 2	0 1	11		12.5	0.4	2.3	0.75	0.8 0.4	0.00	2.3				2.2	2.40	2.5	0.00	7.3	
Levandusky Willits	10	2	2	1	1	0	6 5		5.2 3.6	0.7 0.4	0.5 0.2	0.38 0.08	0.4	0.08	1.5 1.3					2.99 0.85	3.0 1.7	0.60 0.00	11.9 14.5	
	10				I				5.0	0.4	0.2	0.00		0.00	1.5		4.J	2.0	0.0	0.05	1./	0.00		
SPARKS OPPONENTS	225 225	48 40	29 25	17 17	23 23	13 8	100 95		202.3 202.3	34.5 28.8	18.6 16.8	8.78 7.31	13.7 14.2	4.31 3.56	76.3 67.7		34.1 28.4			8.68 7.23	13.5 14.0	4.26 3.52	75.4 66.9	
May						- 1	ugust																	
May 21 @Seattle				1 68-					Antonic)			W 66-63											
May 25 @Minnesota				65-6			lug 7 @						L 72-76											
May 26 @Washington				/ 84-1 75-8					ecticut				L 51-64 L 69-74											
May 28 @Charlotte May 31 SAN ANTONIO				/3-0 /81-3			ug 10 ug 13						W 69- 59											
may 51 5hit hit for the									MENTO)			L 63-72											
June							ug 19						W 74-67											
Jun 4@Sacramento				53-8			ug 21						W 55-50											
Jun 8 PHOENIX				63-6			ug 23						W 74-63											
Jun 11 SACRAMENTO Jun 15 HOUSTON				181-					Antoni	0			W 70-67											
Jun 18 MINNESOTA				83- 69		,	ug 27	шпои	STOLI				L 51-77											
Jun 20 CONNECTICUT				70-9																				
Jun 24 SEATTLE				176-1																				
Jun 26 @Detroit			L	73-7	9																			
Jun 28 @Indiana			W	/ 61-	58																			
July																								
Jul 2 PHOENIX				186-																				
Jul 5 NEW YORK				55-6																				
Jul 12 CHARLOTTE				71-																				
Jul 16 SEATTLE Jul 19 WASHINGTON				70-7 68-7																				
Jul 19 WAShiwatow Jul 23 @Houston				06-7 169-1																				
Jul 26 @Phoenix				60-7																				
Jul 29 @Sacramento				59-7																				
Jul 31 @Seattle			L	72-7	7																			



AVG

17.8

12.3 11.8

10.9

6.7

6.3 3.5 3.2

2.7 1.7 1.6

75.5

67.8

					ELD GO						ETHR				NDS								
PLAYER Leslie Mabika Miton-Jones Dixon Figgs Feaster Machanguana McCrimmon Grgin-Fonseca Sauer Frett	G 32 32 31 32 31 32 31 32 31 32 18 12 25	GS 32 32 31 32 0 1 0 0 0 0 0	MII 1028 940 983 882 803 469 42 481 18 61 187	19 130 150 132 66 60 60 1 48 3 39 3 17 5 8	7 430 335 293 291 153 167 83 77 7 62 8 14	PCT .458 .388 .512 .454 .431 .359 .578 .506 .274 .571 .275	7 61 22 29 22 0 16 1 0	159 8 34 82 85 1 33 17 0	PCT .219 .384 .250 .353 .354 .259 .000 .485 .059 .000	FT 169 73 76 62 54 60 14 7 14 4 12	FTA 205 89 102 77 65 72 25 14 23 5 16	PCT .824 .820 .745 .805 .831 .833 .560 .500 .609 .800 .750	75 45	231 134	TOT 306 179 194 105 55 85 72 32 23 16 24	60 98 68	134 117 124 86	DQ 7 2 3 0 0 0 0 1 0 0 0 0 0	STL 31 58 44 40 21 23 13 29 3 2 7	T0 103 51 67 60 43 35 19 48 14 6 13	BLK 74 18 29 10 3 2 4 8 1 1 6	PTS 570 394 378 338 215 202 110 101 49 20 40	AV 17 12 11 10. 6 6 3 3 2 2 1 1
SPARKS OPPONENTS	32 32	-	6450 645		1956 1963	.440 .395	150 122	452 413	.332 .295	545 495	693 692	.786 .715	308 300	783 678	1091 978	586 445	705 650	13 12	271 243	466 485	156 105	2417 2169	75 67
	-	SING	LE-GAI	NE HIO	iHS				AVI	ERAGE	PER G	AME			-CA	REER	HIG	HS (C	=SET,	T=TIE	D THIS	SEASO	N)-
PLAYER Leslie Mabika Milton-Jones Dixon Figgs Feaster Machanguana McCrimmon Grgin-Fonseca Sauer Frett	MIN 39 39 40 38 34 26 30 22 17 14 17	REB 16 12 14 7 5 7 5 3 3 3 5	AST 5 7 6 8 9 4 3 6 2 1 1	ST 4 4	TO 6 6 5 5 3 3	BL P' 5 30 3 26 3 20 2 24 1 15 1 18 2 10 2 9 1 8 1 7 1 6		MIN 32.1 29.4 30.7 28.5 25.1 14.7 13.6 15.3 10.2 5.5 7.5	REB 9.6	AST 1.9 3.1 2.1 3.1 4.0 1.0 0.6 2.0 0.7 0.3	STL 0.97 1.81	TO 3.2 1.6 2.1 1.9 1.3 1.1 0.6 1.5 0.8 0.5 0.5	BLK 2.31 0.56 0.91 0.32 0.09 0.06 0.13 0.25 0.06 0.08 0.24	17.8 12.3 11.8 10.9 6.7 6.3 3.5		FG 11.9 7.6 7.9 4.8 2.7 7.2 6.8 2.6 5.0 9.7	FGA 2.3 4.2 2.8 4.4 6.3 2.8 1.7 5.3 2.6 1.8	FT 5.2 5.0 5.0 3.9 2.6 4.0 6.3 3.4 3.7 6.1	FTA 1.21 2.47 1.79 1.81	REB 4.0 2.2 2.7 2.7 2.1 3.0 1.8 3.9 3.1 3.6	AST 2.88 0.77 1.18 0.45 0.15 0.17 0.38 0.66 0.22 0.61 1.28	PTS 22.2 16.8 15.4 15.3 10.7 17.2 10.5 8.3 10.7 12.1 8.6	·
SPARKS OPPONENTS	225 225	43 42	28 19			994 789		201.6 201.6		18.3 13.9		14.6 15.2	4.88 3.28			33.8 30.3			8.40 7.53	14.4 15.0		74.9 67.3	
May May 31 UTAH Jun 3 @Minnesota Jun 6 PORTLAND Jun 10 PHOENIX Jun 11 @Sacramento Jun 13 @Seattle Jun 72 @Portland Jun 18 CHARLOTTE Jun 20 HOUSTON Jun 23 @Miami Jun 25 @New York Jun 26 @Washington Jun 28 @Indiana			W W L L L W W W W W W W W W W W W	82-75 70-57 76-57 59-69((94-81 70-62 90-84 68-54 72-67 74-72 82-73	JT)	Jul Jul Jul Jul Jul Jul 1 Jul 1 Jul 2 Jul 2 Jul 2 Jul 2 Jul 2 Jul 2 Jul 2 Jul 2 Jul 3 Jul 3 Aug Aug Aug	1 CLEV 2 DETR 5 @Sac 5 @Sac 6 WAS 9 UTAH 1 POR 4 HOU 5 MIN 10 NEW 11 @Ph 13 SAC 15 ORL 15 ORL 15 ORL 15 ORL 11 @Mi	rament HINGTOP I TLAND ISTON NESOTA VYORK IOOENIX RAMENT ANDO TTLE DUSTON INNESOTA ETTIE DUSTON INNESOTA	N 70			W 75- W 85- W 76- W 92 L 77- W 63- W 82- W 74- W 74- W 74- W 74- W 74- W 74- W 74- W 74- W 74- W 75- W 84- W 75- W 84- W 75- W 84- W 75- W 84- W 75- W 76- W 79- W 70- W 79- W 70- W 70- W 70- W 70- W 70- W 70- W 70- W	63 61 70 -72 80 558 557 66 66 68 66 66 66 66 66 66 66 66 66 66										

Aug 9@Utah

L 77- 89

1999 REGULAR SEASON

				FIEI	.D GOA	LS	3-	POIN	T FG	FRE	ETHR	OWS	REB	OUN	DS								
PLAYER	G	GS	MIN	FG	FGA	PCT	FG	FGA	PCT	FT	FTA	PCT	OFF D	EF '	TOT	AST	PF	DQ	STL	T0	BLK	PTS	AVG
Leslie	32	32	930	182	389	.468	22	52	.423	114	156	.731	72 1	176	248	56	136	4	36	94	49	500	15.6
Mabika	32	28	938	125	336	.372	41	146	.281	56	78	.718	42	111	153	112	100	1	44	58	15	347	10.8
Milton-Jones	32	32	835	125	236	.530	0	1	.000	68	86	.791	60 1	116	176	50	112	0	47	71	17	318	9.9
Grubin	32	18	708	96	238	.403	40	93	.430	52	68	.765	18	54	72	90	53	1	24	53	2	284	8.9
Dixon	32	14	563	77	199	.387	15	48	.313	48	65	.738	17	49	66	53	42	0	17	39	4	217	6.8
Frett	31	18	658	77	162	.475	0	0		34	43	.791	48	46	94	63	42	0	9	26	5	188	6.1
Feaster	32	4	410	51	103	.495	21	57	.368	39	57	.684	28	30	58	32	51	0	15	28	7	162	5.1
Toler	30	4	427	51	150	.340	2	13	.154	39	45	.867	12	31	43	66	36	0	13	40	0	143	4.8
Bjedov	27	0	431	52	100	.520	8	19	.421	9	18	.500	21	49	70	17	60	0	9	25	22	121	4.5
Figgs	22	10	330	30	82	.366	14	47	.298	21	24	.875	8	27	35	33	27	0	15	31	0	95	4.3
Machanguana	28	0	245	24	49	.490	0	0		26	36	.722	16	36	52	9	34	0	8	14	3	74	2.6
SPARKS	32	-	6475	890	2044	.435	163	476	.342	506	676	.749	342 7	725 1	067	581	693	6	237	484	124	2449	76.5
OPPONENTS	32	-	6475	818	1993	.410	147	445	.330	535	721	.742	335 6	596 1	031	511	681	6	250	493	99	2318	72.4

		SING	LE-G/	AME H	IGHS -	-			AVE	RAGE	PER G	AME			-CAREER HIGHS (C=SET, T=TIED THIS SEASON)-
PLAYER	MIN	REB	AST	ST	T0	BL	PTS	MIN	REB	AST	STL	TO	BLK	PTS	FG FGA FT FTA REB AST PTS
Leslie	43	18	5	6	5	6	30	29.1	7.8	1.8	1.13	2.9	1.53	15.6	10.7 2.4 5.8 1.55 4.0 2.11 21.5
Mabika	43	11	7	6	4	3	20	29.3	4.8	3.5	1.38	1.8	0.47	10.8	6.5 4.8 4.3 1.88 2.5 0.64 14.8
Milton-Jones	38	12	4	5	6	3	20	26.1	5.5	1.6	1.47	2.2	0.53	9.9	8.4 2.4 5.4 2.25 3.4 0.81 15.2
Grubin	39	6	6	4	5	1	20	22.1	2.3	2.8	0.75	1.7	0.06	8.9	4.1 5.1 3.0 1.36 3.0 0.11 16.0
Dixon	32	6	6	3	4	1	14	17.6	2.1	1.7	0.53	1.2	0.13	6.8	4.7 3.8 3.0 1.21 2.8 0.28 15.4
Frett	37	10	8	1	5	1	15	21.2	3.0	2.0	0.29	0.8	0.16	6.1	5.7 3.8 2.6 0.55 1.6 0.30 11.4
Feaster	26	7	4	2	4	2	16	12.8	1.8		0.47	0.9	0.22	5.1	5.7 3.1 5.0 1.46 2.7 0.68 15.8
Toler	29	6	7	3	4	0	21	14.2	1.4	2.2	0.43	1.3	0.00	4.8	4.0 6.2 3.4 1.22 3.7 0.00 13.4
Bjedov	38	8	2	2	3	3	17	16.0	2.6	0.6	0.33	0.9	0.81	4.5	6.5 1.6 5.6 0.84 2.3 2.04 11.2
Figgs	28	4	5	4	4	0	15	15.0	1.6	1.5	0.68	1.4	0.00	4.3	4.2 4.0 3.3 1.82 3.8 0.00 11.5
Machanguana	20	5	2	2	2	1	8	8.8	1.9	0.3	0.29	0.5	0.11	2.6	8.5 1.5 5.6 1.31 2.3 0.49 12.1
SPARKS	250	44	27	14	24	11	102	202.3	33.3	18.2	7.41	15.1	3.88	76.5	33.0 17.9 21.4 7.32 14.9 3.83 75.6
OPPONENTS	250	43	26	15	30	7	89	202.3	32.2	16.0	7.81	15.4	3.09	72.4	31.8 15.8 21.0 7.72 15.2 3.06 71.6
June							Au	gust							
Jun 10 SACRAMENTO			1	N100-	78		Aug	g 5 @Utah				L	75-81		
Jun 12 @Cleveland			1	N 75-5	9		Aug	g 6@Minn	iesota			V	V 77- 59		
Jun 15 @Orlando			- 1	. 86-88	3		Aug	g 9 DETROI	IT			l	. 59- 84		
Jun 18 @New York				L 72- 8	4		Aug	g 10 @Sacr	amento			L	80-82		
Jun 19 @Charlotte			١	N 73-6	19		Aug	g 14 @Was	hington	I		L	53-55		
Jun 22 @Houston			l	. 76- 84	ļ			g 16 CHARL					V 76-65		
Jun 24 MINNESOTA			1	. 73- 86	i		Aug	g 18 MINNE	ESOTA			V	V 72- 54		
Jun 26 @Sacramento			١	N 76-7	3		Aug	g 20 HOUST	fon			V	V 68-64		
Jun 28 UTAH			١	N102-	70		Aug	g 21 @Utah	1			L	81-89		
July															
Jul 1@Minnesota			١	N 81-7	7(20T)										
Jul 2@Detroit				W 91-8	31										
Jul 5 CLEVELAND			١	N 74-7	2										
Jul 7 @Phoenix			١	N 67-6	1										
Jul 9 SACRAMENTO			l	. 72- 77	1										

W 67-58

L 76- 84 W 78- 65

W 84-63

W 81-60 W 87-77

W 81-64

W 75-72(0T)

Jul 11 PHOENIX Jul 17 @Phoenix

Jul 18 HOUSTON Jul 21 PHOENIX

Jul 24 NEW YORK

Jul 27 ORLANDO

Jul 30 UTAH Jul 31 WASHINGTON



				FIEI	.D GO/	ILS	3-	POIN	T FG	FRE	ETHR	OWS	RE	BOUI	IDS									
PLAYER	G	GS	MIN	FG	FGA	PCT	FG	FGA	PCT	FT	FTA	PCT	OFF	DEF	TOT	AST	PF	DQ	STL	T0	BLK	PTS	AVGG	
Leslie	28	28	898	202	423	.478	9	23	.391	136	177	.768	77	208	285	70	121	3	42	102	60	549	19.6	
Dixon	22	22	710	124	283	.438	21	59	.356	88	113	.779	13	43	56	54	67	2	24	57	8	357	16.2	
Toler	30	30	945	145	349	.415	25	60	.417	55	74	.743	37	69	106	143	77	2	32	101	3	370	12.3	
Mabika	29	23	710	87	257	.339	33	107	.308	30	43	.698	29	98	127	44	73	0	30	37	9	237	8.2	
Zheng	6	2	98	20	32	.625	0	0		5	7	.714	8	18	26	3	11	0	0	6	1	45	7.5	
McGee	30	22	570	80	183	.437	0	4	.000	43	70	.614	62	83	145	13	104	0	23	54	24	203	6.8	
VanEmbricqs	28	2	470	43	89	.483	0	0		8	16	.500	34	41	75	16	57	0	24	19	9	94	3.4	
Feaster	3	0	41	3	14	.214	2	10	.200	2	2	1.000	1	1	2	3	10	0	2	4	0	10	3.3	
Alexander	8	0	73	7	22	.318	6	16	.375	2	2	1.000	8	7	15	6	11	0	2	7	0	22	2.8	
Colleton	30	14	575	30	99	.303	5	19	.263	15	18	.833	25	26	51	47	44	0	18	29	11	80	2.7	
Blue	30	3	331	26	77	.338	6	21	.286	15	24	.625	19	30	49	10	41	0	13	27	3	73	2.4	
Rycraw	20	4	226	15	32	.469	0	0		16	22	.727	17	33	50	4	27	0	7	14	18	46	2.3	
Wideman	25	0	329	12	43	.279	3	12	.250	21	29	.724	5	17	22	57	28	0	10	34	1	48	1.9	
Reed	9	0	49	3	11	.273	1	4	.250	7	12	.583	2	9	11	2	4	0	2	6	1	14	1.6	
SPARKS	30	-	6025	797	1914	.416	111	335	.331	443	609	.727	337		1020	472		7	229	511	148	2148	71.6	
OPPONENTS	30	-	6025	780	1898	.411	119	372	.320	490	693	.707	337	663	1000	522	603	4	244	481	109	2169	72.3	

	SINGLE	-GAME HIGHS	AVERAGE PER GAM	E CAREER HIGHS (C=SET, T=TIED THIS	SEASON)-
PLAYER Leslie Dixon Toler Mabika Zheng McGee VanEmbricgs Feaster Alexander Colleton Blue Rycraw Wideman Reed	38 6 40 7 1 36 10 24 8 32 12 31 6 21 2 5 38 6 38 7 25 8 23 3 5	6 6 7 6 30 5 5 5 1 26	$\begin{array}{cccccccccccccccccccccccccccccccccccc$	0 BLK PTS FG FGA FT FIA REB AST 6.6 2.14 19.6 12.7 3.1 5.4 1.87 4.5 2.67 1.6 0.36 12.2 3.2 3.0 3.8 1.35 3.2 0.45 1.6 0.36 12.2 3.2 3.0 3.8 1.35 3.2 0.45 1.6 0.36 12.2 4.5 6.1 3.3 1.35 4.3 0.133 1.33 1.33 1.33 1.33 1.35 0.1 0.17 1.51 10.6 1.2 4.5 0.00 2.4 0.41 1.8 0.80 6.8 10.2 0.7 7.1 6.6 0.77 1.59 3.9 0.00 1.38 1.60 0.77 1.30 3.3 2.0 9.9 9.9 9.9 9.9 0.90 1.38 0.00 1.3 2.0 0.77 1.9 0.00 2.8 8.2 3.3 0.11	PTS 24.5 20.1 15.7 13.4 18.4 14.2 8.0 9.8 12.1 5.6 8.8 8.1 5.8 11.4
SPARKS OPPONENTS	225 43 2 225 46 26			1.0 4.93 71.6 33.9 15.7 22.4 7.60 17.0 4.91 1.0 3.63 72.3 33.2 17.3 20.0 8.10 16.0 3.62	71.3 72.0
Jun 1 @Utah Jun 11 @Utah Jun 14 @Nenix Jun 16 @Sacamento Jun 19 NEW YORK Jun 21 HOUSTON Jun 24 (HARLOTTE Jun 27 @Houston Jun 30 @Sacamento Jul 30 @Sacamento Jul 7 (HARLOTTE Jul 27 (HARLOTTE Jul 27 (HARLOTTE Jul 12 (LEVELAND Jul 13 @Phoenix Jul 13 @Phoenix Jul 13 @Phoenix Jul 13 @Phoenix Jul 13 @Phoenix Jul 25 @Detoix Jul 25 @Detoix Jul 25 @Detoix Jul 25 @Detoix Jul 29 @Vashington Jul 21 @VENIX		L 60-70 Aug L 69-73 Aug W 78-75 Aug L 63-79 Aug L 73-77 Aug L 64-75 Aug L 56-58 Aug	1 @Utah V 3 WASHINGTON V 5 @Detroit I 8 @New York L 9 @Washington L 12 @Charlotte V 14 UTAH V 16 DETROIT L	V 73- 65 86- 72 61- 73 62- 80 74- 76 W 65- 52 187- 67 76- 77 71- 80	

1997 REGULAR SEASON

				CICL.							IDOW	-	DEDA	wine									
PLAYER Leslie Toler Dixon Zheng Burgess Mabika Colleton Burge Wideman Charles Gant Gessig SPARKS OPPONENTS	G 28 28 27 28 28 21 28 22 28 28 28 2 8 2 8 28 28 28 28 28	GS 28 21 21 6 1 14 6 14 1 0 0 -	M 90 7 55 49 32 6 28 62 28	IN I 22 1 25 1 25 1 25 1 25 2 25 3 32 2 33 2 33 2 33 4 4 25 7!	60 3 44 3 15 1 10 1 73 1 53 1 55 1 32	GA 871 338 252 78 35 36 126 72 06 67 1 0 82	-3-P PCT .431 .426 .456 .618 .541 .390 .437 .444 .236 .403 .000 .446 .397	OINT FG FG FGA 12 46 7 38 22 52 0 0 1 2 7 38 9 25 0 4 7 36 0 1 0 0 0 0 0 0 0 0 0 0 0 0 0 0 0 0 0 0 0 0 0 0 0 0 0 0 0 0 0 0 0 343	PCT .261 .184 .423 .500 .184 .360 .000 .194 .000 	FT 113 73 68 39 36 13 77 10 0 0 419 477	HROW FTA 189 87 88 59 49 24 30 45 34 15 0 0 620 649	S- PCT 598 839 .773 .661 .735 .542 .567 .511 .794 .667 .676 .735	63 25 22 32 46 22 25 23 16 16 16 0 0 290	DEF 203 69 59 91 71 32 35 46 41 32 3 1	 TOT 266 94 81 123 117 54 60 69 57 48 3 1 973 920	AST 74 143 55 17 9 22 45 103 12 0 0 495 457	601	DQ 1 3 0 0 0 0 1 1 0 0 0 0 0 0 0 0 3 3	STL 39 36 49 11 20 23 35 12 24 10 0 259 287	T0 109 107 58 46 47 27 35 25 51 14 2 51 14 2 1 528 505	BLK 59 3 5 20 13 6 9 12 1 10 0 0 138 82	PTS 445 368 320 259 183 126 136 87 84 64 0 0 2072 2010	AVG 15.9 13.1 11.9 9.3 6.5 6.0 4.9 4.0 3.0 2.3 0.0 0.0 74.0 71.8
		SING	15.6/		ICUC				AV			AME			.0	DEED	ша		_CET	т_ти	יועד ח	כ כבעכט	M)_
PLAYER Leslie Toler Dixon Zheng Burgess Mabika Colleton Burge Wideman Charles Gant Gessig		SING REB 16 8 9 10 9 9 6 11 5 4 3 1	AST 7 10 4 2 3 5 2 8 2 0 0	MEH 5 4 4 5 2 4 5 3 2 0 0 0	IIGHS TO 7 4 5 5 4 4 5 2 1 1	BI 6 2 3 3 2 2 2 2 1 2 0 0	 PTS 28 19 25 28 20 12 9 14 16 8 0 0 	MIN 32.2 32.4 26.5 19.9 17.6 15.5 21.9 12.8 22.6 10.1 6.5 4.0	REB 9.5 3.4 4.4 2.6 2.1 3.1 2.0 1.7 1.5	AST 2.6 5.1 2.0 0.6 0.3 1.0 1.6 0.7 3.7 0.4 0.0	PER G STL 1.39 1.29 1.81 0.39 0.71 1.10 1.25 0.55 0.86 0.36 0.00 0.00		2.11 0.11 0.19 0.71	13.1 11.9 9.3 6.5 6.0	-CA	FG 11.8 4.1 4.5 8.8 9.5 6.6 3.9 9.8 3.6 6.8 9.2	FGA 3.3 6.3 3.1 1.2 0.7 2.7 2.9 2.1 6.5 1.7 0.0	FT 4.4 2.9 4.3 5.5 3.7 5.9 3.0 7.4 2.8 5.8 12.3	FTA 1.73 1.59 2.74 0.79 1.63 2.83 2.28 1.70 1.52	REB 4.8 4.7 3.2 3.3 3.8 3.3 2.3 3.5 3.2 2.0 6.2	AST 2.62 0.13 0.28 1.44	S SEASO PTS 19.7 16.2 17.9 18.6 14.9 15.5 8.9 12.3 5.3 9.1 0.0 0.0	N)-
SPARKS OPPONENTS	250 250	50 49		20 17	25 28	9 7	93 102	204.5 204.5	34.8 32.9		9.25 10.25	18.9 18.0	4.93 2.93						9.05 10.03	18.4 17.6		72.4 70.2	
June 21 NEW YORK 23 @Utah 25 GHARLOTTE 27 SACRAMENTO 30 @Houston July 36 @Leveland 5 @Charlotte 7 CLEVELAND 11 UTAH 13 PHOENIX 15 @Sacramento 16 HOUSTON 19 @New York 21 @Charlotte 23 CLEVELAND 23 @Enenix 23 @Phoenix 27 @Sacramento 30 UTAH				. 57-63 . 89-10 N 74-9 N 93-7 . 66-7' N 74-6 . 66-7' . 70-8 . 56-53 . 57-69 . 64-7! . 85-8! N 86-8 N 86-8 N 91-6	2 54 73 1(OT) 52 53 1 58 7 5 5 5 9 33(OT) 52		1 H 3 Cl 5 @ 7 @ 9 @ 16 (18 20 22 !	gust OUSTON HARLOTTE New York Cleveland Houston @Utah HOENIX NEW YORK SACRAMEN @Phoenix	TO			L: W U U W W W W	57-81 70-77 67-50 87-84(2 71-72 74-64 75-66 78-76 88-77 68-73(01	,									



PLAYOFFS

27	*** 1999	POSTSEASON									
	Date	Opponent	Team/Opp	Horr	ne Road	d Total	High Scoring	High Rebounds	High Assists	Opponent Scoring	Atten.
	Aug 24	SACRAMENTO	W 71- 58	1-0	0-0	1-0	Leslie-22	Leslie-12	Grubin-9	Bolton-15	8,569
	Aug 26	HOUSTON	W 75-60	2-0	0-0	2-0	Leslie-23	Frett-7	Grubin-7	Swoopes-17	10,099
	-							Leslie-7			
	Aug 29	@Houston	L 55- 83	2-0	0-1	2-1	Leslie-11	Leslie-8	Leslie-4	Cooper-22	14,883
	Aug 30	@Houston	L 62- 72	2-0	0-2	2-2	Leslie-20	Leslie-7	Mabika-5	Cooper-23	12,673
									Mabika-7	Swoopes-23	
		POSTSEASON									
	Date	Opponent	Team/Opp				High Scoring	High Rebounds	High Assists	Opponent Scoring	Atten.
	Aug 11	@Phoenix	W 86-71			1-0	Leslie-20	Leslie-11	Dixon-5	Reed-17	6,167
	Aug 13	PHOENIX	W101-76	1-0	1-0	2-0	Leslie-29	Mabika-8	Dixon-7	Gillom-16	9,811
								Leslie-8		Harrison-16	
	Aug 17	@Houston	L 56- 77	1-0	1-1	2-1	Mabika-21	Leslie-8	Figgs-4	Swoopes-22	14,597
									Milton-Jones-4		
	Aug 20	HOUSTON	L 69- 74	1-1	1-1	2-2	Mabika-19	Leslie-14	Figgs-5	Cooper-29	13,884
									Leslie-5		
	*** 2001	POSTSEASON									
	Date	Opponent	Team/Opp	Horr	no Rose	Total	High Scoring	High Rebounds	High Assists	Opponent Scoring	Atten.
	Aug 18	@Houston	W 64- 59		1-0		Leslie-19	Leslie-11	Figgs-4	Lassiter-17	9,756
	Aug 20	HOUSTON	W 70- 58			2-0	Leslie-19 Leslie-28	Leslie-18	Figgs-9	Arcain-18	8,730
	Aug 24	@Sacramento		1-0		3-0	Mabika-15	Leslie-10	Dixon-6	Griffith-18	8,502
	nuy 24	Contraincinto	11 / 1 - /J	1-0	2-0	J-0	Milton-Jones-15	Leslie-TV	Figgs-6	dimini-10	0,002
	Aug 26	SACRAMENTO	1 60- 80	1-1	2-0	3-1	Leslie-13	Mabika-11	Figgs-6	Griffith-24	11,972
	Aug 27	SACRAMENTO			2-0	4-1	Leslie-35	Leslie-16	Figgs-10	Holland-Corn-12	7,174
	Aug 30	@Charlotte	W 75-66			5-1	Leslie-33 Leslie-24	Leslie-10 Leslie-8	Milton-Jones-5	Stinson-18	16,132
	nuy 50	Citanotte	11/5 00	21	50	51	LCJIIC 24	Milton-Jones-8	Million Julies 5	Suillou 10	10,152
	Sep 1	CHARLOTTE	W 82- 54	3_1	3_0	6-1	Leslie-24	Leslie-13	Dixon-7	Sutton-Brown-12	13,141
	JCh I	CHARLEOTTE	11 02 51	51	50	01	LCSIIC 21	Leslie 15	DIADIT /	Sutton Brown 12	13,111
	*** 2002	POSTSEASON									
	Date	Opponent	Team/Opp	Horr	ne Road	d Total	High Scoring	High Rebounds	High Assists	Opponent Scoring	Atten.
	Aug 15	@Seattle	W 78-61	0-0	1-0	1-0	Leslie-24	Leslie-9	Teasley-8	Jackson-19	9,686
	Aug 17	SEATTLE	W 69- 59	1-0	1-0	2-0	Leslie-23	Milton-Jones-10	Mabika-4	Bird-17	8,187
									Teasley-4	Vodichkova-17	
	Aug 22	@Utah	W 75-67	1-0	2-0	3-0	Milton-Jones-17	Leslie-8	Milton-Jones-5	Williams-14	14,823
	Aug 24	UTAH	W103-77	2-0	2-0	4-0	Leslie-25	Mabika-9	Teasley-9	Azzi-16	10,139
										Goodson-16	
	Aug 29	@New York	W 71-63	2-0	3-0	5-0	Mabika-20	Byears-11	Teasley-11	Hammon-18	17,666
	Aug 31	NEW YORK	W 69-66	3-0	3-0	6-0	Leslie-17	Byears-11	Teasley-11	Johnson-17	13,493
										Whitmore-17	
	*** 2003	POSTSEASON									


Date	Opponent	Team/Opp	Hom	e Road	l Total	High Scoring	High Rebounds	High Assists	Opponent Scoring	Atten.
Aug 28	@Minnesota	L 72- 74	0-0	0-1	0-1	Leslie-24	Leslie-7	Dixon-5	Smith-23	3,622
							Milton-Jones-7			
Aug 30	MINNESOTA	W 80-69	1-0	0-1	1-1	Leslie-20	Milton-Jones-10	Teasley-8	Smith-18	8,128
Sep 1	MINNESOTA	W 74-64	2-0	0-1	2-1	Leslie-22	Leslie-7	Teasley-8	Raymond-17	6,920
							Mabika-7			
Sep 5	@Sacramento	L 69- 77	2-0	0-2	2-2	Leslie-25	Leslie-7	Teasley-8	Griffith-17	13,986
							Milton-Jones-7			
Sep 7	SACRAMENTO	W 79- 54	3-0	0-2	3-2	Mabika-24	Teasley-8	Teasley-10	Smith-15	7,982
Sep 8	SACRAMENTO	W 66-63	4-0	0-2	4-2	Leslie-26	Leslie-7	Teasley-10	Walker-16	6,955
Sep 12	DETROIT	W 75-63	5-0	0-2	5-2	Leslie-23	Leslie-12	Teasley-11	Cash-16	10,264
Sep 14	@Detroit	L 61- 62	5-0	0-3	5-3	Leslie-18	Leslie-15	Teasley-6	Holland-Corn-16	17,846
		Milton-Jone	IS-18							
Sep 16	@Detroit	L 78- 83	5-0	0-4	5-4	Mabika-29	Leslie-11	Teasley-7	Riley-27	22,076

PLAYOFFS

*** 2004 F	POSTSEASON											
Date Sep 24 Sep 26 Sep 28	Opponent @Sacramento SACRAMENTO SACRAMENTO	W 71- 57	0-0 1-0	0-1	0-1 1-1	High Scoring Mabika-15 Mabika-22 Mabika-19	High Rebounds Thomas-9 Dixon-9 Leslie-12	High Assists Teasley-6 Dixon-5 Teasley-6	Opponent Scoring Smith-21 Smith-15 Lawson-17 Walker-17 Smith-17	Atten. 8,426 7,471 7,008		
*** 2005 F	POSTSEASON											
Date Aug 31	Opponent SACRAMENTO	Team/Opp L 72- 75	Hom 0-1	e Roac 0-0		High Scoring Holdsclaw-24	High Rebounds Leslie-5	High Assists Teasley-9	Opponent Scoring Griffith-18 Powell-18	Atten. 6,760		
Sep 2	@Sacramento	L 63- 81	0-1	0-1	0-2	Whitmore-15	Leslie-8	Teasley-5	Griffith-13 Penicheiro-13	10,193		
*** 2006 POSTSEASON												
Date	Opponent	Team/Opp	Hom	e Roac	l Total	High Scoring	High Rebounds	High Assists	Opponent Scoring	Atten.		
Aug 18	@Seattle	L 72- 84	0-0	0-1		Leslie-15	Holdsclaw-9	Johnson-4 Leslie-4	Jackson-22	9,481		
Aug 20	SEATTLE	W 78-70	1-0	0-1	1-1	Leslie-17	Mabika-7 Mabika-17	T. Moore-6	Lennox-19	6,304		
Aug 22	SEATTLE	W 68- 63	2-0	0-1	2-1	Johnson-14 Leslie-14	Leslie-8	Johnson-6	Jackson-19	8,259		
Aug 24	@Sacramento	L 61-64	2-0	0-2	2-2	Mabika-23	Leslie-11	Johnson-5	Griffith-18	9,285		
Aug 26	SACRAMENTO	L 58-72	2-1	0-2	2-3	T. Moore-16	Leslie-4	Johnson-4	Griffith-15	1		
*** 2008 F	POSTSEASON											
Date	Opponent	Team/Opp	Hom	e Roac	l Total	High Scoring	High Rebounds	High Assists	Opponent Scoring	Atten.		
Sep 19	SEATTLE	W 77- 69	1-0	0-0	1-0	Ferdinand-Harris-11 Milton-Jones-11 Parker-11	Leslie-11	Parker-7	Bird-23	9,601		
Sep 21	@Seattle	L 50- 64	1-0	0-1	1-1	Leslie-11 Milton-Jones-11	Leslie-11	Ferdinand-Harris-3 Johnson-3	Bird-20	8,230		
Sep 23	@Seattle	W 71-64	1-0	1-1	2-1	Parker-20	Milton-Jones-8	Parker-4	Wright-20	7,805		
Sep 25	SAN ANTONIO	W 85-70	2-0	1-1	3-1	Leslie-22	Parker-12 J	ohnson-8	Wauters-18	7,102		
Sep 27	@San Antonio	L 66- 67	2-0		3-2	Parker-19	Parker-17	Bobbitt-4	Young-21	7,715		
Sep 28	@San Antonio	L 72- 76 Parker-16	2-0	1-3	3-3	Milton-Jones-16	Milton-Jones-10	Parker-5	Hammon-35	7,111		
*** 2009 F	POSTSEASON											
Date	Opponent		Hom			High Scoring	High Rebounds	High Assists	Opponent Scoring	Atten.		
Sep 16	SEATTLE	W 70- 63	1-0			Thompson-16	Leslie-10 Parker-10	Harrower-5	Cash-24	7,919		
Sep 18	@Seattle	L 74- 75	1-0	0-1	1-1	Lennox-17	Leslie-14	Quinn-5	Cash-18	8,854		
Sep 20	@Seattle	W 75-64			2-1	Parker-22	Milton-Jones-9	Quinn-7	Cash-21	8,159		
Sep 23	PHOENIX	L 94-103	1-1		2-2	Parker-28	Parker-10	Thompson-5	Taurasi-28	6,389		
Sep 25	@Phoenix	W 87-76	1-1	2-1	3-2	Parker-24	Parker-18	Quinn-4	Taurasi-25	7,628		
Sep 26	@Phoenix	L 74- 85	1-1	2-2	3-3	Leslie-22	Thompson-11	Lennox-3 Thompson-3	Taurasi-21	7,226		
*** 2010 \$	POSTSEASON											
Date	Opponent	Team/Opp	Hom	e Roar	Total	High Scoring	High Rebounds	High Assists	Opponent Scoring	Atten.		
Aug 25	@Seattle	L 66- 79		0-1		Ferdinand-Harris-18	2	Toliver-5	Cash-20	10,589		
Aug 28	SEATTLE	L 66- 81	0-1	0-1	0-2	Thompson-18	Milton-Jones-9	Thompson-5	Jackson-24	8,326		



TEAM RECORDS



TEAM RECORDS

TEAM OFFENSE

SCORING Highest average, points per game, season 77.9 - 2010 (2648/34) 76.6 - 2002 (2452/32)

Lowest average, points per game, season 68.4 - 2005 (2326/34) 71.6 - 1998 (2148/30)

Most points, game 105 - vs. San Antonio, June 25, 2006 102 - vs. Utah, June 28, 1999 vs. Utah, July 7, 2002

Fewest points, game 47 - vs. Seattle, July 10, 2007 51 - at Sacramento, June 3, 2004 at Connecticut, August 9, 2005 at Houston, August 27, 2005

Largest margin of victory, game 32 - vs. Utah, June 28, 1999 (102-70) 31 - vs. Indiana, July 19, 2004 (82-51)

Largest margin of defeat, game 43 - at Minnesota, May 31, 2006 (71-114) 36 - at Seattle, August 6, 2003 (56-92)

BY HALF Most points, first half 55 - vs. Utah, August 4, 2002 at Connecticut, May 24, 2003 54 - vs. Sacramento, August 22, 1997 vs. Connecticut, June 13, 2008 at Tulsa, August 14, 2010

Fewest points, first half 16 - at San Antonio, August 9, 2003 at Houston, August 27, 2005 at Detroit, June 8, 2009 17 - at Washington, August 14, 1999

Largest lead at halftime 26 - vs. Minnesota, August 21, 2003 (50-24) vs. Sacramento, June 11, 2005 (47-21) 25 - vs. Phoenix, July 21, 1999 (50-25)

Largest deficit at halftime overcome to win game 17 - at San Antonio, June 26, 2003 (trailed 24-41; won 67-58) 13 - at Minnesota, July 1, 1999 (trailed 28-41; won 81-77 in 2 OT) at Sacramento, June 14, 2008 (trailed 31-44; won 74-66)

Most points, second half 59 - vs. Minnesota, August 20, 2010 56 - vs. San Antonio, June 25, 2006

Fewest points, second half 18 - at Sacramento, June 3, 2004 19 - vs. Houston, August 1, 1997

OVERTIME

Most points, overtime period 19 - vs. Minnesota, July 8, 2001 15 - at Detroit, June 26, 2001 at Sacramento, June 15, 2002

Fewest points, overtime period 0 - vs. Washington, June 26, 2008 2 - at Detroit, June 17, 2003

Largest margin of victory, overtime period 9 - at Detroit, June 26, 2001 (98-89) 8 - at Seattle, August 8, 2000 (60-52) vs. Sacramento, June 22, 2007 (96-88) vs. Houston, July 9, 2008 (82-74) at Minnesota, July 27, 2008 (92-84)

FIELD GOAL PERCENTAGE Highest field-goal percentage, season .451 - 2001 (916/2031) .446 - 1997 (794/1782)

Lowest field-goal percentage, season .408 - 2007 (940/2305) .416 - 1998 (797/1914)

Highest field-goal percentage, game .655 - vs. Houston, June 15, 2005 (36/55) .623 - vs. Minnesota, June 8, 2007 (38/61)

Lowest field-goal percentage, game .257 - vs. Houston, August 8, 2002 (19/74) .266 - at Detroit, June 8, 2009 (17/64)

FIELD GOALS Most field goals per game, season 28.63- 2001 (916/32) 28.62- 2009 (973/34)

Fewest field goals per game, season 25.7 - 2005 (873/34) 26.3 - 2003 (894/34) Most field goals, game 42 - vs. San Antonio, June 25, 2006 39 - at Detroit, June 26, 2001 (ot) vs. Phoenix, June 13, 2006

Fewest field goals, game 16 - at Seattle, July 11, 2002 at San Antonio, August 9, 2003 17 - at Houston, August 12, 1999 at Detroit, June 8, 2009

FIELD GOAL ATTEMPTS Most field-goal attempts per game, season 67.8 - 2007 (2305/34) 66.6 - 2009 (2264/34)

Fewest field-goal attempts per game, season 60.1 - 2005 (2042/34) 60.9 - 2004 (2069/34)



TEAM RECORDS

Most field-goal attempts, game 93 - vs. Sacramento, June 22, 2007 (2 ot) 88 - vs. Phoenix, August 7, 2007

Fewest field-goal attempts, game 45 - at Sacramento, June 30, 1998 48 - at Miami, June 23, 2000 at Phoenix, June 18, 2004

THREE-POINT FIELD-GOAL PERCENTAGE Highest three-point field-goal percentage, season .379 - 2004 (157/414) .377 - 2002 (194/515)

Lowest three-point field-goal percentage, season .269 - 1997 (65/242) .294 - 2006 (111/377)

THREE-POINT FIELD GOALS Most three-point field goals per game, season 6.1 - 2002 (194/32) 5.9 - 2010 (201/34)

Fewest three-point field goals per game, season 2.3 - 1997 (65/28) 3.3 - 2006 (111/34)

Most three-point field goals, game 15 - at Connecticut, July 24, 2010 11 - at Sacramento, August 3, 2002 at Phoenix, June 4, 2010

Fewest three-point field goals, game 0 - vs. Utah, July 11, 1997 vs. Houston, August 1, 1997 at New York, August 2, 1997 vs. Sacramento, August 22, 1997 vs. Phoenix, July 11, 1999 vs. Phoenix, July 15, 2003 (2 ot) at Minnesota, July 16, 2006 vs. Sacramento. June 27. 2007

THREE-POINT FIELD GOAL ATTEMPTS Most three-point field goal attempts per game, season 17.6 - 2010 (597/34) 16.1 - 2002 (515/32)

Fewest three-point field goal attempts per game, season 8.6 - 1997 (242/28) 11.1 - 2006 (377/34)

Most three-point field goal attempts, game 29 - at Connecticut, July 24, 2010 28 - vs. Phoenix, June 8, 2010

Fewest three-point field goal attempts, game 1 - at New York, August 5, 1997 2 - vs. Sacramento, August 22, 1997

FREE THROW PERCENTAGE

Highest free-throw percentage, season .822 - 2010 (503/612) .792 - 2003 (537/678) Lowest free-throw percentage, season .676 - 1997 (419/620) .724 - 2005 (456/630)

Highest free-throw percentage, game 1.000 - Many times. Most recent: at Seattle, August 21, 2010 (15/15)

Lowest free-throw percentage, game .375 - at Houston, June 21, 2001 (3/8) vs. Chicago, June 9, 2006 (3/8) .400 - vs. Cleveland, July 5, 1999 (4/10)

FREE THROWS MADE Most free throws made per game, season 17.0 - 2000 (545/32) 15.9 - 2006 (540/34)

Fewest free throws made per game, season 12.8 - 2009 (435/34) 13.4 - 2005 (456/34) Most free throws made, game 40 - vs. Washington, August 3, 1998 33 - vs. Houston, June 20, 2000

Fewest free throws made, game 3 - at Houston, June 21, 2001 vs. Seattle, August 1, 2002 vs. Chicago, June 9, 2006 4 - vs. Cleveland, July 5, 1999 at Utah, August 13, 2001 (ot) vs. Seattle, July 10, 2007

FREE THROW ATTEMPTS Most free throw attempts per game, season 22.1 - 1997 (620/28) 21.7 - 2000 (693/32)

Fewest free throw attempts per game, season 16.2 - 2009 (550/34) 18.0 - 2010 (612/34)

Most free throw attempts, game 51 - vs. Washington, August 3, 1998 42 - vs. Houston, June 20, 2000 vs. Utah, August 4, 2002

Fewest free throw attempts, game 5 - at Houston, August 19, 1998 vs. Seattle, July 10, 2007 6 - at Sacramento, August 1, 2009

REBOUNDS Most rebounds per game, season 37.7 - 2008 (1282/34) 36.7 - 2009 (1248/34)

Fewest rebounds per game, season 29.5 - 2005 (1004/34) 30.8 - 2010 (1048/34)

TEAM RECORDS

Most rebounds, game 52 - at Chicago, May 22, 2007 50 - vs. Houston, July 16, 1997 at Sacramento, July 27, 1997

Fewest rebounds, game 17 - at Utah, August 21, 1999 19 - at Detroit, August 2, 2000

OFFENSIVE REBOUNDS Most offensive rebounds per game, season 11.4 - 2008 (386/34) 11.2 - 1998 (337/30)

Fewest offensive rebounds per game, season 7.7 - 2010 (260/34) 9.2 - 2004 (312/34)

Most offensive rebounds, game 22 - at Phoenix, June 19, 2009 20 - at Charlotte, May 28, 2005 vs. Connecticut, June 17, 2006

Fewest offensive rebounds, game 1 - at Indiana, July 22, 2006 3 - at Connecticut, May 27, 2004 at San Antonio, July 31, 2004 vs. Washington, July 19, 2005 vs. San Antonio, July 1, 2010 at Chicago, July 16, 2010

DEFENSIVE REBOUNDS Most defensive rebounds per game, season 26.4 - 2008 (896/34) 26.0 - 2009 (883/34)

Fewest defensive rebounds per game, season 20.1 - 2005 (683/34) 22.7 - 1999 (725/32)

Most defensive rebounds, game 38 - at Sacramento, July 27, 1997 37 - vs. Portland, July 24, 2002 at Indiana, May 29, 2008 (2 ot) at Minnesota, July 27, 2010

Fewest defensive rebounds, game 12 - at Utah, August 21, 1999 at Sacramento, July 29, 2005 at Washington, August 1, 2006 13 - at Sacramento, July 15, 1997 at Detroit, August 2, 2000 at Seattle, July 31, 2005

ASSISTS Most assists per game, season 18.6 - 2001 (596/32) 18.4 - 2004, 2010 (626/34)

Fewest assists per game, season 15.7 - 1998 (472/30) 16.2 - 2005 (551/34) Most assists, game 29 - vs. Indiana, August 6, 2001 28 - vs. New York, July 20, 2000 vs. Phoenix, August 27, 2009

Fewest assists, game 6 - at New York, August 5, 1997 at San Antonio, August 9, 2003 7 - at Detroit, July 25, 1998 at Seattle, August 6, 2003 at Sacramento, June 4, 2005

PERSONAL FOULS Most personal fouls per game, season 22.5 - 1998 (675/30) 22.0 - 2000 (705/32)

Fewest personal fouls per game, season 16.8 - 2010 (571/34) 17.2 - 2009 (583/34)

Most personal fouls, game 36 - at Utah, June 23, 1997 35 - at Portland, June 17, 2000

Fewest personal fouls, game 9 - vs. Chicago, June 9, 2006 10 - vs. Indiana, August 6, 2001 vs. Minnesota, August 20, 2010

DISQUALIFICATIONS Most disqualifications per game, season 0.56 - 2002 (18/32) 0.41 - 2000 (13/32)

Fewest disqualifications per game, season 0.12 - 2008, 2009, 2010 (4/34) 0.18 - 2004, 2005, 2007 (6/34)

Most disqualifications, game 3 - at Seattle, June 13, 2000 (ot) at New York, June 3, 2006 (ot) 2 - Many times

STEALS Most steals per game, season 9.3 - 1997 (259/28) 8.8 - 2001 (281/32)

Fewest steals per game, season 6.4 - 2009 (217/34) 7.1 - 2003 (242/34)

Most steals, game 20 - at Cleveland, July 3, 1997 17 - at Portland, August 14, 2001 vs. New York, June 29, 2004 (ot) at San Antonio, July 31, 2004

Fewest steals, game 1 - vs. New York, June 19, 1998 2 - many times



TEAM RECORDS

BLOCKED SHOTS Most blocked shots per game, season 6.4 - 2008 (216/34) 5.0 - 2002 (161/32)

Fewest blocked shots per game, season 3.2 - 2007 (107/34) 3.6 - 2010 (123/34)

Most blocked shots, game 15 - vs. Sacramento, August 28, 2008 13 - at Phoenix, July 11, 2001

Fewest blocked shots, game

0 - vs. Houston, July 18, 1999 vs. New York, July 24, 1999 (ot) vs. Portland, June 17, 2001 at Washington, May 25, 2004 at New York, August 10, 2005 at Houston, August 27, 2005 at Houston, June 20, 2007 at Connecticut, July 24, 2008 1 - Many times

TURNOVERS

Most turnovers per game, season 18.9 - 1997 (528/28) 17.9 - 2008 (608/34)

Fewest turnovers per game, season 13.7 - 2001 (438/32) 13.8 - 2003 (470/34)

Most turnovers, game 28 - at Sacramento, June 3, 2004 27 - vs. Portland, July 24, 2002 at Sacramento, July 10, 2008 at Seattle, July 22, 2009 (3 ot)

Fewest turnovers, game 7 - vs. Charlotte, June 19, 2001 vs. San Antonio, August 23, 2003 vs. Charlotte, June 9, 2004 8 - Many times

TEAM DEFENSE

POINTS Fewest points allowed per game, season 67.7 - 2001 (2166/32) 67.8 - 2000 (2169/32)

Most points allowed per game, season 81.2 - 2010 (2761/34) 79.7 - 2007 (2708/34)

Fewest points allowed, game 47 - vs. Sacramento, June 21, 2009 48 - at Phoenix, June 21, 2003 vs. Seattle, September 14, 2008 Fewest points allowed, first half 16 - at Washington, August 14, 1999 18 - vs. Houston, July 16, 1997 vs. Seattle, September 14, 2008

Fewest points allowed, second half 17 - at San Antonio, June 26, 2003 19 - at Minnesota, August 6, 1999 at Phoenix, June 21, 2003

Fewest points allowed, overtime period 0 - at Minnesota, July 27, 2008 2 - at Seattle, August 8, 2000 at Sacramento, July 29, 2004

FIELD GOAL PERCENTAGE Lowest opponents' field-goal percentage, season .384 - 2008 (888/2310) .389 - 2004 (815/2095)

Highest opponents' field-goal percentage, season .441 - 2010 (1025/2322) .431 - 2007 (954/2212)

Lowest opponents' field goal percentage, game .237 - at Seattle, May 21, 2005 (18/76) .258 - vs. Sacramento, June 21, 2009 (17/66)

TURNOVERS Most opponents' turnovers per game, season 18.0 - 1997 (505/28) 16.4 - 2006 (556/34)

Fewest opponents' turnovers per game, season 13.6 - 2009 (463/34) 13.8 - 2003 (468/34)

Most opponents' turnovers, game 30 - vs. Utah, June 28, 1999 28 - at Cleveland, July 3, 1997

TEAM MISCELLANEOUS

GAME WON AND LOST Highest winning percentage, season .875 - 2000 (28-4) 2001 (28-4) .781 - 2002 (25-7)

Lowest winning percentage, season .294 - 2007 (10-24) .382 - 2010 (13-21)

Most consecutive games won 18 - June 26-August 11, 2001 12 - June 17-July 9, 2000 July 14-August 8, 2000 August 9, 2002-June 14, 2003

Most consecutive games won, one season 18 - June 26-August 11, 2001 12 - June 17-July 9, 2000 July 14-August 8, 2000 Most consecutive game lost 7 - June 29-July 17, 2007 5 - June 21-July 2, 1998 August 3-11, 2007

Most consecutive game lost, one season 7 - June 29-July 17, 2007 5 - June 21-July 2, 1998 August 3-11, 2007

Highest winning percentage, home games, season 1.000 - 2001 (16-0) .938 - 2000 (15-1)

Lowest winning percentage, home games, season .294 - 2007 (5-12) .471 - 2010 (8-9)

Most consecutive home games won 28 - July 14, 2000-June 27, 2002 12 - August 16, 1999-July 9, 2000

Most consecutive home games lost 8 - June 29-August 9, 2007 3 - June 21-July 2, 1998 August 14, 2007-June 6, 2008 June 26-July 3, 2008 August 8-17, 2010

Highest winning percentage, road games, season .813 - 2000 (13-3) 2002 (13-3) .765 - 2003 (13-4)

Lowest winning percentage, road games, season .267 - 1998 (4-11) .294 - 2007, 2010 (5-12)

Most consecutive road games won 12 - June 17-August 8, 2000 11 - July 20, 2002-June 14, 2003

Most consecutive road games lost 7 - June 14-July 27, 1998 May 15-June 27, 2010 5 - June 20-July 19, 2008 June 8-26, 2009

OVERTIME GAMES Most overtime games, season 7 - 2008 5 - 2004

Most consecutive overtime games, season 2 - June 29-July 2, 2004

Most overtime games won, season 4 - 2004, 2008 2 - 1997, 1999, 2001, 2002, 2003, 2009

Most overtime games won, no losses, season 2 - 1999 1 - 1998, 2010

TEAM RECORDS

Most consecutive overtime games won 3 - July 15, 1998-July 24, 1999 August 8, 2000-July 8, 2001 June 15, 2002-May 30, 2003 June 29-July 29, 2004 August 6, 2009-July 20, 2010 (current)

Most overtime games lost, season 3 - 2008 2 - 1997, 2007

Most overtime games lost, no wins, season 1 - 2006

Most consecutive overtime games lost 3 - July 1, 2007-May 29, 2008 2 - August 13, 2001-June 1, 2002

Most overtime periods, game 3 - at Seattle, July 22, 2009 2 - Many times



INDIVIDUAL RECORDS

LOS ANGELES SPARKS // REGULAR SEASON INDIVIDUAL RECORDS

SEASONS Most Seasons 12 - Lisa Leslie 11 - Mwadi Mabika 9 - Tamecka Dixon Del isha Milton-Jones

GAMES Most game, career 363 - Lisa Leslie 319 - Mwadi Mabika 276 - DeLisha Milton-Jones

Most consecutive games, career 154 - DeLisha Milton-Jones, June 10, 1999-August 2, 2003 119 - Nikki Teasley, May 25, 2002-July 19, 2005 107 - Lisa Leslie, August 14, 2003-August 13, 2006

Most games, season 34 - By many

MINUTES Most minutes, career 11,634 - Lisa Leslie 8,604 - Mwadi Mabika 8,567 - DeLisha Milton-Jones

Highest average, minutes per game, career (Minimum 100 games) 32.0 - Lisa Leslie (11634/363) 31.3 - Nikki Teasley (3727/119) 31.0 - DeLisha Milton-Jones (8567/276)

Most minutes, season 1,189 - Nikki Teasley, 2003 1,183 - Chamique Holdsclaw, 2005 1,182 - Tina Thompson, 2009

Highest average, minutes per game, season 35.8 - Chamique Holdsclaw, 2005 (1183/33) 35.03- DeLisha Milton-Jones, 2003 (1086/31) 34.97- Nikki Teasley, 2003 (1189/34)

Most minutes, game 52 - Tina Thompson, at Seattle, July 22, 2009 (3 ot) 50 - Nikki Teasley, vs. Phoenix, July 15, 2003 (2 ot) 48 - Lisa Leslie, at Sacramento, July 29, 2004 (2 ot) Candace Parker, at Seattle, July 22, 2009 (3 ot)

SCORING

Most points, lifetime 6,263 - Lisa Leslie 3,480 - Mwadi Mabika 3,281 - DeLisha Milton-Jones

Highest average, points per game, career (Minimum 100 games) 17.3 - Lisa Leslie (6263/363) 11.9 - DeLisah Milton-Jones (3281/276) 10.9 - Mwadi Mabika (3480/319) Most points, season 680 - Lisa Leslie, 2006 610 - Lisa Leslie, 2008 606 - Lisa Leslie, 2001

Highest average, points per game, season 20.0 - Lisa Leslie, 2006 (680/34) 19.6 - Lisa Leslie, 1998 (549/28) 19.5 - Lisa Leslie, 2001 (606/31)

Most points, game 41 - Lisa Leslie, vs. San Antonio, June 25, 2006 40 - Candace Parker, vs. Houston, July 9, 2008 (ot) 38 - DeLisha Milton-Jones, at Phoenix, July 17, 2008

Most games, 30 or more points, career 14 - Lisa Leslie 5 - Candace Parker 2 - Tina Thompson

Most games, 20 or more points, career 126 - Lisa Leslie 39 - Mwadi Mabika 27 - DeLisha Milton-Jones

Most consecutive games, 20 or more points 6 - Lisa Leslie, July 28-August 8, 2001 Lisa Leslie, September 1-14, 2004 5 - Candace Parker, May 28-June 8, 2010 4 - Lisa Leslie, July 15-23, 2000 Mwadi Mabika, July 15-22, 2003 Tina Thompson, August 14-21, 2010

Most consecutive games, 10 or more points 54 - Lisa Leslie, June 17, 2000-August 8, 2001 40 - Lisa Leslie, August 16, 1997-June 24, 1999 32 - Candace Parker. May 17-September 11, 2008

FIELD GOAL PERCENTAGE Highest field goal percentage, career (Minimum 400 field goals) .507 - Candace Parker (443/874) .470 - Lisa Leslie (2332/4961) .463 - DeLisha Milton-Jones (1232/2662)

Highest field goal percentage, season (qualifiers) .618 - Haixia Zheng, 1997 (110/178) .602 - Latasha Byears, 2001 (133/221) .530 - DeLisha Milton, 1999 (125/236)

Highest field goal percentage, game (Minimum 8 field goals made) 1.000 - Lisa Leslie, at Seattle, July 31, 2005 (8/8) .909 - Haixia Zheng, vs. Sacramento, August 22, 1997 (10/11) .900 - Lisa Leslie, vs. Seattle, August 4, 2001 (9/10)

INDIVIDUAL RECORDS

Most field goals, none missed, game 8 - Lisa Leslie, at Seattle, July 31, 2005 6 - Latasha Byears, at Phoenix, June 28, 2002 Christi Thomas, vs. Washington, August 9, 2007 Vanessa Hayden, vs. Detroit, June 6, 2009 5 - Linda Burgess, at Charlotte, July 5, 1997 Ukari Figgs, vs. New York, July 20, 2000 Vedra Grgin Fonseca, at Cleveland, June 22, 2001 Rhonda Mapp, vs. Indiana, August 6, 2001

Most field goal attempts, none made, game 8 - Sherill Baker, vs. Minnesota, August 12, 2007 7 - By many

FIELD GOALS Most field goals, career 2,332 - Lisa Leslie 1,232 - DeLisha Milton-Jones 1,224 - Mwadi Mabika

Most field goals, season 257 - Lisa Leslie, 2006 231 - Candace Parker, 2008 223 - Lisa Leslie, 2004

Most field goals, game 16 - Lisa Leslie, vs. San Antonio, June 25, 2006 15 - Candace Parker, vs. Houston, July 9, 2008 (ot) 14 - Lisa Leslie, vs. Seattle, August 1, 2002 Lisa Leslie, at Seattle, July 30, 2006 Tina Thompson, vs. Phoenix, August 17, 2010

FIELD GOAL ATTEMPTS Most field goal attempts, career 4,961 - Lisa Leslie 3,159 - Mwadi Mabika 2.662 - DeLisha Milton-Jones

Most field goal attempts, season 503 - Lisa Leslie, 2006 467 - Lisa Leslie, 2001 464 - Lisa Leslie, 2005

Most field goal attempts, game 28 - Mwadi Mabika, vs. Phoenix, July 15, 2003 (2 ot) Mwadi Mabika, at Sacramento, July 29, 2004 (2 ot) 24 - Lisa Leslie, vs. San Antonio, August 23, 2003 Lisa Leslie, at Seattle, July 30, 2006 Lisa Leslie, vs. Minnesota, August 13, 2006 Tina Thompson, at Minnesota, July 28, 2009 23 - By many

THREE-POINT FIELD-GOAL PERCENTAGE Highest three-point field goal percentage, career (Minimum 100 three-point field goals) .395 - Nikki Teasley (207/524) .360 - Tina Thompson (109/303) .339 - DeLisha Milton-Jones (148/437)

Highest three-point field goal percentage, season (qualifiers) .462 - Ukari Figgs, 2001 (54/117) .449 - Doneeka Hodges, 2005 (31/69) .439 - Sidney Spencer, 2007 (54/123) Most three-point field goals, none missed, game 5 - Nikki Teasley, at Houston, June 24, 2003 4 - Nina Bjedov, at Utah, August 5, 1999 Lisa Leslie, at Seattle, June 16, 2001 3 - By many

Most three-point field goal attempts, none made, game 6 - Lisa Leslie, at Utah, August 13, 2001 (ot) Sidney Spencer, at Sacramento, July 24, 2007 Tina Thompson, at Washington, July 11, 2009 Tina Thompson, vs. San Antonio, August 4, 2009 5 - By many

THREE-POINT FIELD GOALS Most three-point field goals, career 398 - Mwadi Mabika 207 - Nikki Teasley 148 - DeLisha Milton-Jones

Most three-point field goals, season 70 - Nikki Teasley, 2003 68 - Nikki Teasley, 2004 64 - Mwadi Mabika, 2002

Most three-point field goals, game 7 - Mwadi Mabika, vs. Sacramento, June 18, 2006 6 - Nikki Teasley, vs. Detroit, September 9, 2004 Sidney Spencer, at Phoenix, July 20, 2007 5 - By many

Most consecutive games, three-point field goals made 33 - Nikki Teasley, June 5, 2004-May 31, 2005 16 - Mwadi Mabika, June 11-July 14, 2000 Mwadi Mabika, June 8-July 20, 2002 15 - Mwadi Mabika, July 20, 2000-June 5, 2001 Ukari Figgs, July 8-August 13, 2001

THREE-POINT FIELD GOAL ATTEMPTS Most three-point field goal attempts, career 1,209 - Mwadi Mabika 524 - Nikki Teasley 437 - DeLisha Milton-Jones

Most three-point field goal attempts, season 175 - Mwadi Mabika, 2002 165 - Nikki Teasley, 2003 Nikki Teasley, 2004 162 - Tina Thompson, 2010

Most three-point field goal attempts, game 11 - Mwadi Mabika, at Minnesota, July 1, 1999 (2 ot) Sophia Witherspoon, vs. Orlando, July 22, 2002 Mwadi Mabika, vs. Miami, July 30, 2002 Mwadi Mabika, vs. Houston, August 8, 2002 10 - By many

FREE THROW PERCENTAGE Highest free-throw percentage, career (Minimum 200 FT) .822 - Chamique Holdsclaw (217/264) .821 - Nikki Teasley (202/246) .802 - Mwadi Mabika (634/791)



INDIVIDUAL RECORDS

INDIVIDUAL RECORDS

Highest free-throw percentage, season (qualifiers) .894 - Betty Lennox, 2009 (59/66) .891 - Marie Ferdinand-Harris, 2008 (82/92) .889 - Mwadi Mabika, 2006 (56/63)

Most free throws made, none missed, game

14 - Lisa Leslie, vs. Minnesota, July 15, 2000
11 - Mwadi Mabika, at Portland, June 17, 2000
10 - Mwadi Mabika, at Portland, July 12, 2002 (ot) Mwadi Mabika, vs. Houston, July 18, 2003
DeLisha Milton-Jones, vs. Phoenix, July 24, 2003
Nikki Teasley, at Phoenix, August 8, 2003
Tina Thompson, at Seattle, May 16, 2010

Most free throw attempts, none made, game 4 - Sophia Witherspoon, at Miami, May 30, 2002 3 - Vedra Grgin Fonseca, at New York, June 24, 2001 Tamika Whitmore, at Houston, July 10, 2004 2 - By many

FREE THROWS MADE Most free throws made, career 1,477 - Lisa Leslie 669 - DeLisha Milton-Jones 634 - Mwadi Mabika

Most free throws made, season 169 - Lisa Leslie, 2000 158 - Lisa Leslie, 2006 146 - Lisa Leslie, 2004

Most free throws made, game 15 - Lisa Leslie, vs. Utah, August 4, 2002 14 - Lisa Leslie, vs. Minnesota, July 15, 2000 Lisa Leslie, vs. Washington, July 21, 2004 13 - Lisa Leslie, vs. San Antonio, September 1, 2004 Chamique Holdsclaw, at Washington, May 26, 2005

FREE THROW ATTEMPTS Most free throw attempts, career 2,125 - Lisa Leslie 854 - DeLisha Milton-Jones 791 - Mwadi Mabika

Most free throw attempts, season 243 - Lisa Leslie, 2006 205 - Lisa Leslie, 2000 Lisa Leslie, 2004 193 - Lisa Leslie, 2001

Most free throw attempts, game 19 - Lisa Leslie, vs. Utah, August 4, 2002 18 - Lisa Leslie, vs. Washington, July 21, 2004 16 - Lisa Leslie, at New York, June 25, 2000 Candace Parker, at Phoenix, May 17, 2008

REBOUNDS

Most rebounds, career 3,307 - Lisa Leslie 1,574 - DeLisha Milton-Jones 1,290 - Mwadi Mabika Highest average, rebounds per game, career (Minimum 100 games) 9.1 - Lisa Leslie (3307/363) 5.7 - DeLisha Milton-Jones (1574/276) 4.1 - Christi Thomas (586/144)

Most rebounds, season 336 - Lisa Leslie, 2004 323 - Lisa Leslie, 2006 322 - Lisa Leslie, 2002

Highest average, rebounds per game, season (qualifiers) 10.4 - Lisa Leslie, 2002 (322/31) 10.2 - Lisa Leslie, 1998 (285/28) 10.0 - Lisa Leslie, 2003 (231/23)

Most rebounds, game 21 - Lisa Leslie, vs. New York, June 19, 1998 Lisa Leslie, vs. Orlando, July 22, 2002 20 - Lisa Leslie, at Charlotte, June 20, 2004 (2 ot) 18 - Lisa Leslie, at Cleveland, June 12, 1999 Lisa Leslie, vs. Portland, June 3, 2002

Most games, 10+ rebounds, career 162 - Lisa Leslie 41 - Candace Parker 21 - DeLisha Milton-Jones

Most consecutive games, 10+ rebounds 12 - Candace Parker, August 30-June 4, 2010 7 - Lisa Leslie, August 22, 1997--June 21, 1998 Lisa Leslie, August 13, 2002-June 7, 2003 6 - Candace Parker, July 22-August 6, 2009

OFFENSIVE REBOUNDS Most offensive rebounds, career 882 - Lisa Leslie 494 - DeLisha Milton-Jones 306 - Mwadi Mabika

Highest average, offensive rebounds per game, career (Minimum 100 games) 2.4 - Lisa Leslie (882/363) 1.8 - DeLisha Milton-Jones (494/276) 1.3 - Christi Thomas (190/144)

Most offensive rebounds, season 88 - Lisa Leslie, 2001 86 - Chamique Holdsclaw, 2005 84 - Lisa Leslie, 2008 Candace Parker, 2008

Most offensive rebounds, game 10 - Latasha Byears, vs. Sacramento, July 25, 2001 8 - Lisa Leslie, at New York, June 24, 2001 Chamique Holdsclaw, at Charlotte, May 28, 2005 Candace Parker, at Phoenix, September 13, 2009 7 - By many

DEFENSIVE REBOUNDS Most defensive rebounds, career 2,425 - Lisa Leslie 1,080 - DeLisha Milton-Jones 984 - Mwadi Mabika Highest average, defensive rebounds per game, career (Minimum 100 games) 6.7 - Lisa Leslie (2425/363) 3.9 - DeLisha Milton-Jones (1080/276) 3.1 - Mwadi Mabika (984/319)

Most defensive rebounds, season 276 - Lisa Leslie, 2004 244 - Lisa Leslie, 2002 240 - Lisa Leslie, 2006

Most defensive rebounds, game 16 - Lisa Leslie, vs. New York, June 19, 1998 Lisa Leslie, vs. Orlando, July 22, 2002 15 - Lisa Leslie, vs. Portland, June 3, 2002 Lisa Leslie, vs. Minnesota, June 11, 2004 Lisa Leslie, at Charlotte, June 20, 2004 (2 ot) 14 - Lisa Leslie, at Minnesota, June 9, 2001 Lisa Leslie, vs. Connecticut, June 14, 2004 (ot) Candace Parker, at Indiana, May 29, 2008 (2 ot)

ASSISTS Most assists, career 874 - Lisa Leslie 769 - Tamecka Dixon 761 - Mwadi Mabika

Highest average, assists per game, career (Minimum 100 games) 5.3 - Nikki Teasley (631/119) 2.9 - Tamecka Dixon (769/263) 2.4 - Lisa Leslie (874/363)

Most assists, season 220 - Ticha Penicheiro, 2010 214 - Nikki Teasley, 2003 207 - Nikki Teasley, 2004

Highest average, assists per game, season (qualifiers) 6.9 - Ticha Penicheiro, 2010 (220/32) 6.3 - Nikki Teasley, 2003 (214/34) 6.1 - Nikki Teasley, 2004 (207/34)

Most assists, game 15 - Ticha Penicheiro, vs. Chicago, August 4, 2010 14 - Penny Toler, vs. Utah, August 14, 1998 13 - Nikki Teasley, at New York, June 14, 2003 Ticha Penicheiro, vs. Tulsa, July 20, 2010 (ot) Ticha Penicheiro, vs. Tulsa, August 6, 2010

Most games, 10+ assists, career 8 - Ticha Penicheiro Nikki Teasley 2 - Shannon Bobbitt Penny Toler 1 - Kiesha Brown Temeka Johnson

PERSONAL FOULS Most personal fouls, career 1,397 - Lisa Leslie 931 - DeLisha Milton-Jones 905 - Mwadi Mabika Most personal fouls, season 136 - Lisa Leslie, 1999 134 - Lisa Leslie, 2000 132 - Lisa Leslie, 2001

Most personal fouls, game 6 - by many

DISQUALIFICATIONS Most disqualifications, career 42 - Lisa Leslie 11 - DeLisha Milton-Jones 8 - Latasha Byears Mwadi Mabika

Highest percentage, games disqualified, career (Minimum 100 games) 11.6 - Lisa Leslie (42/363) 4.0 - DeLisha Milton-Jones (11/276) 2.8 - Christi Thomas (4/144)

Lowest percentage, games disqualified, career (Minimum 100 games) 0.00 - Nicky McCrimmon (0/125) 0.8 - Nikki Teasley (1/119) 1.9 - Jessica Moore (2/106)

Most consecutive games without disqualification, career 125 - Nicky McCrimmon, May 31, 2000-August 25, 2003 117 - Mwadi Mabika, July 31, 2003-August 4, 2007 113 - Nikki Teasley, June 11, 2002-July 19, 2005

Most disqualifications, season 7 - Lisa Leslie, 2000 Lisa Leslie, 2002 5 - Lisa Leslie, 2004 4 - By many

Fewest minutes, disqualified, game 11 - Lisa Leslie, vs. New York, July 1, 2008 13 - Jessica Moore, vs. Detroit, June 7, 2006 14 - Latasha Byears, vs. Phoenix, June 25, 2002 Lynn Pride, at Phoenix, August 8, 2003

STEALS Most steals, career 492 - Lisa Leslie 374 - DeLisha Milton-Jones 360 - Mwadi Mabika

Highest average, steals per game, career (Minimum 100 games) 1.3554- Lisa Leslie (492/363) 1.3551 - DeLisha Milton-Jones (374/276) 1.13 - Mwadi Mabika (360/319)

Most steals, season 67 - Lisa Leslie, 2005 58 - Mwadi Mabika, 2000 51 - Lisa Leslie, 2006



INDIVIDUAL RECORDS

Highest average, steals per game, season (gualifiers) 1.97 - Lisa Leslie, 2005 (67/34) 1.815- Tamecka Dixon, 1997 (49/27) 1.813- Mwadi Mabika, 2000 (58/32)

Most steals, game 6 - Lisa Leslie, vs. Cleveland, July 12, 1998 Lisa Leslie, at Utah, August 1, 1998 Penny Toler, vs. Washington, August 3, 1998 Mwadi Mabika, at Detroit, July 2, 1999 Lisa Leslie, vs. Utah, July 30, 1999 Latasha Byears, at Portland, July 28, 2001 Lisa Leslie, at Indiana, June 25, 2004

BLOCKED SHOTS Most blocked shots, career 822 - Lisa Leslie 209 - DeLisha Milton-Jones 150 - Candace Parker

Highest average, blocked shots per game, career (Minimum: 100 games) 2.26 - Lisa Leslie (822/363) 0.76 - DeLisha Milton-Jones (209/276) 0.44 - Christi Thomas (64/144)

Most blocked shots, season 98 - Lisa Leslie, 2004 97 - Lisa Leslie, 2008 90 - Lisa Leslie, 2002

Highest average, blocked shots per game, season (qualifiers) 2.94 - Lisa Leslie, 2008 (97/34) 2.90 - Lisa Leslie, 2002 (90/31) 2.88 - Lisa Leslie, 2004 (98/34)

Most blocked shots, game


10 - Lisa Leslie, vs. Detroit, September 9, 2004 8 - Lisa Leslie, vs. Sacramento, August 28, 2008 Lisa Leslie, vs. Minnesota, September 1, 2008
 Lisa Leslie, vs. Minnesota, September 1, 2008
 Lisa Leslie, at Utah, August 13, 2001 (ot) Lisa Leslie, vs. New York, May 25, 2002
 Lisa Leslie, at Charlotte, June 20, 2004 (2 ot) Lisa Leslie, vs. Minnesota, June 18, 2005

TURNOVERS

Most turnovers, career 1,193 - Lisa Leslie 686 - DeLisha Milton-Jones 547 - Tamecka Dixon

Most turnovers, season 126 - Lisa Leslie, 2006 119 - Lisa Leslie, 2008 110 - Lisa Leslie, 2004

Most turnovers, game 9 - Nikki Teasley, vs. Phoenix, July 15, 2003 (2 ot) Nikki Teasley, vs. Connecticut, June 14, 2004 (ot) Lisa Leslie, at Houston, July 25, 2006 Lisa Leslie, at Chicago, June 3, 2008 (ot) DeLisha Milton-Jones, at Minnesota, June 10, 2009 Betty Lennox, at Seattle, July 22, 2009 (3 ot) 8 - Lisa Leslie, at Detroit, June 26, 2001 (ot) Mwadi Mabika, vs. Sacramento, June 5, 2003 Lisa Leslie, at Sacramento, June 3, 2004 DeLisha Milton-Jones, vs. Connecticut, June 14, 2004 (ot) Tamecka Dixon, vs. Detroit, September 9, 2004 Lisa Leslie, at Seattle, July 30, 2006 DeLisha Milton-Jones, at San Antonio, July 18, 2010





CELL:

OPPONENTS

0-3 2-1 2-4

4-1 3-2 7-3

OPPONENTS

ATLANDA DREAM 225 PEACHTREE NE, SUITE 2400 ATLANTA, GA 30303 P: 877 977 7729 F: 678 510 7489

WWW.ATLANTADREAM.NET

TONYA ALLEYNE DIRECTOR, MEDIA RELATIONS TONYA.ALLEYNE@ATLANTADREAM.NET OFFICE: 678 510 7397 CELL: 404 693 5181

SPRAGUE PAYNTER DIRECTOR, PR/CR SPRAGUE.PAYNTER@ATLANTADREAM.NET OFFICE: 678 510 7396

404 561 0421

2011 MATCHUPS	2010 RESUL	TS	ALL TIME
7/28@ATLANTA	HOME	0-1	HOME
8/16	AWAY	0-1	AWAY
	OVERALL	0-2	OVERALL



CONNECTICUT SUN 1 MOHEGAN SUN BOULEVARD UNCASVILLE, CT 06382 P: 860 862 4000 F: 860 862 1420

WWW.CONNECTICUTSUN.COM

BILL TAVARES BTAVARES@CONNECTICUTSUN.COM MEDIA RELATIONS MANAGER OFFICE: 860 862 4073 CELL: 860 961 0240

JEN HILDEBRAND PUBLICIST JHILDEBRAND@CONNECTICUTSUN.COM OFFICE: 860 862 4087 CELL: 860 961 2245

2011 MATCHUPS	2010 RESUL	TS	ALL TIME	
6/28 @ CONNECTICUT	HOME	0-1	HOME	8-4
8/3/2011	AWAY	1-0	AWAY	4-6
	OVERALL	1-1	OVERALL	12-10



010 RESUL	TS	ALL TIME	
IOME	0-1	HOME	8-4
WAY	1-0	AWAY	4-6
VERALL	1-1	OVERALL	12-1

CHICAGO SKY 20 W. KINZIE ST. SUITE 1000 CHICAGO, IL 60610 P: 312 828 9550 F: 312 828 9979

WWW.CHICAGOSKY.NET

WILL STEINBERG DIRECTOR, MEDIA RELATIONS WSTEINBER@CHICAGOSKY.NET OFFICE: 312 994 5984 CELL: 847 840 4867

MICHELLE HENSTOCK VICE PRESIDENT OF OPERATIONS MHENSTOCK@CHICAGOSKY.NET OFFICE: 312 994 5984 CELL: 606 776 1122

2011 MATCHUPS	2010 RESUL	TS	ALL TIME
7/30 @ CHICAGO	HOME	1-0	HOME
9/10	AWAY	0-1	AWAY
	OVERALL	1-1	OVERALL



INDIANA FEVER 125 S. PENNSYLVANIA STREET INDIANAPOLIS, IN 46204 P: 317 917 2954

F: 317 917 2599

WWW.FEVERBASKETBALL.COM

KEVIN MESSENGER DIRECTOR, MEDIA RELATIONS KMESSENGER@PACERS.COM OFFICE: 317 917 2844 CELL: 317 370 3437

TIM EDWARDS MEDIA RELATIONS ASSISTANT TEDWARDS@PACERS.COM OFFICE: 317 917 2853 CELL: 317 253 3446

2011 MATCHUPS	2010 RESUL	TS	ALL TIME	
7/31 @ INDIANA	HOME	0-1	HOME	8-2
8/18/2011	AWAY	0-1	AWAY	4-5
	OVERALL	0-2	OVERALL	12-7





OPPONENTS

18-3

15-6

33-9

18-8 14-12 32-20

OPPONENTS

MINNESOTA LYNX TARGET CENTER 600 FIRST AVENUE NORTH MINNEAPOLIS, MN 55403 P: 612 673 1600 F: 612 673 8367

WWW.LYNXBASKETBALL.COM

AARON SEEHUSEN MANAGER SEEHUSEN@LYNXBASKETBALL.COM OFFICE: 612 673 1602 CELL: 763 350 5550



2011 MATCHUPS	2010 RESULTS		ALL TIME
6/3/2011	HOME 2-0		HOME
7/26 @ MINNESOTA	AWAY	2-0	AWAY
8/7/2011	OVERALL	4-0	OVERALL
8/20 @ MINNESOTA			

2011 MATCHUPS	2010 RESUI	TS	ALL TIME	
6/21/2011	HOME	0-1	HOME	7-
6/26 @ NEW YORK	AWAY	0-1	AWAY	6-
	OVERALL	0-2	OVERALL	13



	2010 RESULTS		ALL TIME	
	HOME	0-1	HOME	7-7
RK	AWAY	0-1	AWAY	6-9
	OVERALL	0-2	OVERALL	13-16

PHOENIX MERCURY US AIRWAYS CENTER 201 E. JEFFERSON ST. PHOENIX, AZ 85004 P: 602 514 8333 F: 602 514 8303

WWW.PHOENIXMERCURY.COM

BRET BUCHARD BASKETBALL COMMUNICATIONS MANAGER BBURCHARD@PHOENIXMERCURY.COM OFFICE: 602 514 8305 CELL: 602 904 3751

LESLEY FACTOR PR/CR DIRECTOR LFACTOR@PHOENIXMERCURY.COM OFFICE: 602 514 8370

CELL: 480 225 5335

2011 MATCHUPS	2010 RESULTS		ALL TIME
6/10/2011	HOME	1-2	HOME
7/5 @ PHOENIX	AWAY	0-2	AWAY
8/12/2011	OVERALL	1-4	OVERALL
9/3 @ PHOENIX			



SEATTLE STORM 3421 THORNDYKE AVE. WEST SEATTLE, WA 98119 P: 206 217 9622 F: 206 281 5817

NEW YORK LIBERTY

PRUDENTIAL CENTER

NEWARK, NJ 07102

WWW.NYLIBERTY.COM

VP, BUSINESS PUBLIC AFFAIRS

STACEY.ESCUDERO@THEGARDEN.COM

212 465 5902

917 572 2534

STACEY ESCUDERO

OFFICE:

CELL:

P: 973 757 6500

F: 212 465 6250

WWW.STORM.WNBA.COM

CARRIE KRUEGER PUBLIC RELATIONS MANAGER CKRUEGER@STORMBASKETBALL.COM OFFICE: 206 272 2706

CELL: 206 617 0609

2011 MATCHUPS	2010 RESUL	TS	ALL TIME	
6/19/2011	HOME	0-2	HOME	1
7/9 @ SEATTLE	AWAY	0-3	AWAY	1
8/28 @ SEATTLE	OVERALL	0-5	OVERALL	18
8/30/2011				



ALL TIME	
HOME	11-8
AWAY	17-14
OVERALL	18-22



OPPONENTS

19-7

13-12

32-19

OPPONENTS

SAN ANTONIO SILVER STARS ONE AT&T CENTER SAN ANTONIO, TX 78219 P: 210 444 5000 F: 210 444 5003

WWW.SASILVERSTARS.COM

LINDSEY CAMPBELL PUBLIC RELATIONS MANAGER LCAMPBELL@ATTCENTER.COM OFFICE: 210 444 5738 CELL: 210 998 9000



2011 MATCHUPS	2010 RESULTS		ALL TIME
6/24 @ SAN ANTONIO	HOME	1-1	HOME
7/12 @ SAN ANTONIO	AWAY	0-2	AWAY
7/18	OVERALL	1-3	OVERALL
9/6			

2010 RESULTS

2-0

2-0

4-0

HOME

AWAY

OVERALL

WASHINGTON MYSTICS 601 F STREET NW WASHINGTON DC, 20004 P: 202 527 7540 F: 202 527 7539

WWW.WNBA.COM/MYSTICS

KETSIA COLIMON DIRECTOR KCOLIMON@MONUMENTALSPORTS.COM OFFICE: 202 527 7535 CELL: 571 235 6305

2011 MATCHUPS	2010 RESUL	TS	ALL TIME	
7/17/2011	HOME	1-0	HOME	9-3
8/23 @ WASHINGTON	AWAY	0-1	AWAY	8-5
	OVERALL	1-1	OVERALL	17-8



TULSA SHOCK
WILLIAMS CENTER TOWER ONE
ONE WEST THIRD STREET
SUITE 1100
TULSA, OK 74103
P: 918 894 4674
F: 918 894 4671

WWW.TULSASHOCK.NET

PARDEEP TOOR MEDIA AND CR MANAGER OFFICE: 918 949 9786 CELL: 312 576 1120

2011 MATCHUPS 7/15 @ TULSA 8/9/2011 8/21 @ TULSA 8/26/2011 9/9/2011 ALL TIME HOME AWAY OVERALL

9-3

7-7

16-10






ALL-TIME ROSTER

Erin Alexander	1998
Marlies Askamp	2002
Sherill Baker	2007
Nina Bjedov	1999
Octavia Blue	1998
Shannon Bobbitt	2008-09
Kiesha Brown	2007-08
Heidi Burge	1997
5	
Linda Burgess	1997
Latasha Byears	2001-03
Daedra Charles	1997
Monique Coker	2004
Katrina Colleton	1997-98
Edniesha Curry	2005
Brandi Davis	2006
Erika de Souza	2002
Tamecka Dixon	1997-05
Margo Dydek	2008
Allison Feaster	1998-2000
Marie Ferdinand-Harris	2008-10
Marta Fernandez	2007
Ukari Figgs	1999-2001
Tye'sha Fluker	2007
La'Keshia Frett	1999-00
Katryna Gaither	2002
Travesa Gant	1997
Kim Gessia	1997
J	
Jennifer Gillom	2003
Kamela Gissendanner	2008
Vedrana Grgin-Fonseca	2000-02
Gordana Grubin	1999, 2005
	,
Zheng Haixia	1997-98
Vicki Hall	2002
Kristi Harrower	2009
Vanessa Hayden	2009
Ebony Hoffman	2011-present
	•
Chamique Holdsclaw	2005-07
Amber Jacobs	2008
Chandra Johnson	2003
Temeka Johnson	2006-08
Natasha Lacy	2011-present
,	
Jantel Lavender	2011 -present
Betty Lennox	2009-10
Lisa Leslie	1997-06, 08-09
Nicole Levandusky	2001
Doneeka Lewis	2004-06
Mwadi Mabika	1997-07
INIMAUI INADIKA	1997-07

Laura Macchi	2004-05
Clarisse Machanguana	1999-00
Rhonda Mapp	2001, 2003
Raffaella Masciadri	2004-05, 2008
Nicky McCrimmon	2000-03
Pamela McGee	1998
Taj McWilliams-Franklin	2007
DeLisha Milton-Jones	1999-04, 08-present
Chanel Mokango	2010-present
Jessica Moore	2005-08
Loree Moore	2011-present
Tamara Moore	2006
Jenny Mowe	2003
Emmeline Ndongue	2006
Marlous Nieuwveen	2005
Jenna O'Hea	2011-present
Murriel Page	2006-08
Courtney Paris	2011
Candace Parker	2008-present
Ticha Penicheiro	2010-present
Lynn Pride	2003
LaToya Pringle	2011-present
Noelle Quinn	2009-present
Michelle Reed	1998
Andrea Riley	2010
Eugenia Rycraw	1998
Paige Sauer	2000
Sidney Spencer	2007-08
Tiffany Stansbury	2006, 2010
Nikki Teasley	2002-05
Christi Thomas	2004-08
LaToya Thomas	2007
Tina Thompson	2009-present
Iciss Tillis	2007
Penny Toler	1997-99
Kristi Toliver	2010-present
Mfon Udoka	2004
Alexandra Van Embricqs	1998
Dalivorka Vilipic	2006
Teresa Weatherspoon	2004
Tamika Whitmore	2004-05
Jamila Wideman	1997-98
Shaquala Williams	2003
Lisa Willis	2006-07
Wendi Willits	2001
Lindsay Wisdom-Hylton	2009-present
Sophia Witherspoon	2002-03





HISTORY

League: Women's National Basketball Association League Office: 645 Fifth Ave; New York, NY 10022; (212) 688-WNBA (9622)

> EASTERN CONFERENCE Atlanta Dream Chicago Sky Connecticut Sun Indiana Fever New York Liberty Washington Mystics

WESTERN CONFERENCE

Los Angeles Sparks Minnesota Lynx Phoenix Mercury San Antonio Silver Stars Seattle Storm Tulsa Shock

History: On April 24, 1996, women's basketball announced "We Got Next" as the NBA Board of Governors approved the concept of a Women's National Basketball Association (WNBA) to begin play in June 1997.

Since that day in 1996, there have been many firsts for the WNBA: Val Ackerman -- the first president of the WNBA Sheryl Swoopes -- the first player signed to the WNBA Cynthia Cooper -- the league's first Most Valuable Player Houston Comets -- the first WNBA Champions Lisa Leslie -- the first WNBA player to dunk (7/30/02 vs. Miami) Lauren Jackson -- the first international player to win MVP (2007) Candace Parker -- the first rookie to earn the league's MVP honor (2008) Sylvia Fowles -- the first goaltending call (6/3/2008 vs. LA)

The inaugural WNBA season tipped off on June 21, 1997, with the New York Liberty taking on the Los Angeles Sparks at the Great Western Forum in Inglewood, Calif. A crowd of 14,284 watched as Sparks guard Penny Toler scored the first basket in WNBA history. The Liberty defeated the Sparks, 67-57.

A Growing Game: The influence of the WNBA can be seen in the explosive growth of organized women's basketball over the past 14 seasons. An estimated 100 million women play basketball worldwide, and the league reflects this trend, featuring 20 international players from 13 countries and territories at the end of the 2010 season. Female AAU youth basketball participation has increased 277 percent since 1991 (from 28,840 to 108,758 players). Female high school basketball participation has increased 17 percent since 1991 (from 387,802 to 456,967 players). And female NCAA basketball participation has increased 43 percent since 1991 (from 10,551 to 15,096 players). Key Personnel:Laurel Richie – President Renee Brown – Chief of Basketball Operations and Player Relations Christine Godleski – Chief Operating Officer Jamin Dershowitz – General Counsel Dee Kantner – Supervisor of Officials Hilary Shaev – Vice President, Marketing

Key Players: Top veterans: Seimone Augustus (Lynx), Alana Beard (Mystics), Sue Bird (Storm), Swin Cash (Storm), Iziane Castro Marques (Dream), Tamika Catchings (Fever), Katie Douglas (Fever), Candice Dupree (Mercury), Sylvia Fowles (Sky), Becky Hammon (Silver Stars), Lauren Jackson (Storm), Asjha Jones (Sun), Crystal Langhorne (Mystics), Kara Lawson (Sun), Angel McCoughtry (Dream), Candace Parker (Sparks), Cappie Pondexter (Liberty), Sheryl Swoopes (Shock), Diana Taurasi (Mercury), Tina Thompson (Sparks), Lindsay Whalen (Lynx), Sophia Young (Silver Stars).

Rising young stars: Tina Charles (Sun), Epiphanny Prince (Sky), Monica Wright (Lynx), Jayne Appel (Silver Stars), Leilani Mitchell (Liberty), DeWanna Bonner (Mercury), Essence Carson (Liberty), Lindsey Harding (Dream), Renee Montgomery (Sun), Candice Wiggins (Lynx)

HISTORY

Ball size: 28.5" (high school and NCAA women's) 3-point line: 20'6 1/4" (International) Length of game: Four 10-minute guarters

Key Stats:

All-Star Game: The San Antonio Silver Stars and the AT&T Center will host the 2011 WNBA All-Star Game in San Antonio on Saturday, July 23, 2011.

In place of the All-Star Game last season, the league hosted a special event, "WNBA vs. USA Basketball: The Stars at the Sun" at Mohegan Sun Arena in Uncasville Conn. on July 10, 2010. The event showcased the world's best female basketball players under one roof and helped the USA Basketball Women's National Team prepare for the upcoming FIBA World Championship that fall. The USAB squad, featuring 10 WNBA players and one collegian, defeated a team of WNBA stars 99-72. Sylvia Fowles of the Chicago Sky and playing for USAB, earned game MVP honors. University of Connecticut's Geno Auriemma coached the U.S. squad while Seattle Storm Head Coach Brian Agler led the WNBA team.

The first WNBA All-Star Game was held in New York at Madison Square Garden in 1999. The Garden also hosted the event in 2003 and in 2006. Washington's Verizon Center (2002, 2007) is the other venue to host the game multiple times. Other All-Star Games were played in Phoenix (2000), Orlando (2001) and at the Mohegan Sun Arena in Uncasville, Conn. (2009). Due to the Olympics, no All-Star Game was held in 2004 and 2008, although Radio City Music Hall in New York City was the site of an exhibition game on August 5, 2004, as the U.S. National Team, comprised mainly of WNBA greats, faced a squad of WNBA All-Stars in "WNBA vs. USA Basketball: The Game at Radio City"

Inspiring Coach: The Inspiring Coach Award is an annual honor introduced in 2007 to recognize coaches who have positively influenced athletes across numerous levels and whose achievements leave an indelible mark on sports as a whole. The University of Connecticut's Geno Auriemma earned the honor in 2010 for his profound impact on female athletes and his demonstrated commitment, passion, and dedication to work, family, and community. Previous winners include Pat Summit, Kay Yow, and Jody Conradt.

Inspiring Women: The Inspiring Woman Award is an annual honor that celebrates an individual who, on a daily basis, demonstrates her ability to inspire others through her commitment, passion and dedication to work, family, and community. Past honorees include U.S. Ambassador to the United Nations Susan Rice (2010), Emmy-award winning journalist Cokie Roberts (2009), Good Morning America's Robin Roberts (2008), Secretary of State Condoleezza Rice (2007), and the WNBA All-Decade Team (2006).

Dawn Staley Award: The Dawn Staley Community Leadership Award was announced in 2006 and is now presented annually to the player who best exemplifies the characteristics of a leader in the community and reflects Staley's contagious leadership, spirit, charitable efforts and love for the game. Winners include Chamique Holdsclaw (2009), Tamika Raymond (2008), and Tamika Catchings (2007). A member of the WNBA's All-Decade Team, Staley, who retired following the 2006 season, established herself as one of the greatest ambassadors in women's basketball history, while also demonstrating outstanding leadership qualities as a coach on the collegiate level and as a philanthropist and humanitarian.

Marketing: The WNBA maintains marketing, promotional, and media partnerships with a variety of top companies, each with varying levels of activation and integration in league operations.

Marketing and Promotional Partners: adidas, American Express, Bacardi, BBVA, CieAura, Coca-Cola, EA, Gatorade, General Mills/ Wheaties, Hayworth, HP, InterContinental Hotels Group (IHG) Hotels, Jamba Juice, NewTek, Nike, Panasonic, Pepperidge Farm, Russell Athletic, Sanofi Aventis, Sanofi Pasteur, Spalding, T-Mobile

Media Partners: USA Today, Parenting Group, Essence, Heart & Soul

The WNBA's marketing partners utilize the league to support women's sports and reach its strong fanbase of women, families, and young girls through advertising in WNBA nationally televised games, national promotions, player endorsements, and special events.

The WNBA has an extensive, highly integrated relationship with adidas. The sporting goods and apparel giant not only serves as the official outfitter of the WNBA – having unveiled new uniforms across the league in 2007 and again in 2011 – but also served as the presenter of the WNBA Draft since 2007. In 2008 adidas became the first-ever presenting partner of the WNBA's entire postseason,

WNBA CARES



WNBA Cares League & Marketing Programs Overview

Through WNBA Cares, our teams, players and partners are deeply committed to creating programs that improve the quality of life for all people, with a special emphasis on education, youth and family development and health and wellness.

NBA/WNBA FIT

The NBA/WNBA FIT platform is the league's comprehensive health and wellness program that encourages physical activity and healthy living for children and families through grassroots programs and events, and products related to health, fitness, nutrition and self-esteem. In cooperation with well-established health and wellness organizations, NBA/WNBA FIT informs, educates and engages children and families in healthy living practices.

WNBA GREEN

The WNBA is committed to a long-term environmental plan through the implementation of sustainable business practices and procedures that decrease the league's carbon footprint and contribute to a clean, healthy environment. The WNBA Greening Initiative is an innovative program designed to reduce the environmental impact of the league's operations and events.

BREAST HEALTH AWARENESS

The WNBA Breast Health Awareness program has focused on generating awareness and educating women about breast cancer in addition to raising funds for the initiative.

WNBA READ TO ACHIEVE

The Read to Achieve campaign is a program that values reading and on-line literacy and encourages families and adults to read regularly with young children. The program includes special reading time-outs, the donation of books and literacy materials to schools and community based organizations.

DRIBBLE TO STOP DIABETES

Launched in January 2011, the 'Dribble to Stop Diabetes' campaign raises awareness of the American Diabetes Association's "Stop Diabetes" movement and addresses an important piece of diabetes care and prevention – physical

> fitness. The program will be aimed at using the simple and fun activity of dribbling a basketball as a way to promote healthy, active lifestyles and diabetes awareness, prevention and management during in-arena team nights.

VACCINES FOR TEENS

Launched in February 2009, Vaccines for Teens is a national multimedia campaign designed to educate teens and their parents about the importance of vaccination against meningitis, flu and pertussis. Press events are hosted by

WNBA teams and joined by the Society of Adolescent Health and Medicine, sanofi pasteur and the NBA league office (including NBA Legend Bob Lanier). WNBA Legend Lisa Leslie is a campaign spokesperson.

JAMBA JUICE

Cares

In partnership with Jamba Juice, WNBA FIT will highlight both companies' commitment to promoting fitness/healthy nutrition through joint promotional activities with WNBA teams.

COKE LIVE POSITIVELY CLINICS

In partnership with Coke, WNBA Cares will host five (5) WNBA FIT Live Positively Clinics in priority markets. These fitness clinics will be led by Players or Legends, for more than 75 youth.



April 24, 1996: Women's basketball announces "We Got Next" as the NBA Board of Governors approves the concept of a WNBA.

August 7, 1996: Val Ackerman is named first president of the WNBA.

October 23, 1996 : Houston Comets forward Sheryl Swoopes becomes the first player signed by the WNBA.

October 30, 1996: WNBA announces eight teams to compete in the inaugural season – Charlotte, Cleveland, Houston, Los Angeles, New York, Phoenix, Sacramento and Utah.

January 22, 1997: The league's first 16 players are allocated to teams, an elite group comprised of Olympians and collegiate stars.

April 19, 1997: WNBA and Spalding introduce the league's official orangeand-oatmeal game ball during WNBA Pre-Draft Camp at Disney's Wide World of Sports complex in Orlando.

April 28, 1997: Tina Thompson is the first No. 1 draft pick, selected by the Houston Comets in the inaugural WNBA Draft.

June 21, 1997: The New York Liberty and the Los Angeles Sparks tip-off the first WNBA game at the Great Western Forum in Los Angeles. Sparks guard Penny Toler scores the league's first basket at 19:01. New York wins 67-57.

June 23, 1997: Utah Starzz becomes first team to pass the 100-point mark in a 102-89 victory over the Los Angeles Sparks.

July 2, 1997: New York Liberty center Rebecca Lobo wins her 100th consecutive personal victory when the Liberty defeat the Houston Comets 70-67. Winning streak comprises Lobo's 35-0 senior season at the University of Connecticut, 60-0 as member of U.S. Olympic Team and 5-0 as a member of the Liberty. The streak ends at 102.

August 30, 1997: The Houston Comets become the first WNBA Champions, employing the unstoppable Cynthia Cooper and a suffocating defense for a 65-51 victory over the New York Liberty at The Summit.

October 1, 1997: The WNBA announces that franchises in Detroit and Washington will join the fold as expansion teams for the 1998 season.

April 22, 1998: The league announces the addition of expansion teams in Orlando and Minnesota for the 1999 season, bringing the total number of teams to 12.

June 19, 1998: Los Angeles Sparks center Lisa Leslie sets a WNBA record by pulling down 21 rebounds in the Sparks' victory over the New York Liberty.

June 21, 1998: Lisa Leslie notches her seventh-straight double-double, setting a WNBA record.

July 18, 1998: Houston's Cynthia Cooper becomes the first player to reach 1,000 points during Comets' 75-44 rout of the Sacramento Monarchs.

July 29, 1998: Sacramento Monarchs guard Ticha Penicheiro dishes out 16 assists in a 75-67 loss vs. the Cleveland Rockers to set a WNBA record.

August 29, 1998: In Game 2 of the WNBA Finals, the Houston Comets, trailing the Phoenix Mercury 1-0 in the best-of-three series, erases a 12-point deficit in the final 7:24 to force overtime. Houston wins the series and claims its second of four titles.

April 29, 1999: The WNBA and WNBPA reaches final accord as the league's first Collective Bargaining Agreement is signed. June 7, 1999: WNBA announces the addition of four expansion teams for the 2000 season – Indiana, Miami, Portland and Seattle. The WNBA family now includes 16 teams.

June 29, 1999: The Sacramento Monarchs and the Minnesota Lynx combine for a WNBA-record 21 threepointers (10 by Sacramento, 11 by Minnesota) in the Monarchs' 86-72 victory over the Lynx.

July 14, 1999: Whitney Houston sings the National Anthem in front of an electrified crowd on hand at Madison Square Garden to witness the Inaugural WNBA All-Star Game. The West defeats the East 79-61 and Lisa Leslie is named MVP.

July 27, 1999: Sheryl Swoopes records the WNBA's first triple-double with 15 points, 14 rebounds and 10 assists in an 85-46 win over Detroit at the Compaq Center.

September 4, 1999: New York Liberty guard Teresa Weatherspoon nails a shot from beyond the midcourt line with 2.4 seconds remaining to give the Liberty a 68-67 victory over the Houston Comets in Game 2 of the WNBA Finals. The shot sends the series to a decisive Game 3, which the Comets win to claim their third straight WNBA title.

June 7, 2000: Cleveland Rockers forward Eva Nemcova ends her recordstreak of 66 consecutive free throws with a miss against Orlando. Nemcova did not miss from the foul line from June 14, 1999 to June 5, 2000.

July 17, 2000: The West defeats the East 73-61 at the 2000 WNBA All-Star Game, hosted by the Phoenix Mercury at America West Arena. Houston's Tina Thompson captures MVP honors.

August 25, 2000: Cleveland Rockers guard Suzie McConnell Serio is named the recipient of the first Kim Perrot Sportsmanship Award presented by American General, named in honor of Houston's Kim Perrot, who died of cancer in 1999.

August 26, 2000: Cynthia Cooper turns in a clutch performance to earn her fourth WNBA Finals MVP as the Houston Comets claim fourth straight title by defeating the New York Liberty. In Game 1 at Madison Square Garden, Cooper converts a crucial three-point play with 25.4 seconds remaining to push the Comets' lead to five. In Game 2, she scores six of her 25 points in overtime and nine of Houston's final 18 points. It marks Cooper's last appearance in the WNBA Finals. She retires as the WNBA's all-time scoring leader.

June 2, 2001: Houston's Van Chancellor becomes first WNBA coach to record 100 victories as the Comets defeat the Detroit Shock 74-73.

June 7, 2001: Utah Starzz center Margo Dydek records the WNBA's second triple-double, setting a league record for blocked shots in the process as her 12 points, 11 rebounds and 10 blocks leads Utah to an 82-79 win over Orlando.

July 3, 2001: Washington and Seattle battle through quadruple overtime – the longest game in WNBA history – before the Mystics edge the Storm 72-69.

July 7, 2001: Minnesota Lynx guard Katie Smith sets the WNBA singlegame scoring record with a 46-point performance, including six threepointers, in a 100-95 overtime loss to Los Angeles.

July 14, 2001: The West wins the 2001 WNBA All-Star Game in Orlando, defeating the East 80-72. Lisa Leslie earns her second All-Star MVP award.

July 30, 2001: Lisa Leslie scores her 2,538th point to become the WNBA's career scoring leader, surpassing Cynthia Cooper.

August 10, 2001: Katie Smith scores 22 points in Minnesota's 65-51 win over Seattle to break the WNBA single-season scoring record of 686 points set by Cynthia Cooper in 1999.

August 11, 2001: Los Angeles becomes the first team to go undefeated at home for an entire season, finishing 16-0 at the STAPLES Center.

August 27, 2001: The Charlotte Sting, after dropping the opener of the Eastern Conference Finals at home, go into Madison Square Garden and take both games against the Liberty to derail New York's hopes of making a third consecutive trip to the WNBA Finals. Charlotte advances to the Finals after a 1-10 season start.

September 1, 2001: The Los Angeles Sparks claim their first WNBA Championship to give the city of Los Angeles a sweep of professional basketball titles in 2001. Lisa Leslie becomes the first WNBA player to capture all three MVP awards in the same season, joining NBA greats Shaquille O'Neal, Michael Jordan and Willis Reed as the only pro hoopsters to accomplish this feat.

Sparks coach Michael Cooper becomes the first person to claim NBA and WNBA titles, having won five championships as a player with the Lakers.

September 1, 2001: The WNBA welcomes its 10 millionth fan prior to Game 2 of the WNBA Finals at the STAPLES Center.

November 13, 2001: The Seattle Storm win the first pick in the 2002 WNBA Draft in the inaugural WNBA Draft Lottery.

June 4, 2002: Katie Smith becomes the WNBA's all-time career leader for three-pointers (233), surpassing Cynthia Cooper (232). June 5, 2002: Teresa Weatherspoon becomes the first WNBA player to record 1,000 assists during the Liberty's 60-59 victory over the Detroit Shock at Madison Square Garden.

June 8, 2002: The Orlando Miracle and the Cleveland Rockers square off for the longest game in WNBA history. The Miracle claims a 103-99 victory in the 2:57 contest that spans three overtime periods.

June 22, 2002: Utah Starzz forward Natalie Williams records the first 20/20 performance in WNBA history when she scores 22 points and grabs 20 rebounds in Utah's 77-61 win over the Sacramento Monarchs at ARCO Arena.

July 15, 2002: The West earns its fourth straight victory in the 2002 WNBA All-Star Game in Washington, D.C., edging the East 81-76. Lisa Leslie takes All-Star MVP honors for the second straight year and third time in her career.

July 22, 2002: Lisa Leslie becomes the first WNBA player to record 3,000 points during the Sparks' 92-84 victory over Orlando at the STAPLES Center. Leslie records 24 points and 21 rebounds (tying the league record she set on 6/19/98) in the victory.

July 30, 2002: Lisa Leslie becomes the first WNBA player to dunk in a game when she throws down a one-handed breakaway layup with 4:44 remaining in the first half in Los Angeles' 82-73 loss to Miami at the STAPLES Center.

August 9, 2002: Margo Dydek becomes the first WNBA player to record 500 career blocks.

August 15, 2002: Washington Mystics forward Chamique Holdsclaw becomes the first player to lead the league in both scoring (19.9 ppg) and rebounding (11.6 rpg) in a single season.

August 29, 2002: Los Angeles Sparks

WNBA TIMELINE



WNBA TIMELINE

rookie guard Nikki Teasley nails the game-winning shot in the waning seconds of Game 2 of the WNBA Finals to give the Sparks their second consecutive WNBA Championship, defeating the New York Liberty.

Lisa Leslie earns WNBA Finals MVP honors for the second straight year.

October 8, 2002: The NBA Board of Governors votes to restructure the WNBA to allow individual team ownership, to allow teams to be owned by non-NBA owners and to be located in non-NBA markets.

October 21, 2002: The WNBA announces that the Miracle will be relocated from Orlando to a city to be designated by the WNBA.

November 27, 2002: The Miami Heat organization elects not to assume ownership of the Sol.

December 5, 2002: The WNBA announces that the Utah Starzz will relocate to San Antonio for the 2003 season.

December 30, 2002: The Portland Trailblazers organization elects not to assume ownership of the Fire.

January 10, 2003: San Antonio announces "Silver Stars" as its official team name.

January 28, 2003: The Connecticut Sun join the WNBA for 2003, as the Mohegan Tribe of Indians become the first non-NBA owner in league history. The Orlando Miracle become the Connecticut Sun.

April 24, 2003: The WNBA holds the second annual Draft Lottery and a Dispersal Draft to disseminate players from the Miami Sol and Portland Fire. The Cleveland Rockers win the lottery, while the Detroit Shock make Ruth Riley, formerly of the Sol, the first selection in

the Dispersal Draft.

April 25, 2003: At 3 a.m., the WNBA and the WNBAPA sign the league's second Collective Bargaining Agreement. The agreement is for four years, with a league option for a fifth, and gives WNBA players the first free agency rights in the history of women's professional team sports.

April 25, 2003: The league holds the 2003 WNBA Draft, and Cleveland takes Mississippi State's LaToya Thomas as the first overall pick.

May 23, 2003: Chamique Holdsclaw breaks the WNBA record for rebounds in a game grabbing 24 in the Washington Mystics season-opening win over the Charlotte Sting. She also added 22 points and become the first WNBA player to record two 20-point, 20-rebound performances in a career.

June 7, 2003: Seattle Storm center Lauren Jackson becomes the youngest player in WNBA history to reach the 1,000 point milestone at age 22.

June 10, 2003: Minnesota's Katie Smith becomes the first WNBA player to record 300 three-point field goals in her career.

July 12, 2003: The West captures its fifth straight WNBA All-Star victory at New York's Madison Square Garden by defeating the East All-Stars 84-75, while Los Angeles's Nikki Teasley earns MVP honors.

August 25, 2003: Nikki Teasley finishes the year averaging 11.5 points, 6.3 assists, and 5.1 rebounds becoming the first player in WNBA history to average more than ten points, five assists, and five rebounds in a season.

September 14, 2003: Seattle's Lauren Jackson becomes the first international player to win the WNBA's Most Valuable Player award. September 16, 2003: The Detroit Shock win their first WNBA title against the Los Angeles Sparks in front of a sell-out crowd and record attendance of 22,076.

Detroit's Ruth Riley records a career high 27 points in Game Three and earns the series MVP. **September 23, 2003:** Rebecca Lobo, one of three original WNBA players, (together with Sheryl Swoopes and Lisa Leslie) signed by the league, retires after a seven-year career.

December 3, 2003: The Phoenix Mercury win the first pick in the WNBA Draft in the 2004 WNBA Draft Lottery.

December 17, 2003: The Board of Governors announces three rules changes. The three-point line moves from 19'9" to 20'6¼", and the lane is widened from 12' to the NBA width of 16'. The 30-second shot clock resets to 20 seconds (as opposed to 30 seconds under the previous rule) when a defensive foul or other defensive violation occurs with less than 20 seconds remaining on the shot clock.

January 6, 2004: The WNBA holds a Dispersal Draft to disseminate the players from the Cleveland Rockers. The Phoenix Mercury select forward Penny Taylor with the first overall selection.

April 17, 2004: The league holds the 2004 WNBA Draft, and Phoenix takes the University of Connecticut's Diana Taurasi as the #1 overall pick.

June 17, 2004: Ticha Penicheiro passes Teresa Weatherspoon to take over the number one spot in career assists.

July 29, 2004: Lisa Leslie scores her 4,000th career point and becomes the first WNBA player to reach the milestone.

August 2-31, 2004: The WNBA stops play to give players the opportunity to

compete in the 2004 Olympic Games in Athens, Greece.

August 5, 2004: USA Basketball defeats the WNBA All-Stars 74-58 as the two teams face-off in the historic game at Radio City Music Hall in New York City. The game was a send off for the US Women's National Team as they prepared to compete in the 2004 Olympic Games in Athens. eptember 10, 2004: Lisa Leslie records the WNBA's third triple-double, tying Margo Dydek's record for blocked shots in the process as her 29 points, 15 rebounds and 10 blocked shots leads Los Angeles to an 81-63 victory over the Detroit Shock.

October 12, 2004: The Seattle Storm win their first WNBA title against the Connecticut Sun before a sell-out crowd of 17,072. For the first time in WNBA history, all three games of the WNBA Finals were sell-outs.

Seattle guard Betty Lennox averaged 22.3 points for the three games on her way to earning the series MVP.

December 1, 2004: The Charlotte Sting beat the odds to win the first pick in the 2005 WNBA Draft in the fourth annual WNBA Draft Lottery. Charlotte had only a 9.7 percent chance of capturing the first pick.

February 8, 2005: NBA Commissioner David Stern announces that the WNBA will be expanding to Chicago for the 2006 season. The Chicago Sky becomes the second WNBA team to be owned and run by an entity outside of the NBA. In 2003, the Connecticut Sun became the first independently owned and operated WNBA team.

February 15, 2005: Donna Orender is appointed by David Stern as the second president of the WNBA.

April 16, 2005: The league holds the 2005 WNBA Draft, and Charlotte takes the University of Minnesota center Janel McCarville as the #1 overall pick.

May 24, 2005: Sheila Johnson, co-founder of Black Entertainment Television, becomes the WNBA's first African-American female owner when she joined Ted Leonsis' Lincoln Holdings LLC, which in turn purchased the Washington Mystics from Washington Wizards' owner Abe Pollin.

July 13, 2005: Katie Smith becomes the first woman in U.S. basketball history to score 5,000 points in her professional career (WNBA and ABL).

August 18, 2005: Anne Donovan becomes the first female WNBA coach – and fourth overall in the league – to win 100 games.

September 18, 2005: Sheryl Swoopes becomes the first three-time WNBA Most Valuable Player in league history.

September 20, 2005: The Sacramento Monarchs clinch the 2005 WNBA Championship, bringing the city of Sacramento their first basketball title.

October 24, 2005: The Minnesota Lynx beat the odds to win the first pick in the 2006 WNBA Draft in the fifth annual WNBA Draft Lottery. Minnesota had only a 16.7 percent chance of capturing the first pick.

February 1, 2006: The WNBA announces the 2006 WNBA Draft and Pre-Draft Camp will be held in Boston, site of the NCAA Women's Final Four. The WNBA events will conclude a weeklong celebration of women's basketball emanating from Boston.

April 5, 2006: The league holds the 2006 WNBA Draft, and Minnesota takes the Louisiana State University's Seimone Augustus as the #1 overall pick.

June 13, 2006: The WNBA All-Decade Team is selected by fans, a panel of

national and WNBA-market media and the league's current players and coaches. The team is comprised of the 10 best and most influential players from its first 10 years of play. Players named are: Sue Bird, Tamika Catchings, Cynthia Cooper, Yolanda Griffith, Lauren Jackson, Lisa Leslie, Katie Smith, Dawn Staley, Sheryl Swoopes and Tina Thompson. Van Chancellor, who led the Houston Comets to consecutive WNBA championships in the league's first four seasons, was named the WNBA's Coach of Decade. July 12, 2006: The 2006 WNBA All-Star Game takes place at New York City's Madison Square Garden. Four rookies -Seimone Augustus, Cappie Pondexter, Sophia Young and Candice Dupree – are named All-Stars. The East squad, led by All-Star MVP Katie Douglas of the Connecticut Sun, earns its first-ever victory with a 98-82 decision. Off the court, the inaugural All-Star Salute: Celebrating Inspiration Luncheon is a key highlight of the festivities as former Secretary of State Madeleine Albright is the keynote speaker.

June 23, 2006: In a game against the San Antonio, Los Angeles Sparks center Lisa Leslie scores the 5,000th point in her WNBA career and becomes the first player in WNBA history to reach that milestone.

August 10, 2006: Diana Taurasi scores a WNBA single-game record 47 points in a triple-overtime game against Houston. Taurasi would also finish the 2006 season with new WNBA records for most points in a single-season (860) and highest scoring average in a single season (25.3).

August 30, 2006: As part of the League's 10th Anniversary season, the WNBA Greatest Moment presented by AOL.com is unveiled during Game 1 of the 2006 WNBA Finals. Fans, who were able to log on to www.aol.com/wnba, voted Teresa Weatherspoon's half-court, buzzer-beater – a shot that propelled the New York Liberty to victory in Game



2 of the 1999 WNBA Finals and on to a deciding Game 3 against the Houston Comets – as their favorite moment in the WNBA's 10-year history.

September 3, 2006: Lisa Leslie of the Los Angeles Sparks is named MVP for the third time in her career after having also earned the honor in 2001 and 2004. Leslie joined the Houston Comets' Sheryl Swoopes as the only players in WNBA history to capture MVP honors three times.

September 9, 2006: The 2006 WNBA Finals see the Detroit Shock earn their second league championship when they topped the Sacramento Monarchs in the first WNBA Finals match up ever to reach a fifth and deciding game. The historic game featured a sellout crowd of 19,671 at Joe Louis Arena in Detroit, the second highest Finals crowd in WNBA history. Detroit's Deanna Nolan is named Finals MVP.

October 26, 2006: The Phoenix Mercury wins the sixth annual Draft Lottery and earns the top pick in the 2007 WNBA Draft. It marks the first time that the team whose odds of winning the top pick were mathematically the smallest actually came away with the #1 pick.

November 7, 2006: The WNBA announces the creation of the Dawn Staley Community Leadership Award. The award will be presented to the player who best exemplifies the characteristics of a leader in the community and will reflect Staley's contagious leadership, spirit, charitable efforts and love for the game.

December 7, 2006: The WNBA Board of Governors approves the sale of the Los Angeles Sparks to an investment group led by Katherine E. Goodman and Carla J. Christofferson.

December 13, 2006: The Charlotte Bobcats Organization announces that it will no longer operate the Charlotte Sting.

January 8, 2007: The WNBA holds a Dispersal Draft to disseminate the players from the Charlotte Sting. The Chicago Sky select guard Monique Currie with the first overall selection.

January 30, 2007: Rule changes are announced for the 2007 season and include the following: the backcourt rule requires offensive teams to bring the ball across the mid-court line within eight seconds rather than 10 seconds; the timeout rule requires that officials grant requests for a timeout (full or 20-second) by a player in the game or the head coach; and the teams will now be able to designate 11 active players and up to two inactive players on playoff rosters, with the ability to activate any inactive players on a game-by-game basis.

January 31, 2007: The WNBA Board of Governors approves the sale of the Houston Comets to Hilton Koch/Hilton Acquisitions, LLC.

February 16, 2007: Electronic Arts announces that six WNBA players are featured in a new videogame NBA STREET Homecourt. Sue Bird, Tamika Catchings, Lauren Jackson, Lisa Leslie, Sheryl Swoopes and Diana Taurasi are the first female professional athletes to ever be featured and go head-tohead with their male counterparts in a videogame.

March 31, 2007: Former University of Texas Head Coach Jody Conradt becomes the inaugural recipient of the WNBA Inspiring Coach Award.

April 4, 2007: The 2007 WNBA Draft presented by adidas takes place in Cleveland, marking the second straight year that the draft was held immediately following the NCAA Women's Division I Championship Game and conducted in the same city as the Final Four. The Phoenix Mercury make Lindsey Harding the top overall pick before trading her to the Minnesota Lynx in exchange for Tangela Smith. The fast-paced draft earned a place in league history when Jessica Davenport, the second overall pick, was subsequently traded from San Antonio to New York in exchange for all-star guard Becky Hammon and a future selection. It marked the first time in WNBA history that the top two picks were traded on Draft Day.

July 15, 2007: The 2007 WNBA All-Star Game, the league's eighth such contest, is played in front of a sellout audience on July 15 at the Verizon Center in Washington, D.C. A crowd of 19,487 fans witnessed the East defeat the West, 103-99, as Cheryl Ford of the Detroit Shock clinched the MVP honors. A key highlight of the All-Star festivities in 2007 was the second annual All-Star Salute: Inspiring Women Luncheon, featuring keynote speaker and Secretary of State Dr. Condoleezza Rice.

July 15, 2007: Signaling a major milestone in its second decade, the WNBA reaches an eight-year agreement with ESPN to have ABC, ESPN and ESPN2 televise games through the 2016 season. The agreement was announced in conjunction with the 2007 WNBA All-Star Game by Donna Orender, WNBA President, and John Skipper, ESPN Executive Vice President, Content. The agreement extends the WNBA's relationship with ESPN, which began with the league's inaugural season in 1997, to 20 seasons.

July 24, 2007: Seattle's Lauren Jackson scores 47 points in a 97-96 overtime loss to the Washington Mystics, tying Diana Taurasi for the WNBA record for most points in a single game.

July 27, 2007: Lauren Jackson scores her 4,000th career point during a 89-75 win over the Indiana Fever, becoming the youngest and fastest player in league history to reach the milestone. Jackson reaches the milestone in 209 games.

September 5, 2007: Lauren Jackson is

WNBA TIMELINE

named MVP of the league for the second time in her career after having also earned the honor in 2003. Jackson led the WNBA in scoring, rebounding and double-doubles and was also named the WNBA's Player of the Week on five occasions. Jackson joined Lisa Leslie, Sheryl Swoopes and Cynthia Cooper as the only players in WNBA history to capture multiple MVP honors.

September 16, 2007: The 2007 WNBA Finals see the Phoenix Mercury win their first-ever championship behind the play of Diana Taurasi, Penny Taylor and Cappie Pondexter, who was named Finals MVP. The Mercury capped the most exciting WNBA season ever by defeating the defending champion Detroit Shock in five games. It marked the first time that a the WNBA Championship has been won on the road, and Mercury head coach Paul Westhead became the first head coach to win both a WNBA title and an NBA title (1980, Los Angeles Lakers). Total attendance for the 2007 WNBA Finals between the Phoenix Mercury and the Detroit Shock was 74, 178, establishing a new all-time WNBA Finals record. In addition, Game 5's crowd of 22.076 at The Palace of Auburn Hills tied the all-time, single-game attendance record for the WNBA Finals (also set on Sept. 16 2003 of the 2003 WNBA Finals, Los Angeles at Detroit).

October 17, 2007: WNBA President Donna Orender announces that the City of Atlanta was awarded a WNBA expansion team for the 2008 season. The new team will be owned and operated by Atlanta businessman J. Ronald Terwilliger.

October 23, 2007: The Los Angeles Sparks win the seventh annual Draft Lottery and earned the top pick in the 2008 WNBA Draft. The Sparks won the lottery for the first time in franchise history, after tying the Minnesota Lynx for fewest wins in 2007.

January 23, 2008: The Atlanta expansion franchise unveils their team

name, logo and colors. The Atlanta Dream's color scheme will consist of sky blue and red.

January 28, 2008: The WNBA and the WNBAPA sign the league's third collective bargaining agreement covering six seasons, commencing with the 2008 season and continuing through 2013.

January 29, 2008: Rule changes are announced for the 2008 season and include the following: the inbounding rule will permit a player to pass the ball anywhere (frontcourt or backcourt) on the court during the final minute of the fourth period and the final minute of any overtime period; players not occupying lane spaces shall now remain behind the three-point line (above the free-throw line extended) during free-throws; and instant-replay rules will now require automatic video reviews by the officiating crew in the case of flagrant fouls that result in ejections and other player altercations.

February 6, 2008: The WNBA holds an Expansion Draft to build the inaugural roster of the Atlanta Dream. The Dream selected one player from each team, including Betty Lennox, Katie Feenstra, Erika DeSouza and Kristin Haynie. The Dream also orchestrated trades for Iziane Castro Marques and Ivory Latta.

February 28, 2008: Force 10 Hoops, L.L.C., the entity owned by Seattle businesswomen and civic leaders Anne Levinson, Ginny Gilder, Lisa Brummel and Dawn Trudeau, purchases the Seattle Storm. Seven WNBA teams now fall under the independent ownership model: the Atlanta Dream, Chicago Sky, Connecticut Sun, Houston Comets, Los Angeles Sparks, Seattle Storm and Washington Mystics.

April 4, 2008: North Carolina State Head Coach Kay Yow is honored with the WNBA's Inspiring Coach Award during the Women's Final Four activities in Tampa, Florida. April 9, 2008: The 2008 WNBA Draft presented by adidas takes place in Tampa, marking the third year that the draft was held immediately following the NCAA Women's Division I Championship Game and conducted in the same city as the Final Four. Candace Parker, Sylvia Fowles and Candice Wiggins were selected as the top three overall picks.

May 17, 2008: Candace Parker of the Los Angeles Sparks nearly posts a tripledouble in her pro debut on vs. Phoenix. She had 34 points, 12 rebounds and 8 assists. Her 34 points broke the record for a rookie in a debut game.

May 29, 2008: On May 29 in a doubleovertime loss at Indiana, Candace Parker becomes the first player in WNBA history to record a 5x5, which is total of five or more in five different categories. Parker had 16 points, 16 rebounds, six blocks, five assists and five steals. June 6, 2008 Tina Thompson of the Houston Comets becomes just the second player in WNBA history to reach the 5,000 point milestone, joining Lisa Leslie.

June 22& 24, 2008: Candace Parker dunks in back-to-back games, joining Lisa Leslie as the only players to have dunked in a WNBA game.

June 28, 2008: Lisa Leslie of the Los Angeles Sparks becomes the first WNBA player to record 3,000 career rebounds.

July 30, 2008: Robin Roberts, coanchor of ABC News' Good Morning America, is honored as the recipient of the 2008 WNBA Inspiration Award. Roberts is the keynote speaker at the WNBA Inspiring Women Luncheon in San Francisco, an event that also honored the U.S. Olympic Women's Basketball Team and served as a final send-off to the Beijing for the Olympic Games.

July 28-Aug. 27, 2008: The WNBA stops play to give players the



opportunity to compete in the 2008 Olympic Games in Beijing, China. The U.S. Olympic Women's Basketball Team defeated Australia in the gold medal game, while Russia defeated China for the bronze. The United States has now won four consecutive Olympic gold medals.

August 31, 2008: Katie Smith of the Detroit Shock reaches the 5,000 career point milestone, joining Lisa Leslie and Tina Thompson.

September 5, 2008: Ticha Penicheiro of the Sacramento Monarchs becomes the first player in WNBA history to record 2,000 career assists.

October 3, 2008: Los Angeles Sparks forward Candace Parker is named the Hanns-G'Go Beyond' Rookie of the Year as well as the WNBA Most Valuable Player presented by T-Mobile. It marks the first time a rookie won both awards in the same year. The top overall pick in the 2008 WNBA Draft, Parker capped a season in which she also earned All-WNBA First Team honors, two Hanns-G 'Go Beyond' Rookie of the Month Awards (May and July), one Player of the Week Award (Aug. 31) and the Peak Performer Rebounding Award.

October 5, 2008: The 2008 WNBA Finals see the Detroit Shock sweep the San Antonio Silver Stars in three games. The Shock earned their third championship in six years. Detroit's Katie Smith was named Finals MVP.

December 2, 2008: The League announces that the Houston Comets, an original member of the WNBA, would suspend operations.

December 9, 2008: The WNBA holds a Dispersal Draft of the Houston Comets players. Teams drafted in inverse order of their regular-season finish in 2008. The Atlanta Dream selected Sancho Lyttle with the first pick, the Washington Mystics chose Matee Ajavon with the second selection and the Chicago Sky took Mistie Williams with the third pick.

December 9, 2008: The Atlanta Dream win the eighth annual WNBA Draft Lottery and earned the top pick in the 2009 WNBA Draft. The winning team had 420 chances out of 1,000 to receive the first overall selection. The lottery went exactly according to odds for the first time in WNBA history.

February 5, 2009: The WNBA Board of Governors votes to allow the expanded use of instant replay by game officials. The two modifications will allow referees to use instant replay 1.) to determine at any point during a game whether a field goal was correctly scored as a two- or three-point field goal, and, for the purposes of awarding the correct number of free throws, whether a shooter was fouled while taking a twoor three-point attempt and 2.) when the game clock malfunctions during a play concluding with no time remaining on the clock (0:00) at the end of any guarter or overtime period.

April 7, 2009: University of Tennessee head coach Pat Summit is named the recipient of the WNBA's Inspiring Coach Award.

April 9, 2009: The 2009 WNBA Draft presented by adidas takes place at the NBA Entertainment studios in Secaucus, NJ. Angel McCoughtry, Marissa Coleman and Kristi Toliver were selected as the top three overall picks.

May 13, 2009: WNBA LiveAccess, a new feature on WNBA.com that provides fans with free access to more than 200 live game Webcasts, is launched and allows fans around the world to access live game Webcasts on individual team Web sites.

June 1, 2009: The Phoenix Mercury announces a groundbreaking marquee partnership with LifeLock to launch the first-ever branded jersey in WNBA or NBA history. The LifeLock name will appear on the front of Phoenix Mercury player jerseys and on warm-up suits through the 2011 season.

June 5, 2009: The Los Angeles Sparks reach an agreement with the Farmer's Insurance Group of Companies to become the second team to secure a marquee partnership and wear branded jerseys. The Farmer's Insurance Group of Companies name and logo will appear on player jerseys.

June 14, 2009: Tamika Raymond is named the recipient of the 2009 Dawn Staley Community Leadership Award.

July 17, 2009: Sue Bird of the Seattle Storm reaches the 3,000-point plateau, becoming just the third player in league history to score 3,000 points and hand out 1,000 career assists. (Shannon Johnson and Vickie Johnson)

July 29, 2009: Cokie Roberts, political commentator for ABC News, senior news analyst for NPR News, and bestselling author, is honored as the recipient of the 2009 WNBA Inspiration Award. Roberts served as the keynote speaker at the WNBA Inspiring Women Luncheon in Chicago.

August 10, 2009: Lisa Leslie of the Los Angeles Sparks becomes the first player in WNBA history to record 6,000 career points.

August 15, 2009: Lauren Jackson of the Seattle Storm scores her 5,000th point against the Atlanta Dream, becoming the youngest and fastest player in league history to reach the milestone. Jackson joins Lisa Leslie, Tina Thompson and Katie Smith as the WNBA's 5,000 point scorers.

September 5, 2009: Diana Taurasi of the Phoenix Mercury scores her 4,000th point, eclipsing Lauren Jackson as the youngest and fastest player in league history to reach the milestone. Taurasi accomplishes the feat in 197 games. September 26, 2009: Lisa Leslie tallies 22 points and 9 rebounds in the final game of her WNBA career as the Los Angeles Sparks are defeated by the Phoenix Mercury in the Western Conference Finals. Leslie had previously announced that 2009 would be her final season, and retires as the all-time WNBA leader in points (6,263) and rebounds (3,307).

September 29, 2009: The Mercury's Diana Taurasi wins the WNBA Most Valuable Player Award presented by Kia Motors, marking the first MVP honor of her professional career. Taurasi tallied 20.4 points per game and recorded 20+ points in 20 games in 2009.

October 9, 2009: The Phoenix Mercury defeats the Indiana Fever to clinch the WNBA Championship for the second time in three years. Finals MVP Diana Taurasi, Cappie Pondexter and Penny Taylor led the Mercury and held off a late rally by the tenacious Indiana Fever for a 94-86 victory in the deciding Game 5. The 2009 WNBA Finals also featured three sellouts plus the highest total attendance figure (82,018) in WNBA Finals history. Overall, average attendance for the 2009 WNBA Playoffs increased 18.5% over 2008 (9,979 vs. 8,420).

October 20, 2009: The Detroit Shock relocates to Tulsa, Oklahoma under the ownership of Bill Cameron, David Box and Tulsa Pro Hoops, LLC. Nolan Richardson is named the team's general manager and head coach.

October 29, 2009: Kathy Betty becomes managing partner of the Atlanta Dream after the investment group Dream Too, LLC purchases the team from Terwilliger.

November 5, 2009 : The Minnesota Lynx win the ninth annual WNBA Draft Lottery and earned the top pick in the 2010 WNBA Draft. Minnesota had 428 chances out of 1,000 to receive the first overall selection by virtue of owning New York's combinations (261) in addition to its own (167). **November 20, 2009:** The Maloof Family announces that they will no longer operate the Sacramento

Monarchs.

December 4, 2009: The WNBA Competition Committee and Board of Governors approves the expanded use of instant replay by game officials in the following situations: 1.) To determine at any point during the game whether a 24-second shot clock violation occurred prior to the release of a successful field goal attempt or prior to a foul being committed and 2.) To determine during the last minute of regulation play and the last minute of any overtime period which player last touched the ball prior to it going out-of-bounds or whether the ball was last touched simultaneously by two opponents.

December 14, 2009: The WNBA holds a Dispersal Draft of the Sacramento Monarchs players. The New York Liberty selected Nicole Powell with the first pick while the Minnesota Lynx chose Rebekkah Brunson second and the Connecticut Sun took DeMya Walker with the third selection. The Chicago Sky selected Courtney Paris and the San Antonio Silver Stars took Laura Harper to round out the top five picks. Teams drafted in inverse order of their regularseason finish in 2009.

January 23, 2010: The Tulsa franchise, with new ownership that brought the team from its former home in Detroit, announces it will keep the name "Shock," and unveils a new logo and color scheme featuring black, red and gold.

April 8, 2010: The 2010 WNBA Draft presented by adidas takes place at the NBA Entertainment studios in Secaucus, NJ. Tina Charles, Monica Wright, Kelsey Griffin, Epiphanny Prince and Jayne Appel, respectively, were the top five selections.

May 15, 2010: The newly relocated Shock – complete with new ownership, a new head coach in Nolan Richardson, new colors and a new logo – tip-off their first game in Tulsa, Oklahoma.

August 8, 2010: Tina Thompson surpasses Lisa Leslie's WNBA career scoring mark of 6,263, making her the highest scoring player in league history.

August 13, 2010: Phoenix's Tangela Smith plays in her 411th career game, breaking Vickie Johnson's previous record for most career games played.

August 15, 2010: In a game against Indiana, rookie Tina Charles of the Connecticut Sun sets WNBA singleseason records for most double-doubles and total rebounds in a single season.

September 7, 2010: Atlanta's Angel McCoughtry scores a WNBA Playoffs record 42 points in Game Two of the Eastern Conference Finals, a 105-93 victory over the New York Liberty. In that same game, New York's Cappie Pondexter tallies 36 points. Their combined total of 78 points set a WNBA record for most total points by two players in the same post-season game.

September 16, 2010: The

Seattle Storm won the 2010 WNBA championship by defeating the Atlanta Dream 87-84 in Game 3 of the WNBA Finals in Atlanta's Philips Arena. The Storm swept the Dream 3-0 in the bestof-five series and Seattle center Lauren Jackson, the league's regular season MVP, was named MVP of The Finals. It is the Storm's second championship and first since 2004.

December 3, 2010: Donna Orender steps down as WNBA President to launch her own marketing, media and strategy company.

February 28, 2011: As part of WNBA

WNBA TIMELINE



Live - Manchester 2011 – a new, multiyear partnership between the Manchester (Eng.) City Council and the NBA, WNBA and USA Basketball – it is announced that the Atlanta Dream will participate in the first WNBA game to be played in Europe. The game is set for May 29, 2011 vs. Standard Life Team GB (Great Britain's national team) at Manchester Evening News Arena. The partnership will promote women in sport and encourage participation in team sports.

March 3, 2011: At a press conference at the AT&T Center in San Antonio, the WNBA announces that the Silver Stars will host the 2011 All-Star Game for the first time in franchise history. The contest, set for Saturday, July 23, is to be the second WNBA All-Star Game played in a Western Conference venue and the first since the 2000 game was held in Phoenix.

March 8, 2011: In honor of Women's History Month and International Women's Day, the WNBA officially announced plans to celebrate its 15th season. Among those would be the selection of the Top 15 Players and the Top 15 Moments in league history. Key among other planned celebrations would be a nationally televised game (ESPN2) in which the New York Liberty would visit the Los Angeles Sparks on June 21, fifteen years to the date of the league's inaugural game in 1997 featuring those same two teams.

March 28, 2011: ShervI Swoopes, 40, returns to the WNBA, signing to play with the Tulsa Shock after a two-year hiatus. An inaugural member of the WNBA and a member of the league's All-Decade Team selected in 2006. Swoopes resume includes four WNBA championships as a member of the Houston Comets (1997-2000), three league MVP awards (2000, 2002, 2005) and three Defensive Player of the Year honors (2000, 2002, 2003). April 7, 2011: The Washington Mystics sign a marquee partnership with Inova Health System, becoming the fifth WNBA team to have such a partnership. Players will wear Inova Hospital System's name and logo on the front of their home and away jerseys during the 2011 WNBA season.

April 7, 2011: The WNBA and partner adidas unveiled new uniforms for all 12 teams featuring Revolution 30 technology and women's basketball specific TECHFIT base layers.

April 11, 2011: The WNBA becomes the first professional sports league to conduct its annual Draft at ESPN headquarters in Bristol, Conn. The Minnesota Lynx made Maya Moore the top overall selection of the 2011 WNBA Draft presented by adidas. Australian native Elizabeth Cambage, selected second by the Tulsa Shock, and Courtney Vandersloot, tapped third by the Chicago Sky, rounded out the top three picks.

April 21, 2011: Laurel J. Richie, a veteran of more than three decades in consumer marketing, corporate branding, public relations and corporate management, is appointed President of the WNBA, NBA Commissioner David Stern announced. Laurel leaves her post as Senior Vice President and Chief Marketing Officer for Girl Scouts of the USA to join the WNBA.