# **CHARLOTTE KNIGHTS**



# KNIGHTS • SOX|20 •



2018 MEDIA GUIDE



MAY

gwn

tol

lhv

col

tol

<sup>31</sup> Ihv col

gwn DUR 7:04 7:04

col

24 25 26 NOR IND 7:04 7:04 7:04

col

col

GWN GWN 7:04 11:05

22 NOR 7:04 2:3 NOR 7:04

gwn

tol

lhv

col

DUR

2:05

col

ÍND

7-04

gwn

off

NOR 7:04

ÎND

2.05

### APRIL

| 0/                   | 2                        | 3                        | 4                        | <sup>5</sup> dur  | <sup>6</sup> dur     | 7<br>dur             |
|----------------------|--------------------------|--------------------------|--------------------------|-------------------|----------------------|----------------------|
| <sup>8</sup> dur     | 9<br>nor                 | 10<br><b>nor</b>         | 11<br>nor                | 12<br>SWB<br>7:04 | 13<br>SWB<br>7:04    | 14<br>SWB<br>7:04    |
| 15<br>SWB<br>2:05    | 16<br><b>ROC</b><br>7:04 | 17<br><b>ROC</b><br>7:04 | 18<br><b>ROC</b><br>7:04 | off               | <sup>20</sup><br>ind | <sup>21</sup><br>ind |
| <sup>22</sup><br>ind | lou                      | <sup>24</sup><br>lou     | 25<br>lou                | off               | 27<br>NOR<br>7:04    | 28<br>NOR<br>7:04    |
| 29<br>NOR<br>2:05    | 30<br>GWN<br>7:04        |                          | HOM                      |                   | away                 | - Anne               |

### JUNE

|                          |                  |                          |                   | 11                      | <sup>1</sup> buf  | <sup>2</sup> buf         |
|--------------------------|------------------|--------------------------|-------------------|-------------------------|-------------------|--------------------------|
| <sup>3</sup> buf         | <sup>4</sup> off | 5<br>SYR<br>7:04         | 6<br>SYR<br>7:04  | 7<br><b>SYR</b><br>7:04 | 8 LHV<br>7:04     | 9<br><b>LHV</b><br>7:04  |
| 10<br>LHV<br>2:05        | off              | 12<br>dur                | 13<br>dur         | 14<br>nor               | 15<br>NOT         | <sup>16</sup><br>nor     |
| 17<br><b>nor</b>         | off              | 19<br><b>COL</b><br>7:04 | 20<br>COL<br>7:04 | 21<br>COL<br>7:04       | 22<br>TOL<br>7:04 | 23<br><b>TOL</b><br>7:04 |
| 24<br><b>TOL</b><br>2:05 | 25<br>dur        | 26<br>dur                | 27<br>dur         | 28<br>GWN<br>7:04       | 29<br>GWN<br>7:04 | 30<br>GWN<br>7:04        |

### JULY

| 1<br>GWN<br>5:05  | nor                      | <sup>3</sup> nor         | 4<br>DUR<br>6:05         | 5<br>DUR<br>7:04         | <sup>6</sup> gwn    | <sup>7</sup><br>gwn  |  |
|-------------------|--------------------------|--------------------------|--------------------------|--------------------------|---------------------|----------------------|--|
| 8<br>gwn          | ALL-S                    | 2018 TRIPLE-             |                          | dur                      | dur                 | <sup>14</sup><br>dur |  |
| 15<br>dur         | 16<br><b>PAW</b><br>7:04 | 17<br><b>PAW</b><br>7:04 | 18<br><b>PAW</b><br>7:04 | 19<br><b>PAW</b><br>7:04 | 20 X<br>IND<br>7:04 | 21<br>IND<br>7:04    |  |
| 22<br>IND<br>5:05 | <sup>23</sup> off        | <sup>24</sup><br>swb     | swb                      | swb                      | 27<br><b>paw</b>    | 28<br>paw            |  |
| 29<br><b>paw</b>  | 30<br>NOR<br>7:04        | 31<br>NOR<br>7:04        | P                        | ost-gan                  | ME FIRE             | WORKS                |  |





### AUG/SEPT

|                     |                     |                   | 1<br>NOR<br>7:04  | 2<br>NOR<br>7:04  | 3<br>DUR<br>7:04     | 4<br>DUR<br>7:04    |
|---------------------|---------------------|-------------------|-------------------|-------------------|----------------------|---------------------|
| 5<br>DUR<br>5:05    | <sup>6</sup> off    | 7<br>syr          | <sup>8</sup> syr  | <sup>9</sup> syr  | 10<br><b>roc</b>     | 11<br>roc           |
| 12<br><b>POC</b>    | 13<br>BUF<br>7:04   | 14<br>BUF<br>7:04 | 15<br>BUF<br>7:04 | 16<br>LOU<br>7:04 | 17<br>LOU<br>7:04    | 18<br>LOU<br>7:04   |
| 19<br>LOU<br>5:05   | <sup>20</sup> off   | 21<br>nor         | 22<br><b>nor</b>  | 23<br><b>NO</b>   | 24<br>GWN<br>7:04    | 25<br>GWN<br>7:04   |
| 26<br>GWN<br>5:05   | 27<br>GWN<br>7:04   | 28<br>DUR<br>7:04 | 29<br>DUR<br>7:04 | 30<br>DUR<br>7:04 | <sup>31</sup><br>gwn | <sup>1</sup><br>gwn |
| <sup>2</sup><br>gwn | <sup>3</sup><br>gwn |                   | НОМ               | E                 | away                 |                     |

\*DATES & TIMES SUBJECT TO CHANGE

### TABLE OF CONTENTS



### 2018 CHARLOTTE KNIGHTS OFFICIAL MEDIA GUIDE

| STAFF DIRECTORY4                          |
|---|
| 2017 Year in Review5-8                    |
| 2017 Player Stats 9-12                    |
| 2018 Manager Mark Grudzielanek14          |
| 2018 Coaches and Trainers15               |
| 2018 Charlotte Knights Players 16-52      |
| White Sox Organization                    |
| INTERNATIONAL LEAGUE                      |
| 2017 IL TEAM RANKINGS 62-65               |
| 2018 IL UMPIRE CREWS/HOTELS               |
| 2018 International League Teams 67-80     |
| CHARLOTTE BASEBALL HISTORY81-83           |
| KNIGHTS ALL-TIME POSITION PLAYERS 84-89   |
| KNIGHTS ALL-TIME PITCHERS                 |
| CHARLOTTE BASEBALL ALL-STARS              |
| CHARLOTTE ALL-CENTURY TEAM                |
| CHARLOTTE BASEBALL CHAMPIONSHIPS          |
| CHARLOTTE BASEBALL HOF MEMBERS 100-102    |
| ROUNDTABLE OF HONOR 103-104               |
| Charlotte O's History105-110              |
| CHARLOTTE KNIGHTS HISTORY 111-115         |
| KNIGHTS STADIUM HISTORY 116-119           |
| KNIGHTS STADIUM ALL-STAR TEAM 120         |
| BB&T BALLPARK INFORMATION 121-122         |
| BB&T BALLPARK FIRSTS 123-124              |
| 2015 EXHIBITION GAME RECAP 125-126        |
| 2016 TRIPLE-A ALL-STAR GAME RECAP 127-130 |
| Media Information 131-133                 |
| Knights Radio & TV Broadcast 134-135      |
| ITEMS OF INTEREST/NOTES 136-138           |



The 2018 Charlotte Knights Media Guide is an official publication of the Charlotte Knights. All information is current as of March 23, 2018. This publication was written, designed, and edited by Tommy Viola and Drew Nantais. Special thanks to the Chicago White Sox, International League, Birmingham Barons, Winston-Salem Dash, MiLB.com, MLB.com, Getty Images, Laura Wolff, Buren Foster, and Baseball America.

Copyright 2018 Charlotte Knights Baseball Club. All rights reserved.

### **STAFF DIRECTORY**



### Charlotte Knights Baseball Club 324 South Mint Street Charlotte, NC 28202

### **OWNERSHIP & MANAGEMENT**

| OWNER  | Don Beaver    |
|--|---------------|
| Owner  | Bill Allen    |
| Executive Vice President/Chief operating Officer | Dan Rajkowski |
| General Manager                                  | Rob Egan      |

#### FRONT OFFICE STAFF

| VICE PRESIDENT OF SALES           | CHUCK ARNOLD     |
|-----------------------------------|------------------|
| VICE PRESIDENT OF MARKETING       | Mark Smith       |
| DIR. SPECIAL PROJECTS             | Julie Clark      |
| BUSINESS MANAGER                  | MICHAEL SANGER   |
| DIR., BROADCAST AND TEAM TRAVEL   | MATT SWIERAD     |
| Radio Announcer                   | Міке Раснесо     |
| VICE PRESIDENT COMMUNICATIONS     | Tommy Viola      |
| DIR., COMMUNITY RELATIONSCA       | SSIDY MACQUARRIE |
| DIR., TICKET SALES/OPERATIONS     | Matt Millward    |
| DIR., SEASON TICKET SALES         | Brett Butler     |
| Dir., Group Sales                 | SAMANTHA DAVIS   |
| Dir., Creative/IT                 | Bill Walker      |
| DIR., VIDEO PRODUCTION            | Kyle Guertin     |
| Head Groundskeeper                | Matt Parrott     |
| VICE PRESIDENT STADIUM OPERATIONS | Tom Gorter       |
| STADIUM OPERATIONS MANAGER        | NICK BRAUN       |
| Mgr., Promotions                  | Courtney Wright  |
| Mgr., Merchandise                 | Ryan Petrere     |
| DIR., SPECIAL EVENTS              | Chelsea Herre    |
| MGR., PREMIUM SERVICES            | NICOLE DIETRICH  |
| Mgr., Ticket Operations           | Ionathan English |
| MASCOT COORDINATOR                | Brittany Egan    |
| BUSINESS/COMMUNITY COORDINATOR    | Megan Smithers   |
| SPECIAL EVENTS COORDINATOR        | NICOLE COPSIS    |
| CLIENT SERVICES MANAGER           | Patrick Lally    |
| BUSINESS DEVELOPMENT EXECUTIVE    | Mark Dacko       |
| INSIDE SALES MANAGER              | David Woodard    |
| SR. TICKET SALES EXEC             | Kevin Hughes     |
| SR. TICKET SALES EXEC             | Yogi Brewington  |
| TICKET SALES ACCOUNT EXEC         | Otto Loor        |
| TICKET SALES ACCOUNT EXEC         | ETHAN SAMAREL    |
|                                   |                  |

### FRONT OFFICE STAFF (CONT.)

| TICKET SALES REPRESENTATIVE | Dylan Evans     |
|-----------------------------|-----------------|
| TICKET SALES REPRESENTATIVE | Amanda Bullard  |
| INSIDE SALES REPRESENTATIVE | Erik Drew       |
| INSIDE SALES REPRESENTATIVE | Ryan Lank       |
| INSIDE SALES REPRESENTATIVE | JACKLEN MCMANUS |
| INSIDE SALES REPRESENTATIVE | JEFFREY REISNER |
| FRONT DESK RECEPTIONIST     | Maddy Craft     |

#### FULL-SEASON ASSOCIATES

| TEAM STORE      | Jazmyne Blanding |
|-----------------|------------------|
| Media Relations | Drew Nantais     |
| VIDEO ASSOCIATE | Thomas Blake     |
| VIDEO ASSOCIATE | Madison Brophy   |
| VIDEO ASSOCIATE | Michael Bullard  |
| VIDEO ASSOCIATE | SEAN JENKINS     |

#### **CLUBHOUSE & PRESS BOX PERSONNEL**

| Mgr., Home Clubhouse     | Chase Baumgardner |
|--------------------------|-------------------|
| MGR., VISITING CLUBHOUSE | Jay Barnhouse     |
| BAM GAMEDAY OPERATOR     | JIM MORRISON      |
| SCOREBOARD OPERATOR      | Zach Newton       |
| PITCH CLOCK OPERATOR     | Brandon McClung   |
| PITCH CLOCK OPERATOR     | Jerry Bowers      |
| OFFICIAL SCORER          | Dave Friedman     |
| OFFICIAL SCORER          | Brandon McClung   |
| OFFICIAL SCORER          |                   |
| OFFICIAL SCORER          | JACK FROST        |
| OFFICIAL SCORER          | Richard Walker    |
| P.A. ANNOUNCER           |                   |



### 2017 YEAR IN REVIEW





### 2017 GAME-BY-GAME RESULTS



| DATE               | OPPONENT        | SCORE (INN.      | ) RECORD       | POS             | WINNER                           | LOSER                         | SAVE                     | ATT.            | TIME         |
|--------------------|-----------------|------------------|----------------|-----------------|----------------------------------|-------------------------------|--------------------------|-----------------|--------------|
| April 6            | vs NOR          | W, 9-8 (11)      | 1-0            | T-1s⊤           | Веск (1-0)                       | STEWART (0-1)                 |                          | 10,202          | 4:08         |
| APRIL 0            | vs NOR          | W, 11-4          | 2-0            | Т-1sт<br>Т-1sт  | FULMER (1-0)                     | YNOA (0-1)                    |                          | 8,565           | 2:57         |
| APRIL 8            | vs NOR          | W, 15-5          | 3-0            | Т-1sт           | HOLMBERG (1-0)                   | LEE (0-1)                     |                          | 9,426           | 3:02         |
|                    | vs NOR          | W, 4-3           | 4-0            | 1 тот<br>1sт    | Danish (1-0)                     | Aquino (0-1)                  | Burdi (1)                | 9,063           | 2:51         |
|                    | @ DUR           | L, 7-4           | 4-1            | T-1st           | Marks (2-0)                      | PELFREY (0-1)                 | Garton (1)               | 9,317           | 2:51         |
|                    | @ DUR           | L, 4-3           | 4-2            | 2 <sub>ND</sub> | Faria (1-0)                      | LOPEZ (0-1)                   | WAGNER (1)               | 4,273           | 3:13         |
|                    | @ DUR           | L, 6-2           | 4-3            | 2 <sub>ND</sub> | Hu (1-0)                         | FULMER (1-1)                  |                          | 4,348           | 2:29         |
|                    | @ DUR           | L, 6-0           | 4-4            | T-2ND           | Marks (3-0)                      | GIOLITO (0-1                  |                          | 8,947           | 3:19         |
|                    | @ NOR           | L, 3-1           | 4-5            | T-3rd           | AQUINO (1-1)                     | DANISH (1-1)                  | Verrett (1)              | 4,527           | 2:15         |
| April 15           | @ NOR           | L, 5-0           | 4-6            | 3rd             | BRADLEY (1-0)                    | Pelfrey (0-2)                 |                          | 6,570           | 3:10         |
| April 16           | @ NOR           | L, 5-4           | 4-7            | 3rd             | McGough (1-0)                    | Burdi (0-1)                   |                          | 3,275           | 3:07         |
|                    | vs PAW          | W, 3-1           | 5-7            | 3rd             | FULMER (2-1)                     | HAVILAND (2-1)                | Burdi (2)                | 7,447           | 2:16         |
| April 19           | vs PAW          | L, 4-0           | 5-8            | T-3rd           | VELAZQUEZ (1-0)                  | GIOLITO (0-2)                 |                          | 6,851           | 2:37         |
| April 20           | vs PAW          | W, 6-4           | 6-8            | 3rd             | Holmberg (2-0)                   | Cordier (0-1)                 | Веск (1)                 | 9,518           | 2:54         |
| April 21           | vs ROC          | L, 3-2           | 6-9            | 3rd             | WHEELER (2-1)                    | Goldberg (0-1)                | WIMMERS (1)              | 10,476          | 3:13         |
| April 22           | vs ROC          | W, 7-3           | 7-9            | 3rd             | Lopez (1-1)                      | Slegers (1-2)                 |                          | 10,512          | 2:45         |
|                    | vs ROC          | **Postponed*     |                |                 |                                  |                               |                          |                 |              |
| April 25           | •               | W, 2-1           | 8-9            | 3rd             | Holmberg (3-0)                   | Leon (0-1)                    | Goldberg (1)             | 3,680           | 3:15         |
| April 26           |                 | L, 4-1           | 8-10           | 3rd             | Bell (1-2)                       | GIOLITO (0-3)                 | LEON (5)                 | 3,777           | 2:43         |
| April 27           |                 | W, 6-5           | 9-10           | 3rd             | Purke (1-0)                      | Stumpf (0-1)                  | Infante (1)              | 5,185           | 3:06         |
| April 28           |                 | W, 6-3           | 10-10          | 3rd             | Goldberg (1-1)                   | Merritt (2-2)                 | Burdi (3)                | 8,141           | 2:57         |
| April 29           |                 | L, 8-1 (7)       | 10-11          | 3rd             | JOHNSON (1-0)                    | Volstad (0-1)                 |                          | 9,205           | 2:16         |
| April 30           | 0               | W, 3-1           | 11-11          | 3rd             | LOPEZ (2-1)                      | Рьитко (0-4)                  | Infante (2)              | 8,686           | 2:20         |
| May 2              | vs NOR          | W, 8-3           | 12-11          | 3rd             | FULMER (3-1)                     | TILLMAN (0-1)                 |                          | 7,311           | 2:55         |
| May 3              | vs NOR          | L, 5-4           | 12-12          | 3rd             | CRICHTON (3-0)                   | GIOLITO (0-4)                 | Yacabonis                | 10,360          | 3:17         |
| May 4              | vs NOR          | L, 10-5          | 12-13          | 3rd             | WRIGHT (1-3)                     | DANISH (1-2)                  |                          | 7,939           | 2:37         |
| May 5              | vs GWN          | L, 5-4           | 12-14          | 3rd             | CABRERA (1-0)                    | INFANTE (0-1)                 | Peterson (3)             | 10,241          | 3:18         |
| May 6              | vs GWN          | W, 8-4           | 13-14          | 3rd             | LOPEZ (3-1)                      | NEWCOMB (1-2)                 |                          | 10,202          | 3:24         |
| May 7<br>May 8     | vs GWN<br>@ IND | W, 7-1           | 14-14<br>14-15 | 3RD             | FULMER (4-1)                     | JACKSON (0-3)                 |                          | 10,534          | 2:45<br>2:54 |
| May 9              | @ IND<br>@ IND  | L, 5-3<br>L, 3-2 | 14-15          | 3rd<br>3rd      | Hutchinson (1-1)<br>Holmes (1-1) | Giolito (0-5)<br>Danish (1-3) | Santana (4)<br>Light (1) | 5,260<br>12.128 | 2:10         |
| MAY 9<br>MAY 10    | @ IND<br>@ IND  | L, 3-2<br>L, 1-0 | 14-10          | 3RD<br>3RD      | EPPLER (3-1)                     | Volstad (0-2)                 | NEVERAUSKAS (4           |                 | 2:31         |
| MAY 10<br>MAY 11   | @ LOU           | W, 7-4           | 15-17          | 3RD             | LOPEZ (4-1)                      | WOOTEN (1-3)                  | GOLDBERG (2)             | 6,174           | 3:18         |
| May 12             | @ LOU           | W, 5-2           | 16-17          | 3RD             | Fulmer (5-1)                     | Routt (1-2)                   | INFANTE (3)              | 6,976           | 3:05         |
| May 13             | @ LOU           | W, 4-2           | 17-17          | 3RD             | GIOLITO (1-5)                    | REED (0-2)                    | Burdi (4)                | 7,705           | 2:23         |
| May 14             | @ LOU           | W, 7-6 (10)      | 18-17          | 3RD             | Goldberg (2-1)                   | LUETGE (0-2)                  | LAMB (1)                 | 6,976           | 3:31         |
| May 15             |                 | W, 6-4           | 19-17          | 3RD             | Volstad (1-2)                    | Faria (4-1)                   | Burdi (5)                | 9,112           | 2:38         |
|                    | vs DUR          | W, 5-3           | 20-17          | 3RD             | LOPEZ (5-1)                      | HONEYWELL (2-4)               | GOLDBERG (3)             | 9,044           | 3:08         |
| May 17             | vs DUR          | L, 9-2           | 20-18          | 3RD             | YARBROUGH (3-2)                  | FULMER (5-2)                  |                          | 7,977           | 3:02         |
| May 18             | @ NOR           | L, 4-3           | 20-19          | 3RD             | Fry (1-0)                        | Burdi (0-2)                   | JACKSON (1)              | 3,275           | 2:59         |
| May 19             | @ NOR           | W, 3-1           | 21-19          | 3rd             | Minaya (1-0)                     | Nuno (1-2)                    | GOLDBERG (4)             | 6,546           | 3:01         |
| May 20             | @ NOR           | L, 8-7           | 21-20          | 3rd             | FAULKNER (1-0)                   | PURKE (1-1)                   |                          | 7,297           | 3:10         |
| May 21             | @ NOR           | W, 5-3 (12)      | 22-20          | 3rd             | DUNNING (1-0)                    | Nuno (1-3)                    |                          | 5,194           | 3:45         |
| May 23             | vs SYR          | L, 6-2           | 22-21          | 3rd             | Ross (2-3)                       | FULMER (5-3)                  |                          | 6,263           | 2:26         |
| May 24             | vs SYR          | **Postponed*     | *              |                 |                                  |                               |                          |                 |              |
|                    | vs SYR (1)      | W, 4-0 (7)       | 23-21          | 3rd             | Giolito (2-5)                    | Vотн (1-5)                    |                          | **DH**          | 1:43         |
| May 25             | vs SYR (2)      | L, 8-4 (7)       | 23-22          | 3rd             | Gott (2-0)                       | Lamb (0-1)                    | Cotts (1)                | 8,279           | 2:19         |
| May 26             | vs BUF          | L,, 9-3          | 23-23          | 3rd             | OBERHOLTZER (1-2)                | Lopez (5-2)                   |                          | 10,526          | 3:06         |
| May 27             | vs BUF          | L, 12-7          | 23-24          | 3rd             | Sмітн (1-0)                      | Burdi (0-3)                   |                          | 10,214          | 3:24         |
| May 28             | vs BUF          | W, 8-7           | 24-24          | 3rd             | BEATTY (1-0)                     | GIRODO (0-2)                  | Clark (1)                | 10,210          | 3:43         |
| May 29             | vs BUF          | W, 9-7           | 25-24          | 3rd             | Valerio (1-0)                    | Sмітн (1-1)                   |                          | 7,882           | 3:31         |
| May 30             | @ SYR           | **Postponed*     |                | 0               |                                  |                               |                          | **              | 0.00         |
| May 31             | @ SYR (1)       | W, 12-5 (7)      | 26-24          | 3rd             | Clark (1-0)                      | Vотн (1-6)                    |                          | **DH**          | 2:22         |
| May 31             | @ SYR (2)       | L, 3-2 (8)       | 26-25          | 3rd             | $M_{\text{ARTIN}} (1-0)$         | Burdi (0-4)                   |                          | 2,163           | 2:13         |
| JUNE 1             | @ SYR           | L, 8-4           | 26-26          | 3rd             | Cole (2-2)                       | Danish (1-4)                  | Gott (1)                 | 4,342           | 2:55         |
| JUNE 2             | @ BUF           | L, 9-4           | 26-27          | 3rd             | DERMODY (5-0)                    | PURKE (1-2)                   |                          | 8,178           | 3:28         |
| JUNE 3             | @ BUF           | L, 4-0           | 26-28          | 3rd             | House (5-4)                      | SHIELDS (0-1)                 |                          | 16,907          | 2:12         |
| JUNE 4             | @ BUF           | L, 10-5          | 26-29          | 3rd             | VALDEZ (2-0)                     | Volstad (1-3)                 |                          | 6,149           | 3:03         |
| JUNE 5             |                 | L, 6-1           | 26-30          | 3RD             | SNELL (3-0)                      | CLARK (1-1)                   | <br>Kuttosos (1)         | 6,337           | 2:39         |
| JUNE 6             |                 | L, 4-3           | 26-31          | 3RD             | CHRINOS (5-0)                    | LOPEZ (5-3)                   | KITTREDGE (1)            | 7,329           | 2:40         |
| JUNE 7             |                 | L, 8-3           | 26-32          | 3RD             | HONEYWELL (5-5)                  | DANISH (1-5)                  | <br>Dublico (2)          | 8,053           | 3:17         |
| JUNE 8             | @ GWN           | L, 4-1           | 26-33          | 3RD             | WEIGEL (2-1)                     | SHIELDS (0-2)                 | Dirks (2)                | 1,675           | 2:36         |
| June 9<br>June 10  | @ GWN<br>@ GWN  | W, 3-1<br>L, 9-0 | 27-33<br>27-34 | 3rd             | Fulmer (6-3)<br>Sims (5-3)       | Medlen (0-1)<br>Giolito (2-6) | PARNELL (1)              | 3,472<br>6,314  | 3:11<br>2:41 |
| JUNE 10<br>JUNE 11 |                 | L, 9-0<br>L, 5-0 | 27-34<br>27-35 | 3rd<br>3rd      | SIMS (5-3)<br>Blair (4-3)        | RODON (0-1)                   |                          | 0,314<br>1,855  | 2:41         |
| JUNE II            |                 | ∟, 0-0           | 21-00          | UND             |                                  |                               | -                        | 1,000           | 2.00         |



### 2017 GAME-BY-GAME RESULTS



| DATE      | OPPONENT  | SCORE            | RECORD         | POSITION                | WINNER            | LOSER              | SAVE            | ATT.   | TIME |
|-----------|-----------|------------------|----------------|-------------------------|-------------------|--------------------|-----------------|--------|------|
| JUNE 13   | vs LOU    | L, 5-2           | 27-36          | 3rd                     | STEPHENS (4-4)    | SHIELDS (0-3)      |                 | 7,915  | 2:55 |
| JUNE 14   | vs LOU    | W, 4-3 (13)      | 28-36          | 3rd                     | DUNNING (2-0)     | GUILLON (0-2)      |                 | 7,956  | 4:15 |
| JUNE 15   | vs LOU    | W, 6-4           | 29-36          | 3rd                     | CLARK (2-1)       | BONILLA (2-3)      | Burdi (6)       | 9,139  | 2:45 |
| JUNE 16   | vs IND    | W, 12-4          | 30-36          | 3rd                     | PURKE (2-2)       | HOLMES (4-3)       | VOLSTAD (1)     | 10,304 | 3:51 |
| JUNE 17   | vs IND    | L, 6-5           | 30-37          | 3rd                     | BRAULT (5-3)      | RODON (0-2)        | NEVERAUSKAS (6  | -      | 3:25 |
| JUNE 18   |           | L, 12-11         | 30-38          | 3RD                     | BASTARDO (1-0)    | PARNELL (0-1)      | SANCHEZ (1)     | 9,111  | 3:28 |
| JUNE 19   | @ GWN     | Ŵ, 10-5          | 31-38          | 3rd                     | PURKE (3-2)       | ALBERS (6-2)       |                 | 1,377  | 3:14 |
|           | @ GWN     | **Postponed*     |                |                         | ( )               |                    |                 | .,     |      |
|           | @ GWN (1) | L, 6-0 (7)       | 31-39          | 3rd                     | WISLER (3-4)      | FULMER (6-4)       |                 | **DH** | 2:26 |
|           | @ GWN (2) | W, 4-3 (9)       | 32-39          | 3RD                     | Goldberg (3-1)    | CRUZ (1-3)         |                 | 2,208  | 3:21 |
|           | @ GWN     | **Postponed*     |                |                         |                   |                    |                 | _,     | •    |
|           | @ DUR     | L, 9-4           | 32-40          | 3rd                     | Wood (1-0)        | Rodon (0-3)        |                 | 8,748  | 2:47 |
|           | @ DUR     | L, 17-3          | 32-41          | 3RD                     | HONEYWELL (7-6)   | LOPEZ (5-4)        | Hu (2)          | 9,772  | 3:27 |
|           | @ DUR     | L, 10-6          | 32-42          | 3RD                     | YARBROUGH (7-4)   | Danish (1-6)       |                 | 9,377  | 3:16 |
|           | vs COL    | L, 7-6           | 32-43          | 3RD                     | SULSER (1-0)      | FULMER (6-5)       | CROCKETT (2)    | 9,222  | 3:16 |
|           | vs COL    | L, 5-0           | 32-44          | 3RD                     | Morimando (7-5)   | GIOLITO (2-7)      |                 | 7,671  | 2:29 |
|           | vs COL    | W, 7-6           | 33-44          | 3RD                     | PARNELL (1-1)     | CROCKETT (1-2)     |                 | 8,040  | 3:36 |
|           | vs COL    | W, 7-0<br>W, 4-1 | 34-44          | 3RD<br>3RD              | LOPEZ (6-4)       | Pasquale (0-1)     | <br>Burdi (7)   | 9,749  | 3:05 |
|           |           |                  |                |                         | . ,               | ( )                | ( )             | -      |      |
|           | vs GWN    | W, 6-2           | 35-44          | 3RD                     | DANISH (2-6)      | MEDLEN (0-2)       |                 | 10,231 | 2:19 |
| JULY 1    | vs GWN    | W, 8-3           | 36-44          | 3RD                     | CLARK (3-1)       | Hursh (2-2)        |                 | 9,538  | 2:53 |
| JULY 2    | vs GWN    | L, 7-0 (7)       | 36-45          | 3rd                     | WISLER (4-5)      | GIOLITO (2-8)      |                 | 7,826  | 2:09 |
| JULY 3    |           | L, 4-2 (6)       | 36-46          | 3rd                     | BLAIR (6-4)       | Volstad (1-4)      |                 | 10,743 | 1:45 |
| JULY 4    | @ DUR     | L, 1-0           | 36-47          | 3rd                     | HONEYWELL (8-7)   | Lopez (6-5)        | Castillo (1)    | 11,897 | 2:37 |
| JULY 5    | @ DUR     | L, 8-4           | 36-48          | 3rd                     | Yarbrough (8-4)   | Danish (2-7)       |                 | 3,496  | 3:04 |
| JULY 6    | @ DUR     | W, 11-7          | 37-48          | 3rd                     | Parnell (2-1)     | Castillo (0-1)     |                 | 7,281  | 3:27 |
| JULY 7    | @ LOU     | W, 16-4          | 38-48          | 3rd                     | Volstad (2-4)     | Mahle (0-3)        |                 | 7,140  | 3:26 |
| JULY 8    | @ LOU     | W, 1-0 (7)       | 39-48          | 3rd                     | GIOLITO (3-8)     | BONILLA (3-4)      |                 | 8,824  | 2:03 |
| JULY 9    | @ LOU     | L, 5-4           | 39-49          | 3rd                     | SHACKELFORD (3-0) | PARNELL (2-2)      |                 | 7,089  | 3:00 |
| JULY 13   | vs GWN    | L, 13-4          | 39-50          | 3rd                     | WISLER (5-5)      | DANISH (2-8)       |                 | 9,011  | 3:09 |
| JULY 14   | vs GWN    | L, 6-1           | 39-51          | 3rd                     | ALBERS (9-3)      | FULMER (6-6)       |                 | 10,208 | 2:43 |
| JULY 15   | vs GWN    | L, 9-4           | 39-52          | 3rd                     | PHILLIPS (1-2)    | PURKE (3-3)        |                 | 10,222 | 3:38 |
| JULY 16   | vs GWN    | W, 5-4           | 40-52          | 3rd                     | PARNELL (3-2)     | MINTER (0-1)       |                 | 9,137  | 2:47 |
| JULY 17   | @ ROC (1) | L, 5-4 (7)       | 40-53          | 3RD                     | HURLBUT (7-5)     | Volstad (2-5)      | Tonkin (4)      | 6,869  | 2:14 |
| JULY 17   | @ ROC (2) | L, 3-0 (7)       | 40-54          | 3rd                     | SLEGERS (10-4)    | TURNER (0-1)       |                 | **DH** | 1:49 |
| JULY 18   | @ ROC     | L, 3-1           | 40-55          | 3RD                     | TURLEY (4-2)      | Danish (2-9)       | CURTISS (2)     | 8,671  | 2:34 |
| JULY 19   | @ ROC     | L, 7-6           | 40-56          | 3RD                     | BUSENITZ (3-0)    | PARNELL (3-3)      |                 | 8,461  | 3:11 |
| JULY 20   | @ SWB     | L, 1-0           | 40-57          | <b>4</b> тн             | ENNS (1-1)        | GIOLITO (3-9)      |                 | 6,096  | 3:09 |
| JULY 21   | @ SWB     | L, 3-1           | 40-58          | 4тн                     | RUMBELOW (4-0)    | Purke (3-4)        |                 | 8,328  | 2:38 |
| JULY 22   | •         | W, 5-2           | 41-58          | 4тн                     | CLARK (4-1)       | Jones (6-3)        |                 | 8,607  | 3:03 |
| JULY 23   | •         | W, 3-2<br>W, 2-1 | 42-58          | <b>4</b> тн             | · · ·             |                    | <br>Brennan (1) | 5,352  | 2:30 |
|           |           |                  |                |                         | DANISH (3-9)      | LAIL (5-4)         | ( )             |        |      |
|           | vs COL    | W, 10-4          | 43-58          | 4тн                     | FULMER (7-6)      | Morimando (10-6)   |                 | 8,278  | 2:56 |
|           | vs COL    | W, 4-1           | 44-58          | 4тн                     | GIOLITO (4-9)     | Merryweather (3-2) |                 | 9,539  | 2:39 |
|           | vs COL    | W, 5-4 (11)      | 45-58          | 3rd                     | TURNER (1-1)      | NARVESON (4-6)     |                 | 8,007  | 3:39 |
|           | vs COL    | L, 5-2           | 45-59          | 4тн                     | Grube (4-5)       | Volstad (2-6)      | Head (5)        | 9,020  | 2:53 |
|           | vs SWB    | L, 15-8          | 45-60          | <b>4</b> тн             | GALLEGOS (3-1)    | Danish (3-10)      |                 | 10,215 | 3:14 |
|           | vs SWB    | L, 8-1           | 45-61          | 4тн                     | German (3-1)      | Fulmer (7-7)       |                 | 10,524 | 2:38 |
|           | vs SWB    | L, 3-2           | 45-62          | 4тн                     | Mantiply (5-4)    | GIOLITO (4-10)     | Gallegos (3)    | 9,557  | 2:17 |
| AUGUST '  | 1 @ DUR   | L, 6-0           | 45-63          | 4тн                     | Yarbrough (11-5)  | Lopez <b>(6-6)</b> |                 | 8,892  | 2:38 |
|           | 2 @ DUR   | L, 4-1           | 45-64          | <b>4</b> тн             | Rотн (2-3)        | Volstad (2-7)      | Roe (2)         | 7,879  | 2:27 |
| AUGUST 3  | 3 @ DUR   | L, 4-1           | 45-65          | <b>4</b> тн             | HONEYWELL (11-7)  | Danish (3-11))     | Garton (4)      | 8,860  | 3:01 |
| AUGUST 4  | 4 vs GWN  | W, 7-5 (8)       | 46-65          | 4тн                     | Масні (1-0)       | Pfeifer (0-1)      | CLARK (2)       | 10,236 | 3:04 |
| AUGUST \$ | 5 vs GWN  | L, 2-0           | 46-66          | 4тн                     | ALBERS (11-3)     | Walsh (0-1)        | Phillips (1)    | 10,363 | 2:38 |
|           | 6 vs GWN  | L, 9-2           | 46-67          | <b>4</b> тн             | BLAIR (7-6)       | LOPEZ (6-7)        |                 | 8,587  | 3:22 |
|           | 7 @ PAW   | L, 7-0           | 46-68          | 4тн                     | VELAZQUEZ (7-3)   | Volstad (2-8)      | Olmos (3)       | 3,208  | 2:42 |
|           | 8 @ PAW   | L, 9-2           | 46-69          | 4тн                     | ВЕЕКЅ (5-4)       | DANISH (3-12)      |                 | 3,754  | 2:45 |
|           | 9 @ PAW   | L, 6-5           | 46-70          | 4тн                     | HALEY (2-0)       | FULMER (7-8)       | RAMIREZ (5)     | 5,598  | 2:37 |
|           | 10 @ LHV  | W, 9-8           | 47-70          | 4тн                     | GIOLITO (5-10)    | LIVELY (7-4)       | Farquhar (1)    | 7,799  | 3:30 |
|           | 11 @ LHV  | W, 5-2           | 48-70          | 4тн<br>4тн              | Масні (2-0)       | Taveras (1-1)      | Brennan (2)     | 8,976  | 2:24 |
|           | •         |                  | 48-70<br>48-71 |                         |                   | ( )                | ( )             |        | 2:24 |
|           | 12 @ LHV  | L, 4-2           |                | 4тн<br>4тн              | THOMPSON (5-12)   | Volstad (2-9)      | Rios (1)        | 9,689  |      |
|           | 13 vs LHV | W, 9-4           | 49-71          | 4тн<br>4 <del>т</del> н | CLARK (5-1)       | Leibrandt (4-2)    |                 | 9,704  | 3:00 |
|           | 15 vs TOL | L, 5-3 (10)      | 49-72          | 4тн                     | Rondon (1-1)      | Purke (3-5)        | Mujica 131)     | 8,076  | 3:01 |
|           | 16 vs TOL | W, 8-3           | 50-72          | 4тн                     | GIOLITO (6-10)    | Norris (0-3)       |                 | 8,261  | 3:00 |
|           | 17 vs TOL | L, 9-4           | 50-73          | 4тн                     | Lewicki (3-0)     | JOHNSON (1-3)      |                 | 8,912  | 3:04 |
| AUGUST '  | 18 vs LHV | W, 8-3           | 51-73          | 4тн                     | Danish (4-12)     | THOMPSON (5-13)    |                 | 10,254 | 2:35 |
|           |           |                  |                |                         |                   |                    |                 |        |      |



### 2017 GAME-BY-GAME RESULTS



| DATE OPPONENT       | SCORE      | RECORD          | POSITION    | WINNER           | LOSER           | SAVE            | ATT.    | TIME |
|---------------------|------------|-----------------|-------------|------------------|-----------------|-----------------|---------|------|
| August 19 vs LHV    | W, 5-3     | 52-73           | <b>4</b> тн | Масні (3-0)      | Leibrandt (4-3) | Brennan (3)     | 9,951   | 2:27 |
| August 20 vs LHV    | W, 5-4     | 53-73           | <b>4</b> тн | YNOA (1-0)       | VENDITTE (8-4)  |                 | 9,499   | 2:53 |
| AUGUST 21 @ NOR     | W, 4-2     | 54-73           | <b>4</b> тн | Коресн (1-0)     | Aquino (3-8)    | BRENNAN (4)     | 3,303   | 2:47 |
| August 22 @ NOR     | W, 8-7     | 55-73           | <b>4</b> тн | Масні (4-0)      | WILSON (6-8)    | YNOA (1)        | 3,890   | 2:57 |
| AUGUST 23 @ NOR     | **Postpone | ) <sup>**</sup> |             |                  |                 |                 |         |      |
| August 24 @ NOR (1) | L, 2-0 (7) | 55-74           | <b>4</b> тн | Ynoa (5-9)       | Danish (4-13)   | Rodriguez (9)   | **DH**  | 1:36 |
| August 24 @ NOR (2) | L, 5-3 (7) | 55-75           | <b>4</b> тн | CRICHTON (7-1)   | HOLMBERG (3-1)  | YACABONIS (11)  | 6,081   | 1:46 |
| August 25 @ GWN (1) | L, 6-3 (7) | 55-76           | <b>4</b> тн | Gohara (1-2)     | FULMER (7-9)    | Morris (1)      | **DH**  | 2:16 |
| August 25 @ GWN (2) | L, 7-4 (7) | 55-77           | <b>4</b> тн | BARREDA (2-0)    | Volstad (2-10)  |                 | 3,709   | 2:26 |
| AUGUST 26 @ GWN     | W, 3-1     | 56-77           | <b>4</b> тн | Clark (6-1)      | PETERSON (2-4)  | GOLDBERG (5)    | 8,087   | 2:49 |
| August 27 @ GWN     | W, 12-5    | 57-77           | 4тн         | JOHNSON (2-3)    | BLAIR (7-8)     |                 | 3,069   | 3:13 |
| August 28 vs DUR    | L, 5-2     | 57-78           | <b>4</b> тн | STANEK (3-0)     | GOLDBERG (3-2)  | Roe (3)         | 9,124   | 2:39 |
| August 29 vs DUR    | W, 2-1     | 58-78           | <b>4</b> тн | Purke (4-5)      | Alvarado (0-2)  | Alburquerque (7 | ) 9,010 | 2:23 |
| August 30 vs DUR    | L, 10-6    | 58-79           | <b>4</b> тн | KOLAREK (3-4)    | DANISH (4-14)   |                 | 10,498  | 3:01 |
| August 31 vs DUR    | W, 4-1     | 59-79           | <b>4</b> тн | VOLASTAD (3-10)  | WHITLEY (0-3)   | BRENNAN (5)     | 7,778   | 2:29 |
| SEPTEMBER 1 VS NOR  | L, 8-2     | 59-80           | <b>4</b> тн | WRIGHT JR. (4-6) | Коресн (1-1)    |                 | 8,681   | 2:58 |
| SEPTEMBER 2 VS NOR  | L, 8-4     | 59-81           | <b>4</b> тн | Lee (5-6)        | JOHNSON (2-4)   |                 | 8,253   | 2:25 |
| SEPTEMBER 3 VS NOR  | W, 4-3     | 60-81           | <b>4</b> тн | Масні (5-0)      | WHEELER (5-3)   | BRENNAN (6)     | 10,369  | 2:29 |
| SEPTEMBER 4 VS NOR  | W, 6-3     | 61-81           | 4тн         | WALSH (1-1)      | CRICHTON (7-2)  | ALBURQUERQUE (2 | ) 9,131 | 2:22 |

### 400-HIT CLUB: In

2016, Jason Bourgeois became just the third player in franchise history to join the Charlotte Knights 400-hit Club. He recorded his 400th career Charlote Knights hit in the top of the seventh inning of the game on August 13 against the Lehigh Valley IronPigs in Coca-Cola Park in Allentown, PA. For his Knights career, Bourgeois ranks third overall in franchise history in hits with 404 hits behind all-time Knights



hits leader, Jordan Danks (449), and Joe Borchard (439). Bourgeois also ranks among the all-time franchise leaders in a number of other categories, including: third all-time in at-bats (1,415), third in games played (368), third in runs scored (191), second in stolen bases (71), tied for seventh in doubles (66), and tied for second all-time in triples with Ken Ramos (11). A native of Houston, TX, Bourgeois re-joined the Knights in 2016 after playing for the team in 2007 and 2008. In 2013, he was named to the All Knights Stadium Team. He is also just one of five players in franchise history with 300 or more hits (Jordan Danks, 449, Joe Borchard, 439, Bourgeois, Carlos Sanchez, 347, and Josh Phegley, 312).



### 2017 PLAYER STATS

| BATTERS         Avg.         BAT         PI         PI       <   |                |       | 20   | 1/  | <u> </u> |          |     |      |      |     |        |      |     |     |     |       |      |      | -    | 1    |
|--|----------------|-------|------|-----|----------|----------|-----|------|------|-----|--------|------|-----|-----|-----|-------|------|------|------|------|
| Asone, Curv         202         87         211         36         123         15         1         1         57         144         49         1         75         4         1         292         392         495         887         4           Boungcong, Jacon         266         68         222         25         59         5         1         4         20         71         0         0         1         2307         300         0687         1           Boungcong, Jacon         222         58         1         1         24         6         24         67         0   |                |       |      |     | R        |          |     | 3B   | HR   | RBI |        | BB   | IBB |     | SB  |       |      |      |      | E    |
| B.A.M. C.ASHON         211         36         12         26         7         0         5         15         48         12         0         51         0         1         277         380         687         1           BAART, Ron         222         21         393         83         227         393         84         11         10         46         127         210         33         3         3         33         33         33         33         33         34         353         1654         1           BAART, Ron         2201         51         14         3         14         34         50            |                |       |      |     |          |          |     | -    | -    |     |        |      | -   |     |     | -     |      |      |      | -    |
| Bauelscos, Jason 266 66 222 21 50 5 1 4 24 76 13 0 36 4 2 3.03 351 664 1 Bauelso, Ravato 223 58 162 20 36 8 1 1 1 0 46 127 20 0 38 7 3 3 .352 443 795 2 Buelso, Ravato 7000 1 Bauelso, Nacve 282 59 162 20 36 8 2 6 6 2 6 6 6 7 10 0 40 0 4 43 0 1 0 200 407 70 6 Buelso, Ravato 7000 1 3 0 0 8 10 0 0 0 0 0 0 0 0 0 0 1 1 200 200 100 Datamatos, Nacve 282 99 376 55 99 18 3 12 45 159 46 3 73 4 2 3.47 .421 768 16 Evalue, Abaro 218 46 16 20 32 6 0 5 20 53 18 0 38 1 0 0 .090 100 000 Ceauch, Jerr 0 0 1 4 0 0 0 0 0 0 0 0 0 0 0 0 0 0 0 0   |                |       |      |     |          |          |     |      |      |     |        |      |     |     |     |       |      |      |      | -    |
| Braneric, Rois         293         83         287         290         84         1         3         3         3         3         3         3         3         3         3         3         3         3         1         1         1         1         3         1 <th1< th="">         1         1         1</th1<>   |                |       |      |     |          |          |     | -    |      |     |        |      | -   |     |     |       |      |      |      |      |
| Bueson, Romany         Caseson, Every         Columbra   |                |       |      |     |          |          |     |      |      |     |        |      | -   |     |     |       |      |      |      |      |
| DAVIGSON, MART         O.O.O.O.         O.O.         O.O. <tho.o.< th="">         O.O.        O.O.</tho.o.<>  |                |       |      |     |          |          |     |      |      |     |        |      | -   |     |     |       |      |      |      |      |
| DELAGIAGON         DELAGRAGNA         2216         46         16         16         16         16         17         18         13         12         45         159         46         3         73         4         23         347         421         768         18           GARCIA, MULY         2286         31         112         20         32         6         0         5         20         53         18         0         386         473         3869         0           GARCIA, MULY         2286         31         112         20            |                |       |      |     |          |          |     | -    |      |     |        |      | -   |     |     | -     |      |      |      | 11   |
| Encer, Apana         2.28         16         16         2         3         2         8         19         76         19         1         51         4         3         312         461         773         2           GARCIA, Aursau         0.000         1         4         0 </td <td></td> <td></td> <td>-</td> <td></td> <td></td> <td></td> <td>-</td> <td></td> <td></td> <td></td> <td>•</td> <td>-</td> <td>•</td> <td></td> <td>-</td> <td></td> <td></td> <td></td> <td></td> <td></td>  |                |       | -    |     |          |          | -   |      |      |     | •      | -    | •   |     | -   |       |      |      |      |      |
| GARCA, WILLY         286         31         112         20         32         6         0         5         20         53         18         0         38         0         386         1         0         366         100         000         00         000 <th< td=""><td></td><td></td><td></td><td></td><td></td><td></td><td></td><td></td><td></td><td></td><td></td><td></td><td></td><td></td><td></td><td></td><td></td><td></td><td></td><td></td></th<>   |                |       |      |     |          |          |     |      |      |     |        |      |     |     |     |       |      |      |      |      |
| GARCIA, LANGA         MOO         1         4         0  |                |       |      |     |          |          |     |      |      |     |        |      | -   |     |     |       |      |      |      |      |
| GARCIAL, LEWIM         000         1         4         0         0         0         0         0         1         1         0         0         000         00   |                |       |      |     |          |          | -   | -    |      |     |        |      | -   |     |     | -     |      |      |      | -    |
| GLALEARPE, CASEY         223         125         458         62         101         10         1         1.97         373         670         0           HAYES, DANNY         228         128         439         52         100         23         1         19         67         182         67         2         142         0         2         327         415         74         324         350         674         11           LARIANO, RYMER         2256         123         449         67         15         5         1         71         78         8307         327         4323         416         740         5           MCMANA, New         242         80         30         57         2         9         3         12         36         40         0         10         2         235         663         3           PETEN, JARCERT, JARE         292         45         178         28         52         7         2         9         28         90         0         0         235         660         3           PETEN, JARCERT, JARE         292         45         17         427         12         33         1 <td>GARCIA, LEURY</td> <td>.000</td> <td>-</td> <td>-</td> <td>-</td> <td>0</td> <td>•</td> <td>•</td> <td>•</td> <td>-</td> <td>0</td> <td>-</td> <td>•</td> <td>-</td> <td>-</td> <td>-</td> <td></td> <td></td> <td></td> <td>-</td>  | GARCIA, LEURY  | .000  | -    | -   | -        | 0        | •   | •    | •    | -   | 0      | -    | •   | -   | -   | -     |      |      |      | -    |
| GREER, GRANT         2.32         68         2.20         2.0         51         12         0         1         12         66         24         1         53         .00         3         .006         30         .006         3           LADENDORF, TVLER         2.50         60         200         24         50         14         0         2         21         70         18         0         13         7         4         1.324         .350         674         115         15         17         2         187         420         13         8         .307         .327         .447         .823         16         .325         .680         5         7         7         1         0         0         3         100         0         .138         3         100         0         .148         .217         .837         .447         .823         .166         .565         3         .255         .256         .277         .23         .280         0         .255         .255         .1         .247         .20         .255         .256         .255         .256         .257         .257         .277         .428         .293         .255  |                |       |      |     |          | 1        | •   |      |      | •   | -      |      | •   |     | -   | -     |      |      |      | -    |
| HAres, DANNY         2.28         128         439         52         100         23         1         19         67         182         67         2         142         0         2         327         415         74         7           LIRINOR, RYMER         2.56         123         449         67         115         15         3         17         52         187         42         0         13         112         31         324         356         632         5           Mokaca, Yoan         2.82         80         309         57         87         9         3         12         36         138         49         3         102         0         1.43         2.14         .357         .415         .57         .415         .57         .29         2.80         110         0         2.80         .143         .214         .357         .41         .53         .41         .41         1         3         0         0         .285         .81         .00         .285         .81         .93         .10         .24         .324         .350         .85         .31         .324         .350         .35         .41         .74   |                |       |      |     |          |          |     |      |      |     |        |      |     |     |     |       |      |      |      |      |
| LADERBOORT, THER<br>LIARMAD, FWARE<br>LIARMAD, LIARMAD, LIARMAD |                |       |      |     |          |          |     | -    |      |     |        |      |     |     |     | 2     |      |      |      |      |
| MAr. Jacob         Questa, Nova         Questa, Nova <td></td>  |                |       |      |     |          |          |     |      |      |     |        |      |     |     |     |       |      |      |      |      |
| Moxicon, Yoan         .282         80         309         57         87         9         3         12         36         138         49         3         102         17         8         377         .447         823         11           PENA, RobeRTO         .210         60         200         11         42         7         0         3         10         0         2         0         0         .447         .823         11           PETER, JARC         .245         133         106         9         10         444         22         .350         6.62         1         .447         .833         11         10         0         444         .245         .350         .662         .274         .833         1           SALTON, TYLER         .350         6         2         0         0         1         4         11         3         0         447         .833         1           TEAM TOTAL         .246         36         130         13         25         14         4         10         0         0         447         .833         11         .244         .323         11         .244         .333         <   |                |       |      |     |          |          |     |      |      |     |        |      | -   |     |     |       |      |      |      |      |
| O'DOWD, CHRIS         143         4         1         2         1         0         0         1         3         0         0         1.43         214         .367         0           PETER, JARE         292         45         176         28         10         0         29         10         0         21         0         2         350         66         200         68         3         0         0         21         2         351         506         868         3           PETERS, N, L         .292         45         16         9         1         14  |                |       |      |     |          |          |     |      |      |     |        |      |     |     |     |       |      |      |      |      |
| PERAR, Agametro         210         60         200         11         22         29         0         0         258         290         548         3           PETER, JAN         JA         158         25         866         9         17         2         0         4         9         31         10         0         241         0         0         281         350         666         3           Parters, NAN         274         33         10         14         18         47         138         1         0         443         274         833         1           Sauchno, Tyter         350         6         20         37         1         0         1         42         7         0         1         42         233         441         323         451         16         1204         6         12         244         323         567         11         7         42         20         0         0         0         10         10         10         43         10         10         10         10         10         10         10         10         10         10         10         10         10         10 </td <td></td>  |                |       |      |     |          |          |     |      |      |     |        |      |     |     |     |       |      |      |      |      |
| Perterson, Jance         292         45         7         2         9         28         90         15         0         4         2         2         351         506         856         3           Perterson, Pran         274         33         106         14         29         4         1         4         18         47         20         1         0         0         443         274         833         1           SALADINO, TVLE         3560         6         20         3         7         1         4         14         14         13         0         7         0         4.41         20         1.42         1.43         1.5         0         0         0         0.435         5.55         1.5         1.7         1.42         0         0         4.35         5.67         1.1           Tuncio, Jose         240         13         32         5         1         1.24         1.7         1.42         3.25         1.42         1.20         1.42         3.20         1.43         3.20         1.4         3.2         3.20         1.4         1.4         1.42         1.22         3.20         1.44         1.42 <td< td=""><td></td><td></td><td>-</td><td></td><td></td><td></td><td></td><td>-</td><td></td><td></td><td></td><td>-</td><td>-</td><td></td><td></td><td>-</td><td></td><td></td><td></td><td>-</td></td<>   |                |       | -    |     |          |          |     | -    |      |     |        | -    | -   |     |     | -     |      |      |      | -    |
| PETERSON, D.J.         198         25         86         9         17         2         0         4         9         31         10         0         21         0         0         281         360         642         12           SALADINO, TVLER         350         6         20         3         7         1         0         1         84         11         3         0         0         435         550         985         1           VINICO, JOSE         246         36         130         13         32         5         1         7         42         0         0         435         550         985         12         246         354         71         237         114           TEAM TOTAL         250         142         463         10         0         0         0         31         5         3         0         4         6         12         23         341         12         10         6         6         3         0         5         12         233         34         12         233         16         14         22         16         14         22         11         10         10   |                |       |      |     |          | 52       |     |      |      |     |        |      | -   |     |     |       |      |      |      |      |
| SALADINO, TYLER         350         6         20         3         7         1         0         1         4         11         3         0         7         0         0         435         4550         9865         1           VINICO, JOSE         .246         36         130         13         32         5         1         1         7         422         0         35         5         1         .244         .323         .567         11           TEAM TOTAL         .250         142         4637         164         175         152         124         254         541         164         124         357         15         129         223         311         10         6         6         3         0         5         15         129         233         BECK, GRAS         1         0         2.25         5         0         0         1         1         8.0         2         1         0         4         6         1.22         .207         BERNA, BRANON         0         3.00         1         1         1.43         3         1.4         1.41         .31         1.4         1.41         .31         1.44   | PETERSON, D.J. |       |      |     | -        | 17       |     | 0    | -    |     | 31     |      | -   |     | 0   | -     |      |      |      | 1    |
| SMTR, KEYAN         377         14         53         10         20         6         0         0         13         25         1         7         42         0         0         33         55         1         244         323         567         11           TEAM TOTAL         250         142         4637         614         1157         195         25         142         674         1828         513         16         1204         95         42         324         323         567         11           PITCHERS         W         L         ERA         G         GS         CG         SV         VO         IP         H         R         R         RR         HB         BB         SO         WHIP         AV           Bearty, Max         1         0         10         0         0         0         0         3         10         10         10         11         8.0         2         1         0         4         10         122         25         10         0         15         2         1         1         124         22         10         15         120         10         120         120   |                |       |      |     |          |          | •   | -    | -    |     |        |      |     |     |     | -     |      |      |      | •    |
| VINCG, JOSE         .246         36         130         13         32         5         1         7         42         0         0         35         5         1         244         .323         .567         11           PTEAM TOTAL         250         142         571         157   |                |       | -    |     | -        |          |     | •    |      |     |        |      | -   | -   | •   | -     |      |      |      | -    |
| Team Torat.         .250         142         4637         6114         1157         195         25         142         574         1828         571         16         1204         95         42         .329         .394         .723         114           PITCHERS         W         L         ERA         6         0         0         0         2         3         112         10         6         6         3         0         4         6         2.70         .333           Bearty, Max         1         0         8.10         2         0         0         0         0         3.1         5         3         0         0         4         6         2.70         .333           Bears, Gries         1         0         1.80         0         0         0         5         2         1         0         4         4.12         2.25         .00         1.1         1.20         3.1         10         15         1.20         2.3         1.1         1.5         1.0         1.1         1.22         1.1         1.3         1.100         2.7         1.1         1.3         1.100         2.2         2.3         1.1 <t< td=""><td></td><td></td><td></td><td></td><td></td><td>20<br/>32</td><td></td><td>•</td><td>•</td><td></td><td></td><td>-</td><td>-</td><td></td><td>-</td><td>-</td><td></td><td></td><td></td><td></td></t<>  |                |       |      |     |          | 20<br>32 |     | •    | •    |     |        | -    | -   |     | -   | -     |      |      |      |      |
| AlbustRouer,Oue, AL       0       0       0       2       3       11.2       10       6       6       3       0       5       15       1.29       233         Bearry, Max,<br>Brexx, CHRS       1       0       2,25       5       0       0       0       1       1       8.0       6       2       0       0       4       6       2.70       333         Bearx, Max,<br>Brexx, Araon       0       0       3.06       14       0       0       0       5.0       5       2       1       0       1       5       1.20       263         Busin, Zack       0       4       4.05       29       0       0       0       2       4.91       59       26       22       4       1.3       44       1.46       2.98       2.25       1.01       0       1.38.1       175       107       84       18       5       7       7       1.16.0       2.77       1.14.1       2.31       1.00       2.27       3.33       1.00       2.2       1.25       1.88       5       7       7       1.16.0       3.00       2.2       2.1       1.4       1.22       2.2       8       1.2  |                |       |      |     |          |          |     |      |      |     |        |      |     |     |     | -     |      |      |      |      |
| AlbustRouer,Oue, AL       0       0       0       2       3       11.2       10       6       6       3       0       5       15       1.29       233         Bearry, Max,<br>Brexx, CHRS       1       0       2,25       5       0       0       0       1       1       8.0       6       2       0       0       4       6       2.70       333         Bearx, Max,<br>Brexx, Araon       0       0       3.06       14       0       0       0       5.0       5       2       1       0       1       5       1.20       263         Busin, Zack       0       4       4.05       29       0       0       0       2       4.91       59       26       22       4       1.3       44       1.46       2.98       2.25       1.01       0       1.38.1       175       107       84       18       5       7       7       1.16.0       2.77       1.14.1       2.31       1.00       2.27       3.33       1.00       2.2       1.25       1.88       5       7       7       1.16.0       3.00       2.2       2.1       1.4       1.22       2.2       8       1.2  | PITCHERS       | WL    | ERA  | G   | GS       | CG       | SHC | ) S' | V SV | vo  | IP     | Н    | R   | ER  | Н   | R HE  | B BB | SO   | WHIP | AVG  |
| BECK, CHRIS         1         0         2.25         5         0         0         1         1         8.0         6         2         2         1         0         4         6         1.22         2.07           BREMWAR, BARNON         0         0         1.80         3         0         0         0         6         6         1.7.2         16         6         6         0         1         5         1.20         2.63           BURD, ZACK         0         4         4.05         29         0         0         7         9         33.1         30         18         15         2         3         1.7         51         1.41         2.21           CARK, DYLAN         0         3.00         2         0         0         0         1.81         1.75         107         84         87         71         1.60         2.27           DANISH, TYLER         4         4.4         2         0         0         1.42.2         88         81         18         7         65         96         1.56         2.68         60         6         2         1         1.40         2.2         2.47         1.44   |                |       |      |     |          |          |     |      |      |     | 11.2   |      |     |     |     |       |      |      | 1.29 | .233 |
| BREMANN, BRANDON         0         0         3.06         14         0         0         0         6         6         7.2         16         6         6         0         1         9         16         1.42         250           BUMRE, ARANON         0         1         5         2         0         0         1         5         1         0         1         5         1         2.2         2.3         17         51         1.41         2.31           CARK, BRAN         6         1         4.01         36         0         0         2         4         491         59         26         22         1         1         1         3         44         1.46         298           COVEY, D'LIAN         0         0         0         0         138.1         175         107         84         18         5         47         71         1.60         277           DUNNING, JARE         2         0         138.2         122         18         17         2         2         2         1.28         383         18         7         5         16         1.03         18         1.4         1.278  |                |       |      |     | -        | -        | -   | •    | •    |     |        | -    |     |     | •   | •     |      | -    |      |      |
| Burmer, Araon         0         0         1         0         0         1         5         1         202         263           Burdi, Zack         0         4         4.05         29         0         0         7         9         33.1         30         18         15         2         3         17         51         1.41         .233           CARK, Brain         6         1         4.01         36         0         0         2         4         49.1         59         26         22         1         1         1         3         1.000         227           Danish, TYLER         4         4.54         7         26         1         0         0         1         1.22         8         6         6         2         1         1         1         3         1.00         27         1.5         107         84         1.8         7         16         96         1.56         2.68           Dunnish, TYLER         4         4.4         24         24         2         0         0         1         1.22         86         6         2         1         5         1.66         2.68         1.66 <td>_ , _</td> <td></td> <td></td> <td></td> <td>-</td> <td></td> <td>-</td> <td></td> <td></td> <td></td> <td></td> <td></td> <td></td> <td></td> <td></td> <td>-</td> <td></td> <td>-</td> <td></td> <td></td>   | _ , _          |       |      |     | -        |          | -   |      |      |     |        |      |     |     |     | -     |      | -    |      |      |
| BURD, ZACK         0         4         4.05         2.9         0         0         0         7         9         33.1         30         18         15         2         3         17         51         1.41         23.1           COVEY, DYLAN         0         0         3.00         2         0         0         0         6.0         5         2         2         1         1         1         3         100         227           DANISH, TYLER         4         14         5.47         7.1         1.60         2277           DUNNING, AKE         2         0         10.43         8         0         0         0         1.4.22         25         18         17         2         2         12         2.5         3.85           FAULMER, CARSON         7         9         5.79         2.5         2.5         0         0         1.26.2         8         6         6         2         1         5.5         1.1.03         1.33           GOLDBERG, BRAD         3         2         3.35         3.0         0         0         0         4.263         GOLDBERG, BRAD         3         0         0         1  | _ /.           | • •   |      |     | -        | -        | -   | -    | -    |     |        |      | -   | -   | •   |       |      |      |      |      |
| CLARK, BRIAN         6         1         4.01         36         0         0         2         4         49.1         59         26         22         4         4         13         44         1.46         292           DANISH, TVLER         4         14         5.47         26         25         1         0         0         138.1         175         107         84         18         5         47         71         1.60         .227           DUNNING, JAKE         2         0         1         4.22         0         0         0         1.32         89         81         18         5         47         71         1.60         .277           DUNNING, JAKE         2         0         0         0         1.32         89         81         18         7         65         96         1.66         .268           GOLTOS, LUCAS         6         10         4.48         24         2         0         0         1.278         10         4         0         1.28         .20         22         47         1.54         .263           GOLDEREN, BRAD         3         1         2.78         10         4   |                | • •   |      |     | -        | -        | -   | -    | •    |     |        |      |     |     |     | -     |      |      |      |      |
| DANISH, TYLER         4         14         5.47         26         25         1         0         0         0         138.1         175         107         84         18         5         47         71         1.60         277           DUNING, JARE         2         0         10.43         8         0         0         0         14.2         25         18         17         2         2         8         6         2         1         5         16         1.03         .188           FULRER, CARSON         7         9         5.79         25         25         0         0         0         122.2         66         64         17         4         59         134         1.41         253           GOLDEERG, BRAD         3         2         3.35         30         0         0         1         1.63         1.74         Hold         1.4         1.54         .233           GOLDEERG, BRAD         3         1         2.78         10         4         0         0         0         32.1         26         10         10         4         8         24         1.05         .233         600         1.48   |                | 6 1   | 4.01 | 36  | 0        | -        | 0   | 2    |      |     | 49.1   | 59   | 26  | 22  | 4   | 4     | 13   |      | 1.46 | .298 |
| Dunning, Jake         2         0         10.43         8         0         0         0         14.2         25         18         17         2         2         8         12         2.2         38           FARQUHAR, DANNY         0         1         4.26         12         0         0         1         12.2         8         6         2         1         5         16         1.03         .188           FULMER, CARSON         7         9         5.79         2.5         2.5         0         0         1         12.2         86         6         2         1         5         6         2.28         .18         7         65         96         1.56         .280           GOLDERGE, BRAD         2         0         0         0         0         0         0         0         0         0         1         1.50         .333           HASLE, DREW         0         0         0         0         0         0         0         0         0         0         1         1.50         .333           JOHNSO, NEEL         2         4         6.44         10         0         0         0         0   |                | • •   |      |     | •        | •        | -   | •    | -    |     |        |      |     |     |     |       |      |      |      |      |
| FARQUHAR, DANNY         0         1         4.26         12         0         0         1         1         12.2         8         6         6         2         1         5         16         1.03         1.88           FULMER, CARSON         7         9         5.79         25         25         0         0         0         126.0         132         89         81         18         7         65         96         1.56         .268           GOLDEERG, BRAD         3         2         3.35         30         0         0         0         5.77         40.1         40         19         15         2         0         22         47         1.54         .263           GOLDEERG, BRAD         3         2         3.35         30         0         0         0         4.2         7         3         3         0         0         1         1.65         .333           HASLER, DRAWD         3         1         2.78         10         4         0         0         0         32.1         26         10         10         4         8         24         1.05         252         10         0         16  |                |       |      |     |          | -        | -   | -    | -    |     |        |      |     |     |     |       |      |      |      |      |
| FULMER, CARSON       7       9       5.79       25       25       0       0       0       126.0       132       89       81       18       7       65       96       1.56       .268         GIOLIDE, LUCAS       6       10       4.48       24       24       2       2       0       0       128.2       122       66       64       17       4       59       134       1.41       .253         GOIDERER, BRAD       2       0       0       0       0       0       0       0       0       128.2       122       66       64       17       4       59       134       1.41       .253         GONZALEZ, MIGUEL       0       1       1.50       33       0       0       0       0       0       0  |                |       |      |     | -        | •        | -   | •    | -    |     |        |      |     |     |     |       |      |      |      |      |
| Gloutop, Lucas       6       10       4.48       24       24       2       2       0       0       128.2       122       66       64       17       4       59       134       1.41       .253         Goldberg, Brad       3       2       3.35       30       0       0       5       7       40.1       40       19       15       2       0       22       47       1.54       .263         Gonzalez, Miduel       0       5.79       1       1       0       0       0       6.0       4       1       0       0       0       1       1.50       .33         Haster, Drew       0       0       0.00       2       0       0       0       32.1       26       10       10       4       0       8       24       1.05       .222       1.0       1       1       0.083       .174       1.0       1.0       1.0       1.0       1.0       1.0       1.0       1.0       1.0       1.0       1.1       0.0       1.2       1.0       1.0       1.0       1.0       1.0       1.0       1.0       1.0       1.0       1.0       1.0       1.0       1.0   |                | •     |      |     |          | -        | -   |      | -    |     |        |      |     | -   |     |       |      |      |      |      |
| GONZALEZ, MIGUEL       0       0       0       0       4.2       7       3       3       0       0       1       1.50       .333         HASLER, DREW       0       0       0.00       2       0       0       0       0       6.0       4       1       0       0       0       1       1       0.83       .174         HOLMBERG, DAVD       3       1       2.78       10       4       0       0       0       3.12.6       10       10       4       0.83       .174         HolmBERG, DAVD       1       1.80       12       0       0       3       3       15.0       7       3       3       0       0       8       143       12.23       143       222         Johnson, Steve       2       4       6.44       10       0       0       0       0       15.0       15       5       0       0       5       17       1.33       263         LAMB, WILL       0       1       0       0       0       0       0       0       12       35.0       16       5       13       13       12.4       220       14       20       <   |                |       |      | 24  | 24       |          |     | -    | 0    |     |        |      |     | 64  |     |       |      | 134  | 1.41 | .253 |
| HASLER, DREW       0       0       0       0       0       0       0       0       0       0       0       1       1       0.83       .174         HOLMBERG, DAVID       3       1       2.78       10       4       0       0       0       32.1       26       10       10       4       0       8       24       1.05       .222         INFANTE, GERCORY       0       1       1.80       12       0       0       0       33       15.0       7       3       3       0       0       8       24       1.05       .223       60       1.48       .289         KOPECH, MICHAEL       1       1       3.00       3       0       0       1       2       35.0       45       36       29       11       0       20       35       1.86       .302         LOPEZ, REYNALDO       6       7       3.79       22       22       0       0       0       9.2       12       9       9       3       1       3       6       1.55       220       0       0       1       0.0       0       5       1.0       1.0       1.5       1.5  |                |       |      |     | •        | •        | •   | -    | -    |     |        |      |     | • • |     |       |      |      |      |      |
| HOLMBERG, DAVID       3       1       2.78       10       4       0       0       0       32.1       26       10       10       4       0       8       24       1.05       .222         INFANTE, GERGORY       0       1       1.80       12       0       0       0       3       3       15.0       7       3       3       0       0       8       18       1.00       .143         JOHNSON, STEVE       2       4       6.44       10       0       0       0       0       58.2       64       42       42       10       5       23       60       1.48       .263         LAMB, WILL       0       1       7.46       17       3       0       0       12       35.0       45       36       29       11       0       20       35       1.86       .302         LOWE, MARK       0       0       8.8       8       0       0       0       92       12       9       9       3       13       1.4       2.4       .220         LOWE, MARK       0       0       3.60       12       2       0       0       0       10  |                |       |      | -   | •        | -        | •   | •    |      |     |        | •    | 3   | -   | •   | 0     | 0    |      |      |      |
| INFANTE, GERGORY         0         1         1.80         12         0         0         3         3         15.0         7         3         3         0         0         8         18         1.00         .143           JOHNSON, STEVE         2         4         6.44         10         0         0         0         58.2         64         42         42         10         5         23         60         1.48         .289           KOPECH, MICHAEL         1         7.46         17         3         0         0         15.0         15         5         5         0         0         5         17         13.3         .263           LAMB, WILL         0         1         7.46         17         3         0         0         123.0         .155         .55         0         0         5         175         .133         .263           LOPEZ, REYNALDO         6         7         3.79         22         .22         0         0         0         .121.0         .101         .56         .51         .16         .349         .131         .124         .200           LOPEZ, REYNALDO         0         3.60         <   |                | 0 0   |      |     | •        | •        | 0   | •    | 0    |     |        |      | 10  | •   | •   | 0     | 8    |      |      |      |
| JOHNSON, STEVE       2       4       6.44       10       0       0       0       0       58.2       64       42       42       10       5       23       60       1.48       .289         KOPECH, MICHAEL       1       1       3.00       3       3       0       0       0       15.0       15       5       5       0       0       5       17       1.33       .263         LAMB, WILL       0       1       7.46       17       3       0       0       121.0       101       56       51       16       34       49       131       1.2       .220         LOWE, MARK       0       0       8.38       8       0       0       0       5.0       6       3       2       1       0       0       5       .200       5       .200       1.11       1.4       .220         COREY, LUEBKE       0       0       3.60       12       2       0       0       1       30.0       23       12       12       7       0       10       28       1.10       .215         MINAYA, JUAN       1       0       1.42       13       0       0 <td></td>  |                |       |      |     |          |          |     |      |      |     |        |      |     |     |     |       |      |      |      |      |
| LAMB, ŴILL       0       1       7.46       17       3       0       0       1       2       35.0       45       36       29       11       0       20       35       1.86       .302         LOPEZ, REYNALDO       6       7       3.79       22       22       0       0       0       121.0       101       56       51       16       3       49       131       1.24       .220         LOWE, MARK       0       0       8.38       8       0       0       0       9.2       12       9       9       3       1       3       6       1.55       .220         COREY, LUEBKE       0       0       3.60       12       2       0       0       0       130.0       23       12       12       7       0       10       2.8       1.10       .300         MINAYA, JUAN       1       0       1.42       13       0       0       0       16       13.1       25       17       17       1       1       5       15       1.16       .336       2.25       .391         PELFREY, MIKE       0       2       7.50       2       2       0  |                |       |      |     |          |          |     |      |      |     |        |      |     |     |     |       |      |      |      |      |
| LOPEZ, REYNALDO       6       7       3.79       22       22       0       0       0       121.0       101       56       51       16       3       49       131       1.24       .220         LOWE, MARK       0       0       8.38       8       0       0       0       0       9.2       12       9       9       3       1       3       6       1.55       .220         COREY, LUEBKE       0       0       3.60       12       2       0       0       1       30.0       23       12       12       7       0       10       28       1.10       .215         MINAYA, JUAN       1       0       1.42       13       0       0       0       17       3       3       0       1       5       12       2.25       .391         PARNELL, BOBBY       3       3       11.48       12       0       0       0       6.0       10       5       5       2       1       3       4       2.17       .357         PELFREY, MIKE       0       2       7.50       2       2       0       0       0       7.0       6       2       <   |                |       |      |     |          | -        | -   | -    |      |     |        |      |     |     | -   | -     |      |      |      |      |
| Lowe, Mark       0       0       8.38       8       0       0       0       0       9.2       12       9       9       3       1       3       6       1.55       .220         COREY, LUEBKE       0       0       3.60       2       1       0       0       0       0       5.0       6       3       2       1       0       0       5       1.20       .300         Machi, Jean       5       0       3.60       12       2       0       0       0       1       30.0       23       12       12       7       0       10       28       1.10       .215         Minava, Juan       1       0       1.42       13       0       0       0       0       16       13.1       25       17       17       1       1       5       12       2.25       .391       Petricka, Jake       0       0       2.2       0       0       0       0       0       0       0       0       0       0       2.2       17       17       1       1       5       12       2.25       .391       Petricka, Jake       0       0       2.57       5   |                |       |      | 17  | 3        |          |     |      |      |     |        |      |     |     |     |       |      |      |      |      |
| COREY, LUEBKE         0         0         3.60         2         1         0         0         0         5.0         6         3         2         1         0         0         5         1.20         .300           MACHI, JEAN         5         0         3.60         12         2         0         0         0         1         30.0         23         12         12         7         0         10         28         1.10         .215           MINAYA, JUAN         1         0         1.42         13         0         0         0         19.0         17         3         3         0         1         5         15         1.16         .236           PARNELL, BOBBY         3         3         11.48         12         0         0         0         6         13.1         25         17         17         1         1         5         12         2.25         .391           PelFREY, Mike         0         2         7.50         2         2         0         0         0         7.0         6         2         2         0         0         2.257         301         2.17         .357 <tr< td=""><td></td><td>•</td><td></td><td></td><td></td><td></td><td>-</td><td>-</td><td></td><td></td><td></td><td></td><td></td><td></td><td></td><td></td><td></td><td></td><td></td><td></td></tr<>  |                | •     |      |     |          |          | -   | -    |      |     |        |      |     |     |     |       |      |      |      |      |
| Machi, Jean       5       0       3.60       12       2       0       0       1       30.0       23       12       12       7       0       10       28       1.10       .215         Minaya, Juan       1       0       1.42       13       0       0       0       0       19.0       17       3       3       0       1       5       15       1.16       .236         Parnell, Bobby       3       3       11.48       12       0       0       0       1       6       13.1       25       17       17       1       1       5       12       2.25       .391         PelFRey, Mike       0       2       7.50       2       2       0       0       0       6.0       10       5       5       2       1       3       4       2.17       .357         Petricka, Jake       0       2.57       5       0       0       0       7.0       6       2       2       0       0       2.4       1.14       .240         Purke, Mattr       4       5       3.84       48       0       0       0       13.2       17       15       <   |                |       |      |     | -        |          |     |      |      |     |        |      |     | 2   |     |       |      |      |      |      |
| PARNELL, BOBBY       3       3       11.48       12       0       0       1       6       13.1       25       17       17       1       1       5       12       2.25       .391         PELFREY, MIKE       0       2       7.50       2       2       0       0       0       6.0       10       5       5       2       1       3       4       2.17       .357         PETRICKA, JAKE       0       0       2.57       5       0       0       0       0       7.0       6       2       2       0       0       2       4       1.14       .240         PURKE, MATT       4       5       3.84       48       0       0       0       4       65.2       61       29       28       4       5       28       80       1.36       .251         Rodon, Carlos       0       3       3.21       3       3       0       0       0       13.2       17       15       14       0       0       7       11       1.76       .288         Shields, JAMES       0       3       3.21       3       0       0       0       25.1 <t< td=""><td></td><td>5 0</td><td></td><td></td><td>2</td><td></td><td></td><td>0</td><td></td><td></td><td>30.0</td><td></td><td></td><td></td><td></td><td>0</td><td></td><td>28</td><td></td><td></td></t<>  |                | 5 0   |      |     | 2        |          |     | 0    |      |     | 30.0   |      |     |     |     | 0     |      | 28   |      |      |
| PELFREY, MIKE         0         2         7.50         2         2         0         0         0         6.0         10         5         5         2         1         3         4         2.17         .357           PETRICKA, JAKE         0         0         2.57         5         0         0         0         0         7.0         6         2         2         0         0         2         4         1.14         .240           PURKE, MATT         4         5         3.84         48         0         0         0         4         65.2         61         29         28         4         5         28         80         1.36         .251           RODON, CARLOS         0         3         9.22         3         3         0         0         0         13.2         17         15         14         0         0         7         11         1.76         .288           SHIELDS, JAMES         0         3         3.21         3         3         0         0         0         25.1         24         15         15         4         1         11         32         1.38         .247  |                |       |      |     | -        | -        | -   | -    | -    |     |        |      |     |     | -   |       |      |      |      |      |
| PETRICKA, JAKE       0       0       2.57       5       0       0       0       0       7.0       6       2       2       0       0       2       4       1.14       .240         PURKE, MATT       4       5       3.84       48       0       0       0       4       65.2       61       29       28       4       5       28       80       1.36       .251         RODON, CARLOS       0       3       9.22       3       3       0       0       0       13.2       17       15       14       0       0       7       11       1.76       .288         SHIELDS, JAMES       0       3       3.21       3       3       0       0       0       14.0       13       7       5       0       0       3       14       1.14       .250         Soto, GIOVANNI       0       0       5.33       16       0       0       0       25.1       24       15       15       4       1       11       32       1.38       .247         TURNER, COLTON       1       1       6.85       15       1       0       0       0       22.1  |                |       |      |     |          |          |     | -    |      |     |        |      |     |     |     |       |      |      |      |      |
| Purke, Matt       4       5       3.84       48       0       0       0       4       65.2       61       29       28       4       5       28       80       1.36       .251         RODON, CARLOS       0       3       9.22       3       3       0       0       0       13.2       17       15       14       0       0       7       11       1.76       .288         SHIELDS, JAMES       0       3       3.21       3       3       0       0       0       14.0       13       7       5       0       0       3       14       1.14       .250         Soto, GIOVANNI       0       0       5.33       16       0       0       0       22.1       30       18       17       5       0       0       3       .247         TURNER, COLTON       1       1       6.85       15       1       0       0       0       22.1       30       18       17       5       0       6       19       1.61       .309       Valerio, Kelvis       1       0       3.00       1       0       0       0       0       0       1       1.80   |                |       |      |     |          | -        | -   | -    | -    |     |        |      |     |     |     |       |      |      |      |      |
| RODON, CARLOS         0         3         9.22         3         3         0         0         0         13.2         17         15         14         0         0         7         11         1.76         .288           SHIELDS, JAMES         0         3         3.21         3         3         0         0         0         14.0         13         7         5         0         0         3         14         1.14         .250           Soto, GIOVANNI         0         0         5.33         16         0         0         0         25.1         24         15         15         4         1         11         32         1.38         .247           TURNER, COLTON         1         1         6.85         15         1         0         0         0         22.1         30         18         17         5         0         6         19         1.61         .309           VALERIO, KELVIS         1         0         3.00         1         0         0         0         1         3.0         5         1         1         0         0         4         1.67         .385           VOLSTAD, CHRIS  |                |       |      | 48  |          |          |     |      |      |     |        |      |     | 28  |     |       | 28   |      |      |      |
| SOTO, GIOVANNI         0         0         5.33         16         0         0         0         0         25.1         24         15         15         4         1         11         32         1.38         .247           TURNER, COLTON         1         1         6.85         15         1         0         0         0         22.1         30         18         17         5         0         6         19         1.61         .309           VALERIO, KELVIS         1         0         3.00         1         0         0         0         1         3.0         5         1         1         0         0         4         1.67         .385           VOLSTAD, CHRIS         3         10         5.57         27         18         2         0         1         118.0         161         82         73         12         4         23         71         1.56         .332           WALSH, CONNOR         1         1         3.86         12         0         0         0         14.0         16         6         0         1         6         13         1.57         .308         YNOA, MICHAEL         1   |                |       |      |     |          | -        | -   | -    | Ó    |     |        |      |     |     |     |       |      |      |      |      |
| TURNER, COLTON       1       1       6.85       15       1       0       0       0       22.1       30       18       17       5       0       6       19       1.61       .309         VALERIO, KELVIS       1       0       3.00       1       0       0       0       1       3.0       5       1       1       0       0       4       1.67       .385         VOLSTAD, CHRIS       3       10       5.57       27       18       2       0       1       118.0       161       82       73       12       4       23       71       1.56       .332         WALSH, CONNOR       1       1       3.86       12       0       0       0       14.0       16       6       6       0       1       6       13       1.57       .308         YNOA, MICHAEL       1       0       5.40       8       0       0       1       2       8.1       7       5       5       2       1       6       10       1.56       .241  | SHIELDS, JAMES |       | 3.21 |     | 3        | -        | -   | -    | -    |     |        |      |     |     |     | •     |      |      |      |      |
| VALERIO, KELVIS         1         0         3.00         1         0         0         0         1         3.0         5         1         1         0         0         4         1.67         .385           VOLSTAD, CHRIS         3         10         5.57         27         18         2         0         1         1         118.0         161         82         73         12         4         23         71         1.56         .332           WALSH, CONNOR         1         1         3.86         12         0         0         0         14.0         16         6         6         0         1         6         13         1.57         .308           YNOA, MICHAEL         1         0         5.40         8         0         0         1         2         8.1         7         5         5         2         1         6         10         1.56         .241  |                |       |      |     |          |          | -   |      | -    |     |        |      |     |     |     |       |      |      |      |      |
| VOLSTAD, CHRIS         3         10         5.57         27         18         2         0         1         1         118.0         161         82         73         12         4         23         71         1.56         .332           WALSH, CONNOR         1         1         3.86         12         0         0         0         14.0         16         6         6         0         1         6         13         1.57         .308           YNOA, MICHAEL         1         0         5.40         8         0         0         1         2         8.1         7         5         5         2         1         6         10         1.56         .241   |                |       |      |     |          | -        | -   | -    |      |     |        |      |     |     |     |       |      |      |      |      |
| Walsh, Connor         1         1         3.86         12         0         0         0         14.0         16         6         0         1         6         13         1.57         .308           YNOA, MICHAEL         1         0         5.40         8         0         0         1         2         8.1         7         5         5         2         1         6         10         1.56         .241   |                |       |      |     |          |          | -   | -    | -    |     |        |      |     |     |     |       |      |      |      |      |
| YNOA, MICHAEL 1 0 5.40 8 0 0 0 1 2 8.1 7 5 5 2 1 6 10 1.56 .241  |                |       |      |     |          |          | -   | -    | -    |     |        |      |     |     |     |       |      |      |      |      |
| TEAM TOTAL         61         81         4.79         142         142         5         2         31         51         1216.0         1298         730         647         148         47         475         1090         1.46         .273  | YNOA, MICHAEL  |       | 5.40 | 8   | •        | -        |     |      |      |     | 8.1    | 7    | -   |     |     |       |      |      | 1.56 | .241 |
|  | TEAM TOTAL     | 61 81 | 4.79 | 142 | 142      | 5        | 2   | 31   | I 51 | i - | 1216.0 | 1298 | 730 | 647 | 7 1 | 48 47 | 475  | 1090 | 1.46 | .273 |

2018 Charlotte Knights Media Guide



ÉÈ

## 2017 GAME HIGHS



### 2017 TEAM HIGHS

|                        | KNIGHTS                                    | OPPONENT                                  |
|------------------------|--|---|
| Most Runs              | 16 (7/7 @ Louisville)                      | 17 (6/24 @ Durham)                        |
| Margin of Victory      | 12 (7/7 @ Louisville)                      | 14 (6/24 @ Durham)                        |
| Most Runs (Inning)     | 9 (2x: last - 8th inning 7/7 @ Louisville) | 11 (4th Inning 6/24 @ Durham)             |
| Most Hits              | 22 (7/7 @ Louisville)                      | 19 (7/13 vs Gwinnett)                     |
| Fewest Hits            | 1 (8/1 @ Durham)                           | 0 (5/25-1 vs Syracuse)                    |
| Most 2B                | 5 (4x: last - 8/27 vs Gwinnett)            | 6 (4x: last - 7/6 @ Durham)               |
| Most 3B                | 1 (25x: last - 9/2 vs Norfolk)             | 2 (5x: last - 9/1 vs Norfolk)             |
| Most HR                | 6 (4/8 vs Norfolk)                         | 5 (6/18 vs Indianapolis)                  |
| Most HR (Inning)       | 3 (3x: last, 2nd Inning 5/2 vs Norfolk)    | 2 (12x: last - 3rd Inning 9/2 vs Norfolk) |
| Most SB                | 4 (4/19 vs Pawtucket)                      | 3 (8x: last - 8/6 vs Gwinnett)            |
| Most BB (Batters)      | 13 (6/14 vs Louisville)                    | 10 (2x: last - 7/15 vs Gwinnett)          |
| Most K (Batters)       | 18 (7/6 @ Durham)                          | 15 (7/26 vs Columbus)                     |
| Most DP Turned         | 4 (4/18 vs Pawtucket)                      | 3 (5x: last - 9/3 vs Norfolk)             |
| Most Team Left on Base | 19 (4/6 vs Norfolk)                        | 14 (4/28 @ Columbus)                      |
| Most Errors            | 6 (6/1 @ Syracuse)                         | 3 (5x: last - 9/4 vs Norfolk)             |

### 2017 INDIVIDUAL GAME HIGHS

|               | KNIGHTS  | OPPONENT  |
|---------------|--|---|
| АВ            | 6 (14x: last - Tyler Ladendorf 7/26 vs Columbus)           | 6 (11x: last - Williams, Cave, Andujar 7/28 vs Scranton/Wilkes-Barre) |
| Hits          | 5 (Cody Asche 7/7 @ Louisville)                            | 5 (Danny Santana 7/15 vs Gwinnett)                                    |
| Total Bases   | 10 (Rymer Liriano 6/18 vs Indianapolis)                    | 12 (Bill McKinney 7/28 vs Scranton/Wilkes-Barre)                      |
| 2B            | 2 (15x: last - Casey Gillaspie 8/27 @ Gwinnett)            | 2 (26x: last - Luis Sardinas 8/24-2 vs Norfolk)                       |
| HR            | 2 (7x: last - Danny Hayes 8/20 vs Lehigh Valley)           | 2 (9x: last - David Washington 9/3 vs Norfolk)                        |
| RBI           | 6 (Danny Hayes 8/20 vs Lehigh Valley)                      | 6 (4x: last - Bill McKinney 7/28 vs Scranton/Wilkes-Barre)            |
| Runs Scored   | 4 (2x: last - Willy Garcia 7/24 vs Columbus)               | 4 (Bill McKinney 7/28 vs Scranton/Wilkes-Barre)                       |
| SB            | 2 (8x: last - Jacob May 8/27 @ Gwinnett)                   | 2 (3x: last - Cade Gotta 7/6 @ Durham)                                |
| BB            | 4 (3x: last - Nicky Delmonico 6/14 vs Louisville)          | 4 (Mike Ford 7/28 vs Scranton/Wilkes-Barre)                           |
| К             | 4 (5x: last - Rymer Liriano 8/17 vs Toledo)                | 4 (9x: last - Rio Ruiz 8/27 @ Gwinnett)                               |
| IP (Starter)  | 7.0 (11x: last - Chirs Volstad 8/31 vs Durham)             | 9.0 (Shawn Morimando 6/27 vs Columbus)                                |
| IP (Reliever) | 4.0 (4x: last - Jean Machi 8/11 @ Lehigh Valley)           | 7.0 (Chris Narveson 7/26 vs Columbus)                                 |
| Hits          | 12 (Tyler Danish 6/25 @ Durham)                            | 10 (5x: last - Ben Lively 8/10 @ Lehigh Valley)                       |
| Runs          | 10 (2x: last - Tyler Danish 7/28 vs Scranton/Wilkes-Barre) | 9 (Kyle McMyne 7/7 @ Louisville)                                      |
| Earned Runs   | 9 (3x: last - Tyler Danish 7/28 vs Scranton/Wilkes-Barre)  | 9 (Kyle McMyne 7/7 @ Louisville)                                      |
| BB (Start)    | 6 (Tyler Danish 6/19 @ Gwinnett)                           | 6 (Clay Holmes 6/16 vs Indianapolis)                                  |
| BB (Relief)   | 4 (2x: last, Brad Goldberg 6/7 @ Scranton/WB)              | 4 (Andy Oliver 8/5 vs Norfolk)  |
| K (Start)     | 12 (Reynaldo Lopez 7/16 vs Gwinnett)                       | 12 (Shawn Morimando 6/27 vs Columbus)                                 |
| K (Relief)    | 6 (2x: last - Giovanni Soto 5/26 vs Buffalo)               | 8 (Ryan Merritt 4/28 @ Columbus)                                      |



## 2017 Knights Knotes




<u>KNIGHT LIGHTS</u>: The Charlotte Knights (61-81) wrapped up the 2017 season on Monday, September 4th with a 6-3 win over the Norfolk Tides at BB&T Ballpark. Their 61-win season was their lowest total since 2005 when they went 57-87. The team's fourth place finish was their first since 2014 when they compiled a 63-81 record. the franchise became the Knights (1988), they have finished second or higher 10 times.

**<u>FIRST-YEAR MANAGER</u>**: Mark Grudzielanek, a 15-year major leaguer, took over for the Knights at the start of the season in place on 2016 manager, Julio Vinas (returned to Double-A Birmingham in 2017). Grudzielanek, a career .289 hitter in the bigs, managed Triple-A for the first time in his career. Previously, Grudzielanek spent two seasons in the Arizona organization as a manager (2015 with Kane County) and as an assistant coordinator of player development (2016). The 2017 season was his first in Chicago's system. For his career as a minor league manager (two seasons), Grudzielanek now owns a 145-135 mark.

**FROM THE SOUTH TO THE SOUTH SIDE:** A total of 185 roster moves were made over the course of the 2017 season. With that, a total of 22 players earned a promotion from Charlotte to Chicago in 2017. Those players (along with the dates they were promoted to the White Sox) are as follows: RHP Tommy Kahnle (April 6), catcher Kevan Smith (April 13 & May 10), OF Willy Garcia (April 14, May 2, & July 27), RHP Mike Pelfrey (April 22), RHP Chris Beck (April 25), LHP David Holmberg (May 4 & September 1), RHP Gregory Infante (May 15), RHP Tyler Danish (May 26), RHP Juan Minaya (May 26 & June 26), OF Adam Engel (May 27 & June 20), RHP Brad Goldberg (June 3 and July 19), 2B Yoan Moncada (July 19), LHP Aaron Bummer (July 27), INF/OF Nicky Delmonico (August 1), RHP Reynaldo Lopez (August 11), RHP Danny Farquhar (August 19), RHP Carson Fulmer (August 21 and September 1), RHP Lucas Giolito (August 22), catcher Rob Brantly (August 26), OF Rymer Liriano (September 2), RHP Al Alburquerque (September 8), and RHP Chris Volstad (September 8).

**PROSPECT PARTY:** At the 2016 MLB Winter Meetings, the Chicago White Sox made a big splash. The franchise traded both Chris Sale and Adam Eaton and welcomed a number of prospects back in those trades. Three of those prospects they welcomed back began the season with the Knights. 2B Yoan Moncada, who entered the season ranked as the top prospect in the organization (and baseball), was the cornerstone of the Sale trade with the Boston Red Sox. As for the Eaton trade with the Washington Nationals, RHPs Lucas Giolito and Reynaldo Lopez were important pieces, who both began the 2017 season with the Knights. Giolito was ranked as the second-best prospect in the organization to begin the season, while Lopez was ranked third. RHP Zack Burdi, Chicago's first round pick in 2016, also started the season with the Knights. He began the season ranked sixth in the organization. The club's first round pick in 2015, RHP Carson Fulmer, also returned to Charlotte to begin the season – giving the Knights five of Chicago's top 10 prospects (as ranked by Baseball America) on the Opening Day roster. Rounding out the top 20 prospects list for the organization on the team's Opening Day roster were RHP Tyler Danish (18), and OF Adam Engel (19).

MONCADA MANIA: 2B Yoan Moncada began the season with the Charlotte Knights and went on to have a successful stint in Charlotte before being recalled to the Chicago White Sox on Wednesday, July 19th. At the time of his promotion to Chicago, Moncada was ranked as the number one prospect in Major League Baseball by MLB.com and Baseball America. He hit .282 (87-for-309) with 57 runs scored, nine doubles, three triples, 12 home runs, 36 RBIs, 17 stolen bases, and a .377 on-base percentage in 80 games with the Knights in 2017. A native of Abreus, Cuba, Moncada was elected as a 2017 International League All-Star, but did not participate. Instead, the 22-year-old participated in the 2017 SiriusXM Futures Game on Sunday, July 9th in Miami, FL. During his first month of the season with Charlotte, Moncada hit .314 (27-for-86) with 16 runs scored, four home runs, seven RBIs, and six stolen bases in 21 games. He was named as the Chicago White Sox Minor League Player of the Month for the month of April and later earned International League Batter of the Week honors on May 8th after hitting .500 (11-for-22) with eight runs scored, two home runs, and four RBIs from May 1-7.



**KNIGHTS NO-NO:** Charlotte Knights RHP Lucas Giolito, who hurled a seven-inning no-hitter on Thursday, May 25, was named as the International League's Pitcher of the Week for the period of May 22-28. Taking the ball for the Knights in game one of a doubleheader on Thursday, May 25th, Giolito threw 87 pitches (50 for strikes) and allowed just three walks over seven hitless innings. He struck-out three batters and tossed the fourth no-hitter in Charlotte Knights franchise history -- the first in BB&T Ballpark history. The seven-inning no-hitter by Giolito was the first in Charlotte Knights franchise history since July 25, 2013 when RHP Andre Rienzo threw a seven-inning no-hitter in game one of a doubleheader against the Indianapolis Indians from Knights Stadium in Fort Mill. Before that, Carlos Torres threw a five-inning perfect game on June 18, 2009 in Pawtucket, RI and Tetsu Yofu tossed a nine-inning no-hitter on August 1, 2004 for the Knights against the Durham Bulls at Knights Stadium. For the season, Giolito went 6-10 with a 4.48 ERA in 24 games (all starts). He tossed a total of 128.2 innings pitched and struck-out 134 batters – fourth-best in the IL in 2017. He also finished second in the IL in shutouts (2).



# 2017 Knights Knotes



**KOPECH DAY:** RHP Michael Kopech made his Triple-A debut on Monday, August 21st from Norfolk, VA and allowed two runs on six hits in five innings of work to earn his first career Triple-A win. Kopech, 21, ended up making three starts with the Knights in 2017 and went 1-1 with a 3.00 ERA in 15.0 IP (17 SO). The talented right-hander began the season with the Double-A Birmingham Barons and posted an 8-7 record with a 2.87 ERA in 22 starts in 2017. In 119.1 IP, he allowed just 77 hits while striking out 155 batters (second in the Southern League). While with Birmingham, opponents hit just .184 against him this season -- tops in the Southern League. His 2.87 ERA was fourth best in the league. At the end of the 2017 campaign, he was named as the Most Outstanding Pitcher in the Southern League and was a Southern League Postseason All-Star. The Barons also named him their Pitcher of the Year.\_

**MAY FLIES:** OF Jacob May finished second in the International League with 31 stolen bases, which tied Justin Baughman (2002) for the eighth-best single season mark in Knights franchise history. In two seasons with the Knights, May has swiped 50 bases (19 last year), which is sixth overall all-time in franchise history. May also legged-out five triples in 2017 and now has seven triples with the Knights (two last year), which is tied for 10th all-time in franchise history. May finished with the most sacrifice hits in the IL in 2017 (17).

**POWER LEADER:** 1B/DH Danny Hayes was the team leader in home runs (19), RBIs (67) grand slams in 2017 with three (April 8, May 27, & May 31). In two seasons with the Knights (183 games), Hayes has launched 29 home runs with 109 RBIs and four grand slams. Selected in the 13th round of the June 2013 First-Year Player Draft by the Chicago White Sox, Hayes set a new season-high with his 19 home runs in 2017.

<u>WHITE SOX AWARDS</u>: Over the course of the 2017 season, the Knights boasted four players who won Chicago White Sox Minor League Player of the Month Awards. The monthly awards were voted on by a panel of Chicago-area media members. After the first month of the season was complete, Charlotte 2B Yoan Moncada was named as the White Sox Minor League Player of the Month for April. Later in the year, RHP Reynaldo Lopez and 2B Jake Peter were announced as winners of Chicago White Sox Minor League monthly honors for July. Lopez was the sole winner of the Pitcher of the Month in July, while Peter and Winston-Salem Dash outfielder Eloy Jimenez were co-winners of the Player of the Month. For the final month award of the season (August/September), Charlotte RHP Michael Kopech earned the White Sox Pitcher of the Month.

<u>IL HONORS 2017</u>: The International League awarded four Charlotte Knights weekly awards in 2017. OF Willy Garcia was the first player on the Charlotte Knights to earn IL Batter of the Week honors. He hit .533 (8-for-15) with two home runs, nine runs scored, and four RBIs over four games for the period of



April 6-9. In May, 2B Yoan Moncada earned International League Batter of the Week honors on May 8th after hitting .500 (11-for-22) with eight runs scored, two home runs, and four RBIs from May 1-7. Also in May, RHP Lucas Giolito earned IL Pitcher of the Week honors for the period of May 22-28 after throwing a seven-inning no-hitter on May 25 at BB&T Ballpark. Finally, OF Rymer Liriano, who hit .345 (10-for-29) with seven runs scored, three home runs and seven RBIs was named as the International League's Batter of the Week for the period of August 7-13.

**ATTENDANCE:** The Knights played their fourth overall season at BB&T Ballpark in Uptown Charlotte in 2017 and once again welcomed over 600,000 fans (four-straight year). The team's final 2017attendance total was 628,526 (2nd) in 69 openings, which finished second overall in all of Minor League Baseball just behind Indianapolis (641,141) in 70 openings. The Knights averaged 9,109 fans per game. Both the team's overall attendance and average was up from 2017 – a total of 135 more fans per game visited BB&T Ballpark in 2017. The Knights boasted 23 sell-out crowds in 2017 and have now welcomed 110 sell-out crowds for Knights games in BB&T Ballpark, the team's overall attendance for Knights games is 2,613,812.

**<u>KNOTABLE</u>**: The Knights re-branded on three occasions in 2017 – becoming the Charlotte Pitmasters (July 16), Charlotte Caballeros (August 18-20), and Queen City Knights (August 31-September 3)... Over the course of the season, the Knights welcomed former players and celebrities as part of the 2017 Harris Teeter and Gain Celeb Series. During this series, the Knights welcomed Luis Tiant, Tony Oliva, Minnie Mendoza, Brian Jordan, Jerry "The King" Lawler, Brian Jordan, Bucky Dent, and Jack Morris... The team also welcomed Charlotte wrestling legends on the 2nd Annual Crockett Foundation Night on Sunday. September 3rd. On that night, Magnum TA, The Rock N Roll Express, JJ Dillon, Baby Doll, Tommy Young, and Jackie Crockett all signed autographs for Knights fans... Thanks to the Comedy Zone, the Knights once again welcomed comedians to the ballpark for ceremonial first pitches. Comedians such as Vic DiBitetto, Darrell Hammond, Dov Davidoff, John Caparulo, Deon Cole, Corey Holcomb, John Henton, Kevin Heffernan, Steve Lemme, Fortune Feimster, and Ron Funches... The Knights also welcomed current and former Carolina Panthers players for first pitches such as Cam Newton, Thomas Davis, Greg Olsen, John Kasay, and Brad Hoover.



### 2018 CHARLOTTE KNIGHTS



# MARK GRUDZIELANEK



Resides: San Diego, Calif



**Born:** June 30, 1970, Milwaukee, Wis. **Years with White Sox organization:** 2

Years with White Sox organization: 2 Managerial/Coaching Highlights: Begins his second season in the White Sox organization as the manager at Class AAA Charlotte ... guided the Knights to a 61-81 record in 2017 ... worked the previous two seasons in the Arizona system, including as an assistant coordinator in player development in 2016 ... managed Class A Kane County to an 84-54 record and postseason berth in 2015 ... the 84 victories were third-most in Cougars history ... recorded a franchise-best 48 second-half wins with the Cougars.

Managerial/Coaching Career: 2015 – Manager, Kane County (Diamondbacks); 2016 – Assistant Coordinator, Minor Leagues (Diamondbacks); 2017–current – Manager, Charlotte (White Sox).

Playing Career: Played 15 major-league seasons with Montreal (1995-98), the Dodgers (1998-2002), Cubs (2003-04), St. Louis (2005), Kansas City (2006-08) and Cleveland (2010), batting .289 (2,040-7,052) with 391 doubles, 36 triples, 90 home runs, 640 RBI, 133 stolen bases, 364 walks and 946 runs scored ... was a 1996 National League All-Star and a 2006 Rawlings Gold Glove Award winner for American League second basemen ... his 54 doubles in 1997 are tied for the 10th-highest total in the major leagues since 1950 ... was selected by Montreal in the 11th round of the 1991 draft. Miscellaneous/Personal: Has two sons: Bryce and Brody ... has coached his sons' travel ball teams since retiring as a player ... attended Trinidad

State (Colo.) Junior College.

|              |                          |                         | CAREE    | R MANAGE       | RIAL RE      | CORD           |  |
|--------------|--------------------------|-------------------------|----------|----------------|--------------|----------------|--|
| YEAR         | CLUB                     | LEAGUE                  | CLASS    | W-L            | РСТ          | POS.           | NOTES  |
| 2015<br>2017 | Kane County<br>Charlotte | Midwest<br>Internaional | A<br>AAA | 84-54<br>61-81 | .609<br>.430 | 2nd/1st<br>4th | Advanced to ML postseason<br>First Triple-A managerial stint |
| 2017         | Chanolle                 | Internatorial           | AAA      | 01-01          | .430         | 401            | Flist Inple-A managenal sum                                  |

### The Grudzielanek File: Fast Facts on the Knights Manager

• The 2018 season marks Grudzielanek's second in the White Sox organization as well as his second year at the helm of a Triple-A team. It is Grudzielanek's 24th season in professional baseball after being drafted in 1991.

• Grudzielanek's major stint in Triple-A as a player came during the 1995 season when he appeared in 49 games for the Ottawa Lynx of the International League. He also appeared in 10 total games for the Iowa Cubs in 2003-04. The Lynx relocated and became the Lehigh Valley IronPigs ahead of the 2008 season.

• The Milwaukee, WI native has appeared in 1,802 MLB games. That is the most major league experience for a Knights manager since 2009-10 skipper Chris Chambliss, a veteran of 2,075 major league tilts.

• Grudzielanek's first season as a minor manager resulted in an 84-54 record, as well as a Class A Midwest League second half title. Three of his players (Oscar Hernandez, Zac Curtis, and Steve Hathaway) have already gone on to play in the major leagues.

• Grudzielanek made a cameo during a 1997 episode of Saturday Night Live, appearing alongside actors Will Ferrell and Chris Kattan, as well as fellow players such as Cliff Floyd and Scott Rolen in a sketch called "Baseball Dreams".





# 2018 FIELD STAFF



Resides: Oxford, Mich.

Years with Charlotte: 2nd



### **STEVE MCCATTY — PITCHING COACH**

Born: March 20, 1954, Detroit, Mich.

Years with White Sox organization: 2

Managerial/Coaching Highlights: Enters his second season as the pitching coach for Class AAA Charlotte ... worked with future White sox pitchers Lucas Giolito, Reynaldo Lopez, Carson Fulmer, Aaron Bummer, and Gregory Infante in 2017 ... spent the 2016 season as the pitching coach for Class A Lake County in the Cleveland system ... served as Washington's pitching coach from 2009-15 ... during his seven-year tenure, the Nationals owned the fifth-lowest ERA (3.75) in the NL ... in 2014, the Nationals' staff led the majors in ERA (3.03), fewest home runs allowed (110), fewest walks (352) and best strikeout-to-walk ratio (3.66) ... joined Washington's major league staff on 6/2/09, after working in the same role with Class AAA Syracuse ... worked in the Detroit organization from 1996-98 and 2002-05, including serving as the Tigers pitching coach in 2002.

Managerial/Coaching Career: 1996 - Pitching Coach, Visalia (Tigers); 1997-98 - Pitching Coach, West Michigan (Tigers); 2002 - Pitching Coach, Erie (Tigers); Pitching Coach (Tigers); 2003-05 - Pitching Coach, Ottawa (Tigers); 2006 - Pitching Coach, New Orleans (Nationals); 2008 - Pitching Coach, Columbus (Nationals); 2009 - Pitching Coach, Syracuse (Nationals); 2009-15 - Pitching Coach (Nationals); 2016 - Pitching Coach, Lake County (Indians); 2017-current - Pitching Coach, Charlotte (White Sox).

Playing Career: Played for nine seasons with Oakland (1977-1985), going 63-63 with a 3.99 ERA and five saves over 221 games (161 starts) ... finished second to Milwaukee's Rollie Fingers in the 1981 AL Cy Young Award balloting, after going 14-7 with a 2.33 ERA and 16 complete games in 22 starts ... the 14 wins in 1981 tied for the MLB lead ... earned the win in Game 2 of the ALDS at Kansas City ... signed with Oakland as an amateur free agent in 1973. Misc/Personal: Married Audrey ... has two sons: Luke and Shane ... Luke played baseball at Oakland (Mich.) University and Shane played in the Washington system for five seasons ... graduated from Troy (Mich.) High School in 1972 ... attended Macomb (Mich.) Community College ... served as a technical consultant for the Disney movie, "Angels in the Outfield."

### ANDY TOMBERLIN — HITTING COACH

#### Born: November 7, 1966, Monroe, N.C. Years with White Sox organization: 16

Managerial/Coaching Highlights: Begins his 16th season with the White Sox and his sixth at Class AAA Charlotte ... Charlotte ranked among the International League leaders in on-base percentage (4th, .323), runs scored (5th, 598), home runs (6th, 103) and total bases (6th, 1,824) in 2016 ... the Knights led the IL in home runs (134), total bases (1,919) and slugging percentage (.399) in 2015 ... spent 2013 at Class A Kannapolis after working at Charlotte in 2012, Class AA Birmingham in 2006 and 2009-11 and Kannapolis in 2007-08 ... under his direction, Class A Winston-Salem led the Carolina League in hits (1,354), runs scored (809) and home runs (178) in 2005 ... worked as an area scout for Milwaukee in 2001-02, covering North and South Carolina.

Managerial/Coaching Career: 2003 - Hitting Coach, High Desert (Brewers); 2004-05 - Hitting Coach, Winston-Salem (White Sox); 2006 - Hitting Coach, Birmingham (White Sox); 2007-08 - Hitting Coach, Kannapolis (White Sox); 2009-2011 - Hitting Coach, Birmingham (White Sox); 2012 - Hitting Coach, Charlotte (White Sox); 2013 - Hitting Coach, Kannapolis (White Sox); 2014-current - Hitting Coach, Charlotte (White Sox).

Playing Career: Played professionally for 15 seasons from 1986-2000 ... batted .233 with 11 home runs and 38 RBI in 192 major-league games with Pittsburgh (1993), Boston (1994), Oakland (1995), New York-NL (1996-97) and Detroit (1998) ... originally was signed as a free agent by Atlanta as a pitcher in 1986 after attending a tryout camp.

Miscellaneous/Personal: Married Jamie ... has three children: Carter, Katie and Emma ... graduated in 1985 from Piedmont (N.C.) High School ... for more than a decade, has run a winter baseball school in Sydney, Australia.

### <u>GAREY INGRAM – BENCH COACH</u>

Born: July 25, 1970, Columbus, Ga. Years with White Sox organization: 1

Years with Charlotte: 1st Managerial/Coaching Highlights: Makes his White Sox coaching debut with Class AAA Charlotte ... spent the previous seven seasons as a hitting coach in the Atlanta Braves organization (2010-2016), including six with Class AA Mississippi and one with Class AAA Gwinnett ... served as hitting coach with Class AA Connecticut in the San Francisco organization in 2009 ... spent seven seasons from 2002-2008 as a minor-league hitting coach in the Los Angeles Dodgers organization ... began his coaching career with the Gulf Coast League Dodgers in 2002 following his retirement as a player.

Managerial/Coaching Career: 2002 - Hitting Coach, Gulf Coast League Dodgers (Dodgers); 2003-06 - Hitting Coach, Columbus/South Georgia (Dodgers); 2007-08 - Hitting Coach, Great Lakes (Dodgers); 2009 - Hitting Coach, Connecticut (Giants); 2010-13 - Hitting Coach, Mississippi (Braves); 2014 - Hitting Coach, Gwinnett (Braves); 2015-16 - Hitting Coach, Mississippi (Braves).

Playing Career: Played professionally from 1990-2000 and 2002, including three seasons with the Dodgers (1994-95 and 1997) ... appeared in 82 major-league games, hitting .261 (37-142) with three home runs and 12 RBI ... became the 67th player in major-league history to homer in his first career plate appearance on 5/19/94 at Colorado (pinch hitter) ... also played in the independent Mexican League and Northern League ... was selected by the Dodgers in the 44th round of the 1990 amateur draft.

Miscellaneous/Personal: Single ... has one son: Richard ... Richard plays basketball at Kennesaw State (Ga.) University ... is a 1988 graduate of Columbus (Ga.) High School, where was a teammate of Hall-of-Famer and former White Sox Frank Thomas on the baseball team ... attended Middle Georgia Junior College from 1989-90.

### JAMES KRUK — HEAD ATHLETIC TRAINER

Born: August 26, 1983, Cutchogue, N.Y.

Sox Acquisition: Hired as an Athletic Trainer at Advanced Rookie Great Falls in 2008

College: Coastal Carolina University (B.S. in Physical Education); Texas Tech University (M.S. in Athletic Training) Professional Career: Enters his 10th season in the Chicago organization and first as head trainer with Class AAA Charlotte ... worked at Class AA Birmingham from 2016–17 ... spent 2014–15 with Class A Kannapolis and served as head athletic trainer at Advanced Rookie Great Falls from 2009–13 ... spent the previous two seasons as an athletic training intern with the Philadelphia Phillies ... is a certified athletic trainer by the National Athletic Trainers Association ... is a certified Strength and Conditioning Specialist (CSCS).

Miscellaneous/Personal: Married Lauren ... has three children: Quinn, Landon, and Owen.



### SHAWN POWELL — STRENGTH & CONDITIONING COACH

Born: May 29, 1964, Brighton, Ill. Sox Acquisition: Hired as a Conditioning Coach at Class A Winston-Salem in 2011. College: Western Illinois University (B.S. in Exercise Science).

Professional Career: Enters his seventh season in the White Sox organization and third with Class AAA Charlotte ... worked at Class A Winston-Salem in 2015 and 2012 worked at Class AA Birmingham from 2013-14 ... served as a strength and conditioning consultant for the Toronto Raptors from 2005-06 ... spent 13 years working in the New York Yankees organization as a strength and conditioning coach (1989-99) and assistant to the front office (2004-05) ... worked in the New Jersey Nets front office from 1999-2003.

Miscellaneous/Personal: Single ... has three children: Alayna, Derek and Autumn ... wokred with Darryl Strawberry on his book, "Don't Give Up on Me," which was released in October 2017.

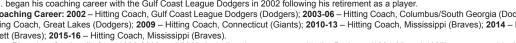
### 2018 Charlotte Knights Media Guide




Resides: Monroe, N.C. Years with Charlotte: 6th

Resides: Myrtle Beach, S.C.

Resides: Columbus, Ga





Resides: Tampa, Fla.

## EDDY ALVAREZ | INF



Given Name: Eduardo Cortes Alvarez Bats: Switch

Height: 5-9 Opening Day Age: 28 (January 30, 1990) Birthplace/Residence: Miami Fla. | Miami Fla. First Pro Contract: White Sox Sox Acquisition: Signed as a free agent, June 10, 2014. Major League Service: None.

#### 2017 SEASON

Throws: Right

Weight: 175

Appearedin 92 games for Class AA Birmingham before earning a promotion to Class AAA Charlotte..

Drew 69 BB in 126 combined games with Birmingham and Chalrotte.

#### 2016 SEASON

Combined to hit .265 (114-430) with 19 doubles, three triples, six home runs, 65 RBI, 11 stolen bases and 58 runs scored over 116 games between Class AA Birmingham and Class AAA Charlotte.

Ranked seventh among White Sox organizational leaders in walks (50) and 10th in runs scored.

Led the Barons with 62 RBIs.

#### 2015 SEASON

Batted a combined .296 (133-450) with 29 doubles, seven triples, five home runs, 53 RBI, 88 runs scored and 53 stolen bases over 123 games between Class A Kannapolis and Class A Winston-Salem. Was successful on 77.9 percent (53-68) of his stolen base attempts.

Ranked second in the South Atlantic League in on-base percentage (.408), third in walks (69) and sixth in stolen bases (42).

Was named a SAL midseason All-Star.

Led Kannapolis in walks, runs (64), steals (42), doubles (23), on-base percentage and batting average (.285).

Recorded a 17-game on-base streak from 5/21-6/6 (17 H/13 BB).

#### 2014 SEASON

Combined to hit .346 (63-182) with 11 doubles, five home runs, 26 RBI, 32 runs scored and nine stolen bases over 45 games between Arizona Rookie League White Sox and Kannapolis.

#### **MISCELLANEOUS/PERSONAL**

■ Won an Olympic Silver Medal in the 5000m relay (speed skating) with Team USA at the Sochi Olympics in 2014.

■ Was an All-Conference shortstop at Salt Lake Community College in 2011.

|       |               |      |     |      |     | С   | AREE | R PL | AYIN | G RE | CORI | )  |    |    |     |     |    |    |      |      |    |  |
|-------|---------------|------|-----|------|-----|-----|------|------|------|------|------|----|----|----|-----|-----|----|----|------|------|----|--|
| YEAR  | CLUB          | AVG  | G   | AB   | R   | Н   | ΤВ   | 2B   | 3B   | HR   | RBI  | SH | SF | HB | BB  | SO  | SB | CS | OBP  | SLG  | Е  |  |
| 2014  | AZL White Sox | .291 | 27  | 110  | 20  | 32  | 45   | 5    | 1    | 2    | 12   | 0  | 0  | 0  | 20  | 24  | 5  | 6  | .400 | .409 | 9  |  |
|       | Kannapolis    | .431 | 18  | 72   | 12  | 31  | 46   | 6    | 0    | 3    | 14   | 0  | 0  | 1  | 7   | 10  | 4  | 4  | .488 | .639 | 5  |  |
| 2015  | Kannapolis    | .285 | 89  | 330  | 64  | 94  | 135  | 23   | 6    | 2    | 39   | 6  | 3  | 2  | 69  | 68  | 42 | 8  | .408 | .409 | 25 |  |
|       | Winston-Salem | .325 | 34  | 120  | 24  | 39  | 56   | 6    | 1    | 3    | 14   | 2  | 2  | 0  | 19  | 17  | 11 | 7  | .411 | .467 | 5  |  |
| 2016  | Birmingham    | .263 | 104 | 395  | 51  | 104 | 145  | 17   | 3    | 6    | 62   | 15 | 5  | 2  | 46  | 76  | 9  | 6  | .339 | .367 | 26 |  |
|       | Charlotte     | .286 | 12  | 35   | 7   | 10  | 12   | 2    | 0    | 0    | 3    | 0  | 0  | 0  | 4   | 7   | 2  | 0  | .359 | .343 | 1  |  |
| 2017  | Birmingham    | .234 | 92  | 329  | 45  | 77  | 109  | 16   | 2    | 4    | 32   | 6  | 4  | 4  | 55  | 73  | 7  | 5  | .347 | .240 | 6  |  |
|       | Charlotte     | .240 | 34  | 100  | 14  | 24  | 24   | 0    | 0    | 0    | 7    | 0  | 1  | 3  | 14  | 32  | 1  | 0  | .347 | .240 | 6  |  |
| MINOR | TOTALS        | .276 | 410 | 1491 | 237 | 411 | 572  | 75   | 13   | 20   | 183  | 29 | 15 | 12 | 234 | 307 | 81 | 36 | .375 | .384 | 73 |  |





## CHRIS BECK | RHP



Given Name: Christopher Michael Beck

Bats: Right Height: 6-3

Opening Day Age: 27 (September 4, 1990)

Birthplace/Residence: Commerce, Ga. | Buford, Ga.

First Pro Contract: White Sox.

Sox Acquisition: Selected in second round, June 2012 First-Year Player Draft.

Throws: Right

Weight: 230

Major League Service: One year, 62 days.

Contract Status: Signed through 2018.

#### 2017 SEASON

Spent most of the season in the White Sox bullpen, appearing in a career-high 57 games.

Was recalled from Charlotte on 4/25 and made season debut that night vs. Kansas City.

Opened 2017 with Charlotte and made five relief appearances.

Earned only win at the minor league level in 2017 on 4/6 vs. Norfolk after pitching 2 perfect innings.

#### 2016 SEASON

- Split the season between the White Sox and Class AAA Charlotte ... made 25 relief appearances with the Sox, including 13 from 9/1 through the end of the season.
- Limited first batters faced to a .182 average (4-22) ... did not allow any of his nine inherited runners to score ... 17 of his outings were 1.0-plus IP.
- Was recalled from Charlotte on 6/21. Made his season debut on 6/23 at Boston, allowing one run on one hit and two walks over 1.0 IP.

Made his first career appearance at U.S. Cellular Field on 6/25 vs. Toronto, working 1.2 scoreless IP with two strikeouts.

Was optioned back to Charlotte on 7/10 and recalled on 8/12. Earned his first major-league win on 8/13 at Miami (1.1 perfect IP).

Appeared in 22 G (7 GS) w/ Charlotte ... was 3-2 with a 4.54 ERA (19 ER/37.2 IP) as a starter and 2-2 with a 3.77 mark (12 ER/28.2 IP) and 28 strikeouts in relief. All seven of his starts were within his first eight outings.

Limited left-handers to a .208 average (20-96) and one homer, compared to a .343 mark (57-166) with four homers vs. righties.

Posted a 2.50 ERA (10 ER/36.0 IP) in 12 road appearances (4 GS), compared to a 6.23 mark (21 ER/30.1 IP) & five HR allowed in 10 G (3 GS) at BB&T Ballpark. Earned his first win on 4/20 vs. Norfolk (2 ER/6.0 IP) ... won back-to-back starts from 5/7-12 (1 ER/13.0 IP).

Made his final start with the Knights on 5/17 vs. Rochester (L; 5 ER/3.0 IP) before pitching in relief for the rest of 2016.

Made six straight scoreless appearances (10.2 IP) from 6/12-7/22, allowing seven hits with four walks and eight strikeouts.

Entered the season ranked by MLB.com as the No. 10 Prospect in the White Sox organization.

#### 2015 SEASON

Was limited to 10 starts due to a right elbow injury.

Had contract purchased from Charlotte on 5/9; was the 26th man for Game 2 of a doubleheader vs. CIN. Did not pitch & was returned to the Knights after the game.

Was recalled from Charlotte on 5/28 and made his major-league debut as the starter in Game 2 of a doubleheader at Baltimore ... suffered the loss, allowing five runs (four earned) on 10 hits with four walks and three strikeouts over 6.0 IP ... was optioned to Charlotte after the game.

Went 3-0 with a 3.49 ERA (11 ER/28.1 IP) in five home starts and 0-2 with a 2.77 mark (8 ER/26.0 IP) in five road outings with the Knights.

■ Limited left-handers to a .202 (18-89) average.

Won three straight starts from 5/2-17 (3 ER/19.0 IP) and worked 7.0 IP in consecutive outings from 5/17-22.

- Was placed on the disabled list on 6/18 with right elbow inflammation and missed the remainder of the season.
- Underwent a right elbow ulnar nerve transposition on 11/3 in Chicago in a procedure performed by team physicians Dr. Mark Cohen and Dr. Charles Bush-Joseph.
- Entered the season cited by Baseball America as Possessing the Best Changeup in the White Sox organization.

#### **MISCELLANEOUS/PERSONAL**

Married Mimi ... Twitter: @WatchurBeck.

Attended Georgia Southern University from 2010-12. Went 9-5 w/ a 3.23 ERA as a sophomore; was Most Outstanding Player of the Southern Conference Tournament.

Was named a Baseball America preseason All-American entering his junior season.

Was selected by Cleveland in the 35th round of the 2009 First-Year Player Draft, but did not sign.

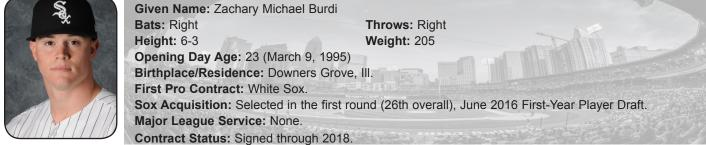
Is a 2009 graduate of Jefferson (Ga.) High School.

|         |               |       |       |      |     |    |    | CA  | REE | R PLAYI | NG REC | ORD |     |    |    |       |     |    |    |      |
|---------|---------------|-------|-------|------|-----|----|----|-----|-----|---------|--------|-----|-----|----|----|-------|-----|----|----|------|
| YEAR    | CLUB          | W-L   | PCT   | ERA  | G   | GS | CG | SHO | sv  | IP      | н      | R   | ER  | HR | HB | BB-I  | SO  | WP | BK | AVG  |
| 2012    | Great Falls   | 4-3   | .571  | 4.69 | 15  | 6  | 0  | 0   | 0   | 40.1    | 51     | 27  | 21  | 3  | 0  | 12-0  | 36  | 3  | 1  | .319 |
| 2013    | Winston-Salem | 11-8  | .579  | 3.11 | 21  | 21 | 1  | 1   | 0   | 118.2   | 117    | 51  | 41  | 11 | 4  | 42-0  | 57  | 3  | 0  | .262 |
|         | Birmingham    | 2-2   | .500  | 2.89 | 5   | 5  | 0  | 0   | 0   | 28.0    | 26     | 10  | 9   | 0  | 2  | 3-0   | 22  | 0  | 0  | .250 |
| 2014    | Birmingham    | 5-8   | .385  | 3.39 | 20  | 20 | 1  | 1   | 0   | 116.2   | 116    | 50  | 44  | 7  | 5  | 31-1  | 57  | 4  | 0  | .258 |
|         | Charlotte     | 1-3   | .250  | 4.05 | 7   | 7  | 0  | 0   | 0   | 33.1    | 36     | 16  | 15  | 1  | 2  | 13-0  | 28  | 1  | 1  | .265 |
| 2015    | Charlotte     | 3-2   | .600  | 3.15 | 10  | 10 | 0  | 0   | 0   | 54.1    | 50     | 20  | 19  | 3  | 2  | 14-0  | 40  | 3  | 0  | .239 |
|         | WHITE SOX     | 0-1   | .000  | 6.00 | 1   | 1  | 0  | 0   | 0   | 6.0     | 10     | 5   | 4   | 0  | 0  | 4-0   | 3   | 0  | 0  | .385 |
| 2016    | Charlotte     | 5-4   | .556  | 4.21 | 22  | 7  | 0  | 0   | 0   | 66.1    | 77     | 32  | 31  | 5  | 3  | 25-4  | 50  | 1  | 1  | .294 |
|         | WHITE SOX     | 2-2   | .500  | 6.39 | 25  | 0  | 0  | 0   | 0   | 25.1    | 31     | 18  | 18  | 3  | 2  | 17-1  | 20  | 0  | 0  | .301 |
| 2017    | Charlotte     | 1-0   | 1.000 | 2.25 | 5   | 0  | 0  | 0   | 0   | 8.0     | 6      | 2   | 2   | 1  | 0  | 4-1   | 6   | 1  | 0  | .207 |
|         | WHITE SOX     | 2-1   | .667  | 6.40 | 57  | 0  | 0  | 0   | 0   | 64.2    | 73     | 48  | 46  | 16 | 4  | 34-3  | 42  | 1  | 0  | .290 |
| MINOR T | OTALS         | 32-30 | .516  | 3.52 | 105 | 76 | 2  | 2   | 1   | 465.2   | 479    | 208 | 182 | 31 | 18 | 144-6 | 296 | 16 | 3  | .267 |
| MLB TOT | ALS           | 4-4   | .500  | 6.38 | 83  | 1  | 0  | 0   | 0   | 96.0    | 114    | 71  | 68  | 19 | 6  | 55-4  | 65  | 1  | 0  | .299 |



# ZACK BURDI | RHP





#### 2017 SEASON

Entered the season ranked by Baseball America as the No. 6 Prospect and possessing the Best Slider in the White Sox organization.

Appeared in 29 G for Class AAA Charlotte before undergoing Tommy John surgery in July.

Averaged 13.8 strikeouts per 9.0 IP.

#### 2016 SEASON

Combined to go 1-0 with a 3.32 ERA (14 ER/38.0 IP) and 51 strikeouts in 26 relief appearances over four stops in the White Sox system.

Averaged 12.1 strikeouts per 9.0 IP and held opponents to a .174 (23-132) average.

Threw 2.0 IP in 12 of his 26 outings and struck out five batters on four occasions. 18 of his 26 appearances were scoreless and did not allow a hit in 12 of the 26.

Made his pro debut w/ the AZL White Sox on 6/22. Was promoted to Class A Winston-Salem on 6/24, Class AA Birmingham on 7/5 & Class AAA Charlotte on 8/11.

■ Posted a 7.11 ERA (10 ER/12.2 IP) over his first 11 games from 6/22-7/20 ... rebounded to make 11 consecutive scoreless appearances from 7/23-8/23, allowing just five hits with 29 strikeouts over 18.1 IP.

Threw 9.1 scoreless IP over his final six outings with Birmingham and 9.0 scoreless IP over his first five with Charlotte.

Threw 2.0 scoreless IP over four consecutive outings from 8/13-23, earning his first professional victory on 8/13 at Durham, striking out five batters on 8/16 vs. Gwinnett (first save) and 8/20 vs. Buffalo and four on 8/23 vs. Durham.

Among players from the White Sox draft class, was cited by Baseball America as possessing the Best Fastball, Closest To the Majors and Most Intriguing Background.
 Was recommended/signed by Phil Gulley.

#### **MISCELLANEOUS/PERSONAL**


#### Single ... Twitter: @idrubkcaz15\_U.

Attended the University of Louisville, where he went 8-4 with a 2.44 ERA (19 ER/69.2 IP), 20 saves and 83 strikeouts in 60 relief appearances over three seasons (2014-16) ... was named First Team All-ACC in 2015-16.

Went 1-3 with a 3.30 ERA (11 ER/30.0 IP), 11 saves and 47 strikeouts over 27 appearances as a junior in 2016, where he helped the Cardinals go 50-14 and reach the NCAA Super Regionals ... averaged 14.1 strikeouts per 9.0 IP and limited opponents to a .167 (17-102) average.

Graduated in 2013 from Downers Grove South (III.) High School ... his brother, Nick, was selected by the Minnesota Twins in the second round of the 2014 draft

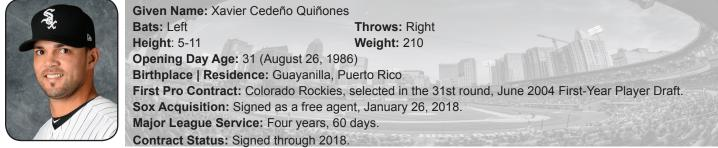
|         |               |     |       |      |    |    |    | CA  | REE | R PLAYIN | IG RECO | ORD |    |    |    |      |     |    |    |      |
|---------|---------------|-----|-------|------|----|----|----|-----|-----|----------|---------|-----|----|----|----|------|-----|----|----|------|
| YEAR    | CLUB          | W-L | PCT   | ERA  | G  | GS | CG | SHO | sv  | IP       | н       | R   | ER | HR | HB | BB-I | SO  | WP | BK | AVG  |
| 2016    | AZL White Sox | 0-0 | .000  | 0.00 | 1  | 0  | 0  | 0   | 0   | 1.0      | 1       | 0   | 0  | 0  | 0  | 0-0  | 1   | 0  | 0  | .250 |
|         | Winston-Salem | 0-0 | .000  | 5.40 | 4  | 0  | 0  | 0   | 0   | 5.0      | 6       | 3   | 3  | 1  | 0  | 0-0  | 4   | 0  | 0  | .316 |
|         | Birmingham    | 0-0 | .000  | 3.94 | 12 | 0  | 0  | 0   | 0   | 16.0     | 7       | 8   | 7  | 2  | 1  | 9-0  | 24  | 1  | 0  | .132 |
|         | Charlotte     | 1-0 | 1.000 | 2.25 | 9  | 0  | 0  | 0   | 1   | 16.0     | 9       | 5   | 4  | 0  | 0  | 11-1 | 22  | 1  | 0  | .161 |
| 2017    | Charlotte     | 0-4 | .000  | 4.05 | 29 | 0  | 0  | 0   | 7   | 33.1     | 30      | 18  | 15 | 2  | 3  | 17-1 | 51  | 5  | 0  | .231 |
| MINOR T | OTALS         | 1-4 | .200  | 3.66 | 55 | 0  | 0  | 0   | 8   | 71.1     | 53      | 34  | 29 | 5  | 4  | 37-2 | 102 | 7  | 0  | .202 |





# XAVIER CEDEÑO | RHP





#### 2017 SEASON

• Was limited to just nine appearances with Tampa Bay due to a left forearm strain ... was transferred to the 60-day disabled list on 5/18 and missed the remainder of the season.

• Was sent on a rehab assignment to Class AA Montgomery from 9/9-21 but did not pitch ... was reinstated from the 60-day disabled list on 9/21.

#### 2016 SEASON

• Made 54 relief appearances with Tampa Bay.

• Limited left-handers to a .197 average (15-76) with just two extra-base hits (both doubles on 4/21 vs. Boston) ... did not allow an extra-base hit to a lefty over the remainder of the season (80 left-handers faced).

• Allowed 10 of his earned runs over an 18-game stretch from 7/19-8/8 ... surredered seven earned runs in his other 36 outings.

Led the club with five blown saves.

Each of his final eight appearances from 8/16 through the end of the season were scoreless.

• Did not pitch after 8/29 due to neck stiffness.

#### 2015 SEASON

• Made the Nationals Opening Day roster and pitched in five games before being designated for assignment on 4/14.

• Was traded by Washington to Los Angeles-NL on 4/22 in exchange for cash considerations ... was DFA by the Dodgers on 4/24 and traded to Tampa Bay on 4/27 for cash considerations.

• Combined to go 4-1 with a 2.35 ERA (12 ER/46.0 IP), one save and 47 strikeouts over 66 relief appearances between the Nationals and Rays.

• His 2.09 ERA with Tampa Bay ranked third all-time among club left-handers (minimum 50 appearances) behind Jake McGee (1.89 in 2014; 1.95 in 2012).

• Limited lefties to a .118 average (2-17) with RISP/two outs ... 36 of his 61 appearances were less than 1.0 IP, and faced just one batter in 13 games.

• Allowed just 13.3 percent (4-30) of inherited baserunners to score, tied with Oakland's Fernando Rodriguez for the best mark in the American League.

His 20 holds ranked third among AL left-handers.

• Earned his first career win on 6/20 at Cleveland in his 102nd career game ... marked the most appearances before a first MLB win since Texas' Brian Shouse in 2004 (112) ... source: Elias.

Recorded a then club-record streak of 15 consecutive appearances without a run or walk allowed from 7/19-8/19.

#### **MISCELLANEOUS/PERSONAL**

• Attended Escuela Asunción Rodriguez de Sala in Puerto Rico ... also attended Miami-Dade Community College.

• Was converted to a pitcher in 2005 ... is one of seven players in MLB history with the first name Xavier.

|        |             |          |       |       |     |     |    | C,  | AREER | PLAYIN | G REC    | ORD |     |    |    |        |     |    |    |      |
|--------|-------------|----------|-------|-------|-----|-----|----|-----|-------|--------|----------|-----|-----|----|----|--------|-----|----|----|------|
| YEAR   | CLUB        | W-L      | PCT   | ERA   | G   | GS  | CG | SHO | SV    | IP     | н        | R   | ER  | HR | HB | BB-I   | SO  | WP | BK | AVG  |
| 2005   | Casper      | 1-3      | .250  | 5.43  | 12  | 12  | 0  | 0   | 0     | 53.0   | 62       | 36  | 32  | 4  | 8  | 17-0   | 47  | 3  | 0  | .300 |
| 2006   | Asheville   | 8-9      | .471  | 4.04  | 27  | 27  | 0  | 0   | 0     | 138.0  | 144      | 79  | 62  | 8  | 5  | 63-0   | 99  | 14 | 0  | .270 |
| 2007   | Modesto     | 6-8      | .429  | 5.09  | 23  | 23  | 0  | 0   | 0     | 116.2  | 121      | 78  | 66  | 6  | 5  | 61-0   | 83  | 12 | 0  | .266 |
| 2008   | Tulsa       | 7-7      | .500  | 4.12  | 19  | 19  | 0  | 0   | 0     | 102.2  | 126      | 66  | 47  | 10 | 3  | 37-0   | 52  | 8  | 0  | .300 |
| 2009   | Tulsa       | 3-2      | .600  | 4.79  | 28  | 0   | 0  | 0   | 0     | 47.0   | 46       | 30  | 25  | 6  | 3  | 22-1   | 25  | 2  | 0  | .253 |
|        | Modesto     | 1-2      | .333  | 4.32  | 16  | 0   | 0  | 0   | 0     | 16.2   | 15       | 10  | 8   | 0  | 0  | 9-0    | 21  | 1  | 0  | .221 |
| 2010   |             |          |       |       |     |     |    |     |       | DID NO | DT PITCH | H   |     |    |    |        |     |    |    |      |
| 2011   | Corpus Chri | isti 5-6 | .455  | 3.95  | 23  | 19  | 0  | 0   | 0     | 111.2  | 98       | 59  | 49  | 8  | 5  | 45-5   | 110 | 7  | 0  | .236 |
|        | Oklahoma C  | City 2-3 | .400  | 6.23  | 12  | 3   | 0  | 0   | 0     | 26.0   | 32       | 20  | 18  | 2  | 0  | 8-0    | 27  | 1  | 1  | .299 |
|        | HOUSTON     | 0-0      | .000  | 27.00 | 3   | 0   | 0  | 0   | 0     | 1.2    | 7        | 5   | 5   | 2  | 0  | 0-0    | 0   | 0  | 0  | .636 |
| 2012   | Oklahoma (  | City 2-0 | 1.000 | 2.28  | 22  | 0   | 0  | 0   | 1     | 27.2   | 27       | 16  | 7   | 0  | 2  | 9-2    | 25  | 1  | 0  | .250 |
|        | HOUSTON     | 0-1      | .000  | 3.77  | 44  | 0   | 0  | 0   | 1     | 31.0   | 30       | 15  | 13  | 3  | 1  | 14-1   | 36  | 3  | 0  | .254 |
| 2013   | HOUSTON     | 0-0      | .000  | 11.37 | 5   | 0   | 0  | 0   | 0     | 6.1    | 10       | 11  | 8   | 0  | 2  | 7-0    | 3   | 0  | 0  | .370 |
|        | Syracuse    | 2-0      | 1.000 | 1.31  | 39  | 0   | 0  | 0   | 4     | 34.1   | 23       | 11  | 5   | 2  | 1  | 16-3   | 45  | 5  | 0  | .189 |
|        | WASHINGT    | ON 0-0   | .000  | 1.50  | 11  | 0   | 0  | 0   | 0     | 6.0    | 5        | 1   | 1   | 0  | 0  | 1-0    | 6   | 0  | 0  | .227 |
| 2014   | Syracuse    | 5-1      | .833  | 2.29  | 35  | 0   | 0  | 0   | 4     | 39.1   | 22       | 10  | 10  | 3  | 0  | 12-1   | 57  | 3  | 0  | .163 |
|        | WASHINGT    | ON 0-0   | .000  | 3.86  | 9   | 0   | 0  | 0   | 0     | 7.0    | 10       | 4   | 3   | 1  | 0  | 0-0    | 5   | 0  | 0  | .333 |
| 2015   | WASHINGT    | ON 0-0   | .000  | 6.00  | 5   | 0   | 0  | 0   | 0     | 3.0    | 3        | 2   | 2   | 1  | 1  | 2-0    | 4   | 2  | 0  | .250 |
|        | TAMPA BAY   | ′ 4-1    | .800  | 2.09  | 61  | 0   | 0  | 0   | 1     | 43.0   | 37       | 11  | 10  | 3  | 1  | 12-2   | 43  | 4  | 0  | .230 |
| 2016   | TAMPA BAY   | ′ 3-4    | .429  | 3.70  | 54  | 0   | 0  | 0   | 0     | 41.1   | 36       | 17  | 17  | 2  | 0  | 13-1   | 43  | 3  | 0  | .229 |
| 2017   | TAMPA BAY   | ′ 1-1    | .500  | 12.00 | 9   | 0   | 0  | 0   | 0     | 3.0    | 7        | 5   | 4   | 3  | 0  | 1-0    | 0   | 0  | 0  | .438 |
| MINOR  | TOTALS      | 42-41    | .506  | 4.15  | 256 | 103 | 0  | 0   | 9     | 713.0  | 716      | 415 | 329 | 49 | 32 | 299-12 | 591 | 57 | 1  | .260 |
| MLB TO | TALS        | 8-7      | .533  | 3.98  | 201 | 0   | 0  | 0   | 2     | 142.1  | 145      | 71  | 63  | 15 | 5  | 53-5   | 140 | 12 | 0  | .262 |



### BRIAN CLARK | LHP





#### 2017 SEASO

Spent entire season with Class AAA Charlotte making 36 relief appearances.

Posted a 2.96 ERA in the first half of 2017.

Limited opponents to a .225 average with runners on base.

#### 2016 SEASON

- Spent the majority of the season with Class AA Birmingham, where he was named the Barons Pitcher of the Year.
- Named to the Southern League midseason All-Star Team after recording a 0.96 ERA (3 ER/28.0 IP) and 25 strikeouts over 17 relief appearances in the first half.
- Threw 7.1 scoreless IP over his first four outings of the season and made seven straight scoreless appearances from 4/23-5/12 (10.0 IP).
- Was promoted to Class AAA Charlotte on 6/8, posting a 5.00 ERA (5 ER/9.0 IP) over six relief appearances, before being assigned back to Birmingham on 7/5.
   Posted a 0.69 ERA (1 ER/13.0 IP) over nine appearances from 7/18-8/18.
- Was on the seven-day disabled list from 8/27-9/3 with a left triceps strain.
- Made eight relief appearances for Glendale in the Arizona Fall League, posting a 2.08 ERA (3 ER/13.0 IP) with 13 strikeouts.

### 2015 SEASON

- Tied for fifth in the Carolina League with 10 wins at Class A Winston-Salem.
- Went 8-2 with a 2.51 ERA (18 ER/64.2 IP) and 62 strikeouts over 24 relief appearances and 2-2 with a 1.85 ERA (5 ER/24.1 IP) and 23 strikeouts over five starts.
   Threw 5.0 IP or more six times in relief.
- Was 7-0 with a 0.70 ERA (3 ER/38.1 IP) and 33 strikeouts over his last seven outings (one start).
- Earned the win in Game 1 of the CL semifinals vs. Myrtle Beach, allowing one run on three hits over 5.0 IP in relief.

#### 2014 SEASON

- Ranked second on Advanced Rookie Great Falls in strikeouts (52) and tied for third in IP (48.1) ... averaged 9.7 strikeouts and 0.19 home runs (1 HR) per 9.0 IP.
- Began the season in the bullpen, going 2-0 with a 1.38 ERA (2 ER/13.0 IP) before being moved in the rotation.
- Went 1-4 with a 4.08 ERA (16 ER/35.1 IP) over nine starts.
- Was recommended/signed by Phil Gulley.

#### MISCELLANEOUS/PERSONAL

Married Mackenzie … Twitter: @bclark30.

Attended Kent State University, where he ranks fifth in school history with 14 saves.

- Also ranks fourth in single-season appearances (1.38 in 2013), seventh in saves (10 in 2013) and eighth in appearances (25 in 2013).
- Was First-Team All-MAC in 2013-14. Was a Louisville Slugger Freshman All-American in 2012 when he helped the Golden Flashes reach the College World Series.
   Is a 2011 graduate of Stow-Munroe Falls High School in Stow, Ohio.

CAREER PLAYING RECORD CLUB CG SHO s٧ YEAR W-L PCT ERA G GS IP н R ER HR HB BB-I SO WP BK AVG Great Falls 3 35 47 2014 3-4 429 15 9 0 0 0 48 1 27 18 1 3 14-0 52 3 0 251 2015 Winston-Salem 10-4 29 5 0 0 0 89.0 78 29 23 .239 .714 2.33 0 1 38-0 85 7 0 2016 Birmingham 2.27 31 0 0 4 47.2 52 14 12 0 9-0 42 .284 0-4 .000 0 1 0 0 Charlotte 0-1 .000 5.00 6 0 0 0 0 9.0 9 6 5 0 0 3-0 6 1 0 .265 2017 Charlotte 6-1 .857 4.01 36 0 0 0 2 491 59 26 26 22 4 13-0 44 0 298 1 MINOR TOTALS 19-14 .576 2.96 117 14 0 0 6 243.1 245 102 80 6 8 77-0 229 12 0 .264



# RYAN CORDELL | OF





Given Name: Ryan Thomas Cordell

Bats: Right

Height: 6-4

Throws: Right Weight: 205

Opening Day Age: 26 (March 31, 1992)

Birthplace | Residence: Sacramento, Calif. | San Diego, Calif.

First Pro Contract: Texas Rangers, selected in the 11th round, June 2013 First-Year Player Draft.

Sox Acquisition: Obtained from the Milwaukee Brewers in exchange for RHP Anthony Swarzak, July 26, 2017.

Major League Service: None.

Contract Status: Signed through 2018.

#### 2017 SEASON

Appeared in just 68 games with Class AAA Colorado Springs in the Milwaukee organization due to a back injury.

• Batted .284 (63-222) against right-hander, .282 (11-39) vs. left-handers and .294 (20-69) with RISP.

• Hit safely in 10 straight games from 5/5-16, going 16-40 (.400) with four doubles, two home runs and 11 RBI.

- Was placed on the disabled list on 6/27 with a strained back and missed the remainder of the season.
- Was acquired by the White Sox from the Brewers in exchange for RHP Anthony Swarzak on 7/26/17

• Following the season was rated by MLB.com as the No. 16 Prospect in the White Sox organization.

#### 2016 SEASON

Established career highs in doubles (22) and home runs (19) with Class AA Frisco in the Texas organization.

Batted .286 (20-70) with three home runs and 11 RBI vs. lefties (.260/16 HR/59 RBI against right-handers).

• Reached base safely in 37 straight games from 4/7-5/19, the longest streak in the Texas League ... hit safely in 17 consecutive games from 4/12-5/1, tied for the longest hitting streak in the TL.

• Left the game on 8/2 vs. Midland after running into the wall ... was placed on the disabled list on 8/3 with a sprained right ankle and missed the remainder of the season.

• Was sent to Milwaukee by Texas as the player to be named later on 9/5 to complete a five-player deal from 8/1.

• Played 13 games with Este in the Dominican Winter League.

#### 2015 SEASON

• Hit a combined .270 (137-507) with 18 doubles, eight triples, 18 home runs, 75 RBI, 84 runs scored and 20 stolen bases in 124 games between Class A High Desert and Frisco.

• Set career highs in hits, triples, RBI, games played and runs.

• Was named to the California League midseason All-Star team.

• Following the season, was rated by Baseball America as the No. 15 Prospect in the CL.

• Appeared in 17 games with Magallanes of the Venezuelan Winter League.

#### **MISCELLANEOUS/PERSONAL**

#### Single

• Is a 2010 graduate of Valley Christian Academy in Roseville, Calif ... played baseball and basketball.

• His uncle, Mike Whitmarsh, was a sliver medalist in the inaugural men's beach volleyball tournament at the 1996 Summer Olympics and played more t 15 years on the AVP tour.

|       |                  |      |     |      |     |     |     | CAR | EER | PLA | YING | RECC | RD |    |     |     |    |    |      |      |    |
|-------|------------------|------|-----|------|-----|-----|-----|-----|-----|-----|------|------|----|----|-----|-----|----|----|------|------|----|
| YEAR  | CLUB             | AVG  | G   | AB   | R   | н   | тв  | 2B  | 3B  | HR  | RBI  | SH   | SF | HB | BB  | SO  | SB | CS | OBP  | SLG  | Е  |
| 2013  | Spokane          | .241 | 64  | 232  | 34  | 56  | 83  | 12  | 0   | 5   | 23   | 1    | 1  | 5  | 23  | 53  | 19 | 4  | .322 | .358 | 3  |
| 2014  | Hickory          | .321 | 73  | 274  | 53  | 88  | 138 | 18  | 4   | 8   | 40   | 3    | 2  | 4  | 27  | 53  | 18 | 3  | .388 | .504 | 3  |
|       | Myrtle Beach     | .306 | 16  | 62   | 12  | 19  | 40  | 2   | 2   | 5   | 19   | 0    | 1  | 0  | 7   | 13  | 3  | 1  | .371 | .645 | 0  |
| 2015  | High Desert      | .311 | 68  | 286  | 58  | 89  | 151 | 13  | 5   | 13  | 57   | 0    | 2  | 3  | 28  | 53  | 10 | 5  | .376 | .528 | 19 |
|       | Frisco           | .217 | 56  | 221  | 26  | 48  | 74  | 5   | 3   | 5   | 18   | 2    | 4  | 3  | 12  | 73  | 10 | 1  | .263 | .335 | 5  |
| 2016  | Frisco           | .264 | 107 | 405  | 69  | 107 | 196 | 22  | 5   | 19  | 70   | 0    | 5  | 3  | 32  | 97  | 12 | 4  | .319 | .484 | 3  |
| 2017  | Colorado Springs | .284 | 68  | 261  | 49  | 74  | 132 | 18  | 5   | 10  | 45   | 0    | 3  | 3  | 25  | 65  | 9  | 4  | .349 | .506 | 2  |
| MINOR | TOTALS           | .276 | 452 | 1741 | 301 | 481 | 814 | 90  | 24  | 65  | 272  | 6    | 18 | 21 | 154 | 407 | 81 | 22 | .339 | .468 | 35 |



# DYLAN COVEY | RHP





Given Name: Dylan Charles Covey Bats: Right

Throws: Right Weight: 220

Height: 6-1 Wei Opening Day Age: 26 (August 14, 1991)

Birthplace | Residence: Glendale, Calif. | Pasadena, Calif.

**First Pro Contract:** Oakland Athletics, selected in the fourth round, June 2013 First-Year Player Draft. **Sox Acquisition:** Selected in the major-league portion of the Rule 5 Draft, December 8, 2016. **Major League Service:** One year. **Contract Status:** Signed through 2018.

### 2017 SEASON

Appeared in 18 games, including 12 starts, with the White Sox, his first season with the organization.

• Became the first Sox pitcher to go winless after making 11-plus starts in a season ... he is the first White Sox pitcher since at least 1913 to lose his first seven career decisions, and go winless in his first 12 career starts (STATS LLC).

• The last Chicago pitcher to lose each of his first seven-plus decisions in a season was John Danks in 2011 (went 0-8 in his first 11 outlings).

Went 0-7 with a 7.67 ERA (50 ER/58.2 IP) and 34 strikeouts in 12 starts and 0-0 with a 7.94 mark (10 ER/11.1 IP) and seven strikeouts in six relief appearances.
 Made his MLB debut in a start on 4/14 at Minnesota ... received a ND after allowing one run over 5.1 IP ... struck out Byron Buxton in the second inning for the first of his career

- Suffered his first career loss on 4/19 at Yankee Stadium after allowing eight runs on 10 hits, including three home runs, over 5.0 IP.
- Earned a no decision in his Guaranteed Rate Field debut on 4/25 vs. Kansas City (2 ER/4.0 IP; 96 pitches).
- Received a no decision on 5/13 vs. San Diego after allowing three runs on five hits, including two home runs, over 4.1 IP ... struck out a career-high nine.

• Received a no decision on 5/18 at Seattle after allowing four runs on five hits, three walks and two homers over a career-high 6.0 IP.

- Fell to 0-4 on 5/23 at Arizona after allowing four runs on five hits, including two home runs ... left the game after just 2.1 IP with left oblique soreness.
- Was placed on the DL on 5/26 with a strained left oblique.

• Made five rehab appearances (two starts) between the Arizona Rookie League White Sox and Class AAA Charlotte before being returned from his injury assignment and reinstated from the disabled list on 8/15.

• Made six relief appearances after returning from the DL before finishing the season in the Sox rotation.

• Made his first career quality start on 9/23 vs. Kansas City, allowing three runs on five hits over 6.0 IP.

#### 2016 SEASON

Was limited to just six starts with Class AA Midland due to a strained right oblique ... was placed on the disabled list on 5/9 and missed the remainder of the season.
 Allowed two earned runs or less in all six outlings ... limited opponents to a .200 average (21-105).

• Was 2-1 with a 0.87 ERA (2 ER/19.2 IP) and just nine hits allowed over his final four starts ... left his final start on 5/8 at Frisco after 1.0 scoreless IP.

• Made six appearances with Mesa in the Arizona Fall League, going 4-0 with a 4.74 ERA (13 ER/24.2 IP) and 17 strikeouts ... helped lead the Solar Sox to the AFL championship ... started the title-clinching win over Surprise.

• Combined with Frankie Montas and Drew Steckenrider on the third no-hitter in AFL history on 11/1 at Surprise ... started the game, allowing one walk over 5.0 hitless IP.

#### 2015 SEASON

• Spent the entire season with Class A Stockton, going 8-9 with a 3.59 ERA (56 ER/140.1 IP) and 100 strikeouts over 26 starts.

• Finished fourth among A's farmhands in ERA, tied for fifth in strikeouts, and seventh in innings pitched.

• Was named to the Carolina League midseason All-Star team after going 6-3 with a 3.16 ERA (28 ER/79.2 IP) in 14 outlings.

#### **MISCELLANEOUS/PERSONAL**

• Married Kimmie ... Twitter: @covesmagoves

• Attended the University of San Diego ... led the team in starts (16) during his sophomore season, and allowed zero home runs ... was teammates with the Cubs' Kris Bryant.

• Is a 2010 graduate of Marantha (Calif.) High School.

• Was drafted by Milwaukee in the first round (14th overall) of the June 2010 First-Year Player Draft but did not sign ... was diagnosed with Type 1 diabetes following the draft and elected to attend college.

|       |              |        |      |      |    |    |    | C/  | AREEF | R PLAYIN | IG REC | ORD |     |    |    |       |     |    |    |      |
|-------|--------------|--------|------|------|----|----|----|-----|-------|----------|--------|-----|-----|----|----|-------|-----|----|----|------|
| YEAR  | CLUB         | W-L    | РСТ  | ERA  | G  | GS | CG | SHO | SV    | IP       | н      | R   | ER  | HR | HB | BB-I  | SO  | WP | BK | AVG  |
| 2013  | Vermont      | 0-0    | .000 | 0.00 | 4  | 4  | 0  | 0   | 0     | 12.0     | 9      | 1   | 0   | 0  | 0  | 1-0   | 15  | 0  | 0  | .205 |
|       | Beloit       | 1-1    | .500 | 4.75 | 10 | 10 | 0  | 0   | 0     | 47.1     | 64     | 28  | 25  | 4  | 1  | 17-0  | 31  | 7  | 0  | .327 |
| 2014  | Beloit       | 4-9    | .308 | 4.81 | 18 | 17 | 2  | 0   | 0     | 101.0    | 99     | 59  | 54  | 3  | 5  | 26-0  | 70  | 2  | 0  | .258 |
|       | Stockton     | 3-5    | .375 | 7.15 | 8  | 8  | 0  | 0   | 0     | 39.0     | 49     | 31  | 31  | 2  | 5  | 15-0  | 22  | 5  | 0  | .312 |
| 2015  | Stockton     | 8-9    | .471 | 3.59 | 26 | 26 | 0  | 0   | 0     | 140.1    | 135    | 65  | 56  | 13 | 6  | 43-0  | 100 | 7  | 0  | .250 |
| 2016  | Midland      | 2-1    | .667 | 1.84 | 6  | 6  | 0  | 0   | 0     | 29.1     | 21     | 14  | 6   | 2  | 1  | 17-0  | 26  | 3  | 0  | .200 |
| 2017  | WHITE SOX    | 0-7    | .000 | 7.71 | 18 | 12 | 0  | 0   | 0     | 70.0     | 83     | 60  | 60  | 20 | 1  | 34-1  | 41  | 6  | 1  | .305 |
|       | AZL White Se | ox 0-0 | .000 | 0.00 | 3  | 3  | 0  | 0   | 0     | 5.0      | 2      | 0   | 0   | 0  | 0  | 0-0   | 5   | 0  | 0  | .133 |
|       | Charlotte    | 0-0    | .000 | 3.00 | 2  | 0  | 0  | 0   | 0     | 6.0      | 5      | 2   | 2   | 1  | 1  | 1-0   | 3   | 1  | 0  | .227 |
| MINOR | TOTALS       | 18-25  | .419 | 4.20 | 95 | 74 | 2  | 0   | 0     | 380.0    | 384    | 200 | 174 | 25 | 19 | 120-0 | 272 | 25 | 0  | .235 |
| MLB T | OTALS        | 0-7    | .000 | 7.71 | 18 | 12 | 0  | 0   | 0     | 70.0     | 83     | 60  | 60  | 20 | 1  | 34-1  | 41  | 6  | 1  | .305 |



# TYLER DANISH | RHP





### Spent majority of the season with Class AAA Charlotte.

- Appeared in one major league game becoming the first White Sox pitcher to earn a win in his first career start since Carlos Rodon back in 2015.
- Won his season debut on 4/9 vs. Norfolk (1 ER/5.0 IP).
- Tossed fourth-career compltete game on 8/24 against Norfolk.
- Entered the season rated by Baseball America as posessing the Best Changeup in the White Sox organization.

#### 2016 SEASON

- Split most of the season between Class AA Birmingham and Class AAA Charlotte but also made three appearances with the White Sox.
- His contract purchased from Birmingham on 6/9. Made his MLB debut 6/11 vs. KC, allowing one run over 0.2 IP. Worked 0.2 scoreless IP on 6/12 vs. the Royals.
   Was optioned to Charlotte for the remainder of the season following his third appearance on 6/13 vs. Detroit (1 ER/0.1 IP).
- Opened the season with the Barons and made 12 starts ... limited right-handers to a .213 average (34-160).
- Went 2-2 in April before losing five of his six decisions in May and June (went 1-4 in May).
- Earned his first win on 4/17 at Jacksonville (2 ER/6.0 IP). Threw a three-hit shutout on 4/28 vs. Pensacola. Gave up 1 R, 4 H over 8.0 IP in a W on 5/14 at Tennessee.
- Went 1-3 with a 4.32 ERA (12 ER/25.0 IP) in five starts and 0-0 with a 14.54 mark (7 ER/4.1 IP) in two relief appearances with Charlotte.
- Was winless over his first four starts from 6/21-7/7 before earning his only victory on 7/18 vs. Scranton-Wilkes/Barre.
- Made his final start on 7/29 vs. Columbus before undergoing season-ending surgery on his right knee on 8/18.
- Entered the season rated by Baseball America as the No. 6 Prospect and Possessing the Best Changeup in the White Sox organization.
- Also tabbed by MLB.com as the fifth-best prospect in the Sox system.

#### 2015 SEASON

- Spent the entire season with Birmingham. Led the Barons w/ two complete games & ranked among the organizational leaders in CG (1st), IP (5th) and wins (T10th).
- Allowed just 0.82 homers per 9.0 IP (13 HR/142.0 IP) ... held opponents to a .182 average (12-66) with RISP/two outs.

Recorded a 3.32 ERA (29 ER/78.2 IP) at home, compared to a 5.97 mark (42 ER/63.1 IP) on the road.

- Went 4-0 with a 2.75 ERA (10 ER/32.2 IP) and 34 strikeouts over his first six starts of the season from 4/11-5/10.
- Suffered a five-game losing streak over his next eight starts from 5/15-6/27 ... also lost five consecutive decisions from 7/21-8/18 (six starts total).
- Was the losing pitcher in both of his complete games: 5/25 at Biloxi (4 ER/4.0 IP) and 7/21 at Tennessee (3 ER/6.1 IP).
- Won three consecutive starts from 7/5-15, allowing three earned runs or less in each outing ... allowed just two runs in a season-high tying 7.0 IP on 7/10 at Jackson.
- Entered the season ranked by *Baseball America* as the No. 7 Prospect in the White Sox organization.

#### **MISCELLANEOUS/PERSONAL**

Single ... Twitter: @danish\_Tyler7.

Graduated in 2013 from Durant High School in Plant City, Fla.

Was named 2013 Louisville Slugger National High School Player of the Year after going 15-1 with a 0.00 ERA (94.0 IP) and 156 strikeouts in 17 games (15 starts).

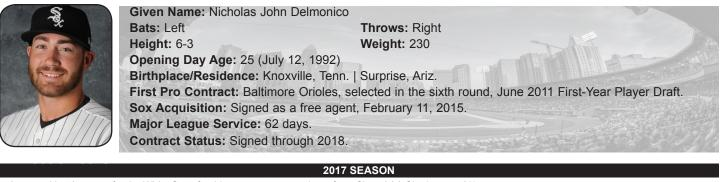
Was honored as Florida's "Mr. Baseball" and the Class 8A Player of the Year as a senior.

|         |               |       |       |       |     |    |    | CA  | REEI | R PLAYIN | IG REC | ORD |     |    |    |       |     |    |    |      |
|---------|---------------|-------|-------|-------|-----|----|----|-----|------|----------|--------|-----|-----|----|----|-------|-----|----|----|------|
| YEAR    | CLUB          | W-L   | PCT   | ERA   | G   | GS | CG | SHO | sv   | IP       | н      | R   | ER  | HR | HB | BB-I  | SO  | WP | BK | AVG  |
| 2013    | Bristol       | 1-0   | 1.000 | 1.38  | 13  | 1  | 0  | 0   | 0    | 26.0     | 15     | 6   | 4   | 1  | 0  | 5-0   | 22  | 0  | 0  | .165 |
|         | Kannapolis    | 0-0   | .000  | 0.00  | 2   | 0  | 0  | 0   | 0    | 4.0      | 2      | 0   | 0   | 0  | 0  | 0-0   | 6   | 0  | 0  | .143 |
| 2014    | Kannapolis    | 3-0   | 1.000 | 0.71  | 7   | 7  | 0  | 0   | 0    | 38.0     | 28     | 8   | 3   | 0  | 0  | 10-0  | 25  | 1  | 0  | .206 |
|         | Winston-Saler | n 5-3 | .635  | 2.65  | 18  | 18 | 0  | 0   | 0    | 91.2     | 87     | 35  | 27  | 7  | 4  | 23-0  | 78  | 2  | 1  | .248 |
| 2015    | Birmingham    | 8-12  | .400  | 4.50  | 26  | 26 | 2  | 0   | 0    | 142.0    | 175    | 82  | 71  | 13 | 5  | 60-0  | 90  | 3  | 0  | .311 |
| 2016    | Birmingham    | 3-7   | .300  | 4.42  | 12  | 12 | 0  | 0   | 0    | 75.1     | 71     | 38  | 37  | 3  | 0  | 16-0  | 47  | 2  | 0  | .246 |
|         | Charlotte     | 1-3   | .250  | 5.83  | 7   | 5  | 0  | 0   | 0    | 29.1     | 39     | 21  | 19  | 0  | 1  | 10-0  | 21  | 2  | 0  | .320 |
|         | WHITE SOX     | 0-0   | .000  | 10.80 | 3   | 0  | 0  | 0   | 0    | 1.2      | 6      | 2   | 2   | 0  | 0  | 3-1   | 0   | 0  | 0  | .667 |
| 2017    | Charlotte     | 4-14  | .222  | 5.47  | 26  | 25 | 1  | 0   | 0    | 138.1    | 175    | 107 | 84  | 18 | 5  | 47-0  | 71  | 7  | 0  | .305 |
|         | WHITE SOX     | 1-0   | 1.000 | 0.00  | 1   | 1  | 0  | 0   | 0    | 5.0      | 3      | 0   | 0   | 0  | 0  | 6-0   | 6   | 0  | 0  | .176 |
| MINOR T | OTALS         | 25-39 | .391  | 4.05  | 111 | 94 | 4  | 1   | 0    | 544.2    | 592    | 297 | 245 | 42 | 15 | 171-0 | 360 | 17 | 1  | .277 |
| MLB TOT | ALS           | 1-0   | 1.000 | 2.70  | 4   | 1  | 0  | 0   | 0    | 6.2      | 9      | 2   | 2   | 0  | 0  | 9-1   | 6   | 0  | 0  | .346 |



## NICKY DELMONICO | INF/OF





- Appeared in 43 games for the White Sox after his contract was purchase from Class AAA Charlotte on 8/1
- Made 25 starts in left field, three at first base, and 11 at designated hitter.
- Reached bases safely in a White Sox franchise-record 13 consecutive games to begin his career.
- Appeared in 99 games with Charlotte.
- Named to the International League midseason All-Star Team.

#### 2016 SEASON

- Split the season between Class AA Birmingham and Class AAA Charlotte. Combined to hit .279 (112-402) w/ 30 doubles, 17 home runs and 61 RBI over 110 games.
- Set career highs in every offensive category ... appeared in 46 games at first base, 42 at third and 17 in right field.
- Began the season on the Barons disabled list with a left quadriceps strain ... went 4-6 with two doubles and two RBI on 4/17 at Jacksonville.
- Reached base safely in 25 straight games from 4/23-5/19, batting .358 (32-95) with nine doubles, seven homers, 21 RBI and 10 walks.
- Was 3-6 with a triple and a HR on 4/24 at Chattanooga. Homered twice 4/25 at the Lookouts. Recorded his second multi-homer game on 5/23 vs. Montgomery.
- Was promoted to Charlotte on 5/24 ... led the Barons with a .338 average, 14 doubles, 10 home runs and 31 RBI at the time of his promotion.
- Was on the Knights DL from 6/30-7/25 with a right rotator cuff strain. Combined to hit .294 (35-119) in August/September.
- Homered and posted a career-high five RBI on 8/28 at Norfolk.

#### 2015 SEASON

- Combined to hit .251 (61-243) with 25 doubles between Class A Kannapolis and Birmingham ... hit 24 of his 25 doubles over 62 games with Birmingham.
- Went 4-5 with a double, triple and four RBI for Kannapolis on 6/18 vs. Hagerstown.
- Played in 18 games with Glendale in the Arizona Fall League ... Sox acquisition was recommended by Chris Lein.

#### 2014 SEASON

- Was limited to 37 games with Class A Brevard County in the Milwaukee organization.
- Was placed on Minor League Baseball's restricted list on 7/28 and missed the remainder of the season ... his final game came on 7/7 vs. Clearwater.

#### **PREVIOUS SEASONS**

- 2013: Combined to hit .231 (69-298) with 16 doubles, 13 home runs and 39 RBI in 82 games between Class A Frederick and Brevard County.
- 2013: Was traded by Baltimore to Milwaukee in exchange for pitcher Francisco Rodriguez on 7/23 ... led Frederick with 12 homers at the time of the trade.
- 2013: Entered the season rated by Baseball America as the No. 4 Prospect in the Baltimore organization.
- **2012:** Tied for the Class A Delmarva lead in home runs (11) and ranked second in RBI (54) ... was named to the South Atlantic midseason All-Star Team.
- **2011:** Was selected by Baltimore in the sixth round of the First-Year Player Draft.

#### MISCELLANEOUS/PERSONAL

- Single ... Twitter: @Nicky\_Delmonico ... graduated in 2011 from Farragut High School in Knoxville, Tenn.
- Played on four state championship teams and hit a walkoff home run in the championship game as a junior in 2010.
- Played three years for Team USA (2008-10) and won two gold medals (2008-09).

|       |                |      |     |      |     | С   | AREE | R PL | AYIN | G RE | CORI | )  |    |    |     |     |    |    |      |      |    |
|-------|----------------|------|-----|------|-----|-----|------|------|------|------|------|----|----|----|-----|-----|----|----|------|------|----|
| YEAR  | CLUB           | AVG  | G   | AB   | R   | н   | ΤВ   | 2B   | 3B   | HR   | RBI  | SH | SF | HB | BB  | SO  | SB | CS | OBP  | SLG  | Е  |
| 2012  | Delmarva       | .249 | 95  | 338  | 49  | 84  | 139  | 22   | 0    | 11   | 54   | 0  | 1  | 7  | 47  | 73  | 8  | 1  | .351 | .411 | 22 |
| 2013  | Frederick      | .243 | 61  | 226  | 33  | 55  | 106  | 12   | 0    | 13   | 30   | 0  | 0  | 1  | 36  | 59  | 5  | 1  | .350 | .469 | 15 |
|       | Brevard County | .194 | 21  | 72   | 8   | 14  | 20   | 4    | 1    | 0    | 9    | 0  | 0  | 3  | 12  | 21  | 2  | 1  | .333 | .278 | 4  |
| 2014  | Brevard County | .262 | 37  | 141  | 11  | 37  | 57   | 8    | 0    | 4    | 15   | 0  | 1  | 1  | 7   | 34  | 2  | 2  | .300 | .404 | 5  |
| 2015  | Kannapolis     | .400 | 5   | 20   | 4   | 8   | 14   | 1    | 1    | 1    | 8    | 0  | 1  | 0  | 1   | 4   | 0  | 0  | .409 | .700 | 0  |
|       | Birmingham     | .238 | 62  | 223  | 26  | 53  | 86   | 24   | 0    | 3    | 26   | 1  | 3  | 1  | 25  | 52  | 2  | 1  | .313 | .386 | 14 |
| 2016  | Birmingham     | .338 | 38  | 142  | 25  | 48  | 101  | 14   | 2    | 10   | 31   | 3  | 0  | 1  | 13  | 33  | 1  | 0  | .397 | .676 | 3  |
|       | Charlotte      | .246 | 72  | 260  | 32  | 64  | 96   | 16   | 0    | 7    | 30   | 1  | 4  | 1  | 29  | 74  | 2  | 0  | .320 | .388 | 4  |
| 2017  | Charlotte      | .262 | 99  | 378  | 55  | 99  | 159  | 18   | 3    | 12   | 45   | 0  | 1  | 4  | 46  | 73  | 4  | 2  | .347 | .421 | 17 |
|       | WHITE SOX      | .262 | 43  | 141  | 25  | 37  | 68   | 4    | 0    | 9    | 23   | 0  | 0  | 2  | 23  | 31  | 2  | 0  | .373 | .482 | 1  |
| MINOR | TOTALS         | .255 | 391 | 1422 | 188 | 363 | 619  | 101  | 4    | 49   | 203  | 5  | 10 | 15 | 170 | 350 | 22 | 6  | .339 | .435 | 64 |



# JAKE ELMORE | INF





Given Name: Jacob David Elmore

Bats: Right

Height: 5-10

Throws: Right Weight: 185

Opening Day Age: 30 (June 15, 1987)

Birthplace | Residence: Dothan, Ala. | Scottsdale, Ariz.

First Pro Contract: Arizona Diamondbacks, selected in the 34th round,June 2008 First-Year Player Draft. Sox Acquisition: Signed as a free agent, January 12, 2018. Major League Service: Two years, 95 days. Contract Status: Signed through 2018.

2017 SEASON

- Played for Class AAA Buffalo in the Toronto organization and Class AAA New Orleans in the Miami organization.
- Signed with the Blue Jays as a free agent on 2/11 and appeared in 94 games with Buffalo ... hit .231 (71-308) with one home run and 36 RBI.
- Was traded by Toronto to the Marlins for cash on 8/14.

Finished 2017 with the Baby Cakes, appearing in 16 games.

#### 2016 SEASON

• Split the season between Milwaukee and Class AAA Colorado Springs ... opened the season with the Sky Sox before having his contract purchased by the Brewers on 6/28.

• Recorded just one multihit and one multiRBI with Milwaukee.

- Appeared in 59 games with Milwaukee before being outrighted to Colorado Springs on 10/28.
- Batted .320 (48-150) with three doubles, two home runs, 19 RBI and a .428 on-base percentage with the Sky Sox.

#### 2015 SEASON

Split the season between Class AAA Durham and Tampa Bay.

• Opened the season with the Bulls before having his contract purchased by the Rays on 4/22 ... was optioned on 5/8, recalled on 5/25 and optioned on 7/27 for the remainder of 2015.

• Recorded six multihit efforts with Tampa Bay.

• Appeared in 25 games at first base, nine at third, seven at second and shortstop, six in left field and one as a pitcher.

• Allowed one run on three hits in 1.0 IP on 6/16 vs. Washington.

• Signed with Milwaukee as a free agent on 12/14/15.

#### 2014 SEASON

• Spent time with the White Sox, Oakland, Cincinnati and Pittsburgh organizations, including MLB time with the Reds.

• Opened spring training with the Sox and was traded to the Athletics in exchange for cash considerations on 2/27.

• Was on the disabled list from 3/28-6/16 with a strained left quad, including a rehab assignment to Class AAA Sacramento from 4/24-5/3 and 6/8-16 ... was transferred to the 60-day disabled list on 5/18 ... was optioned to Sacramento on 6/16.

• Was designated for assignment by Oakland on 7/31 and claimed off waivers by Cincinnati on 8/2 ... appeared in five games with the Reds in September.

• Was claimed off waivers by Pittsburgh on 11/7.

#### **MISCELLANEOUS/PERSONAL**

Married Lauren.

• Attended Arizona State and Wallace State (Ala.) Community College ... hit .428 (151-353) during his two seasons at Wallace State ... transferred to Arizona State for his junior year in 2008 and was teammates with major leaguers lke Davis, Jason Kipnis, Mike Leake and Brett Wallace.

• Was originally drafted by Florida in the 48th round of the 2007 draft, but did not sign.

|        |                  |              |     |           |     | C   | AREER |         |    | FCO | RD  |     |    |    |     |         |         |    |      |      |    |
|--------|------------------|--------------|-----|-----------|-----|-----|-------|---------|----|-----|-----|-----|----|----|-----|---------|---------|----|------|------|----|
| YEAR   | CLUB             | AVG          | G   | AB        | R   | Н   | ТВ    | 2B      | 3B | HR  | RBI | SH  | SF | HB | BB  | SO      | SB      | CS | OBP  | SLG  | Е  |
| 2008   | Missoula         | .296         | 53  | 179       | 38  | 53  | 83    | 15      | 3  | 3   | 22  | 3   | 4  | 4  | 26  | 36      | 9       | 8  | .390 | .464 | 5  |
| 2000   | South Bend       | .258         | 117 | 387       | 62  | 100 | 136   | 21      | 3  | 3   | 38  | 2   | 2  | 5  | 61  | 55      | 13      | 7  | .365 | .351 | 11 |
| 2009   | Mobile           | .238         | 124 | 388       | 64  | 108 | 130   | 16      | 2  | 2   | 31  | 2   | 5  | 1  | 58  | 56      | 25      | 13 | .303 | .345 | 19 |
| 2010   | Mobile           | .270         | 124 | 381       | 58  | 103 | 134   | 19      | 1  | 2   | 41  | 5   | 11 | 7  | 54  | 65      | 15      | 11 | .362 | .349 | 10 |
| 2011   | Reno             | .270         | 120 | 419       | 95  | 144 | 195   | 30      | 9  | 1   | 73  | 7   | 6  | 5  | 74  | 54      | 32      | 8  | .302 | .349 | 7  |
| 2012   | ARIZONA          | .344<br>.191 | 30  | 419<br>68 | 95  | 144 | 195   | 30<br>4 | 9  | 0   | 73  | 5   | 0  | 5  |     | 54<br>6 | 32<br>0 | 0  | .442 | .405 | 2  |
| 2012   |                  | .191         |     |           | 1   |     |       |         | 0  | 5   | 20  | C 4 | 0  | 7  | 5   | -       | -       | 0  |      |      | 2  |
| 2013   | Oklahoma City    |              | 70  | 268       | 42  | 80  | 116   | 13      | 4  | 5   | 30  | 1   | 3  | 1  | 31  | 37      | 16      | 6  | .382 | .433 | 3  |
|        | HOUSTON          | .242         | 52  | 120       | 16  | 29  | 39    | 4       | 0  | 2   | 6   | 2   | 1  | 0  | 13  | 20      | 1       | 6  | .313 | .325 | 8  |
| 2014   | Sacramento       | .282         | 47  | 181       | 30  | 51  | 66    | 15      | 0  | 0   | 18  | 0   | 2  | 1  | 27  | 26      | 9       | 4  | .374 | .365 | 7  |
|        | Louisville       | .279         | 25  | 86        | 14  | 24  | 26    | 2       | 0  | 0   | 6   | 1   | 2  | 0  | 15  | 15      | 3       | 0  | .379 | .302 | 0  |
|        | CINCINNATI       | .182         | 5   | 11        | 0   | 2   | 2     | 0       | 0  | 0   | 1   | 0   | 0  | 0  | 1   | 4       | 0       | 0  | .250 | .182 | 0  |
| 2015   | TAMPA BAY        | .206         | 51  | 141       | 10  | 29  | 40    | 5       | 0  | 2   | 16  | 2   | 3  | 0  | 12  | 25      | 1       | 1  | .263 | .284 | 5  |
|        | Durham           | .247         | 57  | 198       | 20  | 49  | 53    | 4       | 0  | 0   | 12  | 1   | 0  | 3  | 38  | 30      | 4       | 4  | .377 | .268 | 7  |
| 2016   | Colorado Springs | .320         | 57  | 150       | 25  | 48  | 57    | 3       | 0  | 2   | 19  | 2   | 1  | 3  | 26  | 19      | 13      | 4  | .428 | .380 | 2  |
|        | MILWAUKEE        | .218         | 59  | 78        | 7   | 17  | 19    | 2       | 0  | 0   | 4   | 2   | 0  | 2  | 17  | 17      | 2       | 3  | .371 | .244 | 2  |
| 2017   | Buffalo          | .231         | 94  | 308       | 23  | 71  | 84    | 6       | 2  | 1   | 36  | 2   | 4  | 5  | 38  | 54      | 11      | 7  | .321 | .273 | 5  |
|        | New Orleans      | .269         | 16  | 52        | 6   | 14  | 17    | 3       | 0  | 0   | 5   | 1   | 0  | 0  | 6   | 5       | 1       | 1  | .345 | .327 | 0  |
| MINOR  | TOTALS           | .282         | 888 | 2997      | 477 | 845 | 1100  | 147     | 24 | 20  | 331 | 32  | 40 | 44 | 454 | 452     | 151     | 73 | .380 | .367 | 76 |
| MLB TO | OTALS            | .215         | 197 | 418       | 34  | 90  | 117   | 15      | 0  | 4   | 33  | 6   | 4  | 2  | 48  | 72      | 4       | 10 | .297 | .280 | 17 |



# ADAM ENGEL | OF



Given Name: Adam Trevor Engel

Bats: Right

Throws: Right Weight: 210

Height: 6-2 Weight Opening Day Age: 26 (December 9, 1991)

Birthplace/Residence: Cincinnati, Ohio | Loveland, Ohio

First Pro Contract: White Sox

Sox Acquisition: Selected in 19th round, June 2013 First-Year Player Draft.

Major League Service: 118 days.

Contract Status: Signed through 2018.

#### 2017 SEASON

Appeared in 46 games for Class AAA Charlotte.

Recalled from Charlotte on 5/27 and made major league debut the same day against Detroit.

Made 91 starts in center field for the White Sox.

- Recorded back to back multihit games on 6/9 at Tampa Bay and 6/9 at Cleveland.
- HIt first career home run on 6/25 vs. Oakland, a solo shot off of Sonny Gray in the eighth inning.

#### 2016 SEASON

Combined to hit .259/.344/.406 with 30 doubles, 12 triples, seven home runs, 46 RBI, 90 runs scored, 45 stolen bases and 56 walks over 129 games between Class A Winston-Salem, Class AA Birmingham and Class AAA Charlotte.

His 45 steals tied for fifth-most in the minor leagues, and his 12 triples tied for sixth.

Among Sox organization leaders in: 3B (1st), runs scored (1st), SB (1st), extra-base hits (T1st, 49), TB (3rd), BB (3rd), 2B (T4th), and hits (T5th).

Opened the season with Birmingham; transferred to Winston-Salem on 5/9. Recorded eight multi-hit games w/ the Dash before promotion back to Barons on 5/24.

Compiled a 12-game hitting streak with the Barons from 7/5-16 (.426, 23-54) ... was transferred to the Knights on 7/18 for the remainder of 2016.

Entered the season rated by Baseball America as the No. 7 Prospect, Fastest Baserunner and Best Defensive Outfielder in the White Sox organization.

#### 2015 SEASON

Ranked third in MiLB w/ 65 SB at Winston-Salem. Led the Carolina League in runs (90) & steals. Ranked second in hits (133) & triples (9); third in total bases (195).

Was named to CL postseason All-Star team. Rated by Baseball America as the No. 14 Prospect, Best Baserunner, & Fastest Baserunner in the CL after the year.

Successful on 85.5 percent (65-76) of his stolen-base attempts, including 17 in a row from 8/1-9/3. 11 CS were the lowest among players with 60-plus attempts.
 Reached base safely in 19 straight home games from 7/4-8/9, tied for the fifth-longest streak in the CL.

Was named the Arizona Fall League MVP after hitting .403 (27-67) w/ nine doubles, two triples, one HR, nine RBIs, 10 steals & 16 runs scored in 19 G w/ Glendale.

#### 2014 SEASON

Hit .264 (113-428) w/ 17 doubles, 10 triples, seven homers, 38 RBI, 71 runs, & 39 steals in 103 games for AZL White Sox, Class A Kannapolis & Winston-Salem.
 Ranked among the org. leaders in stolen bases (1st), triples (T1st) and runs scored (5th) ... led Kannapolis with 28 steals and tied for the lead with seven triples.
 Played in 46 games with Melbourne of the Australian Baseball League, hitting .250 (48-192).

- 2013 SEASON
- Spent his first professional season with Advanced Rookie Great Falls ... led the Pioneer League in stolen bases (31).

Ranked third in the organization in stolen bases, sixth in average (.301) and 10th in on-base percentage (.379).

Was cited by Baseball America as the Best Late-Round Pick, Best Defensive Player and Fastest Runner (with Jacob May) in the White Sox draft class.

Was recommended/signed by White Sox scout Phil Gulley.

#### MISCELLANEOUS/PERSONAL

■ Married Jaime ... Twitter: @ManOfSteal\_10.

Attended the University of Louisville ... was named Third Team All-Big East in 2013 and Second Team in 2012.

Is a 2010 graduate of Loveland (Ohio) High School ... played baseball, basketball and football.

|       |               |      |     |      |     | C   | AREE | R PL | AYIN | G RE | CORE | )  |    |    |     |     |     |    |      |      |    |
|-------|---------------|------|-----|------|-----|-----|------|------|------|------|------|----|----|----|-----|-----|-----|----|------|------|----|
| YEAR  | CLUB          | AVG  | G   | AB   | R   | н   | ΤВ   | 2B   | 3B   | HR   | RBI  | SH | SF | HB | BB  | SO  | SB  | CS | OBP  | SLG  | Е  |
| 2013  | Great Falls   | .301 | 56  | 239  | 44  | 72  | 99   | 12   | 3    | 3    | 30   | 2  | 2  | 10 | 21  | 34  | *31 | 8  | .379 | .414 | 2  |
| 2014  | AZL White Sox | .364 | 8   | 33   | 6   | 12  | 24   | 3    | 3    | 1    | 3    | 0  | 0  | 2  | 3   | 6   | 2   | 0  | .447 | .727 | 0  |
|       | Kannapolis    | .261 | 74  | 307  | 54  | 80  | 126  | 14   | 7    | 6    | 30   | 0  | 0  | 5  | 29  | 86  | 28  | 11 | .334 | .410 | 3  |
|       | Winston-Salem | .239 | 21  | 88   | 11  | 21  | 21   | 0    | 0    | 0    | 5    | 2  | 2  | 2  | 6   | 21  | 9   | 1  | .296 | .239 | 1  |
| 2015  | Winston-Salem | .251 | 136 | 529  | *90 | 133 | 195  | 23   | 9    | 7    | 43   | 8  | 3  | 6  | 62  | 132 | 65  | 11 | .335 | .369 | 4  |
| 2016  | Winston-Salem | .327 | 14  | 55   | 15  | 18  | 26   | 6    | 1    | 0    | 5    | 1  | 0  | 1  | 7   | 11  | 6   | 0  | .413 | .473 | 0  |
|       | Birmingham    | .255 | 74  | 306  | 56  | 78  | 126  | 18   | 9    | 4    | 25   | 5  | 0  | 7  | 39  | 70  | 31  | 9  | .352 | .412 | 2  |
|       | Charlotte     | .242 | 41  | 149  | 19  | 36  | 55   | 6    | 2    | 3    | 16   | 0  | 0  | 2  | 10  | 50  | 8   | 5  | .298 | .369 | 1  |
| 2017  | Charlotte     | .218 | 46  | 165  | 2   | 36  | 76   | 12   | 2    | 8    | 19   | 3  | 1  | 4  | 19  | 51  | 4   | 3  | .312 | .461 | 2  |
|       | WHITE SOX     | .166 | 97  | 301  | 34  | 50  | 85   | 11   | 3    | 6    | 21   | 8  | 0  | 8  | 19  | 117 | 8   | 1  | .235 | .282 | 2  |
| MINOF | R TOTALS      | .260 | 470 | 1871 | 315 | 486 | 748  | 94   | 36   | 32   | 176  | 21 | 8  | 39 | 196 | 461 | 183 | 48 | .341 | .400 | 15 |
| MLB T | OTALS         | .166 | 97  | 301  | 34  | 50  | 85   | 11   | 3    | 6    | 21   | 8  | 0  | 8  | 19  | 117 | 8   | 1  | .235 | .282 | 2  |



# JACE FRY | LHP



Given Name: Jace Hayden Fry

Throws: Left Weight: 205

Opening Day Age: 24 (July 9, 1993)

Birthplace | Residence: Portland, Ore. | Vancouver, Wash.

First Pro Contract: White Sox.

Sox Acquisition: Selected in the third round, June 2014 First-Year Player Draft.

Major League Service: 27 days.

Contract Status: Signed through 2018.

#### 2017 SEASON

- Spent the entire Southern League season with Class AA Birmingham before being promoted to the White Sox and making his major-league debut in September.
- Seven of his 11 appearances were scoreless, and five were at least 1.0 IP.
- Stranded all three of his inherited runners ... first batters faced went 5-10 (.500) with one walk.
- Had his contract purchased from Birmingham on 9/5 and made his debut that night vs. Cleveland (2 ER/0.1 IP).
- Worked 1.0 scoreless IP on 9/10 vs. San Francisco.
- Recorded his first MLB strikeout in the seventh inning (Mike Moustakas) on 9/23 vs. Kansas City.
- Each of his final three appearances were scoreless (3.1 IP).

Bats: Left

Height: 6-1

- Led all Birmingham pitchers in holds (five) and ranked second in appearances (33) ... ranked second in IP (45.1) and strikeouts (52) among Barons relievers.
- Recorded 26 scoreless outings for Birmingham ... allowed just one home run, a solo shot on 4/16 vs. Montgomery.
- Owned a 1.35 ERA (3 ER/20.0 IP) in 14 road outings.
- Was on the seven-day DL from 4/25-5/18 (right back strain).
- Tossed 2.0-plus IP eight times, including a season-high 2.1 IP on 6/30 vs. Biloxi and 8/18 vs. Montgomery.
- Earned his first save on 6/22 at Montgomery (1.2 perfect IP).
- Recorded a season-high 12.2 scoreless IP streak (seven games) from 6/8-30 ... made a season-best eight straight scoreless appearances (10.2 IP) from 7/10-8/7.
- Recorded a save in consecutice appearances on 7/30 and 8/3 vs. Pensacola (combined 3.1 scoreless IP).
- Went 2-0 and did not allow a run over his final five appearances with the Barons (8.2 IP).
- Pitched for Glendale in the Arizona Fall League and was named to the Fall Stars West Division team.

#### 2016 SEASON

• Missed the entire season while recovering from Tommy John surgery ... was reinstated from the disabled list on 9/6.

#### 2015 SEASON

• Was placed on the disabled list on 6/1 and missed the remainder of the season following Tommy John surgery on 6/18.

#### 2014 SEASON

• Made seven appearances with Advanced Rookie Great Falls in his first pro season ... recommended/signed by Adam Virchis.

### MISCELLANEOUS/PERSONAL

• Engaged to Kelsi ... Twitter: @JaceFry.

• Attended Oregon State University ... was named First Team All-American by the NCBWA and Second Team by Baseball America ... went 11-2 with a 1.80 ERA in 16 starts in 2014.

• Threw a no-hitter against Northern Illinois on 3/8/14.

- Earned Louisville Slugger Freshman All-America First Team and Baseball America (Fresh.) All-America Second Team honors.
- Underwent Tommy John surgery as a sophomore.
- Is a 2011 graduate of Southridge (Ore.) High School.
- Was selected by Oakland in the ninth round of the 2011 First-Year Player Draft but did not sign.

|        |               |     |          |         |         |      | С  | AREE | R PL/ | AYING I | RECOR | D  |    |    |    |      |     |    |    |      |
|--------|---------------|-----|----------|---------|---------|------|----|------|-------|---------|-------|----|----|----|----|------|-----|----|----|------|
| YEAR   | CLUB          | W-L | PCT      | ERA     | G       | GS   | CG | SHO  | SV    | IP      | н     | R  | ER | HR | HB | BB-I | SO  | WP | BK | AVG  |
| 2014   | Great Falls   | 1-0 | 1.000    | 2.79    | 7       | 0    | 0  | 0    | 0     | 9.1     | 7     | 3  | 3  | 0  | 0  | 3-0  | 10  | 0  | 0  | .206 |
| 2015   | Winston-Salem | 1-8 | .111     | 3.63    | 10      | 10   | 0  | 0    | 0     | 52.0    | 60    | 26 | 21 | 1  | 0  | 17-0 | 39  | 3  | 0  | .276 |
| 2016   |               | D   | ID NOT P | ITCH DU | E TO IN | JURY |    |      |       |         |       |    |    |    |    |      |     |    |    |      |
| 2017   | Birmingham    | 2-1 | .667     | 2.78    | 33      | 0    | 0  | 0    | 3     | 45.1    | 36    | 14 | 14 | 1  | 1  | 24-2 | 52  | 8  | 0  | .217 |
|        | WHITE SOX     | 0-0 | .000     | 10.80   | 11      | 0    | 0  | 0    | 0     | 6.2     | 12    | 8  | 8  | 1  | 0  | 5-1  | 3   | 3  | 0  | .387 |
| MINOR  | TOTALS        | 4-9 | .444     | 3.21    | 50      | 10   | 0  | 0    | 3     | 106.2   | 103   | 43 | 38 | 2  | 1  | 44-2 | 101 | 11 | 0  | .252 |
| MLB TO | TALS          | 0-0 | .000     | 10.80   | 11      | 0    | 0  | 0    | 0     | 6.2     | 12    | 8  | 8  | 1  | 0  | 5-1  | 3   | 3  | 0  | .387 |



# CARSON FULMER | RHP





- Went 2-1 with a 4.34 ERA and 16 strikeouts over five starts with the White Sox
- Also made two relief appearances going 1-0 with a 1.93 ERA

#### 2016 SEASON

- Spent most of the season in the minor leagues but made eight relief appearances in his first season with the White Sox.
- His contract was purchased from Birmingham on 7/15. Made his major-league debut on 7/17 at the Angels, working 2.0 scoreless IP with two strikeouts.
- Recorded his first career strikeout (Albert Pujols) to open his first inning.
- Threw 2.1 scoreless IP on 8/7 vs. Baltimore.
- Was optioned to Charlotte on 8/16.
- Went 6-10 with a 4.63 ERA (53 ER/103.0 IP), 104 strikeouts and a 1.48 WHIP in 21 starts between Birmingham and Charlotte.
- Earned his first win on 4/23 at Chattanooga (6.0 scoreless IP). Struck out 10 batters on 6/9 vs. Mobile and 7/6 at Chattanooga.
- Worked 5.0 perfect IP with five strikeouts on 8/28 at Norfolk. Allowed seven hits in 6.0 scoreless IP on 9/3 vs. Norfolk.
- Entered the season ranked by Baseball America as the No. 2 Prospect and Possessing the Best Curveball in the Sox system.

#### 2015 SEASON

- Went 0-0 w/ a 2.05 ERA (5 ER/23.0 IP) & 26 strikeouts in nine GS between the AZL White Sox (one) and Class A Winston-Salem (eight) in his first pro season.
- Limited right-handers to a .180 (9-50) average with Winston-Salem. Opponents went just 1-18 (.056) with eight strikeouts w/ RISP & 1-10 (.100) w/ RISP/two outs. Made his professional debut on 7/18 vs. the AZL Angels, allowing one hit with one strikeout over 1.0 scoreless IP.
- Worked 2.0 scoreless IP in his Dash debut on 7/23 vs. Carolina ... gave up three runs over 2.0 IP on 7/29 vs. Wilmington.
- Posted a 1.00 ERA (2 ER/18.0 IP) over his final six starts, allowing 11 hits w/ 19 K's. Four of the outings were scoreless; allowed one run in the other two.
- Threw 3.0 scoreless IP 8/9 vs. Salem and 8/15 at Salem. Tossed 3.0 scoreless IP w/ four K's in both his final two starts 8/28 vs. Frederick and 9/3 at Wilmington. Entered the draft rated by Baseball America as the No. 2 RHP prospect and the No. 6 prospect overall.
- Also was ranked by MLB.com as the No. 3 overall prospect and top pitching prospect.
- Was recommended/signed by Phil Gulley (White Sox).

#### **COMMUNITY INVOLVEMENT**

Hosted a baseball camp in Lakeland, Fla. in January 2017.

- After signing with the Sox on 7/3/15, donated \$10,000 to Chicago White Sox Charities to support five players from the club's Amateur City Elite program.
- Ronell Coleman, his teammate at Vanderbilt, played in the ACE program.

#### **MISCELLANEOUS/PERSONAL**

- Engaged to Sabina ... Twitter: @Carson\_Fulmer.
- Attended Vanderbilt University, where he went 23-3 with a 1.99 ERA (57 ER/258.0 IP), four complete games and 298 strikeouts over three seasons (2013-15).
- Was named Southeastern Conference Pitcher of the Year and one of four finalists for the USA Baseball Golden Spikes Award as a junior in 2015
- Became just the 4th SEC pitcher and first since Tennessee's Luke Hochevar in 2005 to win the pitching triple crown, leading the league in wins, ERA and strikeouts. Helped lead the Commodores to their third College World Series berth in 2015, where they were runner-up to Virginia.
- Led Vanderbilt to the 2014 CWS title. Started the deciding Game 3 of the finals against Virginia on three days rest, allowing 2 R (1 ER) on 5 H over 5.1 IP of a ND. Also won the following honors at Vanderbilt: First Team All-American by Baseball America and Louisville Slugger (2014), All-SEC Second-Team and All-Defensive Team (2014), All-American by Collegiate Baseball and All-SEC Freshman (2013) and SEC Academic Honor Roll selection (2013-14).

|         |               |       |      |      |    |    |    | СА  | REEF |       | IG REC | ORD |     |    |    |       |     |    |    |      |
|---------|---------------|-------|------|------|----|----|----|-----|------|-------|--------|-----|-----|----|----|-------|-----|----|----|------|
| YEAR    | CLUB          | W-L   | РСТ  | ERA  | G  | GS | CG | SHO | sv   | IP    | н      | R   | ER  | HR | HB | BB-I  | SO  | WP | BK | AVG  |
| 2015    | AZL White Sox | 0-0   | .000 | 0.00 | 1  | 1  | 0  | 0   | 0    | 1.0   | 1      | 0   | 0   | 0  | 0  | 0-0   | 1   | 0  | 0  | .333 |
|         | Winston-Salem | 0-0   | .000 | 2.05 | 8  | 8  | 0  | 0   | 0    | 22.0  | 16     | 5   | 5   | 2  | 2  | 9-0   | 25  | 3  | 0  | .205 |
| 2016    | Birmingham    | 4-9   | .308 | 4.76 | 17 | 17 | 0  | 0   | 0    | 87.0  | 82     | 51  | 46  | 7  | 3  | 51-0  | 90  | 7  | 1  | .248 |
|         | WHITE SOX     | 0-2   | .000 | 8.49 | 8  | 0  | 0  | 0   | 0    | 11.2  | 12     | 11  | 11  | 2  | 2  | 7-0   | 10  | 2  | 0  | .273 |
|         | Charlotte     | 2-1   | .667 | 3.94 | 4  | 4  | 0  | 0   | 0    | 16.0  | 14     | 7   | 7   | 1  | 0  | 5-0   | 14  | 0  | 0  | .233 |
| 2017    | Charlotte     | 7-9   | .438 | 5.79 | 25 | 25 | 0  | 0   | 0    | 126.0 | 132    | 89  | 81  | 18 | 7  | 65-0  | 96  | 9  | 3  | .268 |
|         | WHITE SOX     | 3-1   | .750 | 3.86 | 7  | 5  | 0  | 0   | 0    | 23.1  | 16     | 10  | 10  | 4  | 2  | 13-0  | 19  | 0  | 2  | .188 |
| MINOR T | OTALS         | 13-19 | .406 | 4.96 | 55 | 55 | 0  | 0   | 0    | 252.0 | 245    | 152 | 139 | 28 | 12 | 130-0 | 226 | 19 | 4  | .254 |
| MLB TOT | ALS           | 3-3   | .500 | 5.40 | 15 | 5  | 0  | 0   | 0    | 35.0  | 28     | 21  | 21  | 6  | 9  | 20-0  | 29  | 2  | 2  | .217 |



# CASEY GILLASPIE | INF



**Given Name:** Casey Harold Gillaspie **Bats:** Switch

Height: 6-5

Opening Day Age: 25 (January 25, 1993)

Birthplace/Residence: Milwaukee, Wisc. | North Port, FL

First Pro Contract: Tampa Bay Rays

Sox Acquisition: Acquired in exchange for LHP Dan Jennings from the Tampa Bay Rays July 27, 2017 Major League Service: None

Throws: Left

Weight: 235

Contract Status: Signed through 2018.

#### 2017 SEASON

Listed as the White Sox midseason no. 14 prospect by MLB Pipeline.

- Made his Charlotte Knights debut August 4, going 1-for-3 w/ 2 BB.
- Acquired from the Tampa Bay Rays Organization on July 27 in exchange for LHP Dan Jennings. Assigned to the Charlotte Knights.
- Hit .316 (18-for-57) through 15 games against the Knights this season as a member of the Durham Bulls. Homered twice and posted 13 RBIs.
- Began the season with Triple-A Durham, hitting .227 (80-for-353) with nine home runs and 44 RBIs across 95 games prior to being traded.

#### 2016 SEASON

- Named the Minor League Player of the Year by the Rays Baseball Ops. dept. Led Rays minor leaguers in HR (18), ranked 4th in RBI (64) and 10th in avg. (.284).
- Selected to the Southern League midseason All-Star Team, his third straight season earning midseason honors.
- His 11 HR w/ AA Montgomery ranked 4th in the SL at the time of his promotion. 22 XBH for Triple-A Durham tied for 3rd in the IL following the All-Star break.
   Was the Rays Minor League Hitter of the Month for May and August. Ranked by Baseball America as the No. 74 overall prospect in the minors entering 2017.
- Was the Rays Minor League Hitter of the Month for May and August. Ranked by Baseball America as the No. 74 overall p
   Also tabbed by the publication as the Rays Best Power Hitter and Best Strike-Zone Judgment following the 2016 season.
- Also tabled by the publication as the Rays Best Power Filter and Best Strike-Zone Judgment following the 2016 season
   Earned the Southern League nod for Strike-Zone Judgment and Best Defensive First Baseman in its Best Tools survey.
- Named to the Rays Organizational All-Star Team by MiLB.com.

#### 2015 SEASON

- Named Bowling Green's Team MVP, ranking 2nd in the Midwest League with 16 HR...named to the MWL midseason All-Star Team.
- Was the Rays Minor League Hitter of the Month for June...his 17 HR between three levels ranked 4th among Rays minor leaguers.
- Missed nearly two months due to a broken finger suffered five games following his promotion to Port Charlotte.

#### 2014 SEASON

Led the New York-Penn League with 42 BB and tied for 4th with 42 RBI...named a NYPL mid-season All-Star..

#### **MISCELLANEOUS/PERSONAL**

- Participated in the Rays Winter Development Program at Tropicana Field in January.
- Drafted out of Wichita State, becoming the third college hitter selected by the Rays with their first overall selection.
- Joins 3B Richie Shaffer (Clemson, 2012) and 3B Evan Longoria (Long Beach State, 2006).
- As a junior, hit .389 with 15 HR, 50 RBI, .520 OBP and a .682 SLG in 59 games...a natural righty, he started switch-hitting when he was 8 years old.
- His older brother, White Sox INF Conor Gillaspie, was drafted out of Wichita State by the Giants in 2008.
- His father, Mark Gillaspie, was a former All-American out-fielder at Mississippi State and 11th-round selec-tion by the Padres in 1981 June Draft.
- Mark played eight seasons in the minor leagues, primarily as an outfielder

|       |                |      |     |      | CA  | REERI | PLAYI | NG R | ECO | RD E | NTER | ING | 2017 | 7  |     |     |    |    |      |      |    |  |
|-------|----------------|------|-----|------|-----|-------|-------|------|-----|------|------|-----|------|----|-----|-----|----|----|------|------|----|--|
| YEAR  | CLUB           | AVG  | G   | AB   | R   | н     | ΤВ    | 2B   | 3B  | HR   | RBI  | SH  | SF   | HB | BB  | SO  | SB | CS | OBP  | SLG  | Е  |  |
| 2014  | Hudson Valley  | .262 | 71  | 263  | 27  | 69    | 108   | 16   | 1   | 7    | 42   | 0   | 2    | 1  | 42  | 65  | 2  | 3  | .364 | .411 | 2  |  |
| 2015  | Port Charlotte | .146 | 13  | 41   | 3   | 6     | 11    | 0    | 1   | 1    | 4    | 0   | 0    | 0  | 4   | 9   | 0  | 0  | .222 | .268 | 2  |  |
|       | Bowling Green  | .278 | 64  | 234  | 37  | 65    | 124   | 11   | 0   | 16   | 44   | 0   | 3    | 3  | 28  | 43  | 4  | 0  | .358 | .530 | 7  |  |
|       | GCL Rays       | .000 | 2   | 6    | 0   | 0     | 0     | 0    | 0   | 0    | 0    | 0   | 0    | 1  | 0   | 2   | 0  | 0  | .143 | .000 | 0  |  |
| 2016  | Durham         | .307 | 47  | 179  | 27  | 55    | 93    | 13   | 2   | 7    | 23   | 0   | 0    | 2  | 22  | 38  | 0  | 1  | .389 | .520 | 1  |  |
|       | Montgomery     | .272 | 84  | 290  | 51  | 79    | 133   | 21   | 0   | 11   | 41   | 0   | 5    | 1  | 56  | 79  | 5  | 1  | .386 | .459 | 8  |  |
| 2017  | Durham         | .227 | 95  | 353  | 45  | 80    | 126   | 15   | 2   | 9    | 44   | 0   | 5    | 1  | 36  | 77  | 1  | 1  | .296 | .357 | 2  |  |
|       | Charlotte      | .210 | 30  | 105  | 17  | 22    | 45    | 5    | 0   | 6    | 18   | 0   | 1    | 0  | 14  | 23  | 0  | 0  | .300 | .429 | 0  |  |
| MINOR | TOTALS         | .255 | 407 | 1474 | 207 | 376   | 640   | 81   | 6   | 57   | 216  | 0   | 16   | 9  | 204 | 336 | 12 | 6  | .346 | .434 | 22 |  |



# LUCAS GIOLITO | RHP





Given Name: Lucas Frost Giolito Bats: Right

Throws: Right Weight: 255

 Height: 6-6
 Weight: 255

 Opening Day Age: 23 (July 14, 1994)

 Birthplace/Residence: Santa Monica, Calif.

 First Pro Contract: Washington Nationals, selected in the first round (16th overall)

 of the June 2012 First-Year Player Draft.

 Sox Acquisition: Obtained from Washington with RHP Reynaldo Lopez and Dane Dunning

 in exchange for OF Adam Eaton, December 7, 2016.

 Major League Service: 80 days.

 Contract Status: Signed through 2018.

#### 2017 SEASON

Made 24 starts for Class AAA Charlotte and seven with the White Sox in his first season in the organization.

- Threw his first professional no-hitter on 5/25 vs. Syracuse (7.0 IP), marking the first no-hitter in BB&T Ballpark history.
- By the time of his promotion to the major leagues, Giolito ranked among IL leaders in shutouts (2nd), starts (T-2nd), strikeouts (3rd), SO/9.0 (4th) and IP (7th).

#### 2016 SEASON

- Appeared in six games (four starts) over four stints with Washington in his first major-league season.
- Made a combined 21 starts between Class A Hagerstown, Class AA Harrisburg and Class AAA Syracuse.
- His contract was purchased from Harrisburg on 6/28 and made his major-league debut that day as the starter vs. New York-NL.
- Went a combined 6-5 with a 2.97 ERA (38 ER/115.1 IP), 116 strikeouts and a .239 (104-435) opponents average over his three minor-league stops.
- Averaged 9.1 strikeouts per 9.0 IP and led all Nationals minor-leaguers in ERA.
- Struck out a minor-league, career-high 12 over 7.0 IP on 6/10 vs. Akron.
- Entered the season rated as the No. 1 Prospect in the Washington organization and the No. 5 Prospect in baseball by Baseball America.
- Was ranked by MLB.com as the No. 3 Prospect in MLB in their preseason rankings.
- Following the season, was rated by Baseball America as the No. 5 Prospect and Best Pitcher in the Eastern League.

#### 2015 SEASON

- Combined to go 7-7 w/ a 3.15 ERA (41 ER/117.0 IP), 131 strikeouts & a .253 (113-447) opponents average in 21 G (19 GS) between Class A Potomac and Harrisburg.
   Averaged 10.1 strikeouts per 9.0 IP and posted a 3.54 strikeout-to-walk ratio (37 BB).
- Ranked second among Nationals farmhands in strikeouts and fourth in ERA ... was named a MiLB.com organizational All-Star.
- Went 6-7 with a 3.55 ERA (41 ER/104.0 IP) in 19 starts, and 1-0 with 0.00 ERA (0 ER/13.0 IP) over two relief appearances.
- Was named to Team USA in the SiriusXM All-Star Futures Game in Cincinnati ... started the game, allowing two hits with one strikeout over 2.0 scoreless IP.
- Entered the season ranked as the No. 1 Prospect in the Washington system by Baseball America and MLB.com.
- Was also rated by Baseball America as the No. 7 Prospect in baseball and Possessing the Best Fastball and Best Curveball in the Nationals organization.
- Following the season, was rated by Baseball America as the No. 1 Prospect in the EL and Carolina League.

#### 2014 SEASON

■ Was named Nationals Minor League Pitcher of the Year after spending the entire season with Hagerstown.

Held opponents to a .197 (70-356) average ... right-handers batted .175 (32-182) while lefties hit .220 (38-173).

- Limited opponents to a .130 (9-69) average with RISP and a .138 (4-29) mark with RISP/two outs.
- Averaged 10.1 strikeouts per 9.0 IP (110 SO/98.0 IP) and recorded a 3.93 strikeout-to-walk ratio (28 BB).
- Was selected to Team USA for the SiriusXM All-Star Futures Game in Minnesota ... suffered a blown save, allowing two runs on two hits over 0.2 IP in relief.
- Went 8-0 with a 1.82 ERA (10 ER/49.1 IP) over his last nine starts of the season.
- Following the season, was rated the No. 1 Prospect in the SAL and named an All-Star by Baseball America ... was named an organizational All-Star by MiLB.com
- Entered the season rated as the No. 1 Prospect and Possessing the Best Fastball and Best Curveball in the Nationals system by Baseball America.

#### **MISCELLANEOUS/PERSONAL**

Single ... Twitter: @LGio27.

- Is a 2012 graduate of Harvard Westlake High School in Los Angeles.
- Went 9-1 with a 1.00 ERA and 78 strikeouts in his senior season, tossing four complete games and three shutouts.
- Parents Rick Giolito and Lindsay Frost are Hollywood actors.

|          |               |       |       |      |    |    |    | CA  | REEF |       | IG REC | ORD |     |    |     |       |     |    |    |      |
|----------|---------------|-------|-------|------|----|----|----|-----|------|-------|--------|-----|-----|----|-----|-------|-----|----|----|------|
| YEAR     | CLUB          | W-L   | РСТ   | ERA  | G  | GS | CG | SHO | sv   | IP    | н      | R   | ER  | HR | HB  | BB-I  | SO  | WP | BK | AVG  |
| 2012     | GCL Nationals | 0-0   | _     | 4.50 | 1  | 1  | 0  | 0   | 0    | 2.0   | 2      | 1   | 1   | 0  | 0   | 0-0   | 1   | 0  | 0  | .286 |
| 2013     | GCL Nationals | 1-1   | .500  | 2.78 | 8  | 8  | 0  | 0   | 0    | 22.2  | 19     | 8   | 7   | 0  | 0   | 10-0  | 25  | 4  | 0  | .232 |
|          | Auburn        | 1-0   | 1.000 | 0.64 | 3  | 3  | 0  | 0   | 0    | 14.0  | 9      | 1   | 1   | 1  | 2   | 4-0   | 14  | 1  | 0  | .191 |
| 2014     | Hagerstown    | 10-2  | .833  | 2.20 | 20 | 20 | 0  | 0   | 0    | 98.0  | 70     | 28  | 24  | 7  | 1   | 28-0  | 110 | 1  | 0  | .197 |
| 2015     | Potomac       | 3-5   | .375  | 2.71 | 13 | 11 | 0  | 0   | 0    | 69.2  | 65     | 24  | 21  | 1  | 3   | 20-0  | 86  | 7  | 1  | .244 |
|          | Harrisburg    | 4-2   | .667  | 3.80 | 8  | 8  | 0  | 0   | 0    | 47.1  | 48     | 21  | 20  | 2  | 3   | 17-0  | 45  | 2  | 0  | .265 |
| 2016     | Harrisburg    | 5-3   | .625  | 3.17 | 14 | 14 | 0  | 0   | 0    | 71.0  | 67     | 37  | 25  | 2  | 4   | 34-0  | 72  | 2  | 0  | .247 |
|          | Hagerstown    | 0-0   | _     | 5.14 | 1  | 1  | 0  | 0   | 0    | 7.0   | 6      | 4   | 4   | 2  | 0   | 0-0   | 4   | 0  | 0  | .231 |
|          | Syracuse      | 1-2   | .333  | 2.17 | 7  | 7  | 0  | 0   | 0    | 37.1  | 31     | 11  | 9   | 3  | 1   | 10-0  | 40  | 1  | 0  | .225 |
|          | Washington    | 0-1   | .000  | 6.75 | 6  | 4  | 0  | 0   | 0    | 21.1  | 26     | 18  | 16  | 7  | 1   | 12-0  | 11  | 1  | 1  | .295 |
| 2017     | Charlotte     | 6-10  | .375  | 4.48 | 24 | 24 | 2  | 2   | 0    | 128.2 | 122    | 66  | 64  | 17 | 4   | 59-0  | 134 | 9  | 0  | .253 |
|          | WHITE SOX     | 3-3   | .500  | 2.38 | 7  | 7  | 0  | 0   | 0    | 45.1  | 31     | 14  | 12  | 8  | 3   | 12-0  | 34  | 2  | 0  | .190 |
| MINOR TO | DTALS         | 31-25 | .554  | 3.18 | 99 | 97 | 2  | 2   | 0    | 497.2 | 439    | 201 | 176 | 35 | 148 | 182-0 | 531 | 27 | 1  | .237 |
| MLB TOT/ | ALS           | 3-4   | .429  | 3.78 | 13 | 11 | 0  | 0   | 0    | 66.2  | 57     | 32  | 28  | 15 | 24  | 24-0  | 45  | 3  | 1  | .227 |



# BRAD GOLDBERG | RHP





Given Name: Bradley Andrew Goldberg

Throws: Right Weight: 230

Height: 6-4 We Opening Day Age: 28 (February 21, 1990)

beining Day Age. 20 (i ebidary 21, 13

Birthplace/Residence: Cleveland, Ohio | Beachwood, Ohio

First Pro Contract: White Sox.

Sox Acquisition: Selected in the 10th round, June 2013 First-Year Player Draft.

Major League Service: 11 days.

Contract Status: Signed through 2018.

#### 2017 SEASON

Began season with Class AAA Charlotte appearing in 30 games..

Bats: Right

Made major-league debut on 6/3 at Detroit (4 ER/0.1 IP) and went on to appear in 11 games for the White Sox

Struck out 47 battersi n 40.1 IP for Charlotte

#### 2016 SEASON

- Combined to go 3-5 with a 2.70 ERA (17 ER/56.2 IP), 10 saves and 51 strikeouts over 47 relief appearances between Class AA Birmingham and Triple-A Charlotte.
- His 10 saves ranked second among Sox farmhands.
- Was named an International League midseason All-Star.
- Opened the season with Birmingham, appearing in four games before being promoted to Charlotte on 4/23.
- Limited right-handers to a .171 mark (19-111) and opponents overall to a .170 average with RISP (9-53) with the Knights.
- Went 1-3 with a 2.15 ERA (7 ER/29.1 IP), four saves and 29 strikeouts in 24 appearances from 4/23-7/1.
- Posted a 1-1 record with a 0.93 ERA (1 ER/9.2 IP) and 11 strikeouts over eight June appearances.
- Did not allow a run over his last eight appearances from 8/14-9/5, going 2-0 with two saves and 10 strikeouts in 10.0 IP.
- Pitched in two games for Team Israel in the World Baseball Classic qualifier in September, going 0-0 with a 0.00 ERA (2.0 IP), two saves and three strikeouts.

#### 2015 SEASON

- Spent his second straight season with Class A Winston-Salem ... tied for fourth in the Carolina League in saves (11).
- Converted 11-12 (91.7 percent) save opportunities, including his first nine chances from 6/11-8/27.
- Recorded a season-low 1.76 ERA (3 ER/15.1 IP) in eight May games.
- Limited righties to a .236 (29-144) average compared to lefties batting .322 (28-102).
- Went 5-5 in save chances over a span of nine appearances from 7/19-8/14 ... made seven straight scoreless appearances from 7/26-8/14 (10.2 IP).
- Earned the save in Game 1 of the CL semifinals, tossing a 1-2-3 ninth inning.

#### 2014 SEASON

- Spent the entire season with Winston Salem ... went 4-4 with a 5.23 ERA (44 ER/75.2 IP) with 46 walks and 62 strikeouts in 35 games (seven starts).
- Posted a 5.24 ERA (26 ER/44.2 IP) and 34 strikeouts in 28 relief appearances.
- Went 1-0 with a 2.25 ERA (4 ER/16.0 IP) over his final nine games of the season.

#### 2013 SEASON

■ Combined to go 3-0 with a 1.54 ERA (6 ER/35.0 IP), 49 strikeouts and a .143 (17-119) opponents average in 14 relief appearances between Advanced Rookie Great Falls, Class A Kannapolis, and Winston-Salem.

Averaged 12.6 strikeouts per 9.0 IP and owned a 5.4 strikeout-to-walk ratio (9 BB).

- Struck out four or more batters six times, including eight over 3.2 scoreless IP on 7/21 at West Virginia and five over 2.0 scoreless IP on 6/21 at Billings.
- Was named by Baseball America as Closest to the Majors (with Tyler Danish) and Possessing the Best Fastball in the White Sox draft class.
- Was recommended/signed by Phil Gulley.

#### **MISCELLANEOUS/PERSONAL**

Single ... Twitter: @B\_Gumbo30

Attended Ohio State University ... earned All-Big Ten honors in 2013.

|         |               |       |       |      |     |    |    | CA  | REE | R PLAYIN | IG REC | ORD |     |    |    |       |     |    |    |      |
|---------|---------------|-------|-------|------|-----|----|----|-----|-----|----------|--------|-----|-----|----|----|-------|-----|----|----|------|
| YEAR    | CLUB          | W-L   | PCT   | ERA  | G   | GS | CG | SHO | sv  | IP       | н      | R   | ER  | HR | HB | BB-I  | SO  | WP | BK | AVG  |
| 2013    | Great Falls   | 0-0   | .000  | 0.00 | 2   | 0  | 0  | 0   | 0   | 4.0      | 2      | 0   | 0   | 0  | 0  | 0-0   | 7   | 0  | 0  | .133 |
| 2013    | Kannapolis    | 3-0   | 1.000 | 1.42 | 12  | 0  | 0  | 0   | 2   | 25.1     | 10     | 6   | 4   | 0  | 1  | 6-0   | 37  | 3  | 0  | .120 |
|         | Winston-Salem | 0-0   | .000  | 3.18 | 2   | 0  | 0  | 0   | 1   | 5.2      | 5      | 2   | 2   | 1  | 0  | 3-0   | 5   | 1  | 0  | .238 |
| 2014    | Winston-Salem | 4-4   | .500  | 5.23 | 35  | 7  | 0  | 0   | 2   | 75.2     | 90     | 59  | 44  | 2  | 7  | 46-0  | 62  | 10 | 0  | .300 |
| 2015    | Winston-Salem | 1-4   | .200  | 2.97 | 39  | 0  | 0  | 0   | 11  | 57.2     | 57     | 25  | 19  | 4  | 2  | 25-0  | 58  | 1  | 0  | .271 |
| 2016    | Birmingham    | 0-0   | .000  | 1.50 | 4   | 0  | 0  | 0   | 0   | 6.0      | 4      | 3   | 1   | 0  | 1  | 3-0   | 7   | 2  | 0  | .190 |
|         | Charlotte     | 3-5   | .375  | 2.84 | 43  | 0  | 0  | 0   | 10  | 50.2     | 42     | 18  | 16  | 3  | 2  | 23-1  | 44  | 4  | 0  | .227 |
| 2017    | Charlotte     | 3-2   | .600  | 3.35 | 30  | 0  | 0  | 0   | 5   | 40.1     | 40     | 19  | 15  | 2  | 0  | 22-0  | 47  | 4  | 1  | .263 |
|         | WHITE SOX     | 0-0   | _     | 8.25 | 11  | 0  | 0  | 0   | 0   | 12.0     | 14     | 11  | 11  | 2  | 2  | 14-0  | 3   | 1  | 0  | .304 |
| MINOR T | OTALS         | 14-15 | .483  | 3.43 | 148 | 7  | 0  | 0   | 31  | 265.1    | 250    | 124 | 101 | 12 | 13 | 128-1 | 267 | 25 | 0  | .253 |
| MLB TOT | TALS          | 0-0   | _     | 8.25 | 11  | 0  | 0  | 0   | 0   | 12.0     | 14     | 11  | 11  | 2  | 2  | 14-0  | 3   | 1  | 0  | .304 |



# ALFREDO GONZÁLEZ





Given Name: Alfredo Rene Gonzalez Flores

Throws: Right Weight: 235

**Opening Day Age:** 25 (July 13, 1992)

Birthplace/Residence: Santa Teresa del Tuy, Ven. | Charallave del Tuy, Ven. First Pro Contract: Houston Astros, signed as a non-drafted free agent, July 23, 2008. Sox Acquisition: Obtained from the Houston Astros in exchange for cash considerations, July 2, 2016. Major League Service: None Contract Status: Signed through 2018.

#### **2017 SEASON**

Spent entire season with Class AA Birmingham.

- Threw out 41.0 percent of attempted baserunners
- Appeared in three games with Caracas of the VWL.

Bats: Right

Height: 6-1

#### 2016 SEASON

- Split the season between Class AA Corpus Christi in the Houston organization and Class AA Birmingham in the White Sox system.
- Also appeared in one game with Class AAA Charlotte.
- Threw out 33.8 percent (22-65) of attempted baserunners between the three stops.
- Was designated for assignment on 6/25 and traded to the Sox on 7/2 for cash considerations.
- Was assigned to Class AA Birmingham and hit safely in his first five games (8-17, .471).
- Batted .359 (23-64) with a .419 on-base percentage and eight multihit games in July.

#### 2015 SEASON

Split the season between Class A Quad Cities, Class A Lancaster and Class AA Corpus Christi ... batted .321 (80-249) with 37 RBI and a .409 on-base percentage. ■ Threw out 47.1 percent (24-53) of attempted baserunners ...

- Began the season with Quad Cities, where he batted .326 (14-43) with a .483 on-base percentage and threw out 10-16 (.625) attempted baserunners. Was promoted to Lancaster on 5/7, where he hit .340 (36-106) with a .388 on-base percentage in 27 games ... hit two home runs on 5/31 at High Desert.
- Was promoted to Corpus Christi on 6/30 and batted .300 (30-100) with a .395 on-base percentage in 32 games.
- Made his pitching debut on 8/9 vs. Midland (hit batter and strikeout).
- Was added to the Astros 40-man roster on 11/20.

#### 2014 SEASON

Spent the season at Advanced Rookie Tri-City ... posted a .348 on-base percentage.

Threw out 45.5 percent (15-33) of attempted baserunners.

#### **MISCELLANEOUS/PERSONAL**

Married Kelly ... attended U.E. Valles del Tuy High School ... is an avid fan of the Los Angeles Lakers ... Shaquille O'Neal was his favorite player.

|       | DSL Astros       .167       31       90       12       15       20       3       1       0       9       0       0       1       13       21       5       3       .279       .222       6         DID NOT PLAY DUE TO INJURY         GCL Astros       .172       30       93       8       16       25       3       3       0       9       3       2       1       3       20       3       3       .202       .269       7         GCL Astros       .244       27       90       13       22       27       3       1       0       6       1       0       4       3       10       5       0       .299       .300       1         Greeneville       .240       33       104       19       25       37       4       1       2       10       0       0       2       14       24       5       1       .342       .356       3         Tri-City       .246       46       122       19       30       45       4       1       3       9       5       0       4       15       24       5       5       .348 |      |     |      |     |     |       |       |      |      |       |    |    |    |     |     |    |    |      |      |    |
|-------|---|------|-----|------|-----|-----|-------|-------|------|------|-------|----|----|----|-----|-----|----|----|------|------|----|
| YEAR  | CLUB  | AVG  | G   | AB   | R   | н   | ΤВ    | 2B    | 3B   | HR   | RBI   | SH | SF | HB | BB  | SO  | SB | CS | OBP  | SLG  | Е  |
| 2009  | DSL Astros  | .167 | 31  | 90   | 12  | 15  | 20    | 3     | 1    | 0    | 9     | 0  | 0  | 1  | 13  | 21  | 5  | 3  | .279 | .222 | 6  |
| 2010  |   |      |     |      |     | D   | ID NO | T PLA | Y DU | E TO | INJUF | RΥ |    |    |     |     |    |    |      |      |    |
| 2011  | GCL Astros  | .172 | 30  | 93   | 8   | 16  | 25    | 3     | 3    | 0    | 9     | 3  | 2  | 1  | 3   | 20  | 3  | 3  | .202 | .269 | 7  |
| 2012  | GCL Astros  | .244 | 27  | 90   | 13  | 22  | 27    | 3     | 1    | 0    | 6     | 1  | 0  | 4  | 3   | 10  | 5  | 0  | .299 | .300 | 1  |
| 2013  | Greeneville   | .240 | 33  | 104  | 19  | 25  | 37    | 4     | 1    | 2    | 10    | 0  | 0  | 2  | 14  | 24  | 5  | 1  | .342 | .356 | 3  |
| 2014  | Tri-City  | .246 | 46  | 122  | 19  | 30  | 45    | 4     | 1    | 3    | 9     | 5  | 0  | 4  | 15  | 24  | 5  | 5  | .348 | .369 | 9  |
| 2015  | Quad Cities   | .326 | 13  | 43   | 7   | 14  | 32    | 1     | 1    | 0    | 8     | 1  | 0  | 2  | 11  | 8   | 2  | 0  | .482 | .395 | 0  |
|       | Lancaster   | .340 | 27  | 106  | 20  | 36  | 45    | 3     | 0    | 2    | 15    | 0  | 1  | 0  | 9   | 22  | 3  | 1  | .388 | .425 | 5  |
|       | Corpus Christi  | .300 | 32  | 100  | 14  | 30  | 17    | 2     | 0    | 0    | 12    | 2  | 2  | 0  | 17  | 21  | 0  | 0  | .395 | .320 | 1  |
| 2016  | Corpus Christi  | .158 | 44  | 146  | 14  | 23  | 30    | 5     | 1    | 0    | 7     | 1  | 0  | 1  | 14  | 40  | 0  | 0  | .236 | .205 | 3  |
|       | Birmingham  | .296 | 39  | 135  | 13  | 40  | 46    | 6     | 0    | 0    | 8     | 1  | 2  | 4  | 10  | 22  | 2  | 0  | .358 | .341 | 7  |
|       | Charlotte   | .000 | 1   | 3    | 0   | 0   | 0     | 0     | 0    | 0    | 0     | 0  | 0  | 0  | 0   | 3   | 0  | 0  | .000 | .000 | 0  |
| 2017  | Birmingham  | .208 | 71  | 216  | 22  | 45  | 65    | 6     | 1    | 4    | 24    | 1  | 1  | 2  | 29  | 41  | 4  | 4  | .306 | .301 | 5  |
| MINOF | RTOTALS   | .237 | 394 | 1248 | 161 | 296 | 389   | 40    | 10   | 11   | 117   | 15 | 8  | 21 | 138 | 256 | 34 | 17 | .322 | .312 | 47 |



# JORDAN GUERRERO | RHP



Given Name: Jordan Guerrero

Throws: Right Weight: 180

Height: 6-3

Opening Day Age: 22 (December 6, 1995) Birthplace/Residence: Oxnard, California | Moorpark, California First Pro Contract: White Sox.

**Sox Acquisition:** Selected in 15th round, June 2012 First-Year Player Draft. **Major League Service:** None.

Contract Status: Signed through 2018.

2017 SEASON

Spent second straight season with Class AA Birmingham.

- Ranked among Southern League leaders in complete games (T1st, 2) shutouts (T2nd, 1) strikeouts (4th, 136) and strikeouts per 9.0 IP (5th, 8.36).
- Was named to the midseason Southern League All-Star Team

Bats: Left

RWhite sox Minor League Pitcher of the Month in June

#### 2016 SEASON

- Spent the enitre season with Class AA Birmingham.
- Held opponents to a .188 (12-64) average with RISP/two outs.

Was a non-roster invitee to spring training.

Entered the season rated by Baseball America as the No. 8 Prospect and Possessing the Best Slider in the White Sox organization.

#### 2015 SEASON

Split the season between Class A Kannapolis and Class A-Advanced Winston-Salem, going 13-4 with a 3.08 ERA (51 ER/149.0 IP) and 148 strikeouts
 Recorded six wins over a span of seven starts from 4/15-5/22 with the Dash.

#### 2014 SEASON

- Went 4-0 with a 2.65 ERA (11 ER/37.1 IP) and 48 strikeouts in 18 relief appearances with Class A Kannapolis.
- Held opponents to a .207 (19-92) average with RISP.

#### MISCELLANEOUS/PERSONAL

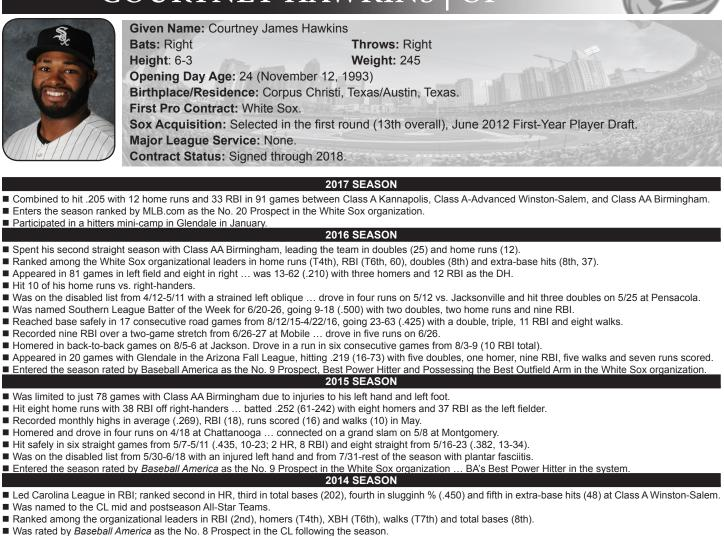
- Single ... Twitter: @guerrero\_jordan
- Is a 2012 graduate of Moorpark (Calif.) High School
- Threw a no-hitter in March of his junior season ... struck out 77 over 52.0 IP as a senior and 72 in 57.1 IP as a junior ... recorded a .333 average as a junor and a .392 mark as a senior.
- Played on the Moorpark football team for three seasons.

|         |               |       |      |      |     |    |    | СА  | REE |       | IG REC | ORD |     |    |    |       |     |    |    |      |
|---------|---------------|-------|------|------|-----|----|----|-----|-----|-------|--------|-----|-----|----|----|-------|-----|----|----|------|
| YEAR    | CLUB          | W-L   | PCT  | ERA  | G   | GS | CG | SHO | SV  | IP    | н      | R   | ER  | HR | HB | BB-I  | SO  | WP | BK | AVG  |
| 2012    | Bristol       | 0-1   | .000 | 3.00 | 7   | 0  | 0  | 0   | 0   | 9.0   | 10     | 3   | 3   | 0  | 0  | 4-0   | 6   | 1  | 0  | .294 |
| 2013    | Bristol       | 0-3   | .000 | 4.26 | 5   | 5  | 0  | 0   | 0   | 25.1  | 31     | 15  | 12  | 4  | 0  | 5-0   | 15  | 1  | 0  | .304 |
| 2014    | Kannapolis    | 6-2   | .750 | 3.46 | 27  | 9  | 0  | 0   | 0   | 78.0  | 81     | 33  | 30  | 5  | 3  | 27-0  | 80  | 4  | 1  | .266 |
| 2015    | Kannapolis    | 6-1   | .857 | 2.28 | 9   | 9  | 0  | 0   | 0   | 55.1  | 42     | 15  | 14  | 1  | 2  | 10-0  | 60  | 0  | 0  | .214 |
|         | Winston-Saler | n 7-3 | .700 | 3.56 | 16  | 16 | 0  | 0   | 0   | 93.2  | 82     | 41  | 37  | 6  | 5  | 21-0  | 88  | 3  | 0  | .240 |
| 2016    | Birmingham    | 7-8   | .467 | 4.83 | 25  | 25 | 0  | 0   | 0   | 136.0 | 133    | 76  | 73  | 13 | 5  | 73-0  | 108 | 8  | 3  | .260 |
| 2017    | Birmingham    | 7-12  | .368 | 4.18 | 25  | 25 | 2  | 1   | 0   | 146.1 | 150    | 71  | 68  | 8  | 3  | 43-2  | 136 | 3  | 1  | .270 |
| MINOR T | OTALS         | 33-30 | .524 | 3.92 | 114 | 89 | 2  | 1   | 0   | 543.2 | 529    | 254 | 237 | 37 | 18 | 183-2 | 493 | 20 | 5  | .259 |



### **COURTNEY HAWKINS | OF**





- Hit .289 (73-245) w/ seven home runs & 27 RBIs in 23 April games. Drove in five on 4/8 and 4/26 at Salem and 6/25 at Frederick.
- Entered the season rated by Baseball America as the No. 7 Prospect in the White Sox organization.

#### **MISCELLANEOUS/PERSONAL**

Single ... Twitter: @CHawkins10.

- Is a 2012 graduate of Mary Carroll (Texas) High School.
- Was named a First-Team All-American by Baseball America and the Texas Gatorade Player of the Year as a senior in 2012 after hitting .412 with a 0.92 ERA.
- Signed a letter of intent to play baseball at the University of Texas before being drafted by the White Sox.

|       |               |      |     |      |     | С   | AREE | R PL | AYIN | G RE | CORI | )  |    |    |     |     |    |    |      |      |    |
|-------|---------------|------|-----|------|-----|-----|------|------|------|------|------|----|----|----|-----|-----|----|----|------|------|----|
| YEAR  | CLUB          | AVG  | G   | AB   | R   | н   | ΤВ   | 2B   | 3B   | HR   | RBI  | SH | SF | HB | BB  | SO  | SB | CS | OBP  | SLG  | Е  |
| 2012  | Bristol       | .272 | 38  | 147  | 25  | 40  | 59   | 8    | 1    | 3    | 16   | 0  | 2  | 3  | 7   | 37  | 8  | 2  | .314 | .401 | 2  |
|       | Kannapolis    | .308 | 16  | 65   | 11  | 20  | 41   | 5    | 2    | 4    | 15   | 1  | 1  | 1  | 4   | 17  | 3  | 2  | .352 | .631 | 0  |
|       | Winston-Salem | .294 | 5   | 17   | 3   | 5   | 10   | 2    | 0    | 1    | 2    | 1  | 0  | 0  | 0   | 2   | 0  | 1  | .294 | .588 | 0  |
| 2013  | Winston-Salem | .178 | 103 | 383  | 48  | 68  | 147  | 16   | 3    | 19   | 62   | 0  | 4  | 9  | 29  | 160 | 10 | 5  | .249 | .384 | 11 |
| 2014  | Winston-Salem | .249 | 122 | 449  | 65  | 112 | 202  | 25   | 4    | 19   | 84   | 1  | 7  | 5  | 53  | 143 | 11 | 3  | .331 | .450 | 14 |
| 2015  | Birmingham    | .243 | 78  | 300  | 39  | 73  | 123  | 19   | 2    | 9    | 41   | 3  | 2  | 5  | 20  | 100 | 1  | 4  | .300 | .410 | 5  |
| 2016  | Birmingham    | .203 | 106 | 418  | 35  | 85  | 146  | 25   | 0    | 12   | 60   | 0  | 6  | 3  | 28  | 137 | 0  | 3  | .255 | .349 | 7  |
| 2017  | Kannapolis    | .357 | 6   | 28   | 2   | 10  | 14   | 4    | 0    | 0    | 1    | 2  | 0  | 0  | 2   | 11  | 0  | 1  | .400 | .500 | 0  |
|       | Winston-Salem | .222 | 5   | 18   | 3   | 4   | 10   | 0    | 0    | 2    | 5    | 0  | 0  | 0  | 0   | 4   | 0  | 0  | .222 | .556 | 0  |
|       | Birmingham    | .190 | 80  | 295  | 33  | 56  | 96   | 8    | 1    | 10   | 27   | 0  | 2  | 4  | 21  | 105 | 0  | 0  | .252 | .325 | 17 |
| MINOR | TOTALS        | .223 | 500 | 2120 | 237 | 449 | 848  | 108  | 11   | 52   | 293  | 13 | 19 | 30 | 164 | 716 | 33 | 21 | .685 | .400 | 56 |



# DANNY HAYES | INF





Given Name: Daniel David-Phillip Hayes Bats: Left Throws: Right

Weight: 200 Opening Day Age: 27 (September 21, 1990)

Birthplace/Residence: Sacramento, Calif. | Rancho Murieta, Calif. First Pro Contract: White Sox.

Sox Acquisition: Selected in the 13th round, June 2013 First-Year Player Draft.

Major League Service: None.

Contract Status: Signed through 2018.

#### 2017 SEASON

#### Spent entire season with Class AAA Charlotte appearing in 218 games.

Height: 6-4

Selected to the International League midseason All-Star Team

Led Charlotte in doubles (23), home runs (19), RBI (67), walks (67), and games played.

#### **2016 SEASON**

- Was limited to 55 games due to a groin injury in his first season with Class AAA Charlotte ... tied for the team lead with 10 home runs.
- Seven of his home runs were off right-handers, six came at home, eight as the first baseman and six in May.
- Hit .321 (18-56) with three homers and 31 RBI with RISP and .407 (11-27) with RISP/two outs.
- Opened the season hitless over his first 24 at-bats but hit .288 (46-184) over the remainder of the season.
- Snapped his hitless stretch on 4/19 vs. Norfolk ... recorded a game-ending grand slam in the 10th inning on 4/22 vs. Gwinnett.
- Compiled a seven-game RBI streak from 4/28-5/3 (10 RBI). Registered three straight three-hit efforts from 5/1-3 vs. Columbus.
- Posted a seven-game hitting streak from 6/6-12, going .385 (10-26) with two homers, 10 RBI and five runs scored.
- Was placed on the disabled list on 6/19 with a strained left groin and missed the remainder of the season.
- Appeared in 18 games with Glendale in the Arizona Fall League, hitting .161 (10-62) with one homer and three RBI.

#### 2015 SEASON

- Led the Southern League in walks (98) in his first season at Class AA Birmingham.
- Batted .303/.418/.431 vs. lefties, compared to .230/.378/.335 vs. right-handers.
- Hit a season-high .291 (32-110) in May and recorded 17 RBI in August.
- Recorded a .310 average (35-113) with RISP and .500 mark (5-10) with the bases loaded.
- Registered two homers and five RBI on 8/15 vs. Montgomery.
- Following the season, was rated by Baseball America as the Best Defensive First Baseman in the SL.

#### **2014 SEASON**

- Spent the entire season with Class A Kannapolis.
- Led the South Atlantic League in walks (73), tied for fourth in doubles (33) and ranked fifth in RBI (75) and on-base percentage (.381).
- Led Kannapolis in average (.283), hits (134), home runs (11), RBI, walks, slugging (.440) and on-base percentage.
- Ranked among the White Sox organizational leaders in walks (1st), on-base percentage (4th), RBI (T4th), hits (5th), doubles (6th), total bases (6th) & AVG (T10th).
- Collected a nine-game hitting streak from 4/16-29 and 5/18-27 and recorded three hits 11 times.
- Hit .329 (25-76) with five doubles, one triple, three home runs, 15 RBI and 19 runs scored over 22 games in June.

Homered in back-to-back games from 7/27-28.

#### **2013 SEASON**

- Made his professional debut with Advanced Rookie Great Falls, leading the team in RBI.
- Helped lead the Voyagers to the best record in the Pioneer League (48-28) and a spot in the playoffs.
- Recorded 17 multi-hit efforts and recorded at least one RBI in 31 games.
- Was recommended/signed by J.J. Lally (White Sox).

#### **MISCELLANEOUS/PERSONAL**

- Engaged to Carrie.
- Twitter: @Danny\_Hayes9
- Attended Oregon State University from 2010-12 ... ranks fifth in school history with 45 career doubles...
- Is a 2009 graduate of Jesuit (La.) High School, where he lettered on the baseball team three times.

|       |             |      |     |      |     | _   |      |      |      |      |      | _  |    |    |     |     |    |    |      |      |    |
|-------|-------------|------|-----|------|-----|-----|------|------|------|------|------|----|----|----|-----|-----|----|----|------|------|----|
|       |             |      |     |      |     | С   | AREE | R PL | AYIN | G RE | CORI | D  |    |    |     |     |    |    |      |      |    |
| YEAR  | CLUB        | AVG  | G   | AB   | R   | Н   | ΤВ   | 2B   | 3B   | HR   | RBI  | SH | SF | HB | BB  | SO  | SB | CS | OBP  | SLG  | Е  |
| 2013  | Great Falls | .267 | 58  | 232  | 39  | 62  | 100  | 19   | 2    | 5    | 51   | 2  | 5  | 0  | 34  | 51  | 0  | 1  | .354 | .431 | 3  |
| 2014  | Kannapolis  | .283 | 130 | 473  | 65  | 134 | 208  | 33   | 4    | 11   | 75   | 5  | 4  | 4  | *73 | 119 | 1  | 1  | .381 | .440 | 10 |
| 2015  | Birmingham  | .248 | 129 | 431  | 53  | 107 | 155  | 21   | 3    | 7    | 58   | 2  | 4  | 3  | *98 | 109 | 0  | 2  | .388 | .360 | 6  |
| 2016  | Charlotte   | .250 | 55  | 184  | 28  | 46  | 90   | 12   | 1    | 10   | 42   | 2  | 0  | 0  | 31  | 51  | 0  | 0  | .358 | .489 | 1  |
| 2017  | Charlotte   | .228 | 128 | 439  | 52  | 100 | 182  | 23   | 1    | 19   | 67   | 2  | 6  | 1  | 67  | 142 | 0  | 2  | .327 | .415 | 7  |
| MINOF | TOTALS      | .255 | 500 | 1759 | 237 | 449 | 735  | 108  | 11   | 52   | 293  | 13 | 19 | 8  | 303 | 472 | 1  | 6  | .364 | .418 | 27 |



# T.J. HOUSE | LHP





Given Name: Glenn Anthony House, Jr.

Bats: Right

Throws: Left Weight: 205

Height: 6-1 Weig Opening Day Age: 28 (September 29, 1989)

Birthplace | Residence: Slidell, La. | Cleveland, Ohio

First Pro Contract: Cleveland Indians, selected in the 16th round, June 2008 First-Year Player Draft.

Sox Acquisition: Signed as a free agent, January 22, 2018.

Major League Service: One year, 131 days.

Contract Status: Signed through 2018.

#### 2017 SEASON

• Spent most of the season with Class AAA Buffalo in the Toronto organization, going 9-11 with a 4.32 ERA (64 ER/133.1 IP) over 24 starts.

Went 4-1 with a 1.24 ERA (4 ER/29.0 IP) and 30 strikeouts over his first five starts ... threw 7.0 scoreless IP in a complete-game victory on 5/6 vs. Lehigh Valley.
His contract was purchased from Buffalo on 8/19 ... made two appearances with the Blue Jays before being designated for assignment on 8/27 and outrighted on 8/29.

#### 2016 SEASON

Spent most of the season with Class AAA Columbus ... posted a 1.80 ERA (4 ER/20.0 IP) in 21 relief appearances and 4.82 (28 ER/52.1 IP) in 12 starts.
 Also made four relief appearances with the Indians.

#### 2015 SEASON

• Opened the season in the Indians rotation but spent the last five months on the disabled list due to left shoulder inflammation ... was placed on the disabled list on 5/1 ... made rehab starts at Class A Lake County on 5/15 and Columbus on 5/20.

• Was reinstated on 5/21 and optioned to Columbus, where he made three starts before being placed on the disabled list on 6/6 with continued shoulder soreness ... spent the rest of the season rehabbing at the Indians complex in Goodyear, Ariz.

Returned to appear in two i Arizona Fall League games

#### 2014 SEASON

• Made 18 starts over five stints with the Indians (5/17-19, 5/22-6/16, 6/29-7/10, 7/21; 8/2-end of season) ... finished sixth among American League rookies with a 3.35 ERA ... Cleveland went 13-5 in his starts ... induced 16 GIDP.

• Made his major-league debut on 5/17 vs. Oakland with 1.0 prefect IP of relief ... made his first MLB start on 5/23 at Baltimore (L, 5 ER/6.0 IP) ... picked up his first win on 7/5 vs. Kansas City...

• Went 4-1 with a 2.53 ERA (16 ER/57.0 IP) and 50 strikeouts over 10 second-half starts, including a 4-0 record with a 2.20 ERA (10 ER/41.0 IP) over his final seven starts

• Threw 7.0 IP with one or no runs allowed and zero walks over three straight starts from 8/31-9/11, becoming the first Indians pitcher to accomplish that feat since at least 1914.

• Also made 10 starts for Columbus ... ranked ninth in the International League with a 2.40 ERA at time of his first promotion on 5/17.

#### MISCELLANEOUS/PERSONAL

Single ... Twitter: @THouse25 and Instagram: @Southpaw4625.

• Graduated in 2008 from Picayune (Miss.) Memorial High School, where he went 7-2 with a 0.89 ERA as a senior ... pitched on the varsity team beginning in eighth grade ... helped the swim team win the Mississippi State championship in 2006 ... committed to Tulane University before signing with Cleveland.

|              | CAREER PLAYING RECORD |       |       |       |     |     |    |     |    |        |      |     |     |    |    |       |     |    |    |      |
|--------------|-----------------------|-------|-------|-------|-----|-----|----|-----|----|--------|------|-----|-----|----|----|-------|-----|----|----|------|
| YEAR         | CLUB                  | W-L   | PCT   | ERA   | G   | GS  | CG | SHO | sv | IP     | н    | R   | ER  | HR | HB | BB-I  | SO  | WP | BK | AVG  |
| 2009         | Lake County           | 6-11  | .353  | 3.15  | 26  | 26  | 0  | 0   | 0  | 134.1  | 127  | 56  | 47  | 8  | 3  | 49-0  | 109 | 8  | 1  | .250 |
| 2010         | Kinston               | 6-10  | .375  | 3.91  | 27  | 26  | 0  | 0   | 0  | 135.2  | 135  | 74  | 59  | 7  | 6  | 61-0  | 106 | 10 | 1  | .264 |
| 2011         | Kinston               | 6-12  | .333  | 5.19  | 25  | 24  | 1  | 1   | 0  | 130.0  | 133  | 85  | 75  | 12 | 6  | 66-0  | 89  | 8  | 0  | .269 |
| 2012         | Carolina              | 2-0   | 1.000 | 1.44  | 4   | 4   | 0  | 0   | 0  | 25.0   | 17   | 9   | 4   | 1  | 3  | 6-0   | 26  | 2  | 0  | .189 |
|              | Akron                 | 8-5   | .625  | 3.98  | 23  | 23  | 1  | 1   | 0  | 124.1  | 114  | 59  | 55  | 7  | 7  | 44-0  | 90  | 2  | 1  | .246 |
| 2013         | Akron                 | 2-1   | .667  | 3.22  | 4   | 4   | 0  | 0   | 0  | 22.1   | 20   | 8   | 8   | 1  | 0  | 3-0   | 27  | 0  | 0  | .235 |
|              | Columbus              | 7-10  | .412  | 4.32  | 24  | 24  | 2  | 0   | 0  | 141.2  | 163  | 76  | 68  | 11 | 4  | 54-0  | 110 | 4  | 0  | .291 |
| 2014         | Mahoning Valley       | 0-0   | .000  | 0.00  | 1   | 1   | 0  | 0   | 0  | 5.0    | 2    | 0   | 0   | 0  | 0  | 0-0   | 4   | 0  | 0  | .133 |
|              | Columbus              | 1-4   | .200  | 3.79  | 10  | 10  | 0  | 0   | 0  | 57.0   | 56   | 25  | 24  | 3  | 2  | 16-0  | 42  | 1  | 0  | .264 |
|              | CLEVELAND             | 5-3   | .625  | 3.35  | 19  | 18  | 0  | 0   | 0  | 102.0  | 113  | 41  | 38  | 10 | 7  | 22-1  | 80  | 1  | 0  | .284 |
| 2015         | CLEVELAND             | 0-4   | .000  | 13.15 | 4   | 4   | 0  | 0   | 0  | 13.0   | 21   | 19  | 19  | 1  | 2  | 12-1  | 7   | 0  | 0  | .362 |
|              | Lake County           | 0-0   | .000  | 0.00  | 1   | 1   | 0  | 0   | 0  | 3.0    | 1    | 0   | 0   | 0  | 0  | 0-0   | 5   | 0  | 0  | .100 |
|              | Columbus              | 0-2   | .000  | 3.86  | 4   | 4   | 0  | 0   | 0  | 21.0   | 21   | 13  | 9   | 3  | 1  | 13-0  | 13  | 1  | 0  | .273 |
| 2016         | Columbus              | 5-3   | .625  | 3.98  | 33  | 12  | 0  | 0   | 1  | 72.1   | 89   | 44  | 32  | 6  | 2  | 43-0  | 50  | 5  | 0  | .304 |
|              | CLEVELAND             | 0-0   | .000  | 3.38  | 4   | 0   | 0  | 0   | 0  | 2.2    | 6    | 1   | 1   | 0  | 1  | 0-0   | 2   | 0  | 0  | .500 |
| 2017         | Buffalo               | 9-11  | .450  | 4.32  | 24  | 24  | 1  | 0   | 0  | 133.1  | 149  | 73  | 64  | 11 | 8  | 63-1  | 108 | 7  | 1  | .283 |
|              | TORONTO               | 0-0   | .000  | 4.50  | 2   | 0   | 0  | 0   | 0  | 2.0    | 3    | 1   | 1   | 0  | 0  | 1-0   | 1   | 0  | 0  | .333 |
| MINOR TOTALS |                       | 52-69 | .430  | 3.99  | 206 | 183 | 5  | 2   | 1  | 1005.0 | 1027 | 522 | 445 | 70 | 42 | 418-1 | 779 | 48 | 4  | .267 |
| MLB TOTALS   |                       | 5-7   | .417  | 4.44  | 29  | 22  | 0  | 0   | 0  | 119.2  | 143  | 62  | 59  | 11 | 10 | 35-2  | 90  | 1  | 0  | .300 |



# **GREGORY INFANTE | RHP**





Given Name: Gregory Alexander Infante

Throws: Right Weight: 200

Height: 6-1 Opening Day Age: 30 (July 10, 1987)

Birthplace/Residence: Caracas, Venezuela/Caracas, Venezuela First Pro Contract: White Sox, signed as an international free agent May 5, 2006. Sox Acquisition: Signed as a minor league free agent January 20, 2017. Major League Service: One year, one day.

## 2017 SEASON

Pitched in the mjor leagues for the first time since 2010...

Bats: Right

Made 12 relief appearances with Class AAA Charlotte, converting all three of his save opportunities.

Contract purchased from Charlotte on 5/15.

## 2016 SEASON

Combined to go 6-3 with a 5.11 ERA (35 ER/61.2 IP) and 65 strikeouts in 39 games (two starts) between Class AA Reading and Class AAA Lehigh Valley.

#### 2015 SEASON

Went 1-3 with a 3.18 ERA (20 ER/56.2 IP) and 50 strikeouts in 51 outings between Class AA New Hampshire and Class AAA Buffalo.

Was named an International League midseason All-Star.

#### 2014 SEASON

Went a combined 2-2 with a 1.94 ERA (10 ER/46.1 IP) and 44 strikeouts in 41 appearances between New Hampshire and Buffalo.

Ranked second in the Eastern League with 22 saves.

#### **MISCELLANEOUS/PERSONAL**

■ Married to Elizabeth Garcia, sister of former White Sox pitcher Freddy Garcia.

|                |               |       |       |       |     |    |    | CA  | REEF |       | IG REC | ORD |     |    |    |       |     |    |    |       |
|----------------|---------------|-------|-------|-------|-----|----|----|-----|------|-------|--------|-----|-----|----|----|-------|-----|----|----|-------|
| YEAR           | CLUB          | W-L   | PCT   | ERA   | G   | GS | CG | SHO | SV   | IP    | н      | R   | ER  | HR | HB | BB-I  | SO  | WP | BK | AVG   |
| 2006           | VSL White Sox | 0-0   | .000  | 8.61  | 10  | 2  | 0  | 0   | 0    | 23.0  | 25     | 28  | 22  | 2  | 5  | 26-0  | 17  | 6  | 0  | .291  |
| 2007           | Bristol       | 2-3   | .400  | 4.01  | 10  | 8  | 0  | 0   | 0    | 33.2  | 25     | 17  | 15  | 1  | 2  | 23-0  | 33  | 9  | 1  | .207  |
| 2008           | Kannapolis    | 1-2   | .333  | 6.59  | 4   | 3  | 0  | 0   | 0    | 13.2  | 16     | 12  | 10  | 0  | 1  | 12-0  | 11  | 1  | 0  | .286  |
|                | Bristol       | 4-3   | .571  | 2.66  | 13  | 12 | 0  | 0   | 0    | 74.1  | 63     | 26  | 22  | 4  | 8  | 19-0  | 57  | 4  | 1  | .232  |
| 2009           | Kannapolis    | 3-5   | .375  | 3.26  | 15  | 15 | 0  | 0   | 0    | 88.1  | 76     | 37  | 32  | 4  | 9  | 37-0  | 75  | 7  | 0  | .239  |
|                | Winston-Salem | 1-2   | .333  | 7.84  | 6   | 5  | 0  | 0   | 0    | 20.2  | 18     | 20  | 18  | 3  | 5  | 23-0  | 10  | 5  | 0  | .243  |
| 2010           | Winston-Salem | 1-2   | .333  | 3.48  | 31  | 0  | 0  | 0   | 9    | 33.2  | 32     | 15  | 13  | 0  | 2  | 15-0  | 35  | 4  | 0  | .250  |
|                | Birmingham    | 2-2   | .500  | 3.42  | 24  | 0  | 0  | 0   | 3    | 26.1  | 23     | 11  | 10  | 0  | 1  | 12-1  | 34  | 3  | 0  | .235  |
|                | WHITE SOX     | 0-0   | .000  | 0.00  | 5   | 0  | 0  | 0   | 0    | 4.2   | 2      | 0   | 0   | 0  | 0  | 4-0   | 5   | 0  | 0  | .133  |
| 2011           | Birmingham    | 2-0   | 1.000 | 0.00  | 12  | 0  | 0  | 0   | 7    | 15.1  | 7      | 1   | 0   | 0  | 1  | 7-0   | 14  | 1  | 0  | .132  |
|                | Charlotte     | 1-4   | .200  | 3.35  | 34  | 0  | 0  | 0   | 4    | 48.1  | 50     | 20  | 18  | 5  | 2  | 21-1  | 40  | 5  | 0  | .263  |
| 2012           | Birmingham    | 0-0   | .000  | 0.00  | 1   | 0  | 0  | 0   | 0    | 1.0   | 0      | 0   | 0   | 0  | 0  | 0-0   | 1   | 0  | 0  | .000  |
|                | Charlotte     | 4-1   | .800  | 3.66  | 20  | 0  | 0  | 0   | 1    | 32.0  | 30     | 18  | 13  | 1  | 0  | 16-0  | 20  | 7  | 0  | .254  |
| 2013           | Chattanooga   | 1-1   | .500  | 3.35  | 27  | 0  | 0  | 0   | 0    | 37.2  | 33     | 14  | 14  | 2  | 0  | 25-2  | 36  | 7  | 0  | .250  |
|                | Albuquerque   | 0-0   | .000  | 13.50 | 1   | 0  | 0  | 0   | 0    | 2.0   | 2      | 3   | 3   | 0  | 1  | 3-0   | 2   | 0  | 0  | .286  |
| 2014           | New Hampshire | 9-1   | .000  | 1.86  | 36  | 0  | 0  | 0   | 22   | 28.2  | 28     | 8   | 8   | 0  | 3  | 16-0  | 34  | 0  | 0  | .207  |
|                | Buffalo       | 2-1   | .667  | 2.35  | 5   | 0  | 0  | 0   | 0    | 7.2   | 2      | 2   | 2   | 0  | 0  | 2-0   | 10  | 0  | 0  | .080  |
| 2015           | New Hampshire | 9-1   | .000  | 5.63  | 6   | 0  | 0  | 0   | 1    | 8.0   | 12     | 10  | 5   | 0  | 0  | 7-0   | 9   | 3  | 0  | .324  |
|                | Buffalo       | 1-2   | .333  | 2.77  | 45  | 0  | 0  | 0   | 7    | 48.2  | 43     | 15  | 15  | 3  | 0  | 32-0  | 41  | 4  | 0  | .238  |
| 2016           | Reading       | 4-2   | .667  | 4.84  | 30  | 1  | 0  | 0   | 0    | 44.2  | 49     | 25  | 24  | 4  | 1  | 23-3  | 53  | 5  | 0  | .283  |
|                | Lehigh Valley | 2-1   | .667  | 5.82  | 9   | 1  | 0  | 0   | 0    | 17.0  | 17     | 11  | 11  | 3  | 2  | 12-0  | 12  | 0  | 0  | .279  |
| 2017           | Charlotte     | 0-1   | .000  | 1.80  | 12  | 0  | 0  | 0   | 1    | 15.0  | 7      | 3   | 3   | 0  | 0  | 8-1   | 18  | 1  | 1  | .143  |
|                | WHITE SOX     | 2-1   | .667  | 3.13  | 52  | 0  | 0  | 0   | 0    | 54.2  | 45     | 20  | 19  | 4  | 3  | 20-4  | 49  | 1  | 0  | .226. |
| MINOR T        | OTALS :       | 31-34 | .477  | 3.69  | 351 | 47 | 0  | 0   | 55   | 629.2 | 558    | 296 | 258 | 32 | 43 | 339-8 | 562 | 72 | 3  | .241  |
| <b>NLB TOT</b> | ALS           | 2-1   | .667  | 2.88  | 57  | 0  | 0  | 0   | 0    | 59.1  | 47     | 20  | 19  | 4  | 3  | 24-4  | 54  | 1  | 0  | .220  |



# MICHAEL KOPECH | RHP



Given Name: Michael Talbert Kopech

Bats: Right

Height: 6-3

Throws: Right Weight: 215

Opening Day Age: 21 (April 30, 1996)

Birthplace/Residence: Longview, Texas/Mount Pleasant, Texas

First Pro Contract: Boston Red Sox, selected in the first round (33rd overall), June 2014 First-Year Player Draft. Sox Acquisition: Obtained from the Boston Red Sox with OF Luis Alexander Basabe, RHP Victor Diaz and INF Yoan Moncada in exchange for LHP Chris Sale, December 6, 2016.

Major League Service: None.

## 2017 SEASON

• Went 9-8 with a 2.88 ERA (43 ER/134.1 IP), 172 strikeouts and an 11.5 strikeout-per-9.0 IP mark and allowed just six home runs over 25 starts between Class AA Birmingham and Class AAA Charlotte in his first season in the White Sox organization.

• His 172 strikeouts tied for the fifth-most in Minor League Baseball and second-most among Sox farmhands

Also ranked among Chicago organizational leaders in ERA (3rd, 2.88), wins (5th, 9), IP (8th, 134.1).
 Made 22 starts with Birmingham and three with Charlotte ... ranked among the Southern League leaders in strikeouts (2nd, 155), ERA (4th, 2.87) and WHIP (6th, 1.15).

• Became the first Baron to be named the SL Most Outstanding Pitcher since Mark Buehrle in 2000 ... was a SL midseason and postseason All-Star.

Was a two-time White Sox Minor League Pitcher of the Month honoree, earning the distinction for his performances in May and August/September.
 Limited left-handers to a .186 average (34-183), righties to a .182 mark (43-236) and opponents overall to a .226 average (19-84) with RISP and .175 (7-40) with

 Limited left-handers to a .186 average (34-183), righties to a .182 mark (43-236) and opponents overall to a .226 average (19-84) with RISP and .175 (7-40) with RISP/two outs.
 Struck out 10 plue betters five times.

• Struck out 10-plus batters five times.

• Made his season debut on 4/8 at Jackson, receiving a no decision after allowing two runs on three hits with 10 strikeouts over 4.1 IP ... earned his first win on 4/25 vs. Jacksonville, allowing just one hit with eight strikeouts over 6.0 scoreless IP.

• Went 3-1 with a 2.31 ERA (9 ER/35.0 IP), 47 strikeouts and a .167 opponents average (20-120) in six starts ... allowed one run or less four times in May.

Struck out 10 for the first time on 5/31 vs. Chattanooga.

• Recorded double-digit strikeouts in three of his final four outings with Barons: 7/26 at Chattanooga (1 ER/6.0 IP; 12 SO), 8/5 at Jacksonville (0 ER/7.0 IP; 11 SO) and 8/12 vs. the Lookouts (0 ER/7.0 IP; 10 SO).

• Was promoted to the Knights on 8/18 for the remainder of the season ... made his Charlotte debut on 8/21 at Norfolk, earning the win after allowing two runs on six hits over 5.0 IP.

• Surrendered two runs with seven strikeouts in his final start of the season on 9/1 vs. the Tides.

• Finished 2017 rated by MLB.com as the No. 9 overall prospect in baseball and No. 2 in the Chicago system.

• Entered the season ranked by MLB.com as the No. 3 Prospect in the White Sox organization and No. 30 in baseball ... is rated by Baseball America as the No. 32 Prospect in baseball and No. 5 Prospect and possessing the Best Fastball in the Sox system.

## 2016 SEASON

• Spent most of the season at Class A Salem, where he went 4-1 with a 2.25 ERA (13 ER/52.0 IP), 82 strikeouts and a .147 (25-171) opponents average.

• Averaged 14.2 strikeouts per 9.0 IP with Salem and limited left-handers to a .120 (12-100) average.

• Began the season on the disabled list with a broken right hand suffered in spring training ... made one rehab start for Advanced Rookie Lowell on 6/17 vs. Vermont, throwing 4.1 scoreless IP.

• Did not allow a run over his first 13.1 IP of the season, including his only start for Lowell and his first two with Salem.

• Owned a 1.23 ERA entering his final start with Salem before giving up six runs over 0.1 IP on 8/31 vs. Winston-Salem.

• Went 3-0 with 2.01 ERA (5 ER/22.1 IP) and 26 strikeouts over six starts with Surprise in the Arizona Fall League ... led the AFL in ERA and ranked second among starting pitchers in strikeouts per 9.0 IP (11.25).

• Worked 2.0 perfect IP with three strikeouts in the Fall Stars Game ... was named one of two starting pitchers on the AFL Top Prospects team.

• White Sox acquisition was recommended by Joe Butler, John Tumminia and Keith Staab.

## 2015 SEASON

• Spent entire season with Greenville, where he was named to the South Atlantic League mid-season All-Star Team ... his 2.63 ERA would have ranked fifth in the SAL with the minimum IP ... averaged 9.7 strikeouts per 9.0 IP (70 ER/65.0 IP).

• Allowed three runs or less in all 15 of his starts, including one run or no runs eight times ... recorded a 2.14 ERA (11 ER/46.1 IP) over his final 11 appearances beginning 5/17-7/12.

Was named SAL Pitcher of the Week for 4/20-26 after going 1-0 with a 0.00 ERA (10.0 IP) and four hits allowed in two starts.

#### **MISCELLANEOUS/PERSONAL**

• Twitter: @MichaelKopech5.

• Graduated in 2014 from Mount Pleasant (Texas) High School ... went 3-0 with a 0.44 ERA and 129 strikeouts over 11 appearances as a senior (64.0 IP, 129 SO) ... was a two-time Perfect Game All-American ... commtted to play baseball at the University of Arizona before signing with the Red Sox.

|       |             |       |      |      |    |    | C  | AREER | PLAY | 'ING RE | COR | D  |    |    |    |       |     |    |    |      |
|-------|-------------|-------|------|------|----|----|----|-------|------|---------|-----|----|----|----|----|-------|-----|----|----|------|
| YEAR  | CLUB        | W-L   | PCT  | ERA  | G  | GS | CG | SHO   | SV   | IP      | Н   | R  | ER | HR | HB | BB-I  | SO  | WP | BK | AVG  |
| 2014  | GCL Red Sox | 0-1   | .000 | 4.61 | 8  | 8  | 0  | 0     | 0    | 13.2    | 11  | 7  | 7  | 0  | 0  | 9-0   | 16  | 0  | 0  | .216 |
| 2015  | Greenville  | 4-5   | .444 | 2.63 | 16 | 15 | 0  | 0     | 0    | 65.0    | 53  | 25 | 19 | 2  | 8  | 27-0  | 70  | 2  | 0  | .228 |
| 2016  | Salem       | 4-1   | .800 | 2.25 | 11 | 11 | 0  | 0     | 0    | 52.0    | 25  | 15 | 13 | 1  | 5  | 29-0  | 82  | 8  | 0  | .147 |
|       | Lowell      | 0-0   | .000 | 0.00 | 1  | 1  | 0  | 0     | 0    | 4.1     | 4   | 0  | 0  | 0  | 0  | 4-0   | 4   | 3  | 0  | .250 |
| 2017  | Birmingham  | 8-7   | .533 | 2.87 | 22 | 22 | 0  | 0     | 0    | 119.1   | 77  | 45 | 38 | 6  | 6  | 60-0  | 155 | 8  | 1  | .184 |
|       | Charlotte   | 1-1   | .500 | 3.00 | 3  | 3  | 0  | 0     | 0    | 15.0    | 15  | 5  | 5  | 0  | 0  | 5-0   | 17  | 1  | 0  | .263 |
| MINOR | TOTALS      | 17-15 | .531 | 2.74 | 61 | 60 | 0  | 0     | 0    | 269.1   | 185 | 97 | 82 | 9  | 19 | 134-0 | 344 | 22 | 1  | .196 |



# PATRICK LEONARD | INF



Given Name: Patrick Thomas Leonard

Throws: Right

Weight: 230 Opening Day Age: 25 (October 20, 1992)

Birthplace | Residence: Jacksonville, Fla. | St. Johns, Fla.

First Pro Contract: Kansas City Royals, selected in the fifth round, June 2011 First-Year Player Draft.

Sox Acquisition: Signed as a free agent, November 11, 2017.

Major League Service: None.

Contract Status: Signed through 2018.

## 2017 SEASON

Spent the entire season with Class AAA Durham ... was successful on 15-17 (88.2 percent) stolen base attempts.

Appeared in 84 games at third base, 34 in right field, six as the designated hitter, five at first, five in left and one at shortstop.

• Hit .285/.328/.428 with 10 homers vs. right-handers, compared to .224/.325/.351 with two home runs vs. lefties.

• Batted a season-high .412 (35-85) with two home runs and 17 RBI over 22 April games.

• Went 4-5 with a home run and four RBI on 4/6 vs. Gwinnett.

Bats: Right

Height: 6-4

• His 27-game on-base streak from 4/15-5/18 was the sixth-longest in the International League ... hit .358 (39-109) with a .421 on-base percentage during the stretch.

• Registered a 17-game hitting streak from 4/21-5/11, batting .397 (29-73) with seven doubles, three homers, 16 RBI and a .436 OBP ... the streak tied for the seventh-longest in the IL.

• Recorded a five-hit effort with a homer and two RBI on 4/27 vs. Syracuse ... went 3-3 with three doubles on 5/14 vs. Toledo.

## **2016 SEASON**

• Hit .258 (105-407) with 29 doubles, nine home runs, 53 RBI and 33 walks between Durham and Class AA Montgomery.

• Started 65 games at third base, 13 at first, 11 in left, nine in right and three in center.

Opened the season with Durham before being transferred to Montgomery on 5/30 for the remainder of the season.

• Hit .309 (47-152) in his first 41 games with the Biscuits.

• Was on the Montgomery DL from 7/19-30 with back spasms.

## 2015 SEASON

• Played the entire season with Montgomery ... appeared in 82 games at third base, 25 at first and five in right field.

Compiled a 29-game on-base streak from 7/10–8/15, tied for the longest such streak in the Southern League in 2015.

## 2014 SEASON

Appeared in 122 games with Class A Charlotte ... led the club with 13 home runs and went 14-14 in stolen base attempts.

Ranked among the Florida State League leaders in slugging percentage (3rd, .448) and runs scored (4th, 79).

Was named to the FSL midseason All-Star Team.

Made 102 starts at first base and six at third.

Played in 19 games for Peoria in the Arizona Fall League, going 12-66 (.182) with two home runs and five RBI.

#### **MISCELLANEOUS/PERSONAL**

• Engaged to Dierdre ... Instagram: @pat.leonard.20.

• Is a 2011 graduate of St. Thomas (Texas) High School ... was coached by Houston Astros Hall-of-Fame second baseman Craig Biggio at St. Thomas.

Committed to the University of Georgia before being selected and signing with Kansas City.

|       |               |      |     |      |     |     | CA   | REER | PLA | YING I | RECO | RD |    |    |     |     |    |    |      |      |    |
|-------|---------------|------|-----|------|-----|-----|------|------|-----|--------|------|----|----|----|-----|-----|----|----|------|------|----|
| YEAR  | CLUB          | AVG  | G   | AB   | R   | Н   | TB   | 2B   | 3B  | HR     | RBI  | SH | SF | HB | BB  | SO  | SB | CS | OBP  | SLG  | Е  |
| 2012  | Burlington    | .251 | 62  | 235  | 37  | 59  | 116  | 9    | 3   | 14     | 46   | 0  | 1  | 2  | 30  | 55  | 6  | 2  | .340 | .494 | 14 |
| 2013  | Bowling Green | .225 | 123 | 440  | 52  | 99  | 152  | 26   | 0   | 9      | 57   | 1  | 2  | 8  | 42  | 118 | 4  | 1  | .303 | .345 | 19 |
| 2014  | Charlotte     | .284 | 122 | 455  | 79  | 129 | 204  | 26   | 5   | 13     | 58   | 0  | 4  | 7  | 49  | 107 | 14 | 0  | .359 | .448 | 11 |
| 2015  | Montgomery    | .256 | 120 | 446  | 72  | 114 | 182  | 32   | 3   | 10     | 43   | 0  | 2  | 12 | 54  | 129 | 11 | 3  | .350 | .408 | 13 |
| 2016  | Durham        | .198 | 42  | 131  | 10  | 26  | 33   | 5    | 1   | 0      | 6    | 0  | 0  | 1  | 13  | 54  | 0  | 1  | .276 | .252 | 4  |
|       | Montgomery    | .286 | 74  | 276  | 48  | 79  | 130  | 24   | 0   | 9      | 47   | 0  | 4  | 7  | 20  | 82  | 8  | 1  | .345 | .471 | 7  |
| 2017  | Durham        | .268 | 131 | 503  | 69  | 135 | 205  | 32   | 1   | 12     | 70   | 0  | 4  | 6  | 40  | 131 | 15 | 2  | .327 | .408 | 11 |
| MINOR | LEAGUE TOTALS | .258 | 674 | 2468 | 367 | 641 | 1022 | 154  | 13  | 67     | 327  | 1  | 17 | 43 | 248 | 676 | 58 | 10 | .334 | .411 | 79 |



# REYNALDO LÓPEZ | RHP





Given Name: Reynaldo Starling López

Bats: Right

Throws: Right Weight: 200

Height: 6-1 V Opening Day Age: 24 (January 4, 1994)

Birthplace/Residence: San Pedro de Macoris, Dominican Republic

First Pro Contract: Washington Nationals, signed as a non-drafted free agent, June 21, 2012.

Sox Acquisition: Obtained from the Washington Nationals with RHP Dane Dunning and RHP Lucas Giolito

in exchange for OF Adam Eaton, December 7, 2016.

Major League Service: 96 days.

Contract Status: Signed through 2018.

## 2017 SEASON

Made 22 starts with Class AAA Charlotte and eight with the White Sox in his first season in the organization.

Was reaclled from Charlotte on 8/11 and made his White sox debut that night in a start vs. Kansas City.

- Entered the season ranked by Baseball America as the No. 3 Prospect in the White Sox organization and No. 31 in baseball.
- Rated by MLB.com as the No. 4 Prospect in the Sox system, No. 38 in baseball and the No. 9 right-handed pitching prospect.

## 2016 SEASON

- Combined to go 5-7 with a 3.21 ERA (39 ER/109.1 IP) and 126 strikeouts over 19 starts between Class AA Harrisburg and Class AAA Syracuse.
- Averaged 10.4 strikeouts per 9.0 IP while holding opponents to a .220 (90-410) average.
- Began the season with Harrisburg, where he went 2-1 with a 1.60 ERA (6 ER/33.2 IP) and 56 strikeouts over his last six starts.
- Struck out 10-plus batters in four of the six starts, including a career-high 13 each on 6/8 vs. Hartford and 6/19 vs. Reading.
- Threw 8.0 scoreless IP with 10 strikeouts on 6/25 at New Hampshire to earn a promotion to Syracuse.
- Made his Chiefs debut on 6/30 at Rochester, allowing one run on three hits over 6.0 IP.
- His contract was purchased from Syracuse on 7/19. Made his MLB debut that night vs. the Dodgers, allowing six runs on 10 hits with nine strikeouts over 4.2 IP.
- The nine strikeouts were the second-most by a pitcher in his Nationals debut behind Stephen Strasburg's 14 on 6/8/10 vs. Pittsburgh.
- Was optioned back to Syracuse following the start and recalled again on 7/30 ... made his second start that night at San Francisco (ND, 3 ER/4.0 IP).
- Was optioned back to the Chiefs following the start and recalled a third time on 8/13.
- Earned his first major-league victory on 8/13 vs. Atlanta, allowing one run on five hits over 7.0 IP.
- Struck out 11 batters over 7.0 IP on 8/18 at Atlanta, becoming just the fourth rookie in Nationals history to fan 10-plus in a game.
- Was optioned to Syracuse on 8/30 and recalled for the fourth and final time on 9/4.
- His final five outings came out of the bullpen ... threw 3.0 scoreless IP in relief on 9/12 vs. the Mets and 5.1 scoreless IP on 9/24 at Pittsburgh.
- Entered the season rated by *Baseball America* as the No. 5 Prospect in the Nationals system and No. 93 in baseball.
- Sox acquisition was recommended by John Tumminia.

#### 2015 SEASON

- Spent the entire season with Class A Potomac ... averaged 8.5 strikeouts and 0.45 home runs (5 HR) per 9.0 IP.
- Opened the season w/ a streak of 13.0 consecutive scoreless IP over his first three starts. Posted a 0.56 ERA (1 ER/16.0 IP) with 21 strikeouts over his final three.
- Named Carolina League Pitcher of the Week for 8/10-16 after striking out 11 over 7.0 scoreless IP on 8/12 vs. Winston-Salem.
- Was ranked by Baseball America as the No. 4 Prospect in the Carolina League following the season.

#### 2014 SEASON

Combined to go 7-3 with a 1.08 ERA (10 ER/83.1 IP), 70 strikeouts and a .149 (42-281) opponents average over 16 starts between Advanced Rookie Auburn and Class A Hagerstown.

Recorded a 0.27 ERA (2 ER/66.2 IP) over his final 12 starts of the season ... did not allow an earned run over eight straight starts from 7/9-8/19 (48.1 IP).

- Went 4-0 with a 0.23 ERA (1 ER/39.2 IP) over seven starts in the second half and 3-0 with a 0.00 ERA (23.0 IP) over four home starts, allowing six hits.
- Was named the New York-Penn League Pitcher of the Week for 6/23-29 after throwing 5.2 scoreless with eight strikeouts on 6/23 vs. Batavia.

Following the season, was rated by Baseball America as the No. 3 Prospect in the South Atlantic League and the No. 2 Prospect in the New York-Penn League.

#### MISCELLANEOUS/PERSONAL

|                |               |       |      |       |    |    |    | СА  | REEF |       | IG REC | ORD |     |    |    |       |     |    |    |      |
|----------------|---------------|-------|------|-------|----|----|----|-----|------|-------|--------|-----|-----|----|----|-------|-----|----|----|------|
| YEAR           | CLUB          | W-L   | РСТ  | ERA   | G  | GS | CG | SHO | sv   | IP    | н      | R   | ER  | HR | ΗВ | BB-I  | SO  | WP | BK | AVG  |
| 2012           | DSL Nationals | 1-1   | .500 | 3.38  | 5  | 0  | 0  | 0   | 1    | 10.2  | 12     | 5   | 4   | 1  | 1  | 5-0   | 9   | 2  | 0  | .333 |
| 2013           | Hagerstown    | 0-0   | .000 | 6.75  | 1  | 1  | 0  | 0   | 0    | 4.0   | 8      | 3   | 3   | 1  | 0  | 1-0   | 4   | 0  | 0  | .444 |
|                | Auburn        | 0-1   | .000 | 47.25 | 1  | 1  | 0  | 0   | 0    | 1.1   | 7      | 7   | 7   | 0  | 1  | 0-0   | 0   | 0  | 0  | .700 |
| 2014           | Auburn        | 3-2   | .600 | 0.75  | 7  | 7  | 0  | 0   | 0    | 36.0  | 15     | 5   | 3   | 0  | 2  | 15-0  | 31  | 2  | 1  | .125 |
|                | Hagerstown    | 4-1   | .800 | 1.33  | 9  | 9  | 0  | 0   | 0    | 47.1  | 27     | 7   | 7   | 1  | 0  | 11-0  | 39  | 1  | 0  | .167 |
| 2015           | Potomac       | 6-7   | .462 | 4.09  | 19 | 19 | 1  | 0   | 0    | 99.0  | 93     | 47  | 45  | 5  | 3  | 28-0  | 94  | 9  | 0  | .252 |
| 2016           | Harrisburg    | 3-5   | .375 | 3.18  | 14 | 14 | 0  | 0   | 0    | 76.1  | 69     | 35  | 27  | 7  | 3  | 25-0  | 100 | 5  | 1  | .235 |
|                | Syracuse      | 2-2   | .500 | 3.27  | 5  | 5  | 1  | 1   | 0    | 33.0  | 21     | 12  | 12  | 6  | 1  | 10-1  | 26  | 0  | 0  | .179 |
|                | WASHINGTON    | 5-3   | .625 | 4.91  | 11 | 6  | 0  | 0   | 0    | 44.0  | 47     | 27  | 24  | 4  | 0  | 22-2  | 42  | 5  | 0  | .272 |
| 2017           | Charlotte     | 6-7   | .462 | 3.79  | 22 | 22 | 0  | 0   | 0    | 121.0 | 101    | 56  | 51  | 16 | 3  | 49-0  | 131 | 3  | 1  | .220 |
|                | WHITE SOX     | 3-3   | .500 | 4.72  | 8  | 8  | 0  | 0   | 0    | 47.2  | 49     | 29  | 25  | 7  | 1  | 14-0  | 30  | 3  | 0  | .258 |
| <b>IINOR</b> T | OTALS         | 30-29 | .508 | 3.34  | 83 | 78 | 2  | 1   | 1    | 428.2 | 353    | 177 | 159 | 37 | 14 | 144-3 | 434 | 21 | 3  | .223 |
| ILB TO         | TALS          | 8-6   | .571 | 4.81  | 19 | 14 | 0  | 0   | 0    | 91.2  | 96     | 56  | 49  | 11 | 1  | 36-2  | 72  | 8  | 0  | .264 |



# JACOB MAY | OF



Given Name: Jacob Alexander May

Bats: Switch Height: 5-10

Opening Day Age: 26 (January 23, 1992)

Throws: Right Weight: 180

Birthplace/Residence: Williamsport, Pa. | Liberty Township, Ohio First Pro Contract: White Sox Sox Acquisition: Selected in the third round, June 2013 First-Year Player Draft. Major League Service Entering 2017: None. Contract Status: Signed through 2018.

Participated in a hitters mini-camp in Glendale in January.

Entered the season rated by MLB.com as the No. 18 Prospect in the White Sox system.

Spent most of the season with Class AAA Charlotte after starting the season with White Sox.

Second in International League in steals (31).

Recorded a 10-game hitting streak from 5/29–6/7.

## 2016 SEASON

**2017 SEASON** 

- Was limited to 83 games with Class AAA Charlotte due to abdominal injuries ... led the Knights with 19 stolen bases.
- Batted .314/.339/.410 in the second half after hitting .240/.294/.321 prior to the break. Went 4-11 (.364) with seven RBI and eight runs scored with the bases loaded.
- Recorded an eight-game hitting streak from 4/13-21.
- Was on the disabled list from 5/16-6/20 and 7/16-8/9 with abdominal strains

■ Hit safely in 14 of his final 15 games, including a season-high,

- 11-game hitting streak from 8/20-9/1 (.422, 19-45) ... posted five consecutive multihit efforts from 8/23-28.
- Entered the year ranked by Baseball America as the No. 5 prospect in the White Sox organization; tabbed by MLB.com as the No. 8 prospect in the Sox system.

## 2015 SEASON

- Hit a combined .274 (111-405) w/ 16 doubles, two home runs, 35 RBI and 39 stolen bases over 101 games between Class AA Birmingham and the AZL White Sox.
- Tied for second in the Southern League with 37 steals, trailing only teammate Tim Anderson (49).
- Batted .338 (24-71) against lefties and .311 (42-135) in 33 games as the leadoff hitter.
- Recorded a season-high three stolen bases on 5/2 vs. Tennessee and stole two bases in six other games.
- Left the game on 6/2 vs. Biloxi after colliding with Tim Anderson ... was placed on the disabled list on 6/3 with a concussion.
- Made three rehab starts with the AZL White Sox from 7/18-21 before being reinstated on 7/22.
- Hit for the cycle on 8/11 at Pensacola ... became the second Baron to accomplish the feat during the season (also Anderson on 5/9 at Montgomery).

## 2014 SEASON

- Ranked third in the Carolina League in stolen bases (37) and tied for third in triples (10) at Class A Winston-Salem.
- Led the Dash in runs scored (66), stolen bases and triples ... was successful on 82.2 percent (37-45) of his stolen base attempts.
- Recorded eight games with two or more steals, including a season-high three on 6/28 vs. Carolina.
- Hit .288 (51-177) over the second half of the season after posting a .235 (56-238) average during the first half.
- Was named CL Player of the Week for 8/4-10, going 16-30 (.533) with four doubles, two triples and nine steals.
- Was placed on the disabled list on 8/9 with a bruised right pinky finger and missed the rest of the season.
- Entered the season ranked by Baseball America as the No. 10 Prospect in the White Sox organization.

#### MISCELLANEOUS/PERSONA

■ Single ... Twitter: @Jacob\_May1.

- Father, Lee May Jr., was the 21st overall pick in the 1986 Amateur Draft by the New York Mets and batted .221 (469-2120) over eight minor-league seasons.
- Grandfather, Lee May, hit 354 home runs over 18 major-league seasons for Cincinnati (1965-71), Houston (72-74), Baltimore (75-80) and Kansas City (81-82).
- Uncle, Carlos, played 10 major-league seasons with the White Sox, Yankees and Angels, and currently serves as a White Sox ambassador.

|       |               |      |     |      |     | С   | AREE | R PL | AYIN | G RE | CORI | )  |    |    |     |     |     |    |      |      |    |
|-------|---------------|------|-----|------|-----|-----|------|------|------|------|------|----|----|----|-----|-----|-----|----|------|------|----|
| YEAR  | CLUB          | AVG  | G   | AB   | R   | н   | ΤВ   | 2B   | 3B   | HR   | RBI  | SH | SF | HB | BB  | SO  | SB  | CS | OBP  | SLG  | Е  |
| 2013  | Great Falls   | .378 | 12  | 45   | 5   | 17  | 20   | 1    | 1    | 0    | 7    | 1  | 0  | 2  | 7   | 6   | 5   | 1  | .481 | .444 | 0  |
|       | Kannapolis    | .286 | 54  | 206  | 36  | 59  | 95   | 6    | 3    | 8    | 28   | 2  | 2  | 4  | 16  | 43  | 19  | 5  | .346 | .461 | 1  |
| 2014  | Winston-Salem | .258 | 109 | 415  | 66  | 107 | 164  | 31   | 10   | 2    | 27   | 12 | 2  | 1  | 42  | 71  | 37  | 8  | .326 | .395 | 4  |
| 2015  | AZL White Sox | .250 | 3   | 16   | 4   | 4   | 5    | 1    | 0    | 0    | 3    | 0  | 0  | 0  | 1   | 3   | 1   | 0  | .294 | .313 | 0  |
|       | Birmingham    | .275 | 98  | 389  | 47  | 107 | 130  | 15   | 1    | 2    | 32   | 9  | 2  | 3  | 29  | 73  | 37  | 17 | .329 | .334 | 2  |
| 2016  | Charlotte     | .266 | 83  | 301  | 38  | 80  | 106  | 19   | 2    | 1    | 24   | 1  | 0  | 4  | 15  | 72  | 19  | 8  | .309 | .352 | 1  |
| 2017  | WHITE SOX     | .056 | 15  | 36   | 2   | 2   | 2    | 0    | 0    | 0    | 3    | 2  | 0  | 1  | 3   | 17  | 0   | 0  | .150 | .056 | 0  |
|       | Charlotte     | .248 | 110 | 415  | 54  | 103 | 135  | 10   | 5    | 4    | 27   | 17 | 0  | 5  | 30  | 112 | 31  | 8  | .307 | .325 | 5  |
| MINOR | TOTALS        | .267 | 469 | 1787 | 250 | 477 | 655  | 83   | 22   | 17   | 148  | 42 | 6  | 19 | 140 | 380 | 149 | 47 | .326 | .367 | 13 |
| MLB T | OTALS         | .056 | 15  | 36   | 2   | 2   | 2    | 0    | 0    | 0    | 3    | 2  | 0  | 1  | 3   | 17  | 0   | 0  | .150 | .056 | 0  |



# JUAN MINAYA | RHP





Given Name: Juan Gustavo Minaya Bats: Right

Throws: Right Weight: 210

Height: 6-4

**Opening Day Age:** 27 (September 18, 1990) **Birthplace/Residence:** Imbert, Puerto Plata, D.R. | Maimon, D.R.

First Pro Contract: Houston Astros, signed as a non-drafted free agent, September 3, 2008

Sox Acquisition: Claimed off waivers from Houston Astros, June 22, 2016.

Major League Service: One year, two days.

Contract Status: Signed through 2018.

## 2017 SEAS

Recalled from AAA Charlotte on 5/26

Led all American League rookies and ranked second on the White Sox with nine saves.

Made 13 releif appearances with Charlotte working 11.2 scoreless IP with seven strikeouts over eight road appearances.

## 2016 SEASON

- Started the season in the Houston Astros organization before being claimed off waivers by the White Sox on 6/22.
- Finished the season in the White Sox bullpen, making 11 appearances in his major-league debut.
- Opened his career by making seven consecutive scoreless appearances from 9/1-20 (7.2 IP).
- Became the first White Sox reliever to begin his career with seven-plus straight scoreless outings since Sergio Santos made 12 straight (11.1 IP) in 2010.
- Was recalled from Charlotte on 9/1 and made his major league debut that night at Minnesota (1.0 scoreless IP).
- Worked 0.2 scoreless IP in his U.S. Cellular Field debut on 9/10 vs. Kansas City.
- Combined to go 5-6 with a 4.50 ERA (21 ER/52.0 IP), one save and 47 strikeouts over 34 games between Charlotte and Triple-A Fresno in the Astros system.
- Opened the 2016 season with Fresno and made 17 appearances (seven scoreless) ... struck out four on 4/22 vs. Salt Lake City and 5/20 at Memphis.
- Was designated for assignment by the Astros on 6/20 and claimed off waivers by the Sox on 6/22.
- Was assigned to the Knights, where he limited right-handers to a .159 average (10-63) over 17 appearances.
- Won three consecutive decisions over a five-game span from 7/9-31 ... earned his only save on 8/6 vs. Norfolk.
- Worked at least 2.0 IP in each of his final three outings with Charlotte ... earned his final win on 8/24 vs. Durham (2.0 IP).

## Appeared in 12 games with Cibao in the Dominican Winter League, posting a 2.16 ERA (2 ER/8.1 IP) and 10 strikeouts.

## 2015 SEASON

- Combined to go 1-0 with a 2.80 ERA (17 ER/54.2 IP) and 59 strikeouts in 35 games between Triple A Fresno (6 G) and Double A Corpus Christi (29 G).
- Began the year with Corpus Christi, going 1-0 with a 3.25 ERA (16 ER/44.1 IP) and 48 strikeouts...made his Triple A debut on Aug. 22 with Fresno.
- Ended up tossing 10.1 innings at Triple A, allowing just one run (0.87 ERA) with 11 strikeouts and a .188 opponent batting average at the level.
- Following a rough May (6.00 ERA), posted a 2.17 ERA (11 ER/45.2 IP) with 51 strikeouts over his last 26 games of the season.
   Was added to the Astros 40-man roster on Nov. 20...pitched for Gigantes del Cibao in the Dominican Winter League during the offseason.

## 2014 SEASON

- Made 35 appearances between two levels in the Astros system, going 2-3 with a 4.22 ERA (25 ER/53.1 IP) and 64 strikeouts.
- Began the year at Class A Advanced Lancaster where he posted a 4.40 ERA (22 ER/45 IP) and 53 strikeouts in 29 games (1 start).
- Was named the JetHawks Pitcher of the Month for June after posting a 0.96 ERA (1 ER/9.1 IP) with 10 strikeouts and a .176 OPP BA in six June outings.
- Moved up to Double A Corpus Christi on Aug. 13...pitched to a 3.12 ERA (3 ER/8.2 IP) and 11 punchouts in six games with the Hooks.

## MISCELLANEOUS/PERSONAL

Single ... Graduated from Anacaona Maimón High School in 2008.

|          |                |       |       |      |     |    |    | CA  | REE | R PLAYI | NG REC | ORD |     |    |    |       |     |    |    |      |
|----------|----------------|-------|-------|------|-----|----|----|-----|-----|---------|--------|-----|-----|----|----|-------|-----|----|----|------|
| YEAR     | CLUB           | W-L   | PCT   | ERA  | G   | GS | CG | SHO | SV  | IP      | Н      | R   | ER  | HR | HB | BB-I  | SO  | WP | BK | AVG  |
| 2009     | GCL Astros     | 3-3   | .500  | 4.27 | 12  | 12 | 0  | 0   | 0   | 52.2    | 45     | 30  | 25  | 1  | 6  | 18-0  | 30  | 0  | 9  | .231 |
| 2010     | Lexington      | 4-12  | .250  | 4.79 | 26  | 26 | 0  | 0   | 0   | 127.2   | 111    | 80  | 68  | 7  | 21 | 73-0  | 96  | 0  | 22 | .236 |
| 2011     | Lexington      | 1-5   | .167  | 6.90 | 28  | 9  | 0  | 0   | 1   | 77.0    | 89     | 66  | 59  | 6  | 5  | 57-0  | 76  | 1  | 10 | .299 |
| 2012     | Tri-City       | 2-2   | .500  | 4.66 | 17  | 2  | 0  | 0   | 0   | 36.2    | 34     | 21  | 19  | 0  | 4  | 17-0  | 31  | 0  | 3  | .238 |
| 2013     | Quad Cities    | 3-6   | .333  | 4.77 | 24  | 5  | 0  | 0   | 8   | 54.2    | 63     | 34  | 29  | 5  | 4  | 23-1  | 57  | 0  | 3  | .285 |
| 2014     | Corpus Christi | 0-0   | .000  | 3.24 | 6   | 0  | 0  | 0   | 0   | 8.1     | 9      | 3   | 3   | 1  | 0  | 4-0   | 11  | 0  | 1  | .265 |
|          | Lancaster      | 2-3   | .400  | 4.40 | 29  | 1  | 0  | 0   | 1   | 45.0    | 43     | 25  | 22  | 6  | 0  | 22-1  | 53  | 1  | 5  | .247 |
| 2015     | Fresno         | 0-0   | .000  | 0.87 | 6   | 0  | 0  | 0   | 0   | 10.1    | 6      | 1   | 1   | 0  | 1  | 5-0   | 11  | 0  | 1  | .188 |
|          | Corpus Christi | 1-0   | 1.000 | 3.25 | 29  | 0  | 0  | 0   | 1   | 44.1    | 43     | 16  | 16  | 2  | 5  | 16-0  | 48  | 0  | 9  | .259 |
| 2016     | WHITE SOX      | 1-0   | 1.000 | 4.35 | 11  | 0  | 0  | 0   | 0   | 10.1    | 10     | 6   | 5   | 0  | 2  | 5-0   | 6   | 0  | 0  | .250 |
|          | Charlotte      | 4-3   | .571  | 3.38 | 17  | 0  | 0  | 0   | 1   | 26.2    | 23     | 11  | 10  | 2  | 1  | 10-2  | 28  | 0  | 0  | .266 |
|          | Fresno         | 1-3   | .250  | 3.91 | 17  | 0  | 0  | 0   | 0   | 25.1    | 25     | 15  | 11  | 1  | 1  | 10-1  | 19  | 0  | 0  | .225 |
| 2017     | Charlotte      | 1-0   | 1.000 | 1.42 | 13  | 0  | 0  | 0   | 0   | 19.0    | 17     | 3   | 3   | 0  | 1  | 5-0   | 15  | 0  | 0  | .236 |
|          | WHITE SOX      | 3-2   | .600  | 4.53 | 40  | 0  | 0  | 0   | 9   | 43.2    | 38     | 22  | 22  | 7  | 4  | 20-0  | 51  | 1  | 2  | .239 |
| MINOR TO | DTALS          | 22-37 | .373  | 4.54 | 224 | 55 | 0  | 0   | 12  | 527.2   | 508    | 305 | 266 | 31 | 49 | 260-5 | 475 | 2  | 63 | .254 |
| MLB TOTA | ALS            | 4-2   | .667  | 4.50 | 51  | 0  | 0  | 0   | 9   | 54.0    | 48     | 28  | 27  | 7  | 6  | 25-0  | 57  | 1  | 2  | .241 |



# DANIEL PALKA | OF



Given Name: Daniel Bennett Palka

Bats: | eft

Height: 6-2

Throws: Left

Weight: 220

Opening Day Age: 26 (October 28, 1991)

Birthplace | Residence: Greenville, S.C. | Lyman, S.C.

**First Pro Contract:** Arizona Diamondbacks, selected in the third round, June 2013 First-Year Player Draft. **Sox Acquisition:** Claimed off waivers from Minnesota, November 4, 2017. **Major League Service:** None.

Contract Status: Signed through 2018.

## 2017 SEASON

- Spent most of the season with Class AAA Rochester but also appeared in six games with the Gulf Coast League Twins.
- Combined to hit .274 (96-350) with 13 doubles, three triples, 12 homers, 44 RBI and a .330 on-base percentage in 90 games
- Batted .343/.384/.495 vs. lefties ... eight of his 11 home runs came against right-handers ... hit a season-high .291 (37-127) with three home runs and 17 RBI over 31 August games.
- Recorded multihomer efforts with four RBI on 4/9-2 at Syracuse and 4/16 vs. Syracuse.
- Compiled hitting streaks of 12 games (5/16-7/24), 11 games (8/5-16) and 10 games (8/26-9/4).
- Was on the disabled list from 5/29-7/3 (left hand fracture).
- Entered the season rated by Baseball America as the No. 9 Prospect in the Twins system.

## 2016 SEASON

- Spent his first season in the Twins organization, splitting time between Class AA Chattanooga and Rochester.
- Combined to hit .254 (128-503) with 24 doubles, 34 home runs, 90 RBI and a .521 slugging percentage over 133 games.
- Was named a Southern League mid and postseason All-Star ... ranked fourth in the minors in home runs and second in the Twins organization behind Brian Dozier (42) ... also ranked second in the Minnesota organization in RBI.
- Was named Twins Minor League Player of the Month for April and June at Chattanooga ... hit .338 (27-80) with seven doubles, three home runs and 15 RBI in April and .302 (29-96) with 13 home runs and 30 RBI in June.
- Earned MiLB.com SL Player of the Month honors in June.
- Selected as the SL POW and Twins Minors POW for the period beginning 6/12, batting .345 (10-29) with four HRs and 10 RBI.
- Played for Escogido in the Dominican Winter League.
- Combined to go 1-0 with a 2.80 ERA (17 ER/54.2 IP) and 59 strikeouts in 35 games between Triple A Fresno (6 G) and Double A Corpus Christi (29 G).
- Began the year with Corpus Christi, going 1-0 with a 3.25 ERA (16 ER/44.1 IP) and 48 strikeouts...made his Triple A debut on Aug. 22 with Fresno.
- Ended up tossing 10.1 innings at Triple A, allowing just one run (0.87 ERA) with 11 strikeouts and a .188 opponent batting average at the level.
- Following a rough May (6.00 ERA), posted a 2.17 ERA (11 ER/45.2 IP) with 51 strikeouts over his last 26 games of the season.
- Was added to the Astros 40-man roster on Nov. 20...pitched for Gigantes del Cibao in the Dominican Winter League during the offseason.

## 2015 SEASON

• Was named a California League All-Star and to Arizona's MiLB.com organizational All-Star team with Class A Visalia.

Was named to the Arizona Fall League All-Prospect team after appearing in 22 games with Salt River.

## **MISCELLANEOUS/PERSONAL**

• Twitter: @Danielbpalka.

• Attended Georgia Tech from 2011-13 ... earned the following honors: 2013 NCBWA First-Team All-American, 2013 Baseball America First-Team All-American and Preseason All-American and 2013 Louisville Slugger Third-Team All-American.

Participated in the 2012 College World Series HR Derby.

- Was named the 2012 Cape Cod League All-Star Game MVP.
- Is a 2010 graduate of Greer (S.C.) High School ... was a 2010 Rawlings Second-Team All-American and First-Team All-Region.
- Originally selected by Philadelphia in the 19th round of the 2010 First-Year Player Draft but did not sign.

|       |             |      |     |      |     |     |      | CARE | ER PI | AYIN | G REO | CORD |    |    |     |     |    |    |      |      |    |
|-------|-------------|------|-----|------|-----|-----|------|------|-------|------|-------|------|----|----|-----|-----|----|----|------|------|----|
| YEAR  | CLUB        | AVG  | G   | AB   | R   | н   | тв   | 2B   | 3B    | HR   | RBI   | SH   | SF | HB | BB  | SO  | SB | CS | OBP  | SLG  | Е  |
| 2013  | Missoula    | .302 | 56  | 205  | 36  | 62  | 130  | 20   | 0     | 7    | 38    | 0    | 5  | 2  | 29  | 45  | 2  | 2  | .386 | .502 | 6  |
|       | Hillsboro   | .340 | 12  | 47   | 10  | 16  | 27   | 1    | 2     | 2    | 10    | 0    | 1  | 0  | 7   | 16  | 1  | 0  | .418 | .574 | 2  |
| 2014  | South Bend  | .248 | 118 | 455  | 63  | 113 | 212  | 23   | 5     | 22   | 82    | 0    | 6  | 4  | 56  | 129 | 9  | 3  | .332 | .466 | 12 |
| 2015  | Visalia     | .280 | 129 | 511  | 95  | 143 | 272  | 36   | 3     | 29   | 90    | 0    | 5  | 4  | 56  | 164 | 24 | 7  | .352 | .532 | 10 |
| 2016  | Chattanooga | .270 | 79  | 300  | 42  | 81  | 164  | 12   | 4     | 21   | 65    | 0    | 6  | 1  | 38  | 100 | 7  | 4  | .348 | .547 | 4  |
|       | Rochester   | .232 | 54  | 203  | 31  | 47  | 98   | 12   | 0     | 13   | 25    | 0    | 1  | 1  | 18  | 86  | 2  | 1  | .296 | .483 | 2  |
| 2017  | GCL Twins   | .278 | 6   | 18   | 4   | 5   | 8    | 0    | 0     | 1    | 2     | 0    | 0  | 0  | 2   | 1   | 1  | 1  | .350 | .444 | 0  |
|       | Rochester   | .274 | 84  | 332  | 47  | 91  | 143  | 13   | 3     | 11   | 42    | 0    | 2  | 1  | 27  | 80  | 1  | 2  | .329 | .431 | 6  |
| MINOR | TOTALS      | .269 | 538 | 2071 | 328 | 558 | 1027 | 117  | 17    | 106  | 354   | 0    | 26 | 13 | 233 | 621 | 47 | 19 | .343 | .496 | 42 |



# BRUCE RONDÓN | RHP



Given Name: Bruce Rondón Rausseo Bats: Right T Height: 6-3

#### Throws: Right Weight: 275

Opening Day Age: 27 (December 9, 1990) Birthplace | Residence: Valencia, Venezuela First Pro Contract: Detroit Tigers, signed as a non-drafted free agent, September 12, 2007. Sox Acquisition: Signed as a free agent, January 31, 2018. Major League Service: Three years, 98 days. Contract Status: Signed through 2018.

## 2017 SEASON

• Made 21 appearances with Detroit ... made the Tigers Opening Day roster but was optioned to Class AAA Toledo on 4/10 after allowing six runs in 1.1 IP over his first three outings.

• Was recalled for the second time on 6/23 ... went 1-0 with a 2.79 ERA (3 ER/9.2 IP), 15 strikeouts and four holds in his first 10 appearances after rejoining the club.

Was 0-2 with a 19.29 ERA (10 ER/4.2 IP) over his next eight outings from 7/23-8/13 and was optioned back to Toledo on 8/13, where he spent the rest of the season.
 Went 2-1 with a 2.70 ERA (11 ER/36.2 IP) and 43 strikeouts over 38 games with Toledo ... recorded a 1.71 ERA (4 ER/21.0 IP) with 23 strikeouts over his last 21 games.

• Appeared in four games with Team Venezuela in the World Baseball Classic, posting a 5.40 ERA (1 ER/1.2 IP) with three strikeouts.

## 2016 SEASON

• Split the season between Detroit and Toledo ... posted career bests in virtually every category with the Tigers, including wins (5), ERA (2.97), appearances (37) and strikeouts (45).

• Opened the season with the Mud Hens ... was on the disabled list from 4/13-5/1 with a strained left hamstring ... did not allow a run over his final seven games with Toledo (6.1 IP).

• Was recalled by Detroit on 6/19 ... limited opponents to a .181 (23-127) average with the Tigers ... first batters faced went 3-33 (.091) ... went 2-0 with a 1.06 ERA (2 ER/17.0 IP) and 23 strikeouts over 18 outings from 7/26-9/14, including a career-best 10 consecutive scoreless appearances from 8/24-9/14 (10.0 IP).

• Was on the Paternity List from 8/8-10 ... earned his fifth win on 8/30 vs. the White Sox ... recorded his 100th career strikeout on 9/7 at the White Sox.

#### 2015 SEASON

• Opened the season on the Detroit disabled list with right biceps tendinitis ... made nine appearances with Toledo on a rehab assignment ... was reinstated from the disabled list and optioned to Toledo on 6/15.

• Was recalled by the Tigers on 6/25 ... matched his career high with three strikeouts on 7/6 at Seattle ... recorded his first save on 8/8 vs. Boston ...posted a 1.80 ERA (2 ER/10.0 IP) in an 11-game stretch from 7/19-8/12.

Appeared in five games with Magallanes in the Venezuelan Winter League.

#### 2014 SEASON

• Missed the entire season after undergoing UCL reconstruction surgery on his right elbow in March in a procedure performed by Dr. James Andrews.

#### **MISCELLANEOUS/PERSONAL**

Married Julient ... has one daughter: Ana Barbara.

Nickname is "El Menor" ... is named after Bruce Lee ... Twitter: @BruceRondón.

|         |               |       |           |           |       | C  | AREER | PLAYING | REC | ORD   |     |     |    |    |    |       |     |    |    |      |
|---------|---------------|-------|-----------|-----------|-------|----|-------|---------|-----|-------|-----|-----|----|----|----|-------|-----|----|----|------|
| YEAR    | CLUB          | W-L   | PCT       | ERA       | G     | GS | CG    | SHO     | sv  | IP    | Н   | R   | ER | HR | HB | BB-I  | SO  | WP | BK | AVG  |
| 2008    | VSL Tigers    | 2-6   | .333      | 3.58      | 13    | 13 | 1     | 0       | 0   | 55.1  | 48  | 36  | 22 | 0  | 10 | 20-0  | 34  | 9  | 1  | .225 |
| 2009    | VSL Tigers    | 0-0   | .000      | 13.50     | 3     | 0  | 0     | 0       | 0   | 4.0   | 5   | 6   | 6  | 0  | 2  | 7-0   | 4   | 3  | 1  | .312 |
|         | GCL Tigers    | 0-1   | .000      | 4.76      | 3     | 3  | 0     | 0       | 0   | 11.1  | 12  | 6   | 6  | 0  | 0  | 8-0   | 15  | 0  | 0  | .267 |
| 2010    | GCL Tigers    | 0-0   | .000      | 0.70      | 24    | 0  | 0     | 0       | 15  | 25.2  | 11  | 2   | 2  | 1  | 5  | 14-0  | 26  | 1  | 1  | .133 |
|         | Lakeland      | 0-0   | .000      | 1.35      | 4     | 0  | 0     | 0       | 2   | 6.2   | 2   | 1   | 1  | 1  | 0  | 2-0   | 7   | 0  | 0  | .095 |
| 2011    | West Michigan | 2-2   | .500      | 2.03      | 41    | 0  | 0     | 0       | 19  | 40.0  | 22  | 11  | 9  | 0  | 5  | 34-1  | 61  | 11 | 1  | .164 |
| 2012    | Lakeland      | 1-0   | 1.000     | 1.93      | 22    | 0  | 0     | 0       | 15  | 23.1  | 12  | 5   | 5  | 1  | 1  | 10-1  | 34  | 1  | 0  | .152 |
|         | Erie          | 0-1   | .000      | 0.83      | 21    | 0  | 0     | 0       | 12  | 21.2  | 15  | 4   | 2  | 1  | 4  | 9-0   | 23  | 2  | 1  | .195 |
|         | Toledo        | 1-0   | 1.000     | 2.25      | 9     | 0  | 0     | 0       | 2   | 8.0   | 5   | 3   | 2  | 1  | 0  | 7-1   | 9   | 0  | 0  | .167 |
| 2013    | Toledo        | 1-1   | .500      | 1.52      | 30    | 0  | 0     | 0       | 14  | 29.2  | 14  | 6   | 5  | 1  | 2  | 13-0  | 40  | 2  | 0  | .139 |
|         | DETROIT       | 1-2   | .333      | 3.45      | 30    | 0  | 0     | 0       | 1   | 28.2  | 28  | 11  | 11 | 2  | 0  | 11-0  | 30  | 7  | 1  | .259 |
| 2014    |               | DI    | D NOT PIT | CH DUE TO | INJUR | ſ  |       |         |     |       |     |     |    |    |    |       |     |    |    |      |
| 2015    | Toledo        | 2-2   | .500      | 7.11      | 13    | 0  | 0     | 0       | 1   | 12.2  | 16  | 11  | 10 | 1  | 0  | 6-0   | 14  | 0  | 0  | .302 |
|         | DETROIT       | 1-0   | 1.000     | 5.81      | 35    | 0  | 0     | 0       | 5   | 31.0  | 31  | 22  | 20 | 3  | 2  | 19-1  | 36  | 2  | 0  | .261 |
| 2016    | Toledo        | 2-2   | .500      | 3.74      | 22    | 0  | 0     | 0       | 9   | 21.2  | 23  | 9   | 9  | 1  | 1  | 16-3  | 30  | 1  | 0  | .284 |
|         | DETROIT       | 5-2   | .714      | 2.97      | 37    | 0  | 0     | 0       | 0   | 36.1  | 23  | 12  | 12 | 5  | 3  | 12-1  | 45  | 1  | 1  | .181 |
| 2017    | Toledo        | 2-1   | .333      | 2.70      | 38    | 0  | 0     | 0       | 1   | 36.2  | 34  | 15  | 11 | 2  | 0  | 25-1  | 43  | 2  | 0  | .241 |
|         | DETROIT       | 1-3   | .250      | 10.91     | 21    | 0  | 0     | 0       | 1   | 15.2  | 21  | 19  | 19 | 1  | 1  | 10-2  | 22  | 1  | 1  | .328 |
| MINOR 1 | OTALS         | 13-16 | .448      | 2.73      | 243   | 16 | 1     | 0       | 90  | 296.2 | 219 | 115 | 90 | 10 | 30 | 171-7 | 340 | 31 | 6  | .204 |
| MLB TO  | TALS          | 8-7   | .533      | 5.00      | 123   | 0  | 0     | 0       | 7   | 111.2 | 103 | 64  | 62 | 11 | 6  | 52-4  | 133 | 11 | 3  | .246 |



# JOSÉ RONDÓN | RHP



Given Name: José Gregorio Rondón Bats: Right

Height: 6-1

Throws: Right Weight: 195

Opening Day Age: 24 (March 3, 1994)

Birthplace | Residence: Villa de Cura, Venezuela

First Pro Contract: Los Angeles Angels, signed as a free agent, January 13, 2011.

Sox Acquisition: Obtained from San Diego in exchange for cash considerations, January 10, 2018.

Major League Service: 13 days. Contract Status: Signed through 2018.

## 2017 SEASON

• Combined to hit .293 (93-317) with 20 doubles, three triples, seven home runs, 49 RBI and 44 runs scored over 78 games between Class AA San Antonio, Class AAA El Paso and the Arizona Rookie League Padres (teams 1 and 2).

• Opened the season with San Antonio before being placed on the disabled list on 4/9 with strained left quad ... was reinstated from the DL on 4/28.

• Recorded four hits on 5/25 vs. Tulsa ... registered multiple hits in seven consecutive games from 6/1-8, going 17-31 (.548) with seven doubles and four RBI ... the multihit streak started a 12-game hitting streak from 6/1-13.

Was transferred to El Paso on 6/30.

- Was on the EI Paso disabled list from 7/17-8/18 with inflammation in his left hand ... appeared in five injury rehab games with the AZL Padres.
- Hit safely in 17 of his 22 games with El Paso ... batted .345 (10-29) vs. left-handers and .433 (13-30) with RISP.
- Was placed on the DL on 8/25 with a sprained right ankle and missed the remainder of the season.
- Played for Aragua in the Venezuelen Winter League.
- Was designated for assignment by San Diego on 1/6/18 and acquired by the White Sox in exchange for cash considerations on 1/10/18.

## 2016 SEASON

• Combined to hit .283 (129-456) with 25 doubles, six home runs, 53 RBI and 13 stolen bases over 120 games between San Antonio and El Paso ... also made his major-league debut with the Padres, appearing in eight games.

- Had his contract purchased by San Diego from San Antonio on 7/29 ... made his major-league debut that day vs. Cincinnati as a pinch hitter.
- Made his first career start at shortstop on 7/30 vs. the Reds ... recorded his first career hit, a single off Anthony DeSclafani.

• Was optioned to San Antonio on 8/1 but recalled a second time on 8/2 following an injury at the MLB level.

- Hit safely in consecutive games on 8/3 vs. Milwaukee and 8/5 vs. Philadelphia ... recorded his first RBI on 8/5 vs. the Phillies.
- Was optioned to El Paso on 8/10 for the remainder of 2016.
- Was named to the Texas League midseason All-Star team.

#### 2015 SEASON

• Split the season between Class A Lake Elsinore and San Antonio, hitting a combined .267 (90-37) with 14 doubles, four triples, three home runs, 31 RBI, 56 runs scored and 18 stolen bases over 85 games.

Began the season with Lake Elsinore before being promoted to San Antonio on 6/16.

• Suffered a season-ending injury on 6/16, fracturing his right elbow during a head-first slide.

#### MISCELLANEOUS/PERSONAL

Single … Instagram: @joserondon67

|        |               |      |     |      |     |     |     | CAR | EER P | LAYIN | G RECO | RD |    |    |     |     |    |    |      |       |     |
|--------|---------------|------|-----|------|-----|-----|-----|-----|-------|-------|--------|----|----|----|-----|-----|----|----|------|-------|-----|
| YEAR   | CLUB          | AVG  | G   | AB   | R   | Н   | TB  | 2B  | 3B    | HR    | RBI    | SH | SF | HB | BB  | SO  | SB | CS | OBP  | SLG   | Е   |
| 2011   | DSL Angels    | .315 | 49  | 165  | 28  | 52  | 67  | 11  | 2     | 0     | 21     | 4  | 2  | 1  | 17  | 16  | 9  | 4  | .378 | .406  | 16  |
| 2012   | AZL Angels    | .260 | 48  | 192  | 26  | 50  | 70  | 13  | 2     | 1     | 20     | 3  | 2  | 2  | 14  | 24  | 5  | 5  | .314 | .365  | 17  |
|        | Orem          | .300 | 6   | 20   | 4   | 6   | 9   | 1   | 1     | 0     | 1      | 1  | 1  | 0  | 2   | 3   | 1  | 0  | .348 | .450  | 1   |
| 2013   | Orem          | .293 | 68  | 276  | 45  | 81  | 110 | 22  | 2     | 1     | 50     | 1  | 7  | 2  | 30  | 31  | 13 | 8  | .359 | .399  | 15  |
| 2014   | Inland Empire | .327 | 72  | 297  | 40  | 97  | 124 | 17  | 5     | 0     | 24     | 9  | 1  | 0  | 17  | 50  | 8  | 6  | .362 | .418  | 12  |
|        | AZL Angels    | .125 | 2   | 8    | 3   | 1   | 1   | 0   | 0     | 0     | 0      | 0  | 0  | 1  | 1   | 0   | 2  | 1  | .300 | .125  | 0   |
|        | Lake Elsinore | .301 | 37  | 136  | 18  | 41  | 53  | 9   | 0     | 1     | 12     | 3  | 0  | 2  | 13  | 23  | 3  | 1  | .371 | .390  | 5   |
| 2015   | Lake Elsinore | .300 | 57  | 237  | 50  | 71  | 98  | 12  | 3     | 3     | 22     | 3  | 1  | 2  | 21  | 38  | 17 | 6  | .360 | .414  | 9   |
|        | San Antonio   | .190 | 28  | 100  | 6   | 19  | 23  | 2   | 1     | 0     | 9      | 2  | 1  | 0  | 4   | 15  | 1  | 3  | .219 | .230  | 3   |
| 2016   | San Antonio   | .279 | 96  | 376  | 45  | 105 | 145 | 21  | 2     | 5     | 44     | 12 | 3  | 3  | 15  | 66  | 13 | 4  | .310 | .386  | 10  |
|        | El Paso       | .300 | 24  | 80   | 8   | 24  | 31  | 4   | 0     | 1     | 9      | 0  | 1  | 0  | 1   | 12  | 0  | 1  | .305 | .388  | 6   |
|        | SAN DIEGO     | .120 | 8   | 25   | 1   | 3   | 3   | 0   | 0     | 0     | 1      | 0  | 0  | 0  | 1   | 4   | 0  | 0  | .154 | .120  | 2   |
| 2017   | San Antonio   | .293 | 51  | 215  | 30  | 63  | 93  | 12  | 3     | 4     | 28     | 1  | 1  | 1  | 16  | 43  | 2  | 1  | .343 | .433  | 6   |
|        | AZL Padres 2  | .600 | 2   | 5    | 4   | 3   | 6   | 0   | 0     | 1     | 3      | 0  | 0  | 0  | 3   | 1   | 1  | 0  | .750 | 1.200 | 0   |
|        | AZL Padres 1  | .250 | 3   | 12   | 1   | 3   | 6   | 0   | 0     | 1     | 4      | 0  | 1  | 0  | 1   | 2   | 0  | 0  | .286 | .500  | 1   |
|        | El Paso       | .282 | 22  | 85   | 9   | 24  | 35  | 8   | 0     | 1     | 14     | 0  | 0  | 0  | 6   | 16  | 1  | 0  | .330 | .412  | 2   |
| MINOR  | TOTALS        | .290 | 565 | 2204 | 317 | 640 | 871 | 132 | 21    | 19    | 261    | 39 | 21 | 14 | 161 | 340 | 76 | 40 | .340 | .395  | 103 |
| MLB TO | TALS          | .120 | 8   | 25   | 1   | 3   |     | 0   | 0     | 0     | 1      | 0  | 0  | 0  | 1   | 4   | 0  | 0  | .154 | .120  | 2   |



# **ROB SCAHILL | RHP**



#### Given Name: Robert Joseph Scahill ("SKAY-hill") Bats: Left

Throws: Right

Weight: 215

Opening Day Age: 31 (February 15, 1987) Birthplace | Residence: Lombard, III. | Villa Park, III.

First Pro Contract: Colorado Rockies, selected in the eighth round, June 2009 First-Year Player Draft.

Sox Acquisition: Signed as a free agent, December 1, 2017.

Major League Service: Two years, 139 days.

Contract Status: Signed through 2018.

## 2017 SEASON

Split 2017 with Milwaukee and Class AAA Colorado Springs.

Height: 6-1

- Limited right-handers to a .186 average (8-43) with the Brewers ... opponents went just 5-27 (.185) with RISP.
- Opened the season with the Sky Sox before having his contract purchased on 5/1.
- Earned his only win of the season on 5/10 vs. Boston, working 2.1 scoreless IP.
- Made 13 appearances before being designated for assignment on 6/13 and outrighted on 6/15.
- Had his contract purchased a second time on 6/30 before being DFA on 7/23 and outrighted on 7/26 ... finished the season with Colorado Springs.
- Signed with the White Sox as a free agent on 12/1.

## 2016 SEASON

- Combined to go 0-0 with a 3.38 ERA (13 ER/34.2 IP), 27 strikeouts and just two home runs allowed over 31 appearances between Pittsburgh and Milwaukee ... was claimed by the Brewers off waivers from the Pirates on 7/12.
- Recorded career highs in appearances (31), IP (34.2) and strikeouts (27).
- Limited right-handers to a .208 average (16-77), and opponents overall to a .067 mark (1-15) with RISP/two outs.
- Made 15 appearances over three stints with the Pirates from 4/14-6/17 before being designated for assignment on 7/3.
- Was optioned by the Brewers to Colorado Springs on 7/12 following his waiver claim ... was recalled on 8/8 for the remainder of the season.
- Thirteen of his 16 games with Milwaukee were scoreless.
- Combined to go 0-2 with a 4.28 ERA (13 ER/27.1 IP) and 22 strikeouts in 21 outings between Class AAA Indianapolis and Colorado Springs.

## **2015 SEASON**

- Made 28 appearances out of the bullpen in his first season with Pittsburgh, his first on a MLB Opening Day roster.
- Did not allow an earned run over his first seven outings (6.2 IP) from 4/8-27.
- Suffered his first career loss on 4/9 at Cincinnati, allowing an
- unearned run in a walkoff defeat.
- Recorded his first win of the season, and third career, on 5/9 vs. St. Louis.
- Allowed one run in 0.1 IP on 9/2 at Milwaukee, his first appearance since 6/25.
- Combined to go 0-0 with a 2.31 ERA (3 ER/11.2 IP) and seven strikeouts over eight appearances between the GCL Pirates, Indianapolis and Altoona.

## **MISCELLANEOUS/PERSONAL**

• Married Aurora ... has one son: Max ... Twitter: @rscahill53.

• Attended Bradley University in Peoria, III. ... played four seasons at Bradley and was awarded the Mike Dunne Award as the school's top pitcher in 2009 after going 3-3 with a 4.05 ERA (27 ER/60.0 IP) and one complete game over 10 starts.

Was selected by the Yankees in the 48th round of the 2008 draft but did not sign.

• Is an avid cooker, photographer and video gamer.

|        |                  |       |       |      |     |    |    | CAR | EER P | LAYING RI | ECORD |     |     |    |    |       |     |    |    |      |
|--------|------------------|-------|-------|------|-----|----|----|-----|-------|-----------|-------|-----|-----|----|----|-------|-----|----|----|------|
| YEAR   | CLUB             | W-L   | PCT   | ERA  | G   | GS | CG | SHO | SV    | IP        | н     | R   | ER  | HR | HB | BB-I  | SO  | WP | BK | AVG  |
| 2009   | Tri-City         | 1-4   | .200  | 3.14 | 15  | 15 | 0  | 0   | 0     | 63.0      | 58    | 30  | 22  | 2  | 8  | 20-0  | 58  | 7  | 0  | .245 |
| 2010   | Modesto          | 10-7  | .588  | 4.73 | 27  | 27 | 1  | 0   | 0     | 156.0     | 173   | 91  | 82  | 9  | 10 | 59-0  | 140 | 13 | 0  | .284 |
| 2011   | Tulsa            | 12-11 | .522  | 3.92 | 27  | 26 | 1  | 0   | 0     | 160.2     | 164   | 81  | 70  | 12 | 5  | 60-0  | 104 | 16 | 0  | .266 |
| 2012   | Colorado Springs | 9-11  | .450  | 5.68 | 29  | 29 | 1  | 0   | 0     | 152.0     | 168   | 109 | 96  | 11 | 7  | 74-0  | 159 | 8  | 0  | .280 |
|        | COLORADO         | 0-0   | .000  | 1.04 | 6   | 0  | 0  | 0   | 0     | 8.2       | 7     | 1   | 1   | 0  | 0  | 3-0   | 4   | 0  | 0  | .233 |
| 2013   | Colorado Springs | 5-1   | .833  | 4.50 | 23  | 0  | 0  | 0   | 1     | 46.0      | 53    | 25  | 23  | 6  | 1  | 11-1  | 45  | 7  | 0  | .294 |
|        | COLORADO         | 1-0   | 1.000 | 5.13 | 23  | 0  | 0  | 0   | 0     | 33.1      | 40    | 19  | 19  | 5  | 4  | 9-1   | 20  | 1  | 0  | .301 |
| 2014   | Colorado Springs | 2-3   | .400  | 4.32 | 41  | 0  | 0  | 0   | 2     | 58.1      | 59    | 32  | 28  | 6  | 5  | 18-0  | 53  | 3  | 0  | .261 |
|        | COLORADO         | 1-0   | 1.000 | 4.80 | 12  | 0  | 0  | 0   | 0     | 15.0      | 17    | 8   | 8   | 3  | 1  | 9-2   | 11  | 0  | 0  | .283 |
| 2015   | PITTSBURGH       | 2-4   | .333  | 2.64 | 28  | 0  | 0  | 0   | 0     | 30.2      | 33    | 15  | 9   | 3  | 1  | 16-5  | 24  | 1  | 0  | .268 |
|        | GCL Pirates      | 0-0   | .000  | 0.00 | 1   | 1  | 0  | 0   | 0     | 2.0       | 0     | 0   | 0   | 0  | 0  | 0-0   | 1   | 0  | 0  | .000 |
|        | Altoona          | 0-0   | .000  | 0.00 | 1   | 1  | 0  | 0   | 0     | 3.0       | 2     | 0   | 0   | 0  | 0  | 1-0   | 0   | 0  | 0  | .222 |
|        | Indianapolis     | 0-0   | .000  | 4.05 | 6   | 0  | 0  | 0   | 0     | 6.2       | 7     | 3   | 3   | 0  | 0  | 3-0   | 6   | 0  | 0  | .295 |
| 2016   | Pittsburgh       | 0-0   | .000  | 4.41 | 15  | 0  | 0  | 0   | 0     | 16.1      | 18    | 9   | 8   | 1  | 2  | 6-0   | 13  | 1  | 0  | .290 |
|        | Indianapolis     | 0-2   | .000  | 4.00 | 13  | 0  | 0  | 0   | 3     | 18.0      | 23    | 13  | 8   | 0  | 0  | 8-0   | 18  | 2  | 0  | .295 |
|        | Colorado Springs | 0-0   | .000  | 4.82 | 8   | 0  | 0  | 0   | 0     | 9.1       | 11    | 5   | 5   | 1  | 1  | 5-0   | 4   | 1  | 0  | .314 |
|        | MILWAUKEE        | 0-0   | .000  | 2.45 | 16  | 0  | 0  | 0   | 0     | 18.1      | 16    | 5   | 5   | 1  | 2  | 3-0   | 14  | 0  | 0  | .225 |
| 2017   | MILWAUKEE        | 1-3   | .250  | 4.43 | 18  | 0  | 0  | 0   | 0     | 22.1      | 21    | 14  | 11  | 3  | 3  | 10-4  | 10  | 2  | 0  | .256 |
|        | Colorado Springs | 0-1   | .000  | 1.40 | 27  | 0  | 0  | 0   | 10    | 25.2      | 24    | 5   | 4   | 1  | 4  | 4-0   | 19  | 2  | 0  | .247 |
| MINOR  | TOTALS           | 39-40 | .494  | 4.38 | 218 | 99 | 3  | 0   | 16    | 700.2     | 742   | 394 | 341 | 48 | 39 | 263-1 | 607 | 59 | 0  | .273 |
| MLB TO | OTALS            | 5-7   | .417  | 3.79 | 118 | 0  | 0  | 0   | 0     | 144.2     | 152   | 71  | 61  | 16 | 56 | 56-12 | 96  | 5  | 0  | .271 |



# MATT SKOLE | OF



Given Name: Matthew Thomas Skole ("skoal") Bats: Left Throws: Right

Weight: 220

**Opening Day Age:** 28 (July 30, 1989)

Birthplace | Residence: Woodstock, Ga. | Roswell, Ga.

First Pro Contract: Washington Nationals, selected in the fifth round, June 2011 First-Year Player Draft. Sox Acquisition: Signed as a free agent, January 22, 2018. Major League Service: None.

Contract Status: Signed through 2018.

## 2017 SEASON

• Was limited by injuries to 64 games with Class AAA Syracuse in the Washington organization.

• Was on the disabled list from 5/18-31 and 6/12-29 with a strained left quad and from 7/1-8/17 with a strained right oblique.

• Entered the season rated by Baseball America as the Best Power Hitter in the Washington organization.

## 2016 SEASON

• Led the International League in games played (140) and ranked among the leaders in RBI (2nd, 78), walks (T2nd, 66), home runs (3rd, 24) and runs scored (4th, 67).

• Earned a Rawlings Minor League Gold Glove (first base).

Height: 6-4

#### 2015 SEASON

• Hit .234 (109-465) with 23 doubles, 20 home runs, 82 RBI, 72 walks and 55 runs scored over a career-high 132 games between Class AA Harrisburg and Class AAA Syracuse.

• Led Washington's minor-league system in home runs and ranked second in RBI ... was named Eastern League Player of the Week for 6/29-7/5 ... was promoted to Syracuse on 7/25.

#### 2014 SEASON

Ranked second in the Eastern league with 78 walks in 132 games at Harrisburg.

• Entered the season rated by Baseball America as the No. 4 Prospect in the Nationals system for the second straight year.

## 2013 SEASON

• Ranked second in the Eastern league with 78 walks in 132 games at Harrisburg.

• Entered the season rated by Baseball America as the No. 4 Prospect in the Nationals system for the second straight year.

#### **MISCELLANEOUS/PERSONAL**

• Single ... Twitter: @MattSkole16 ... attended Georgia Tech, where he hit 47 homers during his three-year career ... his brother, Jake, was the Rangers' first-round selection (No. 15 overall) in the 2010 draft and played defensive back at Georgia.

• Graduated in 2008 from Blessed Trinity High School in Roswell, Ga. ... was named the Fulton County Player of the Year as a senior by the Atlanta Journal-Constitution.

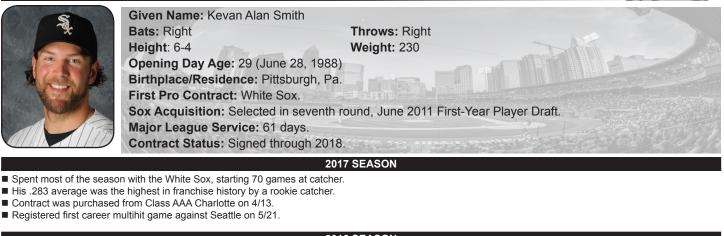
• His father, Michael, played collegiately at Georgia Southern University ... grandfather, Tom, played professionally in the St. Louis Browns system in 1951-52.

|         |  |      |     |      |     |     |      | C.  | ARE | ER PL | AYING | RECO | RD |    |     |     |    |    |      |      |    |
|---------|--|------|-----|------|-----|-----|------|-----|-----|-------|-------|------|----|----|-----|-----|----|----|------|------|----|
| YEAR    | CLUB   | AVG  | G   | AB   | R   | Н   | ΤB   | 2B  | 3B  | HR    | RBI   | SH   | SF | HB | BB  | SO  | SB | CS | OBP  | SLG  | Е  |
| 2011    | Auburn   | .290 | 72  | 272  | 43  | 79  | 119  | 23  | 1   | 5     | 48    | 0    | 4  | 1  | 42  | 52  | 2  | 1  | .438 | .382 | 14 |
| 2012    | Hagerstown   | .286 | 101 | 343  | 73  | 98  | 197  | 18  | 0   | 27    | 92    | 1    | 6  | 4  | 94  | 116 | 10 | 0  | .574 | .438 | 19 |
|         | Potomac .314 18 70 11 22 34 10 1 0 12 0 1 0 5 17 1 0 .486 .355 4 |      |     |      |     |     |      |     |     |       |       |      |    |    |     |     |    |    |      |      |    |
| 2013    | Harrisburg   | .200 | 2   | 5    | 1   | 1   | 2    | 1   | 0   | 0     | 2     | 0    | 0  | 0  | 2   | 2   | 0  | 0  | .429 | .400 | 0  |
| 2014    | Harrisburg   | .241 | 132 | 461  | 58  | 111 | 184  | 29  | 1   | 14    | 68    | 1    | 2  | 2  | 78  | 127 | 3  | 1  | .352 | .399 | 18 |
| 2015    | Harrisburg   | .232 | 90  | 314  | 34  | 73  | 125  | 14  | 1   | 12    | 56    | 0    | 3  | 4  | 44  | 92  | 3  | 1  | .332 | .398 | 9  |
|         | Syracuse   | .238 | 42  | 151  | 21  | 36  | 69   | 9   | 0   | 8     | 26    | 0    | 2  | 1  | 28  | 35  | 0  | 1  | .357 | .457 | 1  |
| 2016    | Syracuse   | .244 | 140 | 499  | 67  | 122 | 218  | 22  | 1   | 24    | 78    | 0    | 3  | 5  | 66  | 119 | 2  | 0  | .337 | .437 | 3  |
| 2017    | Syracuse   | .222 | 64  | 212  | 38  | 47  | 96   | 16  | 0   | 11    | 29    | 0    | 3  | 0  | 26  | 61  | 0  | 0  | .303 | .453 | 4  |
|         | Auburn   | .192 | 9   | 26   | 5   | 5   | 10   | 2   | 0   | 1     | 2     | 0    | 0  | 0  | 3   | 8   | 0  | 0  | .276 | .385 | 0  |
| MINOR T | OTALS  | .252 | 670 | 2353 | 351 | 594 | 1054 | 144 | 5   | 102   | 413   | 2    | 24 | 17 | 388 | 629 | 21 | 4  | .359 | .448 | 72 |



# KEVAN SMITH | C





## 2016 SEASON

- Spent most of the season with Class AAA Charlotte before finishing with the White Sox.
- Appeared in seven games (four starts) with the Sox ... threw out 1-2 attempted base-stealers ...
- White Sox pitchers owned a 4.82 ERA (15 ER/28.0 IP) when he was behind the plate.
- Was recalled from Class AAA Charlotte on 4/24, replacing Alex Avila on the 25-man roster.
- Was scratched from his scheduled major-league debut on 4/25 at Toronto and placed on the 15-day disabled list on 4/26 (retro to 4/24) with sacroiliac joint dysfunction ... was reinstated from the disabled list and optioned to Charlotte on 5/22.
- Was recalled by the Sox on 9/1 and made his major-league debut that night at Minnesota. Entered the game as a defensive replacement at catcher and went 0-1.
- Made his first start on 9/3 at the Twins, going 0-4 as the designated hitter ... started at catcher on 9/4 at Target Field, going 0-3 with a run scored.
- Recorded his first major-league hit on 9/17 at Kansas City, a single off Dillon Gee.
- Spent most of the season as Charlotte's starting catcher ... threw out 39.5 percent (15-38) of attempted base-stealers.
- Did not play from 5/25-7/9 due to hip and knee injuries ... appeared in two games with the Arizona League White Sox from 7/10-11 before rejoining Charlotte.
- Hit safely in four of his last six games from 8/25-31 before joining the White Sox in September.

#### 2015 SEASON

- Spent his fifth season in the White Sox organization at Class AAA Charlotte. Threw out 19.0 percent (19-82) of attempted base-stealers.
- Batted .296 (34-115) with four home runs and 19 RBI vs. left-handed pitchers (.240/2 HR/17 RBI against righties) ... posted a .299 (47-157) average on the road. 2014 SEASON
- Ranked sixth in the organization in on-base percentage (.379) and seventh in average (.290) at Class AA Birmingham.
- Threw out 33.3 percent (35-105) of attempted base-stealers ... batted .342 (26-76) vs. left-handers.
- Reached base in a season-high 19 straight games from 5/5-30 ... compiled a season-high, 14-game hitting streak from 8/1-18 (.373, 19-51).
- Appeared in 12 games with Glendale of the Arizona Fall League, batting .244 (11-45) with four doubles and five RBI.
- Entered the season rated by Baseball America as the Best Defensive Catcher in the White Sox organization.

#### **MISCELLANEOUS/PERSONAL**

Engaged to Jessica ... Twitter: @bass\_slayer32.

- Graduated from the University of Pittsburgh ... batted .375 with 40 doubles, six triples, 19 home runs and 123 RBI at Pitt.
- Was named First-Team All-Big East in 2010 and 2011 ... led the league with a .396 average in 2011.

Graduated in 2006 from Seneca Valley (Pa.) High School.

|       |               |      |     |      |     | С   | AREE | R PL | AYIN | G RE | CORI | )  |    |    |     |     |    |    |      |      |    |
|-------|---------------|------|-----|------|-----|-----|------|------|------|------|------|----|----|----|-----|-----|----|----|------|------|----|
| YEAR  | CLUB          | AVG  | G   | AB   | R   | н   | ΤВ   | 2B   | 3B   | HR   | RBI  | SH | SF | HB | BB  | SO  | SB | CS | OBP  | SLG  | Е  |
| 2011  | Bristol       | .396 | 26  | 96   | 24  | 38  | 71   | 10   | 1    | 7    | 32   | 0  | 0  | 2  | 14  | 14  | 1  | 2  | .482 | .740 | 4  |
|       | Great Falls   | .318 | 30  | 107  | 22  | 34  | 56   | 12   | 2    | 2    | 16   | 0  | 1  | 5  | 14  | 16  | 1  | 0  | .417 | .523 | 3  |
| 2012  | Kannapolis    | .282 | 86  | 340  | 48  | 96  | 143  | 26   | 0    | 7    | 60   | 1  | 4  | 9  | 25  | 62  | 0  | 1  | .344 | .421 | 7  |
|       | Winston-Salem | .273 | 22  | 77   | 8   | 21  | 38   | 4    | 2    | 3    | 23   | 0  | 3  | 1  | 5   | 17  | 0  | 0  | .314 | .494 | 2  |
| 2013  | Winston-Salem | .286 | 101 | 384  | 66  | 110 | 178  | 26   | 3    | 12   | 73   | 2  | 3  | 15 | 38  | 66  | 4  | 1  | .370 | .464 | 9  |
| 2014  | Birmingham    | .290 | 106 | 389  | 45  | 113 | 170  | 21   | 3    | 10   | 48   | 2  | 3  | 9  | 46  | 68  | 1  | 1  | .376 | .437 | 10 |
| 2015  | Charlotte     | .260 | 97  | 319  | 41  | 83  | 118  | 13   | 2    | 6    | 36   | 5  | 2  | 5  | 29  | 66  | 0  | 1  | .330 | .370 | 7  |
| 2016  | Charlotte     | .219 | 49  | 183  | 18  | 40  | 73   | 9    | 0    | 8    | 24   | 2  | 1  | 3  | 16  | 36  | 0  | 0  | .291 | .399 | 2  |
|       | AZL White Sox | .200 | 2   | 5    | 2   | 1   | 4    | 0    | 0    | 1    | 2    | 0  | 0  | 0  | 2   | 2   | 0  | 0  | .429 | .800 | 0  |
|       | WHITE SOX     | .125 | 7   | 16   | 2   | 2   | 2    | 0    | 0    | 0    | 0    | 0  | 0  | 0  | 0   | 6   | 0  | 0  | .125 | .125 | 0  |
| 2017  | Charlotte     | .377 | 14  | 53   | 10  | 20  | 26   | 6    | 0    | 0    | 15   | 0  | 2  | 1  | 6   | 9   | 0  | 0  | .435 | .491 | 1  |
|       | WHITE SOX     | .283 | 87  | 276  | 23  | 78  | 107  | 17   | 0    | 4    | 30   | 2  | 3  | 3  | 9   | 46  | 0  | 0  | .309 | .388 | 2  |
| MINOF | R TOTALS      | .285 | 533 | 1953 | 284 | 556 | 877  | 127  | 13   | 56   | 329  | 12 | 19 | 50 | 195 | 356 | 7  | 6  | .361 | .449 | 45 |
| MLB T | OTALS         | .274 | 94  | 92   | 25  | 80  | 109  | 17   | 0    | 4    | 30   | 2  | 3  | 3  | 9   | 52  | 0  | 0  | .300 | .373 | 2  |



# CHARLIE TILSON | OF



Given Name: Charles Everett Tilson

Throws: Left Weight: 185

Opening Day Age: 25 (December 2, 1992)

Birthplace | Residence: Wilmette, III. | Chicago, III.

**First Pro Contract:** St. Louis Cardinals, selected in the second round, June 2011 First-Year Player Draft. **Sox Acquisition:** Obtained from the St. Louis Cardinals in exchange for LHP Zach Duke, July 31, 2016. **Major League Service:** One year, 62 days. **Contract Status:** Signed through 2018.

## 2017 SEASON

Missed the season due to right foot and right ankle injuries.

Bats: Left

Height: 6-1

- Did not play in the spring due to a stress reaction in his right foot ... opened the season on the 10-day DL (retroactive to 3/30).
- Was transferred to the 60-day disabled list on 4/22.

• Was diagnosed with a stress fracture of the navicular bone in his right ankle on 6/30.

- Was reinstated from the disabled list on 11/2.
- Played for Glendale in the Arizona Fall League, going 6-32 (.188) with two doubles, four RBI, seven walks and one steal.

## 2016 SEASON

• Spent most of the season with Class AAA Memphis in the St. Louis organization and appeared in one game with the White Sox before suffering a season-ending injury on 8/2.

• Was acquired by the Sox from the Cardinals in exchange for left-handed pitcher Zach Duke on 7/31.

• Was recalled from Class AAA Charlotte on 8/2 and made his major-league debut that night as the starting center fielder at Detroit ... went 1-2, including his first major-league hit (single off Anibal Sanchez) before departing the game in the bottom of the fifth inning with a torn left hamstring injury suffered chasing down a fly ball.

• Was placed on the 15-day disabled list on 8/3 and underwent season-ending surgery to repair the hamstring on 8/4.

• Became the fifth Sox player to suffer an injury before or during his season debut, following OF Jason Coats, INF Matt Davidson, C Kevan Smith and OF Jason Coats.

• Appeared in 100 games with Memphis ... was tied for eighth in the Pacific Coast League with eight triples at the time of the trade ... hit .380 (38-100) vs. left-handers.

• Played in 65 games in center field and 35 in left.

Recorded a season-high four hits on 5/26 at Salt Lake and 7/14 at Albuquerque.

#### 2015 SEASON

• Played the entire season with Class AA Springfield, appearing in a team-high 134 games, including 128 starts in center field.

• Led the Texas League in stolen bases (46), hits (159), triples (9) and at-bats (539) ... ranked among the TL leaders in runs scored (3rd, 85), games (T3rd) and average (9th, .294) ... tied for sixth in the TL with 10 outfield assists.

• Was named to the TL mid and postseason All-Star Teams.

• Led all Cardinals minor leaguers in runs scored and hits and ranked among the organizational leaders in stolen bases (2nd) and triples (3rd).

• Recorded 41 multihit efforts, including a pair of four-hit games ... stole multiple bases eight times.

• Reached base safely in 27 straight games from 6/27-7/26, including an 18-game hitting streak from 7/8-26 (.347, 26-75), tied for the longest in the TL during the season.

Was the starting center fielder and hit second for the North team at the TL All-Star Game ... went 3-5 with three RBI.

• Played in 15 games for Surprise in the Arizona Fall League.

## **MISCELLANEOUS/PERSONAL**

• Single ... Twitter: @Tilson4.

• Is a 2011 graduate of New Trier High School in Winnetka, III., where he was named Illinois Gatorade Player of the Year as a senior after batting .406 with 41 runs scored and 28 steals.

• Also played football in high school.

• Signed a letter of intent to play college baseball at the University of Illinois before being drafted.

|        | CAREER PLAYING RECORD |      |        |        |        |        |     |    |    |    |     |    |    |    |     |     |    |     |      |      |    |
|--------|-----------------------|------|--------|--------|--------|--------|-----|----|----|----|-----|----|----|----|-----|-----|----|-----|------|------|----|
| YEAR   | CLUB                  | AVG  | G      | AB     | R      | Н      | ΤВ  | 2B | 3B | HR | RBI | SH | SF | HB | BB  | SO  | SB | CS  | OBP  | SLG  | Е  |
| 2011   | GCL Cardinals         | .167 | 4      | 12     | 2      | 2      | 2   | 0  | 0  | 0  | 1   | 0  | 0  | 0  | 2   | 3   | 1  | 0   | .167 | .286 | 0  |
|        | Johnson City          | .467 | 4      | 15     | 2      | 7      | 11  | 2  | 0  | 0  | 4   | 0  | 0  | 0  | 1   | 1   | 0  | 0   | .500 | .600 | 2  |
| 2012   |                       | D    | ID NOT | PLAY D | DUE TO | INJURY | ſ   |    |    |    |     |    |    |    |     |     |    |     |      |      |    |
| 2013   | Peoria                | .303 | 100    | 376    | 49     | 114    | 146 | 8  | 6  | 4  | 30  | 7  | 1  | 2  | 25  | 58  | 15 | 6   | .349 | .388 | 7  |
|        | Palm Beach            | .294 | 9      | 34     | 1      | 10     | 13  | 1  | 1  | 0  | 0   | 0  | 0  | 0  | 5   | 6   | 0  | 0   | .385 | .382 | 0  |
| 2014   | Palm Beach            | .308 | 89     | 370    | 54     | 114    | 153 | 8  | 8  | 5  | 36  | 4  | 0  | 4  | 24  | 76  | 10 | 7   | .357 | .414 | 3  |
|        | Springfield           | .237 | 31     | 139    | 19     | 33     | 45  | 4  | 1  | 2  | 17  | 0  | 0  | 0  | 6   | 28  | 2  | 3   | .269 | .324 | 2  |
| 2015   | Springfield           | .295 | 134    | 539    | 85     | 159    | 209 | 20 | 9  | 4  | 32  | 4  | 3  | 2  | 46  | 72  | 46 | *19 | .351 | .388 | 7  |
| 2016   | Memphis               | .282 | 100    | 351    | 53     | 99     | 143 | 16 | 8  | 4  | 34  | 4  | 4  | 3  | 33  | 51  | 15 | 3   | .345 | .407 | 5  |
|        | WHITE SOX             | .500 | 1      | 2      | 0      | 1      | 1   | 0  | 0  | 0  | 0   | 0  | 0  | 0  | 0   | 0   | 0  | 0   | .500 | .500 | 0  |
| 2017   | WHITE SOX             | D    | ID NOT | PLAY   | DUE TO | INJUR  | (   |    |    |    |     |    |    |    |     |     |    |     |      |      |    |
| MINOR  | TOTALS                | .293 | 471    | 1836   | 265    | 538    | 722 | 59 | 33 | 19 | 154 | 19 | 8  | 11 | 142 | 295 | 89 | 38  | .346 | .392 | 26 |
| MLB TO | DTALS                 | .500 | 1      | 2      | 0      | 1      | 1   | 0  | 0  | 0  | 0   | 0  | 0  | 0  | 0   | 0   | 0  | 0   | .500 | .500 | 0  |



# THYAGO VIEIRA | RHP



Given Name: Thyago (tea-AH-go) Lucio Vieira (vee-AIR-uh)

Throws: Right

Weight: 210

Opening Day Age: 25 (January 7, 1993)

Birthplace and Residence: Sao Paulo, Brazil.

First Pro Contract: Seattle Mariners, signed as a free agent,

September 21, 2010.

Bats: Right

Height: 6-2

Sox Acquisition: Obtained from the Seattle Mariners in exchange for

international signing pool money, November 16, 2017.

## 2017 SEASON

• Split most of the season between Class AA Arkansas and Class AAA Tacoma, going 2-4 with 4.00 ERA (24 ER/54.0 IP), four saves and 46 strikeouts over 41 relief appearances.

• Was recalled by Seattle on 8/14, making his major-league debut that night vs. Baltimore ... tossed a perfect ninth, recording his first career strikeout (Joey Rickard) ... was optioned on 8/15.

• Combined to hold right-handers to a .193 (25-129) average, compared to a .311 (23-74) mark against lefties.

• Was traded by the Mariners to the White Sox on 11/16 in exchange for international signing pool money.

## 2016 SEASON

• Spent the entire season with Class A Bakersfield, converting all eight of his save opportunities.

• Tied for ninth in the California League in saves.

• Limited opponents to a .222 (37-167) average and one home run ... righties batted .206 (20-97), while lefties hit .243 (17-70).

• Went 1-0 with a 0.98 ERA (4 ER/36.2 IP) over his last 28 games ... posted an 11.74 ERA (10 ER/7.2 IP) in his first six appearances of the season.

• Appeared in five games with Peoria of the Arizona Fall League, going 0-1 with a 3.38 ERA (2 ER/5.1 IP).

## 2015 SEASON

• Made 22 relief appearances with Class A Clinton.

• Went 1-0 with a 1.23 ERA (1 ER/7.1 IP) over his first five outings (0-4 with a 8.75 ERA in his final 17).

## 2014 SEASON

• Appeared in 13 games with Clinton before missing the remainder of the season with a strained right elbow.

• Held opponents scoreless in nine of his 13 appearances, including a season-high 10.1 scoreless IP streak from 5/4-18.

Allowed a season-high five runs on two hits over 0.1 IP on 6/8 vs. Wisconsin ... was placed on the disabled list the next day.

#### MISCELLANEOUS/PERSONAL

Married Ana Carolina ... has one daughter: Geovana.

• Twitter: @ThyagoVieira40.

|         | CAREER PLAYING RECORD |       |       |      |     |    |    |     |    |       |     |     |     |    |    |       |     |    |    |      |
|---------|-----------------------|-------|-------|------|-----|----|----|-----|----|-------|-----|-----|-----|----|----|-------|-----|----|----|------|
| YEAR    | CLUB                  | W-L   | PCT   | ERA  | G   | GS | CG | SHO | sv | IP    | н   | R   | ER  | HR | HB | BB-I  | SO  | WP | BK | AVG  |
| 2011    | VSL Mariners          | 2-0   | 1.000 | 4.00 | 12  | 2  | 0  | 0   | 0  | 18.0  | 20  | 11  | 8   | 0  | 1  | 22-2  | 8   | 8  | 1  | .294 |
| 2012    | VSL Mariners          | 3-5   | .375  | 6.05 | 13  | 13 | 0  | 0   | 0  | 55.0  | 67  | 40  | 37  | 2  | 12 | 17-0  | 35  | 12 | 0  | .310 |
| 2013    | Everett               | 4-5   | .444  | 3.84 | 14  | 13 | 0  | 0   | 0  | 68.0  | 60  | 30  | 29  | 2  | 16 | 34-0  | 51  | 8  | 1  | .244 |
| 2014    | Clinton               | 1-1   | .500  | 5.23 | 13  | 0  | 0  | 0   | 1  | 20.2  | 16  | 12  | 12  | 1  | 2  | 14-0  | 23  | 4  | 0  | .232 |
| 2015    | Clinton               | 1-4   | .200  | 6.97 | 22  | 0  | 0  | 0   | 0  | 31.0  | 35  | 32  | 24  | 2  | 4  | 20-0  | 22  | 9  | 0  | .287 |
| 2016    | Bakersfield           | 1-0   | 1.000 | 2.84 | 34  | 0  | 0  | 0   | 8  | 44.1  | 37  | 19  | 14  | 1  | 2  | 18-0  | 53  | 9  | 0  | .222 |
| 2017    | Arkansas              | 2-3   | .400  | 3.72 | 29  | 0  | 0  | 0   | 2  | 36.1  | 30  | 18  | 15  | 1  | 2  | 15-0  | 35  | 4  | 1  | .224 |
|         | SEATTLE               | 0-0   | _     | 0.00 | 1   | 0  | 0  | 0   | 0  | 1.0   | 0   | 0   | 0   | 0  | 0  | 0-0   | 1   | 0  | 0  | .000 |
|         | Tacoma                | 0-1   | .000  | 4.58 | 12  | 0  | 0  | 0   | 2  | 17.2  | 18  | 9   | 9   | 1  | 1  | 7-0   | 11  | 8  | 1  | .261 |
| MINOR T | OTALS                 | 14-19 | .424  | 4.58 | 149 | 28 | 0  | 0   | 13 | 291.0 | 283 | 171 | 148 | 10 | 40 | 147-2 | 238 | 62 | 4  | .259 |
| MLB TOT | ALS                   | 0-0   | -     | 0.00 | 1   | 0  | 0  | 0   | 0  | 1.0   | 0   | 0   | 0   | 0  | 0  | 0-0   | 1   | 0  | 0  | .000 |



# CHRIS VOLSTAD | RHP





Given Name: Christopher Kenneth Volstad Bats: Right Throws: Right Height: 6-8 Weight: 235 Opening Day Age: 31 (September 23, 1986) Birthplace/Residence: Palm Beach Gardens, FL | Juno Beach, Fla. First Pro Contract: Florida Marlins, selected in the 1st round, June 2005 First-Year Player Draft. Sox Acquisition: Signed as a free agent, March 17, 2016. Major League Service: Five years, 115 days

#### 2017 SEASON

Spent the entire season with Class AAA Charlotte before joining the White Sox active roster in September.

Went 1-0 with a 1.08 ERA in four releif outings for White Sox.

#### 2016 SEASON

Spent the entire season with Class AAA Charlotte ... tied for the team lead with eight wins and two complete games and ranked second with 84 strikeouts.

## 2015 SEASON

2014 SEASON

Led Class AAA Indianapolis in wins (11), IP (155.2) and strikeouts (97).

Appeared in seven games with Class AAA Salt Lake ... made 17 starts with Doosan of the Korean Baseball Organization.

#### MAJOR LEAGUE HIGHLIGHTS

2010: Recorded his second career complete game on 5/1 vs. Washington (1 ER/9.0 IP) ... tossed his second career shutout and third complete game on 9/20 vs. St. Louis ... his two complete games ranked sixth in the National League ... went 6-0 with a 3.75 ERA (21 ER/50.1 IP) over his last eight starts.
 2009: Recorded his first career complete-game shutout on 7/8 against San Francisco, giving up five hits while striking out six.

2008: Made his major-league debut with Florida on 7/6 at Colorado, earning his first win after tossing 2.0 scoreless IP in relief ... made his first career start on 7/11 at Los Angeles-NL (W; 1 ER/8.2 IP) ... recorded his first career strikeout (Matt Kemp) in the first inning ... was named Marlins Rookie of the Year.

#### MISCELLANEOUS/PERSONAL

Graduated from Palm Beach Gardens (Fla.) High School in 2005.

|         |                |         |       |       |     |     |    | CA  | REE | R PLAYI | NG REC | ORD |     |    |    |        |     |    |    |      |
|---------|----------------|---------|-------|-------|-----|-----|----|-----|-----|---------|--------|-----|-----|----|----|--------|-----|----|----|------|
| YEAR    | CLUB           | W-L     | PCT   | ERA   | G   | GS  | CG | SHO | sv  | IP      | н      | R   | ER  | HR | HB | BB-I   | SO  | WP | BK | AVG  |
| 2005    | Jamestown      | 3-2     | .600  | 2.13  | 7   | 7   | 0  | 0   | 0   | 38.0    | 43     | 19  | 9   | 0  | 3  | 11-0   | 29  | 2  | 1  | .279 |
|         | GCL Marlins    | 1-1     | .500  | 2.33  | 6   | 6   | 0  | 0   | 0   | 27.0    | 25     | 14  | 7   | 1  | 2  | 4-0    | 26  | 1  | 0  | .243 |
| 2006    | Greensboro     | 11-8    | .579  | 3.08  | 26  | 26  | 0  | 0   | 0   | 152.0   | 161    | 73  | 52  | 12 | 6  | 36-1   | 99  | 6  | 0  | .275 |
| 2007    | Carolina       | 4-2     | .667  | 3.16  | 7   | 7   | 0  | 0   | 0   | 42.2    | 41     | 19  | 15  | 4  | 1  | 10-0   | 25  | 3  | 0  | .252 |
|         | Jupiter        | 8-9     | .471  | 4.50  | 21  | 20  | 2  | 1   | 0   | 126.0   | 152    | 76  | 63  | 8  | 6  | 37-1   | 93  | 9  | 0  | .293 |
| 2008    | Carolina       | 4-4     | .500  | 3.36  | 15  | 15  | 1  | 0   | 0   | 91.0    | 86     | 37  | 34  | 0  | 2  | 30-3   | 56  | 3  | 0  | .251 |
|         | FLORIDA        | 6-4     | .600  | 2.88  | 15  | 14  | 0  | 0   | 0   | 84.1    | 76     | 30  | 27  | 3  | 5  | 36-4   | 52  | 0  | 0  | .240 |
| 2009    | New Orleans    | 0-1     | .000  | 6.75  | 1   | 1   | 0  | 0   | 0   | 4.0     | 5      | 3   | 3   | 2  | 0  | 2-0    | 7   | 0  | 0  | .333 |
|         | FLORIDA        | 9-13    | .409  | 5.21  | 29  | 29  | 1  | 1   | 0   | 159.0   | 169    | 100 | 92  | 29 | 3  | 59-3   | 107 | 8  | 0  | .278 |
| 2010    | New Orleans    | 1-0     | 1.000 | 3.18  | 3   | 3   | 0  | 0   | 0   | 17.0    | 13     | 6   | 6   | 1  | 0  | 9-0    | 13  | 0  | 0  | .217 |
|         | FLORIDA        | 12-9    | .571  | 4.58  | 30  | 30  | 2  | 1   | 0   | 175.0   | 187    | 94  | 89  | 17 | 8  | 60-5   | 102 | 8  | 1  | .277 |
| 2011    | New Orleans    | 1-1     | .500  | 4.42  | 3   | 3   | 1  | 1   | 0   | 18.1    | 20     | 9   | 9   | 1  | 0  | 9-0    | 14  | 1  | 0  | .290 |
|         | FLORIDA        | 5-13    | .278  | 4.89  | 29  | 29  | 0  | 0   | 0   | 165.2   | 187    | 96  | 90  | 23 | 1  | 49-6   | 117 | 2  | 1  | .289 |
| 2012    | CHICAGO-NL     | 3-12    | .200  | 6.31  | 21  | 21  | 0  | 0   | 0   | 111.1   | 137    | 81  | 78  | 16 | 3  | 43-4   | 61  | 2  | 1  | .306 |
|         | lowa           | 3-5     | .375  | 5.17  | 12  | 12  | 0  | 0   | 0   | 71.1    | 86     | 48  | 41  | 7  | 4  | 19-0   | 52  | 0  | 2  | .296 |
| 2013    | COLORADO       | 0-0     | .000  | 10.80 | 6   | 0   | 0  | 0   | 0   | 8.1     | 19     | 10  | 10  | 1  | 2  | 1-0    | 3   | 0  | 0  | .432 |
|         | Colorado Sprir | ngs 7-6 | .538  | 4.58  | 23  | 22  | 2  | 0   | 0   | 127.2   | 156    | 68  | 65  | 12 | 2  | 44-1   | 57  | 7  | 0  | .308 |
| 2014    | Salt Lake      | 2-1     | .667  | 6.18  | 7   | 7   | 0  | 0   | 0   | 39.1    | 48     | 28  | 27  | 7  | 1  | 12-0   | 24  | 0  | 0  | .298 |
| 2015    | Indianapolis   | 11-7    | .611  | 3.18  | 27  | 25  | 0  | 0   | 0   | 155.2   | 159    | 61  | 55  | 3  | 9  | 43-3   | 97  | 6  | 0  | .269 |
|         | PITTSBURGH     | 0-0     | .000  | 0.00  | 1   | 0   | 0  | 0   | 0   | 2.0     | 2      | 0   | 0   | 0  | 0  | 0-0    | 0   | 0  | 0  | .286 |
| 2016    | Charlotte      | 8-11    | .421  | 4.79  | 29  | 27  | 2  | 0   | 0   | 176.2   | 193    | 100 | 94  | 16 | 5  | 34-0   | 84  | 3  | 0  | .279 |
| 2017    | Charlotte      | 3-10    | .231  | 5.57  | 27  | 18  | 2  | 0   | 1   | 118.0   | 161    | 82  | 73  | 12 | 4  | 23-0   | 71  | 6  | 0  | .332 |
|         | WHITE SOX      | 1-2     | .333  | 4.66  | 6   | 2   | 0  | 0   | 0   | 19.1    | 16     | 11  | 10  | 4  | 1  | 5-0    | 10  | 0  | 0  | .232 |
| MINOR T | OTALS          | 67-68   | .496  | 4.13  | 214 | 199 | 10 | 2   | 1   | 1204.2  | 1349   | 643 | 553 | 86 | 45 | 323-9  | 747 | 45 | 3  | .285 |
| MLB TOT | ALS            | 36-53   | .404  | 4.92  | 137 | 125 | 3  | 2   | 0   | 725.0   | 793    | 422 | 396 | 93 | 23 | 253-22 | 452 | 20 | 3  | .282 |



# CONNOR WALSH | RHP



Given Name: Connor Griscom Walsh

Bats: Left Height: 6-2

Opening Day Age: 25 (October 18, 1992)

Birthplace/Residence: Wayne, Pa. | Berwyn, Pa.

First Pro Contract: White Sox

Sox Acquisition: Selected in the 12th round, June 2014 First-Year Player Draft. Major League Service Entering 2017: None

Contract Status: Signed through 2018.

## 2017 SEASON

Throws: Right

**Weight: 185** 

Promoted to Triple-A Charlotte for the first time 7/28. Was 1-0 with a 0.55 ERA (1 ER/16.1 IP) over his last 10 AA outings w/ 5 BB & 21 SO.

Went 2-2 with a 3.19 ERA (15 ER/42.1 IP) through 27 games with AA Birmingham prior to his promotion. Held opponents to a .166 AVG.

With AA Birmingham, 0.93 ERA during the month of June (6 G, 9.2 IP), 0.00 ERA through July (8 G 12.0 IP).

## 2016 SEASON

Went a combined 2-2 with a 4.10 ERA (19 ER/48.1 IP) and 51 strikeouts in 32 appearances w/ the AZL White Sox, Class A Winston-Salem and Class AA Birmingham.

## 2015 SEASON

Held left-handed hitters to a .195 (15-77) average and righties to a .205 (24-117) mark at Class A Kannapolis ... averaged 13.4 strikeouts per 9.0 IP.

#### 2014 SEASON

Went 2-1 with a 4.33 ERA (13 ER/27.0 IP), two saves and 29 strikeouts over 19 appearances between Advanced Rookie Great Falls and Kannapolis.
 Averaged 9.7 strikeouts per 9.0 IP (29 SO/27.0 IP).

## MISCELLANEOUS/PERSONAL

Attended the University of Cincinnati ... was named American Athletic Conference Pitcher of the Week for 4/22-28.

Graduated in 2011 from Radnor (Pa.) High School ... lettered in baseball and basketball.

|        | CAREER PLAYING RECORD (ENTERING 2017) |     |       |      |     |    |    |     |    |       |     |    |    |    |    |       |     |    |    |      |
|--------|---------------------------------------|-----|-------|------|-----|----|----|-----|----|-------|-----|----|----|----|----|-------|-----|----|----|------|
| YEAR   | CLUB                                  | W-L | PCT   | ERA  | G   | GS | CG | SHO | sv | IP    | н   | R  | ER | HR | HB | BB-I  | SO  | WP | BK | AVG  |
| 2014   | Great Falls                           | 1-1 | .500  | 2.66 | 15  | 0  | 0  | 0   | 2  | 20.1  | 15  | 8  | 6  | 0  | 1  | 14-0  | 23  | 3  | 0  | .200 |
|        | Kannapolis                            | 1-0 | 1.000 | 9.45 | 4   | 0  | 0  | 0   | 0  | 6.2   | 10  | 7  | 7  | 0  | 0  | 2-0   | 6   | 0  | 0  | .357 |
| 2015   | Kannapolis                            | 2-3 | .40   | 4.92 | 29  | 0  | 0  | 0   | 0  | 53.0  | 39  | 34 | 29 | 3  | 7  | 44-0  | 79  | 9  | 0  | .201 |
| 2016   | AZL White Sox                         | 0-0 | _     | 0.00 | 1   | 0  | 0  | 0   | 0  | 1.0   | 0   | 0  | 0  | 0  | 0  | 0-0   | 3   | 0  | 0  | .000 |
|        | Winston-Salem                         | 2-2 | .500  | 3.40 | 25  | 0  | 0  | 0   | 5  | 39.2  | 28  | 17 | 15 | 1  | 1  | 19-0  | 41  | 4  | 0  | .207 |
|        | Birmingham                            | 0-0 | _     | 4.70 | 6   | 0  | 0  | 0   | 0  | 7.2   | 7   | 5  | 4  | 0  | 1  | 5-0   | 7   | 1  | 0  | .233 |
| 2017   | Birmingham                            | 2-2 | .500  | 3.19 | 27  | 0  | 0  | 0   | 3  | 42.1  | 24  | 18 | 15 | 1  | 2  | 27-2  | 50  | 8  | 1  | .166 |
|        | Charlotte                             | 1-1 | .500  | 3.86 | 12  | 0  | 0  | 0   | 0  | 14.0  | 16  | 6  | 6  | 0  | 1  | 6-0   | 13  | 1  | 0  | .308 |
| MINORS | TOTALS                                | 9-9 | .500  | 4.00 | 119 | 0  | 0  | 0   | 10 | 184.2 | 139 | 95 | 82 | 5  | 13 | 117-2 | 222 | 26 | 1  | .210 |



# WHITE SOX ORGANIZATION





# WHITE SOX DIRECTORY



Chicago White Sox 333 West 35th Street Chicago, Illinois 60616 Phone: (312) 674-1000 Fax: (312) 674-5116 www.whitesox.com

| I Culli VIIIOCI J         | erneage, minere evere                    |                   |                            |
|---------------------------|--|-------------------|----------------------------|
| Chairman                  |  |                   | Jerry Reinsdorf            |
| Senior Executive Vice P   | resident                                 |                   | Howard Pizer               |
| Executive Vice Presiden   | t  |                   | Ken Williams               |
| Sr. Vice President, Gene  | eral Manager                             |                   | Rick Hahn                  |
| Sr. Vice President, Admi  | nistration                               |                   | Tim Buzard                 |
|                           | um Operations                            |                   |                            |
|                           | d Marketing                              |                   |                            |
| Sr. Vice President, Com   | munications                              |                   | Scott Reifert              |
| Vice President, General   | Counsel                                  |                   | John Corvino               |
| Vice President/Assistant  | General Manager                          |                   | Buddy Bell                 |
| Vice President, Human F   | Resources and Risk Management            |                   | Moira Foy                  |
| Vice President, Community | Relations/Executive Director, Chicago Wh | ite Sox Charities | Christine O'Reilly-Riordan |
| Vice President, Finance   |  |                   | Bill Waters                |
| Secretary                 |  |                   | Adam Klein                 |
| General Counsel           |  |                   | Allan Muchin               |
|                           |  |                   |                            |

## **Baseball Operations**

**Team Officers** 

| Assistant General Manager                            | Jeremy Haber    |
|--|-----------------|
| Senior Director of Baseball Operations               | Dan Fabian      |
| Director of Team Travel                              | Ed Cassin       |
| Special Assistant to the Chairman                    |                 |
| Special Assistants to the Senior VP/General Manager  |                 |
| Major League Advance Scout/Special Instructor        | Bryan Little    |
| Executive Assistant to the Senior VP/General Manager | Nancy Nesnidal  |
| Director of Baseball Operations                      |                 |
| Director of Baseball Analytics                       |                 |
| Technical Video Coordinator                          |                 |
| Baseball Video Coordinator                           |                 |
| Coordinator of Baseball Information                  |                 |
| Director of Player Development                       |                 |
| Senior Director of Minor League Operations           |                 |
| Director of Amateur Scouting                         |                 |
| Senior Advisor to Scouting Operations                |                 |
| Advisor to the Baseball Department                   |                 |
| Director of Arizona Facilities                       | Joe Lachcik     |
| Senior Coordinator of Minor League Administration    | Kathy Potoski   |
| Coordinator of Latin American Operations             |                 |
| Minor League Clubhouse and Equipment Manager         | Dan Flood       |
| Minor League Assistant Clubhouse Manager             | Bryant Biasotti |
|  |                 |

## **Media Relations**

| Senior Director of Media Relations           | Bob Beghtol |
|--|-------------|
| Assistant Director of Media Relations        | Ray Garcia  |
| Manager of Spanish Communications/Translator | Billy Russo |
| Coordinator of Media Relations               | Joe Roti    |
| Coordinator of Media Services                |             |
| Team Photographer                            |             |

## Field Staff

| Manager<br>Pitching Coach              | Rick Renteria  |
|--|----------------|
| Hitting Coach                          | Todd Steverson |
| Assistant Hitting Coach<br>Bench Coach | Greg Sparks    |
| Bench Coach                            | Joe McĖwing    |
| First Base Coach                       | Daryl Boston   |
| Third Base Coach                       | Nick Capra     |
| Bullpen Coach                          | Curt Hasler    |
| Bullpen Catcher                        | Mark Salas     |



# WHITE SOX 40-MAN ROSTER



|    |                       |     |       |     | As of April 5, 2018 |
|----|-----------------------|-----|-------|-----|---------------------|
| #  | Pitchers              | B-T | Ht    | Wt  | DOB                 |
| 70 | Luis Avilan           | L/L | 6'2"  | 225 | Jul 19, 1989        |
| 39 | Aaron Bummer          | L/L | 6'3"  | 200 | Sep 21, 1993        |
| 49 | Ian Clarkin           | L/L | 6'2"  | 215 | Feb. 14,1995        |
| 43 | Danny Farquhar        | R/R | 5'9"  | 185 | Feb 17, 1987        |
| 57 | Jace Fry              | L/L | 6'1"  | 190 | Jul 9, 1993         |
| 51 | Carson Fulmer         | R/R | 6'0"  | 195 | Dec 13, 1993        |
| 27 | Lucas Giolito         | R/R | 6'6"  | 255 | Jul 14, 1994        |
| 58 | Miguel Gonzalez       | R/R | 6'1"  | 170 | May 27, 1984        |
| 45 | Gregory Infante       | R/R | 6'2"  | 215 | Jul 10, 1987        |
| 65 | Nate Jones            | R/R | 6'5"  | 220 | Jan 28, 1986        |
| 40 | Reynaldo Lopez        | R/R | 6'0"  | 185 | Jan 4, 1994         |
| 37 | Juan Minaya           | R/R | 6'4"  | 210 | Sep 18, 1990        |
| —  | Ricardo Pinto         | R/R | 6'0"  | 165 | Jan 20, 1994        |
| 55 | Carlos Rodon          | L/L | 6'3"  | 235 | Dec 10, 1992        |
| 53 | Hector Santiago       | R/L | 6'0"  | 215 | Dec 16, 1987        |
| 33 | James Shields         | R/R | 6'3"  | 215 | Dec 20, 1981        |
| 48 | Joakim Soria          | R/R | 6'3"  | 200 | May 18, 1984        |
| 50 | Thyago Vieira         | R/R | 6'2"  | 210 | Jul 1, 1993         |
| #  | Catchers              | B-T | Ht    | Wt  | DOB                 |
| 53 | Wellington Castillo   | R/R | 5'10" | 220 | Apr 24, 1987        |
| 38 | Omar Narvaez          | L/R | 5'11" | 215 | Feb 10, 1992        |
| 36 | Kevan Smith           | R/R | 6'4"  | 230 | Jun 28, 1988        |
|    | Infielders            | B-T | Ht    | Wt  | DOB                 |
| 79 | Jose Abreu            | R/R | 6'3"  | 255 | Jan 29, 1987        |
| 7  | Tim Anderson          | R/R | 6'1"  | 185 | Jun 23, 1993        |
| 62 | Casey Gillaspie       | S/L | 6'4"  | 240 | Jan 25, 1993        |
| 10 | Yoan Moncada          | S/R | 6'2"  | 205 | May 27, 1995        |
| 71 | Jose Rondon           | R/R | 6'1"  | 195 | Mar 3, 1994         |
| 20 | Tyler Saladino        | R/R | 6'0"  | 200 | Jul 20, 1989        |
| 5  | Yolmer Sanchez        | S/R | 5'11" | 185 | Jun 29, 1992        |
| #  | Outfielders           | B-T | Ht    | Wt  | DOB                 |
| 77 | Micker Adolfo         | R/R | 6'3"  | 200 | Sep 11, 1996        |
| 73 | Luis Alexander Basabe | S/R | 6'0"  | 160 | Aug 26, 1996        |
| 49 | Ryan Cordell          | R/R | 6'4"  | 195 | Mar 31, 1992        |
| 30 | Nicky Delmonico       | L/R | 6'2"  | 230 | Jul 12, 1992        |
| 15 | Adam Engel            | R/R | 6'2"  | 210 | Dec 9, 1991         |
| 26 | Avisail Garcia        | R/R | 6'4"  | 240 | Jun 12, 1991        |
| 28 | Leury Garcia          | S/R | 5'8"  | 170 | Mar 18, 1991        |
| 74 | Eloy Jimenez          | R/R | 6'4"  | 205 | Nov 27, 1996        |
| 63 | Daniel Palka          | L/L | 6'2"  | 220 | Oct 28, 1991        |
| 22 | Charlie Tilson        | L/L | 5'11" | 195 | Dec 2, 1992         |
| #  | Designated Hitters    | B/T | Ht    | Wt  | DOB                 |
| 24 | Matt Davidson         | R/R | 6'3"  | 230 | Mar 26, 1991        |



# WHITE SOX TOP 30 PROSPECTS

| Rank   | Name                  | Position | 2017 rank* | Notable   |
|--------|-----------------------|----------|------------|---|
| 1.     | Eloy Jimenez          | OF       | 1st (CHC)  | Acquired from Cubs in the Jose Quintana trade in '17. BA's no. 4 overall prospect     |
| 2.     | Michael Kopech        | RHP      | 5th        | Posted a 2.87 ERA and a 11.7 K/9 in 22 starts in '17. BA's no. 11 overall prospect    |
| 3.     | Alec Hansen           | RHP      | 10th       | Struck out 174 batters in 24 starts between HiA Winston-Salem and LoA Kannapolis      |
| 4.     | Luis Robert           | OF       | NR         | 2017 internaional signee from Cuba. Hit .310 in Dominican Summer League               |
| 5.     | Dane Dunning          | RHP      | 11th       | Struck out 168 batters in 144 IP for LoA Kannapolis and HiA Winston-Salem             |
| 6.     | Zack Collins          | С        | 4th        | Posted a combined .816 OPS between HiA Winston-Salem and AA Birmingham                |
| 7.     | Jake Burger           | 3B       | Drafted    | 11th overall pick in 2017 MLB Draft out of Missouri State.                            |
| 8.     | Blake Rutherford      | OF       | 3rd (NYY)  | One of four players acquired at 2017 trade deadline from Yankees for Todd Frazier     |
| 9.     | Gavin Sheets          | 1B       | Drafted    | 2nd round pick out of Wake Forest. Posted a .711 OPS for LoA Kannapolis               |
| 10.    | Dylan Cease           | RHP      | 4th (CHC)  | Acquired from Cubs in the Jose Quintana trade in '17. Career 2.89 ERA in minors       |
| 11.    | Zack Burdi            | RHP      | NR         | Saved 7 games and struck out 51 batters in 29 appearances w/ AAA Charlotte            |
| 12.    | Spencer Adams         | RHP      | 9th        | Started 26 for AA Birmingham striking out 113 batters over 153 IP                     |
| 13.    | Carson Fulmer         | RHP      | 7th        | Made major league debut in July. Posted a 3-1 record in 7 games for White Sox         |
| 14.    | Luis Gonzalez         | OF       | Drafted    | 3rd round draft pick out of New Mexico. Posted a .717 OPS with LoA Kannapolis         |
| 15.    | A.J. Puckett          | RHP      | 5th (KC)   | Acquired at 2017 trade deadline from Kansas City for Melky Cabrera.                   |
| 16.    | Jordan Stephens       | RHP      | 12th       | Spent entirety of 2017 at AA Birmingham posting a 3.14 ERA in 16 starts               |
| 17.    | Micker Adolfo         | OF       | 24th       | Suffered season-ending hand injury after appearing in 112 games in LoA Kannapolis     |
| 18.    | Luis Alexander Basabe | OF       | 8th        | Stole 17 bases for HiA Winston-Salem before undergoing season-ending surgery          |
| 19.    | Lincoln Henzman       | RHP      | Drafted    | 4th round draft pick out of Louisville. Sported a 1.67 ERA in final collegiate season |
| 20.    | Thyago Vieira         | RHP      | 8th (SEA)  | Acquired from Mariners in offseason. Fastball has clocked 102 mph several times       |
| 21.    | Alex Call             | OF       | 15th       | Scored 24 runs in 38 games w/ LoA Kannapolis. Season limited due to injury            |
| 22.    | lan Clarkin           | LHP      | NR (NYY)   | Acquired from Yankees at 2017 trade deadline. Posted a 2.60 ERA in 86.2 IP            |
| 23.    | Ian Hamilton          | RHP      | 28th       | Appeared in 30 games for HiA Winston-Salem posting a 1.71 ERA                         |
| 24.    | Tyler Johnson         | RHP      | Drafted    | 5th round draft choice from South Carolina. Boasted a 12.1 K/9 w/ LoA Kannapolis      |
| 25.    | Jordan Guerrero       | LHP      | NR         | Started 25 games at AA Birmingham striking out 136 and tossing 2 complete games       |
| 26.    | Bernardo Flores       | LHP      | 23rd       | Earned a promotion to HiA Winston-Salem after posting an 8-4 record in LoA            |
| 27.    | Tito Polo             | OF       | NR (NYY)   | Acquired from Yankees at 2017 trade deadline. Played for Colombia in the WBC          |
| 28.    | Lenyn Sosa            | SS       | NR         | Appeared in 42 games for the Arizona White Sox posting a .688 OPS                     |
| 29.    | Seby Zavala           | С        | NR         | Batted .302 and drove in 38 runs after earning a promotion to HiA Winston-Salem       |
| 30.    | Connor Walsh          | RHP      | NR         | Made 27 appearances w/ AA Birmingham surrnedering just 1 HR in 42 IP                  |
| * Ranl | kings by Baseball Am  | nerica   |            |   |





# MISC. PROSPECT RANKINGS



## Top Prospects of the Decade

| YEAR | PLAYER, POS          | 2017 ORG.       |
|------|----------------------|-----------------|
| 2008 | Gio Gonzalez, LHP    | Nationals       |
| 2009 | Gordon Beckham, SS   | Mariners        |
| 2010 | Jared Mitchell, OF   | Atlantic League |
| 2011 | Chris Sale, LHP      | Red Sox         |
| 2012 | Addison Reed, RHP    | Red Sox         |
| 2013 | Courtney Hawkins, OF | White Sox       |
| 2014 | Jose Abreu, 1B       | White Sox       |
| 2015 | Carlos Rodon, LHP    | White Sox       |
| 2016 | Tim Anderson, SS     | White Sox       |
| 2017 | Yoan Moncada 2B/3B   | White Sox       |

## Top Draft Picks of the Decade

| YEAR | PLAYER, POS          | 2017 ORG.       |
|------|----------------------|-----------------|
| 2008 | Gordon Beckham, SS   | Mariners        |
| 2009 | Jared Mitchell, OF   | Atlantic League |
| 2010 | Chris Sale, LHP      | Red Sox         |
| 2011 | Keenyn Walker, OF    | Frontier League |
| 2012 | Courtney Hawkins, OF | White Sox       |
| 2013 | Tim Anderson, SS     | White Sox       |
| 2014 | Carlos Rodon, LHP    | White Sox       |
| 2015 | Carson Fulmer, RHP   | White Sox       |
| 2016 | Zack Collins, C      | White Sox       |
| 2017 | Jake Burger, 3B      | White Sox       |
|      |                      |                 |

## Top 10 Draft Selections in 2017

| <u>Rd (ov.)</u> | PLAYER, POS          | School             |
|-----------------|----------------------|--------------------|
| 1 (11)          | Jake Burger, 3B      | Missouri State     |
| 2 (49)          | Gavin Sheets, 1B     | Wake Forest        |
| 3 (87)          | Luis Gonzalez, OF    | New Mexico         |
| 4 (117)         | Lincoln Henzman, RHP | Louisville         |
| 5 (147)         | Tyler Johnson, RHP   | South Carolina     |
| 6 (177)         | Kade McClure, RHP    | Louisville         |
| 7 (207)         | Evan Skoug, C        | Texas Christian    |
| 8 (237)         | Sam Abbott, 1B       | Curtis Senior (WA) |
| 9 (267)         | Craig Dedelow, OF    | Indiana            |
| 10 (297)        | J.B. Olson, RHP      | Oklahoma           |

## 2018 Best Tools

Best Hitter for Average Best Power Hitter Best Strike-Zone Discipline Fastest Baserunner Best Athlete Best Fastball Best Curveball Best Slider Best Changeup Best Control Best Defensive Catcher Best Defensive Infielder Best Infield Arm Best Defensive Outfielder Best Outfield Arm

Rankings by Baseball America







# WHITE SOX FARM SYSTEM





## **Birmingham Barons**

1401 1st Avenue South, Birmingham, AL 35233

| 2017 Record             |                        |
|-------------------------|------------------------|
| Manager                 | Julio Vinas            |
| Pitching Coach          | Richard Dotson         |
| Hitting Coach           | Cole Armstrong         |
| Trainer                 | Corey Barton           |
| Strength & Conditioning | Tim Rodmaker           |
| General Manager         | Jonathan Nelson        |
| Marketing Director      | Erin O'Donnell         |
| E-Mail Address          | media@barons.com       |
| Stadium (Capacity)      | Regions Field (8,500)  |
|                         |                        |
|                         | (205) 988-3200. ext 17 |
|                         | www.barons.com         |
|                         |                        |



## **Kannapolis Intimidators**

P.O. Box 64, Kannapolis, NC 28082

|                       | Jose Bautista                  |
|-----------------------|--------------------------------|
| Hitting Coach         | Jamie Dismuke                  |
| Trainer               | Joe Geck                       |
|                       | gGoldy Simmons                 |
| General Manager       | Brian Radle                    |
| Media Contact         | Blair Jewell                   |
| E-Mail Addressbjev    | well@intimidatorsbaseball.com  |
| Stadium (Capacity) CN | /IC-North East Stadium (4,700) |
| Sox Affiliation since |                                |
|                       | (704)932-3267                  |
| Website               | www.intimidatorsbaseball.com   |

## Arizona Rookie League

| 2017 Record             |               |
|-------------------------|---------------|
| Manager                 | Ryan Newman   |
| Pitching Coach          | Felipe Lira   |
| Hitting Coach           | Gary Ward     |
| Trainer                 | Scott Johnson |
| Strength & Conditioning | Daniel Cobian |



## Winston-Salem Dash

926 Brookstown Avenue, Winston-Salem, NC 27101

| 2017 Record               |                       |
|---------------------------|-----------------------|
| Manager                   | Omar Vizquel          |
| Pitching Coach            | Matt Zaleski          |
| Hitting Coach             |                       |
| Trainer                   | Josh Fallin           |
| Strength & Conditioning   | George Timke          |
| VP of Baseball Operations |                       |
| Media Relations Manager   | Joe Weil              |
| E-Mail Address            |                       |
| Stadium (Capacity)        | BB&T Ballpark (5,500) |
| Sox Affiliation since     |                       |
| PR Telephone              | (336) 714-6874        |
| Website                   |                       |
|                           |                       |



## **Great Falls Voyagers**

1015 25th Street North, Great Falls, MT 59401

| 2017 Record             |                         |
|-------------------------|-------------------------|
| Manager                 | Tim Esmay               |
| Pitching Coach          |                         |
| Hitting Coach           | Eric Richardson         |
| Trainer                 | Hyeon Kim               |
| Strength & Conditioning | Tyler Gniadek           |
| General Manager         | Scott Reasoner          |
| PR Contact              | Scott Reasoner          |
| E-Mail Address          | scott@gfvoyagers.com    |
| Stadium (Capacity)      | Centene Stadium (4,201) |
| Sox Affiliation since   |                         |
| PR Telephone            | (406) 452-5311          |
| Website                 | www.gfvoyagers.com      |

## **Dominican Academy**

| Academy Supervisor | Ever Magallanes |
|--------------------|-----------------|
| Manager            |                 |
| Pitching Coach     |                 |
| Hitting Coach      |                 |
| Field Coordinator  | Guillermo Reyes |
| Catching Coach     | Angel Rosario   |
| Outfield Coach     |                 |
| Trainer            | Jose Del Villar |
| Conditioning       | Pedro Gomez     |



# INTERNATIONAL LEAGUE







# **INTERNATIONAL LEAGUE INFO**





## HISTORY

Professional baseball was still in its early stages when the International League was founded in 1884 and despite numerous name changes, the IL has gone on to achieve the longest continual history of any minor league. "International League" was first used during the circuit's third year of operation. Although other titles were tried in later seasons, the league returned again and again to "International League," which has remained the official title since 1920. The Charlotte Knights have been a member of the International League since 1993. The franchise has won two Governors' Cup Championships (1993,1999).

## INTERNATIONAL LEAGUE OFFICE

55 SOUTH HIGH STREET SUITE 202 **DUBLIN, OH 43017** PHONE: (614) 791-9300 FAX: (614) 791-9009 www.ILBaseball.com

PRESIDENT/TREASURER: VICE PRESIDENT LEAGUE ADMINISTRATOR CORPORATE SECRETARY OFFICE MANAGER YEARS ACTIVE NUMBER OF GAMES **ROSTER LIMIT** 

Randy A. Mobley Ken Young Chris Sprague Max Schumacher Gretchen Addison 1884-Present 144 25

2018 TRIPLE-A ALL-STAR GAME

2018 GILDAN TRIPLE-A

NATIONAL CHAMPIONSHIP GAME

July 11, 2018 Huntington Park | Columbus, OH September 18, 2018 Huntington Park | Columbus, OH

## 2017 INTERNATIONAL LEAGUE STANDINGS

86

80

80

67

65

54

| # Durham  |  |
|-----------|--|
| Gwinnett  |  |
| Norfolk   |  |
| Charlotte |  |

SOUTH 86 55 71 71 66 76 61 71

NORTH # Scranton/WB & Lehigh Valley Rochester Pawtucket Buffalo Syracuse

55 \_ 62 6.5 62 6.5 75 19.5 76 21.0 87 32.0

WEST # Indianapolis 79 63 Columbus 71 71 8.0 Toledo 70 71 8.5 23.0 Louisville 56 86

# Division Winner | & Wild Card Winner

Round 1. North/Wild Card

G1: Lehigh Valley 6, Scranton/WB 5

G2: Scranton/WB 4, Lehigh Valley 2

G3: Scranton/WB 6, Lehigh Valley 1

G4: Scranton/WB 1, Lehigh Valley 0 Scranton/WB wins series 3-1

## 2017 GOVERNORS' CUP PLAYOFFS

Round 1. South/West G1: Durham 10, Indianaplois, 3 G2: Durham 2, Indianaplois 0 G3: Indianapolis 5, Durham 0 G4: Durham 4, Indianapolis 3

15.0

21.0

32.0

Durham wins series 3-1

Championship Series (Best-of-Five)

G1: Durham 6, Scranton/WB 0 G2: Scranton/WB 4, Durham 0

G3:Durham 6, Scranton/WB 2

G4:Durham 6, Scranton/WB 4

Durham wins IL Governors' Cup Championship, 3-1



# **INTERNATIONAL LEAGUE INFO**



## 2017 IL POSTSEASON ALL-STAR TEAM

## POSITION

Catcher First Base Second Base Shortstop Third Base Outfield Outfield Outfield **Designated Hitter** Utility Player Starting Pitcher Relief Pitcher

MOST VALUABLE PLAYER:

MOST VALUABLE PITCHER: Steven Brault, IND

**PLAYER** Mitch Garver **Rhys Hoskins Ozzie Albies** Tyler Wade Yandy Diaz Bryce Brentz **Rusney Castillo** Zack Granite Pedro Alvarez Ronny Rodriguez Steven Brault Pedro Beato

Rhys Hoskins, LHV

## TEAM

Rochester Lehigh Valley Gwinnett Scranton/WB Columbus Pawtucket Pawtucket Rochester Norfolk Columbus Indianapolis Lehigh Valley

## 2017 STATS

.291 AVG, 17 HR, 45 RBI in 88 G .284 AVG, 29 HR, 91 RBI in 115 G .285 AVG, 9 HR, 41 RBI in 97 G .310 AVG, 7 HR, 31 RBI in 85 G .350 AVG, 5 HR, 33 RBI in 85 G .271 AVG, 31 HR, 85 RBI in 120 G .314 AVG, 15 HR, 43 RBI in 87 G .338 AVG, 5 HR, 29 RBI in 71 G .239 AVG, 26 HR, 89 RBI in 138 G .291 AVG, 17 HR, 64 RBI in 117 G 10-5, 1.94 ERA in 20 GS 1-3, 2.75 ERA, 33 SV in 52 G

## 2017 ATTENDANCE

| ROOKIE OF THE YI<br>MANAGER OF THE |              | Rhys Hoskins, LH<br>Al Pedrique, SWB | /                    | TOTAL OPE            |          | AVG   |
|------------------------------------|--------------|--------------------------------------|----------------------|----------------------|----------|-------|
| EXECUTIVE OF TH                    |              | Josh Olerud, SWB                     |                      | Indianapoli          |          | 0.450 |
|                                    |              |                                      |                      | 641,141              | 70       | 9,159 |
| 2017                               | IL PLAY      | YERS-OF-THE                          | E-WEEK               | Charlotte            | ~~       | 0.400 |
|                                    | BATTERS-0    | DF-THE-WEEK                          | PITCHERS-OF-THE-WEEK | 628,526              | 69       | 9,109 |
| APR 6-16                           | Lane Adams   | s, GWN                               | Mike Clevinger, COL  | Columbus<br>616,059  | 68       | 9,060 |
| APR 17-23                          | Juan Perez,  | LOU                                  | Lucas Sims, GWN      | Lehigh Vall          |          | 3,000 |
| APR 24-30                          | Dustin Fowl  | er, SWB                              | Jose Berrios, ROC    | 555,146              | су<br>65 | 8,541 |
| MAY 1-7                            | Yoan Monc    | ada, CHA                             | Brian Johnson, PAW   | Buffalo              |          | 0,011 |
| MAY 8-14                           | Dylan Coze   | ns, LHV                              | Yonny Chirinos, DUR  | 526,574              | 65       | 8,101 |
| MAY 15-21                          | Jason Roge   | ers, IND                             | Steven Brault, IND   | Durham               |          |       |
| MAY 22-28                          | Nick William | ns, LHV                              | Lucas Giolito, CHA   | 547,841              | 71       | 7,716 |
| MAY 29-JUNE 4                      | Jason Leble  | ebijian, BUF                         | Drew VerHagen, TOL   | Toledo               |          |       |
| JUN 5-11                           | Richie Shaff | fer, COL                             | Nik Turley, ROC      | 533,014              | 70       | 7,614 |
| JUN 12-18                          | Bryce Brent  | z, PAW                               | Shawn Morimando, COL | Louisville           | <u></u>  | 0.000 |
| JUN 19-25                          | Casey Gillas | spie, DUR                            | Ryan Yarbrough, NOR  | 467,024              | 68       | 6,868 |
| JUN 26-JUL 2                       | Bryce Brent  | z, PAW                               | Shawn Morimando, COL | Rochester<br>445,581 | 68       | 6,553 |
| JUL 3-9                            | Mitch Garve  | er, PAW                              | Yonny Chirinos, DUR  | Scranton/W           |          | 0,000 |
| JUL 10-16                          | Joey Terdos  | lavich, IND                          | Andrew Albers, GWN   | 439,412              | 68       | 6,462 |
| JUL 17-23                          | Jake Cave,   |                                      | Aaron Slegers, ROC   | Pawtucket            |          | ,     |
| JUL 24-30                          | Billy McKinn | ney, SWB                             | Tyler Glasnow, IND   | 409,960              | 64       | 6,406 |
| JUL 31-AUG 6                       | Neftali Soto | , SYR                                | Ryan Yarbrough, DUR  | Norfolk              |          |       |
| AUG 7-13                           | Rymer Liria  | ano, CHA                             | Steven Brault, IND   | 359,263              | 66       | 5,443 |
| AUG 14-20                          | Ronald Acu   | na, GWN                              | Alec Asher, NOR      | Syracuse             |          |       |
| AUG 21-27                          | Eric Weiss,  | IND                                  | Artie Lewicki, TOL   | 292,054              | 63       | 4,636 |
| AUG 28-SEP 4                       | Luis Sardina | as, NOR                              | Manny Barreda, GWN   | Gwinnett<br>210,075  | 67       | 3,135 |



# IL TEAM RANKINGS



|                      | 0.01  |        |          |      | NT <u></u> |             | T TT- |       | ) ( <del>] ]</del> |        |     |      |     |    |
|----------------------|-------|--------|----------|------|------------|-------------|-------|-------|--------------------|--------|-----|------|-----|----|
|                      | 201   | 7 INTI | ERNA     | СПО  | NAL        | LEAG        | UΕ    | ТЕА   | MH                 | TTTI   | NG  |      |     |    |
| TEAM BATTING         | AVG   | G      | AB       | R    | н          | тв          | 2B    | 3B    | HR                 | RBI    | BB  | SO   | SB  | CS |
| Scranton/WB          | .272  | 141    | 4737     | 664  | 1290       | 2093        | 272   | 36    | 153                | 629    | 426 | 1104 | 93  | 36 |
| Indianapolis         | .268  | 142    | 4794     | 647  | 1283       | 1983        | 279   | 27    | 104                | 607    | 441 | 1065 | 101 | 41 |
| Rochester            | .261  | 142    | 4689     | 587  | 1226       | 1846        | 259   | 26    | 103                | 541    | 435 | 1009 | 51  | 33 |
| Louisville           | .259  | 142    | 4831     | 541  | 1253       | 1812        | 238   | 30    | 87                 | 510    | 419 | 995  | 92  | 61 |
| Pawtucket            | .258  | 142    | 4758     | 590  | 1229       | 1888        | 216   | 16    | 137                | 552    | 381 | 1094 | 58  | 34 |
| Durham               | .258  | 142    | 4850     | 643  | 1251       | 1908        | 272   | 26    | 111                | 599    | 458 | 1161 | 131 | 50 |
| Gwinnett             | .257  | 142    | 4717     | 634  | 1211       | 1847        | 219   | 33    | 117                | 581    | 483 | 1258 | 106 | 35 |
| Columbus             | .256  | 142    | 4773     | 635  | 1224       | 1945        | 226   | 21    | 151                | 603    | 499 | 1297 | 84  | 36 |
| Norfolk              | .254  | 142    | 4805     | 591  | 1222       | 1926        | 265   | 32    | 125                | 555    | 425 | 1175 | 51  | 23 |
| Toledo               | .253  | 141    | 4736     | 541  | 1196       | 1761        | 238   | 24    | 93                 | 515    | 423 | 8066 | 83  | 50 |
| Syracuse             | .251  | 141    | 4578     | 555  | 1151       | 1725        | 222   | 11    | 110                | 527    | 407 | 977  | 44  | 25 |
| Charlotte            | .250  | 142    | 4637     | 614  | 1157       | 1828        | 195   | 25    | 142                | 574    | 513 | 1204 | 95  | 42 |
| Lehigh Valley        | .249  | 142    | 4658     | 624  | 1158       | 1893        | 217   | 31    | 152                | 585    | 449 | 1242 | 64  | 30 |
| Buffalo              | .247  | 141    | 4548     | 544  | 1123       | 1652        | 239   | 28    | 78                 | 507    | 462 | 1032 | 143 | 52 |
|                      | 2017  |        |          |      | τ Α Τ Τ    |             |       |       | יזת א              | тош    | NIC |      |     |    |
|                      | 2017  | INTE   | KNA      |      | NALL       | 'EAG        | UE.   | I EA. | M PI               | ICHI   | NG  |      |     |    |
| <b>TEAM PITCHING</b> | W-L   | ERA    | CC       | G SH | 10 SV      | и н         | 1     | R     | ER                 | HR     |     | BB   | SO  |    |
| Scranton/WB          | 86-56 | 3.33   | 2        | 13   | 37         | <b>7</b> 10 | 79 !  | 521   | 454                | 101    |     | 382  | 124 | 9  |
| Durham               | 86-56 | 3.37   | 1        | 18   | 42         | 2 10        | 99 !  | 524   | 476                | 126    |     | 417  | 142 | 1  |
| Rochester            | 80-62 | 3.39   | 4        | 10   | 42         | 2 11        | 74 :  | 507   | 462                | 102    |     | 350  | 112 | 8  |
| Indianapolis         | 79-63 | 3.48   | 3        | 10   | 39         | ) 11        | 63 క  | 529   | 482                | 103    |     | 453  | 114 | 2  |
| Buffalo              | 65-76 | 3.58   | 3        | 12   | 35         | 5 11        | 77 !  | 535   | 481                | 102    |     | 421  | 993 |    |
| Lehigh Valley        | 80-62 | 3.72   | 5        | 15   | 44         | l 11        | 67 !  | 578   | 506                | 111    |     | 410  | 102 | 2  |
| Pawtucket            | 67-75 | 3.84   | 6        | 18   | 30         | ) 11        | 09 !  | 562   | 524                | 140    |     | 454  | 110 | 1  |
| Toledo               | 70-71 | 3.89   | 2        | 9    | 42         | 2 12        | 63 !  | 595   | 540                | 101    |     | 478  | 110 | 1  |
| Gwinnett             | 71-71 | 4.02   | 5        | 12   | 32         | 2 11        | 87 6  | 606   | 550                | 105    |     | 470  | 118 | 4  |
| Norfolk              | 66-76 | 4.14   | 2        | 8    | 32         | 2 12        | 97 (  | 639   | 571                | 111    |     | 450  | 102 | 8  |
| Columbus             | 71-71 | 4.33   | 6        | 12   | 38         | 3 12        | 89 (  | 644   | 600                | 152    |     | 486  | 107 | 4  |
| Louisville           | 56-86 | 4.56   | 4        | 6    | 29         | ) 13        | 57 7  | 731   | 636                | 124    |     | 521  | 112 | 9  |
| Charlotte            | 61-81 | 4.79   | 5        | 2    | 31         | 12          | 98    | 730   | 647                | 148    |     | 475  | 109 | 0  |
| Syracuse             | 54-87 | 5.03   | 3        | 5    | 29         | 9 13        | 15    | 709   | 664                | 137    |     | 454  | 101 | 7  |
|                      | 2017  | 7 INTE | DNA      | TIOI | νατ τ      | FAC         |       | ТЕЛ   | М ЕІ               | EI DI. | NC  |      |     |    |
|                      |       |        | 71\1\1\1 |      |            |             |       |       |                    |        |     |      |     |    |
| CLUB                 | PCT   | G      |          | PO   | A          |             |       | E     |                    | ГС     |     | P    | PB  |    |
| Pawtucket            | 0.987 | 142    |          | 3687 |            | 185         |       | 64    |                    | 1936   |     | 21   | 12  |    |
| Rochester            | 0.986 | 142    |          | 3684 |            | 263         |       | 72    |                    | 5019   |     | 17   | 17  |    |
| Columbus             | 0.984 | 142    |          | 3744 |            | 333         |       | 80    |                    | 5157   |     | 53   | 8   |    |
| Syracuse             | 0.983 | 141    |          | 3562 |            | 323         |       | 82    |                    | 1967   |     | 28   | 13  |    |
| Indianapolis         | 0.982 | 142    |          | 3736 |            | 421         |       | 94    |                    | 5251   |     | 328  | 5   |    |
| Toledo               | 0.982 | 141    |          | 3745 |            | 303         |       | 95    |                    | 5143   |     | 34   | 14  |    |
| Durham               | 0.981 | 142    |          | 3812 |            | 303         |       | 99    |                    | 5214   |     | 22   | 8   |    |
| Buffalo              | 0.981 | 141    |          | 3628 |            | 296         |       | 97    |                    | 5021   |     | 23   | 14  |    |
| Lehigh Valley        | 0.980 | 142    |          | 3672 |            | 280         |       | 101   |                    | 5053   |     | 12   | 16  |    |
| Scranton/WB          | 0.980 | 141    |          | 3677 |            | 222         |       | 101   |                    | 5000   |     | 02   | 13  |    |
| Gwinnett             | 0.980 | 142    |          | 3694 | 1          | 208         |       | 102   | 5                  | 5004   | 1   | 07   | 7   |    |

# 2018 Charlotte Knights Media Guide

0.976

0.975

0.974

Charlotte

Norfolk

Louisville



# IL INDIVIDUAL RANKINGS



| 201                  | 7 IL TOP | 10 BAT  | TING I | LEADERS (m                    | in. 2.7 | PA/league gan | ne) |      |
|----------------------|----------|---------|--------|-------------------------------|---------|---------------|-----|------|
| BATTER               | CLUB     | AVG     | G      | AB                            | R       | Н             | HR  | RBI  |
| Diaz, Yandy          | COL      | .350    | 85     | 309                           | 56      | 108           | 5   | 33   |
| Wade, Tyler          | SWB      | .310    | 85     | 339                           | 68      | 105           | 7   | 31   |
| Hague, Matt          | ROC      | .297    | 136    | 502                           | 64      | 149           | 10  | 65   |
| Bostick, Christopher | IND      | .294    | 126    | 486                           | 75      | 143           | 7   | 57   |
| Fields, Roemon       | BUF      | .291    | 103    | 347                           | 49      | 101           | 0   | 29   |
| Rodriguez, Ronny     | COL      | .291    | 117    | 447                           | 60      | 130           | 17  | 64   |
| Albies, Ozzie        | GWN      | .285    | 97     | 411                           | 67      | 117           | 9   | 41   |
| Hoskins, Rhys        | LHV      | .284    | 115    | 401                           | 78      | 117           | 29  | 91   |
| Infante, Omar        | TOL      | .282    | 123    | 489                           | 46      | 138           | 3   | 37   |
| Solano, Donovan      | SWB      | .282    | 99     | 373                           | 40      | 105           | 4   | 48   |
|                      |          |         |        |                               |         |               | 4   | 40   |
|                      | 2017 ]   | IL INDI | VIDUA  | L BATTING                     | LEA     | DERS          |     |      |
| Hits                 |          |         |        | RBI                           |         |               |     |      |
| Hague, Matt          | ROC      |         | 149    | Hoskins, Rhys                 |         | LHV           |     | 91   |
| Bostick, Christopher | IND      |         | 149    | Alvarez, Pedro                |         | NOR           |     | 89   |
| Adames, Willy        | DUR      |         | 140    | Shaffer, Richie               |         | COL           |     | 89   |
| Elizalde, Sebastian  | LOU      |         | 140    | Bretnz, Bryce                 |         | PAW           |     | 85   |
| Infante, Omar        | TOL      |         | 138    | Snyder, Brando                | n       | SYR           |     | 77   |
|                      |          |         |        | 0, 0.0.,000                   |         | ••••          |     |      |
| Home Runs            |          |         |        | Runs Scored                   |         |               |     |      |
| Brentz, Bryce        | PAW      |         | 31     | Bauers, Jake                  |         | DUR           |     | 79   |
| Shaffer, Richie      | COL      |         | 30     | Hoskins, Rhys                 |         | LHV           |     | 78   |
| Hoskins, Rhys        | LHV      |         | 29     | Bostick, Christo              | oher    | IND           |     | 75   |
| Cozens, Dylan        | LHV      |         | 27     | Brentz, Bryce                 |         | PAW           |     | 75   |
| Alvarez, Pedro       | NOR      |         | 26     | Crawford, J.P.                |         | LHV           |     | 75   |
|                      |          |         |        |                               |         |               |     |      |
| Doubles              |          |         |        | Stolen Bases                  |         |               |     |      |
| Dosch, Drew          | NOR      |         | 36     | Fields, Roemon                | 1       | BUF           |     | 43   |
| Field, Johnny        | DUR      |         | 35     | May, Jacob                    |         | CHA           |     | 31   |
| Bostick, Christopher | IND      |         | 33     | Wade, Tyler                   |         | SWB           |     | 26   |
| Leonard, Patrick     | DUR      |         | 32     | Berti, Jon                    |         | BUF           |     | 23   |
| Alvarez, Pedro       | NOR      |         | 31     | Ervin, Phillip                |         | LOU           |     | 23   |
| Triples              |          |         |        |                               | oontoo  | •             |     |      |
| Albies, Ozzie        | GWN      |         | 8      | Slugging Per<br>Hoskins, Rhys | centag  | LHV           |     | .581 |
| Fowler, Dustin       | SWB      |         | 8      | Brentz, Bryce                 |         | PAW           |     | .529 |
| Crawford, J.P.       | LHV      |         | 6      | Snyder, Brando                | n       | SYR           |     | .490 |
| Elizalde, Sebastian  | LOU      |         | 6      | Washington, Da                |         | NOR           |     | .478 |
| Schafer, Logan       | NOR      |         | 6      | Shaffer, Richie               |         | COL           |     | .464 |
|                      |          |         |        | · -                           |         |               |     |      |
| Walks                |          |         |        | On-Base Perc                  | centage | 9             |     |      |
| Crawford, J.P        | LHV      |         | 79     | Diaz, Yandy                   |         | COL           |     | .454 |
| Bauers, Jake         | DUR      |         | 78     | Hoskins, Rhys                 |         | LHV           |     | .385 |
| Navarro, Efren       | TOL      |         | 71     | Wade, Tyler                   |         | SWB           |     | .382 |
| Hayes, Danny         | CHA      |         | 67     | Hague, Matt                   |         | ROC           |     | .373 |
| Shaffer, Richie      | COL      |         | 67     | Navarro, Efren                |         | TOL           |     | .370 |



# IL INDIVIDUAL RANKINGS (cont.)



## 2017 IL TOP 10 PITCHING LEADERS (min. 0.8 IP/team g)

| PITCHER         | CLUB | W-L  | ERA  | IP    | н   | BB | SO  |
|-----------------|------|------|------|-------|-----|----|-----|
| Brault, Steven  | IND  | 10-5 | 1.94 | 120.1 | 85  | 44 | 109 |
| Eshelman, Tom   | LHV  | 10-3 | 2.23 | 121.0 | 101 | 13 | 80  |
| Albers, Andrew  | GWN  | 12-3 | 2.61 | 120.2 | 120 | 19 | 115 |
| Chirinos, Yonny | DUR  | 12-5 | 2.74 | 141.0 | 116 | 22 | 120 |
| Adams, Chance   | SWB  | 11-5 | 2.89 | 115.1 | 81  | 43 | 103 |
| Merritt, Ryan   | COL  | 10-5 | 3.03 | 116.0 | 116 | 25 | 85  |
| Slegers, Aaron  | ROC  | 15-4 | 3.40 | 148.1 | 154 | 29 | 119 |
| Yarbrough, Ryan | DUR  | 13-6 | 3.43 | 157.1 | 144 | 39 | 159 |
| Hurlbut, David  | ROC  | 10-8 | 3.44 | 130.2 | 152 | 30 | 103 |
| Hutchison, Drew | IND  | 9-9  | 3.56 | 159.1 | 149 | 57 | 124 |

## 2017 IL INDIVIDUAL PITCHING LEADERS

| WINS             |     |    |
|------------------|-----|----|
| Slegers, Aaron   | ROC | 15 |
| Yarbrough, Ryan  | DUR | 13 |
| Albers, Andrew   | GWN | 12 |
| Chirinos, Yonny  | DUR | 12 |
| Honeywell, Brent | DUR | 12 |

## STRIKEOUTS

| Yarbrough, Ryan  | DUR | 159 |
|------------------|-----|-----|
| Honeywell, Brent | DUR | 152 |
| Glasnow, Tyler   | IND | 140 |
| Giolito, Lucas   | CHA | 134 |
| Sims, Lucas      | GWN | 132 |

## INNINGS PITCHED

| Hutchison, Drew  | IND | 159.2 |
|------------------|-----|-------|
| Morimando, Shawn | COL | 159.1 |
| Yarbrough, Ryan  | DUR | 157.1 |
| Slegers, Aaron   | ROC | 148.1 |
| Chirinos, Yonny  | DUR | 141.0 |

## COMPLETE GAMES

| Morimando, Shawn | COL |  |
|------------------|-----|--|
| Eshelman, Tom    | LHV |  |
| Lucas, Giolito   | CHA |  |
| Volstad, Chris   | CHA |  |
| Haviland, Shawn  | PAW |  |
|                  |     |  |

| CHA | 14                |
|-----|-------------------|
| TOL | 11                |
| DUR | 11                |
| TOL | 10                |
| LHV | 9                 |
|     | TOL<br>DUR<br>TOL |

| LOSSES         |     |    |
|----------------|-----|----|
| Danish, Tyler  | CHA | 14 |
| Thompson, Jake | LHV | 14 |
| Plutko, Adam   | COL | 12 |
| Santos, Luis   | BUF | 12 |
| House, T.J.    | BUF | 11 |

## WALKS

| MALING         |     |    |
|----------------|-----|----|
| Fulmer, Carson | CHA | 65 |
| House, T.J.    | BUF | 63 |
| Reed, Cody     | LOU | 61 |
| Owens, Henry   | PAW | 60 |
| Giolito, Lucas | CHA | 59 |

## SAVES

| JAVLU                |     |     |    |
|----------------------|-----|-----|----|
| Beato, Pedro         | LHV | / 3 | 33 |
| Mujica, Edward       | TOL | . 2 | 21 |
| Neverauskas, Dovydas | IND | 1   | 13 |
| Shackelford, Kevin   | LOU | J 1 | 12 |
| Yacabonis, Jimmy     | NO  | र १ | 11 |
|                      |     |     |    |

## SHUTOUTS

| Morimando, Shawn | COL | 3 |
|------------------|-----|---|
| Giolito, Lucas   | CHA | 2 |
| Chirinos, Yonny  | DUR | 1 |
| Eshelman, Tom    | LHV | 1 |
| Garrett, Amir    | LOU | 1 |
|                  |     |   |

~~

## WHIP

| LHV | 0.94              |
|-----|-------------------|
| DUR | 0.98              |
| IND | 1.07              |
| SWB | 1.08              |
| GWN | 1.14              |
|     | DUR<br>IND<br>SWB |



# IL GOVERNORS' CUP CHAMPIONS



| YEAR   | WINNER       | MANAGER          | YEAR           | WINNER   | MANAGER                       |
|--------|--------------|------------------|----------------|--|-------------------------------|
| 1933   | Buffalo      | Ray Schalk       | 1985           | Tidewater  | Bob Schaefer                  |
| 1934   | Toronto      | Ike Boone        | 1986           | Richmond   | Roy Majtyka                   |
| 1935   | Syracuse     | Nemo Leibold     | 1987           | Columbus   | Bucky Dent                    |
| 1936   | Buffalo      | Ray Schalk       | 1988           | Rochester  | Johnny Oates                  |
| 1937   | Newark       | Oscar Vitt       | 1989           | Richmond   | Jim Beauchamp                 |
| 1938   | Newark       | Johnny Neun      | 1990           | Rochester  | Greg Biagini                  |
| 1939   | Rochester    | Billy Southworth | 1991           | Columbus   | Rick Down                     |
| 1940   | Newark       | Johnny Neun      | 1992           | Columbus   | Rick Down                     |
| 1941   | Montreal     | Clyde Sukeforth  | 1993           | Charlotte  | Charlie Manuel                |
| 1942   | Syracuse     | Jewel Ens        | 1994           | Richmond   | Grady Little                  |
| 1943   | Syracuse     | Jewel Ens        | 1995           | Ottawa   | Pete Mackanin                 |
| 1944   | Baltimore    | Tommy Thomas     | 1996           | Columbus   | Stump Merrill                 |
| 1945   | Newark       | Bill Meyer       | 1997           | Rochester  | Marv Foley                    |
| 1946   | Montreal     | Clay Hopper      | 1998           | Buffalo  | Jeff Datz                     |
| 1947   | Syracuse     | Jewel Ens        | 1999           | Charlotte  | Tom Spencer                   |
| 1948   | Montreal     | Clay Hopper      | 2000           | Indianapolis   | Steve Smith                   |
| 1949   | Montreal     | Clay Hopper      | 2001           | Louisville   | Dave Miley                    |
| 1950   | Baltimore    | Nick Cullop      | 2002           | Durham   | Bill Evers                    |
| 1951   | Montreal     | Clay Hopper      | 2003           | Durham   | Bill Evers                    |
| 1952   | Rochester    | Harry Walker     | 2004           | Buffalo  | Marty Brown                   |
| 1953   | Montreal     | Walter Alston    | 2005           | Toledo   | Larry Parrish                 |
| 1954   | Syracuse     | Skeeter Newsome  | 2006           | Toledo   | Larry Parrish                 |
| 1955   | Rochester    | Fred Walker      | 2007           | Richmond   | Dave Brundage                 |
| 1956   | Rochester    | Fred Walker      | 2008           | Scranton/WB  | Dave Miley                    |
| 1957   | Buffalo      | Phil Cavarretta  | 2009           | Durham   | Charlie Montoyo               |
| 1958   | Montreal     | Clay Bryant      | 2010           | Columbus   | Mike Sarbaugh                 |
| 1959   | Havana       | Preston Gomez    | 2011           | Columbus   | Mike Sarbaugh                 |
| 1960   | Toronto      | Mel McGaha       | 2012           | Pawtucket  | Arnie Beyeler                 |
| 1961   | Buffalo      | Kirby Farrell    | 2013           | Durham   | Charlie Montoyo               |
| 1962   | Atlanta      | Jose Schultz     | 2014           | Pawtucket  | Kevin Boles                   |
| 1963   | Indianapolis | Rollie Hemsley   | 2015           | Columbus   | Chris Tremie                  |
| 1964   | Rochester    | Darrell Johnson  | 2016           | Scranton/WB  | Al Pedrigue                   |
| 1965   | Toronto      | Dick Williams    | 2017           | Durham   | Jared Sandberg                |
| 1965   | Toronto      | Dick Williams    |                |  | 0                             |
| 1967   | Toledo       | Jack Tighe       |                |  |                               |
| 1968   | Jacksonville | C. McCullogh     |                |  |                               |
| 1969   | Syracuse     | Frank Verdi      |                |  |                               |
| 1970   | Syracuse     | Frank Verdi      |                |  | 13. /                         |
| 1971   | Rochester    | Joe Altobelli    |                |  | S . / ·                       |
| 1972   | Tidewater    | Hank Bauer       |                |  |                               |
| 1973   | Pawtucket    | Darrell Johnson  |                | a Aller  |                               |
| 1974   | Rochester    | Joe Altobelli    |                |  |                               |
| 1975   | Tidewater    | Joe Frazier      | - 4            | A PARAMAN  |                               |
| 1976   | Syracuse     | Bobby Cox        |                |  | - ENA                         |
| 1977   | Charleston   | Jim Beauchamp    |                | ( the second sec |                               |
| 1978   | Richmond     | Tommie Aaron     |                |  |                               |
| 1979   | Columbus     | Gene Michael     |                |  |                               |
| 1980   | Columbus     | Joe Altobelli    |                |  | 1                             |
| 1981   | Columbus     | Frank Verdi      | and a state    |  |                               |
| 1982   | Tidewater    | Jack Aker        |                |  |                               |
| 1983   | Tidewater    | Dave Johnson     | -1-            |  | A Martin                      |
| 1984   | Pawtucket    | Tony Torchia     | Distance de Th | a 1002 Kaiahta aslati  | ting their Covernation Over M |
| . 00 r |              |                  | Picturea: If   | ie 1993 Knights celebrat   | ting their Governor's Cup Vie |

Pictured: The 1993 Knights celebrating their Governor's Cup Victory



# 2018 IL UMPIRES & TRAVEL



## 2018 IL UMPIRE CREWS

## **CREW 1**

Ryan Additon (CC) Brennan Miller Blake Carnahan

## CREW 2

Alex Tosi (CC) Ryan Wills Scott Costello

## **CREW 3**

John Bacon (CC) Michael Wiseman Richard Riley

## **CREW 4**

Jeremy Riggs (CC) Christopher Graham Travis Godec

**CREW 5** Eric Gillam (CC Adam Beck Skyler Shown

## CREW 6

Ryan Clark (CC) Charlie Ramos Reid Gibbs

## CREW 7

Dan Merzel (CC) Brian Peterson Erich Bacchus

## ROVERS

Sean Barber Nic Lentz Shane Livensparger Jeremie Rehak Jansen Visconti Chad Whitson

## **??INTERNATIONAL LEAGUE HOTELS??**

## **BUFFALO**

Adam's Mark Hotel 120 Church Street Buffalo, NY 14202 Phone: (716) 845-5100

## DURHAM

Hilton Durham - Duke University 3800 Hillsborough Rd Durham, NC 27705 Phone: (919) 564-2912

## LEHIGH VALLEY

Staybridge Suites Allentown 1787-B Airport Rd. Allentown, PA 18019 Phone: (610) 686-5002

## PAWTUCKET

Clarion Inn Providence / Seekonk 940 Fall River Avenue Seekonk, MA 02771 Phone: (508) 336-7300

## SYRACUSE

Crowne Plaza 701 East Genesee Street Syracuse, NY 12310 Phone: (315) 703-1912

## CHARLOTTE

DoubleTree by Hilton 895 W. Trade Street Charlotte, NC 28202 Phone: (704) 622-9784

## **GWINNETT**

Courtyard by Marriott 1405 Mall of Georgia Buford, GA 30519 Phone: (678) 745-3380

## LOUISVILLE

Galt House 140 North 4th St. Louisville, KY 40202 Phone: (502) 568-3497

## ROCHESTER

Holiday Inn Downtown 70 State Street Rochester, NY 14614 Phone: (585) 546-3450

## TOLEDO

Park Inn= 101 North Summit Street Toledo, OH 43604 Phone: (419) 241-3000

## COLUMBUS

Crowne Plaza 33 E. Nationwide Blvd. Columbus, OH 43215 Phone: (614) 461-2619

## **INDIANAPOLIS**

Holiday Inn Indy Downtown 515 S. West Street Indianapolis, IN 46225 Phone: (317) 631-9000

## NORFOLK

Sheraton Waterside Hotel 777 Waterside Drive Norfolk, VA 23510 Phone: (757) 640-2744

## SCRANTON/WB

Radisson Lackawanna Station 138 Jefferson ave. Scranton, PA 18503 PHONE: (570) 558-3915



# 2018 OPPONENT PREGAME SCHEDULES



|              | В                  | UFFALO B         | ISONS        |                  |                           | ROC               | HESTER R               | RED WINGS                 |                            |
|--------------|--------------------|------------------|--------------|------------------|---------------------------|-------------------|------------------------|---------------------------|----------------------------|
| GAME TIME    | HOME INFIELD       | HOME BP          | VISITORS BP  | VISITORS INFIELD | GAME TIME                 | VISITORS CAGE     | HOME BP                | VISITORS BP               |                            |
| 1:05 PM      | 10:00 AM           | 10:15 AM         | 11:15 AM     | 12:00 PM         | 11:05 AM                  |                   | 8:30 AM                | 9:15 AM                   |                            |
|              |                    |                  |              |                  |                           | -                 |                        |                           |                            |
| 2:05 PM      | 11:00 AM           | 11:15 AM         | 12:15 AM     | 1:00 PM          | 1:35 PM                   | 10:15 AM          | 10:45 AM               | 11:45 AM                  |                            |
| 6:05 PM      | 3:00 PM            | 3:15 PM          | 4:15 PM      | 5:00 PM          | 6:05 PM                   | 2:45 PM           | 3:15 PM                | 4:15 PM                   |                            |
| 7:05 PM      | 4:00 PM            | 4:15 PM          | 5:15 PM      | 6:00 PM          | 6:35 PM                   | 3:15 PM           | 3:45 PM                | 4:45 PM                   |                            |
|              |                    |                  |              |                  | 7:05 PM                   | 3:45 PM           | 4:15 PM                | 5:15 PM                   |                            |
|              | 0.0                | UMBUS C          | IPPERS       |                  |                           | 0.101.11          |                        | 0.101.11                  |                            |
| GAME TIME    | HOME INFIELD       | HOME BP          | VISITORS BP  | VISITORS INFIELD |                           | SCDVI             |                        | RAILRIDER                 | 9                          |
|              |                    |                  |              |                  |                           |                   |                        |                           |                            |
| 2:05 PM      | 11:20 AM           | 11:30 AM         | 12:15 PM     | 1:00 PM          | GAME TIME                 | HOME INFIELD      |                        | VISITORS BP               | VISITORS INFIELD           |
| 4:05 PM      | 1:20 PM            | 1:30 PM          | 2:15 PM      | 3:00 PM          | 10:35 AM                  | 7:50 AM           | 8:00 AM                | 8:45 AM                   | 9:30 AM                    |
| 6:35 PM      | 3:50 PM            | 4:00 PM          | 4:45 PM      | 5:30 PM          | 12:05 PM                  | 9:20 AM           | 9:30 AM                | 10:15 AM                  | 11:00 AM                   |
| 7:05/7:15 PM | 4:20 PM            | 4:30 PM          | 5:15 PM      | 6:00 PM          | 1:05 PM                   | 10:20 AM          | 10:30 AM               | 11:15 AM                  | 12:00 PM                   |
|              |                    |                  |              |                  | 4:05 PM                   | 1:20 PM           | 1:30 PM                | 2:15 PM                   | 3:00 PM                    |
|              | Г                  | <b>DURHAM B</b>  | ULLS         |                  | 5:35 PM                   | 2:50 PM           | 3:00 PM                | 3:45 PM                   | 4:30 PM                    |
| GAME TIME    |                    | VISITORS BP      |              | VISITORS INFIELD | 6:35 PM                   | 3:50 PM           | 4:00 PM                | 4:45 PM                   | 5:30 PM                    |
|              |                    |                  |              |                  |                           |                   |                        |                           |                            |
| 10:35 AM     | 7:45 AM            | 8:45 AM          | 9:35 AM      | 9:45 AM          | 7:05 PM                   | 4:20 PM           | 4:30 PM                | 5:15 PM                   | 6:00 PM                    |
| 1:05 PM      | 10:15 AM           | 11:15 AM         | 12:05 PM     | 12:15 PM         |                           |                   |                        |                           |                            |
| 5:05 PM      | 2:15 PM            | 3:15 PM          | 4:05 PM      | 4:15 PM          |                           | S                 | YRACUSE                | CHIEFS                    |                            |
| 6:05 PM      | 3:15 PM            | 4:15 PM          | 5:05 PM      | 5:15 PM          | GAME TIME                 | HOME INFIELD      | HOME BP                | VISITORS BP               | VISITORS INFIELD           |
| 6:35 PM      | 3:45 PM            | 4:45 PM          | 5:35 PM      | 5:45 PM          | 1:05 PM                   | 10:25 AM          | 10:35 PM               | 11:20 AM                  | 12:05 PM                   |
| 7:05 PM      | 4:15 PM            | 5:15 PM          | 6:05 PM      | 6:15 PM          | 2:05 PM                   | 11:25 PM          | 11:35 PM               | 12:20 PM                  | 1:05 PM                    |
| 7.00 F W     | <b>T. 10 F IVI</b> | 5.15 F W         | 0.00 F W     | 0.10 F W         | 6:35 PM                   | 3:55 PM           | 4:05 PM                | 4:50 PM                   | 5:35 PM                    |
|              | C144               | INNETT ST        | DIDEDO       |                  |                           |                   |                        |                           |                            |
|              |                    |                  |              |                  | 7:05 PM                   | 4:25 PM           | 4:35 PM                | 5:20 PM                   | 6:05 PM                    |
|              | IOME BP UNTIL \    |                  |              |                  |                           |                   |                        |                           |                            |
| 12:05 PM     | 10:15 AM           | 10:15 AM         | 11:05 AM     |                  |                           |                   | DLEDO MU               |                           |                            |
| 1:05 PM      | 11:15 AM           | 11:15 AM         | 12:05 PM     |                  | GAME TIME                 | HOME BP           | VISITORS BP            | HOME INFIELD              | VISITORS INFIELD           |
| 6:05 PM      | 4:15 PM            | 4:15 PM          | 5:05 PM      |                  | 10:35 AM                  | 8:00 AM           | 8:45 AM                | 9:30 AM                   | 9:40 AM                    |
| 7:05 PM      | 5:15 PM            | 5:15 PM          | 6:05 PM      |                  | 12:05 PM                  | 9:30 AM           | 10:15 AM               | 11:00 AM                  | 11:10 AM                   |
| 7.001 10     | 0.1011             | 0.1011           | 0.001 1      |                  | 1:35 PM                   | 11:00 AM          | 11:45 AM               | 12:30 PM                  | 12:40 PM                   |
|              |                    | ANAPOLIS         |              |                  |                           |                   |                        |                           |                            |
|              |                    |                  |              |                  | 2:05 PM                   | 11:30 AM          | 12:15 PM               | 1:00 PM                   | 1:10 PM                    |
|              | OME BP UNTIL V     |                  |              |                  | 5:35 PM                   | 3:00 PM           | 3:45 PM                | 4:30 PM                   | 4:40 PM                    |
| 1:35 PM      | 11:30 AM           | 11:45 AM         | 12:35 PM     |                  | 6:05 PM                   | 3:30 PM           | 4:15 PM                | 5:00 PM                   | 5:10 PM                    |
| 6:05 PM      | 4:00 PM            | 4:15 PM          | 5:05 PM      |                  | 6:35 PM                   | 4:00 PM           | 4:45 PM                | 5:30 PM                   | 5:40 PM                    |
| 7:05 PM      | 5:00 PM            | 5:15 PM          | 6:05 PM      |                  | 7:05 PM                   | 4:30 PM           | 5:15 PM                | 6:00 PM                   | 6:10 PM                    |
| 7:15 PM      | 5:15 PM            | 5:30 PM          | 6:20 PM      |                  | 1.001 1                   | 1.001 111         | 0.1011                 | 0.001 1                   | 0.1011                     |
| 7.101 10     | 5.151 W            | 0.001 10         | 0.201 1      |                  | For on up to              | the minute cohe   | dula of Charles        | tta Knichta Pattin        | g Practice at BB&T         |
|              |                    |                  | IRONPIGS     |                  |                           |                   |                        |                           |                            |
|              |                    |                  |              |                  | Ballpark, plea            | ase contact the l | Knights Media          | Relations Depar           | tment.                     |
| GAME TIME    | HOME BP            |                  | HOME INFIELD |                  |                           |                   |                        |                           |                            |
| 1:35 PM      | 10:40 AM           | 11:25 AM         | 12:15 PM     | 12:30 PM         |                           |                   |                        |                           |                            |
| 5:35 PM      | 2:40 PM            | 3:25 PM          | 4:15 PM      | 4:30 PM          |                           |                   |                        |                           |                            |
| 6:35 PM      | 3:40 PM            | 4:25 PM          | 5:15 PM      | 5:30 PM          |                           |                   |                        |                           |                            |
| 7:05 PM      | 4:10 PM            | 4:55 PM          | 5:45 PM      | 6:00 PM          |                           |                   |                        |                           |                            |
|              |                    |                  | 0.101101     | 0.001 101        |                           |                   |                        |                           |                            |
|              | 14                 | OUISVILLE        | BATS         |                  |                           |                   | Constant of the second | Sitting and               |                            |
|              |                    |                  |              |                  |                           |                   | and a state            | REPERT Allow              |                            |
| GAME TIME    |                    |                  | HOME INFIELD | VISITORS INFIELD | 1.59                      | 1                 | A STATISTICS           | Contraction of the second |                            |
| 1:05 PM      | 10:00 AM           | 11:15 AM         | 12:05 PM     | 12:15 PM         | 4                         |                   | · · · · · · · · ·      | THE PARTY                 |                            |
| 2:05 PM      | 11:00 AM           | 12:15 PM         | 1:05 PM      | 1:15 PM          |                           | 1                 | -                      |                           |                            |
| 6:05 PM      | 3:00 PM            | 4:15 PM          | 5:05 PM      | 5:15 PM          | Martin                    |                   | 77/7 TFIF              |                           |                            |
| 7:05 PM      | 4:00 PM            | 5:15 PM          | 6:05 PM      | 6:15 PM          | AN A                      | E File            | 11++++++               |                           | A COMPANY                  |
|              |                    | 5                | 0.001 101    | 001 101          | 10 11                     |                   | 11111111               | 11111111                  | ALL PARTY                  |
|              | N                  | <b>IORFOLK</b>   |              |                  | A PA                      | 200 - F- F- 4     | -//htil                | 11                        | A MARLEY AND               |
|              |                    |                  |              |                  | A freed a                 | and the f         | 7/14 A #               | 11 +                      |                            |
| GAME TIME    | HOME INFIELD       | HOME BP          | VISITORS BP  | VISITORS INFIELD |                           | 回線 話 ヨー           | The section of the     | Last                      |                            |
| 12:05 PM     | 9:20 AM            | 9:30 AM          | 10:15 AM     | 11:00 AM         | and the second            |                   |                        | the second second         |                            |
| 1:05 PM      | 10:20 AM           | 10:30 AM         | 11:15 AM     | 12:00 PM         | and the second            |                   | 1-1-1-1-               |                           | and the state of the state |
| 4:05 PM      | 1:20 PM            | 1:30 PM          | 2:15 PM      | 3:00 PM          | Phil -                    | 14/1              | 11 14                  |                           | A. 8 8 10                  |
| 6:35 PM      | 3:50 PM            | 4:00 PM          | 4:45 PM      | 5:30 PM          |                           | Aller 1           | 111                    | THE REAL                  | Sand And The               |
| 7:05 PM      | 4:20 PM            | 4:30 PM          | 5:15 PM      | 6:00 PM          | No. And And               |                   | 11                     | 1 1                       | Man                        |
| 1.00 FIV     | 4.20 F IVI         | 4.50 FIV         | 5.15 FIVI    | 0.00 F IVI       | a all a second            |                   | 1 2                    | P + 1                     |                            |
|              |                    |                  |              |                  | Ten al                    | 1                 |                        | 0 0 ×                     |                            |
|              |                    | <b>VTUCKET F</b> |              |                  | Contraction of the second | 1 th              | -                      | 1 - ()                    | Lator.                     |
| GAME TIME    | HOME BP            | VISITORS BP      |              |                  |                           |                   | Caller Caller          | 8 9                       | 1. 6.                      |
| 1:35 PM      | 10:45 AM           | 11:45 AM         |              |                  |                           | and the second    |                        |                           | - T                        |
| 6:05 PM      | 3:15 PM            | 4:15 PM          |              |                  |                           | and a             | 7                      |                           |                            |
| 6:15 PM      | 3:30 PM            | 4:30 PM          |              |                  | 8                         | 1                 | 1                      | T P                       | 0                          |
| 7:05 PM      | 4:15 PM            | 5:15 PM          |              |                  | A                         |                   | -                      | A second second           |                            |
| 1.00 F IVI   |                    | J. 13 F W        |              |                  | 11                        | 1                 |                        |                           |                            |
|              |                    |                  |              |                  |                           |                   |                        |                           |                            |





BOBBY MEACHAM

2nd Season w/ BUF 6th Season w/ TOR: 28th Overall Last Year: 65-76 (AAA) Triple-A Record: 123-159 (.436) Minors Record: 695-778 (.472)

Bobby Meacham enters his second season at the helm of the Buffalo Bisons. He has spent 11 years as a manager and 28 as a coach. Meacham is the 20th manager in the Bisons' modern era & the first African American to lead the Herd in the team's 133-year

Stadium.

# **BUFFALO BISONS**

TRIPLE-A AFFILIATE OF THE TORONTO BLUE JAYS (6TH SEASON)

Coca-Cola Field

Opened: 4/18/88

Capacity: 17,600

Dimensions:

COCA-COLA FIELD ONE JAMES D. GRIFFIN PLAZA BUFFALO, NY 14203 PHONE: (716) 846-2000 Fax: (716) 852-6530 WWW.BISONS.COM

GM: MIKE BUCZKOWSKI MEDIA: BRAD BISBING RADIO: PAT MALACARO & DUKE MCGUIRE

Prior Names: Pilot Field, North Americare Park, Dunn Tire Park

# ONTO

LOR

| 18 SEASC  | JN SERIES |
|-----------|-----------|
| Home:     |           |
| AUGUST 13 | 7:04 рм   |
| AUGUST 14 | 7:04 рм   |
| AUGUST 15 | 7:04 РМ   |
| Road:     |           |
| JUNE 1    | 7:05 рм   |
| Lune O    | C.OF      |

| JNE I | 7.05 PM |
|-------|---------|
| JNE 2 | 6:05 рм |
| JNE 3 | 1:05 рм |

## ALL-TIME SERIES

All-time series record: Knights lead 78-78 At BB&T Ballpark: Bisons lead 7-6 At Coca-Cola Field: Bisons lead 44-38 2017 season series: Bisons won 5-2 Home: 2-2 Road: 0-3

## **BISONS INFO**

Division: North Governors' Cups: 6 Last Title: 2004 Last Playoff App: 2005 MVPs\*: 9 (M. Hague '15) ROYs: 2 (Bob Wine, '60) \*MVPs include both most valuable players and pitchers

## NOTABLE BUFFALO ALUMNI

the Bisons to an 86-59 record and a first-place finish ... The Bisons have won the IL North Division four times since 1998 (2000, '01, '04 & '05). Buffalo hosted the first ever Triple-A All-Star Game (1988) ... The Knights won the series against Buffalo 36-28 at Knights

Moises Alou, Johnny Bench, Lou Boudreau, Milton Bradley, Dan Brouthers, Jim Bunning, Asdrubal Cabrera, Shin-Soo Choo, Brian Giles, Ferguson Jenkins Cliff Lee, Connie Mack, Joe McCarthy, Jim O'Rourke, Richie Sexson, Ray Schalk, Marco Scutaro, Joel Skinner, Tim Wakefield, Jake Westbrook

# 2018 Charlotte Knights Media Guide

The Bisons won the first ever Governors' Cup back in 1933 defeating Rochester ... Former Knights manager Joel Skinner played for Buffalo in 1985 when the Bisons were the Triple-A affiliate for the White Sox. Skinner also managed the Herd in 2000 guiding



Left - 325' Right - 325' Center - 404' JU Jυ

## 2018 BLUE JAYS TOP PROSPECTS (PER BASEBALL AMERICA)

Manager: Bobby Meacham

Pitching: Bob Stanley

Coach: Devon White

Trainer: Bob Tarpey

Strength: Prian Pike

Hitting: Corey Hart

Field Staff

| Player                   | Pos.  | 2017 Notable   |
|--------------------------|-------|--|
| 1. Vladamir Guerrero Jr. | 3B    | .333 BA w/ 6 HR and 31 RBI with HiA Dunedin            |
| 2. Bo Bichette           | SS/2B | .384 BA in 70 games with LoA Lansing                   |
| 3. Anthony Alford        | OF    | Hit .310 whille stealing 18 bases for AA New Hampshire |
| 4. Nate Pearson          | RHP   | .95 ERA in 7 starts with Short Season Vancouver        |
| 5. Lourdes Gurriel       | SS/2B | Missed two months due to injury                        |
| 6. Eric Pardinho         | RHP   | International free agent signee from Brazil            |
| 7. Danny Jansen          | С     | Hit .328 in 21 games with AAA Buffalo                  |
| 8. Logan Warmoth         | SS    | Hit .306 in 39 games with Short Season Vancouver       |
| 9. Richard Urena         | SS    | Made ML debut and played in 21 games for Toronto       |
| 10. Ryan Borucki         | LHP   | Posted a 1.94 ERA in 7 starts for AA New Hampshire     |

## **BISONS NOTES**

# 



CHRIS TREMIE

6th Season w/ COL 13th Season w/ CLE; 13th Overall Last Year: 71-71 (AAA) Triple-A Record: 386-332 (.537) Minors Record: 779-742 (.512)

Back for a sixth season managing Columbus is Chris Tremie. The Clippers have won the IL-West three times in the last four seasons, and captured the Governor's Cup in 2015. The 2018 season will mark Tremie's 13th year with the Indians organization.

# **COLUMBUS CLIPPERS**

TRIPLE-A AFFILIATE OF THE CLEVELAND INDIANS (10TH SEASON)

HUNTINGTON PARK **330 HUNTINGTON PARK LANE** COLUMBUS, OHIO 43215 PHONE: (614) 462-5250 Fax: (614) 462-3271 WWW.CLIPPERSBASEBALL.COM

PRESIDENT & GM: KEN SCHNACKE MEDIA: JOE SANTRY RADIO: SCOTT LEO & RYAN MITCHELL

The Clippers previously played in Cooper Stadium from 1977-2008.

## Field Staff

- Manager: Chris Tremie Pitching: Steve Karsay Hitting: Bobby Magallanes Coach: Johnny Narron Trainer: Chad Wolfe Strength: Scott Nealon
- Huntington Park Opened: 4/18/09 Capacity: 10,100 Dimensions: Left - 325' Right - 318' Center - 400'

**18 SEASON SERIES** Ν **MAY 19** 7:15 РМ

## 2018 INDIANS TOP PROSPECTS (PER BASEBALL AMERICA)

| Player              | Pos. |
|---------------------|------|
| 1. Francisco Mejia  | С    |
| 2. Triston McKenzie | RHP  |
| 3. Bobby Bradley    | 1B   |
| 4. Nolan Jones      | 3B   |
| 5. Shane Bieber     | RHP  |
| 6. Yu-Cheng Chang   | SS   |
| 7. Willi Castro     | SS   |
| 8. Greg Allen       | OF   |
| 9. George Valera    | OF   |
| 10. Will Benon      | OF   |

## 2017 Notable

| С   | Hit .297 with 14 HR and 52 RBI for AA Akron     |
|-----|---|
| RHP | Struck out 186 in 25 starts for HiA Lynchburg   |
| 1B  | Tallied 23 HR and 89 RBI in 131 G for AA Akron  |
| 3B  | Posted .912 OPS for Short seaon Mahoning Valley |
| RHP | Posted a 2.32 ERA in 9 starts for AA Akron      |
| SS  | Hit 24 HR and 66 RBI in 126 G for AA Akron      |
| SS  | Hit .291 and stole 19 bases for HiA Lynchburg   |
| OF  | Made ML debut appearing in 25 G for Indians     |
| OF  | 2017 international free agent signee from D.R   |
| OF  | Scored 29 R for Short Season Mahoning Valley    |
|     |   |

## **CLIPPERS NOTES**

The Clippers were the Triple-A affiliate for the New York Yankees for 28 years (1979-2006) ... On July 26, 2011, Justin Germano tossed the first perfect game in franchise history and just the fifth nine-inning perfect game in IL history ... Columbus won back-to-back Triple-A National Championships in 2010 and 2011 ... Clippers skipper Chris Tremie made his MLB debut with the White Sox in 1995 ... The Knights won the series against Columbus 65-60 at Knights Stadium.

## NOTABLE COLUMBUS ALUMNI

Steve Balboni, Michael Brantley, Melky Cabrera, Robinson Cano, Carlos Carrasco, Bucky Dent, Drew Henson, Derek Jeter, Jason Kipnis, Francisco Lindor, Don Mattingly, Carlos Pena, Andy Pettitte, Jorge Posada, Jose Ramirez, Mariano Rivera, Deion Sanders, Alfonso Soriano, Bernie Williams.

# 2018 Charlotte Knights Media Guide

| 10 02/10011 |         |
|-------------|---------|
| Home:       |         |
| June 19     | 7:04 рм |
| June 20     | 7:04 рм |
| JUNE 21     | 7:04 рм |
|             |         |
| Road:       |         |
| May 3       | 6:35 рм |
| May 4       | 7:15 рм |
| May 5       | 7:15 рм |
| May 6       | 2:05 рм |
| May 18      | 7:15 рм |
|             |         |

## ALL-TIME SERIES

2:05 рм

MAY 20

All-time series record: Clippers lead 155-135 At BB&T Ballpark Knights lead 12-10 At Huntington Park: Clippers lead 21-12 2017 season series: Knights won 7-4 Home: 5-3 Road: 2-1

## CLIPPERS INFO

Division: West Governors' Cups: 10 Last Title: 2015 Last Playoff App: 2016 MVPs\*: 18 (F. Seguignol '03) ROYs: 7 (Yandy Diaz '16) \*MVP's include both most valuable Players and Pitchers





JARED SANDBERG

4th Season w/ DUR 11th Season w/ TB; 11th Overall Last Year: 86-65 (AAA) Triple-A Record: 224-215 (.510) Minors Record: 533-462 (531)

# **DURHAM BULLS**

TRIPLE-A AFFILIATE OF THE TAMPA BAY RAYS (21TH SEASON)

## DURHAM BULLS ATHLETIC PARK

409 BLACKWELL STREET **DURHAM, NC 27701** PHONE: (919) 687-6500 Fax: (919) 687-6560 WWW.DURHAMBULLS.COM

**GM: MIKE BIRLING** MEDIA: MATT SUTOR RADIO: PATRICK KINAS



| TTIPIE-A RECOLU. 224-215 (.510)   |  |   |   |   |  |                    |
|---|--|---|---|---|--|--------------------|
| Minors Record: 533-462 (.531)   | Field  | Field Staff DBAP Park   |   | '18 SEASON SERIES   |  |                    |
| Jared Sandberg returns to<br>the helm for his fourth season<br>with the Durham Bulls, having<br>won the Triple-A National<br>Championship last season.<br>2018 marks Sandberg's tenth<br>season as a manager in the<br>Rays organization across<br>five levels of Minor League<br>baseball. | Pitchi<br>Hitting<br>Bench<br>Traine<br>Streng<br>DBAP | Pitching: Richard Knapp       Capacity: 10,000         Hitting: Dan DeMent       Bench: Ben Johnson         Bench: Ben Johnson       Dimensions:       Left - 305'         Trainer: Scott Thurston       Right - 327'         Strength: Bryan King       Center - 400'         DBAP features a 32' wall in left field dubbed the "Blue Monster" which includes a manual scoreboard. |   | Home:<br>May 11<br>May 12<br>May 13<br>July 4<br>July 5<br>August 3<br>August 4<br>August 5<br>August 5<br>August 28<br>August 29 | 7:04 pm<br>7:04 pm<br>2:05 pm<br>6:05 pm<br>7:04 pm<br>7:04 pm<br>5:05 pm<br>7:04 pm<br>7:04 pm<br>7:04 pm |                    |
| 2018 RAYS TOP PROSPECTS (PER BASEBALL AMERICA)  |  |   |   |   |  |                    |
| Player P  | os.  | 2017 Notable  |   |   | April 5<br>April 6   | 6:05 рм<br>7:05 рм |
| 1. Brent Honeywell R  | RHP  | Struck out 152 in first full AAA season with Durham   |   |   | APRIL 7  | 6:35 рм            |
| 2. Willy Adames SS  | S  | Tallied 45 XBH with AAA   | Durham  |   | APRIL 8<br>JUNE 12   | 5:05 рм<br>7:05 рм |
| 3. Brendan McKay LH   | HP/1B  | Won 2017 BA College Play  | ver of the Year                                 | at Louisville   | JUNE 13<br>JUNE 25   | 7:05 рм<br>7:05 рм |
| 4. Jake Bauers O  | )F/1B  | Led IL in runs scored wit   | th 79 for AAA                                   | Durham  | JUNE 26  | 7:05 рм            |
| 5. Jesus Sanchez O  | Hit .307 in 117 G for LoA Bowling Green                |   | JUNE 27<br>JULY 12                              | 1:05 рм<br>7:05 рм  |  |                    |
| 6. Wander Franco SS   | No. 1 Internaional Prosp                               | ect for 2017  |   | JULY 13   | 7:05 рм  |                    |
| 7. Lucius Fox SS Stole 30 bases as he split time between LoA & HiA  |  |   | JULY 14<br>JULY 15                              | 6:35 рм<br>5:05 рм  |  |                    |
| 8. Justin Williams O  | )F   | Hit .301 in 96 G for AA Montgomery  |   |   |  |                    |
| 9. Garrett Whitley OF Stole 21 bases in 104 G for I   |  | for LoA Bowl  | ing Green                                       |   | IE SERIES  |                    |
| 10. Austin Franklin RHP Sported a 2.21 ERA in 13 starts for Short Season Hudson Valley  |  |   | All-time series<br>Bulls lead<br>At BB&T Ballpa | 207-160   |  |                    |

## **BULLS NOTES**

Durham won five straight IL South division titles from 2007-2011 and back-to-back division crowns in 2013-14 ... The Bulls had back-to-back MVP's in 2010 and '11 (Dan Johnson and Russ Canzler) ... Hall-of-Famer, Joe Morgan, played for the Bulls in 1963 when they were the Double-A affiliate for the Houston, the Colt .45's ... The Bulls won the series 76-68 at Knights Stadium.

## NOTABLE DURHAM ALUMNI

Rocco Baldelli, Carl Crawford, Jonny Gomes, Jose Guillen, Jeremy Hellickson, Edwin Jackson, John Jaso, Dan Johnson, Andruw Jones, Chipper Jones, David Justice, Evan Longoria, Joe Morgan, Wil Myers, David Price, B.J. Upton, Dan Wheeler, Delmon Young. .


# 2018 Charlotte Knights Media Guide

At BB&T Ballpark: Knights lead 24-21 At DBA Park: Bulls lead 120-68 2017 season series: Bulls won 18-5 Home: 4-6 Road: 1-12

## **BULLS INFO**

Division: South Governors' Cups: 5 Last Title: 2017 Last Playoff App: 2017 MVPs\*: 7 (J.D. Martin, '13) ROYs: 2 (C. Crawford, '02)includes





2nd Season w/ GWN 2nd Season w/ ATL; 16th Overall Last Year: 71-71 (AAA) Triple-A Record: 220-208 (.514) Minors Record: 489-458 (.516)

# **GWINNETT STRIPERS**

TRIPLE-A AFFILIATE OF THE ATLANTA BRAVES (10TH SEASON)

COOLRAY FIELD **2500 BUFORD DRIVE** LAWRENCEVILLE, GA 30043 PHONE: (678) 277-0300 Fax: (678) 277-0338 WWW.GWINNETTBRAVES.COM

**GM: NORTH JOHNSON** MEDIA: DAVE LEZOTTE RADIO: TONY SCHIAVONE

|   | 10 |
|---|----|
| 9 |    |

| Minors Record: 489-458 (.516)  | Fiel   | d Staff  | Coolray Field  | b   | '18 SEASON  | <b>SERIES</b>   |
|--|--|--|--|---|---|---|
| The 2018 season will mark Da-<br>mon Berryhill's second year in<br>the Braves organization. The<br>53-year-old spent seven sea-<br>sons w/ the Los Angeles Dodg-<br>ers (2009-15). He embarks on<br>his tenth season as a minor<br>league manager, his fourth at<br>the Triple-A level, and second<br>in the International League. | h Pitchi<br>Coac<br>Coac<br>Traine<br>Stren<br>t Just tv | ger: Damon Berryhill<br>ng: Reid Cornelius<br>h: John Moses<br>h: Jose Mota<br>er: Nick Jensen<br>gth: Jason Curry<br>vo mileswest of Coolray Field is the<br>the state. | Opened: 4/17/09<br>Capacity: 10,427<br>Dimensions: I | Left - 335'<br>Right - 335'<br>Center - 400'  | Home:<br>April 30<br>May 1<br>June 28<br>June 29<br>June 30<br>July 1<br>August 24<br>August 25 | 7:04 PM<br>7:04 PM<br>11:05 AM<br>7:04 PM<br>7:04 PM<br>7:04 PM<br>5:05 PM<br>7:04 PM |
| 2018 BRAVES T  | Baseball Ami   | ERICA)   | August 26<br>August 27<br>Road:                      | 5:05 рм<br>7:04 рм                            |   |   |
| Player Po  | os.  | 2017 Notable   |  |   | May 7   | 7:05 рм   |
| 1. Ronald Acuna O  | F  | No. 1 overall prospect. Hit  | .344 for AAA Gw                                      | vinnett                                       | May 8<br>May 9  | 7:05 рм<br>10:35 ам   |
| 2. Luis Gohara LH  | ΗP   | Made ML debut and appeared in 5 games for Braves   |  |   | May 10  | 10:35 ам  |
| 3. Mike Soroka RI  | HP   | Sported a 2.75 ERA with AA Mississippi   |  |   | JULY 6<br>JULY 7  | 7:05 рм<br>6:05 рм  |
| 4. Kyle Wright RI  | HP   | 1st round draft selection  | n out of Vander                                      | oilt  | JULY 8  | 1:05 рм   |
| 5. Ian Anderson RI   | HP   | Struck out 137 in 20 sta   | irts for LoA Ron                                     | ne  | AUGUST 31<br>SEPTEMBER 1  | 7:05 рм<br>6:05 рм  |
| 6. Austin Riley 38   | 3  | Hit .315 with a .511 SLG in 48 G for AA Mississippi  |  | SEPTEMBER 2<br>SEPTEMBER 3                    | 1:05 рм<br>1:05 рм  |   |
| 7. Kolby Allard LH   | LHP Struck out 129 in 150 IP for AA Mississippi          |  |  | SEPTEMBER 3                                   | 1.05 PM   |   |
| 8. Max Fried LHP Made ML debut appearing in 9 G for Braves   |  | raves  | AS THE G-  |   |   |   |
| 9. Cristian Pache OF Stole 32 bases in 119 games for LoA Rome  |  | (2009-   | ,  |   |   |   |
| 10. Alex Jackson C   |  | Hit 19 HR and 65 RBI splitting time between HiA & AA   |  | ALL-TIME<br>All-time series re<br>Knights led | ecord:  |   |

## STRIPERS NOTES

The 2018 season will mark the franchise's first with the Stripers moniker ... Before moving to Gwinnett, the Braves top affiliate played in Richmond, VA from 1966-2008 ... The Knights won the series against Gwinnett 29-25 at Knights Stadium.

## NOTABLE GWINNETT ALUMNI

Brett Butler, Bobby Cox, Freddie Freeman, Tom Glavine, Marcus Giles, Chipper Jones, David Justice, Brad Komminsk, Tony LaRussa, Brent Lillibridge, Andy Marte, Dale Murphy, Martin Prado, John Smoltz.

# 2018 Charlotte Knights Media Guide

S lea 103-102 At BB&T Ballpark: Knights led 27-23 At Coolray Field: G-Braves led 54-47 2017 season series: Stripers won 14-11 Home: 6-8 Road: 5-6 STRIPERS INFO Division: South Governors' Cups: 0 Last Title: --Last Playoff App: 2016 MVPs: 1 (J. Teheran,'11) ROYs: 3 (Mejia,'12)





BRIAN ESPOSITO

1st Season w/ IND 6th Season w/ PIT; 6th Overall Last Year: N/A Triple-A Record: 0-0 Minors Record: 233-195 (.544)

Brian Esposito got the nod to manage Indianapolis in 2018 after Andy Barkett left to join the Red Sox coaching staff. Esposito will be the 61st manger in franchise history. Before Indianaoplis, Esposito managed Short Season West Virginia in 2017.

# INDIANAPOLIS INDIANS

TRIPLE-A AFFILIATE OF THE PITTSBURGH PIRATES (14TH SEASON)

VICTORY FIELD 501 West Maryland Street Indianapolis, IN 46225 Phone: (317) 269-3542 Fax: (317) 269-3541 www.indyindians.com

President & GM: Randy Lewandowski Media: Cheyne Reiter Radio: Howard Kellman & Andrew Kappes

| Field Staff  | Victory Fie    | ld            |
|--|----------------|---------------|
| Manager: Brian Esposito  | Opened: 7/11/  | 96            |
| Pitching: Stan Kyles   | Capacity: 14,5 | 00            |
| Coach: Ryan Long   | Dimensions:    | Left - 320'   |
| Coach: Greg Picart   |                | Right - 320'  |
| Trainer: Dru Scott   |                | Center - 402' |
| Strength: Alan Burr  |                |               |
|  |                |               |
| Victory Field has been named "Best Minor League Park in America" by Baseball America and Sports illustrated. |                |               |

## 2018 PIRATES TOP PROSPECTS (PER BASEBALL AMERICA)

| Player            | Pos. | 2017 Notable                                      |
|-------------------|------|---|
| 1. Mitch Keller   | RHP  | Posted a 1.04 WHIP in 6 starts with AA Altoona    |
| 2. Austin Meadows | OF   | Scored 48 R in 72 games for AAA Indianapolis      |
| 3. Shane Baz      | RHP  | 1st round draft selection out of Tomball, Texas   |
| 4. Ke'Bryan Hayes | 3B   | Stole 27 bases for HiA Bradenton                  |
| 5. Kevin Newman   | SS   | Hit .283 in 40 games for AAA Indianapolis         |
| 6. Cole Tucker    | SS   | Stole 48 bases between HiA Bradenton & AA Altoona |
| 7. Luis Escobar   | RHP  | Struck out 168 in 26 games for LoA West Virginia  |
| 8. Nick Kingham   | RHP  | Tossed 1 CG in 19 starts for AAA Indianapolis     |
| 9. Taylor Hearn   | LHP  | Struck out 106 in 87 IP for HiA Bradenton         |
| 10. Lolo Sanchez  | OF   | Stole 14 bases for GCL Pirates                    |

## INDIANS NOTES

Founded in 1902, the Indians are the second-oldest minor league franchise in American professional baseball ... Indianapolis has also been the top affiliate for Milwaukee, Cincinnati, and the White Sox ('63) ... Indianapolis won back-to-back IL West Division Championships in 2012-2013 and achieved the goal once again in 2015 ... The Knights won the series against the Indians 45-38 at Knights Stadium.

## NOTABLE INDIANAPOLIS ALUMNI

Moises Alou, Aaron Boone, Sean Casey, Gerrit Cole, Dave Concepcion, Delino DeShields, Ken Griffey Sr., Gabby Harnett, Corey Hart, Jose Hernandez, Randy Johnson, Harmon Killebrew, Nap Lajoie, Al Lopez, Roger Maris, Rube Marquard, Starling Marte, Andrew McCutchen, Gregory Polanco, Frank Viola, Ty Wigginton.

# 2018 Charlotte Knights Media Guide



| 10 SEASO                                  |                               |
|---|-------------------------------|
| Home:                                     |                               |
| May 25                                    | 7:04 pm                       |
| May 26                                    | 7:04 pm                       |
| May 27                                    | 7:04 pm                       |
| May 28                                    | 2:05 pm                       |
| JULY 20                                   | 7:05 РМ                       |
| JULY 21                                   | 7:05 рм                       |
| JULY 22                                   | 2:05 рм                       |
| Road:<br>April 20<br>April 21<br>April 22 | 7:15 рм<br>7:05 рм<br>1:35 рм |

'18 SEASON SERIES

## ALL-TIME SERIES

All-time Series record: Indians lead 107-92 At BB&T Ballpark: Indians lead 10-7 At Victory Field: Indians lead 59-40 2017 Season Series: Indians won 5-1 Home 1-2 Road 0-3

## INDIANS INFO

Division: West Governors' cups: 2 Last Title: 2000 Last Playoff app: 2017 MVPs\*: 6 (S. Brault, '17) ROYs: 1 (D. Buford, '63) \*MVP's include both most valuable players and Pitchers







1st Season w/ LHV 1st Season w/ PHI; 15th Overall Last Year: N/A Triple-A Record: 450-409 (.524) Minors Record: 1,039-972 (.517)

Gary Jones enters his first season at the helm of the Iron Pigs after spending the past four seasons as third base coach for the Chicago Cubs. Jones brings 27 seasons of coaching experience to Lehigh Valley, 15 of those coming in the minor leagues. LEHIGH VALLEY IRONPIGS

TRIPLE-A AFFILIATE OF THE PHILADELPHIA PHILLIES (11 TH SEASON)

COCA-COLA PARK 1050 IronPigs Way Allentown, PA 18109 Phone: (610) 841-7447 Fax: (610) 841-1509 WWW.IRONPIGSBASEBALL.COM

President/GM: Kurt Landes Media: Chris Dunham Jr. Radio: Matt Provence

| Field Staff   | Coca-Cola      | Park          |
|---|----------------|---------------|
| Manager: Gary Jones   | Opened: 3/30/  | 08            |
| Pitching: Dave Lundquist  | Capacity: 10,1 | 00            |
| Coach: Sal Rende  | Dimensions:    | Left - 323'   |
| Coach: Wes Helms  |                | Right - 325'  |
| Trainer: Jon May  |                | Center - 400' |
| Strength: Ricky White   |                | _'            |
|   |                |               |
| Coca-Cola Park has meeting space available for rent, including a 10-<br>30 person conference room named the "BOAR"D Room" |                |               |

### 2018 PHILLIES TOP PROSPECTS (PER BASEBALL AMERICA)

| Player              | Pos. | 2017 Notable   |   |
|---------------------|------|--|---|
| 1. J.P. Crawford    | SS   | Made ML debut appearing in 23 games for Phillies     |   |
| 2. Sixto Sanchez    | RHP  | Posted a 2.41 ERA in 13 starts for LoA Lakewood      | A |
| 3. Scott Kingery    | 2B   | Hit .294 in 63 games with AAA Lehigh Valley          |   |
| 4. Adonis Medina    | RHP  | Struck out 133 in 120 IP for LoA Lakewood            | [ |
| 5. Adam Haseley     | OF   | Tallied 5 XBH and drew 6 BB in 18 G for LoA Lakewood | A |
| 6. Jojo Romero      | LHP  | Struck out 128 across LoA Lakewood & HiA Clearwater  |   |
| 7. Jhailyn Ortiz    | OF   | Hit .302 in 47 G for Short Season Williamsport       | 2 |
| 8. Jorge Alfaro     | С    | Hit .318 in 29 ML games for Phillies                 |   |
| 9. Mickey Moniak    | OF   | 2016 No. 1 overall pick; 11 SB for LoA Lakewood      |   |
| 10. Franklyn Kilome | RHP  | Struck out 103 across HiA Clearwater & AA Reading    |   |
|                     |      |  |   |

### **IRONPIGS NOTES**

The IronPigs name is a reference to pig iron, used in the manufacturing of steel, for which the Lehigh Valley region of Pennsylvania is world-renowned ... In 2011, the IronPigs made it to the Governors' Cup finals, losing to Columbus three games to one ... The Knights won the series against the Lehigh Valley 16-8 at Knights Stadium

### NOTABLE LEHIGH VALLEY ALUMNI

Phillippe Aumont, Josh Barfield, Antonio Bastardo, Andres Blanco, Domonic Brown, Carlos Carrasco, Jason Donald, Freddy Galvis, J.A. Happ, Kyle Kendrick, Lou Marson, John Mayberry Jr., Brandon Moss, Ryan Vogelsong, Vance Worley.

## 2018 Charlotte Knights Media Guide



| '18 SEASC                            | ON SERIES                     |
|--------------------------------------|-------------------------------|
| Home:<br>June 8<br>June 9<br>June 10 | 7:04 рм<br>7:04 рм<br>2:05 рм |
| Road:<br>May 29<br>May 30<br>May 31  | 7:05 рм<br>7:05 рм<br>7:05 рм |
| ALL-TIMI                             | E SERIES                      |

All-time series record: Series tied 39-39 At BB&T Ballpark: Knights lead 8-6 At Coca-Cola Park: Ironpigs lead 25-15 2017 Season Series: Knights won 6-1 Home: 3-0 Road: 3-1

### **IRONPIGS INFO**

Division: North Governors' cups: 0 Titles: – Last playoff app: 2017 MVPs\*: 3 (Rhys Hoskins, '17) ROYs: 1 (Rhys Hoskins, '17) \*MVP's include both most valuable players and Pitchers



| UB |
|----|
|    |
|    |
|    |

PAT KELLY

1st Season w/ LOU 12th Season w/ CIN; ?th Overall Last Year: 34-36 (AA) Triple-A Record: 685-741 (.480) Minors Record: 1,797-1.864 (.491)

9. Vladamir Gutierrez

10. Tyler Stephenson

# LOUISVILLE BATS

TRIPLE-A AFFILIATE OF THE CINCINNATI REDS (19TH SEASON)

LOUISVILLE SLUGGER FIELD **401 EAST MAIN STREET** LOUISVILLE, KY 40202 PHONE: (502)-614-4546 Fax: (502)-212-2590 WWW.BATSBASEBALL.COM

IL OPPONENTS

PRESIDENT: GARY ULMER MEDIA: ALEX MAYER RADIO: NICK CURRAN

| Minors Record: 1,797-1,864   | <u>+ (.491)</u>   Fie                 | eld Staff   | Louisville S   | Slugger Field  | '18 SEASC   | DN SERIES   |
|--|---------------------------------------|---|--|--|---|---|
| Pat Kelly will embark of   |                                       | nager: Pat Kelly  | Opened: 4/12/  |  | Home:   |   |
| twelfth season in the Reds   |                                       | ching: Jeff Fassero   | Capacity: 13,1   | 31   | AUGUST 16   | 7:04 рм   |
| nization, his first as mana  |                                       | ach: Leon Durham  |  |  | AUGUST 17   | 7:04 рм   |
| Louisville, in 2018. Kelly   | · · · · · · · · · · · · · · · · · · · | ach: Dick Schofield   | Dimensions:  | Left - 325'  | AUGUST 18   | 7:04 рм   |
| the past three seasons as ager of Double-A Pensacol  |                                       | iner: Steve Gober<br>ength: Matt Hall   |  | Right - 340'<br>Center - 400'  | AUGUST 19   | 5:05 рм   |
| Blue Wahoos were co-chan   |                                       |   |  |  |   |   |
| of the Southern League   |                                       | e mile down Main Street fro   | m Louisville Slugger   | Field is The Louis-  | Road:   |   |
| Kelly's tutelage in 2017.  | Ville                                 | e Slugger Museum and Fac  | tory.  |  | April 23  | 6:30 рм   |
|  |                                       |   |  |  | April 24  | 6:30 рм   |
| 2018 REDS  | 5 TOP PF                              | ROSPECTS (PEI   | r Baseball Am  | IERICA)  | April 25  | 11:00 ам  |
|  |                                       |   |  |  |   |   |
| Player   | Pos.                                  | 2017 Notable  |  |  | ALL-TIME  | E SERIES  |
|  | <b>Pos.</b><br>3B                     | <b>2017 Notable</b><br>Hit .340 w/ 10 HR and  | d 34 RBI in 57 G fo  |  |   |   |
| Player   |                                       |   |  | or AA Pensacola  | All-time series   | Record:   |
| <b>Player</b><br>1. Nick Senzel  | 3B                                    | Hit .340 w/ 10 HR and   | aft pick out of Sher   | or AA Pensacola<br>man Oaks, CA  | All-time series<br>Bats lead  | Record:<br>109-94   |
| <b>Player</b><br>1. Nick Senzel<br>2. Hunter Greene  | 3B<br>RHP                             | Hit .340 w/ 10 HR and<br>2017 No. 1 overall dra   | aft pick out of Sher<br>29 games for Lo  | or AA Pensacola<br>man Oaks, CA<br>A Datyon  | All-time series<br>Bats lead<br>At BB&T Ballp   | Record:<br>109-94<br>ark:   |
| <b>Player</b><br>1. Nick Senzel<br>2. Hunter Greene<br>3. Taylor Trammell  | 3B<br>RHP<br>OF                       | Hit .340 w/ 10 HR and<br>2017 No. 1 overall dra<br>Stole 41 bases in 1  | aft pick out of Sher<br>29 games for Lo,<br>irting 4 games for   | or AA Pensacola<br>man Oaks, CA<br>A Datyon<br>r Cincinnati                                      | All-time series<br>Bats lead  | Record:<br>109-94<br>ark:   |
| <b>Player</b><br>1. Nick Senzel<br>2. Hunter Greene<br>3. Taylor Trammell<br>4. Tyler Mahle  | 3B<br>RHP<br>OF<br>RHP                | Hit .340 w/ 10 HR and<br>2017 No. 1 overall dra<br>Stole 41 bases in 1<br>Made ML debut sta   | aft pick out of Sher<br>29 games for Lo,<br>irting 4 games for<br>games for Cinc                                       | or AA Pensacola<br>man Oaks, CA<br>A Datyon<br>r Cincinnati<br>cinnati                           | All-time series<br>Bats lead<br>At BB&T Ballp<br>Knights le   | Record:<br>109-94<br>ark:<br>ad 8-6                               |
| <b>Player</b><br>1. Nick Senzel<br>2. Hunter Greene<br>3. Taylor Trammell<br>4. Tyler Mahle<br>5. Jesse Winker   | 3B<br>RHP<br>OF<br>RHP<br>OF          | Hit .340 w/ 10 HR and<br>2017 No. 1 overall dra<br>Stole 41 bases in 1<br>Made ML debut sta<br>Hit .298 in 47 ML                      | aft pick out of Sher<br>29 games for Lov<br>irting 4 games for<br>games for Cinc<br>P in 25 games fo                   | or AA Pensacola<br>man Oaks, CA<br>A Datyon<br>r Cincinnati<br>cinnati<br>r LoA Dayton           | All-time series<br>Bats lead<br>At BB&T Ballp<br>Knights le<br>At LS Field:<br>Bats lead<br>2017 Season S | Record:<br>109-94<br>ark:<br>ad 8-6<br>58-47<br>Series:           |
| <b>Player</b> <ol> <li>Nick Senzel</li> <li>Hunter Greene</li> <li>Taylor Trammell</li> <li>Tyler Mahle</li> <li>Jesse Winker</li> <li>Tony Santillan</li> </ol> | 3B<br>RHP<br>OF<br>RHP<br>OF<br>RHP   | Hit .340 w/ 10 HR and<br>2017 No. 1 overall dra<br>Stole 41 bases in 1<br>Made ML debut sta<br>Hit .298 in 47 ML<br>Posted a 1.25 WHI | aft pick out of Sher<br>29 games for Lo<br>rting 4 games for<br>games for Cinc<br>P in 25 games fo<br>46 bases for LoA | or AA Pensacola<br>man Oaks, CA<br>A Datyon<br>r Cincinnati<br>cinnati<br>r LoA Dayton<br>Dayton | All-time series<br>Bats lead<br>At BB&T Ballp<br>Knights le<br>At LS Field:<br>Bats lead                  | Record:<br>109-94<br>ark:<br>ad 8-6<br>58-47<br>Series:<br>on 8-2 |

Struck out 94 in 103 IP for HiA Daytona

Drove in 50 runs for LoA Dayton

Road 6-1

### **BATS INFO**

Division: West Governors' Cups: 1 Last title: 2001 Last playoff app: 2010 MVPs\*: 4(J. Lehr, '09) ROYs: 2(J. Votto, '07) \*MVP's include both most valuable players and Pitchers

## 2018 Charlotte Knights Media Guide

Lopez, Rafael Santana, Jose Uribe, Andy Van Slyke, Joey Votto.

**BATS NOTES** 

The Bats won their lone Governors' Cup title in 2001. The Bats were ahead 1-0 in

the best-of-five series when the 9/11 attacks occurred. The league canceled the

series and declared the Bats champions ... Former Knights catcher Corky Miller 's

number is the only one retired in Bats franchise history ... The Bats won the series

NOTABLE LOUISVILLE ALUMNI

Homer Bailey, Tucker Barnhart, Jay Bruce, Vince Coleman, Adam Dunn, Edwin

Encarnacion, Dwight Evans, Billy Hamilton, Lance Johnson, Brian Jordan, Felipe

RHP

С

against the Knights 45-39 at Knights Stadium.





**RON JOHNSON** 

7th Season w/ NOR 7th Season w/ BAL; 27th Overall Last Year: 66-76 (AAA) Triple-A Record: 939-923 (.504) Minors Record:1,683-1,702 (.497)

The 2015 International League Manager of the Year, Ron Johnson returns to Norfolk after leading the Tides to a South Division title during the same season. Johnson enters his 7th as manager of the Tides.

# NORFOLK TIDES

TRIPLE-A AFFILIATE OF THE BALTIMORE ORIOLES (12TH SEASON)

HARBOR PARK 150 Park Avenue Norfolk, VA 23510 Phone: (757) 622-2222 Fax: (757) 624-9090 www.norfolktides.com

GM: Joe Gregory Media: Ian Locke Radio: Pete Michaud & Jeff McCarragher

| Field Staff                             | Harbor Park          | κ               |
|---|----------------------|-----------------|
| Manager: Ron Johnson                    | Opened: 4/14/93      | 3               |
| Pitching: Mike Griffin                  | Capacity: 12,06      | 7               |
| Coach: Butch Davis                      | Dimensions:          | Left - 333'     |
| Coach: Jose Hernandez                   |                      | Right - 318'    |
| Trainer: Chris Poole                    |                      | Center - 410'   |
| Strength: Trevor Howell                 |                      |                 |
|   |                      |                 |
| Harbor Park's best kept secret is "Hits | at the Park", a full | service restau- |
| rant overlooking the diamond.           |                      |                 |

### 2018 ORIOLES TOP PROSPECTS (PER BASEBALL AMERICA)

| Player               | Pos.  | 2017 Notable                                    |
|----------------------|-------|---|
| 1. Austin Hays       | OF    | Made ML debut appearing in 20 games for Orioles |
| 2. Ryan Mountcastle  | 3B/SS | Hit .314 in 88 games for HiA Frederick          |
| 3. Chance Sisco      | С     | Made ML debut appearing in 10 games for Orioles |
| 4. Hunter Harvey     | RHP   | Posted a 2.08 ERA in 3 starts with LoA Delmarva |
| 5. D.L. Hall         | LHP   | 1st round draft selection out of Valdosta, GA   |
| 6. Tanner Scott      | LHP   | Made ML debut appearing in 2 games for Orioles  |
| 7. Cody Sedlock      | RHP   | Struck out 69 in 20 starts for HiA Frederick    |
| 8. Anthony Santander | OF    | Made ML debut appearing 13 in games for Orioles |
| 9. Cedric Mullins    | OF    | Hit .265 in 76 games for AA Bowie               |
| 10. Chris Lee        | LHP   | Struck out 83 in 116 IP for AAA Norfolk         |

### **TIDES NOTES**

Prior to the Tides affiliation with Baltimore in 2007, they had a 38-year affiliation (1969-2006) with the New York Mets (at the time it was the third longest in Triple-A behind only Atlanta and Richmond) ... When the Tides moved into Harbor Park, they replaced the "Tidewater" in their name with that of Norfolk ... The Knights won the series against Norfolk 103-88 at Knights Stadium

### NOTABLE NORFOLK/TIDEWATER ALUMNI

Billy Beane, Heath Bell, Zach Britton, Jeremy Burnitz, Octavio Dotel, Todd Hundley, Jason Isringhausen, Jim Johnson, Lastings Milledge, Melvin Mora, Tom O'Malley, Jose Reyes, Matt Wieters, Mookie Wilson, David Wright.

## 2018 Charlotte Knights Media Guide



| '18 SEASON   | SERIES  |
|--|---|
| Home:<br>April 27<br>April 28<br>April 29<br>May 21<br>May 22<br>May 23<br>May 24<br>July 30<br>July 31<br>August 1<br>August 2                            | 7:04 PM<br>7:04 PM<br>2:05 PM<br>7:04 PM<br>7:04 PM<br>7:04 PM<br>7:04 PM<br>7:04 PM<br>7:04 PM<br>7:04 PM<br>7:04 PM   |
| Road:<br>April 9<br>April 10<br>April 11<br>June 14<br>June 15<br>June 15<br>June 16<br>June 17<br>July 2<br>July 3<br>August 21<br>August 22<br>August 23 | 6:35 PM<br>6:35 PM<br>12:05 PM<br>7:05 PM<br>7:05 PM<br>1:05 PM<br>7:05 PM<br>7:05 PM<br>7:05 PM<br>7:05 PM<br>12:05 PM |

ALL-TIME SERIES All-time series record: Knights lead 237-224 At BB&T Ballpark: Knights lead 25-20 At Harbor Park: Tides lead 116-109 2017 Season Series: Series tied 11-11 Home 7-4 Road 4-7

TIDES INFO Division: South Governors' cups: 5 Last title: 1985 Last playoff app: 2015 Mvps\*: 12 (R. Petagine, '97) Roys: 4 (J. Isringhausen '95) \*MVP's include both most valuable playersandPitchers





**KEVIN BOLES** 

5th Season w/ PAW 11th Season w/ BOS: 19th Overall Last Year: 67-75 (AAA) Triple-A Record: 279-293 (.488) Minors Record: 1,076-1,079 (.499)

Kevin Boles is back for his fifth season at the helm of Pawtucket, his 11th season in the Boston Red Sox organization. Boles led the PawSox to a 67-75 mark in 2017. Boles led the Sox to the playoffs in his first season as manager.

# **PAWTUCKET RED SOX**

TRIPLE-A AFFILIATE OF THE BOSTON RED SOX (46TH SEASON)

MCCOY STADIUM **ONE BEN MONDOR WAY** PAWTUCKET, RI 02861 PHONE: (401) 724-7300 Fax: (401) 724-2140 WWW.PAWSOX.COM

MEDIA: BILL WANLESS

| 2 | 557 |  |
|---|-----|--|

EXECUTIVE VP/GM: DAN REA III RADIO: JOSH MAURER & WILL FLEMING

| ļ | Field Staff                             | McCoy Sta           | dium          |
|---|---|---------------------|---------------|
|   | Manager: Kevin Boles                    | Opened: 7/4/42      | >             |
|   | Pitching: Kevin Walker                  | Capacity: 10,03     | 31            |
|   | Coach: Rich Gedman                      | Dimensions:         | Left - 325'   |
|   | Coach: Bruce Crabbe                     |                     | Right - 325'  |
|   | Trainer: Eric Velazquez                 |                     | Center - 400' |
|   | Strength: Kirby Retzer                  |                     |               |
|   |   |                     |               |
|   | McCoy Stadium is the oldest park in the | ne                  |               |
|   | International League by 46 years (Cod   | ca-Cola Field, 1988 | 3)            |

### 2018 RED SOX TOP PROSPECTS (PER BASEBALL AMERICA)

| Player                 | Pos.  | 2017 Notable   |
|------------------------|-------|--|
| 1. Jay Groome          | LHP   | Struck out 58 in 44 IP for LoA Greenville                |
| 2. Michael Chavis      | 3B    | Hit .323 in 59 G with HiA Salem; promoted to AA Portland |
| 3. Tanner Houck        | RHP   | 1st round draft selection out of Missouri                |
| 4. Bryan Mata          | RHP   | Posted a 3.74 ERA in 17 starts for LoA Greenville        |
| 5. Cole Brannen        | OF    | 2nd round draft selection out of Perry, GA               |
| 6. Darwinzon Hernandez | LHP   | Struck out 116 in 23 starts for LoA Greenville           |
| 7. Sam Travis          | 1B    | Made ML debut appearing in 33 G for Red Sox              |
| 8. Mike Shawaryn       | RHP   | Posted a 13.2 K/9 in 10 starts for LoA Greenville        |
| 9. Alex Scherff        | RHP   | 5th round draft selection out of Colleyville, TX         |
| 10. Marco Hernandez    | SS/2B | Missed most of season due to injury                      |

### PAWSOX NOTES

Pawtucket has two of the five nine inning perfect games in IL history (Bronson Arroyo vs. Buffalo on 8/10/03 and Tomo Ohka vs. Charlotte on 6/1/00) ... The PawSox played in and won the longest game in professional baseball history, a 33-inning affair against the Red Wings at McCoy Stadium April 18,1981 ... The PawSox won the series at Knights Stadium 52-46

### NOTABLE PAWTUCKET ALUMNI

Bronson Arroyo, Wade Boggs, Clay Bucholz, Roger Clemens, Dennis Eckersley, David Eckstein, Jacoby Ellsbury, Nomar Garciaparra, Jon Lester, Trot Nixon, Jonathan Papelbon, Carl Pavano, Dustin Pedroia, Jim Rice, Freddy Sanchez, Jason Varitek, Mo Vaughn, Kevin Youkilis.

2018 Charlotte Knights Media Guide

| '18 SEASC   | ON SERIES                                |
|---|--|
| Home:<br>July 16<br>July 17<br>July 18<br>July 19 | 7:04 рм<br>7:04 рм<br>7:04 рм<br>7:04 рм |
| Road:<br>July 27<br>July 28<br>July 29            | 7:05 рм<br>6:15 рм<br>1:35 рм            |

#### ALL-TIME SERIES

All-time series record: PawSox lead 114-110 At BB&T Ballpark: PawSox lead 7-6 At McCoy Stadium: Knights lead 57-55 2017 Season Series: PawSox won 4-2 Home 2-1 Road 0-3

PawSox INFO

Division: North Governors' cups: 4 Last title: 2014 Last Playoff app: 2014 MVPs\*: 14 (A. Ranaudo, '14) ROYs: 3 (B. Rose, '99) \*MVP's include both most valuable players and Pitchers





JOEL SKINNER

1st Season w/ ROC 1st Season w/ MIN; 13th Overall Last Year: N/A Triple-A Record: 371-349 (.515) Minors Record: 860-777 (.525)

After spending 2017 away from baseball, Joel Skinner returns in 2018 to manage the Red Wings in his 13th minor league season. Skinner last managed in the White Sox organization in 2016 with Class-A Advanced Winston-Salem. Before that, Skinner spent four seasons as manager of Triple-A Charlotte.

# **ROCHESTER RED WINGS**

Triple-A affiliate of the Minnesota Twins (16th season)

FRONTIER FIELD **ONE MORRIE SILVER WAY** ROCHESTER, NY 14608 PHONE: (585) 454-1001 Fax: (585) 454-1056 WWW.REDWINGSBASEBALL.COM

IL OPPONENTS

GM: DAN MASON Media: Nate Rowan RADIO: JOSH WHETZEL

| REDIVINGS |
|-----------|
|           |



| Field Staff   | Frontier Field |              | '18 SEASON SERIES      |                    |
|---|----------------|--------------|------------------------|--------------------|
| Manager: Joel Skinner   | Opened: 7/11/9 | 96           |                        |                    |
| Pitching: Stu Clibum  | Capacity: 13,5 | 00           | Home:                  |                    |
| Coach: Chad Allen   | Dimensions:    | Left - 335'  | APRIL 16               | 7:04 рм            |
| Coach: Mike McCarthy  |                | Right - 325' | APRIL 17               | 7:04 рм            |
| Trainer: Chris Johnson  |                | Center - 402 | APRIL 18               | 7:04 рм            |
| Strength: Ryan Grose  |                |              |                        | 1.011.             |
| Road:   |                |              |                        |                    |
| While the Wings didn't move in until 1997, Frontier Field opened on |                |              | AUGUST 10              | 7:05 рм            |
| 7/11/96 for a Beach Boys Concert.                                   |                |              | AUGUST 10              | 7:05 РМ<br>7:05 РМ |
|   |                |              | AUGUST 11<br>AUGUST 12 | 1:05 РМ            |
| P PROSPECTS (Per E  | BASEBALL AM    | 1ERICA)      | AUGUSTIZ               | 1.03 PM            |
| 2017 Natabla  |                |              |                        |                    |

#### Plaver

| i layel              | 103.  |
|----------------------|-------|
| 1. Royce Lewis       | SS    |
| 2. Wander Javier     | SS    |
| 3. Alex Kirilloff    | OF    |
| 4. Stephen Gonsalves | LHP   |
| 5. Brusdar Graterol  | RHP   |
| 6. Fernando Romero   | RHP   |
| 7. Brent Rooker      | OF/1B |
| 8. Nick Gordon       | SS/2B |
| 9. Blayne Enlow      | RHP   |
| 10. Tyler Jay        | LHP   |
|                      |       |

2018 TWINS TOP PR

#### Pos 2017 Notable

|        | SS    | 1st round draft selection out of San Juan Capistrano, CA |
|--------|-------|--|
| r      | SS    | HIt .299 in 41 games for Rookie Elizabethton             |
|        | OF    | Missed season after undergoing Tommy John surgery        |
| salves | LHP   | Went 8-3 with a 2.68 ERA in 15 starts for AA Chattanooga |
| erol   | RHP   | Went 2-1 with a 3.92 ERA for Rookie Elizabethton         |
| mero   | RHP   | Struck out 120 in 24 games for AA Chattanooga            |
|        | OF/1B | Hit 11 HR and 35 RBI in 40 G for HiA Ft. Myers           |
|        | SS/2B | HIt 29 doubles in 122 games for AA Chattanooga           |
| ,      | RHP   | 3rd round draft selection out of St. Amant, LA           |
|        | LHP   | Posted a 1.50 ERA in 3 games for HiA Ft. Myers           |

### **RED WINGS NOTES**

According to Rochester sports historian Douglas Brei, Rochester is one of six franchises in North American professional sports history to play in the same city and league continuously and uninterrupted since the 19th century ... The Knights won the series against Rochester 58-42 at Knights Stadium ... Joel Skinner is the all-time winningest manager in Knights' franchise history with 285 wins.v

### NOTABLE ROCHESTER ALUMNI

Sammy Baugh, Dan Brouthers, Byron Buxton, Matt Garza, Bob Gibson, Jerry Hairston, Jr., Garrett Jones, Max Kepler, Joe Mauer, Justin Morneau, Eddie Murray, Stan Musial, Mike Mussina, Cal Ripken, Jr., Curt Schilling.

## 2018 Charlotte Knights Media Guide

### 7:05 PM 7:05 PM 1:05 PM **ALL-TIME SERIES** All-time series record: Wings lead 116-107 At BB&T Ballpark: Wings lead 9-4

At Frontier Field: Wings lead 65-45 2017 Season Series: Wings won 5-1 Home 1-2 Road 0-3

### **RED WINGS INFO**

Division: North Governors' cups: 10 Last Title: 1997 Last Playoff app: 2013 MVPs\*: 19(C. Colabello, '13) ROYs: 17 (C. Colabello, '13) \*MVP's include both most valuable players and Pitchers





BOBBY MITCHELL

1st Season w/ SWB 3rd Season w/ NYY; 6th Overall Last Year: N/A Triple-A Record: 0-0 Minors Record: 609-508 (.545)

Bobby Mitchell enters his first season in Triple-A after Al Pedrique left Scranton/WB to become the Oakland A's third base coach. Mitchell previously managed Double-A Trenton for two seasons leading the Thunder to 87 and 92 wins in 2016 and 2017 respectively.

# SCRANTON/WB RAILRIDERS

TRIPLE-A AFFILIATE OF THE NEW YORK YANKEES (12TH SEASON)

PNC FIELD 50 Glenmaura National Blvd. Suite 101, Moosic, PA 18507 Phone: (570) 969-2255 Fax: (570) 963-6564 www.swbrailriders.com

Team President/GM: Josh Olerud Media: Adam Marco Radio: Adam Marco & Adam Giardino

| Field Staff  | PNC Field            |                              |
|--|----------------------|------------------------------|
| Manager: Bobby Mitchell  | Opened: 4/26/8       | 9                            |
| Pitching: Tommy Phelps   | Capacity: 10,31      | 0                            |
| Coach: Travis Chapman  | Dimensions:          | Left - 330'                  |
| Coach: Doug Davis<br>Coach: Phil Plantier<br>Trainer: Darren London<br>Strength: Brad Hyde |                      | Right - 330'<br>Center- 408' |
| The RailRiders played the entire 2012 was being renovated,                                 | season on the road v | while PNC Field              |

### 2018 YANKEES TOP PROSPECTS (PER BASEBALL AMERICA)

| Player              | Pos.  | 2017 Notable                                    |
|---------------------|-------|---|
| 1. Gleyber Torres   | SS    | Hit .309 in 23 games for AAA Scranton/WB        |
| 2. Estevan Florial  | OF    | Hit .297 and stole 17 bases for LoA Charleston  |
| 3. Justus Sheffield | LHP   | Struck out 82 in 93 IP for AA Trenton           |
| 4. Chance Adams     | RHP   | Went 11-5 with a 2.89 ERA for AAA Scranton/WB   |
| 5. Miguel Andujar   | 3B    | Made ML debut appearing in 5 games for Yankees  |
| 6. Albert Abreu     | RHP   | Posted a 1.84 ERA in 3 games for LoA Charleston |
| 7. Luis Medina      | RHP   | Struck out 22 in 23 IP for Rookie Pulaski       |
| 8. Thairo Estrada   | SS/2B | Hit .301 in 122 games for AA Trenton            |
| 9. Domingo Acevedo  | RHP   | Podted a 2.38 ERA in 14 starts for AA Trenton   |
| 10. Dillon Tate     | RHP   | Went 6-0 with a 2.62 ERA for HiA Tampa          |

### RAILRIDERS NOTES

On Nov. 14, 2012, the Scranton/Wilkes-Barre RailRiders were announced as the team's permanent name ... Scranton made history in 2010, becoming the first club in the IL's 126-year history to win five consecutive division championships ... The RailRiders won the series at Knights Stadium 53-45

### NOTABLE SCRANTON/WILKES BARRE ALUMNI

Marlon Anderson, John Axford, Dellin Betances, Shelley Duncan, Kosuke Fukudome, Brett Gardner, Ryan Howard, Phil Hughes, Austin Jackson, Ian Kennedy, Brandon Laird, Mike Lieberthal, Brett Myers, Scott Rolen, Jimmy Rollins, Gary Sanchez, Chase Utley, Randy Wolf, Shane Victorino.

## 2018 Charlotte Knights Media Guide

| Pais | UDERS . |
|------|---------|
|      | Ń       |

| Home:    |          |
|----------|----------|
| April 12 | 7:04 рм  |
| April 13 | 7:04 рм  |
| April 14 | 7:04 рм  |
| April 15 | 2:05 рм  |
| Road:    |          |
| JULY 24  | 7:05 рм  |
| JULY 25  | 7:05 рм  |
| JULY 26  | 12:05 рм |
|          |          |

'18 SEASON SERIES

ALL-TIME SERIES

All-time series record: Riders lead 122-102 At BB&T Ballpark: Riders lead 7-6 At PNC Field: Riders lead 61-55 2017 Season Series: Riders won 5-2 Home 0-3 Road 2-2

RAILRIDERS INFO

Division: North Governors' cups: 2 Last Title: 2016 Last Playoff app: 2017 MVPs\*: 5 (B. Gamel,'16) ROYs: 4 (B. Gamel,'15)) \*MVP's include both most valuable players and Pitchers





2nd Season w/ SYR (2011) 14th Season w/ WAS; 14th Overall Last Year: N/A Triple-A Record: 66-74 (.471) Minors Red

Randy Knor Gardner, Jr. a roving inst tionals orga the past two advisor and for the N managed Sy

2018

Player

# SYRACUSE CHIEFS

TRIPLE-A AFFILIATE OF THE WASHINGTON NATIONALS (10TH SEASON)

NBT BANK STADIUM **ONE TEX SIMONE DRIVE** SYRACUSE, NY 13208 PHONE: (315) 474-7833 Fax: (315) 474-2658 WWW.SYRACUSECHIEFS.COM

GM: JASON SMOROL MEDIA: ERIC GALLANTY RADIO: ERIC GALLANTY



| ecord: 417-420 (.498   | ) Fie   | eld Staff   | NBT Bank   | Stadium  | '18 SEASO                           | N SERIES                      |
|--|---|---|--|--|-------------------------------------|-------------------------------|
| orr takes over for Bi<br>r. who left to becon<br>structor within the N<br>anization. Knorr spe<br>to seasons as a seni<br>nd roving coordinat<br>Nationals. Previous | ne Pito<br>a- Coa<br>ent Trai<br>or Stre<br>or Stre | nager: Randy Knorr<br>hing: Brad Holman<br>ach: Brian Daubach<br>ner: Eric Montague<br>ength: Mike Warren | Opened: 4/10/9<br>Capacity: 11,07<br>Dimensions: | 71<br>Left - 330'<br>Right - 330'<br>Center - 400' | Home:<br>June 5<br>June 6<br>June 7 | 7:04 рм<br>7:04 рм<br>7:04 рм |
| Syracuse in 2011.  | 11  | last Astro Turf playing surface in<br>r stadium went to natural grass.                                    | the IL was repla                                 | ced in 2008 when                                   | Road:<br>August 7                   | 6:35 рм                       |
|  |   |   |  |  | AUGUST 8                            | 6:35 рм                       |
| NATIONAL   | STOF  | P PROSPECTS (PE   | R BASEBALI                                       | _AMERICA)  | AUGUST 9                            | 6:35 рм                       |
|  | <b>Pos.</b><br>OF                                   | <b>2017 Notable</b><br>Made ML debut appear   | ing in 13 G fo                                   | or Nationals                                       | ALL-TIME                            | SERIES                        |
| 00100  |   |   |  | i i tationalo                                      |                                     |                               |

| 1. Victor Robles  | OF    | Made ML debut appearing in 13 G for Nationals         |
|-------------------|-------|---|
| 2. Juan Soto      | OF    | Slashed .360/.427/.532 in 23 games for LoA Hagerstown |
| 3. Erick Fedde    | RHP   | Made ML debut starting 3 G for Nationals              |
| 4. Carter Kieboom | SS    | Hit .296 in 48 games with LoA Hagerstown              |
| 5. Seth Romero    | LHP   | 2017 1st round draft selection out of Houston         |
| 6. Luis Garcia    | 2B/SS | Batted .302 in 49 games for Gulf Coast Nationals      |
| 7. Wil Crowe      | RHP   | 2017 2nd round draft selection out of South Carolina  |
| 8. Daniel Johnson | OF    | Hit .294 and stole 10 bases for HiA Potomac           |
| 9. Raudy Read     | С     | Made ML debut appearing in 8 G for Nationals          |
| 10. Yasel Antuna  | SS/3B | Hit .301 in 48 games for Gulf Coast Nationals         |

### CHIEFS NOTES

The Chiefs' franchise dates back to 1934, when the IL's Jersey City Skeeters moved to Syracuse and were renamed the Chiefs ... The franchise played in the IL through 1955 (winning five championships) ... The Chiefs have played in Syracuse without interruption since their rebirth in 1961 ... The Knights won the series against Syracuse 49-47 at Knights Stadium

### NOTABLE SYRACUSE ALUMNI

Danny Ainge, Chris Carpenter, Bobby Cox, Carlos Delgado, Tony Fernandez, Shawn Green, Roy Halladay, Adam Lind, Fred McGriff, Hank Sauer, Trea Turner, Chris Weinke, David Wells, Vernon Wells, Jayson Werth, Vic Willis.

## 2018 Charlotte Knights Media Guide

| JUNE /  | 7.0 <del>4</del> PM                              |
|---|--|
| Road:<br>August 7<br>August 8<br>August 9   | 6:35 рм<br>6:35 рм<br>6:35 рм                    |
| AUGUST 9  | 0.33 PM  |
| ALL-TIM   | E SERIES   |
| All-time series<br>Chiefs lead<br>At BB&T Ballp<br>Knights lead<br>At NBT Bank:<br>Chiefs lead<br>2017 Season 3<br>Chiefs won<br>Home 1-2<br>Road 1-2 | I 115-102<br>ark<br>Id 8-5<br>I 63-45<br>Series: |
| CHIEF   | S INFO   |

Division: North Governors' cups: 9 Last title: 2014 Last playoff app: 2014 MVPs\*: 12 (S. Souza Jr. '14) ROYs: 7 (S. Souza Jr, '14) \*MVP's include both most valuable players and Pitchers





Doug Mientkiewicz

1st Season w/ TOL 1st Season w/ DET; 6th Overall Last Year: N/A Triple-A Record: 0-0 Minors Record: 312-239 (.566)

Toledo-native Doug Mientkiewicz takes over the reigns of the Mud Hens from the departing Mike Rojas who now manages Double-A Northwest Arkansas. Mientkiewicz previously served as manager of the Fort Myers Miracle.

# **TOLEDO MUD HENS**

TRIPLE-A AFFILIATE OF THE DETROIT TIGERS (31 TH SEASON)

FIFTH THIRD FIELD 406 Washington Street Toledo, OH 43604 Phone: (419) 725-4367 Fax: (419) 725-4368 www.mudhens.com

Executive VP/GM: Erik Ibsen Media: Rob Wiercinski Radio: Jim Weber

| Field Staff                           | Fifth Third      | Field           |
|---------------------------------------|------------------|-----------------|
| Manager: Doug Mientkiewicz            | Opened: 4/9/0    | 2               |
| Pitching: Jeff Pico                   | Capacity: 10,3   | 00              |
| Coach: Brian Harper                   |                  |                 |
| Coach: Basilio Cabrera                | Dimensions:      | Left - 320'     |
| Trainer: Chris McDonald               |                  | Right - 320'    |
| Strength: Jeff Mathers                |                  | Center - 400'   |
|                                       |                  |                 |
| The Roost section of Fifth Third Fiel | d was named by I | ESPN.com as the |
| best seats to watch a game in MiLB    |                  |                 |

### 2018 TIGERS TOP PROSPECTS (PER BASEBALL AMERICA

| Player              | Pos.  | 2017 Notable   |
|---------------------|-------|--|
| 1. Franklin Perez   | RHP   | Acquired from Astros in Justin Verlander trade                   |
| 2. Alex Faedo       | RHP   | 2017 1st round draft selection out of Florida                    |
| 3. Matt Manning     | RHP   | Posted a 1.84 ERA with Short Season Connecticut                  |
| 4. Beau Burrows     | RHP   | Sported a 1.94 ERA in 11 starts with HiA Lakeland                |
| 5. Jake Rogers      | С     | Acquired from Astros in Justin Verlander trade                   |
| 6. Daz Cameron      | OF    | Acquired from Astros; 32 SB with LoA Quad Cities                 |
| 7. Isaac Paredes    | SS/2B | Acquired from Cubs; 49 RBI with LoA South Bend                   |
| 8. Dawel Lugo       | 3B/SS | Acquired from D-backs; 65 combined RBI with AA Jackson & AA Erie |
| 9. Christin Stewart | OF    | Posted a .501 SLG in 136 games with AA Erie                      |
| 10. Gregory Soto    | LHP   | Posted a 2.25 ERA in 5 starts with HiA Lakeland                  |
|                     |       |  |

### MUD HENS NOTES

Although the Tigers have been the predominant MLB parent of the IL Mud Hens (1967–73 and since 1987), the team has also been affiliated with the Philadelphia Phillies (1974–75), Cleveland Indians (1976–77), Minnesota Twins (1978–86) and the Yankees (1965–66) ... The Knights won the series against Toledo at Knights Stadium 77-52

### NOTABLE TOLEDO ALUMNI

Phil Coke, Juan Encarnacion, Dave Engle, Curtis Granderson, Omar Infante, Brandon Inge, Jose Lima, Ryan Ludwick, Carlos Pena , Ryan Raburn, Fernando Rodney, Bill Terry, Hack Wilson.

## 2018 Charlotte Knights Media Guide



| Home:<br>June 22<br>June 23<br>June 24 | 7:04 рм<br>7:04 рм<br>2:05 рм   |
|--|---------------------------------|
| Road:<br>May 15<br>May 16<br>May 17    | 6:35 рм<br>10:35 ам<br>10:35 ам |

'18 SEASON SERIES

### ALL-TIME SERIES


All-time series record: Knights lead 163-131 At BB&T Ballpark Knights lead 7-6 At Fifth Third Field: Knights lead 79-73 2017 Season Series: Series tied 3-3 Home 1-2 Road 2-1

### MUD HENS INFO

Division: West Governors' Cup: 3 Last title: 2006 Last playoff app: 2007 MVPs\*: 6 (M. Hessman,'07) ROYs: 0 \*MVP's include both most valuable players and Pitchers



## CHARLOTTE BASEBALL HISTORY





## YEAR-BY-YEAR RECORDS



| YEAR         | MANAGER                                | RECORD                       | DIV. FINISH | LEAGUE                       |
|--------------|--|------------------------------|-------------|------------------------------|
| 1901         | Ed Ashenback                           | 50-55 (.476)                 | 3rd         | Virginia-N. Carolina         |
| 1902         | Ed Ashenback                           | 44-14 (.786)                 | 1st         | North Carolina (C)           |
| 1905         | E.L. Kessler                           | 40-42 (.488)                 | 2nd         | Virginia-N. Carolina         |
| 1908         | Jess Reynolds                          | 40-47 (.460)                 | 5th         | Carolina Association (D)     |
| 1909         | D. Collins/L. Cross                    | 46-63 (.422)                 | 5th         | Carolina Association (D)     |
| 1910         | Lave Cross                             | 56-50 (.528)                 | 2nd         | Carolina Association (D)     |
| 1911         | Lave Cross                             | 52-58 (.473)                 | 3rd         | Carolina Association (D)     |
| 1912         | Jim Osteen                             | 61-46 (.570)                 | 3rd         | Carolina Association (D)     |
| 1913         | Burleigh Emery                         | 47-67 (.412)                 | 5th         | North Carolina (D)           |
| 1914         | Burleigh Emery                         | 72-49 (.593)                 | 2nd         | North Carolina (D)           |
| 1915         | B. Emery/M. Dudley                     | 56-66 (.459)                 | 4th         | North Carolina (D)           |
| 1916         | Martin Dudley                          | 68-44 (.607)                 | 1st         | North Carolina (D)           |
| 1917         | Earle Mack                             | 20-16 (.556)                 | 2nd         | North Carolina (D)           |
| 1919         | Ernest Burke                           | 55-41 (.573)                 | 2nd         | South Atlantic (C)           |
| 1920         | Herb Murphy                            | 58-68 (.460)                 | 4th         | South Atlantic (C)           |
| 1921         | Hooper/Day/Midkiff                     | 52-93 (.359)                 | 6th         | South Atlantic (B)           |
| 1922         | Dick Howblitzell                       | 79-67 (.553)                 | 2nd         | South Atlantic (B)           |
| 1923         | Dick Howblitzell                       | 73-59 (.459)                 | 1st         | South Atlantic (B)           |
| 1924         | Ray Kennedy                            | 73-48 (.604)                 | 2nd         | South Atlantic (B)           |
| 1925         | Ray Kennedy                            | 79-50 (.613)                 | 2nd         | South Atlantic (B)           |
| 1926         | Ray Kennedy                            | 77-72 (.517)                 | 4th         | South Atlantic (B)           |
| 1927         | Ray Kennedy                            | 72-78 (.480)                 | 6th         | South Atlantic (B)           |
| 1928         | H. Groh/A. Hood                        | 60-86 (.411)                 | 7th         | South Atlantic (B)           |
| 1929         | Dick Howblitzell                       | 79-67 (.541)                 | 3rd         | South Atlantic (B)           |
| 1930         | Dick Howblitzell                       | 61-78 (.459)                 | 5th         | South Atlantic (B)           |
| 1931         | Guy Lacey                              | 100-37 (.730)                | 1st         | Piedmont (C)                 |
| 1932         | Guy Lacey                              | 80-53 (.602)                 | 1st         | Piedmont (B)                 |
| 1933         | J. Dobbs/G. Lacey                      | 80-61 (.567)                 | 2nd         | Piedmont (B)                 |
| 1934         | Tommy Taylor                           | 87-51 (.630)                 | 2nd         | Piedmont (B)                 |
| 1935<br>1937 | Frank O'Rourke                         | 62-75 (.453)                 | 6th<br>7th  | Piedmont (B)                 |
| 1938         | Head/Rodgers/McColl<br>Calvin Griffith | 66-75 (.480)<br>84 52 (.612) | 2nd         | Piedmont (B)                 |
| 1939         | Calvin Griffith                        | 84-52 (.613)<br>68-74 (.479) | 7th         | Piedmont (B)<br>Piedmont (B) |
| 1940         | Calvin Griffith                        | 68-65 (.511)                 | 5th         | Piedmont (B)                 |
| 1941         | Calvin Griffith                        | 65-60 (.481)                 | 6th         | Piedmont (B)                 |
| 1942         | Harry Smythe                           | 70-62 (.530)                 | 4th         | Piedmont (B)                 |
| 1946         | Spencer Abbott                         | 93-46 (.669)                 | 1st         | Tri-State (B)                |
| 1947         | S. Abbott/C. Ermer                     | 72-68 (.514)                 | 1st         | Tri-State (B)                |
| 1948         | Joe Bowman                             | 72-74 (.493)                 | 5th         | Tri-State (B)                |
| 1949         | Clyde McDowell                         | 62-80 (.437)                 | 7th         | Tri-State (B)                |
| 1950         | McDowell/Bird                          | 72-73 (.497)                 | 5th         | Tri-State (B)                |
| 1951         | Cal Ermer                              | 100-40 (.714)                | 1st         | Tri-State (B)                |
| 1952         | Ivan Kuester                           | 87-51 (.630)                 | 2nd         | Tri-State (B)                |
| 1953         | Pete Appleton                          | 74-71 (.510)                 | 3rd         | Tri-State (B)                |
| 1954         | Appleton/Clary                         | 62-77 (.446)                 | 6th         | South Atlantic (A)           |
| 1955         | Jim Bloodworth                         | 54-86 (.386)                 | 8th         | South Atlantic (A)           |
| 1956         | Rollie Hemsley                         | 79-61 (.564)                 | 2nd         | South Atlantic (A)           |
| 1957         | Gene Verble                            | 89-67 (.562)                 | 2nd         | South Atlantic (A)           |
| 1958         | Gene Verble                            | 69-71 (.497)                 | 4th         | South Atlantic (A)           |
| 1959         | Gene Verble                            | 75-65 (.536)                 | 2nd         | South Atlantic (A)           |
| 1960         | Gene Verble                            | 79-61 (.564)                 | 2nd         | South Atlantic (A)           |
| 1961         | Ellis Clary                            | 61-79 (.436)                 | 7th         | South Atlantic (A)           |
| 1962         | Spencer Robbins                        | 54-86 (.386)                 | 8th         | South Atlantic (A)           |
| 1963         | Alfred Evans                           | 58-82 (.414)                 | 7th         | South Atlantic (AA)          |
| 1964         | Alfred Evans                           | 73-67 (.521)                 | 4th         | Southern (AA)                |
| 1965         | Alfred Evans                           | 72-68 (.518)                 | 5th         | Southern (AA)                |
| 1966         | Harry Warner                           | 64-74 (.464)                 | 6th         | Southern (AA)                |
| 1967         | Harry Warner                           | 75-65 (.536)                 | 4th         | Southern (AA)                |
| 1968         | Harry Warner                           | 72-68 (.514)                 | 3rd         | Southern (AA)                |
| 1969         | Ralph Rowe                             | 81-59 (.579)                 | 1st         | Southern (AA)YEAR            |



## YEAR-BY-YEAR RECORDS



| MANAGER | RECORD                    | DIV. FINISH  | LEAGUE |                     |
|---------|---------------------------|--------------|--------|---------------------|
| 1970    | Warner/Appleton           | 66-73 (.475) | 6th    | Southern (AA)       |
| 1971    | Harry Warner              | 92-50 (.648) | 1st    | Southern (AA)       |
| 1972    | John Goryl                | 70-70 (.500) | 3rd    | Southern (AA)       |
| 1976    | Jim Schaffer              | 74-66 (.529) | 2nd    | Southern (AA)       |
| 1977    | Jim Schaffer              | 69-71 (.493) | 4th    | Southern (AA)       |
| 1978    | Lance Nichols             | 66-78 (.458) | 5th    | Southern (AA)       |
| 1979    | Jimmy Williams            | 73-69 (.514) | 2nd    | Southern (AA)       |
| 1980    | Jimmy Williams            | 72-72 (.500) | 2nd    | Southern (AA)       |
| 1981    | Mark Wiley                | 74-69 (.517) | 2nd    | Southern (AA)       |
| 1982    | Mark Wiley                | 66-77 (.462) | 5th    | Southern (AA)       |
| 1983    | Grady Little              | 69-77 (.473) | 3rd    | Southern (AA)       |
| 1984    | G. Little/J. Hart         | 75-72 (.510) | 4th    | Southern (AA)       |
| 1985    | John Hart                 | 78-65 (.545) | 2nd    | Southern (AA)       |
| 1986    | Greg Biagini              | 71-73 (.493) | 4th    | Southern (AA)       |
| 1987    | Greg Biagini              | 85-60 (.586) | 2nd    | Southern (AA)       |
| 1988    | Greg Biagini              | 69-75 (.479) | 4th    | Southern (AA)       |
| 1989    | Jim Essian                | 70-73 (.490) | 4th    | Southern (AA)       |
| 1990    | T. Helms/J. Loviglio      | 65-79 (.451) | 4th    | Southern (AA)       |
| 1991    | Jay Loviglio              | 74-70 (.514) | 4th    | Southern (AA)       |
| 1992    | Marv Foley                | 70-73 (.490) | 2nd    | Southern (AA)       |
| 1993    | Charlie Manuel            | 86-55 (.610) | 1st    | International (AAA) |
| 1994    | Brian Graham              | 77-65 (.542) | 2nd    | International (AAA) |
| 1995    | Sal Rende                 | 59-81 (.421) | 5th    | International (AAA) |
| 1996    | Sal Rende                 | 62-79 (.440) | 4th    | International (AAA) |
| 1997    | Carlos Tosca              | 76-65 (.539) | 2nd    | International (AAA) |
| 1998    | Fredi Gonzalez            | 70-73 (.490) | 3rd    | International (AAA) |
| 1999    | Tom Spencer               | 82-62 (.569) | 2nd    | International (AAA) |
| 2000    | Nick Leyva                | 78-65 (.545) | 2nd    | International (AAA) |
| 2001    | Nick Leyva                | 67-77 (.465) | 4th    | International (AAA) |
| 2002    | Nick Capra                | 55-88 (.385) | 4th    | International (AAA) |
| 2003    | Nick Capra                | 74-70 (.514) | 2nd    | International (AAA) |
| 2004    | Nick Capra                | 68-74 (.479) | 4th    | International (AAA) |
| 2005    | Nick Leyva / Manny Trillo | 57-87 (.396) | 3rd    | International (AAA) |
| 2006    | Razor Shines              | 79-62 (.560) | 1st    | International (AAA) |
| 2007    | Marc Bombard              | 63-80 (.441) | 4th    | International (AAA) |
| 2008    | Marc Bombard              | 63-78 (.447) | 4th    | International (AAA) |
| 2009    | Chris Chambliss           | 67-76 (.469) | 4th    | International (AAA) |
| 2010    | Chris Chambliss           | 67-77 (.465) | 4th    | International (AAA) |
| 2011    | Joe McEwing               | 69-74 (.483) | 3rd    | International (AAA) |
| 2012    | Joel Skinner              | 83-61 (.576) | 1st    | International (AAA) |
| 2013    | Joel Skinner              | 65-78 (.455) | 3rd    | International (AAA) |
| 2014    | Joel Skinner              | 63-81 (.438) | 4th    | International (AAA) |
| 2015    | Joel Skinner              | 74-70 (.514) | 3rd    | International (AAA) |
| 2016    | Julio Vinas               | 65-79 (.451) | 2nd    | International (AAA) |
| 2017    | Mark Grudzielanek         | 61-81 (.430) | 4th    | International (AAA) |

\*Records include Charlotte Hornets (1901-1972), Charlotte O's (1976-1987) and Charlotte Knights (1988-present).

### Royal Round-Up

WITH 285 CAREER VICTORIES AS MANAGER OF THE CHARLOTTE KNIGHTS FROM 2012 TO 2015, JOEL SKINNER CURRENTLY HAS THE MOST WINS OF ANY MANAGER IN FRANCHISE HISTORY. SKINNER LED THE 2012 KNIGHTS TO THE GOVERNORS' CUP FINALS AFTER AN 83-WIN REGULAR SEASON PERFORMANCE — THE SECOND MOST BY A KNIGHTS TEAM IN A SEASON (1993 TEAM WON 86 GAMES). HE MANAGED THE KNIGHTS DURING THEIR FINAL SEASON AT KNIGHTS STADIUM IN FORT MILL, SC AND THEIR FIRST SEASON AT BB&T BALLPARK IN UPTOWN CHARLOTTE (2014).



#### <u>A (32)</u>

Abbott, Jeff 1999 Abbott, Kurt 1995-96 Aceves, Jon 2002-05 Ackerman, Dick 1953 Aderholt, Morris 1939, 1942 Alfaro, Jesus 1982-84 Alguacil, Jose 2000 Allen, Bernie 1961 Allen, Brandon 2009 Allison, Bob 1956 Allred, Beau 1993 Alomar Jr, Sandy 1993, 2002-03 Alvarez, Eddy 2016-17 Alvarez, Jose 1977 Alvarez, Ossie 1955 Alvarez, Tony 2005 Amaro, Ruben 1994 Anderson, Arnold 1931 Anderson, Brian 2005, 2007, 2009, 2013 Anderson, Garland 1953 Anderson, Lars 2013 Anderson, Rufus 1969 Anderson, Tim 2016 Antoine, Wendell 1961-62 Argee, Daniel 1978 Arias, Alex 1990-91 Armstrong, Cole 2008-09 Asche, Cody 2017 Ashby, Chris 2001 Auten, James 1984 Avila, Alex 2016 Azpiazu, Justo 1951-52

#### <u>B (104)</u>

Bafia, Bob 1989-90 Baines, Harold 2001 Baisley, Jeff 2012 Baldwin, Jeff 1991 Barbary, Don 1942 Barbee, Allen 1955 Barclay, Don 1949 Bard, Paul 1984 Barkley, Jim 1947 Barmes, Bruce 1951-52, 1966 Barnes, Emile ("Red") 1933-35 Barrett, C. 1931 Barrios, Jose 1983 Barry, Jeff 2001 Barsotti, Vandalo 1938-39 Barth, Al 1963 Battersby, Eric 2002 Baughman, Justin 2002 Beal, Bob 1947-49 Beamesderfer, Kurt 1986-87 Beamon, Trey 1999 Becker, Brian 2005 Beckham, Gordon 2009, 2013 Beckner, Bob 1969 Belcastro, Joe 1949 Bell, David 1994 Bell, Fern 1931-32 Bell, Josh 2013 Bell, Lamar 1933, 1939 Bell, Lenny 1990 Bell, Mike 2004 Beltre, Engel 2015

Beltre, Esteban 1999 Benitez Yamil 2000 Bennetch, Dale 1962 Bensmiller, Merv 1937 Benson, Steve 1978 Berg, Dave 1997 Bernhardt, Virgil 1963 Betemit, Wilson 2009 Bethea, Bill 1964-65 Biasucci, Joe 1991 Bikowski, Scott 2004-05 Bird, John 1951 Bistroff. Joe 1934 Black, Dan 2014-15 Blair, Carson 2017 Blair, Paul 1991 Blakely, Darren, 2006 Blasi, Nicholas 2008 Bloodworth, Jimmy 1938, 1955 Boettcher, Tom 1972 Bogener, Terry 1985-86 Bokina, Joe 1935 Bolick, Milt 1950, 1952 Bolton, Cliff 1942 Bonds, Ken 1952 Bonifacio, Emilio 2015 Bonner, Robert 1978-79 Booty, Josh 1998 Borchard, Joe 2002-05 Borgmann, Glenn 1971 Bostock, Lyman 1972 Boston, Daryl 1995 Bourgeois, Jason 2007-08, 2016-17 Bourjos, Christopher 1982 Bowles, Charles 1940 Bowlin, Weldon 1969 Bowman, Donald 1981-82 Boyd, Clifton 1941 Bozich, Emil 1942 Bradshaw, George 1952-53 Brandenburg, Gary 1976 Brandes, Vern 1931 Brannan, Charles 1947-48 Brantly, Rob 2015, 2017 Bravo, Danny 2001 Braziel, Dennis 1949-50 Brett, Russell 1979-80 Brewer, Rod 1995 Briley, Greg 1994 Brito, Tilson 1999 Brooks, Jerry 1996 Broussard, Ben 2009 Brown, Herman 1956 Brown, Levi 1967 Brown, Roosevelt 2005 Brown, Stan 1937 Bruett, J.T. 1994 Brumbaugh, Cliff 2003 Brumfield, Jacob 1998, 2000 Brunson, Eddie 1982-83 Bryan, James 1976-77 Bryant, Scott 1992 Brve. Steve 1970 Bueno, Ronald 2017 Buffamoyer, John 1979-80 Buford, Damon 2002

Burke, Jamie 2003-05 Burkhart, Morgan 2004 Burns, Lon 1947-48 Butterfield, Chris 1994 Byers, Jack 1951

#### <u>C (87)</u>

Cabrera, Everth 2017 Caffie, Joe 1961 Caldwell, David 1977-78 Calero, Jose 1965 Caliendo, Anthony 1948 Campana, Tony 2016 Campos, Frank 1950-51 Canale, George 1993 Canan, Dick 1990-91 Cannizaro, Andy 2009 Canseco. Jose 2002 Capra, Nick 1995 Caradonna, Brett 2002 Cariel, Rafael 1972 Carlin, Jim 1939 Carlson, Mark 1972 Carlyle, Roy 1934 Carr, Chuck 1995 Carrier. Bill 1931 Carter, Ezell 1969, 1971 Carter, Jeff 1995 Carter, Otis 1932 Carter, Steve 1995 Caruso. Mike 2000 Carver, Jim 1962 Casanova, Raul 2005 Casarotti, Rich 1992 Castaldo, Vince 1995 Castellano, Pedro 1991-92 Castillo. Gilberto 1947 Castillo, Javier 2007-10 Castillo, Luis 1997-98 Castro, Edgar 1985 Castro, Joe 1956 Castro, Jose 2012 Castro, Julian 1957 Castro, Ramon 2010 Ceci, Sam 1972 Cesar, Dionys 2004 Chambers, Frank 1941, 1946 Chance, Tony 1994 Charouhas, Desmond 1950 Chavez, Ozzie 2011 Chism, Thomas 1977 Christensen, McKay 1999-2001 Christoff, Mike 1935 Christopher, Scott 1979-80 Christopherson, Eric 1999 Cichosz, Chester 1937 Cijntje, Sherwin 1987-88 Cimo, Matthew 1986-87 Clapinski, Chris 1996-98 Clark, Ron 1963-65 Clary, Douglas 1978 Clarv. Ellis 1938-39 Click, Larry 1961 Cline, Bill 1961 Coates, John 1946 Coats, Buck 2010 Coats, Jason 2015-16

## 2018 Charlotte Knights Media Guide

Bullinger, Jim 1989-91, 1995





Cochlin, Dave 1933 Cockrell, Alan 1993 Colasinski, Frank 1951, 1953, 1955 Colbert, Craig 1994Cole, Alex 1997 Coles, Chuck 1961-62 Colina, Javier 2008, 2010 Collaro, Thomas 2007-08 Colvin, Tyler 2015 Cook, David 2008-09 Conton, Alfredo 1959 Coquillette, Trace 2005 Corey, Mark 1977, 82 Coronado, Mike 1972 Cortez, Fernando 2008, 2010 Crawford, Jim Jr. 1955 Crawford, Wayne 1954 Crede, Joe 2001-02, 2008 Crespo, Alejandro 1955 Crockett, Rusty 1990-92 Crompton, Herb 1937 Cron, Chris 1994 Crouch, Willie 1961 Cruz. Luis 1989 Cuesta, John 1958 Culbreth, Emory 1931-32 Curley, Chris 2015 Cusack, David 1988

#### <u>D (55)</u>

Daigle, Leo 2005 Dalesandro, Mark 2001-02 Damiano, Don 1959 Danks, Jordan 2010-14 Dantoni, Dan 1958-59 Dascenzo, Doug 1995 Daskalakis, Matt 1960-62 Daubach, Brian 1997-98 Dauphin, Phil 1992 Davalillo, Pompeyo ("Yoyo") 1953 Davidson, Mark 1993 Davidson, Matt 2014-17 Davis, Arnold 1954-55 Davis, Ben 2005 Davis, Butch 1988 Davis. Ed 1937 Davis, Gene 1958-60 Davison, Ron 1972 DaVanon, Jeff 2008 Dawkins, Gookie 2008-09 De Aza, Alejandro 2010-12 Deaton, Charles 1941 Dees, Gregory 1982 Dehner, Bob 1946 Delgado, Alex 1997 Dellaero, Jason 2001-02 Delmonico, Nicky 2016-17 Dempsey, Patrick 1983 Dempsey, Rick 1970-71 Denman, John 1980-83 Derryberry, Timothy 1979-82 Diaz, Mario 1950 Dietz, Emmett 1958 Dietzel, Leroy 1954-56 Difani, Clarence "(Jay") 1949-50 DiFresco, John 1954 Dimmel, Michael 1977

DiPace, Dan 1968 Dobbek, Dan 1956 Dodd, Tom 1985-87 Doerr, Jeffrey 1982, 86 Dotterer, Tom 1962 Dowdy, Jeremy 2013, 2015 Dovle, Blake 1976 Drake, Ron 1972 Dransfeldt, Kelly 2004 Drapp, Dave 1956 Driskill, Alec 1950 Dubiel, Christian 1946 Duffy, Darrin 1990, 1992 Dulin, Tim 1988 Dumouchelle, Patrick 1981, 1983-84 Dunwoody, Todd 1997-98 Durango, Luis 2013 Durham. Bob 1933-34

#### <u>E (23)</u>

Earley, Michael 2013 Early, Jake 1937-38, 1954 Eaton. Adam 2014 Eaton, Tom 1979-80 Ebright, Chris 1992 Echevarria, Orlando 1952 Eddie, Steve 1999 Edwards, Marshall 1977 Eldred, Brad 2008 Elkins, Jack 1954 Elliott, AI W. ("Buck") 1938 Engel, Adam 2016-17 Ermer, Cal 1947-48, 1951 Ernaga, Frank 1959 Erstad, Darin 2007 Escobar, Eduardo 2011 Espino, Damaso 2012-13 Espinoza, Carlos 1955 Estalella, Roberto 1937-38, 1951 Estrada, Osmani 1998 Evans, Al 1938-39 Evans, Lee 2002 Ezell, Glen 1970

#### <u>F (41)</u>

Fabrizio, Kurt 1980-81 Fagley, Dan 1996 Falcone, David 1983-84, 1986-87 Falk, Tom 1954 Falls, Jack 1957-58 Famiglietti, Tom 1951 Farmar, Damon 1987-88 Ferguson, Charles 1949 Fernandez, Alberto 1972 Fernandez, Eduardo 1972 Ferrell, Beverly 1937-39 Fields, Josh 2006-09 Fields, Daniel 2016 Figueroa, Reyes 1960-61 Filo, Ed 1948 Finegan, Phil 1955 Finlator, Buck 1931 Finley, Steve 1988 Finn, Jim 1955 Firova, Danny 1989 Fischer, Lee 2009

Fitzgerald, Daniel 1977-78 Flender, Ron 1963-64 Flesh, Henry 1977-78 Fleshman, Levi 1952 Flint, Elbie 1946 Flores, Miguel 1994 Flowers, Tyler 2009-11 Floyd, Cliff 1997 Ford, Curt 1995 Fordyce, Brook 2000 Foster, Cliff 1970 Foster, Jim 1956 Foster, Jim 2000 Franco, Matt 1992 Freed, Ed 1950 Friedman, Stuart 1972 Frye, Johnny 1940, 1942 Fukudome, Kosuke 2012 Fulgencio, Jose 2009 Fuller, Justin 2009

### <u>G (68)</u>

Gallagher, Bob 1972 Gallagher, Jim 2011-13 Gallena, Carlos 1942 Garcia, Andrew 2011-12 Garcia, Amaury 2001 Garcia, Avisail 2013-14, 2016-17 Garcia. Butch 1989-90 Garcia, Drew 2013, 2015 Garcia, Leury 2013, 2015-17 Garcia, Willy 2017 Garone, Mike 1952 Gartrell. Stefan 2009-11 Gary, Bob 1941 Gedeon, Elmer 1940 Gelalich, Jeff 2017 Gergen, Robert 1986 Gerhart, Ken 1984-85, 1988 Gerst. Kent 2009 Getz, Chris 2008-09 Giambi, Jeremy 2005 Gibralter, Steve 2000 Giles, Brian 1994 Gillaspie, Casey 2017 Gillaspie, Conor 2014 Gillis, Grant 1933-35 Gimenez, Hector 2012-14 Ginter, Keith 2009 Gipp, Myron 1949-50 Gload, Ross 2003, 2005 Glossop, Al 1935 Glover, Jim 1967 Golson, Greg 2012 Gomez, Leo 1988 Gongola, Pete 1963 Gonzalez, Alberto 1961 Gonzalez, Alex 1998 Gonzalez, Alfredo 2016 Gonzalez, Andy 2006-07 Gonzalez, Enrique 1954 Gonzalez, Jose 1999 Gonzalez, Manny 1999-2000 Gonzalez, Miguel 2009, 2013-14 Gonzalez, Rene 1994 Gonzalez, Wiki 2007





Gove, George 1969 Grace, Mike 1991-92 Gramger, Lee 1984-86 Grayum, Richie 1990, 1992 Green, Grant 2017 Greene, Justin 2011-12 Greene, Steven 1979 Greene, Tyler 2013 Gregg, Tommy 1995-96 Grice, John 1954-57 Griffin, Ty 1989-91 Griffith. Calvin 1939-41 Grimes, Mike 1940-41 Griswold, Allen 1937 Groves, Ralph 1952 Gubanich, Creighton 2001 Guenther, Al 1961 Guerra, Fermin ("Mike") 1938, 1941 Guerrero, Wilton 2005 Guillen, Oney 2008 Guinn, Jim 1939-40 Gustaferris, Gus 1934 Guth, Charles ("Bucky") 1971 Gutierrez, Ricky 2005 Guyton, Dick 1949-52

#### <u>H (73)</u>

Hagan, Dan 1964 Hahn, Bill 1970 Hahn, Dick 1940-41 Hall, Jimmie 1958 Hall, Noah 2008 Hall, Toby 2007 Halter. Shane 1996 Hamilton, Reggie 1962-63 Hampton, Gray 1953 Hankins, Ryan 2003-04 Hannon, Phil 1990 Hardaway, Curtis 1960-61 Hardtke, Jason 2001 Harris, Dick 1957-59 Harris, John 1954 Harris, Willie 2002-03, 2005 Hartsfield, Bob 1962 Hartung, Andy 1992 Hastings, Lionel 1998 Haus, Fran 1955 Hauser, Edward ("Mike") 1937 Hayes, Brett 2016 Hayes, Danny 2016-17 Hayworth, Lew 1946 Hazewood, Drungo 1979-82 Head, Lee 1937 Heathcott, Slade 2016 Heinbaugh, Clarence 1949 Heintz, Chris 2001 Heisler, Adam 2013 Hemsley, Rollie 1956 Henry, Ron 1963-64 Hernandez, Gorkys 2014 Hernandez, Kiki 1995 Hernandez, Leo 1982 Herrera, Roberto 1966 Herrick, Neal 1982 Hess, Bill 1964-66 Hicks, John 1934 Hill, Elmer ("Moe") 1971 Hill, Herman 1968

Hill, Orsino 1989 Hill, Sam 1957 Hintze, Adolf 1956 Hixson. Gene 1949 Hoberg, Carlton 1941 Hoblitzell, Dick 1930 Hodgin, Ralph 1937 Hoffman, Dave 1967 Hoffman, Ray 1940-41 Hogarty, Bill 1955, 1958 Holbrook, Ernest 1935 Holland, -- 1930 Hollins. David 1999 Holt, Goldie 1932-33 Holtz, Jerry 1986-88 Hood, Abe 1930 Hoppe, Jim 1971-72 Hopper, Norris 2009 Horn, Sam 1993 Horne, Bill 1949 Hoskins, Stuart 1941 Howerton, Carlson 1954 Hudgens, Jim 1931 Hudson, Orlando 2012 Hudson, Robert 2010 Hummel, Tim 2002-03, 2006 Hunnicutt, Wyman 1942 Huppert, David 1979-80, 82 Huffman, Rovce 2008 Hurst, Fred 1941 Hyde, Brandon 2000 Hyers, Tim 1998

#### <u>l (7)</u>

llitch, Mike 1955 Inglin, Jeff 1999-2002 Ingram, Darron 2002 Ingram, Harry 1930 Ishikawa, Travis 2013, 2016 Ivie, Lonnie 1981 Izquierdo, Enrique 1964-66

#### <u>J (24)</u>

Jackson, Conor 2012 Jackson, Erskine 1977 Jackson, Len 1961 Jackson, Ryan 1998 Jacobs, Chris 2015 Jacobs, Lamar 1960, 1963 Jacobson, Jeff 1985 Jacobson, Kevin 1982 James, Norm 1934 Jarguin, Gersan 1977-78 Jarrell, Joseph 1987-88 Jenkins, Jim 1966, 1968 Jensen, John 1992 Jimenez, D'Angelo 2002 Jirschele, Justin 2014-15 Johnson, Dan 2012 Johnson, Erik 1996 Johnson, Micah 2014-15 Johnson, Michael 2014 Jones, Barry 1954 Jones, Jack 1951 Jones, Ricky 1981, 1985, 1987 Jones, Tim 1994 Junco, Manuel 1953

### <u>K (39)</u>

Katzen, Julius 1937, 1939-40 Kearns, Bill 1954 Kelchner, Lawrence 1948 Keller, Hal 1948 Kelly, Jim 1948 Kelly, Kenny 2007 Kelly, Pat 1966 Kelly, Tom 1971 Kenaga, Jeffrey 1984-85 Kennedy, Kevin 1976-77 Kerestes, Mel 1952, 1955 Kershner, Ted 1934 Khoury, Scott 1987 Kiel, Herman 1950 Kieschnick, Brooks 2002 Killebrew, Harmon 1956 King, Nathaniel 1967 Kirby, Wayne 1993 Kmak, Joe 1997 Knapp, Mike 1991 Knoedler, Justin 2009 Knorr, Randy 1998 Koehl, Bob 1962 Konerko, Paul 2008 Koppa, Cy 1948 Korcheck, Steve 1954-55 Kordas, Tom 1956 Kottaras, George 2015 Krenchicki, Wayne 1977 Kroeger, Josh 2009-10 Krol, Jack 1963 Kropf, John 1957 Kubuski, Ed 1942, 1947 Kuhn, Tyler 2011-12 Kuilan, Hector 1997 Kunkel, Jeff 1993 Kushner, Gerry 1967 Kusick, Craig 1972 Kvasnak, Alex 1942, 1946

### <u>L (50)</u>

Lacy, Guy Sr. 1931-33 Lacy, John 1931 Ladendorf, Tyler 2017 Lajoie, Bill 1963-64 Landrum, Ced 1989 Lane, Wilmer 1946 LaNeave, Wavne 1959 Lankster, David 1978 LaPointe, George 1939-40 Latmore, Robert 1987 Lavalliere, Guy 1959, 1961 LaVegue, Francis 1935 Lavelle, John 1947 Lawrie, Joe 1937 Lee, Carlos 1999 Lehwald, Henry 1962 Lemon, Jim 1954 Lemon, Marcus 2016 Leon, Donny 2005 Leonards, Ryan Lerner, Maurice 1961 Levan, Jesse 1954-55 Levis, Jesse 1993-94 Lewis, John 1989







Lewis, Mark 1993-94 Liddi, Alex 2014 Liefer, Jeff 1999-2001, 2008 Lillibridge. Brent 2009-10 Lipscomb, Gerard 1933-34 Liranzo, Rafael 1976 Liriano, Rymer 2017 Livingston, Thompson 1937 Lockwood, Richard 1984-86 Logan, Daniel 1979-80 Loman, Seth 2012-13 Long, -- 1932 Long, Ryan 2000 Lopez, Jose 2012 Lopez, Luis 1993 Lopez, Pedro 2005-07 Lucca, Lou 1996-98 Luckey, George ("Dick") 1933-34 Lucy, Donny 2007-11 Luebbe, Roy 1930 Luttrell, Lyle 1954 Lybrand, Craig 1946, 1948 Lydy, Scott 1999-2000 Lyle, Jim 1934 Lynn, Jerry 1938 Lyons, Ed 1941-42

#### <u>M (118)</u>

Mabry, Tom 1934 Machado, Robert 1999 Madjeski, Ed 1947 Magdaleno, Ricky 1999 Magi, Vince 1957-58 Magrann, Tom 1987-88 Makarewicz, Scott 1998 Malangone, John 1957 Mallory, Jim 1941 Maness, Bob 1957 Mann, Kelly 1989 Manuel, Chuck 1968 Manzella, Tommy 2012 Mariano, Robert 1983-85 Marinette, Frank 1937 Marino, Tom 1951-52, 1954 Marlotte, Bill 1930 Marpie, Daniel 1976 Marr, John 1956 Marrero, Chris 2015 Marsella, Charles 1939 Martell, Jim 1937 Martin, Archie 1938-39 Martin, Edwin 1939 Martinez, Carlos 1993 Martinez, Felix 2005 Martinez, Gabby 1999 Martinez, Orlando ("Marty") 1963 Martinez, Osvaldo 2012 Maruska, John 1935 Marzano, John 1993 Massarelli, John 1995 Mateja, Phil 1953, 1956-58 Matos, Pascual 2006 Mauney, Sam 1958-59 Maxcy, Russ 1933 May, Derrick 1989 May, Jacob 2016-17 Mayberry Jr., John 2015

McCabe, Joe 1964 McCall, Brian 1965 McCarter, Jim 1933 McCormick, John 1939 McCreight, Jim 1947-48 McDade, Mike 2013 McDonald, Jim 1970 McDonald, Leroy 1971 McDonald, Ron 1971-72 McEneny, Milt 1952-53 McGaughey, Clarence 1932-33 McKee, Rogers 1949, 1956 McKee, Scott 2002 McKeown, John 1953 McMillon, Billy 1996-97 McNair, Woody 1941 McNeal, Aaron 2004 McNulty, John 1952 McPherson, Dallas 2011-12 McQuillan, Charles 1942 McRaney, Ed 1942 Meachini, Pete 1951-52, 1954-55 Means. Dick 1961-62 Meeks. Sam 1947-48 Mellendick, Joe 1941-42 Mendoza, Minnie 1960-61, 63-68, 71-72 Mendick, Danny 2016 Mercado, Orlando 1993 Merklen, Glen 1962 Merullo, Matt 1994 Meyers, Otto 1937-38 Miles, Aaron 2003 Miley, Sam 1964 Millar, Kevin 1998 Milledge, Lastings 2011 Miller, Carl 1946, 1948 Miller, Corky 2009 Miller, Lemmie 1986 Millette, Joe 1995 Milliard, Ralph 1996-97 Mims, Larry 1988 Mincy, Russ 1947 Minster, Mike 1970 Mitchell, Jared 2012-15 Mitterwald, George 1967 Molina, Gustavo 2006-07 Moncada, Yoan 2017 Money, Fred 1932-33 Monje, Guillermo 1939 Montague, James 1982 Montalvo, Jose 1956-58 Montgomery, Reggie 1988 Monzon, Dan 1970 Moody, Joe 1948-49 Moore, Brandon 1999-2000 Moore, Mike 2004 Mooring, Jim 1966 Mora, Jesus 1959 Morales, Luis 1955 Morales, Steve 2003 Morel, Brent 2010, 2012-13 Morem, Bob 1946 Morgan, Scott 2002-03 Morgan, Vern 1960 Morman, Russ 1995-97 Morneau, Justin 2016 Mort, Roy 1934

Moss, Joe 1946-47 Mota, Carlos 1993 Mottola, Chad 1999 Mouton, Al 1949 Muno, Danny 2016 Murff, Joe 1937 Murphy, Aloysius 1935 Murphy, Nate 2003 Murphy, Scott 1976 Murray, Eddie 1976 Myers, Rod 2000 Myrow, Brian 2009

### <u>N (27)</u>

Nachand, Clarence 1939 Naehring, Mark 1981-82 Narvaez, Omar 2016 Nasif, Ralph 1972 Natal, Rob 1995, 1997-98 Neal, Edwin 1980-81 Negron, Miguel 2009 Nelson, Bry 2004 Netcher, John 1947-48 Nettles, Graig 1967 Nettles, Jim 1969 Nichols, Carl 1985-86 Nichols, Howard 1989 Nichols, Tom 1970-71 Nichols, Ty 1987-88 Nicholson, Tommy 2003-04 Niles, Drew 1998 Nix, George 1937, 1940-41 Nix, Jayson 2009 Nixon, Donell 1993 Nordberg, Alan 1969-70 Norman, Daniel 1985-86 Norton, Greg 2000, 2005 Nossek, Joe 1961-62 Nunez, Jorge 2003 Nunez, Vladimir 2007 Nunn, Bill 1970-71

### <u>O (22)</u>

O'Dell. Jim 1988 O'Connell, Sean 2015-16 O'Connell, Tom 1949-51 O'Dowd, Chris 2016-17 O'Lari, John 1955-56 O'Neal, Waymond 1957 O'Neill, Joe 1942 O'Rear, John 1976 O'Reilly, Jack 1930 O'Rourke, Frank 1935 Okrie, Len 1948 Olander, Jim 1994 Oldis, Bob 1951, 1955 Oliva, Pedro ("Tony") 1962 Olivares, Ed 1965 Olmeda, Jose 1996-97 Olmedo, Ray 2012 Oquendo, Ismael 1984 Oravetz, Ernie 1962-63 Ortiz, Roberto 1939-41 Oster, John 1966 Owens, Jerry 2006-09





#### P (53)

Packard, Frank 1930-31, 1933 Pactwa. Joe 1971 Padget, Chris 1986 Padgett, Dean 1955 Padgett, Ernie 1930 Pappas, Erik 1989, 95 Pardo, Alberto 1983-84 Parrill, Martin 1976 Parrino, Andy 2016 Pascual, Carlos 1958 Paul. Josh 2000-03 Paula, Carlos 1954 Paulino, Elvin 1991-92 Payne, Bob 1957 Paz, Rich 2004 Pena, Roberto 2017 Perez, Julio 1982 Perez, Kenny 2007 Perez, Tomas 2007 Perkins, Harold 1988 Perry, Herbert 1994 Perry, Melvin ("Bob") 1958, 1969 Perry, Parker 1933 Peter, Jake 2016-17 Peterson, D.J. 2017 Pflasterer, Kent 1955 Phegley, Josh 2011-14 Phillips, Andy 2009 Phillips, J.R. 2000 Phillips, Paul 2008 Phipps, Denis 2014 Pierce, Bob 1972 Pierzynski, A.J. 2011 (R) Pittman, Claude 1939 Plant, Jim 1972 Podsednik, Scott 2005, 2007, 2009 Pond, Art 1931-32 Porter, Dan 1955, 1957 Posey, John 1988, 1990 Pough, Pork Chop 1994 Powell, Bill 1934 Powell, Dale 1953 Powell, Jack 1952 Powell, Paul Ray 1969 Powers, Jim 1972 Poydock, Dick 1941 Pratt, George 1939 Price, Jared 2008, 2011 Prichard, Bob 1938-39, 1941 Prieto, Rick 2001 Proctor, L.K. 1933 Puckett, Cody 2013 Purpura, Daniel 1984

#### <u>Q (5)</u>

Quentin, Carlos 2009 Quilici, Frank 1962-64 Quinn, Mark 2006 Quimby, Chuck 1939-40 Quintero, Humberto 2002

#### <u>R (78)</u>

Raburn, Ryan 2017 Raccuglia, Tony 1955 Rainey, Sam 1933

Rambo, Dick 1967-68 Ramirez, Dan 1999 Ramirez, Julio 2001 Ramirez, Manny 1993 Ramirez, Omar 1994 Ramos, Ken 1993 Ramsev, Fernando 1991 Ramsey, Jeffrey 1984 Ramsey, Michael 1985 Ratenski, Ted 1941 Rathje, Larry 1969-70 Ratliff, Paul 1963, 1965-66, 1969 Raven, Luis 1999 Reddish, Michael 1984-85 Redfield, Joseph 1986 Redmond, Mike 1997-98 Reed, Jeremy 2004, 2010 Reese, Nate 1998 Reese, Rich 1965 Renick, Rick 1966 Renteria, Edgar 1996 Restovich, Michael 2009, 2011 Retherford, C.J. 2010 Reyes, Guillermo 2002, 2004-05 Reynolds, - 1930 Rhabe, Nick 1942 Richar, Danny 2007-08 Richardson, Timothy 1987 Richmond, Josh 2014 Rickman, Richard 1976 Ricks, Adam 2007, 2010-11 Ries, Bob 1957 Rigsby, Randy 1998 Riley, Marquis 1996 Rinehardt, George 1931-32 Rios, Armando 2003 Rios. Juan 1972 Ripken Jr, Cal 1979-80 Ripken, Billy 1985-86 Rivera, Mike 2003-04 Rivera, Pablo 1989-90 Rivera, Ruben 2006 Robbins, Spencer 1962 Roberson, Kevin 1990-91 Roberts, Charles E. ("Red") 1941-42 Roberts, Norm 1987-88 Robertson, Jason 1996 Robertson, Sherry 1939-40 Robinson, Jimmy 1992 Rodman, John 1954 Rodriguez, Liu 2000-01 Rodriquez, Luis 2010 Rodriguez, Maximo 1997 Rodriguez, Victor 1980-83 Roedershimer, Lou 1946 Rogers, Greg 1972 Rogowski, Casey 2006-07 Roig, Tony 1955 Rollins, Rich 1961 Rolls, Damian 2006 Ronan, Marc 1996 Rondon, Cleuluis 2015 Rosa, Wally 2005-2006 Rottino, Vinny 2016 Rouse, Mike 2008 Rowand, Aaron 2001, 2003 Roskos, John 1998



Rossy, Rico 1986-87 Rowe, Ralph 1958, 1961 Rowell, Alex 1969-70 Royster, Willie 1978-81 Ruddell, Preston 1970 Rudolph, Mason 1995 Rumfield, Toby 2001 Ryan, Craig 1976

#### <u>S (96)</u>

Sadek, Mike 1969 Sadler, Donnie 2004 Saladino, Tyler 2012, 2014-15, 2017 Salcedo, Ronnie 1984-87 Sanchez, Alex 2007 Sanchez, Angel 2013 Sanchez, Carlos 2012-16 Sanchez, David 1962 Sanchez, Hector 2016 Sanders, Anthony 2002-03 Sanders, Reginald 1978 Sandoval, Danny 2000 Sands, Jerry 2016 Sanford, Jack 1939-40 Sarbaugh, Mike 1994 Saunders, Chris 2001-02 Saylor, Dave 1972 Schacht, Art 1930 Schaefer, Jeff 1982-85, 1993 Schmeil, Harry 1948 Schmidt, Dave 1970-71 Schunk, Jerry 1995 Scott, Gary 1990 Seaone, Isaac 1949-50, 1954 Seitzer, Brad 2000 Sellers, Justin 2015 Semien, Marcus 2013-14 Sevcik, John 1966, 1968 Sheets, Larry 1980 Sheff. Chris 1996-97 Shelby, John 1980-81 Shelton, Kyle 2011-12 Shirley, Max 1937 Shoals, Leo ("Muscle") 1948 Shoemaker, Brady 2009 Short, Brandon 2012-13 Short, Glen 1935 Shoup, Ray 1970, 1972 Shuck, J.B. 2015-16 Siddall, Joe 1996 Sierra, Luis 2014 Sierra, Moises 2014 Silverio. Louis 2016 Simmons, Brian 1999 Simon, Alexander 2015 Simon, Tom 1972 Simonds, Dan 1991 Simons, Mitch 1999 Skaalen, James 1977-78 Skeete, Rafael 1987-88 Skinner, Joel 1994 Small, Jeff 1989 Smith, Bobby 2004-06 Smith. Dana 1987-88 Smith, Dave 1942 Smith, David 1986-87 Smith, Del 1942



Smith, Glen 1968 Smith, Greg 1989 Smith, Hugh 1953 Smith, James 1977 Smith, Jay 1932 Smith, Kevan 2015-17 Smith. Rvan 2007-08 Smith, Thomas 1980-81 Smithson, Tom 1972 Snyder, Earl 2007 Snyder, G. 1930 Snyder, Harry 1932 Soderholm, Eric 1969 Solters, Tom 1966 Soto, Neftali 2015 Sparra, Alex 1937 Spidale, Michael 2005 Springfield, Bill 1959 St. Peter, Bill 1991 Stafford, Don 1949-50 Stanicek, Pete 1987 Stefero, John 1982-85, 1990 Stein, Herb 1946 Steinfadt, Art 1937 Steppen, Bill 1941 Stewart, Chris 2004-06 Stillwell, Ron 1962 Stinnett, Kelly 1993 Stogoski, Ed 1960 Stone, Alan 1956 Storie, Burl 1954 Storm, Bob 1971-72 Stroecker, Arnold 1953 Suggs, Clyde 1933 Sugimoto, Roger 1968 Sullivan, Glenn 1989-90 Sullivan, Hal 1932 Susko, Pete 1937 Sweeney, Ryan 2006-07

#### <u>T (57)</u>

Tackett, Jeff 1987-88 Taliaferro, Clark 1933 Tallamante, Ricardo 1930 Tanner, Rudy 1956 Tano, Roberto 1959-61 Tappe, Ted 1961 Tarrolly, Bill 1965 Tavarez, Jesus 1995 Taylor, Ellis 1933 Taylor, Michael 2014 Taylor, Reggie 2004 Taylor, Robert 1977 Taylor, Scott 1991 Taylor, Tom 1934 Teahen, Mark 2010-11 Tekotte, Blake 2013-14 Terrell, Jerry 1971 Terrero, Luis 2007 Tevlin, Creighton 1976 Theobold, Ron 1965-66 Thielker, David 1985 Thomas, Frank 2005 Thomas. Jim 1953 Thomas, Vernon 1979

Thome, Jim 1993, 2007 Thompson, Bill 1962 Thompson, Danny 1969 Thompson, Lyle 1942 Thompson, Sam 1967 Thompson, Trayce 2012, 2015 Thurman, Bob 1961 Tiefenthaler, Dennis 1983 Timko, Andrew 1983 Timmons, Ozzie 1992 Tischinski, Tom 1972 Toca, Jorge 2005 Tolleson, Steve 2013 Tolson, Omar 1955 Tone, Lawrence 1938-39 Torcato, Tony 2006 Torres, Andres 2004 Torres. Eider 2009 Torres, Gil 1937-40, 1942 Torres, Jesus 1962 Torres, Tomas 1996 Torres, Tony 1997 Torve, Kevin 1985 Toth, David 1999-2000 Traber, Jim 1984 Trechock, Frank 1938-39 Trent, Cecil 1935 Tryon, Ned 1947 Tucker, Len 1959 Tuiasosopo, Matt 2014-15 Tutt, John 1982-85 Tyner, Matthew 1982-83 Tyner, Jason 2008

#### <u>U (3)</u>

Uhlaender, Ted 1963-64 Umphlett, Tom 1964-67 Uribe, Juan 2008

#### <u>V (25)</u>

Valdes, Rogelio ("Roy") 1946-47 Valdespino, Hilario ("Sandy") 1959 Valdes-Vila, Hernan 1959-61 Valdez, Mario 1999 Valdez, Wilson 2004 Valdivielso, Jose 1954-55 Valentin, Jose 2004 Valenzuela, Mario 2001, 2003-04 Valido, Robert 2008 Vandehey, Leonard 1957 Vanderhook, Randolph 1976-78 Varner, Glen 1954 Vasquez, Modesto 1955 Vasser Luke 1964-69 Velandia, Jorge 2006 Velazquez, Nestor 1961-62, 1967-69 Velsquez, Guillermo 1994 Veras, Quilvio 1996 Verble, Gene 1956-59 Verderber, Herman 1939 Viciedo, Dayan 2010-11, 2013, 2015 Videtich, Tom 1963 Vinicio, Jose 2-17 Vistuer, Juan 1953, 1955, 1960 Vizquel, Omar 1994

#### <u>W (47)</u>

Wachutka, Bruce 1972 Wagner, Dan 2014 Walbeck, Matt 1992 Waldrop, Ned 1949 Walker, Chico 1990 Walker, John 1953 Ward, Daryle 2009 Warner, Harry 1956-59 Waters, Steve 1969 Waterson, George 1939 Watts, Marvin 1930 Weatherspoon, Chuck 1963, 1967-68 Webster, Ray 1963 Weeks, Howard 1953 Wehner, John 1997-98 Welch, Doug 1991-92 Welch, Rodolfo 1968 Wentworth, Dick 1946 Westmoreland, - 1931 Weston, Ed 1932 Wheeler, Charles 1972 White, Billy 1991-92 Whitehouse, Harry 1933 Whitfield, Robert 1979-83 Whiting, Don 1976 Whitley, Bud 1972 Whitmore, Darrell 1996 Wibron. Thaddeus 1985 Wietecha, Ray 1953 Wilfong, Rob 1972 Wilkins, Andy 2013-14 Wilkins, Rick 1990 Williams, Dallas 1978-79 Williams, Dana 1990 Williams, Jeffrey 1983-84 Williams, Jerrone 1992 Williams, Leonard 1958 Wilson, Craig 2000 Wilson, Desi 2000 Wilson, Ethan 2015 Wise, Dewayne 2012-13 Wolfe, Tom 1933 Wollet, Bill 1953 Womack, Fred 1946 Wood, Ken 1941, 1956 Wright, Taft 1933 Wummell, Art 1941

#### <u>Y (6)</u>

Yeglinski, John 1978 Young, Art 1934-35 Young, Ernie 2006-07 Young, Michael 1981 Young, Tom 1930 Youngbauer, Jeffrey 1979

#### <u>Z (6)</u>

Zardon, Jose 1946, 1952 Zimmerman, Glen 1956-58 Zosky, Eddie 1995 Zunno, Sal 1948 Zupcic, Bob 1995 Zywica, Mike 2002





#### <u>A (32)</u>

Aardsma, David 2007 Abbot, Paul 1993 Abernathey, Ted 1959 Abreau, Jose 1972 Adamson, Joel 1995-96 Adkins, Jon 2002-03, 2005, 2010 Aguiar, Jose 1954 Albers, Matt 2015 Alburquerque, Al 2017 Albury, Vic 1971 Alfonseca, Antonio 1996-97 Alicea, Miguel 1986-87 Allen, Wyatt 2002 Almonte, Ed 2002-03 Aloma, Luis 1947 Anderson, Allan 1993 Anderson, Arnold R. ("Red") 1938 Anderson, Lawrence 1980 Anderson, Matt 2008 Anderson, Mike 1937-38 Andujar, Luis 1999 Aquino, Greg 2010 Arena, Vince 1953 Arias, Juan 1981-83 Arnold, Tony 1982-85 Arrigo, Jerry 1961, 1963 Arroyo, Spencer 2013 Arruda, Tom 1970 Asencio, Jairo 2015 Asselin, Kevin 2009 Aumont, Phillippe 2016 Axelrod, Dylan 2011-12, 2014

#### <u>B (85)</u>

Babula, Shaun 2007-08 Bagby, Jim Jr. 1935 Bajenaru, Jeff 2004-05 Baldwin, James 2001 Ballard, Jeff 1986 Ballinger, Jimmy 2011-12 Baptist, Travis 2001 Barber, Steve 1972 Barcelo, Lorenzo 2000-02 Barefoot, Clyde 1934 Barkley, Bill 1953-55 Barnes, Brian 1994 Barnes, Dick 1971 Barnette, Tyler 2014, 2016 Barrios, Manuel 1998 Bastian, Jose 1977-79 Batista, Miguel 1995-96 Bayne, Cameron 2011 Beatty, Blaine 1987 Beatty, Max 2017 Beck, Chris 2014-17 Beck, James ("Joe") 1941 Beifuss, Harry 1953 Beirne, Kevin 1999-2000 Bell, Eric 1986 Bell, Rob 2008 Bennett, - 1932 Bentz, Chad 2006 Berken, Jason 2013 Berling, Al 1951 Bernard, Dwight 1985

Biddle, Rocky 2002 Biercevicz, Greg 1985 Bird, George 1949-50 Bisenius. Joe 2011 Blair, Denny 1978 Blood, Steve 1972 Bloodworth, Ron 1957 Bloom, Art 1937 Boddicker, Mike 1978-79 Boerner, Larry 1930 Boggs, Mitchell 2014 Bokina, Joe 1937 Bonikowski, Joe 1964-65 Borland, Toby 1998 Boskie, Shawn 1989 Boswell, Dave 1964 Boudreau, Jim 1985-86 Bowden, Steve 1986 Bowen, Ryan 1995 Bowman, Joe 1948 Boyd, Randy 1981-82 Boyd, Thomas 1976 Boykin, Roma 1932 Bradey, Don 1966-67 Bradford, Chad 1999-2000 Bradford, Troy 1992 Bradley, Thomas 1983 Bratton, Jim 1937 Braun, Ryan 2010 Brennan, Brandon 2017 Brewer, Forrest 1939-40 Brito, Jose 1985 Brito, Mario 1996 Broadway, Lance 2006-09 Brock, Paul 1949 Brown, - 1930 Brown, Al 1953 Brown, Bob 1954, 1956, 1958 Brown, Curt 1988 Brown, Keith 1995 Brown, Mark 1982, 1986 Bruce, - 1935 Bruckbauer, Fred 1960, 1962 Bruney, Brian 2011-12 Budner, Scott 1981 Bummer, Aaron 2017 Bukvich, Ryan 2007 Bullard, Jim 2005 Bullinger, Jim 1989-91, 2005 Bullinger, Kirk 2001 Burdi, Zack 2016-17 Burgess, Charles 1935 Butters, Tom 1961 Byrd, Paul 1993-94

#### <u>C (81)</u>

Cabassa, Carlos 1982-83 Cain, George 1946 Cakora, Matt 1989 Caldwell, Rick 1985 Cales, David 2014 Callan, Bob 1947 Cameron, Don 1958 Campbell, Bill 1972 Campbell, John 1937 Campos, Francisco 2004

Canterbury, Jim 1942 Carey, Brooks 1979-80 Carithers, Jim 1933 Carrasco, D.J. 2008 Carriger, Ricky 1987 Carroll, Scott 2012, 2014-16 Carv. Scott 1948 Carter, Anthony 2011-12 Casey, Hugh 1933 Casey, Jarrett 2014-15 Casey, Jonathan 2011 Cassel, Justin 2009-11 Castellanos, Silvio 1957 Castiglione, Bob 1967 Castillo, Carlos 1999, 2003 Castillo, Frank 1989-90 Castro, Simon 2012-13 Castro, Tony 1997 Cathey, Hardin 1941 Celis, Lucio 1954 Chalas, Miguel 2015 Chamberlin, Craig 1988 Chandler, Royce 1952 Chantres, Carlos 2000, 2002 Charland, Colin 1993 Chergey, Dan 1996-97 Chevez, Tony 1976, 1979 Childers, Jason 2007-08 Chinique, Oscar 1957, 1962 Christman, Gerald 1970 Christopher, Mike 1993 Cimino, Pete 1963 Clapham, Brad 1954, 1957 Clark, - 1935 Clark, Brian 2016-17 Clark, Doug 1955-57 Clark, Mark 1993 Clark, Marty 1995 Clarke Vibert 1955-56 Cleary, Joe 1942 Cleto, Maikel 2014-15 Cofield, Kyle 2011 Coffman, Kevin 1989-90 Colon, Bartolo 2009 Concepcion, Carlos 1984-90 Consuerga, Sandy 1961 Contreras, Jose 2008-09 Cook, Dennis 1993 Cooper, Brian 2003 Cooper, Calvin 1948 Cooper, Durant 1970 Corbin, Archie 1998, 2000-01 Corbin, Ray 1970 Corley, Tyson 2010-11 Cornejo, Nate 2006 Cornelius, Reid 1997-98 Cote, Ron 1961 Covey, Dylan 2017 Couchee, Mike 1985 Crabbe, Tim 2015 Crain, Jesse 2012 Cratch, Richard 1984 Crider, Jerry 1966 Crisfield, Alex 1937 Crompton, Herb 1937 Crosby, Bob 1969





Cueto, Bert 1959-60 Culkar, Steve 1988 Cunningham, Sam 1940-42 Curtis, Jack 1967 Curtis, Mike 1993

#### <u>D (46)</u>

Damian, Len 1990 Danielson, Bob 1951-52 Danish, Tyler 2016-17 Danks, John 2011-13 Darensbourg, Vic 1996-97, 2004 Davidson, Jackie 1989 Davis, - 1951 Davis. Braz 1990 Davis, Doug 2011 Davis, Earl 1947-49 Davis, Ed 1950 Davis, George 1981 Davis, Mark 1995 Day, Dewon 2007-08 Dayne, Mike 1955 De Los Santos, Frank 2014 De Los Santos, Valerio 2006 Dean, Harry 1940 DeFoor. Brent 2009 Delgado, Tim 1992 DelMonte, Gasper 1946-47 Dempster, Ryan 1998 Diaz, Felix 2003-05 Diaz, Ray 1956 DiBartolomeo, Steve 1991 Dickson, Lance 1990 Dillard, Gordon 1987-88 Dipoto, Jerry 1993-94 Dixon, John C. ("Sonny") '41-42, '46-47, '59-60 Dixon, Ken 1982-84 Dizenzo, Sam 1932 Dobbs, Edgar 1933 Dobies, Andrew 2010 Dolsi, Freddy 2010-11 Donohue, Jim 1962-64 Dooner, Glen 1985 Doran, Bobby 2014 Dotter, Gary 1962 Doyle, Terry 2012 Dozier, William ("Buzz") 1948-49 Drabek, Kyle 2015 Drahman, Brian 1995 Duncan, Courtney 2004 Dunning, Jake 2017 Durham, Bob 1933-34 Dzingelowski, Mike 1952-53

#### <u>E (12)</u>

Eason, Clay 2002-03 Eckenroth, Bill 1942 Ecklund, Art 1946 Edwards, Allen 1980-81 Eiland, Dave 1993 Eldred, Cal 2000 Emerson, Neil 1972 Engle, Richard 1983 Enyart, Terry 1971-72 Epperson, Paul 1968 Evans, Bill 1942 Eyre, Scott 1999-2000

#### <u>F (30)</u>

Falk. Chet 1930 Farnsworth, Jeff 2006 Farquhar, Danny 2017 Farrell, John 1994 Feimster, Dwight 1956 Felker, Bill 1960, 1962-63 Felton, Eric 1948 Ferrell, Bill 1967-68 Fieber, Clarence 1937 Fields, Josh 2005 Finafrock, Carl 1965, 1967-69 Fleshman, Levi 1951-52, 1955 Fletcher, Dick 1958 Flinn, John 1976, 1985 Flohr, Mort 1935 Floyd, Gavin 2007 Fogg, Josh 2001 Fontenot, Joe 1998 Ford, Dan 1972 Ford, Dave 1976 Fordham, Tom 1999 Fosnow, Jerry 1963, 1966 Fowlkes, Alan 1986 Francisco, Frank 2014 Frazier. Parker 2014 Frebel, Roger 1955 Freeman, Kai 2002 Fuentes, Nelson 2014 Fulmer, Carson 2016-17 Furlow, Earl 1958-60

#### <u>G (42)</u>

Galli, Lon 1972 Garcia, Angel 2010 Garcia, Antonio 1953 Garcia, Freddy 2009 Garcia, Onelki 2015 Gardiner, Mike 1998 Garland, Jon 2000-01 Garmon, Chuck 1959 Garnell, Gene 1965-66 Garner. Bob 1939 German, Franklyn 2008 Gill, Ken 1969-70 Gillespie, Russ 1934-35, 1937 Ginter, Matt 2001-03 Giolito, Lucas 2017 Glover, Gary 2001 Gobble, Jimmy 2009 Goforth, - 1935 Goldberg, Brad 2016-17 Goltz, Dave 1970 Gonzalez, Miguel 2016-17 Gordey, Alex 1958 Gotovac, Bob 1956 Graven, Timothy 1981 Gray, Jeff 2013 Green, Chris 1987 Green, Guy 1934 Gregson, Don 1964, 1967-68 Griffith, Dick 1960 Griggs, Hal 1952-54, 1960 Grilli, Jason 2004

Grimsley, Jason 1993-94 Grossman, Harley 1951 Groves, Ralph 1952, 1955, 1957 Grundt, Ken 1998 Guenther, AI 1961 Guerra, Javy 2104-15 Guerra, Julio 1963 Guerra, Junior 2015 Guerrier, Matt 2001 Gutierrez, Joaquin 1947 Gwaltney, Efird 1953

#### <u>H (67)</u>

Habyan, John 1984-85 Haeger, Charlie 2006-08 Hagan, Sean 2015 Hagen, Dick 1950, 1953 Hall, Tom 1968 Hamm, Pete 1970 Hammond, Chris 1995-96, 98 Hancock, Chris 1995 Hanson, Tommy 2014 Hanzlik, Joe 1972 Harkey, Mike 1992 Harnisch, Pete 1988 Harrell, Lucas 2009-11 Harrington, John 1986 Harris, Doug 1996 Harris, Lum 1937 Harrison, Phil 1989-90 Harvey, Bryan 1997 Hasler, Drew 2017 Hasselhoff, Derek 1999-2001 Haviland, Shawn 2015 Hawblitzel, Ryan 1991-92, 98 Hayes, Kirby 1938-40 Hayling, Dan 1960 Haynes, Bruce 1970 Haynes, Joe 1938 Heath. Deunte 2011-14 Heath, Earl 1940 Heathcott, Mike 1999 Heger, Dennis 1969 Heise, Clarence 1937 Heise. Jim 1958 Hemric, Jim 1961 Henriquez, Oscar 1998 Henry, Jim 1933-34 Hermanson, Dustin 2006 Hernandez, Evelio 1956-58 Hernandez, Fernando 2009 Hernandez, Gaby 2011 Hernandez, Jeremy 1995 Hernandez, Livan 1996-97 Hernandez, Orlando 2005 Hernandez, Pedro 2012 Hertz, Steve 1972 Hickey, Kevin 1988 Hickle, Bill 1935 Hill. Ken 2000 Hill, Shawn 2014 Hirsch, Jeff 1989 Hoke, Leon 1982 Holland, Bill 1938-39 Holle, Charlie 1964-66 Hollins, Jessie 1992





Holmberg, David 2016-17 Hook, Edwin 1981-82 Hoover, John 1985-87 Householder, Brian 1986-88 Hudson, Daniel 2009-10 Huffman, Phil 1984 Humber, Philip 2011-12 Humphrey, Bill 1935 Humphries, Bert 1935 Huntzinger, Brock 2016 Hurley, John 1971 Hurst, Bill 1997 Hyde, Dick 1953 Hynick, Brandon 2009-11

#### <u>l (5)</u>

Infante, Gregory 2011-12, 2017 Intindola, Orest 1947 Isaac, John 1954-55 Isbell, Maurice 1937 Isler, Zach 2015

#### <u>J (24)</u>

Jackson, -- 1935 Jacobs, Newton 1938, 1940-42 Jacobs. Ottis 1956 Jacquez, Thomas 2002-03 Jarrett, Jim 1954-55 Jaycox, Greg 1971 Jennings, Dan 2015 Jent. Dennis 1954 Jimenez, Kelvin 2009 Johannes, Arnold 1972 Johnson, Erik 2013-16 Johnson, Garrett 2010 Johnson, Jeff 1994 Johnson, Jerry 1984-85 Johnson, Steve 2017 Johnston, Mike 2009 Jones, Bill 1959, 1962 Jones, Bobby M. 2005 Jones, Calvin 1994 Jones, Larry 1978-79 Jones, Nate 2015 Jones, Shannon 1991 Juden, Jeff 2001 Juelsgaard, Jarod 1996-97

#### <u>K (33)</u>

Kaiser, Joe 1961, 1963 Kallevig, Greg 1989-90 Kahnle, Tommy 2016 Kane, Kyle 2002 Kaufman, Curt 1987 Kazmierczak, Bill 1990 Kearns. Bill 1957-58 Keiter, Mark 1985 Keller, Ron 1966 Kelly, Harry 1937 Kennedy, - 1935 Kennedy, Bill 1941 Kennedy, Gale 1969 Kenyon, George 1953 Kermode, Bill 1932-33 Kieschnick, Brooks 2002 Kiger, Joel 1961-62, 1964

King, Jerome 1983 King, Ray 2008 Kinney, Josh 2011 Kloess, Brandon 2011-12 Knowles, Darold 1962 Koch, Billy 2003 Kohlmeier, Rvan 2002-04 Konopa, Robert 1983-85 Kopech, Michael 2017 Kramer, Tom 1994 Krsnich, Nicholas 1984 Kubuski, Ed 1946-48 Kucharski, Joe 1982-83, 1986-87 Kushner, Gerry 1967 Kussmaul, Ryan 2012, 2014 Kutzler, Jerry 1992 Kvasnak, Mike 1952, 1955

#### <u>L (47)</u>

Lakos, Tom 1954 Lamb, Will 2016-17 Lane, Jerry 1951 Langhamer, Joe 1956-57 Lanier, Bill 1937 Lanning, John 1934 LanLeiter, Kurt 1983-84 Leesman, Charlie 2012-14 Lemon. Don 1995 Leon, Arcenio 2015 Lerner, Lew 1972 Lewandowski, Dan 1955 Lewandowski, Norb 1961 Lewis, Joe 1939-40 Lewis, Richie 1995 Lindsay, Shane 2011-12 Lindstrom, Matt 2014-15 Link, Jon 2009 Linza, Keegan 2011 Little, Jeff 2005 Lizondro, Jose 1967 Loaiza, Esteban 2008 Loe, Kameron 2016 Logan, Boone 2006-08 Lollis, Matt 2016 Long, Matt 2009 Long, Robert 1987 Long, Steve 1995 Lopez, Albie 1993-94 Lopez, George 1955 Lopez, Javier 2006 Lopez, Marcos 1990 Lopez, Orionny 2004 Lopez, Reynaldo 2017 Lorraine, Andrew 2006 Lovelady, Willard 1949-50 Lowe, Mark 2017 Lowe, Sean 2000 Lubisich, Nik 2006 Ludwick. Bob 1955 Ludwick, Eric 1998 Luebber, Steve 1971 Luebke, Cory 2017 Lumenti, Ralph 1959, 1962 Lundquist. David 1999 Lyle, Jim 1931-35 Lynch, David 1994

#### <u>M (80)</u>

MacDougal, Mike 2007-08 Machi, Jean 2017 Mack, Jim 1967 MacPherson, Bruce 1982 Maestri, Hector 1959-60, 1962, 1965 Magness, Jerry 1969-70 Magrini, Pete 1964 Majewski, Gary 2003-04 Malone, Corwin 2007 Manning, Jim 1962-65 Mantei, Matt 1995-96, 98 Maples, Timothy 1981-82 Marak, Paul 1992 Marietta, Louis 1983 Marin, Terance 2015-16 Marinez, Jhan 2012-13 Maroto, Enrique 1958-59 Marguardt, Steve 1972 Marguez, Jeff 2009-11 Marte, Damaso 2005 Martin, Chester 1931-34 Masaoka, Onan 2001 Masset, Nick 2007 Masterson, Walt 1939 Matthews, Terry 1995 Mattiace. Mike 1965 Mavo, Ricky 1977-79 McArthur, Greg 1979-80 McAvoy, Tom 1958 McCarthy, Brandon 2005 McCarthy, Greg 1994 McClamrock, Ken 1953 McColl, Alex 1937 McCray, Stephan 2013 McCulloch, Kyle 2010 McCully, Nick 2013 McCutchen, Daniel 2014 McNichol, Brian 2004 McWhirter, Kris 2002 Mecklenburg, Marvin 1964-65 Medina, Rafael 1998 Mejias, Jose 1960, 1962 Melvin, Bill 1992 Mendoza, Geronimo 2001-2002 Mendoza, Manuel 1953 Mendoza, Rev 1996-98 Meola, Mike 1931 Mercado, Hector 1997 Merritt, Jim 1963 Meyer, Jake 2002-03 Michno, Tom 1989 Mieses, Jose 2004 Milacki, Bob 1986-88, 93 Miller, George 1961, 1963-65 Miller, Kurt 1995-97 Miller, Roland ("Ron") 1946 Minaya, Juan 2016-17 Mitchell, Bob 1953 Mitchell, Gary 1960 Mitcheltree, John 1983 Mix, Greg 1996 Moeller Ed 1954 Molina, Nestor 2012 Mooney, Jim 1930





Montero, Agustin, 2006 Morris, Dan 1966, 1972 Moskos, Daniel 2012-13 Mote. Gene 1937 Mrozinski, Ron 1962 Muh, Steve 1991 Mullino, Rav 1990 Mullins, Bill 1954, 1957 Mungo, Van Lingle 1930 Munoz, Arnie 2003-06 Murphy, Rob 1995 Murray, Charles 1969 Murray, Meredith 1955 Mutis, Jeff 1993, 1995 Myers, Mike 1995 Myette, Aaron 2000

#### <u>N (24)</u>

Nabholz, Chris 1994 Nakamura, Jiro ("Jose") 1954-56 Napoles, Antonio 1956 Naranjo, Gonzalo ("Cholly") 1954 Nastu, Phillip 1985 Nelson, Jeff 2006 Newbury, -- 1930 Newlin, Jim 1995 Newton, Leo 1969 Nichols, Tom 1970 Nickle, Doug 2003 Nielson, Bob 1972 Nieson, Chuck 1963, 1967-69 Nix, George 1937, 1941 Nix, Michael 2013 Nodarse, Rene 1957, 1959 Noesi, Hector, 2015 Nomo, Hideo 2006 Norris, Joe 1997 Norris, Timothy 1980-82 Norton, Tom 1971 Norwood, Adelburt 1956, 1959 Nunez, Jhonny 2009-11 Nunez, Vladimir 2007

#### <u>O (20)</u>

Odekirk, Rick 1988 Ogea, Chad 1993-94 Ogier, Maurice 1968 Oglesby, Ron 1971-72 Ohka, Tomo 2008 Ojala, Kirt 1997 Oliva, Angel 1957, 1961 Oliva, Edilio 1961 Oliver. Ed 1946 Oliveras, Francisco 1981-87 Ollom, Jim 1968-69 Olsen, Jason 1999 Olsen, Scott 2012 Olson, Gregg 1988 Omogrosso, Brian 2009, 2011-13 O'Neill, Ray 1969-70, 1972 Ormand. -- 1930 Ortiz, Javier 2005 Ortiz, Roberto 1939 Overstreet, Bob 1939-42

#### | <u>P (60)</u>

Pacella, John 1983-84 Pacheco, Enemencio 2004 Padgett, Bill 1958 Padgett, Dean 1957 Pagnozzi, Michael 1976-78 Palermo, Peter 1988 Pall. Donn 1996-98 Pangle, John 1972 Paniagua, Jose 2003 Parades, Rene 1967-68 Parker, Tim 1991-92 Parmenter, Gary 1989 Parnell, Bobby 2017 Parque, Jim 2002 Parrish, Wade 2002 Parrott, Mike 1976 Patterson, - 1930 Paulino, Felipe 2014 Pearce, Jim 1949 Peavy, Jake 2009, 2011 Pelfrey, Mike 2017 Pena, Alejandro 1995 Pena, Jesus 2000 Pena, Tony 2011, 2013 Penny, Brad 2015 Pensiero, Russ 1979-80, 1982 Peralta, Russ 1980 Perez, Eusebio 1954-55 Perez, Oneli 2008 Perez, Pedro 1992 Perez, Yorkis 1996 Perigny, Don 1995 Person, Robert 2005 Peterson, Rick 1966-69 Peticolas, Frank 1937-38 Petricka, Jake 2013, 2015, 2017 Petty, George 1930-31 Phillips. Heath 2005-07 Phillips, Zach 2015 Pitman, Richard G. ("Dot") 1937 Pleis, Bill 1960 Politte, Cliff 2006 Pollok. Dwavne 2007 Poreda, Aaron 2009 Porzio, Mike 2001-2003 Poupore, Bernard 1961 Powell, Bill 1961 Poydock, Dick 1941 Presley, Bill 1978-80 Press, Greg 1997 Price, Kevin 1988 Prichard, Bob 1941 Prinz, Bret 2007 Pritchett, Leroy 1937 Purcey, David 2013-14 Purcey, Walt 1937 Purke. Matt 2016-17 Purvis, Rob 2004 Putnam, Zach 2014

<u>Q (1)</u> Quintana, Luis 1980

<u>**R (53)</u>** Raczka, Mike 1986-88</u>

Raich, Eric 1978 Ramirez, Dan ("Alan") 1980, 1985 Ramirez, Hector 1998 Ranaudo, Anthony 2016 Randolph, John 1965-66, 1968-70 Randolph, Stephen, 2006 Rapp. Pat 1995-96 Rauch, Jon 2001-04 Redding, Tim 2006 Reed, Addison 2011 Rehm, Dolor 1954 Remenowsky, Dan 2011-13 Remington, Ted 1971 Renfroe, Laddie 1989 Renfroe, Marshall 1962 Reynoso, Paulino 2006-07 Rice, Rich 1986-87 Rich. Woodv 1958 Richard, Clayton 2008 Riddle, Elmer 1937 Rienzo, Andre 2012-14 Riggins, Mark 1983 Riley, Edward 1978 Rineer, Jeff 1977 Rios, Francisco 1964 Rivero, Lazaro 1957 Rizzo, Todd 1999 Robbins, Jake 2007 Roberts. Mark 2000 Robinson, Brett 1990 Robinson, Nap 1993 Roche, Armando 1946 Rodon, Carlos 2014-17 Rodriguez, Derek 2008-09 Rodriguez, Gabby 1990 Rodriguez, Henry 2014 Rodriguez, Ryan 2004 Rodriguez, Santos 2012-13 Rogers, Lee 1935 Rohan, Ed 1986 Rojas, Eulcy 1995-96 Roland, Jim 1962 Romonosky, John 1958 Rooney, James 1983 Rosario, David 1989-90 Rossi, Al 1946 Rote, Ryan 2009 Roth, Kris 1989 Rowe, Thomas 1979-80, 1982 Russell, Adam 2008-09 Rusteck, Dick 1971 Rutherford, Wayne 1935

#### <u>S (101)</u>

Saban, Matt 1956-62 Sadley, Richard 1982 Sadowski, Ted 1956-59, 1965-66 Sale, Chris 2010, 2014 Salles, John 1991-92 Sanders, Dave 2003-05 Santeliz, Clevelan 2010 Santiago, Hector 2012 Santiago, Jose 2004 Santos, Sergio 2009 Saunders, Tony 1997 Sauerbeck, Scott 2008





Scheid, Rich 1989, 1995 Schilling, Curt 1988 Schmack, Brian 2000 Schmidt. Tom 1972 Schneider, Jeff 1979 Schoen, Gerry 1971 Schrenk. Steve 2001-02 Schroll, AI 1963 Schultz, Dick 1958, 1960 Scott, Mickey 1978 Scudder, Scott 1993 Sczesnak, Marc 1982 Seale, John 1968 Seelbach, Chris 1996-96 Septimo, Leyson 2012-13 Serafin, Joseph 2011 Settlemire, Merle 1931-32 Shaney, Charlie ("Bud") 1931-32] Sharpe, Kola 1931 Sheftall, Mike 1971 Sheilds, James 2017 Shepherd, Keith 1995 Shifflett, Garland 1956-58, 1960, 1962, 1968 Shinall, Zak 1993 Shirek, Charles 2010, 2012, 2016 Shuey, Paul 1994 Sierra, Candy 1991 Sierra, Eduardo 2007 Simas. Bill 2002 Simons, George 1937 Sinclair, Steve 2001 Sisco, Andrew 2007 Skinner, Mark 1990-92 Skoglund, Bruce 1972 Skrmetta, Matt Slocumb, Heathcliff 1990, 1993 Small, Aaron 1995 Smith, Blake, 2015-16 Smith, Bryn 1977 Smith, Jim 1972 Smith, Mark 1980-82 Smith, Matt 2005 Smith. Mvrl 1976 Smith, Pete 1995 Smith, Tom 1939 Smythe, Harry 1942 Snell, Nate 1978-79, 1981, 1983-84 Snodgress, Scott 2014 Snyder, John 1999 Socolovich, Miguel 2010-11 Sodders, Mike 1990-92 Solano, Julio 1993 Sonneberger, Steve 1988 Soto, Giovanni 2017 Spasoff, Pete 1958 Speck, Clifford 1981 Spencer, Stan 1995 Spradlin, Jerry 1995 Sprouse, Walt 1953 Stanhope, Chuck 1987-88 Stanifer, Rob 1997-98 Steinmetz, Charles 1953 Steirer, Ricky 1985-86 Stephen, Louis ("Buzz") 1968 Stephens, John 2005 Stevens, Dave 1992 Stewart, Josh 2003-05

Stewart, Sammy 1977 Stewart, Zach 2011, 2013 Stoddard, Tom 1977 Stone. Dean 1952 Stone, Gale 1972 Stowe, Hal 1964 Strable, Ray 1970-71 Strampe, Bob 1971 Stranski, Scott 1986 Strauss, Julio 1990-92 Stroud, Derk 1990-91 Stults, Eric 2012 Sturtze, Tanyon 1999 Summers, Jeff 1984-85 Surkamp, Eric 2014-15 Surratt, Tom 1942 Sutherland, Howard 1949-51 Swaggerty, Bill 1980-81 Swan, Russ 1994 Swango, Bruce 1963 Swartzbaugh, David 1991-92

#### <u>T (25)</u>

Talamentez, Greg 1987 Tallamante, Ricardo 1930 Tavarez, Julian 1994 Taylor, Byron 1961 Taylor, Furman 1948 Texidor. Esteban 1972 Thomas, Clint 1977-78 Thompson, Taylor 2009, 2013-14 Thorpe, Paul 1988 Threets, Erick 2010 Thurman, Lou 1940 Tidwell, Mike 1992 Todd, Jackson 1985 Torres, Carlos 2008-10 Torres, Gil 1937-40, 1942 Torrez, Pete 1977-79 Tracev. Sean 2006 Trachsel, Steve 1992 Treece, Eurice 1953, 1955 Treece, Pete 1952 Triplett, Wayne 1935 Troncoso, Ramon 2013 Turner, Colton 2017 Turner, Jacob 2016 Turner. Matt 1994

### <u>U (1)</u>

Ulacia, Dennis 2001, 2004-05

### <u>V (17)</u>

Valdes, Marc 1995-96 Valerio, Kelvis 2017 Van Benschoten, John 2009 Van Bommell, Bill 1976 VanRyn, Ben 1999 Vasquez, Carlos 2007 Vaughn, - 1930 Veach, Al 1930, 1933-35 Veal, Donnie 2012-14 Veres, Randy 1995 Villacis, Eduardo 2005 Villafuerte, Brandon 1998 Villano, Mike 1998 Vining, Ken 2001-02 Virchis, Adam 1999 Volstad, Chris 2016-17 Vossler, Dan 1972

#### <u>W (58)</u>

Wagner, Charlie 1935 Wagner, Denny 2002 Wagner, Mike 1972 Wainhouse, Dave 1995 Walker, Kevin 2005 Walker, William 1976-77 Walsh, Connor 2017 Walters, Charley 1969 Walton, Rob 1987-88 Wang, Chien-Ming 2014 Ward, Bryan 1997, 99 Ward, Richard 1976 Wassermann, Ehren 2007-09 Watkins. Tim 1991 Weathers, David 1995-96 Webb, Daniel 2013, 2015-16 Webb, Ryan 2016 Weis, Scott 1992 Weisenberg, Bob 1969-71 Welchel, Donald 1995-96 Welk, Dick 1946 Wells, Kip 2000 Wells. Terry 1993 Welsh, Chris 1987 Welteroth, Dick 1946-47 Wendelken, J.B. 2015 Werly, James 1984 Wertz, Bill 1993-94 West, Brian 2003 Weston, Mickey 1996 Whisenant, Matt 1996-97 Whisler, Wes 2008-12 Whitby, Bill 1963-65 Whitley, Buddy 1972 Whitley, Larry 1964 Wical, Thurman 1930-31 Wiley, Mark 1971-72 Williams, Bob 1988 Williams, Don 1961 Williams, Doyle 1941 Williams, Jimmy 1998 Williams, Randy 2009-10 Williams, Roger 1989 Willis, Travis 1992 Willsher, Chris 1983-84 Wilson, George 1948-49 Wilson, Pookie 1997 Wilson, Roger 1986 Wiltz, Daniel 2009 Winkelsas, Joe 2004-05,2008 Wise, Howard 1953, 1955 Woodson, Dick 1968 Wright, Dan 2003-04 Wright, Owen 1938 Wright, Survern 1951 Wunsch, Kelly 2002-04 Wylie, Mitch 2002, 2004 Wynn, Early 1938-40







#### <u>Y (6)</u>

Yarnall, Ed 1998 Ynoa, Michael 2016-17 Yocum, Chris 1972 Yofu, Tetsu 2003-04 Young, Cliff 1993 Young, Matt 1993 <u>Z (8)</u>

Zaleski, Matt 2009-14 Zarranz, Fernando 1990 Zeisz, Francis 1952 Zepp, Bill 1969 Zimmerman, Mike 1995 Zimmerman, Neal 1955, 1957 Zukowski, Alex 1941, 1946, 1949-50 Zummer, -- 1935



BB&T BALLPARK, THE HOME OF THE CHARLOTTE KNIGHTS, OPENED ITS GATES TO A SOLD-OUT CROWD ON APRIL 11, 2014. SINCE THEN, THE BALLPARK HAS BEEN THE MOST VISITED VENUE IN ALL OF MINOR LEAGUE BASEBALL - WELCOM-ING OVER 2.6 MILLION FANS SINCE ITS INAUGURAL SEASON. OVER THE COURSE OF FOUR SEASONS, BB&T BALLPARK HAS HOSTED COLLEGIATE BASEBALL GAMES, TEAM USA MATCHUPS, THE 2014 GILDAN TRIPLE-A NATIONAL CHAMPIONSHIP GAME, AND THE 2016 SONIC AUTOMOTIVE TRIPLE-A ALL-STAR GAME - WHICH WAS TELEVISED NATIONALLY ON MLB NETWORK. BB&T BALLPARK WILL CELE-BRATE ITS FIFTH SEASON IN 2018, WHILE THE KNIGHTS AND WHITE SOX WILL CELEBRATE THEIR 20TH SEASON TOGETHER THIS YEAR (1999-PRESENT).





### CHARLOTTE HORNETS (1901–1972)


YEAR PLAYER 1929 Earl Brown 1929 Harry Daughtry 1930 Jim Mooney 1932 Emory Culbreth 1932 Guy Lacey Eddie Wilson 1932 1933 Frank Packard Taft Wright 1933 Emile Barnes 1934 1934 Robert Durham 1934 Dick Luckey 1937 Roberto Estalella 1938 Gilberto Torres 1939 Gilberto Torres 1940 **Richard Hahn** 1940 Gilberto Torres 1941 Roberto Ortiz 1946 John Dixon 1946 Alex Kvasnak Carl Miller 1946 1946 Robert Morem 1946 Lawrence Womack 1947 Robert Callan 1947 Cal Frmer 1947 Sam Meeks 1950 Donald Staffer 1951 Francisco Campos 1952 Bruce Barnes 1953 Pompevo Davalillo 1954 Lyle Luttrell 1956 Bobby Lee Brown 1956 Glenn Zimmerman 1957 Joseph Montalvo 1957 Gene Verble 1959 Ralph Lumenti 1959 Sandy Valdespino 1960 Lamar Jacobs 1960 Guy Lavalliere 1961 Nestor Velazquez 1962 Tony Oliva 1965 Ron Clark 1965 Minnie Mendoza 1965 Tom Umphlett 1966 Pat Kellv 1966 Ron Theobald 1967 Dan DiPace 1967 Minnie Mendoza 1967 Graig Nettles 1968 Charlie Manuel 1968 Minnie Mendoza 1969 Ralph Rowe 1969 Danny Thompson 1970 Steve Brye 1970 Rick Dempsey 1971 Minnie Mendoza 1971 Bob Storm 1972 Bill Campbell

POSITION Pitcher Third Base Pitcher Third Base Manager Outfield Third Base Outfield Outfield Pitcher Catcher Outfield Utility Utility Catcher Utility Outfield Pitcher Outfield First Base Third Base Second Base Pitcher Utility Shortstop First Base Outfield Outfield Utility Utility Pitcher Outfield Catcher Shortstop Pitcher Outfield Outfield Catcher Shortstop Outfield Third Base Shortstop Outfield Outfield Second Base Outfield Shortstop Third Base Outfield Third Base Manager Shortstop Outfield Catcher Third Base Outfield Pitcher

### CHARLOTTE O's (1976-1987)

| YEAR | PLAYER           |
|------|------------------|
| 1976 | Blake Doyle      |
| 1976 | Dave Ford        |
| 1976 | Eddie Murray     |
| 1976 | Martin Parrill   |
| 1977 | Tom Chism        |
| 1977 | Mark Corey       |
| 1977 | Wayne Krenchicki |
| 1979 | Bob Bonner       |
| 1979 | Danny Logan      |
| 1980 | Drungo Hazewood  |
| 1980 | Cal Ripken, Jr.  |
| 1981 | Willie Royster   |
| 1982 | Jesus Alfaro     |
| 1983 | Vic Rodriguez    |
| 1984 | Ken Dixon        |
| 1985 | John Habyan      |

POSITION Second Base Pitcher First Base Third Base First Base Outfield Utilitv Shortstop First Base Outfield Third Base D. Hitter Outfield Second Base Pitcher Pitcher





## CHARLOTTE ALL-STAR PLAYERS CONT.



### CHARLOTTE KNIGHTS(1988-Present)


PLAYER YEAR 1986 Tom Dodd 1986 Billy Ripken 1987 Dave Falcone Tom Dodd 1987 1988 **Butch Davis** 1989 Kelly Mann 1989 Derrick May 1989 Laddie Renfroe Greg Smith 1989 1991 Elvin Paulino 1991 Fernando Ramsey 1993 Sam Horn 1993 Jim Thome 1993 Charlie Manuel 1994 Brian Giles 1994 Herbert Perry 1996 Jerry Brooks Billy McMillon 1996 1997 Todd Dunwoody 1997 **Russ Morman** 1998 Brian Daubach 1999 Chad Mottola 1999 Luis Raven 2000 Chad Bradford 2000 Jon Garland 2001 Joe Crede 2001 Derek Hasselhoff Aaron Rowand 2001 2001 Kirk Champion 2002 Joe Crede 2003 Ross Gload 2003 Aaron Miles 2004 Felix Diaz 2004 **Bryant Nelson** Jeff Bajenaru 2005 2006 Josh Fields 2006 Jeff Farnsworth 2006 Charlie Haeger Heath Phillips 2006 Jorge Velandia 2006 2006 Ernie Young Gavin Floyd 2007 Ehren Wassermann 2007 2008 Jason Childers 2008 Brad Eldred 2008 Chris Getz 2009 Cole Armstrong 2009 Carlos Torres 2010 Tyler Flowers 2010 Daniel Hudson 2010 **Carlos Torres** 2011 Shane Lindsey 2011 Dayan Viciedo 2011 Rich Dotson Greg Golson 2012 2012 Charlie Leesman 2012 Josh Phegley

POSITION D. Hitter Second Base First Base D. Hitter Outfield Catcher Outfield Pitcher Second Base First Base Outfield D. Hitter Third Base Manager Outfield First Base D. Hitter Outfield (ROY) Outfield D. Hitter Outfield Outfield D. Hitter Pitcher Pitcher (MVP) Third Base Pitcher Outfield Coach Third Base (Post-Season AS) First Base (Post-Season AS) Rookie of the Year Pitcher Second Base Pitcher Third Base (ROY) Pitcher Pitcher Pitcher (MVP) Shortstop (Post-Season AS) Second Base Pitcher Pitcher Pitcher DH (Post-season AS) Utility (Post-Season AS) Catcher Pitcher (Post-Season AS) Catcher Pitcher Pitcher Pitcher Outfielder (Post-Season AS) Coach Outfielder Pitcher Catcher

| YEAR | PLAYER          |
|------|-----------------|
| 2012 | Dan Johnson     |
| 2013 | Steve Tolleson  |
| 2013 | Josh Phegley    |
| 2013 | Joel Skinner    |
| 2013 | Brandon Moore   |
| 2014 | Josh Phegley    |
| 2014 | Tyler Saladino  |
| 2014 | Andy Wilkins    |
| 2015 | Matt Davidson   |
| 2015 | Erik Johnson    |
| 2015 | Zach Phillips   |
| 2015 | Trayce Thompson |
| 2016 | Matt Davidson   |
| 2016 | Leury Garcia    |
| 2016 | Brad Goldberg   |
| 2017 | Nicky Delmonico |
| 2017 | Danny Hayes     |
| 2017 | Yoan Moncada    |

#### POSITION

Utility (Post-Season AS) Second Base Catcher Coach Coach Catcher (Post-Season AS) Shortstop First Base (Post-Season AS First Base Pitcher (MVP) Pitcher Outfield Infielder Outfielder Pitcher Infielder Infielder Infielder





### CHARLOTTE BASEBALL HISTORY



### CHARLOTTE ALL-CENTURY TEAM

### HARMON KILLEBREW

Like Thome. Killebrew was a source of power, launching 573 home runs during his run. A member of the 1956 knights, His best MLB season came during the 1969 campaign, where he was named A.L. MVP after hitting 49 homers.

### MANNY RAMIREZ

A member of the 1993 Knights for just 40 games, Ramirez spent the majority of his major league career with the Indians and later the Red Sox. A fan favorite in Beantown, he would go on to bring Boston their first two championships since 1918.

### CAL RIPKEN JR.

One of the most widely known and respected baseball players of all-time, Ripken Jr. spent time in charlotte during the 1979 and 1980 seasons. He is best remembered for breaking Lou Gehrig's consecutive games record of 2,130.

### TONY OLIVA

A Crockett Park legend in 1962, Oliva would go on to capture three batting titles while with the Minnesota Twins. He would also be elected to the All-Star Game in eight consecutive seasons from 1964 to 1971.

### EARLY WYNN

Wynn pitched 23 years for the Washington Senators after spending the 1939 and '40 seasons in Charlotte. He went on to win 300 games, record 2,334 strikeouts and was elected to the National Baseball Hall of Fame in 1972.

### CURT SCHILLING

Schilling spent a portion of the 1988 which ranks seventh on the all-time list. season in Charlotte before finally landing in Philadelphia to begin his MLB career. He was later sent to Arizona and Boston, where he won a combined three championships in 2001, 2004, and 2007.

### **EDDIE MURRAY**

Murray started at first base during the 1976 season in charlotte, quickly earning himself a trip to Baltimore a year later, where he was named Rookie of the Year. He finished his career with 3.255 hits and 504 home runs.

JIM THOME

Thome was key in helping the Knights

capture the 1993 championship by hit-

ting .332 with 25 home runs. His power

continued into his major league career,

where he has totaled 612 round-trippers,

### **BRIAN DAUBACH**

Daubach, who ranks among the Knights leaders in nearly every offensive Dempsey made his appearance in Charcategory, would spend eight years in the minors before getting his crack in the big leagues. He went on to play eight years in when he was named World Series MVP ton Senators, which he moved to become the Majors, five with the Boston Red Sox.

### **RICK DEMPSEY**

A 24-year major league veteran, lotte during the 1971 season. His long career reached its high point in 1983, for the Baltimore Orioles.

### **CALVIN GRIFFITH**

Griffith managed the Charlotte teams from 1938-41, including the 1938 Piedmont League Championship. He proceeded to become the owner of the Washingthe Minnesota Twins.



## CHAMPIONSHIP HISTORY














## CHARLOTTE BASEBALL HISTORY



### NATIONAL BASEBALL HALL-OF-FAMERS



Early Wynn Early Wynn won exactly 300 games over his 23-year Major League career. An eight-time All-Star and winner of the 1959 American League Cy Young Award, Wynn finished his career with a 300-244 record and a 3.54 ERA. While he spent 10 years with Cleveland, eight with Washington, and five with Chicago (AL), the 6'0, 190-pound right-hander spent three seasons in Charlotte with the Hornets. During his time with Charlotte's Minor League team, Wynn won 34 games (34-32) and finished with an ERA of 4.45 in 94 games. The Alabama native compiled a 15-14 record with a 3.96 ERA in 34 games for the 1939 Charlotte Hornets.

Harmon Killebrew – one of baseball's most prolific sluggers – spent 22 seasons in the Majors and hit an astounding 573 career home runs. Before his success in the Majors, Killebrew played in Charlotte with the Hornets. In 1956, he appeared in 70 games for the Hornets and hit .325 with 15 homers. The rest was history for the 11-time American League All-Star & American League MVP in 1969. When he finished his career after the 1975 season, he ranked fifth all-time on the home run list. Nicknamed "Killer", the Idaho native was inducted into the Hall of Fame in 1984.



Eddie Murray excelled at the plate for the 1976 Charlotte O's, hitting .298 with 12 home runs and 46 RBIs over 88 games. He earned a promotion to Triple-A Rochester later that year and continued to hit. He batted .274 with 11 home runs and 40 RBIs. "Steady Eddie" began his Hall of Fame career a year later with the Baltimore Orioles – making his Major League debut on April 7, 1977 at the age of 21. He hit .283 with 27 home runs and 88 RBIs in his first season and won the American League's Rookie of the Year.A native of Los Angeles, CA, Murray went on to play 21 seasons in the Majors – 13 of those with Baltimore. He was a 1983 World Series winner, with Baltimore, an eight-time All-Star, three-time Gold Glove Award winner, and a three-time Silver Slugger Award winner. Murray finished his career with a .287 batting average, 3,255 hits, 504 home runs, and 1,917 RBIs. He was elected to the National Baseball Hall of Fame in 2003.



Harmon Killebrew

Murray Cal Ripken Jr. was drafted by the Baltimore Orioles in the 2nd round of the 1978 draft and made his professional debut later that year in Bluefield (Single-A). A season later, the 18-year-old Maryland native made his leap through Baltimore's Minor League system. He hit .303 in Miami (Single-A) over 105 games and later made the jump to Double-A Charlotte where he would become an important player for a very talented team. After appearing in just 17 games for the Charlotte O's in 1979, Ripken was back in 1980 and this time he set career highs in the offensive department. In 144 games for Charlotte, Ripken hit .276 with 25 home runs, 78 RBIs and 144 hits. Ripken's solid play, along with Drungo Hazewood, who hit a team-high 28 home runs, led the O's to a Southern League Championship in 1980. Ripken spent one more season in the Minors with Triple-A Rochester in 1981 before making his Major League debut on August 10, 1981 as a 20-year-old. That was the start of a special career, which saw Ripken play in a Major League record 2,632 consecutive games. Ripken finished his career with 3,184 hits, 431 home runs, and 1,695 RBIs. Among some of his accomplishments, he won the 1982 American League Rookie of the Year, a 1983 World Series Champion with the Orioles, an eight-time Silver Slugger Award winner, a 19-time American League All-Star, and a two-time Gold Glove Award winner. He was inducted into the National Baseball Hall of Fame in 1997 – his first year on the ballot.

## 2018 Charlotte Knights Media Guide



Cal Ripken Jr.



### CHARLOTTE HALL OF FAMERS



### Class of 2018 National Baseball Hall of Fame Inductee JIM THOME Charlotte Knights 1993

Jim Thome, who shined with the Charlotte Knights in 1993, was elected to the National Baseball Hall of Fame on Wednesday, January 24, 2018.

Thome becomes the first player in Charlotte Knights franchise history to earn entrance into the Hall.

Thome made his mark on the Charlotte area in 1993 -- his one and only season with the Charlotte Knights. At the age of 22, he hit .332 and clubbed 25 home runs while driving in 102 RBIs in 1993 with the Knights.


He earned the International League's Most Valuable Player Award and a trip to the majors with the Cleveland Indians later that year. Thome helped lead the Knights and manager Charlie Manuel to the 1993 Governors' Cup Championship in their first season as a Triple-A franchise.

For his career, Thome mashed 612 career home runs at the major league level over 22 seasons -- four of those with Manuel at the helm.

A five-time All-Star, he led the National League in home runs in 2003 with an impressive 47 while playing for the Philadelphia Phillies, one of six teams he played for in his major league career (Indians, Phillies, White Sox, Dodgers, Twins and Orioles). He finished his illustrious big league career with 2,328 career hits and 1,699 RBIs.

Since 2013, he has worked with the Chicago White Sox as a special assistant to senior vice president/general manager, Rick Hahn, working with minor league players in the organization -- including the Charlotte Knights.

On April 11, 2014, Thome helped usher in a new era of professional baseball in Charlotte as he threw out a ceremonial first pitch at the opening of BB&T Ballpark in Uptown Charlotte.



Two seasons later, Thome and Manuel were inducted into the Charlotte Baseball Round Table of Honor at the 2016 Triple-A Baseball All-Star Game Luncheon on the morning of July 13th at the Charlotte Convention Center. The iconic duo each threw out a ceremonial first pitch later that evening at the 2016 Sonic Automotive Triple-A Baseball All-Star Game.

Note: Frank Thomas, who was elected to the National Baseball Hall of Fame in 2014, made a brief major league rehab appearance with the Knights in 2005, but did not play for the Knights on his way to the majors.



### CHARLOTTE BASEBALL HALL OF FAME CLASSES (1982-87)

1982: Harmon Killebrew, Hoyt Wilhelm, Tony Oliva, Phil Howser, Minnie Mendoza, Frank Packard, Roberto Estalella, 1965 Post 9 Team 1983: Jim Crockett, Jr., Frances Crockett, Eddie Murray, Early Wynn, Tommy Helms, Joe Tomanchek

1984: Sammy Stewart, Calvin Griffith, Garland Shiflett, Bob Porterfield, Carl Bolick

1985: Cal Ripken Jr., Ralph Rowe, Jim Whittington, Clyde Kluttz, Whitey Lockman, George Scherger

1987: Ellis Clary, Grady Little, Red Robbins, Jimmy Williams, Ray Smith

#### **Hoyt Wilhelm - RHP**

Though he never donned a Hornets uniform, Hall of Famer Hoyt Wilhelm became a member of the Charlotte Baseball Hall of Fame's inaugural class. Born in Huntersville, North Carolina, the player known as "Old Sarge" appeared in over 1,000 games across his 21-year major league career. His first professional appearances came as a 19-year-old with the Mooresville Moors in 1942. He was inducted the National Baseball Hall of Fame in 1985 having won 124 games as a reliever and 143 contests overall during his illustrious career.

### **Tony Oliva - OF**

Born in Pinar del Rio, Cuba, outfielder Tony Oliva hit .350 in his lone season with the Charlotte Hornets en route to a trio of major league batting titles as a member of the Minnesota Twins. The eight time All-Star will be making an appearance at BB&T Ballpark on Tuesday, May 16.

#### Minnie Mendoza - INF

Infielder Minnie Mendoza spent a total of 10 seasons playing baseball in Charlotte, appearing for the Hornets during both the Class A and Class AA eras. The Cuban infielder was a career .288 hitter at the AA level, and appeared in 16 games for the Minnesota Twins.

#### 1965 Post 9 Team

The lone group enshrined to the Charlotte Baseball Hall of Fame, the 1965 Post 9 Team made their way into the history books by capturing an American Legion National Championship in 1965. Notables such as Dave Lemonds highlighted the amateur team, eventually making their way from the Queen City to the major leagues.

**Calvin Griffith** 

Calvin Griffith managed the 1938 Hornets to a Piedmont League title, and further made his mark on baseball by moving the Washington Senators to Minnesota before the 1961 season. Griffith Park, which was built in 1940, was named after him.

#### **Roberto Estalella - OF**

Roberto Estalella appeared for the Charlotte Hornets at both ends of his professional journey; playing during the 1937 and 1938 seasons, and closing his career with the 1951 Hornets. In between, the Cuban Estalella appeared in nearly 700 major league games across nine seasons. He was named an All-Star during the 1945 season.

#### Jim Crockett Jr.

Jim Crockett Jr. ushered in the modern era of baseball in Charlotte, purchasing the Asheville Orioles after the 1975 season and moving the team southeast. Griffith Park was renamed to Crockett Park and housed the team until 1985.

#### **Grady Little**

A product of Garinger High School in Charlotte, Grady Little was drafted by the Atlanta Braves in the 15th round of the 1968 MLB Draft. Following a six-year playing career, Little began his career as a manager. He managed the Hornets in 1983-84, eventually making his way to the major leagues prior to the 2000 season.







### CHARLOTTE BASEBALL ROUND TABLE OF HONOR

The 2016 season marked the return of the Charlotte Baseball Round Table of Honor, also known as the Charlotte Baseball Hall of Fame. From 1982-87, five Hall of Fame classes featuring 29 players and the entire 1965 Post 9 Team emerged from nearly a century of baseball in the Queen City toward a permanent spot at the Round Table of Honor.

Following nearly a three decade hiatus, the 2016 Round Table of Honor class was named. Featuring legendary slugger Jim Thome, World Series winning manager Charlie Manuel, and the "First Lady of Charlotte Baseball" Frances Crockett, the 2016 class took their place in history on July 13, 2016 during the All-Star Luncheon at the Charlotte Convention Center.

Biographical information on members of the Charlotte Baseball Round Table of Honor can be found below. The Charlotte Knights will announce their 2018 Roundtable of Honor class along with details of the 2018 induction ceremony at a later date.

### JIM THOME 1993 CHARLOTTE KNIGHTS

A prolific slugger who made his mark on the Charlotte area in 1993 -- his one and only season with the Charlotte Knights. That year the mammoth home run hitter put together an MVP season. The Illinois native hit .332 and clubbed 25 home runs while driving in 102 RBIs on his way to earning the International League's Most Valuable Player Award and a trip to the majors with the Cleveland Indians.

His solid season helped lead the Knights and manager Charlie Manuel to the 1993 Governors' Cup Championship in their first season as a Triple-A franchise. He went on to slug 612 career home runs at the major league level in 22 seasons -- four of those with Manuel at the helm. A five-time All-Star, he led the National League in home runs in 2003 with an impressive 47 while playing for the Philadelphia Phillies, one of six teams he played for in his major league career (Indians, Phillies, White Sox, Dodgers, Twins and Orioles). He finished his illustrious big league career with 2,328 career hits and 1,699 RBIs.

### CHARLIE MANUEL 1968 CHARLOTTE HORNETS, 1993 CHARLOTTE KNIGHTS

With a larger-than-life persona as a player, scout, coach, manager, and executive, Charlie Manuel has devoted a lifetime to the game of baseball. Early on -- as a 24-year-old -- the hard-hitting outfielder brought his talents to Charlotte where he slugged 13 home runs and drove in 79 runs for the Charlotte Hornets in 1968. He finished third in the Southern League that season in RBIs and batted a respectable .283. A year later, the Northfork, WV native made his major league debut with the Minnesota Twins. Overall, this legendary baseball mind spent parts of six seasons in the majors before taking his home run hitting talents to Japan where he mashed 189 long balls over six seasons. Years later, Manuel returned to the Queen City area as a manager and led the Charlotte Knights to their first Governors' Cup title in 1993 after 86 regular-season wins and a dominating playoff run. He later took his managerial talents to the majors and went on to win 1,055 games as a major league manager over 12 seasons. In 2008, his hard-work came full circle as he guided his Philadelphia Phillies to a World Series win -- the organization's first since 1980.

### FRANCES CROCKETT 1976–1987 CHARLOTTE O's

The first female General Manager in professional baseball, Frances Crockett guided her Charlotte O's to success on the field and at the gates. Following the departure of the Charlotte Hornets in 1972, professional baseball in Charlotte, NC was dormant for three years until the Crockett family brought America's Pastime back to the city. From 1976 to 1987, the Charlotte O's were the Double-A affiliate of the Baltimore Orioles and played their home games at Crockett Park. Led by the hard work of Frances, the O's were a family business and their family friendly environment was a great place to watch baseball each year.

On the field, her O's brought home two Southern League Championships (1980 & 1984). In 1980, she was honored by The Sporting News with the Class AA Executive of the Year Award -- becoming the first woman to win The Sporting News Award at any level. In 1982, she was profiled in Sports Illustrated for her leadership and tireless efforts to Charlotte baseball. As the team's leader, the two-time Rawlings Woman Executive of the Year (1980 & 1985) guided many future Major League Baseball stars – including National Baseball Hall of Famers Eddie Murray and Cal Ripken Jr., as well as countless others. She remains a valuable member of the Charlotte community and a great ambassador to Charlotte professional baseball.



## CHARLOTTE BASEBALL HISTORY



### DON BEAVER, OWNER CHARLOTTE KNIGHTS 1998–Present

With a passion for the game of baseball that began early in life, Don Beaver has devoted countless hours to America's Favorite Pastime. As an owner of Minor League Baseball teams since 1992, Don's commitment to the game is unparalleled.

As a young player, he excelled in youth leagues including American Legion and Little League Baseball. In 1952, As a 12-year-old, Don shined as he pitched and won for his team -- the Mooresville All-Stars -- into the Little League World Series.

As the years went on, Don's leadership in the sport led him to a minority interest in the Pittsburgh Pirates as well as a majority ownership in Minor League teams across the country -- including in his hometown of Hickory, NC. His vision to move the Knights from Fort Mill, SC to Uptown Charlotte after years of hurdles came to fruition when the team broke ground for BB&T Ballpark on September 14, 2012.

That vision helped propel the Knights to record-setting attendance while being a major catalyst for business development in the Queen City. He is a member of the Little League Baseball Hall of Excellence, the South Atlantic League Hall of Fame, as well as a respected businessman and community leader.



Knights Owner Don Beaver (Left) displays his Hall of Fame plaque at his induction ceremony May 28, 2017 at BB&T Ballpark

### DRUNGO LaRUE HAZEWOOD 1979–1982 CHARLOTTE O's



Venus McDowell (Center) displays her late husband's Hall of Fame Plaque at his induction ceremony September 1, 2017 at BB&T Ballpark.

A larger-than-life figure, he was a man whose smile and baseball ability left a lasting impression on all who knew him. An athletically gifted two-sport star in high school, he was selected by the Baltimore Orioles in the first round (19th overall) of the 1977 draft out of Sacramento High School in Sacramento, CA. From there, his physical gifts, which included lightning speed on the base paths, a cannon for an arm in the outfield, and a power bat at the plate, led him to set records during his time in the Queen City.


He excelled on the baseball diamond for four seasons with the Charlotte O's from 1979 to 1982. In 1980, the prolific slugger launched 28 home runs, added 80 runs batted in, and stole 29 bases.

A true five-tool player, he was one of the all-time legendary players in Charlotte O's franchise history. The 6'3" right-handed hitter finished his career as the club's all-time leader in games played, at-bats, runs scored, and walks, while he finished second all-time in in hits, home runs, runs batted in, and stolen bases.

An important field general, he helped the Charlotte O's capture a Southern League Championship in 1980 – the club's first in franchise history. More importantly, he was loyal teammate, fan favorite, and a family man.



# CHARLOTTE O's HISTORY



## CHARLOTTE O's RECORDS



### SINGLE SEASON BATTING RECORDS (1976-1987)

|           | SINGLE SEASON DATITING RECORDS (19/0-1987) |      |          |                        |          |          |                         |        |
|-----------|--|------|----------|------------------------|----------|----------|-------------------------|--------|
|           | AVERAGE (Min. 389 P                        | PA)  |          | GAMES                  |          |          | AT-BATS                 |        |
| 1.        | Chris Padget (1986)                        | .324 | 1.       | Jesus Alfaro (1984)    | 146      | 1.       | Vic Rodriguez (1983)    | 571    |
| 2.        | Tom Dodd (1986)                            | .323 | 2.       | Cal Ripken Jr. (1980)  | 144      | 2.       | Willie Royster (1981)   | 562    |
| 3.        | Pete Stanicek (1987)                       | .315 |          | Tom Eaton (1980)       | 144      | 3.       | John Shelby (1980)      | 560    |
| 4.        | Mark Corey (1977)                          | .310 | 4.       | Drungo Hazewood (1980) | 142      | 4.       | Vic Rodriguez (1981)    | 553    |
| 5.        | Matt Cimo (1987)                           | .308 | 5.       | Billy Ripken (1986)    | 141      | 5.       | Dallas Williams (1978)  | 549    |
| 6.        | Vic Rodriguez (1983)                       | .306 | 6.       | Vic Rodriguez (1983)   | 140      | 6.       | Tom Eaton (1980)        | 542    |
| 7.        | Sherwin Cijntje (1987)                     | .304 |          | Reggie Sanders (1978)  | 140      | 7.       | Jesus Alfaro (1983)     | 535    |
| 8.        | Reggie Sanders (1978)                      | .303 | 8.       | Jesus Alfaro (1983)    | 139      | 8.       | Billy Ripken (1986)     | 530    |
| 9.        | Jesus Alfaro (1982)                        | .301 |          | Donald Bowman (1981)   | 139      | 9.       | Blake Doyle (1976)      | 529    |
| 10.       | Blake Doyle (1976)                         | .299 |          | Dallas Williams (1978) | 139      | 10.      | Cal Ripken Jr. (1980)   | 522    |
|           | HITS DOUBLES TRIPLES                       |      |          |                        |          |          |                         |        |
| 1.        | Vic Rodriguez (1983)                       | 170  | 1.       | Larry Sheets (1983)    | 37       | 1.       | John Shelby (1980)      | 11     |
| 1.<br>2.  | Vic Rodriguez (1983)                       | 169  | 2.       | Kelvin Torve (1985)    | 34       | 2.       | John Denman (1982)      | 10     |
| ∠.<br>3.  | Blake Doyle (1976)                         | 158  | 3.       | Jesus Alfaro (1983)    | 32       | 2.       | Rafael Liranzo (1976)   | 10     |
| 3.<br>4.  | Jesus Alfaro (1983)                        | 158  | 3.<br>4. | Bobby Bonner (1979)    | 32<br>29 | 4.       | Wayne Krenchicki (1977) | 9      |
| 4.<br>5.  | Chris Padget (1986)                        | 153  | 4.<br>5. | Cal Ripken Jr. (1980)  | 29<br>28 | 4.<br>5. | Jeff Williams (1983)    | 9<br>8 |
| 5.        | Mark Corey (1977)                          | 152  | 6.       | John Shelby (1980)     | 20       | 6.       | Chris Padget (1986)     | 7      |
| 7.        | Jesus Alfaro (1982)                        | 152  | 0.       | Don Whiting (1976)     | 27       | 0.       | John O'Rear (1976)      | 7      |
| 7.<br>8.  | Willie Royster (1981)                      | 149  | 8.       | Five Players Tied      | 26       | 8.       | Eight Players Tied      | 6      |
| 0.<br>9.  | Tom Chism (1977)                           | 149  | 0.       | Five Flayers fieu      | 20       | 0.       | Light Flayers heu       | 0      |
| 9.<br>10. |  | 147  |          |                        |          |          |                         |        |
|           | HOME RUNS                                  |      |          | RBI                    |          |          | RUNS SCORED             |        |
| 1.        | Tom Dodd (1987)                            | 37   | 1.       | Tom Dodd (1987)        | 127      | 1.       | Tom Dodd (1987)         | 99     |
| 2.        | Willie Royster (1981)                      | 31   | 2.       | tom Dodd (1986)        | 100      | 2.       | Willie Royster (1981)   | 98     |
| 3.        | Tom Dodd (1986)                            | 28   | 3.       | Chris Padgett (1986)   | 96       | 3.       | John Denman (1982)      | 93     |
| _         | Drungo Hazewood (1980)                     | 28   | 4.       | Dave Falcone (1987)    | 92       | 4.       | Tom Eaton (1980)        | 92     |
| 5.        | Larry Sheets (1983)                        | 25   | 5.       | Willie Royster (1981)  | 88       | 5.       | Cal Ripken Jr. (1980)   | 91     |
| _         | Cal Ripken Jr. (1980)                      | 25   | 6.       | Larry Sheets (1983)    | 87       | 6.       | Jerry Holtz (1986)      | 90     |
| 7.        | Chris Padgett (1986)                       | 22   | 7.       | Jesus Alfaro (1983)    | 82       | 7.       | Jesus Alfaro (1982)     | 86     |
| 0         | Ricky Jones (1985)                         | 22   |          | Donald Bowman (1981)   | 82       | 8.       | Kelvin Torve (1985)     | 85     |
| 9.        | Drungo Hazewood (1979)                     | 21   | 9.       | Al Pardo (1984)        | 81       | 9.       | Dan Logan (1979)        | 83     |
|           | Dan Logan (1979)                           | 21   | 10.      | Two Players Tied       | 80       | 10.      | Two Players Tied        | 80     |
|           | STOLEN BASES                               |      |          | WALKS                  |          |          | STRIKEOUTS              |        |
| 1.        | John Denman (1982)                         | 58   | 1.       | Jerry Holtz (1986)     | 111      | 1.       | Drungo Hazewood (1980)  | 177    |
| 2.        | Willie Royster (1981)                      | 53   | 2.       | Jesus Alfaro (1884)    | 99       | 2.       | John Denman (1982)      | 173    |
| 3.        | Tom Eaton (1980)                           | 52   | 3.       | Drungo Hazewood (1982) | 98       | 3.       | Drungo Hazewood (1982)  | 143    |
| 4.        | Steven Greene (1979)                       | 49   | 4.       | Jesus Alfaro (1982)    | 86       | 4.       | Drungo Hazewood (1979)  | 137    |
| 5.        | John Shelby (1980)                         | 34   | 5.       | Reggie Sanders (1978)  | 85       | 5.       | John Shelby (1980)      | 122    |
| 6.        | Sherwin Cijntje (1987)                     | 31   | 6.       | Tom Eaton (1980)       | 84       | 6.       | Willie Royster (1981)   | 120    |
| 7.        | Pete Stanicek (1987)                       | 30   | 7.       | Drungo Hazewood (1981) | 80       | 7.       | Russell Brett (1979)    | 111    |
|           | Jerry Holtz (1986)                         | 30   | 8.       | Chris Padgett (1986)   | 79       | 8.       | Joseph Jarrell (1987)   | 105    |
| 9.        | Drungo Hazewood (1980)                     | 29   | 9.       | Tom Dodd (1987)        | 77       | 9.       | Larry Sheets (1983)     | 102    |
|           | Vern Thomas (1979)                         | 29   |          | Cal Ripken Jr. (1980)  | 77       |          | John Denman (1980)      | 102    |
|           |  |      | 1        |                        |          | 1        |                         | .02    |



## CHARLOTTE O's RECORDS



### SINGLE SEASON PITCHING RECORDS (1976-1987)

|                                   | GAMES PITCHED  |  |  | GAMES STARTED   |   |                            | INNINGS PITCHEI   | C                                  |
|-----------------------------------|--|--|--|---|---|----------------------------|---|------------------------------------|
| 1.                                | John Mitcheltree (1983)  | 61   | 1.                                     | Allan Ramirez (1980)  | 29  | 1.                         | Ken Dixon (1984)  | 240.0                              |
| 2.                                | Nate Snell (1984)  | 52   |  | Ken Dixon (1984)  | 29  | 2.                         | Dave Ford (1976)  | 212.0                              |
| 3.                                | Miguel Alicea (1986)   | 51   |  | John Hoover (1985)  | 29  | 3.                         | Bryn Smith (1977)   | 206.0                              |
| 4.                                | Ed Riley (1978)  | 50   | 4.                                     | Tom Rowe (1979)   | 28  | 4.                         | Don Welchel (1980)  | 202.0                              |
| 5.                                | Juan Arias (1981)  | 45   |  | Don Welchel (1980)  | 28  | 5.                         | Allan Ramirez (1980)  | 196.0                              |
|                                   | Richard Caldwell (1985)  | 45   |  | Storm Davis (1981)  | 28  | 6.                         | Francisco Oliveras (86)   | 194.0                              |
| 7.                                | Tony Arnold (1983)   | 44   |  | John Habyan (1985)  | 28  | 7.                         | Nate Snell (1978)   | 193.0                              |
|                                   | Richard Rice (1986)  | 44   | 8.                                     | Five Pitchers Tied  | 27  | 8.                         | John Habyan (1985)  | 189.2                              |
| 9.                                | Bob Long (1987)  | 43   |  |   |   | 9.                         | Storm Davis (1981)  | 187.0                              |
| 10.                               | Two Pitchers Tied  | 42   |  |   |   | 10.                        | Joe Kucharski (1983)  | 185.2                              |
|                                   | WINS   |  |  | LOSSES  |   |                            | SAVES   |                                    |
| 1.                                | Dave Ford (1976)   | 17   | 1.                                     | John Hoover (1985)  | 16  | 1.                         | Randy Miller (1976)   | 19                                 |
| 1.<br>2.                          | Ken Dixon (1980)   | 16   | 2.                                     | Will George (1980)  | 14  | 2.                         | Billy Presley (1979)  | 18                                 |
|                                   | Allan Ramirez (1984)   | 16   |  | Francisco Oliveras (1983)   | 14  | 3.                         | Nate Snell (1984)   | 17                                 |
| 4.                                | Bryn Smith (1977)  | 15   |  | Tom Rowe (1979)   | 14  | 3.<br>4.                   | Bob Long (1987)   | 16                                 |
| т.<br>5.                          | Storm Davis (1981)   | 14   | 5.                                     | Joe Kucharski (1983)  | 13  | <del>т</del> .<br>5.       | Tony Arnold (1983)  | 12                                 |
| 5.<br>6.                          | Don Welchel (1981)   | 13   | J.                                     | Nate Snell (1978)   | 13  | 6.                         | Ed Riley (1978)   | 11                                 |
| J.                                | John Habyan (1985)   | 13   | 7.                                     | Mike Darr (1976)  | 13  | 7.                         | Scott Stranski (1986)   | 10                                 |
| 3.                                | Four Pitchers Tied   | 12   | 1.                                     | Tom Rowe (1982)   | 12  | 1.                         | Bill Swaggerty (1981)   | 10                                 |
| ۶.                                | Four Filchers fieu   | 12   |  | Pete Torrez (1982)  | 12  | 9.                         | Russell Pensiero (1980)   |                                    |
|                                   |  |  |  | Don Welchel (1980)  | 12  |                            | Three Pitchers Tied   | 9<br>8                             |
| 1                                 | ERA (MIN. 114 IP)  | 2.00   | 4                                      | HITS ALLOWED  | 045   | 4                          | EARNED RUNS   | 100                                |
| 1.                                | Sammy Stewart (1977)   | 2.08   | 1.                                     | Storm Davis (1981)  | 215   | 1.                         | Mike Raczka (1986)  | 102                                |
| 2.                                | Dave Ford (1976)   | 2.50   | 2.                                     | Don Welchel (1980)  | 210   | 2.                         | John Hoover (1985)  | 96                                 |
| 3.                                | Russell Pensiero (1980)  | 2.67   | 3.                                     | Tom Rowe (1979)   | 200   | 3.                         | Tom Rowe (1979)   | 93                                 |
| 4.<br>-                           | Jose Bastian (1978)  | 2.71   | 4.                                     | Ken Dixon (1984)  | 198   | 4.                         | Francisco Oliveras (80)   | 90                                 |
| 5.                                | Bryn Smith (1977)  | 2.75   | 5.                                     | Bryn Smith (1977)   | 195   | 5.                         | Michael Pagnozzi (1976)   | 87                                 |
| ô.                                | Ken Dixon (1984)   | 2.85   | 6.                                     | Nate Snell (1978)   | 193   | 6.                         | Will George (1980)  | 81                                 |
| 7.                                | Don Welchel (1980)   | 2.90   | 7.                                     | Dave Ford (1976)  | 188   |                            | Joe Kucharski (1983)  | 81                                 |
| 3.                                | Don Welchel (1981)   | 2.91   |  | Will George (1980)  | 188   | 8.                         | Joe Kucharski (1986)  | 80                                 |
| Э.                                | Allan Ramirez (1980)   | 2.98   | 9.                                     | John Hoover (1985)  | 186   |                            | Tom Rowe (1980)   | 80                                 |
|                                   |  |  |  |   |   |                            | Ricky Mayo (1978  | 79                                 |
|                                   | Eric Bell (1986)   | 3.05   | 10.                                    | Francisco Oliveras (86)   | 185   | 10.                        |   |                                    |
|                                   | Eric Bell (1986)<br>RUNS ALLOWED   | 3.05   | 10.                                    | STRIKEOUTS  | 185   | 10.                        | WALKS   | 10                                 |
| 10.                               |  | 3.05   | 10.                                    |   | 211   | 10.                        |   | 120                                |
| 10.                               | RUNS ALLOWED   |  | -                                      | STRIKEOUTS  |   |                            | WALKS   |                                    |
| 10.<br>1.<br>2.                   | RUNS ALLOWED<br>Mike Raczka (1986)   | 114  | 1.                                     | STRIKEOUTS<br>Ken Dixon (1984)  | 211   | 1.                         | WALKS<br>Mike Darr (1976)   | 120                                |
| 10.<br>1.<br>2.<br>3.             | RUNS ALLOWED<br>Mike Raczka (1986)<br>Tom Rowe (1979)  | 114<br>113                                   | 1.<br>2.                               | STRIKEOUTS<br>Ken Dixon (1984)<br>Allan Ramirez (1980)  | 211<br>160                                    | 1.<br>2.                   | WALKS<br>Mike Darr (1976)<br>Michael Pagnozzi (1976)  | 120<br>119                         |
| 10.<br>1.<br>2.<br>3.<br>4.       | RUNS ALLOWED<br>Mike Raczka (1986)<br>Tom Rowe (1979)<br>Francisco Oliveras (86)   | 114<br>113<br>112                            | 1.<br>2.<br>3.                         | STRIKEOUTS<br>Ken Dixon (1984)<br>Allan Ramirez (1980)<br>John Hoover (1985)<br>Francisco Oliveras (80)   | 211<br>160<br>128                             | 1.<br>2.                   | WALKS<br>Mike Darr (1976)<br>Michael Pagnozzi (1976)<br>Mike Raczka (1986)  | 120<br>119<br>92                   |
| 10.<br>1.<br>2.<br>3.<br>4.       | RUNS ALLOWED<br>Mike Raczka (1986)<br>Tom Rowe (1979)<br>Francisco Oliveras (86)<br>John Hoover (1985)<br>Will George (1980)   | 114<br>113<br>112<br>106                     | 1.<br>2.<br>3.<br>4.                   | STRIKEOUTS<br>Ken Dixon (1984)<br>Allan Ramirez (1980)<br>John Hoover (1985)<br>Francisco Oliveras (80)<br>John Habyan (1985)   | 211<br>160<br>128<br>127                      | 1.<br>2.<br>3.             | WALKS<br>Mike Darr (1976)<br>Michael Pagnozzi (1976)<br>Mike Raczka (1986)<br>Allan Ramirez (1980)  | 120<br>119<br>92<br>92<br>90       |
| 10.<br>1.<br>2.<br>3.<br>4.<br>5. | RUNS ALLOWED<br>Mike Raczka (1986)<br>Tom Rowe (1979)<br>Francisco Oliveras (86)<br>John Hoover (1985)   | 114<br>113<br>112<br>106<br>101              | 1.<br>2.<br>3.<br>4.<br>5.             | STRIKEOUTS<br>Ken Dixon (1984)<br>Allan Ramirez (1980)<br>John Hoover (1985)<br>Francisco Oliveras (80)   | 211<br>160<br>128<br>127<br>123               | 1.<br>2.<br>3.<br>5.       | WALKS<br>Mike Darr (1976)<br>Michael Pagnozzi (1976)<br>Mike Raczka (1986)<br>Allan Ramirez (1980)<br>John Habyan (1985)  | 120<br>119<br>92<br>92             |
| 10.<br>1.<br>2.<br>3.<br>4.<br>5. | RUNS ALLOWED<br>Mike Raczka (1986)<br>Tom Rowe (1979)<br>Francisco Oliveras (86)<br>John Hoover (1985)<br>Will George (1980)<br>Tom Rowe (1982)<br>Chuck Stanhope (1987) | 114<br>113<br>112<br>106<br>101<br>101       | 1.<br>2.<br>3.<br>4.<br>5.<br>6.       | STRIKEOUTS<br>Ken Dixon (1984)<br>Allan Ramirez (1980)<br>John Hoover (1985)<br>Francisco Oliveras (80)<br>John Habyan (1985)<br>Dave Ford (1976)<br>Storm Davis (1981) | 211<br>160<br>128<br>127<br>123<br>121<br>119 | 1.<br>2.<br>3.<br>5.       | WALKS<br>Mike Darr (1976)<br>Michael Pagnozzi (1976)<br>Mike Raczka (1986)<br>Allan Ramirez (1980)<br>John Habyan (1985)<br>John Hoover (1985)                            | 120<br>119<br>92<br>90<br>81<br>81 |
|                                   | RUNS ALLOWED<br>Mike Raczka (1986)<br>Tom Rowe (1979)<br>Francisco Oliveras (86)<br>John Hoover (1985)<br>Will George (1980)<br>Tom Rowe (1982)                          | 114<br>113<br>112<br>106<br>101<br>101<br>99 | 1.<br>2.<br>3.<br>4.<br>5.<br>6.<br>7. | STRIKEOUTS<br>Ken Dixon (1984)<br>Allan Ramirez (1980)<br>John Hoover (1985)<br>Francisco Oliveras (80)<br>John Habyan (1985)<br>Dave Ford (1976)                       | 211<br>160<br>128<br>127<br>123<br>121        | 1.<br>2.<br>3.<br>5.<br>6. | WALKS<br>Mike Darr (1976)<br>Michael Pagnozzi (1976)<br>Mike Raczka (1986)<br>Allan Ramirez (1980)<br>John Habyan (1985)<br>John Hoover (1985)<br>Michael Pagnozzi (1977) | 120<br>119<br>92<br>92<br>90<br>81 |



## CHARLOTTE O's RECORDS



### CAREER BATTING RECORDS (1976-1987)

|                      | AVERAGE (Min. 389 P         | A)       |           | GAMES                       |     |          | AT-BATS                     |      |
|----------------------|-----------------------------|----------|-----------|-----------------------------|-----|----------|-----------------------------|------|
| 1.                   | Chris Padget (1986)         | .324     | 1.        | Drungo Hazewood (79-82)     | 505 | 1.       | Drungo Hazewood (79-82)     | 1688 |
| 2.                   | Pete Stanicek (1987)        | .315     | 2.        | Jesus Alfaro (1982-84)      | 422 | 2.       | Jesus Alfaro (1982-84)      | 1511 |
| 3.                   | Tom Dodd (1985-87)          | .305     | 3.        | John Denman (1980-83)       | 378 | 3.       | Vic Rodriguez (1980-83)     | 1354 |
| 4.                   | Sherwin Cijntje (1987)      | .304     | 4.        | Dave Falcone (83-84; 86-87) | 369 | 4.       | John Denman (1980-83)       | 1313 |
| 5.                   | Reggie Sanders (1978)       | .303     | 5.        | Ron Salcedo (1984-87)       | 352 | 5.       | Dave Falcone (83-84; 86-87) | 1258 |
| 6.                   | Blake Doyle (1976)          | .299     | 6.        | Vic Rodriguez (1980-83)     | 344 | 6.       | Ron Salcedo (1984-87)       | 1255 |
| 7.                   | Tom Chism (1977)            | .298     | 7.        | Tom Dodd (1985-87)          | 326 | 7.       | Tom Dodd (1985-87)          | 1180 |
| 8.                   | Joe Redfield (1986)         | .297     | 8.        | Dave Huppert (1978-80; 82)  | 316 | 8.       | Jeff Schaefer (1982-85)     | 1077 |
|                      | Vic Rodriguez (1980-83)     | .297     | 9.        | Robert Whitfield (1979-83)  | 308 | 9.       | Dallas Williams (1978-79)   | 1068 |
| 10.                  | Mark Corey (1977; '82)      | .296     | 10.       | Jeff Schaefer (1982-85)     | 305 | 10.      | Willie Royster (1978-81)    | 1042 |
|                      |                             |          |           |                             |     |          |                             |      |
| -                    | HITS                        | 400      |           | DOUBLES                     | 0.1 | 4        | TRIPLES                     |      |
| 1.                   | Jesus Alfaro (1982-84)      | 422      | 1.        | Jesus Alfaro (1982-84)      | 81  | 1.       | John Denman (1980-83)       | 18   |
| 2.                   | Drungo Hazewood (79-82)     | 420      | 2.        | Dave Falcone (83-84; 86-87) | 72  | 2.       | John Shelby (1980-81)       | 15   |
| 3.                   | Vic Rodriguez (1980-83)     | 402      | 3.        | Ron Salcedo (1984-87)       | 66  | 3.       | Drungo Hazewood (79-82)     | 14   |
| 4.                   | Tom Dodd (1985-87)          | 360      | 4.        | Vic Rodriguez (1980-83)     | 61  | 4.       | Johnny Tutt (1982-85)       | 11   |
| 5.                   | Dave Falcone (83-84; 86-87) | 352      |           | Tom Dodd (1985-87)          | 61  | 5.       | Jerry Holtz (1986-87)       | 10   |
| 6.                   | John Denman (1980-83)       | 331      | 6.        | Drungo Hazewood (79-82)     | 56  |          | Matt Cimo (1986-87)         | 10   |
| 7.                   | Ron Salcedo (1984-87)       | 318      | 7.        | John Denman (1980-83)       | 52  |          | Jeff Williams (1983-84)     | 10   |
| 8.                   | Dallas Williams (1978-79)   | 289      | 8.        | Willie Royster (1978-81)    | 45  |          | Tom Dodd (1985-87)          | 10   |
| 9.                   | Ricky Jones (1981; 85; 87)  | 272      | 9.        | Ricky Jones (1981; 85; 87)  | 43  |          | Henry Flesh (1977-78)       | 10   |
| 10.                  | Willie Royster (1978-81)    | 269      | 10.       | Two Players Tied            | 42  |          | Rafael Liranzo (1986)       | 10   |
|                      | HOME RUNS                   |          |           | RBI                         |     |          | RUNS SCORED                 |      |
| 1.                   | Tom Dodd (1985-87)          | 82       | 1.        | Tom Dodd (1985-87)          | 279 | 1.       | Drungo Hazewood (79-82)     | 278  |
| 1.<br>2.             | Drungo Hazewood (79-82)     | 79       | 2.        | Drungo Hazewood (79-82)     | 248 | 2.       | Tom Dodd (1985-87)          | 225  |
| 2.<br>3.             | John Stefero (1982-85)      | 47       | 3.        | Dave Falcone (83-84; 86-87) | 206 | 3.       | Jesus Alfaro (1982-84)      | 223  |
| 3.<br>4.             | Ricky Jones (1981; 85; 87)  | 45       | 0.        | Jesus Alfaro (1982-84)      | 200 | 4.       | Dave Falcone (83-84; 86-87) | 205  |
| 4.                   | Willie Royster (1978-81)    | 45<br>45 | 5.        | Vic Rodriguez (1980-83)     | 164 | 5.       | John Denman (1980-83)       | 195  |
| 6                    | Jesus Alfaro (1982-84)      | 43       | 6.        | Ron Salcedo (1984-87)       | 162 | 6.       | Ron Salcedo (1984-87)       | 182  |
| 6.<br>7.             | Donald Bowman (1981-82)     | 42<br>40 | 0.<br>7.  | Willie Royster (1978-81)    | 156 | 7.       | Vic Rodriguez (1980-83)     | 169  |
|                      | Dave Falcone (83-84; 86-87) |          | 7.<br>8.  | John Denman (1980-83)       | 153 | 7.<br>8. | Willie Royster (1978-81)    | 163  |
| 8.                   | John Denman (1980-83)       | 39<br>27 | 0.<br>9.  | Ricky Jones (1981; 85; 87)  | 145 | 9.       | Jerry Holtz (1986-87)       | 160  |
| 9.<br>10             |                             | 37       | 9.<br>10. |                             | 143 |          | Ricky Jones (1981; 85; 87)  | 155  |
| 10.                  | Two Players Tied            | 34       | 10.       | Donald Bowman (1901-02)     | 145 | 10.      | Ricky Julies (1901, 03, 07) | 155  |
|                      | STOLEN BASES                |          |           | WALKS                       |     |          | STRIKEOUTS                  |      |
| 1.                   | John Denman (1980-83)       | 111      | 1.        | Drungo Hazewood (79-82)     | 307 | 1.       | Drungo Hazewood (79-82)     | 554  |
| 2.                   | Drungo Hazewood (79-82)     | 83       | 2.        | Jesus Alfaro (1982-84)      | 240 | 2.       | John Denman (1980-83)       | 381  |
| 3.                   | Tom Eaton (1979-80)         | 77       | 3.        | Dave Falcone (83-84; 86-87) | 202 | 3.       | Willie Royster (1978-81)    | 240  |
| 4.                   | Willie Royster (1978-81)    | 71       | 4.        | Ron Salcedo (1984-87)       | 195 | 4.       | John Stefero (1982-85)      | 205  |
| <del>т</del> .<br>5. | John Shelby (1980-81)       | 58       | 5.        | Jerry Holtz (1986-87)       | 176 | 5.       | Dave Falcone (83-84; 86-87) | 203  |
| 6.                   | Jerry Holtz (1986-87)       | 51       | 6.        | John Denman (1980-83)       | 171 | 0.       | Jesus Alfaro (1982-84)      | 203  |
| 0.<br>7.             | Steven Greene (1979)        | 49       | 7.        | Tom Dodd (1985-87)          | 170 | 7.       | Tom Dodd (1985-87)          | 199  |
| 7.<br>8.             | Dallas Williams (1978-79)   | 39       | 8.        | Dave Huppert (1978-80; 82)  | 157 | 8.       | Matthew Tyner (1982-83)     | 170  |
| 9.                   | Hemry Flesh (1977-78)       | 36       | 9.        | John Stefero (1982-85)      | 143 | 9.       | Dave Huppert (1978-80; 82)  | 167  |
| 3.<br>10.            | • • · ·                     | 34       |           | Tom Eaton (1979-80)         | 138 |          | John Shelby (1980-81)       | 160  |
| 10.                  |                             | 0-1      | 10.       |                             | 100 | 10.      |                             | 100  |



# CHARLOTTE O's RECORDS



### CAREER PITCHING RECORDS (1976-1987)

|     | GAMES PITCHED                 |      |     | GAMES STARTED                 |     |     | INNINGS PITCHED              |       |
|-----|-------------------------------|------|-----|-------------------------------|-----|-----|------------------------------|-------|
| 1.  | Francisco Oliveras (81-87)    | 140  | 1.  | Francisco Oliveras (81-87)    | 98  | 1.  | Francisco Oliveras (81-87)   | 739.1 |
| 2.  | Nate Snell (78-79,81,83-84)   | 113  | 2.  | Joe Kucharski (82-83;86-87)   | 63  | 2.  | Don Welchel (1979-81)        | 449.0 |
| 3.  | Tony Arnold (1982-85)         | 106  |     | Don Welchel (1979-81)         | 63  | 3.  | Ken Dixon (1982-84)          | 446.2 |
| 4.  | Ricky Mayo (1977-79)          | 93   | 4.  | Ken Dixon (1982-84)           | 61  | 4.  | Tony Arnold (1982-85)        | 438.1 |
| 5.  | Miguel Alicea (1986-87)       | 88   | 5.  | Tom Rowe (1979-80,82)         | 60  | 5.  | Joe Kucharski (82-83;86-87)  | 425.2 |
| 6.  | Billy Presley (1978-79)       | 86   | 6.  | John Hoover (1985-87)         | 59  | 6.  | Nate Snell (78-79;81;83-84)  | 400.1 |
| 7.  | Juan Arias (1981-83)          | 83   | 7.  | Michael Pagnozzi (76-78)      | 58  | 7.  | Michael Pagnozzi (76-78)     | 390.0 |
| 8.  | Pete Torrez (1977-79)         | 79   | 8.  | Pete Torrez (1977-79)         | 53  | 8.  | Pete Torrez (1977-79)        | 390.0 |
| 9.  | Russell Pensiero (79-80;82)   | 75   | 9.  | Will George (1979-81)         | 45  | 9.  | Tom Rowe (1979-80,82)        | 389.1 |
| 10. |                               | 66   | •   | Julian Gonzalez (80-81;83-84) | 45  | 10. | John Hoover (1985-87)        | 362.0 |
|     |                               |      | 1   | (                             |     | 1   |                              |       |
| _   | WINS                          |      |     | LOSSES                        |     |     | SAVES                        |       |
| 1.  | Francisco Oliveras (81-87)    | 41   | 1.  | Francisco Oliveras (81-87)    | 45  | 1.  | Billy Presley (1978-79)      | 24    |
| 2.  | Tony Arnold (1982-85)         | 30   | 2.  | Will George (1979-81)         | 28  | 2.  | Nate Snell (78-79;81;83-84)  | 22    |
| 3.  | Ken Dixon (1982-84)           | 27   |     | John Hoover (1985-87)         | 28  | 3.  | Randy Miller (1976)          | 19    |
|     | Joe Kucharski (82-83;86-87)   | 27   |     | Tom Rowe (1979-80,82)         | 28  | 4.  | Bob Long (1987)              | 16    |
|     | Don Welchel (1979-81)         | 27   |     | Pete Torrez (1977-79)         | 28  |     | Russell Pensiero (79-80;82)  | 16    |
| 6.  | Michael Pagnozzi (76-78)      | 25   | 6.  | Joe Kucharski (82-83;86-87)   | 26  | 6.  | Juan Arias (1981-83)         | 13    |
|     | Tom Rowe (1979-80,82)         | 25   | 7.  | Ricky Mayo (1977-79)          | 25  |     | Tony Arnold (1982-85)        | 13    |
| 8.  | Nate Snell (78-79;81;83-84)   | 23   | 8.  | Tony Arnold (1982-85)         | 23  |     | Bill Swaggerty (1980-81)     | 13    |
| 9.  | Julian Gonzalez (80-81;83-84) |      |     | Ken Dixon (1982-84)           | 23  | 9.  | Ed Riley (1978)              | 11    |
|     | Pete Torrez (1977-79)         | 21   |     | Don Welchel (1979-81)         | 23  | 10. |                              | 10    |
|     | ERA (Min. 180 IP)             |      |     | HITS ALLOWED                  |     |     | EARNED RUNS                  |       |
| 1.  | Jose Bastian (1977-79)        | 2.93 | 1.  | Francisco Oliveras (81-87)    | 737 | 1.  | Francisco Oliveras (81-87)   | 347   |
| 2.  | Don Welchel (1979-81)         | 3.09 | 2.  | Tony Arnold (1982-85)         | 481 | 2.  | John Hoover (1985-87)        | 200   |
| 3.  | Nate Snell (78-79;81;83-84)   | 3.10 | 3.  | Don Welchel (1979-81)         | 466 | 3.  | Joe Kucharsi (82-83;86-87)   | 194   |
| 4.  | John Flinn (1976;85)          | 3.15 | 4.  | Tom Rowe (1979-80,82)         | 440 | 4.  | Tony Arnold (1982-85)        | 188   |
| 5.  | Allan Ramirez (1980;85)       | 3.26 | 5.  | Joe Kucharski (82-83;86-87)   | 423 |     | Tom Rowe (1979-80,82)        | 188   |
| 6.  | Ken Dixon (1982-84)           | 3.47 | 6.  | Pete Torrez (1977-79)         | 401 | 6.  | Ricky Mayo (1977-79)         | 180   |
| 7.  | John Habyan (1984-85)         | 3.62 | 7.  | Ken Dixon (1982-84)           | 393 | 7.  | Ken Dixon (1982-84)          | 172   |
| 8.  | Russell Pensiero (79-80;82)   | 3.68 | 8.  | John Hoover (1985-87)         | 389 | 8.  | Pete Torrez (1977-79)        | 171   |
| 9.  | Brooks Carey (1979-80)        | 3.70 | 9.  | Nate Snell (78-79;81;83-84)   | 373 | 9.  | Michael Pagnozzi (76-78)     | 161   |
| 10. | Michael Pagnozzi (76-78)      | 3.72 | 10. | Michael Pagnozzi (76-78)      | 366 | 10. |                              | 157   |
|     |                               |      |     |                               |     |     |                              |       |
|     | RUNS ALLOWED                  |      |     | STRIKEOUTS                    |     | 1   | WALKS                        |       |
| 1.  | Francisco Oliveras (81-87)    | 415  | 1.  | Francisco Oliveras (81-87)    | 462 | 1.  | Francisco Oliveras (81-87)   | 300   |
| 2.  | Tom Rowe (1979-80,82)         | 236  | 2.  | Ken Dixon (1982-84)           | 345 | 2.  | Michael Pagnozzi (76-78)     | 222   |
| 3.  | Joe Kucharski (82-83;86-87)   | 223  | 3.  | Julian Gonzalez (80-81;83-84) | 255 | 3.  | Ricky Mayo (1977-79)         | 204   |
| 4.  | John Hoover (1985-87)         | 221  | 4.  | Joe Kucharski (82-83;86-87)   | 253 | 4.  | Julian Gonzalez (80-81;83-84 | ) 194 |
| 5.  | Tony Arnold (1982-85)         | 211  | 5.  | Michael Pagnozzi (76-78)      | 248 | 5.  | Pete Torrez (1977-79)        | 193   |
| 6.  | Don Welchel (1979-81)         | 209  | 6.  | John Hoover (1985-87)         | 237 | 6.  | Ken Dixon (1982-84)          | 190   |
| 7.  | Ricky Mayo (1977-79)          | 204  | 7.  | Tom Rowe (1979-80,82)         | 218 | 7.  | John Hoover (1985-87)        | 166   |
| 8.  | Ken Dixon (1982-84)           | 200  | 8.  | Nate Snell (78-79;81;83-84)   | 210 | 8.  | Will George (1979-81)        | 164   |
| 9.  | Pete Torrez (1977-79)         | 193  | 9.  | Tony Arnold (1982-85)         | 207 | 9.  | Tom Rowe (1979-80,82)        | 163   |
|     | Will Coorgo (1070.91)         | 189  | 10  | Mark Smith (1980-82)          | 191 | 10. | Don Welchel (1979-81)        | 149   |
| 10. | Will George (1979-81)         | 109  | 10. |                               | 101 | 1   |                              | 110   |



# CHARLOTTE O's HISTORY




From 1976 to 1987, the Charlotte O's epitomized Charlotte. The players, the coaches, the front office staff, and of course, the Crockett Family were synonymous with baseball in the Queen City. If you were a baseball fan in the Charlotte area from the mid-to-late 1970's to the mid-to-late 1980's, you attended games at Crockett Park on Magnolia Avenue in

Charlotte. You witnessed history in 1980 and 1984 when the Knights brought home a Southern League Championship. For 12 memorable seasons, it was the place to be all summer long. With baseball now back in Charlotte – where it belongs – many fans will once again be able to enjoy a game.

The Charlotte O's were the Double-A, Southern League affiliate of the Baltimore Orioles. During the course of their 12-year affiliation, the O's featured many bright stars including National Baseball Hall-of-Famers Eddie Murray and Cal Ripken Jr. The franchise also boasted talented players that would become Charlotte icons. Players such as Drungo LaRue Hazewood, John "T-Bone" Shelby, "Cat" Whitfield, and others, were household names in and around the Charlotte area. Managers Grady Little, John Hart, Jimmy Williams, and Mark Wiley were also legendary figures in the Queen City.

Just before the O's came into existence, the city of Charlotte was without baseball for three consecutive seasons. After the Charlotte Hornets (baseball) left the Queen City at the conclusion of the 1972 season, Charlotte was without professional baseball from 1973-1975. Enter the Crockett family.



Jim Crockett Jr. – son of legendary wrestling promoter Jim Crockett Sr. -- along with his family purchased the Asheville O's in 1975 and moved the club to Clark Griffith Park in Charlotte. Griffith Park was the same ballpark that housed the Charlotte Hornets from 1940 to 1972 and it was once home to Harmon Killebrew, Early Wynn, Tony Oliva, and many other Hornets greats. The historic wooden ballpark was renamed Jim Crockett, Sr., Memorial Park and it was the place where new memories were made.

Serving as the club's President and General Manager was Frances Crockett, who was just 35 years old at the time when she first took over control in 1976. Her organization was a true family affair too. Her five children all had roles in the team's operation. Debbie popped the popcorn and supervised vendors in the stands. Lisa was a Pepper Girl. Jimmy worked on the grounds crew. Betsy ran the souvenir stand, while Ron – her youngest -- was a ball boy. Sports Illustrated wrote a story about their success in 1982.

The team's success was felt at the gates and on-the-field – but not at first. Although the inaugural O's team (1976) compiled a 76-64 record and featured future legend Eddie Murray, who hit .298 with 12 home runs and 46 RBIs over 88 games – it wasn't until 1980 that the team brought home a championship.

In 1979, a young Cal Ripken Jr. made his O's debut. At the age of 18, the future "Iron Man" played in 17 games for the O's that season -- giving fans a small glimpse of what they could expect in 1980. When the 1980 season came around, Ripken, Hazewood and the O's combined to win 72 games and the club earned a chance to bring home a Southern League Championship to the city of Charlotte for the first time in nine years (1971 Hornets). Under manager Jimmy Williams, the O's beat the Memphis Chicks 3-1 in the playoffs to capture their first of two championships in franchise history. The 1980 team also welcomed 198,528 fans through the gates – a Charlotte baseball record at the time.

Four years later, the O's brought home another championship. After winning the second-half of the season, the O's beat Greenville in the first round (3-1) and then defeated Knoxville in the finals (3-0) to win their second Southern League title. It was another great day for the O's and the city of Charlotte. Sadly, in 1985, there was a fire at Crockett Park and the Crocketts and the city of Charlotte lost a lot. Still, the Crocketts did everything they could to play the season on time. With help from many people, they did just that. The team played baseball in 1985, 1986, and again in 1987. After that, however, the Crockett family sold the team to George Shinn, who renamed the team the Knights and the ballpark Knights Park for the 1988 season. Eventually, Shinn left Charlotte for Fort Mill (1989) and the Knights spent 25 seasons in Fort Mill, SC before returning home to Charlotte on April 11, 2014.





# KNIGHTS HISTORY







### SINGLE SEASON BATTING RECORDS (1988-Present)

|          | AVERAGE (Min. 389 PA)   |          |          | GAMES  |          |     | AT-BATS                                   |            |
|----------|-------------------------|----------|----------|--|----------|-----|---|------------|
| 1.       | Billy McMillon (1996)   | .352     | 1.       | Tim Hummel (2002)                              | 142      | 1.  | Bry Nelson (2004)                         | 560        |
| 2.       | Jim Thome (1993)        | .332     |          | Bry Nelson (2004)                              | 142      | 2.  | Fernando Ramsey (1991)                    | 547        |
| 3.       | Herbert Perry (1994)    | .327     | 3.       | Matt Davidson (2015)                           | 141      | 3.  | Aaron Miles (2003)                        | 546        |
| 4.       | Alejandro De Aza (2011) | .322     | 4.       | Chad Mottola (1999)                            | 140      | 4.  | Stefan Gartrell (2010)                    | 534        |
| 5.       | Chad Mottola (1999)     | .321     |          | Brian Daubach (1998)                           | 140      | 5.  | Luis Raven (1999)                         | 532        |
| 6.       | Russ Morman (1997)      | .319     | 6.       | Stefan Gartrell (2010)                         | 139      | 6.  | Matt Davidson (2015)                      | 528        |
| 7.       | Tilson Brito (1999)     | .318     |          | Luis Raven (1999)                              | 139      | 7.  | Tim Hummel (2002)                         | 523        |
| 8.       | Brian Daubach (1998)    | .316     |          | Fernando Ramsey (1991)                         | 139      | 8.  | Phil Dauphin (1992)                       | 515        |
| 9.       | Ross Gload (2003)       | .315     | 9.       | Three Players Tied                             | 137      | 9.  | Chad Mottola (1999)                       | 511        |
| 10.      | Brian Giles (1994)      | .313     |          |  |          | 10. | Jason Bourgeois (2008)                    | 510        |
|          |                         |          |          |  |          |     |   |            |
|          | HITS                    |          |          | DOUBLES  |          |     | TRIPLES                                   |            |
| 1.       | Aaron Miles (2003)      | 166      |          | Brian Daubach (1998)                           | 45       |     | Ken Ramos (1993)                          | 11         |
| 2.       | Chad Mottola (1999)     | 164      | 2.       | Brian Daubach (1997)                           | 40       | 2.  | Alex Gonzalez (1998)                      | 10         |
| 3.       | Bry Nelson (2004)       | 161      |          | Ross Gload (2003)                              | 40       | 3.  | Jerry Holtz (1988)                        | 8          |
| 4.       | Ross Gload (2003)       | 160      | 4.       | Jim Gallagher (2011)                           | 39       | 4.  | Greg Golson (2012)                        | 7          |
| 5.       | Brian Daubach (1998)    | 157      | 5.       | Andy Wilkins (2014)                            | 38       |     | Todd Dunwoody (1997)                      | 7          |
| 6.       | Fernando Ramsey (1991)  | 151      | 6.       | Bry Nelson (2004)                              | 37       |     | Butch Davis (1988)                        | 7          |
| 7.       | Luis Raven (1999)       | 150      |          | Bobby Smith (2004)                             | 37       | 7.  | Ten Players Tied                          | 6          |
| 8.       | Jason Bourgeois (2008)  | 146      | 8.       | Michael Restovich (2009)                       | 36       |     |   |            |
| 9.       | Derrick May (1989)      | 145      | 9.       | Joe Borchard (2002)                            | 35       |     |   |            |
| 10.      | Two Tied                | 144      | 10.      | Three Players Tied                             | 34       |     |   |            |
|          |                         |          |          |  |          |     |   |            |
| 4        | HOME RUNS               | 20       | 4        | RBI  | 405      | 4   | RUNS SCORED                               | 400        |
| 1.       | Sam Horn (1993)         | 38       | 1.       | Luis Raven (1999)                              | 125      |     | Brian Daubach (1998)                      | 102        |
| 2.       | Brian Daubach (1998)    | 35       | 2.       | Brian Daubach (1998)                           | 124      |     | Luis Raven (1999)                         | 97         |
|          | Brad Eldred (2008)      | 35       | 3.       | Jerry Brooks (1996)                            | 107      | 3.  | Chad Mottola (1999)                       | 95         |
| 4.       | Jerry Brooks (1996)     | 34       | 4.       | Jim Thome (1993)                               | 102      |     | Mark Lewis (1993)                         | 93         |
| 5.       | Luis Raven (1999)       | 33       | 5.       | Brad Eldred (2008)                             | 100      | 5.  | Rafael Skeete (1988)                      | 89         |
| _        | Russ Morman (1997)      | 33       | 6.       | Russ Morman (1997)                             | 99       | 6.  | Josh Fields (2006)                        | 85         |
| 7.       | Jeff Liefer (2000)      | 32       | 7.       | Sam Horn (1993)                                | 96       |     | Mitch Simmons (1999)                      | 85         |
| 8.       | And Wilkins (2014)      | 30       | 8.       | Chad Mottola (1999)                            | 94       |     | Jim Thome (1993)                          | 85         |
| 9.       | Joe Borchard (2005)     | 29       | 9.       | Brian Daubach (1997)                           | 93       | 9.  | Bobby Smith (2004)                        | 84         |
| 10.      | Two Tied                | 28       | 10.      | Jeff Liefer (2000)                             | 91       | 10. | Three Players Tied                        | 83         |
|          | STOLEN BASES            |          |          | WALKS  |          |     | STRIKEOUTS                                |            |
| 1.       | Rafael Skeete (1988)    | 54       | 1.       | Dan Johnson (2012)                             | 94       | 1.  | Matt Davidson (2015)                      | 191        |
| 1.<br>2. | Ced Landrum (1989)      | 54<br>45 |          | Jerry Holtz (1988)                             | 94<br>82 |     | Matt Davidson (2013)                      | 164        |
| 2.<br>3. | Luis Castillo (1998)    | 45<br>41 | ∠.<br>3. | Brian Daubach (1998)                           | o∠<br>80 |     | Jordan Danks (2011)                       | 164        |
|          | Jerry Owens (2006)      | 41<br>40 | з.<br>4. | Mario Valdez (1999)                            | 80<br>76 |     | Stefan Gartrell (2010)                    | 155        |
| 4.<br>5. | Greg Smith (1989)       | 40<br>38 | 4.       | Jim Thome (1993)                               | 76       |     | Jordan Danks (2010)                       | 152        |
| э.<br>6. | Fernando Ramsey (1991)  | 30<br>37 | 6.       | Luis Castillo (1998)                           | 76       |     | Brad Eldred (2008)                        | 151        |
|          |                         |          |          |  |          |     |   |            |
| 7.<br>°  | Willie Harris (2002)    | 32<br>31 | 7.<br>8. | Scott Lydy (2000)                              | 69<br>67 |     | Danny Hayes (2017<br>Joe Borchard (2005)  | <b>142</b> |
| 8.<br>o  | Justin Baughman (2002)  |          |          | Tim Dulin (1988)                               | 67<br>67 | 8.  | ( )                                       | 141        |
| 8.       | Jacob May (2017)        | 31       | 8.       | Danny Hayes (2017)<br>Two players tied with 66 | 67       | 9.  | Joe Borchard (2002)<br>Josh Fields (2006) | 139<br>136 |
|          |                         |          |          |  |          |     |   |            |





|     | GAMES PITCHED          |               | GAMES STARTED           |     |     | INNINGS PITCHED         |       |
|-----|------------------------|---------------|-------------------------|-----|-----|-------------------------|-------|
| 1.  | Laddie Renfro (1989)   | 78 1.         | Chad Ogea (1993)        | 29  | 1.  | Steve Trachsel (1992)   | 191.0 |
| 2.  | Matt Smith (2005)      | 65            | Steve Trachsel (1992)   | 29  | 2.  | Tim Redding (2006)      | 187.2 |
| 3.  | Paul Thorpe (1988)     | 64 3.         | ,                       | 28  | 3.  | Chad Ogea (1993)        | 181.2 |
| 4.  | Jessie Hollins (1992)  | 63            | Tim Redding (2006)      | 28  | 4.  | Shawn Boskie (1989)     | 181.0 |
| 5.  | Jeff Bajenaru (2005)   | 61            | Brian Cooper (2003)     | 28  | 5.  | Charlie Haeger (2008)   | 178.0 |
| 6.  | Joe Davenport (2000)   | 59            | Dave Mlicki (1994)      | 28  | 6.  | Chris Volstad (2016)    | 176.2 |
|     | Don Pall (1997)        | 59            | Ryan Hawblitzel (1992)  | 28  | 7.  | Julian Tavarez (1994)   | 176.0 |
| 8.  | Archie Corbin (2001)   | 58            | Shawn Boskie (1989)     | 28  | 8.  | Ryan Hawblitzel (1992)  | 174.2 |
| 9.  | Three Players Tied     | 57            | Zach Stewart (2013      | 28  | 9.  | Brian Cooper (2003)     | 174.1 |
|     |                        | 10            | . Eight Players Tied    | 27  | 10. | Heath Phillips (2007)   | 173.2 |
|     | WINS                   |               | LOSSES                  |     |     | SAVES                   |       |
| 1.  | Laddie Renfro (1989)   | 19 1.         | Charlie Haeger (2007)   | 16  | 1.  | Ed Almonte (2002)       | 26    |
| 2.  | Brian Cooper (2003)    | 15 2.         | Arnie Munoz (2005)      | 14  | 2.  | Jessie Hollins (1992)   | 25    |
| _,  | Julian Tavarez (1994)  | 15            | Zach Stewart (2013)     | 14  | 3.  | Mike Christopher (1993) | 22    |
| 4.  | Charlie Haeger (2006)  | 14            | Tyler Danish (2017)     | 14  |     | Jeff Bajenaru (2005)    | 19    |
| 5.  | Heath Phillips (2007)  | 13 5.         |                         | 13  |     | Ryan Braun (2010)       | 18    |
| •.  | Heath Phillips (2006)  | 13            | Chris Seelbach (1996)   | 13  |     | Jason Childers (2008)   | 17    |
|     | Albie Lopez (1994)     | 13            | Marc Valdes (1995)      | 13  |     | Donn Pall (1996)        | 17    |
|     | Chad Ogea (1993)       | 13            | Dave Stevens (1992)     | 13  | 8.  | Luis Andujar (1999)     | 16    |
|     | Steve Trachsel (1992)  | 13 9.         | Four Players Tied       | 12  |     | David Aardsma (2007)    | 15    |
| 10. | Six Players Tied       | 12            |                         |     |     | Laddie Renfro (1989)    | 15    |
|     |                        |               |                         |     |     |                         |       |
| 4   | ERA (Min. 114 IP)      | 0.40 4        | HITS ALLOWED            | 400 | 4   | EARNED RUNS             | 440   |
| 1.  | Gordon Dillard (1988)  | 2.19 1.       | Heath Phillips (2007)   | 198 |     | Chris Seelbach (1996)   | 113   |
| 2.  | Erik Johnson (2015)    | 2.37 2.       | Shawn Boskie (1989)     | 196 |     | Andy Larkin (1997)      | 97    |
| 3.  | Carlos Torres (2009)   | 2.39 3.       | Brian Cooper (2003)     | 195 |     | Chris Volstad (2016)    | 94    |
| 4.  | Charlie Leesman (2012) | 2.47 4.       | Chris Volstad (2016)    | 193 |     | Matt Whisenant (1996)   | 93    |
| 5.  | Pete Harnisch (1988)   | 2.58 5.       | Marc Valdes (1995)      | 189 | 5.  | Pat Daneker (2000)      | 92    |
| 6.  | Heath Phillips (2006)  | 2.96 6.       | Zach Stewart (2013)     | 187 |     | Marc Valdes (1995)      | 92    |
| 7.  | Felix Diaz (2004)      | 2.97 7.       | Ryan Hawblitzel (1992)  | 180 | 7.  | Tom Fordham (1999)      | 91    |
| 8.  | John Salles (1991)     | 3.00          | Steve Trachsel (1992)   | 180 | 8.  | Charlie Haeger (2008)   | 88    |
| 9.  | Chuck Stanhope (1988)  | 3.01 9.       | Dave Mlicki (1994)      | 179 |     | Shawn Boskie (1989)     | 88    |
| 10. | Steve Trachsel (1992)  | 3.06 10       | . Mike Heathcott (1999) | 177 | 10. | Reynol Mendoza (1998)   | 86    |
|     | RUNS ALLOWED           |               | STRIKEOUTS              |     |     | WALKS                   |       |
| 1.  | Chris Seelbach (1996)  | 123 1.        | Shawn Boskie (1989)     | 164 | 1.  | Steven Randolph (2006)  | 114   |
| 2.  | Andy Larkin (1997)     | 109 2.        | Dave Mlicki (1994)      | 152 |     | Matt Whisenant (1996)   | 101   |
| 3.  | Matt Whisenant (1996)  | 107 3.        |                         | 148 |     | John Gardner (1991)     | 97    |
|     | Tyler Danish (2017)    | <b>107</b> 4. | Steven Randolph (2006)  | 144 |     | Chuck Mount (1990)      | 93    |
| 5.  | Shawn Boskie (1989)    | 105 5.        | Pete HArnisch (1988)    | 141 |     | Phil Harrison (1989)    | 85    |
| 6.  | Pat Daneker (2000)     | 102 6.        |                         | 140 |     | Shawn Boskie (1989)     | 84    |
| 7.  | Tom Fordham (1999)     | 101 7.        |                         | 136 |     | Lance Broadway (2007)   | 78    |
|     | Reynol Mendoza (1998)  | 101 8.        | . ,                     | 135 |     | Charlie Haeger (2006)   | 78    |
| 9.  | Chris Volstad (2016    | 100           | Steve Trachsel (1992)   | 135 | 9.  | Charlie Haeger (2008)   | 77    |
|     | Mark Valdes (1995)     |               | . Lucas Giolito (2017)  | 134 |     |                         | 76    |
|     |                        | -             | · · · · ·               |     |     |                         |       |



## CHARLOTTE KNIGHTS RECORDS



### CAREER BATTING RECORDS (1988-Present)

|     | AVERAGE (Min. 500 PA) |      |     | GAMES              |     |     | AT-BATS            |      |
|-----|-----------------------|------|-----|--------------------|-----|-----|--------------------|------|
| 1.  | Ross Gload            | .332 | 1.  | Jordan Danks       | 463 | 1.  | Jordan Danks       | 1682 |
| 2.  | Billy McMillon        | .325 | 2.  | Joe Borchard       | 447 | 2.  | Joe Borchard       | 1668 |
| 3.  | Russ Morman           | .322 | 3.  | Jason Bourgeois    | 368 | 3.  | Matt Davidson      | 1293 |
| 4.  | Chad Mottola          | .321 | 4.  | Rusty Crockett     | 357 | 4.  | Yolmer Sanchez     | 1274 |
| 5.  | Tommy Gregg           | .310 | 5.  | Matt Davidson      | 347 | 5.  | Jason Bourgeois    | 1193 |
| 6.  | Aaron Miles           | .304 | 6.  | Yolmer Sanchez     | 323 | 6.  | Josh Phegley       | 1123 |
| 7.  | Luis Castillo         | .303 | 7.  | Chris Clapinski    | 315 | 7.  | Drew Garcia        | 1074 |
| 8.  | Leury Garcia          | .301 | 8.  | Drew Garcia        | 310 | 8.  | Josh Fields        | 1041 |
| 9.  | Three Players Tied    | .297 | 9.  | Jim Gallagher      | 298 | 9.  | Jim Gallagher      | 1030 |
|     |                       |      | 10. | Brian Daubach      | 296 | 10. | Jerry Owens        | 1029 |
|     |                       |      |     |                    |     |     |                    |      |
|     | HITS                  |      |     | DOUBLES            |     |     | TRIPLES            |      |
| 1.  | Jordan Danks          | 449  | 1.  | Joe Borchard       | 96  | 1.  | Jordan Danks       | 12   |
| 2.  | Joe Borchard          | 439  | 2.  | Jordan Danks       | 95  |     | Jason Bourgeois    | 12   |
| 3.  | Jason Bourgeois       | 404  | 3.  | Brian Daubach      | 85  | 3.  | Ken Ramos          | 11   |
| 4.  | Yolmer Sanchez        | 347  | 4.  | Josh Phegley       | 74  | 4.  | Yolmer Sanchez     | 10   |
| 5.  | Josh Phegley          | 312  | 5.  | Lou Lucca          | 68  |     | Todd Dunwoody      | 10   |
| 6.  | Brian Daubach         | 285  |     | Jim Gallagher      | 68  |     | Alex Gonzalez      | 10   |
| 7.  | Josh Fields           | 282  | 7.  | Josh Fields        | 66  | 7.  | McKay Christensen  | 8    |
| 8.  | Jerry Owens           | 279  | 8.  | Drew Garcia        | 63  |     | Jerry Holtz        | 8    |
| 9.  | Matt Davidson         | 278  | 9.  | Three Players Tied | 62  |     | Micah Johnson      | 8    |
| 10. | Chris Clapinski       | 276  |     |                    |     | 10. | Eight Players Tied | 7    |
|     | HOME RUNS             |      |     | RBI                |     |     | RUNS SCORED        |      |
| 1.  | Joe Borchard          | 78   | 1.  | Joe Borchard       | 227 | 1.  | Jordan Danks       | 250  |
| 2.  | Russ Morman           | 57   | 2.  | Jordan Danks       | 222 | 2.  | Joe Borchard       | 237  |
| 3.  | Brian Daubach         | 56   | 3.  | Brian Daubach      | 217 | 3.  | Jason Bourgeois    | 191  |
| 4.  | Matt Davidson         | 53   | 4.  | Russ Morman        | 212 | 4.  | Chris Clapinski    | 189  |
| 5.  | Jordan Danks          | 52   | 5.  | Matt Davidson      | 175 | 4.  | Josh Fields        | 169  |
| 6.  | Jeff Liefer           | 47   | 6.  | Josh Phegley       | 170 |     | Russ Morman        | 169  |
|     | Dayan Viciedo         | 47   | 7.  | Josh Fields        | 155 | 7.  | Brian Daubach      | 168  |
| 8.  | Josh Phegley          | 46   | 8.  | Jeff Liefer        | 146 | 8.  | Yolmer Sanchez     | 162  |
| 9.  | Josh Fields           | 44   | 9.  | Jasob Bourgeois    | 144 | 9.  | Matt Davidson      | 157  |
| 10. | Joe Crede             | 41   | 10. | Lou Lucca          | 137 |     | Josh Phegley       | 157  |
|     |                       |      |     |                    |     |     |                    |      |
|     | STOLEN BASES          |      |     | WALKS              |     |     | STRIKEOUTS         |      |
| 1.  | Jerry Owens           | 93   | 1.  | Jordan Danks       | 215 |     | Jordan Danks       | 532  |
| 2.  | Jason Bourgeois       | 71   | 2.  | Joe Borchard       | 156 | 2.  | Joe Borchard       | 453  |
| 3.  | Rafael Skeete         | 54   | 3.  | Brian Daubach      | 145 | 3.  | Matt Davidson      | 444  |
| 4.  | Leury Garcia          | 51   | 4.  | Matt Davidson      | 143 | 4.  | Josh Fields        | 316  |
|     | Willie Harris         | 51   |     | Josh Fields        | 143 |     | Yolmer Sanchez     | 249  |
| 6.  | Jacob May             | 50   | 6.  | Chris Clapinski    | 134 |     | Brian Daubach      | 240  |
| 7.  | Luis Castillo         | 49   | 7.  | Erik Pappas        | 127 | 7.  | Jim Gallagher      | 237  |
| 8.  | Yolmer Sanchez        | 47   | 8.  | Jim Gallagher      | 125 |     | Drew Garcia        | 218  |
| 9.  | McKay Christensen     | 46   | 9.  | Casey Rogowski     | 114 | -   | Dallas McPherson   | 209  |
| 10. | Josh Fields           | 45   | 10. | Jerry Owens        | 113 | 10. | Casey Rogowski     | 206  |

Stats through 2016 Season. **Bold** indicates a record that was set during the 2017 season.



## CHARLOTTE KNIGHTS RECORDS



### CAREER PITCHING RECORDS (1988-Present)

|     | GAMES PITCHED     |      |     | GAMES STARTED   |     |     | INNINGS PITCHE   | Đ     |
|-----|-------------------|------|-----|-----------------|-----|-----|------------------|-------|
| 1.  | Derek Hasselhoff  | 129  | 1.  | Matt Zaleski    | 74  | 1.  | Charlie Haeger   | 495.2 |
| 2.  | Donn Pall         | 126  | 2.  | Charlie Haeger  | 73  | 2.  | Matt Zaleski     | 437.2 |
| 3.  | Deunte Heath      | 118  | 3.  | Jon Rauch       | 61  | 3.  | Wes Whisler      | 362.2 |
| 4.  | Dave Sanders      | 116  | 4.  | Erik Johnson    | 60  | 4.  | Felix Diaz       | 353.0 |
| 5.  | Ehren Wassermann  | 113  | 5.  | Felix Diaz      | 56  | 5.  | Chad Ogea        | 345.1 |
| 6.  | Arnie Munoz       | 102  | •   | Mike Porzio     | 56  | 6.  | Erik Johnson     | 344.2 |
| 0.  | Chad Bradford     | 102  | 7.  | Wes Whisler     | 54  | 7.  | Mike Porzio      | 343.2 |
| 8.  | Vic Darensbourg   | 98   | ••  | Charlie Leesman | 54  | 8.  | Jon Rauch        | 334.1 |
| 9.  | Jason Childrens   | 96   | 9.  | Lance Broadway  | 53  | 9.  | Rey Mendoza      | 331.0 |
| 5.  | Gabe Gonzalez     | 96   |     | Two Tied        | 52  | -   | Heath Phillips   | 328.2 |
|     | Gabe Gunzalez     | 30   | 10. | Two fied        | 52  | 10. | Tieauri Timps    | 520.2 |
|     | WINS              |      |     | LOSSES          |     |     | SAVES            |       |
| 1.  | Charlie Haeger    | 29   | 1.  | Charlie Haeger  | 35  | 1.  | Ed Almonte       | 40    |
| 2.  | Heath Phillips    | 26   | 2.  | Wes Whisler     | 25  | 2.  | Donn Pall        | 39    |
| 3.  | Wes Whisler       | 25   |     | Matt Zaleski    | 25  | 3.  | Jeff Bajenaru    | 29    |
| 4.  | Erik Johnson      | 22   | 4.  | Arnie Munoz     | 23  | 4.  | Jessie Hollins   | 25    |
|     | Chad Ogea         | 22   | 5.  | Rey Mendoza     | 22  | 5.  | Mike Christopher | 22    |
| 6.  | Felix Diaz        | 21   | 6.  | Jeff Secoda     | 21  | 6.  | Ryan Braun       | 18    |
| 0.  | Ryan Hawblitzel   | 21   | 0.  | Jeff Marquez    | 21  | 0.  | Gary Majewski    | 18    |
|     | Jon Rauch         | 21   |     | Jon Adkins      | 21  |     | Brian Bruney     | 18    |
|     | Matt Zaleski      | 21   | 9.  | Charle Leesman  | 19  | 9.  | Jason Childers   | 10    |
| 10  | Mike Porzio       | 20   |     | Two Others Tied |     | -   | Luis Andujar     | 16    |
| 10. | MIKE FOIZIO       | 20   | 10. | Two Others Tied | 10  | 10. | Luis Andujai     | 10    |
|     |                   |      |     |                 |     |     |                  |       |
| 4   | ERA (Min. 180 IP) | 2.02 | 4   | HITS ALLOWED    | 440 | 4   | EARNED RUNS      |       |
| 1.  | John Salles       | 2.83 | 1.  | Charlie Haeger  | 448 | 1.  | Matt Zaleski     | 220   |
| 2.  | Steve Trachsel    |      | 2.  | Matt Zaleski    | 440 | 2.  | Charlie Haeger   | 213   |
| 3.  | Carlos Torres     | 3.07 | 3.  | Rey Mendoza     | 409 |     | Rey Mendoza      | 213   |
| 4.  | Dylan Axelrod     |      | 4.  | Wes Whisler     | 397 | 4.  | Jason Secoda     | 173   |
|     | Daunte Heath      | 3.19 | 5.  | Felix Diaz      | 366 | 5   | Wes Whisler      | 170   |
| 6.  | Charles Leesman   | 3.27 | 6.  | Chris Volstad   | 354 | 6.  | Ryan Kohlmeier   | 168   |
| 7.  | Jason Grimsley    | 3.42 | 7.  | Heath Phillips  | 350 | 7   | Lance Broadway   | 167   |
| 8.  | Joel Adamson      | 3.51 | 8.  | Mike Porzio     | 345 |     | Chris Volstad    | 167   |
| 9.  | Greg Kallevig     | 3.60 | 9.  | Lance Broadway  | 344 | 9.  | Mike Porzio      | 166   |
| 10. | Erik Johnson      | 3.66 |     | Ryan Hawblitzel | 344 | 10. | Jon Adkins       | 159   |
|     |                   |      |     |                 |     |     |                  |       |
|     | RUNS ALLOWED      |      |     | STRIKEOUTS      |     |     | WALKS            |       |
| 1.  | Charlie Haeger    |      | 1.  | Charlie Haeger  | 373 | 1.  | Charlie Haeger   | 222   |
| 2.  | Rey Mendoza       |      | 2.  | Deunte Heath    | 300 | 2.  | Matt Zaleski     | 155   |
| 3.  | Matt Zaleski      | 230  | 3.  | Erik Johnson    | 291 | 3.  | Rey Mendozza     | 147   |
| 4.  | Wes Whisler       | 217  | 3.  | Felix Diaz      | 287 | 4.  | Wes Whisler      | 141   |
| 5.  | Jason Secoda      | 201  | 4.  | Matt Zaleski    | 283 | 5.  | Carlos Torres    | 138   |
| 6.  | Mike Porzio       | 189  | 5.  | Mike Porzio     | 281 | 6.  | Erik Johnson     | 131   |
| 7.  | Lance Broadway    |      | 6.  | Jon Rauch       | 279 |     | Mike Porzio      | 131   |
| 8.  | Chris Volstad     |      | 8.  | Carlos Torres   | 249 | 8.  | Deunte Heath     | 128   |
| 9.  | Jon Adkins        |      | 9.  | Chad Ogea       | 248 | 9.  | Lance Broadway   | 127   |
|     | Ryan Kohlmeier    | 179  |     | •               |     | -   | Charlie Leesman  | 125   |
|     |                   |      |     |                 | /   |     |                  | 0     |

Stats through 2016 Season. **Bold** indicates a record that was set during the 2016 season.





### **OPENING DAY LINEUPS (1990-2013)**

| <ul> <li>4/7/90 @ Huntsville (L, 5-1)</li> <li>1. Ty Griffin</li> <li>2. Alex Arias</li> <li>3. Rick Wilkins</li> <li>4. Butch Garcia</li> <li>5. Lenny Bell</li> <li>6. Pablo Rivera</li> <li>7. Richie Grayum</li> <li>8. Phil Hannon</li> <li>9. Rusty Crockett</li> </ul>          | 3B<br>SS<br>DH<br>1B<br>RF<br>LF<br>CF<br>2B           | <ul> <li>4/6/96 @ Rochester (W, 6-1)</li> <li>1. Ralph Milliard</li> <li>2. Jason Robertson</li> <li>3. Billy McMillon</li> <li>4. Russ Morman</li> <li>5. Tommy Gregg</li> <li>6. Darrell Whitmore</li> <li>7. Edgar Renteria</li> <li>8. Marc Ronan</li> <li>9. Lou Lucca</li> </ul> | 2B<br>CF<br>1B<br>DH<br>RF<br>SS<br>C<br>3B       | <ul> <li>4/4/02 @ Norfolk (L, 6-2)</li> <li>1. Willie Harris</li> <li>2. Tim Hummel</li> <li>3. Joe Crede</li> <li>4. Jeff Inglin</li> <li>5. Darron Ingram</li> <li>6. Mike Zywica</li> <li>7. Eric Battersby</li> <li>8. Josh Paul</li> <li>9. Justin Baughman<br/>Jim Parque</li> </ul>            | 2B<br>SS<br>DH<br>LF<br>RF<br>1B<br>C<br>CF<br>P       | <ul> <li>4/3/08 @ Columbus (L, 5-1)</li> <li>1. Jason Bourgeois</li> <li>2. Mike Rouse</li> <li>3. Josh Fields</li> <li>4. Brad Eldred</li> <li>5. Royce Huffman</li> <li>6. Tom Collaro</li> <li>7. Dewayne Wise</li> <li>8. Paul Phillips</li> <li>9. Chris Getz<br/>Charlie Haeger</li> </ul>                      | LF<br>SS<br>3B<br>RF<br>1B<br>DH<br>CF<br>C<br>2B<br>P |
|--|--|--|---|---|--|---|--|
| <ul> <li>4/11/91 @ Chattanooga (W, 4-1). Rusty Crockett</li> <li>2. Billy White</li> <li>3. Elvin Paulino</li> <li>4. Doug Welch</li> <li>5. Kevin Roberson</li> <li>6. Alex Arias</li> <li>7. Scott Taylor</li> <li>8. Fernando Ramsey</li> <li>9. Tim Parekr</li> </ul>              | 3)<br>3B<br>2B<br>1B<br>LF<br>RF<br>SS<br>C<br>CF<br>P | <ul> <li>4/3/97 vs Pawtucket (W, 11-8)</li> <li>1. Ralph Milliard</li> <li>2. Dave Berg</li> <li>3. Billy McMillon</li> <li>4. Russ Morman</li> <li>5. Brian Daubach</li> <li>6. John Wehner</li> <li>7. Todd Dunwoody</li> <li>8. Chris Sheff</li> <li>9. Mike Redmond</li> </ul>     | 2B<br>SS<br>LF<br>1B<br>DH<br>3B<br>CF<br>RF<br>C | <ul> <li>4/3/03 vs. Richmond (W, 7-6)</li> <li>1. Willie Harris</li> <li>2. Aaron Miles</li> <li>3. Joe Borchard</li> <li>4. Mario Valenzuela</li> <li>5. Cliff Brumbaugh</li> <li>6. Tim Hummel</li> <li>7. Scott Morgan</li> <li>8. Jamie Burke</li> <li>9. Jorge Nunez<br/>Jon Adkins</li> </ul>   | 2B<br>DH<br>CF<br>LF<br>RF<br>3B<br>1B<br>C<br>SS<br>P | <ul> <li>4/9/09 vs. Gwinnett (L, 9-1)</li> <li>1. Miguel Negron</li> <li>2. Eider Torres</li> <li>3. Brian Myrow</li> <li>4. Michael Restovich</li> <li>5. Ben Broussard</li> <li>6. Josh Kroeger</li> <li>7. Javier Castillo</li> <li>8. Cole Armstrong</li> <li>9. Keith Ginter<br/>John Van Benschoten</li> </ul>  | CF<br>SS<br>1B<br>LF<br>DH<br>RF<br>3B<br>C<br>2B<br>P |
| <ul> <li>4/9/92 @ Greenville (L, 6-5)</li> <li>1. Phil Dauphin</li> <li>2. Billy White</li> <li>3. Christopher Ebright</li> <li>4. John Jenson</li> <li>5. Mike Grace</li> <li>6. Matt Walbeck</li> <li>7. Jerrone Williams</li> <li>8. Darrin Duffy</li> <li>9. Tim Parker</li> </ul> | CF<br>2B<br>1B<br>RF<br>3B<br>C<br>LF<br>SS<br>P       | <ul> <li>4/9/98 @ Richmond (W, 7-3)</li> <li>1. Chris Clapinski</li> <li>2. Lionel Hastings</li> <li>3. Brian Daubach</li> <li>4. John Roskos</li> <li>5. Todd Dunwoody</li> <li>6. John Wehner</li> <li>7. Lou Lucca</li> <li>8. Randy Knorr</li> <li>9. Andy Larkin</li> </ul>       | 3B<br>2B<br>1B<br>CF<br>RF<br>SS<br>C<br>P        | <ul> <li>4/8/04 @ Columbus (W, 3-2)</li> <li>1. Bry Nelson</li> <li>2. Jamie Burke</li> <li>3. Jeremy Reed</li> <li>4. Mike Rivera</li> <li>5. Joe Borchard</li> <li>6. Mike Bell</li> <li>7. Bob Smith</li> <li>8. Mario Valenzuela</li> <li>9. Kelly Dransfeldt<br/>Jon Rauch</li> </ul>            | 2B<br>C<br>CF<br>1B<br>RF<br>3B<br>DH<br>LF<br>SS<br>P | <ul> <li>4/8/10 @ Gwinnett (L, 8-6)</li> <li>1. Alejandro De Aza</li> <li>2. Jordan Danks</li> <li>3. Stefan Gartrell</li> <li>4. Josh Kroeger</li> <li>5. Tyler Flowers</li> <li>6. Dayan Viciedo</li> <li>7. Javier Castillo</li> <li>8. Brent Lillibridge</li> <li>9. C.J. Retherford<br/>Lucas Harrell</li> </ul> | LF<br>CF<br>DH<br>C<br>1B<br>SS<br>2B<br>P             |
| <ul> <li>4/8/93 vs. Ottawa (L, 8-6)</li> <li>1. Wayne Kirby</li> <li>2. Ken Ramos</li> <li>3. Mark Lewis</li> <li>4. Sam Horn</li> <li>5. Beau Allred</li> <li>6. Jim Thome</li> <li>7. George Canale</li> <li>8. Jeff Schaefer</li> <li>9. Jesse Levis</li> </ul>                     | CF<br>LF<br>SS<br>DH<br>RF<br>3B<br>1B<br>2B<br>C      | <ul> <li>4/8/99 vs. Norfolk (L, 10-5)</li> <li>1. Tilson Brito</li> <li>2. Jeff Inglin</li> <li>3. Carlos Lee</li> <li>4. Gabby Martinez</li> <li>5. Chad Mottola</li> <li>6. Luis Raven</li> <li>7. Mitch Simons</li> <li>8. Mario Valdez</li> <li>9. Robert Machado</li> </ul>       | 2B<br>LF<br>3B<br>SS<br>RF<br>DH<br>CF<br>1B<br>C | <ul> <li>4/7/05 vs. Columbus (L, 11-10)</li> <li>1. Felix Martinez</li> <li>2. Jamie Burke</li> <li>3. Brian Anderson</li> <li>4. Joe Borchard</li> <li>5. Jorge Toca</li> <li>6. Tony Alvarez</li> <li>7. Ben Davis</li> <li>8. Scott Bikowski</li> <li>9. Pedro Lopez<br/>Jon Adkins</li> </ul>     | 2B<br>3B<br>CF<br>RF<br>1B<br>DH<br>C<br>LF<br>SS<br>P | <ul> <li>4/7/11 vs. Norfolk (W, 4-3)</li> <li>Alejandro De Aza</li> <li>Jim Gallagher</li> <li>Dayan Viciedo</li> <li>Tyler Flowers</li> <li>Dallas McPherson</li> <li>Stefan Gartrell</li> <li>Jordan Danks</li> <li>Gookie Dawkins</li> <li>Eduardo Escobar<br/>Lucas Harrell</li> </ul>                            | LF<br>1B<br>RF<br>C<br>3B<br>DH<br>CF<br>2B<br>SS<br>P |
| <ul> <li>4/7/94 @ Norfolk (L, 2-0)</li> <li>1. Omar Ramirez</li> <li>2. Ruben Amaro</li> <li>3. Matt Merullo</li> <li>4. Chris Cron</li> <li>5. Herbert Perry</li> <li>6. David Bell</li> <li>7. Tim Jones</li> <li>8. Miguel Flores</li> <li>9. Brian Giles</li> </ul>                | CF<br>C<br>DH<br>3B<br>SS<br>2B<br>RF                  | <ul> <li>4/6/00 vs. Pawtucket (W, 6-2)</li> <li>1. Mike Caruso</li> <li>2. Liu Rodriguez</li> <li>3. Brad Seitzer</li> <li>4. J.R. Phillips</li> <li>5. Yamil Benitez</li> <li>6. Desi Wilson</li> <li>7. Steve Gibralter</li> <li>8. Scott Lydy</li> <li>9. Jim Foster</li> </ul>     | SS<br>2B<br>3B<br>LF<br>DH<br>CF<br>RF<br>C       | <ul> <li>4/6/06 @ Toledo (W, 1-0)</li> <li>Jerry Owens</li> <li>Andy Gonzalez</li> <li>Ryan Sweeney</li> <li>Josh Fields</li> <li>Ruben Rivera</li> <li>Casey Rogowski</li> <li>Darren Blakely</li> <li>Chris Stewart</li> <li>Jorge Velandia<br/>Tim Redding</li> </ul>                              | CF<br>2B<br>RF<br>3B<br>DH<br>1B<br>LF<br>C<br>SS<br>P | <ul> <li>4/6/12 vs. Norfolk (W, 6-5)</li> <li>Tyler Kuhn</li> <li>Greg Golson</li> <li>Dallas McPherson</li> <li>Connor Jackson</li> <li>Dan Johnson</li> <li>Hector Gimenez</li> <li>Jordan Danks</li> <li>Josh Phegley</li> <li>Osvaldo Martinez<br/>Charlie Shirek</li> </ul>                                      | 2B<br>LF<br>3B<br>RF<br>1B<br>DF<br>C<br>SS<br>P       |
| <ul> <li>4/6/95 vs. Norfolk (L, 4-2)</li> <li>1. John Massarelli</li> <li>2. Jeff Carter</li> <li>3. Tommy Gregg</li> <li>4. Russ Morman</li> <li>5. Steve Carter</li> <li>6. Terry Jorgensen</li> <li>7. Erik Pappas</li> <li>8. Jerry Schunk</li> <li>9. Marc Valdes</li> </ul>      | CF<br>2B<br>LF<br>1B<br>RF<br>2B<br>C<br>SS<br>P       | <ul> <li>4/5/01 vs. Norfolk (L, 5-4)</li> <li>McKay Christensen</li> <li>Liu Rodriguez</li> <li>Aaron Rowand</li> <li>Jeff Liefer</li> <li>Joe Crede</li> <li>Toby Rumfield</li> <li>Mark Johnson</li> <li>Chris Ashby</li> <li>Jason Dellaero<br/>Jon Garland</li> </ul>              | CF<br>2B<br>7B<br>3B<br>DH<br>C<br>LF<br>SS<br>P  | <ul> <li>4/5/07 vs. Pawtucket (L, 7-4)</li> <li>1. Jerry Owens</li> <li>2. Pedro Lopez</li> <li>3. Casey Rogowski</li> <li>4. Josh Fields</li> <li>5. Ernie Young</li> <li>6. Ryan Sweeney</li> <li>7. Andy Gonzalez</li> <li>8. Luis Terrero</li> <li>9. Wiki Gonzalez<br/>Heath Phillips</li> </ul> | LF<br>2B<br>1B<br>3B<br>DH<br>CF<br>SS<br>RF<br>C<br>P | <ul> <li>4/5/13 @ Gwinnett (L, 5-4)</li> <li>1. Jared Mitchell</li> <li>2. Yolmer Sanchez</li> <li>3. Brent Morel</li> <li>4. Jordan Danks</li> <li>5. Tyler Greene</li> <li>6. Josh Phegley</li> <li>7. Seth Loman</li> <li>8. Steve Tolleson</li> <li>9. Luis Durango<br/>Zach Stewart</li> </ul>                   | CF<br>2B<br>3B<br>RF<br>SS<br>C<br>1B<br>DH<br>LF<br>P |



## **KNIGHTS STADIUM LASTS**



### **Overall:**

| Pitcher:         | Deunte Heath, KNIGHTS (9/2/2013)                        |
|------------------|---|
|                  | Philip Gosselin, GWN (9/2/2013)                         |
| Out recorded:    | Andy Wilkins KNIGHTS (9/2/2013)                         |
| Hit:             |   |
| Single:          |   |
| Double:          | Andy Wilkins, KNIGHTS (9/2/2013)                        |
| Triple:          | Blake Tekotte, KNIGHTS (9/1/2013)                       |
| Home Run:        | Evan Gattis, GWN (9/2/2013)                             |
| Strikeout        | Jim Gallagher KNIGHTS by Andrew Russell, GWN (9/2/2013) |
| Walk:            | Steve Tolleson, KNIGHTS (9/2/2013)                      |
| Run:             | Travis Ishikawa, KNIGHTS (9/2/2013)                     |
| Run Batted In:   | Andy Wilkins, KNIGHTS (9/2/2013)                        |
| Stolen Base:     | Blake Tekotte, KNIGHTS (9/2/2013)                       |
| Caught Stealing: | Steve Tolleson, KNIGHTS (9/2/2013)                      |
| Error:           | David Hale, GWN (9/2/2013)                              |
| Outfield Assist: | Michael Earley, KNIGHTS (9/1/2013)                      |
| Win:             | Zach Stewart, KNIGHTS (9/2/2013)                        |
| Loss             | David Hale, GWN (9/2/2013)                              |
| Save:            | Wirfin Obispo, GWN (8/31/2013)                          |
| Hold             | Joe Beimel, GWN (8/31/2013)                             |
| Wild Pitch:      | Zach Stewart, KNIGHTS (9/2/2013)                        |
| Hit By Pitch:    | Marcus Semien, KNIGHTS (9/2/2013)                       |
| Balk:            |   |

### Knights:

| Pitcher              | Deunte Heath (9/2/2013)    |
|----------------------|----------------------------|
| Batter               | Jim Gallagher (9/2/2013)   |
| Hit:                 | Yolmer Sanchez (9/2/2013)  |
| Single:              | Yolmer Sanchez (9/2/2013)  |
| Double:              | Andy Wilkins (9/2/2013)    |
| Triple:              | Blake Tekotte (9/1/2013)   |
| Home Run:            |                            |
| Walk:                | Steve Tolleson (9/2/2013)  |
| Run                  | Travis Ishikawa (9/2/2013) |
| Run Batted In:       | Andy Wilkins (9/2/2013)    |
| Stolen Base:         | Blake Tekotte (9/2/2013)   |
| Caught Stealing:     | Steve Tolleson (9/2/2013)  |
| Error                | Mike McDade (9/1/2013)     |
| Outfield Assist      | Michael Earley (9/1/2013)  |
| Win:                 | Zach Stewart (9/2/2013)    |
| Loss                 |                            |
| Save:                | Daniel Webb (8/29/2013)    |
| Hold:                | Simon Castro (8/7/2013)    |
| Strikeout (Pitcher): | Zach Stewart (9/2/2013)    |
| Wild Pitch:          | Zach Stewart (9/2/2013)    |
| Hit By Pitch:        | Marcus Semien (9/2/2013)   |
| Balk                 | Leyson Septimo (8/18/2013) |
|                      |                            |



## **REMEMBERING KNIGHTS STADIUM**





### Fast Facts

- The Knights moved from Charlotte, NC to Fort Mill, SC in 1989. A year later, the team opened up Knights Castle (1990).
- The largest crowed to watch a game in the 24-year history of Knights Stadium was 15,591 on July 4, 2008 vs. the Durham Bulls.
- The Knights played their final game at Knights Stadium on September 2, 2013 in a 4-0 victory over the Gwinnett Braves.

### Knights Stadium Knotes

THE FINALE: 2013's finale marked the final game at Knights Stadium after more than 24 years. The Knights, however played 25 total seasons in Fort Mill, SC (1989 was spent in a temporary facility) -- after one season as the Knights in Charlotte (1988). Knights Castle debuted in 1990 and the Knights were the Double-A affiliate of the Chicago Cubs (1989-92) before moving to Triple-A in 1993 to become an affiliate of the Cleve-land Indians (93-94). Charlotte won their first Governors' Cup Championship in 1993 with manager Charlie Manuel at the helm. The Knights switched affiliates in 1995 -- this time becoming the Triple-A affiliate of the Florida Marlins from 1995-1998. The Chicago White Sox entered the picture in 1999 and have been the parent club ever since. They will continue their affiliation with the White Sox through the 2020 season after signing a six-year extension this past December.

KNIGHTS STADIUM NO-HITTERS: The Knights celebrated "Christmas in July" on Thursday, July 25 at Knights Stadium as Andre Rienzo tossed a seven-inning no-hitter in a 1-0 win over the Indianapolis Indians. For the Knights, it was the third no-hitter in franchise history and first since Carlos Torres threw a five-inning perfect game on June 18, 2009 in Pawtucket. Before that, the last Knights no-hitter was thrown by Tetsu Yofu on August 1, 2004 at Knights Stadium. Rienzo threw the no-no in game one of a doubleheader against the Indians. For Rienzo, it was his third win during the month of July (all in consecutive starts). He allowed just five baserunners on the evening en route to Charlotte's second-straight win over first-place Indianapolis. He walked four batters and had one batter reach on an error. In all, Rienzo threw 112 pitches - 69 for strikes. Charlotte's only run of the game came on an Andy Wilkins RBI single in the bottom of the second inning off Indians starter Stolmy Pimentel (2-3, 2.60). Rienzo was promoted to the White Sox on July 30 - just five days after his no-hitter. At the time of his promotion, the Brazilian native was leading the International League in strikeouts (113), and also ranked tied for the league lead in complete games (three), and second in shutouts (1). He made his Major League debut later that night and became the first Brazilian-born pitcher in Major League Baseball history.



<u>'93 CHAMPION KNIGHTS</u>: 1993, the Charlotte Knights captured the International League crown in their first year of play at the Triple-A leavel. Knight's third baseman Jim Thome was named by *Baseball America* as Triple-A Player of the Year after leading the IL in average (.332), RBI (102), and on-base percentage (.441), while finishing second in home runs (25), fourth in runs (85) third in total bases (240), second in walks (76), and second in slugging percentage. DH Sam Horn also had an all-star season in which he paced all the minor leagues with 38 HR and led the IL with a .600 slugging percentage. Knights manager Charlie Manuel led the IL to victory during the annual Triple-A All-Star Game.




## **REMEMBERING KNIGHTS STADIUM**



### **Knights Stadium Knotes**

**MORE FINALE NOTES**: Over 1,700 games were played at Knights Stadium from 1990-2013, including the Double-A All-Star game in 1992. The Knights made the playoffs four times – 1993, 1999, 2006, 2012 – capturing championships in both 1993 and 1999, respectively. The title in 1999 was won at Knights Stadium on September 17, 1999 over the Durham Bulls (2-1 win). Over 500 players were promoted to the majors from Charlotte and over 6.5 million fans (including 2013) passed through the gates over the 24 years.

**KNIGHTS GO NATIONAL**: The 1999 Knights team finished second in the South Division and earned a wild card spot in the International League playoffs. After defeating Scranton/WB in round one they would go on to defeat Durham to capture the IL Governors' Cup. The Knights advanced to the second-ever Triple-A World Series in



Las Vegas where they would receive national television coverage on ESPN 2. The Knights would fall to the Vancouver Canadians three games to two. Tom Spencer was named International League Manager of the Year, the first Charlotte manager to achieve that honor.

MANNY BEING MANNY: Knights OF Manny Ramirez was named International League Batter of the Week for August 22-28 in 1993. In 40 games at Charlotte, Ramirez belted 14 HR and 36 RBIs while batting .317 with a .690 slugging percentage.

**TRIPLEHEADER:** Thanks to Mother Nature snowing out eight of the Knights first nine games in 1996, the Charlotte Knights played 13 games from June 9 through June 16. During this span, the Knights had one tripleheader and three doubleheaders. The Knights won seven of the 13 games.

**AWARD SEASON**: The Knights had five players receive the International League Player of the Week in 2006, with three batters and two pitchers recognized by the league. Ryan Sweeney was the first Knights player to earn the honor, capturing the IL's Batter of the Week award for the week of April 24-30. Josh Fields was also named batter of the week for May 8-14. Heath Phillips became the first Knights pitcher to receive an award, getting recognition for the week of May 15-21. Phillips was followed by Sean Tracey, who received his award for June 19-25, and Bobby Smith, who received the IL's third Batter of the Week award for the team after the week of August 7-13. In addition to the five weekly honors, Heath Phillips was named the International League's Most Valuable Pitcher following the 2006 season.

**<u>KNIGHTS JOIN WHITE SOX ORGANIZATION</u>**: As the 1999 season began, the Knights again changed hats, as Charlotte ended their four-year affiliation with the Marlins and headed into a Player Development Contract with the Chicago White Sox. The Knights finished the season by winning the International League Governors' Cup Championship.

| Attendance | Date         | Attendance | Date            | Attendance | Date            |
|------------|--------------|------------|-----------------|------------|-----------------|
| 15,591     | July 4, 2008 | 14,206     | July 4, 2012    | 12,491     | July 2, 1994    |
| 15,427     | July 4, 2007 | 14,119     | July 4, 1999    | 12,474     | June 16, 1990   |
| 15,243     | July 4, 2010 | 14,080     | July 7, 2001    | 12,333     | July 4, 1991    |
| 15,020     | July 4, 2009 | 13,910     | July 4, 2002    | 12,257     | July 5, 2001    |
| 14,952     | July 4, 2006 | 13,458     | August 21, 1993 | 11,932     | August 30, 1997 |
| 14,620     | July 4, 2004 | 13,212     | July 4, 2011    | 11,748     | August 26, 2000 |
| 14,591     | July 4, 2003 | 12,656     | June 3, 1993    | 11,501     | July 31, 1993   |
| 14,508     | July 4, 2000 | 12,633     | July 3, 1997    | 11,495     | July 4, 1990    |
| 14,434     | July 3, 1993 | 12,578     | August 16, 1996 | 11,466     | August 20, 1994 |
| 14,256     | July 3, 1992 | 12,507     | July 4, 1996    | 11,359     | July 3, 2013    |



### ALL-KNIGHTS STADIUM TEAM



#### **Charlie Manuel - Manager**

Before Manuel was guiding the Phillies to consecutive World Series appearances in the late 2000's, the Northfork, WV native led the Charlotte Knights to their first-ever Governors' Cup title back in 1993 - his only season at the helm of the Knights. Under Manuel, the Knights went 86-55 in the regular season - their first season in the International League - before beating Rochester in five games in the Governors' Cup finals. The 86 regular season wins are the most in the Knights Stadium era.

#### **Josh Phegley - C**

Phegley made his Knights debut in 2011 and hit two home runs in 22 games for the team. His break-out campaign, however, came during the 2012 season. His solid first-half play earned him a spot on the International League All-Star Team. In all, Phegley hit .266 with six home runs and 48 RBIs for the Knights in 2012. At the end of the year he was rewarded for his stellar defense with the MiLB Rawlings Gold Glove Award. The white sox former first round pick was back in 2013 and once again named to the IL All-Star Team, but did not participate because he was called up.

#### **Jason Bourgeois - 2B**

Speedster Jason Bourgeois appeared in 211 games for the Knights over parts of two seasons (2007-2008). In 2007, he hit .311 with seven home runs, 34 RBIs and 23 stolen bases. The Texas native returned to the Knights a year later and hit .286 with nine home runs, five triples, 48 RBIs and 30 stolen bases.

#### **Mark Lewis - SS**

Lewis had a career-year in 1993 for the Knights. He batted .284 with 17 home runs and 67 RBIs for the champion-winning Knights. He led the team with 93 runs scored and finished second in the entire league in that category. He also had 144 hits, 30 doubles, and four triples that season for Charlie Manuel's squad. Lewis came back to Charlotte in 1994 and hit .259 with eight home runs and 34 RBIs - giving him 25 career Knights home runs and 101 RBIs.

#### **Billy McMillon - OF**

McMillon was an International League All-Star and the league's Rookie of the Year in 1996. In 97 games that season, McMillon hit a remarkable .352 with 17 home runs and 70 RBIs for the Knights -- his first year in Triple-A. A year later, the Clemson product hit .279 with eight home runs over 57 games.

#### **Dayan Viciedo - UTILITY**

Viciedo posted back-to-back 20 home run seasons for the Knights from 2010-2011. The Cuban native hit .274 with 20 long balls and 47 RBIs for the Knights over 86 games in 2010. The next year he compiled a .296 batting average with 20 home runs and 96 RBIs. His 40 home runs (over two seasons) rank seventh all-time in franchise history. Over his two years, he played third base, first base, DH, and right field for the Knights.

#### **Chad Ogea - SP**

The ace of the Charlotte Knights championship team in 1993 was Chad Ogea. At just 22 years old, Ogea posted a 13-8 mark with a 3.81 ERA in 29 starts. The Louisiana native tossed a team-high two complete games that season and tied for the league lead in wins (13) and games started (29). A year later, he was back in Charlotte and this time went 9-10 with a 3.85 ERA in 24 games (23 starts). Ogea also completed a league-high six games that season. His 22 combined wins are fourth-best in Knights franchise history.

#### **Charlie Leesman - SP**

Leesman went 12-10 with a 2.47 ERA for the Knights in 26 starts in 2012. The Ohio native finished second in the IL in ERA and was tied for third in wins with three other pitchers. His 12 wins helped lead the Knights to their first playoff appearance since 2006. He was named as an International League All-Star in 2012 as well. The lefty was back in 2013, pitching in 16 games for the Knights. With 223.1 innings pitched he qualifies for the Knights career ERA record. Leesman's franchise ERA of 3.02 ranks him fourth in club history.

## 2018 Charlotte Knights Media Guide

#### **Ross Gload - 1B**

An IL All-Star in 2003, Gload finished third in the International League with a .315 batting average that season. Also that season, the powerful first baseman launched 18 home runs with 70 RBIs. He led the IL with 266 total bases and tied for second in doubles with 40. In 2005, Gload hit .366 with 15 home runs and 45 RBIs in just 59 games for the Knights. He is the Knights franchise leader in batting average with a stunning .332 mark.

#### Jim Thome - 3B

Thome, a future Hall-of-Famer, spent one season in Charlotte and it was a memorable one. At the young age of 22, Thome hit a league-best .332 with 25 home runs and 102 RBIs for the Knights, who went on to win their first International League championship in what was their first year in the league. Thome was a big part of the team and a year later, he became a staple in Cleveland's lineup.

#### Jordan Danks - OF

Danks spent parts of four seasons with the Knights and along with his exceptional defense, he was a force with the bat as well. He is in Knights franchise leader in triples with 12. He has 36 home runs and 165 RBIs in his Knights career and was the winner of a MiLB Rawlings Gold Glove Award in 2011. He ranks first in club history in walks, second in runs scored, second in at-bats, second in hits, third in doubles, and second in games played,.

#### Joe Borchard - OF

Borchard is the Knights career leader in nearly every offensive category. For four-straight seasons (2002-05), Borchard was a staple in Charlotte's lineup. He hit 78 home runs over the four-year span and had 227 RBIs. His 439 hits are nearly 200 more than the next best player in Knights history. Borchard was a first round selection (12th overall pick) of the White Sox in the 2000 draft.

#### Sam Horn - DH

A 1993 All-Star, Horn led the power-packed Knights with 38 home runs - the most by a Knights player in a single-season! In all, the 6'5" slugger mashed .269 and drove home 96 RBIs. His home run total led the International League and helped lead the Knights to the International League Champion-ship in their first year in the IL. Horn finished with 226 home runs over his 15-year Minor League career. He hit 62 Major League home runs as well.

#### **Edwin Almonte - RP**

Almonte is the Knights franchise leader in saves for a season and a career. In 2002, Almonte saved 26 games, which still ranks as the all-time high in a season for a Knights reliever. The following season, he saved 14 games adding to his total. In all, Almonte's 40-career saves as a Knights reliever is the one more than Donn Pall's 39. Almonte could have had more saves too, but on July 1, 2003, he was traded to the New York Mets, along with Andrew Salvo and Royce Ring for Hall-of-Famer Roberto Alomar.

#### **Donn Pall - RP**

Pall spent three seasons playing at Knights Stadium and was a solid reliever for the club from 1996-98. Pall appeared in 28 games for the Knights in 1996 and saved a team-high 17 games. In all, Pall accumulated 39 saves over the three-year span and ranks second in Knights franchise history in that category. He's appeared in 126 games for the Knights, which also ranks second in Knights franchise history.



## **BB&T BALLPARK INFORMATION**





### **BB&T BALLPARK INFORMATION**





Charlotte Knights BB&T Ballpark 324 South Mint Street Charlotte, NC 28202 (704) 329-2155

<u>Groundbreaking:</u> September 14, 2012 <u>First Game:</u> April 11, 2014 <u>Largest Crowd:</u> July 4, 2016 | 10,752 <u>Field Measurements:</u> LF - 330', CF - 400', RF - 315'. <u>Outfield Fence Height (ft):</u> LF - 10'-13', LC - 9', CF - 12', RC - 12', RF - 14'. <u>Stadium Offices:</u> Located on W Martin Luther King Jr Blvd <u>Emergencies:</u> Report to any Knights' employee or Guest Services. <u>Wheelchair Access:</u> Handicap accessibility at all gates <u>Press Box Phone:</u> (704) 274-8203

Lost and Found: Located at Customer Service (near the Main Gate).

**<u>Rain Check Policy</u>**: In the event five innings of one game are not played, except when the home team is in the lead at the end of 4 ½ innings, this ticket may be exchanged for any 2017 regular season Knights home game of equal or lesser value, subject to availability.

**Foul Balls:** Foul balls are souvenirs for fans. The Knights are not liable for any person injured by a batted or thrown ball. Fans visit the ballpark at their own risk.

Food and Drink: No food or beverage is allowed to be brought into the ballpark.

Smoking: Not Allowed.

Restrooms: Located on both basesides and behind homeplate

### ABOUT BB&T

BB&T is one of the largest financial services holding companies in the U.S. with \$182.3 billion in assets and market capitalization of \$26.4 billion, as of December 31, 2013. Based in Winston-Salem, N.C., the company operates 1,825 financial centers in 12 states and Washington, D.C., and offers a full range of consumer and commercial banking, securities brokerage, asset management, mortgage and insurance products and services. A Fortune 500 company, BB&T is consistently recognized for outstanding client satisfaction by J.D. Power and Associates, the U.S. Small Business Administration, Greenwich Associates and others. More information about BB&T and its full line of products and services is available at www.BBT.com. More info about BB&T Corporation is available at www.BBT.com/About.





## 2018 Charlotte Knights Media Guide

Constructed: 2014 Ballpark Capacity: 10,200 Playing Surface: Natural Grass

### BB&T BALLPARK FIRSTS



### **Overall:**

| Pitcher:       | Dylan Axelrod, KNIGHTS (4/11/2014)                      |
|----------------|---|
| Batter:        | Julio Borbon, NOR (4/11/2014)                           |
| Out recorded:  | Jemile Weeks, NOR (4/11/2014)                           |
|                | Julio Borbon, NOR (4/11/2014)                           |
| Single:        | Yolmer Sanchez, KNIGHTS (4/11/2014)                     |
|                | Julio Borbon, NOR (4/11/2014)                           |
| Triple:        | Julio Borbon, NOR (4/11/2014)                           |
| Home Run:      | Denis Phipps, (4/11/2014)                               |
| Strikeout      | Caleb Joseph, NOR by Dylan Axelrod, KNIGHTS (4/11/2014) |
| Walk:          | Xavier Paul, NOR (4/11/2014)                            |
|                | Julio Borbon, NOR (4/11/2014)                           |
| Run Batted In: | Jemile Weeks, NOR (4/11/2014)                           |
|                | Julio Borbon, NOR (4/11/2014)                           |
|                | Tyler Saladino, KNIGHTS (4/11/2014)                     |
| Error:         | Jemile Weeks, NOR (4/11/2014)                           |
|                | Preston Guilmet, NOR (4/11/2014)                        |
|                | Ryan Kussmaul, KNIGHTS (4/11/2014)                      |
|                | Juan Jamie, GWN (4/17/2014)                             |
|                | Mark Lamm, GWN (4/16/2014)                              |
|                | Nick Additon, NOR (4/13/2014)                           |
|                | Matt Davidson, KNIGHTS (4/12/2014)                      |
| No-Hitter:     | Lucas Giolito, KNIGHTS (5/25/2017)                      |

### Knights:

| Batter:       Blake Tekotte (4/11/2014)         Hit:       Denis Phipps (4/11/2014)         Single:       Yolmer Sanchez (4/11/2014)         Double:       Jared Mitchell (4/11/2014)         Triple:       Josh Phegley (4/16/2014)         Home Run:       Denis Phipps (4/11/2014)         Walk:       Tyler Saladino (4/11/2014)         Run:       Tyler Saladino (4/11/2014)         Run:       Jared Mitchell (4/11/2014)         Run:       Tyler Saladino (4/11/2014)         Run:       Jared Mitchell (4/11/2014)         Run:       Jared Mitchell (4/11/2014)         Stolen Base:       Jared Mitchell (4/11/2014)         Caught Stealing:       Tyler Saladino (4/11/2014)         Error:       Matt Davidson (4/11/2014)         Win:       Matt Davidson (4/12/2014)         Loss:       Ryan Kussmaul (4/11/2014)         Save:       David Purcey (4/24/2014)         Hold:       Donnie Veal (4/24/2014)         Strikeout (Pitcher):       Dylan Axelrod (4/11/2014)         Mitd Pitch:       Andre Rienzo (4/14/2014)         Hit By Pitch:       Matt Davidson (4/12/2014)         No-Hitter:       Lucas Giolito (5/25/2017) | Pitcher:             | Dylan Axelrod (4/11/2014)  |
|--|----------------------|----------------------------|
| Single:       Yolmer Sanchez (4/11/2014)         Double:       Jared Mitchell (4/11/2014)         Triple:       Josh Phegley (4/16/2014)         Home Run:       Denis Phipps (4/11/2014)         Walk:       Tyler Saladino (4/11/2014)         Run:       Tyler Saladino (4/11/2014)         Run:       Tyler Saladino (4/11/2014)         Run:       Tyler Saladino (4/11/2014)         Run Batted In:       Jared Mitchell (4/11/2014)         Stolen Base:       Jared Mitchell (4/11/2014)         Caught Stealing:       Tyler Saladino (4/11/2014)         Error:       Matt Davidson (4/12/2014)         Win:       Mitchell Boggs (4/12/2014)         Loss:       Ryan Kussmaul (4/11/2014)         Save:       David Purcey (4/24/2014)         Hold:       Donnie Veal (4/24/2014)         Strikeout (Pitcher):       Dylan Axelrod (4/11/2014)         Wild Pitch:       Andre Rienzo (4/14/2014)         Hit By Pitch:       Matt Davidson (4/12/2014)   | Batter:              | Blake Tekotte (4/11/2014)  |
| Double:  | Hit:                 | Denis Phipps (4/11/2014)   |
| Triple:      Josh Phegley (4/16/2014)         Home Run:      Denis Phipps (4/11/2014)         Walk:       Tyler Saladino (4/11/2014)         Run:      Tyler Saladino (4/11/2014)         Run Batted In:      Jared Mitchell (4/11/2014)         Stolen Base:      Jared Mitchell (4/11/2014)         Caught Stealing:      Jared Mitchell (4/11/2014)         Error:      Matt Davidson (4/12/2014)         Win:      Matt Davidson (4/12/2014)         Loss:      Ryan Kussmaul (4/11/2014)         Save:      David Purcey (4/24/2014)         Hold:      Donnie Veal (4/24/2014)         Strikeout (Pitcher):       Dylan Axelrod (4/11/2014)         Wild Pitch:      Andre Rienzo (4/14/2014)  | Single:              | Yolmer Sanchez (4/11/2014) |
| Home Run:       Denis Phipps (4/11/2014)         Walk:       Tyler Saladino (4/11/2014)         Run:       Tyler Saladino (4/11/2014)         Run Batted In:       Jared Mitchell (4/11/2014)         Stolen Base:       Jared Mitchell (4/11/2014)         Caught Stealing:       Jared Mitchell (4/11/2014)         Error:       Matt Davidson (4/12/2014)         Win:       Mitchell Boggs (4/12/2014)         Loss:       Ryan Kussmaul (4/11/2014)         Save:       David Purcey (4/24/2014)         Hold:       Donnie Veal (4/24/2014)         Strikeout (Pitcher):       Dylan Axelrod (4/11/2014)         Wild Pitch:       Andre Rienzo (4/14/2014)  | Double:              | Jared Mitchell (4/11/2014) |
| Walk:       Tyler Saladino (4/11/2014)         Run:       Tyler Saladino (4/11/2014)         Run Batted In:       Jared Mitchell (4/11/2014)         Stolen Base:       Jared Mitchell (4/11/2014)         Caught Stealing:       Tyler Saladino (4/11/2014)         Error:       Matt Davidson (4/12/2014)         Win:       Matt Davidson (4/12/2014)         Loss:       Ryan Kussmaul (4/11/2014)         Save:       David Purcey (4/24/2014)         Hold:       Donnie Veal (4/24/2014)         Strikeout (Pitcher):       Dylan Axelrod (4/11/2014)         Wild Pitch:       Andre Rienzo (4/14/2014)         Hit By Pitch:       Matt Davidson (4/12/2014)  | Triple:              | Josh Phegley (4/16/2014)   |
| Run:   | Home Run:            | Denis Phipps (4/11/2014)   |
| Run Batted In:      Jared Mitchell (4/11/2014)         Stolen Base:      Jared Mitchell (4/11/2014)         Caught Stealing:      Jared Mitchell (4/11/2014)         Error:      Matt Davidson (4/12/2014)         Win:      Matt Davidson (4/12/2014)         Loss:      Ryan Kussmaul (4/11/2014)         Save:      David Purcey (4/24/2014)         Hold:      Donnie Veal (4/24/2014)         Strikeout (Pitcher):       Dylan Axelrod (4/11/2014)         Wild Pitch:      Andre Rienzo (4/14/2014)         Hit By Pitch:      Matt Davidson (4/12/2014)   | Walk                 | Tyler Saladino (4/11/2014) |
| Stolen Base:      Jared Mitchell (4/11/2014)         Caught Stealing:      Tyler Saladino (4/11/2014)         Error:      Matt Davidson (4/12/2014)         Win:      Mitchell Boggs (4/12/2014)         Loss:      Ryan Kussmaul (4/11/2014)         Save:      David Purcey (4/24/2014)         Hold:      Donnie Veal (4/24/2014)         Strikeout (Pitcher):       Dylan Axelrod (4/11/2014)         Wild Pitch:      Andre Rienzo (4/14/2014)         Hit By Pitch:      Matt Davidson (4/12/2014)   | Run:                 | Ťyler Saladino (4/11/2014) |
| Caught Stealing:       Tyler Saladino (4/11/2014)         Error:       Matt Davidson (4/12/2014)         Win:       Mitchell Boggs (4/12/2014)         Loss:       Ryan Kussmaul (4/11/2014)         Save:       David Purcey (4/24/2014)         Hold:       Donnie Veal (4/24/2014)         Strikeout (Pitcher):       Dylan Axelrod (4/11/2014)         Wild Pitch:       Andre Rienzo (4/14/2014)         Hit By Pitch:       Matt Davidson (4/12/2014)  | Run Batted In:       | Jared Mitchell (4/11/2014) |
| Error:      Matt Davidson (4/12/2014)         Win:      Mitchell Boggs (4/12/2014)         Loss:      Ryan Kussmaul (4/11/2014)         Save:      David Purcey (4/24/2014)         Hold:      Donnie Veal (4/24/2014)         Strikeout (Pitcher):      Dylan Axelrod (4/11/2014)         Wild Pitch:      Andre Rienzo (4/14/2014)         Hit By Pitch:      Matt Davidson (4/12/2014)  | Stolen Base:         | Jared Mitchell (4/11/2014) |
| Win:      Mitchell Boggs (4/12/2014)         Loss:      Ryan Kussmaul (4/11/2014)         Save:      David Purcey (4/24/2014)         Hold:      Donnie Veal (4/24/2014)         Strikeout (Pitcher):       Dylan Axelrod (4/11/2014)         Wild Pitch:      Andre Rienzo (4/14/2014)         Hit By Pitch:      Matt Davidson (4/12/2014)   | Caught Stealing:     | Tyler Saladino (4/11/2014) |
| Loss:  | Error                |                            |
| Loss:  | Win:                 | Mitchell Boggs (4/12/2014) |
| Hold:      Donnie Veal (4/24/2014)         Strikeout (Pitcher):       Dylan Axelrod (4/11/2014)         Wild Pitch:      Andre Rienzo (4/14/2014)         Hit By Pitch:      Matt Davidson (4/12/2014)   | Loss                 |                            |
| Strikeout (Pitcher): Dylan Axelrod (4/11/2014)<br>Wild Pitch: Andre Rienzo (4/14/2014)<br>Hit By Pitch: Matt Davidson (4/12/2014)  | Save:                | David Purcey (4/24/2014)   |
| Wild Pitch:<br>Andre Rienzo (4/14/2014)<br>Hit By Pitch:<br>Matt Davidson (4/12/2014)  | Hold                 | Donnie Veal (4/24/2014)    |
| Hit By Pitch:  | Strikeout (Pitcher): | Dylan Axelrod (4/11/2014)  |
|  | Wild Pitch:          | Andre Rienzo (4/14/2014)   |
| No-Hitter:Lucas Giolito (5/25/2017)  | Hit By Pitch:        | Matt Davidson (4/12/2014)  |
|  | No-Hitter:           | Lucas Giolito (5/25/2017)  |



### **BB&T BALLPARK HISTORY**



### **OPENING DAY LINEUPS (2014–2017)**

4/11/14 vs Norfolk (L, 8-6)

| 1. | Blake Tekotte  | CF |
|----|----------------|----|
| 2. | Yolmer Sanchez | 2B |
| 3. | Josh Phegley   | С  |
|    | Matt Davidson  | 3B |

DH

RF

SS

LF

CF

- 4. Matt Davidson 1B
- 5. Andy Wilkins
- 6. Dan Black
- 7. Denis Phipps
- 8. Tyler Saladino
- 9. Jared Mitchell

4/14/16 vs. Norfolk (L, 6-3)

- 1. Tim Anderson SS 2. Yolmer Sanchez 2B 3. Matt Davidson 3B 4. Travis Ishikawa 1B 5. Jason Coats RF LF
- 6. Daniel Fields 7. Hector Sanchez С
- 8. Danny Hayes DH
- 9. Jacob May

4/9/15 vs. Norfolk (L, 6-3)

| 1.  | Tyler Saladino       | SS   |
|-----|----------------------|------|
| 2.  | Leury Garcia         | 2B   |
| 3.  | Neftali Soto         | 1B   |
| 4.  | Matt Davidson        | 3B   |
| 5.  | Engel Beltre         | RF   |
| 6.  | Trayce Thompson      | CF   |
| 7.  | Matt Tuiasosopo      | DH   |
| 8.  | Kevan Smith          | С    |
| 9.  | Jared Mitchell       | LF   |
|     |                      |      |
| 4/0 | 6/17 vs. Norfolk (W, | 9-8) |
| 1.  | Adam Engel           | CF   |
|     | Yoan Moncada         | 2B   |

- 3B
- 3. Nicky Delmonico
- 4. Willy Garcia
- 5. Danny Hayes
- 6. Kevan Smith
- 7. Rymer Liriano
- 8. Everth Cabrera
- 9. Jose Vinicio



BB&T Ballpark opened its gates officially on April 11, 2014 to a sellout crowd as the Knights hosted the Norfolk Tides.

### BB&T BALLPARK ATTENDANCE (2014-2017)

RF

1B

С

LF

SS

DH

Top Five Attendances of 2014

| 1. August 31                  | 10,574 |
|-------------------------------|--------|
| 1. August 31<br>2. July 4     |        |
| 3. Áugust 23                  |        |
| 3. August 23.<br>4. April 24. |        |
| 5. August 22                  | 10,448 |

### Top Five Attendances of 2015

| 1. September 4      | 10,731 |
|---------------------|--------|
| 2. July 3 (Gm 2)    |        |
| 3. May 29           |        |
| 4. June 5           |        |
| 5. August 21 (Gm 1) |        |

### Top Five Attendances of 2016

- 1. July 4.....10,752
- 2. September 4.....10,708 3. June 17......10,593
- 4. July 29.....10,571
- 5. May 14.....10,585

### Top Five Attendances of 2017

| 1. | July 3    | 10,742 |
|----|-----------|--------|
| 2. | May 7     | 10,534 |
|    | May 26    |        |
| 4. | July 29   |        |
| 5. | April 22. | 10,512 |
|    | 1         |        |



## 2018 Charlotte Knights Media Guide

2 3 4 5

**2015 EXHIBITION GAME RECAP** 



## **2015 EXHIBITION GAME RECAP**



In the first major league exhibition game played within the city limits of Charlotte since 1984, the Charlotte Knights topped their parent club Chicago White Sox 10-2 in front of 10,556 fans at BB&T Ballpark - the second largest crowd in BB&T Ballpark history. The Knights used a trio of two-run home runs and scored in six of eight possible innings in the offensive display.

Charlotte jumped out to an early lead when Tyler Saladino scored from third base on a fielder's choice by Neftali Soto in the bottom of the first inning. The White Sox would even the score in the top of the third when Adam Eaton doubled and then scored on a Melky Cabrera single off of Knights starter Shawn Haviland. The first home run of the night came from Knights starting second baseman Leury Garcia when he deposited a John Danks offering into the right-center field bleachers to give the



home team a 3-1 third-inning lead over the big league club.

The next two-run homer came an inning later as Knights outfielder Jared Mitchell sent one out of straight-away center field, extending the Knights lead to 5-1.

Neftali Soto added his second and third RBI of the night with a back-side two-run shot over the right field wall in the bottom half of the fifth frame. The Knights added another run in the sixth inning when Mitchell doubled and later scored on a Drew Garcia single up the middle off of Javy Guerra. The damage was limited by an outstanding defensive play by Eaton, who threw out Trayce Thompson at the plate to complete a double-play prior to the Garcia RBI-single.



Mitchell and Soto led the Knights offensive attack with three RBI apiece. Trayce Thompson joined Mitchell and Garcia as the three Knights with a multi-hit effort, tallying three singles in his four at-bats. An error led to two unearned runs in the seventh inning, extending the Charlotte lead to 10-1.


The Sox added one run in the ninth when George Kottaras doubled and scored on a Jason Coats single, cutting the lead to 10-2.

The Knights pitching staff of Haviland, Junior Guerra, Jarrett Casey and Daniel Webb kept the major league hitters at bay, scattering eight hits over nine innings.



## 2016 TRIPLE-A ALL-STAR GAME RECAP







### 2016 HIGH SCHOOL HOME RUN DERBY WINNERS



## 2016 TRIPLE-A ALL-STAR GAME



### 2016 Harris Teeter & Tide+ Triple-A Home Run Derby

### This Story is Available Online at BaseballAmerica.com Story by: Alex Simon

CHARLOTTE—After being in lock step through the first two rounds with Pawtucket (Red Sox)'s Chris Marrero, Reno's Kyle Jensen knew he had to put up a big number in the final round if he wanted to win.

"If you go first, you have to set the bar high," said Jensen, playing in the Diamondbacks organization at 28 years old. "That's what I did, but the other guy just went on a freaking tear. It was fun to watch."

After Jensen hit 17 in his round, Marrero—the 15th overall pick in 2006 by the Nationals seemingly homered on every swing he took, hitting 18 to win the 2016 Triple-A Home Run Derby Tuesday night in Charlotte. And, thanks to a stretch of seven straight swings with a home run, Marrero did it with a full minute to spare.

"I knew I needed a lot of home runs, but the adrenaline just kept going," Marrero said. "I kept going with the fans and swinging, and my guy throwing was throwing perfect."



Marrero got in a groove with Mike Moore, a coach at the Carolina Baseball Center and a former catcher at Tennessee. The two linked up for a practice round in the batting cage, and both Marrero and Moore say they clicked.

"That was unbelievable. That was a display," Moore said. "I just tried to put it where he wanted it. It was fun to watch him do it."

Marrero hit 10 home runs in the first round and 16 in the second round, and the 18 home runs in three minutes of the final round gave him 44 bombs in just 11 minutes at the plate.

Jensen finished the first two rounds with the same numbers as Marrero, but took a much different route to get there. He went homerless in the first two minutes of the first round but exploded in the last two, hitting all 10 first round homers in the last two minutes.

"I was trying to get comfortable, trying to get relaxed," Jensen said. "Once you get in that groove, you just have to go with it."

Both Jensen and Marrero peppered the left field stands with balls, pulling balls off the scoreboard and onto a grassy knoll to the side of it. Each batter earned standing ovations from the crowd after multiple streaks of three-or-more straight swings with a homer, with Marrero's streak of seven straight sending the crowd into pandemonium.

"Anytime you can go out and show the people what you can do, it's a good time," Jensen said. "But what he did? That's impressive right there."

Marrero said he didn't think he's hit homers on seven straight swings like tonight, but he's thankful that he did after Jensen's 17-homer round to start the finals.

"I thought, 'Wow, this guy is unstoppable,'" Marrero said. "But I knew, if I got into a little groove, I had a chance. And it was fun. This is one of the best parks ever."

Oklahoma City's (Dodgers) Rob Segedin was the last batter in the first two rounds, leading all sluggers with 12 homers in the first round and putting up 13 in the second round. But he fell one homer short of a three-way tie with 25 home runs. Jesus Montero (Blue Jays) of Buffalo advanced with seven homers in the first round, but only hit five in the second round for a two-round total of 12.

Two batters—Toledo's (Tigers) Chad Huffman and Riley Zayicek of Lake Norman High, Mooresville, N.C., one of the two high school participants—fell one homer short of the second round with six. Travis Taijeron of Las Vegas (Mets) hit five, and Trent Alley of Charlotte (N.C.) Country Day School hit two. In total, the fans in Charlotte witnessed 143 home runs on the night, with Marrero's 44 earning him the championship belt. He said it is the coolest trophy he's ever won.

"It's a memory I'm going to remember for the rest of my life," Marrero said.





### 2016 Sonic Automotive Triple-A All-Star Game Presented by Gildan

This Story is Available Online at MiLB.com Story by: Bob Sutton/Special to MiLB.com



CHARLOTTE, N.C. -- It's been a magical three-day run for Pawtucket's Chris Marrero.

The veteran outfielder/first baseman slugged a solo homer off the bench to earn MVP honors and put the finishing touch on the International League's 4-2 victory over the Pacific Coast League at the Triple-A All-Star Game on Wednesday night at BB&T Ballpark.

Two days after winning the Triple-A Home Run Derby, Marrero crushed a solo blast to center field in the eighth inning.

"Just came out here and had fun," said Marrero, who had two at-bats in a reserve role. "[lowa's Armando Rivero] gave me a good pitch to hit."

The 28-year-old, who spent 39 games with Charlotte last season, also was named IL Player of the Week on Monday. It was an All-Star Game defined by pitching, aside from a few home runs.

Indians No. 11 prospect Erik Gonzalez of the Columbus Clippers got the IL on the board with a solo shot in the bottom of the second. Lehigh Valley's Andrew Knapp, the Phillies' ninth-ranked prospect, tied the game with a solo homer off Reno's Braden Shipley in the fourth, clearing the wall in left for an opposite-field blast.

The IL scored the go-ahead run in the fifth on an RBI groundout by Lehigh Valley's Cam Perkins. Travis Taijeron of the Las Vegas 51s made his return trip to the Triple-A All-Star Game worth it. Playing the entire game at designated hitter, he opened the scoring with a two-run homer in the second and was named the PCL's Top Star.

"You'd love to move up and all that," Taijeron said. "[Las Vegas manager] Wally [Backman] preaches to give it 110 percent every game." Taijeron said he learned from last year's Midsummer Classic -- where he played as a reserve -- and made the most of his repeat appearance. "New town, new experience," he said. "Definitely having four at-bats, you get locked in. Definitely a full night."

Backman, who managed the PCL squad, said Taijeron has remained committed to improving and could fit in at the next level as a corner outfielder.

"I think Travis is motivated," Backman said. "He has been overlooked for a long time. ... I think someone is going to give a guy like that a chance."

Taijeron, 27, has been in the Mets organization since he was drafted out of Cal Poly Pomona in 2011. He has 13 homers for Las Vegas after smashing 25 last year. His All-Star blast came on a 1-2 pitch after he'd fallen into an 0-2 hole.

"Middle away, down, just where I like it," he said of the delivery from Rochester left-hander Jason Wheeler. "I knew I got it well."

For the IL, Gonzalez also had a moment in the field at shortstop to go with his home run. He began a ninth-inning double play with a quick flip in one of the game's dazzling defensive plays. "I did it [to] have fun with the game," Gonzalez said. "When I do that, it's really fun for me."

Durham Bulls right-hander Austin Pruitt got the win. A starter during the regular season, he threw a scoreless fifth inning on 16 pitches.

"I had no idea," he said of picking up the victory. "I was thinking about trying to get people out. I got through the inning with no runs [and one walk]."

IL pitchers combined on a three-hitter with nine strikeouts.

Clippers right-hander Shawn Armstrong came through in a clutch moment, entering with a runner on second base and one out in the seventh. He struck out D-backs No. 12 prospect Jack Reinheimer and Padres No. 15 prospect Carlos Asuaje to quell the threat.

The only player in the game with more than one hit was Rochester Red Wings second baseman Jorge Polanco, who had an infield single and a double for the IL.





# MEDIA INFORMATION



### MEDIA INFORMATION



### CREDENTIALING INFORMATION

**Contact Information:** Please contact Knights VP of CommunicationsTommy Viola by phone at (704) 274-8203 or by email at tommyv@charlotteknights.com; or Knights Media Relations Assistant Drew Nantais via email at drewn@charlotteknights.com, anytime during the season. Please note that 2018 Knights media credentials will be issued only to accredited media members at the discretion of Charlotte Knights PR staff.

Season Credentials: Will only be issued to legitimate news gathering organizations that cover the Charlotte Knights on a daily basis. To apply for season media credentials, please return completed 'Media Credential Application' form and Minor League Baseball's 'Terms and Conditions of Credentials for Minor League Baseball Events' form.

Daily Credentials: Will be issued to those individuals or organizations who do not qualify for season credentials. Daily credentials will also be issued to radio and TV stations when the need arises for extra personnel and to newspaper reporters providing extra coverage. Once a daily credential request is approved and on file, the Knights require at least 24-hour notice for all daily credential requests. Credential requests can be sent via email (tommyv@charlotteknights.com or drewn@charlotteknights.com) or by fax to (704) 274-8330.

Media Credential Pickup: Upon approval of credential request, media members may pick up daily credentials at the BB&T Ballpark Ticket Office Will Call window during normal business hours.

In-Season Interviews: The Knights Media Office will assist accredited members of the media in setting up interviews. The best time for game-day interviews with players and/or coaches is prior to team stretch or right after batting practice. BP times can vary daily and it's best to email or call in advance. Once team stretch begins (about an hour before BP) interviews are typically prohibited until after BP. Please keep in mind that several players go through extra development drills and instruction prior to team stretch and not all players will always be available.

Media Access: Under Major League Baseball regulations and in accordance with the Charlotte Knights policy, media access is available 3 1/2 hours before game time and concludes 45-minutes before game time (ex.: 7:04 start; media access begins at 3:35-6:20), and will resume 15 minutes after each game. Media members interested in one-one interviews and access to players before batting practice are asked to notify Tommy Viola or Drew Nantais. Please note that there will be no media access granted *inside* the clubhouse before or after a game unless scheduled with a member of the Knights PR staff. No media access will be granted between games of a doubleheader.

Charlotte Knights Press Box: The Knights press box is open to all accredited media for game notes, stats, lineups, and other information. Press box seating is for working media members only and is based on availability. The press box at BB&T Ballpark is a working environment and media members should respect each other's work space.

Field Access: Appropriately credentialed media are permitted access to the field and dugout areas, but are not permitted to cross the foul lines, particularly when the team is taking batting practice. Media members must leave the field and dugout areas no later than one hour prior to game time.

Photographer Rules: Photographers are not permitted in the actual dugout or on the field once the game begins. Photographers are permitted to shoot in camera areas adjacent to home and visiting dugouts.

Use of Photography/Video: Media outlets needing use of Knights photography or Knights video may contact Tommy Viola. Accredited members of the media may use Knights photographs for non-endorsement projects only.

Knights on the Web: The official website of the Knights is (www.charlotteknights.com), and is updated daily with game news, statistics, notes, and more.

Knights on Social Media: The Charlotte Knights official Twitter handle is @KnightsBaseball. The team can also be found on Facebook (https://www.facebook.com/ CharlotteKnightsBaseball/) and Instagram (Instagram.com/KnightsBaseball).

Autograph Policy: Under no circumstances are credentialed media members permitted to seek autographs on the field of play or in either clubhouse. Members of the media found to be in violation of this policy may have their credentials revoked by a member of the Knights PR staff.





### MEDIA OUTLET INFORMATION



#### PRINT

#### Charlotte Observer

600 S. Tryon Street Charlotte, NC 28202 Contact: Mike Persinger, Harry Pickett (704) 358-5132; obsports@charlotteobserver.com

Fort Mill Times 124 Main Street Fort Mill, SC 29715 Contact: Mac Banks (803) 547-2353; news@fortmilltimes.com

Rock Hill Herald 132 W. Main Street Rock Hill, SC 29731 Contact: Paul Osmundson (803) 329-4000

The Business Journal 120 W. Morehead Street Charlotte, NC 28202 Contact: Erik Spanberg (704) 973-1116

### RADIO

**730 The Game, ESPN Charlotte** 801 E. Morehead Steet Charlotte, NC 28202 Bobby Rosinski, (704) 332-0173

WRHI 142 N. Confederate Avenue Rock Hill, SC 29730 Contact: Manning Kimmel (803) 324-1340

WBT-AM 1110 One Julian Price Place Charlotte, NC 28208 Contact: Jim Szoke (704) 374-3833

Latina 102.3 FM 4801 E Independence Blvd Charlotte, North Carolina

### Т٧

### WJZY (FOX)

3501 Performance Rd. Charlotte, NC 28214 Contact: Chuck Howard, Josh Sims (704) 3398-0046

WBTV-TV (CBS)

One Julian Price Place Charlotte, NC 28208 Contact: Delano Little, Nate Wimberly, Ashley Stroehlein, Sarah Pisciuneri (704) 374-3500

### WCCB-TV (CW)

One Television Place Charlotte, NC 28205 Contact: Kelli Bartik, Ashley Holder (704) 632-7554

WCNC-TV (NBC)

1001 Woodbridge Center Dr. Charlotte, NC 28217 Contact: Nick Carboni, Kelsey Riggs, Rob Hughes (704) 329-3666

### WSOC-TV (ABC)

1901 N. Tryon Street Charlotte, NC 28234 Contact: Phil Orban, Matt Harris (704) 335-4746

### SPECTRUM NEWS

316 East Morehead Street Charlotte, NC 28202 Contact: Mike Solarte, Jason Brown (704) 973-5800

### CN2 NEWS

135 S Elizabeth Ln Rock Hill, SC Contact: ??? (803) 326-2777





### **MEDIA INFORMATION**



### Knights Radio & TV Information



Charlotte Knights baseball will once again return to the airwaves in 2018 as all 140 games of the Knights season will once again be heard on 730 The Game ESPN Charlotte. Back for his 21st season behind the microphone will be the "Voice of the Charlotte Knights" Matt Swierad, who can be heard on all 140 broadcasts. Mike Pacheco returns for his 14th season to join Swierad in the booth for all home broadcasts. As part of the partnership, fans can also listen to the broadcast online at espncharlotte.net or charlotteknights.com.

### **MATT SWIERAD - VOICE OF THE CHARLOTTE KNIGHTS**

Back for his 21st season as the "Voice of the Charlotte Knights" is Matt Swierad (pictured below, right). A veteran of over 3,000 professional baseball broadcasts, Swierad began calling Knights games in 1998. He is the longest running broadcaster in team history, entering 2017 having called over 2,500 Knights games.

Prior to joining the Knights for the 1998 season, Swierad spent seven years in the Class-A South Atlantic League with the Hickory Crawdads (1994-97), Hagerstown Suns (1993), and Gastonia Rangers (1991-92). In addition to his work with the Knights, Swierad serves as the radio play-by-play Voice of Charlotte 49ers Basketball (Atlantic-10 Conference) and Football while also hosting the Basketball and Football Radio Coaches Shows. Swierad has also handled television play-by-play duties for UNC Charlotte, UT Chattanooga, Jacksonville University, University of South Florida, the Southern Conference, the Sun Belt Conference, C-USA, the Big South Conference, SportsChannel Florida, Fox Sports Net, and ESPN Regional Television.

During the 2005 season Swierad reached the major leagues for the first time, being selected from over 150 applicants nationally to broadcast for the San Diego Padres. He sat in for legendary Friars broadcaster Jerry Coleman the last weekend in July while Coleman was inducted into the broadcasting wing of the Baseball Hall of Fame in Cooperstown, NY.

### **MIKE PACHECO - RADIO ANNOUNCER**

Mike Pacheco (pictured below, left) enters his 14th season as analyst/play by play announcer alongside the voice of the Charlotte Knights, Matt Swierad. In the offseason, the seasoned broadcaster handles sidelines and offers commentary for Winthrop University's men's basketball television broadcasts while performing play by play on the women's basketball television broadcasts. Additionally, he provides play by play for all women's road broadcasts and color commentary for the men's road games on the Winthrop Sports Network.

Pacheco is also the co-host and producer for the Carolina Panthers post-game show on the Panthers Radio Network and WBT-AM in Charlotte. The past three years, he has emceed the popular TPG Sports Group Sports Career Conference. From 2005-2012, he was studio host on the Boston College football and basket-ball network broadcasts for IMG College. The 25-year broadcast veteran came to the Knights after four seasons as the director of broadcasting and play by play announcer for the Kannapolis Intimidators.

Prior to his stint with Kannapolis, Pacheco worked as executive producer and director of marketing for Sports Radio 610 WFNZ in Charlotte. Pacheco spent two years at ABC News Radio where he assisted in day-to-day news coverage of major events including the Flight 800 crash and 1996 Presidential Election. In 1995, Pacheco produced Red Sox Radio Network broadcast for American Radio Systems. While with ARS, he produced for the company's other sports properties including Boston College football and basketball.





MEDIA INFORMATION

## 2018 TV BROADCAST SCHEDULE

### 2018 NBC Sports Chicago Broadcast Schedule:

Monday, March 26 vs. Chicago White Sox (Exhibition Game) Saturday, April 14 vs. Scranton/Wilkes-Barre (Yankees) Sunday, Apr 15 vs. Scranton/Wilkes-Barre (Yankees) Sunday, Apr 29 vs. Norfolk (Orioles) Sunday, May 13 vs. Durham (Rays) Saturday, May 26 vs Indianapolis (Pirates) Sunday, May 27 vs. Indianapolis (Pirates) Saturday, June 9 vs. Lehigh Valley (Phillies) Sunday, June 10 vs. Lehigh Valley (Phillies) Saturday, Jun 23 vs. Toledo (Tigers) CHICAGO Sunday, June 24 vs. Toledo (Tigers) Sunday, July 1 vs. Gwinnett (Braves) Thursday, Jul 19 vs. Pawtucket (Red Sox) Sunday, Jul 22 vs. Indianapolis (Pirates) Sunday, Aug 5 vs. Durham (Rays) Sunday, Aug 19 vs. Louisville (Ředs) Sunday, Aug 26 vs. Gwinnett (Braves)

### 2018 My12 WMYT Broadcast Schedule:

Saturday, April 14 vs. Scranton/Wilkes-Barre (Yankees) Saturday, April 28 vs. Norfolk (Orioles) Saturday, May 12 vs. Durham (Rays) Saturday, May 26 vs Indianapolis (Pirates) Saturday, June 9 vs. Lehigh Valley (Phillies) Saturday, June 30 vs. Toledo (Tigers) Saturday, June 30 vs. Gwinnett (Braves) Saturday, July 21 vs. Indianapolis (Pirates) Saturday, August 4 vs. Durham (Rays) Saturday, August 18 vs. Louisville (Reds) Saturday, August 25 vs. Gwinnett (Braves)





## **ITEMS OF INTEREST**



Batting Average: Divide the number of hits by the number of at-bats.

**Consecutive Game Hitting Streaks:** A consecutive game hitting streak keeps going as long as a player keeps hitting. If he makes it through an entire game without a hit, there's still one chance to keep the streak alive: If he does not get an official at-bat. Simply put, if all the at-bats in a game result in a walk, getting hit by a pitch, reaching on defensive interference or laying down a sacrifice bunt, the streak is alive. There is a hitch: Sacrifice Flies do not count.

**Consecutive Games Played Streak**: A playing streak shall be extended if the player plays one half inning on defense, or if he completes a time at bat by reaching base or being put out. A pinch running appearance shall not extend the streak. If a player is ejected from a game before he can comply with the requirements of this rule, his streak shall continue.

**Day or Night Game:** Any game scheduled to start after 6 p.m. is a night game. If a game is scheduled to start at 6 p.m. and is delayed, it is still considered a day game. Both games of a doubleheader are considered night games when the first game begins after 6 p.m. When day and night games are scheduled on the same day, they are counted as one day game and one night game (not a doubleheader) and separate admissions are charged.

**Earned Run Average (ERA):** Multiply the number of earned runs by nine and divide that total by the number of innings pitched.

**Fielding Percentage:** Divide the total of putouts and assists by the total of putouts, assists and errors.

**Hold Rule:** The hold is not an official statistic, but it was created as a way to credit middle relief pitchers for a successful outing. If a reliever comes into a game to protect a lead, gets at least one out and leaves without giving up that lead, he is credited with a hold. You cannot get a save and a hold in the same game.

**Magic Number:** Add one to the number of games left in the season, then subtract the number of games ahead in the loss column of the closest team.

**On-Base Percentage:** Add hits, walks, hit by pitches, then divide by at-bats plus walks, hit by pitches and sacrifice flies.

Player Limits: The Knights roster can have 25 active players.

**Quality Start:** Defined as a start when a pitcher lasts six or more innings and gives up three or less earned runs.

**Saves:** A pitcher earns a save by meeting all three of the following criteria: 1) he is the last pitcher in a game won by his club; 2) he is not the winning pitcher; 3) he qualifies under one of the following conditions: a) he enters the game with a lead of no more than three runs and pitches at least one inning, or b) he enters the game with the potential tying run either on base, at-bat or on deck, or c) he pitches effectively for at least three innings.

**Slugging Percentage:** Divide the total bases of all hits by the total times at-bat (at-bats do not include walks, sacrifices, hit by pitches or times awarded first base on interference or obstruction).



## NOTES





# NOTES





# NOTES



