

STAFF DIRECTORY



CALGARY STAMPEDER FOOTBALL CLUB McMahon Stadium, 1817 Crowchild Trail NW, Calgary, AB T2M 4R6

Administration	41
Ticket Office	28
Stamps Store	41
Website	m

EXECUTIVE

Ken M. King	Chairman and CFL Governor
Doug Mitchell	Executive Committee Member and
	CFL Alternate Governor
David Sapunjis	Executive Committee Member
Alvin Libin	Executive Committee Member
John Bean	Executive Committee Member
John Hufnagel	President, General Manager
	and Exec. Committee Member
Mike Franco	Senior Director, Business Operations
	& Exec. Committee Member

FOOTBALL OPERATIONS

COACHES

Dave Dicker	nson	Head Coach
DeVone Clay	ybrooks	Defensive Coordinator
Mark Kilam.		Special Teams Coordinator
Pete Costan	ıza	Receivers Coach
Marc Muelle	r	Running Backs Coach
Ryan Dinwid	ldie	Quarterbacks Coach
Pat DelMona	aco	Offensive Line Coach
Corey Mace		Defensive Line Coach
Brent Monse	on	Linebackers Coach
Kahlil Carter	·	Defensive Backs Coach

FRONT OFFICE

John Hufnagel	President & General Manager
Michael Petrie	Assistant General Manager,
	Director of Football Operations
Brendan Mahoney	Director of Canadian Scouting
Cole Hufnagel	Director of U.S. Scouting
Kyle Carson	Scout/Football Operations Coordinator
Geoff Crane	Football Administration Director
Nick Melnyk	Football Operations Assistant
Rodd Sawatzky	Chaplain

MEDICAL STAFF

Josh Termeer	Head Athletic Therapist
Stephen Wady	Assistant Athletic Therapist
Brad Hughes	Therapy Assistant
Taylor Altilio	Strength and Conditioning Coordinator
Dr. James Stewart	Orthopedic Surgeon
Dr. Ryan Martin	Orthopedic Surgeon
Dr. Jim Thorne	Chief Medical Officer
Dr. Bryant Tomimoto	Team Dentist
Dr. Doug Burns	Team Optometrist
Dr. Marcus Robinson	Family and Sport
Dr. David Manning	Family and Sport
Dr. Jason Dick	Team Chiropractor

EQUIPMENT STAFF

George Hopkins	Equipment Manager
Gord Taillefer	Assistant Equipment Manager
Robbie Brilz	Equipment Assistant
Matt Malone	Equipment Assistant

VIDEO STAFF

Ross FolanDir	rector, Video Operations/Coordinator, IT
Bruce McCabe	Video Assistant
Josh Burton	Vidoo Assistant

BUSINESS OPERATIONS

COMMUNICATIONS

Jean Lefebvre	Director, Communications
Ty Pilson	Director, Digital Content and Social Media
Molly Campbell	Manager, Communications and Digital Media
George Johnson	Senior Writer
Spencer Fortier	Coordinator of Creative Video
Alanna Nolan	Stamps TV Host

MARKETING	
Ryan Popowich	Marketing Manager
Jessica Littel	Brand Marketing Specialist
Brady Plewright	Brand Marketing Coordinator

SPONSORSHIP SALES

Julia Thiessen......Corporate Partnerships Coordinator

TICKET SALES

Alex Snell	Sales Manager
Scott Bentley	Senior Account Executive
Patrick O'Hagan	Account Executive
Jenna Foran	Account Executive
Andrew Campbell	Account Executive
Chris Allen	Account Executive

TICKETING - CUSTOMER SERVICE

Andrew Swan	Customer Service & Retention Manager
Kyle Cyr	Fan Experience Coordinator
Rosa Spadafora	Account Manager
Kevin Mitchell	Account Manager
Kelsey Molnar	Account Manager
Rachel Gee	Account Manager

EVENTS - GAME DAY & COMMUNITY

Geordie Macleod	Senior Director, Game Presentation and Events
Austin Shaw	
Jon Cornish	Game-Day Ambassador
Dallas Kitt	Events Manager
Riley Jans	Coordinator, Game Presentation and Events
Kimberley Brenner	Intern, Game Presentation and Events
Max Campbell	Community Relations and
	Communications Coordinator
Arden Forbes	Coordinator, Stampeders Foundation
Kyla Findlay	Outriders Head Coach
Meagan Reid	Outriders Dance Coach
Chelsea Drake	Touchdown Horse Rider

ADMINISTRATION

Lee Ann Helten	Office Manager
STAMPS STORE	
Brent Gibbs	Director of Retail

Brent Gibbs	Director of Retail
Mike Hardiman	Manager

EXECUTIVE



KEN M. KING CHAIRMAN AND CFL GOVERNOR

Ken M. King is president and CEO of the Calgary Sports and Entertainment Corporation, which became the majority ownership group and operating partner of the Calgary Stampeders on

Mar. 29, 2012. As president and CEO of the Calgary Sports and Entertainment Corporation, he has leadership roles in the Calgary Stampeders, Calgary Flames, Calgary Hitmen and Calgary Roughnecks and represents the organization as Alternate Governor of the NHL and Governor of the CFL, WHL and NLL.

Born and raised in Hanley, Sask., King assumed his current role with the Flames in 2001 following a successful 30-year career in the newspaper business that included senior executive positions at the Calgary Sun and Calgary Herald.

King has a tremendous love for sports and he recognizes the obligations professional teams owe to their devoted fans. Throughout his career, he has been acknowledged for his keen business sense, innovative marketing, establishment of healthy corporate relationships and spirited community

leadership. He knows great achievements are possible when aspiration and determination are combined with a visionary approach, meaningful intentions, responsible actions and, above all, consideration for others.

King's current community involvement includes the TELUS Community Board, the Calgary Airport Authority Board, the RESOLVE Campaign (Calgarians Committed to Change), the Calgary Sport Tourism Authority Board, the Calgary Exhibition and Stampede, the Borden Ladner Gervais CIS Athlete of the Year Awards Committee and the Rotary Club of Calgary. Previously, he has supported the Calgary Prostate Cancer Centre, the REACH Campaign, the Calgary Philharmonic Society and the No Ka Oi Ranch Foundation in addition to being a past chairman of the Calgary Chamber of Commerce.

He is the recipient of an Alberta Centennial Medal for outstanding contributions to the province, the Queen's Golden Jubilee Medal for community service, the commemorative medal for the 125th Anniversary of the Confederation of Canada and was honoured as B'Nai Brith Man of the Year in 1991.



DOUG MITCHELLEXECUTIVE COMMITTEE MEMBER AND CFL ALTERNATE GOVERNOR

Doug Mitchell is the national co-chairman of Borden Ladner Gervais LLP, a national law firm with more than 700 lawyers. He took a five-year leave of absence from

1984-88 to accept an appointment as commissioner of the Canadian Football League. He serves on the board of directors of several public companies and on the boards of several community organizations including chair of the Calgary Airport Authority and chairman of the Calgary Tourism Sports Authority.

Mitchell created and serves as chairman of the annual BLG Awards honouring Canadian university athletes.

He is also past chairman of the Alberta Economic Development Authority, past president of the Calgary Chamber of Commerce and past chairman of the Board of Governors of SAIT.

He has been inducted into the Alberta Sports Hall of Fame, was named Sportsman of the Year in 2007 by the Calgary Booster Club and in 2010 was listed by The Globe and Mail as one of the Power 50 of Canadian sports. His professional and community-based achievements were recognized with an appointment to the Order of Canada in 2004 and in 2007 he was inducted into the Alberta Order of Excellence.



DAVID SAPUNJIS EXECUTIVE COMMITTEE MEMBER

After an outstanding sevenyear playing career with the Red and White, Sapunjis has enjoyed his switch from athlete to businessman.

He is currently the President of Reliance Metals Canada, a company he joined in 2011.

Sapunjis rejoined the Stampeders in 2005 when he was part of a group of local businessmen who purchased the club.

As a player with the Stampeders from 1990–96, Sapunjis — known affectionately by fans and teammates as "Sponge" — was an all-star slotback and was twice named the CFL's Most Outstanding Canadian. He was runner-up as the CFL's Most Outstanding Player in 1995 and remains among the leaders in all Stamps receiving categories. Sapunjis won a Grey Cup in 1992 and was named the game's top Canadian.

A Toronto native, Sapunjis chose to remain in Calgary after concluding his playing career. He is an alumnus of the University of Western Ontario.



ALVIN LIBIN EXECUTIVE COMMITTEE MEMBER

Alvin G. Libin is a native Calgarian with business interests in real estate, oil and gas and financial services. Libin is the President and Chief Executive Officer of Balmon Investments Ltd., a

private management services and investment company. He has a strong commitment to the City of Calgary and to the Province of Alberta and has provided leadership in various volunteer positions.

In 2003, Libin and his wife Mona, through the Alvin and Mona Libin Foundation, established the Libin Cardiovascular Institute of Alberta in partnership with

the University of Calgary and Alberta Health Services. Its mission is to provide world-class cardiovascular health care, education and research for Southern Alberta.

Libin is past Chairman of the Alberta Ingenuity Fund, a foundation created by the Government of Alberta to stimulate and support science and engineering research for the benefit of Albertans. He also serves as director of several corporate and community boards.

Libin is an Officer of the Order of Canada and holds an Honourary Doctors of Law degree from the University of Calgary. He was inducted into the Alberta Order of Excellence in 2004.



JOHN BEAN **EXECUTIVE COMMITTEE MEMBER**

John Bean joined Calgary Sports and Entertainment Corporation (CSEC) in January 2010 in the role of Senior Vice President, Finance and Administration and CFO. Bean was named the Chief

Operating Officer of CSEC in September 2013.

Bean is the National Lacrosse League Governor of the Calgary Roughnecks, Chairman of the NLL Audit and

Finance Committee and a member of the CFL Audit and Finance Committee.

Prior to joining CSEC, Bean, a Chartered Accountant, held a variety of senior executive roles in the oil and gas services industry including Vice President, Finance with CCS Corporation Ltd. and Chief Financial Officer with Hazco Environmental Services Ltd.

Bean enjoys golfing and spending time with his family. He and his wife Rhonda have two teenage children.



MIKE FRANCO SENIOR DIRECTOR, BUSINESS OPERATIONS

Mike Franco enters his second season with the Calgary Stampeders and oversees all of the Stampeders' business operations. He brings a wealth of experience in the sports industry.

having spent more than 20 years with the Calgary Sports and Entertainment Corporation.

Franco began his career with the Calgary Flames in 1996 as a member of the inaugural sales department in Flames history. In 2001, he took on the leadership of the ticket operations and customer service departments for the organization, taking great pride in connecting with season-ticket holders and working with his team to earn renewals. He shifted his focus to growing attendance through tickets sales as Director of Sales in 2003. Franco believes fans don't simply attend games but rather "experience" them and was instrumental in the development of a number of premium experiences for the Calgary Flames. The development and introduction of the Top Shelf Experience, Goal Judge Experience, Captain's suite and most recently the Flames Alumni

Dressing Room Experience were pioneering in the NHL. In 2013, Franco added the management of the Luxury suites at the Scotiabank Saddledome and McMahon Stadium to his responsibilities. Franco also led the season ticket and group sales efforts for Calgary Hitmen, Calgary Roughnecks and, starting in 2012, the Calgary Stampeders

A born-and-raised Calgarian, Franco graduated from the University of Calgary with a degree in Physical Education in 1995. He served as an integral member of the executive committee for the Calgary Flames Charity Golf Classic for more than a decade. He is currently the chair for the Calgary Italian Open with Mark Giordano golf tournament. He is an active volunteer hockey coach and he spent two vears as a board member of the Lake Bonavista Hockey Association.

Franco lives in Calgary with his wife Kathleen. They have two young children - Nicolas and Sofia.



JOHN HUFNAGEL PRESIDENT, GENERAL MANAGER AND EXECUTIVE COMMITTEE MEMBER

CFL · 18 | STAMPS · 17

John Hufnagel was named president and general manager of the Calgary Stampeders on Jan. 27, 2016.

After returning to the Stampeders in 2008, Hufnagel served eight years as head coach and general manager before ceding coaching duties to Dave Dickenson at the conclusion of the 2015 season.

Hufnagel is a two-time winner of Annis Stukus Trophy as the CFL's coach of the year and led the Stampeders to Grey Cup victories in 2008 and 2014. He had a 102–41–1 career mark as a head coach and his winning percentage is best among coaches with at least 100 games on the sidelines.

The Stampeders reached double digits in victories in each of the nine seasons since Hufnagel's return in 2008, had five first-place finishes in the West Division and qualified for the post-season every season.

Hufnagel began his coaching career in 1987 with the Saskatchewan Roughriders as a player/coach. In 1990, he joined the Stampeders as offensive coordinator under Buono. In this role, Hufnagel helped guide the team to three Grey Cup games including a championship in 1992. His innovative offences were explosive under the direction of Doug Flutie, who received the CFL's Most Outstanding Player award three consecutive years (1992-1994) with the Stamps. Hufnagel also developed Jeff Garcia and enabled him to take over from Flutie in 1996. These high-powered offences produced future Hall of Famers such as Terry Vaughn, Rocco Romano, Allen Pitts and Flutie, along with players who received numerous league accolades such as Dave Sapunjis and Vince Danielsen. During Hufnagel's seven seasons with the Stampeders, the team finished first in the West Division six times.

Following his success in the CFL, he went to the Arena Football League as head coach/general manager of the New Jersey Red Dogs. In two seasons, he posted a 17–11 record. Hufnagel joined the Cleveland Browns in 1999 and spent two seasons as the quarterbacks coach. In 2001, he was the quarterbacks coach for the Indianapolis Colts when Peyton Manning completed 62.7 per cent of his passes for 4,131 yards. Hufnagel spent the 2002 season

as quarterbacks coach for the Jacksonville Jaguars. That year, Mark Brunell threw just seven interceptions in 416 pass attempts and his 85.7 quarterback rating was his highest in four years.

Hufnagel spent the 2003 season as quarterbacks coach for the Super Bowl-champion New England Patriots. Under his tutelage, Tom Brady completed 60.2 per cent of his passes for 3,620 yards, 23 touchdowns and 12 interceptions and was named the Super Bowl MVP.

The next season, Hufnagel joined the New York Giants, with whom he spent three seasons as offensive coordinator. In 2004, the Giants scored 60 more points than they had the previous season (303–243). Running back Tiki Barber set a franchise record with 1,518 rushing yards and quarterback Eli Manning started laying a foundation that saw him emerge as the Super Bowl MVP for the 2007 season. In 2005, Barber upped his team record to 1,860 rushing yards and the Giants had the third-highest scoring offence in the NFL.

Hufnagel returned to the Stampeders on Dec. 3, 2007, when he was introduced as head coach/general manager.

Prior to coaching, Hufnagel starred at Penn State University. In his final two seasons as a starter, Hufnagel's record was 21–3. As a junior, he led the Nittany Lions to a 30–6 Cotton Bowl win over Texas and in his final season took his team to the Sugar Bowl. He also finished sixth in Heisman Trophy voting in 1972.

In 1973, he was a 14th-round draft choice of the Denver Broncos. He spent three seasons with the Broncos before starting a 12-year CFL career with the Stampeders (1976–79), Saskatchewan Roughriders (1980–83, 1987) and Winnipeg Blue Bombers (1984–86).

Hufnagel earned a Bachelor of Science degree in marketing from Penn State. John and Sherry reside in Cochrane. He has two daughters, Neely and Lindsey, and a son, Cole.

COACHING STAFF



DAVE DICKENSON HEAD COACH

CFL · 9 | STAMPS · 9

Dickenson returns for his ninth season on the Stampeders coaching staff and second as the team's head coach. He will retain

the role of offensive coordinator, a position he's held for the past six seasons.

In his first season as head coach, Dickenson led the Stamps to a 15-2-1 mark for a franchise single-season record of 31 standings points. With their Western Final win over the BC Lions, the 2016 Stamps became the first team in franchise history to go a combined 10-0 at home in regular-season and playoff action. Dickenson set the league record for most wins by a rookie head coach and was voted the CFL's coach of the year. Calgary scored the most points in the CFL in 2016 and also allowed the fewest.

Under Dickenson's tutelage in 2015, the Stamps offence led the CFL in points with 452, quarterback Bo Levi Mitchell was first in the West Division with 4,551 passing yards and 26 touchdown passes and Eric Rogers led the league with 1,448 receiving yards. The Stamps allowed the fewest sacks in the league, three different tailbacks recorded 100-yard games and five members of the offence earned West Division all-star honours.

In 2014. Dickenson oversaw an offence that led the CFL in points scored, touchdowns, rushing touchdowns, first downs, rushing offence, average gain per pass, fewest interceptions and fewest sacks allowed.

In 2013, Calgary's offence led the league in several categories including points, touchdowns, net offence, net rushing yards and fewest sacks allowed. The Stamps saw three different quarterbacks earn victories as starters and Jon Cornish was named the CFL's Most Outstanding Player and top Canadian.

In 2012, Dickenson's offence ranked in the top two of several categories including first in touchdowns scored and rushing touchdowns and second in points scored, first downs, rushing yards and pass-completion percentage. Cornish led the league in rushing on his way to being named the CFL's Most Outstanding Canadian. The offence also claimed three CFL all-stars in Cornish, offensive lineman Dimitri Tsoumpas and receiver Nik Lewis.

In his first season as offensive coordinator in 2011. Dickenson oversaw a Stamps offence that was tied for second-most points scored with 511. Calgary also had the second-most first downs and finished second in net yards offence and net yards rushing. The offence produced

two CFL all-stars, with Tsoumpas and Lewis earning the honours.

When Dickenson joined the coaching ranks in 2009, he tutored the Stampeders running backs and helped Joffrey Reynolds claim the CFL rushing crown. In 2010, his role expanded as he was named quarterbacks coach, called offensive plays on game days and was heavily involved in game planning.

During the 2010 campaign, the Stamps offence led the CFL in points, total yards, first downs and rushing yards while Stamps guarterback Henry Burris was voted the CFL's Most Outstanding Player.

Dickenson joined the coaching staff after an outstanding 13-year professional playing career. He spent 11 of his 13 seasons in the Canadian Football League, six of those with the Stampeders (1996-2000 and 2008).

A potent combination of intelligence, athletic ability and courage. Dickenson set a number of CFL passing records and was named the league's Most Outstanding Player in 2000 after throwing for 4.636 yards, 36 touchdowns and only six interceptions while guiding the Stampeders to a 12-5-1 record

After spending two seasons in the National Football League - with San Diego in 2001 and with Seattle, Miami and Detroit in 2002 - Dickenson returned to Canada and signed with the BC Lions, where he was reunited with former Stampeders boss Wally Buono. After five seasons with the Leos, including a 2005 campaign in which he established league records for highest completion percentage and quarterback rating in a single season, and an MVP performance in the 2006 Grey Cup, Dickenson returned to Calgary in 2008 for what proved to be his final season.

Dickenson first joined the Stampeders in 1996 after a stellar career at the University of Montana. He was a threetime conference MVP with the Grizzlies and in 1995 led the nation in passing while guiding Montana to the NCAA Division 1-AA national title.

Dickenson, his wife Tammy and children Avery and Cooper live in Calgary year round. His coaching role extends into the off-season as he annually operates the Dickenson Passing Academy to tutor young quarterbacks and receivers.



DEVONE CLAYBROOKS DEFENSIVE COORDINATOR

CFL·6 | STAMPS·6

Claybrooks is going into his sixth season as a member of the Stamps coaching staff and his second as defensive coordinator.

From 2012-15, he served as Calgary's defensive line coach.

In Claybrooks' first season as defensive coordinator, the Stamps surrendered 369 points, the lowest total in the CFL. Calgary also allowed a league-low 5.7 yards per play and 7.3 yards per pass to the opposition in 2016 and was second in turnovers forced (45) and opponents' completion percentage (65.4). The Stamps defence produced five CFL all-stars in 2016 including defensive linemen Charleston Hughes and Micah Johnson and defensive backs Ciante Evans, Tommie Campbell and Jamar Wall.

The Stamps defence was among the league leaders in a number of categories in 2015 including first in points allowed (16.1 per game), rushing touchdowns allowed (four), total touchdowns yielded (22) and average yards allowed per carry (4.6) and was in the top three in sacks, first downs allowed and offensive yards allowed. Defensive linemen Freddie Bishop III (11) and Charleston Hughes (10) both reached double digits in sacks.

The 2014 season saw the Stamps defence tie for first in fewest rushing touchdowns allowed (10) and finish second in passing TDs allowed (20) and fewest points allowed (347). Defensive end Shawn Lemon - who was the team's nominee for Most Outstanding Defensive Player - matched a league record in forced fumbles (eight) and finished in a second-place tie in the CFL with 13 sacks.

The Stamps defence ranked second in the CFL with 43 takeaways and on three separate occasions, Calgary held the opposition to a single-digit point total. Claybrooks won his first Grey Cup in 2014.

In 2013, Claybrooks oversaw a defensive line that finished first in the league in quarterback sacks and featured defensive ends Hughes and Cordarro Law, who finished first and third in the CFL in that category. Hughes was named a CFL all-star and was the West Division nominee for the CFL's Most Outstanding Defensive Player award.

In his first season as a coach in 2012, Claybrooks guided a Stamps D-line that overcame numerous injuries to finish tied for second in the league in guarterback sacks (43) and allowed an average of less than 100 rushing vards per game. Hughes ranked second in the CFL in sacks (11), tied for the league lead in forced fumbles (five) and earned spots on the CFL and CFLPA all-star teams.

Claybrooks spent three seasons as a player with the Stamps and was a member of the Montreal Alouettes for two seasons prior to that. Over his five-year CFL career, Claybrooks played 75 regular-season games and recorded 161 tackles and 14 sacks and recovered two fumbles.

In 2011, Claybrooks played 15 regular-season games and one playoff game for the Stamps. His coaching and leadership skills were evident throughout the season as Claybrooks regularly taught some of the team's young defensive lineman about the game.

Claybrooks started his professional football career by attending Green Bay Packers training camp in 2001 before signing with the Tampa Bay Buccaneers and then the Cleveland Browns. He played for Rhein of NFL Europe in 2002 before returning to Tampa Bay. Claybrooks was a member of the Buccaneers when they won Super Bowl



MARK KILAM SPECIAL TEAMS COORDINATOR

CFL · 13 | STAMPS · 13

Kilam is entering his 13th season with the Stampeders and his eighth as special teams coordinator.

In 2016, the special teams included a record-setting performance by Roy Finch, who set a franchise mark for most punt-return yards in a season. The Stamps led the CFL with an average of 24.3 yards on kickoff returns. Kicker Rene Paredes tied the franchise record with 56 field goals including a league-leading 18 three-pointers from 40 yards or longer. Paredes' season included a streak of 32 consecutive successful field goals and he was named a CFL player of the month for August when he was perfect on all 17 of his field-goal attempts including two games in which he went five-for-five. He was second in the CFL in both points (203) and kickoff average (66.4 yards). Punter Rob Maver averaged a career-best 46.9 yards and was among the league leaders with seven punts that pinned the opposition inside its own 10-yard line. The Stamps' special teams blocked three punts during the season.

In 2015, the special-teams unit was led by Paredes, who made 41 of 47 field goals, 26 converts and seven singles for a West Division-leading total of 156 points. He earned West Division and CFL all-star nods and was the West's finalist for the Most Outstanding Special Teams Player award. Maver was second in the league in punting average (45.7). Special teams chipped in with one touchdown as Adam Berger blocked a punt that was scooped up by Adam Thibault and returned for his first CFL touchdown.

In 2014, Paredes was tops in the CFL with 80 kickoffs for 5,052 yards. The Stamps did not give up a special-teams touchdown all season and the kickoff team led the league in average drive start. Special teams scored three touchdowns. Maver, who was second in the CFL with a punting average of 45.4 yards and in punts inside the 20 with 38, was named a West Division all-star.

The 2013 season produced three CFL all-stars for the Calgary special-teams unit in Paredes, Maver and returner Larry Taylor. Paredes' exceptional season was highlighted by two new league records including longest consecutive field goal streak (39) and field-goal efficiency (94.7 per cent) and he was named the CFL's Most Outstanding Special Teams Player. The Stamps also excelled on coverage, leading the league in net punting and placing second in kickoff coverage.

In 2012, Stamps kickers duo Mayer and Paredes were named CFL all-stars. Maver led the CFL in net punting with a 36.2-yard average while Paredes set a new franchise record and turned in the second-best single-season success rate in CFL history by converting 93.0 per cent of his field-goal attempts. The cover teams led the league in fewest big plays allowed while the Stamps ranked second in the CFL in big plays made by their own return teams.

During the 2011 season, the Stamps' special-teams units produced a CFL all-star in punter Burke Dales and two West Division all-stars in Dales and returner Taylor. Dales led the CFL and established a career best by averaging 47.2 yards per punt. Taylor led the West Division and was second in the CFL with 1,778 combined yards on punt, kickoff and missedfield goal returns.

For a second consecutive season, the Stamps featured a rookie kicker in 2011 as Paredes was signed after a Week 1 injury to Mayer, Including the playoffs, Paredes converted on 38 of 48 field goals including conversions on seven of nine tries from 40 yards or more.

In 2010, Kilam worked with rookie Maver, who won the CFL scoring title and set the all-time Stamps mark for scoring by a rookie with 185 points. Dales was voted to the CFL all-star team and he led the league with a 45.6-yard punting average.

Prior to assuming the special teams coordinator's position, Kilam worked in the dual roles of linebackers coach and strength and conditioning coach during the 2009 season, contributing to a Calgary defence that allowed the fewest points in the West Division.

In 2008, Kilam worked with a defence that allowed the fewest points, touchdowns and points per game in the CFL.

Kilam joined the team in 2005 as strength and conditioning coach and began assisting the defence from the coaches' box on game day at mid-season. The following season, he worked as the defensive quality control coach and assisted with the linebackers. In 2007, he coached the nickel and dime backs and was promoted to linebackers coach during the year.

Kilam has won two Grey Cups - both with the Stampeders in 2008 and 2014.

Before he joined the Stampeders, Kilam coached on the defensive staff of the Southern Alberta All-Star Team in the Provincial Senior Bowl from 2003-05. Kilam also coached on the defensive staff with the Cochrane Cobras (2002-05), who went undefeated and won three provincial high school championships during that time.

Kilam played linebacker for the University of Alberta from 1997-2001 and was a team captain. Kilam graduated with a Bachelor of Physical Education majoring in sport and performance while working at the university's Athlete Training Centre.

Kilam and his wife Andrea have two daughters.

PETE COSTANZA RECEIVERS COACH

CFL • 10 | STAMPS • 10

Costanza is in his 10th season as the Stamps' receivers coach.

In 2016, Costanza guided a deep group that featured five receivers who made at least 40 catches for 500 yards. The receiving corps included Marquay McDaniel, who surpassed the 1,000-yard mark, and CFL rookie of the year DaVaris Daniels, who led the team with nine receiving touchdowns despite not making his season debut until Week 9.

During the 2015 season, Costanza oversaw a group that featured the emergence of league-leading pass-catcher Eric Rogers, who recorded 1,448 yards, 10 touchdowns and one two-point conversion while earning CFL all-star honours. McDaniel also posted a 1,000-yard season and became the CFL's record-setting two-point-convert threat with five.

In 2014, the Stampeders were tops in the CFL with 511 points. Led by McDaniel, who led the team in receiving despite missing six games, the Calgary pass-catchers provided reliable targets and steady hands for first-year starting quarterback Bo Levi Mitchell, who posted a 12–2 record and led the CFL in passer rating.

Injuries also affected the receiver position in 2013, but the unit still finished third in the league in receptions and receiving touchdowns and finished second in pass-completion percentage. McDaniel was named a CFL

all-star and led the team in pass receiving with 1,047 yards and eight touchdowns on 76 catches.

In 2012, Costanza oversaw a unit featuring CFL all-star Nik Lewis, who made a career-high 100 catches and finished fourth in the league in receiving yards with 1,241.

In 2011, Costanza coached a Stamps receiving corps led by Lewis, who was named a CFL all-star and was the team's nominee for Most Outstanding Player.

The 2010 Stampeders receiving corps featured three 1,000-yard pass-catchers in Lewis, Romby Bryant and Ken-Yon Rambo. It was the first time since 2000 the Stamps featured a trio of 1,000-yard receivers.

In 2009, the Stamps were one of the CFL's top passing clubs despite injuries to key members of their receiving corps. In 2008, Rambo broke the 1,000-yard mark for the first time in his professional career and led the CFL in receiving yards.

Prior to joining the Stamps, Costanza was head coach of the Albany Conquest in Arena Football League 2 from 2006–08. In between af2 seasons, Costanza worked as defensive backs coach at Rensselaer Polytechnic Institute.

Costanza also worked with two Arena Football League teams and got his start as receivers coach of the New Jersey Red Dogs in 1997 when John Hufnagel was head coach.

In his free time, Costanza enjoys the local landscape by snowboarding and fly-fishing.



MARC MUELLER RUNNING BACKS COACH

CFL·4 | STAMPS·4

Marc Mueller returns to the Stampeders for a fourth season and his third as running backs coach.

In 2016, the Stamps running back group featured tailback Jerome Messam, who won the CFL rushing title with 1,198 yards and was voted the league's Most Outstanding Canadian. As a team, the Stamps were second in the CFL with 21 rushing touchdowns and with an average gain of 5.3 yards per rush. The blocking work of the Stamps' running backs also helped the team allow a league-low 20 sacks.

In 2015, his first year as running backs coach, three different players — Jon Cornish, Matt Walter and Messam — recorded 100-yard games and the Stamps ranked second in the CFL with 14 rushing touchdowns.

In 2014, his first with the Stampeders, Mueller served as a defensive assistant and worked closely with the linebackers. The Stamps defence ranked second in the CFL with an average of 19.3 points allowed per game and with 43 takeaways.

In 2013, Mueller served as quarterbacks coach for the University of Regina Rams, his alma mater. Under Mueller's guidance, the Rams led Canada West in passing offence with 359.4 yards per game.

The Regina native spent six seasons (2007–2012) at the University of Regina and was the Rams' starting quarterback for three seasons. During his first two years as a starter in 2009 and 2010, Mueller finished first in the conference in completions (176 in 2009, 182 in 2010) and passing yards (2,308 in 2009, 2,437 in 2010) and finished second in touchdown passes (nine in 2009, 14 in 2010).

Mueller suffered a season-ending injury on the second play of the 2011 season and was granted a medical redshirt. He returned as the starter for his final year in 2012.

Mueller left Regina with several school records including career pass-completion percentage (62.1), single-season records in pass attempts (310 in 2009), pass completions (182 in 2010) and pass-completion percentage (67.8 in 2012) and single-game records in most attempted passes (55 in 2012 against Manitoba) and pass-completion percentage (78.4 in 2012 at Saskatchewan).

Mueller was invited to the 2011 CFL Combine and attended training camp with the Edmonton Eskimos that June, seeing playing time at quarterback in one pre-season game.

The business administration major quarterbacked the Sheldon Williams Spartans to the 2006 Saskatchewan 4A high school championship. Mueller is the grandson of CFL Hall of Fame quarterback Ron Lancaster.



RYAN DINWIDDIE **OUARTERBACKS COACH**

CFL·5 | STAMPS·2

Dinwiddie enters his second season as the Stampeders' quarterbacks coach. He joined the Stampeders last year after three years on the staff of the Montreal Alouettes.

In his first year with the Stamps, Dinwiddie worked with starting quarterback Bo Levi Mitchell, who threw for 5,385 yards and a league-leading 32 touchdown passes in earning the CFL's Most Outstanding Player award. Stamps passers threw just 10 interceptions, tied for the lowest total in the CFL, and helped Calgary score a league-best 586 points. Rookie Andrew Buckley served as the Stamps' short-yardage specialist and tied the CFL's single-season record for most rushing touchdowns by a Canadian quarterback with eight.

Dinwiddie served as the Alouettes' co-offensive coordinator and running backs coach in 2015. Under Dinwiddie's tutelage, Montreal led the CFL with 129 rushing first downs and was first

in the East Division with 2,076 rushing yards including 1,059 by league rushing champion Tyrell Sutton.

The Elk Grove, Calif., native joined the Alouettes' staff in 2013 as offensive quality control coach and was named guarterbacks coach prior to the 2014 season. He was promoted to offensive co-ordinator during training camp and helped the Alouettes reach the Eastern Final.

A quarterback, Dinwiddie played five seasons in the CFL including three with the Winnipeg Blue Bombers (2006-08) and two with the Saskatchewan Roughriders (2010-11).

Prior to turning pro, Dinwiddie starred at Boise State where during his senior season he threw for 4,031 yards and 28 touchdowns. He signed with the National Football League's Chicago Bears as an undrafted free agent in 2004 and spent time with Hamburg in NFL Europe before coming to the CFL.

In his free time, Dinwiddie enjoys the outdoors, rafting, camping and perfecting his swing on the golf course.



PAT DELMONACO OFFENSIVE LINE COACH

CFL·8 | STAMPS·4 DelMonaco returns for his fourth

season as the Stampeders' offensive line coach. Additionally, he oversees the club's free-agent tryout camps during the off-season.

In 2016, the Stamps allowed the fewest sacks in the CFL for a third consecutive season under DelMonaco's guidance. Despite the fact that injuries forced the team to use 12 different offensive linemen over the course of the season and that not once after the 11th game of the season was Calgary able to start the same five starters in back-to-back games, the line helped pave the way for an offence that led the league in points scored and a running back - Jerome Messam - that won the league rushing title. Two members of the line — Derek Dennis and Spencer Wilson - were CFL all-stars and Dennis was the league's Most Outstanding Offensive Lineman.

In 2015, DelMonaco's second season with the Stampeders, the club allowed the fewest sacks for a second straight year. Pierre Lavertu and Wilson earned CFL all-star honours.

In 2014, Calgary led the CFL in rushing yards (143.9 yards per game) and fewest sacks allowed (26). The line helped Jon Cornish win a third consecutive rushing title. The Stampeders did not allow a single sack in the 102nd Grey Cup game as Calgary beat Hamilton to win the seventh title in franchise history.

DelMonaco joins the Stamps in 2014 after spending the previous four seasons as the offensive line coach for the Winnipeg Blue Bombers. Under DelMonaco's guidance, members of the Blue Bombers offensive line earned a total of five division all-star honours. DelMonaco joined the Blue Bombers in 2010 after a seven-year stint at Rensselaer Polytechnic Institute.

He previously had stops at Hudson Valley Community College and as a graduate assistant at the University of Illinois. DelMonaco played four seasons at the University of Albany.

DelMonaco and his wife Kelly have two children - Julia and Pasquale III.



COREY MACE DEFENSIVE LINE COACH CFL·2 | STAMPS·2

Mace enters his seventh season in the Stampeders organization and his second as a member of the coaching staff.

In his first season as coach, Mace oversaw a group that included 2016 CFL sack leader Charleston Hughes. As a unit, the Stamps defensive line produced 46 of the Stamps' league-leading 53 sacks. The line was also instrumental in a run defence that allowed the Stamps to tie for league lows in touchdowns allowed (11) and average opponents' gain per rush (4.6 yards). Hughes and defensive tackle Micah Johnson both earned CFL all-star honours.

The Vancouver native joined the Stampeders as a player in 2010. The former defensive tackle recorded 44 tackles and four sacks during his Calgary career. Mace also played six post-season contests for the Stamps including the 2014 Grey Cup, where he recorded a sack to help Calgary defeat Hamilton for the title.

Mace won the Stamps' 2014 Presidents' Ring award as voted by teammates for his contributions on and off the field. He is an active member of the community.

Prior to joining the Stampeders, Mace spent three seasons (2007-09) in the National Football League - playing a total of five games for the Buffalo Bills - and starred at the University of Wyoming.



BRENT MONSON

CFL · 9 | STAMPS · 9

Brent Monson is entering his ninth season as an assistant coach for the Stampeders and his fifth guiding the linebackers for the Red and White.

In 2016, Monson's linebacking corps was part of a Calgary defence that allowed the fewest points in the CFL and yielded opponents a league-low average of 5.7 yards per play. Outside linebacker Deron Mayo led the Stamps with 77 tackles while rookie Alex Singleton emerged as the starter at middle linebacker

In his first season as the linebackers coach, Monson oversaw a 2015 group that helped Calgary rank first in the league in average offensive points allowed (16.1). The Stamps were also in the top half of the league for net yards allowed, rushing yards allowed and passing yards allowed.

Monson served as running backs coach for the previous three seasons.

In 2014, the Stamps running game again led the league in several categories including net rushing yards (2,590), first downs rushing (156) and average yards rushing per game

(143.9). Running back Jon Cornish led the CFL in rushing for a third straight season. The Stamps' 2014 championship was Monson's first Grev Cup victory.

In 2013, the Stamps led the CFL in several rushing categories including most first downs (160), most net yards (2,547), highest average per-game yardage (141.5) and highest average gain per rush (6.2). Cornish finished the season as the CFL leader in touchdowns (14) and rushing yards (1,813), breaking his own record for rushing yards in a single season by a Canadian running back and reaching the fourth-best single-season total in CFL history. Cornish was named the 2013 Most Outstanding Player and Most Outstanding Canadian.

In 2012, during his first season overseeing the running backs, the Stamps led the CFL in rushing touchdowns with 20 and were second in the league with 2,088 rushing yards. Cornish led the CFL in rushing with 1,457 yards and was named the CFL's Most Outstanding Canadian.

In 2011, Monson was Calgary's defensive line and strength and conditioning coach. He was the team's linebackers and strength and conditioning coach in 2009 and 2010.

Monson is a graduate of McMaster University.



KAHLIL CARTER DEFENSIVE BACKS COACH

CFL·3 | STAMPS·3

Carter enters his third season as the Stamps' defensive backs coach.

The Stamps defensive back group produced three CFL all-stars in 2016 including halfback Jamar Wall as well as cornerbacks Tommie Campbell and Ciante Evans. Calgary allowed a league low of 7.3 yards per pass attempt and the opposition's 65.4-per cent completion rate was the second-lowest figure in the CFL. The defensive backs were part of a Stamps defence that allowed the fewest points in the CFI

In 2015, he oversaw a corps that helped limit opposing offences to a 22 passing touchdowns, tied for a league low, and was second in the CFL in total passing yards allowed.

Carter previously coached at various levels and leagues including arena football, high school, college and professional. The Washington, D.C., native is also a former CFL player as he was a defensive back for four seasons for the Toronto Argonauts and Montreal Alouettes.

Carter spent the 2012 and 2013 seasons as defensive backs coach at Drake University. His previous college coaching experience came in 2010 when he served as linebackers and secondary coach at Graceland University.

In 2014, he was a coach for the Blacktips in the Fall Experimental Football League, a development league for the NFL. Carter was defensive coordinator for the Trenton Steel of the Southern Indoor Football League in the spring of 2011 and coached defensive backs at Valley High School in West Des Moines, lowa, in the fall of the same year, helping the school win a state championship. He returned to Valley in 2014.

Carter's coaching career began while he was still an active CFL player as he assisted the coaching staff of arena football's Arkansas Twisters in 2007. He was also a player/coach with the AFI's Iowa Barnstormers in 2010

He played with the Argos as a defensive back from 2005-07 and recorded 68 tackles, 10 special-teams tackles, one sack and eight interceptions in 31 games.

He played four games for the Montreal Alouettes in 2008 and had seven tackles and two interceptions. He had three interception returns for touchdown and one fumble-recovery return for a touchdown during his CFL career.

The rest of Carter's professional career was spent primarily in the Arena Football League including a stint with the Toronto Phantoms in 2002. He signed with NFL's Buffalo Bills in 2004 and was assigned to the Scottish Claymores of NFL Europe.

Carter played the first three years of his collegiate career at the University of Arkansas before transferring to Southern Arkansas for his senior season

FOOTBALL OPERATIONS



MICHAEL PETRIE ASSISTANT GENERAL MANAGER. DIRECTOR OF FOOTBALL OPERATIONS

CFL · 10 | STAMPS · 10

Petrie is in his 10th season with the Stampeders and his seventh as assistant general manager/director of football operations.

He works closely with general manager John Hufnagel on the club's general football operations and football-related strategic planning. He is responsible for management of the salary cap, all football budgets and expenditures. He is also heavily involved with the player personnel department, contract negotiations, selection of players for the CFL Draft and the Stampeders' off-annual season minicamp. Petrie also oversees day-to-day activities of the football administration, athletic therapy, equipment, video and football communications departments.

In 2010. Petrie was director, football operations and, during his first two seasons with the club, he served as director of community and media relations. During that time, Petrie handled a number of football-operations duties. He also was in charge of the club's media relations, community programs and relationship with amateur football in Calgary.

Prior to joining the Stamps in December of 2007, he worked for 12 years as a sportswriter in Calgary, Winnipeg and Saskatoon. During his eight years at the Calgary Herald, he was assigned as the Stamps beat writer. He covered nine Grey Cups, two Olympic Games and several other sports, including the National Hockey League, National Football League and Major League Baseball.

Petrie grew up in Saskatchewan - as a Stampeders fan - and has a sociology degree from the University of Saskatchewan.



BRENDAN MAHONEY DIRECTOR OF CANADIAN SCOUTING

CFL · 11 | STAMPS · 11

Mahoney enters his 11th season with the Stampeders personnel department and his second as the Director of Canadian

Scouting. He previously served as Canadian scout and assistant director of football operations.

Hailing from nearby Cochrane, Mahoney joined the club during the 2005 season as a member of the practice roster. His scouting career began in 2007 as an intern in the personnel department. Much of Mahoney's work is focused on identifying and evaluating non-import YouthSports and NCAA players in preparation for the Canadian Draft, He has enhanced the club's draft preparations by advancing the technology of the Stamps' centralized scouting information system. Other duties include scouting NFL training camps and pre-season games while also organizing the Stampeders' free-agent camps.

He was a four-year starter at Simon Fraser University and a CIS all-Canadian at wide receiver. In 2003, he set a Canada West playoff record when he caught 11 passes for 294 yards and five touchdowns against Regina.



COLE HUFNAGEL

CFL·2 | STAMPS·2

Hufnagel is in his second season as the Stamps' director of U.S. scouting.

He previously spent nine seasons with the National Football League's New York Jets. He was a video intern when he first joined the Jets in 2006 before earning a full-time position in 2007 as a pro personnel assistant. In 2011, he became a pro scout and was promoted to college area scout after the 2012 NFL Draft, evaluating college prospects in the Western United States.

Hufnagel graduated from Kent State with a bachelor's degree in business marketing and a minor in sports management. He was born in Calgary during the days when his dad, John, was a CFL quarterback.



KYLE CARSON SCOUT/FOOTBALL OPERATIONS COORDINATOR

CFL · 6 | STAMPS · 6

Carson enters his sixth season with the Stampeders and his second as scout and football operations coordinator.

In his current role, Carson assists the Canadian Scouting Director with the club's preparation for the CFL draft and is involved in the club's American scouting of the NFL. AFL and

NCAA. He also plays a role in the recruitment and organization of the Stamps' free-agent and mini-camp during the off-season. He joined the organization as an intern in 2012 and later served as football operations and scouting assistant.

Carson attended the University of Calgary and played football for the Dinos in 2007 and 2008. He also was a member of the Victoria Rebels junior football team in 2009 and 2010. Carson was born in Edmonton and played high school football in the U.S. after moving to Tennessee.



GEORGE HOPKINS EQUIPMENT MANAGER

CFL · 46 | STAMPS · 46

Entering his 46th season, Hopkins has worked 781 regular-season games, 42 playoff contests and 10 Grey Cups with the Red and

White. He was added to the Stampeders Wall of Fame in the Builders' category in 2014.

Hopkins' foremost responsibility is the safety of players by fitting each team member with a customized array of equipment designed to provide maximum protection for each athlete. He orders and issues all equipment—everything from chewing gum to shoes and cleats—and also coordinates the transport of the club's equipment to and from each road site.

Each off-season, Hopkins and Edmonton Eskimos equipment manager Dwayne Mandrusiak have coordinated an equipment inspection program for amateur football in the province. Run under the auspices of Football Alberta, Hopkins and Mandrusiak visually inspect equipment and give recommendations on storing, cleaning, reconditioning

and disposal to Peewee, Bantam, Midget and high school teams. Hopkins also sits on the board of directors for the Calgary and Area Midget Football Association.

In 1995, Hopkins was honoured at the Stamps' annual dinner as the recipient of the Art Evans Memorial Award for perseverance, contribution and dedication to the football club.

Hopkins stays informed on the latest football equipment by attending the annual AFCA Convention and meeting with suppliers and distributors. A graduate of the Mount Royal College (now University) Business Administration Program, Hopkins also worked as assistant press chief at Canada Olympic Park for the 1988 Calgary Olympic Winter Games.

In 2012, Hopkins missed a two-game eastern road trip following surgery for a torn rotator cuff. Hopkins had previously only missed one game during his 40 years with the team — when his wife Cathy delivered their first child in 1992, daughter Jorde. In 1996, Jorde welcomed the birth of a baby brother, Hunter. Hopkins is a native Calgarian.



ROSS FOLAN DIRECTOR. VIDEO OPERATIONS/COORDINATOR, IT

CFL · 25 | STAMPS · 25

Returning for his 14th consecutive season and 25th overall with the Stampeders, Folan oversees the team's video

department. He and his staff are responsible for producing and editing all game and practice footage for the football operations department using the DVSport system. In addition to his in-season duties, Folan and his staff also compile all video requirements for the CFL draft.

Folan and his staff work closely with amateur football in the Calgary area. The video department films all local high

school and midget games and provides assistance to the junior Calgary Colts and the University of Calgary Dinos.

Folan joined the Stampeders in 1991 and two years later became responsible for providing the coaching and player personnel staffs with their video and technology. In between stints with the Stamps, Folan attended Utah State University while working for their football and athletic programs.

A native Calgarian, Folan graduated from Dr. E.P. Scarlett high school in 1992. He also played football in high school and for the Calgary Colts. He lives in Calgary year-round.



GEOFF CRANE Football Administration Director



RODD SAWATZKY Chaplain



JOSH TERMEER Head Athletic Therapist



STEPHEN WADY Assistant Athletic Therapist



BRAD HUGHES Therapy Assistant



TAYLOR ALTILIO Strength and Conditioning Coordinator



GORD TAILLEFER Assistant Equipment Manager



ROBBIE BRILZ Equipment Assistant



MATT MALONE Equipment Assistant



BRUCE McCABE Video Assistant



JOSH BURTON Video Assistant





Regular season: 71 (17 with Cgy. in 2016, 18 with Cgy. in 2015, 18 with Cgy. in 2014, 16 with BC in 2013, 2 with BC in 2012)

Playoffs: 5 (1 with Cgy. in 2016, 2 with Cgy. in 2015, 1 with Cgy. in 2014, 1 with BC in 2013)

Grey Cup: 2 (with Cgy. in 2014 and 2016)

Grey Cup wins: 1 (with Cgy. in 2014)

ACQUIRED

Signed as a free agent on Feb. 12, 2014.

PRO PATH

Bell signed with the BC Lions on May 22, 2012, and spent two seasons with the CFL club. Bell signed with the National Football League's San Diego Chargers on Apr. 28, 2008, and he was released at the end of training camp. He joined the Denver Broncos' practice roster on Sept. 24, 2008, and he was added to the active roster on Oct. 27, 2008. Bell signed with the Green Bay Packers on Nov. 23, 2009. He has played 13 career NFL games — nine with the Broncos and four with the Packers

2016

(Calgary) Bell started 17 games at safety and had 35 tackles, seven knockdowns and two fumble recoveries. He began the season on the one-game injury list. Bell started the Western Final and recorded two tackles and also started the Grey Cup, picking up three tackles and a forced fumble.

NOTABLE

- First CFL game:
- July 14, 2012, at Saskatchewan
- · First interception:
- Aug. 22, 2013, at Montreal
- West Division all-star: 2015
- In the NFL: 13 career games (nine with Denver in 2008 and four with Green Bay in 2009)

BELL JOSHUA

11 DEFENSIVE BACK INTERNATIONAL

College: Baylor HT: 6.00 WT: 180

Born: Jan. 8, 1985 Birthplace: Los Angeles, CA

Calgary: 4th Season CFL: 6th Season

CAREER STATISTICS (REGULAR SEASON)

DEFE	NSIVE	TACKL	TACKLES				INTERCEPTIONS					FUMBLE RECOVERIES				
YEAR	TEAM	TKL	STT	SK	TFL	INT	YDS	LG	TD	KD	FF	FR	YDS	LG	TD	
2012	BC	1	4	0	0	0	0	0	0	0	0	0	0	0	0	
2013	BC	45	4	0	4	1	0	0	0	4	0	0	0	0	0	
2014	Cgy.	56	2	0	3	2	43	43	0	0	1	0	0	0	0	
2015	Cgy.	47	6	0	2	1	0	8	0	4	0	1	8	0	0	
2016	Cgy.	35	0	0	0	0	0	0	0	7	0	2	0	0	0	
CAREE	R	19/	16	n	a	1/1	13	13	n	15	1	2	Ω	n	n	



COLLEGE

Bell played four seasons at Baylor (2004-07) and played a total of 46 games. As a senior, he recorded 61 total tackles and broke up 10 passes. For his career, he had 93 tackles, one forced fumble and one fumble recovery.

PERSONAL

Bell attended Skyline High School in Dallas and was a first-team all-district player as a senior in 2002. He also ran track in high school. He was a chemistry major at Baylor.



BERGMAN SHANE

60 OFFENSIVE LINEMAN

College: Western HT: 6.07 WT: 335
Born: Feb. 9, 1990 Birthplace: Teeterville, ON
Calgary: 5th Season
CFL: 5th Season

GAMES PLAYED THROUGH 2016

Regular season: 46 (15 with Cgy. in 2016, 16 with Cgy. in 2015, 14 with Cgy. in 2014, 1 with Cgy. in 2013) Playoffs: 3 (1 with Cgy. in 2016, 1 with Cgy. in 2015, 1 with Cgy. in 2014) Grey Cup: 2 (with Cgy. in 2014 and 2016)

Grey Cup wins: 1 (with Cgy. in 2014)

ACOUIRED

Selected in the sixth round (48th overall) of the 2013 CFL draft and signed on May 21, 2013.

2016

(Calgary) Bergman started 15 regularseason games, the Western Final and Grey Cup at left guard. He was on the one-game injury list for Games 12 and 17 and the reserve list for Game 18.

NOTABLE

 First CFL game: Nov. 1, 2013, at BC

COLLEGE

In 2012, Bergman was part of a Mustangs offensive line that helped Western lead the CIS with 289.1 rushing yards per game. Western running back Garret Sanvido led the country in 2012 with 1,001 rushing yards and the Mustangs were third in total offence with 40.9 points and 535.1 yards per contest. Bergman played six regular-season games and one playoff contest for the Mustangs in the 2012 season.

PERSONAL

Bergman played at Waterford District High School in Norfolk, Ont., and helped the Wolves win a league championship in 2009.





BOYKIN JARRETT

Q1 RECEIVER

College: Virginia Tech HT: 6.02 WT: 220 Born: Nov. 4, 1989 Birthplace: Chattanooga, TN Calgary: 2nd Season CFL: 2nd Season

ACOUIRED

Signed as a free agent on Nov. 10, 2016.

PRO PATH

Boykin signed with the National Football League's Jacksonville Jaguars as an undrafted free agent on May 4, 2012. After being released, he signed with Green Bay on May 14, 2012, and spent three seasons with the Packers, playing 39 games and making 57 catches for 731 yards and three touchdowns. He attended training camp with the Carolina Panthers in 2015 and signed with the Buffalo Bills on Jan. 12, 2016.

2016

(Calgary) Boykin was signed on Nov. 10 and was on the Stamps practice roster for both the Western Final and the Grey Cup.

COLLEGE

Boykin played four seasons (2008-11) at Virginia Tech and played 54 games including 45 starts. He made 184 catches for 2,884 yards and 18 touchdowns. Upon graduation, he was the Hokies' all-time leader in both catches and receiving yards.

PERSONAL

Boykin was first-team all-state as a senior at Butler High School in Matthews. N.C., after making 60 catches for 1,252 yards and 17 touchdowns. He also had 276 rushing yards and eight more majors.





Regular season: 7 (7 with Cgy. in 2016) Playoffs: 1 (1 with Cgy. in 2016) Grey Cup: 1 (with Cgy. in 2016) Grey Cup wins: 0

ACQUIRED

Selected in the second round (15th overall) in the 2016 CFL draft and signed on May 17, 2016.

2016

(Calgary) Brescacin played seven games and had four catches for 51 yards. He also played in the Western Final and Grey Cup. He spent the rest of the season on the reserve list and the one-game injury list.

NOTABLE

- First CFL game: July 1, 2016, vs Winnipeg
- First CFL catch: July 8, 2016, at Ottawa

COLLEGE

Brescacin played four seasons (2012-15) at Northern Illinois and had 99 catches for 1,467 yards and 13 touchdowns over his career. He earned the Fran Cahill Award in his final year, given to the Huskies receiver who displays leadership, competitive spirit, hard work and loyalty. In 2014, he shared the team lead in touchdown catches with six and had 31 catches for 445 yards. He had career highs of 33 receptions and 499 yards in 2013.

PERSONAL

Brescacin set numerous records at Culver Academy in Indiana including most receptions (44), receiving yards (697) and touchdown catches (12) in a season as well as career marks of 70 receptions, 1,314 yards and 19 touchdowns.

BRESCACIN JUWAN

R P RECEIVER

College: Northern Illinois HT: 6.03 WT: 223 Born: Jan. 10, 1993 Birthplace: Mississauga, ON Calgary: 2nd Season CFL: 2nd Season

CAREER STATISTICS (REGULAR SEASON)

RECEIVI	NG					
YEAR	TEAM	REC	YDS	AVG	LG	TD
2016	Cgy.	4	51	12.8	25	0
CAREER		4	51	12.8	25	0





Regular season: 18 (18 with Cgy. in

Playoffs: 1 (1 with Cgy. in 2016) Grey Cup: 1 (with Cgy. in 2016) Grey Cup wins: 0

ACOUIRED

Signed Jan. 6, 2016. Buckley was selected in the seventh round (62nd overall) of the 2015 CFL draft and he originally signed with the Stampeders on May 25, 2015.

2016

(Calgary) Buckley played all 18 games and was used in short-yardage situations, recording 49 yards on 27 carries and eight touchdowns. He scored his first CFL touchdown on a one-yard plunge in the Stamps' home-opener on Canada Day against Winnipeg. On Oct. 21, he scored his eighth rushing touchdown of the season, tying a single-season CFL record for most rushing touchdowns by a Canadian quarterback (Russ Jackson did it in 1962). Buckley also played in the Western Final and the Grey Cup where he scored a touchdown. He was the first Canadian quarterback to score a touchdown in a Grey Cup since Ottawa's Russ Jackson in 1968.

NOTABLE

- First CFL game: June 25, 2016, at BC
- First CFL touchdown run:
 July 1, 2016, vs Winnipeg
- Milestone: Tied CFL record for most rushing TDs by a Canadian quarterback with 8 on Oct. 21, 2016 (Russ Jackson in 1962)
- Milestone: First Canadian quarterback to score a touchdown in a Grey Cup (2016) since Russ Jackson in 1968

COLLEGE

In 2015, Buckley won his second consecutive Hec Crighton Trophy as the top player in Canadian university football. He led the Dinos to an 8-0 record while setting a CIS single-season record with 3,162 passing

BUCKLEY ANDREW

15 QUARTERBACK NATIONAL

College: Calgary HT: 6.00 WT: 205 Born: Aug. 20, 1993 Birthplace: Calgary, AB

Calgary: 2nd Season CFL: 2nd Season

CAREER STATISTICS (REGULAR SEASON)

PASSING									
YEAR	TEAM	COM	ATT	PCT	YDS	LG	TD	INT	RATING
2016	Cgy.	1	2	50.0	13	13	0	0	70.8
CAREER		1	2	50.0	13	13	0	0	70.8
RUSHING									
YEAR	TEAM		CAR	YD	S	AVG		LG	TD
2016	Cgy.		27	49		1.8		6	8
CAREER			27	49		1.8		6	8



yards. He also established a Canada West conference record by completing 72 per cent of his passes. Buckley threw for 19 touchdowns and just one interception and added 33 carries for 256 yards and three scores. In addition to winning a second consecutive Hec Crighton Trophy, Buckley was named an Academic All-Canadian. In 2014, Buckley helped the U of C become the first team in Canada West history to break the 5,000-yard mark in total offence. He had a 64.3 completion percentage, 2,175 passing yards and 18 touchdowns while throwing only four interceptions. Buckley also finished fifth in Canada West rushing with 510 yards, the most of any quarterback in the country. His 10 rushing touchdowns

put him second among all CIS players. He became the Dinos starter in Week 1 of the 2013 season and led the U of C to an 8-0 regular-season record while earning first-team Canada West all-star honours. He served as backup to Eric Dzwilewski in his first two seasons (2011-12) with the Dinos.

PERSONAL

Buckley attended training camp with the Stampeders in 2014 as part of the CFL's CIS quarterback development program. He played for ex-Stamp Tom Spoletini at Calgary's Rundle College before joining the Dinos. His father Richard played for the Dinos in the 1970s.



Regular season: **69** (17 with Cgy. in **2016**, 13 with Cgy. in **2015**, 5 with Edm. in 2014, 16 with Edm. in 2013, 18 with Edm. in 2012)

Playoffs: 2 (1 with Cgy. in 2016, 1 with Edm. in 2012)

Grey Cup: 1 (with Cgy. in 2016) Grey Cup wins: 0

ACOUIRED

Signed as a free agent on Apr. 10, 2015.

PRO PATH

Burnett was signed to Edmonton's practice roster on Oct. 7, 2011, and played 39 games with the Eskimos from 2012-14. Burnett was selected by the Pittsburgh Steelers in the fifth round (168th overall) of the 2009 National Football League draft. He played 15 games for the Steelers in 2009 and later signed with the New York Giants. Burnett signed with the Arena Football League's Jacksonville Sharks on Sept. 26, 2011.

2016

(Calgary) Burnett started 17 games and had 40 tackles including three tackles for loss. He also had two sacks, two forced fumbles, a fumble recovery, three knockdowns and an interception that he returned 34 yards for a touchdown. He was on the reserve list for Game 17. Burnett started the Western Final and registered two tackles including a tackle for loss. He also started in the Grey Cup and had three tackles including a tackle for loss of eight yards and a fumble recovery.

NOTABLE

- First CFL game: June 30, 2012, vs Toronto
- First CFL interception: July 13, 2012, vs Winnipeq
- First pick-six: July 20, 2012, at BC
- Leader: Led CFL with six interceptions in 2012
- West Division all-star: 2012
- CFL all-star: 2012
- Honoured: CFL's defensive

BURNETT JOE

24 DEFENSIVE BACK INTERNATIONAL

College: Central Florida HT: 5.10 WT: 180 Born: Nov. 28, 1986 Birthplace: Eustis, FL Calgary: 3rd Season CFL: 6th Season

CAREER STATISTICS (REGULAR SEASON)

DEFE	NSIVE	TACKL	LES			INTE	INTERCEPTIONS					FUMBLE RECOVERIES					
YEAR	TEAM	TKL	STT	SK	TFL	INT	YDS	LG	TD	KD	FF	FR	YDS	LG	TD		
2012	Edm.	47	3	0	2	6	167	108	2	7	0	1	44	44	1		
2013	Edm.	57	0	0	3	1	56	0	0	1	1	0	0	0	0		
2014	Edm.	18	0	0	0	1	32	0	0	3	0	0	0	0	0		
2015	Cgy.	25	0	0	3	2	-8	0	0	8	0	1	0	0	0		
2016	Cgy.	40	0	2	3	1	34	34	1	3	2	1	9	9	0		
CARFE	R	187	3	2	11	11	281	108	3	22	3	3	53	44	1		



player of the week for Week 4 of the 2012 season

 Honoured: CFL's special teams player of the week for Week 10 of the 2013 season

COLLEGE

Burnett played four seasons at Central Florida (2005-08) and led the Knights to a pair of bowl appearances. As a senior, he was a first-team Conference USA all-star at three different positions—defensive back, kick returner and punt returner. Burnett earned eight conference all-star honours in four years including the punt-returner berth every season. He was also the conference's special teams player of the year. He graduated as Central Florida's and Conference USA's all-

time leader with 1,304 career puntreturn yards. Burnett also set a school record with 16 career interceptions. He played in 49 games with the Knights including 46 starts and he made 221 career tackles including 12 tackles for loss. Burnett returned 96 punts for 1,304 yards and three touchdowns and returned 26 kickoffs for 745 yards and two scores.

PERSONAL

Burnett was a standout in football, basketball and track at Eustis High School in Florida. He earned four letters in football and was a first-team all-star selection. He has a degree in Criminal Justice.



BUSH JARRETT

B DEFENSIVE BACK INTERNATIONAL

College: Utah State HT: 6.00 WT: 199 Born: May 21, 1984 Birthplace: Vacaville, CA

Calgary: 2nd Season CFL: 2nd Season

ACOUIRED

Signed as a free agent on Nov. 10, 2016.

PRO PATH

Bush signed with the National Football League's Carolina Panthers as an undrafted free agent on May 5, 2006. He was waived after training camp and signed with the Green Bay Packers on Sept. 3, 2006. Bush played 137 games over nine seasons (2006-14) with the Packers and recorded 179 tackles, four interceptions, 1.5 sacks and two forced fumbles.

2016

(Calgary) Bush signed with the Stamps on Nov. 10 and was on the practice roster for the Western Final and Grey Cup.


COLLEGE

Bush played in 22 games during two seasons at Utah State and made 13 starts. He earned all-Western Athletic Conference honours in 2005. Bush started his collegiate career at American River (Calif.) Junior College.

PERSONAL

Bush was a member of the football, track and wrestling teams at Will C. Wood High School in Vacaville, Calif. He played both receiver and defensive back in football and earned all-county honours.





Regular season: 18 (18 with Cgy. in

Playoffs: 1 (1 with Cgy. in 2016) Grey Cup: 1 (with Cgy. in 2016) Grey Cup wins: 0

ACOUIRED

Signed as a free agent on May 3, 2016.

PRO PATH

Campbell was selected in the seventh round (251st overall) by the Tennessee Titans in the 2011 National Football League draft. He played 37 games over three seasons (2011-13) with the Titans and recorded 29 tackles. Campbell signed with Jacksonville on Oct. 29, 2014, and he appeared in seven games for the Jaguars, notching eight tackles and one forced fumble. He was released on Aug. 29, 2015.

2016

(Calgary) Campbell started all 18 games and had 71 defensive tackles including a tackle for loss, one special-teams tackle, three interceptions and nine knockdowns. He added four punt returns for 21 yards. Campbell started the Western Final and had one tackle and also started in the Grey Cup, picking up two tackles and a forced fumble. He was named a West Division all-star and CFL all-star.

NOTABLE

- · First CFL game: June 25, 2016, at BC
- · First CFL interception: July 8, 2016, at Ottawa
- West Division all-star: 2016
- CFL all-star: 2016

COLLEGE

Campbell completed his collegiate career with one season (2010) at California University of Pennsylvania. In 12 games including four starts at cornerback for the Vulcans, he had 29 tackles and two interceptions and was invited to take part in the Division

CAMPBELL TOMMIE

75 DEFENSIVE BACK

College: California (Pennsylvania) HT: 6.03 WT: 203 Born: Sept. 19, 1987 Birthplace: Aliquippa, PA

Calgary: 2nd Season CFL: 2nd Season

CAREER STATISTICS (REGULAR SEASON)

DEFENSIVE TACKLES						INTE	RCEPTI	ONS			FUMBLE RECOVERIES					
YEAR	TEAM	TKL	STT	SK	TFL	INT	YDS	LG	TD	KD	FF	FR	YDS	LG	TD	
2016	Cgy.	71	1	0	1	3	42	38	0	9	0	0	0	0	0	
CAREE	R	71	1	0	1	3	42	38	0	9	0	0	0	0	0	



Il Cactus Bowl. Campbell spent two seasons (2005-06) at the University of Pittsburgh, playing in 22 games and making six starts. He then transferred to Edinboro for his junior season (2007) and had 27 tackles and one sack in eight games for the Fighting Scots.

PERSONAL

Campbell returned to university for his senior season after a two-year absence during which he worked at the Pittsburgh International Airport. He was a three-sport star (football, basketball and track) at Aliquippa High School.



CARON PIERRE-LUC

LONG SNAPPER NATIONAL

College: Laval HT: 6.02 WT: 237 Born: Aug. 26, 1993 Birthplace: Laval, QC Calgary: 2nd Season

CFL: 2nd Season

GAMES PLAYED THROUGH 2016

Regular season: 18 (18 with Cgy. in 2016)

Playoffs: 1 (with Cgy. in 2016) Grey Cup: 1 (with Cgy. in 2016) Grey Cup wins: 0

ACQUIRED

Selected in the fifth round (42nd overall) in the 2016 CFL draft and signed on May 23, 2016.

2016

(Calgary) Caron played all 18 games as the team's long snapper and had one defensive tackle and three specialteams tackles. He also played in the Western Final and recorded a specialteams tackle in the Grey Cup.

NOTABLE

· First CFL game: June 25, 2016 at BC

COLLEGE

Caron was a linebacker and four-year first-string long snapper for Laval. In 2015, he had 7.5 tackles and was a key part of a Laval special-teams unit that led the Quebec conference in fieldgoal percentage and was second in punting average.

PERSONAL

Prior to going to Laval, Caron played football at Kent School in Connecticut.





Regular season: 164 (18 with Cgy. in 2016, 18 with Cgy. in 2015, 17 with Cgy. in 2014, 16 with Cgy. in 2013, 18 with Cgy. in 2012, 14 with Cgy. in 2011, 18 with Cgy. in 2010, 17 with Cgy. in 2009, 10 with Cgy. in 2008, 18 with Calgary in 2007)

Playoffs: 11 (1 with Cgy. in 2016, 2 with Cgy. in 2015, 1 with Cgy. in 2014, 1 with Cgy. in 2014, 1 with Cgy. in 2013, 2 with Cgy. in 2012, 1 with Cgy. in 2010, 2 with Cgy. in 2009, 1 with Cgy. in 2007) Grey Cup: 3 (with Cgy. in 2012, 2014 and 2016)

Grey Cup wins: 2 (with Cgy. in 2008 and 2014)

ACOUIRED

Signed as a free agent on Apr. 30, 2007.

2016

(Calgary) Cote started 18 games and had 12 catches for 99 yards and two touchdowns, eight rushes for 28 yards and one kickoff return for 16 yards. He also had a two-point convert catch and six special-teams tackles. Cote started in the Western Final and had five carries for 27 yards, one catch for 13 yards and a special-teams tackle. He also started in the Grey Cup. He played his 150th career game on July 21 and recorded his 100th career catch on a touchdown at BC on Aug. 19.

NOTABLE

- First CFL game: June 30, 2007, vs Hamilton
- First touchdown: June 30, 2007, vs Hamilton
- Honoured: CFL's top Canadian for Week 1 in 2007
- Leader: Led Stamps with 19 special-teams tackles in 2009
- Presidents' Ring winner: 2013, 2015
- Herm Harrison Award winner (community service): 2013
- Milestone: Played 100th CFL game July 26, 2013, at Winnipeg

COTE ROB

26 RUNNING BACK

Junior: Victoria Rebels HT: 6.01 WT: 229 Born: July 5, 1986 Birthplace: Calgary, AB Calgary: 11th Season CFL: 11th Season

CAREER STATISTICS (REGULAR SEASON)

RUSH	ING				RECEIVING						
YEAR	TEAM	CAR	YDS	AVG	LG	TD	REC	YDS	AVG	LG	TD
2007	Cgy.	2	3	1.5	3	0	11	112	10.2	21	2
2008	Cgy.	0	0	0	0	0	2	23	11.5	19	0
2009	Cgy.	4	20	5	10	0	7	99	14.1	28	2
2010	Cgy.	3	11	3.7	6	0	11	111	10.1	20	2
2011	Cgy.	0	0	0	0	0	15	171	11.4	41	0
2012	Cgy.	0	0	0	0	0	17	184	10.8	26	2
2013	Cgy.	3	5	1.7	3	0	8	75	9.4	22	- 1
2014	Cgy.	7	31	4.4	11	0	11	96	8.7	29	- 1
2015	Cgy.	0	0	0	0	0	12	138	11.5	26	0
2016	Cgy.	8	28	3.5	11	0	12	99	8.3	14	2
CAREE	R	27	98	3.6	11	0	106	1,108	10.5	41	12



JUNIOR

Following his time at Cochrane High School, Cote played for the Victoria Rebels of the British Columbia Football Conference. In his two seasons, he amassed 49 carries for 407 yards, 90 receptions for 1,698 yards and 20 touchdowns. He also added 12 tackles, one fumble recovery and one pass completion for 17 yards. He was the Rebels' MVP for both seasons.

PERSONAL

Cote is very active in the community. He is the player representative for Hospice Calgary and takes part in the Hike for Hospice every year. Cote grew up in Cochrane, playing for the Cochrane High School Cobras. He was a Rockyview Football all-star from 2001 to 2003 and the league MVP in 2003. He completed his bachelor of commerce degree with a major in operations management from the University of Calgary in 2010.



Regular season: 11 (11 with Cgy. in 2016)

Playoffs: 1 (1 with Cgy. in 2016) Grey Cup: 1 (with Cgy. in 2016) Grey Cup wins: 0

ACQUIRED

Signed as a free agent on May 9, 2016.

PRO PATH

Daniels signed with the National Football League's Minnesota Vikings as an undrafted free agent on May 2, 2015, and he was claimed by the New England Patriots on Sept. 1, 2015. Daniels attended the Philadelphia Eagles' minicamp in 2016.

2016

(Calgary) Daniels started 11 games and was second on the team with 885 yards and nine touchdowns on 51 catches. He added two carries for 34 yards, two two-point conversions and a blocked punt. Daniels started the Western Final and had four catches for 107 yards and a touchdown. He also started in the Grey Cup and made seven catches for 89 yards and added two carries for 33 yards and a touchdown. He scored his first CFL touchdown on Aug. 28 against Hamilton as he hauled in a 76-yarder from Bo Levi Mitchell. Daniels began the season on the practice roster and first got in the lineup on Aug. 19 at BC. Daniels was named the CFL's Most Outstanding Rookie.

NOTABLE

- First CFL game/start: Aug. 19, 2016, at BC
- First CFL touchdown: Aug. 28, 2016, vs Ham (76 yards)
- Honoured:
- CFL's Most Outstanding Rookie in 2016

COLLEGE

Daniels played three seasons (2011-13) at Notre Dame. In 2013, he was second on the Fighting Irish with 46 receptions for 720 yards and seven touchdowns.

DANIELS DAVARIS

89 RECEIVER INTERNATIONAL

College: Notre Dame HT: 6.01 WT: 207
Born: Dec. 18, 1992 Birthplace: Vernon Hills, IL

Calgary: 2nd Season CFL: 2nd Season

CAREER STATISTICS (REGULAR SEASON)

RECEIVI	NG					
YEAR	TEAM	REC	YDS	AVG	LG	TD
2016	Cgy.	51	885	17.4	76	9
CAREER		51	885	17.4	76	9




In 2012, he played in 11 games and made three starts while making 31 catches for 490 yards. Daniels had six catches for 115 yards in the national championship game against Alabama.

NOTABLE

Daniels' father Phillip Daniels was a defensive lineman for 15 seasons in

the NFL and is currently a member of the Philadelphia Eagles' coaching staff. DaVaris Daniels scored 19 touchdowns during his senior season at Vernon Hills High School.



Regular season: 18 (18 with Cgy. in 2016)

Playoffs: 1 (1 with Cgy. in 2016) Grey Cup: 1 (with Cgy. in 2016) Grey Cup Wins: 0

ACOUIRED

Signed as a free agent on May 30, 2016.

PRO PATH

Davis signed as an undrafted free agent with the National Football League's Houston Texans on Apr. 27, 2013. He spent time on the practice roster of the New England Patriots, Kansas City Chiefs and Washington Redskins.

2016

(Calgary) Davis played all 18 games (10 starts) and had 32 tackles including five tackles for loss and seven sacks. He also had three special-teams tackles, an interception, three forced fumbles, two knockdowns and a fumble recovery which he took 14 yards for his first CFL touchdown. Davis had two tackles, one special-teams tackle and a tackle for a loss of six yards in the Western Final and a sack in the Grey Cup.

NOTABLE

- First CFL game: June 25, 2016, at BC
- First CFL sack:
- July 21, 2016, vs Winnipeg
- First CFL touchdown: Sept. 17, 2016, vs Ottawa on a 14-yard fumble return

COLLEGE

Davis played four seasons (2009-12) at SMU and was named first-team all-Conference USA at linebacker on two occasions and second-team all-conference once. During his career with the Mustangs, he had 301 total tackles, including 41 tackles for loss, 20.5 sacks, four interceptions, four forced fumbles and two fumble recoveries.

DAVIS JA'GARED

95 DEFENSIVE LINEMAN INTERNATIONAL

College: Southern Methodist HT: 6.01 WT: 238 Born: Sept. 11, 1990 Birthplace: Crockett, TX Calgary: 2nd Season CFL: 2nd Season

CAREER STATISTICS (REGULAR SEASON)

DEFENSIVE TACKLES					INTE	RCEPTI	ONS			FUMBLE RECOVERIES					
YEAR	TEAM	TKL	STT	SK	TFL	INT	YDS	LG	TD	KD	FF	FR	YDS	LG	TD
2016	Cgy.	32	3	7	5	1	0	0	0	2	3	1	14	14	1
CAREE	R	32	3	7	5	1	0	0	0	2	3	1	14	14	1



PERSONAL

Davis was district defensive co-MVP at Crockett High School.



Regular season: 27 (14 with Cgy. in 2016, 13 with Cgy. in 2015)

Playoffs: 3 (1 with Cgy. in 2016, 2 with Cgy. in 2015)

Grey Cup: 1 (with Cgy. in 2016) Grey Cup Wins: 0

ACOUIRED

Selected in the second round (18th overall) of the 2015 CFL draft and signed on May 28, 2015.

2016

(Calgary) Durant played 14 games and had 35 catches for 402 yards and a touchdown and hauled in a two-point convert. He added six rushes for 41 yards and also returned six punts for 77 yards (12.8 avg; 32 longest). He was on the one-game injury list for Games 2 – 4. Durant played in the Western Final and had two catches for 13 yards and a touchdown, one carry for three yards and another touchdown. He added two punt returns for eight yards. In the Grey Cup, he had four catches for 59 yards and a touchdown.

NOTABLE

- First CFL game: July 18, 2015, vs Winnipeq
- First catch:
- July 18, 2015, vs Winnipeg
- First touchdown:
 Sept. 25, 2015 at Winnipeg
- Grey Cup:
- Scored a touchdown in the 2016 Grey Cup vs Ottawa

COLLEGE

In three seasons at Simon Fraser, Durant amassed 175 receptions for 2,392 yards and 26 touchdowns. He was named a Great Northwest Athletic Conference first-team all-star in 2012 and 2014. During the 2014 season, Durant made 55 catches for 685 yards and four touchdowns and added four carries for 34 yards and one major. In 2012, he tied a conference record with 93 catches and scored 17 touchdowns including four in a game against Dixie State. He transferred to Simon Fraser after one year at Nevada.

DURANT LEMAR

1 RECEIVER NATIONAL

College: Simon Fraser HT: 6.02 WT: 230
Born: Aug. 20, 1992 Birthplace: Vancouver, BC

Calgary: 3rd Season CFL: 3rd Season

CAREER STATISTICS (REGULAR SEASON)

RECEIV	ING					
YEAR	TEAM	REC	YDS	AVG	LG	TD
2015	Cgy.	12	170	14.2	33	3
2016	Cgy.	35	402	11.5	32	1
CAREER		47	572	12.2	33	4



PERSONAL

Durant was a standout at Centennial Secondary School in Coquitlam, B.C., and was the Coquitlam Sports Wall of Fame's male high school athlete of the year in 2009.



ERDOS BRAD

5 OFFENSIVE LINEMAN

College: Simon Fraser HT: 6.03 WT: 295 Born: April 26, 1990 Birthplace: Lethbridge, AB Calgary: 4th Season CFL: 4th Season

GAMES PLAYED THROUGH 2016

Regular season: 25 (11 games with Cgy. in 2016, 11 with Cgy. in 2015, 3 with Cgy. in 2014)

Playoffs: 1 (1 with Cgy. in 2016) Grey Cup: 0

ACQUIRED

Selected in the fourth round (27th overall) of the 2012 CFL draft and signed on Jan. 8, 2014.

2016

(Calgary) Erdos played 11 games including nine starts at right guard. He also started the Western Final at right guard.

NOTABLE

 First CFL game: Sept. 21, 2014, at Montreal

COLLEGE

Erdos joined Simon Fraser in 2009 when the Burnaby, B.C., school was part of the CIS and played three more seasons after the Clan made the switch to the NCAA in 2010. In 2013, he started all 10 games at left tackle for Simon Fraser and was part of a unit that allowed the second-fewest sacks in the Great Northwest Athletic Conference. He missed the 2012 season with an Achilles injury.

PERSONAL

Erdos was born in Lethbridge and raised in nearby Coaldale. He attended Catholic Central High School in Lethbridge.





Regular season: 17 (14 with Cgy. in 2016, 3 with Cgy. in 2015)

Playoffs: 3 (1 with Cgy. in 2016, 2 with Cgy. in 2015)

Grey Cup: 1 (with Cgy. in 2016) Grey Cup Wins: 0

ACOUIRED

Signed as a free agent on May 28, 2015.

(Calgary) Evans started 14 games and recorded 42 tackles including one tackle for loss, one special-teams tackle, two interceptions, one forced fumble, one fumble recovery and 14 knockdowns as he was named a West and CFL all-star. He started the Western Final and recorded four tackles before registering four tackles and an interception in the Grey Cup. Evans recorded his first career interception on July 29 against BC, a play that set up the game-tying drive to force overtime. He was on the onegame injury list for Games 2-4 and 12.

COLLEGE

Evans played four seasons (2010-13) at Nebraska and saw action in 47 games including 33 starts. He accumulated 143 total tackles including 15 tackles for loss. He had five sacks and five interceptions including four picks during his senior season.

NOTABLE

- · First CFL game: Aug. 1, 2015, vs Montreal
- · First CFL start:
- Sept. 12, 2015, at Edmonton · First interception:
- West Division all-star: 2016
- July 29, 2016, vs BC CFL all-star: 2016

PERSONAL

Evans earned first-team all-district honours as both a junior and a senior at Juan Seguin High School in Arlington, Tex.

EVANS CIANTE

DEFENSIVE BACK INTERNATIONAL

College: Nebraska HT: 5.11 WT: 195

Born: Oct. 14, 1992 Birthplace: Fort Worth, TX

Calgary: 3rd Season CFL: 3rd Season

CAREER STATISTICS (REGULAR SEASON)

DEFE	NSIVE	TACKLES					INTER	INTERCEPTIONS					FUMBLE RECOVERIES				
YEAR	TEAM	TKL	STT	SK	TFL	INT	YDS	LG	TD	KD	FF	FR	YDS	LG	TD		
2015	Cgy.	3	0	0	0	0	0	0	0	0	0	0	0	0	0		
2016	Cgy.	42	1	0	1	2	22	18	0	14	1	1	0	0	0		
CAREE	R	45	1	0	1	2	22	18	0	14	1	1	0	0	0		





FEDERKEIL DAN

65 OFFENSIVE LINEMAN NATIONAL

College: Calgary HT: 6.07 WT: 309
Born: Nov. 9, 1983 Birthplace: Medicine Hat, AB
Calgary: 5th Season
CFL: 5th Season

GAMES PLAYED THROUGH 2016

Regular season: 42 (9 with Cgy. in 2016, 9 with Cgy. in 2015, 13 with Cgy. in 2014, 11 with Cgy. in 2013) Playoffs: 3 (1 with Cgy. in 2016, 1 with Cgy. in 2014, 1 with Cgy. in 2013)

Grey Cup: 2 (with Cgy. in 2014 and 2016)

Grey Cup wins: 1 (with Cgy. in 2014)

ACOUIRED

Traded from the Toronto Argonauts on Apr. 8, 2013, in exchange for linebacker Akwasi Antwi.

PRO PATH

Federkeil was selected in the first round (fifth overall) by Toronto in the 2006 CFL draft. Federkeil was signed as an undrafted free agent by the National Football League's Indianapolis Colts on May 1, 2006, and spent four seasons with the club.

2016

(Calgary) Federkeil started nine regular-season games, the Western Final and Grey Cup at right tackle. In the first game of the season, he hauled in a 21-yard pass from Bo Levi Mitchell. He was on the one-game injury list for Games 5 and 14 and was placed on the six-game injury list before Game 6, returning to action for Game 12. He was on the reserve list for Game 17.

NOTABLE

- First CFL game: June 28, 2013, vs BC
- First catch: Made his first reception on June 25, 2016, on pass from Bo Levi Mitchell for a 21-yard gain
- Double champion: Owns both a Grey Cup ring and a Super Bowl ring



COLLEGE

Federkeil played five seasons at the U of C and in 2005 was a finalist for the J.P. Metras Trophy as the top lineman in Canadian university football. He was a second-team CIS all-star as a defensive lineman in both 2003 and 2005. He recorded 111 career tackles, including 20 tackles for loss, and 13 sacks. He was 17 when he made his Dinos debut in 2001, making him one of the youngest players in the school's history. Federkeil was the Dinos' male athlete of the year in 2005.

PERSONAL

Federkeil earned a Super Bowl ring when the Indianapolis Colts defeated the Chicago Bears in Super Bowl XLI. After leaving the Colts, he returned to the University of Calgary to finish his economics degree. In 2012, Federkeil established the Judith Louise Federkeil Memorial Football Award in his mother's memory to support a graduate of Medicine Hat High School at the University of Calgary.



Regular season: 21 (16 with Cgy. in 2016, 5 with Ott. in 2014)

Playoffs: 1 (1 with Cgy. in 2016) Grey Cup: 1 (with Cgy. in 2016) Grey Cup wins: 0

ACOUIRED

Signed as a free agent on May 9, 2016.

PRO PATH

Finch signed with the Ottawa RedBlacks on Oct. 3, 2014, and he played in five games. Ottawa released him on Apr. 30, 2015. Finch signed with the National Football League's New England Patriots on May 11, 2014, and he was released on Aug. 30, 2014.

2016

(Calgary) Finch played 16 games and had 71 punt returns for a team-record 993 yards (avg: 14.0, longest: 85) and a touchdown, 43 kickoff returns for 1,060 yards (avg: 24.7, longest: 59) and six missed-field-goal returns for 198 yards (longest: 49). He also had seven carries for 24 yards and two catches for 26 yards. He scored his first punt-return touchdown in the Labour Day Classic as he ran 85 yards to the end zone. Finch played in the Western Final and had five carries for 49 yards, six punt returns for 48 yards and two kickoff returns for 59 yards. In the Grey Cup, he had four punt returns for 44 yards and five kickoff returns for 89 yards. He was on the one-game injury list for Games 16 and 17.

NOTABLE

- First CFL game: Oct. 11, 2014, at BC
- First punt-return touchdown: Sept. 5, 2016, vs Edmonton (85 yards)
- Record-breaker: Set Stamps' single-season mark for punt-return yards (993) in 2016

FINCH ROY

14 RUNNING BACK INTERNATIONAL

College: Oklahoma HT: 5.07 WT: 165 Born: Oct. 1, 1991 Birthplace: Niceville, FL

Calgary: 2nd Season CFL: 3rd Season

CAREER STATISTICS (REGULAR SEASON)

RUSHII	NG		RECE	RECEIVING							
YEAR	TEAM	CAR	YDS	AVG	LG	TD	REC	YDS	AVG	LG	TD
2014	Ott.	24	95	4.0	18	0	9	54	6.0	13	0
2016	Cgy.	7	24	3.4	6	0	2	26	13.0	20	0
CAREER		31	119	3.8	18	0	11	80	7.3	20	0

PUNT	RETURN	IS	KICH	KICKOFF RETURNS							
YEAR	TEAM	NO	YDS	AVG	LG	TD	NO	YDS	AVG	LG	TD
2014	Ott.	7	54	7.7	12	0	17	368	21.6	39	0
2016	Cgy.	71	993	14.0	85	1	43	1,060	24.7	59	0
CAREER		78	1,047	13.4	85	1	60	1,428	23.8	59	0



COLLEGE

Finch played four seasons (2010-13) at Oklahoma and played 47 games including 10 starts. He had 262 carries for 1,412 yards and six touchdowns and added 58 catches for 442 yards and two scores. Finch also saw action on special teams for the Sooners and returned 43 kickoffs for 1,099 yards and one touchdown. The return TD was a 100-yarder and came on the opening kickoff of a 2012 game against Kansas.

PERSONAL

In his senior season at Niceville High School in Florida, Finch scored 33 touchdowns including 27 rushing and six receiving. He earned all-state honours in his final two seasons.



Regular season: 11 (3 with Wpg. in 2015, 8 with Wpg. in 2014)

Playoffs: 0 Grey Cup: 0

ACQUIRED

Signed as a free agent on May 22, 2017.

PRO PATH

Fraser signed with the Winnipeg Blue Bombers on May 1, 2014. He was released on Sept. 9, 2015.

NOTABLE

- · First CFL game: July 3, 2014, vs Ottawa
- · First sack: July 25, 2014, at BC

COLLEGE

Fraser played his senior season at Henderson State in 2012, registering 30 total tackles including 7.5 tackles for loss as well as three sacks and one fumble recovery. He played three seasons (2008-10) at Central Michigan and had 44 total tackles, five tackles for loss, 4.5 sacks and one forced fumble in 31 games.

PERSONAL

Fraser is an alumnus of Monarch High School in Coconut Creek, Fla.

FRASER KASHAWN

■ DEFENSIVE LINEMAN

College: Henderson State HT: 6.03 WT: 249 Born: Mar. 26, 1990 Birthplace: Queens, NY Calgary: 1st Season

CFL: 3rd Season

CAREER STATISTICS (REGULAR SEASON)

DEFE	NSIVE	TACKL	.ES			INTE	RCEPTIC	INS			FUMBLE RECOVERIES						
YEAR	TEAM	TKL	STT	SK	TFL	INT	YDS	LG	TD	KD	FF	FR	YDS	LG	TD		
2014	Wpg.	12	0	2	0	0	0	0	0	0	1	0	0	0	0		
2015	Wpg.	2	0	0	0	0	0	0	0	0	0	0	0	0	0		
CAREER		14	0	2	0	0	0	0	0	0	1	0	0	0	0		





GROZMAN ROMAN

68 OFFENSIVE LINEMAN NATIONAL

College: Concordia HT: 6.04 WT: 322 Born: Dec. 13, 1992 Birthplace: Tel Aviv, IS

Calgary: 2nd Season CFL: 2nd Season

GAMES PLAYED THROUGH 2016

Regular season: 7 (7 with Cgy. in 2016)

Playoffs: 0 Grey Cup: 0

ACQUIRED

Selected in the fourth round (33rd overall) in the 2016 draft and signed on May 23, 2016.

2016

(Calgary) Grozman played seven games including one start at centre. He was on the reserve list for Game 3, the practice roster for Games 4-6 and was placed on the six-game injury list ahead of Game 12.

NOTABLE

• First CFL game: July 25, 2016, at BC

COLLEGE

Grozman played four seasons (2012-15) at Concordia. In 2015, he earned a spot in the 13th Annual CIS East-West Bowl.

PERSONAL

Grozman was born in Israel and his family moved to Canada when he was 10 years old. He began playing football in Grade 9.





Regular season: 50 (17 with Tor. in 2016, 18 with Ham. in 2015, 15 with Ham. in 2014)

Playoffs: 3 (2 with Ham. in 2015, 1 with Ham. in 2014)

Grey Cup: 1 (with Ham. in 2014) Grey Cup wins: 0

ACQUIRED

Signed as a free agent on Mar. 16, 2017.

PRO PATH

Hall signed with Hamilton on May 31, 2014, and played two seasons with the Tiger-Cats. He signed with the Toronto Argonauts as a free agent on Feb. 19, 2016. Hall signed with the National Football League's Baltimore Ravens as an undrafted free agent on Jan 23, 2012. He played five games for the Ravens in 2012. He was released by Baltimore on Aug. 25, 2013.

2016

(Toronto) Hall played 17 games for the Argos and recorded 33 tackles, including one tackle for loss, four sacks, one forced fumble and three knockdowns. The sack total matched his career high.

NOTABLE

- First CFL game:
 - June 29, 2014, at Saskatchewan
- First sack:

June 29, 2014, at Saskatchewan

HALL BRYAN

92 DEFENSIVE LINEMAN INTERNATIONAL

College: Arkansas State HT: 6.01 WT: 291 Born: Sept. 12, 1988 Birthplace: Paducah, KY

Calgary: 1st Season CFL: 4th Season

CAREER STATISTICS (REGULAR SEASON)

DEFE	NSIVE	TACKL	.ES			INTE	RCEPTI	ONS			FUME	LE REC	OVERIE	s	
YEAR	TEAM	TKL	STT	SK	TFL	INT	YDS	LG	TD	KD	FF	FR	YDS	LG	TD
2014	Ham.	35	0	4	1	0	0	0	0	5	1	0	0	0	0
2015	Ham.	38	0	3	3	0	0	0	0	3	1	0	0	0	0
2016	Tor.	33	0	4	1	0	0	0	0	3	1	0	0	0	0
CAREER		106	0	11	5	0	0	0	0	11	3	0	0	0	0



COLLEGE

Hall played four seasons (2007-10) for Arkansas State. He earned first-team all-Sun Belt Conference honours as a senior in 2010 after recording 46 total tackles, including 10 tackles for loss, 8.5 sacks and four forced fumbles. Hall was second-team conference in 2009 as he registered 30 total tackles, including nine tackles for a loss, and 2.5 sacks. Over four seasons with the Red Wolves, he accumulated 125 tackles, including 27.5 tackles for a loss, and 17 sacks.

PERSONAL

Hall made his NFL debut on Oct. 21, 2012, as a member of the Baltimore Ravens against the Houston Texans. He is an alum of Paducah Tilghman High School in Paducah, Ky., where he played on the offensive line for the first two years before making the switch to linebacker prior to his junior season. He was a two-time all-conference selection and was honourablemention all-state as a senior.



Regular season: 22 (15 with Cgy. in 2016, 7 with Cgy. in 2015)

Playoffs: 2 (1 with Cgy. in 2016, 1 with Cgy. in 2015)

Grey Cup: 1 (with Cgy. in 2016) Grey Cup wins: 0

ACOUIRED

Signed as a free agent on May 25, 2015.

(Calgary) Harris played 15 games and had 16 special-teams tackles and one defensive tackle. He played in the Western Final and had two tackles and also played in the Grey Cup. He was on the one-game injury list for Games 1 and 18 and was on the reserve list for Game 2.

NOTABLE

- · First CFL game:
- Aug. 22, 2015, at Saskatchewan
- · First interception: Oct. 10, 2015, vs Edmonton

COLLEGE

Harris played four seasons (2011-14) for the South Alabama Jaguars. During his senior season, he played 12 games and recorded 95 total tackles including nine tackles for loss. He added four forced fumbles, three fumble recoveries, one sack and one interception as he earned secondteam all-Sun Belt Conference honours. For his career, Harris had 185 tackles, including 17.5 tackles for loss, seven fumble recoveries, five forced fumbles, 3.5 sacks, one interception and one blocked kick.

PERSONAL

Harris lettered in football, basketball and track at Cordova High School in Alabama.

HARRIS MALEKI

37 LINEBACKER

College: South Alabama HT: 6.02 WT: 220 Born: Nov. 21, 1992 Birthplace: Tuscumbia, AL

Calgary: 3rd Season CFL: 3rd Season

CAREER STATISTICS (REGULAR SEASON)

DEFE	NSIVE	TACK	LES				INTER	CEPTIO	NS			FUME	BLE REC	OVERIE	s	
YEAR	TEAM	TKL	STT	SK	TFL	YDS	INT	YDS	LG	TD	KD	FF	FR	YDS	S LG	TD
2015	Cgy.	8	2	0	0	0	1	0	0	0	0	1	0	0	0	0
2016	Cgy.	1	16	0	0	0	0	0	0	0	0	0	0	0	0	0
CAREE	R	9	18	0	0	0	1	0	0	0	0	1	0	0	0	0





Regular season: 133 (18 with Cgy. in 2016, 15 with Cgy. in 2015, 11 with Cgy. in 2014, 16 with Cgy. in 2013, 18 with Cgy. in 2012, 15 with Cgy. in 2011, 15 with Cgy. in 2010, 8 with Cgy. in 2009, 16 with Cgy. in 2008) Playoffs: 10 (1 with Cgy. in 2016, 1 with Cgy. in 2014, 1 with Cgy. in 2013, 2 with Cgy. in 2012, 1 with Cgy. in 2011, 1 with Cgy. in 2010, 2 with Cgy. in 2009, 1 with Cgy. in 2008) Grey Cup: 3 (with Cgy. in 2008, 2012

Grey Cup wins: 1 (with Cgy. in 2008)

ACOUIRED

Signed as a free agent on June 29, 2008.

PRO PATH

Hughes attended National Football League camps with the Detroit Lions and New York Jets in 2007 and with the Philadelphia Eagles in 2009.

2016

(Calgary) Hughes started all 18 games and had 47 tackles including four tackles for loss. He recorded a league-leading 16 sacks and also has three forced fumbles and a knockdown. Hughes started both the Western Final and Grey Cup. He moved into sole possession of second place on the Stamps' all-time sack list when he took down Winnipeg's Drew Willy on July 1. He was named a West all-star, a CFL all-star and was the Stamps' nominee for the CFL's Most Outstanding Defensive Player.

NOTABLE

- First CFL game: July 3, 2008, at Edmonton
- First sack:
 - July 17, 2008, vs Hamilton
- First touchdown: Oct. 1, 2011, vs Saskatchewan (71-yard fumblerecovery return)
- · First career interception: Oct. 21, 2011, vs Saskatchewan
- · West Division all-star: 2010, 2012, 2013, 2015, 2016
- CFL all-star: 2012, 2013, 2016

HUGHES CHARLESTON

DEFENSIVE LINEMAN

College: Northwood HT: 6.01 WT: 246 Born: Dec. 14, 1983 Birthplace: Saginaw, MI

Calgary: 10th Season CFL: 10th Season

CAREER STATISTICS (REGULAR SEASON)

DEFE	NSIVE	TACKL	LES			INTE	RCEPTI	ONS			FUME	LE REC	OVERIE	s	
YEAR	TEAM	TKL	STT	SK	TFL	INT	YDS	S LG	TD	KD	FF	FR	YDS	S LG	TD
2008	Cgy.	66	5	5	12	0	0	0	0	5	1	2	16	16	0
2009	Cgy.	24	12	6	3	0	0	0	0	2	1	0	0	0	0
2010	Cgy.	35	8	7	5	0	0	0	0	3	2	0	0	0	0
2011	Cgy.	40	6	7	3	1	67	67	0	4	2	1	71	71	1
2012	Cgy.	53	6	11	7	1	31	31	0	3	5	0	0	0	0
2013	Cgy.	39	0	18	3	1	6	6	0	3	3	0	0	0	0
2014	Cgy.	28	1	8	2	0	0	0	0	3	3	0	0	0	0
2015	Cgy.	39	0	10	3	0	0	0	0	2	2	1	0	0	0
2016	Cgy.	47	0	16	4	0	0	0	0	1	3	0	0	0	0
CAREE	R	371	38	88	42	3	73	67	0	26	22	4	87	71	1



- . Honoured: West nominee for the Most Outstanding Defensive Player award in 2013
- · Honoured: Stamps' nominee for the Most Outstanding Defensive Player award in 2012, 2013 and 2016
- Leader: Recorded career high and league-leading 18 sacks in 2013
- Leader: Finished as the CFL's season sack leader in 2013 and 2016
- Sackmaster: Second in sacks on Stamps' all-time list, trailing only Will Johnson
- · Milestone: Played 100th regularseason game on Sept. 13, 2014, vs Toronto

COLLEGE

Hughes played four years at Northwood University. As a senior, he led all of Div. II with an average of 6.5 solo tackles per game and was named an All-American. He finished his collegiate career with 372 tackles, including 36 tackles for loss, 11 sacks and six interceptions. The Timberwolves reached the playoffs three times with Hughes and won the Great Lakes Intercollegiate Athletic Conference championship in 2004.

PERSONAL

Hughes is the team representative for the Purolator Tackle Hunger program. Before signing with the Stampeders, Hughes played for a semi-pro team called the Mid-Michigan Admirals and an indoor football team in Muskegon, Mich. He was a standout at Saginaw High School where his teammates included LaMarr Woodley, who went on to play for the Pittsburgh Steelers.



Regular season: 8 (3 with Cgy. in 2016, 5 with Cgy. in 2015)
Playoffs: 1 (1 with Cgy. in 2016)

Grey Cup: 1 (with Cgy. in 2016) Grey Cup wins: 0

ACQUIRED

Selected in the fifth round (44th overall) of the 2015 CFL draft and signed on May 25, 2015.

2016

(Calgary) Janke played three regularseason games, getting into the lineup in Games 4, 17 and 18 and recording one special-teams tackle and one defensive tackle. He also played in the Western Final and had one defensive tackle and two special-teams tackles in the Grey Cup.

NOTABLE

- First CFL game: July 24, 2015, at Ottawa
- First special-teams tackle: Aug. 1, 2015, vs Montreal

JUNIOR/COLLEGE

Janke played junior football for the Okanagan Sun in 2014 and recorded 14 tackles, five assisted tackles, three interceptions and one forced fumble. He also had nine kickoff returns for 296 yards and 11 punt returns for 91 yards. Prior to joining the Sun, Janke attended the University of Saskatchewan and played running back. He recorded 307 rushing yards in 2011 and scored four touchdowns and in 2013 he racked up 423 rushing yards and four majors. He missed the 2012 season due to a knee injury.

PERSONAL

Janke attended Austin O'Brien Catholic High School in Edmonton before enrolling at Saskatchewan.

JANKE DEXTER

40 DEFENSIVE BACK

Junior: Okanagan Sun HT: 6.00 WT: 214 Born: Oct. 4, 1992 Birthplace: Edmonton, AB

Calgary: 3rd Season CFL: 3rd Season

CAREER STATISTICS (REGULAR SEASON)

DEFE	NSIVE	TACK	LES				INTER	CEPTIO	NS			FUME	BLE REC	OVERIE	s	
YEAR	TEAM	TKL	STT	SK	TFL	YDS	INT	YDS	LG	TD	KD	FF	FR	YDS	3 LG	TD
2015	Cgy.	0	4	0	0	0	0	0	0	0	0	0	0	0	0	0
2016	Cgy.	1	1	0	0	0	0	0	0	0	0	0	0	0	0	0
CAREE	R	1	5	0	0	0	0	0	0	0	0	0	0	0	0	0





Regular season: 46 (17 with Cgy. in 2016, 11 with Cgy. in 2015, 6 with Cgy. in 2014, 12 with Cgy. in 2013) Playoffs: 3 (1 with Cgy. in 2016, 2 with Cgy. in 2015)

Grey Cup: 1 (with Cgy. in 2016) Grey Cup wins: 0

ACQUIRED

Signed as a free agent on May 27, 2013.

2016

(Calgary) Johnson started 17 games and had 36 tackles including seven sacks and two tackles for loss as he earned West Division and CFL all-star honours. He also had two forced fumbles, a fumble recovery and three knockdowns. Johnson started the Western Final, recording one tackle, and also started in the Grey Cup, recording two tackles. He was on the one-game injury list for Game 17.

PRO PATH

In 2010, Johnson was signed as an undrafted free agent by the National Football League's New York Giants. After being released, he signed with the Miami Dolphins and attended that club's training camp. He attended training camp with the Kansas City Chiefs in 2011 and with the Cincinnati Bengals in 2012. He was added to the Green Bay Packers' practice roster on Dec. 31, 2012.

NOTABLE

- First CFL game: June 28, 2013, vs BC
- First sack: Sept. 6, 2013, at Edmonton
- Sept. 28, 2013, at Hamilton
- West Division all-star: 2016
- CFL all-star: 2016

· First interception:

COLLEGE

Johnson played linebacker for four seasons at Kentucky. As a senior in 2009, he led the Wildcats with 105 total tackles including 6.5 tackles for loss. He added one sack. In 2008, he was a first-team Southeast

JOHNSON MICAH

DEFENSIVE LINEMANINTERNATIONAL

College: Kentucky HT: 6.02 WT: 273
Born: June 22, 1988 Birthplace: Columbus, GA
Calgary: 5th Season
CFL: 5th Season

CAREER STATISTICS (REGULAR SEASON)

DEFE	NSIVE	TACKI	.ES			INTE	RCEPTIO	ONS			FUME	BLE REC	OVERIE	s	
YEAR	TEAM	TKL	STT	SK	TFL	INT	YDS	LG	TD	KD	FF	FR	YDS	LG	TD
2013	Cgy.	16	1	2	1	1	2	2	0	0	0	0	0	0	0
2014	Cgy.	19	0	3	4	0	0	0	0	0	0	0	0	0	0
2015	Cgy.	32	0	6	2	0	0	0	0	4	1	1	0	0	0
2016	Cgy.	36	0	7	2	0	0	0	0	3	2	1	0	0	0
CARFE	FR .	103	1	18	9	1	2	2	n	7	3	2	n	n	n



Conference all-star as he recorded 93 tackles despite missing two games due to injury. He led the Wildcats and was third in the SEC with 13 tackles for loss. Johnson had 58 tackles and two interceptions in 12 games as a sophomore in 2007 and was named to the SEC all-freshman team in 2006 after making 29 tackles and recording one forced fumble and one fumble recovery. In the 2006 Music City Bowl against Clemson, he was used as a running back for one play and scored a one-yard touchdown.

PERSONAL

Johnson was a standout at West Potomac High School and Fort Campbell High School. He was named Kentucky's Mr. Football in 2005. He grew up in a military family — he was born in Georgia and has also lived in Oklahoma, Washington, California, Hawaii, the District of Columbia, Virginia and Kentucky. His brother Christian also played football at Kentucky and attended Stampeders training camp in 2015.



Regular season: 12 (9 with Cgy. in 2016, 2 with Cgy. in 2015, 1 with Cgy. in 2014)

Playoffs: 1 (1 with Cgy. in 2016) Grey Cup: 1 (with Cgy. in 2016) Grey Cup wins: 0

ACOUIRED

Signed as a free agent on Oct. 2, 2013.

PRO PATH

Jorden attended rookie camp with the National Football League's Minnesota Vikings in 2012. In 2013, Jorden played with the Arena Football League's Spokane Shock.

2016

(Calgary) Jorden played nine games (eight starts) and had 42 catches for 580 yards and three touchdowns. He also had one rush for six yards, a two-point convert catch and a blocked punt. Jorden started in the Western Final and had five catches for 52 yards and hauled in a two-point convert. He also started in the Grey Cup and had five catches for 75 yards. He was the team's leading receiver in Game 1 and scored his first CFL touchdown.

NOTABLE

- First CFL game:
- Nov. 1, 2014, vs Winnipeg
 First catch:
- Nov. 1, 2014, vs Winnipeg
 First touchdown:
 June 25, 2016, at BC

COLLEGE

Jorden played two full seasons at Bowling Green University (2011-2012) and was a two-time selection to the all-Mid-American Conference first team. He played and started 24 games over two years with the Falcons and finished with 16 career touchdown receptions, 174 catches and 2,198 yards. In 2010, Jorden led the MAC with 96 receptions and accumulated 1,109 receiving yards and four touchdowns. His reception

JORDEN KAMAR

88 RECEIVER INTERNATIONAL

College: Bowling Green HT: 6.03 WT: 203 Born: May 17, 1989 Birthplace: Darby, PA

Calgary: 5th Season CFL: 5th Season

CAREER STATISTICS (REGULAR SEASON)

RECEIVI	NG					
YEAR	TEAM	REC	YDS	AVG	LG	TD
2014	Cgy.	1	7	7.0	7	0
2015	Cgy.	2	6	3.0	5	0
2016	Cgy.	42	580	13.8	48	3
CAREER		45	593	13.2	48	3



and yardage totals were both thirdbest in school history. The following season, he had 78 receptions for 1,089 yards and 12 touchdowns and he had five 100-yard games. Prior to attending Bowling Green, Jorden played for Hudson Valley Community College.

PERSONAL

As a senior at Penn Wood High School in Lansdowne, Penn., Jorden recorded 36 receptions for 626 yards and 10 touchdowns and earned second-team all-state honours. He served as a team captain.



Regular season: 54 (7 with Mtl. in 2016, 17 with Mtl. in 2015, 12 with Mtl. in 2014, 18 with Mtl. In 2013)

Playoffs: 1 (1 with Mtl. In 2013) Grey Cup: 0

Grey Cup wins: 0

ACOUIRED

Signed as a free agent on May 31, 2017.

PRO PATH

Klassen was selected by Montreal in the fourth round (32nd overall) of the 2013 CFL draft and he signed with the Alouettes on May 27, 2013. He was released by Montreal on May 27, 2017.

(Montreal) Klassen played seven games for the Alouettes and had five tackles, one special-teams tackle, one sack and one forced fumble. He played his 50th career regular-season game on July 15 against Hamilton. He was placed on the six-game injury list following an Aug. 11 game and missed the rest of the season.

NOTABLE

- First CFL game: June 27, 2013, at Winnipeg
- First sack: July 4, 2013, vs Winnipeg

COLLEGE

Klassen spent four seasons (2009-12) at the University of Calgary. In 2012, he led the Dinos with 5.5 sacks in the regular season and added two sacks in U of C's Mitchell Bowl game against McMaster. He racked up 19.5 tackles during the regular season and recorded his first career interception in a Sept. 15 game against Manitoba. Klassen had 13 tackles and a sack in 2011 and added 6.5 tackles, a sack and a forced fumble during the playoffs.

PERSONAL

Klassen is an alumnus of Calgary's Rundle College.

KLASSEN MICHAEL


DEFENSIVE LINEMAN

College: Calgary HT: 6.05 WT: 285 Born: Mar. 20, 1991 Birthplace: Calgary, AB

Calgary: 1st Season CFL: 5th Season

CAREER STATISTICS (REGULAR SEASON)

DEFE	NSIVE	TACKL	.ES			INTE	RCEPTIC	ONS			FUME	LE REC	OVERIES	5	
YEAR	TEAM	TKL	STT	SK	TFL	INT	YDS	LG	TD	KD	FF	FR	YDS	LG	TD
2013	Mtl.	12	3	1	1	0	0	0	0	0	0	1	3	3	0
2014	Mtl.	13	0	3	2	0	0	0	0	3	0	0	0	0	0
2015	Mtl.	22	1	3	1	0	0	0	0	0	1	1	0	0	0
2016	Mtl.	5	1	1	1	0	0	0	0	1	1	0	0	0	0
CARFE	R	52	5	8	5	n	0	n	n	4	2	2	3	3	n





Regular season: 85 (18 with Wpg. in 2016, 17 with Wpg. in 2015, 18 with Wpg. in 2014, 17 with Wpg. in 2013, 15 with Wpg. in 2012)

Playoffs: 1 (1 with Wpg. in 2016)

Grey Cup: 0

ACQUIRED

Signed as a free agent on Mar. 16, 2017.

PRO PATH

Kohlert was signed by the Hamilton Tiger-Cats as an undrafted free agent on Mar. 2, 2011. He was released on June 29, 2011. He signed with the Winnipeg Blue Bombers on Mar. 23, 2012. An impending free agent, Kohlert was selected by the Ottawa RedBlacks in the expansion draft on Dec. 16, 2013, but he re-signed with the Blue Bombers on Feb. 11, 2014, after his contract expired.

2016

(Winnipeg) Kohlert played all 18 regular-season games for the Blue Bombers and had 29 receptions for 283 yards and one touchdown. He also had one carry for minus-3 yards, one punt return for 35 yards and was two-for-two in passing for 17 yards and one touchdown. He made the first playoff appearance of his CFL career when he dressed for the Western Semi-Final against BC.

NOTABLE

- First CFL game: June 29, 2012, at BC
- First reception: June 29, 2012, at BC
- First receiving touchdown: Oct. 8, 2012, at Montreal
- First passing touchdown: Oct. 8, 2016, vs BC

COLLEGE

Kohlert played four seasons for the University of Saskatchewan Huskies. As a senior in 2011, Kohlert led the Huskies with 28 catches for 506 yards and two touchdowns. In 2010, he

KOHLERT RORY

87 RECEIVER NATIONAL

College: Saskatchewan HT: 6.02 WT: 204 Born: Jan. 7, 1988 Birthplace: Regina, SK

Calgary: 1st Season CFL: 6th Season

CAREER STATISTICS (REGULAR SEASON)

RECEIVI	NG					
YEAR	TEAM	REC	YDS	AVG	LG	TD
2012	Wpg.	10	148	14.8	31	1
2013	Wpg.	45	493	11.0	47	3
2014	Wpg.	44	594	13.5	48	3
2015	Wpg.	32	395	12.3	33	1
2016	Wpg.	29	283	9.8	20	1
CAREER		160	1,913	12.0	48	9



caught 37 passes for 461 yards. He made his debut with the University of Saskatchewan in 2006 but then played junior football with the Regina Thunder in 2007 and 2008 before returning to the Huskies.

PERSONAL

Kohlert played quarterback and receiver for Regina's Winston Knoll Collegiate before attending university. He was a sociology major at Saskatchewan.



Regular season: 36 (6 with Ham. in 2016, 18 with Ham. in 2015, 12 with Ham. in 2014)

Playoffs: 3 (2 with Ham. in 2015, 11 with Ham. in 2014)

Grey Cup: 1 (with Ham. in 2014)

ACQUIRED

Signed as a free agent on Mar. 15, 2017.

PRO PATH

Landry was selected in the first round (eighth overall) by the Hamilton Tiger-Cats in the 2014 CFL draft.

2016

(Hamilton) Landry appeared in the first six games of the season with the Ticats and recorded three special-teams tackles. He missed the remainder of the season due to a concussion.

NOTABLE

- First CFL game: June 29, 2014, at Saskatchewan
- First special-teams tackle:
 July 4, 2014, at Edmonton

COLLEGE

In four seasons with the Mustangs, Landry tallied 130.5 tackles, six sacks, five forced fumbles, four interceptions and three fumble recoveries. Both in 2011 as a defensive back and in 2013 as a linebacker, Landry was named a first-team OUA all-star as well as an all-Canadian. He also participated in the 2013 East-West Bowl after guiding Western to an undefeated 8-0 record in regular-season play.

PERSONAL

A graduate of Resurrection Catholic Secondary in Kitchener, Landry starred at running back and was named league MVP in 2008 while helping the Phoenix capture the provincial high school title. Landry and current Stampeders offensive lineman Shane Bergman were teammates at Western for the 2012 season.

LANDRY BEAU

20 LINEBACKER NATIONAL


College: Western HT: 5.11 WT: 223

Born: Sept. 24, 1991 Birthplace: Kitchener, ON

Calgary: 1st Season CFL: 4th Season

CAREER STATISTICS (REGULAR SEASON)

DEFE	NSIVE	TACKL	.ES			INTER	CEPTIC	NS			FUMB	LE REC	OVERIES	;	
YEAR	TEAM	TKL	STT	SK	TFL	INT	YDS	LG	TD	KD	FF	FR	YDS	LG	TD
2014	Ham.	0	11	0	0	0	0	0	0	0	2	0	0	0	0
2015	Ham.	1	14	0	0	0	0	0	0	0	0	0	0	0	0
2016	Ham.	0	3	0	0	0	0	0	0	0	0	0	0	0	0
CAREE	R	1	28	0	0	0	0	0	0	0	2	0	0	0	0





LANGLAIS WILLIAM

23 RUNNING BACK

College: Sherbrooke HT: 6.03 WT: 235 Born: Apr. 23, 1990 Birthplace: Hull, QC

Calgary: 3rd Season CFL: 3rd Season

GAMES PLAYED THROUGH 2016

Regular season: 33 (16 with Cgy. in 2016, 17 with Cgy. in 2015)

Playoffs: 4 (1 with Cgy. in 2016, 2 with Cgy. in 2015)

Grey Cup: 1 (with Cgy. in 2016) Grey Cup wins: 0

ACOUIRED

Selected in the third round (27th overall) of the 2015 CFL draft and signed on May 28, 2015.

(Calgary) Langlais played 16 games and had 17 special-teams tackles. He also played in the Western Final and Grey Cup. Langlais was on the onegame injury list for Games 17 and 18.

NOTABLE

- · First CFL game: June 26, 2015, vs Hamilton
- · First special-teams tackle: June 26, 2015, vs Hamilton

COLLEGE

The converted defensive lineman played fullback for Sherbrooke in 2014 and helped the Vert et Or rank ninth in CIS in rushing. Langlais carried the ball four times for 14 yards and added five receptions for 44 yards while also seeing duty on special teams.

PERSONAL

Langlais played at Cegep Beauce-Appalaches in Saint-Georges, Que., before enrolling at Sherbrooke.





LAVERTU PIERRE

63 OFFENSIVE LINEMAN

College: Laval HT: 6.03 WT: 297
Born: May 11, 1990 Birthplace: Quebec City, QC
Calgary: 4th Season
CFL: 4th Season

GAMES PLAYED THROUGH 2016

Regular season: 41 (8 with Cgy. in 2016, 18 with Cgy. in 2015, 15 with Cgy. in 2014)

Playoffs: 2 (1 with Cgy. in 2015, 1 with Cgy. in 2014)

Grey Cup: 1 (with Cgy. in 2014) Grey Cup wins: 1 (with Cgy. in 2014)

ACQUIRED

Selected with the first overall pick in in the 2014 CFL draft and signed on May 29, 2014.

2016

(Calgary) Lavertu had a total of eight starts at centre. He spent time on both the one and six-game injury lists.

NOTABLE

- First CFL game: June 28, 2014 at Montreal
- West Division all-star: 2015

COLLEGE

Lavertu, who spent his four-year collegiate career with Laval, was a four-time Quebec conference all-star and three-time CIS all-Canadian. He was a member of the Rouge et Or's Vanier Cup-winning squads in 2010, 2012 and 2013. Lavertu was part of an offensive line that allowed Laval to lead the Quebec conference in 2013 with averages of 31.4 points and 216.6 rushing yards per contest. Additionally, Lavertu helped the Rouge et Or's offence put up 348 points in 2012, 295 points in 2011 and 411 points in 2010.

PERSONAL

Lavertu studied business administration at Laval.





Regular season: 22 (4 with Cgy. in 2016, 16 with Cgy. in 2013, 2 with Cgy. in 2012)

Playoffs: 4 (1 with Cgy. in 2016, 1 with Cgy. in 2013, 2 with Cgy. in 2012)

Grey Cup: 2 (with Cgy. in 2012 and 2016)

Grey Cup wins: 0

ACOUIRED

Signed as a free agent on Sept. 28, 2016.

PRO PATH

Calgary originally signed Law as a free agent on Oct. 1, 2012, and he remained with the club through the 2013 season. He then signed with the National Football League's San Diego Chargers on Feb. 26, 2014, and played 17 games with the Chargers over the 2014 and 2015 campaigns. Law attended training camp with the Seattle Seahawks in 2012.

2016

(Calgary) Law played four regularseason games and had nine tackles including one tackle for loss, three sacks and one fumble recovery. He started in the Western Final and had two sacks and also started in the Grey Cup, recording one tackle and one knockdown.

NOTABLE

- First CFL game: Oct. 6, 2012, at BC
- First sack: Oct. 26, 2012, vs BC

COLLEGE

Law played four seasons with the Southern Mississippi Golden Eagles. For his career, he recorded 191 tackles, including 54 tackles for loss, and 27.5 sacks. Law set a school record with 14 career forced fumbles. He was a first-team all-Conference USA selection in 2011 and a second-team selection in 2010.

LAW CORDARRO

41 DEFENSIVE LINEMAN NATIONAL

College: Southern Mississippi HT: 6.02 WT: 246 Born: Oct. 15, 1988 Birthplace: Whitfield, AL Calgary: 4th Season

Calgary: 4th Seaso CFL: 4th Season

CAREER STATISTICS (REGULAR SEASON)

DEFE	NSIVE	TACKL	.ES			INTE	RCEPTIC	ONS			FUME	BLE REC	OVERIE	s	
YEAR	TEAM	TKL	STT	SK	TFL	INT	YDS	LG	TD	KD	FF	FR	YDS	LG	TD
2012	Cgy.	4	2	1	2	0	0	0	0	0	0	0	0	0	0
2013	Cgy.	44	6	14	3	0	0	0	0	1	1	0	0	0	0
2016	Cgy.	9	0	3	1	0	0	0	0	0	0	1	3	0	0
CARE	R	57	8	18	6	0	0	0	0	1	1	1	3	0	0



PERSONAL

Law attended Sumter County High School in York, Ala., and was a threeyear starter on defence. He also saw action at running back.



Regular season: 109 (18 with Cgy. in 2016, 18 with Cgy. in 2015, 18 with Cgy. in 2015, 18 with Cgy. in 2014, 18 with Cgy. in 2013, 18 with Cgy. in 2012, 1 with Cgy. in 2011, 18 with Cgy. in 2010)

Playoffs: 8 (1 with Cgy. in 2016, 2 with Cgy. in 2015, 1 with Cgy. in 2014, 1 with Cgy. in 2013, 2 with Cgy. in 2012, 1 with Cgy. in 2010)

Grey Cup: 3 (with Cgy. in 2012, 2014 and 2016)

Grey Cup wins: 1 (with Cgy. in 2014)

ACOUIRED

Drafted in the first round (fifth overall) of the 2010 CFL draft and signed on May 13, 2010.

2016

(Calgary) Maver played 18 games and punted 99 times for 4,641 yards and five singles (avg: 46.9, longest: 67, net yds: 3,487, net avg: 35.2). He pinned seven punts inside the 10-yard line. He also had 10 kickoffs for 602 yards (avg: 60.2, longest: 65) and two special-teams tackles. In the Western Final, he punted four times for 188 yards (net 170) and in the Grey Cup, he had four punts for 184 yards (net 151) and executed a successful onside kick. He played his 100th CFL game on Aug. 28.

NOTABLE

- First CFL game: July 1, 2010, vs Toronto and kicked for 18 points
- Leader: Won the 2010 CFL scoring title with 185 points
- Record-breaker: Holds the Stampeders record for points by a rookie with 185
- West Division all-star: 2012, 2013, 2014
- CFL all-star: 2012, 2013
- Honoured: CFL special teams player of the week twice in 2013 (Weeks 12 and 16)
- Honoured: Stamps' nominee for Most Outstanding Special Teams Player in 2014
- Milestone: Played his 100th career game on Aug. 28, 2016, against Hamilton

MAVER ROB

6 PUNTER NATIONAL

College: Guelph HT: 6.00 WT: 190 Born: Mar. 12, 1986 Birthplace: London, ON

Calgary: 8th Season CFL: 8th Season

CAREER STATISTICS (REGULAR SEASON)

PUNTIN	IG						NET PU	NTING	
YEAR	TEAM	NO	YDS	AVG	LG	S	NO	YDS	AVG
2010	Cgy.	0	0	0.0	0	0	0	0	0.0
2011	Cgy.	0	0	0.0	0	0	0	0	0.0
2012	Cgy.	112	4,839	43.2	85	5	112	4,049	36.2
2013	Cgy.	124	5,661	45.7	62	7	124	4,587	37.0
2014	Cgy.	123	5,588	45.4	88	8	123	4,649	37.8
2015	Cgy.	134	6,118	45.7	83	10	134	4,627	34.5
2016	Cgy.	99	4,641	46.9	67	5	99	3,487	35.2
CAREER		592	26,847	45.3	88	35	592	21,399	36.1



COLLEGE

In 2009 at the University of Guelph, Maver connected on 13 of 14 field goal attempts for a 92.9 per cent success rate. He punted 66 times for 2,723 yards and an Ontario University Athletics-leading average of 41.3 yards per punt. Maver kicked 57 field goals during his university career and is the Gryphons' all-time leader in scoring with 290 points. In 2008, he was named all-Canadian first-team punter after posting a 46.1-yard average and

he was second-team all-Canadian kicker thanks to 18 field goals and 83 points. He was an OUA all-star as both a kicker and a punter that season.

PERSONAL

Maver is heavily involved in the community, most notably with Crohn's and Colitis Canada as well as Alberta Animal Rescue Crew Society.



Regular season: 84 (16 games with Cgy. in 2016, 18 with Cgy. in 2015, 17 with Cgy. in 2014, 16 with Cgy. in 2013, 17 with Cgy. in 2012)

Playoffs: 5 (2 with Cgy. in 2015, 1 with Cgy. in 2014, 1 with Cgy. in 2013, 1 with Cgy. in 2012)

Grey Cup: 1 (with Cgy. in 2014) Grey Cup wins: 1 (with Cgy. in 2014)

ACQUIRED

Signed as a free agent on May 8, 2012.

PRO PATH

Mayo signed as an unrestricted free agent with the NFL's Denver Broncos in July of 2011 and was released on Aug. 29, 2011.

2016

(Calgary) Mayo started 16 games and finished with a team-leading 77 tackles. He added a sack, three specialteams tackles, five knockdowns and a fumble recovery. He suffered a season-ending knee injury on Oct. 15 against Montreal. Mayo was voted by his teammates as the Presidents' Ring winner for demonstrating excellence on and off the field.

NOTABLE

- First CFL game: July 1, 2012, vs Montreal
- First CFL start: 2012 Western Final at BC
- First sack: Sept. 3, 2012, vs Edmonton
- First interception: Nov. 1, 2013, at BC
- Honoured: Stamps' nominee for Most Outstanding Defensive Player in 2015
- Honoured: Presidents' Ring winner in 2016

COLLEGE

Mayo played his final season with Old Dominion after spending his first three seasons at Hofstra University (2007-09). Mayo was co-captain of the Old Dominion Monarchs in 2010 and

MAYO DERON

42 LINEBACKER INTERNATIONAL

College: Old Dominion HT: 5.11 WT: 217 Born: Mar. 28, 1988 Birthplace: Hampton, VA

Calgary: 6th Season CFL: 6th Season

CAREER STATISTICS (REGULAR SEASON)


DEFE	NSIVE	TACKI	.ES				INTER	CEPTIC	INS			FUME	BLE REC	OVERI	ES	
YEAR	TEAM	TKL	STT	SK	TFL	YDS	INT	YDS	LG	TD	KD	FF	FR	YD	S LG	TD
2012	Cgy.	9	15	1	0	0	0	0	0	0	1	0	0	0	0	0
2013	Cgy.	57	9	5	2	2	1	0	0	0	2	0	2	0	0	0
2014	Cgy.	67	1	2	2	3	0	0	0	0	4	0	2	0	0	0
2015	Cgy.	72	5	5	1	0	0	0	0	0	0	1	1	0	0	0
CARE	R	205	30	13	5	5	1	n	n	n	7	1	5	n	n	n



recorded 70 total tackles while also leading the club with 6.5 sacks. He forced three fumbles, had three pass break-ups and blocked two kicks on special teams. He recorded five or more tackles in 10 of the Monarchs' 11 games and had a season-high 10 tackles against Virginia Military Institute. Mayo was the first ODU grad to sign with an NFL team. In 2009 with the Hofstra Pride, Mayo had 99 total tackles and 2.5 sacks. He played all 12 games and started five in 2008 and recorded 33 total tackles. In 2007, Mayo played in nine games, recording 18 total tackles. He redshirted in 2006.

PERSONAL

Mayo is heavily involved with Ronald McDonald House and makes regular visits as part of his Memories with Mayo program. He played four seasons at Kecoughtan High School in Hampton, Va. He was named to the All-Peninsula District First Team and All-Area Second Team as a senior after recording 74 tackles, 5.5 sacks, four forced fumbles and one interception as a linebacker. Mayo also played basketball in high school. Mayo's older borther, Jerod, was a Pro Bowl linebacker for the New England Patriots.



Regular season: 115 (16 with Cgy. in 2016, 18 with Cgy. in 2015, 12 with Cgy. in 2014, 18 with Cgy. in 2013, 14 with Cgy. in 2012, 1 with Ham. in 2011, 18 with Ham. in 2010, 18 with Ham. in 2009)

Playoffs: 6 (1 with Cgy. in 2016, 2 with Cgy. in 2015, 1 with Cgy. in 2014, 2 with Cgy. in 2012)

Grey Cup: 3 (with Cgy. in 2012, 2014 and 2016)

Grey Cup wins: 1 (with Cgy. in 2014)

ACQUIRED

Signed as a free agent on Sept. 4, 2011.

PRO PATH

McDaniel was signed as an undrafted free agent by the National Football League's Denver Broncos in 2007 and spent the season on their practice roster. After attending training camp with the Broncos in 2008, he was waived. He signed with the Hamilton Tiger-Cats on May 29, 2009, and was released on Aug. 31, 2011.

2016

(Calgary) McDaniel started 16 games and was the team's leading receiver with 1,074 yards - his third career 1,000-yard season - and four touchdowns on 83 catches. He added one carry for three yards and also had a two-point convert. He started the Western Final and had four catches for 131 yards and one touchdown and also started in the Grey Cup, making one catch for 51 yards before suffering a shoulder injury. He played his 100th regular-season game on June 25. He was on the one-game injury list for Games 17 and 18.

NOTABLE

- · First CFL game: July 1, 2009, vs Toronto
- · First reception: July 1, 2009, vs Toronto
- · First touchdown:
- Sept. 25, 2009, vs Montreal · Honoured: Hamilton's nominee for the Most Outstanding Rookie

McDANIEL MARQUAY

1 RECEIVER

College: Hampton HT: 5.10 WT: 208 Born: Apr. 20, 1984 Birthplace: Virginia Beach, VA

Calgary: 7th Season CFL: 9th Season

CAREER STATISTICS (REGULAR SEASON)

RECEIVI	NG					
YEAR	TEAM	REC	YDS	AVG	LG	TD
2009	Ham.	57	688	12.1	41	3
2010	Ham.	76	998	13.1	37	7
2011	Ham.	4	60	15.0	24	0
2012	Cgy.	53	744	14.0	50	3
2013	Cgy.	76	1,047	13.8	63	8
2014	Cgy.	54	792	14.7	43	4
2015	Cgy.	86	1,038	12.1	63	4
2016	Cgy.	83	1,074	12.9	53	4
CAREER		489	6,441	13.2	63	33



award in 2009

- Leader: Led the CFL in 2009 with 2,535 all-purpose yards
- Milestone: 1,000-yard receiver in 2013, 2015 and 2016
- Milestone: Played his 100th regular-season game on June 25, 2016, at BC
- · Record-breaker: Holds CFL single-season record for two-point converts (five in 2015)
- West Division all-star: 2013
- CFL all-star: 2013

COLLEGE

McDaniel played 46 games over four seasons with the Hampton Pirates (2003-06). He accumulated

151 receptions for 2,062 yards and a school-record 22 touchdowns along with 144 punt returns for a school-record 1,907 yards and two majors. He also set Hampton singleseason records with 59 receptions and 14 touchdowns in one year. He was named All Mid-Eastern Athletic Conference on three occasions.

PERSONAL

McDaniel is the Stamps' player representative for Kids Cancer Care. He was a receiver, kick returner and defensive back at Salem High School in Virginia.



Regular season: 108 (18 with Cgy. in 2016, 2 with Cgy. in 2015, 15 with Ssk. in 2015, 14 with Ssk. in 2014, 15 with Mtl. in 2013, 9 with Edm. in 2012, 18 with Edm. in 2011, 17 with BC in 2010) Playoffs: 7 (1 with Cgy. in 2016, 2 with Cgy. in 2015, 1 with Ssk. in 2014, 1 with Mtl. in 2013, 1 with Edm. in 2011, 1 with BC in 2010)

Grey Cup: 1 (with Cgy. in 2016) Grey Cup wins: 0

ACQUIRED

Calgary acquired Messam along with a 2016 fifth-round draft pick in a trade with the Saskatchewan Roughriders in exchange for national kicker Tyler Crapigna, a 2016 third-round draft pick and the rights to a negotiation-list player.

PRO PATH

Messam signed with the BC Lions as a free agent on May 14, 2010, and was traded to the Edmonton Eskimos on June 19, 2011, in exchange for a fifth-round selection in the 2013 draft. Messam signed with the National Football League's Miami Dolphins on Feb. 15, 2012, and returned to the Eskimos after being released by Miami on Aug. 25, 2012. He was traded to the Montreal Alouettes on Feb. 5, 2013. in exchange for a sixth-round pick in the 2013 draft. Messam signed with Saskatchewan as a free agent on July 9, 2014. He attended mini-camp with the NFL's New York Giants in 2008.

2016

(Calgary) Messam started 18 games and had 206 carries for a league-leading 1,198 yards and 11 touchdowns and 54 catches for 485 yards and one touchdown. He also had two two-point conversions – one on a rush and one on a catch. He started the Western Final and rushed 14 times for 84 yards and added two catches for 12 yards. He also started in the Grey Cup and had eight carries for 35 yards and added six catches for 59 yards and a duchdown. In the

MESSAM JEROME

33 RUNNING BACK

College: Graceland HT: 6.03 WT: 254
Born: Apr. 2, 1985 Birthplace: Toronto, ON

Calgary: 3rd Season CFL: 8th Season

CAREER STATISTICS (REGULAR SEASON)

RUSHIN	IG						RECE	IVING			
YEAR	TEAM	CAR	YDS	AVG	LG	TD	REC	YDS	AVG	LG	TD
2010	BC	23	92	4.0	16	2	5	57	11.4	20	0
2011	Edm.	195	1,057	5.4	51	6	27	248	9.2	18	0
2012	Edm.	42	168	4.0	22	1	8	76	9.5	18	0
2013	Mtl.	121	565	4.7	29	2	31	317	10.2	54	0
2014	Ssk.	70	382	5.5	25	1	8	134	16.8	36	0
2015	Ssk.	135	826	6.1	53	2	47	464	9.9	27	0
2015	Cgy.	28	180	6.4	26	0	47	464	9.9	27	0
2016	Cgy.	206	1,198	5.8	53	11	54	485	9.0	63	- 1
CAREER		820	4,468	5.4	53	25	186	1,814	9.8	63	1



Stamps' home-opener, he rushed for 137 yards on 16 carries and was named a CFL player of the week. He earned the honour again in Week 7 when he ran for 109 yards and a touchdown and added five catches for 36 yards against the Roughriders. He played his 100th regular-season CFL game in the Labour Day Classic. He was the first 1,000-yard rusher of the season, surpassing the plateau on Oct. 10 in Toronto. It was his third 1,000yard rushing season and second in a row and his 1,198 rushing yards were a career personal best. Messam was a West all-star, a CFL all-star and was named the CFL's Most Outstanding Canadian.

NOTABLE

- First CFL game:
- July 10, 2010, vs Saskatchewan
- First touchdown: Sept. 11, 2010, vs Toronto
- Honoured: CFL's Most Outstanding Canadian in 2011 and 2016
- West Division all-star: 2011, 2015, 2016

- CFL all-star: 2011, 2016
- Milestone: CFL rushing champion in 2016
- Milestone: Cracked 1,000-yard rushing mark in 2011, 2015 and 2016
- Milestone: Playerd 100th regularseason game on Sept. 5, 2016

COLLEGE

Messam wrapped up his collegiate career in 2009 at Graceland University in Iowa by rushing for 1,075 yards and 12 touchdowns on 197 carries and earning all-conference honours. He sat out the 2008 season with a knee injury. In 2007, Messam ran for 993 yards and 16 touchdowns on 197 carries. Prior to playing at Graceland, Messam played two seasons at the North Dakota State College of Science.

PERSONAL

Messam was a standout at Notre Dame Catholic Secondary School in Brampton, Ont. During the off-season, he works with young football players through the Super Elite Football Camp.



MICHEL MARKEN

80 RECEIVER INTERNATIONAL

College: Massachusetts HT: 5.11 WT: 190 Born: July 6, 1993 Birthplace: Orlando, FL Calgary: 2nd Season CFL: 2nd Season

ACOUIRED

Signed as a free agent on July 17, 2017.

PRO PATH

Michel originally signed with the Stampeders on Oct. 12, 2016, and spent two-and-a-half weeks on the practice roster. He signed with the National Football League's Minnesota Vikings as an undrafted free agent on May 6, 2016, and he was released on Aug. 29, 2016, at the conclusion of training camp.

2016

(Calgary) Michel spent two-and-a-half weeks on the Stampeders' practice roster.

COLLEGE

Michel played four seasons at UMass and, over the course of his career with the Minutemen, he made 92 catches for 1,016 yards and six touchdowns. He also had 28 carries for 162 yards and two touchdowns.

PERSONAL

Michel played receiver and safety at American Heritage high school in Plantation, Fla. He made 27 catches for 607 yards and eight touchdowns during his senior season. His brother Sony is a running back at the University of Georgia.





Regular season: 89 (18 with Cgy. in 2016, 18 with Cgy. in 2015, 17 with Cgy. in 2014, 18 with Cgy. in 2013, 18 with Cgy. in 2012)

Playoffs: 7 (1 with Cgy. in 2016, 2 with Cgy. in 2015, 1 with Cgy. in 2014, 1 with Cgy. in 2013, 2 with Cgy. in 2012)

Grey Cup: 3 (with Cgy. in 2012, 2014 and 2016)

Grey Cup wins: 1 (with Cgy. in 2014)

ACOUIRED

Signed as a free agent on Apr. 30, 2012.

2016

(Calgary) Mitchell dressed for 18 games (17 starts) and completed 412 passes in 606 attempts (68.0%) for 5,385 yards with 32 touchdowns and eight interceptions. He added 14 rushes for 60 yards and threw 11 two-point converts. He started the Western Final and completed 21 of 28 passes for 365 yards and three touchdowns and one interception, threw a two-point convert and added one carry for two yards. He also started the Grey Cup and completed 28 of 41 passes for 391 yards and two touchdowns and three interceptions. He was named a CFL player of the week when he completed 29 passes. for 364 yards and three touchdowns in the Stamps come-from-behind overtime victory over BC in Week 6. He earned a second CFL player of the week honour in Week 13 for his 353yard, two-touchdown performance against the RedBlacks. Week 14 saw him named a player of the week for the third time in the season, throwing for 361 yards and two touchdowns with no interceptions in the Stamps' 36-34 victory over Winnipeg. He was named a CFL player of the month for August after leading the Stamps to victories in all four games and completed 98 of 143 passes for 1,273 yards with four touchdowns, a pair of two-point converts and just one interception. Mitchell passed the 300-yard milestone in three of the four games in

MITCHELL BO LEVI

19 QUARTERBACK INTERNATIONAL

College: Eastern Washington HT: 6.02 WT: 206

Born: Mar. 3, 1990 Birthplace: Katy, TX

Calgary: 6th Season CFL: 6th Season

CAREER STATISTICS (REGULAR SEASON)

PASSING									
YEAR	TEAM	COM	ATT	PCT	YDS	LG	TD	INT	RATING
2012	Cgy.	12	21	57.1	168	50	2	2	75.1
2013	Cgy.	94	135	69.6	1,156	80	10	3	111.2
2014	Cgy.	264	417	63.3	3,389	102	22	8	98.3
2015	Cgy.	364	555	65.6	4,551	63	26	13	96.8
2016	Cgy.	412	606	68.0	5,385	76	32	8	107.9
CAREER		1,146	1,734	66.1	14,649	102	92	34	101.9

RUSHING	i .					
YEAR	TEAM	CAR	YDS	AVG	LG	TD
2012	Cgy.	34	67	2.0	10	5
2013	Cgy.	35	151	4.3	26	2
2014	Cgy.	35	232	6.6	20	4
2015	Cgy.	19	88	4.6	15	3
2016	Cgy.	14	60	4.3	20	0
CAREER		137	598	4.4	26	14



August and fell just short in the other as he amassed 298 yards in an Aug. 13 win in Saskatchewan. He was again named a CFL player of the month for September, leading the Stamps to a 4-0 record as he completed 103 of 149 passes (a 69.1-per cent completion rate) for 1,440 yards with nine touchdowns and just two interceptions. Mitchell passed for at

least 338 yards and two touchdowns in each September game and had a 114.5 QB rating for the month. Mitchell was named a West all-star, a CFL all-star and the CFL's Most Outstanding Player. He also earned his second consecutive Herm Harrison Memorial Award for his work in the community.



NOTABLE

- First CFL game: July 1, 2012, vs Montreal
- First touchdown pass: Sept. 14, 2012, vs Winnipeg
- First rushing touchdown: July 12, 2012, at Montreal
- Record-breaker: Tied Jeff Garcia's CFL record for most consecutive wins to start a career with seven
- Playoff standout: Named MVP of 2014 Grey Cup
- West Division all-star: 2015, 2016
- CFL All-Star: 2016
- Honoured: Stamps' nominee for Most Outstanding Player in 2015 and 2016
- Honoured: West Division finalist for Most Outstanding Player in 2015
- Honoured: CFL's Most Outstanding Player (2016)
- Herm Harrison Memorial Award: 2015 and 2016

COLLEGE

Mitchell spent two seasons (2010-11) with the Eastern Washington Eagles. He led EWU to its first national title in football when the Eagles won the 2010 NCAA Division I FCS National Championship with a 20-19 comeback victory over the University of Delaware. Mitchell was named the game's Most Outstanding Player after throwing three touchdown passes in the final 16 minutes of the game. Mitchell led the FCS in four statistical categories in 2011 including passing yards (4,009) and touchdown passes (33) on his way to breaking four school records. Mitchell's mark of 4,009 passing yards is a school record. He won the Walter Payton Award as best offensive player in the FCS and also was named the Big Sky Conference Offensive Player of the Year. Mitchell was named to seven All-American teams in 2011, including six first-team honours. In 2010, Mitchell was an all-Big Sky Conference honourable

mention and was named to the Big Sky all-academic squad after starting 14 of 15 games for the Eagles. Mitchell started his college career at Southern Methodist University and spent two seasons there (2008-09), starting 19 games and throwing for 4,590 yards, 36 touchdowns and 33 interceptions. Mitchell had six 300-yards passing games and six contests with at least three TD passes at SMU.

PERSONAL

Mitchell threw for 2,451 yards, 37 touchdowns and only four interceptions as a senior at Katy High School in Texas. He was a two-star Rivals.com and Scout.com prospect. Mitchell led his high school team to an undefeated season and a state championship. Mitchell was an interdisciplinary liberal arts major in college.



Regular season: 6 (6 with Cgy. in 2016)

Playoffs: 1 (1 with Cgy. in 2016) Grey Cup: 0

ACQUIRED

Signed as a free agent on May 3, 2016.

PRO PATH

Odiase played with the Arena Football League's Portland Thunder in 2015 and recorded 63.5 tackles and one interception in 14 games.

2016

(Calgary) Odiase made his CFL debut on June 25, 2016, against the BC Lions. He played a total of six games and had two defensive tackles and two special-teams tackles. He also played in the Western Final. Odiase spent time on the practice roster and was on the reserve list for Game 18.

NOTABLE

• First CFL game: June 25, 2016, at BC

COLLEGE

Odiase played four seasons (2010-13) at Sacramento State, playing 41 games and making 36 starts. He was named second-team all-Big Sky Conference as a junior in 2012 after recording 55 tackles, one sack and a team-leading three interceptions in 11 games. Odiase had 52 tackles, seven pass breakups and three interceptions during his senior campaign.

PERSONAL

Odiase was a league all-star during his senior season at St. Paul High School in Santa Fe Springs, Calif.

ODIASE OSAGIE

32 DEFENSIVE BACK INTERNATIONAL

College: Sacramento State HT: 6.00 WT: 186 Born: Feb. 21, 1991 Birthplace: Los Angeles, CA Calgary: 2nd Season

CAREER STATISTICS (REGILIAR SEASON)

CFL: 2nd Season

u , ., ,		•			- (1)	LUUL	UI 21	-450	"""							
DEFE	NSIVE	TACKL	.ES			INTE	RCEPTIC	ONS			FUME	LE REC	OVERIE	s		
YEAR	TEAM	TKL	STT	SK	TFL	INT	YDS	LG	TD	KD	FF	FR	YDS	LG	TD	
2016	Cgy.	2	2	0	0	0	0	0	0	0	0	0	0	0	0	
CAREE	2016 Cgy. CAREER		2	0	0	0	0	0	0	0	0	0	0	0	0	





Regular season: 107 (18 with Cgy. in 2016, 18 with Cgy. in 2015, 18 with Cgy. in 2014, 18 with Cgy. in 2013, 18 with Cgy. in 2012, 17 with Cgy. in 2011)

Playoffs: 8 (1 with Cgy. in 2016, 2 with Cgy. in 2015, 1 with Cgy. in 2014, 1 with Cgy. in 2013, 2 with Cgy. in 2012, 1 with Cgy. in 2011)

Grey Cup: 3 (with Cgy. in 2012, 2014 and 2016)

Grey Cup wins: 1 (with Cgy. in 2014)

ACOUIRED

Signed as a free agent on July 4, 2011.

PRO PATH

Paredes signed with the Winnipeg Blue Bombers on May 16, 2011, attended Blue Bombers training camp and dressed for the team's second pre-season game. He also attended Winnipeg's 2010 training camp.

2016

(Calgary) Paredes played 18 games and was 56-of-64 on field goals (longest: 52) with three singles. He made 30-of-37 converts and had 81 kickoffs for 5,378 yards (avg: 66.4, longest: 95 yards) and two singles for a total of 203 points. In the Western Final, he was two-for-two on field goals, four-for-four on converts and had six kickoffs for 371 yards (276 net). In the Grey Cup, he was twofor-two on field goals, three-of-four on converts and had five kickoffs for 282 yards (197 net). He had a streak of 32 straight field goals which ended in the Labour Day rematch. He kicked a 52-yard game-winning fielding on Sept. 24 against Winnipeg. Paredes was named a CFL player of the week when he accounted for 17 points in the Stamps' Week 7 win against the Riders including a five-for-five performance on field goals and a pair of extra points. He was named a CFL player of the month for August when he was perfect on all 17 of his fieldgoal attempts including two games in which he went five-for-five. The veteran

PAREDES RENE

30 KICKER NATIONAL

College: Concordia HT: 5.11 WT: 198
Born: May 15, 1985 Birthplace: Caracas, VE
Calgary: 7th Season
CFL: 7th Season

CAREER STATISTICS (REGULAR SEASON)

PLACE I	KICKING	PAT		FIELD G	OALS					
YEAR	TEAM	ATT	MD	ATT	MD	PCT	LG	S	PTS	
2011	Cgy.	48	48	45	35	77.8	50	5	158	
2012	Cgy.	49	49	43	40	93.0	46	0	170	
2013	Cgy.	50	49	57	54	94.7	52	2	213	
2014	Cgy.	53	53	45	33	73.3	47	2	155	
2015	Cgy.	30	26	47	41	87.2	51	3	156	
2016	Cgy.	37	30	64	56	87.5	52	3	203	
Career		267	255	301	259	86.0	52	15	1,055	



also kicked six extra points and had a total of 57 points during the month. Paredes was the Stamps' nominee for the CFL's Most Outstanding Special Teams Player.

NOTABLE

- First CFL game:
- July 8, 2011, at BC
- · First field goal:
- July 8, 2011, at BC (50 yards)
- Record-breaker: Holds CFL record with 39 consecutive regular-season field goals
- Record-breaker: Holds CFL record for field goal efficiency in a season with 94.7 per cent in 2013
- Leader: Tops in CFL in 2013 with 213 points
- Post-season standout: Perfect on eight field-goal attempts in three Grey Cup games
- West Division all-star: 2012, 2013, 2015
- CFL all-star: 2012, 2013, 2015
- Honoured: CFL's Most Outstanding Special Teams Player of the Year in 2013
- Honoured: Stamps' nominee for Most Outstanding Special Teams Player in 2012, 2013 and 2015

 Milestone: Reached 1,000 career points on Sept. 24, 2016, vs Winnipeg

COLLEGE

Paredes spent 2007-10 with the Concordia Stingers of the Quebec University Football League. He was among the top three field-goal kickers in Canadian university in each of his last two seasons at Concordia. In 2008, his senior season, he was good on 18 of 22 attempts for an 81.8-per cent success rate, good for third in the nation. In 2007, Paredes led the CIS with a field-goal percentage of 88.2 as he made 15 of 17 attempts and was a Quebec league all-star. During his college career, Paredes was good on 54 of 71 field-goal attempts.

PERSONAL

Paredes was born in Venezuela but grew up in Pierrefonds, Que. He attended CEGEP at John Abbott College and went to Felix Varela Senior High in Miami, Fla. During his senior year in high school, Paredes was first-team all-Dade County and first-team all-state



Regular season: 90 (18 with Cgy. in 2016, 18 with Cgy. in 2015, 18 with Cgy. in 2014, 17 with Cgy. in 2013, 5 with Cgy. in 2012, 14 with Cgy. in 2011)

Playoffs: 6 (1 with Cgy. in 2016, 2 with Cgy. in 2015, 1 with Cgy. in 2014, 1 with Cgy. in 2013, 1 with Cgy. in 2011)

Grey Cup: 2 (with Cgy. in 2014 and 2016)

Grey Cup wins: 1 (with Cgy. in 2014)

ACOUIRED

Selected in the first round (third overall) of the 2011 CFL draft and signed on May 20, 2011.

2016

(Calgary) Parker played 18 games (17 starts) and had 51 catches for 654 yards and four touchdowns. He added four carries for 48 yards. Parker caught a two-point convert to tie the game and force overtime against BC on July 29 and added another two-point convert against BC on Aug. 19. Parker also returned five kickoffs for 106 yards. Parker started in the Western Final and had two catches for 19 yards and had one catch for six yards and one kickoff return for 13 yards in the Grey Cup.

NOTABLE

- First CFL game: July 1, 2011, vs Toronto
- First reception: Aug. 6, 2011, vs Hamilton
- First interception: Sept. 17, 2011, vs BC
- First touchdown:
 July 26, 2013, at Winnipeg

COLLEGE

Parker played just five of eight conference games for the U of C Dinos in 2010 because of an upper arm injury but still earned a second straight Canada West all-star selection. He was named the Western Canada representative to the East-West Shrine Game at the Citrus Bowl in Orlando,

PARKER ANTHONY

86 RECEIVER NATIONAL

College: Calgary HT: 6.01 WT: 210

Born: Nov. 21, 1989 Birthplace: Vancouver, BC

Calgary: 7th Season CFL: 7th Season

CAREER STATISTICS (REGULAR SEASON)

RECEIVI	NG					
YEAR	TEAM	REC	YDS	AVG	LG	TD
2011	Cgy.	6	89	14.8	29	0
2012	Cgy.	0	0	0.0	0	0
2013	Cgy.	21	217	10.3	32	2
2014	Cgy.	33	360	10.9	58	4
2015	Cgy.	31	443	14.3	70	2
2016	Cgy.	51	654	12.8	57	4
CAREER		142	1,763	12.4	70	12




Fla., becoming the 10th Dino to earn that honour since 1985. He had a season-high 145 receiving yards and three touchdowns in Calgary's Canada West semifinal win over Regina to earn CIS offensive player of the week honours. In 2009, he led Canada West and finished third in the nation in receiving yards with 816. He added 228 rushing yards and scored a total of 10 touchdowns on the year-five receiving and five rushing. Parker also set a school record by returning the opening kickoff of the Canada West semi-final against Alberta 108 yards for a major. He followed that up with

a second kickoff return touchdown in the fourth quarter of the same game. He was named a Canada West all-star and a second team All-Canadian in 2009. In 2008, Parker led the Dinos with 35 catches for 500 yards.

PERSONAL

Parker's father, also named Anthony, played for Stamps in 1990. His uncle Andy Jonassen played for Stamps from 1976-80. Parker spends the offseason in Calgary and hits the court as a member of the Stampeders basketball team.



Regular season: 33 (18 with Cgy. in 2016, 13 with Cgy. in 2015, 2 with Cgy. in 2014)

Playoffs: 3 (1 with Cgy. in 2016, 2 with Cgy. in 2015)

Grey Cup: 1 (with Cgy. in 2016) Grey Cup wins: 0

ACQUIRED

Selected in the fourth round (28th overall) of the 2013 CFL draft and signed on Jan. 8, 2014.

PRO PATH

Power originally signed with the Stampeders on May 21, 2013, and spent six weeks on the practice roster before returning to university.

2016

(Calgary) Power played all 18 games and recorded 17 special-teams tackles, one defensive tackle, one forced fumble and one blocked punt. He also had two catches for four yards. Power played in the Western Final and recorded two special-teams tackles and he also had one special-teams tackle in the Grey Cup.

NOTABLE

- First CFL game: Sept. 1, 2014, vs Edmonton
- · First reception: June 26, 2015, vs Hamilton
- · First special-teams tackle: June 26, 2015, vs Hamilton
- · First punt block: June 25, 2016, at BC

COLLEGE

After starting the 2013 season on the Stampeders' practice roster, Power returned to Saskatchewan for his senior season and played eight games as a receiver, making 14 catches for 143 yards and one touchdown. On special teams, he recorded 10 total tackles including eight solo stops. Power also returned three kickoffs for 35 yards. In Saskatchewan's playoff game against Manitoba, Power had

POWER CHARLIE

A C RUNNING BACK

College: Saskatchewan HT: 6.03 WT: 242 Born: June 1, 1991 Birthplace: Chamblee, GA Calgary: 5th Season CFL: 5th Season

CAREER STATISTICS (REGULAR SEASON)

RECEIVI	NG					
YEAR	TEAM	REC	YDS	AVG	LG	TD
2014	Cgy.	0	0	0.0	0	0
2015	Cgy.	1	6	6.0	6	0
2016	Cgy.	2	4	2.0	2	0
CAREER		3	10	3.3	6	0



four catches for 62 yards. He played eight games for the Huskies in 2012, making 18 catches for 231 yards and two touchdowns. Prior to 2012, Power played linebacker for the Huskies. In 2011, he recorded 16 tackles and one fumble recovery in eight games.

PERSONAL

Power is the Stampeders' player representative for Canadian Blood Services. Prior to playing for the University of Saskatchewan, Power played both offence and defence while attending Holy Trinity Academy in his hometown of Okotoks. During his time at the Academy, he was a three-time winner of defensive player of the year honours.



RICHARDS RANDY

CO OFFENSIVE LINEMAN

College: Missouri State HT: 6.04 WT: 320 Born: Jan. 24, 1991 Birthplace: Kingston, JM

Calgary: 3rd Season CFL: 3rd Season

GAMES PLAYED THROUGH 2016

Regular season: 8 (5 with Cgy. in 2016, 1 with Cgy. in 2015, 2 with Ssk. in 2015)

Playoffs: 0 Grey Cup: 0

ACOUIRED

Traded from Saskatchewan on Sept. 29, 2015, in exchange for the rights to national offensive lineman Aaron Picton.

PRO PATH

Richards signed with the Roughriders as a free agent on May 29, 2015. Richards was signed as an undrafted free agent by the National Football League's San Diego Chargers on Apr. 27, 2013. He was added to the Tampa Bay Buccaneers' practice squad on Sept. 19, 2013, and released on Oct. 16, 2013.

2016

(Calgary) Richards had five starts including three at left tackle and two at right tackle. He started the season on the one-game injury list and was later moved to the practice roster before being activated for Game 12. He was on the reserve list for Game 16.

NOTABLE

 First CFL game: Aug. 22, 2015, vs Calgary

COLLEGE

Richards played two seasons at Missouri State (2011-12) and made 22 starts at right tackle. He was a co-captain for the Bears in 2012 and earned second-team all-Missouri Valley Conference honours. Prior to attending Missouri State, he played two seasons at the College of the Sequoias in Visalia, Calif.

PERSONAL

Richards was on the football, basketball and wrestling teams at Royal Palm Beach High School in Florida.





Regular season: 9 (9 with Cgy. in 2016)

Playoffs: 0 Grey Cup: 0

ACQUIRED

Signed as a free agent on July 25, 2016.

PRO PATH

Calgary originally signed Richardson as a free agent on Oct. 6, 2015, and he was released on Nov. 18, 2015. He signed with the Winnipeg Blue Bombers on May 27, 2015, and was released on June 21, 2015. Richardson was selected in the fifth round (157th overall) by the Pittsburgh Steelers in the 2014 National Football League draft and he signed on May 29, 2014. After attending camp with the Steelers, he was placed on the practice squad injured list and then released on Oct. 20, 2014. Richardson signed with the Kansas City Chiefs on Feb. 26, 2015, and released on Apr. 21, 2015. He attended 2015 training camp with the Arizona Cardinals and was released on Aug. 31, 2015. Richardson returned to the NFL in November of 2015 when he joined the Tennessee Titans' practice squad. He signed with the Carolina Panthers on May 17, 2016, and was released on July 14, 2016.

2016

(Calgary) Richardson played nine games (two starts) and had 12 defensive tackles, seven special-teams tackles and four knockdowns. He was on the one-game injury list for Games 13 and 18 and the reserve list for Game 14.

NOTABLE

- First CFL game:
- Aug. 13, 2016, at Saskatchewan
- First CFL start: Sept. 17, 2016, vs Ottawa

RICHARDSON SHAQUILLE

35 DEFENSIVE BACK INTERNATIONAL

College: Arizona HT: 6.00 WT: 191

Born: Mar. 21, 1992 Birthplace: Compton, CA

Calgary: 3rd Season CFL: 3rd Season

CAREER STATISTICS (REGULAR SEASON)

DEFE	NSIVE	TACKI	.ES			INTE	RCEPTIC	ONS			FUMB	LE REC	OVERIES	6	
YEAR	TEAM	TKL	STT	SK	TFL	INT	YDS	LG	TD	KD	FF	FR	YDS	LG	TD
2016	Cgy.	12	7	0	0	0	0	0	0	4	0	0	0	0	0
CARE	R	12	7	0	0	0	0	0	0	4	0	0	0	0	0




COLLEGE

Richardson played 49 games over four seasons (2010-13) at Arizona and recorded 189 total tackles, including eight tackles for loss, 10 interceptions, 30 pass breakups, three forced fumbles and two fumble recoveries. During his senior season in 2013, he played 13 games and had 55 tackles, three interceptions and four pass breakups. In 2012, he had 58 tackles, one interception, one forced fumble, one fumble recovery and a teamleading 14 pass breakups.

PERSONAL

Richardson played on both sides of the ball at Los Alamitos High School in California and as a senior he had 38 tackles, five interceptions on defence and 31 catches for 540 yards and five touchdowns on offence.



Regular season: 18 (18 with Cgy. in 2016)

Playoffs: 1 (1 with Cgy. in 2016) Grey Cup: 1 (with Cgy. 2016) Grey Cup wins: 0

ACQUIRED

Selected in the first round (sixth overall) in the 2016 draft and signed on May 17, 2016.

PRO PATH

Singleton signed with the NFL's Seattle Seahawks as an undrafted free agent on May 8, 2015, and also spent time with the New England Patriots and Minnesota Vikings.

2016

(Calgary) Singleton played 18 games (including 10 starts at middle linebacker) and registered 65 defensive tackles including five tackles for loss, three forced fumbles, a fumble recovery, four knockdowns and nine special-teams tackles. He started the Western Final and recorded two tackles and a knockdown. He also started the Grey Cup and had nine tackles and one fumble recovery.

NOTABLE

- First CFL game: June 25, 2016, at BC
- First CFL start: July 21, 2016, at Winnipeg

COLLEGE

Singleton was a three-year starter at Montana State and accumulated 246 tackles, including 31.5 tackles for loss, and four interceptions over his final two seasons with the Bobcats.

PERSONAL

Singleton is an active supporter of the Special Olympics organization. The California native became a Canadian citizen in October of 2015. He qualified for dual citizenship because his mother Kim was born in Toronto.

SINGLETON ALEX


49 LINEBACKER NATIONAL

College: Montana State HT: 6.02 WT: 235 Born: Dec. 7, 1993 Birthplace: Thousand Oaks, CA

Calgary: 2nd Season CFL: 2nd Season

CAREER STATISTICS (REGULAR SEASON)

DEFE	NSIVE	TACKI	LES			INTE	RCEPTI	ONS			FUME	LE REC	OVERIE	S	
YEAR	YEAR TEAM TKL STT SK			SK	TFL	INT	YDS	LG	TD	KD	FF	FR	YDS	S LG	TD
2016	Cgy.	65	9	0	5	0	0	0	0	4	3	1	0	0	0
CARE	R	65	9	0	5	0	0	0	0	4	3	1	0	0	0





Regular season: 131 (18 with Cgy. in 2016, 17 with Cgy. in 2015, 18 with Cgy. in 2014, 16 with Cgy. in 2013, 12 with Cgy. in 2012, 18 with Cgy. in 2011, 17 with Cgy. in 2010, 15 with Cgy. in 2008)

Playoffs: 10 (1 with Cgy. in 2016, 2 with Cgy. in 2015, 1 with Cgy. in 2014, 1 with Cgy. in 2013, 2 with Cgy. in 2012, 1 with Cgy. in 2011, 1 with Cgy. in 2010, 1 with Cgy. in 2008) Grey Cup: 4 (with Cgy. in 2008, 2012, 2014 and 2016)

Grey Cup wins: 2 (with Cgy. in 2008 and 2014)

ACQUIRED

Signed as a free agent on May 20, 2008.

PRO PATH

Smith attended a mini-camp with the NFL's Detroit Lions before joining the Arena League's San Jose SaberCats in 2007.

2016

(Calgary) Smith started 18 games and registered 70 defensive tackles including one tackle for loss. He also picked up one sack, one special-teams tackle and three knockdowns. He started the Western Final, recording five tackles, as well as the Grey Cup, during which he collected three tackles.

NOTABLE

- First CFL game: June 26, 2008, vs BC
- First sack: July 3, 2008, at Edmonton
- Milestone: Played 100th game on July 18, 2015, vs Winnipeg
- Career high: 85 tackles in 2014
- Pick-happy: Had four interceptions in two games in span of five days against Edmonton in 2010
- Honoured: Stamps' nominee for Most Outstanding Defensive Player in 2011
- West Division all-star: 2014
- CFL all-star: 2014
- Playoff standout: Has total of nine tackles in Stamps' Grey Cup wins in 2008 and 2014

SMITH BRANDON

28 DEFENSIVE BACK INTERNATIONAL

College: Sacramento State HT: 5.10 WT: 187 Born: Aug. 21, 1984 Birthplace: Oakland, CA Calgary: 10th Season CFL: 10th Season

CAREER STATISTICS (REGULAR SEASON)

DEFE	NSIVE	TACKI	LES			INTE	RCEPTIC	ONS			FUME	BLE REC	OVERIE	s	
YEAR	TEAM	TKL	STT	SK	TFL	INT	YDS	LG	TD	KD	FF	FR	YDS	LG	TD
2008	Cgy.	56	5	2	2	0	0	0	0	6	2	1	0	0	0
2009	Cgy.	0	0	0	0	0	0	0	0	0	0	0	0	0	0
2010	Cgy.	43	0	0	0	4	60	58	1	2	0	0	0	0	0
2011	Cgy.	65	0	0	0	1	2	2	0	6	1	1	0	0	0
2012	Cgy.	48	0	2	1	1	21	21	0	2	0	1	48	48	1
2013	Cgy.	60	1	0	3	0	0	0	0	3	1	1	0	0	0
2014	Cgy.	85	2	1	3	2	26	22	0	1	3	0	0	0	0
2015	Cgy.	57	1	1	0	3	80	48	0	8	0	0	0	0	0
2016	Cgy.	70	1	1	1	0	0	0	0	3	0	0	0	0	0
CADE	:D	191	10	7	10	11	190	50	1	21	7	1	/1Ω	40	1



COLLEGE

Smith led Sacramento State with three interceptions in 2005. He tallied 44 tackles, two sacks and seven pass breakups in just four games with the Hornets in 2004. He attended Sacramento State after transferring from Saint Mary's, which disbanded its football program following the 2003 season.

PERSONAL

Smith is an active player in the community, attending local events and participating in the Every Yard Counts program. Smith attended Oakland's McClymonds High School where he lettered in football, track and basketball. He was a first-team all-league and all-city defensive back as a senior. Smith works as an accountant during the CFL off-season.



SMITH QUINN

OFFENSIVE LINEMAN

College: Concordia HT: 6.02 WT: 303 Born: Sept. 19, 1991 Birthplace: Scarborough, ON

Calgary: 4th Season CFL: 4th Season

GAMES PLAYED THROUGH 2016

Regular season: 38 (10 with Cgy. in 2016, 17 with Cgy. in 2015, 11 with Cgy. in 2014)

Playoffs: 4 (1 with Cgy. in 2016, 2 with Cgy. in 2015, 1 with Cgy. in 2014)

Grey Cup: 2 (with Cgy. in 2014 and 2016)

Grey Cup wins: 1 (with Cgy. in 2014)

ACOUIRED

Selected in the first round (seventh overall) in the 2014 CFL draft and signed on May 27, 2014.

2016

(Calgary) Smith played 10 games (four starts) and had 10 tackles, three sacks and two knockdowns. He also played in the Western Final and dressed as the sixth offensive lineman in the Grev Cup. He was on the one-game injury list for Games 3-5, 9 and 18.

NOTABLE

- · First CFL game: June 28, 2014, vs Montreal
- · First tackle:
 - July 12, 2014, at Toronto
- First sack: Sept. 27, 2014, vs BC · Honoured: CFL's Canadian player
- of the week after three-sack game at BC Lions on Nov. 7, 2014

COLLEGE

Smith was a two-way player at Concordia, playing both offensive guard and defensive tackle for the Stingers. During his CIS career, he totalled 68.5 tackles and 13.5 sacks. In 2013, he played seven games and registered 13 tackles, three assisted tackles, one sack and five tackles for loss. In 2012, Smith had 28.5 tackles, seven sacks and one forced fumble in nine games. The 2011 campaign saw Smith register 25.5 tackles, 5.5 sacks and one forced fumble in nine games.



PERSONAL

Smith is a talented musician and has sung and played guitar at Calgary nightspots. He played football at Birchmont Park Collegiate Institute in Toronto before his time with the Stingers.



Regular season: **39** (16 with Cgy. In 2016, 15 with Cgy. in 2015, 8 with Cgy. in 2014)

Playoffs: 4 (1 with Cgy. In 2016, 2 with Cgy. in 2015, 1 with Cgy. in 2014)

Grey Cup: 2 (with Cgy. in 2014 and 2016)

Grey Cup wins: 1 (with Cgy. in 2014)

ACQUIRED

Selected in the third round (24th overall) of the 2014 CFL draft and signed on May 29, 2014.

2016

(Calgary) Thibault played 16 games and had 19 special-teams tackles and a fumble recovery. He recorded one special-teams tackle in the Western Final and also played in the Grey Cup. He was on the one-game injury list for the first two games of the season.

NOTABLE

- First CFL game: Aug. 9, 2014, vs Ottawa
- First special-teams tackle: Aug. 9, 2014, vs Ottawa
- Career high: Three special-teams tackles on Sept. 18, 2015, vs BC
- First touchdown: July 18, 2015, vs Winnipeg

COLLEGE

Thibault registered 21 tackles, one sack and two forced fumbles while helping Laval go 8-0 in 2013 en route to a Vanier Cup victory. He switched to defensive back for the 2013 season after spending his first three years as a receiver. He made Vanier Cup appearances in all four seasons, winning three.

THIBAULT ADAM

2 DEFENSIVE BACK NATIONAL

College: Laval HT: 6.00 WT: 204

Born: Mar. 26, 1990 Birthplace: Quebec City, QC

Calgary: 4th Season CFL: 4th Season


CAREER STATISTICS (REGULAR SEASON)

DEFE	NSIVE	TACKL	.ES			INTER	CEPTIC	NS			FUMB	LE REC	OVERIES	;		
YEAR	TEAM	TKL	STT	SK	TFL	INT	YDS	LG	TD	KD	FF	FR	YDS	LG	TD	
2014	Cgy.	0	5	0	0	0	0	0	0	0	0	0	0	0	0	
2015	Cgy.	0	13	0	0	0	0	0	0	0	0	1	10	10	1	
2016	Cgy.	0	19	0	0	0	0	0	0	0	0	1	0	0	0	
CAREE	R	0	37	0	0	0	0	0	0	0	0	2	10	10	1	



PERSONAL

In the 2014 CFL Combine, Thibault had the top 40-yard dash time (4.454 seconds) and also finished first in the left and right agility drills and the shuttle. He earned an invitation to the 2014 National Football League Super Regional Combine. His sister Genevieve has represented Canada in track, rugby and bobsleigh.



THORN CAM

58 OFFENSIVE LINEMAN NATIONAL

College: Guelph HT: 6.04 WT: 297

Born: Apr. 16, 1990 Birthplace: Midhurst, ON

Calgary: 2nd Season CFL: 4th Season

GAMES PLAYED THROUGH 2016

Regular season: **49** (13 with Cgy. in **2016**, 18 with BC in 2015, 18 with BC in 2014)

Playoffs: 3 (1 with Cgy. in 2016, 1 with BC in 2015, 1 with BC in 2014) Grey Cup: 0

ACQUIRED

Signed as a free agent on June 8, 2016.

PRO PATH

Thorn was selected in the seventh round (58th overall) by the BC Lions in the 2013 CFL draft. He played two seasons for BC and was released on May 26, 2016.

2016

(Calgary) Thorn played 13 games including three starts at centre and one start at left guard. He also played in the Western Final. Thorn started his first game for the Stamps on July 1. He was placed on the six-game injury list before Game 7 and returned for Game 12.

NOTABLE

• First CFL game: June 28, 2014, vs Edmonton

COLLEGE

Thorn played five seasons (2009-13) at Guelph, starting on the defensive side of the ball before switch to offensive line for his final season with the Gryphons. He was a first-team Ontario all-star and second-team all-Canadian at guard in 2013. He was the Ontario conference's rookie of the year in 2009 and over his career he played 41 games with 57 tackles, including 11 tackles for loss, and four sacks.



PERSONAL

Thorn is an alumnus of Eastview Secondary School on Barrie, Ont. In his first season at Guelph, he was a teammate of current Stamps punter Rob Maver.



Regular season: 83 (9 with Cgy. in 2016, 18 with Cgy. in 2015, 14 with Cgy. in 2014, 13 with Cgy. in 2013, 11 with Cgy. in 2012, 18 with Cgy. in 2011)

Playoffs: 8 (1 with Cgy. in 2016, 2 with Cgy. in 2015, 1 with Cgy. in 2014, 1 with Cgy. in 2013, 2 with Cgy. in 2012, 1 with Cgy. in 2011)

Grey Cup: 3 (with Cgy. in 2012, 2014 and 2016)

Grey Cup wins: 1 (with Cgy. in 2014)

ACOUIRED

Selected in the second round (ninth overall) of the 2011 CFL draft and signed on May 20, 2011.

2016

(Calgary) Turner started nine games and had 14 tackles including two sacks and two tackles for loss. He also had a knockdown. Turner started the Western Final and recorded three tackles and also started in the Grey Cup, registering one tackle. In the Labour Day rematch, he played on the offensive line for the last few minutes of regulation and in overtime to fill in for injured players. He began the season on the six-game injury list before being activated for Game 4 and was transferred back to the six-game injury list before Game 13.

NOTABLE

- · First CFL game: July 1, 2011, vs Toronto
- · First sack: Oct. 30, 2011, at Montreal
- · Honoured: Stamps' nominee for Most Outstanding Canadian
- · Playoff standout: Had five tackles in Stamps' 2014 Grey Cup win over Hamilton

TURNER JUNIOR

DEFENSIVE LINEMAN

College: Bishop's HT: 6.03 WT: 272 Born: Sept. 2, 1988 Birthplace: Toronto, ON Calgary: 7th Season

CFL: 7th Season

CAREER STATISTICS (REGULAR SEASON)

DEFE	NSIVE	TACKL	.ES			INTER	RCEPTIC	ONS			FUME	LE REC	OVERIE	s		
YEAR	TEAM	TKL	STT	SK	TFL	INT	YDS	LG	TD	KD	FF	FR	YDS	LG	TD	
2011	Cgy.	27	2	2	0	0	0	0	0	0	1	0	0	0	0	
2012	Cgy.	11	0	1	0	0	0	0	0	0	0	0	0	0	0	
2013	Cgy.	20	0	1	0	0	0	0	0	0	0	0	0	0	0	
2014	Cgy.	33	1	3	3	0	0	0	0	2	0	1	0	0	0	
2015	Cgy.	32	0	3	5	0	0	0	0	4	0	1	46	46	0	
2016	Cgy.	14	0	2	2	0	0	0	0	1	0	0	0	0	0	
CADEE	D	127	2	12	10	n	n	n	n	7	1	2	46	46	n	



COLLEGE

Turner played nine games for Bishop's during the 2010 season and recorded 19 solo tackles and 17 assisted tackles. He also had five tackles for loss and 1.5 sacks along with three pass breakups and one forced fumble. In 2009, he led Bishop's with 6.5 tackles for loss, recorded a sack and a forced fumble and returned an interception 39 yards for a touchdown.

PERSONAL

Turner is an active participant in PinkPower, the Stamps' program to raise funds for the battle against women's cancers. His cousin Steven Turner was a teammate at Bishop's and was drafted by the Toronto Argonauts in 2010.



VAUGHTERS JAMES

98 DEFENSIVE LINEMAN

College: Stanford HT: 6.02 WT: 247 Born: June 27, 1993 Birthplace: Chicago, IL

Calgary: 2nd Season CFL: 2nd Season

ACOUIRED

Signed as a free agent on May 22, 2017.

PRO PATH

Vaughters originally signed with the Stampeders on July 25, 2016, and was on the club's practice roster until Aug. 10, 2016. He signed with the National Football League's Green Bay Packers as an undrafted free agent on May 8, 2015, and he spent time on the club's practice roster. He signed with the New England Patriots on Jan. 21, 2016, and was released on May 2, 2016.

2016

(Calgary) Vaughters joined the practice roster on July 25 and remained there until he was released on Aug. 10.

COLLEGE

Vaughters played linebacker for four seasons at Stanford (2011-14), appearing in 54 games and making 18 starts. He recorded 124 total tackles for the Cardinal, including 21.5 tackles for loss, as well as 12.5 sacks, three forced fumbles and two fumble recoveries. As a senior in 2014, Vaughters had 50 tackles and 6.5 sacks including two-sack games against Utah and Maryland.

PERSONAL

Vaughters starred in football and track at Tucker High School in Tucker, Ga., and helped the Tigers win a regional football championship during his senior season. He also excelled in academics as he was on the honour roll and was a two-time Georgia Merit Scholar.





Regular season: **79** (18 with Cgy. in 2016, 18 with Cgy. in 2015, 18 with Cgy. in 2014, 12 with Cgy. in 2013, 13 with Cgy. in 2012)

Playoffs: 5 (1 with Cgy. in 2016, 2 with Cgy. in 2015, 1 with Cgy. in 2014, 1 with Cgy. in 2013)

Grey Cup: 2 (with Cgy. in 2014 and 2016)

Grey Cup wins: 1 (with Cgy. in 2014)

ACOUIRED

Signed as a free agent on June 10, 2012.

PRO PATH

Wall was selected in the sixth round (196th overall) by the Dallas Cowboys in the 2010 National Football League draft. After attending training camp with Dallas, he played for the Houston Texans and the Philadelphia Eagles during the 2010 season. He signed with the Arena Football League's Georgia Force on Feb. 2, 2012.

2016

(Calgary) Wall started all 18 games including one at safety. He earned West Division and CFL all-star honours after recording 47 tackles including two tackles for loss. He added three forced fumbles, a team-leading 17 knockdowns and four interceptions returned for a total of 118 yards including a 60-yard touchdown. Wall started in the Western Final and recorded one tackle and returned an interception 42 yards for a touchdown. He also started in the Grey Cup and registered five tackles. Before Game 14, he decided to wear jersey No. 31 for the rest of the season in honour of his late teammate Mylan Hicks.

NOTABLE

- First CFL game: July 12, 2012, at Montreal
- First sack: Sept. 3, 2012, vs Edmonton
- Career high: Ten tackles on Sept. 18, 2015, vs BC
- First interception: Aug. 17, 2013, at BC

WALL JAMAR

29 DEFENSIVE BACK INTERNATIONAL

College: Texas Tech HT: 5.10 WT: 200
Born: Jan. 10, 1988 Birthplace: Lubbock, TX
Calgary: 6th Season
CFL: 6th Season

CAREER STATISTICS (REGULAR SEASON)

DEF	NSIVE	TACK	LES			INTE	RCEPTIC	ONS			FUME	BLE REC	OVERIE	s	
YEAR	TEAM	TKL	STT	SK	TFL	INT	YDS	LG	TD	KD	FF	FR	YDS	S LG	TD
2012	Cgy.	34	1	2	1	0	0	0	0	3	0	0	0	0	0
2013	Cgy.	41	0	0	0	4	2	2	0	2	0	2	19	19	1
2014	Cgy.	64	2	0	1	6	130	50	1	5	0	0	0	0	0
2015	Cgy.	72	2	0	1	2	39	29	1	10	0	1	0	0	0
2016	Cgy.	47	0	0	2	4	118	60	1	17	3	0	0	0	0
CARE	FR	258	5	2	5	16	280	60	3	37	3	3	10	10	1



- First pick-six:
- Oct. 24, 2014, vs Saskatchewan
- Leader:
- Tops on Stamps and shared league lead with six interceptions in 2014
- West Division all-star: 2014, 2016
- CFL all-star: 2014, 2016

COLLEGE

Wall played four seasons at Texas Tech and was a starter for three years. Over the course of his Red Raiders career, he recorded 185 tackles and nine interceptions. He was named the defensive MVP of the Alamo Bowl in 2009, his senior season, after recording six tackles and an interception against Michigan State. He was second-team all-Big 12 Conference in 2007 after leading the team with five interceptions.

PERSONAL

Wall was a running back, defensive back and punter for Plainview High School and rushed for 2,735 yards and 42 touchdowns during his senior season.



Regular season: 29 (13 with Cgy. in 2016, 16 with Cgy. in 2015) Playoffs: 2 (2 with Cgy. in 2015) Grey Cup: 1 (with Cgy. in 2016) Grey Cup wins: 0

ACQUIRED

Signed on Feb. 18, 2015. Wiggan was selected in the fourth round (34th overall) of the 2014 CFL draft and originally signed with the Stampeders on May 27, 2014.

2016

(Calgary) Wiggan played 13 games (two starts) and had 12 tackles including one tackle for loss and also had two sacks. He played in the Grey Cup, recording one tackle and a knockdown. He was on the one-game injury list for Game 4 and the reserve list for Games 6 - 10.

NOTABLE

- · First CFL game: June 26, 2015, vs Hamilton
- · First tackle: July 18, 2015, vs Winnipeg
- · First sack: Aug. 22, 2015, at Saskatchewan

COLLEGE

With Queen's in 2014, Wiggan made 36 total tackles and led the Gaels with 5.5 sacks. He led Ontario University Athletics with four fumble recoveries and also had 12 tackles for loss and one forced fumble. Wiggan was named a second-team OUA all-star. In 2013, he recorded 28 total tackles along with three pass breakups, 5.5 sacks and two forced fumbles and was named a first-team all-star for a second consecutive season. He was chosen to play in the 2013 East-West Bowl. In 2012, Wiggan led the Gaels with six sacks and also recorded 30.5 tackles including 6.5 tackles for loss.

WIGGAN DEREK

7 DEFENSIVE LINEMAN

College: Queen's HT: 6.01 WT: 285 Born: July 27, 1992 Birthplace: Toronto, ON

Calgary: 3rd Season CFL: 3rd Season

CAREER STATISTICS (REGULAR SEASON)

DEFE	TACKI	TACKLES				INTERCEPTIONS					FUMBLE RECOVERIES					
YEAR	TEAM	TKL	STT	SK	TFL	INT	YDS	LG	TD	KD	FF	FR	YDS	S LG	TD	
2015	Cgy.	13	3	3	1	0	0	0	0	0	1	0	0	0	0	
2016	Cgy.	12	0	2	1	0	0	0	0	1	0	0	0	0	0	
CAREER		25	3	5	2	0	0	0	0	1	1	0	0	0	0	



PERSONAL

Wiggan attended high school at St. Michael's College in Toronto and was part of the school's city championship team in 2008. He was a history major at Queen's.



WILLIAMS UCAMBRE

61 OFFENSIVE LINEMAN INTERNATIONAL

College: South Alabama HT: 6.03 WT: 301 Born: Aug. 1, 1992 Birthplace: Phenix City, AL Calgary: 2nd Season CFL: 2nd Season

GAMES PLAYED THROUGH 2016

Regular season: 3 (3 with Cgy. in 2016)

Playoffs: 0 Grey Cup: 1 (with Cgy. in 2016) Grey Cup wins: 0

ACQUIRED

Signed as a free agent on May 12, 2016.

2016

(Calgary) Williams had three regularseason starts at right tackle and started the Grey Cup at right guard. He began the season on the practice roster. He was on the one-game injury list for Games 6 – 8 and the reserve list for Game 12.

NOTABLE

• First CFL start: July 29, 2016, vs BC

COLLEGE

Williams played four seasons at South Alabama and made 28 starts over his final three seasons (2012-14) with the Jaguars. He was second-team all-Sun Belt Conference as a junior in 2013.

PERSONAL

His full name is Ucambre Jakieron Thembiance Williams. He was a captain for the football and basketball teams for Central High School in Phenix City, Ala.





WILSON SPENCER

50 OFFENSIVE LINEMAN NATIONAL

Junior: Calgary Colts HT: 6.07 WT: 330 Born: April 7, 1988 Birthplace: Toronto, ON

Calgary: 7th Season CFL: 7th Season

GAMES PLAYED THROUGH 2016

Regular season: **79** (18 with Cgy. in 2016, 18 with Cgy. in 2015, 18 with Cgy. in 2014, 12 with Cgy. in 2013, 10 with Cgy. in 2012, 3 with Cgy. in 2011)

Playoffs: 6 (1 with Cgy. in 2016, 2 with Cgy. in 2015, 1 with Cgy. in 2014, 1 with Cgy. in 2013, 1 with Cgy. in 2011)

Grey Cup: 2 (with Cgy. in 2014 and 2016)

Grey Cup wins: 1 (with Cgy. in 2014)

ACOUIRED

Signed as a free agent on May 18, 2011.

2016

(Calgary) Wilson started 18 games including eight at right guard, four at right tackle and six at centre. He also started at centre in the Western Final and Grey Cup. He was named a West Division all-star, a CFL all-star and was the Stamps' nominee for the Jake Gaudaur Veterans' Award, which is presented annually to the Canadian CFL player who best demonstrates the attributes of Canada's veterans—strength, perseverance, courage, comradeship and contribution to Canadian communities.

NOTABLE

- First CFL game: Oct. 21, 2011, vs Saskatchewan
- First start:
- Aug. 9, 2012, at Hamilton Honoured:
 - Stamps' nominee for Most Outstanding Offensive Lineman in 2015
- Honoured:
 Stamps' nominee for the Jake
 Gaudaur Veterans' Award in 2016
- West Division all-star: 2015, 2016
- CFL all-star: 2015, 2016



JUNIOR

Wilson spent three seasons with the Calgary Colts of the Prairie Football Conference and was named to the PFC's all-star team for three straight seasons. He was named the Colts' most valuable lineman on three occasions and in 2009 was named the team's MVP. Prior to his time with the Colts, Wilson played for the Okanagan Sun junior football team.

PERSONAL

Wilson is the Stamps' player rep for the CUPS organization and also works with the Heart and Stroke Foundation with the Jump Rope for Heart program. He is an alumnus of Calgary's Henry Wise Wood High School.



Regular season: 55 (12 with Ham. in 2016, 12 with Ham. in 2015, 17 with Tor. in 2014, 9 with Wpg. and 3 with Tor. in 2013, 2 with Wpg. in 2012)

Playoffs: 3 (2 with Ham. in 2015, 1 with Ham. in 2016)

Grey Cup: 0

ACQUIRED

Signed as a free agent on Feb. 17, 2017.

PRO PATH

Woodson was selected in the fourth round (29th overall) by the Winnipeg Blue Bombers in the 2010 CFL draft. On Sept. 9, 2013, he was traded to the Toronto Argonauts along with a fifth-round pick in the 2014 draft in exchange for offensive lineman Marc Parenteau and a third-round pick in the 2014 draft. Woodson signed with the Hamilton Tiger-Cats as a free agent on Feb. 11, 2015.

2016

(Hamilton) In 12 games for the Ticats, Woodson carried the ball 13 times for 62 yards and a touchdown and had four receptions for 47 yards. He also made four special-teams tackles. He scored his first career touchdown in a Week 20 contest against Montreal. Woodson also played in the Eastern Semi-Final against Edmonton and had two carries for 10 yards and made one special-teams tackle.

NOTABLE

- First CFL game: June 29, 2012, at BC
- First reception: Sept. 1, 2013, at Saskatchewan
- First touchdown: Nov. 5, 2016, vs Montreal

WOODSON ANTHONY

21 RUNNING BACK NATIONAL

College: Calgary HT: 6.00 WT: 215
Born: Jan. 7, 1988 Birthplace: Calgary, AB
Calgary: 1st Season
CFL: 6th Season

CAREER STATISTICS (REGULAR SEASON)

RUSHING									RECEIVING				
	YEAR	TEAM	CAR	YDS	AVG	LG	TD	REC	YDS	AVG	LG	TD	
	2012	Wpg.	2	3	1.5	2	0	0	0	0.0	0	0	
	2013	Wpg./Tor.	5	4	0.8	4	0	1	-3	-3.0	-3	0	
	2014	Tor.	14	52	3.7	8	0	8	60	7.5	16	0	
	2015	Ham.	24	113	4.7	17	0	3	13	4.3	20	0	
	2016	Ham.	13	62	4.8	11	1	4	47	11.8	28	0	
	CAREER		58	234	4.0	17	1	16	117	7.3	28	0	



COLLEGE

Woodson played five seasons for the University of Calgary Dinos. He was with the team from 2006-08, sat out the 2009 season because of injuries, and then closed out his university career with two more seasons in 2010 and 2011. He led Canada West with 1,183 rushing yards in 2007 and earned first-team conference and second-team all-Canadian honours. He scored two touchdowns – one rushing and one receiving – in the Dinos' 2008 Hardy Cup victory over Simon Fraser.

PERSONAL

Woodson's father Tony was a linebacker who played four seasons in the CFL including two with the Stampeders (1985-86). Anthony Woodson is an alumnus of Calgary's St. Francis High School.



NEW ADIDAS SIDELINE GEAR AVAILABLE NOW

STAINIPEDERS

STAMPS STORE HOURS

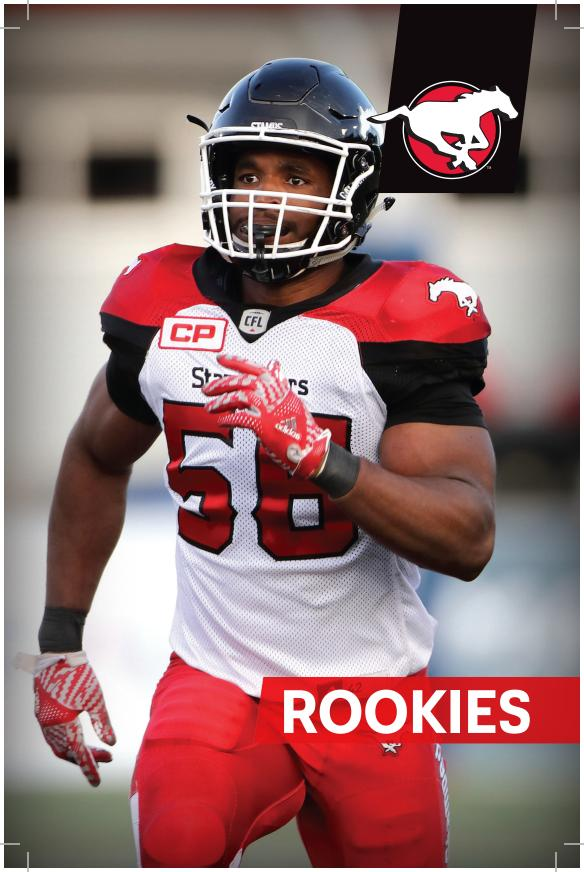
Monday - Friday	8:30 a.m 5 p.m.
Saturday	10 a.m 3 p.m.
Sunday	 Closed

Extended hours in the days before home games.

403-289-4441 store@stampeders.com ■stampsstore

STORE.STAMPEDERS.COM

33 MESSAM





ADELEKE TUNDE

DEFENSIVE BACK

College: Carleton HT: 5.10 WT: 190 Born: Dec. 7, 1995 Birthplace: Lagos, NG

CFL·1 | STAMPS·1

ACOUIRED

Selected in the third round (25th overall) of the 2017 CFL draft and signed on May 24, 2017.

COLLEGE

Adeleke played four seasons (2013-16) at Carleton, seeing action as both a defensive back and a kick returner. He earned first-team Ontario University Athletics and all-Canadian honours as a returner in 2015 and 2016 and was a second-team OUA all-star at defensive back in both 2014 and 2016. He had nine career punt-return touchdowns for the Ravens including five in 2016. For his career, he averaged 16.0 yards on 122 punt returns and 26.2 yards on 44 kickoff returns. Defensively, he recorded 127 total tackles including four tackles for loss, four interceptions and seven pass breakups.

PERSONAL

Adeleke posted the fastest time in the 40-yard dash at the 2017 CFL draft combine. He is an alumnus of St. Francis Xavier High School in the Ottawa-area community of Gloucester.





COLLING RANDY

96 DEFENSIVE LINEMAN NATIONAL

College: Gannon HT: 6.05 WT: 312 Born: May 10, 1990 Birthplace: Arcade, NY

CFL·1 | STAMPS·1

ACOUIRED

Selected in the first round (sixth overall) of the 2017 CFL draft and signed May 18, 2017.

PRO PATH

Colling attended mini-camps with the National Football League's New York Giants and New York Jets in 2012. In 2014, he signed a futures contract with the Buffalo Bills. Colling played four seasons with the Arena Football League's Cleveland Gladiators, accumulating 74 tackles and 14.5 sacks.

COLLEGE

Colling played four seasons (2008–11) at Gannon University, a Division II school in Erie, Pa. In his senior season, he led the Golden Knights with 88 total tackles, 21.5 tackles for loss and nine sacks as he was named a first-team all-American and was a finalist for the Gene Upshaw Award as the top lineman in Division II. Over the course of his career, he accumulated 220 tackles including 48 tackles for loss and 25 sacks and was a three-time Pennsylvania State Athletics Conference first-team all-star.

PERSONAL

Colling was born in the U.S. but qualified for Canadian citizenship and national status in the CFL because his father Kirby was born in Hamilton, Onthe He earned first-team all-state honours and was the Western New York Section VI Class A South Defensive Player of the Year while playing for Pioneer High School in Yorkshire, N.Y. He was also a two-time conference, division and sectional champion in wrestling at Pioneer.



JONES RILEY

52 LINEBACKER NATIONAL

College: UBC HT: 6.01 WT: 220 Born: Nov. 8, 1993 Birthplace: Mississauga, ON

CFL·1 | STAMPS·1

ACOUIRED

Signed as a free agent on May 15, 2017.

COLLEGE

Jones played 34 games over five seasons (2012–16) with the UBC Thunderbirds. He accumulated 63 solo tackles, 79 assisted tackles, 1.5 sacks, 11 tackles for loss, two forced fumbles, one fumble recovery for touchdown, one interception and one blocked kick. In 2016, he recorded career highs with 20 solo tackles and 21 assisted tackles and he had 7.5 tackles for loss, 1.5 sacks and a forced fumble. In the Hardy Cup against the University of Calgary, he returned an interception 53 yards for a touchdown. Jones was a member of the Thunderbirds' Vanier Cup-championship squad in 2015.

PERSONAL

Jones was a co-captain during his senior season at South Delta Secondary School.



KASHAK MICHAEL

O DEFENSIVE LINEMAN

College: McMaster HT: 6.01 WT: 239 Born: June 11, 1993 Birthplace: Courtice, ON

CFL·1 | STAMPS·1

ACOUIRED

Signed on Mar. 9, 2017. Kashak was selected in the sixth round (51st overall) of the 2016 CFL draft and originally signed with the Stampeders on May 17, 2016.

2016

(Calgary) Kashak attended training camp with the Stampeders before returning to university and playing his final season at McMaster.

COLLEGE

Kashak was a first-team Canadian and conference all-star at McMaster in 2016 after leading Ontario University Athletics with 11.5 sacks. He also had 29.5 tackles, including 16.5 tackles for loss, and two forced fumbles. Kashak was also a first-team Ontario all-star in 2015 after leading the conference with 8.5 sacks. In 39 career games over five seasons (2012-16) for the Marauders, he accumulated 91.5 tackles including 42.5 tackles for loss, 29 sacks, four forced fumbles and one interception.

PERSONAL

Kashak topped all defensive linemen in the bench press at the 2016 CFL combine with 25 reps. He is a product of Holy Trinity Catholic Secondary School in Courtice, Ont.





LEVELS PATRICK

DEFENSIVE BACK INTERNATIONAL

College: Baylor HT: 5.11 WT: 192 Born: July 13, 1994 Birthplace: Dallas, TX

CFL·1 | STAMPS·1

ACQUIRED


Signed as a free agent on May 28, 2017.

COLLEGE

Levels played 51 games over four seasons (2013-16) at Baylor. He recorded 90 total tackles including 14 tackles for loss and 6.5 sacks. He also had four forced fumbles and two pass breakups. During his senior season with the Bears, he returned six kickoffs for 127 yards.

PERSONAL

In 2014, he was part of a group of Baylor student-athletes who made a mission trip to Zambia. He was an all-state defensive back and also played wildcat quarterback and returned punts at Dallas' Roosevelt High School.





LYNCH JULAN

85 RECEIVER NATIONAL

College: Saskatchewan HT: 6.02 WT: 228 Born: June 19, 1994 Birthplace: May Pen, JM

CFL·1 | STAMPS·1

ACQUIRED

Selected in the second round (17th overall) of the 2017 CFL draft and signed on May 18, 2017.

COLLEGE

In 28 career games over five seasons (2012-16) at the University of Saskatchewan, Lynch made 85 catches for 1,133 yards and seven touchdowns. He also had five carries for 32 yards. Over the 2015 and 2016 seasons, Lynch played 14 games and had 77 receptions for 1,061 yards and five scores.

PERSONAL

Lynch is a product of Michael A. Riffel Catholic High School in Regina. He played basketball for the Royals and started playing football in Grade 11.





MILANOVIC-LITRE ANTE

34 RUNNING BACK NATIONAL

College: Simon Fraser HT: 6.00 WT: 227 Born: Oct. 17, 1994 Birthplace: Vancouver, BC

CFL·1 | STAMPS·1

ACQUIRED

Selected in the fourth round (28th overall) of the 2017 CFL draft and signed on May 18, 2017.

COLLEGE

In 38 career games over four seasons (2013–16) at Simon Fraser, Milanovic-Litre saw action at both tailback and fullback. He rushed for 789 yards and two touchdowns while making 72 catches for 516 yards and one score. As a junior in 2015, he was second-team all-Great Northwest Athletic Conference after rushing for 648 yards and making 38 receptions for 272 yards.

PERSONAL

Milanovic-Litre is a graduate of Notre Dane Regional Secondary School in Vancouver. He played both defence and offence in high school and also did some punting.





RENFROW JUSTIN

OFFENSIVE LINEMAN INTERNATIONAL

College: Miami HT: 6.04 WT: 330 Born: Nov. 23, 1989 Birthplace: Philadelphia, PA

CFL·1 | STAMPS·1

ACOUIRED

Signed as a free agent on July 19, 2017.

PRO PATH


Renfrow signed with the National Football League's Arizona Cardinals as an undrafted free agent on May 10, 2014. He was released Aug. 25, 2014. He joined the Green Bay Packers' practice squad on Nov. 24, 2014, and was released Dec. 30, 2014. Renfrow was added to the Seattle Seahawks' practice squad on Jan. 1, 2015. He signed with the San Francisco 49ers on May 18, 2015, and was released at the conclusion of the 49ers' 2015 training camp. He signed a futures contract with the Dallas Cowboys on Jan. 20, 2016, and was signed by the Buffalo Bills on June 17, 2016.

COLLEGE

Renfrow played on the defensive line at the collegiate level including his senior season at Miami in 2013. In 13 games for the Hurricanes, he had 36 total tackles and one forced fumble. He transferred to Miami after three seasons at Virginia where he played 22 games and had 18 tackles including 1.5 tackles for loss.

PERSONAL

Renfrow played defensive line and tight end for William Penn Charter School in Philadelphia.





ROSE MIKE

91 DEFENSIVE LINEMAN INTERNATIONAL

College: North Carolina State HT: 6.02 WT: 264 Born: July 23, 1992 Birthplace: Fountain Inn, SC

CFL·1 | STAMPS·1

ACOUIRED

Signed as a free agent on May 24, 2017.

PRO PATH


Rose joined the New York Giants was signed as an undrafted free agent in 2016 and was released at the end of training camp.

COLLEGE

Rose appeared in 51 games over four seasons (2012–15) at North Carolina State. He recorded 121 tackles, 34 tackles for loss, 17 sacks and four forced fumbles for the Wolfpack. As a freshman, Rose blocked a punt which led to the game-winning touchdown against the third-ranked Florida State Seminoles.

PERSONAL

Rose was a three-year captain at Hillcrest High School in Simpsonville, S.C. He saw time on the offensive side of the ball in high school, registering four rushing touchdowns.



83 I 83



ROSS MARVIN

17 DEFENSIVE BACK INTERNATIONAL

College: Florida A&M HT: 5.11 WT: 187 Born: May 11, 1990 Birthplace: Jacksonville, FL

CFL·1 | STAMPS·1

ACOUIRED

Signed as a free agent on May 15, 2017.

PRO PATH

Ross played three seasons (2013–15) for the Columbus Lions of the Professional Indoor Football League and one season (2016) with the Cleveland Gladiators of the Arena Football League. He signed with the National Arena League's Jacksonville Sharks on Dec. 22, 2016.

COLLEGE

Ross played four seasons (2009–12) at Florida A&M, accumulating 113 total tackles, four interceptions, 14 pass breakups, one fumble recovery, one forced fumble and one blocked kick during his time with the Rattlers.

PERSONAL

Ross was named the Arena Football League's rookie of the year in 2016. He participated in football, basketball and track at Trinity Christian Academy in Jacksonville, Fla. Ross earned second-team all-conference honours during his senior season.





SEFON JORDAN

DEFENSIVE BACK INTERNATIONAL

College: St. Cloud State HT: 6.00 WT: 193 Born: July 25, 1993 Birthplace: Abidjan, Cl

CFL·1 | STAMPS·1

ACQUIRED

Signed as a free agent on May 15, 2017.

PRO PATH


Sefon was signed as an undrafted free agent by the National Football League's Atlanta Falcons on May 5, 2016.

COLLEGE

Sefon played 47 games over four seasons (2012-15) at St. Cloud State. He amassed 217 total tackles for the Huskies with 13 tackles for loss, six interceptions, three forced fumbles and one fumble recovery. He was firstteam all-conference in 2014, secondteam all-conference in 2012 and 2013 and honourable mention in 2015.

PERSONAL

Sefon earned four letters in football at Richfield High School. He also competed in basketball as well as track and field.





STANZI RICKY

12 QUARTERBACK INTERNATIONAL

College: Iowa HT: 6.05 WT: 215 Born: Sept. 3, 1987 Birthplace: Painesville, OH

CFL·1 | STAMPS·1

ACOUIRED

Signed as a free agent on May 16, 2017

PRO PATH


Stanzi was selected by the Kansas City Chiefs in the fifth round (135th overall) of the 2011 National Football League draft. After two seasons with the Chiefs, he was released on Aug. 25, 2013, and claimed on waivers by the Jacksonville Jaguars on Aug. 27, 2013. He joined the Houston Texans' practice squad on Dec. 16, 2014, and signed a futures contract with the New York Giants on Jan. 7, 2015. Stanzi joined the Detroit Lions' practice roster on Sept. 8, 2015, and attended a tryout camp with the Cleveland Browns in 2016.

COLLEGE

Stanzi played 41 games over five seasons (2006–11) at the University of lowa. During his career with the Hawkeyes, he completed 542 of 907 passes for 7,377 yards, 56 touchdowns and 31 interceptions and also scored two rushing touchdowns. Stanzi posted a 26-9 record as lowa's starter. During his senior season, he passed for 3,004 yards and 25 touchdowns with just six interceptions in 13 games.

PERSONAL

In 2006, Stanzi's redshirt season at lowa, the Hawkeyes' starting quarterback was former Stampeder Drew Tate. A graduate of Lake Catholic High School in Mentor, Ohio, Stanzi was the state's Division III offensive player of the year in 2005.





THURMAN JAMEER

56 LINEBACKER INTERNATIONAL

College: Indiana State HT: 6.00 WT: 225 Born: Jan. 20, 1995 Birthplace: Chicago, IL

CFL·1 | STAMPS·1

ACOUIRED

Signed as a free agent on May 28, 2017.

PRO PATH

Thurman attended rookie camp with the National Football League's San Francisco 49ers in 2017.

COLLEGE

Thurman played 48 games over four seasons (2013-16) at Indiana State. Thurman finished his career with the Sycamores as the school's 11th all-time leader in total tackles with 340. He had 28 tackles for loss, five interceptions, seven forced fumbles and five fumble recoveries.

PERSONAL

Thurman competed in football and wrestling at Proviso West High School in Hillside, III. He grew up in Bellwood, III.





WILLIAMS TERRY

38 RUNNING BACK INTERNATIONAL

College: Kutztown HT: 5.09 WT: 204 Born: Mar. 11, 1992 Birthplace: Morristown, NJ

CFL·1 | STAMPS·1

ACOUIRED

Signed as a free agent on May 16, 2017.

PRO PATH

Williams was signed as an undrafted free agent by the National Football League's New York Jets on Aug. 3, 2016. He was released on Aug. 28, 2016. He also attended rookie minicamp with the New York Giants in 2016.

COLLEGE

Williams was a two-time secondteam all-Pennsylvania State Athletic Conference all-star in both of his seasons (2014 and 2015) at Kutztown. In 2015, he rushed for 817 yards and 13 touchdowns while adding five catches for 68 yards and a major. His 98-yard run in an Oct. 24 game against East Stroudsburg set a school record for longest rushing touchdown. In 2014, he rushed for 725 yards and nine touchdowns. Prior to attending Kutztown, Williams played two seasons at Phoenix College, a junior college in Arizona.

PERSONAL

Williams is an alumnus of Cosby High School in Midlothian, Va.





FOOTBALL STATISTICS

CFL 2016 STANDINGS

WEST DIVISION

EAST DIVISION

	W	L	T	F	Α	PCT
Calgary	15	2	1	586	369	.861
BC	12	6	0	545	454	.667
Winnipeg	11	7	0	497	454	.611
Edmonton	10	8	0	549	496	.556
Saskatchewan	5	13	0	350	530	.278

	W	L	T	F	Α	PCT
Ottawa	8	9	1	486	498	.472
Hamilton	7	11	0	507	502	.389
Montreal	7	11	0	383	415	.389
Toronto	5	13	0	383	568	.278

CALGARY STAMPEDERS 2016 RESULTS

GAME	DATE	AWAY		HOME		ATT	RECORD
PRE-SE	ASON .						
1	Saturday, June 11	Edmonton	23	Calgary	13	28,367	0-1
2	Friday, June 17	Calgary	31	BC	21	17,630	1-1
REGUL	AR SEASON						
1	Saturday, June 25	Calgary	18	BC	20	21,386	0-1
2	Friday, July 1	Winnipeg	22	Calgary	36	26,815	1-1
3	Friday, July 8	Calgary	26	Ottawa	26 (OT)	24,621	1-1-1
4	Thursday, July 21	Calgary	33	Winnipeg	18	24,677	2-1-1
5	Friday, July 29	BC	41	Calgary	44 (OT)	27,651	3-1-1
6	Thursday, Aug. 4	Saskatchewan	15	Calgary	35	28,532	4-1-1
7	Saturday, Aug. 13	Calgary	19	Saskatchewan	10	33,427	5-1-1
8	Friday, Aug. 19	Calgary	37	BC	9	21,341	6-1-1
9	Sunday, Aug. 28	Hamilton	24	Calgary	30	26,271	7-1-1
10	Monday, Sept. 5	Edmonton	24	Calgary	45	31,440	8-1-1
11	Saturday, Sept. 10	Calgary	34	Edmonton	28 (OT)	35,278	9-1-1
12	Saturday, Sept. 17	Ottawa	23	Calgary	48	26,529	10-1-1
13	Saturday, Sept. 24	Winnipeg	34	Calgary	36	27,159	11-1-1
14	Saturday, Oct. 1	Calgary	36	Hamilton	17	23,741	12-1-1
15	Monday, Oct. 10	Calgary	48	Toronto	20	14,224	13-1-1
16	Saturday, Oct. 15	Montreal	8	Calgary	22	25,351	14-1-1
17	Friday, Oct. 21	Toronto	13	Calgary	31	27,520	15-1-1
18	Sunday, Oct. 30	Calgary	8	Montreal	17	20,562	15-2-1
PLAYO	FFS						
WF	Sunday, Nov. 20	BC	15	Calgary	42	32,115	
GC	Sunday, Nov. 27	Calgary	33	Ottawa	39 (OT)	33,421	

TEAM STATS

	Calgary	Opponents
Total first downs	400	377
Rushing	124	97
Passing	238	249
Penalty	38	31
Yards passing	5,655	5,223
Yds/game	314.2	290.2
Completions/attempts	441/652	466/712
Percentage complete	67.6	65.4
Yards/attempt	8.7	7.3
Yards/completion	12.8	11.2
Yards rushing	1,744	1,303
Yards/game	96.9	72.4
Total rushes	331	284
Yards/rush	5.3	4.6
Gross offence	7,399	6,526
Team losses	232	418
Net offence	7,167	6,108
Avg. net offence	398.2	339.3
Plays from scrimmage	1,032	1,066

	Calgary	Opponents
Punts	99	119
Punt yds.	4,641	5,460
Punt avg.	46.9	45.9
Punt returns	94	74
Punt return yds.	1,191	979
Punt return avg.	12.7	13.2
Kickoffs	91	66
Kickoff yds.	4,802	3,845
Kickoff avg.	64.9	44.2
Kickoff returns	48	67
Kickoff return yds.	5,980	4,289
Kickoff return avg.	65.7	65.0
Total turnovers	26	45
Passes intercepted	10	11
Fumbles lost	9	13
Downs	7	21
Penalties	141	143
Yards penalized	1,291	1,388

SCORING (KICKING) NO. PLAYER 30 R. Paredes 203 203 203 117 CON 30 R. Pa Total Opponents 30 30 25

SCORING (TD)

NO.	PLAYER	RSH	REC	KR	PR	MFG	INT	FUM	2PT	PTS
33	J. Messam	- 11	1	0	0	0	0	0	2	76
89	D. Daniels	0	9	0	0	0	0	0	2	58
15	 A. Buckley 	8	0	0	0	0	0	0	0	48
81	B. Grant	0	4	0	0	0	0	0	2	28
86	 A. Parker 	0	4	0	0	0	0	0	2	28
16	M. McDaniel	0	4	0	0	0	0	0	- 1	26
88	K. Jorden	0	3	0	0	0	0	0	- 1	20
87	S. Charbonnea	au O	2	1	0	0	0	0	0	18
26	R. Cote	0	2	0	0	0	0	0	- 1	14
34	T. Harrison	2	0	0	0	0	0	0	0	12
84	G. Wilson	0	2	0	0	0	0	0	0	12
1	L. Durant	0	1	0	0	0	0	0	- 1	8
14	R. Finch	0	0	0	1	0	0	0	0	6
24	J. Burnett	0	0	0	0	0	1	0	0	6
29	J. Wall	0	0	0	0	0	1	0	0	6
95	J. Davis	0	0	0	0	0	0	1	0	6
Total		21	32	1	1	0	2	1	12	372
Oppor	nents	11	24	0	2	0	1	1	6	246

PASSING

	122//14								
NO.	PLAYER	CMP	ATT	PCT	YDS	AVG	LG	TDS	INT
19	B. Mitchell	412	606	68.0%	5,385	8.9	76	32	8
4	D. Tate	27	43	62.8%	255	5.9	27	0	2
15	A. Buckley	1	2	50,0%	13	6.5	13	0	0
6	R. Maver	1	11	100.0%	2	2.0	2	0	0
Tota		441	652	67.6%	5,655	8.7	76	32	10
Opp	onents	466	712	65.4%	5,223	7.3	104	24	11

RECEIVING

NO.	PLAYER	REC	YDS	AVG	LG	TD
16	M. McDaniel	83	1,074	12.9	33	4
89	D. Daniels	51	885	17.4	76	9
86	 A. Parker 	51	654	12.8	57	4
81	B. Grant	44	625	14.2	50	4
88	K. Jorden	42	580	13.8	48	3
33	J. Messam	54	485	9.0	63	1
1	L. Durant	35	402	11.5	32	1
87	S. Charbonne	au 18	249	13.8	64	3
85	J. West	19	229	12.1	37	0
84	G. Wilson	10	182	18.2	75	2
26	R. Cote	12	99	8.3	14	2
34	T. Harrison	12	78	6.5	20	0
83	J. Brescacin	4	51	12.8	25	0
14	R. Finch	2	26	13.0	20	0
65	D. Federkeil	1	21	21.0	21	0
80	J. Nixon	1	11	11.0	11	0
46	C. Power	2	4	2.0	2	0
Total		441	5,655	12.8	76	33
Oppo	nents	466	5,223	11.2	104	24

RUSHING

NO.	PLAYER	CAR	YDS	AVG	LG	TD
33	J. Messam	206	1,198	5.8	53	11
34	T. Harrison	52	222	4.3	21	2
19	B. Mitchell	14	60	4.3	20	0
15	A. Buckley	27	49	1.8	6	8
86	A. Parker	4	48	12.0	19	0
1	L. Durant	6	41	6.8	16	0
89	D. Daniels	2	23	17.0	25	0
26	R. Cote	8	28	3.5	11	0
14	R. Finch	7	24	3.4	6	0
50	S. Wilson	0	23		23	0
4	D. Tate	3	8	2.7	6	1
88	K. Jorden	1	6	6.0	6	0
16	M. McDaniel	1	3	3.0	3	0
Total		331	1,744	5.3	53	21
Opponents		284	1,303	4.6	73	11

FIELD GOALS

NO.	PLAYER	ATT	MD	LG	PCT	S
30	R. Paredes	64	56	52	87.5%	3
Total		64	56	52	87.5%	3
Oppo	nents	38	29	58	76.3%	0

n ,	1 A 1		_
ווט	м	 MI	
	w	 , ,	_

NO.	PLAYER	NO	YDS	AVG	LG	S	NET
6	R. Maver	99	4.641	46.9	67	5	35.2
Total		99	4,641	46.9	67	5	35.2
Oppo	nents	119	5,460	45.9	90	4	34.7

KICKOFFS

NO.	PLAYER	NO	YDS	AVG	LG	S
30	R. Paredes	81	5,378	66.4	95	2
6	R. Maver	10	602	60.2	65	0
Total		91	5,980	65.7	95	2
Oppo	nents	66	4,289	65.0	84	5

KICKOFF RETURNS

NO.	PLAYER	RET	YDS	AVG	LG	TD
14	R. Finch	43	1,060	24.7	59	0
34	T. Harrison	6	129	21.5	36	0
80	J. Nixon	5	118	23.6	33	0
86	 A. Parker 	5	106	21.2	33	0
87	S. Charbonn	eau 1	51	51.0	51	1
26	R. Cote	1	16	16.0	16	0
Total		61	1,480	24.3	59	1
Oppo	nents	85	1,762	20.7	53	0

PUNT RETURNS

NO.	PLAYER	RET	YDS	AVG	LG	TD
14	R. Finch	71	993	14.0	85	1
80	J. Nixon	11	97	8.8	27	0
1	L. Durant	6	77	12.8	32	0
25	T. Campbell	4	21	5.3	15	0
29	J. Wall	1	3	3.0	3	0
23	W. Langlais	1	0	0.0	0	0
Total		94	1,191	12.7	85	1
Onno	nents	74	979	13.2	95	2

MISSED FG RETURNS

NO.	PLAYER	RET	YDS	AVG	LG	TD
14	R. Finch	6	198	33.0	49	0
Total		6	198	33.0	49	0
Oppo	onents	3	122	40.7	74	0

ALL-PURPOSE

YAR	DS .	
NO.	PLAYER	YDS
14	R. Finch	2,301
33	J. Messam	1,683
16	M. McDaniel	1,077
89	D. Daniels	919
86	A. Parker	808
81	B. Grant	625
88	K. Jorden	586
1	L. Durant	520
34	T. Harrison	429
87	S. Charbonneau	300
85	J. West	229
80	J. Nixon	226
84	G. Wilson	182
26	R. Cote	143
19	B. Mitchell	60
83	J. Brescacin	51
15	A. Buckley	49
50	S. Wilson	23
65	D. Federkeil	21
25	T. Campbell	21
4	D. Tate	8
46	C. Power	4
29 Total	J. Wall	3
Total		0,268

Opponents 9,389

YARDS FROM

SLh	IIMMAGE	
NO.	PLAYER	YDS
33	J. Messam	1,683
16	M, McDaniel	1,077
89	D. Daniels	919
86	A. Parker	702
81	B. Grant	625
88	K. Jorden	586
1	L. Durant	443
34	T. Harrison	300
87	S. Charbonneau	249
85	J. West	229
84	G. Wilson	182
26	R. Cote	127
19	B. Mitchell	60
83	J. Brescacin	51
14	R. Finch	50
15	A. Buckley	49
50	S. Wilson	23
65	D. Federkeil	21
80	J. Nixon	11
4	D. Tate	8
46	C. Power	4
Total		7,399
Oppon	ents	6,526

FUMBLES NO. PLAYER FUM LST 6 J. Messam B. Mitchell 2 19 4 R. Maver 50 S. Wilson 2 0 L. Durant 2 0 30 R. Paredes 1 B. Grant 81 1 J. Nixon 87 S. Charbonneau1 R. Grozman 1 88 K. Jorden 0 15 A. Buckley Totals

27 13

Opponents SACKS

NO.	PLAYER	SK	
39	C. Hughes	16	
95	J. Davis	7	
93	M. Johnson	7	
90	Q. Smith	3	
94	F. Beltre	3	
41	C. Law	3	
7	J. Turner	2	
96	Z. Minter	2	
24	J. Burnett	2	
97	D. Wiggan	2	
3	T. Reed	2	
42	D. Mayo	1	
98	B. Boudreaux	1	
28	B. Smith	1	
Totals	3	52	
Oppo	Opponents		

SPECIAL-TEAMS TACKLES

NO.	PLAYER	STT
36	G. Love	21
2	 A. Thibault 	19
23	W. Langlais	17
46	C. Power	17
37	M. Harris	16
44	B. D'Aguilar	9
49	 A. Singleton 	9
35	S. Richardson	7
26	R. Cote	6
21	A. Berger	4
94	F. Beltre	4
42	D. Mayo	3
54	P. Caron	3
95	J. Davis	3
6	R. Maver	2
32	O. Odiase	2 2 2
43	M. Caron	
0	C. Evans	1
25	T. Campbell	1
28	B. Smith	1
Total		147

DEFENSIVE TACKLES

IAL	NLLJ	
NO.	PLAYER	TKL
42	D. Mayo	77
25	T. Campbell	71
28	B. Smith	70
49	A. Singleton	65
29	J. Wall	47
39	C. Hughes	47
0	C. Evans	42
3	T. Reed	41
24	J. Burnett	40
93	M. Johnson	36
11	J. Bell	35
95	J. Davis	32
94	F. Beltre	15
7	J. Turner	14
8	F. Bennett	14
35	S. Richardson	12
97	D. Wiggan	12
36	G. Love	11
90	Q. Smith	10
41	C. Law	9
96	Z. Minter	6
20	M. Bucknor	4
21	A. Berger	4
40	D. Janke	4
27	J. Hecht	3
32	O. Odiase	2
44	B. D'Aguilar	2
98	B. Boudreaux	2 2 2
37	M. Harris	- 1
43	M. Caron	1
46	C. Power	1
54	P. Caron	1
91	D. Bolden	1
Totals		732

TACKLES FOR LOSS

ГОГ	בכטם ו		
NO.	PLAYER	TFL	YDS
49	A. Singleton	5	12
95	J. Davis	5	11
39	C. Hughes	4	15
24	J. Burnett	3	8
3	T. Reed	2	4
7	J. Turner	2	2
93	M. Johnson	2	4
29	J. Wall	2	1
0	C. Evans	1	3
25	T. Campbell	1	3
28	B. Smith	1	1
41	C. Law	1	6
44	B. D'Aguilar	1	12
91	D. Bolden	1	8
94	F. Beltre	1	0
97	D. Wiggan	1	1
Totals		33	91

FUMBLE RETURNS NO. PLAYER NO.

NU.	PLAYER	NU	105	Lu	עו	FF
11	J. Bell	2	0	0	0	0
36	G. Love	1	15	15	0	0
95	J. Davis	1	14	14	1	3
24	J. Burnett	1	9	9	0	2
41	C. Law	1	3	3	0	0
0	C. Evans	1	0	0	0	1
2	A. Thibault	1	0	0	0	0
8	F. Bennett	1	0	0	0	1
42	D. Mayo	1	0	0	0	0
44	B. D'Aguilar	1	0	0	0	0
49	 A. Singleton 	1	0	0	0	3
93	M. Johnson	1	0	0	0	2
29	J. Wall	0	0	0	0	3
39	C. Hughes	0	0	0	0	3
3	T. Reed	0	0	0	0	1
46	C. Power	0	0	0	0	1
94	F. Beltre	0	0	0	0	1
Total		13	4	1	41	12

INTERCEPTIONS

NO.	PLAYER	NO	YDS	LG	TD
29	J. Wall	4	118	60	1
25	T. Campbell	3	42	38	0
0	C. Evans	2	22	18	0
24	J. Burnett	1	34	34	1
95	J. Davis	1	0	0	0
Total		11	216	60	2
Oppo	onents	10	180	65	1

BLOCKED KICKS

NO.	PLAYER	BK	FG	PUNT	CON
46	C. Power	1	0	1	0
88	K. Jorden	1	0	1	0
89	D. Daniels	1	0	1	0
Total		3	0	3	0

PASS KNOCKDOWNS

NO.	PLAYER	KD	
29	J. Wall	17	
0	C. Evans	14	
25	T. Campbell	9	
11	J. Bell	7	
42	D. Mayo	5	
35	S. Richardson	4	
49	 A. Singleton 	4	
24	J. Burnett	3	
28	B. Smith	3	
93	M. Johnson	3	
20	M. Bucknor	2	
90	Q. Smith	2	
95	J. Davis	2	
7	J. Turner	1	
39	C. Hughes	1	
94	F. Beltre	1	
96	Z. Minter	1	
97	D. Wiggan	1	
Totals		80	

GAME PARTICIPATION

ı PI	LAYER	AT	2 vs	3 AT	4 AT	5 vs	6 vs	7 AT	8 AT	9 vs	10 vs	11 AT	12 vs	13 vs	14 AT	15 AT	16 vs	17 vs	18 AT	P1	P2	TO	ΓA
Ή"	LAILII	BC	WPG		WPG	BC	SASK	_		HAM	EDM	EDM	OTT	WPG	HAM	TOR	MTL	TOR	MTL			GP	l
	BUCKLE, Nick														PR	PR	PR	PR				0	Γ
	LL, Joshua LTRE, FRANK	1G D	D D	D D	D 1G	D 1G	D D	D 44	D D	D D	D D	D 1G	D 1G	D 6G	D 6G	D 6G	D 6G	D 6G	D 44	D 44	D 44	19	+
	NNETT, Fred	D	D	D	D	1G	1G	1G	D	D	U	10	10	ou	ou	Uu	ou	00	44	44	44	4	t
	RGER, Adam	44	44	44	44	44	44	44	44	44	44	44	44	44	44	44	44	44	44	44	44	20	t
	RGMAN, Shane	0	0	0	0	0	0	0	0	0	0	0	1G	0	0	0	0	1G	- 1	0	0	17	1
	DLDEN, Demonte'	PR	PR	PR	44	44	PR	PR	PR	PR	PR	00			_	- 10	40		- 10	- 10		2	╀
	OUDREAUX, Brandon OYKIN, Jarrett	6G	6G	6G	6G	6G	6G	6G	PR	PR	PR	PR	44	44	D	1G	1G	1G	1G	1G PR	1G PR	3	+
	ESCACIN, Juwan		44	44	44	1G					44	44	44		_	44	1G	1G	1G	44	44	9	t
	ICKLEY, Andrew	44	44	44	44	44	44	44	44	44	44	44	44	44	44	44	44	44	44	44	44	20	t
	ICKNOR, Matt	PR	PR	PR	PR	44	PR	PR	PR	- 1	PR	PR	PR	44	44	-	1G	1G	44	Т	44	5	t
	IRNETT, Joe	D	D	D	D	D	D	D	D	D	D	D	D	D	D	D	D	- 1	D	D	D	19	Ι
	ISH, Jarrett																			PR	PR	0	ļ
	MPBELL, Tommie	D PR	D PR	D PR	D PR	D PR	D PR	D PR	D	D PR	D 44	D 44	D PR	D PR	20	+							
	RON, Max RON, Pierre-Luc	44	44	44	44	44	44	44	PR 44	44	44	44	44	44	44	44	44	44	44	44	44	20	ł
CA	RTER, Ruben	44	44	44	44	44	44	44	44	44	44	44	44	44	44	PR	PR	PR	PR	PR	PR	0	t
	ARBONNEAU, Simon	44	44	44	44	44	44	44	44	44	44	44	44	44	44	44	44	0	0	1G	1	18	t
	TE, Rob	0	0	0	0	0	0	0	0	0	0	0	0	0	0	0	0	0	0	0	0	20	İ
	TTON, Paris										PR	PR	PR	PR	0	I							
	AGUILAR, Ben	44	44	44	44	44	44	44	44	44	44	44	44	44	44	44	44	44	44	1G	1G	18	4
	NIELS, DaVaris VIS, Ja'Gared	PR 44	PR 44	PR 44	PR D	PR D	PR 44	PR D	0 44	0 44	0 44	D D	0 D	D D	D D	0 	D D	0 D	0 44	0 44	0 44	13	+
	NNIS, Derek	0	0	0	0	0	0	0	0	0	0	0	0	0	0	0	0	0	0	0	0	20	t
	IRANT, Lemar	44	1G	1G	1G	44	44	44	44	44	44	44	44	44	44	44	44	44	44	44	44	17	t
ER	DOS, Brad	6G	6G	6G		_	0	0	0	0	0	0	0	0	0	6G	6G	44	44	0	1G	12	j
EV.	ANS, Ciante	D	1G	1G	1G	D	D	D	D	D	D	D	1G	D	D	D	D	D	D	D	D	16	Ī
	DERKEIL, Dan	0	0	0	0	1G	6G	6G	6G	6G	6G	6G	0	0	1G	0	0	1	0	0	0	11	1
FIN	NCH, Roy	44	44	44	44	44	44	44	44	44	44	44	44	44	44	44	1G	1G	44	44	44	18	4
	RD, Perez ANCIS, Josh	PR	PR	PR	PR	_									PR PR	PR	PR	PR	PR	PR	PR	0	+
	ANT. Bakari	I I	I I	0	0	0	0	0	0	0	0	0	0	6G	6G	6G	6G	6G	6G	44	44	12	t
	OZMAN, Roman	Ö	44	Ĭ	PR	PR	PR	44	44	44	44	44	6G	6G	6G	6G	6G	6G	6G	6G	6G	7	t
	RRIS, Maleki	1G	-	44	44	44	44	44	44	44	44	44	44	44	44	44	44	44	1G	44	44	17	t
	RRISON, Tory	44	44	44	44	44	1G	44	44	44	1G	1G	1G	44	44	1G	44	44	44	1G	1G	13	Ι
	CHT, Jeff	44	44	44	1G	1G	1G	1G														3	1
	CKS, Mylan	PR PR	PR	PR	PR	PR	PR	_	_						0	4							
	IGHES, Charleston	D PR	D PR	D PR	D 44	D PR	D	D PR	D	D PR	D	D	D	D	D	D	D	D 44	D 44	D 44	D 44	20	+
	NKE, Dexter HNSON, Micah	D	D	D	D D	D	1G D	D	1G D	D	1G D	D	D	D	1G D	1G D	D	1G	D D	D D	D D	5 19	+
	RDEN, Kamar	0	0	Ī	i	Ī	44	1G	1G	1G	1G	ī	1G	0	0	0	0	0	0	0	0	11	t
	LLY, Bryson	Ů	Ŭ					10			10		PR	PR	PR	PR	PR	PR	PR	PR	PR	0	t
	NGLAIS, William	44	44	44	44	44	44	44	44	44	44	44	44	44	44	44	44	1G	1G	44	44	18	İ
	VERTU, Pierre	1G	1G	44	0	0	0	0	0	0	1G	6G	6G	6G	6G	6G	0	0	1G	1G	1G	9	1
	VOIE, Karl	6G 6G	6G	6G	6G	6G	6G	6G	6G	6G	6G	6G	6G	6G	0	4							
LA	W, Cordarro VE, Glenn	44	44	6G	6G	6G	6G	6G	6G	6G		44	44	44	1G 44	44	44	44 D	D D	D D	D D	12	+
III	C, Jeff	44	44	ou	bu	bu	ou	bu	ou	ou		44	44	44	44	44	44	PR	D	U	D	0	t
	AVER, Rob	44	44	44	44	44	44	44	44	44	44	44	44	44	44	44	44	44	44	44	44	20	t
	AYO, Deron	D	D	D	D	D	D	D	D	D	D	D	D	D	D	D	D	1G	1G	1G	1G	16	t
Mo	DANIEL, Marquay	0	0	0	0	0	0	0	0	0	0	0	0	0	0	0	0	1G	1G	0	0	18	İ
	SSAM, Jerome	0	0	0	0	0	0	0	0	0	0	0	0	0	0	0	0	0	0	0	0	20	1
	CHEL, Marken																PR	PR				0	1
	NTER, Zach TCHELL, Bo Levi	0	0	D 0	44	1G 0	1G 0	1G 0	1G 0	1G 0	1G 0	PR 0	PR 0	D 0	1G 0	1G 0	1G 0	D 0	1G 44	1G 0	1G 0	4 20	+
	ILL, Jason	U	U	U	U	U	U	U	U	U	U	U	U	U	PR	PR	PR	U	44	U	U	0	+
	KON, Jamal	PR PR	PR	PR	PR	PR	PR	PR	PR	44	44	PR	PR	PR	2	t							
30	DIASE, Osagie	44	44	PR	44	PR	44	PR	PR	PR	PR	PR	44	PR	PR	PR	PR	44	- 1	44	1G	7	t
PA	REDES, Rene	44	44	44	44	44	44	44	44	44	44	44	44	44	44	44	44	44	44	44	44	20	1
PA	RKER, Anthony	0	0	0	0	0	0	0	0	0	0	0	0	0	0	0	0	44	44	0	0	20	ĺ
	WER, Charlie ED. Taylor	44 D	44	44 D	44	44 D	44 D	44 D	44 D	44 D	44	44	44	44	44	44	44	44	44	44	44	20	+
	ED, Taylor CHARDS, Randy	1G	D 1G	1G	1G S	PR	PR	PR	PR	PR	PR	PR	0	PR	0	0		0	0	1G		10	ł
	CHARDSON, Shaq	10	10	Iu	-	PR	PR	44	44	44	44	44	D	1G	ī	44	44	D	1G	1G	1G	9	t
	BINSON, Devonte												Ü	10	PR					10	10	0	t
RC	SS, Joel														PR	PR	PR	PR				0	I
RV	VABUKAMBA, Chris																			PR	PR	0	ſ
	NGLETON, Alex	44	44	44	D	44	44	44	44	44	D	D	D	D	D	D	D	D	D	D	D	20	ļ
	MITH, Brandon	D D	D	D 10	D 10	D 1G	D	D	D	D 1G	D 44	D	D	D	D 44	D	D D	D 44	D	D	D	20	+
	MTH, Quinn ERLING, Aslam	Ŋ	D	1G	1G	ıυ	44	44	44	16	44	S	S	S PR	PR	D PR	PR	PR	1G	44	44	12	+
TA	TE, Drew	44	44	44	44	44	44	44	44	44	44	44	44	44	44	44	44	44	0	44	44	20	t
	IBAULT, Adam	1G	1G	44	44	44	44	44	44	44	44	44	44	44	44	44	44	44	44	44	44	18	t
TH	IORN, Cam	44	0	0	44	44	44	6G	6G	6G	6G	6G	44	44	44	44	44	0	0	44	1G	14	ţ
	RNER, Junior	6G	6G	6G	D	D	D	D	D	D	D	D	D	6G	6G	6G	6G	6G	6G	D	D	11	İ
	N DYK, Mitchell																			PR	PR	0	Ţ
	UGHTERS, James					PR	PR											-				0	ļ
	ALL, Jamar	D	D	D	D	D	D	D	D	D	D 10	D 1C	D 10	D	D 10	D	D 10	D	D	D 10	D 1C	20	4
	EST, Joe	0	0	0	6G 1G	6G 44	6G	6G	6G	6G 44	1G	1G 44	1G 44	1G 44	1G 44	44	1G 44	0 D	0 D	1G	1G 44	5 14	+
	GGAN, Derek LLIAMS, Ucambre	PR	PR	PR	PR	0	1G	1G	1G	PR	0	0	44	PR	PR	PR	PR	PR	PR	1G	0	14	+
	LSON, Greg	PR	PR	PR	0	0	0	0	1G	1G	6G	6G	6G	6G	4	t							
WI	LSON, Spencer	0	0	0	0	0	0	0	0	0	0	0	0	0	0	0	0	0	0	0	0	20	t
	RBROUGH, Eddie	_	<u> </u>				É	Ť	Ť	Ť			Ť				PR	PR	Ť		_	0	t

O: Started on offence


44: Dressed

PR: Practice roster

1G: One-game injury list DIS: Disabled

GS: Games started GP: Games played

S: Suspended



MILESTONES



Shane Bergman was part of an offensive line that allowed the fewest sacks in the CFL in 2016.

WINS (CHRRENTLY AT 635)			
	MAZINIC /	CUDDEN	TIV AT COL
	WV IIVI S I	IIIKKEN	11 Y AI 5 451

1	Aug. 31, 1946	Regina	9-0
50	Aug. 29, 1953	at Saskatchewan	29-17
100	Oct. 21, 1961	at Saskatchewan	22-17
200	Aug. 2, 1972	Winnipeg	31-7
250	Nov. 4, 1979	Saskatchewan	41-8
300	Oct. 13, 1986	Toronto	37-14
400	Aug. 12, 1995	at San Antonio	38-32
500	Oct. 30, 2005	at Winnipeg	46-24
600	Sept. 6, 2014	at Edmonton	41-34

HOME WINS (373)

1	Aug. 31, 1946	Regina	9-0
50	Aug. 31, 1959	Saskatchewan	28-10
100	Aug., 10, 1970	BC	16-9
200	Aug. 8, 1991	BC	34-30 (OT)
250	Aug. 7, 1997	Toronto	45-35
300	Aug. 12, 2006	Montreal	27-24

ROAD WINS (262)

1	Sept. 7, 1946	at Regina	6-0
50	Oct. 13, 1962	at Winnipeg	19-15
100	Oct. 29, 1978	at Winnipeg	28-24
200	July 7, 2005	at Winnipeg	21-15
250	Nov. 7, 2014	at BC	33-16

LOSSES (517)

	(D17)		
1	Sept. 16, 1946	Winnipeg	5-13
50	Aug. 21, 1954	at Winnipeg	5-17
100	Oct. 27, 1958	at Winnipeg	10-37
200	Oct. 14, 1973	Ottawa	8-32
250	Oct. 1, 1978	at Saskatchewan	19-20
300	Aug. 11, 1985	Montreal	6-29
400	Nov. 5, 2000	at Hamilton	22-24
500	July 12, 2012	at Montreal	32-33

TIES (20)

1	Oct 24 1953	Saskatchewan	13-13

GAMES PLAYED (1.172)

UAIVI	CS PLATED (I,	1/2)	
1	Aug. 31, 1946	Regina	9-0 W
50	Sept. 23, 1950	at Edmonton	8-33 L
100	Oct. 17, 1953	Saskatchewan	18-24 L
200	Aug. 15, 1960	Winnipeg	23-38 L
250	Aug. 23, 1963	at Saskatchewan	17-16 W
300	Aug. 27, 1966	at Edmonton	5-26 L
400	Oct. 1, 1972	Saskatchewan	31-14 W
500	Oct. 22, 1978	at Hamilton	35-1 W
600	July 21, 1985	BC	14-39 L
700	Oct. 7, 1990	Saskatchewan	23-16 W
800	Aug. 5, 1996	Saskatchewan	38-11 W
900	Oct. 20, 2001	Montreal	29-9 W
1,000	Aug. 17, 2007	BC	45-45 T

HOME GAMES PLAYED (586)

1	Aug. 31, 1946	Regina	9-0 W
50	Oct. 19, 1953	Winnipeg	6-18 L
100	Aug. 15, 1960	Winnipeg	23-38 L
200	Sept. 24, 1972	Montreal	34-15 W
250	Oct. 15, 1978	Saskatchewan	32-13 W
300	July 21, 1985	BC	14-39 L
400	Aug. 5, 1996	Saskatchewan	38-11 W
500	Aug. 17, 2007	BC	45-45 T

ROAD GAMES PLAYED (586)

110110		-D (DOO)	
1	Sept. 7, 1946	at Regina	6-0 W
50	Oct. 5, 1953	at Saskatchewan	9-8 W
100	Aug. 12, 1960	at Saskatchewan	15-15 T
200	Oct. 7, 1972	at Hamilton	24-50 L
250	Oct. 22, 1978	at Hamilton	35-1 W
300	July 10, 1985	at Montreal	18-22 L
400	July 29, 1996	at Winnipeg	36-38 L
500	Aug. 9, 2007	at Montreal	18-30 L

ALL-TIME ROSTER

Includes all players who have played regular-season and/or playoff games for the Stampeders and the years in which they saw action.

Current players in red (as of June 9, 2017)



Abdullah, Khalid LB • 2006

Abdullah, Rahim DI • 2005-06

Adams, Dave (Steaky) G • 1946-48

Adams, Raymonn RB • 2002

Agler, Bob HB • 1951

Aquirre, Johnny • 1948-50

Ah You, Harland

Aiken, Wayne HB • 1959-60 Albert, Frankie

OB • 1953 Alderton, John E • 1956

Alexander, Andre WR • 1989

Alexander, Bill HR • 1946-4

Alexander, George

Alexander, Ray WR • 1985-86

Alexis, Alton

WR • 1981-82 Alford, Paul

G • 1951-52 Alford, Ted

Ali, Moustafa

Allbright, Ron G • 1956-67

Allen, Barclay DHR • 1972

Allen, David RB • 2005-06

Allen, Gary RB • 1986-88

Allen, Kevin

Allen, Taurean

DB • 2010 Allison, Wayne

DB • 1977 Alridge, Waymon

Amadi, Ronnie

Ambrosie, Randy OT • 1985-87

Amer, Dave TF • 1982

Anderson, Chuck C • 1948 Anderson, Dave

OB • 1952 Anderson, Dwight DB • 2008-10

Anderson, Ezzrett (Sugarfoot) F • 1949-54

Anderson, Harry (Auby) • 1945-49, 1954

Anderson, Kelvin RB • 1996-2002

Anderson, Larry G • 1961-67 Anderson, Scotty

WR • 2006 Anderson, Steve DT • 1996-99, 2002

Andrews, Rupe F. HB • 1954 Andruski, Frank

DHB • 1966-73 Anonsen, Victor

Anthony, Charles Anthony, Cornelius

Anthony, Karl DB • 1990-93

Antwi, Akwasi LB • 2011-12 Archambault, Gilles

• 1954-55 Archibald, Ben

Arlain, Andre SB • 1998-2000. 2003-04

Armour, JoJuan LB • 2008

Armstead, Jason R • 2012

Armstead, Willie WR • 1976.

1978-83 Armstrong, Derek

Armstrong, Sandy

DT • 1987 Arnett, Alric

Armstrong, Spencer B • 2013

Arnold, Travis OI • 2004 Arthur, Jabari

R • 2008, 2010-15 Assmann, Charles LB • 2003-04

Atamian, John OG • 1970-72 Atcheson, Jeff

Audet, Earl

Austin, Da'Shann DB • 2001-02 Austin, Larry

DB • 2003 Avery, Don

Baggs, Stevie

Bailey, Ace

Bailey, Don

WR • 1997 Baillie, Ray

Bain, Lu HB • 1964-66

Baker, Jim

LB • 1976-78 Bakhtiar, ,lim

Bakken, Ollie IR • 1976-79

Ballard, Walter DF • 1983-84. 1990-91

Balog, Brock S • 2001

Bandiera, Dean G • 1954-55

Bandy, Opie Bannister, Calvin

Barber, Willie F • 1960-61

Bark, Basil

C • 1970-77 Barker, Larry

Barnes, Joe

Barnes, Joe

Barnes, Pat

OB • 2001 Barrett, Danny

Barry, Ed

Bass, Danny

Battershill, Doug DB • 1979-84

DB • 2007-08 Bauman, Chris R • 2012

Beals, Shawn SB • 1990-92

Beard, Gene

Beaton, Bruce OI • 1995

Beatty, Don F • 1952

Beatty, Harold Bell, Bill

HR • 1960 Bell, Joshua

Bell, Ricky DB • 2001

Belliveau, Eugene DT • 1985-89 Beltre, Frank

DI • 2014-16 Belway, Brian

Benini. Lou G T • 1945 Bennett, Fred

DB • 2012-16 Bennett, John E • 1958

Bennett, Keith

Berger, Adam Bergman, Shane

Bernard, Ray IR • 1997

Berry, Dave E • 1946-51

Berryman, Kerry OL • 1984-85 Besler, Randy

Beverly, Dwight RB • 1985-86

Biassou, Yudonn DB • 2000

Bickell, Don

Biggs, Raymond

Bilan, Mike G. T • 1950-52

Bishop III, Freddie DI • 2013-15

Bishop, Michael QB • 2011 Bissessar, Scott WR • 1985

Riarnason, Rarney FW • 1949-52

Black, Tristan LB • 2009 Blackburn, Bill

C • 1951-52 Blackmon, Tray LB • 2009 Blair, Don

WR • 2002-03 Blair, Wayne IR • 1999

Blanchard, Joe T • 1954

Blanchard, Leo OT • 1988-91

Bland, Carl

Blenkhorn, Paul DL • 2000-01

Bleue, Chris TE • 1988 Blyth, John G • 1960 Roa, Bruce

Boerigter, Marc

WR • 2000-01. 2007 Boese, Joey

DB • 2003-06 Bohiland, Ed OT • 1966

Bolden, Demonte' DI • 2012-14 16

Boleski, Lanny Bomar, Maalik I B • 2014

Ronaventura, Joev IR • 2004

Bond, Jim OT • 1971-75 **Border, Bert**

T • 1946 1948 Borger, John

Botterill, Mike LB • 2009 Rottoms, Lynn

HB • 1954-60 Boudreaux, Brandon DI • 2015-16

Bowen, Alvin LB • 2013-14 Bowerman, Bill

Rowles, Randy FB • 2004

Bradley, Dick Bradley, Marcus

DB • 2000, 2003 Bradley, Melvin

Branch, Jesse HB • 1963-64

Brandon, Dwan IR • 1991 Branyan, Bob T • 1953

Braun, Karl DB • 1986 Bray, Jayson DB • 2002-03

Brenner, Craig FR • 1994-95 Brescacin, Juwan

Bresciani, Rob SB • 1985-86 Brewster, Doug IB • 1992

Bridges, Harold (Bubba)

Bright, Johnny FB • 1952-54 Brightful, Lamont

DB • 2007 Brislin, Chuck DE • 1976

Brito, Gene F. HB • 1954 Britton, Bill

Britton, Eddie WR • 1993

Brooks, Derrius DB • 2012-13 Brown, Doug

T • 1955, 1958-60 Brown, Eddie

WR • 1990 Brown, Ernie DT • 1996-97

Brown, Gordon (Porky) G, T • 1950-51.

1953-60 Brown, Justin DI • 2009

Brown, Steve Brown. Tim KR RR • 2015

Browner, Brandon DB • 2007-10 Bryant, Bob

T • 1952-53 Bryant, Ladrelle

Bryant, Romby

Bryant, Stanley OL • 2010-14

Bua. Tony LB • 2007 Buchanan, Bob

(Buck) Buchanan, Ed

HR • 1961-63 Buchanan, Harold

Buckley, Andrew OB • 2016

Bucknor, Matt DB • 2016 Budd, Frank OE • 1965-66

Brian Bulcke Burden, Willie

HR • 1974-81 Burgess, James

IB • 2002 Burleson, Al DHB • 1976-81

Burnett, Joe

Burns, Chris

Burnthorne, Bryan T • 1956

Bachman, Ted DHB • 1973-74

Bailey, Fred

T • 1954-55

Baker, Art

FB • 1958

Balkovec, Frank I B • 1988-89

I B • 1982

QB • 1983-85 1989-91, 1996

LB • 1981-83

Battle, Julian

Burris, Henry QB • 1997-99. 2005-11

Burris, Kurt C • 1960 Burrow, Jim

DB • 1980 **Butler, Quincy** DB • 2011-14

Byrd, Willie



Cadogan, Gerald OL • 2011

Cafazzo, Lou OL • 1989-93 Cain. .lim

Caldwell, Jim

Calixte, Marc LB • 2003-12

Cameron, Neal

Campbell G • 1950 Campbell, Dave

Campbell, Gary

I B • 1976 Campbell, Jack OT • 1987

Campbell, Jerry LB • 1966-68.

Campbell, Tevaughn DB • 2015

Campbell, Tommie DB • 2016

Campora, Donald

Canale, Justin

OL • 1973 Canham, Ron

C • 1969 Capozzi, Herb

Caraway, Don FR HR • 1957 Carlson, Zac

OL • 2010 Carmichael, Al

HB • 1959 Caron. Max

DB • 2016 Caron, Pierre-Luc

Carpenter, Dwaine

Carpenter, Steve

I B • 1984-85

Carr. Craig RB • 2005

Carr, George DE • 1966

Carr, Greg

Carr. Larry

Carroll, Terrence DB • 2003

Carruthers, Joe G • 1961 Carter, Andrew OL • 2002-03

Carter, Norm Carter, Phillin

RR • 1984 Carter, Yannick

LB • 2013-14 Cassidy, Pat OB • 1946

Caston, Willie (Butch) **RB** • 1989

Cates, Larry OHB • 1974-76 Cates. Wes

RB • 2006 Cawley, Mike

QB • 2000 Ceci. Parri

Chahine, Samir

Chahley, Walt HB • 1949-50 Chamberlain, Bill

IR • 2004 Chambers, Jackie WR • 2009

Champagne, Ed Chandler, Tom

Chandelaine. Jacques

SB • 1989 Chapman, Vic F • 1952

Charbonneau-Campeau, Simon R • 2014-16

Charles, Hugh RB • 2014

Charles, Jean-Agnes DB • 1996

Charron, Phil WR • 1984 Chatman Jermaine

DB • 2005-07 Cheatham, Ray

DB • 2010 Cheng, Paul

Cherry, Tony Chevrier, Randy

DL LS • 2005-15 Chikowsky, Chick

F • 1948 Childress. Fred

OT • 1996-2003 Childress, John

Childs, Clarence HB • 1961

Choulakos, Ernie F • 1946 1949

Christensen, Eric

E • 1956-57 Christensen, Jay SB • 1986-89

Christian, Glen HB • 1953-55

Christoff, .lim G • 1960

Chronopoulos, Denny OL • 1995

Chumley, Don DT • 1985

Cichowski, Gene OB. P • 1960-61

Claridge, Bruce E • 1961, 1963-64 Claridge, Pat TE • 1968

Clark, Bert

Clark, Brian Clark, Darvil

OB • 2010 Clark, Dick HB • 1960

Clark, Morgan Clarkson, Reg

Clatney, Paul

Clausi, Joe

Claybrooks, DeVone DL • 2009-11 Clayton, Riley

OI • 2006 Clemett, Jason

LB • 1997-2000. Clemons, Crance

DB • 2006-07 Clinkscale, Ron

QB. HB • 1956-58 Coe, Scott LB • 2004-07

Cofield, Tim DF • 1991-92 Coflin. John

C • 1986-87 Coker, LaMarcus

Coleman, Dennis

LB. DE • 1972-73 Coleman, Lovell

FB • 1960-67 Coleman, Marvin DB • 1994-2000

Collier, Ozell

Collins, Milt DB • 2008-11

Collins, Phil RB • 1991

Colvey, Joe RB • 1977

Comiskey, Dan OL • 2010

Comiskey, John OL • 2005-07 Commissiong,

Gerald FB • 2007 Conn, Justin

IB • 2011 Connell, Albert WR • 2003-04

Coody, Jerry Cook, Duke

• 1956 Cooper, Joe I B • 2002 Cooper, Larry

HR • 1952

Copeland, Henry

Copeland, Jeremaine SB • 2005-09

Copeland, Royal HB • 1950-51 Corley, David

QB • 2006 Cornell, Mike LB. RB • 2010

Cornish, Jon

Costa, Dave OI • 2007

Cote, Rob FB • 2007-16

Cotton, James DF • 2001-02 Covernton, Bruce OT • 1992-96

Cowie. Don Cox, Ken

HR • 1949 Cox, Rufus WR • 1985

Coyle, Ross E • 1960

Crabbe, Dave HB • 1969-72 Craft, Douglass DB • 1993-94

Craighead, Brander OI • 2014

Crandell, Marcus OB • 2001-04

Cranmer, Dave HB • 1968-70 Crawford, Bill

G • 1961-64 Crawford, Derrick WR • 1990-93

Crawford, Scott

Criss. Shadwick DR • 1999

Crotty, Jim HB • 1963 Crouse, Ray

RB • 1983 Crump, Richard

Crysdale, Jamie OL • 1993-2005

Culpepper, Knox LB • 1985

Cummings, Aubrey SB • 1998-2001 Cuncic, Wayne

OL • 1976 Cunningham. Sederrik

R • 2014-15 Curry, Nate WR • 2008

Cvitanich, Grant DT • 1972 Cyr, Barry

HB • 1958-61 Cyr, Cliff 1952

D'Aguilar, Ben DI • 2013-16 Dales, Burke

Danchuk, Ken DHR • 1965

Daniels, DaVaris R • 2016

Daniels, Shawn FB • 1994-95 Daniels, William

> Danielsen, Vince Daniean, Frnie

G • 1960-63 Dankewich, Steve FB. HB • 1957

Dattilio, Gerry QB • 1982-8 Davidson, Cotton

OB • 1958 Davies. Doug

Davis, Adrian Davis, Brett

RB • 1982 Davis, Eddie DB • 1996-2000

Davis, Ja'Gared DI • 2016 Davis, Jerome

Davis, Jim DI • 2009 Davis, Torrey

DI • 2011-12 Davis, Tyree WR • 2002

Dawsey, Stacey WR • 1988-89

Dawson, Skye KR, R • 2015 Day, Eagle

• 1961-66 De La Perralle, David OI • 2005

Deane, J'Micheal OL, DL • 2011-13 DeAngelis, Sandro K • 2005-09

Deck. Lawrence DB • 2001-03. 2005

DeForest, Joe IB • 1988 Deibert, Scott FB • 2001-05

Delvecchio, Joe E • 1951, 1953

Den Braber, David OB • 1989 Denison, Tommy OB • 2004

Dennis, Derek OL • 2015-16 Dennis, Trov SB • 1988

Dermer, Hank C. LB • 1952 Derricott, Danny

DeSouza, Wilkerson Dewit. Mark OL • 2012

Dibbles, Larry

Dickenson, Dave OB • 1997-2000 2008

Dickerson, Anthony IB • 1978

Dickerson, Kori WR • 2005 Dickerson, Tom

Dillard, James (J.R.) OG • 1989

Dillard, Jim HR • 1962-64

Dillard, Mel HR • 1958 Dilworth, John DHB • 1976

Disley, Dan

Dittman, Seth OI • 2004 Dixon, Johnnie DR • 2010-11

Dixon, Kevin DI • 2011

Dmytryshyn, Duane SR • 1993-94 Dobbin, Jim

Dobrovolny, Jerry OT • 1983-84

Doering, Harry DE • 1983

Doll, Garrett LB • 1985-87 Dombrowksi, Ken DT • 1979-81

Doucette, Jerry QB. HB • 1960

Douglas, Karl Dowdell, Marcus

WR • 1999 Dovle, Mickey

LB • 1974 Drinkwalter, Wayne DT • 1996

Dube, Marc LB • 1992-93 Duclair, Farrell

FR • 1996-98 **Dudley, Paul** HB • 1964-65 Duquid, Gerry

HR • 1952 Duquid, Harold HB • 1946

Duncan, Maury OB • 1958 Duncan, Ted QB, HB • 1957-58,

1961 Dupuis, Dick HB • 1965-67 Dupuis, Michel

I B • 2002-03 **Durant. Lemar** R • 2015-16 **Dutton, Norm**

HR • 1947

Eaglin, Greg DB • 1993

107

Early, Bob Easter, Bobby Joe

FB • 1977 Ediger, Wes

• 1957 Edwards, Dwight

WR • 1985 Edwards, Tyrone

Ellis, Craig

Ellis, Godfrey OL • 2005-09

Ellis, Kai DL • 2003

Elmore, Doug QB, HB • 1963

Embree, Mel HB F • 1951

Emery, Eric Emery, Mike LR • 1986-87

Endriss, Albert F • 1953

Engram, Bryan E • 1956-58

Erdos, Brad OL • 2014-16

Eshenko, Peter

Estes, John

Eubanks, John **Evans. Ciante** DB • 2015-16

Evans, DeQuin DI • 2014-15

Evans, Gordon

Evans, Omar

Evans. Stacv DF • 1997

Evanshen, Terry F • 1966-69

Ewing, Bill HB • 1953

Exelby, Clare HB • 1960



OG • 1975-82, 1989-91

Falconer, Doug

Fann, Donava

Fanucci, Mike

DF • 1976 Fassitt, Greg DB • 2011

Faulkner, Shawn RB • 1988-89

Federkeil, Dan OL • 2013-16

Fells, Willie LB • 2001-03 Fennenboch, Chuck

HR • 1950 Ferris, Neil HR • 1954 Ferrone, Dan

Feterik, Kevin OB • 2001-03

Ficklin, Tony DL • 2006 Fieger, Greg

FB • 1985-86 Fields, Howard

Fields, William

Filice, Fabio OI • 2008

Filipski, Gene HB • 1958-61

Finch, Roy KR, ŔB • 2016 Finks, Jim

Finlay, Matt LB • 1987-95

Fish, Ronnie Fisher, Oattem

G • 1959 Fitzpatrick, Eugene

C • 1947 Flagel, Scott DB • 1988

Fleming, Flint

Fleming, Fred G • 1962-65 Fleming, Joe

2003-04 Floyd, Gonzalo

DT • 1995-96 Floyd, Otis

LB • 2001-03 Flutie, Doug OR • 1992-95

Fodor, Carl OB • 1987-88

Forbes, Rob FB • 1979-83

Ford, Derrick DF • 2004

Ford. Ken I B • 1988-90

Forde, Duane FB • 1991-92,

1996-2000 Foret, Ted

Forsberg, Fred

Fortin, Stephane

Forzani, Joe LB. DF • 1968-75

Forzani, John OG • 1971-76 Forzani, Johnny

R • 2010-12 Forzani, Tom

WR • 1973-83 Franklin, Arjei

R • 2009-12 Franks, Bob

F • 1951 1953 Fraser, Eric DB • 2010-13

Frazier, Bob

Freeman, Eddie DI • 2007-08

French, Frankie HR • 1949-50

Frers, Greg S • 1993-95, 1998-2002

Frise, Paul

Froese, Art

Fuller, Jeff R • 2013-15

Furey, Jim C I B • 1958

Furlong, Jim F • 1962-73



Gaddis, Versie W/R • 2003 Galbos, Rick

RB • 1973-77 Garcia, Jeff QB • 1994-98

Gardiner, Roy C • 1951

Gargiulo, Anthony Garrett, Kevin

DR • 2007 Gaskins, Bill DHR • 1966-67

Gauthier, Alexandre OL • 2005-06 Geary, Bob G • 1955-57

Gehring, Mark George, Tearrius

2009-10 Geremia, Bruno

S • 1987-88 Geremia, Mass

FR • 1987 Gervais, Brian

Gesser, Jason OR • 2005

Gibbs, Beau SB • 2006

Gilbert, George OG • 1986

Giles, Larry WR • 1976

Gilkes, Gordon (Gobbo) F • 1945-46

Gilkes, Jimmy HR • 1945-46

Glenn, Kevin OB • 2012-13

Goddard, Na'Shan OI • 2012 Godfrey, Wilf

HB • 1950-52 Goldsmith, Vince I R • 1085-87

Goltz, Rick DT • 1983 Goods, Bill FR • 1965-67

Gordon, Jerry WR • 1987

Goree, Roger

Gorrell, Miles DT • 1978-82

Gott, Jon OL • 2009-13 Gotta, Jack

F • 1956-59 Grace, John LB • 2004-06

Graham, Bill

Graham, Lorenzo RR • 1989 Graham, Vern

G, K • 1947. 10/0-51 Grant, Bakari

Graves, Howard

Grav. Mike HB • 1966 Greathouse, Clinton

P. K • 2004 Green, Bruce LB • 1987-88

Green, Calvin HB • 1952, 1954

Green, Lyle Greene, Sammy

WR • 1984 Greer, Daniel DT • 2001

Griffin, Bob C • 1959 Griffing, Dean

C • 1945-47 Gromer, Yorg (Mike)

Grootegoed, Matt IR • 2007-00

Grozman, Roman 01 • 2016

Grupp, Bobby Gundry-White, Lionel

Gunn, Mark

Guy, Mark

WR • 1991 Gyles, Cedric HB • 1948.

1950-51

Hajash, Mickey HB • 1949

Hall, Aaron

Hall. Antonio OL • 2008-09 Hall, Darran

WR • 2001 Hall, Darryl DB • 1990-92, 1996-2000

Hall, Richie DB • 1983-87 Hallman, Harold DI • 1986-88

Hamilton, Marshall DR • 1984

Hammond, Al HB • 1947

Hampton, William DB • 1997-99

Hannabach, Jock HB. G • 1961

Hansen, George T • 1959-66

Hanson, Fritz HB • 1947-48 Harber, Robin

Hardee, Billy DR • 1978 Harding, Glen

C • 1961 Harding, Rodney DT • 1996

Harper, Glenn Harner, Lester

Harper, Michael

SR • 1984-85 Harrawood, Floyd T • 1953-54. 1956-57

Harris, Bill Harris, Donnie

Harris, Gerald WR • 2005

Harris, Jamie WR • 1986 Harris, Jim DB • 197

Harris, Josh OB • 2005 Harris, Lou

FB • 1977 Harris, Maleki

Harris, Wayne C. LB • 1961-79

Harris, Wavne Jr. Harrison, Bob

T • 1945-46 Harrison, Edwin OL • 2010-15

Harrison, Hal F • 1945-47 Harrison, Herm

F • 1964-72 Harrison, Tory RB • 2015-16

Harvey, Willie DI • 2002 Hasselbach, Harald DI • 1990-93

Haw, Brandon Hawkins, Mike RR • 1981

Hawthorne, Tim R • 2013 Hay, J.T.

Havnes, Larry Heasman, David

HB • 1951-52.

Hebert, Billy Bob Hebert, Charlie

P. K • 2004 Hecht, Jeff DR • 2012-16

Hector, Willie G • 1962-63 Hefney, Jonathan

Helton, John Henderson, Jon DHB • 197

Henke, Ed LB. E • 1954-55 Henley, Jahi

Henry, Aldi DB • 1997-2002

Henry, Bill Herbert, Dave

Herman, Mark

TF • 1973 Herring, George OB • 1962

Hess, Burdette T • 1955-57 Hetherington, Greg

Higgins, Michael

Higgins, Tom Hill. Len F • 1948

Hill. Norm E • 1948-50. 1954

Hinds, Pat

Hitchings, Brian Hitchler, Conrad

F • 1963 Hobbs, Harry HB • 1945-47

Hobbs, Jack HR • 1945 Hodges, Howard

Hogan, Bill Hogarth, Gordon

C • 1950

Hogue, Larry DR • 1983-88 Holdsworth, Jack

HB, QB • 1946-47 Holland, John

Holloway, Chuck Holloway, Derek

WR • 1988 Holm, Wayne

OB • 1970 Holmes, Bernard WR • 1996

Holmes, Pat T • 1962-65 Holmes, Reggie

HB • 1971-72 Holton, Harold OT • 1974-78

K • 1979-88

Heath, Stan

1954

Hood, Harry HB • 1948-52 Hook, Jim HB • 1955

Hoople, Chris DI • 2002

Hopely, Norm OL • 1981

Hopkins, Ron DB • 1983-91 Hornes, Bob

DHB • 1976 Hornett, Gerry OG • 1985

Horton, Bill G • 1956

Horton, Mike OL • 1979-80 Hover, Don

Howell, Markus

R. DB • 2006-09 Huber, Max OT • 1972-76

Huffman, Dick • 1956-57

Hufnagel, John QB • 1976-79

Hughes, Charleston DI • 2008-16

Humphrey, Tom OT • 1978-79

Hundon, James Hunter, Funtaine

LB • 2008 **Hunter**. Tony

WR • 1990

Huntley, Kevin DL • 2013 Huth, Henry



lannone, Bert G • 1948-49

Ike, Victor RB • 2004

Inalis. Jeff OT • 1981-84

Ingram, Lepoleon DB • 1980-83

Irvin, Terry DHB • 1977-83.

1987 Irving, Harry QB • 1948

Irving, Reginald

Isaac. Brandon DB • 2010-11

Izquierdo, J.P.

SB • 1997



Jackson, Billy IR • 1988

Jackson, Buddy DB • 2014-15

Jackson, Chris

Jackson, Jermaine R • 2009-10

Jackson, Malik

Jackson, Moody Jackson, Spencer

W/R • 1985 Jacobs, Ray DL • 1998-2001

James, Fred DE • 1967-75

James, lan

James, Larry WR • 1982

James, Shannon LB • 2006-09 James, William

WR • 1984 Janes, Jerry F • 1960

Janke, Dexter DB • 2015-16

Jarvis, Ralph Jauch, Jim S • 1989

Jean-Pierre, Leonard RR • 1997

Jeffers, Lemont LB • 1987-89 Jenkins, Julian

Jenkins, Keyvan RB • 1990-93

Jenkins, Martay

Jenkins, Melvin DB • 1984-86

Jenkins, Ronney RB • 2004-05

Jennings, Bill Jennings, Michael

Jenson, Rov G I B • 1951-55

Johnson, Alondra IB • 1991-2003

Johnson, Andre DR • 1977

Johnson, Art HB • 1963-65 Johnson, Bill

Johnson, Curtis

I B • 1991

Johnson, Don G • 1947

Johnson, Eric DF • 1993

Johnson, Jeff

Johnson, John Henry

Johnson, Ken OB • 1978-81 Johnson, Kevin

IR • 1999-2001 Johnson, Micah

DL • 2013-16 Johnson, Nate

WR • 1984 Johnson, Rick

Johnson, Robert WR • 2002

Johnson, Ron WR • 2006

Johnson, Teyo FB • 2008-09 Johnson, Tim

I R • 2009 Johnson, Tom DL • 2009-10

Johnson, Uriel

Johnson, Will

Jokanovich, Rov • 1962-64

Jolitz, Evan I B • 1975-76 Jonassen, Andy

DE • 1976-80 Jones, Brett OI • 2013-14

Jones, Garrick Jones, John J. OR • 1976-7

Jones, Khari OB • 2004

Jones, Terrence OB • 1989-91 Jones, Tommy

OB • 2004 Jordan, Alfred DB • 1995-97 Jordan, Brandon

Jorden, Kamar

Juhasz, Mike WR • 2003-05

Juneau. Curry F • 1961

Juntunen, Craig OB • 1978



Kalin, John S • 1997 Kaluznick, Stan

HB • 1950-54 Kaminsky, Les FB • 1984

Kapp, Joe OB • 1959-61

Karikari, Richard DB • 2008

Kasapis, Gus DT • 1966 Kashama, Alain

DL • 2009 Kashama, Fernand DL • 2009

Kauric, Jerry

Keeling, Jerry OB • 1961-Keir. Ken

T • 1949-53 Kellogg, Jackie DB • 1995-2001

Kelly, Ben DB • 2005 Kelly, Ron HB. G • 1957-59

Kelly, Ron

Kelsey, Irvine Kemn, Dennis

OT • 1971 Kennedy, Darnell QB • 2002-03

Kerr, Gary WR. TE • 1972

Kessel, Phil

Khan, Obby OI • 2012

Kim, Jung-Yul OT • 1996 1998-99

King, Franklin DL • 1981-82 Kirk, Kelvin

WR • 1978-80 Kirkley, Mike

Kirzinger, Dave OG • 1978-86 Kliewer, Cliff

HB • 1948-50 Klippert, Mert HB • 1946

Klosterman, Don OB • 1955-56 Klym, William

G, T • 1946-47 Knapple, Jeff OB • 1981

Knickerehm, Gus T • 1951-52

Knill, Paul DHB, P • 1973 Knox, Greg S • 1992-98

Knox. Ronnie Kochel, Rob

DHR • 1978-80 Koinzan, Craig DF • 1969-74

Konopka, Rick I B • 1975-76 Kopp, Darcy

S • 1986-92 Kopp, Trov

Korchak, Bud HB, E, K • 1957

Kornegay, Tad Kosec, Frank

Kramer, Erik QB • 1988

Kramer, Roger OT • 1965-70 Krebs, Hal

Krebs. Tom OG • 1979-83

Krogh, Darcy WR • 1981 Kruger, Blaine

R • 2009 Kruger, Harry DB • 1981-83 Kudaba, Tom

Kunvk. Gerald P • 1975

Kushnir, Bill

Kwong, Normie HB • 1948-50



Labinjo, Mike DI • 2007-10

Laird, Stu DT • 1985-96 Lamb, Jack G • 1956-59

Lamoureux, Blain I B • 1973-75

Landry, Doug (Tank) LB • 1988-89

Landry, Mike Langford, Harry

• 1950-58 Langford, Jim G, T • 1949-51

Langlais, William RB • 2015-16 Larochelle, Bill

F HB • 1953 Larsen, Bob DF • 1975

Latimore, Marion OG • 1972-74

Lavertu, Pierre OI • 2014-16 Lavoie, Karl

OI • 2015 Law, Cordarro DL • 2012-13, 16

Law, Cordarro Lawrence, Jack

Lawrence, Larry OB • 1970 Lazeo, Rob

OL • 2007-10 Lazetich, Peter DE, LB • 1975

Lea, Paul

Leachman, Lamar

Lear, Les G • 1948-50 Leatham, Bob

F • 1946-48 Leathem, Larry

WR • 1977 LeBaron, Eddie OB. HB • 1954 Lee. Robert

Legare, Etienne DI • 2013 Legault, Cameron

DI • 1999 Lemon, Shawn DL • 2013-14

Leonard, Kenton DB • 1991-97 Leschuk, Terry K • 1983

Levenhagen, Bob Levenseller, Mike WR • 1983-84

T • 1953

Levy, Darcey

Lewis, Chris SB • 1997

Lewis, Leo RR • 1980 Lewis, Marc WR • 1988

Lewis, Milo DB • 2004 Lewis, Nik

R • 2004-14 Lewis. Regaie DI • 1977-81

Lezi, Gilles FB • 2006 Lide, William OT • 1974

Liggins, Granville (Granny) DT. LB • 1968-73

Lindsay, Anton (A.J.) DL • 2007

Lindsey, Jim OB • 1971-73 Linterman, Rudy

OHB • 1968-7 Lipinski, Jim G, T • 1951

Liske, Peter QB • 1966-68, 1973-74

Livingstone, Ivan HR • 1954-55 Lloyd, Ricky

WR • 2003 Lochbaum, Kelly LB • 2001

Logan, Mike Logosz, Steve

G. T • 1946 Lohmann, Phil F • 1962

Loney, Don C • 1954

Long, Khari Loorman, Kevin

Lossow, Rodney OI • 1988

Loud, Kamil WR • 2001-02 Love, Glenn LB • 2013-16

Lubig, Bob OG • 1978-85 Lumsden, Jesse

RB • 2010 Ludwig, Rube T • 1946-48 Lueck, Bob

OG • 1966-70 Luft, Don E, T • 1955 Lunsford, Earl

FB • 1956, 1959-63 Luzzi. Don

T • 1958-69 Lynch, Dick G, T • 1950

Lynem, Tyler G, T • 2004-07 Lysack, Wes DB • 2003-10



DI • 1981-83 MacDonald, Pat DI • 2007-08

MacDougall, Keenan DB • 2012-14 Mace, Corey

Machan, Blake

Mackey, Earl LB • 1997-98

Macklin, Alex G • 1955-56

MacLean, Alan Macon, Eddie

HB • 1954 Mahon, Pat

Mahoney, Mike LR • 2004

Major, Chris DB • 1987-89

Malbrough, Anthony DB • 2002-03, 2005

Malinowsky, John OT. DT • 1978

Mallett, Martell RR • 2014 Malone, Art

DB • 1990 Malveaux, Kelly

DB • 2001-03 Manning, Pete

F • 1962-65 Manning, Sean

March, Joe

Marcil, Brian E, LB • 1970-74

Marof, Frank SB • 1992-93

Marshall, Willis WR • 1998-99

Martin, Rob

Martin, Kennard

Martino, Tony

P • 1992-2000

Mason, Larry RR • 1985

Massie, Rick WR • 1984

Masson, Pascal DB • 2004-06

Matheson, Riley (Rattler) G • 1949-50

Matich, Brent P • 1989-91

Matsko, John C • 1959

Matthews, Ray HB. F • 1961

Mattison, Steve

Maver, Rob K P • 2010-16

Maxie, Demetrious

Mayne, Shawn Mayo, Deron LB • 2012-16

McAleney, Ed DI • 1977-83 McCallum, Ross

• 1952 McCarthy, Bob

HB • 1967-70 McCartney, Karl

McClanahan. Anthony LB • 1995-98

McClinon, Rudy DHB • 1976

McCourt, Bill McCoy, Chris

McCoy, Mike

McCrary, David Lee DB • 1987-90

McCullough, Saladin RB • 2003

McCune, Robert McDaniel, Marquay

McDonald, Brandon DR • 2014-15

McDonald, Darnell WR • 2003

McDonald, Mark WR • 1978

McDonald, Rob McEvans, Terrence

McFadden, Ken F • 1952

McFall, Cyril K • 1974-78 McFarlane, Dave

T • 1953 McGarity, Wane

WR • 2002-04 McGee, Don

DB • 2005 McGill, Jim · 1948-40

McKay, Bob F FW • 1951-52

McKay, Paul DHB, P • 1974

McKenna, Bill F • 1955-56, 1959-61, 1963

McKenzie, Scott P • 1999

McKeown, Sean DL • 1984-86. 1022

McKinnie, Silas

McKinnis, Hugh

McKnight, Matt S • 2003-04

McLaughlin, Brian G • 1977

McLeod, Craig G, LB • 1971 McLoughlin, Mark K • 1988-2003

McLurg, Jerry McMahon, Rill

HR • 1951 McManus, Danny

QB • 2006 McMurtry, John FB • 1961

McNeil, Jay OL • 1994-2007

McQuay, Leon

McTaque, Mike WR. P • 1979-84 McTavish, lan

F • 1950 McVey, Andy

FB • 1987-93 Meakin, Jack Means, Dave

Medford, Jody

Medlock, Jason DE • 1995

Messam, Jerome RB • 2015-16

Meyer, Dennis DHB • 1975-77 Meyer, Rohn

OL • 1996-99 Meyers, Bob FR • 1955

Mike, Bob • 1952-53 Milanovich, Scott

OB • 2003 Milbreath, Mel T • 1947

Miles, Jermaine DI • 1997-99

Milian, Ted Millar, Cam

FR G • 1946 Miller, Bill FB • 1945, 1947

Miller, Rill HR • 1960-64

Miller, Bronzell DL • 1996-99 Miller, Gerald

Miller, Ken

DB • 1985-86 Mims, Jesse

OHB • 1971-73 Miner, Tom

F. K • 1954-55 Minter, Zach

Mintsoulis, Bill WR • 1983-84

Mitchel Fric RB • 1991-92 Mitchell, Bo Levi

OB • 2012-16 Mitchell, Ed RB • 1960

Mitchell, Marc LB • 2004-06 Mitchener .lim

HR • 1948 Moir, Darrell WR DR • 1979-85 Molle, Kevin OT • 1983-84

Momsen, Anton (Tony) LB, C • 1953

Moniz, Bryant QB • 2014-15

Monroe, Aries

Montana, Denis WR • 1998, 2004

Moore, Ken DL. OL • 1983-84. 1991-94

Moore, Ken G. T • 1946, 1951

Moore, Larry DT • 1974-76

Moore, Mark

Moore, Shawn QB • 1995 Moore, Terrence

DB • 2004 Moore, Travis WR • 1994, 1996-

Moore, Will WR • 1992-94

Moors, Mark OI • 1980-82 Morgan, Bob

G, T • 1955-56 Morgan, Kenyatte WR • 2003

Morgan, Octavius

Demetrice Morley DB I B • 2011-13

Morley, Steve OL • 2003

Morris, Alex DHB • 1977-78 Morris Jim

HB • 1945 Morris, Ron HB, QB • 1955,

1959-61 Morrison, Bernie IB • 1978-88

Morse, Jim HB • 1957-58

Moselle, Dominic HB • 1955

Moulton, Don DHB, P • 1972-75

Mueller, Gary IR • 1976

Muir, Peter HB • 1953-56

Mulhern, Brian HB • 1951-53

Muntz, Phil FB. HB • 1956 Murdock, Geary

OT • 1974-75, 1977 Murphy, Deon

Musgrove, Harold HB • 1947

Myddelton, Steve Ol • 2010-13

Nagle, Doug (Baz) HB • 1954-57

Napastuk, Sheldon

Nealy, Barrick OB • 2007-09 Neiles, Kevin

W/R • 1986 Nelson, Mark

LB • 1980-85

Nettles, Ray I B • 1980 Newby, Henry

Newman, Jesse

OL • 2008-09 Newton, Hal F • 1958-59

Nicholson, Darrell LB • 1985

Nixon, Jamal B • 2016

Norton, Bill • 1976 Nugent, Brian



F • 1961 O'Brien, Tom

T • 1957

O'Mahony, Duncan P, K • 2001-03,

O'Neil, Bob G, T • 1958-60

O'Neill, Tim OI • 2008-11

Odiase, Osagie DB • 2016 Odom, Mark

Odums, Ray

DB • 1977-84 Ontko, Cameron LB • 2015

Owens, Dondre DB • 1994-95 Owens, Johnny • 1976



OB • 2014 Paggett, Ron

DE • 1980-81 Pagliei, Joe

HB • 1956 Pajaczkowski, Tony G T • 1955-65

Palazeti, John RB • 1977-81 1983 Palma, Paul

OG • 1985 Palmer, Bill I B • 1976-77

Palumbo, Mike OG • 1985. 1987-90

Pandelidis, Bobby OG • 1994-95 Pantages, Rod HB • 1948-49

Paquette, Don DF • 1965

Paredes, Rene • 2011

Paremore, Roh OHR • 1967-68

Parker, Anthony RR • 1990

Parker, Anthony R • 2011-16

Parker, Marcus DL • 2007-08 Parrish, Jerry

Parsons, Dale C. G • 1960-66

Passman, Allan T • 1053 Patrick, Terrence

DI • 2005-0 Pattemore, Rill

G T • 1948

Patterson, DeWayne DI • 1995-97

Paus, Cory OR • 201

Payne, Ron E • 1963-69 Peach, Billy

OL • 2013 Pearce, Mark DT • 1993-95

Pearl, Jeremy Pearson, Paul

WR • 1978 Peoples, Shont'e DL. I B • 1998.

Perez, Greg (Gig) DHR • 1970

Petcoff, Peter Peterson, Greg

DR • 1984-92 Peterson, Kamau WR • 2001-03

Petros. Tim RB • 1984-90

Petrow, Bill F • 1951 Pettway, Kenny

Phillips, Justin

Phillips, Kim Phillips, Lawrence

BB • 2003 Phillips, Rudy OL • 1988 Pickett, Cody

OB • 2010 Pierson, Tony WR • 1987

Pillman, Brian DI • 1986 Pilon, Jeff

OL • 2000-09 Pilon, Marc DI • 1999-2001

Pisarcik, Joe Pitts, Allen

Ploen. Doug DB • 1985

Poage, Gary Pol. David OI • 2001

Polamountain, Greg DHB • 1966

Poley, Bob C • 1985-88 Pollard, Al

HB. FB • 1957 Ponder, David

Pope. Marvin IR • 1992-97

Pope, O'Lester OI • 2002-03

Porras, Tom QB • 1989-90 Posey, Odie

Potter, Ryan

Powell, Jim OT • 1947 1949

Powell, Kevin FB • 1990

Power, Charlie FB • 2014-16

Prassas, John IB • 1981

Prendergast, John C • 1956-57

Preston, Rock RB • 1999-2000

Price, Maurice

Price. Mitchell DT • 1988-90

Priester, Floyd DHB • 1972-73

Prior, Anthony DB • 2000-01, 2003

Probherbs, Hassan DB • 2003

Proctor, Will

OB • 2008 Pullar, Bill

F • 1946-48. 1952-56

Pveatt. John F • 1956-57

Pyne, Rob

DHB • 1974



Quarles, Bernard QB • 1983-84

Queen, Dave

Quick, Vernon

Quilter, Chuck • 1960

Quinn, Vernell

IB • 1989



WR • 2003 Radzick, Walt

• 1958-59 Raeford, Peter Ragon, Randy

Rainh, Brett R • 2005-09

Rambo, Ken-Yon R • 2005-11 Randle, Chris

LB • 2012-13 Rankin, Al

Rasheed, Saleem

Rayam, Thomas • 1999-2001 Raymond, Harold

HR • 1946-47 Raymond, Keon

DB, LB • 2008-15 Redell, Rill

OB DHB • 1969 Redkey, Bob

FR I R • 1952 Reed, Matthew OR • 1977-78

Reed, Taylor LB • 2016

Reeves, Hal G • 1955 Regimbald, Scott

FB • 2000-04 Reid, Doug FB. HB • 1950-51

Reid, Kevin WR • 1995-96

Reid, Lorne T • 1958-61

Reimer, Tom DHB • 1978-81

Reinson, Roger I B • 1994-99

Renfro, Dean HB • 1956-57

Renfroe, Gilbert Retherford, Dave

WR • 1984

Revkdal, John C • 1970

Revnard, Grea DL • 1988-89

Reynolds, Joffrey RB • 2004-11

Rhinehart, Coby DB • 2005-06

Richards, Randy

Richardson, Bruce F • 1950

Richardson, Eddie WR • 1977

Richardson, Shaquille

Riddick, Eric DT • 2002 Ring, Kent

LB • 2000-01

Robb. Don F • 1961

Robede, Miguel DL • 2006-10

Roberson, Clay DL • 2005 Roberson, Vernon

DHB • 1975-76 Roberts, Butch

Roberts, Willie LB. E. FW • 1955. 1957

Robertson, Taylor OL • 2003-06 Robertson, Wesley

IB • 2004

Robinson, Donovan DI • 2012

Robinson, Ken Robinson, Larry

DHB. K. OB •

Robinson, Robert DL • 1997, 1999

Robinson, Ron WR • 1980-81 Rodgers, Tyrone

Rodriguez, Robert LB • 2006-07

Rogers, Fric B • 2014-15 Rogers, Joseph

WR • 1997 Romano, Rocco OG • 1987, 1992-2000

Rome, Anthony (Tag) SB • 1985-86

Rooney, Clare HB • 1947

Ross, Rae E. DB • 1958

Ross, Willie Rothwell, Harry

Roundtree, Andre DE • 1976

Rowe, Paul

HR • 1945-50 Rowell, Lemarcus

IB • 2008 Rowland, Ronnie RR • 1978

Roy, Billy OG • 1968-70

Roy, Sebastien IB • 2005

Ruffin, Aaron DR • 1992

Ruffin, J.R. DB • 2006-08

Runge, Dan SB • 1985

Russell, Frank DR • 1996

Ryan, Titus WR • 2009 Rylance, Heath

OB • 1999



F • 1951-52

Sam, P.K.

Sampson, Oteman Sanchez, Davis

DB • 2003 Sanders, Jock BB • 2014

Sanderson, Norm

Sanford, Sulecio WR • 2004 Sankey, Ben

QB • 2000-02, 2007-08 Sapuniis, Dave SB • 1990-96

Satele, Alvis Savage, Ray

IB • 1991 Sawyer, Bob HB FB • 1959 1961

Schaefer, Greg OI • 2004

Schlosser, Al Schumm, Herb DT • 1967-73

Schumm, Howie IR • 1969

Scolnik, Glenn WR • 1975 Scott, Randy

Scott, Sam

Scott, Tommy SB • 1984 Scullion, Art F • 1957-60

Seaholm, J.T. • 1958 Searight, Jerry

C • 1945-46 Senst, John

Sevferth. Fritz FR • 1972-73 Seymour, Jim

F • 1949-51 Shabazz, Saddeeq LB • 2010

Shantz, Bert Sharun, Corbin

Shaver, Lukas S • 2001

Shaw, Bob E. K • 1951-53 Shaw, Dan

Shaw, Dave T • 1961

Shaw. Gerry OE. DHB • 1965-74

Shaw, Rick OB. HB • 1968-69 Shell, Lin-J DB • 2014

Shepherd, Jacoby DB • 2005

Sherbina, Lorne DT • 1974-77 Sherman, Tom

OB • 1976 Sherman, Willard F • 1953

Sides, Jim FB. HB • 1956 Silve, Jim HB • 1969-71, 1973-75 Simien, Kevin

Simmerling, Christian DR • 2004

Simmons, Jasper IB • 2015

Simmons, Ramsey

DE • 1976 Simms, Ed HB • 1956

Simonton, Ken RB • 2007 Simpson, Hugh

FB • 1958-59 Simpson, Jacki G T • 1961

Simpson, Juwan DL, LB • 2008-15

Sims, Freddie Singer, Mark

LB • 1990-92 Singer, Rudy G • 1947-40

Singh, Bobby OL • 2002-03, 2007

Singh, Nanjo Singleton, Alex

Sinopoli, Brad QB. R • 2011-14 Siroishka, Mike

WR • 1988 Skinner, Len T • 1959-60

Skopelianos, Chris DB • 1976 Skutack, Dan

Slaughter, Nathan B • 2015

Sluman, Ken E • 1946-47

Small, George DT • 1981-83 Smith, Akili

OB • 2007 Smith, Brandon DB • 2008 2010-16

Smith, Brock Smith, Clifton

RB • 2013 Smith. Damon CB • 1994

Smith, Darrell RB • 1982-83 Smith, Darryl DB • 1982

Smith, Demetrius (Peewee) WR • 1990-95

Smith, Dorian DI • 2012 Smith. Frank G • 1953

Smith. Garrett DI • 2003-04 Smith, Henry

LB • 1990 Smith, Keith OB • 2003 Smith. Quinn

DL • 2014-16

Smith, Rob

Smith, Ward HR • 1969 Snowden, Herb FW • 1945

Southern, Jerame DL • 2005

Souza, Michael QB • 2004 Sovio, Henry

TF • 1975-7 Snaith, Keith OB K • 1948-54

Sparks, Len OHB • 1966-67 Sparks, Robert

DB • 1979-80 Sparrow, Bert

Spear, Craig

WR • 2004 Spencer, Walter IB • 2006

Spitzer, Mike OG • 1968 Spivey, Lee

OL • 1987-88 Spoletini, Tom OG • 1985-90

Spoletini, Tony RB • 1989, 1991 Spruill, Skippy

DF • 196 Stafford, Kenny R • 2013

Stallings, Tony BB • 2005 Standen, Boh

T • 1949 Starks, Howard

HB • 1966, 1969-75 Steer, Gil

C • 1951-52 Stephens, Wally HB • 1947

Stephenson, Don C • 1963-65 Stevenson, Bill

Stewart, Anwar DL • 2001, 2012 Stewart, Brandon

DB • 2007-08 Stewart, Gordon DF • 1974 Stewart, Ron

FB • 1957 Stewart, Ron QB, P • 1967-68, 1970

Stewart, Tony RB • 1993-95

Stocks, Arnie HR • 1951 Stone, Daren IB • 2011

Stone. Don HR T • 1959-61 Storme, Todd

OG • 1992-93 Stover, Michael DI • 2012

Strode, Woody F • 1948-50

Strong, Brian OL • 1984-85

St. Pierre, Tim FB • 2011-15

Sturm, Jerry 1959-60

Suderman, Dick F • 1964-68 1970-72

Sullivan, Murray

Summers, Demetris RB • 2008-09

Sumner, Terry HB • 1952

Sutton, Don OT • 1977 Sutton, Eric DB • 1999-2000

Sweder, Herb

Sweeney, Jack HR • 1946 Sweeney, Leo

C. G • 1953 Swiston, Paul OL • 2015

Switzer, Veryl

Sykes, James RB • 1978-83

Syptak, John DI • 2007



Tait. George HR • 1959-60 1962

Talley, Landan B • 2010-12

Tarves, Terry E • 1945-47

Tate, Davanzo DB • 2009

Tate, Drew OB • 2009-16

Taylor, Billy

Taylor, Bobby HR • 1961-65

Taylor, Derrick DB • 1988-89

Taylor, Jason DF • 2004

Taylor, Larry B • 2011-13

Taylor, Leo

OHB • 1970-71 Taylor, Ross

Taylor, Steve

Tedford, Jeff

OB • 1986

Ternovatsky, Neil LB • 2007-08

Terry, Corey

Terry. Nate

Tesone, Fred HR • 1955

Thelwell, Ryan B • 2007-10

Thibault, Adam

Thodos, Pete HR • 1948-49 1952-53

Thoman, Russ G • 1957 Thomas, Albert

DR • 1990 Thomas, Byron

Thomas, Eugene

FB • 1974 Thomas, Willie

OG • 1977-79 1983-84

Thompson, Laurence WR • 1985

Thorn, Cam

Thrasher, Frank C • 1963 Threadaill, Bruce

OB • 1979-82 Thurman, Ulyses (Junior) DB • 1989-94

Thurmon, Elijah WR • 2006

Tiller, Tony DB • 2006 Tisdale, Geoff DB • 2011

Tittley, Larry C • 1976-79 Tolbert, Emanuel

SB • 1985-88

Tolver, J.R. WR • 2007 Tomich, Tyler

QB • 2003 Tomlinson, Dave HB • 1945, 1947-48, 1954

Toner, Marshall

Torrance, Roh OB • 1991-92 1995

Tounkara, Ibrahim SB • 2000-02

Toussaint, Darrel DB • 1982-83,

Townsend, Jamie RB • 1989

1027

Trautman, Randy DI • 1982-85

Traversy, Jeff DT • 1997-2002 Truran, Jack

Trygstad, Bob

Tsoumpas, Dimitri

OI • 2008-13 Tucker, Erroll

DR • 1991-92 Tucker, Marshawn WR • 2002

Turner, Dave OB • 1946 Turner, Doug

Turner, Joe HB • 1949 Turner, Junior

Turner, Robert DB • 1986-87

Tyler, Dione RR • 1996



Uperesa, Tuufuli OI • 1975



Valdes, Al HB • 1956-58

Van Belleghem, S • 1998

Van Burkleo, Bill DB. P • 197 Vander Kelen, Ron

OB • 1968 Vasquez, Luis

Vaughn, Gerald

Vaughn, Terry WR • 1995-98 Vavra, Greg QB • 1984-85

Viccars, Bob TF • 1975-81

Vital, Lionel RR • 1986



Wacker, Louis HR • 1956 Waddy, Jude

Wade, Michael WR • 1984

Wagner, Lowell

Waite, Rob DI • 1082

Walden, Jim QB • 1961-62 Walker, Danny WR • 1979

Walker, Dell RB • 1984

Walker, James DF • 1985-86

Walker, Kenny DE • 1004-05

Walker, Lewis RB • 1984-85 Walker, Merv

DB • 1979-82 Walker, Tom G • 1963

Wall, Jamar

Wallace, Darrell Wallace, Victor

WR • 1983 Walls, Lenny DR • 2008 Walsh, Don G • 1953-55 Walter, Matt

Walton, Shane DB • 2005

Wardein, Del QB, FW, K • 1947 Ware, Sean

IB • 2011 Warlick, Ernie

Warnock, Kent

Warren, Antonio RR • 2001-02

Warren, Kirby RR • 1087

Warren, Peter F • 1966 Washington, Dick HB • 1957-58

Washington, Tony Watrin, Ray

Watson, Anthony DL • 2002

Watson, Craig OG • 1988-89

Watson, Derek RB • 2009

Watson, Gerald FR • 1968-69 Watson, Ken

Waugh, Howard

HB • 1954, 1957 Way, Guy

Wayne, Clinton DI • 2001

Weaver, Walt Webb, Dee

Werth, Bill T • 1945

Weselowski, Dick FB • 1973-76

West, Dave HB • 1951-52

West. Ed QB, HB • 1956

West, James West, Joe B • 2012-16

Westlake, Bob FR • 1952-53

Wheeler, Ron TF • 1987

White, Alvin (Seth) White. Ed

White, George

LB • 2003-06 White, Marvin LB • 2012

Whitehouse, Dounia DB • 2005 Whitney, Ken

OT, DT • 1992 Wicklum, Dan LB • 1989-91

Wiggan, Derek

Wingins, Brian WR • 1993-94 Wilburn, Steve

DI • 1983-85 Wilcox, Gerald SR • 1997

Wilkens, Terrence WR • 2005

Williams, Aaron Williams, Chris OL • 1999

Williams, Dave OB • 1976

Williams, Ed WR • 1998 Williams, Garry OI • 2015

Williams, Gary HR • 1958 Williams, Jeremy

DR • 2014 Williams, John

OHB • 1967 Williams, John RR • 1988

Williams, Jonathan RB • 2013 Williams, Keron

DI • 2006-0 Williams, Khary DR • 1000

Williams, Lafann DB • 2000 Williams, Len

OB • 1995 Williams, Payton DB • 2002

Williams, Quency DF • 1987-88 Williams, Reggie

WR • 2008 Williams, Sadrick DB • 2006-07

Williams, Shomari DI • 2015

Williams, Tyrone WR • 1995 Williams, Ucambre OI • 2016

Willingham, Don

Willis, Larry WR • 1986-89

Willis, Odell DI • 2009 Wilmot, Fred HB, K • 1948

Wilson, Grea R • 2015-16 Wilson, Mel

C • 1949-51 Wilson, Melvin DHB • 1976

Wilson, Spencer OI • 2011-16

Wilson, Terry DHB • 1968-72 Wimprine, Danny QB • 2005 Winton, Norm

DT • 1968

Wirkowski, Nobby QB • 1957-59

Woodlief, Doug 1972

Woodlock, Gerry G • 1945-47 Woodruff, Tony

WR • 1986-8 Woods, Ted HB • 1964-66. 1968-69

Woodson, Anthony IB • 1985-86

Woodson, Ren OHB • 1967

Woodward, Doug QB • 1982 Woodward, Rod

DB • 197 Worman, Rick QB • 1986-88.

Worthy, Fred DI • 1985

1990

Woznesensky, Lyall DF • 1979, 1984 Wusvk. Bill

QB • 1945-48 Wyatt, Bob HB • 1972-73 Wylie, Harvey



Yakunin, Alex FB • 1954-55

Yamauchi, Joe FB • 1955-56 Yausie, Jeff

DR • 1088 Yelverton, Bill T • 1960

Yeow, Cam

Yli-Renko, Kari OT • 1985-87

Young, Andre Young, Antwone

DI • 2002-04 Young, Sam DB • 2003

Young, Trey LB, DB • 2005-07

Zeno, Marc

Zerr, Blair FR • 1992-94 Zickefoose, Chuck

C, LB • 1957-58. 1965-68 Ziegler, Bill

Zivkovich, Lou

7izakovic. Luho DI • 1994-95

Zizakovic, Srecko DT • 1990-95

Zuhedi, Farwan WR • 2001

ALL-TIME NUMBERS

Includes all players who have played regular-season and/or playoff games for the Stampeders and the years in which they saw action.

Current players in red (as of June 9, 2017)

Taurean Allen

2010 **Quincy Butler**

Ciante Evans

Tim Johnson

Ezzrett (Sugarfoot) Anderson 1949-53



Andre Alexander 1989

Henry Burris 2005-11 LaMarcus Coker

Marcus Crandell

Lemar Durant 2015-16

Jonathan Hefney 2013

Tom Porras 1989-90

Lin-J Shell

2014 Steve Taylor 1991-92



Scotty Anderson 2006

JoJuan Armour

Tim Brown

2015

Jermaine Chatman

William Fields

John (J.T.) Hay 1979-88

Ronney Jenkins

Kevin Johnson

Tevo Johnson

Scott McKenzie

Duncan O'Mahony

Oteman Sampson 1999-2000

P.K. Sam 2010 **Davis Sanchez**

Jock Sanders 2014 **Larry Taylor** 2011-13

Adam Thibault Ulyses (Junior) Thurman 1989-94

Ibrahim Tounkara Terry Vaughn

Alton Alexis

Phil Charron

Rufus Cox

Douglass Craft

Greg Fassitt

Jeff Fuller

2001

1981

1997

Jackie Kellogg

Darcy Krogh

Chris Lewis

Wes Lysack

Anthony

2005

Malbrough

David Lee

McCrary

Kelly Malveaux

Terrence Moore

Coby Rhinehart

Ron Robinson

Brad Sinopoli

Ryan Thelwell

Erroll Tucker

Julian Battle

Doug Brewster

David Corley

Scott Deibert

2001-05

Darryl Hall

1996-2000

2007-08

1991-92

1980-81

2012-14

Taylor Reed

2016

1995-96, 1998-

1981-82

1984

1985

Harry Hood 1995-98

> Danny Barrett 1996

Brent Matich

1989-91

1979-85

Darrell Moi

Will Proctor

Drew Tate

2009-16

Jason Clemett Gerry Dattilio

1982-83 **Rob Forbes** 1979-81 Stephane Fortin

Grea Frers 1993-95 Matt Grootegoed

2007-09 Mark Guy

1991 Glenn Harper 1986-88 Anthony (Tony)

Hunter 1990 Victor Ike

2004 **Craig Juntunen** 1978

Jackie Kellogg

Jack Lawrence 1945-46 Kamil Loud 2002

Rob Mayer

Harold Musgrove

Kamau Peterson Lawrence Phillips

2003 Nate Terry

Lewis Walker 1984-85 Antonio Warren 2001-02

Don Bickell

Tony Bua

Dwaine Carpenter 2009

Mike Cawley 2000

Kevin Feterik **Greg Fieger** 1985-86

Fric Fraser 2010-13 **Paul Frise**

Jeff Garcia 1994-98 **Kevin Garrett**

2007 John Grace

2004-06 Darryl Hall 1990-92

Robin Harber Lepoleon Ingram

1980-83 Paul Lea

Marc Lewis Joe Pisarcik

Bernard Quarles 109/ Heath Rylance 1999

Ben Sankey 2001, 2008 Jack Sweeney

Ross Taylor 1951 Junior Turner

2014-16 Mel Wilson 1949-51



Cornelius Anthony Danny Barrett

1989-91

Fred Bennett 2012-16

Dan Disley 2000 Marcus Dowdell

1999 Charlie Hebert

Spencer Jackson

Richard Karikari Phil Kessel

1982 Jeff Knapple

Greg Knox 1992-98 Rob Kochel 1978-80

Kamau Peterson Siddeeq Shabazz 2010

Daren Stone 2011

Kevin Allen Wayne Allison

Bill Bowerman 1977

Jon Cornish Aldi Henry 1997-02

Derek Holloway 1988 **Bernard Holmes**

1996 Terrence Jones

1989-91 Pascal Masson 2004-06

Mark McDonald Mike McTague

1979-84 Doug Ploen

Mike Siroishka Steve Taylor

1993-9/ Jeff Tedford

Dave Williams 1976

Ted Bachman

1973-74 Willie Burden

1974-81 **Walt Chahley**

Jerry Doucette 1960 Harry Irving

1948 Jerry Keeling

Brian Mulhern 1951-53

1977

Charles Anthony 1991 Jeff Atcheson

1968 Joshua Bell 2014-16

Javson Brav Rob Bresciani 1985-86 **Bill Britton**

1962-64 Joe Colvey Carl Fodor

1987-88 Sammy Greene 1984 Lionel Gundry-

1945

Malik Jackson 2010-13

Roy Jenson John J. Jones

1976-77 Joe Kapp 1960-61

Jerry Kauric **Tony Martino** 1992-2000 Riley (Rattler)

Matheson

1949-50 Lawrence Phillips 2003

Brett Ralph 2005-09 **Dave Retherford**

Oteman Samnson 1999

Bob Sawyer 1961 Tom Sherman 1976

Howard Starks 1966 1969-75 James Sykes

1978-83 Nate Terry 2004 Albert Thomas

Jim Walden 1961

John Williams 1967

Tony Woodruff Marc Zeno

1989

Gene Cichowski 1960-61 **Eagle Day**

Sandro DeAngelis

Grea Frers **Brian Gervais**

Clinton Greathouse 2004

Gerald Kunvk .lim I indsev 1971-73

Shawn Moore 1995 **Tim Petros** 1984-90

Bill Redell 1969 Ronnie Rowland

2003

1978 **Juwan Simpson Keith Smith**

Ron Stewart 1967-68, 1970 Walt Weaver 1962 Len Williams

Frankie Albert 1953 Mark McLoughlin

Alvis Satele

Jerry Searight 1945 Grea Vavra 1984-85

Moustafa Ali

1990 Pat Barnes 2001

Jesse Branch 1964 Milt Collins

2008-11 **Burke Dales** 2005

Tommy Denison 2004 Danny Derricott

John Dilworth **Karl Douglas**

1974-75 **Doug Elmore** 1963

Clare Exelby 1960

Roy Finch Bobby Grupp

1977 .lim Harris 1977

Bill Hogan Larry Hogue

1984-88 John Holland 1021

Kelvin Kirk 1978-80 Larry Lawrence

Peter Liske 1966-68, 73-74 Wes Lysack

Danny McManus 2006 **Dondre Owens**

1994-95 **Cory Paus** Joe Pisarcik

Rock Preston 1999-2000 **Bernard Quarles**

Gilbert Renfroe

113

Larry Robinson **Aaron Ruffin** 1992

Ben Sankey 2007 David Van

Belleghem 1998 Jim Walden 1962

Matt Walter 2012-15

Walt Weaver 1962

Lynn Bottoms 1960

Marcus Bradley **Andrew Buckley**

2016 Lovell Coleman 1960-62

Dave Dickenson 1997-2000. 2008

Chuck Fennenboch 1950

Kevin Glenn 2012-13 **Ron Hopkins** 1984-91

Barrick Nealy

Casev Pachall 2014 **Cody Pickett**

2010

Larry Robinson Frank Russell

1996 Brad Sinopoli

2011 Michael Souza

2004 **Eugene Thomas**

Danny Wimprine 2005

Rick Worman 1986

Sam Young 2003

Lu Bain

1964-66 **Henry Burris**

Jim Burrow 1980

Phillip Carter 1984

Burke Dales Kevin Feterik

2001 **Howard Fields** 1989

Art Froese 1967-68 Josh Harris 2005

George Herring 1962

Wayne Holm

John Hufnagel 1976-79 Rick Johnson

1985-88 Tommy Jones Darnell Kennedy

2002-03

Mike Kirkley 1982 **Troy Kopp** 2000

Marquay McDaniel

Scott Milanovich

Larry Robinson Tyler Tomich 2003

Bob Torrance Bill Van Burkleo

Joe Barnes

2011

2003

Michael Bishop

Terrence Carroll

Marvin Coleman

Daryll Clark

1994-2000

Cunningham

Skye Dawson

Dick Dunnis

Jason Gesser

Billy Hardee

Khari Jones

Andre Johnson

Rudy Linterman

Barrick Nealy

Maurice Price

Ben Sankey

Lukas Shaver

Akili Smith

1979-82

1979

Bruce Threadgill

Danny Walker

Dell Walker

Rick Worman

1987-88, 1990

1965-67

David Den Braber

Sederrik

2015

1989

2005

1978

2004

1968-77

2008-09

2012-14

2001

Dick Weselowski 1973-76

Cherry 1990 **Craig Ellis** 1983

Willie Armstead

1976, 1978-83

Donald (Donnie)

Harris

1985

1988

Erik Kramer

Allen Pitts

1975-76

1991-2000

Vernon Roberson

Victor Anonsen

Karl Anthony

Brock Balog

Calvin Bannister

1990-93

2007-08

1969

Gene Beard

Anthony (Tony)

Ken Johnson Mike Juhasz

2003-05 John Kalin 1997 **Larry Leathem**

Terry Leschuk

1983 Mike Logan 1975-76 Mike McCoy

Jesse Mims 1971-73

Bo Levi Mitchell Ben Sankey

2000 **Emanuel Tolhert** 1985-88 **Bob Torrance**

Ron Vander Kelen

Ren Woodson 1967

Doug Woodward 1982

Wayne Aiken

Dwight Beverly 1985-86

Matt Bucknor 2016 **Clarence Childs**

Ken Danchuk 1965 Jim Dillard

1962-64 Gene Filipski 1960-61

Doug Flutie

Mike Hawkins Jon Henderson

1971 Chris Maior 1987-89 Rick Massie

Bob McCarthy Cyril McFall 1974-78 **Brvant Moniz**

Anthony Parker 1990

Greg Polamountain 1966

Floyd Priester Robert Sparks 1979-80

Bobby Taylor 1961 Peter Warren

1966 Marvin White 2012

Gary Allen

Jeff Atcheson 1965-68 Adam Berger

2013-16 Randy Bowles

Jean-Agnes Charles 1996 Phil Collins

1991 Dave Crabbe 1969-72

Scott Crawford

Greg Eaglin Rick Galbos 1973-77

William Hampton 1997-99

Paul Knill Mike Levenseller

1983-84 Ken Miller 1985-86

Eric Mitchel 1991-92 Alex Morris

Paul Pearson 1978

Scott Regimbald 2001-04 Joffrey Reynolds

Tony Stewart 1994-95

Derrick Taylor 1988-89 Darrel Toussaint Alvin (Seth) White

Harvey Wylie 1960-64

1980

Wayne Aiken 1960 Dave Anderson

1952 Bill Bell 1960

Ed Buchanan **Clarence Childs** 1961

Dick Clark 1960 **Lovell Coleman**

1962-67 Tom Forzani 1973-83

Ray Matthews 1961 Peter Muir

1953 **Gary Poage** 1962 **Bob Sawver**

1961 Tommy Scott

1984 Jim Walden 1961

Terry Wilson 1968-72

Raymonn Adams

Gary Allen 1987-88

Jabari Arthur Yudonn Biassou

2000 Joey Boese 2003-06

Alvin Bowen Reg Clarkson

Tyrone Edwards 1995

Rob Franks

Fritz Hanson 1947

J.P. Izquierdo 1997

Shannon James 2006-09

Keyvan Jenkins 1990-93 Normie Kwong

1948-50 William Langlais 2015-16

Dennis Meyer 1975-7 Bill Mintsoulis 1984

Anthony (Tag) Rome 1985-86

Darrell Smith 1982-83 Terry Sumner 1952

Junior Turner John Wiliams 1988

Frank Andruski

1967-73 Joe Burnett

Ozell Collier Ray Crouse

1983

Ted Duncan 1961 Mike Grav 1966

Jock Hannabach 1961 Brandon Isaac

Ronney Jenkins 2004

Keenan MacDougall 2012-14 Saladin

McCullough 2003 Don McGee 2005

Deon Murphy 2010 **Greg Peterson**

Tom Reimer 1078-81

1960-61

Ken Simonton Don Stone

Bobby Taylor 1961-65 Melvin Wilson

1976

Doug Battershill 1979-84 **Dave Campbell** 1975

Tommie Campbell Wes Cates

2006 **Henry Copeland** 1973

Lawrence Deck Paul Dudley 1964-65

Terry Evanshen 1966-69 Shawn Faulkner

1988-89 **Bob Hornes** Milo Lewis

2004 John McMurtry 1961

Bill Miller 1960-64 **Fd Mitchell**

1960 Randy Ragon 1975 **Keon Raymond**

2008-15 **Matthew Reed** 1977-78 **David Sapunjis**

1990-96

Brandon Stewart 2007-08 **Billy Taylor**

1972 Leo Taylor 1970-71 **Dave Turner**

Lionel Vital 1986 Kirby Warren 1987

Don Willingham 1974

Waymon Alridge

Ricky Bell 2001

Willie (Butch) Caston 1989 **Larry Cates**

1974-76 **Crance Clemons**

Rob Cote

Barry Cyr 1960-61 Omar Evans Bill Goods

1965-67 Dean Griffing 1945-47

Mark Herman Norm Hill

1948-50 **Henry Huth** 1962-64 Bill Kushnir

Blain Lamoureux 1975

Anthony Malbrough 2002-03 Rob McKay

1951-52 Kim Phillips 1995

Fritz Sevferth Jacoby Shepherd

Tony Stewart 1993

George Tait 1960 **Robert Turner** 1087

Mery Walker 1979-82 Darrell Wallace 1990

Gerald Watson 1968-69 **Rod Woodward**

Art Baker 1966

1977

Brandon Browner 2007-10 Willie Burden 1974

Al Burleson 1984-86 Pat Cassidy Jim Langford 1949-51 1946

Johnnie Dixon 2011 **Bill Gaskins**

1966-67 Richie Hall 1983-87

Al Hammond 1947

Brandon Haw 2007

Jeff Hecht 2012-16

Reggie Holmes Uriel Johnson

1970 Alfred Jordan 1995-97

Earl Lunsford 1960-63 Rudy McClinon

1976 Terrence McEvans

1998 Matt McKnight 2004

Leon McQuay

Jim Morris 1945

Rob Pyne 1974

Bruce Richardson

Rick Shaw 1968-69 Tony Spoletini

1989, 1991 Arnie Stocks

Eric Sutton 1999-2000

Pete Thodos 1948-49.

1952-53 **Payton Williams**

Dave (Steaky) Adams

1946-48

Larry Austin 2003 Jesse Branch

1963

Ed Buchanan 1961-63

Shadwick (Shad) Criss 1999

Duane Dmytryshyn

1993-94 Farrell Duclair

1996-98 Scott Flagel

1988 Jimmy Gilkes 1945

Rill Harris 1964

Jahi Henley 2002

Terry Irvin 1977-83, 1987 Melvin Jenkins

Art Malone 1990 **Kennard Martin**

Ron Morris

Don Moulton

Coby Rhinehart

Eddie Richardson

1960-61

1972-75

Willie Ross

J.R. Ruffin

2006-07

Jim Silve

1969-7

2004

1976

1989

1964

2000

1988

Christian

Simmerling

Chris Skopelianos

Brandon Smith

2008, 2010-16

Murray Sullivan

Jamie Townsend

Lafann Williams

Dwight Beverly

Scott Bissessar

Craig Brenner

Ray Cheatham

Paul Clatney

Eddie Davis

John Eubanks

William Fields

2001-03

Larry Giles

Stan Heath

Bill Petrow

Bill Pullar

1946-49

Tony Tiller

Geoff Tisdale

Darrel Touissaint

Norm Sanderson

Bill Larochelle

1951-52

1953

1951

1945

2006

1982

Jamar Wall

2012-16

1990-92

Ken Cox

1949

2009

Dwaine Carpenter

1994-95

2007-08

Jack Truran

1966

Charles Assmann 2003-04 Andy McVey

Joe Barnes 2001-02 Danny Bass

Dounia

Whitehouse

1981-83 Trav Blackmon

2009 Craig Carr

Bobby Joe Easter

Lou Harris Hal Harrison

1945-47 Brandon Isaac 2010

Jim Jauch 1989 Cliff Kliewer 1948-50

Kenton Leonard 1991-97 **Gary Mueller**

1976 Rene Paredes 2011-16

Dave West 1951-52 Khary Williams 1999 Sadrick Williams

2006-07

Dashann Austin Keith Bennett

1950-53 **Duane Forde**

Jeff Fuller 2013-14 Yorg (Mike)

Gromer 1986

Ben Kelly 2005

Wes Lysack 2004, 2006-10 Rrandon McDonald

2015 Silas McKinnie 1973

Hugh McKinnis

Demetrice Morley 2011-13

John Palazeti 1977-81, 1983 Bob Paremore

1967-68 Peter Raeford

Roger Reinson 1994-99 Howie Schumm

1969 Jasper Simmons

Darryl Smith 1982

Ward Smith

Jamar Wall 2016 Ed White

1973 Bill Wusyk 1945-48

Bill Ziegler 1976

David Allen

Kelvin Anderson

1996-2002 Jesse Branch 1963

Derrius Brooks Bob (Buck)

Buchanan 1945 Tevaughn

Campbell 2015 Ed Champagne 1951

Crance Clemons 2007

Moody Jackson **Darcy Kopp**

1986-92 **Earl Lunsford**

Brandon McDonald 2014 Jim McGill

1948 lan McTavish Osagie Odiase

Ray Odums 1977-84 Allan Passman

Greg (Gig) Perez

Joffrey Reynolds 2004

Butch Roberts 1947 Jerry Searight 1946

Damon Smith 1994

Demetris Summers 2008-00 **Guy Way**

1952 Ted Woods 1964-66.

1968-69 **Bob Wyatt** 1972-73

Barclay Allen

Dwight Anderson 2008-10 Dashann Austin

Don Beatty 1952

Dave Berry Raymond Biggs

1999-2000 **Hugh Charles** 2014

Dave Cranmer 1968-70 Jim Crotty 1963

Richard Crump 1979 **Brett Davis**

Dwight Edwards

Peter Eshenko **Doug Falconer**

1977-78 Mass Geremia 1987

Lorenzo Graham 1989 Art Johnson

1963-65 Jeff Johnson 1988 Leo Lewis

1980 **Kelly Lochbaum** 2001

Mike Mahoney **Larry Mason**

1985 Steve Mattison 1995

Jerome Messam

Rvan Potter 1986 Chris Randle 2012-13

Jim Silve 1973-75 Frank Smith

Herh Snowden

1945 Len Sparks 1966-67

Ken Watson 1991-93 Shomari Williams

2015 **Trey Young**

2005-07

Barney Bjarnason 1949-52 Joey Bonaventura

Karl Braun Lamont Brightful

2007 Shawn Daniels 1994-95

Jim Dobbin **Harold Duguid** 1946

Bill Ewing 1953 **Duane Forde** 1996-2000

Gordon (Gobbo) Gilkes 1945-46

Tory Harrison

Jack Holdsworth

Funtaine Hunter 2008

Les Kaminsky Fernand Kashama

2009 **Tad Kornegay** 2012

Gilles Lezi 2006 Jesse Lumsden

2010 Martell Mallett

Matt McKnight 2003

Andy McVey 1988-93 Jim Mitchener 1948

Kevin Neiles 1986 Bill Palmer

1976-7 Kent Ring 2001 Freddie Sims 1986

Tony Stallings

Jayson Bray

Bill Chamberlain **Jason Clemett**

1997 Johnnie Dixon 2010

Gerry Duguid Eric Emery

Otis Floyd 2001-03

Sammy Greene 1984 Fritz Hanson

1948

Michael Higgins 1981 John Henry Johnson

1953 **Tony Pierson** 1987

Scott Regimbald 2000

Shaquille Richardson Tim St. Pierre 2011-14

Terry Tarves Dione Tyler 1996 Victor Wallace

1983 **Lenny Walls**

Dan Wicklum 1989-91

Willie Byrd 2008 Lou Cafazzo

1991 Jim Caldwell 1954

Lawrence Deck Leonard Jean-Pierre

1997 Glenn Love 2013-16 **Bob Mike**

Cam Millar 1946 Rill Miller

1952

1945, 1947 Jeremy Pearl 2004

Kenny Pettway Ibrahim Tounkara

2000 Robert Turner 1986 Mike Ulmer

1981 Fred Wilmot 1948

Jeff Yausie 1988 Blair 7err

1992-94 Marc Calixte

Glen Christian 1953

Matt Finlay 1987-95

Calvin Green

Marshall Hamilton 1984

Maleki Harris Harry Kruger 1981-83

Rube Ludwig 1946-48 **Anthony Prior** 2000-01, 2003

Doug Reid 1950-51 **Bob Standen**

Jeremy Williams

2014 .lonathan Williams 2013

Quincy Butler

2011 **Doug Davies** 1992

Eugene Fitzpatrick **Bruce Green**

1987-88

115

Buddy Jackson 2014-15 **Curtis Johnson** 1991 Les Lear

1950 Steve Logosz

J.R. Ruffin 2008 Gerald Vaughn

1993-95 Dee Webb 2009

George White 2003-06

Doug Davies

Marc Dube 1992-93 Willie Fells

2001-03 Bruno Geremia 1987-88

Aaron Hall 1996

Charleston Huahes 2008-16

Don Johnson Doug (Tank)

Landry 1988-89 **Gerald Miller**

Marc Mitchell 2004-06

Paul Alford

Ronnie Amadi

2009 Chuck Anderson 1948

Harry (Auby)

Anderson 1954 **Bert Clark**

1953 Jerry Coody

Mike Cornell 2010 Garrett Doll

1986 .lim Furev

1958 Jack Hobbs 10/15

Harry Hobbs 1946-47

Dexter Janke 2015-16

Shawn Lemon 2013-14 Sam Scott 2011

Bill Alexander 1946-47 Don Avery 1950 Kerry Berryman

1984-85

Wayne Blair Jermaine

Chatman 2005-06 LaMarcus Coker

Dennis Coleman 1972-73 Wilkerson

DeSouza 2013 Anthony Dickerson

1978 Ronnie Fish 1945

Ian James Cordarro Law

2016 Les Lea 1948-49

Bob Levenhagen

Sean Manning 2007 Anthony McClanahan 1995-98

Mark Moors 1981-82 **Gary Mueller**

Brian Pillman 1986 Hassan Probherbs

2003 Kent Ring 2000

Clare Rooney 1947 Gil Steer

1951-52 Herb Sweder

Adam Thibault 2014-15

Khalid Abdullah 2006 Ed Barry

Mike Bilan **Bob Bryant**

1952-53 Harold Buchanan 1945

Lyle Green Mert Klippert

1946 Mike Labinjo 2007-10

Deron Mayo

Woody Strode 1948-50 Shane Walton 2005

Del Wardien 1947

Johnny Bright 1952-54 May Caron

2016

Norm Carter

Brandon Haw 2006 Harry Hobbs 1945

Saleem Rasheed

Clifton Smith 2013

Derek Watson 2009 Gerry Woodlock 1945-47

Raymond Biggs 1995-98 **Marcus Bradley**

Ben D'Aguilar Joe DeForest

2000

1988 **Larry Hogue**

Don Hover 1980 Kevin Johnson

1999, 2001 Mel Milbreath

Justin Phillips 2007-13 John Prassas 1981

Wesley Robertson 2004 Norm Sanderson

Mark Singer 1990-92 Cam Yeow

2006

Harry (Auby) Anderson

1945-49 Rav Baillie

Basil Bark 1970-77

Mike Bilan 1950-52 John Borger 1957

Mike Botterill **Kurt Burris**

1960 Morgan Clark 1960

Gerald Commisiona 2007 Duke Cook

1956 Michel Dupuis Jim Furey

1958 Glen Harding 1961 Willie Hector

1962 Billy Jackson 1988 Hal Krebs 1963-67

Don Loney John Matsko

1959 Karl McCartney 2010-15

Bob Mike Vernell Quinn

1989 Sebastian Roy 2005

Jacki Simpson 1961 Walter Spencer

Davanzo Tate

2009

Chick Chikowski

1948 Jason Clemett 2003

Jimmy Gilkes 1946 Lester Harner 1984

Ron Hopkins 1983 Robert McCune 2010-11 Mark Nelson

1080-83 Charlie Power

Donovan Robinson Art Scullion

1960

Dave Shaw 1961 Wally Stephens

1947 Larry Tittley 1976-79 Chuck Zickefonse

1965-68

George Alexander 1945-47

Akwasi Antwi 2011-12 Larry Barker

1982 Tristan Black

Maalik Bomar 2014 Alvin Bowen

2013 Gordon (Porky) Brown 1950-51, 1953

Cliff Cyr 1952 Garrett Doll

Rob Griffin 1959 Rert Jannone 1948-49 Fred James

Bill Jennings 1957 Roy Jenson 1955

1968-75

Andy Jonassen

Lamar Leachman 1956

1960-66

Corbin Sharun

2007-08 Andre Young

Chuck Zickefoose 1957-58

Ron Capham 1060

2013-14 **Brian Clark**

2004-07 Justin Conn 2011

2015 John Revkdal 1970

2008-09 Ken Sluman

10/6-/7 1948-53

Bob Agler

Frank Balkovec

1952 **Ernie Choukalos**

Antonio (Tony) Ficklin 2006

1950 2009

Pat MacDonald

Jim McGill 1949

Alex Singleton

1947-48 Sean Ware 2011

1965 Harld (Bubba) **Bridges** 1975

Gordon (Porky) Brown

Bob O'Neill

1956

Rill Pullar

1952-55

Rudy Singer

Don Sutton

1957

1949

Russ Thorman

Doug Turner

John Blyth

Jerry Campbell

Wayne Cuncic

Mickey Doyle

1960

1976

1974

John Prendergast

1954-60 **Bill Crawford** 1961-64

James (J.R.) Dillard 1989

Mel Embree 1951 Roger Goree

1973-74 Norm Honely 1981

Bill Johnson 1961 Evan Jolitz

1975-76 Stan Kaluznick 1950

Bill McMahon 1951

Jav McNeil 1994-07 Mike Palumbo

Spencer Wilson

Randy Ambrosie

Larry Anderson

Gary Campbell

Gordon Evans

1986-87

1961-67

1946

1075

1947

1978-79

Jeff Inalis

1980-84

1001-2003

Tom Kudaba

1976

Liggins

1988

1950

1951

1968-73

Dick Lynch

Ken Moore

Ray Nettles

Alondra Johnson

Granville (Granny)

Rodney Lossow

Brian McLaughlin

Rert Border

Larry Carr

Miles Gorrell Kevin Powell 1979-81 1990 **Rill Graham** Paul Rowe

1961 1945-50 Vern Graham Billy Roy 1947 Cedric Gyles Lee Spivey

1948 1987-88 Willie Hector Rob Westlake 1963 1952-53

Brian Hitchings 1990 Hal Krehs 1962

Dave Means **Herb Schumm** 1967-73

Bobby Singh 2007 **Bert Sparrow**

Don Stephenson 1963-65

Frank Thrasher 1963 Rob Waite

Tom Walker

1963

2005-06 Ron Allbright

1995

1981 Mark Dewit

Harry Doering 1983 **Brad Erdos**

Edwin Harrison 2010-11

Gerry Hornett

Reginald Irving

Dale Parsons

John Prendergast

Neil Ternovatsky

Yannick Carter

Cameron Ontko

Juwan Simpson

Keith Spaith

1988-89 Herb Capozzi

Rob Harrison 1945-46 Gordon Hogarth

Malik Jackson

Cordarro Law

Vernon Quick 1953

Dave Tomlinson

Ollie Bakken 1976-79 Lanny Boleski

> 1980 Rill Norton 1976

Donava Fann 1987-88 Ted Foret

1960 Floyd Harrawood Rahim Abdullah Tom Humphrey

> 1959 Denny Chronopoulos

William Daniels 2012

Jack Holdsworth 1946

Harry Langford Pat Mahon 1993

Thomas Ravam 1999 **Greg Reynard**

Randy Scott 1980

Dan Skutack 1982



1954-55 Jerry Campbell

1966-68 7ac Carlson 2010

Pierre-Luc Caron

Jim Christoff 1960 Riley Clayton

1998, 2000 2006 Mike Spitzer **Ernie Daniean** 1968 1960-63 Skippy Spruill

John Forzani 1971-76 Bob Gearv

1956 George Hansen

Wayne Harris, Jr. 1982

David Heasman

Bob Lubig

Alex Macklin 1955-56 Robert (Rob)

McDonald 1991-92

Harold Raymond 1946-47

Bert Shantz

1945 Len Skinner 1960

Rob Smith

1986-88 **Paul Swiston** 2015

Doug Brown

1958-60 Bob Geary

1955-57 Wayne Harris

Ken Keir

1949-53

Bob Leatham 1946-48

Alex Macklin 1956 Dave Tomlinson

1955 Billy Peach 1954 2013 **Bob Poley**

Marc Calixte

2003 Randy Chevrier 2008-15 Scott Coe 2004-07

John Coflin **Doug Davies**

1990-94 Floyd Harrawood 1956 **Burdette Hess**

William Klym

1946-47

1979-83

1954

Tom Krehs

Bill Kushnir

Rlain Lamoureux

Craig McLeod

Pajaczkowski

Shont'e Peoples

Ted Milian

1957-65

Tony

1967

Ron Allbright

John Atamian

Walter Ballard

Bill Blackburn

1956-60

1983-84

1951-52

1997

1961

Perralle

2005

1959

1966

1954

2015

1947

Chris Rurns

Justin Canale

Joe Carruthers

David De La

Oattem Fisher

Fred Fleming

Fred Forsberg

Harold Holton

1962-65

1974-78

Roy Jenson

Karl Lavoie

Bill McCourt

Anton (Tony)

Momsen

Ken Moore

Bob Morgan

1985-88

1969

2004

Ray Watrin

Travis Arnold

1953

1946

2014 **Ernie Daniean** 1960 Chris Hoople 2002

Antonio Hall 2008-09

Jack Lamb 1956-59

Ed Bohjland

Lou Cafazzo

1991-93

Brander

Craighead

Marion Latimore 1972-74 Rob Lueck

Tyler Lynem **Don Paquette**

1965 Thomas Ravam 2000-01

Cam Thorn Frank Thrasher

Don Walsh 1954-55

James West 1982-84

Leo Blanchard

1022-01 Jock Hannahach 1961

Robert Lee

Bob Lubia 1982-85 Phil Muntz 1956

Steve Myddelton 2010-13 Randy Richards

2015-16 Rocco Romano 1987, 1992-

2000

Gilles Archambault 1954-55 Derek Armstrong

2006-08 Shane Bergman 2013-16

Paul Blenkhorn 2000-01

James (Jim) Bond Samir Chahine 2003

Randy Chevrier Joe Clausi

Dan Comiskey

Bruce Covernton 1992-96 Harold Hallman 1986

Pat Holmes 1962-65 Dick Huffman 1956-57

Fred James

Gus Kasapis 1966

Obby Khan 2012 Reggie Lewis

Bob Martin Lorne Reid

1958-61 **Bob Shaw** 1951-53

Byron Thomas

Tony Washington 2011

Randy Ambrosie

1985 Ray Baillie

Opie Bandy 1959-61 Randy Besler

1981 Gerald Cadogan

Eric Christensen 1957 **Godfrey Ellis** 2005-0

Roy Jokanovich 1962-64 Crain Koinzan

1969-74 William Lide

Jerry McLurg 1965-66 Larry Moore 1974-75

Bob Morgan Tom Spoletini

Willie Thomas 1977-79 1083-84

Tuufuli Uneresa **Ucambre Williams**

Norm Winton 1968

Stanley Bryant 2010-11

John Comiskey

2005-07 Seth Dittman Ken Dombrowski

1979-81 Lloyd Fairbanks

Edwin Harrison Dat Hinde

1001 Dennis Kemp 1971

Juna-Yul Kim 1996, 1998-99 Don Luzzi 1958-69

Alan MacLean **Geary Murdock**

1974-75, 1977 Jesse Newman 2008-09 Tom O'Brien

Bobby Pandelidis

David Ponder 1986 **Bobby Singh**

2002-03 Randy Trautman 1982-85

Lanny Boleski 1966-73 Jack Camphell

Don Chumley 1985

George Gilbert 1986 Rick Goltz

1983 Jon Gott 2009-13

Bill Henry 1991 Pierre Lavertu

John Malinosky 1978 Rohn Mever

1996-99 **Steve Morley**

Ron Paggett 1980-8 David Pol 2001

O'Lester Pope 2002-03

Lorne Sherbina 1974-77

Ron Allbright

1961-67 **Bruce Beaton**

Brian Belway 1986-87 Doug Brown

1955 J'Micheal Deane 2011-13

Derek Dennis 2015-16 Wavne Drinkwalter

1996 Max Huber 1972-76 Ed McAlenev

1977-83 Ken Moore .leff Pilon

2000-09 **Chuck Quilter** 1960 Robert Robinson

James Walker 1985-86

Craig Watson

Ben Archibald

2008-10 **Harold Beatty**

Ernie Choukalos 1946 Larry Cooper

1952 Larry Dibbles

1973 Jerry Dobrovolny 1983-84

Norm Dutton 1947 Dan Federkeil

2013-16 **Burdette Hess** 1956-57

Frank Kosec 1981 Roger Kramer

1965-70 Sean McKeown 1986

Mark Moors 1980 Mike Palumbo

1987-90 **Taylor Robertson** 2003-06

Jim Seymour 1949-51 **Gordon Stewart** 1974

Jerry Sturm

Leo Sweeney 1953 **Bill Yelverton**

1960 Lou Zivkovich 1961-64

Stanley Bryant 2012-14

Brvan Burnthorne

Fric Christensen 1956

Grant Cvitanich John Estes

Llovd Fairbanks 1975-82 1990-91

Dan Ferrone 1989 Alexandre Gauthier 2005-06

George Hansen 1960-66 Floyd Harrawood **Garrick Jones**

Harry Langford 1950-53 Tim O'Neill 2008-11

Pajaczkowski 1955

Tony

Paul Palma

Rod Pantages 1948-49 J.T. Seaholm

1958 Len Skinner **Bob Trygstad**

1967 Steve Wilburn 1983-85

Don Campora

Jamie Crysdale 1993-2005 Wes Ediger

1057 Ed Henke

Mike Horton 1979-80 Franklin King

1981-82 Kevin Loorman 1974

Jody Medford 1977 Larry Moore

1976 Tony Pajaczkowski 1956 **Rudy Phillins**

1988 Walt Radzick

Andre Roundtree 1976

Ramsey Simmons 1976 Brian Strong

1984-85

Dick Suderman 1964-68, 1970-72

Dimitri Tsoumpas 2008-13 **Garry Williams**

2015 Fred Worthy

1985

Chuck Brislin 1976 Fred Childress 1996-2003

Mike Fanucci 1976

Bob Franks 1953 Na'Shan Goddard

2012 Roman Grozman

2016 Roh Lazeo **Kevin Molle** 1983-84

Ken Whitney 1992

Chris Williams 1999 Kari Yli-Renko 1985-87

117

Lou Cafazzo 1989-90

Andrew Carter **Dave Costa**

Fabio Filice 2008

Floyd Harrawood 1953 Brett Jones

2013-14 Dave Kirzinger 1978-86

Sean McKeown 1988 **Bobby Pandelidis**

1995 Bob Redkey 1952

Greg Schaefer 2004 **Todd Storme** 1992-93

Srecko Zizakovic 1991

1960

1960

Ross Coyle

Jim Furlong

Curry Juneau

Bob Larsen

Bill McKenna

1955-56

2003

1957

Ken Moore

Latario Rachal

Willie Roberts

Norm Hill

1954

1961

Ezzret (Sugarfoot) Anderson

2008

1964

Jim Christoff Raymond Biggs 1993-94

Bruce Claridge Bruce Claridge 1963-64 Don Cowie Dick Clark

1975 Jerry Janes

Ross McCallum

Rernie Morrison 1978-88

Peter Petcoff

Bill Pullar Stan Kaluznick 1956 Hal Reeves 1955

> Al Schlosser 1960-61 Art Scullion 1957-59

Gerry Shaw 1965-74

George Tait 1962

Joe Forzani

Jack Gotta

William James

Jack Meakin

1956-59

1984

Rae Ross 1058 **Bob Viccars** 1975-81 Rupe Andrews

Lanny Boleski

Jim Cain Johnny Aguirre 1948-5 George Carr

Willie Barber 1966 1960-61 Fred Forsberg

Bob Branvan 1953 Frank Budd

1965-66 John Childress Jay Christensen

1986-88 Henry (Hank) Dermer

Bryan Engram **Dave Herbert**

Rick Kononka 1975-76 Jim Lipinski

Brian Marcil 1970-74 Rill McKenna 1963

Tom Miner Octavius Morgan

Hal Newton 1958-59

1978, 1982 Pete Manning Ed O'Bradovich 1962-65 Paul McKay Don Robb

John Prendergast Lemarcus Rowell Mitchell Price Harvey Wylie 1988-90

Ken Robinson John Senst

Frank Andruski

John Bennett

John Borger

Melvin Bradley

Tom Chandler

Miles Gorrell

1958

2002

1985

Parri Ceci

Henry Sovio 1975-76 Anwar Stewart 2001

John Alderton 1956

Harold Beatty 1962 Ed Henke

Tom Higgins

Pat Holmes 1962 Garv Kerr

Stu Laird 1985-96

Blain Lamoureux 1974, 1977-78 Don Luft

Scott MacArthur

Bill Mintsoulis

Ron Payne 1963-69

Al Rankin **Ernie Warlick** 1957-61

Jim Raker

1976-78 **Randy Chevrier** Joe Fleming

2003-04 **Bob Frazier** 1974

Herm Harrison 1964-72 Cordarro Law

Peter Lazetich Johnny Owens

1976 Marshall Toner 1986-91 Lvall Woznesensky 1979, 1984

Willie Barber

1961 Paul Blenkhorn

Paul Cheng Pat Claridge 1968

Royal Copeland Knox Culpepper

Ben D'Aquilar Frankie French

1949 Tearrius George 2007 Rodney Harding

1996 John Helton 1969-78

Len Hill 10/12 Conrad Hitchler 1963

Larry James

Tom Johnson 2009-10 Phil I ohmann 1962 Bill McKenna

1959-61 Jerry McLura 1965

Mark Moore 1001 Darrell Nicholson

Jeff Pilon

2001 David Pol 2001

Alric Arnett

Vince Goldsmith 1985-87 Robert Johnson 2002

Ricky Lloyd Joe March

1989 Hal Newton

John Pyeatt Willie Roberts 1055 Ed Simms

1956 George Small

Walter Ballard 1990-91 Gene Brito 1954

Steve Brown Darran Hall

2001 Frank Marof 1992-93

Greg Reynard Glenn Scolnik

Ted Alford

2004 Bruce Boa 1952 Vic Chapman

1952 Jeremaine Copeland 2005-09 Gene Filipski

1958 Johnny Forzani 2010-12 Cedric Gyles

Mickey Hajash 1949 Stan Heath

1954 Kamil Loud

Willis Marshall 1998-99 Darnell McDonald 2003

Jamal Nixon

Eric Rogers 2014-15 Joseph Rogers 1997

Kevin Simien 1991 Bill Stevenson

1955-57 Don Walsh **Dick Washington**

1957-58 Brian Wiggins 1993-94

Jabari Arthur

2011-15 Don Bailey 1956 Al Carmichael 1959

Cotton Davidson 1958 **Stacey Dawsey**

Jim Finks 1957 Beau Gibbs

2006 Bakari Grant **Gerald Harris**

Jamie Harris 1986

Greg Hetherington

Michael Jennings 2008 Will Johnson

1989-96 Ronnie Knox 1956 Blaine Kruger

2009 Sulecio Sanford 2004

Bob Sawyer 1959 Terrence Wilkens

Alex Yakunin

Farwan Zubedi

Andre Arlain

1998-2000 Don Blair 2002-03

Jerry Gordon Joe Kapp 1959 Nik Lewis

2004-14 Will Moore

Mark Nelson 1983-85

Lvnn Bottoms

Juwan Brescacin

Romby Bryant 2009-12 Albert Connell

Derrick Crawford 1990-93 Ron Johnson

Travis Moore

1994, 1996-02 Terrence Patrick Titus Rvan

2009 Nathan Slaughter

Tyrone Williams 1995

Don Bailev

1085-80

Eugene Belliveau **Nate Curry**

Tyree Davis **Gonzalo Flovd** 1995-96

Tim Hawthorne

Ray Jacobs 1998-01 **Martay Jenkins**

2005 Eric Johnson

Darcey Levy Ken Moore

1984

Kenvatte Morgan Joe Pagliei

Eric Riddick Don Robb

Larry Robinson

Landan Talley 2010-12 Elijah Thurmon

Louis Wacker 1956-57

Greg Wilson 2015-16 Nobby Wirkowski 1957-59

Fred Bailey

1997 Carl Bland 1991-92 Dan Dislev

Mike Emery 1986-87 Neil Ferris 1954

Wilf Godfrey 1950-52 Ron Kelly

Dave McFarlane 1953

Denis Montana Ron Morris 1955

Phil Muntz 1956 **Brian Nugent**

Ken-Yon Rambo

Hugh Simpson 1958-59 **Brock Smith** 1989-90

Craig Spear Joe West 2012-16

Jackie Chambers 2000 Ron Clinkscale

1956 Tom Dickerson 1955 Ted Duncan

1957-58

Bob Early Albert Endriss 1953

Gene Filipski 1959

Mark Gehring 1987

Howard Graves 1956

Billy Bob Hebert 1989 Tevo Johnson

2008 Wane McGarity 2002-04

Anthony Parker 2011-16

Kamau Peterson 2001 Harry Rothwell

Paul Salata

1951-52 Demetrius (Peewee) Smith 1990-95

Marshawn Tucker 2002

Lowell Wagner 1954

Spencer Armstrona 2013

Jabari Arthur 2008 Chris Bleue 1988

Jacques Chapdelaine 1989

Simon Charhonneau-Campeau

2014-16 Glen Christian 1954-55

Aubrev Cummings

1998-2001 Ariei Franklin

Chris Jackson 2008

Blake Machan 2003-04

Jim Morse

Kevin Reid 1995-96

.lim Sides 1956

George Tait

J.R. Tolver 2007

Gerald Wilcox 1997



Ray Alexander 1985-86

Andre Arlain Jason Armstead 2012

Shawn Beals 1990-92

Eddie Britton Greg Carr

Jay Christensen 1989

Vince Danielsen Tony Dennis

Vern Graham

Michael Harner

Markus Howell

Kamar Jorden

Ken McFadden

Dominic Moselle

Willard Sherman

Jerry Parrish

Keith Spaith

Kenny Stafford

1949--5

1984-85

2006-09

2014-16

Ron Kelly

2010

1982

1953

2013

1987

2012

1993

1990

Sederrik

2014-15

2003

Jermaine

Jackson

2009-10

1982-83

Laurence

Thompson

Michael Wade

Ed Williams

Larry Willis

1986-89

Reggie Williams

2004

1985

1984

1998

2008

Nate Johnson

Scott MacArthur

Denis Montana

Al Valdes

1956-58

Ron Wheeler

Chris Bauman

Marc Boerigter

2000-01, 2007

Eddie Britton

Eddie Brown

Cunningham

DeVaris Daniels

Versie Gaddis

James Hundon

Adrian Davis Kori Dickerson 2005

2011 Flint Fleming **Maury Duncan**

1989 Julian Jenkins

2008 Etienne Legare 2013

Harland AhYou

Tim Cofield

Sandy Armstrong

1998

1987

Ivan Livingstone 1954-55 Chris McCov

2011-12 Aries Monroe

Robert Robinson 1997

Quinn Smith 2014-16 Jude Waddy 2005 Clinton Wayne

Harvey Wylie 1956-59

Demonte' Bolden

2016 Justin Brown

2009 Kevin Dixon

DeQuin Evans 2014-15 Tearrius George

2009-10 Mark Gunn

Ron Kelly 1958-59

Pat MacDonald 2007-08

Demetrious Maxie 2003-07

Doug (Baz) Nagle Duncan O'Mahony

Henry Newby 1998

Marvin Pone 1992-97 Ray Savage

Quency Williams

1987-88

Wavne Aiken

Steve Anderson 1997-99, 2002

Anthony Gargiulo 2007 Willie Harvey

2002 Ralph Jarvis 1989

Brandon Jordan

Bud Korchak

Khari Long

Shawn Mavne 2011

Jason Medlock Peter Muir

1954-56

Sheldon Napastuk 2003-06 DeWavne

Patterson 1995-96 Al Pollard

Henry Smith 1990

Michael Stover **Gary Williams** 1958

Steve Anderson 1996

Rill Rell 1960 Glen Christian

Barry Cyr **Howard Hodges** 2008 Jim Hook

1955 Micah Johnson 2013-16

Eddie LeBaron 1954 Terrence Patrick

2006-07 DeWayne Patterson

1997 Marc Pilon 1999-01

Odie Posev Dan Runge

1985 Ed Simms

1956 **Dorian Smith**

Jason Taylor 2004

Fred Tesone 1955

Kent Warnock 1987-92 Aaron Williams

2002

Frank Beltre 2014-16 Brian Bulcke

Steve Dankewich 1957 Chuck Holloway

1958 Mike Landry Anton (A.J.)

Lindsay

2007

Marcus Parker

Don Stone 1959

Jeff Traversy 1997-02

Alex Yakunin 1954

Stevie Baggs **Ray Bernard**

Freddie Bishop III 2013-15

Don Caraway

DeVone Claybrooks 2009-11 Joe Cooper

2002 James Cotton 2002

Ja'Gared Davis

Mel Dillard 1958 Derrick Ford 2004

Calvin Green Harald Hasselbach

1990-93 Lemont Jeffers

Earl Lunsford 1956 Jermaine Miles

1997-99 Ron Morris 1959

Mark Pearce 1994-95

Clay Roberson Robert Rodriguez

2006-07 **Anthony Watson**

Keron Williams

2007

Demonte' Bolden 2012-14

Steve Carpenter 1984-85 Jason Clemett 2000

John Coflin 1026 Rob Forbes

1982-83 Stan Kaluznick 1954 Bronzell Miller

7ach Minter 2016 Miguel Robede

Tyrone Rodgers Garrett Smith

2006-10

2003-04 **Anthony Woodson** 1985-86

Srecko Zizakovic 1990-95

Dave Amer

1982 **Dwan Brandon**

1991 Ron Clinkscale 1957-58

Jerome Davis Garrett Doll

Ken Ford 1988-90 **Eddie Freeman**

1987

2007-08 Alain Kashama 2009

Eddie Macon 1954 Sean McKeown

1984-85 Duncan O'Mahony

2002-03 Jerame Southern

Anwar Stewart 2012 John Syptak

Derek Wiggan Keron Williams

2006 Joe Yamauchi 1955-56

Earl Audet

1950 .lim Rakthiar 1958

Brandon Boudreaux 2015-16

Ernie Brown 1996-97

Joe Delvecchio 1951, 1953 **Torrey Davis**

2011-12 **Roy Gardiner Daniel Greer**

2001 **Kevin Huntley** 2013

Don Klosterman Gus Knickerehm

1951-52 Cameron Legault 1999

Mark Odom 1991 **Harry Rothwell** 1954 Ron Stewart

1957 **Corey Terry** Luis Vasquez 2012

Howard Waugh 1957 **Odell Willis** Antwone Young

2002-04

Lubo Zizakovic

Ladrelle Bryant 2006

James Burness James Cotton

2001 Jim Davis 2009 Kai Fllis

2003

Stacy Evans Harold Hallman 1987-88

Farl Lunsford 1050 **Corey Mace**

2010-14 Earl Mackey 1997-98

Bob Mevers Mark Pearce

Dean Renfro 1956-57 Vervl Switzer 1958

1993

Kenny Walker 1994-95 **Howard Waugh** 1954

Ed West 1956

Ace Bailey 1945

Lou Renini 1945 Joe Blanchard

Dick Bradley 1952

Neal Cameron 1945 * Campbell 1950

Al Hammond 1946 Larry Haynes

1946 **Bill Horton** 1056

Irvine Kelsev 1945 Darcy Krogh 1981

Bill Pattemore 1948 .lim Powell 1947 1949 Dave Oueen

1946 Dan Shaw 1977 Nanjo Singh


Joe Turner 1949 Bill Werth

1945

*First name unavailable

119

EXECUTIVES



George McMahon, Frank McMahon and Jim Finks.

MANAGING PARTNERS

2008	Ted Hellard
2009-10	Ted Hellard
(Fo	otball Operations)
2009-11	John Forzani
2012John	Forzani/Ken King
2013-presentCalgary Sports and Ent	ertainment Group

CHAIRMAN OF THE BOARD

OWNERS

1991-95	Lawrence Ryckman
1996-01	Sig Gutsche
2001-04	Michael Feterik
2005-11	Calgary Stampeder Limited Partnership
2012	Calgary Stampeders 2012 Limited Partnership
2013-present	Calgary Sports and Entertainment Corporation

GENERAL MANAGERS

1936-39	
1940	John T. Thompson
1945-52	Archie McGillis
1953-55	Bob Robinett
1956-57	Bob Masterson
1958-64	Jim Finks
1965-73	Rogers Lehew
1974-76	Gary Hobson
1977-82	Jack Gotta
1983-84	
1985-87	Earl Lunsford
1988-91	Norman L. Kwong
1992-02	
2004	Matt Dunigan
2005-07	Jim Barker
2008-present	John Hufnagel

PRESIDENTS

1945-47 Jack M. Groga	n
1948-51	k
1952Cecil E. "Cec" Cheshe	er
1953	S
1954-55Ed O'Conno	or
1956-58Mervyn A. "Red" Dutto	n
1959 Edward H. LaBord	е
1960-67 George L. McMahor	n
1968Pat Mahone	y
1969-70	n
1971-72	S
1973-74	0
1975-76	S
1977-78	S
1979-80Frank Fin	n
1981-82Howard Paillefe	er
1983-84	n
1985	k
1986L.A. (Larry) Shav	Ν
1987Vern Siemen	S
1988	g
1990	g
1991-95Lawrence Ryckma	n
1996-03Stan Schwart	Z
2003Mark McLoughli	n
2003-04Ron Rook	e
2005-07Ted Hellard	d
2008-09Scott Ackle	S
2010-12Lyle Baue	er
2013-15	е
2016-present John Hufnage	ıإد

ALL-TIME RESULTS

1945 (0-0)			
Head coach: I	Doon Criffing		
	no regular-season gan	100	
	al (total-point):	103	
Oct. 27	at Regina	W	3-1
Nov. 3	Regina	W	12-0
West final:			
Nov. 10	at Winnipeg	L	5-9
10 <i>AE</i> (E 2)			
1946 (5-3)			
Head coach: I		147	
Sept. 2	Regina	W	9-0
Sept. 7 Sept. 9	at Regina at Winnipeg	W	6-0 3-1
Sept. 16	Winnipeg	L	5-13
Sept. 21	Regina	W	19-7
Oct. 5	at Regina	Ĺ	9-10
Oct. 7	at Winnipeg	L	3-6
Oct. 12	Winnipeg	W	6-0
Home: 3-1, Av	vay: 2-2		60-37
West final (tot			
Oct. 26	Winnipeg	W	21-18
Nov. 2	at Winnipeg	L	0-12
1947 (4-4)			
Head coach: I	Dean Griffing		
Sept. 8	Winnipeg	L	11-13
Sept. 13	Regina	W	16-11
Sept. 27	at Regina	L	7-12
Sept. 29	at Winnipeg	L	0-16
Oct. 6	Regina	W	9-8
Oct. 11	Winnipeg	W	25-13
Oct. 25	at Regina	W	6-5
Oct. 27	at Winnipeg	L	5-15
Home: 3-1, Av			79-93
West final (tot			4-16
Nov. 1 Nov. 11	at Winnipeg	L W	15-3
Nov. 15	Winnipeg at Winnipeg	L	3-10
1948 (12-0)		HAMP	IONS
Head coach: I	Les Lear Saskatchewan	W	12-1
Aug. 25 Aug. 30	Winnipeg	W	30-0
Sept. 3	at Winnipeg	W	10-5
Sept. 6	at Saskatchewan	W	14-8
Sept. 13	Winnipeg	W	18-0
Sept. 25	Saskatchewan	W	13-12
Oct. 2	at Saskatchewan	W	12-11
Oct. 4	at Winnipeg	W	26-6
Oct. 9	Winnipeg	W	35-3
Oct. 16	at Saskatchewan	W	8-7
Oct. 18	at Winnipeg	W	21-8
Oct. 23	Saskatchewan	W	19-0
Home: 6-0, Av			218-61
West final (tot		_	
Nov. 6,	at Saskatchewan	T W	4-4
Nov. 11	Saskatchewan arsity Stadium in Toi		17-6
Nov. 27	Ottawa	W	12-7
		••	121
1949 (13-1)			
Head coach: I		14/	
Sept. 5	at Edmonton	W	20-6

Sept. 10

Sept. 12

Saskatchewan

Winnipeg

W

W

22-19

32-7

Sept. 17	at Winnipeg	W	20-1
Sept. 19	at Saskatchewan	W	13-1
Sept. 24	Edmonton	W	41-5
Oct. 1	at Edmonton	W	12-8
Oct. 8	at Saskatchewan	W	10-3
Oct. 10	at Winnipeg	W	3-0
Oct. 15	Edmonton	W	31-6
Oct. 22	Saskatchewan	L	6-9
Oct. 24	Winnipeg	W	22-11
Oct. 29	Edmonton	W	27-0
Oct. 31	at Edmonton	W	11-1
Home: 6-1, Av	vay: 7-0		270-77
West final (to	tal-point):		
Nov. 5	at Saskatchewan	W	18-12
Nov. 11	Saskatchewan	L	4-9
	arsity Stadium in Toi		
Nov. 26	Montreal	L	15-28
1950 (4-10)			
Head coach:			
Aug. 26	at Saskatchewan	L	12-25
Aug. 28	at Winnipeg	L	4-7
Sept. 2	Edmonton	L	13-19
Sept. 4	at Edmonton	L	8-18
Sept. 9	Saskatchewan	L	11-16
Sept. 11	Winnipeg	W	13-6
Sept. 16	Edmonton	L	22-29
Sept. 23	at Edmonton	L	8-33
Sept. 30	Winnipeg	L	0-20
Oct. 2	Saskatchewan	W	16-13
Oct. 7	at Winnipeg	L	13-25
Oct. 9	at Saskatchewan	L	0-21
Oct. 14	at Edmonton	W	19-12
Oct. 21	Edmonton	W	13-7
Home: 3-4, A	way: 1-6		152-251
1951 (4-10)			
Head coach:			
Aug. 25	at Saskatchewan	L	1-8
Aug. 27	at Winnipeg	L	24-34

Head coach: Le	es Lear		
Aug. 25	at Saskatchewan	L	1-8
Aug. 27	at Winnipeg	L	24-34
Sept. 1	Edmonton	L	17-18
Sept. 3	at Edmonton	L	0-5
Sept. 8	Saskatchewan	W	9-7
Sept. 10	Winnipeg	W	18-12
Sept. 15	Edmonton	L	15-30
Sept. 22	at Edmonton	L	11-30
Sept. 29	Winnipeg	L	18-33
Oct. 1	Saskatchewan	L	12-22
Oct. 6	at Winnipeg	W	18-16
Oct. 8	at Saskatchewan	L	18-28
Oct. 13	at Edmonton	L	18-31
Oct. 20	Edmonton	W	26-25
Home: 3-4, Away: 1-6			205-299

1952 (7-9)

Head coach: Les Lear						
Aug. 23	at Winnipeg	W	12-8			
Aug. 25	at Saskatchewan	W	21-14			
Aug. 30	Edmonton	W	14-7			
Sept. 1	at Edmonton	L	10-17			
Sept. 6	Saskatchewan	L	8-18			
Sept. 8	Winnipeg	L	6-7			
Sept. 13	at Saskatchewan	W	30-20			
Sept. 20	at Edmonton	L	18-35			
Sept. 22	Edmonton	L	9-10			
Sept. 27	at Saskatchewan	W	16-9			

Į	Ļ	J		١
ı	ŀ			
				١
				3
Ì	ĺ	1		١
ľ	Ĺ	į	ľ	i
i	ř	ì		
			۱	
;	2	>		
				١
		ì	ľ	
ì			ì	
Ì	ì	ì	١	
ŀ	ì			
•	•			
1	L	1		ì
i	į	į		
1		Ė		
ì	Ĺ			
ŀ	Γ	ì	i	
				1
1				
	Ę		ı	
		•	1	4

Sept. 29	at Winnipeg	L	28-39
	Winnipeg	L	
ot. 4		W	30-41
ot. 6	Saskatchewan at Edmonton	W	30-27 33-30
oct. 11 oct. 13	Edmonton	L	
			10-16
ct. 18	Winnipeg	L	18-42
ome: 2-6, A	nal (total-point):		293-340
ct. 22	Edmonton	W	31-12
ct. 25	at Edmonton	L	7-30
953 (3-12	2-1)		
	: Bob Snyder		
ug. 29	at Saskatchewan	W	29-17
ug. 31	at Winnipeg	L	10-16
ept. 5	Edmonton	L	6-18
ept. 7	at Edmonton	Ē	5-19
ept. 12	Winnipeg	W	23-14
ept. 14	Saskatchewan	L	2-34
ept. 19	at Winnipeg	Ĺ	15-16
ept. 26	at Edmonton	L	6-15
ept. 28	Edmonton	L	12-21
ct. 3	at Winnipeg	L	17-24
ot. 5	at Saskatchewan	W	9-8
oct. 10	Edmonton	L	13-34
ct. 12	at Edmonton	L	6-22
ct. 17	Saskatchewan	L	18-24
ct. 19	Winnipeg	L	6-18
ct. 24	Saskatchewan	Т	13-13
ome: 1-6-1	, Away: 2-6		190-313
<mark>954 (8-8</mark>)		
	Larry Siemering		
ug. 21	at Winnipeg	L	5-17
ug. 23	at Saskatchewan	L	7-11
ug. 28	Saskatchewan	W	34-0
ug. 30	Winnipeg	W	41-0
ept. 4	BC	W	34-0
ept. 11	at Edmonton	L	11-30
ept. 13	Edmonton	W	20-6
ept. 18	at BC	L	4-9
ept. 25	Saskatchewan	W	18-10
ept. 27	Winnipeg	L	4-6
ct. 2	Edmonton	L	12-13
ct. 4	at Edmonton	L	6-21
ct. 9	at BC	W	13-6
ct. 11	BC	W	42-6
ct 16	at Saskatchewan		8-19
	at Saskatchewan	L W	8-19 12-11
ct. 18	at Winnipeg	W	8-19 12-11 271-165
Oct. 16 Oct. 18 Home: 6-2, <i>F</i> 1955 (4-12	at Winnipeg		12-11
oct. 18 Iome: 6-2, <i>I</i> 1955 (4-12 Iead coach:	at Winnipeg Away: 2-6 2) 2 Jack Hennemeier	W	12-11 271-165
oct. 18 lome: 6-2, A 1955 (4-12 lead coach: ug. 20	at Winnipeg Away: 2-6 2) 2 Jack Hennemeier Edmonton	W L	12-11 271-165
ct. 18 ome: 6-2, <i>I</i> 955 (4-12 ead coach: ug. 20	at Winnipeg Nway: 2-6 2) Lack Hennemeier Edmonton at BC	W	12-11 271-165
ct. 18 ome: 6-2, A 955 (4-12 ead coach: ug. 20 ug. 22	at Winnipeg Away: 2-6 2) 2) 2 Jack Hennemeier Edmonton at BC Saskatchewan	W L	12-11 271-165
oct. 18 lome: 6-2, A 955 (4-12 lead coach: ug. 20 ug. 22 ug. 27	at Winnipeg Nway: 2-6 2) Lack Hennemeier Edmonton at BC	L L	12-11 271-165 10-13 8-14 12-29
oct. 18 lome: 6-2, A 1955 (4-12 lead coach: ug. 20 ug. 22 ug. 27 ug. 29	at Winnipeg Away: 2-6 2) 2) 2 Jack Hennemeier Edmonton at BC Saskatchewan	L L L	12-11 271-165 10-13 8-14 12-29 15-13
ct. 18 ome: 6-2, A 955 (4-12 ead coach: ug. 20 ug. 22 ug. 27 ug. 29 ept. 5	at Winnipeg Away: 2-6 2) 2) 2 Jack Hennemeier Edmonton at BC Saskatchewan at Winnipeg	L L L W	12-11 271-165 10-13 8-14 12-29 15-13 12-9
ct. 18 lome: 6-2, A 955 (4-12 lead coach: ug. 20 ug. 22 ug. 27 ug. 29 ept. 5 ept. 10	at Winnipeg Nway: 2-6 Lack Hennemeier Edmonton at BC Saskatchewan at Winnipeg Winnipeg at Saskatchewan	L L L W W	12-11 271-165 10-13 8-14 12-29 15-13 12-9 23-24
ct. 18 955 (4-12 ead coach: ug. 20 ug. 22 ug. 27 ug. 29 ept. 5 ept. 10 ept. 12	at Winnipeg Away: 2-6 2) Jack Hennemeier Edmonton at BC Saskatchewan at Winnipeg Winnipeg Winnipeg	L L L W	12-11 271-165 10-13 8-14 12-29 15-13 12-9 23-24 12-24
nct. 18 1955 (4-12 1964 coach: 192 ug. 20 192 ug. 27 193 ug. 29 194 ept. 5 195 ept. 10 196 ept. 12 196 ept. 19	at Winnipeg Away: 2-6 2) 2) 2 Jack Hennemeier Edmonton at BC Saskatchewan at Winnipeg Winnipeg at Saskatchewan at Edmonton BC	L L L W W L L	12-11 271-165 10-13 8-14 12-29 15-13 12-9 23-24 12-24 18-24
ct. 18 ome: 6-2, A 955 (4-12 ead coach: ug. 20 ug. 22 ug. 27 ug. 29 ept. 5 ept. 10 ept. 12 ept. 19 ept. 24	at Winnipeg Away: 2-6 2) Jack Hennemeier Edmonton at BC Saskatchewan at Winnipeg Winnipeg at Saskatchewan at Edmonton BC Edmonton	L L L W W L L	12-11 271-165 10-13 8-14 12-29 15-13 12-9 23-24 12-24 18-24 0-15
ct. 18 ome: 6-2, A 955 (4-12 ead coach: ug. 20 ug. 22 ug. 27 ug. 29 ept. 5 ept. 10 ept. 12 ept. 19 ept. 24 ept. 26	at Winnipeg Nway: 2-6 Ly Jack Hennemeier Edmonton at BC Saskatchewan at Winnipeg Winnipeg at Saskatchewan at Edmonton BC Edmonton at Winnipeg	W L L L L L L L L L L L L L L L L L L L	12-11 271-165 10-13 8-14 12-29 15-13 12-9 23-24 12-24 18-24 0-15 6-25
ct. 18 ome: 6-2, A 955 (4-12 ead coach: ug. 20 ug. 22 ug. 27 ug. 29 ept. 5 ept. 10 ept. 12 ept. 19 ept. 19 ept. 26 ept. 26 ect. 3	at Winnipeg Nway: 2-6 Lack Hennemeier Edmonton at BC Saskatchewan at Winnipeg Winnipeg at Saskatchewan at Edmonton BC Edmonton at Winnipeg BC	L L L W W L L L	12-11 271-165 10-13 8-14 12-29 15-13 12-9 23-24 12-24 18-24 0-15 6-25 18-6
oct. 18 Iome: 6-2, <i>F</i> 1955 (4-12	at Winnipeg Nway: 2-6 Ly Jack Hennemeier Edmonton at BC Saskatchewan at Winnipeg Winnipeg at Saskatchewan at Edmonton BC Edmonton at Winnipeg	W L L L L L L L L L L L L L L L L L L L	12-11 271-165 10-13 8-14 12-29 15-13 12-9 23-24 12-24 18-24 0-15 6-25

1956 (4-12)

Head coach: Jack Hennemeier (2-7)/Otis Douglas (2-5)			
Aug. 18	BC	L	14-17
Aug. 25	at Edmonton	L	22-23
Aug. 27	at Winnipeg	L	15-16
Sept. 1	Saskatchewan	W	27-17
Sept. 8	at BC	L	15-45
Sept. 10	Edmonton	L	15-28
Sept. 15	Winnipeg	W	16-6
Sept. 17	at Saskatchewan	L	1-18
Sept. 22	at Edmonton	L	0-52
Sept. 29	Winnipeg	L	14-37
Oct. 6	at BC	L	7-24
Oct. 8	Edmonton	L	8-36
Oct. 15	BC	L	21-22
Oct. 20	at Winnipeg	W	25-17
Oct. 22	Saskatchewan	W	29-19
Oct. 27	at Saskatchewan	L	0-33
Home: 3-5, Av	vay: 1-7		229-410

1957 (6-10)

Head coach: Otis Douglas				
Aug. 19	BC	W	8-1	
Aug. 24	Edmonton	W	10-6	
Aug. 26	at BC	W	22-20	
Aug. 31	Saskatchewan	W	26-22	
Sept. 9	at Edmonton	L	2-22	
Sept. 14	Winnipeg	L	13-40	
Sept. 16	at Saskatchewan	L	27-44	
Sept. 21	at Winnipeg	L	7-30	
Sept. 25	BC	W	22-21	
Oct. 5	Saskatchewan	W	36-9	
Oct. 7	at BC	L	1-27	
Oct. 12	at Edmonton	L	7-46	
Oct. 14	Edmonton	L	6-32	
Oct. 19	Winnipeg	L	7-31	
Oct. 26	at Saskatchewan	L	14-32	
Oct. 28	at Winnipeg	L	13-30	
Home: 5-3, A		221-413		
West semifin	nal (total-point):			
Nov. 9	at Winnipeg	Т	13-13	
Nov. 11	Winnipeg	L	3-15	

1958 (6-9-1)

	•			
Head coach: Otis Douglas				
Aug. 18	BC	W	42-0	
Aug. 23	Edmonton	W	35-7	
Aug. 25	at BC	W	34-13	
Sept. 1	Winnipeg	W	11-3	
Sept. 8	at Edmonton	L	28-32	
Sept. 13	Winnipeg	L	7-20	
Sept. 15	at Saskatchewan	L	7-30	
Sept. 20	at Winnipeg	L	9-36	
Sept. 27	BC	W	29-15	
Oct. 4	Saskatchewan	L	14-22	
Oct. 6	at BC	L	14-15	
Oct. 11	at Edmonton	L	10-17	
Oct. 13	Edmonton	L	14-19	
Oct. 18	at Saskatchewan	W	21-17	
Oct. 25	Saskatchewan	Т	29-29	
Oct. 27	at Winnipeg	L	10-37	
Home: 4-3-1, Away: 2-6			314-312	

1959 (8-8)

Head coach: Otis Douglas					
Aug. 14	at Saskatchewan	W	28-8		
Aug. 17	Winnipeg	L	21-22		
Aug. 20	at Winnipeg	W	23-21		
Aug. 24	BC	W	29-17		

Oct. 15

Oct. 24

Oct. 29

Home: 3-5, Away: 1-7

at BC

Saskatchewan

at Edmonton

L

W

18-36

24-6

5-30

209-299

Aug. 31 Sept. 7 Sept. 7 Sept. 12 Sept. 14 Sept. 21 Sept. 26 Sept. 28 Oct. 5 Oct. 10 Oct. 12 Oct. 17 Oct. 24 Home: 4-4, Awa 1960 (6-8-2) Head coach: Oti: Aug. 15 Aug. 15 Aug. 18 Aug. 29	-	W L L L W L W W W	28-10 10-16 20-27 8-14 10-15 10-28 18-15 24-38 53-13 41-23 25-24 8-10	Aug. 30 Sept. 3 Sept. 8 Sept. 15 Sept. 21 Sept. 24 Oct. 1 Oct. 6 Oct. 13 Oct. 20 Oct. 27	at Winnipeg Edmonton at Edmonton Montreal at Ottawa at Hamilton Toronto at Edmonton at Winnipeg	L W W W W L	1-26 49-17 17-12 17-7 36-32 38-21 23-38 22-15
Sept. 7 Sept. 12 Sept. 14 Sept. 21 Sept. 26 Sept. 28 Oct. 5 Oct. 10 Oct. 12 Oct. 17 Oct. 24 Home: 4-4, Awa 1960 (6-8-2) Head coach: Otic Aug. 12 Aug. 15 Aug. 18 Aug. 22	at Edmonton at BC Winnipeg BC at Saskatchewan at Winnipeg Saskatchewan at Edmonton Edmonton at BC y: 4-4	L L W L W W	20-27 8-14 10-15 10-28 18-15 24-38 53-13 41-23 25-24	Sept. 3 Sept. 8 Sept. 15 Sept. 21 Sept. 24 Oct. 1 Oct. 6 Oct. 13 Oct. 20	Edmonton at Edmonton Montreal at Ottawa at Hamilton Toronto at Edmonton at Winnipeg	W W W L W	17-12 17-7 36-32 38-21 23-38
Sept. 12 Sept. 14 Sept. 21 Sept. 26 Sept. 28 Oct. 5 Oct. 10 Oct. 12 Oct. 17 Oct. 24 Home: 4-4, Awa 1960 (6-8-2) Head coach: Oti: Aug. 12 Aug. 18 Aug. 22	at Edmonton at BC Winnipeg BC at Saskatchewan at Winnipeg Saskatchewan at Edmonton Edmonton at BC y: 4-4	L L W L W W	20-27 8-14 10-15 10-28 18-15 24-38 53-13 41-23 25-24	Sept. 8 Sept. 15 Sept. 21 Sept. 24 Oct. 1 Oct. 6 Oct. 13 Oct. 20	at Edmonton Montreal at Ottawa at Hamilton Toronto at Edmonton at Winnipeg	W W L W	17-12 17-7 36-32 38-21 23-38
Sept. 14 Sept. 21 Sept. 26 Sept. 28 Oct. 5 Oct. 10 Oct. 12 Oct. 17 Oct. 24 Home: 4-4, Awa 1960 (6-8-2) Head coach: Oti: Aug. 12 Aug. 18 Aug. 22	at BC Winnipeg BC at Saskatchewan at Winnipeg Saskatchewan at Edmonton Edmonton at BC y: 4-4	L L W L W W	8-14 10-15 10-28 18-15 24-38 53-13 41-23 25-24	Sept. 15 Sept. 21 Sept. 24 Oct. 1 Oct. 6 Oct. 13 Oct. 20	Montreal at Ottawa at Hamilton Toronto at Edmonton at Winnipeg	W W L W	17-7 36-32 38-21 23-38
Sept. 21 Sept. 26 Sept. 28 Oct. 5 Oct. 10 Oct. 12 Oct. 17 Oct. 24 Home: 4-4, Awa 1960 (6-8-2) Head coach: Oti Aug. 12 Aug. 15 Aug. 18 Aug. 22	Winnipeg BC at Saskatchewan at Winnipeg Saskatchewan at Edmonton Edmonton at BC y: 4-4	L W L W W	10-15 10-28 18-15 24-38 53-13 41-23 25-24	Sept. 21 Sept. 24 Oct. 1 Oct. 6 Oct. 13 Oct. 20	at Ottawa at Hamilton Toronto at Edmonton at Winnipeg	W W L W	36-32 38-21 23-38
Sept. 26 Sept. 28 Oct. 5 Oct. 10 Oct. 12 Oct. 17 Oct. 24 Home: 4-4, Awa 1960 (6-8-2) Head coach: Oti: Aug. 12 Aug. 15 Aug. 18 Aug. 22	BC at Saskatchewan at Winnipeg Saskatchewan at Edmonton Edmonton at BC y: 4-4	L W L W W	10-28 18-15 24-38 53-13 41-23 25-24	Sept. 24 Oct. 1 Oct. 6 Oct. 13 Oct. 20	at Hamilton Toronto at Edmonton at Winnipeg	W L W	38-21 23-38
Sept. 28 Oct. 5 Oct. 10 Oct. 12 Oct. 17 Oct. 24 Home: 4-4, Awa 1960 (6-8-2) Head coach: Oti: Aug. 12 Aug. 15 Aug. 22	at Saskatchewan at Winnipeg Saskatchewan at Edmonton Edmonton at BC y: 4-4	W L W W	18-15 24-38 53-13 41-23 25-24	Oct. 1 Oct. 6 Oct. 13 Oct. 20	Toronto at Edmonton at Winnipeg	L W	23-38
Oct. 5 Oct. 10 Oct. 12 Oct. 17 Oct. 24 Home: 4-4, Awa 1960 (6-8-2) Head coach: Oti: Aug. 12 Aug. 18 Aug. 22	at Winnipeg Saskatchewan at Edmonton Edmonton at BC y: 4-4	L W W	24-38 53-13 41-23 25-24	Oct. 6 Oct. 13 Oct. 20	at Edmonton at Winnipeg	W	
Oct. 10 Oct. 12 Oct. 17 Oct. 24 Home: 4-4, Awa 1960 (6-8-2) Head coach: Oti Aug. 12 Aug. 15 Aug. 18 Aug. 22	Saskatchewan at Edmonton Edmonton at BC y: 4-4	W W W	53-13 41-23 25-24	Oct. 13 Oct. 20	at Winnipeg		22-15
Oct. 12 Oct. 17 Oct. 24 Home: 4-4, Awa 1960 (6-8-2) Head coach: Oti: Aug. 12 Aug. 15 Aug. 18 Aug. 22	at Edmonton Edmonton at BC y: 4-4	W	41-23 25-24	Oct. 20			10.15
Oct. 17 Oct. 24 Home: 4-4, Awa 1960 (6-8-2) Head coach: Oti: Aug. 12 Aug. 15 Aug. 22	Edmonton at BC y: 4-4	W	25-24			W	19-15
Oct. 24 Home: 4-4, Awa 1960 (6-8-2) Head coach: Oti: Aug. 12 Aug. 15 Aug. 18 Aug. 22	at BC y: 4-4			Oo+ 27	BC	W	36-28
Home: 4-4, Awa 1960 (6-8-2) Head coach: Oti: Aug. 12 Aug. 15 Aug. 18 Aug. 22	y: 4-4	L	8-10		Saskatchewan	L	15-23
1960 (6-8-2) Head coach: Otis Aug. 12 Aug. 15 Aug. 18 Aug. 22				Home: 3-4-1			352-335
Head coach: Otie Aug. 12 Aug. 15 Aug. 18 Aug. 22			356-301	West semifi	nal (total-point):		
Head coach: Otie Aug. 12 Aug. 15 Aug. 18 Aug. 22				Nov. 10	Saskatchewan	W	25-0
Aug. 12 Aug. 15 Aug. 18 Aug. 22	s Douglas (0-2-1)/S			Nov. 12	at Saskatchewan	W	18-7
Aug. 12 Aug. 15 Aug. 18 Aug. 22		teve Ov	ven (6-6-1)	West final (b	est-of-three):		
Aug. 15 Aug. 18 Aug. 22	at Saskatchewan	Т	15-15	Nov. 17	Winnipeg	W	20-14
Aug. 18 Aug. 22	Winnipeg	L	23-38	Nov. 21	at Winnipeg	L	11-19
Aug. 22	at Winnipeg	L	7-50	Nov. 24	at Winnipeg	L	7-12
-	BC	Ĺ	19-26				
	Saskatchewan	W	23-15	1963 (10-	4-2)		
-	Edmonton	L	28-29		: Bobby Dobbs		
Sept. 5						W	00.07
Sept. 10	at Edmonton	L	10-41	Aug. 6	Winnipeg		36-27
Sept. 12	at BC	T	21-21	Aug. 12	at Winnipeg	W	24-8
Sept. 19	Winnipeg	L	17-19	Aug. 19	Hamilton	W	35-31
Sept. 24	BC	W	28-14	Aug. 23	at Saskatchewan	W	17-16
Sept. 26	at Saskatchewan	L	35-45	Aug. 26	BC	L	19-22
Oct. 1	at Winnipeg	L	21-31	Sept. 2	Edmonton	W	13-11
Oct. 5	Saskatchewan	W	39-22	Sept. 7	at BC	L	21-37
Oct. 8	at Edmonton	W	31-11	Sept. 14	Saskatchewan	Т	4-4
Oct. 15	Edmonton	W	35-17	Sept. 22	at Toronto	W	50-0
Oct. 22	at BC	W	22-10	Sept. 24	at Montreal	L	17-25
Home: 4-4, Awa	v: 2-4-2		374-404	Sept. 30	at BC	L	14-32
West semifinal (Oct. 7	Ottawa	W	47-17
Nov. 2	at Edmonton	L	7-30	Oct. 14	Winnipeg	W	14-8
Nov. 5	Edmonton	Ĺ	21-40	Oct. 19	at Saskatchewan	T	33-33
NOV. 5	Lumonton	L	21-40	Oct. 19	at Edmonton	W	45-28
<i>1961 (7-9)</i>						W	
Head coach: Bo	h h D . h h .			Nov. 2	Edmonton		38-24 427-323
			17.10		, Away: 4-3-1		421-323
Aug. 7	Winnipeg	L	17-18		nal (total-point):	W	05.0
Aug. 10	at Saskatchewan	W	20-10	Nov. 9	Saskatchewan		35-9
Aug. 19	Saskatchewan	L	15-22	Nov. 11	at Saskatchewan	L	12-39
Aug. 26	Ottawa	L	1-32	1964 (12-4	4)		
Sept. 4	Edmonton	L	9-10				
Sept. 9	at BC	W	35-17		: Bobby Dobbs		
Sept. 16	Hamilton	L	36-37	Aug. 3	Saskatchewan	L	4-15
Sept. 23	BC	W	28-9	Aug. 7	at Edmonton	W	52-15
Sept. 29	at Toronto	L	19-22	Aug. 10	at BC	L	4-22
Oct. 2	at Montreal	W	6-2	Aug. 17	Edmonton	W	39-6
Oct. 7	at Edmonton	W	28-21	Aug. 24	at Saskatchewan	W	14-13
Oct. 14	Winnipeg	L	6-25	Sept. 3	at Winnipeg	W	13-10
Oct. 21	at Saskatchewan	W	22-17	Sept. 7	Winnipea	W	25-8
Oct. 23	at Winnipeg	L	7-42	Sept. 12	at Ottawa	Ĺ	12-52
Oct. 30	Edmonton	Ĺ	8-20	Sept. 15	at Hamilton	W	20-18
Nov. 5	at BC	W	43-7	Sept. 13	BC	I	7-12
Home: 1-7, Away		* *	300-311		Toronto	W	30-25
			300-311	Sept. 29		W	
West semifinal (۱۸/	10.0	Oct. 4	at Winnipeg		24-16
Nov. 11	Edmonton	W	10-8	Oct. 10	Montreal	W	23-7
Nov. 13	at Edmonton	L	17-18	Oct. 17	Saskatchewan	W	42-0
West final (best-				Oct. 24	at Edmonton	W	17-16
Nov. 18	Winnipeg	L	1-14	Oct. 28	BC	W	26-14
Nov. 22	at Winnipeg	L	14-43	Home: 6-2, A			352-249
1000 (0.04)					nal (total-point):		
1962 (9-6-1)				Nov. 7	at Saskatchewan	L	25-34
Head coach: Bo	bby Dobbs			Nov. 9	Saskatchewan	W	51-6
Aug. 6	at Saskatchewan	L	6-17	West final (b	est-of-three):		
Aug. 13	Winnipeg	L	27-45	Nov. 14	BC	L	10-24
Aug. 16	at BC	W	35-20	Nov. 18	at BC	W	14-10
	BC	L	4-12	Nov. 22	at BC	Ĺ	14-33
Aug. 20				INOV. //	al DO		

1965 (12-4)

Head coach:	Jerry Williams		
Aug. 2	Saskatchewan	W	37-8
Aug. 6	at Saskatchewan	L	18-20
Aug. 11	at Winnipeg	L	8-19
Aug. 18	Edmonton	W	16-15
Aug. 23	at Edmonton	W	20-4
Aug. 28	Hamilton	W	18-11
Sept. 6	Winnipeg	W	35-7
Sept. 11	at BC	L	10-24
Sept. 18	at Saskatchewan	W	15-12
Sept. 25	BC	W	21-7
Oct. 2	Ottawa	W	31-18
Oct. 8	at Toronto	W	27-26
Oct. 11	at Montreal	W	36-21
Oct. 16	Edmonton	W	28-19
Oct. 27	Winnipeg	L	0-22
Oct. 31	at BC	W	20-10
Home: 7-1, A	340-243		
West final (be	est-of-three):		

Winnipeg

Winnipeg

at Winnipeg

W

L

27-9

11-15

12-19

1966 (6-9-1)

Nov. 13

Nov. 17

Nov. 20,

Head coach:	Jerry Williams		
Aug. 3	BC	L	3-21
Aug. 10	at Ottawa	L	6-13
Aug. 13	at Hamilton	L	3-21
Aug. 17	Saskatchewan	W	26-1
Aug. 23	at Winnipeg	L	9-19
Aug. 27	at Edmonton	L	5-26
Sept. 5	Toronto	W	13-8
Sept. 10	at BC	L	3-14
Sept. 17	Winnipeg	W	11-8
Sept. 24	Edmonton	Т	18-18
Sept. 27	at Winnipeg	W	16-9
Oct. 1	Montreal	L	15-26
Oct. 8	at Saskatchewan	W	35-18
Oct. 17	BC	L	9-13
Oct. 25	Saskatchewan	L	26-28
Oct. 29	at Edmonton	W	29-16
Home: 3-4-1. Away: 3-5		227-259	

1967 (12-4)

W	20-7
L	16-27
W	36-10
W	16-0
W	16-7
W	39-0
W	20-13
W	4-0
L	13-22
L	27-28
W	25-5
W	34-10
W	51-29
W	19-11
L	11-20
W	35-30
	382-219
W	15-11
L	9-11
L	13-17

1968 (10-6)

Head coach:	Jerry Williams		
July 30	Saskatchewan	L	24-25
Aug. 6	at BC	W	41-7
Aug. 11	Winnipeg	W	43-8
Aug. 18	at Winnipeg	W	31-0
Aug. 21	Toronto	L	7-19
Aug. 28	at Edmonton	W	12-7
Sept. 2	BC	W	26-6
Sept. 8	Edmonton	L	8-10
Sept. 18	at Hamilton	W	35-14
Sept. 21	at Ottawa	W	27-24
Sept. 29	Saskatchewan	W	38-35
Oct. 9	Montreal	W	26-10
Oct. 14	at Saskatchewan	L	15-19
Oct. 20	at Edmonton	L	13-14
Oct. 26	BC	W	42-23
Nov. 3	at Winnipeg	L	24-28
Home: 5-3, A	way: 5-3		412-249

West semifi	nal:			
Nov. 10	Edmonton	W	29-13	
West final (b	est-of-three):			
Nov. 16	at Saskatchewan	W	32-0	
Nov. 20	Saskatchewan	W (OT)	25-12	
Grey Cup at CNE Stadium in Toronto:				
Nov. 30	Ottawa	1	21-24	

Head coach:	Jim Duncan		
July 30	at BC	W	32-7
Aug. 6	Ottawa	L	19-35
Aug. 15	at Saskatchewan	L	8-24
Aug. 20	at Winnipeg	W	17-10
Aug. 25	Hamilton	L	26-27
Sept. 1	Edmonton	W	16-14
Sept. 6	at Edmonton	W	20-10
Sept. 13	BC	W	28-20
Sept. 20	Saskatchewan	L	12-31
Sept. 27	at BC	W	22-17
Oct. 5	at Montreal	W	35-29
Oct. 8	at Toronto	L	25-31
Oct. 12	Winnipeg	W	16-15
Oct. 19	at Saskatchewan	L	18-24
Oct. 25	Edmonton	L	1-11
Nov. 1	Winnipeg	W	32-9
Home: 4-4, A	way: 5-3		327-314

West semifi	nal:		
Nov. 8	BC	W	35-21
West final (b	est-of-three):		
Nov. 15	at Saskatchewan	L	11-17
Nov. 19	Saskatchewan	L	13-36
	Gaonatoriowan	_	

nead coach:	: Jim Duncan		
July 29	Winnipeg	W	34-10
Aug. 5	at Edmonton	L	2-14
Aug. 10	BC	W	16-9
Aug. 17	at Saskatchewan	W	30-0
Aug. 20	at BC	L	13-27
Aug. 26	Saskatchewan	L	17-21
Sept. 2	at Winnipeg	W	29-8
Sept. 7	Edmonton	W	28-13
Sept. 16	at Hamilton	L	18-39
Sept. 19	at Ottawa	L	1-9
Sept. 27	Toronto	W	27-12
Oct. 7	Montreal	W	11-4
Oct. 12	at Edmonton	L	13-16
Oct. 18	Saskatchewan	L	14-21
Oct. 25	BC	W	29-0

Nov. 1	at Winnipeg	W	11-6
Home: 6-2,	Away: 3-5		293-209
West semifi	nal:		
Nov. 8	at Edmonton	W	16-9
West final (b	est-of-three):		
Nov. 14	at Saskatchewan	W	28-11
Nov. 18	Saskatchewan	L	3-11
Nov. 22	at Saskatchewan	W	15-14
Grey Cup at	CNE Stadium in Toror	nto:	
Nov. 28	Montreal	L	10-23

1971 (9-6-1) GREY CUP CHAMPIONS

, . (,			
Head coach: Jir	n Duncan		
July 30	at Saskatchewar	n W	21-0
Aug. 4	Ottawa	W	9-8
Aug. 11	at Edmonton	W	31-1
Aug. 16	Winnipeg	W	36-12
Aug. 24	BC	W	32-1
Sept. 1	at Winnipeg	L	15-31
Sept. 6	Edmonton	W	23-7
Sept. 12	at BC	W	25-10
Sept. 15	Winnipeg	W	20-7
Sept. 22	at Montreal	L	11-26
Sept. 25	at Toronto	L	7-18
Oct. 3	Hamilton	W	17-1
Oct. 11	Saskatchewan	L	17-24
Oct. 17	at Saskatchewar	n T	7-7
Oct. 23	Edmonton	L	12-34
Oct. 30	at BC	L	7-31
Home: 6-2, Awa	y: 3-4-1		290-218
West final (best	-of-three):		
Nov. 13	Saskatchewan	W	30-21
Nov. 17	at Saskatchewar	n W	23-21
Grey Cup at Em	pire Stadium in V	ancouve	r:
Nov. 28	Toronto	W	14-11

1972 (6-10)

Head coach:	Jim Duncan		
Aug. 2	Winnipeg	W	31-7
Aug. 8	at Winnipeg	L	14-41
Aug. 14	BC	W	19-14
Aug. 22	Saskatchewan	L	10-12
Aug. 27	at Saskatchewan	L	3-35
Sept. 4	Edmonton	L	19-31
Sept. 10	at Edmonton	L	20-27
Sept. 16	at Winnipeg	L	8-22
Sept. 24	Montreal	W	34-15
Oct. 1	Saskatchewan	W	31-14
Oct. 7	at Hamilton	L	24-50
Oct. 9	at Ottawa	L	30-45
Oct. 15	Toronto	L	27-33
Oct. 21	at BC	W	19-17
Oct. 28	BC	W	28-3
Nov. 5	at Edmonton	L	14-28
Home: 5-3, A	way: 1-7		331-394

1973 (6-10)

Head coach: Jim Duncan (5-8)/Jim Wood (1-2)			(1-2)
Aug. 2	Saskatchewan	W	23-15
Aug. 9	at Winnipeg	L	7-30
Aug. 15	Winnipeg	W	18-9
Aug. 22	Edmonton	L	4-24
Aug. 28	at BC	L	2-9
Sept. 3	Winnipeg	W	25-24
Sept. 9	at Saskatchewan	W	25-8
Sept. 15	at Edmonton	L	22-33
Sept. 23	BC	W	13-12
Sept. 30	Hamilton	L	29-31
Oct. 6	at Toronto	L	10-37
Oct. 8	at Montreal	1	0-45

at DO		
at BC	1	7-15
Edmonton	W	14-10
at Saskatchewan	L	7-34
Ottawa	L	8-32
	at Saskatchewan	at Saskatchewan L Edmonton W

1974 (6-10)

Head coach: Jim Wood				
July 25	at BC	L	20-23	
July 31	Saskatchewan	L	18-24	
Aug. 5	at Edmonton	L	6-20	
Aug. 14	BC	W	20-18	
Aug. 21	Saskatchewan	L	8-10	
Aug. 28	at Winnipeg	L	30-31	
Sept. 2	Edmonton	L	16-20	
Sept. 11	at Hamilton	L	0-27	
Sept. 14	at Ottawa	W	16-9	
Sept. 24	Montreal	W	38-13	
Sept. 29	at Saskatchewan	L	10-34	
Oct. 6	BC	L	7-20	
Oct. 14	at Edmonton	W	24-10	
Oct. 20	Toronto	W	21-18	
Oct. 27	Winnipeg	W	44-11	
Nov. 3	at Winnipeg	L	9-19	
Home: 4-4, Away: 2-6			287-307	

1975 (6-10)

(UI'U)					
Head coach: Jir	Head coach: Jim Wood (4-6)/Bob Baker (2-4)				
July 23	at Saskatchewan	L	2-20		
July 30	BC	W	30-28		
Aug. 5	at BC	W	28-13		
Aug. 12	Winnipeg	L	15-18		
Aug. 21	Ottawa	W	23-6		
Aug. 26	at Winnipeg	L	22-25		
Sept. 1	Edmonton	L	31-35		
Sept. 10	at Saskatchewan	L	17-31		
Sept. 16	Saskatchewan	W	38-17		
Sept. 21	at Toronto	L	17-23		
Sept. 28	Edmonton	L	36-37		
Oct. 4	at BC	W	38-12		
Oct. 13	at Edmonton	L	12-21		
Oct. 18	Hamilton	L	23-25		
Oct. 26	at Montreal	L	20-26		
Nov. 2	Winnipeg	W	35-26		
Home: 4-4, Away: 2-6 387-363					

1976 (2-12-2)

Head coach: Bob Baker (0-9-1)/Joe Tiller (2-3-1)			
July 20	at Edmonton	L	22-24
July 29	Montreal	Т	20-20
Aug. 3	at Winnipeg	L	3-49
Aug. 11	BC	L	9-13
Aug. 20	Saskatchewan	L	13-38
Aug. 25	at Hamilton	L	11-18
Sept. 1	at Winnipeg	L	20-29
Sept. 6	Edmonton	L	17-19
Sept. 12	at BC	L	15-30
Sept. 18	Toronto	L	20-28
Sept. 26	at Saskatchewan	L	10-35
Oct. 9	Winnipeg	W	22-10
Oct. 16	at Ottawa	L	36-37
Oct. 24	BC	Т	31-31
Oct. 31	at Edmonton	W	36-28
Nov. 7	Saskatchewan	L	31-33
Home: 1-5-2, Away: 1-7-0 316-442			

1977 (4-12)

Head coach: Jack Gotta					
July 12	at BC	L	9-14		
July 10	Hamilton	\//	12 11		

July 26	at Montreal	L	6-17
Aug. 3	BC	ī	26-30
Aug. 16	at Edmonton	L	19-32
Aug. 23	Winnipeg	Ĺ	12-35
-	at Saskatchewan	Ĺ	19-30
Aug. 28			
Sept. 5	Edmonton	L	8-22
Sept. 10	at BC	L	21-33
Sept. 17	Winnipeg	W	16-10
Sept. 25	Saskatchewan	W	11-1
Oct. 2	at Saskatchewan	L	17-19
Oct. 8	Ottawa	L	20-24
Oct. 23	at Winnipeg	L	13-19
Oct. 30	Edmonton	L	21-23
Nov. 5	at Toronto	W	10-7
Home: 3-5, A	way: 1-7		241-327
1978 (9-4-	3)		
Head coach:			
July 13	at Edmonton	L	17-33
July 19	BC	W	23-21
July 25	at BC	Т	19-19
Aug. 9	Montreal	L	14-28
Aug. 16	at Winnipeg	W	29-21
Aug. 22	Saskatchewan	W	43-22
Aug. 22 Aug. 30	at Ottawa	L	16-27
-	Edmonton	T	28-28
Sept. 4		W	
Sept. 17	BC		14-4
Sept. 24	at Edmonton	T	20-20
Oct. 1	at Saskatchewan	L	19-20
Oct. 7	Toronto	W	22-16
Oct. 15	Saskatchewan	W	32-13
Oct. 22	at Hamilton	W	35-1
Oct. 29	at Winnipeg	W	28-24
Nov. 5	Winnipeg	W	22-14
Home: 6-1-1,	Away: 3-3-2		381-311
West semifina		۱۸/	00.4
Nov. 12 West final:	Winnipeg	W	38-4
Nov. 18	at Edmonton	L	13-26
		_	10-20
1979 (12-4			
Head coach:		W	35-7
July 18	Winnipeg		
July 25	at Montreal	W	19-7
July 31	at Edmonton	L	9-44
Aug. 8	Ottawa	W	27-17
Aug. 15	BC	W	22-10
Aug. 22	at Saskatchewan	W	6-5
Aug. 28	at BC	L	17-18
Sept. 3	Edmonton	L	1-27
Sept. 16	at Saskatchewan	W	52-10
Sept. 23	Winnipeg	W	28-23
Sept. 30	Edmonton	W	26-19
Oct. 8	at Winnipeg	W	18-13
Oct. 14	Hamilton	L	16-26
Oct. 14	at BC	W	37-32
	at Do		
Oct. 28	at Toronto	W	28-12
Nov. 4	Saskatchewan	W	41-8
Home: 6-2, Av West semifina			382-278
Nov. 10	BC BC	W	37-2
West final:		**	01-2
Nov. 18	at Edmonton	L	7-19
1980 (9-7)			
	Ardell Wiegandt		
July 8	at Ottawa	L	20-26
	Montreal	W	19-8
July 15			
July 23	Sackatchowan	۱۸/	10-21

1981 (6-10)			
Nov. 9	at Winnipeg	L	14-32
West semifina	al:		
Home: 7-1, Av	vay: 2-6		407-355
Nov. 2	Saskatchewan	W	37-10
Oct. 26	at Edmonton	W	34-25
Oct. 19	Winnipeg	W	31-28
Oct. 13	at Hamilton	L	28-30
Oct. 5	Toronto	W	27-14
Sept. 28	at Saskatchewan	L	14-18
Sept. 20	BC	W	24-16
Sept. 7	at Winnipeg	L	29-30
Sept. 1	Edmonton	L	23-38
Aug. 19	at Edmonton	W	16-15
Aug. 12	BC	W	24-7
Aug. 5	at BC	L	23-31

Head coach: Ardell Wiegandt (5-7)/Jerry Williams (1-3)			
July 11	at Edmonton	L	10-30
July 17	Hamilton	W	26-6
July 24	at Saskatchewan	W	25-16
July 31	BC	L	29-52
Aug. 8	at Hamilton	L	16-28
Aug. 14	Winnipeg	W	18-17
Aug. 21	Ottawa	W	30-18
Aug. 29	at BC	L	21-31
Sept. 7	Toronto	W	23-5
Sept. 19	Edmonton	L	10-21
Sept. 27	at Toronto	L	26-29
Oct. 4	at Montreal	L	16-22
Oct. 10	Montreal	W	29-3
Oct. 18	at Ottawa	L	10-21
Oct. 25	Saskatchewan	L	11-24
Nov. 1	at Winnipeg	L	6-44
Home: 5-3, /	Away: 1-7		306-367

Head coach	: Jack Gotta		
July 8	at Toronto	Т	24-24
July 24	Saskatchewan	L	19-25
July 31	at Hamilton	W	30-12
Aug. 6	Ottawa	W	30-19
Aug. 14	at BC	W	30-8
Aug. 20	Winnipeg	L	4-35
Aug. 27	at Montreal	W	31-30
Sept. 6	Edmonton	W	32-20
Sept. 11	at Winnipeg	W	15-11
Sept. 17	Toronto	L	30-34
Sept. 26	at Edmonton	L	17-36
Oct. 3	at Saskatchewan	L	8-53
Oct. 9	Montreal	W	34-24
Oct. 17	Hamilton	W	55-48
Oct. 23	at Ottawa	L	19-42
Oct. 31	BC	W	25-19
Home: 5-3,	Away: 4-3-1		403-440
West semifi	nal:		
Nov. 14	at Winnipeg	L	3-24

Head coach: Jack Gotta			
July 7	Toronto	L	30-45
July 21	at Ottawa	W	27-16
July 31	Montreal	W	42-10
Aug. 7	at BC	L	16-32
Aug. 14	at Saskatchewan	W	36-28
Aug. 21	Hamilton	W	29-15
Aug. 28	at Winnipeg	L	21-36
Sept. 5	Edmonton	W	18-15
Sept. 16	Winnipeg	L	14-19
Sent 24	at Toronto	\/\/	49-20

July 23 July 29

Saskatchewan

at Winnipeg

W

L

40-24

18-35

Home: 4-4. A		425-378	
Nov. 6	Saskatchewan	L	23-27
Oct. 30	at Hamilton	W	35-12
Oct. 22	at Montreal	L	8-27
Oct. 16	BC	W	25-16
Oct. 8	Ottawa	L	24-29
Oct. 2	at Edmonton	L	28-31

1984 (6-10)

Head coach:	Head coach: Steve Buratto			
June 29	Winnipeg	W	24-17	
July 7	at Ottawa	L	16-17	
July 13	at Edmonton	L	13-40	
July 20	Hamilton	W	23-18	
July 27	Toronto	L	17-43	
Aug. 4	at Montreal	L	14-28	
Aug. 19	Saskatchewan	W	32-11	
Aug. 25	at BC	L	4-15	
Sept. 3	Edmonton	L	28-30	
Sept. 9	at Saskatchewan	W	32-18	
Sept. 14	Ottawa	W	23-21	
Sept. 23	at Hamilton	L	26-29	
Sept. 29	Montreal	L	13-27	
Oct. 8	at Winnipeg	L	8-46	
Oct. 14	at Toronto	W	28-24	
Oct. 20	BC	L	13-41	
Home: 4-4, Away: 2-6			314-425	

1985 (3-13)

Head coach: Steve Buratto (0-5)/Bud Riley (3-8)			
July 10	at Montreal	L	18-22
July 21	BC	L	14-39
July 28	at Ottawa	L	12-14
Aug. 3	Saskatchewan	L	17-30
Aug. 11	Montreal	L	6-29
Aug. 17	at BC	W	35-32
Aug. 25	at Winnipeg	L	6-43
Sept. 2	Edmonton	L	28-34
Sept. 14	Ottawa	W	32-7
Sept. 21	at Edmonton	L	6-17
Sept. 29	Hamilton	L	13-30
Oct. 4	at Saskatchewan	L	10-21
Oct. 14	Toronto	W	28-17
Oct. 20	at Toronto	L	10-26
Oct. 25	Winnipeg	L	4-47
Nov. 2	at Hamilton	L	17-21
Home: 2-6, A	Away 1-7		256-429

1986 (11-7)

Nov. 16

1300 (117)					
Head coach: Bob Vespaziani					
June 24	Edmonton	L	20-21		
June 29	at Saskatchewan	L	14-28		
July 10	at Ottawa	W	31-15		
July 18	Hamilton	W	23-21		
July 24	at Winnipeg	L	20-25		
July 31	BC	L	17-18		
Aug. 8	at Toronto	W	31-26		
Aug. 14	Montreal	W	21-10		
Aug. 21	at BC	W	30-14		
Sept. 1	Edmonton	L	19-42		
Sept. 11	Winnipeg	W	28-27		
Sept. 21	at Hamilton	L	15-20		
Sept. 28	at Saskatchewan	W	39-24		
Oct. 3	Ottawa	W	41-21		
Oct. 13	Toronto	W	37-14		
Oct. 19	at Edmonton	L	30-38		
Oct. 24	at Montreal	W	32-12		
Oct. 31	Saskatchewan	W	36-4		
Home: 6-3, Away: 5-4 484					
West semifin	nal:				

at Edmonton

18-27

1987 (10-8)

Head coach: Bob Vespaziani (2-6)/Lary Kuharich (8-2)				
June 21	at Saskatchewan	W	29-28	
June 27	at Edmonton	L	16-54	
July 1	BC	L	15-40	
July 10	at Winnipeg	L	22-38	
July 16	Winnipeg	L	14-21	
July 22	at Toronto	L	16-26	
Aug. 2	Toronto	L	13-32	
Aug. 9	at Ottawa	W	39-38	
Aug. 20	BC	W	31-26	
Sept. 7	Edmonton	W	29-20	
Sept. 13	at Winnipeg	L	5-40	
Sept. 18	Ottawa	W	41-19	
Sept. 27	at Hamilton	W	33-17	
Oct. 3	Saskatchewan	W	28-11	
Oct. 11	at BC	W	34-6	
Oct. 25	BC	L	12-32	
Nov. 1	at Hamilton	W	34-33	
Nov. 6	Hamilton	W	42-36	
Home: 5-4, Away: 5-4 453-517				
West semifinal:				

at Edmonton

1988 (6-12)

Nov. 15

1300 (0-12)					
Head coach: Lary Kuharich					
July 14	at Edmonton	L	0-33		
July 22	at BC	L	31-44		
July 30	Hamilton	L	20-45		
Aug. 5	at Hamilton	W	38-14		
Aug. 10	Saskatchewan	W	48-10		
Aug. 20	at Saskatchewan	L	21-24		
Aug. 24	Winnipeg	L	11-12		
Aug. 31	at Toronto	L	17-33		
Sept. 5	Edmonton	L	11-27		
Sept. 10	Ottawa	W (OT)	17-16		
Sept. 17	at Winnipeg	W	20-14		
Sept. 23	BC	W	40-22		
Sept. 30	Toronto	L	25-42		
Oct. 9	at Saskatchewan	L	17-47		
Oct. 16	Edmonton	L	29-32		
Oct. 22	at Ottawa	L	3-19		
Oct. 30	Saskatchewan	W	28-22		
Nov. 6	at Edmonton	L	19-20		
Home: 4-5, Awa	ay: 2-7		395-476		

1989 (10-8)

Head coach: L	ary Kuharich		
July 12	at Saskatchewan	L	29-32
July 21	Edmonton	L	4-54
July 26	at BC	W	28-26
Aug. 1	Ottawa	W	35-29
Aug. 10	Hamilton	W	40-8
Aug. 16	at Winnipeg	L	24-27
Aug. 22	Winnipeg	W	31-10
Aug. 28	at Hamilton	W	34-22
Sept. 4	Edmonton	L	14-31
Sept. 8	at Edmonton	L	27-38
Sept. 15	Toronto	W	36-16
Sept. 23	at Toronto	W	20-13
Oct. 1	at Ottawa	W	33-13
Oct. 8	Saskatchewan	L	26-39
Oct. 14	BC	W	51-11
Oct. 22	at Saskatchewan	W	23-17
Oct. 29	Saskatchewan	L	19-34
Nov. 4	at BC	L	21-46
Home: 5-4, Av	vay: 5-4		495-466
West semifina	ıl:		
Nov. 12	Saskatchewan	L	26-33

1990 (11-6-1)				Oct. 24	Edmonton	W	40-23
Head coach: Wa				Nov. 1	at Hamilton	L	17-32
July 13	at BC	T (OT)	38-38	Nov. 8	Saskatchewan	W	40-17
July 19	Saskatchewan	W W	30-35	Home: 8-1, Av	vay: 5-4		607-430
July 27	at Saskatchewan	W	54-16	West final:			
Aug. 3	Hamilton	W	40-35	Nov. 22	Edmonton	W	23-22
Aug. 9	Toronto	W	42-17	Nov. 29	Winnipeg	W	24-10
Aug. 14	at Edmonton	L	20-46	NOV. 29	vviiiiipeg	VV	24-10
Aug. 22	Ottawa	W	34-31	1993 (15-3)		
Aug. 28	at Winnipeg	L (OT)	37-39	Head coach:			
Sept. 3	Edmonton	L	4-38	July 6	Winnipeg	W	54-34
Sept. 7	at Edmonton	L	17-34	July 17	at Sacramento	W	38-36
Sept. 14	Winnipeg	W	18-17	July 24	at BC	W	34-20
Sept. 20	at Toronto	L	18-70	July 28	Toronto	W	39-36
Sept. 30	at Ottawa	W	52-8	Aug. 3	at Winnipeg	W	40-35
Oct. 7 Oct. 14	Saskatchewan BC	I VV	23-16 25-33	Aug. 6	at Ottawa	W	47-22
Oct. 14	at Hamilton	W	48-42	Aug. 14	Ottawa	W	21-7
Oct. 27	at BC	W	54-29	Aug. 20	at Hamilton	W	31-12
Nov. 4	Edmonton	W	34-32	Aug. 27	BC	W	35-30
Home: 7-2, Awa			588-566	Sept. 6	Edmonton	W	33-13
West final:	•			Sept. 10	at Edmonton BC	L W	16-29
Nov. 18	Edmonton	L	23-43	Sept. 18	Hamilton	W	40-21 26-3
4004 (44 5)				Sept. 24 Oct. 10	Saskatchewan	W	34-18
1991 (11-7)				Oct. 18	at Toronto	W	51-7
Head coach: Wa	ally Buono			Oct. 23	at Saskatchewan	L	45-48
July 11	at BC	W	39-34	Oct. 30	Sacramento	W	41-8
July 18	Saskatchewan	W	48-28	Nov. 7	at Edmonton	L	21-39
July 24	at Ottawa	W	42-28	Home: 9-0, Av	way: 6-3		646-418
Aug. 2	at Hamilton	W	21-11	West semifina	al:		
Aug. 8	BC	W (OT)	34-30	Nov. 14	BC	W	17-9
Aug. 15	at BC	W (OT)	37-28	West final:			
Aug. 22 Aug. 27	Winnipeg at Winnipeg	L L	26-39 15-28	Nov. 21	Edmonton	L	15-29
Sept. 2	Edmonton	W	48-36	1994 (15-3)		
Sept. 6	at Edmonton	L	37-51				
Sept. 15	Toronto	W	33-24	Head coach:	<u> </u>		
Sept. 22	Hamilton	W	28-17	July 8	at Saskatchewan	L W	21-22
Sept. 29	at Saskatchewan	L	21-40	July 16	at Baltimore Winnipeg	W	42-16 58-19
Oct. 6	BC	L	34-49	July 23 July 29	BC	W	62-21
Oct. 13	Ottawa	W	44-24	Aug. 3	at Ottawa	W	30-27
Oct. 20	at Toronto	L	27-34	Aug. 10	Sacramento	W	25-11
Oct. 27	at Edmonton	L	23-24	Aug. 19	Saskatchewan	W	54-15
Nov. 3	Saskatchewan	W	39-27	Aug. 25	at Toronto	W	52-3
Home: 7-2, Awa			596-552	Sept. 5	Edmonton	W	48-15
West semifinal:		147	10.11	Sept. 9	at Edmonton	L	12-38
Nov. 10	BC	W	43-41	Sept. 16	Las Vegas	W	35-25
West final: Nov. 17	at Edmonton	W	38-36	Sept. 24	at Sacramento	W	39-25
	nnipeg Stadium in \			Oct. 2	at Las Vegas	W	45-26
Nov. 24	Toronto	A IIIII II De é	21-36	Oct. 10	Ottawa	W	28-24
		_		Oct. 16	at Hamilton	L	24-27
1992 (13-5)	GREY CUP CI	Hampi	ONS	Oct. 21	Shreveport	W	52-8
Head coach: Wa	ally Buono		-	Oct. 30	Hamilton	W	47-10 24-23
July 8	at Saskatchewan	W	44-26	Nov. 5 Home: 9-0, Av	at BC	VV	698-355
July 16	Hamilton	W	34-22	West semifina			090-333
July 23	at BC	W	37-19	Nov. 13	Saskatchewan	W	36-3
July 30	Toronto	W	28-26	West final:	Gastatoriowari		
Aug. 7	at Saskatchewan	L	21-30	Nov. 20	BC	L	36-37
Aug. 13	at Ottawa	L	11-32				
Aug. 21	BC	W	44-23	1995 (15-3)	1		
Aug. 28	at Edmonton	W (OT)	45-38	Head coach:	Wally Buono		
Sept. 7	Edmonton	L	21-34	June 29	Memphis	W	24-18
Sept. 13	at Toronto	W	31-0	July 8	at Shreveport	W	48-17
Sept. 20	Winnipeg at Winnipeg	W	57-29 16.17	July 13	at Ottawa	W	57-7
Sept. 27 Oct. 4	at Winnipeg Ottawa	L W	16-17 47-11	July 21	BC	W	46-24
Oct. 4	at BC	W	40-21	July 28	Shreveport	W	27-19
Oct. 18	Saskatchewan	W	34-30	Aug. 6 Aug. 12	Baltimore at San Antonio	W	29-15 38-32

Aug. 12

W

at San Antonio

38-32

Aug. 18	Birmingham	L	28-31
Aug. 26	at Birmingham	W	37-14
Sept. 4	Edmonton	W	51-26
Sept. 8	at Edmonton	W	33-17
Sept. 19	Winnipeg	W	43-28
Sept. 24	at Winnipeg	W	43-39
Sept. 30	Toronto	W	26-19
Oct. 9	at BC	W	41-27
Oct. 14	at Saskatchewan	L	20-25
Oct. 22	Saskatchewan	W	18-15
Oct. 27	at Toronto	L	22-31
Home: 8-1, A	way: 7-2		631-404
North semifi	nal:		
Nov. 4	Hamilton	W	30-13
North final:			
Nov. 12	Edmonton	W	37-4
Grey Cup at	Taylor Field in Regina	1:	
Nov. 19	Baltimore	L	20-37
1005 (10 5	•)		
1996 (13-5	1		

Head coach: W	/ally Buono		
June 23	at Saskatchewan	W	33-13
June 29	Winnipeg	W	39-12
July 10	at Montreal	W	62-22
July 20	Hamilton	W	40-22
July 29	at Winnipeg	L	36-38
Aug. 5	Saskatchewan	W	38-11
Aug. 10	at BC	W	32-7
Aug. 16	at Hamilton	W	47-10
Aug. 21	BC	W	23-21
Sept. 2	Edmonton	W	31-13
Sept. 6	at Edmonton	L	19-20
Sept. 13	Montreal	L	23-25
Sept. 21	at Toronto	L	22-23
Sept. 27	Ottawa	W	24-17
Oct. 5	at Ottawa	W	31-24
Oct. 14	Toronto	W	30-23
Oct. 27	at Edmonton	L	32-41
Nov. 3	Saskatchewan	W	46-23
Home: 8-1, Away: 5-4 608			
West final:			

Edmonton

L

12-15

1997 (10-8)

Nov. 17

Head coach: V	/ally Buono		
June 25	Edmonton	L	22-23
July 3	at BC	L	16-17
July 9	at Montreal	L	28-34
July 18	Saskatchewan	W	22-13
July 26	at Saskatchewan	L	19-21
Aug. 1	Winnipeg	W	43-22
Aug. 7	Toronto	W	45-35
Aug. 14	at Winnipeg	W	35-24
Aug. 22	at BC	L	23-37
Sept. 1	Edmonton	W	27-14
Sept. 5	at Edmonton	L	20-24
Sept. 14	Saskatchewan	W	28-24
Sept. 21	at Hamilton	W	25-21
Sept. 28	Montreal	W	43-22
Oct. 5	at Edmonton	L (OT)	32-42
Oct. 13	Hamilton	W	31-13
Oct. 18	at Toronto	L	17-48
Oct. 26	BC	W	43-9
Home: 8-1, Aw	ay: 2-7		519-443
West semifina	l:		
Nov. 2	Saskatchewan	L	30-33

1998 (12-6) GREY CUP CHAMPIONS

Head coach:	Wally Buono		
July 1	Hamilton	W	21-20
July 9	at Toronto	W	22-19
July 16	Montreal	L	26-29
July 24	at Winnipeg	W	44-25
July 30	Toronto	L	14-15
Aug. 7	at Saskatchewan	W (OT)	46-27
Aug. 13	Saskatchewan	W	47-24
Aug. 20	at BC	W	55-9
Aug. 28	at Montreal	L	32-40
Sept. 7	Edmonton	W	26-8
Sept. 11	at Edmonton	W	30-23
Sept. 18	Saskatchewan	W	35-18
Sept. 27	at Saskatchewan	L	22-27
Oct. 4	BC	L	11-22
Oct. 11	at Hamilton	W	35-18
Oct. 18	Winnipeg	W	39-23
Oct. 25	Edmonton	W	31-19
Oct. 31	at BC	L	22-31
Home: 6-3, Away: 6-3 558-397			
West final:			

West final:			
Nov. 15	Edmonton	W	33-10
Grey Cup a	t Winnipeg Stadium	in Winnipe	g:
Nov. 22	Hamilton	W	26-24

Head coach:	Wally Buono		
July 7	Saskatchewan	W	28-18
July 15	at BC	L	27-37
July 22	Edmonton	W	41-37
July 29	at Montreal	W	38-17
Aug. 5	BC	L	9-13
Aug. 13	at Saskatchewan	W	37-22
Aug. 19	Winnipeg	W	29-17
Aug. 26	at Winnipeg	W	36-11
Sept. 6	Edmonton	L (OT)	30-33
Sept. 10	at Edmonton	W	38-13
Sept. 18	Toronto	W	29-26
Sept. 25	at BC	L	20-21
Oct. 1	Hamilton	W	21-17
Oct. 9	at Toronto	L	13-24
Oct. 17	at Saskatchewan	W	34-31
Oct. 24	BC	W	14-1
Oct. 31	Montreal	W	31-24
Nov. 6	at Hamilton	L	28-31
Home: 7-2, A	503-393		

West semifi	nal:		
Nov. 14	Edmonton	W	30-17
West final:			
Nov. 21	at BC	W	26-24
Grey Cup at	BC Place in Vancou	uver:	
Nov. 28	Hamilton	L	21-32

2000 (12-5-1)

Head coach: Wally Buono				
July 5	Edmonton	W	44-22	
July 14	at Winnipeg	W	42-38	
July 20	BC	W	35-2	
July 28	at Saskatchewan	T (OT)	52-52	
Aug. 4	Toronto	W	37-17	
Aug. 10	at BC	W	47-26	
Aug. 16	Winnipeg	W	37-16	
Aug. 25	at Montreal	L	13-48	
Sept. 4	Edmonton	L	18-30	
Sept. 8	at Edmonton	L	10-31	
Sept 16	Hamilton	W (OT)	41-38	
Sept. 22	at Saskatchewan	W	40-17	
Sept. 28	at Toronto	W	31-14	

Nov. 19	BC	L	23-37
West final:			
Home: 8-1, A	way: 4-4-1		604-495
Nov. 5	at Hamilton	L	22-24
Oct. 29	Montreal	W	32-31
Oct. 22	BC	W	45-38
Oct. 15	at Edmonton	L	30-33
Oct. 6	Saskatchewan	W	28-18

2001 (8-10-0-1) GREY CUP CHAMPIONS

2007 (0 /	0 1, 21121 201	a	10.10		
Head coach: Wally Buono					
July 4	Winnipeg	L	20-48		
July 12	at Montreal	L	14-32		
July 20	at Edmonton	L	23-33		
July 27	BC	W	28-22		
Aug. 3	Toronto	L	35-36		
Aug. 11	at Saskatchewan	W	35-4		
Aug. 17	Saskatchewan	W	37-13		
Aug. 25	at BC	L	13-27		
Sept. 3	Edmonton	L	32-33		
Sept. 7	at Edmonton	W	34-33		
Sept 17	Saskatchewan	W	21-14		
Sept. 22	at Hamilton	L (OT)	26-29		
Sept. 28	at Toronto	L	31-33		
Oct. 8	Hamilton	L	33-35		
Oct. 14	at Saskatchewan	W	29-26		
Oct. 20	Montreal	W	29-9		
Oct. 28	BC	L	16-34		
Nov. 2	at Winnipeg	W	22-15		
Home: 4-5 A	WOW 4 E O 1		470 476		

Nov. 2	at Winnipeg	W	22-15
Home: 4-5,	Away: 4-5-0-1		478-476
West semifi	nal:		
Nov. 11	BC	W	28-19
West final:			
Nov. 18	at Edmonton	W	34-16
Grey Cup at	Olympic Stadium in	Montrea	ıl:
Nov. 25	Winnipeg	W	27-19

2002 (6-12-0-2)

Head coach: Wally Buono					
June 28	Edmonton	L	21-27		
July 5	at Saskatchewan	L	21-32		
July 12	at Hamilton	L (OT)	31-34		
July 18	Montreal	L	20-37		
July 25	Saskatchewan	W	26-21		
Aug. 1	at BC	W	23-15		
Aug. 8	Toronto	W	31-11		
Aug. 15	at Montreal	L	23-38		
Aug. 23	at Winnipeg	L (OT)	48-51		
Sept. 2	Edmonton	L	20-28		
Sept. 6	at Edmonton	L	11-45		
Sept. 14	Ottawa	L	12-26		
Sept. 22	at Ottawa	W (OT)	26-22		
Oct. 4	Hamilton	W	43-5		
Oct. 11	at BC	L	14-37		
Oct. 18	Winnipeg	L	20-35		
Oct. 27	BC	W	16-15		
Nov. 3	at Toronto	L	32-33		
Home: 4-5-0-0, Away: 2-7-0-2 438-512					

2003 (5-13)

Head coach: Jim Barker					
June 16	Montreal	L (OT)	20-23		
June 26	at Edmonton	L	24-34		
July 1	Ottawa	W	32-12		
July 11	at Hamilton	W	17-11		
July 19	at Montreal	L	25-36		
July 26	Toronto	L	24-41		
Aug. 1	Saskatchewan	L	11-27		
Aug. 8	at BC	L	4-48		
Aug. 16	BC	L	7-30		
Aug. 22	at Winnipeg	L	17-52		
Sept. 1	Edmonton	W	28-22		
Sept. 5	at Edmonton	L	0-38		

Home: 4-5, A		323-502	
Oct. 24	at Toronto	L	12-13
Oct. 19	Saskatchewan	L	6-34
Oct. 13	at Saskatchewan	L	22-24
Oct. 3	Hamilton	W	32-12
Sept. 26	at Ottawa	L	21-26
Sept. 14	Winnipeg	W	21-19

Home: 4-5, Away: 1-8

2004 (4-14)

Head coach: Matt Dunigan					
June 20	at Saskatchewan	W	33-10		
June 27	Montreal	L	14-32		
July 4	Hamilton	L	34-41		
July 15	at Montreal	L	23-42		
July 24	Saskatchewan	L	21-40		
July 29	at Ottawa	L	30-31		
Aug. 7	Winnipeg	W	49-27		
Aug. 14	at Saskatchewan	L	16-46		
Aug. 21	BC	L (OT)	18-25		
Aug. 27	at Hamilton	L	7-26		
Sept. 6	Edmonton	L	7-25		
Sept. 10	at Edmonton	L	12-44		
Sept. 17	Ottawa	L	24-26		
Sept. 24	BC	W	22-21		
Sept. 29	at Toronto	L	24-49		
Oct. 16	Toronto	W	29-11		
Oct. 22	at BC	L	17-19		
Oct. 29	at Winnipeg	L	16-37		
Home: 3-6, Away: 1-8 396-552					

2005 (11-7)

Head coach: Tom Higgins					
July 1	Toronto	L	16-22		
July 7	at Winnipeg	W	21-15		
July 16	at Ottawa	L	18-33		
July 23	Saskatchewan	W	44-18		
July 29	at BC	L	27-40		
Aug.6	Winnipeg	W	30-21		
Aug. 12	BC	L	31-39		
Aug. 18	at Montreal	W	40-37		
Aug. 24	at Toronto	L	16-25		
Sept. 5	Edmonton	L	23-25		
Sept. 9	at Edmonton	W	16-11		
Sept. 17	at Hamilton	W	39-17		
Sept. 22	Ottawa	W	45-23		
Oct. 1	Montreal	L	11-32		
Oct. 14	Hamilton	W	34-17		
Oct. 23	at Saskatchewan	W	29-21		
Oct. 30	at Winnipeg	W	46-24		
Nov. 6	Edmonton	W	43-23		
Home: 5-4, A	way: 6-3		529-443		
West semifin	ial:				
Nov. 13	Edmonton	L	26-33		

2006 (10-8)

Head coach: Tom Higgins				
June 17	Edmonton	W	24-14	
June 24	at Edmonton	L	14-18	
June 29	Hamilton	W	23-22	
July 8	at Saskatchewan	W	53-36	
July 14	at Hamilton	L	17-20	
July 21	BC	L	20-43	
July 29	at Saskatchewan	L	9-19	
Aug. 5	Saskatchewan	W	23-7	
Aug. 12	Montreal	W	27-24	
Aug. 24	at Montreal	W	41-23	
Sept. 4	Edmonton	W	44-23	
Sept. 8	at Edmonton	L	26-35	
Sept. 15	Winnipeg	W	43-9	
Sept. 23	Toronto	W	39-18	
Sept. 30	at Toronto	L	16-23	

0 1 0	. 50		40.00	0 1 10		_	47.0
Oct. 6	at BC	L	13-39	Sept. 18	at Hamilton	L	17-2
Oct. 15	BC	W	32-25	Sept. 25	BC	W	27-18
Oct. 21	at Winnipeg	L	13-28	Oct. 3	Hamilton	W	15-1
Home: 8-1, A			477-426	Oct. 12	at Montreal	L	11-3
West semifin				Oct. 17	Saskatchewan	T (OT)	44-4
Nov. 5	Saskatchewan	L	31-21	Oct. 23	Edmonton	W	30-
2007 (710	n 1)			Oct. 31	at BC	W	28-20
<i>2007 (7-10</i>	,			Nov. 7	at Saskatchewan	L	14-30
Head coach:				Home: 6-2-1			514-44
June 30	Hamilton	W	37-9	West semifir			
July 8	at Saskatchewan	L	8-49	Nov. 15	Edmonton	W	24-2
July 12	at Toronto	L	15-48	West final:			
July 21	Toronto	W	33-10	Nov. 22	at Saskatchewan	L	17-2
July 28	BC	L	27-32	2010 (13-	=)		
Aug. 4	at Edmonton	W	34-32		•		
Aug. 9	at Montreal	L	18-30	Head coach:	John Hufnagel		
Aug. 17	BC	T (OT)	45-45	July 1	Toronto	W	30-1
Sept. 3	Edmonton	W	35-24	July 10	at Hamilton	W	23-2
Sept. 7	at Edmonton	W	20-17	July 14	at Toronto	L	24-2
Sept. 15	Saskatchewan	W	44-22	July 24	Saskatchewan	W	40-2
Sept. 21	at Hamilton	L	20-24	July 31	Winnipeg	W	23-2
Sept. 29	at BC	L	9-42	Aug. 7	at BC	W	27-2
Oct. 8	Saskatchewan	L	21-33	Aug. 15	Edmonton	W	56-1
Oct. 14	Winnipeg	W	38-25	Aug. 27	at BC	W	48-3
Oct. 19	at Winnipeg	L	13-27	Sept. 6	Edmonton	W	52-
Oct. 27	Montreal	L	32-33	Sept. 10	at Edmonton	W	36-2
Nov. 3	at BC	L	24-25	Sept. 17	at Saskatchewan	L (OT)	37-4
Home: 5-3-1,			473-527	Sept. 25	BC	L (-,	10-2
West semifin				Oct. 1	Montreal	W	46-2
Nov. 11	at Saskatchewan	1	24-26	Oct. 11	at Montreal	L	19-4
1404. 11		_		Oct. 17	at Saskatchewan	W	34-2
2008 (13-	5) GREY CUP C	HAMP	IONS	Oct. 17	BC	L	31-3
	John Hufnagel		10.15	Oct. 29	Hamilton	W	55-2
June 26	BC BC	W	28-18	Nov. 5	at Winnipeg	W	35-3
				Home: 7-2, A		VV	626-45
July 3	at Edmonton	L W	31-34	West final:	iway. 0-3		020-43
July 10	at Montreal	W	23-19	Nov. 21	Saskatchewan	1	16-2
July 17	Hamilton		43-16	INOV. Z I	Saskalcriewari	L	10-2
July 24		L	28-32				
	at Winnipeg			2011 (11.7)			
-	Saskatchewan	L	21-22	2011 (11-7)			
Aug. 7	Saskatchewan at Saskatchewan	W	21-22 30-25	Head coach:	John Hufnagel		01.0
Aug. 7 Aug. 22	Saskatchewan at Saskatchewan at BC	W W	21-22 30-25 36-29	Head coach: July 1	John Hufnagel Toronto	L	
Aug. 7 Aug. 22 Sept. 1	Saskatchewan at Saskatchewan at BC Edmonton	W W L	21-22 30-25 36-29 16-37	Head coach: July 1 July 8	Toronto at BC	W	34-3
Aug. 7 Aug. 22 Sept. 1 Sept. 5	Saskatchewan at Saskatchewan at BC Edmonton at Edmonton	W W L W	21-22 30-25 36-29 16-37 38-33	Head coach: July 1 July 8 July 14	Toronto at BC at Winnipeg	W W	34-3 21-2
Aug. 7 Aug. 22 Sept. 1 Sept. 5 Sept. 12	Saskatchewan at Saskatchewan at BC Edmonton at Edmonton Montreal	W W L W	21-22 30-25 36-29 16-37 38-33 41-30	Head coach: July 1 July 8 July 14 July 23	John Hufnagel Toronto at BC at Winnipeg Edmonton	W W L	34-3 21-2 19-2
Aug. 7 Aug. 22 Sept. 1 Sept. 5 Sept. 12 Sept. 20	Saskatchewan at Saskatchewan at BC Edmonton at Edmonton Montreal Toronto	W W L W W	21-22 30-25 36-29 16-37 38-33 41-30 34-4	Head coach: July 1 July 8 July 14	John Hufnagel Toronto at BC at Winnipeg Edmonton at Saskatchewan	W W L W	34-3 21-2 19-2 22-1
Aug. 7 Aug. 22 Sept. 1 Sept. 5 Sept. 12 Sept. 20 Sept. 27	Saskatchewan at Saskatchewan at BC Edmonton at Edmonton Montreal Toronto at Toronto	W W L W W	21-22 30-25 36-29 16-37 38-33 41-30 34-4 44-16	Head coach: July 1 July 8 July 14 July 23 July 30 Aug. 6	John Hufnagel Toronto at BC at Winnipeg Edmonton at Saskatchewan Hamilton	W W L W	34-3 21-2 19-2 22-1 32-2
Aug. 7 Aug. 22 Sept. 1 Sept. 5 Sept. 12 Sept. 20 Sept. 27 Oct. 3	Saskatchewan at Saskatchewan at BC Edmonton at Edmonton Montreal Toronto at Toronto at Saskatchewan	W W L W W W L	21-22 30-25 36-29 16-37 38-33 41-30 34-4 44-16 34-37	Head coach: July 1 July 8 July 14 July 23 July 30 Aug. 6 Aug. 12	John Hufnagel Toronto at BC at Winnipeg Edmonton at Saskatchewan Hamilton at Saskatchewan	W W L W W	34-3 21-2 19-2 22-1 32-2 45-3
Aug. 7 Aug. 22 Sept. 1 Sept. 5 Sept. 12 Sept. 20 Sept. 27 Oct. 3 Oct. 13	Saskatchewan at Saskatchewan at BC Edmonton at Edmonton Montreal Toronto at Toronto	W W L W W W L	21-22 30-25 36-29 16-37 38-33 41-30 34-4 44-16 34-37 42-5	Head coach: July 1 July 8 July 14 July 23 July 30 Aug. 6 Aug. 12 Aug. 27	John Hufnagel Toronto at BC at Winnipeg Edmonton at Saskatchewan Hamilton at Saskatchewan Montreal	W W L W W	34-3 21-2 19-2 22-1 32-2 45-3 38-3
Aug. 7 Aug. 22 Sept. 1 Sept. 5 Sept. 12 Sept. 20 Sept. 27 Oct. 3 Oct. 13 Oct. 18	Saskatchewan at Saskatchewan at BC Edmonton at Edmonton Montreal Toronto at Toronto at Saskatchewan	W W L W W W L	21-22 30-25 36-29 16-37 38-33 41-30 34-4 44-16 34-37 42-5 37-16	Head coach: July 1 July 8 July 14 July 23 July 30 Aug. 6 Aug. 12	John Hufnagel Toronto at BC at Winnipeg Edmonton at Saskatchewan Hamilton at Saskatchewan Montreal Edmonton	W W L W W	34-3 21-2 19-2 22-1 32-2 45-3 38-3
Aug. 7 Aug. 22 Sept. 1 Sept. 5 Sept. 12 Sept. 20 Sept. 27 Oct. 3 Oct. 13 Oct. 18	Saskatchewan at Saskatchewan at BC Edmonton at Edmonton Montreal Toronto at Toronto at Saskatchewan Saskatchewan	W W L W W W L	21-22 30-25 36-29 16-37 38-33 41-30 34-4 44-16 34-37 42-5	Head coach: July 1 July 8 July 14 July 23 July 30 Aug. 6 Aug. 12 Aug. 27	John Hufnagel Toronto at BC at Winnipeg Edmonton at Saskatchewan Hamilton at Saskatchewan Montreal	W W L W W	34-3 21-2 19-2 22-1 32-2 45-3 38-3 7-3
Aug. 7 Aug. 22 Sept. 1 Sept. 5 Sept. 12 Sept. 20 Sept. 27 Oct. 3 Oct. 13 Oct. 18	Saskatchewan at Saskatchewan at BC Edmonton at Edmonton Montreal Toronto at Toronto at Saskatchewan Saskatchewan Winnipeg	W W L W W W W W W W W W W W W W W W W W	21-22 30-25 36-29 16-37 38-33 41-30 34-4 44-16 34-37 42-5 37-16	Head coach: July 1 July 8 July 14 July 23 July 30 Aug. 6 Aug. 12 Aug. 27 Sept. 5	John Hufnagel Toronto at BC at Winnipeg Edmonton at Saskatchewan Hamilton at Saskatchewan Montreal Edmonton	W W L W W W	34-3 21-2 19-2 22-1 32-2 45-3 38-3 7-3
Aug. 7 Aug. 22 Sept. 1 Sept. 5 Sept. 12 Sept. 20 Sept. 27 Oct. 3 Oct. 13 Oct. 13 Oct. 18 Oct. 24 Nov. 1	Saskatchewan at Saskatchewan at BC Edmonton at Edmonton Montreal Toronto at Toronto at Saskatchewan Winnipeg at Hamilton BC	W W L W W W W W W W W W W W W W W W W W	21-22 30-25 36-29 16-37 38-33 41-30 34-4 44-16 34-37 42-5 37-16 28-17	Head coach: July 1 July 8 July 14 July 23 July 30 Aug. 6 Aug. 12 Aug. 27 Sept. 5 Sept. 9	John Hufnagel Toronto at BC at Winnipeg Edmonton at Saskatchewan Hamilton at Saskatchewan Montreal Edmonton at Edmonton	W W L W W W L	34-3 21-2 19-2 22-1 32-2 45-3 38-3 7-3 30-2 19-3
Aug. 7 Aug. 22 Sept. 1 Sept. 5 Sept. 12 Sept. 20 Sept. 27 Oct. 3 Oct. 13 Oct. 18 Oct. 18 Oct. 24 Nov. 1	Saskatchewan at Saskatchewan at BC Edmonton at Edmonton Montreal Toronto at Toronto at Saskatchewan Winnipeg at Hamilton BC	W W L W W W W W W W W W W W W W W W W W	21-22 30-25 36-29 16-37 38-33 41-30 34-4 44-16 34-37 42-5 37-16 28-17 41-30	Head coach: July 1 July 8 July 14 July 23 July 30 Aug. 6 Aug. 12 Aug. 27 Sept. 5 Sept. 9 Sept. 17	John Hufnagel Toronto at BC at Winnipeg Edmonton at Saskatchewan Hamilton at Saskatchewan Montreal Edmonton at Edmonton BC	W W L W W W L W	34-3 21-2 19-2 22-1 32-2 45-3 38-3 7-3 30-2 19-3 36-5
Aug. 7 Aug. 22 Sept. 1 Sept. 5 Sept. 12 Sept. 20 Sept. 27 Oct. 3 Oct. 13 Oct. 18 Oct. 24 Nov. 1 Home: 7-2, Av	Saskatchewan at Saskatchewan at BC Edmonton at Edmonton Montreal Toronto at Toronto at Saskatchewan Winnipeg at Hamilton BC	W W L W W W W W W W W W W W W W W W W W	21-22 30-25 36-29 16-37 38-33 41-30 34-4 44-16 34-37 42-5 37-16 28-17 41-30	Head coach: July 1 July 8 July 14 July 23 July 30 Aug. 6 Aug. 12 Aug. 27 Sept. 5 Sept. 5 Sept. 17 Sept. 25	John Hufnagel Toronto at BC at Winnipeg Edmonton at Saskatchewan Hamilton at Saskatchewan Montreal Edmonton at Edmonton at Edmonton at Hamilton	W W L W W W L L L	34-3 21-2 19-2 22-1 32-2 45-3 38-3 7-3 30-2 19-3 40-
Aug. 7 Aug. 22 Sept. 1 Sept. 1 Sept. 20 Sept. 20 Sept. 20 Sept. 27 Oct. 3 Oct. 13 Oct. 18 Oct. 24 Nov. 1 Home: 7-2, A West final: Nov. 15	Saskatchewan at Saskatchewan at BC Edmonton at Edmonton Montreal Toronto at Toronto at Saskatchewan Saskatchewan Winnipeg at Hamilton BC way: 6-3	W W L W W W W W W W W W W W W W W W W W	21-22 30-25 36-29 16-37 38-33 41-30 34-4 44-16 34-37 42-5 37-16 28-17 41-30 595-420	Head coach: July 1 July 8 July 14 July 23 July 30 Aug. 6 Aug. 12 Aug. 27 Sept. 5 Sept. 9 Sept. 17 Sept. 25 Oct. 1	John Hufnagel Toronto at BC at Winnipeg Edmonton at Saskatchewan Hamilton at Saskatchewan Montreal Edmonton at Edmonton BC at Hamilton * Saskatchewan	W W L W W L L W L	34-3 21-2 19-2 22-1 32-2 45-3 38-3 7-3 30-2 19-3 36-5 40- 31-3
Aug. 7 Aug. 22 Sept. 1 Sept. 1 Sept. 12 Sept. 20 Sept. 27 Oct. 3 Oct. 13 Oct. 18 Oct. 18 Oct. 24 Nov. 1 Home: 7-2, Av West final: Nov. 15 Grey Cup at 0	Saskatchewan at Saskatchewan at BC Edmonton at Edmonton Montreal Toronto at Toronto at Saskatchewan Saskatchewan Winnipeg at Hamilton BC way: 6-3	W W L W W W W W W W W W W W W W W W W W	21-22 30-25 36-29 16-37 38-33 41-30 34-4 44-16 34-37 42-5 37-16 28-17 41-30 595-420	Head coach: July 1 July 8 July 14 July 23 July 30 Aug. 6 Aug. 12 Aug. 27 Sept. 5 Sept. 9 Sept. 17 Sept. 25 Oct. 1	John Hufnagel Toronto at BC at Winnipeg Edmonton at Saskatchewan Hamilton at Saskatchewan Montreal Edmonton at Edmonton BC at Hamilton * Saskatchewan at BC	W W L W W L L W L L W L	21-2 34-3 21-2 19-2 22-1 32-2 45-3 38-3 7-3 30-2 19-3 36-5 40- 31-3 29-3
Aug. 7 Aug. 22 Sept. 1 Sept. 1 Sept. 20 Sept. 20 Sept. 20 Oct. 3 Oct. 13 Oct. 18 Oct. 24 Nov. 1 Home: 7-2, A West final: Nov. 15 Grey Cup at 0 Nov. 23	Saskatchewan at Saskatchewan at BC Edmonton at Edmonton Montreal Toronto at Saskatchewan Saskatchewan Winnipeg at Hamilton BC way: 6-3 BC Dlympic Stadium in M Montreal	W W U W W W W W W W W W W W W W W W W W	21-22 30-25 36-29 16-37 38-33 41-30 34-4 44-16 34-37 42-5 37-16 28-17 41-30 595-420	Head coach: July 1 July 8 July 14 July 23 July 30 Aug. 6 Aug. 12 Aug. 27 Sept. 5 Sept. 5 Sept. 9 Sept. 17 Sept. 25 Oct. 1 Oct. 8 Oct. 14 Oct. 21	John Hufnagel Toronto at BC at Winnipeg Edmonton at Saskatchewan Hamilton at Saskatchewan Montreal Edmonton at Edmonton at Edmonton at Edmonton BC at Hamilton * Saskatchewan at BC at Toronto Saskatchewan	W W L W W L L W L L W L L W	34-3 21-2 19-2 22-1 32-2 45-3 38-3 7-3 30-2 19-3 36-5 40- 31-3 29-3 25-1
Aug. 7 Aug. 22 Sept. 1 Sept. 1 Sept. 20 Sept. 20 Sept. 20 Oct. 3 Oct. 13 Oct. 18 Oct. 24 Nov. 1 Home: 7-2, A West final: Nov. 15 Grey Cup at 0 Nov. 23	Saskatchewan at Saskatchewan at BC Edmonton at Edmonton Montreal Toronto at Saskatchewan Saskatchewan Winnipeg at Hamilton BC way: 6-3 BC Dlympic Stadium in M Montreal	W W U W W W W W W W W W W W W W W W W W	21-22 30-25 36-29 16-37 38-33 41-30 34-4 44-16 34-37 42-5 37-16 28-17 41-30 595-420	Head coach: July 1 July 8 July 14 July 23 July 30 Aug. 6 Aug. 12 Aug. 27 Sept. 5 Sept. 5 Sept. 9 Sept. 17 Sept. 25 Oct. 1 Oct. 8 Oct. 14 Oct. 21 Oct. 30	John Hufnagel Toronto at BC at Winnipeg Edmonton at Saskatchewan Hamilton at Saskatchewan Montreal Edmonton at Edmonton BC at Hamilton * Saskatchewan at BC at Toronto Saskatchewan at Montreal	W W L W W L L L W W W W W W W W W W W W	34-3 21-2 19-2 22-1 32-2 45-3 38-3 7-3 30-2 19-3 36-5 40- 31-3 29-3 25-1 32-2
Aug. 7 Aug. 22 Sept. 1 Sept. 5 Sept. 5 Sept. 20 Sept. 20 Oct. 3 Oct. 13 Oct. 18 Oct. 24 Nov. 1 Home: 7-2, Au West final: Nov. 15 Grey Cup at (Nov. 23	Saskatchewan at Saskatchewan at BC Edmonton at Edmonton Montreal Toronto at Saskatchewan Winnipeg at Hamilton BC way: 6-3 BC Dlympic Stadium in M Montreal	W W U W W W W W W W W W W W W W W W W W	21-22 30-25 36-29 16-37 38-33 41-30 34-4 44-16 34-37 42-5 37-16 28-17 41-30 595-420	Head coach: July 1 July 8 July 14 July 23 July 30 Aug. 6 Aug. 12 Aug. 27 Sept. 5 Sept. 9 Sept. 17 Sept. 25 Oct. 1 Oct. 8 Oct. 14 Oct. 21 Oct. 30 Nov. 5	John Hufnagel Toronto at BC at Winnipeg Edmonton at Saskatchewan Hamilton at Saskatchewan Montreal Edmonton at Edmonton BC at Hamilton * Saskatchewan at BC at Toronto Saskatchewan at Montreal Winnipeg	W W L W W L L W L L W L L W	34-3 21-2 19-2 22-1 32-2 45-3 38-3 7-3 30-2 19-3 36-5 40- 31-3 29-3 25-1 32-2
Aug. 7 Aug. 22 Sept. 1 Sept. 1 Sept. 20 Sept. 20 Sept. 20 Sept. 27 Oct. 3 Oct. 13 Oct. 18 Oct. 24 Nov. 1 Home: 7-2, A' West final: Nov. 15 Grey Cup at (Nov. 23 2009 (10-2) Head coach:	Saskatchewan at Saskatchewan at Saskatchewan at BC Edmonton at Edmonton Montreal Toronto at Saskatchewan Saskatchewan Winnipeg at Hamilton BC way: 6-3 BC Dlympic Stadium in M Montreal 7-1) John Hufnagel	W W U W W W W W W W W W W W W W W W W W	21-22 30-25 36-29 16-37 38-33 41-30 34-4 44-16 34-37 42-5 37-16 28-17 41-30 595-420	Head coach: July 1 July 8 July 14 July 23 July 30 Aug. 6 Aug. 12 Aug. 27 Sept. 5 Sept. 9 Sept. 17 Sept. 25 Oct. 1 Oct. 8 Oct. 14 Oct. 21 Oct. 30 Nov. 5 * Played in Mor	Toronto at BC at Winnipeg Edmonton at Saskatchewan Hamilton at Saskatchewan Montreal Edmonton at Edmonton at Edmonton at Hamilton * Saskatchewan at BC at Toronto Saskatchewan at Montreal Winnipeg acton, N.B.	W W L W W L L L W W W W W W W W W W W W	34-3 21-2 19-2 22-1 32-2 45-3 38-3 7-3 30-2 19-3 36-5 40- 31-3 29-3 25-1 32-2 30-2
Aug. 7 Aug. 22 Sept. 1 Sept. 5 Sept. 12 Sept. 20 Sept. 27 Oct. 3 Oct. 13 Oct. 18 Oct. 18 Oct. 18 Oct. 24 Nov. 1 Home: 7-2, A' West final: Nov. 23 2009 (10-2) Head coach: July 1	Saskatchewan at Saskatchewan at Saskatchewan at BC Edmonton at Edmonton Montreal Toronto at Saskatchewan Saskatchewan Winnipeg at Hamilton BC way: 6-3 BC Dlympic Stadium in M Montreal John Hufnagel Montreal	W W U W W W W W W W W W W W W W W W U Dontreal:	21-22 30-25 36-29 16-37 38-33 41-30 34-4 44-16 34-37 42-5 37-16 28-17 41-30 595-420 22-18	Head coach: July 1 July 8 July 14 July 23 July 30 Aug. 6 Aug. 12 Aug. 27 Sept. 5 Sept. 9 Sept. 17 Sept. 25 Oct. 1 Oct. 8 Oct. 14 Oct. 21 Oct. 30 Nov. 5 **Played in Mor Home: 5-4, A	John Hufnagel Toronto at BC at Winnipeg Edmonton at Saskatchewan Hamilton at Saskatchewan Montreal Edmonton at Edmonton at Edmonton at Edmonton BC at Hamilton * Saskatchewan at BC at Toronto Saskatchewan at Montreal Winnipeg acton, N.B. Sway: 6-3	W W L W W L L L W W W W W W W W W W W W	34-3 21-2 19-2 22-1 32-2 45-3 38-3 7-3 30-2 19-3 36-5 40- 31-3 29-3 25-1 32-2 30-2
Aug. 7 Aug. 22 Sept. 1 Sept. 5 Sept. 12 Sept. 20 Sept. 27 Oct. 3 Oct. 13 Oct. 18 Oct. 24 Nov. 1 Home: 7-2, A' West final: Nov. 15 Grey Cup at (Nov. 23 2009 (10-2) Head coach: July 1 July 10	Saskatchewan at Saskatchewan at BC Edmonton at Edmonton Montreal Toronto at Toronto at Saskatchewan Saskatchewan Winnipeg at Hamilton BC way: 6-3 BC Dlympic Stadium in M Montreal 7-1) John Hufnagel Montreal at Winnipeg at Winnipeg	W W W W W W W W W W W W W W U L L L L	21-22 30-25 36-29 16-37 38-33 41-30 34-4 44-16 34-37 42-5 37-16 28-17 41-30 595-420 22-18 22-14	Head coach: July 1 July 8 July 14 July 23 July 30 Aug. 6 Aug. 12 Aug. 27 Sept. 5 Sept. 9 Sept. 17 Sept. 25 Oct. 1 Oct. 8 Oct. 14 Oct. 21 Oct. 30 Nov. 5 * Played in Mor Home: 5-4, A West semifir	John Hufnagel Toronto at BC at Winnipeg Edmonton at Saskatchewan Hamilton at Saskatchewan Montreal Edmonton at Edmonton BC at Hamilton * Saskatchewan at BC at Toronto Saskatchewan at Montreal Winnipeg moton, N.B.	W W L W W L L W L L W W W W	34-3 21-2 19-2 22-1 32-2 45-3 38-3 7-3 30-2 19-3 36-5 40- 31-3 29-3 25-1 32-2 30-2
Aug. 7 Aug. 22 Sept. 1 Sept. 5 Sept. 12 Sept. 20 Sept. 27 Oct. 3 Oct. 13 Oct. 18 Oct. 24 Nov. 1 Home: 7-2, A: West final: Nov. 15 Grey Cup at C Nov. 23 2009 (10-) Head coach: July 1 July 10 July 17	Saskatchewan at Saskatchewan at Saskatchewan at BC Edmonton at Edmonton Montreal Toronto at Saskatchewan Saskatchewan Winnipeg at Hamilton BC way: 6-3 BC Dlympic Stadium in M Montreal 7-1) John Hufnagel Montreal at Winnipeg Toronto	W W W W W W W W W W W W W U L W W W W W	21-22 30-25 36-29 16-37 38-33 41-30 34-4 44-16 34-37 42-5 37-16 28-17 41-30 595-420 22-18 22-14	Head coach: July 1 July 8 July 14 July 23 July 30 Aug. 6 Aug. 12 Aug. 27 Sept. 5 Sept. 9 Sept. 17 Sept. 25 Oct. 1 Oct. 8 Oct. 14 Oct. 21 Oct. 30 Nov. 5 * Played in Mor Home: 5-4, A West semifin	John Hufnagel Toronto at BC at Winnipeg Edmonton at Saskatchewan Hamilton at Saskatchewan Montreal Edmonton at Edmonton BC at Hamilton * Saskatchewan at BC at Toronto Saskatchewan at Montreal Winnipeg moton, N.B. Invay: 6-3 hal: at Edmonton	W W L W W L L L W W W W W W W W W W W W	34-3 21-2 19-2 22-1 32-2 45-3 38-3 7-3 30-2 19-3 36-5 40- 31-3 29-3
Aug. 7 Aug. 22 Sept. 1 Sept. 5 Sept. 12 Sept. 20 Sept. 27 Oct. 3 Oct. 13 Oct. 18 Oct. 18 Oct. 18 Oct. 24 Nov. 1 Home: 7-2, Av West final: Nov. 15 Grey Cup at C Nov. 23 2009 (10-) Head coach: July 1 July 10 July 17 July 24	Saskatchewan at Saskatchewan at Saskatchewan at BC Edmonton at Edmonton Montreal Toronto at Saskatchewan Saskatchewan Winnipeg at Hamilton BC BC Dlympic Stadium in M Montreal 7-1) John Hufnagel Montreal at Winnipeg Toronto at BC	W W U W W W W W W W W W W U L L L W W W W	21-22 30-25 36-29 16-37 38-33 41-30 34-4 44-16 34-37 42-5 37-16 28-17 41-30 595-420 22-18 22-14	Head coach: July 1 July 8 July 14 July 23 July 30 Aug. 6 Aug. 12 Aug. 27 Sept. 5 Sept. 9 Sept. 17 Sept. 25 Oct. 1 Oct. 8 Oct. 14 Oct. 21 Oct. 30 Nov. 5 * Played in Mor Home: 5-4, A West semifin	John Hufnagel Toronto at BC at Winnipeg Edmonton at Saskatchewan Hamilton at Saskatchewan Montreal Edmonton at Edmonton BC at Hamilton * Saskatchewan at BC at Toronto Saskatchewan at Montreal Winnipeg moton, N.B. Invay: 6-3 hal: at Edmonton	W W L W W L L W L L W W W W	34-3 21-2 19-2 22-1 32-2 45-3 38-3 7-3 30-2 19-3 36-5 40- 31-3 29-3 25-1 32-2 30-2
Aug. 7 Aug. 22 Sept. 1 Sept. 5 Sept. 12 Sept. 20 Sept. 27 Oct. 3 Oct. 13 Oct. 18 Oct. 18 Oct. 18 Oct. 24 Nov. 1 Home: 7-2, A' West final: Nov. 25 Grey Cup at (Nov. 23 2009 (10-2) Head coach: July 1 July 10 July 24 Aug. 1	Saskatchewan at Saskatchewan at Saskatchewan at BC Edmonton at Edmonton Montreal Toronto at Saskatchewan Saskatchewan Winnipeg at Hamilton BC Saskatchewan Winnipeg at Hamilton BC Dlympic Stadium in Montreal Montreal at Winnipeg Toronto at BC Saskatchewan	W W W W W W W W W W W W W W U Dontreal: W U L U W U L U U U U U U U U U U U U U	21-22 30-25 36-29 16-37 38-33 41-30 34-4 44-16 34-37 42-5 37-16 28-17 41-30 595-420 22-18 22-14	Head coach: July 1 July 8 July 14 July 23 July 30 Aug. 6 Aug. 12 Aug. 27 Sept. 5 Sept. 9 Sept. 17 Sept. 25 Oct. 1 Oct. 8 Oct. 14 Oct. 21 Oct. 30 Nov. 5 * Played in Mor Home: 5-4, A West semifir Nov. 13	John Hufnagel Toronto at BC at Winnipeg Edmonton at Saskatchewan Hamilton at Saskatchewan Montreal Edmonton at Edmonton at Edmonton at Edmonton BC at Hamilton * Saskatchewan at BC at Toronto Saskatchewan at Montreal Winnipeg acton, N.B. Invay: 6-3 Inal: at Edmonton	W W L W W L L W L L W W W W	34-3 21-2 19-2 22-1 32-2 45-3 38-3 7-3 30-2 19-3 36-5 40- 31-3 29-3 25-1 32-2 30-2
Aug. 7 Aug. 22 Sept. 1 Sept. 5 Sept. 12 Sept. 20 Sept. 27 Oct. 3 Oct. 13 Oct. 18 Oct. 24 Nov. 1 Home: 7-2, A' West final: Nov. 15 Grey Cup at (Nov. 23 2009 (10-2) Head coach: July 1 July 10 July 17 July 24 Aug. 1 Aug. 8	Saskatchewan at Saskatchewan at Saskatchewan at BC Edmonton Anothreal Toronto at Toronto at Saskatchewan Saskatchewan Winnipeg at Hamilton BC BC Dlympic Stadium in M Montreal 7-1) John Hufnagel Montreal at Winnipeg Toronto at BC Saskatchewan Winnipeg	W W W W W W W W W W W W W U I I I I I I	21-22 30-25 36-29 16-37 38-33 41-30 34-4 44-16 34-37 42-5 37-16 28-17 41-30 595-420 22-18 22-14 27-40 30-42 44-9 48-10 23-24 31-23	Head coach: July 1 July 8 July 14 July 23 July 30 Aug. 6 Aug. 12 Aug. 27 Sept. 5 Sept. 9 Sept. 17 Sept. 25 Oct. 1 Oct. 8 Oct. 14 Oct. 21 Oct. 30 Nov. 5 * Played in Mor Home: 5-4, A West semifir Nov. 13 2012 (12-6 Head coach:	John Hufnagel Toronto at BC at Winnipeg Edmonton at Saskatchewan Hamilton at Saskatchewan Montreal Edmonton at Edmonton BC at Hamilton * Saskatchewan at BC at Toronto Saskatchewan at Montreal Winnipeg moton, N.B. Liway: 6-3 at Edmonton	W W W W W L L W W L L L W W W W	34-3 21-2 19-2 22-1 32-2 45-3 38-3 7-3 30-2 19-3 36-5 40- 31-3 25-1 32-2 30-2 511-47
Aug. 7 Aug. 22 Sept. 1 Sept. 5 Sept. 12 Sept. 20 Sept. 27 Oct. 3 Oct. 18 Oct. 24 Nov. 1 Home: 7-2, A' West final: Nov. 15 Grey Cup at C Nov. 23 July 1 July 1 July 17 July 24 Aug. 1 Aug. 8 Aug. 13	Saskatchewan at Saskatchewan at Saskatchewan at BC Edmonton at Edmonton Montreal Toronto at Saskatchewan Winnipeg at Hamilton BC Way: 6-3 BC Dlympic Stadium in M Montreal at Winnipeg Toronto at Saskatchewan Winnipeg Saskatchewan Winnipeg At Hamilton BC Way: 6-3 BC Dlympic Stadium in M Montreal At Winnipeg Saskatchewan Winnipeg at Edmonton	W W W W W W W W W W W W Contreal: W W L L W W L L W W L L W W L L W W L L W W L	21-22 30-25 36-29 16-37 38-33 41-30 34-4 44-16 34-37 42-5 37-16 28-17 41-30 595-420 22-18 22-14 27-40 30-42 44-9 48-10 23-24 31-23 35-38	Head coach: July 1 July 8 July 14 July 23 July 30 Aug. 6 Aug. 12 Aug. 27 Sept. 5 Sept. 9 Sept. 17 Sept. 25 Oct. 1 Oct. 8 Oct. 14 Oct. 21 Oct. 30 Nov. 5 * Played in Mor Home: 5-4, A West semifir Nov. 13 2012 (12-6 Head coach: July 1	John Hufnagel Toronto at BC at Winnipeg Edmonton at Saskatchewan Hamilton at Saskatchewan Montreal Edmonton at Edmonton BC at Hamilton * Saskatchewan at BC at Toronto Saskatchewan at Montreal Winnipeg acton, N.B. Laway: 6-3 hal: at Edmonton	W W W W W L L W W L L L W W W W W W W W	34-3 21-2 19-2 22-1 32-2 45-3 38-3 7-3 30-2 19-3 29-3 25-1 32-2 30-2 511-47
Aug. 7 Aug. 22 Sept. 1 Sept. 5 Sept. 12 Sept. 20 Sept. 27 Oct. 3 Oct. 13 Oct. 18 Oct. 18 Oct. 24 Nov. 1 Home: 7-2, A' West final: Nov. 15 Grey Cup at C Nov. 23 2009 (10-2) Head coach: July 1 July 10 July 17 July 24 Aug. 1 Aug. 1 Aug. 1 Aug. 8 Aug. 13 Aug. 28	Saskatchewan at Saskatchewan at Saskatchewan at BC Edmonton at Edmonton Montreal Toronto at Saskatchewan Saskatchewan Winnipeg at Hamilton BC BC Dlympic Stadium in M Montreal Montreal Administration Montreal At Winnipeg Toronto at BC Saskatchewan Winnipeg Toronto at BC Saskatchewan Winnipeg at Edmonton at Toronto	W W W W W W W W W W W W W W W Contreal: W W U L L W W W U L W W W U L W W W W W	21-22 30-25 36-29 16-37 38-33 41-30 34-4 44-16 34-37 42-5 37-16 28-17 41-30 595-420 22-18 22-14 27-40 30-42 44-9 48-10 23-24 31-23 35-38 23-20	Head coach: July 1 July 8 July 14 July 23 July 30 Aug. 6 Aug. 12 Aug. 27 Sept. 5 Sept. 9 Sept. 17 Sept. 25 Oct. 1 Oct. 8 Oct. 14 Oct. 21 Oct. 30 Nov. 5 * Played in Mor Home: 5-4, A West semifir Nov. 13 2012 (12-6 Head coach: July 7	Toronto at BC at Winnipeg Edmonton at Saskatchewan Hamilton at Saskatchewan Montreal Edmonton at Edmonton at Edmonton at Edmonton BC at Hamilton * Saskatchewan at BC at Toronto Saskatchewan at Montreal Winnipeg noton, N.B. way: 6-3 nal: at Edmonton	W W L W W L L W W W W L L L W W W W W W	34-3 21-2 19-2 22-1 32-2 45-3 38-3 7-3 30-2 19-3 36-5 40-0 31-3 29-3 25-1 32-2 30-2 511-47
Sept. 5 Sept. 12 Sept. 12 Sept. 20 Sept. 27 Oct. 3 Oct. 13 Oct. 18 Oct. 24 Nov. 1 Home: 7-2, A West final: Nov. 15 Grey Cup at 0 Nov. 23	Saskatchewan at Saskatchewan at Saskatchewan at BC Edmonton at Edmonton Montreal Toronto at Saskatchewan Winnipeg at Hamilton BC Way: 6-3 BC Dlympic Stadium in M Montreal at Winnipeg Toronto at Saskatchewan Winnipeg Saskatchewan Winnipeg At Hamilton BC Way: 6-3 BC Dlympic Stadium in M Montreal At Winnipeg Saskatchewan Winnipeg at Edmonton	W W W W W W W W W W W W Contreal: W W L L W W L L W W L L W W L L W W L L W W L	21-22 30-25 36-29 16-37 38-33 41-30 34-4 44-16 34-37 42-5 37-16 28-17 41-30 595-420 22-18 22-14 27-40 30-42 44-9 48-10 23-24 31-23 35-38	Head coach: July 1 July 8 July 14 July 23 July 30 Aug. 6 Aug. 12 Aug. 27 Sept. 5 Sept. 9 Sept. 17 Sept. 25 Oct. 1 Oct. 8 Oct. 14 Oct. 21 Oct. 30 Nov. 5 * Played in Mor Home: 5-4, A West semifir Nov. 13 2012 (12-6 Head coach: July 1	John Hufnagel Toronto at BC at Winnipeg Edmonton at Saskatchewan Hamilton at Saskatchewan Montreal Edmonton at Edmonton BC at Hamilton * Saskatchewan at BC at Toronto Saskatchewan at Montreal Winnipeg acton, N.B. Laway: 6-3 hal: at Edmonton	W W W W W L L W W L L L W W W W W W W W	34-3 21-2 19-2 22-1 32-2 45-3 38-3 7-3 30-2 19-3 36-5 40- 31-3 29-3 25-1 32-2 30-2

Sept. 11

at Edmonton

W

35-34

July 19

Saskatchewan

W (OT)

41-38

Nov.25	Rogers Centre in Toro Toronto	nto:	22-35
Nov. 18	at BC	W	34-29
West final:			
Nov. 11	Saskatchewan	W	36-30
West semifin			
Home: 7-2, A			535-430
Nov. 2	at Edmonton	W	30-27
Oct. 26	BC	W	41-21
Oct. 20	Hamilton	W	34-32
Oct. 13	at Winnipeg	W	32-21
Oct. 6	at BC	L	22-27
Sept. 28	Edmonton	W	39-15
Sept. 23	at Saskatchewan	L	25-30
Sept. 14	Winnipeg	W	44-3
Sept. 7	at Edmonton	W	20-18
Sept. 3	Edmonton	W	31-30
Aug. 25	at Saskatchewan	W	17-10
Aug. 18	Toronto	L	14-22
Aug. 9	at Hamilton	W	31-20
July 28	BC	L	8-34
		_	

2013 (14-4)

Head coach: John Hufnagel						
June 28	BC	W	44-32			
July 5	at Saskatchewan	L	21-36			
July 12	at Montreal	W	22-14			
July 20	Montreal	W	38-27			
July 26	at Winnipeg	W	37-24			
Aug. 9	Saskatchewan	W	42-27			
Aug. 17	at BC	L	22-26			
Aug. 23	at Toronto	W	35-14			
Sept. 2	Edmonton	W	37-34			
Sept. 6	at Edmonton	W	22-12			
Sept. 13	Hamilton	W	26-22			
Sept. 21	Toronto	L	27-33			
Sept. 28	at Hamilton *	W	35-11			
Oct. 5	Winnipeg	W	38-11			
Oct. 11	BC	W	40-26			
Oct. 18	at Edmonton	W	27-13			
Oct. 26	Saskatchewan	W	29-25			
Nov. 1	at BC	L	7-26			
* Played in Gue	elph, Ont.					
Home: 8-1. A	Home: 8-1. Away: 6-3 549-413					

Home: 8-1, Away: West final: Nov. 17 vs Saskatchewan L 13-35

2014 (15-3) GREY CUP CHAMPIONS

Head coach:	: John Hufnagel		
June 28	Montreal	W	29-8
July 12	at Toronto	W	34-15
July 18	Hamilton	W	10-7
July 24	at Edmonton	W	26-22
Aug. 1	BC	L	24-25
Aug. 9	Ottawa	W	38-17
Aug. 16	at Hamilton	W	30-20
Aug. 24	at Ottawa	W	32-7
Sept. 1	Edmonton	W	28-13
Sept. 6	at Edmonton	W	41-34
Sept. 13	Toronto	W	40-33
Sept. 21	at Montreal	L	15-31
Sept. 27	BC	W	14-7
Oct. 3	at Saskatchewan	W	31-24
Oct. 18	at Winnipeg	W	33-23
Oct. 24	Saskatchewan	W	40-27
Nov. 1	Winnipeg	L	13-18
Nov. 7	at BC	W	33-16
Home: 7-2, A		511-331	
West final:			
Nov. 23	Edmonton	W	43-18
Grey Cup at	BC Place in Vancouve	r:	
Nov. 30	Hamilton	W	20-16

2015 (14-4)

Head coach: John Hufnagel					
June 26	Hamilton	W	24-23		
July 3	at Montreal	L	11-29		
July 13	Toronto	W	25-20		
July 18	Winnipeg	W	26-25		
July 24	at Ottawa	L	26-29 (OT)		
Aug. 1	Montreal	W	25-22		
Aug. 15	Ottawa	W	48-3		
Aug. 22	at Saskatchewan	W	34-31		
Aug. 29	at Winnipeg	W	36-8		
Sept. 7	Edmonton	W	16-7		
Sept. 12	at Edmonton	L	16-27		
Sept. 18	BC	W	35-23		
Sept. 25	at Winnipeg	W	25-23		
Oct. 2	at Hamilton	W	23-20		
Oct. 10	Edmonton	L	11-15		
Oct. 17	at Toronto	W	27-15*		
Oct. 31	Saskatchewan	W	42-19		
Nov. 7	at BC	W	28-7		
* Played in Han	nilton				

Home: 8-1,	Away: 6-3	478-346					
West semifinal:							
Nov. 15	BC	W	35-9				
West final:							
Nov. 22	Edmonton	L	31-45				
	1						

2016 (15-2-1)

Head coach: Dave Dickenson						
June 25	at BC	L	13-23			
July 1	Winnipeg	W	36-22			
July 8	at Ottawa	Τ	26-26 (OT)			
July 21	at Winnipeg	W	33-18			
July 29	BC	W	44-41 (OT)			
Aug. 4	Saskatchewan	W	35-15			
Aug. 13	at Saskatchewan	W	19-10			
Aug. 19	at BC	W	37-9			
Aug. 28	Hamilton	W	30-24			
Sept. 5	Edmonton	W	45-24			
Sept. 10	at Edmonton	W	34-28 (OT)			
Sept. 17	Ottawa	W	48-23			
Sept. 24	Winnipeg	W	36-34			
Oct. 1	at Hamilton	W	36-17			
Oct. 10	at Toronto	W	48-20			
Oct. 15	Montreal	W	22-8			
Oct. 21	Toronto	W	31-13			
Oct. 30	at Montreal	L	8-17			
11 A A			F00 000			

Home: 9-0,	586-369		
West final:			
Nov. 20	BC	W	42-15
Grey Cup at	BMO Field in Toro	nto:	
Nov. 27	Ottawa	L	33-39 (OT)

YEAR-BY-YEAR STANDINGS



YRPOSWLTPFPAHEAD COACHPOST-SEASON RESULT1945No league play due to World War IIDean GriffingLost West final to Winnipeg194615306037Dean GriffingLost West final to Winnipeg194615306037Dean GriffingLost West final to Winnipeg	
1947 2 4 4 0 79 93 Dean Griffing Lost West final to Winnipeg	
1948 1 12 0 0 218 61 Les Lear Won Grey Cup 12-7 over Ottawa	l
1949 1 13 1 0 270 77 Les Lear Lost Grey Cup 28-15 to Montrea	1
1950 4 4 10 0 152 251 Les Lear Missed playoffs	
1951 4 4 10 0 205 299 Les Lear Missed playoffs	
1952 3 7 9 0 293 340 Les Lear Lost West semifinal to Edmontor	1
1953 4 3 12 1 190 313 Bob Snyder Missed playoffs	
1954 4 8 8 0 271 165 Larry Siemering Missed playoffs	
1955 5 4 12 0 209 299 Jack Hennemeier Missed playoffs	
1956 5 4 12 0 229 410 Jack Hennemeier/Otis Douglas Missed playoffs	
1957 3 6 10 0 221 413 Otis Douglas Lost West semifinal to Winnipeg	
1958 4 6 9 1 314 312 Otis Douglas Missed playoffs	
1959 4 8 8 0 356 301 Otis Douglas Missed playoffs	
1960 3 6 8 2 374 404 Otis Douglas/Steve Owen Lost West semifinal to Edmontor	1
1961 3 7 9 0 300 311 Bobby Dobbs Lost West final to Winnipeg	
1962 2 9 6 1 352 335 Bobby Dobbs Lost West final to Winnipeg	
1963 2 10 4 2 427 323 Bobby Dobbs Lost West semifinal to Saskatch	ewan
1964 2 12 4 0 352 249 Bobby Dobbs Lost West final to BC	
1965 1 12 4 0 340 243 Jerry Williams Lost West final to Winnipeg	
1966 4 6 9 1 227 259 Jerry Williams Missed playoffs	
1967 1 12 4 0 382 219 Jerry Williams Lost West final to Saskatchewar	i
1968 2 10 6 0 412 249 Jerry Williams Lost Grey Cup 24-21 to Ottawa	
1969 2 9 7 0 327 314 Jim Duncan Lost West final to Saskatchewar	
1970 3 9 7 0 293 209 Jim Duncan Lost Grey Cup 23-10 to Montrea	
1971 1 9 6 1 290 218 Jim Duncan Won Grey Cup 14-11 over Toron	0
1972 4 6 10 0 331 394 Jim Duncan Missed playoffs	
1973 4 6 10 0 214 368 Jim Duncan/Jim Wood Missed playoffs	
1974 5 6 10 0 287 307 Jim Wood Missed playoffs	
1975 4 6 10 0 387 363 Jim Wood/Bob Baker Missed playoffs	
1976 5 2 12 2 316 442 Bob Baker/Joe Tiller Missed playoffs	
1977 5 4 12 0 241 327 Jack Gotta Missed playoffs	
1978 2 9 4 3 381 311 Jack Gotta Lost West final to Edmonton	
1979 2 12 4 0 382 278 Jack Gotta Lost West final to Edmonton	
1980 3 9 7 0 407 355 Ardell Wiegandt Lost West semifinal to Winnipeg	



Jerome Messam won the 2016 CFL rushing title.

YR	POS	W	L	T	PF	PA	HEAD COACH	POST-SEASON RESULT
1978	2	9	4	3	381	311	Jack Gotta	Lost West final to Edmonton
1979	2	12	4	0	382	278	Jack Gotta	Lost West final to Edmonton
1980	3	9	7	0	407	355	Ardell Wiegandt	Lost West semifinal to Winnipeg
1981	5	6	10	0	306	367	Ardell Wiegandt/Jerry Williams	Missed playoffs
1982	3	9	6	1	403	440	Jack Gotta	Lost West semifinal to Winnipeg
1983	4	8	8	0	425	378	Jack Gotta	Missed playoffs
1984	5	6	10	0	314	425	Steve Buratto	Missed playoffs
1985	5	3	13	0	256	429	Steve Buratto/Bud Riley	Missed playoffs
1986	4	11	7	0	484	380	Bob Vespaziani	Lost West semifinal to Edmonton
1987	3	10	8	0	453	517	Bob Vespaziani/Lary Kuharich	Lost West semifinal to Edmonton
1988	4	6	12	0	395	476	Lary Kuharich	Missed playoffs
1989	2	10	8	0	495	466	Lary Kuharich	Lost West semifinal to Saskatchewan
1990	1	11	6	1	588	566	Wally Buono	Lost West final to Edmonton
1991	2	11	7	0	596	552	Wally Buono	Lost Grey Cup 36-21 to Toronto
1992	1	13	5	0	607	430	Wally Buono	Won Grey Cup 24-10 over Winnipeg
1993	1	15	3	0	646	418	Wally Buono	Lost West final to Edmonton
1994	1	15	3	0	698	355	Wally Buono	Lost West final to BC
1995	1	15	3	0	631	404	Wally Buono	Lost Grey Cup 37-20 to Baltimore
1996	1	13	5	0	608	365	Wally Buono	Lost West final to Edmonton
1997	2	10	8	0	519	443	Wally Buono	Lost semifinal to Saskatchewan
1998	1	12	6	0	558	397	Wally Buono	Won Grey Cup 26-24 over Hamilton
1999	2	12	6	0	503	393	Wally Buono	Lost Grey Cup 32-21 to Hamilton
2000	1	12	5	1	604	495	Wally Buono	Lost West final to BC
2001	2	8	10	0	478	476	Wally Buono	Won Grey Cup 27-19 over Winnipeg
2002	5	6	12	0	438	512	Wally Buono	Missed playoffs
2003	5	5	13	0	323	502	Jim Barker	Missed playoffs
2004	5	4	14	0	396	552	Matt Dunigan	Missed playoffs
2005	2	11	7	0	529	443	Tom Higgins	Lost West semifinal to Edmonton
2006	2	10	8	0	477	426	Tom Higgins	Lost West semifinal to Saskatchewan
2007	3	7	10	1	473	527	Tom Higgins	Lost West semifinal to Saskatchewan
2008	1	13	5	0	595	420	John Hufnagel	Won Grey Cup 22-14 over Montreal
2009	2	10	7	1	514	443	John Hufnagel	Lost West final to Saskatchewan
2010	1	13	5	0	626	459	John Hufnagel	Lost West final to Saskatchewan
2011	3	11	7	0	511	476	John Hufnagel	Lost West semifinal to Edmonton
2012	2	12	6	0	535	430	John Hufnagel	Lost Grey Cup 35-22 to Toronto
2013	1	14	4	0	549	413	John Hufnagel	Lost West final to Saskatchewan
2014	1	15	3	0	511	347	John Hufnagel	Won Grey Cup 20-16 over Hamilton
2015	2	14	4	0	478	346	John Hufnagel	Lost West final to Edmonton
2016	1	15	2	1	586	369	Dave Dickenson	Lost Grey Cup to Ottawa

6

THE REGULAR SEASON

HOME GAMES

Played	586
Wins	
Losses	203
Ties	10
Longest home winning streak	27
(Sept. 20, 1992 to Aug. 18, 1995)	
Longest home losing streak	6
(Sept. 29, 1984 to Sept. 2, 1985)	

ROAD GAMES Played

(1972 to 1977)

Played	586
Wins	262
Losses	314
Ties	10
Longest road winning streak	13
(Sept. 3, 1948 to Oct. 31, 1949)	
Longest road losing streak	12
(Sept. 10, 1955 to Oct. 6, 1956)	
NA	40
Most consecutive seasons with a winning record:	12

TOTAL GAMES

Played:	1,172
Wins:	635
Losses:	517
Ties:	20

,				,		
	ecutive 2000)	seasons	with	a winni	ing record	d:
		seasons	with	a losino	a record:	

Most consecutive seasons in the playoffs:13 (1989 to 2001) Most consecutive seasons out of the playoffs: 6 (1972 to 1977)

TEAM FINISHES

FIRST 1946, 1948, 1949, 1965, 1967, 1971, 1990, 1992, 1993, 1994, 1995, 1996, 1998, 2000, 2008, 2010, 2013, 2014,

SECOND 1947, 1962, 1963, 1964, 1968, 1969, 1978, 1979, 1989, 1991, 1997, 1999, 2001, 2005, 2006, 2009, 2012, 2015 THIRD 1952, 1957, 1960, 1961, 1970, 1980, 1982, 1987, 2007, 2011 FOURTH 1950, 1951, 1953, 1954, 1958, 1959, 1966, 1972, 1973, 1975, 1983, 1986, 1988

> 4-5 4-5

3-6

5-4

8-1

7-2

5-4

7-2

8-1 7-2

8-1

9-0 51-12

> 1963 4-3-1

6-2-1 54-34-2

5-3-1

FIFTH 1955, 1956, 1974, 1976, 1977, 1981, 1984, 1985, 2002, 2003, 2004

HOME GAME RECORD

19	45	0-0	1964	6-2	1983	4-4	2002
19	46	3-1	1965	7-1	1984	4-4	2003
19	47	3-1	1966	3-4-1	1985	2-6	2004
19	48	6-0	1967	7-1	1986	6-3	2005
19	49	6-1	1968	5-3	1987	5-4	2006
		18-3	1969	4-4	1988	4-5	2007
19	50	3-4	4	16-31-3	1989	5-4	2008
19	51	3-4	1970	6-2		47-37	2009
19	52	2-6	1971	6-2	1990	7-2	
19	53	1-6-1	1972	5-3	1991	7-2	2010
19	54	6-2	1973	5-3	1992	8-1	2011
19	55	3-5	1974	4-4	1993	9-0	2012
19	56	3-5	1975	4-4	1994	9-0	2013
19	57	5-3	1976	1-5-2	1995	8-1	2014
19	58	4-3-1	1977	3-5	1996	8-1	2015
19	59	4-4	1978	6-1-1	1997	8-1	2016
_		34-42-2	1979	6-2	1998	6-3	
19		4-4		16-31-3	1999	7-2	
19		1-7	1980	7-1		77-13	
	62	3-4-1	1981	5-3	2000	8-1	
19	63	6-1-1	1982	5-3	2001	4-5	

AWAY GAME RECORD

1982 4-3-1

1945*		1964	6-2	1983	4-4	2002	2-7-0-2
1946	2-2	1965	5-3	1984	2-6	2003	1-8
1947	1-3	1966	3-5	1985	1-7	2004	1-8
1948	6-0	1967	5-3	1986	5-4	2005	6-3
1949	7-0	1968	5-3	1987	5-4	2006	2-7
	16-5	1969	5-3	1988	2-7	2007	2-7
1950	1-6	4	7-30-3	1989	5-4	2008	6-3
1951	1-6	1970	3-5		31-52-1	2009	4-5
1952	5-3	1971	3-4-1	1990	4-4-1	32	-57-1-3
1953	2-6	1972	1-7	1991	4-5	2010	6-3
1954	2-6	1973	1-7	1992	5-4	2011	6-3
1955	1-7	1974	2-6	1993	6-3	2012	5-4
1956	1-7	1975	2-6	1994	6-3	2013	6-3
1957	1-7	1976	1-7	1995	7-2	2014	8-1
1958	2-6	1977	1-7	1996	5-4	2015	6-3
1959	4-4	1978	3-3-2	1997	2-7	2016	6-2-1
	20-58	1979	6-2	1998	6-3		43-19-1
1960	2-4-2	2	3-54-3	1999	5-4		
1961	6-2	1980	2-6	5	0-39-1		
1962	6-2	1981	1-7	2000	4-4-1		

ATTENDANCE

~ ~ ~ ~ ~	., 100, 10	t flori					
YEAR	CAP.	TOTAL	AVG.	YEAR	CAP.	TOTAL	AVG.
1966	19,536	155,363	19,420	1988	38,205	197,775	21,975
1967	19,536	168,689	21,086	1989	38,205	198,003	22,003
1968	23,680	158,712	19,834	1990	38,205	222,256	24,725
1969	23,680	162,068	20,259	1991	38,205	218,279	24,253
1970	23,680	169,240	21,155	1992	38,205	229,230	25,470
1971	23,680	185,166	23,146	1993	38,205	228,031	25,336
1972	23,680	168,915	21,114	1994	37,317	226,220	25,135
1973	27,188	184,249	23,031	1995	37,317	240,836	26,760
1974	27,188	173,969	21,746	1996	37,317	212,483	23,609
1975	27,188	201,732	25,217	1997	37,317	250,633	27,848
1976	27,188	196,266	24,533	1998	37,317	270,362	30,040
1977	27,188	202,570	25,321	1999	37,317	284,771	31,641
1978	27,188	212,750	26,594	2000	35,967	323,762	35,973
1979	34,828	252,781	32,525	2001	35,967	301,940	33,584
1980	34,828	259,632	32,454	2002	35,967	293,766	32,640
1981	34,828	252,781	31,598	2003	36,251	289,605	32,178
1982	34,828	244,240	30,530	2004	35,651	273,608	30,401
1983	34,828	205,473	25,684	2005	35,652	279,403	31,045
1984	34,828	178,656	22,332	2006	35,650	276,944	30,772
1985	34,828	118,991	14,878	2007	35,650	281,214	31,246
1986	34,828	245,573	27,286	2008	35,650	292,755	32,528
1987	38,205	217,848	24,205	2009	35,650	328,516	36,501*

YEAR	CAP.	TOTAL	AVG.
2010	35,650	276,336	30,704
2011	35,650	275,475	30,608
2012	35,650	258,096	28,677
2013	35,542	263,271	29,263
2014	35,400	266,035	29,559
2015	35,400	273,114	30,346
2016	35,400	247,268	27,474

2001 4-5-0-1

*Due to additional seating added for the 98th Grey Cup, four home games exceeded regular capacity. Note: 1986-present, nine home games;

1966-1985, eight home games

LARGEST REGULAR-SEASON CROWD

45,010 - Oct. 29, 2000 vs Mtl.

LARGEST PLAYOFF CROWD 35,650 - Nov. 15, 2008 vs BC

LARGEST GREY CUP CROWD 50,035 - Nov. 28, 1993 - Edm. vs Wpg.

LARGEST 2016 CROWD 31,440 - Sept. 5 vs Edm.

RIVALRIES

		ALL-TIME	RECORD				
BC LIONS		GP	W	L	T	F	Α
	HOME	95	59	34	2	2,410	1,984
18 × 5	ROAD	94	44	47	3	2,225	2,137
	TOTAL	189	103	81	5	4,635	4,121
EDMONTO	V	GP	W	L	T	F	Α
	HOME	112	53	57	2	2,561	2,364
	ROAD	111	42	68	1	2,248	2,841
	TOTAL	223	95	125	3	4,809	5,205
SASKATCH	EWAN	GP	W	L	T	F	Α
	HOME	113	74	34	5	2,943	2,068
	ROAD	112	53	55	4	2,377	2,479
	TOTAL	225	127	89	9	5,320	4,547
WINNIPEG		GP	W	L	T	F	A
	HOME	99	66	33	0	2,462	1,833
\ \ \ \ \ \ \ \ \ \ \ \ \ \ \ \ \ \ \	ROAD	100	43	57	0	1,933	2,387
U U.	TOTAL	199	109	90	0	4,359	4,220
HAMILTON		GP	W	L	Τ	F	Α
GER-CY	HOME	45	36	9	0	1,349	957
	ROAD	46	25	21	0	1,204	1,042
Final .	TOTAL	91	61	30	0	2,553	1,999
TORONTO		GP	W	L	Τ	F	Α
	HOME	45	29	16	0	1,252	1,021
	ROAD	46	19	26	1	1,179	1,113
	TOTAL	91	48	42	1	2,431	2,134
OTTAWA*		GP	W	L	Τ	F	Α
	HOME	32	25	7	0	923	625
	ROAD	33	15	17	1	839	788
* Includes results	TOTAL	65	40	24	1	1,762	1,413

*	Includes	results	against	the	Rough	Riders	and	Renegades
---	----------	---------	---------	-----	-------	--------	-----	-----------

MONTREAL		GP	W	L	T	F	Α
	HOME	37	24	12	1	974	759
	ROAD	37	14	23	0	803	986
	TOTAL	74	38	35	1	1,777	1,745

AMERICAN	AMERICAN TEAMS		W	L	Τ	F	Α
	HOME	8	7	1	0	261	135
	ROAD	7	7	0	0	287	166
~ <u>></u>	TOTAL	15	14	1	0	548	301

YEARLY CATEGORY LEADERS

SCOI	ring							RUS	HING	NG				
YEAR	PLAYER	TD	CON	FG	s	PTS	ľ	YEAR	PLAYER	CAR	YDS	AVG	LG	TD
1946	Bill Wusyk	0	4	8	4	32		1946	Paul Rowe	23	170	7.4	24	1
1947	Bill Wusyk	0	8	4	1	21		1947	Paul Rowe	30	304	10.1	95	1
1948	Paul Rowe	7	0	0	0	35		1948	Paul Rowe	45	381	8.5	64	7
1949	Vern Graham	2	27	7	0	58		1949	Normie Kwong	62	631	10.2	71	3
1950	Royal Copeland	6	0	0 3	0 2	30		1950	Royal Copeland	94	412	4.4	52	5 2
1951 1952	Bob Shaw Bob Shaw	4 9	30 38	8	3	61 110		1951 1952	Stan Kaluznick Johnny Bright	67 144	341 815	5.1 5.6	20 75	2
1952	Pete Thodos	10	4	0	0	54		1952	John Henry Johnson		648	6.0	51	5
1954	Tom Miner	1	33	14	4	84		1954	Howard Waugh	166	1,043	6.2	43	7
1955	Tom Miner	1	28	1	4	40		1955	Lynn Bottoms	85	402	4.7	20	1
1956	Earl Lunsford	8	0	0	0	48		1956	Earl Lunsford	216	1,283	5.9	57	7
1957	Dean Renfro	5	0	0	0	30		1957	Al Valdes	111	553	5.0	42	2
1958	Doug Brown	0	36	4	3	51		1958	Jim Bakhtiar	192	971	5.1	24	4
1959	Doug Brown	0	37	14	4	83		1959	Earl Lunsford	183	1027	5.6	22	10
1960	Doug Brown	0	40*	11*	8	81		1960	Earl Lunsford	214	1,343	6.2	85	13
1961 1962	Earl Lunsford Larry Robinson	10 3	0 35	0 8	0	60 79		1961 1962	Earl Lunsford Earl Lunsford	296 180	1,794*	6.0 5.6	62 64	10 8
1962	Larry Robinson	0	35 45*	15	9	99		1962	Lovell Coleman	237	1,016 1,343*	5.7	51	o 13*
1964	Larry Robinson	0	31	22*	9*	106*		1964	Lovell Coleman	260*	1,629*	6.3	85	10
1965	Larry Robinson	1	36*	15	8	95*		1965	Lovell Coleman	249	1,509	6.1	69	8
1966	Larry Robinson	1	19	13*	13*	77		1966	Jeff Atcheson	55	230	4.1	18	0
1967	Terry Evanshen	17*	0	0	0	102		1967	Lovell Coleman	120	594	4.9	49	3
1968	Larry Robinson	1	45*	12	10	97		1968	Dave Cranmer	140	572	4.1	23	3
1969	Larry Robinson	0	30	18	11	95		1969	Ted Woods	182	739	4.1	30	5
1970	Larry Robinson	0	28	12	10	74		1970	Hugh McKinnis	205*	1,135*	5.5	37	9*
1971	Larry Robinson	1	30	11	12	81		1971	Hugh McKinnis	191	910	4.8	89	6
1972	Larry Robinson	1	32	19	5	100		1972	Jesse Mims	132	728	5.5	52	6
1973 1974	Larry Robinson	0	18 17	19 17	5 3	80 71		1973 1974	Bob Wyatt Willie Burden	94 94	335 541	3.6	25 71	1
1974	Cyril McFall Cyril McFall	0	41*	21	7	111		1974	Willie Burden	332*	1,896*	5.8 5.7*	40	10
1976	Cyril McFall	0	26	29	11	124		1976	Willie Burden	181	962	5.3	35	7
1977	Cyril McFall	0	11	30	8	109		1977	Willie Burden	220	1,032	4.7	47	3
1978	Cyril McFall	0	36	37*	16	163		1978	James Sykes	204	1,020	5.0	31	13*
1979	J.T. Hay	0	38	21	14	115		1979	James Sykes	151	703	4.7	38	5
1980	J.T. Hay	0	28	22	6	100		1980	James Sykes	222	1,263*	5.7	75	10
1981	J.T. Hay	0	22	36	11	141		1981	James Sykes	240	1,107*	4.6	68	6
1982	J.T. Hay	0	37	29	7	131		1982	James Sykes	193	1,046	5.4	84	11
1983	J.T. Hay	0	41	27	12	134		1983	Ray Crouse	124	703	5.7	67	9
1984 1985	J.T. Hay J.T. Hay	0	25 21	33 27	11 18	135 120		1984 1985	Lewis Walker	139 51	732 247	5.3 4.8	87 39	2
1986	J.T. Hay	0	47	40*	14	181		1986	Larry Mason Gary Allen	205*	1,153*	5.6	38	4
1987	J.T. Hay	0	42	39	13	172		1987	Gary Allen	165	857	5.2	34	5
1988	Mark McLoughlin	0	17	24	8	97		1988	Tim Petros	161	737	4.6	74	9
1989	Mark McLoughlin	0	43	48	15	202		1989	Lorenzo Graham	136	650	4.8	38	6
1990	Mark McLoughlin	0	56	45	18	209		1990	Tony Cherry	88	391	4.4	28	6
1991	Mark McLoughlin	0	57	46	13	208		1991	Keyvan Jenkins	166	801	4.8	59	10
1992	Mark McLoughlin	0	63	44	13	208*		1992	Doug Flutie	96	669	7.0	44	11
1993	Mark McLoughlin	0	63	47	11	215*		1993	Keyvan Jenkins	96	435	4.5	26	0
1994	Mark McLoughlin	0	80*	37	8	199		1994	Tony Stewart	208	1,120	5.4	65	14*
1995 1996	Mark McLoughlin Mark McLoughlin	0	63 55	50 54	7	220 220		1995 1996	Tony Stewart Kelvin Anderson	153 240	735 1,068	4.8 4.4	18 49	3 10
1997	Mark McLoughlin	0	50	39	7	174		1997	Kelvin Anderson	246	1.088	4.4	34	9
1998	Mark McLoughlin	0	56	35	15	176		1998	Kelvin Anderson	236	1,325	5.6	44	9
1999	Mark McLoughlin	0	44	48	4	192		1999	Kelvin Anderson	262	1,306	5.0	39	8
2000	Mark McLoughlin	0	63	43	7	199		2000	Kelvin Anderson	203	1,048	5.2	49	6
2001	Mark McLoughlin	0	44	42	10	180		2001	Kelvin Anderson	262	1,383	5.3	46	6
2002	Mark McLoughlin	0	42	34	7	151		2002	Kelvin Anderson	221	1,074	4.9	40	4
2003	Mark McLoughlin	0	19	28	4	107		2003	Saladin McCullough	129	734	5.7	27	3
2004	Charlie Hebert	0	24	19	11	92		2004	Joffrey Reynolds	90	497	5.5	55	2
2005	Sandro DeAngelis	0	54	40	5	179		2005	Joffrey Reynolds	247	1,453	5.9	46	8
2006	Sandro DeAngelis	0	42	56*	4	214*		2006	Joffrey Reynolds	259	1,541	5.9	53 46	9
2007 2008	Sandro DeAngelis Sandro DeAngelis	0	51 61*	30 50*	3 6	144 217*		2007 2008	Joffrey Reynolds Joffrey Reynolds	214 227*	1,231 1,310*	5.8 5.8	50	10
2008	Sandro DeAngelis	0	48	42	2	176		2008	Joffrey Reynolds	235	1,504*	6.4	38	11
2009	Rob Maver	0	70*	37	4	185*		2010	Joffrey Reynolds	217	1,200	5.5	32	8
2011	Rene Paredes	0	48	35	5	158		2011	Jon Cornish	119	863	7.2*	57	9*
2012	Rene Paredes	0	49	40	1	170		2012	Jon Cornish	259*	1,457*	5.6	73	11*
2013	Rene Paredes	0	49*	54*	2	213*		2013	Jon Cornish	258	1,813*	7.0	53	12*
2014	Rene Paredes	0	53*	33	2	155		2014	Jon Cornish	139	1,082*	7.8*	79	5
2015	Rene Paredes	0	26	41	7	156		2015	Jon Cornish	115	622	5.4	26	4
2016	Rene Paredes	0	30	56	5	203		2016	Jerome Messam	206*	1,198*	5.8	53	11*

	REC	EIVING					
	YEAR	PLAYER	REC	YDS	AVG	LG	TD
	1946	Hal Harrison	4	75	18.8	33	0
	1947	Hal Harrison	4	68	17.0	25	0
	1948	Woody Strode	25	544	21.8	75	5
	1949	Sugarfoot Anderson	30	539	18.0	50	5
	1950	Sugarfoot Anderson	46	673	14.6	28	3
)	1951 1952	Bob Shaw Bob Shaw	61 51	980	16.1 21.4	54	4 9
	1952	Pete Thodos	58	1,094 795	13.7	83 84	7
ı	1954	Rupe Andrews	32	904	28.2	95	5
	1955	Willie Roberts	59	1,091	18.4	76	5
	1956	Doug (Baz) Nagle	22	345	15.6	51	0
	1957	Jack Gotta	39	652	16.7	47	2
•	1958	Chuck Holloway	56	973	17.3	90	5
:	1959	Ernie Warlick	53	909	17.1	43	4
	1960	Gene Filipski	47	875	18.6	61 31	6 2
)	1961 1962	Ernie Warlick Pete Manning	37 52	486 756	13.1 14.5	52	3
!	1963	Bobby Taylor	74*	1,057	14.2	60	6
	1964	Bobby Taylor	66	917	13.8	50	9
	1965	Herm Harrison	53	826	15.6	43	4
l	1966	Terry Evanshen	67*	1,200*	17.9	109	9
•	1967	Terry Evanshen	96*	1,662*	17.3	63	17*
i	1968	Herm Harrison	67	1,306*	19.5	48	7
	1969 1970	Herm Harrison	68 70*	1,043 1,024	15.3	43 47	4 12
	1970	Herm Harrison Herm Harrison	70*	980	14.6 14.0	47	4
i	1972	Gerry Shaw	65	1,002	15.4	70	12*
	1973	Tom Forzani	62	731	11.8	46	4
	1974	Rudy Linterman	64*	951	14.9	62	1
	1975	Tom Forzani	55	971	17.7	49	9
	1976	Tom Forzani	57	901	15.8	56	9
	1977	Tom Forzani Willie Armstead	51	894	17.5	74	5
	1978 1979	Willie Armstead Willie Armstead	39 48	881 968	22.6	101 105	9 8
	1980	Tom Forzani	50	792	15.8	86	5
	1981	John Holland	56	1,017	18.2	81	4
	1982	Willie Armstead	61	1,081	17.7	74	5
	1983	Willie Armstead	46	750	16.3	50	7
	1984	Tommy Scott	48	689	14.4	40	3
	1985	Emanuel Tolbert	67	1,124	16.8	70	6
	1986 1987	Ray Alexander Larry Willis	88 74	1,590 1,477	18.1 20.0	59 86	10 10
	1988	Larry Willis	73	1,328	18.2	72	9
	1989	Larry Willis	73	1,451	19.9	80	10
	1990	Allen Pitts	65	1,172	18.0	67	6
	1991	Allen Pitts	118*	1,764*	14.9	87	15*
	1992	Allen Pitts	103*	1,591*	15.4	53	13
	1993	David Sapunjis	103*	1,484*	14.4	75	15*
	1994 1995	Allen Pitts David Sapunjis	126* 111	2,036** 1,655	16.2 14.9	54 48	21* 12
	1996	Allen Pitts	86	1,309	15.2	41	11
	1997	Vince Danielsen	91	1,174	12.9	52	6
	1998	Allen Pitts	96	1,372	14.3	62	11
	1999	Allen Pitts	97*	1,449*	14.9	63	10
	2000	Travis Moore	71	1,431	20.2	71	15
	2001	Travis Moore	76	1,298 1,108	17.1	64	6
	2002 2003	Travis Moore Darnell McDonald	70 67	1,002	15.8 15.0	80 47	10 4
	2004	Nik Lewis	72	1,045	14.5	42	8
	2005	Nik Lewis	80	1,379	17.2	46	9
	2006	Nik Lewis	77	1,114	14.5	50	5
	2007	Jeremaine Copeland	67	1,110	16.6	84	10*
	2008	Ken-Yon Rambo	100	1,473*	14.7	81	8
	2009	Jeremaine Copeland	81	1,235	15.2	57 74	12*
	2010 2011	Nik Lewis Nik Lewis	90 93	1,262 1,209	14.0 13.0	74 62	9 5
	2012	Nik Lewis	100*	1,241	12.4	52	10
	2013	Marquay McDaniel	76	1,047	13.8	63	8
	2014	Marquay McDaniel	54	792	14.7	43	4
	2015	Eric Rogers	87	1,448*	16.6	49	10*
	2016	Marquay McDaniel	83	1 074	12.9	53	4

DAG	CINC					
YEAR	SING PLAYER	ATT	0014	VDC	PCT	LC TO INT
1946	Pat Cassidy	ATT 40	COM 9	YDS 153	22.5	20 0 2
1947	Del Wardein	42	12	157	28.6	30 0 3
1948	Keith Spaith	151	75	1,246	49.7	42 13 10
1949 1950	Keith Spaith Keith Spaith	206 263	89 124	1,643 1,920	43.2 47.1	73 14 19 55 6 13
1951	Keith Spaith	216	116	1,749	53.7	50 8 18
1952	Dave Anderson	143	64	1,350	44.8	90 17 12
1953	Frankie Albert	225	104	1,568	46.2	84 12 16
1954 1955	Eddie LeBaron	251 279	116	1,815	46.2	79 8 24
1956	Don Klosterman Don Klosterman	177	154 97	2,405 1,398	55.2 54.8	104 13 20 62 5 15
1957	Nobby Wirkowski	181	94	1,736	51.9	82 9 10
1958	Nobby Wirkowski	269	149	2,300	55.4	90 13 12
1959	Joe Kapp	328 337	196	2,990	59.8	85 21 14
1960 1961	Joe Kapp Eagle Day	201	182 106	3,060 1,800	54.0 52.7	80 17 18 100 10 10
1962	Eagle Day	262	156	2,494	59.5	85 15 8
1963	Eagle Day	374	228	3,126	60.9	61 13 10
1964	Eagle Day	285	177	2,197	62.1	46 11 14
1965 1966	Eagle Day Peter Liske	215 283	124 146	1,892 2,177	57.6 51.5	90 12 8 63 14 15
1967	Peter Liske	508*	303*	4.479*	59.6*	
1968	Peter Liske	438*	271*	4,333*	61.9*	73 31* 28
1969	Jerry Keeling	411*	229*	3,179	55.7	70 20 28
1970 1971	Jerry Keeling Jerry Keeling	327 279	161 161	2,247 2,038	49.2 58.4	59 18* 21 58 8 17
1971	Jerry Keeling	292	157	2,451	53.7	73 18 27
1973	Peter Liske	409	226	2,861	55.2	53 12 21
1974	Peter Liske	333	199	2,891	59.8	97 9 12
1975 1976	Joe Pisarcik	320 156	181 86	2,252	56.5	52 18 15 78 13 9
1976	John Hufnagel John Hufnagel	330	183	1,327 2,276	55.1 55.4	60 9 13
1978	John Hufnagel	315	169	2,663	53.6	82 13 13
1979	Ken Johnson	312	176	2,344	56.4	105 19 8
1980 1981	Ken Johnson Ken Johnson	389 319	218 190	3,019	56.1 59.6	95 22 16 81 13 10
1982	Gerry Dattilio	387	194	2,429 2,788	50.1	68 11 22
1983	Bernard Quarles	323	179	2,841	55.4	57 17 19
1984	Greg Vavra	324	161	1,901	50.3	41 10 16
1985 1986	Joe Barnes Rick Johnson	362 604*	212 302	2,864 4,379*	58.6 50.0	67 11 19 59 31* 27
1987	Rick Worman	356	179	3,021	50.3	86 16 19
1988	Rick Worman	302	151	2,441	50.0	86 16 13
1989	Danny Barrett	333	160	2,608	47.4	80 16 13
1990 1991	Danny Barrett Danny Barrett	295 438	155 249	2,677 3,453	52.5 56.8	67 19 13 83 19 5
1992	Doug Flutie	688	396	5,945	57.6	81 32 30
1993	Doug Flutie	703	416	6,092	59.2	75 44* 17
1994	Doug Flutie	659	403	5,726	61.2	106 48** 1
1995 1996	Jeff Garcia Jeff Garcia	364 537	230 315	3,358 4,225	63.2 58.6	60 25 7 104 25 16
1997	Jeff Garcia	566	354	4,573	62.5	52 33 14
1998	Jeff Garcia	554	349	4,276	62.8	62 28 15
1999	Dave Dickenson	343	219	3,048	63.8	76 16 10
2000 2001	Dave Dickenson Marcus Crandell	493 386	317 239	4,636 3,407	64.3* 61.9	71 36* 6 72 14 11
2002	Marcus Crandell	516	268	4,072	51.9	80 26 20
2003	Marcus Crandell	291	147	2,019	50.5	65 10 13
2004	Marcus Crandell	372	211	2,389	56.7	70 7 16
2005 2006	Henry Burris Henry Burris	435 537	265 305	4,290 4,453	60.9 56.8	70 23 12 74 23* 18
2007	Henry Burris	471	285	4,279	60.5	85 34* 14
2008	Henry Burris	591	381	5,094	64.5	85 39 14
2009	Henry Burris	571	339	4,831	59.0	62 22 16
2010 2011	Henry Burris Henry Burris	559 442	370 281	4,945 3,687	66.2 63.6	100* 38* 20 81 20 12
2011	Kevin Glenn	442	325	4,220	66.7	57 25 16
2013	Kevin Glenn	335	223	2,710	66.6	52 18 7
2014	Bo Levi Mitchell	417	264	3,389	63.3	102*22 8
2015 2016	Bo Levi Mitchell Bo Levi Mitchell	555 606	364 412	4,551 5,385	65.6 68.0	63 26 13 76 32* 8
2010	DO LOVE WITCHOLD	000	-114	0,000	00.0	10 02 0

2016

Marquay McDaniel

83 1,074 12.9

53 4

PUNTING YEAR PLAYER NO YDS AVG LG SIN George Alexander 1946 2.406 40.1 60 90 0 1947 Del Wardein 1,581 35 45.2 1948 Keith Spaith 109 4,636 42.5 80 15 1949 Keith Spaith 99 4.072 411 75 8 Keith Spaith 1950 109 4.519 41.5 74 8 1951 Keith Spaith 77 2.899 37.7 0 1952 Keith Spaith 95 3 622 38 1 70 8 1953 Keith Spaith 102 3.946 38.7 65 1 1954 Eddie LeBaron 109 4.264 39.1 80 5 4.280 42.8 83 8 1955 Bob Meyers 100 1956 Joe Pagliei 64 2.415 37.7 58 4 1957 9 Ted Duncan 119 5,008 42.1 72 1958 Ted Duncan 148 6,180 41.7 66 4 1959 2,735 Joe Kann 69 39.6 R٨ 1 1960 Ron Morris 98 3,982 40.6 73 5 1961 Eagle Day 54 2,191 40.5 64 1 97 5 1962 Walt Weaver 3.739 38.5 71 1963 Jim Furlong 125 5,233 41.8 87 7 1964 Jim Furlong 125* 5,110* 40.8 86 6 1965 Jim Furlong 137* 5.578 40.7 68 7 1966 Larry Robinson 56 2.046 58 0 36.5 1967 Jim Furlong 3,741 8 445 87 1968 Ron Stewart 84 3,551 42.3 75 3 1969 Dave Cranmer 45 1.714 38.1 63 1 1970 Ron Stewart 40.7 0 131 5,336 63 1971 Bill Van Burkleo 140 5,855 41.8 61 7 1972 Don Moulton 120 4,745 71 39.5 1 1973 Don Moulton 3.075 38.0 2 81 61 1974 Paul McKay 3,332 81 41.1 58 1 7* 1975 Gerald Kunyk 101 4,636 45.9 76 Cyril McFall 1976 2 89 3.687 41.4 65 1977 Bill Palmer 40.3 0 128 5,152 61 1978 Cyril McFall 128 5,769 45.1 95 6 1979 Mike McTague 146 6.331* 43 4 81 11 1980 Mike McTaque 125 5.485 43.9 73 11 1981 Mike McTague 120 5.171 43.1 74 5 4 1982 Mike McTague 148* 6,316 42 7 67 1983 Mike McTaque 112 5.371 48.0 89 13* 1984 Mike McTague 153 6.796 44 4 92 11 J.T. Hay 1985 163 6,682 41.0 77 5 1986 Glenn Harper 156 6.487 41.6 83 5 1987 Glenn Harper 140 5,986 42.8 69 3 1988 Glenn Harper 165 6,684 40.5 81 4 1989 Brent Matich 144 6,116 42 5 72 7 1990 Brent Matich 133 5,728 43.1 71 5 1991 Brent Matich 120 5,124 42.7 69 6 1992 Tony Martino 111 4,347 39.2 82 7 1993 Tony Martino 121 4,939 40.8 76 2 1994 Tony Martino 104 4,432 42.6 75 5 1995 Tony Martino 108 4,531 42 N 72 7 1996 Tony Martino 120 5.221 43.5 73 6 1997 Tony Martino 121 5,396 44.6 79 7 1998 Tony Martino 113 5,451 48 2* 81 9 1999 Tony Martino 65 2.783 42.8 78 3 2000 Tony Martino 138 5.952 431 74 7 2001 Duncan O'Mahony 122 5,169 42 4 63 2 Duncan O'Mahony 126 5,732 45.5 68 5 2002 2003 Duncan O'Mahony 6,290 84 5 152 41.4 2004 Charlie Hebert 44.2 89 8 3,584 2005 Burke Dales 115 5,094 44.3 86 4 2006 Burke Dales 45.0 5 109 4,902 74 2007 Burke Dales 72 3,218 44.7 4 2008 Burke Dales 110 5,076 46.1 68 6 46.0 10* 2009 Burke Dales 122* 5,609* 71 2010 Burke Dales 118 5.371 45.5* 68 5 2011 Burke Dales 111 5.243 47.2* 82 11* 2012 Rob Mayer 43 2 85 5 4.839 2013 Rob Mayer 124 5.661 45.7 62 7 2014 Rob Mayer 123 5.588 45.4 88 8 Rob Maver 45.7 83 10* 2015 134 6.118* 2016 Rob Maver 46.9 99 4.641 67 5

PUNT RETURNS

PUN	I KE I UKND					
YEAR	PLAYER	NO	YDS	AVG	LG	TD
1951	David West	32	345	10.8	-	0
1952	Gerry Duguid	41	224	5.4	_	8
1953	John Henry Johnson	47	386	8.2	25	0
1954	Glen Christian	39	415	10.6	93	1
1955	Doug (Baz) Nagle	56	414	7.3	22	0
1956	Doug (Baz) Nagle	25	210	8.4	17	0
1957	Lynn Bottoms	56	330	5.9	16	0
1958	Lynn Bottoms	70	507	7.2	21	0
1959	Lynn Bottoms	79	441	5.5	17	0
1960	Clare Exelby	39	225	5.7	22	0
1961	Harvey Wylie	57	387	6.7	39	0
1962	Harvey Wylie	53	329	6.2	25	0
1963	Doug Elmore	25	227	9.0*	22	0
1964	Jesse Branch	29	306	10.5*	105	1
1965	Dick Dupuis	65	386	5.9	16	0
1966	Dick Dupuis	69	380	5.5	17	0
1967	Dick Dupuis	42	335	8.0	25	0
1968	Rudy Linterman	112*	668*	6.0	30	0
1969	Jim Silye	89*	566*	6.4	22	0
1970	Jim Silye	120**	729	6.1	22	0
1971	Al Rankin	62	391	6.3	19	0
1972	John Senst	71	353	5.0	19	0
1973	John Senst	56	275	4.9	13	0
1974	Jim Silye	46	326	7.1	20	0
1975	Dennis Meyer	31	246	7.9	24	0
1976	Dennis Meyer	65	639	9.8	61	0
1977	Tom Forzani	50	406	8.1	35	0
1978	Kelvin Kirk	36	367	10.2	31	0
1979	Tom Forzani	55	544	9.9	59	0
1980	James Sykes	18	217	12.1	33	0
1981	Lepoleon Ingram	57	488	8.6	95	1
1982	Harry Kruger	47	306	6.5	23	0
1983	Richie Hall	50	561	11.2	74	1
1984	Mel Jenkins	41	349	8.5	43	0
1985	Richie Hall	54	442	8.2	43	0
1986	Gary Allen	61	768*	12.6	72	0
1987	Richie Hall	64	738*	11.5	54	0
1988	Shaun Faulkner	38	439	11.6	49	0
1989	David McCrary	35	348	9.9	36	0
1990	Derrick Crawford	56	796	14.2*	82	3*
1991	Pee Wee Smith	48	713	14.9*	87	2
1992	Pee Wee Smith	81	615	7.6	69	0
1993	Derrick Crawford	65	589	9.1*	70	1*
1994	Marvin Coleman	42	479	11.4	68	1
1995	Marvin Coleman	69	793	11.5	83	1
1996	Marvin Coleman	62	714	11.5	55	0
1997 1998	Marvin Coleman Marvin Coleman	56 64	481 635	8.6 9.9	39 28	0
	Marvin Coleman				26 81	2
1999 2000	Marvin Coleman	65 95*	647 946*	10.0 10.0	71	1
2000	Antonio Warren	95 74	764	10.0	32	0
2001	Antonio Warren	27	265	9.8	32 45	0
2002	Wane McGarity	52	663	12.8	70	2
2003	Nik Lewis	31	385	12.4	41	0
2004	Ken-Yon Rambo	26	329	12.4	36	0
2005	Markus Howell	35	384	11.0	57	0
	Markus Howell					1*
2007 2008	Markus Howell	79 67	746 591	9.4 8.8	96 55	0
			315		31	
2009	Titus Ryan Deon Murphy	42 84		7.5 6.4	24	0
2010	Larry Taylor	67	533		48	0
2011 2012	Larry Taylor	67 44	538 484	8.0 11.0	48 64	0
2012	Larry Taylor	44 82*	615*	7.5	70	0
2013	Jock Sanders	62 48	506	10.5	70 52	0
2014	Jock Sanders Tim Brown	48 64	559	8.7	35	0
2016	Roy Finch	71	993	14.0	35 85	1
2010	noy i mon	7.1	555	14.0	UU	

KICKUEE DETI IDNIS

YEAR PLAYER NO YDS AVG LG TD 1951 David West 7 230 32.8 90 1 1952 Pete Thodos 32 816 25.5 104 0 1953 John Henry Johnson 20 578 28.9 105 1 1954 Eddie Macon 10 302 30.2 85 1 1955 Peter Muir 15 385 25.6 50 0 1957 Harvey Wylie 20 559 28.0 50 0 1958 Harvey Wylie 20 670* 33.5 10 1 1960 Harvey Wylie 20 670* 33.5 110 1 1960 Harvey Wylie 28 876* 31.2 102 1 1961 Harvey Wylie 28 876* 31.2 102 1 1962 Harvey Wylie 28 876* 31.2 10	KICK	OFF RETURN	15				
1951	YEAR	PLAYER	NO	YDS	AVG	LG	TD
1953	1951	David West	7	230			1
1954 Eddie Macon 10 302 30.2 85 1 1955 Peter Muir 15 385 25.6 50 0 1956 Doug (Baz) Nagle 17 400 23.5 37 0 1957 Harvey Wylie 20 559 28.0 50 0 1958 Harvey Wylie 19 537 28.2 105 1 1960 Harvey Wylie 20 670* 33.5 110 1 1961 Harvey Wylie 28 876* 31.2 102 1 1963 Jim Dillard 15 338 22.5 65 0 1963 Jim Dillard 15 338 22.5 65 0 1964 Lovell Coleman 18 545 30.2 105 1 1965 Ted Woods 21 586 27.9 47 0 1966 Willie Ross 7 181 25.8 31<							
1955 Peter Muir 15 385 25.6 50 0 1956 Doug (Baz) Nagle 17 400 23.5 37 0 1957 Harvey Wylie 20 559 28.0 50 0 1958 Harvey Wylie 15 428 28.5 95 1 1959 Harvey Wylie 20 670* 33.5 110 1 1960 Harvey Wylie 21 662* 29.6 104 1 1961 Harvey Wylie 28 876* 31.2 102 1 1962 Harvey Wylie 28 876* 31.2 102 1 1962 Harvey Wylie 28 876* 31.2 102 1 1962 Harvey Wylie 28 876* 31.2 102 1 1964 Lovell Coleman 18 545 30.2 105 1 1966 Millie Ross 7 181 25.8		,					
1956 Doug (Baz) Nagle 17 400 23.5 37 0 1957 Harvey Wylie 20 559 28.0 50 0 1958 Harvey Wylie 15 428 28.5 95 1 1959 Harvey Wylie 19 537 28.2 105 1 1960 Harvey Wylie 20 670 33.5 110 1 1961 Harvey Wylie 21 622 29.6 104 1 1962 Harvey Wylie 28 876 31.2 102 1 1963 Jim Dillard 15 338 22.5 65 0 1964 Lovell Coleman 18 545 30.2 105 1 1965 Ted Woods 21 586 27.9 47 0 1966 Willie Ross 7 181 25.8 31 0 1967 Ben Woodson 13 268 20.6 30 0 1968 Ted Woods 15 361 24.1 53 0 1969 Rudy Linterman 19 505 26.6 35 0 1970 Leo Taylor 9 247 27.4 37 0 1971 Jesse Mims 8 215 26.9 35 0 1972 Jesse Mims 12 304 25.3 31 0 1974 Rudy Linterman 19 417 21.9 43 0 1975 Larry Cates 26 748 28.8 67 0 1976 Larry Cates 32 901 28.2 73 0 1977 Al Burleson 12 299 24.9 42 0 1978 James Sykes 20 496 24.8 36 0 1981 James Sykes 20 496 24.8 36 0 1981 James Sykes 25 594 23.8 45 0 1982 Jerry Parrish 18 403 22.4 37 0 1984 Mel Jenkins 15 312 20.8 42 0 1985 Ron Hopkins 30 633 21.1 93 0 1986 Ron Hopkins 30 633 21.1 93 0 1987 Ron Hopkins 30 633 21.1 93 0 1988 Ron Hopkins 50 1,287 25.7 96 1 1990 Ron Hopkins 50 1,287 25.7 96 0 1991 Pee Wee Smith 29 700 24.1 89 1 1992 Pee Wee Smith 29 700 24.1 89 1 1993 Brian Wiggins 24 510 21.3 46 0 1994 Brian Wiggins 24 510 21.3 46 0 1995 Marvin Coleman 42 1,039 24.7 51 0 1996 Marvin Coleman 42 1,039 24.7 51 0 1900 Marvin Coleman 43 1,115 25.9 50 0 2000 Marvin Coleman 45 50.0 50.0 2001 Antonio Warren 58 1501 25.9 50 0							
1957 Harvey Wylie 20 559 28.0 50 0 1958 Harvey Wylie 15 428 28.5 95 1 1959 Harvey Wylie 19 537 28.2 105 1 1960 Harvey Wylie 20 670* 33.5 110 1 1961 Harvey Wylie 28 876* 31.2 102 1 1962 Harvey Wylie 28 876* 31.2 102 1 1963 Jim Dillard 15 338 22.5 65 50 0 1964 Lovell Coleman 18 545 30.2 105 1 1965 Ted Woods 21 586 27.9 47 0 1966 Willie Ross 7 181 25.8 31 0 1967 Ben Woods 15 361 24.1 53 0 1967 Ben Woods 15 361 24.1							
1958 Harvey Wylie 15 428 28.5 95 1 1959 Harvey Wylie 19 537 28.2 105 1 1960 Harvey Wylie 20 670* 33.5 110 1 1961 Harvey Wylie 28 876* 31.2 102 1 1962 Harvey Wylie 28 876* 31.2 102 1 1963 Jim Dillard 15 338 22.5 65 0 1964 Lovell Coleman 18 545 30.2 105 1 1966 Ted Woods 21 586 27.9 47 0 1967 Ben Woodson 13 268 20.6 30 0 1968 Ted Woods 15 361 24.1 53 0 1968 Ted Woods 15 361 24.1 53 0 1968 Ted Wyl Linterman 19 505 26.6 3							
1959 Harvey Wylie 19 537 28.2 105 1 1960 Harvey Wylie 20 670* 33.5 110 1 1961 Harvey Wylie 28 876* 31.2 102 1 1962 Harvey Wylie 28 876* 31.2 102 1 1963 Jim Dillard 15 338 22.5 65 0 1964 Lovell Coleman 18 545 30.2 105 1 1965 Ted Woods 21 586 27.9 47 0 1966 Willie Ross 7 181 25.8 31 0 1967 Ben Woodson 15 361 24.1 53 0 1968 Ted Woods 15 361 24.1 53 0 1970 Leo Taylor 9 247 27.4 37 0 1971 Jesse Mims 8 215 26.9 35							
1961 Harvey Wylle 21 622* 29.6 104 1 1962 Harvey Wylle 28 876* 31.2 102 1 1963 Jim Dillard 15 338 22.5 65 0 1964 Lovell Coleman 18 545 30.2 105 1 1965 Ted Woods 21 586 27.9 47 0 1966 Willie Ross 7 181 25.8 31 0 1967 Ben Woodson 13 268 20.6 30 0 1968 Ted Woods 15 361 24.1 53 0 1969 Rudy Linterman 19 505 26.6 35 0 1970 Leo Taylor 9 247 27.4 37 0 1971 Jesse Mims 8 215 26.9 35 0 1971 Jesse Mims 12 304 25.3 31	1959		19			105	1
1962 Harvey Wylie 28 876* 31.2 102 1 1963 Jim Dillard 15 338 22.5 65 0 1964 Lovell Coleman 18 545 30.2 105 1 1965 Ted Woods 21 586 27.9 47 0 1966 Willie Ross 7 181 25.8 31 0 1967 Ben Woodson 13 366 20.6 30 0 1968 Ted Woods 15 361 24.1 53 0 1969 Rudy Linterman 19 505 26.6 35 0 1970 Leo Taylor 9 247 27.4 37 0 1971 Jesse Mims 8 215 26.9 35 0 1971 Jesse Mims 12 204 22.4 33 0 1971 Jesse Mims 12 269 22.4 42 0 <td>1960</td> <td>Harvey Wylie</td> <td>20</td> <td>670*</td> <td>33.5</td> <td>110</td> <td>1</td>	1960	Harvey Wylie	20	670*	33.5	110	1
1963 Jim Dillard 15 338 22.5 65 0 1964 Lovell Coleman 18 545 30.2 105 1 1965 Ted Woods 21 586 27.9 47 0 1967 Ben Woodson 13 268 20.6 30 0 1968 Ted Woods 15 361 24.1 53 0 1968 Red Woods 15 361 24.1 53 0 1970 Leo Taylor 9 247 27.4 37 0 1971 Jesse Mims 8 215 26.9 35 0 1971 Jesse Mims 12 2304 25.3 31 0 1972 Jesse Mims 12 269 22.4 42 0 1972 Jesse Mims 12 269 22.4 42 0 1972 Jesse Mims 12 269 22.4 42 0							
1964 Lovell Coleman 18 545 30.2 105 1 1965 Ted Woods 21 586 27.9 47 0 1966 Willie Ross 7 181 25.8 31 0 1967 Ben Woodson 13 268 20.6 30 0 1968 Ted Woods 15 361 24.1 53 0 1969 Rudy Linterman 19 505 26.6 35 0 1970 Leo Taylor 9 247 27.4 37 0 1971 Jesse Mims 8 215 26.9 35 0 1971 Jesse Mims 12 304 25.3 31 0 1973 Rudy Linterman 19 417 21.9 43 0 1973 Rudy Linterman 12 269 22.4 42 0 1975 Larry Cates 32 901 28.2 73							
1965 Ted Woods 21 586 27.9 47 0 1966 Willie Ross 7 181 25.8 31 0 1967 Ben Woodson 13 268 20.6 30 0 1968 Ted Woods 15 361 24.1 53 0 1969 Rudy Linterman 19 505 26.6 35 0 1970 Leo Taylor 9 247 27.4 37 0 1971 Jesse Mims 8 215 26.9 35 0 1972 Jesse Mims 12 304 25.3 31 0 1973 Rudy Linterman 19 417 21.9 43 0 1974 Rudy Linterman 12 29.0 22.4 42 0 1974 Rudy Linterman 12 29.9 22.4 42 0 1974 Rudy Linterman 12 29.9 22.4 42							
1966 Willie Ross 7 181 25.8 31 0 1967 Ben Woodson 13 268 20.6 30 0 1968 Ted Woods 15 361 24.1 53 0 1969 Rudy Linterman 19 505 26.6 35 0 1970 Leo Taylor 9 247 27.4 37 0 1971 Jesse Mims 8 215 26.9 35 0 1972 Jesse Mims 12 304 25.3 31 0 1972 Jesse Mims 12 230 25.3 31 0 1973 Rudy Linterman 19 417 21.9 43 0 1974 Rudy Linterman 19 417 21.9 43 0 1975 Larry Cates 26 748 28.8 67 0 1975 Larry Cates 32 901 28.2 73 <							
1967 Ben Woodson 13 268 20.6 30 0 1968 Ted Woods 15 361 24.1 53 0 1969 Rudy Linterman 19 505 26.6 35 0 1970 Leo Taylor 9 247 27.4 37 0 1971 Jesse Milms 8 215 26.9 35 0 1972 Jesse Milms 12 204 25.3 31 0 1973 Rudy Linterman 19 417 21.9 43 0 1974 Rudy Linterman 12 269 22.4 42 0 1975 Larry Cates 26 748 28.8 67 0 1976 Larry Cates 32 2901 28.2 73 0 1977 Al Burleson 12 299 24.9 42 0 1978 James Sykes 20 496 24.8 36							
1968 Ted Woods 15 361 24.1 53 0 1969 Rudy Linterman 19 505 26.6 35 0 1970 Leo Taylor 9 247 27.4 37 0 1971 Jesse Mims 8 215 26.9 35 0 1972 Jesse Mims 8 215 26.9 35 0 1972 Jesse Mims 12 304 25.3 31 0 1973 Rudy Linterman 12 269 22.4 42 0 1974 Rudy Linterman 12 269 22.4 42 0 1975 Larry Cates 26 748 28.8 67 0 1976 Larry Cates 26 748 28.8 67 0 1977 Al Burleson 12 299 24.9 42 0 1977 Kelvin Kirk 10 290 29.0 95 <							
1969 Rudy Linterman 19 505 26.6 35 0 1970 Leo Taylor 9 247 27.4 37 0 1971 Jesse Mims 8 215 26.9 35 0 1972 Jesse Mims 12 304 25.3 31 0 1973 Rudy Linterman 12 269 22.4 42 0 1975 Larry Cates 26 748 28.8 67 0 1976 Larry Cates 32 901 28.2 73 0 1977 Al Burleson 12 299 24.9 42 0 1977 Al Burleson 12 299 24.9 42 0 1978 James Sykes 20 496 24.8 36 0 1979 Kelvin Kirk 10 290 29.0 95 1 1980 James Sykes 25 594 23.8 45						53	
1971 Jesse Mims 8 215 26.9 35 0 1972 Jesse Mims 12 304 25.3 31 0 1973 Rudy Linterman 19 447 21.9 43 0 1974 Rudy Linterman 12 269 22.4 42 0 1975 Larry Cates 32 901 28.2 73 0 1976 Larry Cates 32 901 28.2 73 0 1977 Al Burleson 12 299 24.9 42 0 1978 James Sykes 20 496 24.8 36 0 1979 Kelvin Kirk 10 290 29.0 95 1 1980 James Sykes 30 715 23.8 61 0 1981 James Sykes 25 594 23.8 45 0 1982 Jerry Parrish 18 403 22.4 37	1969		19	505	26.6	35	0
1972 Jesse Mims 12 304 25.3 31 0 1973 Rudy Linterman 19 417 21.9 43 0 1974 Rudy Linterman 12 269 22.4 42 0 1975 Larry Cates 26 748 28.8 67 0 1976 Larry Cates 32 901 28.2 73 0 1977 Al Burleson 12 299 24.9 42 0 1978 James Sykes 20 496 24.8 36 0 1979 Kelvin Kirk 10 290 29.0 95 1 1980 James Sykes 30 715 23.8 61 0 1981 James Sykes 25 594 23.8 45 0 1982 Jerry Parrish 18 403 22.4 37 0 1982 Jerry Parrish 18 403 22.4 37							
1973 Rudy Linterman 19 417 21.9 43 0 1974 Rudy Linterman 12 269 22.4 42 0 1975 Larry Cates 26 748 28.8 67 0 1976 Larry Cates 32 901 28.2 73 0 1977 Al Burleson 12 299 24.9 42 0 1978 James Sykes 20 496 24.8 36 0 1979 Kelvin Kirk 10 290 29.0 95 1 1980 James Sykes 25 594 23.8 45 0 1981 James Sykes 25 594 23.8 45 0 1981 James Sykes 25 594 23.8 45 0 1982 Jerry Parrish 18 403 22.4 37 0 1982 Jerry Parrish 18 403 22.4 37			-				-
1974 Rudý Linterman 12 269 22.4 42 0 1975 Larry Cates 26 748 28.8 67 0 1976 Larry Cates 32 901 28.2 73 0 1977 Al Burleson 12 299 24.9 42 0 1978 James Sykes 20 496 24.8 36 0 1979 Kelvin Kirk 10 290 29.0 95 1 1980 James Sykes 30 715 23.8 61 0 1981 James Sykes 25 594 23.8 45 0 1982 Jerry Parrish 18 403 22.4 37 0 1983 Darrell Smith 17 467 27.5 49 0 1984 Mel Jenkins 15 312 20.8 42 0 1985 Ron Hopkins 30 633 21.1 93							
1975 Larry Cates 26 748 28.8 67 0 1976 Larry Cates 32 901 28.2 73 0 1977 Al Burleson 12 299 24.9 42 0 1978 James Sykes 20 496 24.8 36 0 1979 Kelvin Kirk 10 290 29.0 95 1 1980 James Sykes 30 715 23.8 61 0 1981 James Sykes 25 594 23.8 45 0 1981 James Sykes 25 594 23.8 45 0 1982 Jerry Parrish 18 403 22.4 37 0 1983 Darrell Smith 17 467 27.5 49 0 1985 Ron Hopkins 15 312 20.8 42 0 1986 Ron Hopkins 15 312 29 1							
1976 Larry Cates 32 901 28.2 73 0 1977 Al Burleson 12 299 24.9 42 0 1978 James Sykes 20 496 24.8 36 0 1979 Kelvin Kirk 10 290 29.0 95 1 1980 James Sykes 30 715 23.8 61 0 1981 James Sykes 25 594 23.8 45 0 1982 Jerry Parrish 18 403 22.4 37 0 1983 Darrell Smith 17 467 27.5 49 0 1985 Ron Hopkins 15 312 20.8 42 0 1985 Ron Hopkins 15 312 20.8 42 0 1986 Ron Hopkins 30 633 21.1 93 0 1987 Ron Hopkins 47 1,098* 23.4 48							-
1977 Al Durleson 12 299 24.9 42 0 1978 James Sykes 20 496 24.8 36 0 1979 Kelvin Kirk 10 290 29.0 95 1 1980 James Sykes 30 715 23.8 65 0 1981 James Sykes 25 594 23.8 45 0 1982 Jerry Parrish 18 403 22.4 37 0 1983 Darrell Smith 17 467 27.5 49 0 1984 Mel Jenkins 15 312 20.8 42 0 1985 Ron Hopkins 15 294 19.6 50 0 1986 Ron Hopkins 30 633 21.1 93 0 1988 Ron Hopkins 47 1,098* 23.4 48 0 1988 Ron Hopkins 37 904 24.4 100							-
1979 Kelvin Kirk 10 290 29.0 95 1 1980 James Sykes 30 715 23.8 61 0 1981 James Sykes 25 594 23.8 45 0 1982 Jerry Parrish 18 403 22.4 37 0 1983 Darrell Smith 17 467 27.5 49 0 1984 Mel Jenkins 15 312 20.8 42 0 1985 Ron Hopkins 15 294 19.6 50 0 1986 Ron Hopkins 30 633 21.1 93 0 1987 Ron Hopkins 47 1,098* 23.4 48 0 1988 Ron Hopkins 37 904 24.4 100 1 1990 Ron Hopkins 50 1,287 25.7 96 1 1991 Pee Wee Smith 29 700 24.1 89 <td></td> <td></td> <td></td> <td></td> <td></td> <td></td> <td></td>							
1980 James Sykes 30 715 23.8 61 0 1981 James Sykes 25 594 23.8 45 0 1982 Jerry Parrish 18 403 22.4 37 0 1983 Darrell Smith 17 467 27.5 49 0 1984 Mel Jenkins 15 312 20.8 42 0 1985 Ron Hopkins 15 294 19.6 50 0 1986 Ron Hopkins 30 633 21.1 93 0 1987 Ron Hopkins 47 1,098* 23.4 48 0 1988 Ron Hopkins 38 21.6 49 0 1989 Ron Hopkins 50 1,287 25.7 96 1 1991 Pee Wee Smith 29 700 24.1 89 1 1991 Pee Wee Smith 41 924 22.5 51 0 <td>1978</td> <td>James Sykes</td> <td>20</td> <td>496</td> <td>24.8</td> <td>36</td> <td>0</td>	1978	James Sykes	20	496	24.8	36	0
1981 James Sykes 25 594 23.8 45 0 1982 Jerry Parrish 18 403 22.4 37 0 1983 Darrell Smith 17 467 27.5 49 0 1984 Mel Jenkins 15 312 20.8 42 0 1985 Ron Hopkins 15 294 19.6 50 0 1986 Ron Hopkins 30 633 21.1 93 0 1987 Ron Hopkins 47 1,098* 23.4 48 0 1988 Ron Hopkins 37 904 24.4 100 1 1990 Ron Hopkins 50 1,287 25.7 96 1 1991 Pee Wee Smith 29 700 24.1 89 1 1992 Pee Wee Smith 41 924 22.5 51 0 1993 Brian Wiggins 24 510 21.3 4							
1982 Jerry Parrish 18 403 22.4 37 0 1983 Darrell Smith 17 467 27.5 49 0 1984 Mel Jenkins 15 312 20.8 42 0 1985 Ron Hopkins 15 294 19.6 50 0 1986 Ron Hopkins 30 633 21.1 93 0 1987 Ron Hopkins 18 388 21.6 49 0 1988 Ron Hopkins 37 904 24.4 100 1 1990 Ron Hopkins 50 1,287 25.7 96 1 1991 Pee Wee Smith 29 700 24.1 89 1 1992 Pee Wee Smith 41 924 22.5 51 0 1993 Brian Wiggins 24 510 21.3 46 0 1994 Brian Wiggins 24 640 22.9 79							
1983 Darrell Smith 17 467 27.5 49 0 1984 Mel Jenkins 15 312 20.8 42 0 1985 Ron Hopkins 15 294 19.6 50 0 1986 Ron Hopkins 30 633 21.1 93 0 1987 Ron Hopkins 47 1,098* 23.4 48 0 1988 Ron Hopkins 18 388 21.6 49 0 1989 Ron Hopkins 37 904 24.4 100 1 1990 Ron Hopkins 50 1,287 25.7 96 1 1991 Pee Wee Smith 29 700 24.1 89 1 1992 Pee Wee Smith 41 924 22.5 51 0 1993 Brian Wiggins 24 510 21.3 46 0 1994 Brian Wiggins 28 640 22.9 7							
1984 Mel Jenkins 15 312 20.8 42 0 1985 Ron Hopkins 15 294 19.6 50 0 1986 Ron Hopkins 30 633 21.1 93 0 1987 Ron Hopkins 47 1,098* 23.4 48 0 1988 Ron Hopkins 18 388 21.6 49 0 1989 Ron Hopkins 37 904 24.4 100 1 1990 Ron Hopkins 50 1,287 25.7 96 1 1991 Pee Wee Smith 29 700 24.1 89 1 1992 Pee Wee Smith 41 924 22.5 51 0 1993 Brian Wiggins 28 640 22.9 79 0 1994 Brian Wiggins 28 640 22.9 79 0 1995 Marvin Coleman 42 1,039 24.7 <t< td=""><td></td><td></td><td></td><td></td><td></td><td></td><td></td></t<>							
1985 Ron Hopkins 15 294 19.6 50 0 1986 Ron Hopkins 30 633 21.1 93 0 1987 Ron Hopkins 47 1,098* 23.4 48 0 1988 Ron Hopkins 18 388 21.6 49 0 1989 Ron Hopkins 37 904 24.4 100 1 1990 Ron Hopkins 50 1,287 25.7 96 1 1991 Pee Wee Smith 29 700 24.1 89 1 1992 Pee Wee Smith 41 924 22.5 51 0 1993 Brian Wiggins 24 510 21.3 46 0 1994 Brian Wiggins 28 640 22.9 79 0 1995 Marvin Coleman 42 1,039 24.7 51 0 1995 Marvin Coleman 42 1,297* 24.9							
1986 Ron Hopkins 30 633 21.1 93 0 1987 Ron Hopkins 47 1,098* 23.4 48 0 1988 Ron Hopkins 18 388 21.6 49 0 1989 Ron Hopkins 37 904 24.4 100 1 1990 Ron Hopkins 50 1,287 25.7 96 1 1991 Pee Wee Smith 29 700 24.1 89 1 1992 Pee Wee Smith 41 924 22.5 51 0 1993 Brian Wiggins 24 510 21.3 46 0 1994 Brian Wiggins 28 640 22.9 79 0 1995 Marvin Coleman 42 1,039 24.7 51 0 1996 Marvin Coleman 42 1,039 24.7 51 0 1997 Marvin Coleman 52 1,297* 24.9							
1988 Ron Hopkins 18 388 21.6 49 0 1989 Ron Hopkins 37 904 24.4 100 1 1990 Ron Hopkins 50 1,287 25.7 96 1 1991 Pee Wee Smith 29 700 24.1 89 1 1992 Pee Wee Smith 41 924 22.5 51 0 1993 Brian Wiggins 24 510 21.3 46 0 1994 Brian Wiggins 28 640 22.9 79 0 1995 Marvin Coleman 20 443 22.2 57 0 1996 Marvin Coleman 42 1,039 24.7 51 0 1997 Marvin Coleman 52 1,297* 24.9 72 0 1998 Marvin Coleman 43 1,115 25.9 50 0 1999 Rock Preston 25 54.3 21.7 <td></td> <td></td> <td></td> <td></td> <td></td> <td>93</td> <td>0</td>						93	0
1989 Ron Hopkins 37 904 24.4 100 1 1990 Ron Hopkins 50 1,287 25.7 96 1 1991 Pee Wee Smith 29 700 24.1 89 1 1992 Pee Wee Smith 41 924 22.5 51 0 1993 Brian Wiggins 24 510 21.3 46 0 1994 Brian Wiggins 28 640 22.9 79 0 1995 Marvin Coleman 42 1,039 24.7 51 0 1996 Marvin Coleman 42 1,297* 24.9 72 0 1997 Marvin Coleman 43 1,115 25.9 50 0 1998 Marvin Coleman 43 1,115 25.9 50 0 1999 Rock Preston 25 54.3 21.7 80 0 2000 Marvin Coleman 35 766 21	1987	Ron Hopkins	47	1,098*	23.4	48	0
1990 Ron Hopkins 50 1,287 25.7 96 1 1991 Pee Wee Smith 29 700 24.1 89 1 1992 Pee Wee Smith 41 924 22.5 51 0 1993 Brian Wiggins 24 510 21.3 46 0 1994 Brian Wiggins 28 640 22.9 79 0 1995 Marvin Coleman 20 443 22.2 57 0 1996 Marvin Coleman 42 1,039 24.7 51 0 1997 Marvin Coleman 52 1,297* 24.9 72 0 1998 Marvin Coleman 43 1,115 25.9 50 0 1999 Rock Preston 25 543 21.7 80 0 2000 Marvin Coleman 35 766 21.9 51 0 2000 Marvin Coleman 35 766 21.							
1991 Pee Wee Smith 29 700 24.1 89 1 1992 Pee Wee Smith 41 924 22.5 51 0 1993 Brian Wiggins 24 510 21.3 46 0 1994 Brian Wiggins 28 640 22.9 79 0 1995 Marvin Coleman 20 443 22.2 57 0 1997 Marvin Coleman 42 1,039 24.7 51 0 1998 Marvin Coleman 52 1,297* 24.9 72 0 1998 Marvin Coleman 43 1,115 25.9 50 0 1999 Rock Preston 25 543 21.7 80 0 2000 Marvin Coleman 35 766 21.9 51 0 2001 Antonio Warren 58* 1501* 25.9* 90 0							
1992 Pee Wee Smith 41 924 22.5 51 0 1993 Brian Wiggins 24 510 21.3 46 0 1994 Brian Wiggins 28 640 22.9 79 0 1995 Marvin Coleman 20 443 22.2 57 0 1996 Marvin Coleman 42 1,039 24.7 51 0 1997 Marvin Coleman 52 1,297* 24.9 72 0 1998 Marvin Coleman 43 1,115 25.9 50 0 2000 Marvin Coleman 35 766 21.9 51 0 2001 Antonio Warren 58* 1501* 25.9* 90 0							
1993 Brian Wiggins 24 510 21.3 46 0 1994 Brian Wiggins 28 640 22.9 79 0 1995 Marvin Coleman 20 443 22.2 57 0 1996 Marvin Coleman 42 1,039 24.7 51 0 1997 Marvin Coleman 52 1,297* 24.9 72 0 1998 Marvin Coleman 43 1,115 25.9 50 0 1999 Rock Preston 25 54.3 21.7 80 0 2000 Marvin Coleman 35 766 21.9 51 0 2001 Antonio Warren 58* 1501* 25.9* 90 0							
1994 Brian Wiggins 28 640 22.9 79 0 1995 Marvin Coleman 20 443 22.2 57 0 1996 Marvin Coleman 42 1,039 24.7 51 0 1997 Marvin Coleman 52 1,297* 24.9 72 0 1998 Marvin Coleman 43 1,115 25.9 50 0 1999 Rock Preston 25 543 21.7 80 0 2000 Marvin Coleman 35 766 21.9 51 0 2001 Antonio Warren 58* 1501* 25.9* 90 0							
1995 Marvin Coleman 20 443 22.2 57 0 1996 Marvin Coleman 42 1,039 24.7 51 0 1997 Marvin Coleman 52 1,297* 24.9 72 0 1998 Marvin Coleman 43 1,115 25.9 50 0 1999 Rock Preston 25 543 21.7 80 0 2000 Marvin Coleman 35 766 21.9 51 0 2001 Antonio Warren 58* 1501* 25.9* 90 0							
1997 Marvin Coleman 52 1,297* 24.9 72 0 1998 Marvin Coleman 43 1,115 25.9 50 0 1999 Rock Preston 25 543 21.7 80 0 2000 Marvin Coleman 35 766 21.9 51 0 2001 Antonio Warren 58* 1501* 25.9* 90 0	1995		20	443		57	0
1998 Marvin Coleman 43 1,115 25.9 50 0 1999 Rock Preston 25 543 21.7 80 0 2000 Marvin Coleman 35 766 21.9 51 0 2001 Antonio Warren 58* 1501* 25.9* 90 0							
1999 Rock Preston 25 543 21.7 80 0 2000 Marvin Coleman 35 766 21.9 51 0 2001 Antonio Warren 58* 1501* 25.9* 90 0							-
2000 Marvin Coleman 35 766 21.9 51 0 2001 Antonio Warren 58* 1501* 25.9* 90 0							
2001 Antonio Warren 58* 1501* 25.9* 90 0							
							-
2003 James Hundon 19 411 21.6 103 1							
2004 Sulecio Sanford 31 631 20.4 36 0	2004	Sulecio Sanford	31	631	20.4	36	0
2005 Ronney Jenkins 26 487 18.7 30 0							
							1*
2007 Markus Howell 24 475 19.8 30 0							
2008 Demetris Summers 27 657 24.3 60 0 2009 Titus Ryan 42 984 23.4 104 1							
2010 Deon Murphy 40 911 22.8 50 0							
2010 Beoff Mulphy 40 911 22.8 30 0							
2012 Larry Taylor 44 900 20.5 42 0							
2013 Larry Taylor 53 1,147 21.6 56 0	2013				21.6		-
2014 Sederrik Cunningham 34 734 21.6 48 0							
2015 Tim Brown 26 609 23.4 34 0							
2016 Roy Finch 43 1,060 24.7 59 0	2016	ROY FINCH	43	1,060	24.7	59	U

INT	ERCEPTIONS					
YEAR	PLAYER	NO	YDS	AVG	LG	TD
1946	Harry Hobbs	2	12	6.0	12	0
1947	Del Wardein	2	-	-	-	-
1947 1948	Dean Griffing Rod Pantages	2	- 55	13.8	40	1
1949	Rod Pantages	4	36	9.0	20	i
1950	Riley Matheson	5	_	-	_	-
1951	Reg Clarkson	2	-	-	-	-
1952	Keith Bennett	2	30	15.0	-	0
1953 1954	John Henry Johnson Eddie Macon	5 7	20 84	4.0 12.0	_	0 1
1955	Peter Muir	5	28	5.6	_	Ö
1956	Harvey Wylie	5	41	8.2	-	0
1957 1958	Jack Gotta	5 9	60 127	12.0 14.1	- - - -	0
1958	Rae Ross Harvey Wylie	10	96	9.6	_	0
1960	Clare Exelby	8	142	17.8	_	1
1961	Harvey Wylie	5	123	24.6	37	0
1962	Harvey Wylie	5	9	1.8	_	0
1963 1964	Larry Robinson Jerry Keeling	9 4	28 3	3.1 0.8	15 2	0
1965	Jim Furlong	6	47	7.8	12	0
1966	Larry Robinson	5	115	23.0	64	1
1967	Frank Andruski	5	84	16.8	53	1
1968 1969	Ron Stewart Larry Robinson	5 6	57 64	11.4 10.7	22 27	0
1970	Terry Wilson	7	66	9.4	40	0
1971	Frank Andruski	7	178	25.4	49	1
1972	Frank Andruski	6	75	12.5	45	0
1973 1974	Frank Andruski Howard Starks	4 5	204* 101	51.0 20.2	105 69	1
1974	Vernon Roberson	10*	145	14.5	67	2
1976	Vernon Roberson	3	51	17.0	29	0
1977	Al Burleson	4	24	6.0	15	0
1978 1979	Terry Irvin Al Burleson	7 9	159 130	22.7 14.4	73 35	1
1980	Terry Irvin	6	67	11.2	31	0
1981	Terry Irvin	6	29	4.8	13	0
1982	Darrell Moir	6	118	19.7	51	1
1983 1984	Darrell Moir Darrell Moir	7 5	192 172	27.4 34.4	54 106	2
1985	Darrell Moir	4	46	11.5	40	0
1986	Richie Hall	8	116	14.5	46	0
1987	Ron Hopkins	6	71	11.8	43	0
1988 1989	Chris Major Ron Hopkins	10* 5	153 131	15.3 26.2	39 62	1 0
1990	David McCrary	6	62	10.3	18	1
1991	Junior Thurman	5	13	2.6	6	0
1992	Darryl Hall	5	202	40.4	88	1
1993 1994	Karl Anthony Greg Knox	6 10	145 151	24.2 15.1	115 111	1
1995	Marvin Coleman	6	92	15.3	45	i
1996	Al Jordan	8*	102	12.8	53	0
1997	Eddie Davis	4	94	23.5	34	0
1998 1999	Jack Kellogg William Hampton	8	72 193	9.0 24.1	56 80	1 3*
2000	Greg Frers	7	146	20.9	46	2
2001	William Fields	5	181	36.2	110	0
2002	Kelly Malveaux	3	5	1.7	4	0
2003 2004	William Fields Wes Lysack	2	56 50	28 12.5	54 24	0
2005	Trey Young	4	97	24.3	44	0
2006	Coby Rhinehart	7	27	3.9	15	0
2007	Trey Young	4	47	11.8	37	0
2008 2009	Wes Lysack Brandon Browner	4	101 25	25.3 8.3	57 25	1
2009	Dwight Anderson	3	53	17.6	52	1
2010	Dwight Anderson	5	246*	49.2	89*	2*
2011	Keon Raymond	5	237*	47.4	117*	2
2012 2013	Keon Raymond Chris Randle	5 4	126 65	25.2 16.3	100 65	1
2013	Jamar Wall	4	2	0.5	2	0
2014	Jamar Wall	6*	130	21.6	50*	1
2015	Keon Raymond	4	160	40.0	98	1
2016	Jamar Wall	4	118	29.5	60	1

*Led CFL, **Existing CFL Record

CFL AWARDS

Non

Winne	ers Finalists N
MOS	T OUTSTANDING
PLA\ 2016	TEK Bo Levi Mitchell
2015	Bo Levi Mitchell
2014	Jon Cornish
2013 2012	Jon Cornish Jon Cornish
2012	Nik Lewis
2010	Henry Burris
2009 2008	Joffrey Reynolds Henry Burris
2007	Henry Burris
2006	Joffrey Reynolds
2005 2004	Henry Burris John Grace
2003	Joe Fleming
2002	Kelvin Anderson
2001	Kelvin Anderson Dave Dickenson
1999	Allen Pitts
1998	Kelvin Anderson
1997 1996	Jeff Garcia
1995	Allen Pitts David Sapunjis
1994	Doug Flutie
1993	Doug Flutie Doug Flutie
1992 1991	Allen Pitts
1990	Derrick Crawford
1989	Doug Landry
1988 1987	Emanuel Tolbert Larry Willis
1986	Rick Johnson
1985	Larry Hogue Lewis Walker
1984 1983	Danny Bass
1982	Danny Bass
1981 1980	James Sykes James Sykes
1979	Ed McAleney
1978	James Sykes
1977 1976	Willie Burden Tom Forzani
1975	Willie Burden
1974	John Helton
1973	Rudy Linterman Gerry Shaw
1972 1971	Wayne Harris
1970	Wayne Harris
1969	Jerry Keeling
1968 1967	Herm Harrison Peter Liske
1966	Don Luzzi
1965	Lovell Coleman
1964 1963	Lovell Coleman Lovell Coleman
4000	E D

1956	Earl Lunsford
	T OUTSTANDING ENSIVE PLAYER
	Charleston Hughes

es

1994

1993

1992

1991

1990

1989

1988

Eagle Day

Joe Kapp

Don Luzzi

Earl Lunsford

Earl Lunsford

Dick Huffman

1962

1961

1960

1959

1958

1957

2016	Charleston Hughes
2015	Deron Mayo
2014	Shawn Lemon
2013	Charleston Hughe
2012	Charleston Hughes
2011	Brandon Smith
2010	Juwan Simpson
2009	Dwight Anderson
2008	Shannon James
2007	Shannon James
2006	Brian Clark
2005	John Grace
2004	John Grace
2003	Joe Fleming
2002	Alondra Johnson

ninees	
2001	Joe Fleming
2000	Joe Fleming
1999	Darryl Hall
1998	Alondra Johnson
1997	Marvin Coleman
1996	Marvin Coleman
1995	Alondra Johnson
1994	Will Johnson
1993	Marvin Pope
1992	Darryl Hall
1991	Will Johnson
1990	Kent Warnock
1989	Doug Landry
1988	Ken Ford
1987	Ron Hopkins
1986	Harold Hallman
1985	Larry Hogue
1984	Lyall Woznesensky
1983	Danny Bass
1982	Danny Bass
1981	Ed McAleney
1980	Ed McAleney
1979	Ed McAleney

John Helton John Helton MOST OUTSTANDING

John Helton

Al Burleson

John Helton

1978

1977

1976

1975

1974

LINE	MAN*
1973	John Helton
1972	John Helton
1971	Wayne Harris
1970	Wayne Harris
1969	Granville Liggins
1968	Wayne Harris
1967	Wayne Harris
1966	Wayne Harris
1965	Wayne Harris

1964 Don Luzzi 1963 Wayne Harris 1962 Wavne Harris 1961 Wayne Harris 1960 Tony Pajaczkowski 1959 Opie Bandy 1958 **Don Luzzi**

1957 Dick Huffman 1956 Dick Huffman

*Award discontinued in 1974

MOST OUTSTANDING OFFENSIVE LINEMAN 2016 **Derek Dennis**

	Derek Derimo
2015	Spencer Wilson
2014	Brett Jones
2013	Stanley Bryant
2012	Dimitri Tsoumpas
2012	
	Stanley Bryant
2010	Ben Archibald
2009	Ben Archibald
2008	Rob Lazeo
2007	Jay McNeil
2006	Jav McNeil
2005	Jay McNeil
2004	Jay McNeil
2003	Bobby Singh
2002	Jay McNeil
2001	Jav McNeil
2000	Fred Childress
1999	Rocco Romano
1998	Fred Childress
1997	Fred Childress
1996	Rocco Romano
1995	Jamie Crysdale

Rocco Romano

Lloyd Fairbanks

Lloyd Fairbanks

Ken Moore

Dan Ferrone

Tom Spoletini

Bruce Covernton

1956 Harry Langford MOST OUTSTANDING ROOKIE

2016 **DaVaris Daniels** 2015 Tory Harrison 2014 Sederrik Cunningham 2013 **Brett Jones**

1987 **Bob Poley** Bob Poley 1986 Dave Kirzinger 1985 1984 Dave Kirzinger 1983 Dave Kirzinger 1982 Lloyd Fairbanks 1981 Lloyd Fairbanks Lloyd Fairbanks 1980 Lloyd Fairbanks 1979 1978 Lloyd Fairbanks 1977 Harold Holton 1976 Lloyd Fairbanks 1975 Max Huber 1974 Harold Holton

2012

2011

2010

2009

2008

2007

2006

2005

2004

2003

2002

2001

2000

1999

1998

1997

1996

1995

1994

1993

1992

1991

1990

1989

1988

1987

1986

1985

1984

1983

1982

1981

1980 1979

1978

1977

1976

1975

1974

1973

Chris Randle

Demetrice Morley

Dimitri Tsoumpas

Tearrius George

Sandro DeAngelis

Robert Johnson

Antonio Warren

Marc Boerigter

Shadwick Criss

William Hampton

Kelvin Anderson

Marvin Coleman

Brian Wiggins

Kenton Leonard

Mark McLoughlin

David McCrary

Harold Hallman

Randy Ambrosie

Bernard Quarles

Darryl Hall

Brent Matich

Mel Jenkins

Larry Barker Norm Hopely

Ron Paggett

Mike McTaque

James Sykes

Willie Thomas

Harold Holton

Vernon Roberson

Tom Higgins

Anthony McClanahan

Bruce Covernton

Ray Jacobs

Edwin Harrison

Malik Jackson

J.R. Ruffin

Nik Lewis

Joey Boese

MOST OUTSTANDING CANADIAN 2016 Jerome Messam Junior Turner

Jon Cornish

Jon Cornish

Jon Cornish

Jon Cornish

Jon Cornish Dimitri Tsoumpas

Mike Labinjo

2015

2014

2013

2012

2011

2010

2009

2008

1976

1975

1974

1973

1972

1971

1970

1969

1968

1967

1966

1965

1964

1963

1962

1961

1960

1959

1958

1957

2000	IVIIKė Labirijo
2007	Brett Ralph
2006	Sandro DeAngelis
2005	Sheldon Napastuk
2004	Scott Coe
2003	Bobby Singh
2002	Duncan O'Mahony
2001	Jay McNeil
2000	Greg Frers
1999	Mark McLoughlin
1998	Vince Danielsen
1997	Vince Danielsen
1996	Mark McLoughlin
1995	David Sapunjis
1994	Greg Knox
1993	David Sapunjis
1992	David Sapunjis
1991	Matt Finlay
1990	Kent Warnock
1989	Eugene Belliveau
1988	Tim Petros
1987	Bernie Morrison
1986	Bernie Morrison
1985	Eugene Belliveau
1984	Lyall Woznesensky
1983	Bernie Morrison
1982	Doug Battershill
1981	J.T. Hay
1980	Lloyd Fairbanks
1979	Tom Forzani
1978	John Palazeti
1977	Tom Forzani

Tom Forzani

Tom Forzani

Rudy Linterman

Rudy Linterman Gerry Shaw

Larry Robinson

Dave Cranmer

Dave Cranmer

Terry Evanshen

Terry Evanshen

Larry Robinson

Larry Robinson

Harvey Wylie
Harvey Wylie
Tony Pajaczkowski

Tony Pajaczkowski

Tony Pajaczkowski

Harry Langford

Al Valdes

Larry Robinson

Tom Forzani 1972 Gary Kerr MOST OUTSTANDING SPECIAL TEAMS PLAYER 2016 Rene Paredes 2015 **Rene Paredes** Roh Mayer 2014 2013 **Rene Paredes** 2012 Rene Paredes 2011 Larry Taylor 2010 Burke Dales 2009 Sandro DeAngelis 2008 Sandro DeAngelis 2007 Sandro DeAngelis 2006 Sandro DeAngelis 2005 Sandro DeAngelis 2004 Nik Lewis Wane McGarity 2002 Duncan O'Mahony COACH OF THE YEAR ANNIS STUKUS TROPHY 2016 Dave Dickenson 2014 John Hufnagel 2008 John Hufnagel **Tom Higgins**

1907	Jerry Williams
SPO	RTSMANSHIP
	DEDICATION
	ATE MEMORIAL AWA
2014	Randy Chevrier

Wally Buono

Wally Buono

Jack Gotta

2005

1993

1992

1978

Randy Chevrier 2010 Wes Lysack 2002 **Greg Frers** 1997 Mark McLoughlin Mark McLoughlin 1995 1991 Stu Laird John Helton

RD

WEST DIVISION AWARD WINNERS



It was an award-winning season for Bo Levi Mitchell.

MOST VALUABLE PLAYER JEFF NICKLIN MEMORIAL TROPHY

2016	Bo Levi Mitchell
2015	Bo Levi Mitchell
2013	Jon Cornish

2012 Jon Cornish 2010 Henry Burris

2009 Joffrey Reynolds 2008 Henry Burris

2001 Kelvin Anderson 2000 Dave Dickenson

1999 Allen Pitts 1998 Kelvin Anderson

1997 Jeff Garcia

1995 Dave Sapuniis **Doug Flutie** 1994

1993 **Doug Flutie** 1992 **Doug Flutie**

1975 Willie Burden 1967 Peter Liske

1962 Eagle Day

John Henry Johnson 1953

1949 Keith Spaith 1948 Keith Spaith 1946 Bill Wusyk

OUTSTANDING CANADIAN PLAYER

DR. BEATTIE MARTIN TROPHY 2016 Jerome Messam

2014 Jon Cornish

2013 Jon Cornish 2012 Jon Cornish

1998 Vince Danielsen

1995 David Sapunjis **David Sapunjis**

1975 Tom Forzani

1974 Rudy Linterman 1968 Dave Cranmer*

1961 Larry Robinson* 1958 Walt Radzick* 1954 Lynn Bottoms*

1950 Gordon Brown*

*Prior to 1974, the trophy was presented to the West Division's outstanding Canadian rookie

OUTSTANDING DEFENSIVE PLAYER

NORM FIELDGATE TROPHY

2013 Charleston Hughes 2010 Juwan Simpson 2005 John Grace

2004 John Grace 2003 Joe Fleming

Alondra Johnson Will Johnson

Danny Bass 1983 1974 John Helton

OUTSTANDING OFFENSIVE LINEMAN

DEMARCO-BECKET FOUNDATION TROPHY

2016 Derek Dennis 2014 Brett Jones

2013 Charleston Hughes 2010 Ben Archibald

2009 Ben Archibald 2001 Jay McNeil

Fred Childress

1997 Fred Childress

1996 Rocco Romano 1994 Rocco Romano

1993 Bruce Covernton

1987 Bob Polev Lloyd Fairbanks 1982

1972 John Helton*

1971 Wayne Harris*

1966 Wavne Harris* Don Luzzi*

*Prior to 1974, the trophy was presented to the West Division's outstanding lineman

OUTSTANDING ROOKIE JACKIE PARKER TROPHY

2016 DaVaris Daniels

2013 Brett Jones

2004 **Nik Lewis** 1996

1992

Kelvin Anderson Brian Wiggins

1986 **Harold Hallman**

Bruce Covernton

LEADING RUSHER

EDDIE JAMES MEMORIAL TROPHY Jerome Messam - 1.198

2014 Jon Cornish - 1,082 2013 Jon Cornish - 1,813 yard

2012 Jon Cornish - 1.457 2009 Joffrey Reynolds - 1,504

2008 Joffrey Reynolds - 1,310 2006 Joffrey Reynolds - 1,541

2001 Kelvin Anderson - 1,383 2000 Kelvin Anderson - 1.048

1998 Kelvin Anderson - 1,325 Kelvin Anderson - 1.088

1987 Garv Allen - 857 1986 Gary Allen - 1,153

1981 James Sykes - 1,107 1980 James Sykes - 1,263 1975 Willie Burden - 1,896

Hugh McKinnis - 1.135

Lovell Coleman - 1.629 1964 1963 Lovell Coleman - 1.343

Earl Lunsford - 1,794 Earl Lunsford - 1,343 1960

1954 Howard Waugh - 1,043 1952 Johnny Bright - 815

LEADING SCORER

DAVE DRYBURGH MEMORIAL TROPHY Rene Paredes - 213 points 2013

Rob Maver - 185 2010

Sandro DeAngelis - 176 2009 2008 Sandro DeAngelis - 217

Sandro DeAngelis - 214 2006 2005 Sandro DeAngelis - 179

2000 Mark McLoughlin - 199 1999 Mark McLoughlin - 192

1996 Mark McLoughlin - 220 Mark McLoughlin - 220

1993 Mark McLoughlin - 215 1992 Mark McLoughlin - 208

Terry Evanshen - 102 Larry Robinson - 95 1965

Larry Robinson - 106 1964 1952 Bob Shaw - 110

1951 Bob Shaw - 61 1949

Vern Graham - 58 1948 Paul Rowe - 35 Bill Wusyk - 32

Note: Bold and red indicates CFL award winner or leader

WEST ALL-STARS

1946 (3)

Steaky Adams, G Paul Rowe, FB Bill Wusyk, FW

1947 (5)

Steaky Adams, G Bill Pullar, T Paul Rowe, HB Ken Sluman, F Bill Wusyk, FW

1948 (7)

Johnny Aguirre, T Chuck Anderson, C Bert lannone, G. Paul Rowe FR Keith Spaith, QB Woody Strode, E Dave Tomlinson, G

1949 (7)

Johnny Aguirre, T Sugarfoot Anderson, F. Vern Graham, HB Riley Matheson, G Paul Rowe, FB Mel Wilson, C Woody Strode, E

1950 (1)

Riley Matheson, G

1952 (3)

Bill Blackburn, C Johnny Bright, RB Bob Shaw, OE

1953 (3) Gord Brown, G Anton Momsen, LB Sugarfoot Anderson, DE

1954 (5)

Gene Brito, DE Fd Henke, I B Roy Jenson, G Eddie Macon, RB Howard Waugh, RB

1955 (2) Harry Langford, G Willie Roberts, LB

1956 (2) Dick Huffman, DT

Harry Langford, G 1957 (5)

Jack Gotta, OE

Jack Gotta, DE Dick Huffman, DT Dick Huffman, OT Harry Langford, G 1958 (5)

Jim Furey, C

Jack Gotta, DE Harry Langford, G Don Luzzi, OT Ernie Warlick, TE

1959 (3) Ernie Warlick, TE

Harvey Wylie, DB Gene Filinski RR

1960 (6)

Clare Exelby, DB Earl Lunsford, RB Don Luzzi, DT Tony Pajaczkowski, G Ernie Warlick, TE Harvey Wylie, DB

1961 (5)

Wayne Harris, LB Earl Lunsford, RB Don Luzzi, OT Tony Pajaczkowski, G Harvey Wylie, DB

1962 (7)

Eagle Day, QB Wayne Harris, LB Earl Lunsford, RB Don Luzzi, OT Pete Manning, TE Tony Pajaczkowski, G Harvey Wylie, DB

1963 (7)

Jim Dillard, RB Lovell Coleman, RB Wayne Harris, LB Don Luzzi, DT Pete Manning TF Tony Pajaczkowski, G Harvey Wylie, DB

1964 (5)

Lovell Coleman, RB Wayne Harris, LB Jerry Keeling, DB Pete Manning, TE Tony Pajaczkowski, G

1965 (8)

Lovell Coleman, RB Jim Furlong, LB Wayne Harris, LB Herm Harrison, TE Pat Holmes, DT Jerry Keeling, DB

Tony Pajaczkowski, G Larry Robinson, DB

1966 (4)

Terry Evanshen, WR Wayne Harris, LB

Jerry Keeling DR Don Luzzi, DT

1967 (9) Frank Andruski, DB

Wavne Harris, LB Herm Harrison, TE Jerry Keeling, DB Roger Kramer, OT Peter Liske, QB Bob Lueck, G

Dick Suderman, DE Terry Evanshen, WR 1968 (6)

Frank Andruski, DB

Terry Evanshen, WR Wayne Harris, LB Herm Harrison, TE Jerry Keeling, DB Bob Lueck, G

1969 (6) Frank Andruski, DB

Lanny Boleski, OT Terry Evanshen, WR Wayne Harris, LB Herm Harrison, TE John Helton, DF

1970 (5)

Lanny Boleski, OT Wayne Harris, LB Herm Harrison, TE John Helton, DT Hugh McKinnis, RB

1971 (9)

Frank Andruski, DB Basil Bark, C Wayne Harris, LB Herm Harrison, TE John Helton, DT Craig Koinzan, DE Granny Liggins, G Larry Robinson, DB Dick Suderman, DF

1972 (5)

Frank Andruski, DB John Helton, DT Granny Liggins, G Larry Robinson, DB Gerry Shaw, WR

1973 (5)

Frank Andruski, DB Basil Bark, C Tom Forzani, WR Roger Goree, LB John Helton DT

1974 (5)

Tom Forzani, WR Roger Goree, LB John Helton, DT Rudy Linterman, WR Howard Starks, DB

1975 (4)

Willie Burden, RB Joe Forzani, LB John Helton, DT Vernon Roberson, DB

1976 (1) John Helton, DT

1977 (2*)*

Willie Burden, RB

Tom Forzani, WR 1978 (8) Willie Armstead, RFC Al Burleson, DB

Lloyd Fairbanks, OT John Helton, DT Harold Holton, G Terry Irvin, DB

Reggie Lewis, DE James Sykes, RB 1979 (6)

Willie Armstead, REC Al Burleson, DB Lloyd Fairbanks, OT Terry Irvin, DB Reggie Lewis, DE Ray Odums, DB

1980 (5)

Mike Horton, G. Reggie Lewis, DE Ed McAleney, DT Ray Odums, DB James Sykes, RB

1981 (2) Ray Odums, DB Merv Walker, DB

1982 (5)

Willie Armstead, REC Danny Bass, LB Lloyd Fairbanks, OT Ray Odums, DB James Sykes, RB

1983 (6)

Danny Bass, LB Ray Crouse, RB Richie Hall, DB Dave Kirzinger, OT Randy Trautman, DT James West, LB

1984 (1)

Randy Trautman, DT 1986 (8)

Ray Alexander, REC Gary Allen, RB Gary Allen, ST Harold Hallman, DT JT Hav K Mel Jenkins, CB Rick Johnson, QB Bob Polev, C

1987 (3)

Gary Allen, RB Harold Hallman, DT Glenn Harper, P

1988 (4)

Ken Ford, I.B. Chris Major, CB Emanuel Tolbert, SB Larry Willis, REC

1989 (2)

Dan Ferrone, G Brent Matich, P

1990 (8) Leo Blanchard, G

Derrick Crawford, ST Lloyd Fairbanks, OT Will Johnson, DE Brent Matich, P David McCrary, DB Greg Peterson, S Kent Warnock, DT

1991 (6)

Darryl Hall, DB Alondra Johnson, LB Will Johnson, DE Brent Matich, F Allen Pitts, SB Junior Thurman, CB

1992 (9)

Matt Finlay, LB Doug Flutie, QB Darryl Hall, DB Alondra Johnson, LB Will Johnson, DE Mark McLoughlin, K. Allen Pitts, SB Rocco Romano, G Junior Thurman, CB

1993 (8 Karl Anthony, CB Bruce Covernton, OT Harald Hasselbach, DT Doug Flutie, QB Will Johnson, DE Marvin Pope, LB Rocco Romano, G David Sapunjis, SB

1994 (9)

Bruce Covernton, OT Doug Flutie, QB Will Johnson, DE Greg Knox, S Stu Laird, DT Tony Martino, P Mark McLoughlin, K Allen Pitts, SB Rocco Romano, G

1995 (8)

Jeff Garcia, QB Alondra Johnson, LB Marvin Coleman, CB Will Johnson, DE Mark McLoughlin, K Allen Pitts, SB Rocco Romano, G David Sapunjis, SB

1996 (11)

Fred Childress, OT Marvin Coleman, CB Marvin Coleman, ST Jeff Garcia, QB Rodney Harding, DT Al Jordan, CB Tony Martino, P Mark McLoughlin, K Rocco Romano, G Allen Pitts, SB Terry Vaughn, REC

1997 (9)

Kelvin Anderson, RB Fred Childress, G. Marvin Coleman, CB Vince Danielsen, SB Jeff Garcia, QB Alondra Johnson I B Tony Martino, P Mark McLoughlin, K Terry Vaughn, REC

1998 (13) Kelvin Anderson, RB Fred Childress, G Vince Danielsen, SB Jeff Garcia, QB Alondra Johnson, LB Tony Martino, P Allen Pitts, SB Marvin Coleman, CB Marvin Coleman, ST Jack Kellogg, DB Darryl Hall, LB Jamie Crysdale, C Terry Vaughn, REC

1999 (8)

William Hampton, CB Greg Frers, S Jack Kellogg, DB Allen Pitts, SB Travis Moore, REC Rocco Romano, T Kelvin Anderson, RB Mark McLoughlin, K

2000 (12)

Marvin Coleman, CB Greg Frers, S Eddie Davis, DB Alondra Johnson, LB Shont'e Peoples, DE Joe Fleming, DT Marvin Coleman, ST Fred Childress, G Dave Dickenson, QB Travis Moore, REC Kelvin Anderson, RB Tony Martino, P

2001 (8)

Kelvin Anderson, RB Marc Boerigter, SB Travis Moore, RFC Jay McNeil, G Fred Childress, T Joe Fleming, DT Grea Frers, S Antonio Warren, ST

2002 (2)

Jay McNeil, G Duncan O'Mahony, P

2003 (3)

Joe Fleming, OT Wane McGarity, ST Darnell McDonald, REC

2004 (4) Joey Boese, DB Seth Dittman, OT

John Grace I B Jay McNeil, G

2005 (8) Henry Burris, QB Joffrey Reynolds, RB Jay McNeil, G Jeff Pilon, OT Sheldon Napastuk, DT John Grace, LB George White, LB

Sandro DeAngelis, K

2006 (7) Brian Clark, LB Burke Dales, P. Sandro DeAngelis, K Nik Lewis, REC Jay McNeil, G Joffrey Reynolds, RB Coby Rhinehart, CB

2008 (6)

Henry Burris, QB Ken-Yon Rambo, REC Joffrey Reynolds, RB Rob Lazeo, C Brandon Browner, CB Sandro DeAngelis, K

WEST ALL-STARS

2009 (8)

Jeremaine Copeland, Joffrey Reynolds, RB Ben Archibald, OT Dimitri Tsoumpas, G Dwight Anderson, CB Brandon Browner, CB Burke Dales, P Sandro DeAngelis, K

2010 (13)

Henry Burris, QB Joffrey Reynolds, RB Romby Bryant, REC Nik Lewis, REC Ben Archibald, OT Dimitri Tsoumpas, G DeVone Claybrooks, DT Tom Johnson, DT Charleston Hughes, DE Juwan Simpson, LB Dwight Anderson, CB Brandon Browner, CB Burke Dales, P

2011 (6)

Jon Cornish, RB Nik Lewis, REC Dimitri Tsoumpas, G Keon Raymond, HB Burke Dales, P Larry Taylor, KR

2012 (8)

Jon Cornish, RB Nik Lewis, REC Dimitri Tsoumpas, G Charleston Hughes, DE Juwan Simpson, LB Keon Raymond, CR Rene Paredes, K Rob Maver, P

2013 (10)

Stanley Bryant, OT Jon Cornish, RB Jon Gott, G Charleston Hughes, DE Brett Jones, C Rob Maver, P Marguay McDaniel, REC Rene Paredes, K Juwan Simpson. LB Larry Taylor, ST

2014 (7)

Fred Bennett, DB Stanley Bryant, OT Jon Cornish, RB Brett Jones, C Rob Maver, P Brandon Smith, HB Jamar Wall, HB

2015 (8)

Joshua Bell. S Charleston Hughes, DE Pierre Lavertu, C Jerome Messam, RB Bo Levi Mitchell, QB Rene Paredes K Eric Rogers, REC Spencer Wilson, OG

2016 (9)

Tommie Campbell, CB Derek Dennis, OT Ciante Evans, CB Charleston Hughes, DE Micah Johnson, DT Jerome Messam, RB Bo Levi Mitchell, QB Jamar Wall, DB Spencer Wilson, OG

CFL ALL-STARS

1962 (5)

Farl Lungford RR Eagle Day, QB Don Luzzi, T Wayne Harris, LB Harvey Wylie, DB

1963 (5)

Lovell Coleman, RB Tony Pajaczkowski, G Pete Manning, E Don Luzzi, T Harvey Wylie, DB

1964 (4)

Jerry Keeling, HB Lovell Coleman, RR Tony Pajaczkowski. G Wavne Harris, LB

1965 (5)

Lovell Coleman, RB Tony Pajaczkowski, G Wayne Harris, LB Jerry Keeling, DB Pat Holmes, T

1966 (2)

Don Luzzi T Wayne Harris, LB

1967 (5)

Terry Evanshen, WR Peter Liske, QB Wavne Harris, MLB Jerry Keeling, DB Frank Andruski DB

1968 (3)

Wavne Harris, LB Herm Harrison, TE Frank Andruski, DB

1969 (1) Herm Harrison, TE

1970 (3)

Wayne Harris, LB Herm Harrison, TE Hugh McKinnis, RB

1971 (5)

John Helton, DT Craig Koinzan, DE Granny Liggins, G Frank Andruski, DB Wavne Harris, LB

1972 (1)

John Helton, DT

1973 (1) John Helton, DT

1974 (2) John Helton, DT

Roger Goree, LB 1975 (3)

John Helton, DT Willie Burden, RB Vernon Roberson, DB

1976 (1) John Helton, DT

1977 (1) Tom Forzani, WR

1978 (4) John Helton, DT James Sykes, RB Harold Holton, OG Reggie Lewis, DE

1979 (4)

Willie Armstead, SB Al Burleson, DB Lloyd Fairbanks, OT Reggie Lewis, DE

1980 (3) James Sykes, RB

Reggie Lewis, DE Ray Odums, CB 1981 (1)

Ray Odums, CB 1982 (3)

Ray Odums, CB Danny Bass, LB Lloyd Fairbanks, OT

1983 (2)

Danny Bass, LB Richie Hall, DB 1986 (4)

Rick Johnson, QB Gary Allen, RB Bob Poley, C Harold Hallman, DT

1987 (1) Emanuel Tolbert, SB

1988 (1) Emanuel Tolbert, SB

1990 (2) Kent Warnock, DT

Greg Peterson, S 1991 (4)

Will Johnson, DE Darryl Hall, DB Junior Thurman, CB Allen Pitts, SB

1992 (6)

Doug Flutie OB Allen Pitts, SB Rocco Romano, OG Will Johnson, DE Junior Thurman, CB Darryl Hall, DB

1993 (6)

Doug Flutie, OR David Sapunjis, SB Bruce Covernton, OT Harold Hasselbach, DT Will Johnson, DE Karl Anthony, CB

1994 (6)

Doug Flutie. OR Allen Pitts, SB Rocco Romano, OG Mark McLoughlin, K Will Johnson, DE Greg Knox, S

1995 (5)

Allen Pitts, SB David Sapunjis, SB Rocco Romano, OT Will Johnson, DF Alondra Johnson, LB

1996 (5)

Al Jordan, CB Marvin Coleman, CB Fred Childress, OT Rocco Romano, OG Mark McLoughlin, K

1997 (2) Marvin Coleman, CB

Fred Childress, OG

1998 (7) Alondra Johnson, I B

Fred Childress, OG Allen Pitts, SB Jeff Garcia, QB Terry Vaughn, WR Kelvin Anderson, RB Tony Martino, P

1999 (6)

William Hampton, CB Rocco Romano, T Travis Moore, WR Allen Pitts, SB Kelvin Anderson, RB Mark McLoughlin, K

2000 (8)

Dave Dickenson, QB Travis Moore, WR Shont'e Peoples, DE Joe Fleming, DT Marvin Coleman, CB Eddie Davis, DB Greg Frers, S Alondra Johnson, LB

2001 (4)

Kelvin Anderson, RB Jay McNeil, G Travis Moore, WR Joe Fleming, DT

2002 (1) Jay McNeil, G

2003 (1) Joe Fleming, DT

2004 (1) John Grace, LB

2005 (3) Joffrey Reynolds, RB John Grace, LB Sandro DeAngelis, K

2006 (5)

Brian Clark, LB Sandro DeAngelis, K Jav McNeil G Joffrey Reynolds, RB Coby Rhinehart, CB

2008 (4)

Ken-Yon Rambo, REC Joffrey Reynolds, RB Brandon Browner, CB Sandro DeAngelis, K

2009 (4)

Jeremaine Copeland, REC Joffrey Reynolds, RB Ben Archibald, OT Brandon Browner, CB

2010 (8)

Henry Burris, QB Nik Lewis RFC Ben Archibald, OT Dimitri Tsoumpas, G Juwan Simpson, LB Dwight Anderson, CB Brandon Browner, CB Burke Dales, P

2011 (3)

Nik Lewis, REC Dimitri Tsoumpas, G Burke Dales, P

2012 (6) Jon Cornish, RB

Nik Lewis RFC Dimitri Tsoumpas, G Charleston Hughes, DE Rene Paredes, K Roh Mayer P

2013 (7)

Stanley Bryant, OT Jon Cornish, RB Charleston Hughes, DE Rob Maver, P Marguay McDaniel, REC Rene Paredes, K Larry Taylor, ST

2014 (5)

Stanley Bryant, OT Jon Cornish, RB Brett Jones, C Brandon Smith, HB Jamar Wall, HB

2015 (3)

Rene Paredes, K Eric Rogers, REC Spencer Wilson, OL

2016 (9)

Tommie Campbell, CB Derek Dennis, OT Ciante Evans, CB Charleston Hughes, DE Micah Johnson, DT Jerome Messam, RB Bo Levi Mitchell, QB Jamar Wall, DB Spencer Wilson, OG

WEST DIVISION SEMIFINAL HISTORY

The Stampeders have played in the West semifinal 32 times, compiling a record of 18 wins and 14 losses. Here is a complete rundown of Calgary's semifinal history:

1945	Oct. 27	at Reg.	3-1	W	1964	Nov. 7	at Ssk.	34-25	L	1999	Nov. 14 vs Edm.	30-17	W
	Nov. 3	vs Reg.	12-0	W		Nov. 9 vs	Ssk.	51-6	W	2001	Nov. 11 vs BC	28-19	W
(Calgary wir	is two-gam	e total point	15-1	Ca	Calgary wins two-game total point 76-40 2005 Nov. 13 vs Edm.					33-26	- 1	
1952	Oct. 22	vs Edm.	31-12	W	1968	Nov. 10	vs Edm.	29-13	W	2006	Nov. 5 vs Ssk.	30-21	1
	Oct. 25	at Edm.	30-7	L	1969	Nov. 8	at BC	35-21	W				_
Edmo	onton wins	two-game	total point 42	2-38	1970	Nov. 8	at Edm.	16-9	W	2007	Nov. 11 at Ssk.	26-24	L
1957	Nov. 9	at Wpg.	13-13	Τ	1978	Nov. 12	vs Wpg.	38-4	W	2009	Nov. 15 vs Edm.	24-21	W
	Nov. 11	vs Wpg.	15-3	L						2011	Nov. 13 at Edm.	33-19	L
Win	nipeg wins	two-game	total point 2	8-16	1979	Nov. 10	vs BC	37-2	W	2012	Nov. 11 vs Ssk.	36-30	W
1960	Nov. 2	at Edm.	30-7	L	1980	Nov. 9	at Wpg.	32-14	L	2015	Nov. 15 vs BC	35-9	W
Nov. 5 vs Edm. 40-21 L			L	1982	Nov. 14	at Wpg.	24-3	L		*Stampeders played in North Di			
Edmonton wins two-game total point 70-28)-28	1986	Nov. 16	at Edm.	27-18	L	CEN	IIFINAL RECO			
1961	Nov. 11	vs Edm.	10-8	W	1987	Nov. 15	at Edm.	30-16	L	JLIV	IFINAL NECU	η υ .	
	Nov. 13	at Edm.	18-17	L	1989	Nov. 12	vs Ssk.	33-26	Ī	Edmon	ton		5-6
Calgary wins two-game total point 27-26			7-26					_	Regina	/Saskatchewan		5-5	
1962	Nov. 10	vs Ssk.	25-0	W	1991	Nov. 10	vs BC	43-41	W	BC			6-0
	Nov. 12	at Ssk.	18-7	W	1993	Nov. 14	vs BC	17-9	W	Winnip	en		1-3
Calgary wins two-game total point 43-7			1994	Nov. 13	vs Ssk.	36-3	W	Hamilto			1-0		
1963	Nov. 9	vs Ssk.	35-9	W	1995*	Nov. 4	vs Ham.	30-13	W	панни	ווו		1-0
	Nov. 11	at Ssk.	39-12	L	1997	Nov. 2	vs Ssk.	33-30	L				
:	Sask. wins	two-game	total point 4	3-47					_				

WEST DIVISION FINAL HISTORY

The Stampeders have played in the West Division final 35 times, compiling a record of 15 wins and 20 losses. Through the 1990s and into the 2000s, the Stamps had a run during which they reached the division final 11 times in 12 years (including 1995 when they played in the North Division). Here's a complete rundown of Calgary's West final history:

Nov. 13 vs Winnipeg 27-9

1945				
1545	Nov. 10	at Winnipeg	5-9	L
1946	Oct. 26	vs Winnipeg	21-18	W
	Nov. 2	at Winnipeg	0-12	L
Winr	nipeg wins	two-game tota	al point 3	30-21
1947	Nov. 1	at Winnipeg	4-16	L
	Nov. 11	vs Winnipeg	15-3	W
	Nov. 15	at Winnipeg	3-10	L
	Wini	nipeg wins bes	t-of-thre	e 2-1
1948	Nov. 6	at Regina	4-4	Т
	Nov. 11	vs Regina	17-6	W
Ca	lgary wins	two-game tot	al point :	21-10
1949	Nov. 5	at Regina	18-12	W
	Nov. 11	vs Regina	9-4	L
Ca	lgary wins	two-game tot	al point 2	22-21
1961	Nov. 18	vs Winnipeg	14-1	L
	Nov. 22	at Winnipeg	43-14	L
		at Winnipeg lipeg wins bes		e 2-0
1962		ipeg wins bes	t-of-thre	e 2-0 W
1962	Winn	vs Winnipeg	t-of-thre 20-14	
1962	Winn Nov. 17	vs Winnipeg	t-of-thre 20-14 19-11	W
1962	Winn Nov. 17 Nov. 21 Nov. 24	ipeg wins bes vs Winnipeg at Winnipeg	t-of-thre 20-14 19-11 12-7	W L L
1962 1964	Winn Nov. 17 Nov. 21 Nov. 24	vs Winnipeg at Winnipeg at Winnipeg at Winnipeg	t-of-thre 20-14 19-11 12-7	W L L
	Winn Nov. 17 Nov. 21 Nov. 24 Winn	vs Winnipeg at Winnipeg at Winnipeg at Winnipeg nipeg wins bes vs BC	t-of-thre 20-14 19-11 12-7 st-of-thre	W L L
	Winn Nov. 17 Nov. 21 Nov. 24 Winn Nov. 14	vs Winnipeg at Winnipeg at Winnipeg at Winnipeg nipeg wins bes vs BC	t-of-thre 20-14 19-11 12-7 st-of-thre 24-10	W L L ee 2-1 L

1505	1404. 10	vo vviiiiipcg	21 0	**
	Nov. 17	at Winnipeg	15-11	L
	Nov. 20	vs Winnipeg	19-12	L
	Wini	nipeg wins bes	t-of-thr	ee 2-1
1967	Nov. 18	vs Ssk.	15-11	W
	Nov. 22	at Ssk.	11-9	L
	Nov. 26	vs Ssk.	17-13	L
	Saskatch	ewan wins bes	t-of-thr	ee 2-1
1968	Nov. 16	at Ssk.	32-0	W
	Nov. 20	vs Ssk.	25-12	(OT)W
	Cal	gary wins bes	t-of-thr	ee 2-0
1969	Nov. 15	at Ssk.	17-11	L
	Nov. 19	vs Ssk.	36-13	L
	Saskatche	ewan wins bes	t-of-thr	ee 2-0
1970	Nov. 14	at Ssk.	28-11	W
	Nov. 18	vs Ssk.	11-3	L
		at Ssk.		
	Ca	lgary wins bes	t-of-thr	ee 2-1
1971	Nov. 13	vs Ssk.	30-21	W
	Nov. 17	at Ssk.	23-21	W
	Cal	gary wins bes	t-of-thr	ee 2-0
1978	Nov. 18	at Edmonton	26-13	L
1979	Nov. 18	at Edmonton	19-7	L
1990	Nov. 18	vs Edmonton	43-23	L
1991	Nov. 17	at Edmonton	38-36	W
1992	Nov. 22	vs Edmonton	23-22	W

1993	Nov. 21	vs Edmonton	29-15	L
1994	Nov. 20	vs BC	37-36	L
1995*	Nov. 12	vs Edmonton	37-4	W
1996	Nov. 17	vs Edmonton	15-12	L
1998	Nov. 15	vs Edmonton	33-10	W
1999	Nov. 21	at BC	26-24	W
2000	Nov. 19	vs BC	37-23	L
2001	Nov. 18	at Edmonton	34-16	W
2008	Nov. 15	vs BC	22-18	W
2009	Nov. 22	at Ssk.	27-17	L
2010	Nov. 21	vs Ssk.	20-16	L
2012	Nov. 18	at BC	34-29	W
2013	Nov. 17	vs Ssk.	35-13	L
2014	Nov. 23	vs Edmonton	43-18	W
2015	Nov. 22	at Edmonton	45-31	L
2016	Nov. 20	vs BC	42-15	W
	*Sta	ampeders played	in North Divisi	on

FINAL RECORD:

Edmonton	6-5
Regina/Saskatchewan	5-5
BC	4-3
Winnipeg	0-6

GREY CUP HISTORY

The Calgary Stampeders have made it to the Grey

seven championships to their credit. The Stamps won their first championship in just their fourth year of existence, claiming the 1948 title. They returned to the Grey Cup in 1949 but this time lost the

Cup 15 times in their history and have

That would mark the end of the Stamps' participation in the big game until nearly two full decades later in 1968.

match to Montreal.

Calgary lost the '68 contest but the appearance started a run in which the Red and White advanced to the Grey Cup three times in four seasons, culminating with a victory in 1971

Then came another drought, this one lasting exactly 20 years before Calgary reached the Grey Cup in 1991. While the Stamps lost the 1991 Grey Cup game to Toronto, the contest nevertheless marked the dawn of an era of Stampeders excellence. The Red and White reached the Grey Cup game six times in 11 years and won three titles.

> After a relatively short lull of six seasons, the Stamps returned to the pinnacle in 2008 and won again in 2014.

YEAR	DATE/OPPONENT	LOCATION	SCORE	RESULT
1948	Nov. 27 vs Ottawa	Toronto	12-7	w
1949	Nov. 26 vs Montreal	Toronto	28-15	L
1968	Nov. 30 vs Ottawa	Toronto	24-21	L
1970	Nov. 28 vs Montreal	Toronto	23-10	L
1971	Nov. 28 vs Toronto	Vancouver	14-11	W
1991	Nov. 24 vs Toronto	Winnipeg	36-21	L
1992	Nov. 29 vs Winnipeg	Toronto	24-10	W
1995	Nov. 19 vs Baltimore	Regina	37-20	L
1998	Nov. 22 vs Hamilton	Winnipeg	26-24	W
1999	Nov. 28 vs Hamilton	Vancouver	32-21	L
2001	Nov. 25 vs Winnipeg	Montreal	27-19	W
2008	Nov. 23 vs Montreal	Montreal	22-14	W
2012	Nov. 25 vs Toronto	Toronto	35-22	L
2014	Nov. 30 vs Hamilton	Vancouver	20-16	W
2016	Nov. 27 vs Ottawa	Toronto	39-33 (OT)	L

HERE'S A CLOSER LOOK AT THE STAMPS' SEVEN GREY CUP CHAMPIONSHIPS:

STAMPEDERS OTTAWA ROUGH RIDERS

36™ GREY CUP AT VARSITY STADIUM IN TORONTO The Stamps capped a 12-0 regular-season record with

this win. It remains the only perfect season in CFL history

SCORING SUMMARY

FIRST QUARTER

OTT — Tony Golab single

SECOND QUARTER

CGY — Norm Hill TD pass from Keith Spaith (Fred Wilmot convert)

THIRD QUARTER

OTT - Bob Paffrath TD run (Eric Chipper convert)

FOURTH QUARTER

CGY - Pete Thodos TD run (Wilmot convert)

STAMPEDERS ARGONAUTS

59[™] GREY CUP AT EMPIRE STADIUM IN VANCOUVER

Turnovers and defence were the order of the day as Calgary avenged its loss the previous season. Of course, Leon McQuay's fumble lives on in infamy.

SCORING SUMMARY

FIRST QUARTER

CGY — Herm Harrison 14-yard TD pass from Jerry Keeling (Larry Robinson convert)

SECOND QUARTER

TOR - Ivan MacMillan 11-yard FG

CGY - Jesse Mims 6-yard TD run (Robinson convert)

THIRD QUARTER

TOR — Roger Scales 33-yard fumble-return TD (lateral from Joe Vijuk) (MacMillan convert)

TOR — MacMillan single on missed 27-yard FG

FOURTH QUARTER

No scoring

STAMPEDERS **BLUE BOMBERS**

80[™] GREY CUP AT EXHIBITION STADIUM IN TORONTO

Doug Flutie passed for 480 yards and a pair of touchdowns while the Stamps received a stellar defensive effort in a convincina win.

SCORING SUMMARY

FIRST QUARTER

CGY - Mark McLoughlin 37-yard FG

CGY - McLoughlin single on 50-yard missed FG

CGY — Dave Sapunjis 35-yard TD catch from Doug Flutie

(McLoughlin convert)

SECOND QUARTER

CGY - McLoughlin 17-vard FG

CGY - McLoughlin 17-yard FG

THIRD QUARTER

No scoring

FOURTH QUARTER

CGY — Allen Pitts 15-yard TD pass from Flutie (McLoughlin convert)

WPG - Troy Westwood 46-yard FG

WPG — Gerald Alphin 27-yard TD pass from Danny McManus (Westwood convert)

STAMPEDERS TIGER-CATS

26 24

19

86[™] GREY CUP AT WINNIPEG STADIUM IN WINNIPEG

Mark McLoughlin nailed a 35-yard field goal at the buzzer for the win and quarterback Jeff Garcia played his final CFL game before finding fame in the National Football League.

SCORING SUMMARY

FIRST QUARTER

CGY — Mark McLoughlin single on 48-yard missed FG

HAM — Paul Osbaldiston 24-yard FG

CGY - McLoughlin 34-yard FG

SECOND QUARTER

CGY — Kelvin Anderson 3-vard TD run

HAM — Osbaldiston 20-yard FG

HAM — Ronald Williams 35-vard TD pass from Danny McManus (Osbaldiston convert)

HAM — Osbaldiston 40-vard FG

THIRD QUARTER

HAM - Osbaldiston single on 32-yard missed FG

HAM — Osbaldiston 66- yard punt single

CGY — Jeff Garcia 1-yard TD run (McLoughlin convert)

FOURTH QUARTER

CGY — McLoughlin 22-yard FG

CGY - McLoughlin 32-yard FG

HAM — Williams 1-yard TD run

CGY - McLoughlin 35-yard FG

STAMPEDERS BLUE BOMBERS

89[™] GREY CUP AT OLYMPIC STADIUM IN MONTREAL

Coming off an 8-10 regular-season record, the Stamps were colossal underdogs against the 14-4 Blue Bombers. It didn't matter, as offence, defence and special teams contributed to the win

SCORING SUMMARY

FIRST QUARTER

WPG - Troy Westwood 29-yard FG

WPG — Westwood single on missed 49-yard FG

SECOND QUARTER

CGY — Mark McLoughlin 37-yard FG

CGY — Marc Boerigter 68-yard TD pass from Marcus Crandell (McLoughlin convert) CGY — Travis Moore 9-yard TD pass from Crandell (McLoughlin convert)

WPG — Arland Bruce III 23-vard TD pass from Khari Jones (Westwood convert)

WPG — Westwood single on missed 54-yard FG

FOURTH QUARTER

CGY — Willie Fells 11-yard TD return on blocked punt (McLoughlin convert)

WPG — Milt Stegall 23-yard TD pass from Jones (Westwood convert)

CGY - McLoughlin 24-yard FG

STAMPEDERS ALOUETTES

96™ GREY CUP AT OLYMPIC STADIUM IN MONTREAL

After starting the season 5-4, the Stamps won 10 of their last 11 games, including their last six contests. The sixth consecutive triumph was in the Grev Cup against the host Alouettes. It also was the third win over Montreal on the season.

SCORING SUMMARY

FIRST QUARTER

MTL — Damon Duval 14-yard FG

SECOND QUARTER

CGY - Sandro DeAngelis 44-yard FG

MTL — Avon Cobourne 16-yard TD run (Duval covert)

MTL - Duval 19-yard FG

CGY — Brett Ralph 20-yard TD pass from Henry Burris (DeAngelis convert)

THIRD QUARTER

CGY - DeAngelis 12-yard FG

MTL — Duval 63-yard punt single CGY — DeAngelis 21-yard FG

FOURTH QUARTER

CGY — DeAngelis 30-yard FG

CGY — DeAngelis 50-yard FG

STAMPEDERS TIGER-CATS

20 16

102ND GREY CUP AT BC PLACE IN VANCOUVER

The offence staked the Stamps to a 17-0 and the defence made several critical stops in the fourth quarter to hold the Tiger-Cats to field goals as Calgary won its seventh Grey Cup championship in franchise history.

SCORING SUMMARY

FIRST QUARTER

CGY - Tate 1-yard TD run (Paredes convert)

SECOND QUARTER

CGY — Tate 1-yard TD run (Paredes convert)

CGY — Paredes 11-yard FG

HAM — Banks 45-yard TD pass from Collaros (Medlock convert)

CGY - Paredes 20-yard FG

FOURTH QUARTER

HAM - Medlock 25-vard FG

HAM - Medlock 12-yard FG

HAM - Medlock 37-yard FG

GREY CUP AWARDS

The following Stamps players have won individual awards at the Grey Cup


' VALUABLE PLAYER

2014 2008 Henry Burris 2001 Marcus Crandell 1998 Jeff Garcia 1992 Doug Flutie 1971 Wayne Harris

MOST OUTSTANDING CANADIAN

2008	Sandro DeAngelis
2001	Aldi Henry
1998	Vince Danielsen
1995	David Sapunjis
1992	David Sapunjis
1991	David Sapunjis
1971	Dick Suderman

STAMPEDERS WALL OF FAME



Instituted in 1985, the Wall of Fame recognizes the great players and important off-field contributors in Stampeders history. The inaugural class of players to have their names and jersey numbers immortalized at McMahon Stadium were Paul Rowe, Wayne (Thumper) Harris and John Helton. Since then, 29 more players and 11 builders have been honoured.

PLAYERS

YEAR	NO.	NAME	YEARS
1985	50	Paul Rowe	1945-50
	55	Wayne Harris	1961-72
	77	John Helton	1969-78
1986	62	Don Luzzi	1958-69
	15	Larry Robinson	1961-74
1988	76	Herm Harrison	1964-72
	21	Harvey Wylie	1956-64
1990	10	Jerry Keeling	1961-72
	00	Sugarfoot Anderson	1949-54
1992	10	Willie Burden	1974-81
	53	Harry Langford	1950-58
1994	22	Tom Forzani	1973-83
	27	Earl Lunsford	1956, 1959-63
1996	56	Tony Pajaczkowski	1955-65
	66	Lloyd Fairbanks	1975-82, 1989-91
1999	22	Lovell Coleman	1960-67
	66	George Hansen	1959-66
2002	14	Peter Liske	1966-68, 1973-74
	48	Keith Spaith	1948-54
2004	18	Allen Pitts	1990-2000
2006	25	Dave Sapunjis	1990-96
	2	J.T. Hay	1979-88
2008	20	Doug Flutie	1992-95
	24	Frank Andruski	1966-73
	59	Rocco Romano	1987, 1992-2000
2010	51	Alondra Johnson	1991-2003
	81	Will Johnson	1989-96
	72	Bernie Morrison	1978-88
2012	32	Kelvin Anderson	1996-2002
	7	Jeff Garcia	1994-98
	17	Rudy Linterman	1968-77
	72	Gerry Shaw	1965-74
2014	11	James Sykes	1978-83
	57, 64	Ron Allbright	1956-67
	67	Jamie Crysdale	1993-2005
	75	Stu Laird	1984-96

BUILDERS

YEAR	NAME
2001	Tony Anselmo
	Tom Brook
	Roy Jennings
	George McMahon
	Frank McMahon
2004	Rogers Lehew
	Stan Schwartz
2006	Dr. Vince Murphy
2010	Jim Finks
2012	Normie Kwong
	Sig Gutsche
2014	Pat Clayton
	George Hopkins

STAMPEDERS IN THE HALL OF FAME

2017 INDUCTEES

Two members of the Stamps family are part of the Canadian Football Hall of Fame's Class of 2017.



KELVIN ANDERSON

In seven years with the Red and White - 1996-2002 -Anderson recorded seven 1,000-yard rushing seasons. Anderson established franchise marks for most 1,000-yard seasons and most consecutive 1,000-vard seasons that stand to this day. Anderson's 8,292 yards on the ground are the second-highest total in Calgary history. Over his Calgary career, Anderson had 52 rushing touchdowns and 24 receiving scores for a total of 76 majors, second only to Allen Pitts in Stampeders history. Anderson played with BC in 2003 and recorded one more 1,000-yard season in his final year in the CFL. The eight consecutive 1,000-yard campaigns are a CFL record. Anderson was a two-time Grey Cup champion with Calgary, winning titles in 1998 and 2001. In 1998, he established a Calgary Grey Cup record that still stands by rushing for 105 yards. Anderson was a CFL all-star three times and a West Division all-star on five occasions. He was Calgary's nominee for the Most Outstanding Player award three times and was twice a finalist for that honour.

NAME	CATEGORY	YEAR
Kelvin Anderson	Player	2017
A.G. (Tony) Anselmo	Builder	2009
Danny Bass	Player	2000
Johnny Bright	Player	1970
T.L. (Tom) Brook	Builder	1975
Wally Buono	Builder	2014
Willie Burden	Player	2001
Jerry (Soupy) Campbell	Player	1996
Royal Copeland	Player	1988
Eddie Davis	Player	2015
Dave Dickenson	Player	2015
Terry Evanshen	Player	1984
Dan Ferrone	Player	2013
Gregory B. Fulton	Builder	1995
Doug Flutie	Player	2008
Miles Gorrell	Player	2013
Dean Griffing	Player	1965
Fritz Hanson	Player	1963
Rodney Harding	Player	2016
Wayne Harris	Player	1976
Herm Harrison	Player	1993
John Helton	Player	1986



STAN SCHWARTZ (BUILDER)

Schwartz' retirement in early 2017 ended a 30-year relationship with the Stampeders. In 1976, Schwartz started his eight-year career as an assistant coach with the Calgary Stampeders. He left his coaching position with the Stamps and became senior executive/manager of McMahon Stadium. In 1995, Schwartz returned to the Stampeders fold as vice-president and general manageradministration. In 1996, he was elevated to the post of Calgary Stampeder Football Club president, a position he held for eight years. He closed out his career with the Red and White as executive vice-president and consultant to the executive committee. In 2009, Schwartz was awarded the CFL's Hugh Campbell Distinguished Leadership Award. The same year also saw the inception of the Stan Schwartz Heart of a Champion Award, which is presented annually to three Calgary high school seniors who display determination, pride, perseverance, dedication, leadership and integrity through their pursuit of excellence on the field, in the classroom and in the community.

NAME	CATEGORY	YEAR
Dick Huffman	Player	1987
Les Lear	Player	1969
Alondra Johnson	Player	2009
Joe Kapp	Player	1984
Jerry Keeling	Player	1989
Normie Kwong	Player	1969
Les Lear	Player	1969
Earl Lunsford	Player	1983
Don Luzzi	Player	1985
Ray Nettles	Player	2005
Bob O'Billovich	Builder	2015
Tony Pajaczkowski	Player	1988
Rudy Phillips	Player	2009
Allen Pitts	Player	2006
Larry Robinson	Player	1998
Rocco Romano	Player	2007
Paul Rowe	Player	1964
Stan Schwartz	Builder	2017
Tom Scott	Player	1998
James West	Player	2016
Harvey Wylie	Player	1980

PRESIDENTS' RING



The Presidents' Ring is presented annually to the Calgary Stampeders player deemed by his teammates to have best combined excellence on the football field with leadership, inspiration and motivational skills.

Deron Mayo was the 2016 winner of this award. In his fifth season with the Stampeders, Mayo served as one of the team captains and he recorded a team-leading 77 tackles in 16 games. He also added a sack, three specialteams tackles, five knockdowns and a fumble recovery.

For his career, Mayo has accumulated 277 tackles, 33 special-teams tackles, 14 sacks, one interception, one forced fumble and six fumble recoveries. He was a starter for the Stamps' Grey Cup-championship team in 2014.

The 28-year-old Hampton, Va., native is an active member of the community and in 2015 he launched his own initiative called Memories with Mayo, a program that sees him make weekly visits to Ronald McDonald House, which provides a home away from home for families who need to travel to Calgary

for a child's medical treatment. Mayo is also a regular on the Stamps basketball team that makes visits to local school during the off-season and he takes part in numerous other community activities.

The Presidents' Ring was established in 1967 by team president George McMahon and general manager Rogers Lehew.

AWARD RECIPIENTS 1967 - Wavne Harris 1968 - Herm Harrison 1969 - Jerry Keeling 1970 - Wavne Harris 1971 - Jerry Keeling 1972 - Larry Robinson 1973 - Rudy Linterman 1986 - Bob Polev 1974 - John Helton 1975 - Willie Burden 1976 - Tom Forzani 1977 - Willie Burden

1978 - James Sykes 1979 - Ed McAleney 1980 - James Sykes 1981 - Lloyd Fairbanks 1982 - Ed McAleney 1983 - Danny Bass 1984 - Lvall Woznesensky 1985 - Bernie Morrison

1987 - Bernie Morrison 1988 - Stu Laird 1989 - Danny Barrett 1990 - Danny Barrett

1991 - Lloyd Fairbanks 1992 - Stu Laird

1993 - Andy McVey 1994 - Allen Pitts 1995 - Stu Laird

1996 - Danny Barrett 1997 - Rocco Romano 1998 - Mark McLoughlin 1999 - Allen Pitts 2000 - Dave Dickenson

2001 - Alondra Johnson 2002 - Alondra Johnson 2003 - Joe Flemina 2004 - Jamie Crysdale

2005 - Jay McNeil

2006 - Jay McNeil 2007 - Henry Burris

2008 - Henry Burris 2009 - Henry Burris 2010 - Rob Lazeo 2011 - Keon Raymond

2012 - Keon Raymond 2013 - Rob Cote 2014 - Corey Mace

2015 - Rob Cote 2016 - Deron Mavo

HERM HARRISON MEMORIAL AWARD

Honouring the memory of one the legendary figures in Stampeders history, the Herm Harrison Memorial Award was instituted in 2014 and recognizes a Stampeders player who distinguishes himself in the field of community service. Harrison passed away on Nov. 2, 2013, at the age of 74.

One of the franchise's all-time greats, Harrison played for the Stampeders from 1964-72 and was a West Division all-star on six occasions and a CFL all-star three times. Harrison settled in Calgary after his playing career and was an active member of numerous community activities as an alumnus. Among the many causes he supported, the Special Olympics were a particular favourite. He was added to the Stampeders Wall of Fame in 1988 and inducted into the Canadian Football Hall of Fame in 1993.

In 2016, Bo Levi Mitchell won his second consecutive Herm Harrison Memorial Award. Mitchell lives in Calgary year-round and works with a number of charitable organizations.

The 2015 season saw the launch of Bo's Quarterback Club, a program that gives youth players and coaches the opportunity to attend Stampeders home games as his guest and meet with him afterwards.

In December, the Calgary guarterback held his second annual Mitchell's Miracle Day as he and his wife Madi collected contributions from individuals and businesses and brought underprivileged youngsters on a Christmas shopping spree to purchase gifts for their families and surprise them with gifts from their own wish lists.

Mitchell works with a number of other charitable organizations including Vecova, an organization whose mandate is to help create a society in which individuals with disabilities are integral and valued members, and YouthLink Calgary, a program dedicated to helping youth to make positive life choices and become responsible citizens in their communities. He also serves as an instructor at the Dickenson Passing Academy.

Mitchell sits on the Big Brothers Big Sisters of Calgary and Area board and worked with former Canadian Olympian Michael Smith in a fundraising campaign that brought more than \$200,000 to the organization. Mitchell himself is a Big Brother. Mitchell also takes part in bi-weekly PRYME (Police Recreational Youth Mentoring Experience) events. PRYME's mission is to give young people the unique opportunity to build positive relationships with members of the Calgary Police Service.

Mitchell also takes part in numerous other community endeavours including fundraising events, the Stamps' offseason basketball program and the TELUS Stamp of a Champ program focusing on youth empowerment and online safety.

AWARD RECIPIENTS

2013 - Rob Cote 2014 - Randy Chevrier 2015 - Bo Levi Mitchell 2016 - Bo Levi Mitchell

RECENT DRAFT

2017	7				201	1			
ROUND	OVERALL	PLAYER	POS	COLLEGE	ROUND	OVERALL	PLAYER	POS	COLLEGE
1	6	Randy Colling	DL	Gannon	1	3	Anthony Parker	WR	Calgary
2	17	Julan Lynch	WR	Saskatchewan	2	9	Junior Turner	DL	Bishop's
3	25	Tunde Adeleke	DB	Carleton	4	26	Akwasi Antwi	DL	Mount Allison
4	28	Ante Milanovic-Litre	RB OI	Simon Fraser	4	29 34	Brad Sinopoli	QB BB	Ottawa
5 6	43 52	Felix Gacusana	0.2	Simon Fraser	5 6	34 45	Matt Walter		Calgary
		Alexandre Gagnon	DL	Sherbrooke	ь	45	Jared Manchulenko	TE	Concordia
7 8	61 70	Adam Laurensse	DB WR	Calgary	2010	7			
		Richard Sindani	WH	Calgary Colts	ROUND	OVERALL	PLAYER	POS	COLLEGE
2018	•				1	5	Rob Maver	K/P	Guelph
ROUND	OVERALL	PLAYER	POS	COLLEGE	2	13	Taurean Allen	DB	Wilfrid Laurier
1	6	Alex Singleton	LB	Montana State	3	17	John Bender	0L	Nevada
2	15 33	Juwan Brescacin	WR OI	Northern Illinois	3	21 37	J'Michael Deane	OL I B	Michigan State
4		Roman Grozman		Concordia	5		Karl McCartney		Saint Mary's
5 5	38 42	Jean-Philippe Bolduc	LB DB	Laval	6	46	Oamo Culbreath	0L	UBC
5 6		Pierre-Luc Caron		Laval	200	9			
8	51 68	Michael Kashak Quinn Horton	DL OI	McMaster Simon Fraser	ROUND	OVERALL	PLAYER	POS	COLLEGE
0	00	Quillii norton	UL	SIIIIOII FI asei	1	8	Eric Fraser	DB	Central Michigan
2015	5				2	16	Tristan Black	LB	Wayne State
ROUND	OVERALL	PLAYER	POS	COLLEGE	3	24	John Hashem	OI.	Regina
1	9	Karl Lavoie	0L	Laval	4	28	Spencer Armstrong	REC	Air Force
2	18	Lemar Durant	WR	Simon Fraser	4	30	Steve Myddelton	0L	St. Francis Xavier
3	19	Tyler Varga	RB	Yale	4	32	Scott McHenry	REC	Saskatchewan
3	22	Tevaughn Campbell	DB	Okanagan Sun jrs.	5	40	Osie Ukwuoma	DL	Queen's
3	27	William Langlais	FB	Sherbrooke	6	48	John Kanaroski	REC	Regina
5	44	Dexter Janke	DB	Saskatchewan	U	40	JUIIII Nalialuski	NEU	neyilla
6	53	Aaron Picton	0L	Regina	200	8			
7	62	Andrew Buckley	QB	Calgary	ROUND		PLAYER	POS	COLLEGE
		rinaron Basiley	u.o	ouigui y	1	2	Dimitri Tsoumpas	01	Weber State
2014	ļ				1	3	Jesse Newman	0L	Louisiana-Lafayette
ROUND	OVERALL	PLAYER	POS	COLLEGE	2	16	Fernand Kashama	DF	Western Michigan
1	1	Pierre Lavertu	0L	Laval	4	27	Ronald Hilaire	DL	Buffalo
1	7	Quinn Smith	DL	Concordia	5	35	Jon Gott	01	Boise State
2	16	Max Caron	LB	Concordia	6	43	Jonathan Lapointe	FB	Montreal
3	19	Laurent Duvernay-Tardif		McGill		_			
3	24	Adam Thibault	DB	Laval	200	7			
3	25	Joe Circelli	0L	Western	ROUND	OVERALL	PLAYER	POS	COLLEGE
4	34	Derek Wiggan	DL	Queen's	1	3	Mike Gyetvai	0L	Michigan State
5	40	Tyler Crapigna	K/P	McMaster	1	5	Justin Phillips	LB	Wilfrid Laurier
7	61	Brian Marshall	REC	Western	1	6	Jarbari Arthur	REC	Akron
2013	,				2	14	Kevin Challenger	REC	Boston College
					3	21	Patrick MacDonald	DL	Alberta
ROUND	OVERALL	PLAYER	POS	COLLEGE	5	35	Henry Bekkering	REC	Eastern Washington
1	7 13	Brander Craighead	OL DI	UTEP	5	38	Ian Hazlett	LB	Queens's
2		Ben D'Aguilar		McMaster	6	45	Greg Hetherington	REC	McGill
2	16	Brett Jones	0L	Regina	500	_			
3 4	25 28	Yannick Morin-Plante		Laval	<i>200</i>	Ь			
6	28 48	Charlie Power	REC OL	Saskatchewan Western	ROUND	OVERALL	PLAYER	POS	COLLEGE
7	46 59	Shane Bergman	DL P		2	13	Jon Cornish	RB	Kansas
/	59	Dumitru Ionita	٢	Concordia	4	27	Riley Clayton	0L	Manitoba
2012	•				4	30	Gerald Commissiong	RB	Stanford
ROUND	OVERALL	PLAYER	POS	COLLEGE	5	38	Derek Armstrong	0L	St. Francis Xavier
1	5	Ameet Pall	DL	Wofford	6	44	Andre Knights	DB	Saint Mary's
3	15	Keenan MacDougall	DB	Saskatchewan	6	46	Marc Trepanier	LB	Montreal
3	19	Billy Peach	0L	Jacksonville	700	_			
4	27	Brad Erdos	0L	Simon Fraser	<i>200</i>				
4	30	Adam Berger	DB	Simon Fraser	ROUND	OVERALL	PLAYER	POS	COLLEGE
5	31	Mike Filer	01	Mount Allison	1	1	Miguel Robede	DL	Laval
6	43	Jordan Spence	DI	Eastern Oregon	2	10	Godfrey Ellis	0L	Acadia
6	45	Wilkerson DeSouza	LB	Toronto	3	19	John Comiskey	0L	Windsor
U	-10	viiikoroon Dooduza		10101110	4	27	Kyler Jukes	0L	Regina
					5	36	David Hewson	LB	Manitoba
					5	36 45	David Hewson Brett Ralph	LB REC	Manitoba Alberta

Note: Current players in red as of June 9, 2017.



ALL-TIME COACHING RECORDS







Jerry Williams

Dean Griffing	Jerry William	18	Jack Gotta		
YEARS	HEAD COACH	REGULAR SEASON	PLAYOFFS	GREY CUP	
1945-47	Dean Griffing	9-7	4-4	_	
1948-52	Les Lear	40-30	3-2-1	1-1	
1953	Bob Snyder	3-12-1	_	_	
1954	Larry Siemering	8-8	_	_	
1955-56	Jack Hennemeier	6-19	_	_	
1956-60	Otis Douglas	22-34-2	0-1-1	_	
1960	Steve Owen	6-6-1	0-2	_	
1961-64	Bobby Dobbs	38-23-3	7-9	_	
1965-68, 1981	Jerry Williams	41-26-1	5-4	0-1	
1969-73	Jim Duncan	38-38-1	6-3	1-1	
1973-75	Jim Wood	11-18	_	_	
1975-76	Bob Baker	2-13-1	_	_	
1976	Joe Tiller	2-3-1	_	_	
1976-79, 1982-83	Jack Gotta	42-34-4	2-3	_	
1980-81	Ardell Wiegandt	14-14	0-1	_	
1984-85	Steve Buratto	6-15	_	_	
1985	Bud Riley	3-8	_	_	
1986-87	Bob Vespaziani	13-13	0-1	_	
1987-89	Lary Kuharich	24-22	0-2	_	
1990-2002	Wally Buono	153-79-2	12-6	3-3	
2003	Jim Barker	5-13	_	_	
2004	Matt Dunigan	4-14	_	_	
2005-07	Tom Higgins	28-25-1	0-3	_	
2008-15	John Hufnagel	102-41-1	6-5	2-1	
2016	Dave Dickenson	15-2-1	1-0	0-1	

REGULAR SEASON

MOST GAMES COACHED

234 Wally Buono 144 John Hufnagel

80 Jack Gotta 77 Jim Duncan

70 Les Lear

Jerry Williams Bobby Dobbs

MOST VICTORIES

153 Wally Buono John Hufnagel 102

42 Jack Gotta

Jerry Williams

Les Lear Bobby Dobbs 38 Jim Duncan

MOST LOSSES

Wally Buono 79 John Hufnagel

41 Jim Duncan

Jack Gotta Otis Douglas

Les Lear

PLAYOFFS

MOST VICTORIES

Wally Buono Bobby Dobbs

6 Jim Duncan

John Hufnagel Jerry Williams Dean Griffing

MOST LOSSES

Bobby Dobbs 6

Wally Buono John Hufnagel 5

Dean Griffing Jerry Williams

GREY CUP

MOST VICTORIES

Wally Buono John Hufnagel 2

Les Lear Jim Duncan

MOST LOSSES

Wally Buono John Hufnagel

Jerry Williams

Les Lear Jim Duncan

Dave Dickenson

INDIVIDUAL RECORDS

SCORING (TOTAL DOINTS)

SCORING (TOTAL POINTS)			
CARE	ER		
2,957	Mark McLoughlin	(664 FG, 815 Con., 150 S)	1988-2003
1,275	J.T. Hay	(282 FG, 320 Con., 109 S)	1979-88
1,037	Rene Paredes	(259 FG, 255 Con., 23 S)	2011-16
1,030	Larry Robinson	(9 TD, 171 FG, 362 Con., 101 S)	1961-74
930	Sandro DeAngelis	(218 FG, 256 Con., 20 S)	2005-09
710	Allen Pitts	(117 TD, 4 two-point conversions)	1990-2000
578	Cyril McFall	(134 FG, 131 Con., 45 S)	1974-78
458	Kelvin Anderson	(76 TD, 1 two-point convert)	1996-2002
404	Nik Lewis	(67 TD, 1 two-point convert)	2004-14
378	Tom Forzani	(62 TD, 3 two-point converts)	1973-83
366	Joffrey Reynolds	(61 TD)	2004-11
366	Lovell Coleman	(61 TD)	1960-67
346	Travis Moore	(57 TD, 2 two-point converts)	1994, 1996-2002
336	Earl Lunsford	(56 TD)	1956, 1959-63
SEAS	***		
220	Mark McLoughlin	(50 FG, 63 Con., 7 S)	1995
220	Mark McLoughlin	(54 FG, 55 Con., 3 S)	1996
217	Sandro DeAngelis	(50 FG, 61 Con., 6 S)	2008
215	Mark McLoughlin	(47 FG, 63 Con., 11 S)	1993
214	Sandro DeAngelis	(56 FG, 42 Con., 4 S)	2006
213	Rene Paredes	(54 FG, 49 Con., 2 S)	2013
209	Mark McLoughlin	(45 FG, 56 Con., 18 S)	1990
208	Mark McLoughlin	(46 FG, 57 Con., 13 S)	1991
208	Mark McLoughlin	(44 FG, 63 Con., 13 S)	1992
203	Rene Paredes	(56 FG, 30 Con., 5 S)	2016
202	Mark McLoughlin	(48 FG, 43 Con., 15 S)	1989
199	Mark McLoughlin	(37 FG, 80 Con., 8 S)	1994
GAME			
30	Earl Lunsford	(5 TD)	vs Edm., Sept. 3, 1962
26	Mark McLoughlin	(8 FG, 2 Con.)	vs Ssk., Aug. 5, 1996
24	Gene Filipski	(4 TD)	at BC, Nov. 5, 1961
24	Herm Harrison	(4 TD)	at Wpg., Sept. 2, 1970

(6 FG, 5 Con.)

(6 FG, 3 Con.)

(6 FG. 3 Con.)

(6 FG, 3 Con.)

1974-78

FIELD GOALS				
CAREER				
664	Mark McLoughlin	1988-2003		
282	J.T. Hay	1979-88		
259	Rene Paredes	2011-16		
218	Sandro DeAngelis	2005-09		
171	Larry Robinson	1961-74		

Sandro DeAngelis

Sandro DeAngelis

Mark McLoughlin

Mark McLoughlin

Cyril McFall SEASON

134

21

21

21

OLM.	JLAJUN		
56	Rene Paredes	2016	
56	Sandro DeAngelis	2006	
54	Rene Paredes	2013	
54	Mark McLoughlin	1996	
50	Mark McLoughlin	1995	
50	Sandro DeAngelis	2008	
48	Mark McLoughlin	1989	
48	Mark McLoughlin	1999	
47	Mark McLoughlin	1993	
46	Mark McLoughlin	1991	
45	Mark McLoughlin	1990	
44	Mark McLoughlin	1992	
43	Mark McLoughlin	2000	
GAM	F		

- Mark McLoughlin
- vs Ssk., Aug. 5, 1996 6 Sandro DeAngelis (3 times) vs Tor., Sept. 23, 2006 at Ssk., July 8, 2006 at Ssk., Oct. 23, 2005
- Mark McLoughlin (5 times) at BC, July 11, 1991 vs Ssk., Oct. 22, 1995 vs Ssk., Nov. 3, 1996 at Mtl., Aug. 28, 1998 at Wpg., July 14, 2000

CONVERTS CAREER

815

Mark McLoughlin

Larry Robinson

320	J.T. Hay	1979-88
256	Sandro DeAngelis	2005-09
255	Rene Paredes	2011-16
131	Cyril McFall	1974-78
SEASO	ON	
80	Mark McLoughlin	1994
70	Rob Maver	2010
63	Mark McLoughlin	1992
63	Mark McLoughlin	1993
63	Mark McLoughlin	1995
63	Mark McLoughlin	2000
61	Sandro DeAngelis	2008
57	Mark McLoughlin	1991
56	Mark McLoughlin	1990
56	Mark McLoughlin	1998
55	Mark McLoughlin	1996
54	Sandro DeAngelis	2005
53	Rene Paredes	2014
51	Sandro DeAngelis	2007
GAME		

at Ssk., July 8, 2006

at BC, July 11, 1991

vs Ssk., Nov. 3, 1996


1988-2003

vs Tor., Sept. 23, 2006

Mark McLoughlin vs Wpg., July 23, 1994

Mark McLoughlin vs BC, July 29, 1994

Mark McLoughlin at Ott., July 13, 1995



Allen Pitts

TOUCHDOWNS

CARE	R	
117	Allen Pitts	1990-2000
76	Kelvin Anderson	1996-2002
67	Nik Lewis	2004-14
62	Tom Forzani	1973-83
61	Joffrey Reynolds	2004-11
61	Lovell Coleman	1960-67
57	Travis Moore	1994, 1996-2002
56	Earl Lunsford	1956, 1959-63
53	Jon Cornish	2007-15
50	Willie Armstead	1976, 1978-83
49	James Sykes	1978-83
48	Willie Burden	1974-81
47	David Sapunjis	1990-96
43	Jeremaine Copelar	nd 2005-09
43	Herm Harrison	1964-72
43	Terry Evanshen	1966-69
SEASO	ON	
21	Allen Pitts	1994
19	Tony Stewart	1994
17	Terry Evanshen	1967
16	Kelvin Anderson	1998
15	Lovell Coleman	1963
15	Willie Burden	1975
15	James Sykes	1978
15	Derrick Crawford	1990
15	Allen Pitts	1991
15	David Sapunjis	1993
15	Travis Moore	2000
15	Romby Bryant	2010
14	Jon Cornish	2014
14	Kelvin Anderson	1996
13	Jon Cornish	2012
13	Joffrey Reynolds	2009
13	Earl Lunsford	1960

Allen Pitts GAME Earl Lunsford

13 13

13

vs Edm., Sept. 3, 1962

Jim Dillard

Keyvan Jenkins

1963

1991

1992

- Jon Cornish vs Ssk., Aug. 9, 2013
- Gene Filipski

at Wpg., Sept. 2, 1970

RUSHING

YARDS CAREER

9,213	Joffrey Reynolds	2004-11
8,292	Kelvin Anderson	1996-2002
6,994	Earl Lunsford	1956, 1959-63
6,844	Jon Cornish	2007-15
6,395	Lovell Coleman	1960-67
6,234	Willie Burden	1974-81
5,361	James Sykes	1978-83
3,724	Henry Burris	1997-99, 2005-11
2,358	Jeff Garcia	1994-98
2,357	Hugh McKinnis	1970-72
2,267	Ted Woods	1964-66, 1968-69
2,228	Tim Petros	1984-90
2,110	Gary Allen	1986-88
2,090	Doug Flutie	1992-95
2,076	Gene Filipski	1958-61
2,051	Tony Stewart	1993-95
2,009	Keyvan Jenkins	1990-93
SEASO	ON	
1,896	Willie Burden	1975
1.813	Jon Cornish	2013

SEASO	DN	
1,896	Willie Burden	1975
1,813	Jon Cornish	2013
1,794	Earl Lunsford	1961
1,629	Lovell Coleman	1964
1,541	Joffrey Reynolds	2006
1,509	Lovell Coleman	1965
1,504	Joffrey Reynolds	2009
1,457	Jon Cornish	2012
1,453	Joffrey Reynolds	2005
1,383	Kelvin Anderson	2001
1,343	Earl Lunsford	1960
1,343	Lovell Coleman	1963
1,325	Kelvin Anderson	1998
1,310	Joffrey Reynolds	2008
1,306	Kelvin Anderson	1999
1,283	Earl Lunsford	1956
	1,896 1,813 1,794 1,629 1,541 1,509 1,504 1,457 1,453 1,383 1,343 1,343 1,325 1,310 1,306	1,813 Jon Cornish 1,794 Earl Lunsford 1,629 Lovell Coleman 1,541 Joffrey Reynolds 1,509 Lovell Coleman 1,457 Jon Cornish 1,453 Joffrey Reynolds 1,383 Kelvin Anderson 1,345 Lunsford 1,345 Lovell Coleman 1,325 Kelvin Anderson 1,310 Joffrey Reynolds 1,306 Kelvin Anderson

1980

2007 2010

1,200	Joilrey Reynolds	201
GAME		
238	Lovell Coleman	
	at Ham., Sept. 15, 1964	
238	Willie Burden vs Wpg., Nov. 2, 1	975
224	Lovell Coleman	
	vs Edm., Aug. 18, 1965	

1,263 James Sykes

1,231 Joffrey Reynolds

211 Earl Lunsford vs Edm., Sept. 5, 1960 Earl Lunsford vs BC, Nov. 5, 1961

208 Jon Cornish vs Wpg., Oct. 5, 2013 189 Joffrey Reynolds

vs Tor., Oct. 16, 2004 185 Jon Cornish at Edm., Sept. 7, 2012 185 Joffrey Reynolds

vs Ott., Sept. 22, 2005 180 Jon Cornish vs. Edm. Sept. 28, 2012

179 Kelvin Anderson vs Ham., Oct. 8, 2001

175 Jon Cornish vs Ssk., Aug. 9, 2013 175 Kelvin Anderson

vs Edm., Oct. 25, 1998 174 Jon Cornish vs Tor, Sept. 13, 2014

172 Jon Cornish vs BC, June 28, 2013 170 Jon Cornish at Ham., Aug. 9, 2012

167 Kelvin Anderson at Ham., Oct. 11, 1998

163 Jon Cornish vs Edm, Sept. 1, 2014 162 Joffrey Reynolds

vs Wpg., Sept. 15, 2006 Saladin McCullough 161

at Ott., Sept. 26, 2003 Jon Cornish at Wpg., Oct. 18, 2014

ATTEMPTS CAREER

Kelvin Anderson	1996-2002
Joffrey Reynolds	2004-11
Willie Burden	1974-81
Earl Lunsford	1956, 1959-63
	Joffrey Reynolds Willie Burden

1,084	Lovell Coleman		1960-67
1,047	James Sykes		1978-83
1,026	Jon Cornish		2007-15
565	Henry Burris	1997-99	2005-11
488	Tim Petros		1984-90
480	Ted Woods	1964-66,	1968-69
460	Hugh McKinnis		1970-72
414	Tony Stewart		1993-95
412	Keyvan Jenkins		1990-93
SEASO			
332	Willie Burden		1975
296	Earl Lunsford		1961
262	Kelvin Anderson		1999
262	Kelvin Anderson		2001
260	Lovell Coleman		1964
259	Jon Cornish		2012
259	Joffrey Reynolds		2006
258	Jon Cornish		2013
249	Lovell Coleman		1965
247	Joffrey Reynolds		2005
246	Kelvin Anderson		1997
240	James Sykes		1981
240	Kelvin Anderson		1996
237	Lovell Coleman		1963
236	Kelvin Anderson		1998
235	Joffrey Reynolds		2009
227	Joffrey Reynolds		2008
222	James Sykes		1980
221	Kelvin Anderson		2002
220	Willie Burden		1977
217	Joffrey Reynolds		2010
216	Earl Lunsford		1956
214	Earl Lunsford		1960
214	Joffrey Reynolds		2007
208	Tony Stewart		1994
206	Jerome Messam	1	2016
205	Gary Allen		1986
205	Hugh McKinnis		1970
GAME			
36	Lovell Coleman		
	at Wpg., Aug. 12,		
34	Willie Rurden vs W	Ina Nov :	1075

36	Lovell Coleman
	at Wpg., Aug. 12, 1963
34	Willie Burden vs Wpg., Nov. 2, 1975
31	Earl Lunsford vs BC, Nov. 5, 1961
29	Joffrey Reynolds
	vs Ott., Sept. 22, 2005
29	Kelvin Anderson
	vs Edm., Oct. 25, 1998
26	Earl Lunsford at Edm., Oct. 15, 1960
26	Kelvin Anderson
	at Wpg., Aug. 14, 1997
26	Kelvin Anderson
	at Ham., Oct. 11, 1998

Kelvin Anderson 1.000-YARD SEASONS CARFER

vs Ham., Oct. 1, 1999

26

UAI	VALLELL			
7	Kelvin Anderson	1996-2002		
6	Joffrey Reynolds	2005-11		
5	Earl Lunsford	1956, 1959-63		
4	James Sykes	1978-83		
3	Lovell Coleman	1960-67		
3	Jon Cornish	2007-14		
2	Willie Burden	1974-81		

CONSECUTIVE 1.000-YARD SEASONS

7	Kelvin Anderson	1996-2002
6	Joffrey Reynolds	2005-10
4	Earl Lunsford	1959-62
3	Jon Cornish	2007-14
3	Lovell Coleman	1963-65
3	James Sykes	1980-82

100-YARD GAMES

ER	
Joffrey Reynolds	2004-11
Earl Lunsford	1956,1959-63
Lovell Coleman	1960-67
Kelvin Anderson	1996-2002
Willie Burden	1974-81
	Joffrey Reynolds Earl Lunsford Lovell Coleman Kelvin Anderson

22	Jon Cornish	2007-15
18	James Sykes	1978-83
SEA	SON	
10	Willie Burden	1975
9	Jon Cornish	2013
9	Joffrey Reynolds	2009
8	Lovell Coleman	1964
8	Earl Lunsford	1961
7	Kelvin Anderson	2001
COI	NSECUTIVE	

100-YARD GAMES

100	inib uniib	
5	Jon Cornish	2013
5	Willie Burden	1975
4	Earl Lunsford	196
4	Lovell Coleman	1964
4	Willie Burden	1975
4	Kelvin Anderson	200
1.04	ICECT DUBINING DI AVC	

LONGEST RUNNING PLAYS

89	Hugh McKinnis at Ssk., July 3, 1971
89	Bill Van Burkleo
	at Edm., Sept. 6, 1971
87	Lewis Walker at Ott., Sept. 14, 1984
86	Ed Buchanan at BC, Aug. 8, 1962
85	Earl Lunsford
	vs Edm., Sept. 5, 1960
85	Lovell Coleman
	at Ham., Sept. 15, 1964
84	James Sykes vs Ham., Oct. 17, 1982
84	Rock Preston vs Tor., Aug. 4, 2000

TOUCHDOWNS CARFER

UNITE	.11	
55	Earl Lunsford	1956, 1959-63
53	Joffrey Reynolds	2004-11
52	Kelvin Anderson	1996-2002
45	James Sykes	1978-83
44	Jon Cornish	2007-15
41	Lovell Coleman	1960-67
39	Henry Burris	1997-99, 2005-11
35	Doug Flutie	1992-95
32	Willie Burden	1974-81
24	Jeff Garcia	1994-98
24	Drew Tate	2009-16
21	Jerry Keeling	1961-72
18	Tim Petros	1984-90
18	Danny Barrett	1983-85, 1989-91,
		1996
18	Keyvan Jenkins	1990-93
18	Tony Stewart	1993-95
SEASO	IN	

18	Tony Stewart	1993-95
SEAS	ON	
14	Tony Stewart	1994
13	Earl Lunsford	1960
13	Lovell Coleman	1963
13	James Sykes	1978
12	Jon Cornish	2013
11	James Sykes	1982
11	Doug Flutie	1992
11	Doug Flutie	1993
11	Joffrey Reynolds	2009
11	Henry Burris	2009
11	Jon Cornish	2012
11	Jerome Messam	2016
10	Earl Lunsford	1959
10	Earl Lunsford	1961
10	Lovell Coleman	1964
10	Willie Burden	1975
10	James Sykes	1980
10	Keyvan Jenkins	1991
10	Kelvin Anderson	1996
10	Joffrey Reynolds	2008
10	Drew Tate	2014

5 Earl Lunsford at Edm., Sept. 3, 1962 Jon Cornish vs. Ssk., Aug. 9, 2013 3 16 tied at 3; most recent -Joffrey Reynolds at Ssk., Oct. 17, 2009

GAME

PASSING		ATTI CARE	ATTEMPTS			COMPLETIONS CAREER		
YARI	75		3,677	Henry Burris	1997-99, 2005-11	2,267	Henry Burris	1997-99, 2005-
CARE			2,382	Doug Flutie	1992-95	1,438	Doug Flutie	1992-
	Henry Burris	1997-99, 2005-11	2,024	Jeff Garcia	1994-98	1,250	Jeff Garcia	1994-
	Doug Flutie	1992-95	1,971	Peter Liske	1966-68, 1973-74	1,146	Bo Levi Mitchell	2012-
	Peter Liske	1966-68, 1973-74	1,788	Jerry Keeling	1961-72	1,145	Peter Liske	1966-68, 1973-
- 1	Jeff Garcia	1994-98	1,732	Bo Levi Mitchell	2012-16	935	Jerry Keeling	1961-
	Bo Levi Mitchell	2012-16	1,564	Marcus Crandell	2001-04	864	Marcus Crandell	2001-
	Jerry Keeling	1961-72	1,392	Eagle Day	1961-66	818	Eagle Day	1961-
	Marcus Crandell	2001-04	1,289	Danny Barrett	1983-85, 1989-91,	678	Danny Barrett	1983-85, 1989-
	Eagle Day	1961-66			1996			19
	Danny Barrett	1983-85, 1989-91,	1,166	Keith Spaith	1948-54	656	Dave Dickenson	1997-2000, 20
1996	Danny Danott	1000 00, 1000 01,	1,079	Ken Johnson	1978-81	620	Ken Johnson	1978-
	Dave Dickenson	1997-2000, 2008	1,050	Rick Johnson	1985-88	555	Keith Spaith	1948-
8,906		1948-54	1,007	Dave Dickenson	1997-2000, 2008	548	Kevin Glenn	2012
8,427		1978-81	921	John Hufnagel	1976-79	508	John Hufnagel	1976-
7,063		1976-79	830	Rick Worman	1986-88, 1990	SEAS	-	
6,972		1985-88	SEAS		,	416	Doug Flutie	19
	Kevin Glenn	2012-13	703	Doug Flutie	1993	412	Bo Levi Mitchell	20
	Rick Worman		688	Doug Flutie	1992	403	Doug Flutie	19
SEAS		1986-88, 1990	659	Doug Flutie	1994	396	Doug Flutie	19
	Doug Flutie	1993	606	Bo Levi Mitchell	2016	381	Henry Burris	20
			604	Rick Johnson	1986	370	Henry Burris	20
	Doug Flutie	1992	591		2008	364	Bo Levi Mitchell	20
5,726	Doug Flutie	1994		Henry Burris		354	Jeff Garcia	
5,385		2016	571	Henry Burris	2009		Jeff Garcia	19
	Henry Burris	2008	566	Jeff Garcia	1997	349		19
	Henry Burris	2010	559	Henry Burris	2010	339	Henry Burris	20
4,831	Henry Burris	2009	555	Bo Levi Mitchell	2015	325	Kevin Glenn Dave Dickenson	20
	Dave Dickenson	2000	554	Jeff Garcia	1998	317		20
4,573	Jeff Garcia	1997	537	Henry Burris	2006	315	Jeff Garcia	19
4,479		1967	537	Jeff Garcia	1996	305	Henry Burris	20
	Henry Burris	2006	516	Marcus Crandell	2002	303	Peter Liske	19
4,551	Bo Levi Mitchell	2015	508	Peter Liske	1967	302	Rick Johnson	19
	Rick Johnson	1986	493	Dave Dickenson	2000	285	Henry Burris	20
	Peter Liske	1968	487	Kevin Glenn	2012	281	Henry Burris	21
	Henry Burris	2005	471	Henry Burris	2007	271	Peter Liske	19
	Henry Burris	2007	442	Henry Burris	2011	268	Marcus Crandell	20
4,276		1998	438	Peter Liske	1968	265	Henry Burris	20
4,225		1996	438	Danny Barrett	1991	GAME		
	Kevin Glenn	2012	435	Henry Burris	2005	37	Doug Flutie at Ssk	c., Oct. 23, 1993
	Marcus Crandell	2002	417	Bo Levi Mitchell	2014	34	Ken Johnson at B	C, Aug. 29, 1981
3,687		2011	411	Jerry Keeling	1969	34	Doug Flutie vs Tor	., July 28, 1993
	Danny Barrett	1991	409	Peter Liske	1973	34	Marcus Crandell	
3,407	Marcus Crandell	2001	GAME				at Edm., Sept. 10,	2004
3,389	Bo Levi Mitchell	2014	63	Doug Flutie at Ssk	., Aug. 7, 1992	33	Peter Liske vs BC	Oct. 26, 1968
3,358	Jeff Garcia	1995	59	Marcus Crandell		33	Jeff Garcia vs Edn	n., Sept. 4, 1995
3,179	Jerry Keeling	1969		at Edm., Sept. 10,	2004	33	Jeff Garcia at Ssk	., Aug. 7, 1998
3,126	Eagle Day	1963	57	Danny Barrett vs E	3C, Aug. 8, 1991	32	Gerry Dattilio vs T	or., July 7, 1983
3,060	Joe Kapp	1960	56	Doug Flutie at Ssk	., Oct. 23, 1993	32	Danny Barrett vs I	3C, Aug. 8, 1991
3,048	Dave Dickenson	1999	52	Doug Flutie vs Tor.	., July 7, 1993	32	Doug Flutie vs Edr	m, Sept. 7, 1992
3,021	Rick Worman	1987	52	Jeff Garcia at Mtl.	, July 9, 1997	32	Doug Flutie	
3,019	Ken Johnson	1980	51	Doug Flutie at Wpg	g., Aug. 13, 1993		vs Baltimore, Aug	. 6, 1995
GAME	:		51	Marcus Crandell		TO!!	-	
556	Doug Flutie at Ott	Aug. 6. 1993		vs Ham., July 4, 2	2004		CHDOWN PAS	SES
553		c., Sept. 29, 1968	50	Tommy Jones at C		CARE		
547	Doug Flutie at Ssl		49	Ken Johnson at BO	C. Aug. 29, 1981	203	Henry Burris	1997-99, 2005
546	Jeff Garcia vs Edr		49	Doug Flutie vs Edr		140	Doug Flutie	1992
487	Doug Flutie at Ssl		49	Doug Flutie	, ,,,,,,,,,,,,,,,,,,,,,,,,,,,,,,,,,,,,,	111	Jeff Garcia	1994
	Doug Flutie at Wp		-	vs Baltimore, Aug	. 6. 1995	106	Peter Liske	1966-68, 1973
			48	Peter Liske at Edm		92	Bo Levi Mitchell	2012
481			48	Doug Flutie at Edn		89	Jerry Keeling	1961
481 479	Henry Burris at Ed			- ougallo ut Lull	,ag. 20, 1002	68	Danny Barrett	1983-85, 1989
481 479 477	Henry Burris at Ed Doug Flutie vs To			Dave Dickenson		1		
481 479 477 476	Henry Burris at Ed Doug Flutie vs To Dave Dickenson	., July 28, 1993	48	Dave Dickenson at Wng July 14 3	2000			19
481 479 477 476	Henry Burris at Ed Doug Flutie vs Tol Dave Dickenson at Ssk., July 28, 2	., July 28, 1993	48	at Wpg., July 14, 2		64	Dave Dickenson	
481 479 477 476	Henry Burris at Ed Doug Flutie vs To Dave Dickenson at Ssk., July 28, 2 Dave Dickenson	., July 28, 1993 2000	48 47	at Wpg., July 14, 2 Danny Barrett vs 0	Ott., Aug. 22, 1990	64 61	Dave Dickenson Eagle Day	1997-2000, 20
481 479 477 476 457	Henry Burris at Ed Doug Flutie vs To Dave Dickenson at Ssk., July 28, 2 Dave Dickenson at Edm., Sept. 10	., July 28, 1993 2000	48 47 47	at Wpg., July 14, 2 Danny Barrett vs 0 Doug Flutie vs BC,	ott., Aug. 22, 1990 July 21, 1995	1		1997-2000, 20 1961
481 479 477 476	Henry Burris at Ed Doug Flutie vs To Dave Dickenson at Ssk., July 28, 2 Dave Dickenson at Edm., Sept. 10 Dave Dickenson	., July 28, 1993 2000 , 1999	48 47 47 47	at Wpg., July 14, 2 Danny Barrett vs O Doug Flutie vs BC, Troy Kopp vs Edm.	Ott., Aug. 22, 1990 July 21, 1995 , Sept. 4, 2000	61	Eagle Day	1997-2000, 20 1961- 1978
481 479 477 476 457	Henry Burris at Ed Doug Flutie vs Tol Dave Dickenson at Ssk., July 28, 2 Dave Dickenson at Edm., Sept. 10 Dave Dickenson vs Wpg., Aug. 16	., July 28, 1993 2000 , 1999	48 47 47 47 46	at Wpg., July 14, 2 Danny Barrett vs (Doug Flutie vs BC, Troy Kopp vs Edm. Henry Burris vs Ed	Ott., Aug. 22, 1990 July 21, 1995 , Sept. 4, 2000 lm., July 23, 2011	61 58	Eagle Day Ken Johnson	1997-2000, 20 1961 1978 2001
481 479 477 476 457	Henry Burris at Ed Doug Flutie vs Tol Dave Dickenson at Ssk., July 28, 2 Dave Dickenson vs Wpg., Aug. 16 Doug Flutie	., July 28, 1993 2000 , 1999 2000	48 47 47 47	at Wpg., July 14, 2 Danny Barrett vs (Doug Flutie vs BC, Troy Kopp vs Edm. Henry Burris vs Ed	Ott., Aug. 22, 1990 July 21, 1995 , Sept. 4, 2000	61 58 57	Eagle Day Ken Johnson Marcus Crandell	1997-2000, 20 1961- 1978 2001- 1948
481 479 477 476 457	Henry Burris at Ed Doug Flutie vs Tol Dave Dickenson at Ssk., July 28, 2 Dave Dickenson at Edm., Sept. 10 Dave Dickenson vs Wpg., Aug. 16 Doug Flutie at Sacramento, Ju	., July 28, 1993 2000 , 1999 2000	48 47 47 47 46	at Wpg., July 14, 2 Danny Barrett vs (Doug Flutie vs BC, Troy Kopp vs Edm. Henry Burris vs Ed	Ott., Aug. 22, 1990 July 21, 1995 , Sept. 4, 2000 lm., July 23, 2011	61 58 57 49	Eagle Day Ken Johnson Marcus Crandell Keith Spaith	1997-2000, 20 1991-1978 1978 2001- 1948- 2012 1985-

39

39

Rick Worman

Joe Kapp

1959-61

1986-88, 1990

445

435

434

Jeff Garcia

at Birmingham, Aug. 26, 1995

Don Klosterman at Ssk., Sept. 10, 1955

Jeff Garcia at Ssk., June 23, 1996

1990-2000 2004-14 1973-83 1994, 1996-2002 1994-2001

1990-96 1964-72

2005-11 1968-77

2012-16

2005-09 1965-74 1995-98 1974-81

1996-2002

1976-83 1966-69

1985-88 1994 1991

1995 1992

1993 2012 1995

2008 1999 1967

1998 2011

2015 1996

1998

2016 1996

SEAS 48		1994	61.9 61.9	Marcus Crandell Peter Liske	239/386, 2001 271/438, 1968	RE	CEIVING	
48	Doug Flutie Doug Flutie	1994	61.2	Doug Flutie	403/659, 1994			
40	Peter Liske	1967	61.0	Eagle Day	228/374, 1963		EPTIONS	
39	Henry Burris	2008	60.9	Henry Burris	265/435, 2005	CARE		
38	Henry Burris	2010	60.5	Henry Burris	285/471, 2007	966	Allen Pitts	1990-200
36	Dave Dickenson	2000	GAME	(MIN. 10 ATTE		805	Nik Lewis	2004-
34	Henry Burris	2007	87.9	Bo Levi Mitchell,		553 470	Tom Forzani	1973-8
33	Jeff Garcia	1997		at Wpg., July 26,		1	Travis Moore 1 Vince Danielsen	994, 1996-200 1994-200
32	Bo Levi Mitchell	2016	85.0	Mike McCoy, 17/		468 460	David Sapunjis	1994-20
32	Doug Flutie	1992		at Tor., Oct. 9, 19	999	443	Herm Harrison	1964-
31	Peter Liske	1968	84.0	Henry Burris, 21/		406	Ken-Yon Rambo	2005-
31	Rick Johnson	1986		vs Wpg., Oct. 30	, 2005	368	Rudy Linterman	1968-
28	Jeff Garcia	1998	82.9	Henry Burris, 29/		352	Marquay McDaniel	2012-
26	Marcus Crandell	2002		at Edm, Sept. 10		318	Jeremaine Copeland	2005-0
26	Bo Levi Mitchell	2015	81.3	Marcus Crandell,		313	Gerry Shaw	1965-
25	Kevin Glenn	2012		vs Mtl., July 19, 2		308	Terry Vaughn	1995-9
25 25	Jeff Garcia Jeff Garcia	1995 1996	78.9		19 at Tor., July 7, 2012	299	Willie Burden	1974-
25	Jett Garcia Henry Burris	2005	78.9	Henry Burris, 15/		294	Kelvin Anderson	1996-200
23	Henry Burris	2005	70.0	vs Ssk., Oct. 1, 2		292	Willie Armstead	1976-8
GAME	,	2000	78.9 78.6	Kevin Glenn, 22/	'19 at BC, Oct. 8, 2011	291	Terry Evanshen	1966-6
6	Peter Liske vs Wp	na Oot 15 1067	70.0	at Mtl., July 12, 2		260	Emanuel Tolbert	1985-8
6		og., July 23, 1994	78.1	Bo Levi Mitchell,		SEAS	ON	
6	Jeff Garcia vs Edr		70.1	vs Edm., Sept. 5,		126	Allen Pitts	199
6	Dave Dickenson	, оора т, 1000	77.1	Bo Levi Mitchell,		118	Allen Pitts	19
o	at Ssk., July 28, 2	2000		at Wpg., Sept. 25		111	David Sapunjis	199
5	Doug Flutie at Wp		76.7	Kevin Glenn, 23/		103	Allen Pitts	199
5	Doug Flutie			vs Edm, Sept. 3,		103	David Sapunjis	199
	vs Shreveport, Oc	t. 21, 1994	76.0	Henry Burris, 19/		100	Nik Lewis	20
5	Dave Dickenson			vs Ham., Oct. 29	, 2010	100 100	Allen Pitts Ken-Yon Rambo	199 200
	at Wpg., July 24,	1998	76.0	Drew Tate, 19/25	at Ssk., July 7, 2013	97	Allen Pitts	199
5	Jeff Garcia at BC,	Aug. 20, 1998	INTE	RCEPTIONS	THROWN	96	Terry Evanshen	190
5	Marcus Crandell		CARE		1111101111	96	Allen Pitts	199
	at Wpg., Aug. 23,		127	Jerry Keeling	1961-72	93	Nik Lewis	20
5		sk., Sept. 15, 2007	111	Henry Burris	1997-99, 2005-11	91	Vince Danielsen	199
5		Itl., Sept. 12, 2008	101	Peter Liske	1966-68, 1973-74	90	Nik Lewis	20
5	Henry Burris vs W	/pg., Oct. 18, 2008	86	Keith Spaith	1948-54	88	Ray Alexander	198
СОМ	PLETION PER	CENTAGE	71	Doug Flutie	1992-95	87	Eric Rogers	20
CARE	ER (MIN. OF 100	ATTEMPTS)	60	Marcus Crandell	2001-04	87	Nik Lewis	200
66.7	Kevin Glenn	2012-13	57	Rick Johnson	1985-88	86	Marquay McDaniel	20
66.4	Drew Tate	2009-16	56	Eagle Day	1961-66	86	Allen Pitts	199
66.1	Bo Levi Mitchell	2012-16	52	Jeff Garcia	1994-98	83	Vince Danielsen	199
65.1	Dave Dickenson	1997-2000, 2008	45	Jim Lindsey	1971-73	83	Marquay McDaniel	20
63.9	Mike McCoy	1999	42	Danny Barrett	1983-85, 1989-91,	82	David Sapunjis	199
63.6	Kevin Feterik	2001-03			1996	81	Jeremaine Copeland	200
63.4	Ben Sankey	2000-02, 2007-08	40 CEAC	John Hufnagel	1976-79	81	Terry Vaughn	199
61.8	Jeff Garcia	1994-98	SEAS 30	Doug Flutie	1000	81 80	Terry Vaughn Nik Lewis	199 200
61.6 60.4	Henry Burris Doug Flutie	1997-99, 2005-11 1992-95	28	Peter Liske	1992 1968	GAM		200
58.8	Eagle Day	1961-66	28	Jerry Keeling	1969	16	Brian Wiggins	
58.6	Joe Barnes	1985	27	Jerry Keeling	1972	10	at Ssk., Oct. 23, 199	3
58.1	Peter Liske	1966-68, 1973-74	27	Rick Johnson	1986	14	Mike Levenseller	0
57.5	Ken Johnson	1978-81	25	Peter Liske	1967	'-	vs Ssk., Aug. 19, 198	34
56.3	Joe Kapp	1959-60	24	Eddie LeBaron	1954	13	Chuck Holloway	
SEAS			22	Gerry Dattilio	1982	"	vs Ssk., Sept. 15, 19	958
68.0	Bo Levi Mitchell	412/606, 2016	21	Jerry Keeling	1970	13	David Sapunjis	
67.1	Doug Flutie	223/332, 1995	21	Peter Liske	1973		at Birmingham, Aug.	26, 1995
66.7	Kevin Glenn	325/487, 2012	GAME			12	Marquay McDaniel	
66.6	Kevin Glenn	223/335, 2013	6		Tor., July 8, 1982		at BC, Nov. 7, 2014	
66.2	Henry Burris	370/559, 2010	6		dm., Oct. 16, 1988	12	Nik Lewis	
65.6	Bo Levi Mitchell	555/364, 2015	6		dm., Sept. 7, 1992		vs Mtl., July 1, 2012	
64.6	Bo Levi Mitchell	264/417, 2014	5		dm., Sept. 6, 1991	12	Terry Evanshen	~~
64.5	Henry Burris	381/591, 2008	5 4	Several tied at 4	n., Sept. 4, 2000	10	vs Wpg., Sept. 4, 190	0/
64.3	Dave Dickenson	317/493, 2000	4	oeverai ileu at 4		12	Herm Harrison	co
64.0	Kevin Feterik	119/186, 2003				12	vs Ssk., Sept. 29, 19	
63.9	Drew Tate	101/158, 2011				12	Allen Pitts at Ssk., Se Ken-Yon Rambo	τρι. ΖΖ, ΖΟΟΟ
63.9 63.8	Mike McCoy	117/183, 1999				12	at Ssk., Oct. 13, 200	8
63.6	Dave Dickenson Henry Burris	219/343, 1999 281/442, 2011					ut Jon., JUL. 13, 200	0
63.2	Jeff Garcia	230/364, 1995						
63.0	Jeff Garcia	349/554 1998						

63.0

62.5

62.1

Jeff Garcia

Eagle Day

Jeff Garcia

349/554, 1998 354/566, 1997 177/285, 1964

TOUG	:HDOWNS	1,590	Ray Alexander	1996	LON	GEST PASS PL	.AYS
CARE	ER	1,492	Allen Pitts	1995	109	Terry Evanshen (fi	rom Jerry Keeling)
117	Allen Pitts 1990-2000	1,484	David Sapunjis	1993		at Wpg., Sept. 27	1966
65	Nik Lewis 2004-14	1,477	Larry Willis	1987	106	Pee Wee Smith (D	
62	Tom Forzani 1973-83	1,473 1,451	Ken-Yon Rambo Larry Willis	2008		vs Ham., Oct. 30,	
57	Travis Moore 1994, 1996-2002	1,431	Allen Pitts	1989 1999	105	Willie Armstead (F	
50	Willie Armstead 1976-82	1,448	Eric Rogers	2015		vs Ssk., Nov. 4, 19	
46	David Sapunjis 1990-96	1,431	Travis Moore	2000	104	Bill McKenna (Dor	
43	Jeremaine Copeland 2005-09	1,379	Nik Lewis	2005	104	vs Ssk., Oct. 24,	
43 43	Terry Evanshen 1966-69 Herm Harrison 1964-72	1,372	Allen Pitts	1998	104	Terry Vaughn (Jef	
39	Herm Harrison 1964-72 Ken-Yon Rambo 2005-11	1,328	Larry Willis	1988	102	at Ssk., June 23, Maurice Price (Bo	
34	Gerry Shaw 1965-74	1,328	Emanuel Tolbert	1988	102	vs Mtl., June 28,	
33	Vince Danielsen 1994-2001	1,317	David Sapunjis	1992	101	Willie Armstead (F	
30	Emanuel Tolbert 1985-88	1,309	Allen Pitts	1996		vs Wpg., Nov. 5, 1	,
SEASO		1,306	Herm Harrison	1968	100	Lovell Coleman (E	
21	Allen Pitts 1994	GAME				vs Wpg., Oct. 23,	
17	Terry Evanshen 1967	237	Herm Harrison		100	Ken-Yon Rambo (I	Henry Burris)
15	Allen Pitts 1991		vs Ssk., Sept. 29,			vs Mtl., Oct. 1, 20	10
15	David Sapunjis 1993	230		Ssk., Oct. 23, 1993	97	Moody Jackson (F	
15	Travis Moore 2000	216 211	Bob Shaw at Edm.			vs Mtl., Sept. 24,	
15	Romby Bryant 2010	210	Darnell McDonald	Edm., Oct. 23, 2009	95	Rupe Andrews (St	
13	Allen Pitts 1992	210	at Mtl., July 19, 20			at Ssk., Aug. 23,	
12	Jeremaine Copeland 2009	208	David Sapunjis	003	95	Ron Robinson (Ke	
12	Herm Harrison 1970	200	at Birmingham, Au	ın 26 1995		vs Wpg., Oct. 19,	1980
12	Gerry Shaw 1972	200	Derrick Crawford	.g. 20, 1000	1817	EDCEDTI	ONC
12 12	Will Moore 1993 David Sapunjis 1995		at Wpg., Aug. 28,	1990	IINI	'ERCEPTI	באוט
11	Paul Salata 1952	199		dm., Aug. 3, 2007	CARE	ER	
11	Emanuel Tolbert 1986	196	Allen Pitts		50	Larry Robinson	1961-74
11	Derrick Crawford 1990		at Las Vegas, Sep	t. 16, 1994	35	Harvey Wylie	1956-64
11	Will Moore 1994	193	Derrick Crawford		34	Terry Irvin	1977-83
11	Allen Pitts 1995		at Wpg., Aug. 28,		30	Frank Andruski	1966-73
11	Allen Pitts 1996	192		Ott., July 13, 1995	28	Wayne Harris	1961-72
11	Allen Pitts 1998	190		pg., Aug. 23, 2002	28	Jerry Keeling	1961-72
11	Marc Boerigter 2001		ECUTIVE GAMES		27	Ron Hopkins	1983-91
GAME			A RECEPTION	202444	26 26	Al Burleson	1976-81
4	Herm Harrison	166	Nik Lewis	2004-14	26	Howard Starks Keon Raymond	1966-67, 1969-75 2008-15
	at Wpg., Sept. 2, 1970	85	Allen Pitts	1990-95	24	Ray Odums	1977-84
3	Bobby Taylor vs Ssk., Oct. 17, 1963	82 81	Allen Pitts	1996-2000	23	Darrell Moir	1979-85
3	Larry Willis at Ssk., Aug. 20, 1988	73	Ken-Yon Rambo Marquay McDani	2006-2011 iel 2012-16	22	Greg Knox	1992-98
3	Larry Willis vs BC, Oct. 14, 1989	60	Herm Harrison	1968-72	22	Greg Peterson	1984-92
3	Derrick Crawford	55	Marquay McDanie		21	Jackie Kellogg	1995-2001
	at Wpg., Aug. 28, 1990	55	Larry Willis	1986-89	21	Richie Hall	1983-87
3	Brian Wiggins at Ssk., Oct. 23, 1993		ECUTIVE SEASOI		20	Marvin Coleman	1994-2000
3	Allen Pitts vs Shreveport, Oct. 21, 1994		A RECEPTION		20	Bernie Morrison	1978-88
3	Allen Pitts vs Edm., Sept. 4, 1995	11	Tom Forzani	1973-83	SEAS	ON	
3	Travis Moore at Wpg., Aug. 23, 2002	11	Allen Pitts	1990-2000	10	Harvey Wylie	1959
3	Romby Bryant vs Ham., Oct. 29, 2010	11	Nik Lewis	2004-14	10	Vernon Roberson	1975
3	Romby Bryant	8	Vince Danielsen	1994-2001	10	Chris Major	1988
-	at Ham., Sept. 25, 2011	7	David Sapunjis	1990-96	10	Greg Knox	1994
3	Nik Lewis vs Ssk., July 19, 2012	7	Kelvin Anderson	1996-2002	9	Rae Ross	1958
3	Maurice Price vs Edm., Sept. 2, 2013	7	Travis Moore	1996-2002	9	Larry Robinson	1963
YARE	nc .	100-	ARD GAMES		9 8	Al Burleson Clare Exelby	1979
CARE		CARE	ER		8	Richie Hall	1960 1986
	Allen Pitts 1990-2000	64	Allen Pitts	1990-2000	8	Al Jordan	1996
	Nik Lewis 2004-14	28	Nik Lewis	2004-14	8	Jackie Kellogg	1998
	Tom Forzani 1973-83	22	Travis Moore	1994, 1996-2002	8	William Hampton	1999
	Travis Moore 1994, 1996-2002	19	Herm Harrison	1964-72	GAME		1000
	Herm Harrison 1964-72	17	Larry Willis	1986-89	3	Many players; mo	st recent –
	David Sapunjis 1990-96	17	David Sapunjis	1990-96		Greg Knox vs Ham	
6,068	Vince Danielsen 1994-2001	SEAS			DET	-	
5,995	Ken-Yon Rambo 2005-11	11	Allen Pitts	1994	DEIG	URN YARDS	
5,425	Willie Armstead 1976-82	9	Allen Pitts	1991	756	Keon Raymond	2008-2015
5,298	Jeremaine Copeland 2005-09	8	Terry Evanshen	1967	717	Larry Robinson	1961-74
4,815	Terry Evanshen 1966-69	8	Allen Pitts	1995	676	Frank Andruski	1966-73
4,809		1	David Sapunjis Allen Pitts	1993	563	Darrell Moir	1979-85
	Emanuel Tolbert 1985-88	6	Allen Pitts	1996 1999	526	Ray Odums	1977-84
4,732		6	Ken-Yon Rambo	2010	509	Howard Starks	1966, 1969-70
4,695	Marquay McDaniel 2012-16	5	Allen Pitts	1993	473	Terry Irvin	1977-83
	Larry Willis 1986-89 Terry Vaughn 1995-98	5	David Sapunjis	1995	432	William Hampton	1997-99
4,257 SEAS (5	Allen Pitts	1998	423	Ron Hopkins	1983-91
2,036	Allen Pitts 1994	5	Travis Moore	1999	421	Greg Peterson	1984-92
1,764	Allen Pitts 1991	5	Travis Moore	2000	408	Harvey Wylie	1956-64
1,662	Terry Evanshen 1967	5	Travis Moore	2001	389	Wayne Harris	1961-72
1,655	David Sapunjis 1995	5	Ken-Yon Rambo	2008	384	Richie Hall	1983-87
1,591	Allen Pitts 1992				369	Marvin Coleman	1994-2000
		1			I		

000	K 14 II 1000 00
338	Karl Anthony 1990-93
330	Jackie Kellogg 1995-2001
313	Dwight Anderson 2008-10
306	William Fields 2001-04
300	Greg Frers 1993-95, 1998-2002
SEAS	
246	Dwight Anderson 2010
237	Keon Raymond 2011
204	Frank Andruski 1973
203	Keon Raymond 2014
202	Darryl Hall 1992
193	William Hampton 1999
192	Darrell Moir 1983
181	William Fields 2001
178	Frank Andruski 1971
177	John Grace 2004
172	Darrell Moir 1984
160	Keon Raymond 2015
159	Terry Irvin 1978
159	William Hampton 1998
158	Larry Robinson 1971
153	Chris Major 1988
GAME	
1138	Jackie Kellogg
	vs Ham., Sept. 16, 2000
131	William Fields at Edm., Sept. 7, 2001
117	Keon Raymond at Ssk., Aug. 12, 2011
115	Karl Anthony vs Ssk., Oct. 10, 1993
113	Nate Terry at Edm., Sept. 9, 2005
112	Mel Jenkins vs Wpg., Sept. 11, 1986
111	Greg Knox vs Ham., Oct. 30, 1994
106	Darrell Moir vs Edm., Sept. 3, 1984
105	Frank Andruski at Ssk., Sept. 9, 1973
100	Keon Raymond
	vs Ham., Oct. 20, 2012
98	Keon Raymond
	vs Ham., June 26, 2015
95	John Grace vs Wpg., Aug. 7, 2004
92	Brian Clark at Ham., Sept. 17, 2005
90	Larry Robinson at Wpg., Sept. 1, 1971
89	Dwight Anderson
	vs Edm., Aug. 15, 2010
88	Darryl Hall vs Ssk., Oct. 18, 1992
86	Davis Sanchez
00	vs Wpg., Sept. 14, 2003
86	Dwight Anderson
0.4	vs Ham., Oct. 29, 2010
84	George White vs BC, Sept. 24, 2004
82	John Grace vs Mtl., June 27, 2004
80	William Hampton
79	at Mtl., July 29, 1999
79	Anthony Prior vs Ham., Sept. 16, 2000
78	
10	Marvin Coleman vs Edm., Sept. 2, 1996
78	Greg Knox (50) to
70	
	Anthony McClanahan (28) vs Wpg., June 29, 1996
77	Derrick Taylor vs Ssk., Aug. 10, 1988
74	Darryl Hall at BC, July 23, 1992
73	Terry Irvin vs Ssk., Oct. 15, 1978
70 70	Kevin Johnson vs Tor., Sept. 18, 1999
67	Jermaine Chatman
01	vs Edm., Nov. 6, 2005
67	Charleston Hughes
01	onarouton nugnoo

4

4

3

3

3

3

3

3

2

Ray Odums

John Grace

Jamar Wall

Greg Peterson

Larry Robinson

Marvin Coleman

Dwight Anderson

Jackie Kellogg

1961-74

1977-84

1994-99

1995-2001

2004-06

2008-10

2012-16

1984-92

144

140

140

138

137

134

133

131

Brent Matich

Glenn Harper

Tony Martino

Jim Furlong

Rob Maver

Brent Matich

Ron Stewart

Bill Van Burkleo

338	Karl Anthony	1990-93	2	Greg Frers
330	Jackie Kellogg	1995-2001	2	Brian Clark
313	Dwight Anderson	2008-10	2	George White
306	William Fields	2001-04	2	Vernon Roberso
300		5, 1998-2002	2	Terry Irvin
SEAS		, 1000 LOOL	2	Karl Anthony
246	Dwight Anderson	2010	2	Mel Jenkins
237	Keon Raymond	2011	2	Matt Finlay
204	Frank Andruski	1973	2	Rod Pantages
203	Keon Raymond	2014	2	Roger Goree
202	Darryl Hall	1992	2	Larry Cates
193	William Hampton	1999	2	Brandon Brown
192	Darrell Moir	1983	SEAS	
181	William Fields	2001	3	William Hampto
178	Frank Andruski	1971	2	Roger Goree
177	John Grace	2004	2	Vernon Roberso
172	Darrell Moir	1984	2	Larry Cates
160	Keon Raymond	2015	2	Darrell Moir
159	Terry Irvin	1978	2	Marvin Colemai
159	William Hampton	1998	2	Jackie Kellogg
158	Larry Robinson	1971	2	Greg Frers
153	Chris Major	1988	2	John Grace
GAME		1300	2	Dwight Anderso
1138	Jackie Kellogg		2	Keon Raymond
1130	vs Ham., Sept. 16, 2000		1	
131			GAM 2	Vernon Roberso
117	William Fields at Edm., S		4	
115	Keon Raymond at Ssk., A		_	at BC, Oct. 30,
	Karl Anthony vs Ssk., Oc		2	Jackie Kellogg
113	Nate Terry at Edm., Sept			vs Ham., Sept.
112 111	Mel Jenkins vs Wpg., Se		LON	IGEST INTER
106	Greg Knox vs Ham., Oct.		RET	URNS
105	Darrell Moir vs Edm., Sep		117	Keon Raymond
	Frank Andruski at Ssk., S	sept. 9, 1973	115	Karl Anthony vs
100	Keon Raymond		112	Mel Jenkins vs
00	vs Ham., Oct. 20, 2012		111	Greg Knox vs Ha
98	Keon Raymond		110	Jackie Kellogg
	vs Ham., June 26, 2015			vs Ham., Sept.
95	John Grace vs Wpg., Aug		110	William Fields
92	Brian Clark at Ham., Sep			at Edm., Sept. 7
90	Larry Robinson at Wpg.,	Sept. 1, 1971	106	Darrell Moir vs
89	Dwight Anderson		105	Frank Andruski
	vs Edm., Aug. 15, 2010		100	Keon Raymond
88	Darryl Hall vs Ssk., Oct.	18, 1992		vs Ham., Oct. 2
86	Davis Sanchez		98	Keon Raymond
	vs Wpg., Sept. 14, 2003		"	vs Ham., June 2
86	Dwight Anderson		92	Brian Clark at H
	vs Ham., Oct. 29, 2010			
84	George White vs BC, Sep		PH	NTING
82	John Grace vs Mtl., June	27, 2004	, 0	Millia
80	William Hampton		PUN	ITS
70	at Mtl., July 29, 1999		CARE	
79	Anthony Prior		1,001	Tony Martino
	vs Ham., Sept. 16, 2000		804	Mike McTague
78	Marvin Coleman		757	Burke Dales
70	vs Edm., Sept. 2, 1996		707	Jim Furlong
78	Greg Knox (50) to		605	Keith Spaith
	Anthony McClanahan (28	3)	592	Rob Maver
	vs Wpg., June 29, 1996	10 1000	461	Glenn Harper
77	Derrick Taylor vs Ssk., A		451	Duncan O'Maho
74	Darryl Hall at BC, July 23		397	Brent Matich
73	Terry Irvin vs Ssk., Oct. 1		301	Ted Duncan
70	Kevin Johnson vs Tor., Se	ерт. 18, 1999	245	Ron Stewart
67	Jermaine Chatman		SEAS	
0.7	vs Edm., Nov. 6, 2005		165	Glenn Harper
67	Charleston Hughes		163	J.T. Hay
	vs Ssk., Oct. 21, 2011		156	Glenn Harper
RET	URNS FOR TOUCH	DOWN	153	Mike McTague
CARE			152	Duncan O'Maho
5	William Hampton	1997-99	148	Ted Duncan
5	Keon Raymond	2008-15	148	Mike McTague
4	Frank Andruski	1966-73	146	Mike McTague

	Cross From 1000	0.05 1000 2000
	Greg Frers 1993 Brian Clark	3-95, 1998-2000 2004-05
	George White	2004-05
	Vernon Roberson	1975-76
	Terry Irvin	1977-83, 1987
	Karl Anthony	1990-93
	Mel Jenkins	1984-86
	Matt Finlay	1987-95
	Rod Pantages	1948-49
	Roger Goree Larry Cates	1973-74 1974-76
	Brandon Browner	2007-10
EASO		
	William Hampton	1999
	Roger Goree	1974
	Vernon Roberson	1975
	Larry Cates	1975
	Darrell Moir Marvin Coleman	1983 1996
	Jackie Kellogg	2000
	Greg Frers	2000
	John Grace	2004
	Dwight Anderson	2010
	Keon Raymond	2011
AME		
	Vernon Roberson	
	at BC, Oct. 30, 1975 Jackie Kellogg	
	vs Ham., Sept. 16, 2	000
0110		
UNL:	IEST INTERCEF IRNS	TIUN
7	Keon Raymond at Ss	ek Διια 12 2011
5	Karl Anthony vs Ssk.	
2	Mel Jenkins vs Wpg.	
1	Greg Knox vs Ham.,	Oct. 30, 1994
0	Jackie Kellogg	
	vs Ham., Sept. 16, 2	2000
0	William Fields	
)6	at Edm., Sept. 7, 200 Darrelll Moir vs Edm.	
	Frank Andruski at Ss	
00	Keon Raymond	к., оорт. о, тот г
	vs Ham., Oct. 20, 20	12
3	Keon Raymond	
	vs Ham., June 26, 20	015
2	Brian Clark at Ham.,	Sept. 17, 2005
)	ITING	
UI	ATING	
UNT	rs	
AREE	R	
001	Tony Martino	1992-2000
)4	Mike McTague	1979-84
	Burke Dales	2005-11
)7)5	Jim Furlong Keith Spaith	1962-73 1948-54
	Rob Maver	2010-16
	Glenn Harper	1986-88
	Duncan O'Mahony	2001-03, 2007
97	Brent Matich	1989-91
01	Ted Duncan	1957-58, 1961
15	Ron Stewart	1967-68, 1970
EASO		1000
i5 i3	Glenn Harper J.T. Hay	1988 1985
i6	Glenn Harper	1986
3	Mike McTague	1982
52	Duncan O'Mahony	2003
18 18	Ted Duncan	1958

14	Glenn Harper vs Wp	a., Aug. 24, 1988
13	Jim Furlong vs BC,	Sept. 25, 1965
13	Jim Furlong vs Wpg	
13	Mike McTague at W	pg., Oct. 8, 1984
13	Glenn Harper at Wp	g., July 10, 1987
13	Tony Martino at Edr	n., Nov. 7, 1993
13	Burke Dales at Ssk.	
12	Tony Martino at Mtl	., Aug. 25, 2000
12	Duncan O'Mahony	
	vs Mtl., June 17, 20	103
12	Duncan O'Mahony	
10	at BC, Aug. 8, 2003	3
12	Duncan O'Mahony	20
12	at Tor., Oct. 24, 200	
12	Rob Maver at BC. N Rob Maver vs Ott.,	
		Hug. 15, 2015
	YARDS	
CAREE		
43,052	Tony Martino	1992-2000
	Mike McTague	1979-84
	Burke Dales	2005-11
	Jim Furlong	1962-73
	Rob Maver Keith Spaith	2010-16
10.240	Neitri Spaitri	1948-54 2001-03, 2007
10.157	Duncan O'Mahony Glenn Harper	1986-88
	Brent Matich	1989-91
	Ted Duncan	1957-58, 1961
	Cyril McFall	1974-78
	Ron Stewart	1967-68, 1970
SEASO		1007 00, 1070
	Mike McTague	1984
6,684	Glenn Harper	1988
6,682	J.T. Hay	1985
6,487	Glenn Harper	1986
6,331	Mike McTague	1979
	Mike McTague	1982
	Duncan O'Mahony	2003
6,180	Ted Duncan	1958
6,118	Rob Maver	2015
	Brent Matich	1989
5,986 GAME	Glenn Harper	1987
635	Mike McTague vs B	C Oct 16 1083
594	Mike McTague at Ed	
587	Burke Dales at Ssk.	
580	Jim Furlong vs Edm	
580	Mike McTague vs To	
575	Jim Furlong at Ssk.	
575	Rob Maver at BC, N	
547	Rob Maver vs OTT.,	
513	Tony Martino vs Edi	n., Sept. 7, 1998
509	Burke Dales at BC,	Oct. 31, 2009
506	Burke Dales vs Edm	
501	Tony Martino vs Ssl	
499	Tony Martino at Mtl	., Aug. 25, 2000
488	Duncan O'Mahony	
	vs Ssk., July 25, 20	102
AVER	AGE YARDS	
	R (MIN. 100 PUN	TS)
45.9	Gerald Kunyk	1975
45.6	Burke Dales	2005-11
45.3	Rob Maver	2010-16
	Mike McTague	1979-84
43.2	Cyril McFall	1974-78
43.0	Tony Martino	1992-2000

42.9

42.8

42.7

41.8

41.6

41.4

40.9

1979

1989

1971

1987

2000

1965

2015

1990

1970

Duncan O'Mahony

Bob Meyers

Brent Matich

Bill Van Burkleo

Glenn Harper

Ted Duncan

Jim Furlong

2001-03, 2007

1957-58, 1961

1955

1971

1989-91

1986-88

1962-73

GAME

Ted Duncan at Wpg., Oct. 23, 1961

Mike McTague vs BC, Oct. 16, 1983

14

SEAS	ON		74	Antonio Warren	2001	SEASO	ON	
48.2	Tony Martino	1998	71	Roy Finch	2016	3	Derrick Crawford	1990
48.0	Mike McTague	1983	71	John Senst	1972	2	Pee Wee Smith	1991
47.2	Burke Dales	2011	70	Lynn Bottoms	1958	2	Marvin Coleman	1999
46.9	Rob Maver	2016	69	Dick Dupuis	1966	2	Wane McGarity	2003
46.1	Burke Dales	2008	69	Marvin Coleman	1995			
46.0	Burke Dales	2009	68	Jim Silye	1971		SEST PUNT RET	
45.9	Gerald Kunyk	1975	67	Markus Howell	2008	105	Jessie Branch vs Tor.	
45.7	Rob Maver	2015	GAME			96	Markus Howell at Ssk	
45.7	Rob Maver	2013	14	Rudy Linterman		95	Rupe Andrews vs Edn	
45.5	Duncan O'Mahony	2002		at Edm., Aug. 28, 196	i8	95	Lepoleon Ingram at 0	tt., Uct. 18,
45.5	Burke Dales	2010	12	Jim Silye vs Ssk., Oct	. 10, 1970	1981 93	01 01 : 1: 0 1	
45.1	Cyril McFall	1978	10	Bill Miller vs Edm., Au	g. 17, 1964	87	Glen Christian vs Ssk	
45.0	Burke Dales	2006	YARI	15		85	Pee Wee Smith at Har Stacey Dawsey at Ssk	
44.6	Tony Martino	1997	CARE			85	Roy Finch vs Edm., S	
44.5	Jim Furlong	1967	4,695	Marvin Coleman	1994-2000	83	Marvin Coleman at To	
44.4	Mike McTague	1984	2,451	Pee Wee Smith	1990-95	82	Derrick Crawford	11., 001. 27, 1333
GAME			2,317	Richie Hall	1983-87	02	at Edm., Sept. 7, 199	n
60.0	Tony Martino vs Ssk., N		2,196	Jim Silye	1969-75	81	Marvin Coleman	o .
57.7	Burke Dales vs BC, Sep		2,030	Markus Howell	2006-09	"	at Wpg., Aug. 27, 199	ng
57.4	Mike McTague vs Ssk.,		1,788	Lvnn Bottoms	1954-60	80	Pee Wee Smith at Tor	
57.0	Tony Martino vs Mtl., J		1,637	Larry Taylor	2011-13	- 00	1 00 W00 Ollilar at 101	., 001. 20, 1001
56.4	Rob Maver vs Ham., Ju		1,580	Terry Vaughn	1995-98	KIC	KOFF RETU	IRNS
56.0	Burke Dales vs Ssk., O		1,555	Harvey Wylie	1956-64			
56.0	Burke Dales at Ssk., Ju		1,461	Derrick Crawford	1990-93	CAREE		
55.8	Tony Martino vs Ssk., A		1,461	Tom Forzani	1973-83	226	Ron Hopkins	1983-91
54.7	Burke Dales at Edm., S		SEAS	ON		223	Marvin Coleman	1994-2000
54.7 54.4	Tony Martino at Tor., Ju Burke Dales vs Ham., A		993	Roy Finch	2016	151	Harvey Wylie	1956-64
54.4	Tony Martino vs Ham.,		946	Marvin Coleman	2000	140	Larry Taylor	2011-13
53.7	Burke Dales vs BC, Jul		796	Derrick Crawford	1990	115	Pee Wee Smith	1990-95
53.6	Tony Martino vs Edm.,		793	Marvin Coleman	1995	87	James Sykes	1978-83
54.2	Cyril McFall vs Wpg., N		768	Gary Allen	1986	78	Rudy Linterman	1968-77
54.0	Duncan O'Mahony	104. 3, 1370	764	Antonio Warren	2001	75 74	Markus Howell Antonio Warren	2006-09 2001-02
34.0	vs Edm., Sept. 14, 200	n2	746	Markus Howell	2007	73	J.R. Ruffin	2006-08
53.8	Tony Martino	OL.	738	Richie Hall	1987	71	Derrick Crawford	1990-93
00.0	at Sacramento, July 17	1993	729	Jim Silye	1975	70	Kelvin Anderson	1996-2001
53.4	Rob Maver vs Edm., S		714	Marvin Coleman	1996	SEASO		1330-2001
52.3	Duncan O'Mahony		713	Pee Wee Smith	1991	63	J.R. Ruffin	2006
	vs Edm., Sept. 2, 2002	2	668	Rudy Linterman	1968	58	Antonio Warren	2001
52.0	Rob Maver vs Tor., Sep	t. 13, 2014	663	Wane McGarity	2003	53	Larry Taylor	2013
52.0	Burke Dales vs Ssk., O		647	Marvin Coleman	1999	52	Marvin Coleman	1997
1.00			639	Dennis Meyer	1976	50	Ron Hopkins	1990
	GEST PUNTS		635	Marvin Coleman	1998	47	Ron Hopkins	1987
95	Cyrill McFall vs Wpg., N		GAME 181		2 July 20, 1004	44	Larry Taylor	2012
92	Mike McTague vs Edm.	., Sept. 3, 1984	164	Marvin Coleman vs Bo Marvin Coleman	, July 29, 1994	43	Roy Finch	2016
90	George Alexander	146	104	vs Shreveport, July 28	1005	43	Larry Taylor	2011
89	at Regina, Sept. 21, 19 Mike McTaque at Wpg.		155	Gary Allen vs Mtl., Se		43	Marvin Coleman	1998
89	Charlie Hebert vs Ssk.,		148	Mark Guy at Ham., Au		42	Marvin Coleman	1996
88	Rob Maver vs Mtl., Jun		147	Wane McGarity	g. £, 1001	42	Titus Ryan	2009
87	Jim Furlong vs Ham., J		147	vs Mtl., June 17, 2003	3	41	Pee Wee Smith	1992
87	Jim Furlong vs Ham., J Jim Furlong at Ssk., Oc		140	Shaun Falkner vs Ssk		40	Deon Murphy	2010
86	Burke Dales vs Mtl., Oc		139	Marvin Coleman	., 551. 55, 1550	37	Ron Hopkins	1989
86	Jim Furlong at Ham., 0		100	vs Edm., Sept. 4, 200	0	35	Marvin Coleman	2000
00	onn runony at ridili., U	701. 24, 13U4	137	Derrick Crawford	0	GAME		
DH	NT RETURN.	5	107	at Edm., Sept. 7, 199)	8	Scott Deibert at Wpg.	
			137	Pee Wee Smith at Har		8	Larry Taylor at Tor., Ji	
CARE			132	Marvin Coleman	, ,	7	Andy McVey at BC, Ju	ıly 22, 1988
453	Marvin Coleman	1994-2000		at Wpg., Aug. 27, 199	9	7	Derek Holloway	
391	Jim Silye	1969-75	131	Glen Christian vs Ssk.			vs Ham., July 30, 198	
287	Lynn Bottoms	1954-60	126	Terry Vaughn at Wpg.		7	Wane McGarity vs Ha	
257	Harvey Wylie	1956-64	123	Gary Allen vs Tor., Oc		7	Ronney Jenkins vs BO	
231	Pee Wee Smith	1990-95	122	Pee Wee Smith at Tor.		7	Ronney Jenkins at Ot	t., July 16, 2005
224	Markus Howell	2006-09			*	7	Demetris Summers	

PUNI NETUNIS					
CARE	ER				
453	Marvin Coleman	1994-2000			
391	Jim Silye	1969-75			
287	Lynn Bottoms	1954-60			
257	Harvey Wylie	1956-64			
231	Pee Wee Smith	1990-95			
224	Markus Howell	2006-09			
221	Richie Hall	1983-87			
193	Larry Taylor	2011-13			
186	Rudy Linterman	1968-77			
181	Tom Forzani	1973-83			
176	Dick Dupuis	1965-67			
SEAS					
120	Jim Silye	1970			
112	Rudy Linterman	1968			
95	Marvin Coleman	2000			
89	Jim Silye	1969			
84	Deon Murphy	2010			
82	Larry Taylor	2013			
81	Pee Wee Smith	1992			
79	Lynn Bottoms	1959			
79	Markus Howell	2007			

IUULHUUWNS					
CAR	EER				
5	Marvin Colema				
4	Dorrick Crowfe				

119

117

112

111

1967

UMI	VANLEN					
5	Marvin Coleman	1994-2000				
4	Derrick Crawford	1990-93				
4	Pee Wee Smith	1990-95				
2	Wane McGarity	2003				

Wane McGarity vs Tor., July 26, 2003 Larry Taylor vs. Ssk., July 19, 2012

Antonio Warren vs Ham., Oct. 8, 2001 Roy Finch vs Edm., Sept. 5, 2016

Larry Taylor vs Ham., Sept. 13, 2013

SEASON					
3	Derrick Crawford	1990			
2	Pee Wee Smith	1991			
2	Marvin Coleman	1999			
2	Wane McGarity	2003			

220	Horritopkina	1303-31
223	Marvin Coleman	1994-2000
151	Harvey Wylie	1956-64
140	Larry Taylor	2011-13
115	Pee Wee Smith	1990-95
87	James Sykes	1978-83
78	Rudy Linterman	1968-77
75	Markus Howell	2006-09
74	Antonio Warren	2001-02
73	J.R. Ruffin	2006-08
71	Derrick Crawford	1990-93
70	Kelvin Anderson	1996-2001
SEAS	ON	
63	J.R. Ruffin	2006
58	Antonio Warren	2001
53	Larry Taylor	2013
52	Marvin Coleman	1997
50	Ron Hopkins	1990
47	Ron Hopkins	1987
44	Larry Taylor	2012
43	Roy Finch	2016
43	Larry Taylor	2011
43	Marvin Coleman	1998
42	Marvin Coleman	1996
42	Titus Ryan	2009
41	Pee Wee Smith	1992
40	Deon Murphy	2010
37	Ron Hopkins	1989
35	Marvin Coleman	2000
GΔMI	=	

Demetris Summers

vs Ssk., Oct. 17, 2009

Larry Taylor at Mtl., July 12, 2012 Larry Taylor vs Tor., Sept. 21, 2013

YARDS

INIDO				
CARE	CAREER			
5,331	Marvin Coleman	1994-2000		
5,238	Ron Hopkins	1983-91		
4,767	Larry Taylor	2011-13		
4,293	Harvey Wylie	1956-64		
2,458	Pee Wee Smith	1990-95		
2,028	James Sykes	1978-83		
2,008	Antonio Warren	2001-02		
1,830	Rudy Linterman	1968-77		
1,774	Larry Cates	1974-76		
1,672	J.R. Ruffin	2006-08		
1.669	Derrick Crawford	1990-93		

74

Bob McCarthy

SEAS	DN		1 1	Derrick Crawford	1990
1,501	Antonio Warren	2001	1	Peewee Smith	1991
1,461	J.R. Ruffin	2006	1	Marvin Coleman	1994
1,297	Marvin Coleman	1997	1	Antonio Warren	2002
1,287	Ron Hopkins	1990	1	James Hundon	2003
1,147	Larry Taylor	2013	1	J.R. Ruffin	2006
1,115	Marvin Coleman	1998	1	Titus Ryan	2009
1,098	Ron Hopkins	1987	LON	IGEST	
1,060	Roy Finch	2016	KIC	KOFF RETURNS	
1,039 1,008	Marvin Coleman	1996 2011	112	Dave West at Ssk., S	Sept. 13, 1952
984	Larry Taylor Titus Ryan	2009	110	Harvey Wylie vs Ssk.	, Aug. 29, 1960
924	Pee Wee Smith	1992	105	Harvey Wylie at Wpg	
911	Deon Murphy	2010	105	Lovell Coleman vs Ed	
904	Ron Hopkins	1989	104	John Henry Johnson	
901	Larry Cates	1976	104	vs Edm., Sept. 28, 1 Harvey Wylie vs Ssk.	
900	Larry Taylor	2012	104	Titus Ryan vs Mtl., J	
876	Harvey Wylie	1962	103	James Hundon	uly 1, 2000
816	Pete Thodes	1952	"	vs Edm., Sept. 1, 20	103
777	Raymonn Adams	2002	MIC		
766 GAME	Marvin Coleman	2000	LIVID.	SED FIELD AL RETURNS	
224	Derrick Crawford		LONG		
224	at Ham., Oct. 21, 1990		128	Ron Hopkins vs Wpg	Sant 1/ 1000
222	Larry Taylor at Tor., July	7. 2012	126	Wane McGarity	., осрг. 14, 1330
219	Pete Thodes vs Wpg., 0		""	vs Edm., Sept. 1, 20	103
210	Jason Armstead		125	Larry Taylor at Tor.,	
	vs Ham., Oct. 20, 2012		122	Larry Taylor at BC, C	ct. 8, 2011
209	Ron Hopkins vs Ham., A		121	Jock Sanders at Tor.	, July 12, 2014
205	Roy Finch vs Wpg., Sep		108	Marvin Coleman	
190 189	Harvey Wylie vs Ssk., Au J.R. Ruffin at BC, Oct. 6		105	vs Wpg., Sept. 19, 1	
183	Larry Taylor vs Tor., Sep		105	Deon Murphy at Han Larry Taylor vs Ham.	
182	Antonio Warren at Tor.,		103	Larry rayior vs naiii.	, Sept. 13, 2013
173	James Sykes at Edm., J		K1i	CKOFFS	
170	Marvin Coleman vs Tor.,	Aug. 7, 1997	CAR		
167	Ronney Jenkins at Ott.,		1,369		1988-2003
166	Marvin Coleman at Tor.,		577	J.T. Hay	1979-88
161 160	Antonio Warren vs BC, (Jct. 28, 2001	544	Larry Robinson	1961-74
160	Raymonn Adams vs Mtl., July 18, 2002		487	Rene Paredes	2011-16
156	Marvin Coleman		451	Sandro DeAngelis	2005-09
	at Edm., Oct. 27, 1996		214	Cyril McFall	1974-78
156	Wayne McGarity		190	Rudy Linterman	1968-77
	at Mtl., July 15, 2004		134 126	Tony Pajaczkowski Rob Maver	1955-65 2010-16
150	Pee Wee Smith at Edm.,	July 13, 1978	108	Doug Brown	1955, 1958-60
TOUG	:HDOWNS		76	Tom Miner	1954-55
CARE			64	Duncan O'Mahony	2001-03, 2007
5	Harvey Wylie	1956-64	SEAS		
2	Ron Hopkins	1983-91	112	Mark McLoughlin	1990
2	David West John Henry Johnson	1951-52 1953	111	Mark McLoughlin	1991
1	Eddie Macon	1954	110 109	Rob Maver Sandro DeAngelis	2010 2009
1	Lovell Coleman	1960-67	108	Mark McLoughlin	1994
1	Kelvin Kirk	1978-80	105	Mark McLoughlin	1995
1	Derrick Crawford	1990-93	102	Mark McLoughlin	1992
1	Peewee Smith	1990-95	98	Sandro DeAngelis	2008
1	Marvin Coleman	1994-2000	96	Mark McLoughlin	1998
1	Antonio Warren	2001-02	94	Mark McLoughlin	1999
1	James Hundon	2003	91	Mark McLoughlin	1989
1	J.R. Ruffin Titus Ryan	2006-08 2009	90	Mark McLoughlin	1996
SEASO		2009	90 88	Mark McLoughlin Mark McLoughlin	2000 1997
1	David West	1951	88	Rene Paredes	2011
1	David West	1952	87	Mark McLoughlin	1993
1	John Henry Johnson	1953	87	Mark McLoughlin	2001
1	Eddie Macon	1954	87	Rene Paredes	2012
1	Harvey Wylie	1958	84	Sandro DeAngelis	2005
1	Harvey Wylie	1959	84	Sandro DeAngelis	2006
1	Harvey Wylie Harvey Wylie	1960 1961	84	J.T. Hay	1986
1	Harvey Wylie	1962			
i	Lovell Coleman	1964			
i	Kelvin Kirk	1979			
1	Ron Honkins	1989	1		

Ron Hopkins

Ron Hopkins

YARDS			
CAREE	***		
	Mark McLoughlin	1988-2003	
	J.T. Hay	1979-88	
	Larry Robinson	1961-74	
	Rene Paredes	2011-16	
	Sandro DeAngelis	2005-09	
	Cyril McFall	1974-78	
	Rudy Linterman	1968-77	
7,483	Rob Maver	2010-16	
7,159	Tony Pajaczkowski	1955-65	
5,748	Doug Brown	1955, 1958-60	
3,964	Tom Miner	1954-55	
3,619	Duncan O'Mahony	2001-03, 2007	
SEASO			
6,615	Sandro DeAngelis	2009	
6,510	Rob Maver	2010	
6,502	Mark McLoughlin	1994	
6,476	Mark McLoughlin	1990	
6,391	Mark McLoughlin	1991	
6,126	Mark McLoughlin	1995	
5,891	Sandro DeAngelis	2008	
5,843	Mark McLoughlin	1998	
5,754	Mark McLoughlin	1992	
5,500	Rene Paredes	2012	
5,469	Mark McLoughlin	1989	
5,431	Mark McLoughlin	1999	
5,397	Mark McLoughlin	1996	
5,378	Rene Paredes	2016	
5,313	Mark McLoughlin	2000	
5,289	Rene Paredes	2011	
5,286	Mark McLoughlin	1997	
5,147	Rene Paredes	2013	
5,089	Mark McLoughlin	1993	
SING	SINGLES		
CAREER			
18	J.T. Hay	1979-88	
17	Rene Paredes	2011-16	
9	Mark McLoughlin	1988-2003	
8	Larry Robinson	1961-74	
7	Rudy Linterman	1968-77	
6	Sandro DeAngelis	2005-09	
SEASO	N		

J.T. Hay Sandro DeAngelis

Rudy Linterman

Rene Paredes

J.T. Hay

J.T. Hay

J.T. Hay

FU	MBLE RETURNS
CAR	ER
24	Wayne Harris 1961-72
21	Harvey Wylie 1956-64
17	Larry Robinson 1961-74
15	Alondra Johnson 1991-03
15	Sugarfoot Anderson 1949-55
14	Matt Finlay 1987-95
13	Bill Pullar 1946-48, 1952-56
12	Bernie Morrison 1978-88
11	Darryl Hall 1990-92, 1996-2000
11	Dave Berry 1946-51
11	Stu Laird 1985-96
SEAS	ON
6	Harvey Wylie 1956
5	Sugarfoot Anderson 1952
5	Larry Carr 1975
5	Vince Goldsmith 1987
5	Willie Fells 2002

YARDS CARFFR

OMILL	-11	
219	Larry Robinson	1961-74
175	Alondra Johnson	1991-2003
149	Larry Hogue	1983-87
134	Junior Thurman	1989-94
219	Larry Robinson	1961-74
175	Alondra Johnson	1991-2003
149	Larry Hogue	1983-87
134	Junior Thurman	1989-94
117	Sugarfoot Ander	son 1949-55
117	Richie Hall	1983-87
114	Matt Finlay	1987-95
114	Dick Suderman	1964-68, 1970-72
102	Jerry Keeling	1961-72
101	Darryl Hall	1990-92, 1996-2000
SEASO	ON	
	D: 1 0 1	1070

114	Dick Suderman	1970
114	Junior Thurman	1991
102	Jerry Keeling	1964
90	Paul Rowe	1947
89	Dwaine Carpenter	2009
85	Chuck Zickefoose	1957
85	Willie Fells	2002
82	Larry Robinson	1968
79	Sugarfoot Anderson	1953
77	Jim Furlong	1965
77	Chris Major	1988
76	Larry Robinson	1969
75	Rupe Andrews	1954
73	Larry Hogue	1984
73	Darryl Hall	1996
70	Jayson Bray	2002

TOUCHDOWNS

CAREER

4	Sugarfoot Anderson	1949-55
4	Bill Pullar 1946	6-48, 1952-56
3	Vince Goldsmith	1985-87
3	Alondra Johnson	1991-2003
3	Junior Thurman	1989-94
2	Frank Andruski	1966-73
2	Larry Hogue	1983-88
2	Paul Clatney	1990-92
2	Woody Strode	1948-50
2	Nik Lewis	2004-14
2	Keon Raymond	2008-14
2	Malik Jackson	2009-12
2	Keenan MacDougall	2012-14
SEAS	ON	
2	Woody Strode	1949
2	Don Beatty	1952
2	Sugarfoot Anderson	1953
2	Vince Goldsmith	1987
2	Junior Thurman	1991
2	Paul Clatney	1991
2	Nik Lewis	2005

LONGEST FUMBLE RETURNS

102	Jerry Keeling vs BC, Sept. 2, 1964
90	Paul Rowe vs Wpg., Sept. 8, 1947
88	Don Luzzi (10 yards) to
	Jessie Branch (78)
	at Ott., July 12, 1964
85	Chuck Zickefoose
	vs BC, Aug. 19, 1957
80	Dick Suderman
	at Wpg., Sept. 12, 1970

Jim Furlong vs Wpg., Sept. 6, 1965

Will Johnson

1989-96

CAREER

00	***************************************	1000 00
88	Charleston Hugh	es 2008-16
72	Stu Laird	1984-96
43	Alondra Johnson	1991-2003
38	Kent Warnock	1987-92
38	Harold Hallman	1986-88
33	Vince Goldsmith	1985-86
33	Joe Fleming	2000-01, 2003-04
31	Randy Trautman	1982-85
28	Eugene Belliveau	1985-89
26	Demetrious Maxie	2003-07
26	Marvin Pope	1992-97
SEAS	ON	
19	Harold Hallman	1986
18	Charleston Hughe	s 2013
17	Will Johnson	1994
16	Will Johnson	1990
16	Kent Warnock	1990
16	Charleston Hugh	es 2016
15	Lyall Woznesensk	y 1984
15	Vince Goldsmith	1986
15	Harold Hallman	1987
15	Will Johnson	1991
14	Ed McAleney	1982
14	Kent Warnock	1989
14	Cordarro Law	2013
13	Shawn Lemon	2014
13	Marvin Pope	1995
CAME	=	

GAME Harold Hallman

vs Edm., June 24, 1986 4 Stu Laird vs Edm., June 24, 1986 4 Alvis Satele vs Tor., Oct. 13, 1986 Stu Laird at Edm., Nov. 15, 1988 4 4 Will Johnson

vs Las Vegas, Oct. 2, 1994 4 Anwar Stewart vs BC, Oct. 26, 2012 3

Many tied at 3: most recent -**Charleston Hughes** at Ssk., Aug. 13, 2016

SERVICE TIME

	SVICE LIN	L
SEAS	ONS	
16	Mark McLoughlin	1988-2003
14	Larry Robinson	1961-74
14	Jay McNeil	1994-2007
13	Stu Laird	1984-96
13	Alondra Johnson	1991-2003
13	Jamie Crysdale	1993-2005
12	Ron Allbright	1956-67
12	Don Luzzi	1958-69
12	Jerry Keeling	1961-72
12	Wayne Harris	1961-72
12	Jim Furlong	1962-73
11	Tom Forzani	1973-83
11	Bernie Morrison	1978-88
11	Lloyd Fairbanks	1975-82, 1989-91
11	Allen Pitts	1990-2000
11	Nik Lewis	2004-14
11	Randy Chevrier	2005-15
10	Gerry Shaw	1965-74
10	Rudy Linterman	1968-77
10	John Helton	1969-78
10	J.T. Hay	1979-88
10	Rocco Romano	1987, 1992-2000
10	Jeff Pilon	2000-09
10	Rob Cote	2007-2016
GAM	ES	
276	Mark McLoughlin	1988-2003
224	Larry Robinson	1961-74
223	Jay McNeil	1994-2007
216	Jamie Crysdale	1993-2005
214	Alondra Johnson	1991-2003
188	Ron Allbright	1956-67

Note: For career records, red indicates a current player as of June 9, 2017. For season and game records, red indicates a 2016 mark.

1961-72

2004-14

1961-72

2005-15

1973-83

1990-2000

1987, 1992-2000

Jerry Keeling

Wayne Harris

Allen Pitts

Tom Forzani

Randy Chevrier

Rocco Romano

Nik Lewis

184

179

178

176

175

172

TEAM RECORDS



Paul Rowe, Tom Brook and Les Lear (left to right) celebrate the 1948 Grey Cup and the only undefeated season in CFL history.

WINS IN A SEASON		
15	1993, 1994, 1995, 2014, 2016	
14	2013, 2015	
13	1949-y, 1992, 1996, 2008, 2010	
12	1948-x, 1964-z, 1965-z, 1967-z, 1979-z,	
	1998, 1999, 2000, 2012	
11	1986, 1990, 1991, 2005, 2011	

LOSSES IN A SEASON

14	2004
13	1985-z, 2003
12	1953-z, 1955-z, 1956-z,
	1976-z, 1977-z, 1988, 2002

x-12-game season y-14-game season z-16-game season

MOST CONSECUTIVE VICTORIES

1948-1949

MOST CONSECUTIVE HOME VICTORIES

1992-1995

POINTS SCORED

PUIN	וככוו
SEAS	ON
600	1004

000	1007
646	1993
631	1995
626	2010
608	1996
607	1992
604	2000

596 1991

595

2008 588 1990 2016

558 1998 549 2013 535 2012

GAME

UL	at was, only 10, 1000 (oz zz)
62	vs BC, July 29, 1994 (62-21)
58	vs Wpg., July 23, 1994 (58-19)
57	vs Wpg., Sept. 20, 1992 (57-29)
57	at Ott., July 13, 1995 (57-7)
56	vs Edm., Aug. 15, 2010 (56-15)
55	vs Ham., Oct. 17, 1982 (55-48)
55	at BC, Aug. 20, 1998 (55-9)
55	vs Ham., Oct. 29, 2010 (55-24)
54	at BC, Oct. 27, 1990 (54-29)
54	vs Wpg., July 6, 1993 (54-34)
54	vs Ssk., Aug. 19, 1994 (54-15)
54	at Ssk., July 27, 1990 (54-16)

at Mtl .luly 10 1996 (62-22)

POINTS ALLOWED SEASON

552	2004
527	2007
517	1987
512	2002
502	2003
495	2000

566

552 1991

476 2001 476 2011

GAME

52

52

70	at Tor., Sept. 20, 1990 (18-70)
55	at Ham., Sept. 25, 2011 (36-55)
54	at Edm., June 27, 1987 (16-54)
54	vs Edm., July 21, 1989 (4-54)
53	at Ssk., Oct. 3, 1982 (8-53)
52	at Ott., Sept. 12, 1964 (12-52)
52	at Wpg., Aug. 22, 2003 (17-52)
52	at Ssk., July 28, 2000 (52-52)

at Edm., Sept. 22, 1956 (0-52)

vs BC, July 31, 1981 (29-52)

HIGHEST-SCORING GAME

	20 1 Decimie en 11-72
104	at Ssk., July 28, 2000 (52-52 0T)
103	vs Ham., Oct. 17, 1982 (55-48)
99	at Wpg., Aug. 23, 2002 (48-51 OT)
93	at Ssk., Oct. 23, 1993 (45-48)
91	at Ham., Sept. 25, 2011 (36-55)
90	at Ham., Oct. 21, 1990 (48-42)
90	vs BC, Aug. 17, 2007 (45-45 0T)
88	at Edm., Sept. 6, 1991 (37-51)
88	at Tor., Sept. 20, 1990 (18-70)
88	vs Wpg., July 6, 1993 (54-34)
88	vs Ssk., Oct. 17, 2009 (44-44 OT)

I OWEST-SCORING GAME

LUI	VLJ I JCUNING GANIL
3	at Wpg., Oct. 10, 1949 (3-0)
4	at Wpg., Sept. 9. 1946 (3-1)
4	at Mtl., Sept. 16, 1967 (4-0)
5	at Edm., Sept. 3, 1951 (5-0)
6	vs Wpg., Oct. 12, 1946 (6-0
6	at Ssk., Sept. 7, 1946 (0-6)

at Mtl., Oct. 2, 1961 (6-2) vs Ssk., Sept. 14, 1963 (4-4)

LARGEST MARGIN

0F	VICTORY
50	at Ott., July 13, 1995 (57-7)
50	at Tor., Sept. 22, 1963 (50-0)
49	at Tor., Aug. 25, 1994 (52-3)
47	vs Edm., Sept. 6, 2010 (52-5)
45	vs Ott., Aug. 15, 2015 (48-3)
44	at Tor., Oct. 18, 1993 (51-7)
46	at BC, Aug. 20, 1998 (55-9)
44	at Ott., Sept. 30, 1990 (52-8)
44	vs Shreveport, Oct. 21, 1994 (52-8)
42	at Ssk., Sept. 16, 1979 (52-10)
42	vs Ssk., Oct. 17, 1964 (42-0)
42	vs BC, Aug. 18, 1958 (42-0)
41	vs Wpg., Aug. 30, 1954 (41-0)
41	vs BC, July 29, 1994 (62-21)

vs Edm., Aug. 15, 2010 (56-15) vs Wpg., Sept. 14, 2012 (44-3)

LARGEST MARGIN OF DEFEAT

52	at Tor., Sept. 20, 1990 (18-70)
52	at Edm., Sept. 22, 1956 (0-52)
50	vs Edm., July 21, 1989 (4-54)
46	at Wpg., Aug. 3, 1976 (3-49)
45	at Mtl., Oct. 8, 1982 (0-45)
45	at Ssk., Oct. 3, 1982 (8-53)
44	at BC, Aug. 8, 2003 (4-48)
43	vs Wpg., Oct. 25, 1985 (4-47)
43	at Wpg., Aug.18, 1960 (7-50)
41	at Ssk., July 8, 2007 (8-49)
40	at Ott., Sept. 12, 1964 (12-52)

HIG	HEST SHUTOUT BY STAMPS
50	at Tor., Sept. 22, 1963
42	vs BC, Aug. 18, 1958
42	vs Ssk., Oct. 18, 1964
41	vs Wpg., Aug. 30, 1954
34	vs BC, Sept. 4, 1954

1PS

31	at Tor., Sept. 13, 1992
HIGH	EST SHUTOUT OF STAM
52	at Edm., Sept. 22, 1956
45	at Mtl., Oct. 8, 1973
38	at Edm., Sept. 5, 2003
33	at Ssk., Oct. 27, 1956
33	at Edm., July 4, 1988
27	at Ham., Sept. 11, 1972

FEWEST POINTS SCORED IN A SEASON

14 games	152	1950
16 games	209	1955
	214	1973
	221	1957
18 games	323	2003
	395	1988

FEWEST POINTS ALLOWED IN A SEASON

H DEHDUIT		
14 games	77	1949
16 games	165	1954
	209	1970
	218	1971
18 games	346	2015
	347	2014
	355	1994
	365	1996

TOUCHDOWNS SCORED SEASON

70	1993
70	2010
67	1995
64	1992, 2000
63	1991
61	1990, 1996, 1998, 2008
58	2016
57	2012
56	2014

56

1994

00	2017
56	2005
GAME	
8	vs Ssk., Oct. 10, 1959
	vs Wpg., July 23, 1994
	vs BC, July 29, 1994
	at Ott., July 13, 1995
7	vs Wpg., Oct. 15, 1967
	at Ssk Sent 16 1979

	at 55k., 5ept. 16, 1979
	vs Ham., Oct. 17, 1982
	at BC, Oct. 27, 1990
	vs Wpg., Sept. 20, 1992
	at Tor., Oct. 18, 1993
	at Mtl., July 10, 1996
	at BC, Aug. 20, 1998
	vs Edm., Aug. 15, 2010
	vs Ham., Oct. 29, 2010
6	23 times; most recent -
	at Ssk., Aug. 12, 2011

TOUCHDOWNS ALLOWED IN A SEASON

// Y	JLAJUN
59	1990
57	1991
53	1987
53	2007
52	2011
50	1989
50	2000
50	2002
49	1997
48	2001
46	1988
46	2004
	2012
46	2013

40	2010	
MO: SEAS	ST FIELD GOALS MADE Son	
56	2006	
56	2016	
55	1996	
54	2013	
50	1995, 2008	
48	1989, 1999	
47	1993	
46	1991	
45	1990	
44	1992	
GAM	E	

GAME	
8	vs Ssk., Aug. 5, 1996
6	vs Tor., Sept. 23, 2006
6	at Ssk., July 6, 2006
6	vs BC, Oct. 31, 1982
6	at BC, July 11, 1991
6	vs Ssk., Oct. 22, 1995
6	vs Ssk., Nov. 3, 1996
6	at Mtl., Aug. 28, 1998
6	at Wpg., July 14, 2000

CONVERTS MADE

SEASO)N
80	1994
70	2010
63	1992, 1993, 1995, 2000
61	2008
58	1996
57	1991, 1998
56	1990
56	1998
54	2005
53	2014
51	2007
50	1997
GAME	
8	vs Wpg., July 23, 1994

8	vs Wpg., July 23, 1994
	vs BC, July 29, 1994
	at Ott., July 13, 1995
7	at Ssk., Sept. 16, 1979
	vs Ham., Oct. 17, 1990
	at BC, Oct. 27, 1990
	at Tor., Aug. 25, 1994
	at Mtl., July 10, 1996
	at BC, Aug. 20, 1998
	vs Edm., Aug. 15, 2010
	vs Ham., Oct. 29, 2010

SINGLES IN A SEASON

211101	
25	1979, 1983
24	1998
23	1990
22	1980, 1984, 1989
20	1992

SAFETY TOUCHES IN A SEASON

8	1971
8	2010
7	2004
6	2000
5	2003, 2005, 2007
4	1992, 2001, 2002

FIRST DOWNS

SEASON	
475	1995
458	1994
450	1998
445	2010
444	2008
436	1992
421	1993
406	2007
405	1997
403	2009
402	2011
400	2016
395	2012
394	2013
391	2000
390	1991
389	1999
388	1996

388	1996
GAME	
42	vs Ssk., Oct. 10, 1959
42	at Ott., July 13, 1995
36	vs Ssk., Aug. 13, 1998
34	at Ssk., Aug. 7, 1992
33	vs Ott., Aug. 21, 1981
33	at Shreveport, July 8, 1995
33	at Ham., Oct. 18, 1998
33	at Edm., Sept. 10, 1999
33	at Edm., Sept. 10, 2010

FIRST DOWNS PASSING

SEAS	ON	
319	1995	
289	1993	
285	1992	
282	1994	
282	1998	
260	2007	
253	2010	
252	2008	
247	1997	
245	1991	
243	2000	
GAME		

GAME	
32	at Ott., July 13, 1995
29	vs Edm., Sept. 4, 1995
26	at Ssk., Oct. 23, 1993
25	vs Tor., July 7, 1983
25	vs Tor., July 28, 1990
25	at Ssk., Aug. 7, 1992
23	vs Ssk., July 19, 2012
22	at Mtl., July 19, 2003
21	vs Wpg., Aug. 16, 2000

FIRST DOWNS RUSHING

rm.	שאונונכטה כאואיטם זכ
SEAS	ON
187	1959
176	1960, 1963
171	1961
165	1964
163	1956
162	2010
160	2013
GAM	E
21	vs BC, Aug. 24, 1971
20	at Selv Sent 16 1070

GAME	
21	vs BC, Aug. 24, 1971
20	at Ssk., Sept. 16, 1979
18	vs Ham., July 20, 1996
17	at BC, Aug. 5, 1975
17	vs Ham., Aug. 16, 1992
16	Five times; most recent -
	vs Ssk., Aug. 13, 1998

FIRST DOWNS ALLOWED IN A SEASON

449	1990
404	1991
395	2005
387	2007
385	1987
384	1988

382	2002	DAC	SATTEMPTS	GAME	
	2016			217	vs Ham., Sept. 16, 2000
	2009	SEAS		205	
		759	1993		at Wpg., Sept. 1, 1971
	2004	728	1992	179	vs Ssk., Oct. 10, 1993
66	2011	724	1995	169	at Ssk., Aug. 12, 2011
ממא	C DI ICUINC	707	1991	158	at Wpg., Sept. 11, 1985
	S RUSHING	703	1994	155	vs Mtl., Sept. 24, 1972
EAS0	N			155	at Ssk., Sept. 9, 1973
113	1963	- 689	2004		
095	1964	678	1998	145	vs Ssk., Sept. 16, 1975
010		657	1996	135	vs Edm., July 5, 2000
		652	2016	131	at Edm., Sept. 7, 2001
928		642	1986	5/10	T DETUDAG
	1959				T RETURNS
AME		629	1988	SEAS	ON
37	at BC, Aug. 16, 1962	629	2007	168	1970
	vs Ssk., July 23, 1980	GAME		154	1968
		63	at Ssk., Aug. 7, 1992		
	vs Edm., Aug. 18, 1965	60	vs Wpg., July 16, 1987	147	1971
	vs BC, Aug. 24, 1971			147	1972
32	at Ssk., Aug. 14, 1983	59	at Edm., Sept. 10, 2004	145	1986
30	vs Ham., Oct. 8, 2001	57	vs BC, Aug. 8, 1991	GAME	
	vs Wpg., Oct. 5, 2013	56	vs BC, Aug. 8, 1993	17	vs Ssk., Sept. 14, 1963
		52	vs Tor., July 28, 1993		
	vs Ssk., July 24, 2010	52	at Mtl., July 9, 1997	15	at Edm., Aug. 28, 1968
	vs Edm., Sept. 28, 2012			15	vs Ham., July 20, 1984
36	vs Ham., July 20, 1996	51	at BC, Nov. 4, 1989	14	at Ham., Aug. 18, 1968
33	at Ham., Aug. 9, 2012	51	at BC, Aug. 3, 1993	14	at Tor., July 22, 1987
	vs Ssk., Oct. 1, 2011	51	at Ssk., Sept. 27, 1998		
		51	vs Ham., July 4, 2004	PUN	T RETURN YARDS
	vs Ssk., Sept. 15, 2007		COMPLETIONS SEASON	SEAS	
	vs Ham., Oct. 3, 2003			1,461	1991
23	vs Ssk., Aug. 9, 2013	469	1995		
21	at Ssk., Oct. 17, 2010	444	1993	1,447	1986
	at BC, July 24, 2009	441	2016	1,443	1990
		433	1998	1,278	1988
	vs Wpg., Nov. 1, 2014	430	1994	1,267	1996
5	at BC, Aug. 27, 2010				
IICL	IING ATTEMPTS	422	1992	1,211	1983
		414	2010	1,211	1998
EAS0	N	394	2015	1,191	2016
03	1959	393	2008	1,189	1995
	1961	391	1997	1,133	1984
	1956				
		386	1996	1,131	1976
	1963	385	1991	1,128	1993
57	1960	384	2000	1,114	2000
AME		383	2012	GAME	
0	vs BC, Aug. 24, 1971	382	2011	285	at Ham., Aug. 29, 1991
	at Ssk., Sept. 15, 1979			229	
		GAME			vs BC, July 29, 1994
	at BC, Sept. 12, 1971	37	at Ssk., Oct. 23, 1993	200	vs Mtl., Aug. 14, 1986
3	at BC, Aug. 5, 1975	35	at Ott., July 13, 1995	187	vs Mtl., June 17, 2003
3	vs Ssk., Oct. 1, 1972	34	at BC, Aug. 29, 1981	165	vs Tor., Oct. 13, 1986
		34		160	at BC, Oct. 11, 1987
ARD.	S PASSING		vs Tor., July 28, 1993		
EAS0	N	34	at Edm., Sept. 10, 2004	160	at Ham., Aug. 20, 1993
494		— 33	vs BC, Oct. 26, 1968	153	vs Edm., Sept. 4, 2000
		33	vs Edm., Sept. 4, 1995	152	vs Wpg., June 29, 1996
398				148	at Wpg., July 24, 1998
263		INTE	RCEPTIONS THROWN	147	vs BC, Oct. 11, 1987
204	1994	SEAS	ON		
655		35	1971	132	at Wpg., Aug. 26, 1999
627		34	1997	KICK	OFF RETURNS
529				SEAS	
		32	1988		
466		31	1959, 1967, 1970, 2004	113	1990
453	1991	30	1983, 1990, 1994	108	1991
446	2007	GAME		91	1987
288		7	vs Mtl., Sept. 24, 1972	90	2009
270				88	1976
		7	vs Ssk., Sept. 15, 1975		
256	1999	6	vs BC, Oct. 25, 1970	88	2004
AME		6	vs Wpg., Sept. 15, 1971	82	1992
56	at Ott., Aug. 6, 1993	6	at Ott., July 21, 1983	81	2012
	vs Ssk., Sept. 29, 1968	6	at Edm., Aug. 14, 1990	80	2003
	at Ssk., Oct. 23, 1993	"	at Latti., Aug. 14, 1330		
		INTE	RCEPTION	80	2011
	vs Edm., Sept. 4, 1995		URN YARDS	79	1993
	at Ott., July 13, 1995			79	2002
	at Ssk., Aug. 7, 1992	SEAS		78	1997
	at Wpg., Aug. 3, 1993	596	1971		
		555	1975	78	2007
	at Edm., Aug. 13, 2009			78	2010
6	at Ssk., July 28, 2000	545	2000	GAME	
	at Ssk., June 23, 1996	537	1983	9	at Ssk., Aug. 20, 1976
	at Edm., Sept. 10, 1999	508	2010		
11		490	1993	9	at Tor., Sept. 18, 1993
- 4	vs Wpg., Aug. 16, 2000			9	at Ssk., Oct. 23, 1993
		100	1099		
52	at Mtl., July 19, 2003 at BC, Aug. 20, 1998	483 474	1988 1969	8	Many times; most recent

TEAM RECORDS RECORDS

KICKOFF RETURN YARDS SEASON	FUMBLES IN A SEASON 48 1991	PENALTY YARDS SEASON
2,761 1990	45 1990	1,978 2007
2,297 1991	42 1956	1,891 1999
2,163 1976	41 1989	1,883 2004
2.137 2002	39 1955	1.761 1995
1.922 2009	37 1988	1,714 2002
**		
1,866 1989	36 1960	1,711 1991
1,862 1987	36 1985	1,709 1992
1,819 2001	36 1992	1,646 1993
1,759 1992	34 1983	1,633 2010
1,735 1952	FUMBLES LOST	1,584 2009
1,730 2011		1,572 1997
1,711 1997	IN A SEASON	1,524 2011
GAME	33 1955	1,520 2000
287 vs Wpg., Oct. 4, 1952	— 33 1956	1,504 1998
258 at Edm., July 20, 1976	31 1990	1,480 1990
257 at Edm., Aug. 14, 1990	29 1960	GAME
256 at Ham., Oct. 21, 1990	27 1991	237 at Ott., Sept. 22, 2002
	26 1957	
246 at Wpg., July 28, 1990	25 1971	216 vs Edm., Sept. 2, 1991
232 at Wpg., Sept. 1, 1976		211 vs Edm., Sept. 1, 2003
232 vs Edm., Sept. 6, 1999	SACKS IN A SEASON	199 at Ssk., Aug. 14, 2004
232 at Tor., Nov. 3, 2002	85 1986	191 vs Mtl., Sept. 12, 2008
229 at Edm., Sept. 6, 1991	63 1987	182 at Edm., Aug. 4, 2007
223 vs Ssk., Aug. 20, 1976	63 2013	182 vs Ott., Aug. 22, 1990
222 vs Tor., Aug. 7, 1997	62 1989	178 at BC, Nov. 3, 2007
222 at Tor., July 7, 2012	59 1995	176 at Ssk., Oct. 14, 1995
	56 1985	175 vs Mtl., June 27, 2004
PUNTS		172 vs Wpg., July 18, 1979
SEASON	54 1982	100
180 1985	- 52 2016	TOTAL YARDS GAINED
175 1970	51 1990	SEASON
166 1984	50 2014	8.164 1995
165 1971, 1988	49 2015	7,984 1994
164 1973	49 1983	7,894 1992
GAME	CACKE VITOMED	7,694 1992
	SACKS ALLOWED	1,111
i i ooroidi tiiiloo, iiloot roooiit	IN A SEASON	1
vs Wpg., Aug. 24, 1988	75 1985	7,553 2000
PUNT AVERAGE	73 1987	7,409 2008
SEASON	73 1991	7,348 1993
48.2 1998	— 63 1988	7,167 2016
	59 1999	7,157 1998
47.2 2011	55 2000	6,991 2009
		6,954 2011
47.1 1983	52 1080	
47.1 1983 46.9 2016	52 1989 52 2006	
47.1 1983 46.9 2016	52 2006	6,902 2013
47.1 1983 46.9 2016 46.1 2008	52 2006 51 1982	6,902 2013 6,820 1996
47.1 1983 46.9 2016 46.1 2008 45.9 2009	52 2006	6,902 2013 6,820 1996 6,786 2012
47.1 1983 46.9 2016 46.1 2008 45.9 2009 45.7 2015	52 2006 51 1982 47 2001	6,902 2013 6,820 1996 6,786 2012 6,683 1999
47.1 1983 46.9 2016 46.1 2008 45.9 2009 45.7 2015 45.6 2013	52 2006 51 1982 47 2001 PENALTIES	6,902 2013 6,820 1996 6,786 2012 6,683 1999 6,624 1997
47.1 1983 46.9 2016 46.1 2008 45.9 2009 45.7 2015 45.6 2013 45.5 2002	52 2006 51 1982 47 2001 PENALTIES SEASON	6,902 2013 6,820 1996 6,786 2012 6,683 1999 6,624 1997 — 6,591 2001
47.1 1983 46.9 2016 46.1 2008 45.9 2009 45.7 2015 45.6 2013 45.5 2002 45.5 2010	52 2006 51 1982 47 2001 PENALTIES SEASON 242 2004	6,902 2013 6,820 1996 6,786 2012 6,683 1999 6,624 1997
47.1 1983 46.9 2016 46.1 2008 45.9 2009 45.7 2015 45.6 2013 45.5 2002 45.5 2010 45.3 2014	52 2006 51 1982 47 2001 PENALTIES SEASON 242 2004 231 2007	6,902 2013 6,820 1996 6,786 2012 6,683 1999 6,624 1997 — 6,591 2001
47.1 1983 46.9 2016 46.1 2008 45.9 2009 45.7 2015 45.6 2013 45.5 2002 45.5 2010 45.3 2014 45.1 1975	52 2006 51 1982 47 2001 PENALTIES SEASON 242 2004	6,902 2013 6,820 1996 6,786 2012 6,683 1999 6,624 1997 6,591 2001 6,538 2014 6,512 1963
47.1 1983 46.9 2016 45.9 2009 45.7 2015 45.6 2013 45.5 2002 45.5 2010 45.3 2014 45.1 1975 45.0 2006	52 2006 51 1982 47 2001 PENALTIES SEASON 242 2004 231 2007	6,902 2013 6,820 1996 6,786 2012 6,683 1999 6,624 1997 — 6,591 2001 6,538 2014 6,512 1963 6,448 1991
47.1 1983 46.9 2016 46.1 2008 45.9 2009 45.7 2015 45.6 2013 45.5 2002 45.5 2010 45.3 2014 45.1 1975 45.0 2006 GAME	52 2006 51 1982 47 2001 PENALTIES SEASON 242 2004 231 2007 229 1999	6,902 2013 6,820 1996 6,786 2012 6,683 1999 6,624 1997 6,591 2001 6,538 2014 6,512 1963 6,448 1991 GAME
47.1 1983 46.9 2016 46.1 2008 45.9 2009 45.7 2015 45.6 2013 45.5 2002 45.5 2010 45.3 2014 45.1 1975 45.0 2006 GAME	52 2006 51 1982 47 2001 PENALTIES SEASON 242 2004 231 2007 229 1999 213 1991	6,902 2013 6,820 1996 6,786 2012 6,683 1999 6,624 1997 6,591 2001 6,538 2014 6,512 1963 6,448 1991 GAME 661 vs Ssk., Oct. 10, 1959
47.1 1983 46.9 2016 46.1 2008 45.9 2009 45.7 2015 45.6 2013 45.5 2002 45.5 2010 45.1 1975 45.0 2006 65.0 2006 65.0 2006 65.0 Vs Tor., July 21, 2007	52 2006 51 1982 47 2001 PENALTIES SEASON 242 2004 231 2007 229 1999 213 1991 213 2003 209 1992	6,902 2013 6,820 1996 6,786 2012 6,683 1999 6,624 1997 6,591 2001 6,538 2014 6,512 1963 6,448 1991 GAME 661 vs Ssk., Oct. 10, 1959 654 vs Ssk., Oct. 5, 1957
47.1 1983 46.9 2016 45.1 2008 45.9 2009 45.7 2015 45.6 2013 45.5 2002 45.5 2010 45.3 2014 45.1 1975 45.0 2006 GAME 60.0 vs Tor., July 21, 2007 60.0 vs Ssk., Nov. 3, 1996	52 2006 51 1982 47 2001 PENALTIES SEASON 242 2004 231 2007 229 1999 213 1991 — 213 2003 209 1992 209 1995	6,902 2013 6,820 1996 6,786 2012 6,683 1999 6,624 1997 6,591 2001 6,538 2014 6,512 1963 6,448 1991 GAME 661 vs Ssk., Oct. 10, 1959 654 vs Ssk., Oct. 5, 1957 651 vs Edm., Sept. 4, 1995
47.1 1983 46.9 2016 46.1 2008 45.9 2009 45.7 2015 45.6 2013 45.5 2010 45.5 2010 45.3 2014 45.1 1975 45.0 2006 GAME 80.0 vs Tor., July 21, 2007 60.0 vs Ssk., Nov. 3, 1996 57.4 vs Ssk., Nov. 6, 1983	52 2006 51 1982 47 2001 PENALTIES SEASON 242 2004 231 2007 229 1999 213 1991 213 2003 209 1992 209 1995 205 1998	6,902 2013 6,820 1996 6,786 2012 6,683 1999 6,624 1997 6,591 2001 6,538 2014 6,512 1963 6,448 1991 GAME 661 vs Ssk., Oct. 10, 1959 654 vs Ssk., Oct. 5, 1957 651 vs Edm., Sept. 4, 1995 634 vs Wpg., July 23, 1994
47.1 1983 46.9 2016 46.1 2008 45.9 2009 45.7 2015 45.6 2013 45.5 2002 45.5 2010 45.1 1975 45.0 2006 6.0 vs Tor., July 21, 2007 60.0 vs Ssk., Nov. 3, 1996 57.4 vs Ssk., Nov. 6, 1983 57.0 at Tor., July 9, 1998	52 2006 51 1982 47 2001 PENALTIES SEASON 242 2004 231 2007 229 1999 213 1991 213 2003 209 1992 209 1995 205 1998 196 2002	6,902 2013 6,820 1996 6,786 2012 6,683 1999 6,624 1997 6,531 2001 6,538 2014 6,512 1963 6,448 1991 GAME 661 vs Ssk., Oct. 10, 1959 654 vs Ssk., Oct. 5, 1957 651 vs Edm., Sept. 4, 1995 634 vs Wog., July 23, 1994 634 at Ssk., July 28, 2000
47.1 1983 46.9 2016 45.1 2008 45.9 2009 45.7 2015 45.6 2013 45.5 2010 45.5 2010 45.1 1975 45.0 2006 GAME 60.0 vs Ssk., Nov. 3, 1996 57.4 vs Ssk., Nov. 3, 1998 56.0 vs Ssk., Nov. 6, 1983 57.0 at Tor., July 9, 1998 56.0 vs Ssk., Nov. 3, 1998	52 2006 51 1982 47 2001 PENALTIES SEASON 242 2004 231 2007 229 1999 213 1991 213 2003 209 1992 209 1995 205 1998 196 2002 194 2006	6,902 2013 6,820 1996 6,786 2012 6,683 1999 6,624 1997 6,591 2001 6,538 2014 6,512 1963 6,448 1991 GAME 661 vs Ssk., Oct. 10, 1959 654 vs Ssk., Oct. 5, 1957 651 vs Edm., Sept. 4, 1995 634 vs Wpg., July 23, 1994
47.1 1983 46.9 2016 46.1 2008 45.9 2009 45.7 2015 45.6 2013 45.5 2002 45.5 2010 45.3 2014 45.1 1975 45.0 2006 GAME 60.0 vs Srk., Nov. 3, 1996 57.4 vs Ssk., Nov. 6, 1983 57.0 at Tor., July 91, 1998 56.0 vs Ssk., Oct. 17, 2009 56.0 at Ssk., July 8, 2006	52 2006 51 1982 47 2001 PENALTIES SEASON 242 2004 231 2007 229 1999 213 1991 213 2003 209 1992 209 1995 205 1998 196 2002 194 2006 194 2000	6,902 2013 6,820 1996 6,786 2012 6,683 1999 6,624 1997 6,531 2001 6,538 2014 6,512 1963 6,448 1991 GAME 661 vs Ssk., Oct. 10, 1959 654 vs Ssk., Oct. 5, 1957 651 vs Edm., Sept. 4, 1995 634 vs Wog., July 23, 1994 634 at Ssk., July 28, 2000
47.1 1983 46.9 2016 46.1 2008 45.9 2009 45.7 2015 45.6 2013 45.5 2002 45.5 2010 45.3 2014 45.1 1975 45.0 2006 GAME 80.0 vs Tor., July 21, 2007 60.0 vs Ssk., Nov. 6, 1983 57.0 at Tor., July 9, 1998 56.0 vs Ssk., Oct. 17, 2009 56.0 at Ssk., July 8, 2006 55.8 vs Ssk., Aug. 13, 1998	52 2006 51 1982 47 2001 PENALTIES SEASON 242 2004 231 2007 229 1999 213 1991 213 2003 209 1992 209 1995 205 1998 196 2002 194 2006 194 2000 GAME	6,902 2013 6,820 1996 6,786 2012 6,683 1999 6,624 1997 6,591 2001 6,538 2014 6,512 1963 6,448 1991 GAME 661 vs Ssk., Oct. 10,1959 654 vs Ssk., Oct. 5, 1957 651 vs Edm., Sept. 4, 1995 634 vs Wpg., July 23, 1994 634 at Ssk., July 28, 2000 622 vs Wpg., Oct. 5, 2013
47.1 1983 46.9 2016 46.1 2008 45.9 2009 45.7 2015 45.6 2013 45.5 2010 45.3 2014 45.1 1975 45.0 2006 GAME 80.0 vs Tor., July 21, 2007 60.0 vs Ssk., Nov. 3, 1996 57.4 vs Ssk., Nov. 6, 1983 57.7 at Tor., July 9, 1998 56.0 vs Ssk., July 8, 2006 55.8 vs Ssk., July 8, 2006 55.8 vs Ssk., July 8, 2006 55.8 vs Ssk., July 8, 2006 55.8 vs Ssk., Aug. 13, 1998 54.7 at Edm., Sept. 8, 2006	52 2006 51 1982 47 2001 PENALTIES SEASON 242 2004 231 2007 229 1999 213 1991 213 2003 209 1992 209 1995 205 1998 196 2002 194 2006 194 2000	6,902 2013 6,820 1996 6,786 2012 6,683 1999 6,624 1997 6,591 2001 6,538 2014 6,512 1963 6,448 1991 GAME 661 vs Ssk., Oct. 10, 1959 654 vs Ssk., Oct. 5, 1957 651 vs Edm., Sept. 4, 1995 634 vs Wpg., July 23, 1994 634 at Ssk., July 28, 2000 622 vs Wpg., Oct. 5, 2013 607 at Ssk., Oct. 23, 1993 — 602 at Edm., Sept. 10, 1999
47.1 1983 46.9 2016 45.9 2009 45.7 2015 45.6 2013 45.5 2002 45.5 2010 45.3 2014 45.1 1975 45.0 2006 GANU 60.0 vs Tor., July 21, 2007 60.0 vs Ssk., Nov. 3, 1996 57.4 vs Ssk., Nov. 6, 1983 57.0 at Tor., July 9, 1998 56.0 vs Ssk., Oct. 17, 2009 56.0 at Ssk., July 8, 2006 55.8 vs Ssk., Aug. 13, 1998 54.7 at Edm., Sept. 8, 2006 54.4 vs Ham., Oct. 13, 1997	52 2006 51 1982 47 2001 PENALTIES SEASON 242 2004 231 2007 229 1999 213 1991 213 2003 209 1992 209 1995 205 1998 196 2002 194 2006 194 2000 GAME	6,902 2013 6,820 1996 6,786 2012 6,683 1999 6,624 1997 6,591 2001 6,538 2014 6,512 1963 6,448 1991 GAME 661 vs Ssk., Oct. 10, 1959 654 vs Ssk., Oct. 5, 1957 651 vs Edm., Sept. 4, 1995 634 vs Wpg., July 23, 1994 634 at Ssk., July 28, 2000 622 vs Wpg., Oct. 5, 2013 607 at Ssk., Oct. 23, 1993 602 at Edm., Sept. 10, 1999 595 vs BC, Aug. 21, 1999
47.1 1983 46.9 2016 45.9 2009 45.7 2015 45.6 2013 45.5 2002 45.5 2010 45.3 2014 45.1 1975 45.0 2006 GANU 60.0 vs Tor., July 21, 2007 60.0 vs Ssk., Nov. 3, 1996 57.4 vs Ssk., Nov. 6, 1983 57.0 at Tor., July 9, 1998 56.0 vs Ssk., Oct. 17, 2009 56.0 at Ssk., July 8, 2006 55.8 vs Ssk., Aug. 13, 1998 54.7 at Edm., Sept. 8, 2006 54.4 vs Ham., Oct. 13, 1997	52 2006 51 1982 47 2001 PENALTIES SEASON 242 2004 231 2007 229 1999 213 1991 213 2003 209 1995 205 1998 196 2002 194 2006 194 2000 GAME 22 at Edm., Aug. 4, 2007 22 vs Edm., Sept. 2, 1991	6,902 2013 6,820 1996 6,786 2012 6,683 1999 6,624 1997 6,591 2001 6,538 2014 6,512 1963 6,448 1991 GAME 661 vs Ssk., Oct. 10, 1959 654 vs Ssk., Oct. 5, 1957 651 vs Edm., Sept. 4, 1995 634 vs Wpg., July 23, 1994 634 at Ssk., July 28, 2000 622 vs Wpg., Oct. 5, 2013 607 at Edm., Sept. 10, 1999 595 vs BC, Aug. 21, 1992 595 at Ott., July 13, 1995
47.1 1983 46.9 2016 46.1 2008 45.9 2009 45.7 2015 45.6 2013 45.5 2002 45.5 2010 45.3 2014 45.1 1975 45.0 2006 GAME 80.0 vs Tor., July 21, 2007 60.0 vs Ssk., Nov. 6, 1983 57.0 at Tor., July 9, 1998 56.0 vs Ssk., Oct. 17, 2009 56.0 at Ssk., July 8, 2006 55.8 vs Ssk., Oct. 17, 2009 54.7 at Edm., Sept. 8, 2006 54.4 vs Ham., Oct. 13, 1997 54.4 vs Ham., Oct. 13, 1997	52 2006 51 1982 47 2001 PENALTIES SEASON 242 2004 231 2007 229 1999 213 1991 213 2003 209 1992 209 1995 205 1998 196 2002 194 2006 194 2000 GAME 22 at Edm., Aug. 4, 2007 22 vs Edm., Sept. 2, 1991 22 at Tor., Nov. 3, 2002	6,902 2013 6,820 1996 6,786 2012 6,683 1999 6,624 1997 6,591 2001 6,538 2014 6,512 1963 6,448 1991 GAME 661 vs Ssk., Oct. 10, 1959 654 vs Ssk., Oct. 5, 1957 651 vs Edm., Sept. 4, 1995 634 vs Wpg., July 23, 1994 634 at Ssk., July 28, 2000 622 vs Wpg., Oct. 23, 1993 — 602 at Edm., Sept. 10, 1999 595 vs BC, Aug. 21, 1992 595 at Ott., July 13, 1995 593 at Ssk., July 18, 1992
47.1 1983 46.9 2016 46.1 2008 45.9 2009 45.7 2015 45.6 2013 45.5 2010 45.3 2014 45.1 1975 45.0 2006 GAME 80.0 vs Tor., July 21, 2007 60.0 vs Ssk., Nov. 3, 1996 57.4 vs Ssk., Nov. 6, 1983 57.7 at Tor., July 9, 1998 56.0 vs Ssk., July 8, 2006 55.8 vs Ssk., Aug. 13, 1998 54.7 at Edm., Sept. 8, 2006 54.4 vs Ham., Oct. 13, 1997 54.4 vs Ham., Aug. 6, 2011 54.2 vs Wpg., Nov. 5, 1978	52 2006 51 1982 47 2001 PENALTIES SEASON 242 2004 231 2007 229 1999 213 1991 213 2003 209 1992 209 1995 205 1998 196 2002 194 2006 194 2000 GAME 22 at Edm., Aug. 4, 2007 22 vs Edm., Sept. 2, 1991 22 at Tor., Nov. 3, 2002 22 vs Edm., Sept. 1, 2003	6,902 2013 6,820 1996 6,786 2012 6,683 1999 6,624 1997 6,591 2001 6,538 2014 6,512 1963 6,448 1991 GAME 661 vs Ssk., Oct. 10, 1959 654 vs Ssk., Oct. 5, 1957 651 vs Edm., Sept. 4, 1995 634 vs Wpg., July 23, 1994 634 at Ssk., July 28, 2000 622 vs Wpg., Oct. 5, 2013 607 at Ssk., Oct. 23, 1993 602 at Edm., Sept. 10, 1999 595 vs BC, Aug. 21, 1992 595 at Ott., July 13, 1995 593 at Ssk., July 13, 1995 593 at Ssk., July 18, 1992 590 vs Ssk., Sept. 19, 1968
47.1 1983 46.9 2016 46.1 2008 45.9 2009 45.7 2015 45.6 2013 45.5 2010 45.3 2014 45.1 1975 45.0 2006 GAME 80.0 vs Tor., July 21, 2007 60.0 vs Ssk., Nov. 3, 1996 57.4 vs Ssk., Nov. 6, 1983 57.7 at Tor., July 9, 1998 56.0 vs Ssk., July 8, 2006 55.8 vs Ssk., Aug. 13, 1998 54.7 at Edm., Sept. 8, 2006 54.4 vs Ham., Oct. 13, 1997 54.4 vs Ham., Aug. 6, 2011 54.2 vs Wpg., Nov. 5, 1978	52 2006 51 1982 47 2001 PENALTIES SEASON 242 2004 231 2007 229 1999 213 1991 213 2003 209 1995 209 1995 205 1998 196 2002 194 2006 194 2006 194 2006 GAME 22 at Edm., Aug. 4, 2007 22 vs Edm., Sept. 2, 1991 22 at Tor., Nov. 3, 2002 22 vs Edm., Sept. 1, 2003 21 vs Wpg., Oct. 14, 2007	6,902 2013 6,820 1996 6,786 2012 6,683 1999 6,624 1997 6,591 2001 6,538 2014 6,512 1963 6,448 1991 GAME 661 vs Ssk., Oct. 10, 1959 654 vs Ssk., Oct. 5, 1957 651 vs Edm., Sept. 4, 1995 634 vs Wpg., July 23, 1994 634 at Ssk., July 28, 2000 622 vs Wpg., Oct. 5, 2013 607 at Edm., Sept. 10, 1999 595 vs BC, Aug. 21, 1992 595 at Ssk., July 18, 1995 593 at Ssk., July 18, 1995 593 at Ssk., Sept. 10, 1999 595 vs Sc, Sept. 19, 1968 589 vs Ham., July 16, 1992
47.1 1983 46.9 2016 46.1 2008 45.9 2009 45.7 2015 45.6 2013 45.5 2010 45.3 2014 45.1 1975 45.0 2006 GAME 80.0 vs Tor., July 21, 2007 60.0 vs Ssk., Nov. 3, 1996 57.4 vs Ssk., Nov. 6, 1983 57.7 at Tor., July 9, 1998 56.0 vs Ssk., July 8, 2006 55.8 vs Ssk., Aug. 13, 1998 54.7 at Edm., Sept. 8, 2006 54.4 vs Ham., Oct. 13, 1997 54.4 vs Ham., Aug. 6, 2011 54.2 vs Wpg., Nov. 5, 1978	52 2006 51 1982 47 2001 PENALTIES SEASON 242 2004 231 2007 229 1999 213 1991 213 2003 209 1992 209 1995 205 1998 196 2002 194 2006 194 2006 194 2000 GAME 22 at Edm., Aug. 4, 2007 22 vs Edm., Sept. 2, 1991 22 at Tor., Nov. 3, 2002 22 vs Edm., Sept. 1, 2003 21 vs Wpg., Oct. 14, 2007 21 vs Wpg., July 18, 1979	6,902 2013 6,820 1996 6,786 2012 6,683 1999 6,624 1997 6,591 2001 6,538 2014 6,512 1963 6,448 1991 GAME 661 vs Ssk., Oct. 10, 1959 654 vs Ssk., Oct. 5, 1957 651 vs Edm., Sept. 4, 1995 634 vs Sys., Od. 5, 1957 651 vs Wpg., July 23, 1994 634 at Ssk., July 28, 2000 622 vs Wpg., Oct. 5, 2013 at Ssk., Oct. 23, 1993 602 at Edm., Sept. 10, 1992 595 vs BC, Aug. 21, 1992 595 at Ssk., July 13, 1995 593 at Ssk., July 13, 1995 593 at Ssk., July 13, 1995 593 at Ssk., July 18, 1992 595 vs BC, Aug. 21, 1992 595 vs Ssk., Sept. 19, 1968 589 vs Ham., July 16, 1992 587 at Edm., Sept. 10, 2019
47.1 1983 46.9 2016 46.1 2008 45.9 2009 45.7 2015 45.6 2013 45.5 2002 45.5 2010 45.3 2014 45.1 1975 45.0 2006 GAME 80.0 vs Tor., July 21, 2007 60.0 vs Ssk., Nov. 3, 1996 57.4 vs Ssk., Nov. 6, 1983 57.0 at Tor., July 9, 1998 56.0 vs Ssk., Jou, 6, 1983 56.0 vs Ssk., July 8, 2006 55.8 vs Ssk., Aug. 13, 1998 54.7 at Edm., Sept. 8, 2006 54.4 vs Ham., Oct. 13, 1997 54.4 vs Ham., Aug. 6, 2011 54.2 vs Wpg., Nov. 5, 1978	52 2006 51 1982 47 2001 PENALTIES SEASON 242 2004 231 2007 229 1999 213 1991 213 2003 209 1992 209 1995 205 1998 196 2002 194 2006 194 2000 GAME 22 at Edm., Aug. 4, 2007 22 vs Edm., Sept. 2, 1991 22 at Tor., Nov. 3, 2002 22 vs Edm., Sept. 1, 2003 21 vs Wpg., July 18, 1979 21 at Wpg., Aug. 23, 2002	6,902 2013 6,820 1996 6,786 2012 6,683 1999 6,624 1997 6,591 2001 6,538 2014 6,512 1963 6,448 1991 GAME 661 vs Ssk., Oct. 10, 1959 654 vs Ssk., Oct. 5, 1957 651 vs Edm., Sept. 4, 1995 634 vs Wpg., July 23, 1994 634 at Ssk., July 28, 2000 622 vs Wpg., Oct. 5, 2013 607 at Edm., Sept. 10, 1999 595 vs BC, Aug. 21, 1992 595 at Ssk., July 18, 1995 593 at Ssk., July 18, 1995 593 at Ssk., Sept. 10, 1999 595 vs Sc, Sept. 19, 1968 589 vs Ham., July 16, 1992
47.1 1983 46.9 2016 46.1 2008 45.9 2009 45.7 2015 45.6 2013 45.5 2010 45.3 2014 45.1 1975 45.0 2006 GAME 80.0 vs Tor., July 21, 2007 60.0 vs Ssk., Nov. 3, 1996 57.4 vs Ssk., Nov. 6, 1983 57.7 at Tor., July 9, 1998 56.0 vs Ssk., July 8, 2006 55.8 vs Ssk., Aug. 13, 1998 54.7 at Edm., Sept. 8, 2006 54.4 vs Ham., Oct. 13, 1997 54.4 vs Ham., Aug. 6, 2011 54.2 vs Wpg., Nov. 5, 1978	52 2006 51 1982 47 2001 PENALTIES SEASON 242 2004 231 2007 229 1999 213 1991 213 2003 209 1992 209 1995 205 1998 196 2002 194 2006 194 2006 194 2000 GAME 22 at Edm., Aug. 4, 2007 22 vs Edm., Sept. 2, 1991 22 at Tor., Nov. 3, 2002 22 vs Edm., Sept. 1, 2003 21 vs Wpg., Oct. 14, 2007 21 vs Wpg., July 18, 1979	6,902 2013 6,820 1996 6,786 2012 6,683 1999 6,624 1997 6,591 2001 6,538 2014 6,512 1963 6,448 1991 GAME 661 vs Ssk., Oct. 10, 1959 654 vs Ssk., Oct. 5, 1957 vs Edm., Sept. 4, 1995 634 at Ssk., July 28, 2000 622 vs Wpg., Oct. 5, 2013 607 at Ssk., Oct. 23, 1993 4 Edm., Sept. 10, 1999 595 at Ssk., July 18, 1992 590 vs Ssk., Sept. 19, 1968 589 vs Ham., July 18, 1992 590 vs Ssk., Sept. 19, 1968 589 vs Ham., July 16, 1992 587 at Edm., Sept. 10, 2992

INDIVIDUAL PLAYOFF RECORDS

RUSHING

YARDS

UANEEN		
1,074	Lovell Coleman	
824	Earl Lunsford	
744	Ted Woods	
500	Jon Cornish	
461	Joffrey Reynolds	
450	Tony Stewart	
428	Doug Flutie	
423	Kelvin Anderson	
366	James Sykes	
362	Hugh McKinnis	
318	Eagle Day	

GAME

159	Lovell Coleman
	vs Ssk., Nov. 9, 1964 (SF)
148	Lovell Coleman
	vs Wpg., Nov. 20, 1965 (F
136	James Sykes
	us Mag. Nov. 10, 1070 /C

	10 11pg., 1101. 12, 1010 (01)
127	Jon Cornish
	at Edm., Nov. 13, 2011 (SF)
127	Joffrey Reynolds
	vs Edm., Nov. 15, 2009 (SF)

Dave Graninei
vs Edm., Nov. 10, 1968 (SF
Lovell Coleman
at Wpg., Nov. 24, 1962 (F)

	at Wpg., Nov. 24, 1962 (F)
119	Lovell Coleman
	vs Wpg., Nov. 13, 1965 (F)

117	Ted Woods
	vs Ssk., Nov. 9, 1964 (SF)
113	Tony Stewart

110	TOTTY OTOWALL
	vs Ham., Nov. 4, 1995 (SF)
112	Jon Cornish
	at BC, Nov. 18, 2012 (F)

109	Jon Cornish
	vs Ssk., Nov. 11, 2012 (SF)
103	Jesse Mims

	00000 1111110
	at Ssk., Nov. 17, 1971 (F)
103	Hugh McKinnis
	at Ssk., Nov. 17, 1971 (F)

CARRIES

CAREER Lovell Coleman

GAME

161	Earl Lunsford
127	Ted Woods
103	Kelvin Anderson
92	Eagle Day
89	Hugh McKinnis
82	Joffrey Reynolds
80	Tony Stewart
80	James Sykes

23	Lovell Coleman
	vs Ssk., Nov. 9, 1964 (SF)
21	Kelvin Anderson
	vs Edm., Nov. 14, 1999 (SF)
20	Jim Dillard

20	Jim Dillard
	vs Wpg., Nov. 17, 1962 (F)
19	Dave Cranmer
	vs Edm., Nov. 10, 1968 (SF)

19	Hugh McKinnis		
	at Edm., Nov. 8, 1970 (SF)		
19	Tony Stewart		
	vs Edm. Nov. 12, 1995 (E)		

	vs Edm., Nov. 12, 1995 (F
19	Hugh McKinnis
	at Ssk., Nov. 14, 1970 (F)

TOUCHDOWNS CADEED

UANLL	.n
8	Earl Lunsford
7	Tony Stewart
6	Lovell Coleman
4	Henry Burris
4	Jerry Keeling
4	Ted Woods
GAME	

Tony Stewart vs BC, Nov. 20, 1994 (F)

Keith Spaith

vs Ssk, Nov. 11, 1948 (F)

2

2

	10 00K, 1101. 11, 1010 (I)
2	Doug Flutie,
	vs Edm., Nov. 22, 1992 (F)
2	Tony Stewart
	vs Edm., Nov. 12, 1995 (F)
2	Earl Lunsford
	at Edm., Nov. 13, 1961 (SF
2	Willie Burden
	vs Wpg., Nov. 12, 1978 (SF
2	Earl Lunsford
	vs Ssk., Nov. 9, 1963 (SF)
2	Henry Burris

YARDS PER CARRY **CAREER (MIN. 20 CARRIES)** Doug Flutie 7.8

vs Edm., Nov. 13, 2005 (SF)

GAME	(MIN. 10 CARRIES)
5.6	Tony Stewart
5.7	Joffrey Reynolds
5.9	Ted Woods
6.3	Jesse Mims
6.4	Danny Barrett
6.6	Jon Cornish
6.8	Gene Filipski

9.1	Jon Cornish
	at Edm., Nov. 13, 2011 (SF)
8.2	Lovell Coleman
	vs Wpg., Nov. 20, 1965 (F)
8.0	Dave Cranmer

	at Ssk., Nov. 16, 1968 (F)
7.9	Jesse Mims
	at Ssk., Nov. 17, 1971 (F)

7.6	James Sykes
	vs Wpg., Nov. 12, 1978 (SF)
7.5	Joffrey Reynolds
	at Ssk Nov 22 2009 (F)

7.5 Doug Flutie vs BC, Nov. 14, 1993 (SF)

2,328 Jerry Keeling

YARDS CAREER Eagle Day

1,845	Henry Burris
1,668	Doug Flutie
1,381	Peter Liske
1,329	Bo Levi Mitchell
1,308	Danny Barrett
1,085	Ken Johnson
844	Dave Dickenson
629	Jeff Garcia
586	Keith Spaith
559	Marcus Crandell

GAME

448	Jeff Garcia
	vs Edm., Nov. 15, 1998 (F)
420	Danny Barrett
	vs BC, Nov. 10, 1991 (SF)
408	Jerry Keeling
	at Ssk., Nov. 15, 1969 (F)
381	Bo Levi Mitchell
	at Edm., Nov. 22, 2015 (F)
373	Danny Barrett

vs BC, Nov. 10, 1979 (SF)

Ken Johnson

at Edm., Nov. 17, 1991 (F) 367 Ken Johnson at Wpg., Nov. 9, 1980 (SF) **Bo Levi Mitchell** 365

	vs BC, Nov. 20, 2016 (F)
363	Drew Tate
	vs Ssk., Nov. 11, 2012 (SF)
359	Doug Flutie
	vs Ssk., Nov. 13, 1994 (SF)
339	Peter Liske
	vs Edm., Nov. 10, 1968 (SF)

Bo Levi Mitchell

vs Edm, Nov 23, 2014 (F)

ATTEMPTS CAREER

397

225

48

224	Henry Burris
203	Peter Liske
145	Danny Barrett
130	Ken Johnson
117	Bo Levi Mitche
99	Dave Dickenson

Eagle Day

Jerry Keeling

Doug Flutie

74 Jeff Garcia 60 Joe Kapp GAME

Ken Johnson

	at Edm., Nov. 18, 1979 (F)
47	Doug Flutie
	vs Edm., Nov. 21, 1993 (F)
46	Ken Johnson
	at Wpg., Nov. 9, 1980 (SF)

46	Jeff Garcia
	vs Edm., Nov. 15, 1998 (F)
45	Peter Liske
	ve Sek Nov 20 1068 (F)

43	Jerry Keeling
	at Ssk., Nov. 15, 1969 (F)
42	Gerry Dattilio

	at Wpg., Nov. 14, 1982 (SF)
40	Doug Flutie
	vs Ssk., Nov. 13, 1994 (SF)

COMPLETIONS CAREER

198	Eagle Day
153	Jerry Keeling
130	Doug Flutie
131	Henry Burris
110	Peter Liske
77	Bo Levi Mitch
76	Danny Barrett
74	1/ 1 1

77	Bo Levi Mitchel
76	Danny Barrett
74	Ken Johnson
66	Dave Dickenson
45	Jeff Garcia

GAME

Jeff Garcia

28	Ken Johnson
	vs BC, Nov. 10, 1979 (SF)
26	Ken Johnson
	at Wpg., Nov. 9, 1980 (SF)
26	Doug Flutie
	vs Ssk., Nov. 13, 1994 (SF)
25	Bo Levi Mitchell
	at Edm., Nov. 22, 2015 (F)
25	Jerry Keeling
	at Ssk., Nov. 15, 1969 (F)
25	Joe Kapp
	vs Edm., Nov. 5, 1960 (SF)
25	Peter Liske
	vs Edm., Nov. 10, 1968 (SF)
25	Dave Dickenson
	vs Ssk., Nov. 2, 1997 (SF)

vs Edm., Nov. 15, 1998 (F)

Peter Liske 24 vs Ssk., Nov. 20, 1968 (F) Doug Flutie 994 (F)

	vs BC, Nov. 20, 1994 (F)
23	Gerry Dattilio
	at Wpg., Nov. 14, 1982 (SF)
23	Danny Barrett

vs BC, Nov. 10, 1991 (SF) **TOUCHDOWNS**

CAREER Jerry Keeling

11	Bo Levi Mitche
9	Peter Liske
8	Eagle Day
8	Danny Barrett
7	Henry Burris
7	Marcus Crandell
6	Dave Dickenson
6	Doug Flutie
5	Keith Spaith
4	Ken Johnson
4	Joe Kapp
3	Jeff Garcia
3	Kevin Glenn
3	Drew Tate

GAME

5	Danny Barrett
	vs BC, Nov. 10, 1991 (SF)
4	Marcus Crandell
	at Edm., Nov. 18, 2001 (SF)
4	Keith Spaith
	vs Edm., Oct. 22, 1952 (SF)
4	Bo Levi Mitchell
	vs Edm., Nov. 23, 2014 (F)
3	Bo Levi Mitchell
	vs BC, Nov. 20, 2016 (F)
3	Kevin Glenn

at BC, Nov. 18, 2012 (F)

3	Ken Johnson
	vs BC, Nov. 10, 1979 (SF)
3	Jeff Garcia
	vs Edm., Nov. 15, 1998 (F
3	Doug Flutie

3	Doug Flutie
	vs Ssk., Nov. 13, 1994 (SF)
3	Joe Kapp
	vs Edm. Nov. 5, 1960 (SE)

	vs Edm., Nov. 5, 1960 (SF)
3	Marcus Crandell
	vs BC, Nov. 11, 2001 (SF)

Jerry Keeling at Ssk., Nov. 14, 1970 (F)

COMPLETION PERCENTAGE CARFER

(MIN. OF 40 ATTEMPTS)

35.8	Bo Levi Mitchell
66.7	Dave Dickenson
0.2	Marcus Crandell

63.3 Joe Kapp 60.8 Jeff Garcia

59.3 Keith Spaith Henry Burris 58.5 57.8 Doug Flutie

56.9 Ken Johnson Drew Tate 56.1 54.8 Gerry Dattilio

54 2 Peter Liske 52.4 Danny Barrett

51.5 Jerry Keelina **GAME (MIN. 20 ATTEMPTS)** 77.8 Ken Johnson

vs BC, Nov. 10, 1979 (SF) 75.0 **Bo Levi Mitchell**

vs BC, Nov. 20, 2016 (F) 75.0 Marcus Crandell

at Fdm., Nov. 18, 2001 (SF) 71.4 Dave Dickenson vs Edm., Nov. 14, 1999 (SF)

71.0 Jerry Keeling vs BC, Nov. 8, 1969 (SF) 70.8 Dave Dickenson at BC, Nov. 21, 1999 (F)

70.6 Doug Flutie vs BC, Nov. 20, 1994 (F)

70.4 Fagle Day

vs Ssk., Nov. 9, 1963 (SF) 70.0 Doug Flutie vs Edm., Nov. 12, 1995 (F)

69.7 Danny Barrett vs BC, Nov. 10, 1991 (SF)

69.6 Jeff Garcia vs Edm., Nov. 15, 1998 (F)

69.4 Peter Liske vs Edm., Nov. 10, 1968 (SF)

60.4 Joe Kapp vs Edm., Nov. 5, 1960 (SF)

69.4 Dave Dickenson vs Ssk., Nov. 2, 1997 (SF) 67.9 Henry Burris

vs Ssk., Nov. 21, 2010 (F) 65.7 Bo Levi Mitchell

at Edm., Nov. 22, 2015 (F) Marcus Crandell vs BC, Nov. 11, 2001 (SF)

INTERCEPTIONS THROWN CAREER Jerry Keeling

16 Eagle Day 13 Peter Liske Henry Burris

18

8 Doug Flutie 6 Danny Barrett

6 Ken Johnson 5 Jeff Garcia 4 Mike Cawley

GAME

Peter Liske at Ssk., Nov. 22, 1967 (F) 4 Ken Johnson at Edm., Nov. 18, 1979 (F)

4 Doug Flutie vs Ham., Nov. 4, 1995 (SF)

Henry Burris vs Ssk., Nov. 5, 2006 (SF)

Mike Cawley vs BC, Nov. 19, 2000 (F)

3 Jeff Tedford at Edm., Nov. 16, 1986 (SF) 3

Jerry Keeling at Ssk., Nov. 15, 1969 (F) 3

Peter Liske vs Ssk., Nov. 20, 1968 (F)

3 Peter Liske vs Ssk., Nov. 18, 1967 (F)

3 Jerry Keeling vs Ssk., Nov. 19, 1969 (F) 3

Danny Barrett vs Ssk., Nov. 12, 1989 (SF) 3 Jerry Keeling a

t BC, Nov. 22, 1964 (F) Henry Burris

at Ssk., Nov. 22, 2009 (F)

RECEIVING

RECEPTIONS CAREER

78 Allen Pitts

66 Herm Harrison Vince Danielsen 44 44 Gerry Shaw

38 Jim Dillard 38 Mik Lawie 38 Pete Manning

Travis Moore 35 33 Terry Evanshen Lovell Coleman 31

31 Bob McCarthy 31 David Sapuniis 30 Bobby Taylor

28 Rudy Linterman Terry Vaughn 28 Kelvin Anderson 23

23 Willie Armstead 21 Jeremaine Copeland

21 Dave Cranmer 21 James Sykes Allen Pitts

GAME

8

vs Ssk., Nov. 13, 1994 (SF) 10 Willie Armstead vs BC, Nov. 10, 1979 (SF)

q Bob McCarthy at Ssk., Nov. 15, 1969 (F) q Allen Pitts

vs BC, Nov. 21, 1999 (F) 8 Pete Manning

vs Ssk., Nov. 9, 1963 (SF) Gerry Shaw vs Edm., Nov. 10, 1968 (SF)

8 Vince Danielsen vs BC, Nov. 20, 1994 (F) 8 Terry Vaughn

vs Ssk., Nov. 2, 1997 (SF) 8 Kelvin Anderson vs Edm., Nov. 15, 1998 (F)

8 Allen Pitts vs Edm., Nov. 15, 1998 (F) 8 Travis Moore

at Edm., Nov. 18, 2001 (SF) 8 Joe West

vs Edm., Nov. 22, 2015 (F)

TOUCHDOWNS

CARFFR

6

2

Allen Pitts Travis Moore Herm Harrison

5 5 Terry Evanshen

5 Fric Rogers Gerry Shaw

4 4 Vince Danielsen 3 Romby Bryant

Jim Dillard 3 **Marquay McDaniel**

3 Ken-Yon Rambo Larry Robinson 2 David Sapunjis

GAME Kamau Peterson

at Edm., Nov. 18, 2001 (SF) 2 Marc Boerigter vs BC, Nov. 11, 2001 (SF)

Allen Pitts vs BC, Nov. 10, 1991 (SF) Ken-Yon Rambo

2 at Ssk., Nov. 11, 2007 (SF) Bobby Taylor

2 vs Ssk., Nov. 9, 1964 (SF) 2 Johnny Bright

vs Edm., Oct. 22, 1952 (SF) 2 Gerry Shaw

vs Ssk., Nov. 13, 1971 (F) 2 Tom Forzani vs Wpg., Nov. 12, 1978 (SF)

2 Emmanuel Tolbert at Edm., Nov. 16, 1986 (SF)

2 Eric Rogers vs Edm., Nov. 23, 2014 (F) 2 Eric Rogers

vs BC., Nov. 15, 2015 (SF)

YARDS CAREER

Allen Pitts 1.290

Herm Harrison 1.101 660 Gerry Shaw Pete Manning 580

549 Vince Danielsen 482 .lim Dillard

436 Traivs Moore 436 David Sapunjis

427 Terry Evanshen 421 Bob McCarthy 413 Nik Lewis

409 Terry Vaughn Bobby Taylor 406 397 Willie Armstead

391 Romby Bryant **Marquay McDaniel** 383 374 Rudy Linterman

Lovell Coleman 334 Jeremaine Copeland 331 330 Ken-Yon Rambo

310 Maurice Price Peewee Smith 306

276 Dave Cranmer 252 Ernie Warlick 248 Eric Rogers

Larry Willis 244 238 .Ine West 220 Kelvin Kirk

GAME

197 Willie Armstead vs BC, Nov. 10, 1979 (SF) 183 Allen Pitts vs Ssk., Nov. 13, 1994 (SF)

173 Allen Pitts vs BC, Nov. 21, 1999 (F)

173 Allen Pitts vs BC, Nov. 10, 1991 (SF)

154 Ken-Yon Rambo at Ssk., Nov. 11, 2007 (SF) 140 Herm Harrison vs BC, Nov. 8, 1969 (SF)

139 Herm Harrison at Ssk., Nov. 22, 1967 (F)

131 Marguay McDaniel vs BC, Nov. 20, 2016 (F)

Kelvin Kirk vs BC, Nov. 10, 1979 (SF) 127 Peewee Smith

at Edm., Nov. 17, 1991 (F) 126 Dave Cranmer

at Ssk., Nov. 14, 1970 (F) 126 Larry Willis

vs Ssk., Nov. 12, 1989 (SF) 125 Allen Pitts vs Edm., Nov. 15, 1998 (F)

124 Gerry Shaw vs Edm., Nov. 10, 1968 (SF) 123 Bob McCarthy

at Ssk., Nov. 15, 1969 (F) 120 Jon Cornish

vs Edm., Nov. 23, 2014 (F) 117 Jon Henderson vs Ssk., Nov. 13, 1971 (F)

117 Maurice Price vs Ssk., Nov. 11, 2012 (SF)

117 Maurice Price at BC, Nov. 18, 2012 (F)

117 Eric Rogers at Edm., Nov. 22, 2015 (F) 115 Kamau Peterson

at Edm., Nov. 18, 2001 (SF) 113 Allen Pitts vs Ssk., Nov. 2, 1997 (SF)

110 Herm Harrison vs Wpg., Nov. 13, 1965 (F) 106 Terry Vaughn

vs Edm., Nov. 15, 1998 (F) 106 Joe West vs Edm., Nov. 22, 2015 (F)

105 Willie Armstead at Edm., Nov. 18, 1979 (F) 104 Ron Robinson

at Wpg., Nov. 9, 1980 (SF) 104 Rudy Linterman at Ssk., Nov. 17, 1971 (F) Marguay McDaniel

at BC, Nov. 18, 2012 (F) 103 Bob McCarthy vs Ssk., Nov. 20, 1968 (F)

104

103 Gerry Shaw vs BC, Nov. 8, 1969 (SF) 103 Terry Vaughn

vs Edm., Nov. 12, 1995 (F) 102 Romby Bryant

vs Ssk., Nov. 11, 2012 (SF) 101 Joe West vs Ssk., Nov 17, 2013 (F)

100 Nik Lewis vs Edm., Nov. 15, 2009 (SF) 100 Boh Shaw

at Edm., Oct. 25, 1952 (SF) 100 Dave West at Edm., Oct. 25, 1952 (SF)

(SF) — Division semifinal (F) - Division final

Note: For career records, red indicates a current player as of June 9, 2017. For game records, red indicates a 2016 mark.

INDIVIDUAL GREY CUP RECORDS

RUSHING

YARDS

CAREER		
155	Kelvin Anderson	
105	Paul Rowe	
98	Hugh McKinnis	
91	Pete Thodos	
79	Henry Burris	
66	Jon Cornish	
65	Doug Flutie	
60	Harry Hood	

- 53 Kevvan Jenkins 47 Jeff Garcia 43 Rod Pantages
- 37 Jesse Mims 35 Jerome Messam **DaVaris Daniels** 33
- Tony Stewart
- 29 Joffrey Reynolds GAME

105	Kelvin Anderson
	vs Ham., Nov. 22, 1998
79	Henry Burris
	ve Mtl. Nov. 23, 2008

- 57 Jon Cornish vs Tor., Nov. 25, 2012
- Pete Thodos 54 vs Ott., Nov. 27, 1948 53 Paul Rowe

vs Mtl., Nov. 26, 1949

- Paul Rowe vs Ott., Nov. 27, 1948 Harry Hood
- vs Mtl., Nov. 26, 1949 50 Hugh McKinnis
- vs Tor., Nov. 28, 1971 48 Hugh McKinnis vs Mtl., Nov. 29, 1970
- Jeff Garcia 47 vs Ham., Nov. 22, 1998
- 45 Doug Flutie vs Bal., Nov. 19, 1995 Pete Thodos
- vs Mtl., Nov. 26, 1949 Jesse Mims

vs Tor., Nov. 28, 1971

CARRIES

- Kelvin Anderson 25 Paul Rowe 24 Hugh McKinnis
- 24 Jon Cornish 17 Harry Hood
- Keyvan Jenkins 16 14 Doug Flutie
- 14 Rudy Linterman 11 Rod Pantages
- 11 Jeff Garcia 11 Jesse Mims Joffrey Reynolds
- Tony Stewart 10 Pete Thodos 10

GAME

- Kelvin Anderson 18 vs Ham., Nov. 22, 1998 Jon Cornish
- vs Tor., Nov. 25, 2012 Paul Rowe
- vs Mtl., Nov. 26, 1949 12 Harry Hood vs Mtl. Nov. 26, 1949

- Hugh McKinnis vs Tor., Nov. 28, 1971 12 Hugh McKinnis
- vs Mtl., Nov. 29, 1970 11 Paul Rowe vs Ott Nov 27 1948
- 11 Jesse Mims vs Tor Nov 28 1971 11 Jeff Garcia
- vs Ham., Nov. 22, 1998 11 Joffrey Reynolds vs Mtl., Nov. 23, 2008
- Doug Flutie vs Bal., Nov. 19, 1995 10 Tony Stewart

vs Bal., Nov. 19, 1995

TOUCHDOWNS

CAREER

1

Drew Tate Kelvin Anderson Danny Barrett Andrew Buckley **DaVaris Daniels** Doug Flutie

Duane Forde Jeff Garcia Harry Hood Peter Liske Hugh McKinnis

Jesse Mims Pete Thodos

- GAME Drew Tate vs Ham Nov 30 2014 Kelvin Anderson vs Ham., Nov. 22, 1998 Jesse Mims vs Tor., Nov. 28, 1971
- Hugh McKinnis vs Mtl., Nov. 29, 1970 Jeff Garcia vs Ham., Nov. 22, 1998
- Doug Flutie vs Bal., Nov. 19, 1995 Danny Barrett
 - vs Tor., Nov. 24, 1991 Peter Liske vs Ott., Nov. 30, 1968
- Duane Forde vs Ham Nov 28 1999
- 1 Pete Thodos vs Ott Nov 27 1948 Harry Hood
- vs Mtl., Nov. 26, 1949 1 **Andrew Buckley** vs Ott., Nov. 27, 2016
 - **DaVaris Daniels** vs Ott., Nov. 27, 2016

PASSING

YARDS CAREER

309

805	RO FEAT MITCHE
767	Doug Flutie
377	Danny Barrett
328	Henry Burris
324	Keith Spaith
321	Dave Dickenson

259 Jeff Garcia 258 Peter Liske 230 Jerry Keeling

Marcus Crandell

GAME

Doug Flutie vs Wpg., Nov. 29, 1992 391 **Bo Levi Mitchell**

vs Ott., Nov. 27, 2016 Danny Barrett

vs Tor., Nov. 24, 1991 334 Bo Levi Mitchell vs Ham., Nov 30, 2014

328 Henry Rurris vs Mtl., Nov. 23, 2008 Dave Dickenson

vs Ham., Nov. 28, 1999 Marcus Crandell vs Wpg., Nov. 25, 2001

ATTEMPTS CAREER

98	Doug Flutie
84	Bo Levi Mitchell
56	Danny Barrett
53	Jerry Keeling
50	Keith Spaith
39	Dave Dickenson
37	Henry Burris

- 3 3 36 Peter Liske
- 35 Marcus Crandell 32 Jeff Garcia

GAME

Danny Barrett vs Tor., Nov. 24, 1991 49 Doug Flutie vs Wpg., Nov. 29, 1992 49 Doug Flutie

vs Bal., Nov. 19, 1995 **Bo Levi Mitchell** vs Ott., Nov. 27, 2016

- 38 Dave Dickenson vs Ham., Nov. 28, 1999 Jerry Keeling
- vs Mtl., Nov. 28, 1970 Henry Burris vs Mtl., Nov. 23, 2008

COMPLETIONS CAREER

Bo Levi Mitchell

56 Doug Flutie 34 Danny Barrett 29 Keith Spaith 28 Henry Burris 24 Dave Dickenson Jerry Keeling

22 22 Jeff Garcia

21 Peter Liske 18 Marcus Crandell

GAME

Danny Barrett vs Tor., Nov. 24, 1991 Doug Flutie

vs Wpg., Nov. 29, 1992 Bo Levi Mitchell

vs Ott., Nov. 27, 2016 28 Henry Burris vs Mtl., Nov. 23, 2008 25 Bo Levi Mitchell

vs Ham., Nov. 30, 2014 24 Dave Dickenson vs Ham., Nov. 28, 1999

23 Doug Flutie vs Bal., Nov. 19, 1995

TOUCHDOWN PASSES CAREER

Bo Levi Mitchell Doug Flutie

- 3 2 Dave Dickenson 2 Marcus Crandell 2 Peter Liske Keith Spaith Jerry Keeling
 - Henry Burris Danny Barrett

GAME

2

Doug Flutie vs Wpg., Nov. 29, 1992 2 Dave Dickenson vs Ham., Nov. 28, 1999

Peter Liske vs Ott., Nov. 30, 1968

2 Marcus Crandell vs Ham., Nov. 25, 2001 **Bo Levi Mitchell**

vs Ott., Nov. 27, 2016 COMPLETION

PERCENTAGE CAREER (MIN. OF 30 ATTEMPTS) Henry Burris

Bo Levi Mitchell 70.2 Jeff Garcia 68.8 Dave Dickenson 61.5

Danny Barrett 60.7 58.3 Peter Liske 58.0 Keith Spaith 57.1 Doug Flutie

51.4 Marcus Crandell **GAME (MIN. 10 ATTEMPTS)**

Henry Burris vs Mtl., Nov. 23, 2008 Bo Levi Mitchell

vs Ham., Nov. 30, 2014 Jeff Garcia vs Ham Nov 22 1998

Bo Levi Mitchell vs Ott., Nov. 27, 2016

67.3 Doug Flutie vs Wpg., Nov. 29, 1992 63.2 Dave Dickenson

vs Ham., Nov. 28, 1999 60.7 Danny Barrett

vs Tor., Nov. 24, 1991 594 Keith Spaith

vs Mtl., Nov. 26, 1949 Peter Liske

vs Ott., Nov. 30, 1968

INTERCEPTIONS CAREER

Jerry Keeling **Bo Levi Mitchell** 4 4 Keith Spaith

3 Danny Barrett Doug Flutie Dave Dickenson

Henry Burris Peter Liske Kevin Glenn

3

Keith Spaith vs Mtl., Nov. 26, 1949 3 Jerry Keeling vs Tor., Nov. 28, 1971 3 Danny Barrett

vs Tor., Nov. 24, 1991 **Bo Levi Mitchell**

vs Ott., Nov. 27, 2016 2 Jerry Keeling vs Mtl., Nov. 29, 1970

RECEIVING

RECEPTIONS

AR	E	E	R
15			٨

Allen Pitts 19 Carl Bland

19 Dave Sanuniis 18 Nik Lewis

Vince Danielsen 16 10 Gerry Shaw 9 Travis Moore

Marquay McDaniel 9 Kelvin Anderson Woody Strode

8 GAME

Carl Bland vs Tor., Nov. 24, 1991 11 Nik Lewis,

vs Mtl., Nov. 23, 2008 Carl Bland vs Wpg., Nov. 29, 1992

Dave Sapunjis vs Bal., Nov. 19, 1995 Gerry Shaw

vs Ott., Nov. 30, 1968 Shawn Reals vs Tor., Nov. 24, 1991

Allen Pitts vs Wpg., Nov. 29, 1992 Dave Sanuniis

vs Wpg., Nov. 29, 1992 Tony Stewart vs Bal., Nov. 19, 1995

Jeremaine Copeland vs Mtl. Nov. 23, 2008 Marquay McDaniel vs Ham., Nov. 30, 2014

YARDS CAREER

Allan Pitte 364 252 Carl Bland 243 Dave Sapunjis

235 Nik Lewis 195 Vince Danielsen

165 **Marquay McDaniel** 164 Travis Moore

162 Derrick Crawford 118 Gerry Shaw

114 Marc Boerigter 110 Kelvin Anderson

108 Fric Rogers 102 Woody Strode

GAME

162 Derrick Crawford vs Wpg., Nov. 29, 1992 136 Carl Bland vs Tor., Nov. 24, 1991 122

Nik Lewis vs Mtl., Nov. 23, 2008 116 Carl Bland

vs Wpg., Nov. 29, 1992 Marc Boerigter

vs Wpg., Nov. 25, 2001 113 David Sapuniis

vs Bal., Nov. 19, 1995 Eric Rogers 108 vs Ham., Nov. 30, 2014

101 Travis Moore vs Ham., Nov. 28, 1999

TOUCHDOWNS CAREER

2 Terry Evanshen Norm Hill Vince Danielsen

Travis Moore Marc Roerinter Herm Harrison

Brett Ralph

Marvin Pope Dave Sanuniis Maurice Price

Lemar Durant

1 Jerome Messam

GAME

Terry Evanshen vs Ott., Nov. 30, 1968 Norm Hill

vs Ott., Nov. 27, 1948

Herm Harrison vs Tor., Nov. 28, 1971

Allen Pitts vs Tor., Nov. 24, 1991

Dave Sapunjis vs Wpg., Nov. 29, 1992

Allen Pitts vs Wpg., Nov. 29, 1992

Marvin Pope vs Bal., Nov. 19, 1995

Allen Pitts

vs Ham., Nov. 28, 1999 Vince Danielsen vs Ham., Nov. 28, 1999

Marc Roerinter vs Wpg., Nov. 25, 2001

Travis Moore

vs Wpg., Nov. 25, 2001 Brett Baloh vs Mtl., Nov. 23, 2008

Maurice Price vs Tor., Nov. 25, 2012

Lemar Durant vs Ott., Nov. 27, 2016 Jerome Messam

vs Ott., Nov. 27, 2016

KICKOFF RETURNS

CAREER

Larry Taylor Marvin Coleman 5 **Roy Finch**

Kelvin Anderson 4 4 Peewee Smith

Demetris Summers Ted Woods 3

GAME

4

Larry Taylor vs Tor., Nov. 25, 2012 5

Roy Finch vs Ott., Nov. 27, 2016

Marvin Coleman vs Ham., Nov. 28, 1999

Demetris Summers vs Mtl. Nov. 23, 2008

Ted Woods vs Ott., Nov. 30, 1968 Peewee Smith

vs Tor., Nov. 24, 1991

YARDS CAREER

Larry Taylor 123 Marvin Coleman 90 Demetris Summers

Roy Finch

89 GAME 208

90

73

Larry Taylor vs Tor., Nov. 25, 2012 Demetris Summers

vs Mtl., Nov. 23, 2008 89 **Roy Finch**

vs Ott., Nov. 27, 2016 Ted Woods vs Ott., Nov. 30, 1968

Rod Pantages 72 vs Mtl., Nov. 26, 1949

PUNT RETURNS

RETURNS

CAREER

.lim Silve 15 Peewee Smith Marvin Coleman

Derrick Crawford Larry Robinson

GAME

Jim Silve vs Mtl., Nov. 29, 1970

Larry Robinson vs Ott., Nov. 30, 1968 Jim Silye

vs Tor., Nov. 28, 1971 Derrick Crawford

vs Wpg., Nov. 29, 1992

YARDS CAREER

Derrick Crawford 67 .lim Sillve 65 Pete Thodos

Antonio Warren 63 Marvin Coleman 48 Peewee Smith

GAME 70

Derrick Crawford vs Wpg., Nov. 29, 1992

63 Antonio Warren vs Wpg., Nov. 25, 2001

48 Jim Silye vs Mtl., Nov. 28, 1970

Peewee Smith vs Tor., Nov. 24, 1991

PUNTING

PLINTS CAREER

Keith Snaith Tony Martino

24 Ron Stewart 14 Jim Furlona 14 **Rob Maver**

GAME

Keith Spaith vs Ott., Nov. 27, 1948

15 Ron Stewart vs Mtl., Nov. 28, 1970 14 Jim Furlong

vs Tor., Nov. 28, 1971 12 Keith Spaith

vs Mtl., Nov. 26, 1949

YARDS CAREER

Keith Spaith 992 Tony Martino 919 Ron Stewart 649 **Rob Maver**

532 Jim Furlona

GAME 635 Keith Spaith vs Ott Nov 27 1948

564 Ron Stewart vs Mtl., Nov. 28, 1970

532 Jim Furlong vs Tor., Nov. 28, 1971 490 Keith Spaith

vs Mtl., Nov. 26, 1949

FIELD GOALS **ATTEMPTS**

CAREER

Mark McLoughlin Rene Paredes

5 Sandro DeAngelis Larry Robinson

GAME

Mark McLoughlin vs Wpg., Nov. 29, 1992 5 Mark McLoughlin vs Ham., Nov. 22, 1998 5

Sandro DeAngelis vs Mtl., Nov. 23, 2008

MADE CAREER

Mark McLoughlin 8 Rene Paredes

5 Sandro DeAngelis Larry Robinson

GAME

Sandro DeAngelis vs Mtl., Nov. 23, 2008 Mark McLoughlin

vs Ham., Nov. 22, 1998 4 Rene Paredes

vs Tor., Nov. 25, 2012 Mark McLoughlin vs Wpg., Nov. 29, 1992

INTERCEPTIONS

CARFER

Frank Andruski Dwight Anderson Quincy Butler

Ciante Evans

Vern Graham Aldi Henry

Harry Hood Vern Graham

Shannon James Alondra Johnson

Keith Spaith GAME

Frank Andruski vs Mtl., Nov. 28, 1970 Keith Spaith

vs Ott., Nov. 27, 1948 1 Harry Hood

vs Ott., Nov. 27, 1948

Vern Graham vs Mtl., Nov. 26, 1949

1 Grea Perez vs Mtl., Nov. 28, 1970 Alondra Johnson

vs Wpg., Nov. 29, 1992 Aldi Henry

vs Ham., Nov. 22, 1998 Shannon James

vs Mtl., Nov. 23, 2008 Dwight Anderson

vs Mtl., Nov. 23, 2008 Quincy Butler vs Tor., Nov. 25, 2012

Ciante Evans vs Ott., Nov. 27, 2016

YARDS CAREER

Frank Andruski 28 26 Aldi Henry 18 Keith Spaith Quincy Butler

GAME

Frank Andruski vs Mtl. Nov. 28, 1970 Aldi Henry

Dwight Anderson

vs Ham., Nov. 22, 1998 18 Keith Spaith vs Ott., Nov. 27, 1948

Note: For career records, red indicates a current player as of June 9 2017



2017 MEDIA POLICY

The 2017 Calgary Stampeders media policy was created in conjunction with the 2017 CFL Operations Manual. All Stampeders policies adhere to the CFL document and are subject to change in accordance with the document. The Stampeders communications staff also reserves the right to respond on a case-by-case basis with other measures to help the media do their job and/or to protect the football club.

MEDIA REGULATIONS

A. GAME DAY ACCESS

i) Pre-game: Media accredited with press box passes are allowed on the west sideline area of the field until five minutes prior to kickoff. Media accredited with sideline passes may remain. There will be no locker-room access prior to the game. Game day pre-game interview requests must be arranged 48 hours in advance and must be conducted no later than two hours prior to game.

Media interested in shooting a pre-game live feed during the regular season, not involving a player or coach, must request so with the Stampeders communications department 72 hours prior to the game. All media approved to shoot inside the stadium bowl must be finished shooting 15 minutes before the top or bottom of the hour (for a 7 p.m. advertised kick off, live feeds must end by 6:45 p.m. or for a 7:30 p.m. advertised kick off, live feeds must end by 7:15 p.m.). Pre-game live-feed shoots will not be permitted when TSN is airing a CFL on TSN pre-game show or when a local blackout is in effect for the game.

ii) During game: Media granted on-field sideline access during the game must remain outside the Players' Box and within designated areas at all times. Any members of the media found inside the Players' Box or outside of designated areas will be relocated and credentials may be revoked at the discretion of Stampeders communications staff. Sideline reporters seeking injury information or other team updates must speak to Jean Lefebvre, the team's director of communications.

Because of limited space in the press box, an auxiliary media area will be created in the media room where the pregame meal will be served.

iii) Post-game: With five minutes remaining in the fourth quarter media with press box passes will be escorted to a designated area at field level until the game's completion. In certain circumstances, controlled on-field media availability (players only) may occur immediately following the conclusion of the game to a maximum of five minutes after the end of the game (as determined by Stampeders communications staff). Following on-field availability, there will be a period designated as "team time" where no interviews will occur and the locker-room is closed to the media. "Team time" will last no more than 15 minutes, after which head coach Dave Dickenson will be brought to the designated interview area. Once media is finished speaking with Dickenson, the lockerroom will open to working media and select players may be brought to the designated interview area.

B. DAY BEFORE GAME

A pre-game press conference will be held the day before games in an interview area designated by the home team. Both head coaches will attend to answer questions from members of the media between the hours of 10 a.m. and 4 p.m. local time. If a team is not able to practise the day before a game or is unable to do a formal media conference because of flight delays or some other occurrence, the coach and select players will be made available to the media at a designated hotel or facility.

C. PRACTICE DAYS

- i) Practice schedules for the upcoming week will be released in advance and are accessible at Stampeders.com.
 - a) Open practices: In accordance with the CFL Media Policies and Procedures, the Stampeders have the option of closing one practice per week. All other practices must be open during regular season and playoffs. During Grey Cup week, one practice is closed to media.
 - b) During practice: Members of the media are not permitted to speak with players, injured or otherwise, or coaches during practice unless specifically requested. All members of media are prohibited from being in the players' box during practice. If required, pass through the back of players' box on the east side of the field to move down the sideline.
- ii) Shooting practice: Stampeders communications staff reserves the right to restrict photography (still or video) during portions of practice. Photographers cannot shoot during team and skelly drills but generally can shoot stretching, individual and fundamental drills.

Tripods are permitted only on the east sideline of McMahon Stadium and must be manned at all times or completely removed from the field of play. For the protection of players, television and still photographers must remain at least five yards off the field of play, behind the line of scrimmage and out of the end zones.

- iii) Coach interviews: Dave Dickenson will be available to the media shortly after every practice session. Interviews with assistant coaches must be requested through the Stampeders communications staff and the coaches will be available as soon as possible after practice.
- iv) Player interviews: On practice days, players will be available to the media in an area just outside of the locker room. To assist with specific requests, media must identify player requests to Stampeders communications staff in advance.

D. OFF DAYS

Coach and player media availability is not required on off-days. In special circumstances, Stampeders communications staff may accommodate requests that are made.

E. TRAINING CAMP

Players and Dave Dickenson are available immediately after the morning and afternoon sessions. Assistant coaches can be made available upon request but their availability is dependent upon meeting schedules. Regularseason rules apply with regards to shooting in camp.

STAMPEDERS COMMUNICATIONS STAFF

Jean Lefebvre - Director, Communications 403-284-6460 • JLefebyre@Stampeders.com

Main switchboard - 403-289-0205

Molly Campbell - Manager, Communications & Digital Media 403-284-6474 • MCampbell@Stampeders.com

BROADCAST TEAM



Catch all the Stampeders action on the Red and White's radio home — News Talk 770.

The broadcast crew will call every play from every pre-season, regular-season and playoff game, with extensive pre-game and post-game coverage as well.

MARK STEPHEN PLAY-RY-PLAY



22nd year • Mark is a native Calgarian who began his broadcast career at CFCN Radio-TV. He is entering his 22nd season as the voice of the Stampeders. In 2013, Mark was inducted into the Canadian Football Hall of Fame for his broadcast work. Along with Greg Peterson, Mark is part of the longest-serving broadcast duo in Canadian Football League history. He has also been the voice of the Western Hockey League's Calgary Wranglers, the National Lacrosse League's Calgary Roughnecks and the Pacific Coast League's Calgary Cannons. He is married with three children and resides in Calgary year-round.

GREG PETERSON COLOUR COMMENTATOR



21st year • Greg is starting his 21st year as colour commentator and pre- and post-game analyst for the News Talk 770 radio broadcasts of the Stampeders. Greg played nine years with the Stampeders from 1984 to 1992, and in 1990 was named a CFL all-star and West Division all-star. He was a member of the Stamps' 1992 Grey Cup team. Greg played college football at Brigham Young University and was an NCAA academic all-American in 1982. Greg is actively involved in the Calgary minor football community and is the current president and director of the Greater Calgary Amateur Football Association and the Calgary

Midget Football Association. Greg is also entering his 12th season as the head football coach of the Calgary Bantam Football Association Selects team. Greg is a senior partner with a Calgary law firm, Gowling WLG LLP, and he and his wife Deborah are the parents of three children.

JOCK WILSON CO-HOST OF PRE-GAME AND POST-GAME SHOWS



13th year. Jock has been involved in the Calgary sports media scene for more than 35 years. He moved to Calgary in 1980 to take the broadcasting program at Mount Royal College. His sports broadcasting career started a year later with 107 KIK FM. He moved over to Calgary Flames Radio in 1990 and served as the host of Calgary Flames radio broadcasts for seven seasons. In 1998, Jock hosted Calgary's first ever prime-time sports radio talk show -"Sportstalk with Jock." In 2004, Jock joined News Talk 770 as a co-host of Sportstalk and a year later joined the Stampeders

broadcast team, first as the sideline host and now as the broadcast host. Jock is married to a third-generation Calgarian and has two active kids.

DAVE ROWE CO-HOST OF PRE-GAME AND POST-GAME SHOWS



8th year • Dave got his first taste of sideline reporting sneaking onto the turf at Empire Stadium in 1979 for warm up between the Lions and the Blue Bombers. Security didn't run him off then...and now he has the Stamps' permission to lurk by the bench during home games trying to unravel Dave Dickenson's big plan. Catch Dave on the pre- and post-game show and delivering sports on the morning news with Bruce Kenvon.

COMMUNITY FOUNDATION









The Stampeders Foundation is a community and charitable initiative dedicated to improving the lives of Calgarians and Southern Albertans.

The Stampeders Foundation consolidates and strengthens the club's many charitable endeavours and longstanding commitment to the community and allows the organization to build upon its relationship with the community.

Through the annual Stampeders poker tournament, 50/50 ticket sales at Stampeders home games and other

fundraising initiatives, the Foundation supports grassroots and amateur football programs and education as well as health and wellness projects.

The entire Stampeders organization takes great pride in giving back to the community. The players annually contribute hundreds of hours of their time while the Outriders dance team last season completed more than 2,000 hours of community service and charitable work.





THE STAMPEDERS' OFFICIAL DANCE TEAM

The Outriders dance team consists of committed members who represent the football club on numerous occasions throughout the year.

The Outriders, presented by Century Downs, are selected through an intensive audition and interview process each winter when they are evaluated on dance ability and experience, physical fitness and character.

When not serving as a member of the dance team, these women are full-time professionals and post-secondary students.

The Outriders attend practices each week as well as pregame rehearsals from April through November to prepare for each Stampeders home game. As a team, they commit more than 2,000 community appearance hours each year. All not-for-profit and civic Outrider appearances are pro bono. A minimal appearance fee is charged for corporate functions. All Outriders events allow the team to interact with Stamps fans and serve as fundraising efforts to send the team to the 105th Grey Cup in Ottawa.

A highlight of each and every season is the always-popular Little Miss Outrider program. This special experience consists of a preparation camp for youngsters to learn basic dance routines from the Outriders. Following the rehearsals, all participants perform as the halftime showcase at a Stampeders home game.

The Outriders head coach is Kyla Findlay and the dance coach is Meagan Reid.

For more information on the Outriders, please visit Stampeders.com/Stampeders-Outriders

QUICK SIX THE STAMPEDERS TOUCHDOWN HORSE



When the Stamps score a touchdown at McMahon Stadium, the Stampeders Touchdown Horse leads the charge down the east sideline as the crowd erupts in celebration.

What had been a long-standing tradition at Stampeders football games was enhanced in 1993 when the club introduced a white gelding to match the team's trademark logo, the white mustang. Quick Six was introduced in 2003 and continues the tradition to this day.

Chelsea Drake, the other half of the Calgary Stampeders Touchdown Horse tandem, enters her second full season as Quick Six's rider. She is the daughter of Karvn Drake, who served as the touchdown horse rider for the previous 23 years.

RALPH THE DOG THE CFL'S ORIGINAL MASCOT

MASCOT | @ 43 | < 43

HT: 6 paws, 3 tails WT: 27 dps ('dog' pounds) Born: Labour Day, 1974 Birthplace: Calgary College: University of Mascots



PRO PATH

Ralph signed as a flea agent in the summer of 1975.

CAREER

First ever CFL mascot and the only mascot in the CFL with five Grey Cup Rings. Ralph has been the #1 fan and mascot of the Stampeders for over four decades. Voted best tweeting canine, MVP (most valuable pooch) and fan's best friend multiple times during his career. In addition to his game-day activity, he is an active member of the community.

Personal: Resides year round in Calgary

Favourite Group: Club Stamps Favourite Foods: Eskimo pies, Chicken Alouette,

Gopher gumbo

Favourite Movies: Dog Day Afternoon, All Dogs Go

To Heaven, The Bone Collector

Favourite TV Shows: Bones, Off-Leash.

Parks and Recreation

Last Song I Downloaded: Sweet Caroline by

Neil Diamond

Favourite Playmates: Harvey the Hound, Farley the Fox,

Howie the Honey Badger

Who Would Play You in a Movie: Brian from Family Guy

Advice to Kids: Have fun, stay active and enjoy

the outdoors

Pet Peeves: Cats, gophers, birds, polar bears

and angry footballs

Follow Ralph on Twitter! @Ralph_Dog

CFL DIRECTORY



CANADIAN FOOTBALL LEAGUE

3rd Floor, 50 Wellington St. East Toronto, 0N M5E 1C8 Tel: 416-322-9650 Fax: 416-322-9651 www.cfl.ca / www.lcf.ca

Paulo Senra

Director, Communications C: 416-882-7919



Calgary, AB T2M 4R6
Calgary, AB T2M 4R6
Administration: 403-289-0205
Ticket Office: 403-289-0258
Stamps Store: 403-289-4441
www.stampeders.com

Jean Lefebvre

Director, Communications
0: 403-284-6460; C: 403-607-0211
E: jlefebvre@stampeders.com

Molly Campbell

Manager, Communications & Digital Media
0: 403-284-6474; C: 587-224-8539
E: mcampbell@stampeders.com



10605 City Parkway Surrey, BC V3T 4C8 Tel: 604-930-5466 www.bclions.com

Jamie Cartmell

Director, Communications
0: 604-930-5469; C: 778-558-0761
E: jcartmell@bclions.com



11000 Stadium Rd. Edmonton, AB T5H 4E2 Tel: 780-448-1525 www.esks.com

Rose Mary Phillip

Vice-President, Communications and Broadcast 0: 780-448-1533; C: 780-719-6820 E: rose.phillip@esks.com



1 Jarvis Street Hamilton, ON L8R 3J2 Football/Administration: 905-547-2287 www.ticats.ca

Aaron Gogishvili

Director, Communications
0: 905-547-2287 x223; C: 905-730-4691
E: agogishvili@ticats.ca



4545 Pierre-de-Coubertin Montréal, QC H1V 0B2 Tel: 514-787-2500

Charles Rooke

Director, Communications
0: 514-787-2508
crooke@montrealalouettes.com



1015 Bank St. Ottawa, ON K1S 3W7 Tel: 613-232-6767

Grame Ivory

Director, Communications and Content
0: 613-232-6767 x8322
E: givory@oseg.ca



P.O. Box 1966 Regina, SK S4P 3E1 Main Office: 306-569-2323 Toll Free: 1-888-474-3377 www.riderville.com

Ryan Pollock

Director, Media Relations & Football Communications 0: 306-566-4268; C: 306-526-7448 E: ryanp@saskriders.com



10 Lower Spadina Ave. Suite 500 Toronto, ON M5V 2Z2 Tel: 416-341-2700 www.argonauts.ca

Anton Bennett

Manager, Communications & Player Relations 0: 416-341-2740; C: 647-284-3319 E: abennett@argonauts.ca



315 Chancellor Matheson Rd. Winnipeg, MB R3T 1Z2 Tel: 204-784-2583 www.bluebombers.com

Darren Cameron

Director, Communications & Media Relations
0: 204-784-7422; C: 204-292-9587
E: dcameron@bluebombers.com