



FOR MORE INFORMATION VISIT

Stampeders.com/Foundation

# **TABLE OF CONTENTS**

<b>PERSONNEL</b> 2	<b>RECORDS</b>
Staff directory	All-time coaching records
Executive	Individual records
Coaching staff	Team records
Football operations	Individual playoff records
	Individual Grey Cup records
<b>PLAYERS</b> 17	
Veterans	<b>SIDELINES</b>
Rookies	2018 media policy
	Broadcast team
<b>2017 IN REVIEW</b>	Community Foundation
Statistics	2018 Outriders
Game participation	Quick Six
	Ralph the Dog
HISTORY 83	CFL directory
Milestones	
All-time roster	
All-time numbers	
Executives	
All-time results	
Year-by-year standings	
The regular season	
Rivalries	
Yearly category leaders	
CFL awards	
West Division award winners	
West all-stars	
CFL all-stars	
West Division semi-final history	
West Division final history	
Grey Cup history	
Stampeders Wall of Fame	
Stampeders in the Hall of Fame	
Presidents' Ring	
Herm Harrison Memorial Award	
Recent draft	

## **MEDIA GUIDE CREDITS**

Editors Jean Lefebvre	Design Calgary Sports and Entertainment Corporation
Assistant editor Max Campbell	Creative Services Department
Photography David Moll	Printer Printcor Inc.

The Calgary Stampeders acknowledge and sincerely thank unofficial club historian Daryl Slade for his contributions to this book.



## STAFF DIRECTORY

**EQUIPMENT STAFF** 

VIDEO STAFF

George Hopkins...... Equipment Manager

Gord Taillefer......Assistant Equipment Manager
Robbie Brilz.....Equipment Assistant

Matt Malone ...... Equipment Assistant

Ross Folan.....Director, Video Operations/Coordinator, IT
Bruce McCabe....Video Assistant
Josh Burton...Video Assistant

#### CALGARY STAMPEDER FOOTBALL CLUB McMAHON STADIUM. 1817 CROWCHILD TRAIL NW. CALGARY. AB T2M 4R6 Stamps Store Website ..... **EXECUTIVE** BUSINESS OPERATIONS Ken M. King .......Chairman and CFL Governor COMMUNICATIONS Doug Mitchell ..... Executive Committee Member and Jean Lefebvre......Director, Communications CFI Alternate Governor Max Campbell......Coordinator, Community Relations David Sapunjis ...... Executive Committee Member Alvin Libin ...... Executive Committee Member DIGITAL MEDIA John Bean..... Executive Committee Member Ty Pilson ......Director, Digital Content and Social Media John Hufnagel......President, General Manager George Johnson ...... Senior Writer and Exec. Committee Member Mike Franco ....... Senior Director, Business Operations Spencer Fortier ....... Creative Video Coordinator & Exec. Committee Member FOOTBALL OPERATIONS MARKETING Rvan Popowich......Director, Marketing and Promotions Jessica Littel.....Brand Marketing Specialist Alicia Chiesa.....Brand Marketing Specialist DeVone Claybrooks ...... Defensive Coordinator Brady Plewright......Brand Marketing Coordinator Mark Kilam......Special Teams Coordinator SPONSORSHIP SALES Marc Mueller ......Running Backs Coach Ryan Dinwiddie .......Quarterbacks Coach Pat DelMonaco Offensive Line Coach TICKET SALES Corey Mace......Defensive Line Coach Alex Snell......Sales Manager Brent Monson .....Linebackers Coach Scott Bentley..... Senior Account Executive Joshua Bell ......Defensive Backs Coach Patrick O'Hagan.....Account Executive Jenna Foran ......Account Executive FRONT OFFICE John Hufnagel......President and General Manager Michael Petrie ...... Assistant General Manager, Jordan Berniquez Account Executive Director of Football Operations Brendan Mahoney...... Director of Canadian Scouting Tony Mikkelson.....Sales Intern Cole Hufnagel ...... Director of U.S. Scouting Kyle Carson.......Scout/Football Operations Coordinator TICKETING - CUSTOMER SERVICE Geoff Crane......Football Administration Director Andrew Swan...... Customer Service and Retention Manager Nick Melnyk......Football Operations Assistant Kyle Cyr.....Fan Experience Coordinator MEDICAL STAFF Josh Termeer ...... Head Athletic Therapist Alana Hay......Account Manager Stephen Wady...... Assistant Athletic Therapist Brad Hughes......Therapy Assistant **GAME PRESENTATION AND EVENTS** Adrian Presnilla ......Athletic Therapy Intern Geordie Macleod ....... Senior Director, Game Presentation and Events Taylor Altilio...... Strength and Conditioning Coordinator Austin Shaw ...... Manager, Game Presentation and Events Dr. James Stewart ......Orthopedic Surgeon Dr. Ryan Martin ......Orthopedic Surgeon Dallas Kitt .......Manager, Events Riley Jans......Coordinator, Game Presentation and Events Dr. Bryant Tomimoto ......Team Dentist Arden Forbes ......Coordinator, Stampeders Foundation Dr. Doug Burns ......Team Optometrist Jescah Venne......Coordinator, Events and Membership Dr. Marcus Robinson ....... Family and Sport Travis Girard .......Game Presentation and Events Intern Kyla Findlay ......Outriders Head Coach Dr. Jason Dick.....Team Chiropractor Chelsea Drake......Touchdown Horse Rider

ADMINISTRATION

STAMPS STORE

Lee Ann Helten ...... Office Manager

Mike Hardiman......Manager, Retail

## EXECUTIVE



## KEN M. KING CHAIRMAN AND CFL GOVERNOR

Ken King is president and Chief Executive Officer of the Calgary Flames Limited Partnership, which became the majority ownership group and operating partner of the Calgary

Stampeders on Mar. 29, 2012. As president and CEO of the Calgary Sports and Entertainment Corporation, he has leadership roles in the Stampeders, Flames, Calgary Hitmen and Calgary Roughnecks and represents the organization as Alternate Governor of the NHL and Governor of the CFL, WHL and NLL.

Born and raised in Hanley, Sask., King assumed his current role with the Flames in 2001 following a successful 30-year career in the newspaper business that included senior executive positions at the Calgary Sun and Calgary Herald.

King has a tremendous love for sports and he recognizes the obligations professional teams owe to their devoted fans. Throughout his career, he has been acknowledged for his keen business sense, innovative marketing, establishment of healthy corporate relationships and spirited community leadership. He knows great achievements are possible when aspiration and determination are combined with a visionary approach, meaningful intentions, responsible actions and, above all, consideration for others.

Kina's current community involvement includes the TELUS Community Board, the Calgary Airport Authority Board, the RESOLVE Campaign (Calgarians Committed to Change), the Calgary Sport Tourism Authority Board, the Calgary Exhibition and Stampede, the Borden Ladner Gervais U Sports Athlete of the Year Awards Committee and the Rotary Club of Calgary. Previously, he has supported the Calgary Prostate Cancer Centre, the REACH Campaign, the Calgary Philharmonic Society and the No Ka Oi Ranch Foundation in addition to being a past chairman of the Calgary Chamber of Commerce.

He was the recipient of an Alberta Centennial Medal for outstanding contributions to the province, the Queen's Golden Jubilee Medal for community service, the commemorative medal for the 125th Anniversary of the Confederation of Canada and was honoured as B'Nai Brith Man of the Year in 1991.



## JOHN BEAN CO-CHAIRMAN AND CFL GOVERNOR

John Bean joined Calgary Sports and Entertainment Corporation (CSEC) in January 2010 in the role of Senior Vice President, Finance and Administration and Chief Financial Officer.

Bean was named the Chief Operating Officer of CSEC in September 2013.

Bean is the lead Governor for the CFL and member of the CFL Audit and Finance Committee, Co-chair of the Calgary Stampeder Executive Committee, NHL Alternate Governor of the Calgary Flames and the National Lacrosse League

Governor of the Calgary Roughnecks, Chairman of the NLL Audit and Finance Committee and the Treasurer of the Calgary Flames Foundation.

Prior to joining CSEC, Bean, a Chartered Accountant. held a variety of senior executive roles in the oil and gas services industry including Vice President, Finance with CCS Corporation Ltd. and CFO with Hazco Environmental Services Ltd

Bean enjoys golfing and spending time with his family. He and his wife Rhonda have two children.



## DOUG MITCHELL EXECUTIVE COMMITTEE MEMBER AND CFL ALTERNATE GOVERNOR

Doug Mitchell is the national co-chairman of Borden Ladner Gervais LLP, a national law firm with more than 700 lawyers. He took a five-year leave of absence from 1984-88 to accept an appointment

as commissioner of the Canadian Football League. He serves on the board of directors of several public companies and on the boards of several community organizations including the chair of the Calgary Airport Authority and chairman of the Calgary Tourism Sports Authority.

Mitchell created and serves as chairman of the annual BLG Awards honouring Canadian university athletes. He is also a past chairman of the Alberta Economic Development Authority, past president of the Calgary Chamber of Commerce and past chairman of the Board of Governors of SAIT.

He has been inducted into the Alberta Sports Hall of Fame, was named Sportsman of the Year in 2007 by the Calgary Booster Club and in 2010 was listed by the Globe and Mail as one of the Power 50 of Canadian sports. His professional and community-based achievements were recognized with an appointment to the Order of Canada in 2004 and in 2007 he was inducted into the Alberta Order of Excellence.



# DAVID SAPUNJIS EXECUTIVE COMMITTEE MEMBER

After an outstanding sevenyear playing career with the Red and White, Sapunjis has enjoyed his switch from athlete to businessman.

He is currently the president of Reliance Metals Canada, a company he joined in 2011.

Sapunjis re-joined the Stampeders in 2005 when he was part of a group of local businessmen who purchased the club.

As a player with the Stamps from 1990-96, Sapunjis — known affectionately by fans and teammates as "Sponge" — was an all-star slotback and was twice named the CFL's Most Outstanding Canadian. He was runner-up for the CFL's Most Outstanding Player award in 1995 and remains among the leaders in all Stamps receiving categories. Sapunjis won a Grey Cup in 1992 and was named the game's top Canadian.

A Toronto native, Sapunjis chose to remain in Calgary after concluding his playing career. He is an alumnus of the University of Western Ontario.



# ALVIN LIBIN EXECUTIVE COMMITTEE MEMBER

Alvin G. Libin is a native Calgarian with business interests in real estate, oil and gas and financial services. Libin is the president and Chief Executive Officer of Balmon Investments Ltd., a

private management services and investment company. He has a strong commitment to the city of Calgary and to the province of Alberta and has provided leadership in various volunteer positions.

In 2003, Libin and his wife Mona, through the Alvin and Mona Libin Foundation, established the Libin Cardiovascular Institute of Alberta in partnership with

the University of Calgary and Alberta Health Services. Its mission is to provide world-class cardiovascular health care, education and research for Southern Alberta.

Libin is a past chairman of the Alberta Ingenuity Fund, a foundation created by the government of Alberta to stimulate and support science and engineering research for the benefit of Albertans. He also serves as director of several corporate and community boards.

Libin is an Officer of the Order of Canada and holds an Honourary Doctors of Law degree from the University of Calgary. He was inducted into the Alberta Order of Excellence in 2004.



## MIKE FRANCO SENIOR DIRECTOR, BUSINESS OPERATIONS

Mike Franco is in his third season with the Calgary Stampeders and oversees all of the Stamps' business operations. He brings a wealth of experience in the sports industry having

spent more than 20 years with the Calgary Sports and Entertainment Corporation.

Franco began his career with the Calgary Flames in 1996 as a member of the inaugural sales department in Flames history. In 2001, he took on the leadership of the ticket operations and customer service departments for the organization, taking great pride in connecting with season-ticket holders and working with his team to earn renewals. He shifted his focus to growing attendance through ticket sales as director of sales in 2003. Franco believes fans don't simply attend games but rather "experience" them and was instrumental in the development of a number of premium experiences for the Calgary Flames. The development and introduction

of the Top Shelf Experience, Goal Judge Experience, Captain's Suite and most recently the Flames Alumni Dressing Room Experience were pioneering in the NHL. In 2013, Franco added the management of the luxury suites at the Scotiabank Saddledome and McMahon Stadium to his responsibilities. Franco also led the season ticket and group sales efforts for the Calgary Hitmen, Calgary Roughnecks and, starting in 2012, the Calgary Stampeders.

A born-and-raised Calgarian, Franco graduated from the University of Calgary with a degree in Physical Education in 1995. He served as an integral member of the executive committee for the Calgary Flames Charity Golf Classic for more than a decade. He is currently the chair for the Calgary Italian Open with Mark Giordano. He is an active volunteer hockey coach and he spent two years as a board member of the Lake Bonavista Hockey Association.

Franco lives in Calgary with his wife Kathleen. They have two young children - Nicolas and Sofia.



## JOHN HUFNAGEL AND EXECÚTIVE COMMITTEE MEMBER

### CFL · 19 | STAMPS · 18

John Hufnagel was named president and general manager of the Calgary Stampeders on Jan. 27, 2016.

After returning to the Stampeders in 2008, Hufnagel served eight years as head coach and general manager before ceding coaching duties to Dave Dickenson at the conclusion of the 2015 season.

Hufnagel is a two-time winner of the Annis Stukus Trophy as the CFL's coach of the year and led the Stampeders to Grey Cup victories in 2008 and 2014. He had a 102-41-1 career mark as a head coach and his winning percentage is best among coaches with at least 100 games on the sidelines

The Stampeders have reached double digits in victories in each of the 10 seasons since Hufnagel's return in 2008, have six first-place finishes in the West Division and have qualified for the post-season every year.

Hufnagel began his coaching career in 1987 with the Saskatchewan Roughriders as a player/coach. In 1990, he joined the Stampeders as offensive coordinator under Wally Buono. In this role, Hufnagel helped guide the team to three Grev Cup games, including a championship in 1992. His innovative offences were explosive under the direction of Doug Flutie, who received the CFL's Most Outstanding Player award three consecutive years (1992-1994) with the Stamps. Hufnagel also developed Jeff Garcia and enabled him to take over from Flutie in 1996. These high-powered offences produced future Hall-of-Famers such as Terry Vaughn, Rocco Romano, Allen Pitts and Flutie, along with players who received numerous league accolades such as David Sapunjis and Vince Danielsen. During Hufnagel's first seven seasons with the Stampeders, the team finished first in the West Division six times.

Following his early success in the CFL, he went to the Arena Football League as head coach/general manager of the New Jersey Red Dogs. In two seasons, he posted a 17-11 record. Hufnagel joined the Cleveland Browns in 1999 and spent two seasons as the team's quarterbacks coach. In 2001, he was the quarterbacks coach for the Indianapolis Colts when Peyton Manning completed 62.7 per cent of his passes and threw for 4,131 yards. Hufnagel spent the 2002 season as quarterbacks coach for the Jacksonville Jaguars. That year, Mark Brunell threw just seven interceptions in 416 pass attempts and his 85.7 quarterback rating was his highest in four years.

Hufnagel spent the 2003 season as quarterbacks coach for the Super Bowl-champion New England Patriots. Under his tutelage, Tom Brady completed 60.2 per cent of his passes for 3,620 yards, 23 touchdowns and 12 interceptions and was named the Super Bowl MVP.

The next season, Hufnagel joined the New York Giants, with whom he spent three seasons as offensive coordinator. In 2004, the Giants scored 60 more points than they had the previous season. Running back Tiki Barber set a franchise record with 1,518 rushing yards and quarterback Eli Manning starting laying a foundation that saw him emerge as the Super Bowl MVP for the 2007 season. In 2005, Barber upped his team record to 1,860 rushing yards and the Giants had the third-highest scoring offence in the NEL

Hufnagel returned to the Stampeders on Dec. 3, 2007, when he was introduced as head coach/general manager.

Prior to coaching, Hufnagel starred at Penn State University. In his final two seasons as a starter, Hufnagel's record was 21-3. As a junior, he led the Nittany Lions to a 30-6 Cotton Bowl win over Texas and in his final season took his team to the Sugar Bowl. He also finished sixth in Heisman Trophy voting in 1972.

In 1973, he was a 14th-round draft choice of the Denver Broncos. He spent three seasons with the Broncos before beginning a 12-year CFL career with the Calgary Stampeders (1976-79), Saskatchewan Roughriders (1980-83, 1987) and Winnipeg Blue Bombers (1984-86).

Hufnagel earned a Bachelor of Science degree in marketing from Penn State. John and Sherry reside in Cochrane. He has two daughters, Neely and Lindsey, and a son, Cole.

## **COACHING STAFF**



## DAVE DICKENSON HEAD COACH

CFL · 10 | STAMPS · 10

Dickenson returns for his 10th season on the Stampeders coaching staff and third as the team's head coach. He also

serves as offensive coordinator, a position he's held for the past seven seasons.

In 2017, Dickenson led the Stamps to a 13-4-1 record, a second straight first-place finish in the West Division and a second consecutive appearance in the Grey Cup game. That brought Dickenson's career win total to 28, a CFL record for most victories by a head coach in his first two seasons. The Stamps allowed the fewest points in the CFL in 2017 and were second in points scored. They also forced the most turnovers in the league while committing the fewest. Dickenson was the West Division finalist for the CFL's coach of the year award.

In his first season as head coach, Dickenson led the Stamps to a 15-2-1 mark for a franchise single-season record of 31 standings points. With their Western Final win over the BC Lions, the 2016 Stamps became the first team in franchise history to go a combined 10-0 at home in regular-season and playoff action. Dickenson set the league record for most wins by a rookie head coach and was voted the CFL's coach of the year. Calgary scored the most points in the CFL in 2016 and also allowed the fewest.

Under Dickenson's tutelage in 2015, the Stamps offence led the CFL in points with 452, quarterback Bo Levi Mitchell was first in the West Division with 4,551 passing yards and 26 touchdown passes and Eric Rogers led the league with 1,448 receiving yards. The Stamps allowed the fewest sacks in the league, three different tailbacks recorded 100yard games and five members of the offence earned West Division all-star honours.

In 2014, Dickenson oversaw an offence that led the CFL in points scored, touchdowns, rushing touchdowns, first downs, rushing offence, average gain per pass, fewest interceptions and fewest sacks allowed.

In 2013, Calgary's offence led the league in several categories including points, touchdowns, net offence, net rushing yards and fewest sacks allowed. The Stamps saw three different quarterbacks earn victories as starters and running back Jon Cornish was named the CFL's Most Outstanding Player and top Canadian.

In 2012, Dickenson's offence ranked in the top two of several categories including first in touchdowns scored and rushing touchdowns and second in points scored, first downs, rushing yards and pass-completion percentage. Cornish led the league in rushing on his way to being named the CFL's Most Outstanding Canadian. The offence also featured three CFL all-stars in Cornish, offensive lineman Dimitri Tsoumpas and receiver Nik Lewis.

In his first season as offensive coordinator in 2011, Dickenson oversaw a Stamps offence that was tied for second-most points scored with 511. Calgary also had the second-most first downs and finished second in net yards offence and net yards rushing. The offence produced two CFL all-stars, with Tsoumpas and Lewis earning the

When Dickenson joined the coaching ranks in 2009, he tutored the Stampeders running backs and helped Joffrey Reynolds claim the CFL rushing crown. In 2010, his role expanded as he was named quarterbacks coach, called offensive plays on game days and was heavily involved in game planning.

During the 2010 campaign, the Stamps offence led the CFL in points, total yards, first downs and rushing yards while Stamps quarterback Henry Burris was voted the CFL's Most Outstanding Player.

Dickenson joined the coaching staff after an outstanding 13-year professional playing career. He spent 11 of his 13 seasons in the Canadian Football League, six of those with the Stampeders (1996-2000 and 2008).

A potent combination of intelligence, athletic ability and courage. Dickenson set a number of CFL passing records and was named the league's Most Outstanding Player in 2000 after throwing for 4,636 yards, 36 touchdowns and only six interceptions while guiding the Stampeders to a 12-5-1 record.

After spending two seasons in the National Football League - with San Diego in 2001 and with Seattle, Miami and Detroit in 2002 - Dickenson returned to Canada and signed with the BC Lions where he was reunited with former Stampeders boss Wally Buono. After five seasons with the Leos - including a 2005 campaign in which he established league records for highest completion percentage and quarterback rating in a single season and an MVP performance in the 2006 Grey Cup - Dickenson returned to Calgary in 2008 for what proved to be his final season.

Dickenson joined the Stampeders in 1996 after a stellar career at the University of Montana. He was a three-time conference MVP with the Grizzlies and in 1995 led the nation in passing while guiding Montana to the NCAA Division 1-AA national title. He was named a member of the College Football Hall of Fame's Class of 2018.

Dickenson, his wife Tammy and children Avery and Cooper live in Calgary year round. His coaching role extends into the off-season as he annually operates the Dickenson Passing Academy to work with young quarterbacks and receivers.



## **DEVONE CLAYBROOKS** DEFENSIVE COORDINATOR

CFL • 7 | STAMPS • 7

Claybrooks is in his seventh season as a member of the Stamps coaching staff and his third as defensive coordinator.

From 2012-15, he served as Calgary's defensive line coach.

In Claybrooks' second season as defensive coordinator, the Stamps allowed opposing offences a league-low 301 points and also led the CFL with 45 turnovers forced. Calgary also ranked first in average offence allowed (a league-low 314.7 yards per game), quarterback pressures (125) and average yards per play (5.7) while sharing the league lead with 50 sacks.

The defensive unit was led by Alex Singleton, who was voted the CFL's Most Outstanding Defensive Player for a season in which he established a league record for most tackles in a season by a Canadian and team marks for most defensive tackles and most total tackles in a season. Singleton, defensive back Ciante Evans and defensive linemen Charleston Hughes and Micah Johnson were all selected as league all-stars.

In Claybrooks' first season as defensive coordinator, the Stamps were the league's stinglest team when it came to points allowed as well as yards per play and yards per pass. Calgary was second in turnovers forced (45) and opponents' completion percentage (65.4). The Stamps defence produced five CFL all-stars in 2016 including defensive linemen Hughes and Johnson and defensive backs Evans. Tommie Campbell and Jamar Wall.

In 2015, Claybrooks oversaw a defensive line that helped the Stamps finish among the league leaders in sacks and average yards allowed per rushing attempt. The 2014 season saw the Stamps defence tie for first in fewest rushing touchdowns allowed (10) and finish second in fewest points allowed (347). In 2013, Claybrooks oversaw a defensive line that finished first in the league in guarterback sacks and featured defensive ends Hughes and Cordarro Law, who finished first and third in the CFL in the sack category. Hughes was named a CFL all-star and was the West Division nominee for the CFL's Most Outstanding Defensive Player award.

In his first season as a coach in 2012, Claybrooks guided a Stamps D-line that overcame numerous injuries to finish tied for second in the league in guarterback sacks (43) and allowed an average of fewer than 100 rushing yards per game. Hughes ranked second in the CFL in sacks (11), tied for the league lead in forced fumbles (five) and earned a spot on the CFL all-star team.

Claybrooks spent three seasons as a player with the Stamps and was a member of the Montreal Alouettes for two seasons prior to that. Over his five-year CFL career, Claybrooks played 75 regular-season games and recorded 161 tackles and 14 sacks and recovered two fumbles.

In 2011, Claybrooks played 15 regular-season games and one playoff game for the Stamps. His coaching and leadership skills were evident throughout the season as Claybrooks regularly taught some of the team's young defensive linemen about the game.

Claybrooks started his professional football career by attending Green Bay Packers training camp in 2001 before signing with the Tampa Bay Buccaneers and then the Cleveland Browns. He played for the Rhein Fire in NFL Europe in 2002 before returning to Tampa Bay. Claybrooks was a member of the Buccaneers when they won Super Bowl



## MARK KILAM SPECIAL TEAMS COORDINATOR

### CFL · 14 | STAMPS · 14

Kilam is in his 14th season with the Stampeders and his ninth as special teams coordinator.

In 2017, the special-teams unit included a record-setting performance by Roy Finch, who tied a franchise single-season mark with three punt-return touchdowns and beat his own record for most punt-return yards in a season. He finished the year with 1,200 punt-return yards, the third-best total in league history, and was named the CFL's Most Outstanding Special Teams Player. Finch and kicker Rene Paredes, who led the CFL with a 91.4-per cent success rate on field-goal attempts, were named CFL all-stars. Punter Rob Maver was second in the CFL with a net punting average of 35.6 yards and led the league with 13 punts inside the opposition's 10-yard line.

As a team, the Stamps led the CFL with five return TDs, a 15.4-yard average on punt returns and a league-low 8.9-yard average for opposition punt returns. Including a score on a blocked punt, the special-teams unit scored six touchdowns. Calgary was tied for second in the league with three blocked kicks.

In 2016, the Stamps led the CFL with an average of 24.3 yards on kickoff returns. Paredes tied the franchise record with 56 field goals including a league-leading 18 three-pointers from 40 yards or longer. Paredes' season included a streak of 32 consecutive successful field goals. He was second in the CFL in both points (203) and kickoff average (66.4 yards). Maver averaged a career-best 46.9 yards per punt and was among the league leaders with seven punts pinning the opposition inside its own 10-yard line. The Stamps' special-teams unit blocked three punts.

In 2015, the group was led by Paredes, who made 41 of 47 field goals, 26 converts and seven singles for a West Division-leading total of 156 points. He earned West Division and CFL all-star nods and was the West's finalist for the Most Outstanding Special Teams Player award. Maver was second in the league in punting average (45.7 yards).

In 2014, Paredes was tops in the CFL with 80 kickoffs for 5,052 yards. The Stamps did not give up a special-teams touchdown all season and the kickoff team led the league in average drive start. Maver was named a West Division all-star.

The 2013 season produced three CFL all-stars for the Calgary special-teams unit in Paredes, Maver and returner Larry Taylor. Paredes' exceptional season was highlighted by two new league records including longest consecutive field goal streak (39) and field-goal efficiency (94.7 per cent) and he was named the CFL's Most Outstanding Special Teams Player. The Stamps also excelled on coverage, leading the league in net punting and placing second in kickoff coverage.

In 2012, Stamps kickers Maver and Paredes were named CFL all-stars. Maver led the CFL in net punting with a 36.2-yard average while Paredes set a new franchise record and turned in what was the second-best single-season success rate in CFL history by converting 93.0 per cent of his field-goal attempts. The cover teams led the league in fewest big plays allowed while the Stamps ranked second in the CFL in big plays made by their own return teams.

During the 2011 season, the Stamps special-teams units produced a CFL all-star in punter Burke Dales and two West Division all-stars in Dales and returner Taylor. Dales led the CFL and established a career best by averaging 47.2 yards per punt. Taylor led the West Division and was second in the CFL with 1,778 combined yards on punt, kickoff and missed-field goal returns.

For a second consecutive season, the Stamps featured a rookie kicker in 2011 as Paredes was signed after a Week 1 injury to Maver. Including the playoffs, Paredes converted on 38 of 48 field goals including conversions on seven of nine tries from 40 vards or more.

In 2010, Kilam worked with rookie Maver, who won the CFL scoring title and set the all-time Stamps mark for scoring by a rookie with 185 points. Dales was voted to the CFL all-star team and he led the league with a 45.6-yard punting average.

Prior to assuming the special teams coordinator's position, Kilam worked in the dual roles of linebackers coach and strength and conditioning coach during the 2009 season, contributing to a Calgary defence that allowed the fewest points in the West Division.

In 2008, Kilam worked with a defence that allowed the fewest points, touchdowns and points per game in the CFL.

Kilam joined the team in 2005 as strength and conditioning coach and began assisting the defence from the coaches' box on game day at mid-season. The following season, he worked as the defensive quality control coach and assisted with the linebackers. In 2007, he coached the nickel and dime backs and was promoted to linebackers coach during the year.

Kilam has won two Grey Cups, both with the Stampeders, in 2008 and 2014.

Before he joined the Stamps, Kilam coached on the defensive staff of the Southern Alberta All-Star Team in the Provincial Senior Bowl from 2003-05. Kilam also coached on the defensive staff with the Cochrane Cobras (2002-05) who went undefeated and won three provincial high school championships in that time.

Kilam played linebacker for the University of Alberta from 1997-2001 and was a team captain. He graduated with a Bachelor of Physical Education majoring in sport and performance while working at the university's Athlete Training Centre.

Mark and his wife Andrea have two daughters.



# PETE COSTANZA

### CFL · 11 | STAMPS · 11

Costanza is in his 11th season as the Stamps' receivers coach.

In 2017, Costanza oversaw a

group of receivers that included four players who made at least 40 catches for 700 yards. Despite the fact the projected starters missed a combined total of 27 games due to injury, the receivers helped the Stamps amass the second-highest point total in the CFL. Marken Michel led the CFL with a 19.0-yard average per reception and was Calgary's nominee for the league's Most Outstanding Rookie award.

In 2016, the receiving corps included Marguay McDaniel, who surpassed the 1,000-yard mark, and CFL rookie of the year DaVaris Daniels, who led the team with nine receiving touchdowns despite not making his season debut until Week 9.

During the 2015 season, Costanza oversaw a group that featured the emergence of league-leading pass-catcher Eric Rogers, who recorded 1,448 yards, 10 touchdowns and one two-point conversion while earning CFL all-star honours. McDaniel also posted a 1,000-yard season and became the CFL's record-setting two-point-convert threat with five

In total, 17 different Stampeders recorded receptions in 2015, contributing to the team's league-leading offensive points total (452). Five different receivers recorded three or more touchdowns.

In 2014, the Stampeders were tops in the CFL with 511 points. Calgary's pass-catchers provided reliable targets and steady hands for first-year starting quarterback Bo Levi Mitchell, who posted a 12-2 record and led the CFL in passer rating.

Thirteen different Stampeders had touchdown catches in 2014. Injuries provided an opportunity for rookie receiver Rogers to see action late in the season and he responded with two touchdowns in the regular-season finale, two more scores in the Western Final and 108 receiving yards in the Grey Cup.

Injuries also affected the receiver position in 2013, but the unit still finished third in the league in receptions and receiving touchdowns and finished second in passcompletion percentage. McDaniel was named a CFL all-star and led the team in receiving with 1,047 yards and eight touchdowns on 76 catches.

In 2012, Costanza oversaw a unit featuring CFL all-star Nik Lewis, who made a career-high 100 catches and finished fourth in the league in receiving yards with 1,241. A total of 17 different players made catches for the Stamps including three who surpassed the 50-reception mark.

In 2011, Costanza coached a Stamps receiving corps led by Lewis, who was named a CFL all-star and was the team's nominee for Most Outstanding Player.

The 2010 Stampeders receiving group featured three 1,000yard pass-catchers in Lewis, Romby Bryant and Ken-Yon Rambo. It was the first time since 2000 the Stamps featured a trio of 1,000-yard receivers. The combined 3,604 yards and 32 touchdowns of Bryant-Lewis-Rambo were the best totals of any three teammates in the CFL during the 2010 season and their 240 catches were good for second place.

In 2009, the Stamps were one of the CFL's top passing clubs despite injuries to receivers. Calgary produced two 1,000-yard receivers in Lewis and league all-star Jeremaine Copeland.

In his first season in 2008, Costanza worked with an extremely talented group of receivers including Rambo, who broke the 1,000-yard mark for the first time in his professional career and led the CFL in receiving yards.

Prior to joining the Stamps, Costanza was head coach of the Albany Conquest in Arena Football League 2. He led the Conquest for four seasons and spent a total of seven seasons in the league. In 2006, Costanza's Conquest became the first team in af2 history to top 5,000 yards total offence. In 2003, he was a top candidate for coach-of-thevear honours.

In between af2 seasons, Costanza worked as defensive backs coach at Rensselaer Polytechnic Institute. In 2007. RPI won the Liberty League and Costanza was part of the conference's Coaching Staff of the Year. In 2006, RPI led the conference in scoring defence, takeaways, interceptions, rushing defence, total defence and red-zone defence.

Costanza also worked with two Arena Football League teams and got his start as receivers coach of the New Jersey Red Dogs in 1997 when John Hufnagel was head coach

In his free time, Costanza enjoys the local landscape by snowboarding and fly-fishing.



# MARC MUELLER RUNNING BACKS COACH

CFL·5 | STAMPS·5

Mueller is in his fifth season with the Stampeders and his fourth as running backs coach.

In 2017, the Stamps running back group featured tailback Jerome Messam, who cracked the 1,000-yard plateau and missed out on a second consecutive CFL rushing title by just 20 yards. The Stamps were among the league leaders with 18 rushing touchdowns, just two fewer than the CFL-best total.

In 2016, Messam won the CFL rushing title with 1,198 yards and was voted the league's Most Outstanding Canadian. As a team, the Stamps were second in the CFL with 21 rushing touchdowns and an average gain of 5.3 yards per rush. The blocking work of the Stamps' running backs also helped the team allow a league-low 20 sacks.

In 2015, Mueller's first year as running backs coach, three different players — Jon Cornish, Matt Walter and Messam — recorded 100-yard games and the Stamps ranked second in the CFL with 14 rushing touchdowns.

In 2014, his first with the Stampeders, Mueller served as a defensive assistant and worked closely with the linebackers. The Stamps defence ranked second in the CFL in 2014 with an average of 19.3 points allowed per game and also finished second in takeaways with 43.

In 2013, Mueller served as quarterbacks coach for the University of Regina Rams, his alma mater. Under Mueller's guidance, the Rams led Canada West in passing offence with 359.4 yards per game.

The Regina native spent six seasons (2007-2012) at the University of Regina and was the Rams' starting quarterback for three seasons. During his first two years as a starter in 2009 and 2010, Mueller finished first in the conference in completions (176 in 2009, 182 in 2010) and passing yards (2,308 in 2009, 2,437 in 2010) and finished second in touchdown passes (nine in 2009, 14 in 2010).

Mueller suffered a season-ending injury on the second play of the 2011 season and was granted a medical redshirt. He returned as the starter for his final year in 2012.

He left Regina with several school records including career pass-completion percentage (62.1), single-season records in pass attempts (310 in 2009), pass completions (182 in 2010) and pass-completion percentage (67.8 in 2012) and single-game records in most attempted passes (55 in 2012 against Manitoba) and pass-completion percentage (78.4 in 2012 at Saskatchewan).

Mueller was invited to the 2011 CFL Combine and attended training camp with the Edmonton Eskimos that June, seeing playing time at quarterback in one pre-season game.

The business administration major quarterbacked the Sheldon-Williams Spartans to the 2006 Saskatchewan 4A high school championship. Mueller is the grandson of CFL Hall of Fame quarterback Ron Lancaster.



RYAN DINWIDDIE

QUARTERBACKS COACH

CFL · 6 | STAMPS · 3

Dinwiddie is in his third season as the Stamps' quarterbacks coach. He joined the Stampeders in 2016 after three years on the staff of the Montreal Alquettes

In 2017, Stamps starting quarterback Bo Levi Mitchell was third in the CFL with 4,700 passing yards. Calgary finished second in the CFL in points scored and committed the fewest turnovers. Dinwiddle also worked with second-year pivot Andrew Buckley, who completed all 10 of his passes in a relief appearance against Hamilton and made his first career start in a Week 20 matchup against Winnipeg.

In Dinwiddie's first year with the Stamps, Mitchell threw for 5,385 yards and a league-leading 32 touchdown passes in earning the CFL's Most Outstanding Player award. Stamps passers threw just 10 interceptions, tied for the lowest total in the CFL, and helped Calgary score a league-best 586 points. Buckley served as the Stamps' short-yardage specialist and he tied the CFL's single-season record for most rushing touchdowns by a Canadian quarterback with eight.

Dinwiddie served as the Alouettes' co-offensive coordinator and running backs coach in 2015. Under Dinwiddie's tutelage, Montreal led the CFL with 129 rushing first downs and was first in the East Division with 2,076 rushing yards including 1,059 by league rushing champion Tyrell Sutton.

The Elk Grove, Calif., native joined the Alouettes' staff in 2013 as offensive quality control coach and was named quarterbacks coach prior to the 2014 season. He was promoted to offensive coordinator during training camp and, despite instability and injury issues at the quarterback position — four different players made starts — the Alouettes finished 9-9 and reached the Fastern Final.

A quarterback, Dinwiddie played five seasons in the CFL including three with the Winnipeg Blue Bombers (2006-08) and two with the Saskatchewan Roughriders (2010-11). His first career start came in the Bombers' 2007 Grey Cup meeting with Saskatchewan and in his regular-season debut as a starter — on July 24, 2008, against Calgary — he threw for 450 yards.

Prior to turning pro, Dinwiddie starred at Boise State where during his senior season he threw for 4,031 yards and 28 touchdowns. He signed with the National Football League's Chicago Bears as an undrafted free agent in 2004 and spent time with the Hamburg Sea Devils in NFL Europe before coming to the CFL.



PAT DELMONACO OFFENSIVE LINE COACH

CFL · 9 | STAMPS · 5

DelMonaco returns for his fifth season as the Stampeders offensive line coach. Additionally. he oversees the club's free-agent

tryout camps during the off-season.

In 2017, the Stamps allowed the second-fewest sacks in the CFL. In four years with DelMonaco as offensive line coach, the Stamps have never finished lower that second in that category. The line also paved the way for tailback Jerome Messam to crack the 1,000-yard mark and compete for the CFL rushing title, an honour on which he missed out by just 20 yards. Despite limited experience at the position, Ucambre Williams became the team's starting centre and was Calgary's nominee for the CFL's Most Outstanding Offensive Lineman award.

In 2016, the Stamps allowed the fewest sacks in the CFL for a third consecutive season under DelMonaco's guidance. Despite the fact that injuries forced the team to use 12 different offensive linemen over the course of the season and that not once after the 11th game of the season was Calgary able to use the same five starters in back-to-back games, the line helped pave the way for an offence that led the league in points scored and a running back - Messam - that won the league rushing title. Two members of the offensive line Derek Dennis and Spencer Wilson — were named CFL allstars and Dennis was voted the league's Most Outstanding Offensive Lineman

In 2015, DelMonaco's second season with the Stampeders, the club allowed the fewest sacks for a second straight year and the offensive line paved the way for three different tailbacks to record 100-yard games. The offensive line showed great resiliency and flexibility as injuries forced players to change positions multiple times. Only West Division all-stars Pierre Lavertu and Wilson started all 18 regular-season games.

In 2014, Calgary led the CFL in rushing yards (143.9 yards per game) and fewest sacks allowed (26). The line helped Jon Cornish win a third consecutive rushing title despite playing just nine games and four different Calgary backs recorded 100-yard rushing games. Two members of the line - left tackle Stanley Bryant and centre Brett Jones - earned CFL all-star recognition.

The Stampeders did not allow a single sack in the 102nd Grey Cup game as Calgary beat Hamilton to win the seventh title in franchise history.

DelMonaco joined the Stamps in 2014 after spending the previous four seasons as the offensive line coach for the Winnipeg Blue Bombers. Under DelMonaco, members of the Blue Bombers offensive line earned a total of five division allstar honours and Winnipeg had a per-game rushing average of more than 100 yards in three of his four seasons.

DelMonaco joined the Blue Bombers in 2010 after a sevenyear stint at Rensselaer Polytechnic Institute. He was RPI's offensive line coach for two seasons (2003-04) and the offensive coordinator for five years (2005-09).

He previously had stops at Hudson Valley Community College and as a graduate assistant at the University of Illinois. DelMonaco played offensive line for four seasons at the University of Albany and was a captain during his senior season. The Great Danes won two conference championships during DelMonaco's Albany career.

DelMonaco and his wife Kelly have two children - Julia and Pasquale III.



COREY MACE DEFENSIVE LINE COACH CFL·3 | STAMPS·3

Mace is in his eighth season in the Stampeders organization and his third as the defensive line coach.

In 2017, the defensive line was part of a Calgary defence that allowed opposing offences a leaguelow 301 points. The Stamps led the CFL with 125 quarterback pressures and were tied for first with 50 sacks. Charleston Hughes led the CFL with 11 sacks while Ja'Gared Davis and Micah Johnson each had nine. Hughes and Johnson earned CFL all-star recognition.

In his first season as a coach, Mace oversaw a group that included 2016 CFL sack leader Hughes. As a unit, the Stamps defensive line produced 46 of the Stamps' league-leading 53 sacks. The line was also instrumental in a run defence that allowed the Stamps to tie for league lows in touchdowns allowed (11) and average opponents' gain per rush (4.6 yards). Hughes and Johnson both earned CFL all-star honours.

The Vancouver native joined the Stampeders as a player in 2010 and appeared in 40 regular-season games for the Red and White. The defensive tackle recorded 44 tackles and four sacks during his Calgary career and scored two touchdowns - one on a reception as part of the short-yardage unit and one on a fumble recovery. Mace also played six post-season contests for the Stamps including the 2014 Grey Cup, in which he recorded a sack to help Calgary defeat Hamilton for the title.

Mace won the Stamps' 2014 Presidents' Ring award as voted by teammates for his contributions on and off the field and remains an active member of the community. He has hosted 15 clients from Enviros - a Calgary-based not-for-profit organization dedicated to enhancing the quality of family life in Alberta - at every Stamps home game as part of the Mace's Faces program and has spearheaded a Christmas turkey and ham drive to benefit local food banks since 2013.

Prior to joining the Stampeders, Mace spent three seasons (2007-09) in the National Football League - playing a total of five games for the Buffalo Bills - and starred at the University of Wyoming, where he earned second-team all-Mountain West honours during his senior season.



BRENT MONSON

CFL · 10 | STAMPS · 10

Monson is in his 10th season as an assistant coach for the Calgary Stampeders and his sixth guiding the linebackers.

In 2017, Monson's linebacking corps was part of a Calgary defence that allowed the fewest points in the CFL and also ranked first in average offensive yards allowed (a league-low 314.7 yards per game) and average yards per play (5.7). The linebacking crew was led by Alex Singleton, who was voted the CFL's Most Outstanding Defensive Player for a season in which he established a league record for most tackles in a season by a Canadian and team marks for most defensive tackles and most total tackles in a season.

In 2016, the linebackers were part of a defensive group that allowed the fewest points in the CFL. Outside linebacker Deron Mayo led the Stamps with 77 tackles while Singleton, as a rookie, emerged as the starter at middle linebacker.

The previous season, Monson oversaw a group that helped Calgary rank first in the league in average offensive points allowed (16.1). Mayo led the team in tackles with 72 and Calgary also allowed just four rushing touchdowns in 2015, five fewer than any other team in the league.

Monson served as running backs coach from 2012-14.

In 2014, the Stamps running game led the league in several categories including net rushing yards (2,590), first downs rushing (156) and average yards rushing per game (143.9). The Stamps also were tops in the league in rushing touchdowns with 25. Running back Jon Cornish led the league in rushing for a third straight season with 1,082 yards despite playing in only nine games. He was named a CFL

all-star and the CFL's Most Outstanding Canadian. Cornish was one of four Stamps running backs to register a 100-yard rushing game during the season.

In 2013, the Stamps led the CFL in several rushing categories including most first downs (160), most net yards (2,547), highest average per-game yardage (141.5) and highest average gain per rush (6.2). Cornish finished the season as the CFL leader in touchdowns (14) and rushing yards (1,813), breaking his own record for rushing yards in a single season by a Canadian running back and reaching the fourth-best single-season total in CFL history. Cornish was named the 2013 Most Outstanding Player and Most Outstanding Canadian.

In 2012, during Monson's first season overseeing the running backs, the Stamps led the CFL in rushing touchdowns with 20 and were second in the league with 2,088 rushing yards. Cornish led the CFL in rushing with 1,457 yards — setting a single-season record for most rushing yards by a Canadian in the process — and shared the league lead with 11 rushing touchdowns.

In 2011, Monson was Calgary's defensive line and strength and conditioning coach. Monson was the team's linebackers and strength and conditioning coach in 2010 and 2009.

In 2010, Monson handled a talented and accomplished linebacking corps that contributed to the Stamps defence allowing the fewest points in the West Division. In his first season as middle linebacker, Juwan Simpson shared the team lead with seven sacks, earned CFL all-star recognition and was a finalist for the league's Most Outstanding Defensive Player award.

Monson is a graduate of McMaster University.



## JOSHUA BELL DEFENSIVE BACKS COACH

CFL·1 | STAMPS·1

Bell enters his fifth season in the Stampeders organization and his first as a member of the coaching staff.

Bell joined the Stampeders as a player in 2014 after two seasons with the BC Lions. He started 76 regular-season and post-season games for the Red and White – with all but one of those starts coming at the safety position – and was a member of the Stamps' Grey Cup championship team in 2014. Bell was a West Division all-star in 2015 and in 2017 he served as a team captain and won the Presidents' Ring award as voted by his teammates for excellence on and off the field. He also received the Herm Harrison Memorial Award for his work in the community.

In 86 career games for the Stampeders and Lions, he had 206 tackles including 10 tackles for loss, 16 special-teams tackles, one sack, five interceptions, two forced fumbles, two fumble recoveries and 17 knockdowns.

Prior to coming to the CFL, Bell played a total of 13 National Football League games over two seasons with the Denver Broncos and Green Bay Packers.

Collegiately, Bell played four seasons at Baylor (2004-07) and in 46 career games for the Bears, he had 93 tackles, one forced fumble and one fumble recovery.

The Los Angeles native resides in suburban Dallas during the off-season and serves as an assistant track coach at his alma mater, Skyline High School.

## FOOTBALL OPERATIONS



# MICHAEL PETRIE ASSISTANT GENERAL MANAGER, DIRECTOR OF FOOTBALL OPERATIONS

### CFL · 11 | STAMPS · 11

Petrie is in his 11th season with the Stampeders and his eighth as assistant general manager and director of football operations.

He works closely with general manager John Hufnagel on the club's general football operations and football-related strategic planning. He is responsible for management of the salary cap as well as all football budgets and expenditures. He is also heavily involved with the player personnel department, contract negotiations, selection of players for the CFL draft and the Stampeders' annual off-season minicamp. Petrie also oversees day-to-day activities of the football administration, athletic therapy, equipment, video and football communications departments.

In 2010, Petrie was the director of football operations and, during his first two seasons with the club, he served as director of community and media relations. During that time, Petrie handled a number of football-operations duties. In addition, he was in charge of the club's media relations, community programs and relationship with amateur football in Calqary.

Prior to joining the Stamps in December of 2007, he worked for 12 years as a sportswriter in Calgary, Winnipeg and Saskatoon. During his eight years at the Calgary Herald, he was assigned as the Stamps beat writer. He covered nine Grey Cups, two Olympic Games as well as the National Hockey League, National Football League and Major League Baseball.

Petrie grew up in Saskatchewan — as a Stampeders fan — and has a Sociology degree from the University of Saskatchewan.



# BRENDAN MAHONEY DIRECTOR OF CANADIAN SCOUTING

CFL · 12 | STAMPS · 12

Mahoney is in his 12th season with the Stampeders personnel department and his third as the Director of Canadian Scouting.

He previously served as Canadian scout and assistant director of football operations.

Hailing from nearby Cochrane, Mahoney joined the club during the 2005 season as a member of the practice roster.

His scouting career began in 2007 as an intern in the personnel department. Much of Mahoney's work is now focused on identifying and evaluating non-import U Sports and NCAA players in preparation for the Canadian draft. In

addition, he takes an active role in scouting and negotiating contracts for first-year international players.

Mahoney has enhanced the club's draft preparations by advancing the technology of the Stamps' centralized scouting information system. Other duties include scouting NFL training camps and pre-season games while also organizing the Stampeders' free-agent camps.

He was a four-year starter at Simon Fraser University and a CIS All-Canadian at wide receiver. In 2003, he set a Canada West playoff record when he caught 11 passes for 294 yards and five touchdowns against Regina. He is married to Kim.



## COLE HUFNAGEL DIRECTOR OF U.S. SCOUTING

CFL·3 | STAMPS·3

Hufnagel is in his third season as the Stamps' director of U.S. scouting.

He previously spent nine seasons with the National Football League's New York Jets. He was a video intern when he first joined the Jets in 2006 before earning a full-time position in 2007 as a pro personnel assistant. In 2011, he became a pro scout and was promoted to college area scout after the 2012 NFL draft, evaluating college prospects in the Western United States.

Hufnagel graduated from Kent State with a bachelor's degree in business marketing and a minor in sport management. He was born in Calgary during the days his dad, John, was a CFL quarterback.



# KYLE CARSON SCOUT/FOOTBALL OPERATIONS COORDINATOR

CFL · 7 | STAMPS · 7

Carson is in his seventh season with the Stampeders and his third as scout and football operations coordinator.

In his current role, Carson works directly with the Canadian Scouting Director on the club's preparation for the CFL draft and is heavily involved in the club's American scouting of the NFL, NCAA and arena leagues. He also plays a major

role in the recruitment and organization of the Stamps' freeagent and mini-camp during the off-season. He joined the organization as an intern in 2012 and later served as football operations and scouting assistant.

Carson attended the University of Calgary and played football for the Dinos in 2007 and 2008. He was also a member of the Victoria Rebels juniors in 2009 and 2010. Carson was born in Edmonton and played high school football in the U.S. after moving to Tennessee.



# GEORGE HOPKINS EQUIPMENT MANAGER

CFL · 47 | STAMPS · 47

Now in his 47th season, Hopkins had worked 799 regular-season games, 43 playoff contests and 11 Grey Cups with the Red and

White through the 2017 campaign. He was added to the Stampeders Wall of Fame in the builders' category in 2014.

Hopkins' foremost responsibility is the safety of players by fitting each team member with a customized array of equipment designed to provide maximum protection. He orders and issues all equipment — everything from chewing gum to shoes and cleats — and also coordinates the transport of the club's equipment to and from each road site.

Each off-season, Hopkins and Edmonton Eskimos equipment manager Dwayne Mandrusiak have coordinated an equipment inspection program for amateur football in the province. Run under the auspices of Football Alberta, Hopkins and Mandrusiak visually inspect equipment and give recommendations on storing, cleaning, reconditioning and disposal to Peewee, Bantam, Midget and high school

teams. Hopkins also sits on the board of directors for the Calgary and Area Midget Football Association.

In 1995, Hopkins was honoured at the Stamps' annual dinner as the recipient of the Art Evans Memorial Award for perseverance, contribution and dedication to the football club.

Hopkins stays informed on the latest football equipment by attending the annual AFCA Convention and meeting with suppliers and distributors. A graduate of the Mount Royal College Business Administration program, Hopkins also worked as assistant press chief at Canada Olympic Park for the 1988 Winter Olympics in Calgary.

In 2012, Hopkins missed a two-game eastern road trip following surgery for a torn rotator cuff. Hopkins had previously only missed one game during his 40 years with the team — when his wife Cathy delivered their first child, daughter Jorde, in 1992. In 1996, Jorde welcomed the birth of a baby brother, Hunter. Hopkins is a native Calgarian.



# ROSS FOLAN DIRECTOR, VIDEO OPERATIONS/COORDINATOR, IT

CFL · 26 | STAMPS · 26

In his 15th consecutive season and 26th overall with the Stampeders, Folan oversees the team's video department. He

and his staff are responsible for producing and editing all game and practice footage for the football operations department using the DVSport system. In addition to his in-season duties, Folan and his staff also compile all video requirements for the CFL draft.

Folan and his staff work closely with amateur football in the Calgary area. The video department films all local high

school and midget games and provides assistance to the Calgary Colts juniors and the University of Calgary Dinos.

Folan joined the Stampeders in 1991 and two years later became responsible for providing the coaching and player personnel staffs with their video and technology. In between stints with the Stamps, Folan attended Utah State University while working for their football and athletic programs.

A native Calgarian, Folan graduated from Dr. E.P. Scarlett High School in 1992. He also played football for E.P. Scarlett and the bantam Colts. He lives in Calgary year-round.



**GEOFF CRANE** Football Administration Director



**RODD SAWATZKY** Chaplain



JOSH TERMEER Head Athletic Therapist



STEPHEN WADY Assistant Athletic Therapist



**BRAD HUGHES** Therapy Assistant



ADRIAN PRESNILLA Athletic Therapy Intern



**TAYLOR ALTILIO** Strength and Conditioning Coordinator



**GORD TAILLEFER** Assistant Equipment Manager



ROBBIE BRILZ Equipment Assistant



MATT MALONE Equipment Assistant



**BRUCE McCABE** Video Assistant



JOSH BURTON Video Assistant



NICK MELNYK Football Operations Assistant





Regular season: 17 (17 with Cgy. in 2017)

Playoffs: 1 (1 with Cgy. in 2017) Grey Cup: 1 (with Cgy. in 2017) Grey Cup wins: 0

### **ACQUIRED**

Selected in the third round (25th overall) of the 2017 CFL draft and signed on May 24, 2017.

#### 2N17

(Calgary) Adeleke played 17 games including three starts at safety and one at the SAM position. He had 26 punt returns for 356 yards including a 71-vard touchdown in Week 2 for his first CFL score. He also had a 51-yard punt return for a touchdown against Montreal in Week 15. Adeleke also had five kickoff returns for 95 yards, 15 defensive tackles, 13 specialteams tackles, one sack, one QB pressure and one forced fumble. He was on the one-game injured list for Game 4. Adeleke had one tackle and one kickoff return for 17 yards in the Western Final and also dressed for the Grey Cup.

### NOTABLE

- First CFL game:
  - June 23, 2017, at Ottawa
- First CFL touchdown:

71-yard punt return on June 29, 2017, vs Ottawa

#### COLLEGE

Adeleke played four seasons (2013-16) at Carleton, seeing action as both a defensive back and a kick returner. He earned first-team Ontario University Athletics and all-Canadian honours as a returner in 2015 and 2016 and was a second-team OUA all-star at defensive back in both 2014 and 2016. He had nine career punt-return touchdowns for the Ravens including five in 2016. For his career, he averaged 16.0 yards on 122 punt returns and 26.2 yards on 44 kickoff returns. Defensively, he recorded 127 total tackles including four tackles for loss, four interceptions and seven pass breakups.

## ADELEKE TUNDE

# **27** DEFENSIVE BACK

College: Carleton HT: 5.10 WT: 208 Born: Dec. 7, 1995 Birthplace: Lagos, NG

Calgary: 2nd Season CFL: 2nd Season

## CAREER STATISTICS (REGULAR SEASON)

DEFE	NSIVE	TACKL	.ES			INTE	RCEPTI	ONS			FUME	LE REC	OVERIE	s	
YEAR	TEAM	TKL	STT	SK	TFL	INT	YDS	LG	TD	KD	FF	FR	YDS	LG	TD
2017	Cgy.	15	3	1	0	0	0	0	0	0	1	0	0	0	0
TOTAL		15	3	1	0	0	0	0	0	0	1	0	0	0	0

PUNT	RETURN	IS			KIC	(OFF R	ETURN:	S			
YEAR	TEAM	NO	YDS	AVG	LG	TD	NO	YDS	AVG	LG	TD
2017	Cgy.	26	356	13.7	71	2	5	95	19.0	26	0
CAREER	}	26	356	13.7	71	2	5	95	19.0	26	0



### PERSONAL

Adeleke posted the fastest time in the 40-yard dash at the 2017 CFL draft combine. He is an alumnus of St. Francis Xavier High School in the Ottawa-area community of Gloucester.



### ACOUIRED

Signed as a free agent on May 7, 2018.

### PRO PATH

Ambles signed with the Toronto Argonauts on May 16, 2016, and was released from the team's practice roster on Aug. 7, 2016.

## AMBLES MARKEITH

# 83 WIDE RECEIVER INTERNATIONAL

College: Houston HT: 6.02 WT: 201

Born: Nov. 25, 1991 Birthplace: McDonough, GA

Calgary: 1st Season CFL: 2nd Season

### COLLEGE

Ambles spent two seasons (2013-14) at Houston. In 23 games including 12 starts for the Cougars, he had 49 receptions for 791 yards and five touchdowns. Prior to attending Houston, he played one season at Arizona Western and one season at Southern California.

### PERSONAL

Ambles received all-state honours as a junior at Henry County High School and was named to the 2010 US Army All-American Bowl as a senior. He majored in health at Houston.



## ARBUCKLE NICK

# **9 QUARTERBACK** INTERNATIONAL

College: Georgia State HT: 6.01 WT: 214
Born: Oct. 4, 1993 Birthplace: Camarillo, CA
Calgary: 2nd Season
CFL: 2nd Season

### **ACOUIRED**

Signed as a free agent on May 17, 2018.

### PRO PATH

Arbuckle originally signed with the Stampeders on Sept. 27, 2016, and spent one month on the practice roster. He also attended Stamps training camp in 2017. Arbuckle attended the 2016 mini-camp of the National Football League's Pittsburgh Steelers.

### COLLEGE

Arbuckle played two seasons (2014-15) at Georgia State. As a senior in 2015, he was first-team all-Sun Belt Conference and was also the conference's student-athlete of the year. He set a Sun Belt single-season record with 4,368 passing yards in 2015 and set school records with 307 completions and 28 touchdowns. Prior to Georgia State, he played two seasons at Pierce College in California and threw for 73 touchdowns.

### PERSONAL

Arbuckle was a history major at Georgia State.



Regular season: 9 (9 with Cgy. in 2017) Playoffs: 0 Grey Cup: 0 Grey Cup wins: 0

### ACQUIRED

Signed as a free agent on July 18, 2017

### PRO PATH

Begelton originally signed with the Stampeders on May 17, 2017, and he was released on June 17, 2017. He attended rookie mini-camp with the National Football League's Atlanta Falcons in 2016. He also had a tryout with the Oakland Raiders in 2016.

### 2017

(Calgary) Begelton played nine games including five starts and had 22 receptions for 304 yards and one touchdown as well as one defensive tackle and two special-teams tackles. He made his CFL debut in Game 7 at Toronto and caught his first CFL touchdown in Game 12 against BC.

### **NOTABLE**

- · First CFL game: Aug. 3, 2017, at Toronto
- · First CFL touchdown: Sept. 16, 2017, vs BC

### **COLLEGE**

Begelton played 46 games over four seasons (2012-15) at Lamar University. He graduated as the Cardinals' alltime leader in catches (227) and yards (2,435) and was second in touchdown catches with 20. Begelton was firstteam all-Southland Conference in 2015 and a second-team selection in both 2013 and 2014. He set a singleseason school record with 82 catches in 2013 and a single-game record with 18 catches in a 2013 victory over Stephen F. Austin.

# **BEGELTON** REGGIE

## RECEIVER INTERNATIONAL

College: Lamar HT: 6.02 WT: 205 Born: Aug. 31, 1993 Birthplace: Beaumont, TX Calgary: 2nd Season CFL: 2nd Season

## CAREER STATISTICS (REGULAR SEASON)

<b>RECEIVI</b>	NG					
YEAR	TEAM	REC	YDS	AVG	LG	TD
2017	Cgy.	22	304	13.8	32	1
CAREER		22	304	13.8	32	1



#### PERSONAL

Begelton was a first-team district allstar in his senior season at West Brook High School in Beaumont, Tex., after making 52 catches for 866 yards and nine touchdowns. He was a chemical engineering major at Lamar.



Regular season: 71 (18 with Ott. in 2017, 18 with Cgy. in 2016, 16 with Cgy. in 2015, 18 with Cgy. in 2014, 1 with Cgy. in 2013)

Playoffs: 5 (1 with Ott. in 2017, 1 with Cgy. in 2016, 2 with Cgy. in 2015, 1 with Cgy. in 2014)

Grey Cup: 2 (with Cgy. in 2014 and 2016)

Grey Cup wins: 1 (with Cgy. in 2014)

### ACQUIRED

Signed as a free agent on Feb. 13, 2018.

### PRO PATH

Calgary selected Berger in the fourth round (30th overall) of the 2012 CFL Canadian Draft and he originally signed with Calgary on Jan. 30, 2013. He signed with the Ottawa RedBlacks as a free agent on Feb. 15, 2017.

### 2017

(Ottawa) Berger played all 18 games with the RedBlacks and posted five defense tackles and four special-teams tackles.

### NOTABLE

- First CFL game:
- Sept. 13, 2013, vs Hamilton
- · First punt block:
- July 18, 2015, vs Winnipeg

### COLLEGE

Berger played three full seasons for the Simon Fraser Clan. In 29 games, he made 87 solo tackles and 60 assisted tackles. Berger had eight interceptions including three that he returned for touchdowns. He also registered 10.5 tackles for loss, three sacks, three fumble recoveries, two forced fumbles and one blocked kick. Berger served as a part-time kicker for the Clan in 2012 and connected on one field goal and 13 touchdown conversions for a total of 16 points. He was a medical redshirt in 2008 and played one game for Simon Fraser in 2009.

## BERGER ADAM

# 21 DEFENSIVE BACK

College: Simon Fraser HT: 6.00 WT: 197
Born: June 28, 1990 Birthplace: Vancouver, BC
Calgary: 5th Season
CFL: 6th Season

### CAREER STATISTICS (REGULAR SEASON)

DEFE	NSIVE	TACKL	.ES			INTER	RCEPTIO	ONS				FUME	BLE REC	OVERI	ES	
YEAR	TEAM	TKL	STT	SK	TFL	YDS	INT	YDS	LG	TD	KD	FF	FR	YD	S LG	TD
2013	Cgy.	1	0	0	0	0	0	0	0	0	0	0	0	0	0	0
2014	Cgy.	6	9	0	0	0	0	0	0	0	1	0	0	0	0	0
2015	Cgy.	3	6	0	0	0	0	0	0	0	2	1	2	0	0	0
2016	Cgy.	4	4	0	0	0	0	0	0	0	0	0	0	0	0	0
2017	Ott.	5	4	0	0	0	0	0	0	0	0	0	0	0	0	0
CAREE	R	19	23	0	0	0	0	0	0	0	3	1	2	0	0	0



#### PERSONAL

Berger played quarterback for Lord Tweedsmuir Secondary School in Surrey, B.C., and was the province's player of the year in 2007 and helped the Panthers reach the provincial semifinals that season. Berger also played basketball, volleyball and rugby in high school and competed in track and field.



## BERGMAN SHANE

# 60 OFFENSIVE LINEMAN NATIONAL

College: Western HT: 6.07 WT: 345
Born: Feb. 9, 1990 Birthplace: Teeterville, ON

Calgary: 6th Season CFL: 6th Season

### GAMES PLAYED THROUGH 2017

Regular season: 58 (12 with Cgy. in 2017, 15 with Cgy. in 2016, 16 with Cgy. in 2015, 14 with Cgy. in 2014, 1 with Cgy. in 2013)

Playoffs: 4 (1 with Cgy. in 2017, 1 with Cgy. in 2016, 1 with Cgy. in 2015, 1 with Cgy. in 2014)

Grey Cup: 3 (with Cgy. in 2014, 2016 and 2017)

Grey Cup wins: 1 (with Cgy. in 2014)

### **ACQUIRED**

Selected in the sixth round (48th overall) of the 2013 CFL draft and signed on May 21, 2013.

### 2017

(Calgary) Bergman started 12 games at left guard. He was on the one-game injured list for Games 3, 4, 9, 10, 17 and 18. He started both the Western Final and the Grey Cup at left guard.

### NOTABLE

 First CFL game: Nov. 1, 2013, at BC

### **COLLEGE**

In 2012, Bergman was part of a Mustangs offensive line that helped Western lead the CIS with 289.1 rushing yards per game. Western running back Garret Sanvido led the country in 2012 with 1,001 rushing yards and the Mustangs were third in total offence with 40.9 points and 535.1 yards per contest. Bergman played six regular-season games and one playoff contest for the Mustangs in the 2012 season.

### **PERSONAL**

Bergman played at Waterford District High School in Norfolk, Ont., and helped the Wolves win a league championship in 2009.





Regular season: 22 (15 with Cgy. in 2017, 7 with Cgy. in 2016)

Playoffs: 2 (1 with Cgy. in 2017, 1 with Cgy. in 2016)

Grey Cup: 2 (with Cgy. in 2016 and 2017)

Grey Cup wins: 0

### ACQUIRED

Selected in the second round (15th overall) in the 2016 CFL draft and signed on May 17, 2016.

### 2017

(Calgary) Brescacin played 15 games and had 19 catches for 260 yards as well as two special-teams tackles. He was placed on the six-game injured list before Game 5. Brescacin was in uniform for both post-season games and had four catches for 33 yards in the Grey Cup. He changed his jersey number to 82 before the season.

### NOTABLE

- · First CFL game: July 1, 2016, vs Winnipeg
- · First CFL catch: July 8, 2016, at Ottawa

### COLLEGE

Brescacin played four seasons (2012-15) at Northern Illinois and had 99 catches for 1,467 yards and 13 touchdowns over his career. He earned the Fran Cahill Award in his final year, given to the Huskies receiver who displays leadership, competitive spirit, hard work and loyalty. In 2014, he shared the team lead in touchdown catches with six and had 31 catches for 445 yards. He had career highs of 33 receptions and 499 yards in 2013.

### PERSONAL

Brescacin set numerous records at Culver Academy in Indiana including most receptions (44), receiving yards (697) and touchdown catches (12) in a season as well as career marks of 70 receptions, 1,314 yards and 19 touchdowns.

# **BRESCACIN** JUWAN

# 82 RECEIVER NATIONAL

College: Northern Illinois HT: 6.03 WT: 222 Born: Jan. 10, 1993 Birthplace: Mississauga, ON Calgary: 3rd Season CFL: 3rd Season

### CAREER STATISTICS (REGULAR SEASON)

<b>RECEIVI</b>	NG					
YEAR	TEAM	REC	YDS	AVG	LG	TD
2016	Cgy.	4	51	12.8	25	0
2017	Cgy.	19	260	13.7	41	0
CAREER		23	311	13.5	41	0





Regular season: 35 (17 with Cgy. in 2017, 18 with Cgy. in 2016)

Playoffs: 2 (1 with Cgy. in 2017, 1 with Cgy. in 2016)

Grey Cup: 2 (with Cgy. in 2016 and

Grey Cup wins: 0

### **ACQUIRED**

Selected in the fifth round (42nd overall) in the 2016 CFL draft and signed on May 23, 2016.

(Calgary) Caron played 17 games at long snapper and had six specialteams tackles. He was placed on the one-game injured list for Game 3. Caron played in both post-season games and sealed the Stamps' Western Final victory when he recovered the loose ball after a fumbled punt.

### NOTABLE

· First CFL game: June 25, 2016 at BC

### **COLLEGE**

Caron was a linebacker and four-year first-string long snapper for Laval. In 2015, he had 7.5 tackles and was a key part of a Laval special-teams unit that led the Quebec conference in fieldgoal percentage and was second in punting average.

#### PERSONAL

Prior to going to Laval, Caron played football at Kent School in Connecticut.

# CARON PIERRE-LUC


# **LONG SNAPPER**

College: Laval HT: 6.02 WT: 233 Born: Aug. 26, 1993 Birthplace: Laval, QC

Calgary: 3rd Season CFL: 3rd Season

## CAREER STATISTICS (REGULAR SEASON)

DEFE	NSIVE	TACKI	.ES			INTE	INTERCEPTIONS					FUMBLE RECOVERIES					
YEAR	TEAM	TKL	STT	SK	TFL	INT	YDS	LG	TD	KD	FF	FR	YDS	LG	TD		
2016	Cgy.	1	3	0	0	0	0	0	0	0	0	0	0	0	0		
2017	Cgy.	0	6	0	0	0	0	0	0	0	0	0	0	0	0		
TOTAL		1	9	0	0	0	0	0	0	0	0	0	0	0	0		





Regular season: 24 (13 with Cgy. in 2017, 11 with Cgy. in 2016)

Playoffs: 2 (1 with Cgy. in 2017, 1 with Cgy. in 2016)

Grey Cup: 2 (with Cgy. in 2016 and 2017)

Grey Cup wins: 0

### ACOUIRED

Signed as a free agent on May 9, 2016.

### PRO PATH

Daniels signed with the National Football League's Minnesota Vikings as an undrafted free agent on May 2, 2015, and he was claimed by the New England Patriots on Sept. 1, 2015, Daniels attended the Philadelphia Eagles' minicamp in 2016.

### 2017

(Calgary) Daniels started 13 games and had 47 catches for 743 yards and four touchdowns. He had nine catches of at least 30 yards. He also had two carries for one yard. Daniels was named the CFL's top player of the week for Week 10 after making eight catches for 114 yards and two touchdowns in a win over Toronto. He started both post-season games and had one catch for five yards in the Western Final and 11 catches for 113 yards and a two-point convert in the Grey Cup. He was on the one-game injured list for Games 2 and 12-15.

### NOTABLE

- · First CFL game/start:
  - Aug. 19, 2016, at BC
- · First CFL touchdown: Aug. 28, 2016, vs Ham (76 yards)
- Honoured: CFL's Most Outstanding Rookie in 2016

### COLLEGE

Daniels played three seasons (2011-13) at Notre Dame. In 2013, he was second on the Fighting Irish with 46 receptions for 720 yards and seven touchdowns. In 2012, he played in 11 games and made three starts while making 31

# DANIELS DAVARIS

# 9 RECEIVER INTERNATIONAL

College: Notre Dame HT: 6.01 WT: 203 Born: Dec. 18, 1992 Birthplace: Vernon Hills, IL

Calgary: 3rd Season CFL: 3rd Season

### CAREER STATISTICS (REGULAR SEASON)

RECEIVI	NG					
YEAR	TEAM	REC	YDS	AVG	LG	TD
2016	Cgy.	51	885	17.4	76	9
2017	Cgy.	47	743	15.8	46	4
CAREER		98	1,628	16.6	76	13



catches for 490 yards. Daniels had six catches for 115 yards in the national championship game against Alabama.

### NOTABLE

Daniels' father Phillip Daniels was a defensive lineman for 15 seasons in the NFL and is currently a member of the Philadelphia Eagles' coaching staff. DaVaris Daniels scored 19 touchdowns during his senior season at Vernon Hills High School.



Regular season: 61 (6 with Ham. in 2017, 17 with Ham. in 2016, 18 with Ham. in 2015, 8 with Ham. in 2014, 12 with Ham. in 2013)

Playoffs: 5 (1 with Ham. in 2016, 2 with Ham. in 2015, 2 with Ham. in 2013)

Grey Cup: 1 (with Ham. in 2013) Grey Cup Wins: 0

### **ACOUIRED**

Signed as a free agent on Feb. 13, 2018.

### PRO PATH

Davis signed with the Hamilton Tiger-Cats on June 1, 2013. He was released on June 23 and re-signed by the Ticats on July 24, 2013. Davis was signed as an undrafted free agent by the National Football League's Cleveland Browns on Apr. 30, 2012, and released on Aug. 27, 2012, after attending the Browns' training camp. Davis signed with the United Football League's Sacramento Mountain Lions on Sept. 22, 2012.

### 2017

(Hamilton) Appearing in six games, Davis posted 18 defensive tackles, one forced fumble and one knockdown.

### **NOTABLE**

- · First CFL game:
  - July 27, 2013, at Saskatchewan
- East Division all-star: 2015, 2016
- Record breaker: On Aug. 9, 2015, he became first player in Ticats history to score two interceptionreturn touchdowns in the same game

### **COLLEGE**

Davis played 49 games over four seasons (2007-11) at East Carolina and recorded 230 defensive tackles (143 solo, 87 assisted), 1.5 quarterback sacks and nine interceptions including two pick-sixes. He was named second-team all-Conference USA in 2010.

# DAVIS EMANUEL

# **8** DEFENSIVE BACK INTERNATIONAL

College: East Carolina HT: 5.11 WT: 178 Born: Aug. 9, 1988 Birthplace: Manteo, NC

Calgary: 1st Season CFL: 6th Season

### CAREER STATISTICS (REGULAR SEASON)

DEFE	NSIVE	TACKL	.ES		INTERCEPTIONS FUMBLE RECOVERIES										
YEAR	TEAM	TKL	STT	SK	TFL	INT	YDS	LG	TD	KD	FF	FR	YDS	LG	TD
2013	Ham.	41	8	0	4	0	0	0	0	5	3	0	0	0	0
2014	Ham.	21	6	0	1	0	0	0	0	4	0	0	0	0	0
2015	Ham.	61	8	1	0	5	176	65	3	12	1	1	0	0	0
2016	Ham.	55	2	0	2	5	163	74	1	7	1	3	0	0	0
2017	Ham.	18	0	0	0	0	0	0	0	1	1	0	28	0	0
CARF	R	196	24	1	7	10	339	74	4	29	6	4	28	0	0



### **PERSONAL**

Davis was a communications major at East Carolina. He played quarterback at Manteo High School and led the Redskins to the North Carolina state championship in 2006.



Regular season: 28 (10 with Cgy. in 2017, 18 with Cgy. in 2016)

Playoffs: 2 (1 with Cgy. in 2017, 1 with Cgy. in 2016)

Grey Cup: 2 (with Cgy. in 2016 and 2017)

Grey Cup Wins: 0

### **ACOUIRED**

Signed as a free agent on May 30, 2016.

### PRO PATH

Davis signed as an undrafted free agent with the National Football League's Houston Texans on Apr. 27, 2013. He spent time on the practice rosters of the New England Patriots, Kansas City Chiefs and Washington Redskins.

### 2017

(Calgary) Davis played 10 regularseason games including nine starts and had 32 tackles including one tackle for loss, nine sacks, 21 quarterback pressures, two forced fumbles, two fumble recoveries and a punt block. He was named a CFL player of the week after recording three sacks, a forced fumble and fumble recovery in a Week 14 game against Saskatchewan. Davis was moved to the six-game injured list before Week 2 and was on the one-game injury list for Game 17. Davis started both postseason games and had three tackles and two quarterback pressures in the Western Final and one tackle and one QB pressure in the Grey Cup.

#### NOTABLE

- First CFL game: June 25, 2016, at BC
- First CFL sack: July 21, 2016, vs Winnipeg
- First CFL touchdown: Sept. 17, 2016, vs Ottawa on a 14-yard fumble return
- Honoured: CFL player of the week for Week 14 of the 2017 season

# DAVIS JA'GARED

# 95 DEFENSIVE LINEMAN INTERNATIONAL

College: Southern Methodist HT: 6.01 WT: 238
Born: Sept. 11, 1990 Birthplace: Crockett, TX
Calgary: 3rd Season
CFL: 3rd Season

### CAREER STATISTICS (REGULAR SEASON)

DEFE	NSIVE	TACKI	TACKLES			INTE	INTERCEPTIONS					FUMBLE RECOVERIES				
YEAR	TEAM	TKL	STT	SK	TFL	INT	YDS	LG	TD	KD	FF	FR	YDS	LG	TD	
2016	Cgy.	32	3	7	5	1	0	0	0	2	3	1	14	14	1	
2017	Cgy.	32	0	9	1	0	0	0	0	0	2	2	0	0	0	
CAREE	R	64	3	16	6	1	0	0	0	2	5	3	14	14	1	



### COLLEGE

Davis played four seasons (2009-12) at SMU and was named first-team all-Conference USA at linebacker on two occasions and second-team all-conference once. During his career with the Mustangs, he had 301 total tackles, including 41 tackles for loss, 20.5 sacks, four interceptions, four forced fumbles and two fumble recoveries.

### PERSONAL

Davis was district defensive co-MVP at Crockett High School.



# DENNIS DEREK

# 63 OFFENSIVE LINEMAN INTERNATIONAL

College: Temple HT: 6.03 WT: 336
Born: July 16, 1988 Birthplace: Queens, NY

Calgary: 3rd Season CFL: 4th Season

### GAMES PLAYED THROUGH 2017

Regular season: 38 (15 with Ssk. in 2017, 18 with Cgy. In 2016, 5 with Cgy. in 2015)

Playoffs: 5 (2 with Ssk. in 2017, 1 with Cgy. in 2016, 2 with Cgy. in 2015)
Grey Cup: 1 (with Cgy. in 2016)
Grey Cup Wins: 0

### **ACQUIRED**

Signed as a free agent on Feb. 16, 2018.

### PRO PATH

Dennis originally signed with the Stampeders on Sept. 21, 2015. He signed with the Saskatchewan Roughriders as a free agent on Feb. 15, 2017. Dennis was signed as an undrafted free agent by the National Football League's Miami Dolphins on May 4, 2012, and waived on July 26, 2012. Dennis signed with the New England Patriots on Aug. 2, 2012, and, after being released, joined the Chicago Bears practice roster on Nov. 28, 2012. He signed as a free agent with the Carolina Panthers on Jan. 3, 2014, and was released on Apr. 1, 2015.

### 2017

(Saskatchewan) Dennis started 15 regular-season games including six at left tackle and nine at left guard. He missed three games due to injury. Dennis started Eastern Semi-Final and Eastern Final at left guard.

### NOTABLE

- First CFL game: Oct. 2, 2015, at Hamilton
- Honoured: CFL's Most
   Outstanding Offensive Lineman
   in 2016
- West Division all-star: 2016
- CFL all-star: 2016



### COLLEGE

Dennis played 52 games — including 37 starts — over five seasons (2007-11) at Temple. As a senior in 2011, he started 11 games at left guard and was invited to play in the East-West Shrine Game. In 2010, he made seven starts for the Owls including four at left tackle, two at right guard and one at left guard. Dennis played three games in 2010 before injuring his knee and was redshirted. He made 10 starts as a freshman in 2007 and six starts in 2008.

### PERSONAL

Dennis has a degree in broadcast journalism from Temple. He didn't start playing football until he was a junior at Trinity-Pawling high school in Pawling, N.Y.



GAMES PLAYED THROUGH 2017 Regular season: 35 (7 with Cgy. in 2017, 15 with Cgy. in 2016, 13 with Cgy. in 2015)

Playoffs: 3 (1 with Cgy. in 2016, 2 with Cgy. in 2015)

Grey Cup: 1 (with Cgy. in 2016) Grey Cup Wins: 0

### ACQUIRED

Selected in the second round (18th overall) of the 2015 CFL draft and signed on May 28, 2015.

### 2017

(Calgary) Durant started seven games and had 22 catches for 313 yards and two touchdowns. He also had one punt return for 10 yards. He was placed on the six-game injury list prior to Game 8.

### NOTABLE

- First CFL game: July 18, 2015, vs Winnipeg
- · First catch: July 18, 2015, vs Winnipeg
- · First touchdown: Sept. 25, 2015 at Winnipeg
- · Grev Cup: Scored a touchdown in the 2016 Grey Cup vs Ottawa

## COLLEGE

In three seasons at Simon Fraser, Durant amassed 175 receptions for 2,392 yards and 26 touchdowns. He was named a Great Northwest Athletic Conference first-team all-star in 2012 and 2014. During the 2014 season, Durant made 55 catches for 685 yards and four touchdowns and added four carries for 34 yards and one major. In 2012, he tied a conference record with 93 catches and scored 17 touchdowns including four in a game against Dixie State. He transferred to Simon Fraser after one year at Nevada.

### PERSONAL

Durant was a standout at Centennial Secondary School in Coquitlam, B.C., and was the Coguitlam Sports Wall of Fame's male high school athlete of the year in 2009.

# **DURANT** LEMAR

# RECEIVER

College: Simon Fraser HT: 6.02 WT: 218 Born: Aug. 20, 1992 Birthplace: Vancouver, BC

Calgary: 4th Season CFL: 4th Season

### CAREER STATISTICS (REGULAR SEASON)

<b>RECEIVI</b>	NG					
YEAR	TEAM	REC	YDS	AVG	LG	TD
2015	Cgy.	12	170	14.2	33	3
2016	Cgy.	35	402	11.5	32	1
2017	Cgy.	22	313	14.2	48	2
CAREER		69	885	12.8	48	6





# ERDOS BRAD

## C つ OFFENSIVE LINEMAN NATIONAL

College: Simon Fraser HT: 6.03 WT: 293 Born: April 26, 1990 Birthplace: Lethbridge, AB

Calgary: 5th Season CFL: 5th Season

## GAMES PLAYED THROUGH 2017

Regular season: 43 (18 games with Cgy. in 2017, 11 games with Cgy. in 2016, 11 with Cgy. in 2015, 3 with Cgy. in 2014)

Playoffs: 2 (1 with Cgy. in 2017, 1 with Cgy. in 2016)

Grey Cup: 1 (with Cgy. in 2017) Grey Cup wins: 0

### **ACQUIRED**

Selected in the fourth round (27th overall) of the 2012 CFL draft and signed on Jan. 8, 2014.

### 2017

(Calgary) Erdos started 18 games at right guard. He recorded three tackles. He also started the Western Final and the Grey Cup.

### **NOTABLE**

 First CFL game: Sept. 21, 2014, at Montreal

### COLLEGE

Erdos joined Simon Fraser in 2009 when the Burnaby, B.C., school was part of the CIS and played three more seasons after the Clan made the switch to the NCAA in 2010. In 2013, he started all 10 games at left tackle for Simon Fraser and was part of a unit that allowed the second-fewest sacks in the Great Northwest Athletic Conference. He missed the 2012 season with an achilles injury.

#### PERSONAL

Erdos was born in Lethbridge and raised in nearby Coaldale. He attended Catholic Central High School in Lethbridge.





Regular season: 34 (17 with Cgy. in 2017, 14 with Cgy. in 2016, 3 with Cgy. in 2015)

Playoffs: 4 (1 with Cgy. in 2017, 1 with Cgy. in 2016, 2 with Cgy. in 2015)

Grey Cup: 2 (with Cgy. in 2016 and 2017)

Grey Cup Wins: 0

### **ACOUIRED**

Signed as a free agent on May 28, 2015.

#### 2017

(Calgary) Evans started 17 games and had 53 tackles, a team-leading five interceptions, one forced fumble and six knockdowns. He recorded a season-high eight tackles and also had a forced fumble in a Labour Day Classic victory over the Edmonton Eskimos. In Week 17 against Hamilton, he had seven tackles and one interception. Evans also started the Western Final, recording four tackles and two knockdowns, as well as the Grey Cup, during which he collected one tackle and one knockdown. Evans was named a West Division and CFL all-star.

### **COLLEGE**

Evans played four seasons (2010-13) at Nebraska and saw action in 47 games including 33 starts. He accumulated 143 total tackles including 15 tackles for loss. He had five sacks and five interceptions including four picks during his senior season.

### NOTABLE

- First CFL game: Aug. 1, 2015, vs Montreal
- First CFL start: Sept. 12, 2015, at Edmonton
- First interception: July 29, 2016, vs BC
- West Division all-star: 2016, 2017
- CFL all-star: 2016, 2017

### **PERSONAL**

Evans earned first-team all-district honours as both a junior and a senior at Juan Seguin High School in Arlington, Tex.

# EVANS CIANTE

# **DEFENSIVE BACK**INTERNATIONAL

College: Nebraska HT: 5.11 WT: 195

Born: Oct. 14, 1992 Birthplace: Fort Worth, TX

Calgary: 4th Season CFL: 4th Season

### CAREER STATISTICS (REGULAR SEASON)

DEFE	TACKL		INTERCEPTIONS						FUMBLE RECOVERIES						
YEAR	TEAM	TKL	STT	SK	TFL	INT	YDS	LG	TD	KD	FF	FR	YDS	LG	TD
2015	Cgy.	3	0	0	0	0	0	0	0	0	0	0	0	0	0
2016	Cgy.	42	1	0	1	2	22	18	0	14	1	1	0	0	0
2017	Cgy.	53	0	0	0	5	37	31	0	6	1	0	0	0	0
CAREER		98	1	0	1	7	59	31	0	20	2	1	0	0	0





Regular season: 28 (6 with Cgy. in 2017, 15 with Cgy. in 2016, 7 with Cgy. in 2015)

Playoffs: 2 (1 with Cgy. in 2016, 1 with Cgy. in 2015)

Grey Cup: 1 (with Cgy. in 2016) Grey Cup wins: 0

## **ACQUIRED**

Signed as a free agent on May 25, 2015.

#### 2017

(Calgary) Harris started six games at weak-side linebacker and had 21 defensive tackles, two tackles for loss and a sack. He also had two special-teams tackles, one QB pressure and one fumble recovery that he returned 46 yards for a touchdown in Game 2 and an interception he returned 27 yards for a touchdown in Game 3. He was on the one-game injury list for Game 7 and was moved to the six-game injury list for Game 8.

### NOTABLE

- · First CFL game:
  - Aug. 22, 2015, at Saskatchewan
- · First interception:
- Oct. 10, 2015, vs Edmonton
- First CFL touchdown: 46-yard fumble return on June 29, 2017, vs Ottawa

#### COLLEGE

Harris played four seasons (2011-14) for the South Alabama Jaguars. During his senior season, he played 12 games and recorded 95 total tackles including nine tackles for loss. He added four forced fumbles, three fumble recoveries, one sack and one interception as he earned secondteam all-Sun Belt Conference honours. For his career, Harris had 185 tackles, including 17.5 tackles for loss, seven fumble recoveries, five forced fumbles, 3.5 sacks, one interception and one blocked kick.

### **PERSONAL**

Harris lettered in football, basketball and track at Cordova High School in Alabama.

# HARRIS MALEKI

# 37 LINEBACKER INTERNATIONAL

College: South Alabama HT: 6.02 WT: 224 Born: Nov. 21, 1992 Birthplace: Tuscumbia, AL

Calgary: 4th Season CFL: 4th Season

### CAREER STATISTICS (REGULAR SEASON)

DEFE	NSIVE	TACKL	.ES			INTER	CEPTIC	INS			FUME	LE REC	OVERIE	s						
YEAR	TEAM	TKL	STT	SK	TFL	INT	YDS	LG	TD	KD	FF	FR	YDS	LG	TD					
2015	Cgy.	8	2	0	0	1	0	0	0	0	1	0	0	0	0					
2016	Cgy.	1	16	0	0	0	0	0	0	0	0	0	0	0	0					
2017	Cgy.	21	2	1	2	1	27	27	1	0	0	1	46	46	1					
CAREER		30	20	1	2	2	27	27	1	0	1	1	46	46	1					





Regular season: **64** (18 with Cgy. in 2017, 17 with Cgy. in 2016, 11 with Cgy. in 2015, 6 with Cgy. in 2014, 12 with Cgy. in 2013)

Playoffs: 4 (1 with Cgy. in 2017, 1 with Cgy. in 2016, 2 with Cgy. in 2015)

Grey Cup: 2 (with Cgy. in 2016 and 2017)

Grey Cup wins: 0

### ACOUIRED

Signed as a free agent on May 27, 2013.

### PRO PATH

In 2010, Johnson was signed as an undrafted free agent by the National Football League's New York Giants. After being released, he signed with the Miami Dolphins and attended that club's training camp. He attended training camp with the Kansas City Chiefs in 2011 and with the Cincinnati Bengals in 2012. He was added to the Green Bay Packers' practice roster on Dec. 31, 2012.

### 2017

(Calgary) Johnson started 18 games and had 34 tackles, nine quarterback sacks, two tackles for a loss, one knockdown and 17 QB pressures. His nine sacks were most among all defensive tackles in the CFL and he was a West Division and CFL all-star. Johnson recorded season highs of five tackles and three sacks in a Week 2 game against Ottawa. He started both post-season games, recording two quarterback pressures and a knockdown in the Western Final and two tackles in the Grey Cup. Johnson changed his jersey number to 4 before the season.

### NOTABLE

- First CFL game: June 28, 2013, vs BC
- First sack:
  - Sept. 6, 2013, at Edmonton
- First interception:
   Sept. 28, 2013, at Hamilton
- West Division all-star: 2016, 2017
- CFL all-star: 2016, 2017

# JOHNSON MICAH

# **4** DEFENSIVE LINEMAN INTERNATIONAL

College: Kentucky HT: 6.02 WT: 278
Born: June 22, 1988 Birthplace: Columbus, GA
Calgary: 6th Season
CFL: 6th Season

### CAREER STATISTICS (REGULAR SEASON)

DEFE	NSIVE	TACKI	.ES			INTE	RCEPTIC	ONS			FUMBLE RECOVERIES					
YEAR	TEAM	TKL	STT	SK	TFL	INT	YDS	LG	TD	KD	FF	FR	YDS	LG	TD	
2013	Cgy.	16	1	2	1	1	2	2	0	0	0	0	0	0	0	
2014	Cgy.	19	0	3	4	0	0	0	0	0	0	0	0	0	0	
2015	Cgy.	32	0	6	2	0	0	0	0	4	1	1	0	0	0	
2016	Cgy.	36	0	7	2	0	0	0	0	3	2	1	0	0	0	
2017	Cgy.	34	0	9	2	0	0	0	0	1	0	0	0	0	0	
CAREE	R	137	1	27	11	1	2	2	0	8	3	2	0	0	0	



### COLLEGE

Johnson played linebacker for four seasons at Kentucky. As a senior in 2009, he led the Wildcats with 105 total tackles including 6.5 tackles for loss. He added one sack. In 2008, he was a first-team Southeast Conference all-star as he recorded 93 tackles despite missing two games due to injury. He led the Wildcats and was third in the SEC with 13 tackles for loss. Johnson had 58 tackles and two interceptions in 12 games as a sophomore in 2007 and was named to the SEC all-freshman team in 2006 after making 29 tackles and recording one forced fumble and one fumble recovery. In the 2006 Music City Bowl against Clemson, he was used as a running back for one play and scored a one-yard touchdown.

### **PERSONAL**

Johnson was a standout at West Potomac High School and Fort Campbell High School. He was named Kentucky's Mr. Football in 2005. He grew up in a military family — he was born in Georgia and has also lived in Oklahoma, Washington, California, Hawaii, the District of Columbia, Virginia and Kentucky. His brother Christian also played football at Kentucky and attended Stampeders training camp in 2015.



Regular season: 17 (17 with Cgy. in 2017)

Playoffs: 1 (1 with Cgy. in 2017) Grey Cup: 1 (with Cgy. in 2017) Grey Cup wins: 0

### **ACQUIRED**

Signed as a free agent on May 15, 2017.

### 2017

(Calgary) Jones played 17 regularseason games including one in which he performed long-snapping duties. He had three defensive tackles, 12 special-teams tackles and two QB pressures. Jones was also in uniform for the Western Final and the Grey Cup.

### NOTABLE

• First CFL game: June 23, 2017, at Ottawa

### COLLEGE

Jones played 34 games over five seasons (2012-16) with the UBC Thunderbirds. He accumulated 63 solo tackles, 79 assisted tackles, 1.5 sacks, 11 tackles for loss, two forced fumbles, one fumble recovery for touchdown. one interception and one blocked kick. In 2016, he recorded career highs with 20 solo tackles and 21 assisted tackles and he had 7.5 tackles for loss, 1.5 sacks and a forced fumble. In the Hardy Cup against the University of Calgary, he returned an interception 53 yards for a touchdown. Jones was a member of the Thunderbirds' Vanier Cup-championship squad in 2015.

### PERSONAL

Jones was a co-captain during his senior season at South Delta Secondary School.

# JONES RILEY

# 52 LINEBACKER NATIONAL

College: UBC HT: 6.01 WT: 220
Born: Nov. 8, 1993 Birthplace: Mississauga, ON
Calgary: 2nd Season
CFL: 2nd Season

### CAREER STATISTICS (REGULAR SEASON)

DEFE	TACKL	.ES			INTER	CEPTIO	NS			FUMBLE RECOVERIES					
YEAR	TEAM	TKL	STT	SK	TFL	INT	YDS	LG	TD	KD	FF	FR	YDS	LG	TD
2017	Cgy.	3	12	0	0	0	0	0	0	0	0	0	0	0	0
CAREER		3	12	0	0	0	0	0	0	0	0	0	0	0	0





Regular season: 22 (10 with Cgy. in 2017, 9 with Cgy. in 2016, 2 with Cgy. in 2015, 1 with Cgy. in 2014)

Playoffs: 2 (1 with Cgy. in 2017, 1 with Cgy. in 2016)

Grey Cup: 2 (with Cgy. in 2016 and 2017)

Grey Cup wins: 0

#### ACQUIRED

Signed as a free agent on Oct. 2, 2013.

#### PRO PATH

Jorden attended rookie camp with the National Football League's Minnesota Vikings in 2012. In 2013, Jorden played with the Arena Football League's Spokane Shock.

#### 2017

(Calgary) Jorden started 10 games and had 52 catches for 717 yards and six receiving touchdowns. He also had one carry for one yard and a touchdown and a two-point convert reception. He was placed on the sixgame injury list prior to Game 7. Jorden started both post-season games and had 100-vard performances in both contests. He had six catches for 111 yards - as well as one carry for 17 yards - in the Western Final and six catches for 117 yards and a touchdown in the Grey Cup.

#### NOTABLE

- · First CFL game: Nov. 1, 2014, vs Winnipeg
- First catch:
- Nov. 1, 2014, vs Winnipeg
- First touchdown: June 25, 2016, at BC

#### COLLEGE

Jorden played two full seasons at Bowling Green University (2011-2012) and was a two-time selection to the all-Mid-American Conference first team. He played and started 24 games over two years with the Falcons and finished with 16 career touchdown receptions, 174 catches and 2,198 yards. In 2010, Jorden led the MAC with 96 receptions and

### JORDEN KAMAR

#### **QQ** RECEIVER INTERNATIONAL

College: Bowling Green HT: 6.03 WT: 204 Born: May 17, 1989 Birthplace: Darby, PA Calgary: 6th Season CFL: 6th Season

#### CAREER STATISTICS (REGULAR SEASON)

<b>RECEIVI</b>	NG					
YEAR	TEAM	REC	YDS	AVG	LG	TD
2014	Cgy.	1	7	7.0	7	0
2015	Cgy.	2	6	3.0	5	0
2016	Cgy.	42	580	13.8	48	3
2017	Cgy.	52	717	13.8	55	6
CAREER		97	1,310	13.5	55	9



accumulated 1,109 receiving yards and four touchdowns. His reception and vardage totals were both thirdbest in school history. The following season, he had 78 receptions for 1,089 yards and 12 touchdowns and he had five 100-yard games. Prior to attending Bowling Green, Jorden played for Hudson Valley Community College.

#### PERSONAL

As a senior at Penn Wood High School in Lansdowne, Penn., Jorden recorded 36 receptions for 626 yards and 10 touchdowns and earned second-team all-state honours. He also served as a team captain.



Regular season: 6 (6 with Cgy. in 2017)

Playoffs: 0 Grey Cup: 0 Grey Cup wins: 0

#### **ACQUIRED**

Selected in the sixth round (51st overall) of the 2016 CFL draft and signed on Mar. 9, 2017.

(Calgary) Kashak played six games and had six tackles including two tackles for loss as well as six QB pressures and one fumble recovery.

#### **NOTABLE**

· First CFL game: July 14, 2017, at Montreal

#### COLLEGE

Kashak was a first-team all-Canadian and conference all-star at McMaster in 2016 after leading Ontario University Athletics with 11.5 sacks. He also had 29.5 tackles, including 16.5 tackles for loss, and two forced fumbles. Kashak was also a first-team Ontario all-star in 2015 after leading the conference with 8.5 sacks. In 39 career games over five seasons (2012-16) for the Marauders, he accumulated 91.5 tackles including 42.5 tackles for loss, 29 sacks, four forced fumbles and one interception.

#### PERSONAL

Kashak topped all defensive linemen in the bench press at the 2016 CFL combine with 25 reps. He is a product of Holy Trinity Catholic Secondary School in Courtice, Ont.

## KASHAK MICHAEL

# 99 DEFENSIVE LINEMAN

College: McMaster HT: 6.01 WT: 242 Born: June 11, 1993 Birthplace: Courtice, ON Calgary: 2nd Season

#### CAREER STATISTICS (REGULAR SEASON)

CFL: 2nd Season

DEFENSIVE TACKLES				INTE	INTERCEPTIONS				FUMBLE RECOVERIES						
YEAR	TEAM	TKL	STT	SK	TFL	INT	YDS	LG	TD	KD	FF	FR	YDS	LG	TD
2017	Cgy.	6	0	0	2	0	0	0	0	0	0	1	0	0	0
CARE	R	6	0	0	2	0	0	0	0	0	0	1	0	0	0





## LANGLAIS WILLIAM

### **T** RUNNING BACK NATIONAL

College: Sherbrooke HT: 6.03 WT: 234 Born: Apr. 23, 1990 Birthplace: Hull, QC Calgary: 4th Season CFL: 4th Season

### GAMES PLAYED THROUGH 2017

Regular season: 51 (18 with Cgy. in 2017, 16 with Cgy. in 2016, 17 with Cgy. in 2015)

Playoffs: 4 (1 with Cgy. in 2017, 1 with Cgy. in 2016, 2 with Cgy. in

Grey Cup: 2 (with Cgy. in 2016 and 2017)

Grey Cup wins: 0

#### **ACOUIRED**

Selected in the third round (27th overall) of the 2015 CFL draft and signed on May 28, 2015.

#### 2017

(Calgary) Langlais played 18 games and had 16 special-teams tackles. On offence, he had three catches for 30 yards. In Game 15 against Hamilton, he recovered the loose ball after a blocked punt and scored his first career touchdown. Langlais had one special-teams tackle in the Western Final and two kickoff returns for 40 yards and one special-teams tackle in the Grey Cup.

#### **NOTABLE**

- · First CFL game:
- June 26, 2015, vs Hamilton
- · First special-teams tackle: June 26, 2015, vs Hamilton
- · First touchdown: Oct. 13, 2017, at Hamilton

#### COLLEGE

The converted defensive lineman played fullback for Sherbrooke in 2014 and helped the Vert et Or rank ninth in CIS in rushing. Langlais carried the ball four times for 14 yards and added five receptions for 44 yards while also seeing duty on special teams.

#### PERSONAL

Langlais played at Cégep Beauce-Appalaches in Saint-Georges, Que., before enrolling at Sherbrooke.

#### CAREER STATISTICS (REGULAR SEASON)

RECEIVING													
YEAR	TEAM	REC	YDS	AVG	LG	TD							
2015	Cgy.	0	0	0.0	0	0							
2016	Cgy.	0	0	0.0	0	0							
2017	Cgy.	3	30	10.0	13	0							
CAREER		3	30	10.0	13	0							





Regular season: 22 (4 with Cgy. in 2016, 16 with Cgy. in 2013, 2 with Cgy. in 2012)

Playoffs: 4 (1 with Cgy. in 2016, 1 with Cgy. in 2013, 2 with Cgy. in 2012)

Grey Cup: 2 (with Cgy. in 2012 and 2016)

Grey Cup wins: 0

#### **ACOUIRED**

Signed as a free agent on Sept. 28, 2016.

#### PRO PATH

Calgary originally signed Law as a free agent on Oct. 1, 2012, and he remained with the club through the 2013 season. He then signed with the National Football League's San Diego Chargers on Feb. 26, 2014, and played 17 games with the Chargers over the 2014 and 2015 campaigns. Law attended training camp with the Seattle Seahawks in 2012.

#### 2017

(Calgary) Law spent the entire regular season on the six-game injured list after suffering a broken leg in a preseason game. He was on the onegame injury list for the Western Final and the reserve list for the Grey Cup.

#### NOTABLE

- First CFL game: Oct. 6, 2012, at BC
- First sack: Oct. 26, 2012, vs BC

#### **COLLEGE**

Law played four seasons with the Southern Mississippi Golden Eagles. For his career, he recorded 191 tackles, including 54 tackles for loss, and 27.5 sacks. Law set a school record with 14 career forced fumbles. He was a first-team all-Conference USA selection in 2011 and a second-team selection in 2010.

### LAW CORDARRO

CFL: 5th Season

## 41 DEFENSIVE LINEMAN INTERNATIONAL

College: Southern Mississippi HT: 6.02 WT: 250 Born: Oct. 15, 1988 Birthplace: Whitfield, AL Calgary: 5th Season

#### CAREER STATISTICS (REGULAR SEASON)

DEFE	EFENSIVE TACKLES				INTE	INTERCEPTIONS				FUMBLE RECOVERIES					
YEAR	TEAM	TKL	STT	SK	TFL	INT	YDS	LG	TD	KD	FF	FR	YDS	LG	TD
2012	Cgy.	4	2	1	2	0	0	0	0	0	0	0	0	0	0
2013	Cgy.	44	6	14	3	0	0	0	0	1	1	0	0	0	0
2016	Cgy.	9	0	3	1	0	0	0	0	0	0	1	3	0	0
2017	Cgy.	0	0	0	0	0	0	0	0	0	0	0	0	0	0
CAREE	R	57	8	18	6	0	0	0	0	1	1	1	3	0	0



#### PERSONAL

Law attended Sumter County High School in York, Ala., and was a threeyear starter on defense. He also saw action as a running back.



Regular season: 12 (12 with Cgy. in 2017)

Playoffs: 1 (1 with Cgy. in 2017) Grey Cup: 1 (with Cgy. in 2017) Grey Cup wins: 0

#### **ACQUIRED**

Signed as a free agent on May 28, 2017.

#### 2017

(Calgary) Levels played 12 games including two starts and had 15 defensive tackles, four special-teams tackles and three knockdowns. He also had three kickoff returns for 44 yards. Levels made his CFL debut in the season-opener at Ottawa and recorded five defensive tackles. He dressed for both the Western Final and the Grey Cup, picking up a special-teams tackle in each game.

#### NOTABLE

• First CFL game: June 23, 2017, at Ottawa

#### **COLLEGE**

Levels played 51 games over four seasons (2013-16) at Baylor. He recorded 90 total tackles including 14 tackles for loss and 6.5 sacks. He also had four forced fumbles and two pass breakups. During his senior season with the Bears, he returned six kickoffs for 127 yards.

#### PERSONAL

In 2014, he was part of a group of Baylor student-athletes who made a mission trip to Zambia. He was an all-state defensive back and also played wildcat quarterback and returned punts at Dallas' Roosevelt High School.

## LEVELS PATRICK

## **3** DEFENSIVE BACK INTERNATIONAL

College: Baylor HT: 5.11 WT: 187
Born: July 13, 1994 Birthplace: Dallas, TX
Calgary: 2nd Season
CFL: 2nd Season

#### CAREER STATISTICS (REGULAR SEASON)

DEFENSIVE TACKLES					INTE	INTERCEPTIONS					FUMBLE RECOVERIES				
YEAR	TEAM	TKL	STT	SK	TFL	INT	YDS	LG	TD	KD	FF	FR	YDS	LG	TD
2017	Cgy.	15	4	0	0	0	0	0	0	3	0	0	0	0	0
CAREE	R	15	4	0	0	0	0	0	0	3	0	0	0	0	0





#### ACOUIRED

Selected in the second round (17th overall) of the 2017 CFL draft and signed on May 18, 2017.

#### 2017

(Calgary) Lynch played seven games, making his CFL debut in Game 9, and had two catches for 18 yards and one special-teams tackle.

#### **NOTABLE**

· First CFL game: Aug. 26, 2017, vs Toronto

#### COLLEGE

In 28 career games over five seasons (2012-16) at the University of Saskatchewan, Lynch made 85 catches for 1,133 yards and seven touchdowns. He also had five carries for 32 yards. Over the 2015 and 2016 seasons, Lynch played 14 games and had 77 receptions for 1,061 yards and five scores.

#### **PERSONAL**

Lynch is a product of Michael A. Riffel Catholic High School in Regina. He played basketball for the Royals and started playing football in Grade 11.

## LYNCH JULAN


## 85 RECEIVER NATIONAL

College: Saskatchewan HT: 6.02 WT: 228 Born: June 19, 1994 Birthplace: May Pen, JM

Calgary: 2nd Season CFL: 2nd Season

#### CAREER STATISTICS (REGULAR SEASON)

RECEIVING													
YEAR	TEAM	REC	YDS	AVG	LG	TD							
2017	Cgy.	2	18	9.0	10	0							
CAREER		2	18	9.8	10	0							





Regular season: 127 (18 with Cgy. in 2017, 18 with Cgy. in 2016, 18 with Cgy. in 2015, 18 with Cgy. in 2014, 18 with Cgy. in 2013, 18 with Cgy. in 2012, 1 with Cgy. in 2011, 18 with Cgy. in 2010)

Playoffs: 9 (1 with Cgy. in 2017, 1 with Cgy. in 2016, 2 with Cgy. in 2015, 1 with Cgy. in 2014, 1 with Cgy. in 2013, 2 with Cgy. in 2012, 1 with Cgy. in 2010)

Grey Cup: 4 (with Cgy. in 2012, 2014, 2016 and 2017)

Grey Cup wins: 1 (with Cgy. in 2014)

#### **ACOUIRED**

Drafted in the first round (fifth overall) of the 2010 CFL draft and signed on May 13, 2010.

#### 2017

(Calgary) Maver played 18 games and punted 112 times for 4,890 yards (avg 43.7, longest 69, net yards 3,988, net avg 35.6) and four singles. He had 13 punts inside the 10-yard line. Maver also had three kickoffs for 178 yards, one carry for 24 yards and one special-teams tackle. in the Western Final, Maver punted nine times for an average of 43.0 yards and a net average of 33.8. He had one single and one punt inside the 10-yard line. In the Grey Cup, he punted eight times for an average of 42.4 yards and a net average of 37.0.

#### NOTABLE

- First CFL game: July 1, 2010, vs Toronto and kicked for 18 points
- Leader: Won the 2010 CFL scoring title with 185 points
- Record-breaker: Holds the Stampeders record for points by a rookie with 185
- West Division all-star: 2012, 2013, 2014
- CFL all-star: 2012, 2013
- Honoured: CFL special teams player of the week twice in 2013 (Weeks 12 and 16)

### MAVER ROB

## **6 PUNTER** NATIONAL

College: Guelph HT: 6.00 WT: 196 Born: Mar. 12, 1986 Birthplace: London, ON

Calgary: 9th Season CFL: 9th Season

#### CAREER STATISTICS (REGULAR SEASON)

<b>PUNTIN</b>	IG	NET PU	NET PUNTING						
YEAR	TEAM	NO	YDS	AVG	LG	S	NO	YDS	AVG
2010	Cgy.	0	0	0.0	0	0	0	0	0.0
2011	Cgy.	0	0	0.0	0	0	0	0	0.0
2012	Cgy.	112	4,839	43.2	85	5	112	4,049	36.2
2013	Cgy.	124	5,661	45.7	62	7	124	4,587	37.0
2014	Cgy.	123	5,588	45.4	88	8	123	4,649	37.8
2015	Cgy.	134	6,118	45.7	83	10	134	4,627	34.5
2016	Cgy.	99	4,641	46.9	67	5	99	3,487	35.2
2017	Cgy.	112	4,890	43.7	69	4	112	3,988	35.6
CAREER		704	31,737	45.1	88	39	704	25,387	36.1



- Honoured: Stamps' nominee for Most Outstanding Special Teams Player in 2014
- Milestone: Played his 100th career game on Aug. 28, 2016, against Hamilton

#### COLLEGE

In 2009 at the University of Guelph, Maver connected on 13 of 14 field goal attempts for a 92.9 per cent success rate. He punted 66 times for 2,723 yards and an Ontario University Athletics-leading average of 41.3 yards per punt. Maver kicked 57 field goals during his university career and

graduated as the Gryphons' all-time leader in scoring with 290 points. In 2008, he was named all-Canadian first-team punter after posting a 46.1-yard average and he was second-team all-Canadian kicker thanks to 18 field goals and 83 points. He was an OUA all-star as both a kicker and a punter that season.

#### PERSONAL

Maver is heavily involved in the community, most notably with Crohn's and Colitis Canada.



Regular season: 12 (12 with Cgy. in 2017)

Playoffs: 0 Grey Cup: 0 Grey Cup wins: 0

#### **ACQUIRED**

Signed as a free agent on June 17, 2017.

#### PRO PATH

McManis signed with the National Football League's San Francisco 49ers as an undrafted free agent in 2016 and he attended training camp. He joined the 49ers' practice roster on Nov. 29, 2016, and was activated for the final two games of the season. San Francisco released McManis on May 2, 2017.

#### 2017

(Calgary) McManis played 12 games and had two defensive tackles, seven special-teams tackles and two QB sacks. Both sacks came in his CFL debut in Week 3 against Winnipeg. McManis began the season on the practice roster and was placed on the six-game injury list prior to Game 15.

#### NOTABLE

First CFL game:
 July 7, 2017, at Winnipeg

#### COLLEGE

McManis played 47 games over four seasons (2012-15) at Memphis. He was a team captain during his senior season and recorded 63 total tackles including 5.5 tackles for loss and 2.5 sacks. His career totals with the Tigers were 111 total tackles including 9.5 tackles for loss, 2.5 sacks, two forced fumbles, one fumble recovery and two pass breakups.

## McMANIS WYNTON

## 48 LINEBACKER INTERNATIONAL

College: Memphis HT: 6.01 WT: 225
Born: Sept. 20, 1994 Birthplace: Memphis, TN
Calgary: 2nd Season
CFL: 2nd Season

#### CAREER STATISTICS (REGULAR SEASON)

DEFENSIVE TACKLES					INTERCEPTIONS				FUMBLE RECOVERIES						
YEAR	TEAM	TKL	STT	SK	TFL	INT	YDS	LG	TD	KD	FF	FR	YDS	LG	TD
2017	Cgy.	2	7	2	0	0	0	0	0	0	0	0	0	0	0
CAREE	R	2	7	2	0	0	0	0	0	0	0	0	0	0	0



#### PERSONAL

McManis played quarterback and linebacker for Olive Branch High School in Olive Branch, Miss. During his senior season, he was part of a team that went undefeated and won a state championship.



Regular season: 13 (with Cgy. in 2017)

Playoffs: 1 (with Cgy. in 2017) Grey Cup: 1 (with Cgy. in 2017) Grey Cup wins: 0

#### **ACQUIRED**

Signed as a free agent on May 17, 2017.

#### PRO PATH

Michel originally signed with the Stampeders on Oct. 12, 2016, and spent two-and-a-half weeks on the practice roster. He signed with the National Football League's Minnesota Vikings as an undrafted free agent on May 6, 2016, and he was released on Aug. 29, 2016, at the conclusion of training camp.

#### 2017

(Calgary) Michel was first activated for Game 2 and in 13 games (11 starts) he had 41 catches for 780 yards and three touchdowns and two carries for 11 vards. He has also returned three kickoffs for 57 yards. He scored his first CFL touchdown on June 29. Michel was named a CFL player of the week for Week 6 when he had six receptions for 190 yards and one touchdown. The yardage total was the highest by a Stamps receiver since Romby Bryant's 211-yard game in 2009. He was on the one-game injury list for Game 17. He had one catch for four yards and one carry for 13 yards in the Western Final and one catch for 50 yards and one kickoff return for six yards in the Grey Cup. Michel was the West Division's nominee for Most Outstanding Rookie.

#### NOTABLE

- First CFL game: June 29, 2017, vs Ottawa
- First touchdown: June 29, 2017, vs Ottawa
- Honoured: Stamps and West Division nominee for Most Outstanding Rookie in 2017

### MICHEL MARKEN

## 80 RECEIVER INTERNATIONAL

College: Massachusetts HT: 5.11 WT: 190 Born: July 6, 1993 Birthplace: Orlando, FL Calgary: 3rd Season CFL: 3rd Season

#### CAREER STATISTICS (REGULAR SEASON)

RECEIVING													
YEAR	TEAM	REC	YDS	AVG	LG	TD							
2017	Cgy.	41	780	19.0	60	3							
CAREER		41	780	19.0	60	3							



#### COLLEGE

Michel played four seasons at UMass and, over the course of his career with the Minutemen, he made 92 catches for 1,016 yards and six touchdowns. He also had 28 carries for 162 yards and two touchdowns.

#### **PERSONAL**

Michel played receiver and safety at American Heritage high school in Plantation, Fla. He made 27 catches for 607 yards and eight touchdowns during his senior season. His brother Sony was a running back at the University of Georgia and was drafted by the NFL's New England Patriots in 2018.



Regular season: 6 (with Cgy. in 2017)
Playoffs: 1 (1 with Cgy. in 2017)
Grey Cup: 1 (with Cgy. in 2017)
Grey Cup wins: 0

#### **ACQUIRED**

Selected in the fourth round (28th overall) of the 2017 CFL draft and signed on May 18, 2017.

#### 2017

(Calgary) Milanovic-Litre first got into the lineup for Game 3 and in six games he had three special-teams tackles. He saw playing time on offence against Hamilton on July 29 and had eight carries for 26 yards and scored his first CFL touchdown. He had one special-teams tackle in the Western Final and was also in uniform for the Grey Cup.

#### NOTABLE

- First CFL game:
   A COLT of Minute
- July 7, 2017, at Winnipeg
   First CFL touchdown:
   July 29, 2017, vs Hamilton

#### COLLEGE

In 38 career games over four seasons (2013-16) at Simon Fraser, Milanovic-Litre saw action at both tailback and fullback. He rushed for 789 yards and two touchdowns while making 72 catches for 516 yards and one score. As a junior in 2015, he was second-team all-Great Northwest Athletic Conference after rushing for 648 yards and making 38 receptions for 272 yards.

#### **PERSONAL**

Milanovic-Litre is a graduate of Notre Dame Regional Secondary School in Vancouver. He played both offence and defense in high school and also did some punting.

## MILANOVIC-LITRE ANTE

## **34** RUNNING BACK NATIONAL

College: Simon Fraser HT: 6.00 WT: 232

Born: Oct. 17, 1994 Birthplace: Vancouver, BC

Calgary: 2nd Season CFL: 2nd Season

#### CAREER STATISTICS (REGULAR SEASON)

RUSHIN	G					
YEAR	TEAM	CAR	YDS	AVG	LG	TD
2017	Cgy.	8	26	3.3	8	1
CAREER		8	26	3.3	8	1





Regular season: 107 (18 with Cgy. in 2017, 18 with Cgy. in 2016, 18 with Cgy. in 2015, 17 with Cgy. in 2014, 18 with Cgy. in 2013, 18 with Cgy. in 2013)

Playoffs: 8 (1 with Cgy. in 2017, 1 with Cgy. in 2016, 2 with Cgy. in 2015, 1 with Cgy. in 2014, 1 with Cgy. in 2013, 2 with Cgy. in 2012)

Grey Cup: 4 (with Cgy. in 2012, 2014, 2016 and 2017)

Grey Cup wins: 1 (with Cgy. in 2014)

#### **ACOUIRED**

Signed as a free agent on Apr. 30, 2012.

#### 2017

(Calgary) Mitchell dressed for all 18 regular-season games, starting 17 of them. He completed 349 of 546 passes (63.9%) for 4,700 yards with 23 touchdowns and 11 interceptions. He also completed six two-point converts and carried the ball three times for 17 yards. He threw his 100th TD pass on July 22 to Marquay McDaniel and played his 100th career game on Sept. 9. In the Western Final, Mitchell completed 20 of 32 passes for 228 yards and one touchdown. In the Grey Cup, he completed 33 of 45 passes for 373 yards, two touchdowns and one interception.

#### NOTABLE

- · First CFL game:
- July 1, 2012, vs Montreal
- First touchdown pass: Sept. 14, 2012, vs Winnipeg
- 100th touchdown pass: July 22, 2017, to Marquay McDaniel
- July 22, 2017, to Marquay McDan
   First rushing touchdown:
   July 12, 2012, at Montreal
- Record-breaker: Tied Jeff Garcia's CFL record for most consecutive wins to start a career with seven
- Playoff standout: Named MVP of 2014 Grey Cup
- West Division all-star:
  2015, 2016
- CFL all-star: 2016

### MITCHELL BO LEVI

## 19 QUARTERBACK INTERNATIONAL

College: Eastern Washington HT: 6.02 WT: 198 Born: Mar. 3, 1990 Birthplace: Katy, TX

Calgary: 7th Season CFL: 7th Season

#### CAREER STATISTICS (REGULAR SEASON)

PASSING									
YEAR	TEAM	COM	ATT	PCT	YDS	LG	TD	INT	RATING
2012	Cgy.	12	21	57.1	168	50	2	2	75.1
2013	Cgy.	94	135	69.6	1,156	80	10	3	111.2
2014	Cgy.	264	417	63.3	3,389	102	22	8	98.3
2015	Cgy.	364	555	65.6	4,551	63	26	13	96.8
2016	Cgy.	412	606	68.0	5,385	76	32	8	107.9
2017	Cgy.	349	546	63.9	4,700	60	23	11	96.9
CAREER		1,495	2,280	65.6	19,349	102	115	45	100.7
RUSHING									
YEAR	TEAM	-	CAR	YD	S	AVG		LG	TD

YEAR	TEAM	CAR	YDS	AVG	LG	TD
2012	Cgy.	34	67	2.0	10	5
2013	Cgy.	35	151	4.3	26	2
2014	Cgy.	35	232	6.6	20	4
2015	Cgy.	19	88	4.6	15	3
2016	Cgy.	14	60	4.3	20	0
2017	Cgy.	3	17	5.7	9	0
CAREER		140	615	4.4	26	14

- Honoured: Stamps' nominee for Most Outstanding Player in 2015 and 2016
- Honoured: West Division finalist for Most Outstanding Player in 2015
- Honoured: CFL's Most Outstanding Player (2016)
- Herm Harrison Memorial Award: 2015 and 2016

#### COLLEGE

Mitchell spent two seasons (2010-11) with the Eastern Washington Eagles. He led EWU to its first national title in football when the Eagles won the 2010 NCAA Division I FCS National Championship with a 20-19 comeback victory over the University of Delaware. Mitchell was named the game's Most Outstanding Player after throwing three touchdown passes in the final 16 minutes of the game. Mitchell led the FCS in four statistical categories in 2011 including passing yards (4,009) and touchdown passes (33) on his way to breaking four school records. Mitchell's mark of 4,009 passing yards set a school record. He won the Walter Payton Award as best offensive player in the FCS and also was named the Big Sky Conference Offensive Player of the Year. Mitchell was named to seven All-American teams in 2011, including six first-team honours. In 2010, Mitchell was an

all-Big Sky Conference honourable mention and was named to the Big Sky all-academic squad after starting 14 of 15 games for the Eagles. Mitchell started his college career at Southern Methodist University and spent two seasons there (2008-09), starting 19 games and throwing for 4,590 yards, 36 touchdowns and 33 interceptions. Mitchell had six 300-yards passing games and six contests with at least three TD passes at SMU.

#### **PERSONAL**

Mitchell threw for 2,451 yards, 37 touchdowns and only four interceptions as a senior at Katy High School in Texas. Mitchell led his high school team to an undefeated season and a state championship. Mitchell was an inter-disciplinary liberal arts major in college.



Regular season: 38 (16 with Ssk. in 2017, 16 with Ssk. in 2016, 6 with BC in 2015)

Playoffs: 2 (2 with Ssk. in 2017)

Grey Cup: 0 Grey Cup wins: 0

#### ACQUIRED

Signed as a free agent on Feb. 13, • First CFL game: 2018.

#### PRO PATH

Mrabure was selected in the first round (fifth overall) by the BC Lions in the 2015 CFL draft. He was released Mrabure played 27 games over four by the Lions on June 19, 2016, seasons (2011-14) at Wilfrid Laurier. and signed by the Saskatchewan Roughriders on June 21, 2016.

(Saskatchewan) Mrabure played Ontario University Athletics all-star in 16 games including two starts and 2014. He participated in the 2014 CIS recorded 17 tackles, two sacks, East-West Bowl. nine QB pressures and one fumble recovery. He also dressed for both of the Roughriders' playoff contests.

### MRABURE ESE

#### **DEFENSIVE LINEMAN** NATIONAL

College: Wilfrid Laurier HT: 6.03 WT: 280 Born: Dec. 5, 1992 Birthplace: North York, ON

Calgary: 1st Season CFL: 4th Season

#### CAREER STATISTICS (REGULAR SEASON)

DEFE	NSIVE	TACK	LES			INTE	RCEPTI	ONS			FUME	FUMBLE RECOVERIES				
YEAR	TEAM	TKL	STT	SK	TFL	INT	YDS	LG	TD	KD	FF	FR	YD:	S LG	TD	
2015	BC	1	1	1	0	0	0	0	0	0	0	0	0	0	0	
2016	Ssk.	21	1	1	1	0	0	0	0	0	0	0	0	0	0	
2017	Ssk.	17	0	2	1	0	0	0	0	0	0	1	0	0	0	
CAREE	ER	39	2	4	2	0	0	0	0	0	0	1	0	0	0	

#### **NOTABLE**

- July 4, 2015, at Ottawa
- First CFL sack: Nov. 7, 2015, vs Calgary

#### COLLEGE

He registered 44.5 defensive tackles. three quarterback sacks and one fumble recovery for the Golden Hawks and was named a second-team

#### PERSONAL

His full name is Ese Mrabure-Ajufo. He is an alumnus of Our Lady of Mount Carmel Secondary School in Mississauga, Ont.



Regular season: 3 (3 with Cgy. in 2017)

Playoffs: 1 (1 with Cgy. in 2017) Grey Cup: 1 (with Cgy. in 2017) Grey Cup wins: 0

#### **ACQUIRED**

Signed as a free agent on Aug. 31, 2017.

#### PRO PATH

Norman was signed as an undrafted free agent by the National Football League's Denver Broncos on May 6, 2016, and attended training camp. He was released on Sept. 3, 2016. He signed a futures contract with the Oakland Raiders on Jan. 2, 2017. He attended the Raiders' mini-camp and was waived on May 9, 2017.

#### 2017

(Calgary) Norman played three regular-season games and recorded one defensive tackle and one special-teams tackle. He had two special-teams tackles in the Western Final and also dressed for the Grey Cup.

#### NOTABLE

First CFL game:
Oct. 13, 2017, at Hamilton

#### COLLEGE

Norman played 49 games over four seasons (2012-15) at Duke. He played safety for his first three seasons before making the switch to linebacker. He excelled at his new position, making 114 total tackles including 8.5 tackles for loss and adding one sack, two forced fumbles, one interception and four pass breakups. He was named third-team all-Atlantic Coast Conference following his senior season. Over the course of his career with the Blue Devils, Norman recorded 240 total tackles, 13 tackles for loss, four sacks, four forced fumbles, one interception and seven pass breakups. He was named to the conference allacademic team in 2012

### NORMAN DWAYNE

## **20** LINEBACKER INTERNATIONAL

College: Duke HT: 6.00 WT: 222

Born: Sept. 23, 1993 Birthplace: Jacksonville, FL

Calgary: 2nd Season CFL: 2nd Season

#### CAREER STATISTICS (REGULAR SEASON)

DEFE	NSIVE	TACKL	.ES			INTE	RCEPTIO	ONS			FUME	LE REC	OVERIES	5	
YEAR	TEAM	TKL	STT	SK	TFL	INT	YDS	LG	TD	KD	FF	FR	YDS	LG	TD
2017	Cgy.	1	1	0	0	0	0	0	0	0	0	0	0	0	0
CAREE	R	1	1	0	0	0	0	0	0	0	0	0	0	0	0



#### PERSONAL

Norman played football and basketball at University Christian School in Jacksonville, Fla. He was named first-team all-state in Class 2A by the Associated Press following his senior football season.



Regular season: 125 (18 with Cgy. in 2017, 18 with Cgy. in 2016, 18 with Cgy. in 2014, 18 with Cgy. in 2014, 18 with Cgy. in 2013, 18 with Cgy. in 2012, 17 with Cgy. in 2017, 1 with Cgy. in 2016, 2 with Cgy. in 2015, 1 with Cgy. in 2014, 1 with Cgy. in 2013, 2 with Cgy. in 2013, 2 with Cgy. in 2012, 1 with Cgy. in 2011, 1 with Cgy. in 2011, 2 with Cgy. in 2011, 1 with Cgy. in 2011)

Grey Cup: 4 (with Cgy. in 2012, 2014, 2016 and 2017)

Grey Cup wins: 1 (with Cgy. in 2014)

#### **ACOUIRED**

Signed as a free agent on July 4, 2011.

#### PRO PATH

Paredes signed with the Winnipeg Blue Bombers on May 16, 2011, attended training camp and dressed for the team's second pre-season game. He also attended Winnipeg's 2010 training camp.

#### 2017

(Calgary) Paredes played 18 games and made 53 of 58 field goals (for a league-best 91.4-per cent success rate with a long of 48 yards) and 35 of 41 converts. He also had 78 kickoffs for 5,096 yards (for an average of 65.3 yards with a long of 95) and five singles. He kicked for a total of 199 points and also had three special-teams tackles. Paredes had four games with five field goals - against Montreal in Weeks 4 and 15, against BC in Week 9 and and against Saskatchewan in Week 14. With three converts and two singles, he accounted for five points in the Western Final and averaged 70.4 yards on five kickoffs in that game. He was one-for-one on extra points, one-for-one on field goals and had five kickoffs for 258 yards in the Grey Cup. Paredes was a West Division and CFL all-star.

#### NOTABLE

- First CFL game:
- July 8, 2011, at BC
- First field goal: July 8, 2011, at BC (50 yards)

### PAREDES RENE

## 30 KICKER NATIONAL

College: Concordia HT: 5.11 WT: 199 Born: May 15, 1985 Birthplace: Caracas, VE

Calgary: 8th Season CFL: 8th Season

#### CAREER STATISTICS (REGULAR SEASON)

<b>PLACE</b> I	KICKING	PAT		FIELD G	OALS				
YEAR	TEAM	ATT	MD	ATT	MD	PCT	LG	S	PTS
2011	Cgy.	48	48	45	35	77.8	50	5	158
2012	Cgy.	49	49	43	40	93.0	46	0	170
2013	Cgy.	50	49	57	54	94.7	52	2	213
2014	Cgy.	53	53	45	33	73.3	47	2	155
2015	Cgy.	30	26	47	41	87.2	51	3	156
2016	Cgy.	37	30	64	56	87.5	52	3	203
2017	Cgy.	41	35	58	53	91.4	48	2	199
Career		308	290	359	312	86.9	52	17	1,254



- Record-breaker: Holds CFL record with 39 consecutive regular-season field goals
- Record-breaker: Holds CFL record for field goal efficiency in a season with 94.7 per cent in 2013
- Leader: Tops in CFL in 2013 with 213 points
- Post-season standout: Perfect on nine field-goal attempts in four Grey Cup games
- West Division all-star: 2012, 2013, 2015, 2017
- CFL all-star: 2012, 2013, 2015, 2017
- Honoured: CFL's Most
   Outstanding Special Teams
   Player of the Year in 2013
- Honoured: Stamps' nominee for Most Outstanding Special Teams Player in 2012, 2013, 2015 and 2016
- Milestone: Reached 1,000 career points on Sept. 24, 2016, vs Winnipeg

#### **COLLEGE**

Paredes spent 2007-10 with the Concordia Stingers of the Quebec University Football League. He was among the top three field-goal kickers in Canadian university in each of his last two seasons at Concordia. In 2008, his senior season, he was good on 18 of 22 attempts for an 81.8-per cent success rate, good for third in the nation. In 2007, Paredes led the CIS with a field-goal percentage of 88.2 as he made 15 of 17 attempts and was a Quebec league all-star. During his college career, Paredes was good on 54 of 71 field-goal attempts.

#### **PERSONAL**

Paredes was born in Venezuela but grew up in Pierrefonds, Que. He attended CEGEP at John Abbott College and went to Felix Varela Senior High in Miami, Fla. During his senior year in high school, Paredes was first-team all-Dade County and first-team all-state.



Regular season: 12 (7 with BC in 2012, 5 with Ham. in 2012)

Playoffs: 0 Grey Cup: 0 Grey Cup wins: 0

#### **ACQUIRED**

Signed as a free agent on May 4, 2018.

#### PRO PATH

Peguese signed with the National Football League's Philadelphia Eagles as an undrafted free agent on July 26, 2011, and attended the club's training camp. He was released on Aug. 26, 2011. Peguese signed with the Indianapolis Colts on Feb. 13, 2012. and he was waived on May 23, 2012. He joined the BC Lions in June and appeared in six games before being traded to the Hamilton Tiger-Cats for future considerations on Sept. 10, 2012. Peguese signed with the Arena Football League's Spokane Shock in 2014 and he joined the AFL's Las Vegas Outlaws in 2015. He was signed by the Indoor Football League's Sioux Falls Storm in 2016.

### PEGUESE BRANDON

## 77 DEFENSIVE LINEMAN INTERNATIONAL

College: Hampton HT: 6.01 WT: 245

Born: Oct. 29, 1987 Birthplace: Greensboro, NC

Calgary: 1st Season CFL: 2nd Season

#### CAREER STATISTICS (REGULAR SEASON)

DEFE	NSIVE	TACKL	.ES			INTE	RCEPTIC	ONS			FUME	LE REC	OVERIE	s	
YEAR	TEAM	TKL	STT	SK	TFL	INT	YDS	LG	TD	KD	FF	FR	YDS	LG	TD
2012	BC	4	3	1	0	0	0	0	0	1	0	0	0	0	0
2012	Ham.	6	0	3	1	0	0	0	0	1	2	0	0	0	0
CAREE	R	10	3	4	1	0	0	0	0	2	2 0 0 0 0			0	

#### NOTABLE

- · First CFL game:
  - July 20, 2012, vs Edmonton
- First CFL sack:


Aug. 19, 2012, vs Saskatchewan

#### COLLEGE

Peguese played 33 games over three seasons (2008-10) at Hampton and earned first-team all-Mid-Eastern Athletic Conference honours in 2009. He recorded 179 total tackles including 46.5 tackles for loss, 18 sacks and three forced fumbles. Prior to attending Hampton, Peguese played his freshman season at South Florida in 2007 and recorded four tackles including two tackles for loss.

#### PERSONAL

Peguese was a first-team Indoor Football League all-star and was part of a championship team with the Sioux Falls Storm in 2016. In 2017, he and Sioux Falls teammate Jermaine Robinson received a Citizen Hero Award from the Sioux Falls Fire Rescue department after pulling a woman from a burning car. Peguese starred at Grimsley High School in Greesnboro, N.C., and he recorded 17.5 sacks during his senior season as he helped his team reach the state finals.



Regular season: 51 (18 with Cgy. in 2017, 18 with Cgy. in 2016, 13 with Cgy. in 2015, 2 with Cgy. in 2014) Playoffs: 4 (1 with Cgy. in 2017, 1 with Cgy. in 2016, 2 with Cgy. in 2015)

Grey Cup: 2 (with Cgy. in 2016 and 2017)

Grey Cup wins: 0

#### **ACQUIRED**

Selected in the fourth round (28th overall) of the 2013 CFL draft and signed on Jan. 8, 2014.

#### PRO PATH

Power originally signed with the Stampeders on May 21, 2013, and spent six weeks on the practice roster before returning to university.

#### 2017

(Calgary) Power played 18 games (three starts) and had 17 special-teams tackles and a punt block. He had one special-teams tackle in the Western Final and one special-teams tackle in the Grey Cup.

#### NOTABLE

- First CFL game: Sept. 1, 2014, vs Edmonton
- · First reception:
- June 26, 2015, vs Hamilton
- First special-teams tackle: June 26, 2015, vs Hamilton
- First punt block: June 25, 2016, at BC

#### COLLEGE

After starting the 2013 season on the Stampeders' practice roster, Power returned to Saskatchewan for his senior season and played eight games as a receiver, making 14 catches for 143 yards and one touchdown. On special teams, he recorded 10 total tackles including eight solo stops. Power also returned three kickoffs for 35 yards. In Saskatchewan's playoff game against Manitoba, Power had four catches for 62 yards. He played

### POWER CHARLIE

## 46 RUNNING BACK

College: Saskatchewan HT: 6.03 WT: 240 Born: June 1, 1991 Birthplace: Chamblee, GA Calgary: 6th Season

Calgary: 6th Season

#### CAREER STATISTICS (REGULAR SEASON)

<b>RECEIVI</b>	NG					
YEAR	TEAM	REC	YDS	AVG	LG	TD
2014	Cgy.	0	0	0.0	0	0
2015	Cgy.	1	6	6.0	6	0
2016	Cgy.	2	4	2.0	2	0
2017	Cgy.	0	0	0.0	0	0
CAREER		3	10	3.3	6	0



eight games for the Huskies in 2012, making 18 catches for 231 yards and two touchdowns. Prior to 2012, Power played linebacker for the Huskies. In 2011, he recorded 16 tackles and one fumble recovery in eight games.

#### PERSONAL

Power is the Stampeders' player representative for Canadian Blood Services. Prior to playing for the University of Saskatchewan, Power played both offence and defence while attending Holy Trinity Academy in his hometown of Okotoks. During his time at the Academy, he was a three-time winner of defensive player of the year honours.



## RENFROW JUSTIN

## OFFENSIVE LINEMAN INTERNATIONAL

College: Miami HT: 6.04 WT: 311 Born: Nov. 23, 1989 Birthplace: Philadelphia, PA Calgary: 2nd Season CFL: 2nd Season

### GAMES PLAYED THROUGH 2017

Regular season: 6 (6 with Cgy. in 2017)

Playoffs: 0 Grey Cup: 0 Grey Cup wins: 0

#### **ACQUIRED**

Signed as a free agent on May 19, 2017.

#### PRO PATH

Renfrow signed with the National Football League's Arizona Cardinals as an undrafted free agent on May 10, 2014. He was released Aug. 25, 2014. He joined the Green Bay Packers' practice squad on Nov. 24, 2014, and was released Dec. 30, 2014, Renfrow was added to the Seattle Seahawks' practice squad on Jan. 1, 2015. He signed with the San Francisco 49ers on May 18, 2015, and was released at the conclusion of the 49ers' 2015 training camp. He signed a futures contract with the Dallas Cowboys on Jan. 20, 2016, and was signed by the Buffalo Bills on June 17, 2016.

#### 2017

(Calgary) Renfrow played six games including four starts at left guard and one at left tackle.

#### NOTABLE

· First CFL game: July 14, 2017, at Montreal

#### COLLEGE

Renfrow played on the defensive line at the collegiate level including his senior season at Miami in 2013. In 13 games for the Hurricanes, he had 36 total tackles and one forced fumble. He transferred to Miami after three seasons at Virginia where he played 22 games and had 18 tackles including 1.5 tackles for loss.

#### PERSONAL

Renfrow played defensive line and tight end for William Penn Charter School in Philadelphia.





## RICHARDS RANDY

## 59 OFFENSIVE LINEMAN INTERNATIONAL

College: Missouri State HT: 6.04 WT: 304 Born: Jan. 24, 1991 Birthplace: Kingston, JM

Calgary: 4th Season CFL: 4th Season

#### **GAMES PLAYED THROUGH 2017**

Regular season: 17 (9 with Cgy. in 2017, 5 with Cgy. in 2016, 1 with Cgy. in 2015, 2 with Ssk. in 2015)

Playoffs: 1 (1 with Cgy. 2017) Grey Cup: 1 (with Cgy. in 2017) Grey Cup wins: 0

#### **ACQUIRED**

Traded from Saskatchewan on Sept. 29, 2015, in exchange for the rights to national offensive lineman Aaron Picton.

#### PRO PATH

Richards signed with the Roughriders as a free agent on May 29, 2015. Richards was signed as an undrafted free agent by the National Football League's San Diego Chargers on Apr. 27, 2013. He was added to the Tampa Bay Buccaneers' practice squad on Sept. 19, 2013, and released on Oct. 16, 2013.

#### 2017

(Calgary) Richards started nine games at left tackle. He was on the reserve list for Games 1, 2 and 4–8 and on the one-game injury list for Games 14 and 16. Richards started both the Western Final and the Grey Cup at left tackle.

#### NOTABLE

• First CFL game: Aug. 22, 2015, vs Calgary

#### COLL FGF

Richards played two seasons at Missouri State (2011-12) and made 22 starts at right tackle. He was a co-captain for the Bears in 2012 and earned second-team all-Missouri Valley Conference honours. Prior to attending Missouri State, he played two seasons at the College of the Sequoias in Visalia, Calif.

#### PERSONAL

Richards was on the football, basketball and wrestling teams at Royal Palm Beach High School in Florida.





Regular season: 1 (1 with Cgy. in 2017)

Playoffs: 0 Grey Cup: 0 Grey Cup wins: 0

#### **ACQUIRED**

Signed as a free agent on May 24, 2017.

#### PRO PATH

Rose joined the New York Giants as an undrafted free agent in 2016 and was released at the end of training camp.

#### 2017

(Calgary) Rose played one game, making his CFL debut in Week 20 against Winnipeg and recorded two defensive tackles.

#### **NOTABLE**

• First CFL game: Nov. 3, 2017, vs Winnipeg

#### **COLLEGE**

Rose appeared in 51 games over four seasons (2012-15) at North Carolina State. He recorded 121 tackles, 34 tackles for loss, 17 sacks and four forced fumbles for the Wolfpack. As a freshman, Rose blocked a punt which led to the game-winning touchdown against the third-ranked Florida State Seminoles.

#### **PERSONAL**

Rose was a three-year captain at Hillcrest High School in Simpsonville, S.C. He saw time on the offensive side of the ball in high school, registering four rushing touchdowns.

## ROSE MIKE


## 91 DEFENSIVE LINEMAN INTERNATIONAL

College: North Carolina State HT: 6.02 WT: 268
Born: July 23, 1992 Birthplace: Fountain Inn, SC
Calgary: 2nd Season
CFL: 2nd Season

#### CAREER STATISTICS (REGULAR SEASON)

DEFE	NSIVE	TACKI	.ES			INTER	RCEPTIC	ONS			FUME	LE REC	OVERIES	\$	
YEAR	TEAM	TKL	STT	SK	TFL	INT	YDS	LG	TD	KD	FF	FR	YDS	LG	TD
2017	Cgy.	2	0	0	0	0	0	0	0	0	0	0	0	0	0
CAREE	R	2	0	0	0	0	0	0	0	0	0	0	0	0	0





Regular season: 36 (18 with Cgy. in 2017, 18 with Cgy. in 2016)

Playoffs: 2 (1 with Cgy. in 2017, 1 with Cgy. in 2016)

Grey Cup: 2 (with Cgy. 2016 and 2017)

Grey Cup wins: 0

#### **ACOUIRED**

Selected in the first round (sixth overall) in the 2016 CFL draft and signed on May 17, 2016.

#### PRO PATH

Singleton signed with the NFL's Seattle Seahawks as an undrafted free agent on May 8, 2015, and also spent time with the New England Patriots and Minnesota Vikinos.

#### 2017

(Calgary) Singleton started 18 games and had 123 tackles including four tackles for loss, two special-teams tackles, four sacks, 12 QB pressures, an interception, a forced fumble and four knockdowns. He was named one of the CFL's players of the week for Week 11 after a career-high 13-tackle performance against Edmonton in the Labour Day Classic and was honoured again in Week 13 after an 11-tackle, one-sack effort against BC. In Weeks 11-13, he became the first player in CFL history to record at least 10 tackles in three consecutive games. Singleton was voted the CFL's top player of the month for September. In Game 16, he established a new CFL record for most tackles in a season by a Canadian. In Game 17, he broke the franchise record for most tackles in a season. He started both post-season games, making five tackles and recording one knockdown in the Western Final and collecting four defensive tackles and one special-teams tackle in the Grey Cup. He was the Stamps nominee for Most Outstanding Player, Most Outstanding Defensive Player and Most Outstanding Canadian, was voted the CFL's Most Outstanding Defensive Player and was named a

West Division and CFL all-star.

### SINGLETON ALEX

## 49 LINEBACKER NATIONAL

College: Montana State HT: 6.02 WT: 232 Born: Dec. 7, 1993 Birthplace: Thousand Oaks, CA

Calgary: 3rd Season CFL: 3rd Season

#### CAREER STATISTICS (REGULAR SEASON)

DEFE	NSIVE	TACKL	LES			INTE	RCEPTIC	ONS			FUME	BLE REC	OVERIE	s	
YEAR	TEAM	TKL	STT	SK	TFL	INT	YDS	LG	TD	KD	FF	FR	YDS	S LG	TD
2016	Cgy.	65	9	0	5	0	0	0	0	4	3	1	0	0	0
2017	Cgy.	123	2	4	4	1	40	40	0	4	1	0	0	0	0
CAREE	R	188	11	0	9	0	0	0	0	8	4	1	0	0	0



#### NOTABLE

- First CFL game: June 25, 2016, at BC
- First CFL start:
- July 21, 2016, at Winnipeg
   First CFL sack:
- Aug. 3, 2017, at Toronto
- First CFL interception: Aug. 18, 2017, at BC
- Milestone: Became just the third Stamps player in history to record 100 tackles in a season
- Record-breaker: Set CFL record for most tackles in a season by a Canadian (2017)
- Record-breaker: Set Stampeders record for most tackles in a season (2017)
- Honoured: Stamps nominee for Most Outstanding Player, Most Outstanding Defensive Player and Most Outstanding Canadian in 2017
- Honoured: Named CFL's Most Outstanding Defensive Player in 2017
- West Division all-star: 2017
- CFL all-star: 2017

#### **COLLEGE**

Singleton was a three-year starter at Montana State and accumulated 246 tackles, including 31.5 tackles for loss, and four interceptions over his final two seasons with the Bobcats.

#### PERSONAL

Singleton is an active supporter of Special Olympics. The California native became a Canadian citizen in October of 2015. He qualified for dual citizenship because his mother Kim was born in Toronto.



Regular season: 142 (11 with Cgy. in 2017, 18 with Cgy. in 2016, 17 with Cgy. in 2015, 18 with Cgy. in 2014, 16 with Cgy. in 2013, 12 with Cgy. in 2012, 18 with Cgy. in 2011, 17 with Cgy. in 2010, 15 with Cgy. in 2017, 1 with Cgy. in 2016, 2 with Cgy. in 2015, 1 with Cgy. in 2014, 1 with Cgy. in 2013, 2 with Cgy. in 2013, 2 with Cgy. in 2012, 1 with Cgy. in 2011, 1 with Cgy. in 2011, 1 with Cgy. in 2011, 1 with Cgy. in 2010, 1 with Cgy. in 2011, 1 with Cgy. in 2010, 1 with Cgy. in 2008)

Grey Cup: 5 (with Cgy. in 2008, 2012, 2014, 2016 and 2017)

Grey Cup wins: 2 (with Cgy. in 2008 and 2014)

#### **ACQUIRED**

Signed as a free agent on May 20, 2008.

#### PRO PATH

Smith attended a mini-camp with the NFL's Detroit Lions before joining the Arena League's San Jose SaberCats in 2007.

#### 2017

(Calgary) Smith played 11 games including 10 starts - and had 45 tackles including one tackle for loss, one interception, one forced fumble, six knockdowns and three QB pressures. He had a season-high seven tackles as well as a forced fumble against the Eskimos in the Labour Day Classic and had five tackles and an interception in a Week 18 contest against Saskatchewan. He recorded his 500th career tackle in a Week 12 contest in Edmtonon. Smith started both post-season games, registering five tackles, one sack, one knockdown and one punt return for four yards in the Western Final and four tackles including one tackle for loss in the Grey Cup. Smith began the season on the six-game injured list.

#### NOTABLE

- First CFL game: June 26, 2008, vs BC
- First sack: July 3, 2008, at Edmonton
- First interception: Sept. 6, 2010, vs Edmonton

## SMITH BRANDON

## 28 DEFENSIVE BACK INTERNATIONAL

College: Sacramento State HT: 5.10 WT: 188 Born: Aug. 21, 1984 Birthplace: Oakland, CA Calgary: 11th Season CFL: 11th Season

#### CAREER STATISTICS (REGULAR SEASON)

DEFE	NSIVE	TACKL	.ES			INTE	RCEPTIO	ONS			FUMB	FUMBLE RECOVERIES			
YEAR	TEAM	TKL	STT	SK	TFL	INT	YDS	LG	TD	KD	FF	FR	YDS	LG	TD
2008	Cgy.	56	5	2	2	0	0	0	0	6	2	1	0	0	0
2009	Cgy.	0	0	0	0	0	0	0	0	0	0	0	0	0	0
2010	Cgy.	43	0	0	0	4	60	58	1	2	0	0	0	0	0
2011	Cgy.	65	0	0	0	1	2	2	0	6	1	1	0	0	0
2012	Cgy.	48	0	2	1	1	21	21	0	2	0	1	48	48	1
2013	Cgy.	60	1	0	3	0	0	0	0	3	1	1	0	0	0
2014	Cgy.	85	2	1	3	2	26	22	0	1	3	0	0	0	0
2015	Cgy.	57	1	1	0	3	80	48	0	8	0	0	0	0	0
2016	Cgy.	70	1	1	1	0	0	0	0	3	0	0	0	0	0
2017	Cgy.	45	0	0	1	1	0	0	0	6	1	0	0	0	0
OADER	·n	F00	40	-	44	40	400			07	•		40	40	



- Milestone: Played 100th game on July 18, 2015, vs Winnipeg
- Milestone: Recorded 500th career tackle on Sept. 9, 2017, at Edmonton
- Career high: 85 tackles in 2014
- Pick-happy: Had four interceptions in two games in span of five days against Edmonton in 2010
- Honoured: Stamps' nominee for Most Outstanding Defensive Player in 2011
- West Division all-star: 2014
- CFL all-star: 2014
- Playoff standout: Has total of nine tackles in Stamps' Grey Cup wins in 2008 and 2014

#### COLLEGE

Smith led Sacramento State with three interceptions in 2005. He tallied 44 tackles, two sacks and seven pass breakups in just four games with the Hornets in 2004. He attended Sacramento State after transferring from Saint Mary's, which disbanded its football program following the 2003 season.

#### **PERSONAL**

Smith is an active player in the community, attending local events and participating in the Every Yard Counts program. Smith attended Oakland's McClymonds High School where he lettered in football, track and basketball. He was a first-team alleague and all-city defensive back as a senior. Smith works as an accountant during the CFL off-season.



## SMITH QUINN

## **69** OFFENSIVE LINEMAN NATIONAL

College: Concordia HT: 6.02 WT: 304
Born: Sept. 19, 1991 Birthplace: Scarborough, ON
Calgary: 5th Season

CFL: 5th Season

#### GAMES PLAYED THROUGH 2017

Regular season: 40 (2 with Cgy. in 2017, 10 with Cgy. in 2016, 17 with Cgy. in 2015, 11 with Cgy. in 2015, 11 with Cgy. in 2016, 2 with Cgy. in 2015, 1 with Cgy. in 2016, in 2014)

Grey Cup: 2 (with Cgy. in 2014 and 2016)

Grey Cup wins: 1 (with Cgy. in 2014)

#### **ACOUIRED**

Selected in the first round (seventh overall) in the 2014 CFL draft and signed on May 27, 2014.

#### 2017

(Calgary) Smith played two games as reserve offensive lineman. He began the season on the six-game injured list and he was moved to the practice roster for Game 7. He was on the one-game injury list for Games 8 and 17 and on the reserve list for Games 12–16 and 18.

#### **NOTABLE**

- First CFL game: June 28, 2014, vs Montreal
- First tackle: July 12, 2014, at Toronto
- First sack: Sept. 27, 2014, vs BC
- Honoured: CFL's Canadian player of the week after three-sack game at BC on Nov. 7, 2014

#### **COLLEGE**

Smith was a two-way player at Concordia, playing both offensive guard and defensive tackle for the Stingers. During his CIS career, he totalled 68.5 tackles and 13.5 sacks. In 2013, he played seven games and registered 13 tackles, three assisted tackles, one sack and five tackles for loss. In 2012, Smith had 28.5 tackles, seven sacks and one forced fumble in nine games. The 2011 campaign saw Smith register 25.5 tackles, 5.5 sacks and one forced fumble in nine games.



#### PERSONAL

Smith is a talented musician and has sung and played guitar at Calgary nightspots. He played football at Birchmont Park Collegiate Institute in Toronto before his time at Concordia.



Regular season: 18 (18 with Cgy. in 2017)

Playoffs: 1 (1 with Cgy. in 2017) Grey Cup: 1 (with Cgy. in 2017) Grey Cup wins: 0

#### ACQUIRED

Signed as a free agent on May 16, 2017.

#### PRO PATH

Stanzi was selected by the Kansas City Chiefs in the fifth round (135th overall) of the 2011 National Football League draft. After two seasons with the Chiefs, he was released on Aug. 25, 2013, and claimed on waivers by the Jacksonville Jaguars on Aug. 27. 2013. He joined the Houston Texans' practice squad on Dec. 16, 2014, and signed a futures contract with the New York Giants on Jan. 7, 2015. Stanzi joined the Detroit Lions' practice roster on Sept. 8, 2015, and attended a tryout camp with the Cleveland Browns in 2016.

#### 2017

(Calgary) Stanzi dressed for 18 games and saw action in two games. completing four of eight passes for 53 yards with two interceptions. He was also in uniform for both the Western Final and the Grey Cup.

#### **COLLEGE**

Stanzi played 41 games over five seasons (2006-11) at the University of lowa. During his career with the Hawkeyes, he completed 542 of 907 passes for 7,377 yards, 56 touchdowns and 31 interceptions and also scored two rushing touchdowns. Stanzi posted a 26-9 record as lowa's starter. During his senior season, he passed for 3,004 yards and 25 touchdowns with just six interceptions in 13 games.

## STANZI RICKY

## 12 QUARTERBACK INTERNATIONAL

College: Iowa HT: 6.05 WT: 207

Born: Sept. 3, 1987 Birthplace: Plainesville, OH

Calgary: 2nd Season CFL: 2nd Season

#### CAREER STATISTICS (REGULAR SEASON)

<b>PASSING</b>									
YEAR	TEAM	COM	ATT	PCT	YDS	LG	TD	INT	RATING
2017	Cgy.	4	8	50.0	53	28	0	2	31.8
CAREER		4	8	50.0	53	28	0	2	31.8



#### PERSONAL

In 2006, Stanzi's redshirt season at Iowa, the Hawkeyes' starting quarterback was former Stampeder Drew Tate. A graduate of Lake Catholic High School in Mentor, Ohio, Stanzi was the state's Division III offensive player of the year in 2005.



Regular season: 25 (4 with Edm. in 2016, 14 with Wpg. in 2015, 7 with Wpg. in 2014)

Playoffs: 0 Grey Cup: 0 Grey Cup wins: 0

#### **ACQUIRED**

Signed as a free agent on Mar. 19, 2018.

#### PRO PATH

Stoudermire signed with the National Football League's Cincinnati Bengals as an undrafted free agent on Apr. 30, 2013. He was released by the Bengals on Aug. 13, 2013, and added to the Saskatchewan Roughriders' practice roster on Oct. 8, 2013. Stoudermire signed with the Winnipeg Blue Bombers on Apr. 2, 2014. He attended training camp with the NFL's Minnesota Vikings in 2016 and signed with the Edmonton Eskimos on Sept. 13, 2016.

#### NOTABLE

- First CFL game: Aug. 12, 2014, at Toronto
- First punt-return touchdown: Aug. 31, 2014, at Saskatchewan (64 yards)
- First interception:
   Sept. 25, 2015, vs Calgary

#### COLLEGE

Stoudermire played 55 games over five seasons (2008-12) at the University of Minnesota. He was granted a medical redshirt in 2011 after suffering a season-ending injury after four games. Stoudermire set an NCAA FBS record with 3,615 career return yards. He also set a single-season record for the Golden Gophers with 1,083 kickoffreturn yards in 2008. Stoudermire started his collegiate career as a receiver - making 35 receptions for 433 yards and three touchdowns in his first three seasons - before being shifted to defensive back. He had 149 tackles, 8.5 tackles for loss, 11 pass breakups and three interceptions.

### STOUDERMIRE TROY

## 11 DEFENSIVE BACK INTERNATIONAL

College: Minnesota HT: 5.10 WT: 187 Born: July 1, 1990 Birthplace: Dallas, TX

Calgary: 1st Season CFL: 4th Season

#### CAREER STATISTICS (REGULAR SEASON)

RECEIVI	NG					
YEAR	TEAM	REC	YDS	AVG	LG	TD
2014	Wpg.	0	0	0.0	0	0
2015	Wpg.	8	40	5.0	11	0
2016	Edm.	1	6	6.0	6	0
CAREER		9	46	5.1	11	0

<b>PUNT RI</b>	TURNS					
YEAR	TEAM	REC	YDS	AVG	LG	TD
2014	Wpg.	38	474	12.5	65	1
2015	Wpg.	67	677	10.1	78	1
2016	Edm.	17	178	10.5	33	0
CAREER		122	1,329	10.9	78	2

KICKOFF	RETURNS					
YEAR	TEAM	REC	YDS	AVG	LG	TD
2014	Wpg.	28	689	24.6	51	0
2015	Wpg.	47	963	20.5	41	0
2016	Edm.	9	167	18.6	31	0
CAREER		84	1,819	21.7	51	0



#### PERSONAL

Stoudermire rushed for 1,153 yards and 10 touchdowns in 2007 as a senior at Skyline High School. In 2006, he attended Seagoville High School and led all 4A schools in the Dallas Metroplex area with 2,135 rushing yards.



Regular season: 49 (10 with Cgy. in 2017, 16 with Cgy. in 2016, 15 with Cgy. in 2015, 8 with Cgy. in 2014) Playoffs: 5 (1 with Cgy. in 2017, 1 with Cgy. in 2016, 2 with Cgy. in 2015, 1 with Cgy. in 2015, 1 with Cgy. in 2011)

Grey Cup: 3 (with Cgy. in 2014, 2016 and 2017)

Grey Cup wins: 1 (with Cgy. in 2014)

#### **ACOUIRED**

Selected in the third round (24th overall) of the 2014 CFL draft and signed on May 29, 2014.

#### 2017

(Calgary) Thibault played 10 games and had four defensive tackles and six special-teams tackles. He recorded one defensive tackle and one special-teams tackle in the Western Final and had one special-teams tackle in the Grey Cup. Thibault was placed on the one-game injured list before Game 3 and moved to the six-game injured list before Game 4. He was on the one-game injury list for Game 12 and on the reserve list for Game 16.

#### NOTABLE

- First CFL game: Aug. 9, 2014, vs Ottawa
- First special-teams tackle:
   Aug. 9, 2014, vs Ottawa
- Career high: Three special-teams tackles on Sept. 18, 2015, vs BC
- First touchdown:
   July 18, 2015, vs Winnipeg (blocked punt recovery and return)
- Team leader:
   Led Stamps with 13 special-teams tackles in 2015

### THIBAULT ADAM

## 2 DEFENSIVE BACK NATIONAL

College: Laval HT: 6.00 WT: 200

Born: Mar. 26, 1990 Birthplace: Quebec City, QC

Calgary: 5th Season CFL: 5th Season

#### CAREER STATISTICS (REGULAR SEASON)

DEFENSIVE		TACKI	LES		INTE	INTERCEPTIONS					FUMBLE RECOVERIES					
YEAR	TEAM	TKL	STT	SK	TFL	INT	YDS	LG	TD	KD	FF	FR	YDS	LG	TD	
2014	Cgy.	0	5	0	0	0	0	0	0	0	0	0	0	0	0	
2015	Cgy.	0	13	0	0	0	0	0	0	0	0	1	10	10	1	
2016	Cgy.	0	19	0	0	0	0	0	0	0	0	1	0	0	0	
2017	Cgy.	4	6	0	0	0	0	0	0	0	0	0	0	0	0	
CARF	R	4	43	0	0	0	0	0	0	0	0	2	10	10	1	



#### COLLEGE

Thibault registered 21 tackles, one sack and two forced fumbles while helping Laval go 8-0 in 2013 en route to a Vanier Cup victory. He switched to defensive back for the 2013 season after spending his first three years as a receiver. He made Vanier Cup appearances in all four seasons, winning three titles.

#### PERSONAL

In the 2014 CFL combine, Thibault had the top 40-yard dash time (4.454 seconds) and also finished first in the agility drills and the shuttle. He earned an invitation to the 2014 National Football League Super Regional Combine. His sister Genevieve has represented Canada in track, rugby and bobsleigh.



Regular season: 18 (18 with Cgy. in 2017)

Playoffs: 1 (1 with Cgy. in 2017) Grey Cup: 1 (with Cgy. in 2017) Grey Cup wins: 0

#### **ACQUIRED**

Signed as a free agent on May 28, 2017.

#### PRO PATH

Thurman attended rookie camp with the National Football League's San Francisco 49ers in 2017.

#### 2017

(Calgary) Thurman played all 18 regular-season games including 12 starts at outside linebacker and had 52 defensive tackles including one tackle for loss, 13 special-teams tackles, one sack, two interceptions, two forced fumbles, one fumble recovery, one knockdown and five quarterback pressures. He had a season-high seven defensive tackles and his first career interception in a Week 7 game against Toronto. Thurman started both post-season games, recording six tackles in the Western Final and seven defensive tackles including one tackle for loss, one special-teams tackles, one sack, one quarterback pressure and two knockdowns in the Grey Cup.

#### NOTABLE

- First CFL game:
  - Oct. 13, 2017, at Hamilton
- First CFL interception: Aug. 3, 2017, at Toronto
- · First CFL sack: Aug. 18, 2017, at BC

#### COLLEGE

Thurman played 48 games over four seasons (2013-16) at Indiana State. Thurman finished his career with the Sycamores as the school's 11th all-time leader in total tackles with 340. He had 28 tackles for loss, five interceptions, seven forced fumbles and five fumble recoveries.

## THURMAN JAMEER

## 56 LINEBACKER INTERNATIONAL

College: Indiana State HT: 6.00 WT: 230 Born: Jan. 20, 1995 Birthplace: Chicago, IL Calgary: 2nd Season CFL: 2nd Season

#### CAREER STATISTICS (REGULAR SEASON)

DEFE	TACK	LES			INTE	RCEPTIC	ONS			FUME	BLE REC	OVERIE	s		
YEAR	TEAM	TKL	STT	SK	TFL	INT	YDS	LG	TD	KD	FF	FR	YDS	LG	TD
2017	Cgy.	52	13	1	1	2	45	28	0	1	2	1	10	10	0
CARE	R	52	13	1	1	2	45	28	0	1	2	1	10	10	0



#### PERSONAL

Thurman competed in football and wrestling at Proviso West High School in Hillside, III. He grew up in Bellwood III



Regular season: 87 (4 with Cgy. in 2017, 9 with Cgy. in 2016, 18 with Cgy. in 2015, 14 with Cgy. in 2014, 13 with Cgy. in 2013, 11 with Cgy. in 2012, 18 with Cgy. in 2011)

Playoffs: 8 (1 with Cgy. in 2016, 2 with Cgy. in 2015, 1 with Cgy. in 2014, 1 with Cgy. in 2014, 1 with Cgy. in 2012, 1 with Cgy. in 2011)

Grey Cup: 3 (with Cgy. in 2012, 2014 and 2016)

Grey Cup wins: 1 (with Cgy. in 2014)

#### ACQUIRED

Selected in the second round (ninth overall) of the 2011 CFL draft and signed on May 20, 2011.

#### 2017

(Calgary) Turner played four games, including three starts, and had five tackles, one sack, two QB pressures and one knockdown. He made his season debut in Week 9 against BC and recorded a pair of tackles and a sack. Turner finished the season on the six-game injury list.

#### **NOTABLE**

- First CFL game:
- July 1, 2011, vs Toronto
- First sack:
  - Oct. 30, 2011, at Montreal
- Honoured: Stamps' nominee for Most Outstanding Canadian in 2015
- Playoff standout: Had five tackles in Stamps' 2014 Grey Cup win over Hamilton

#### COLLEGE

Turner played nine games for Bishop's during the 2010 season and recorded 19 solo tackles and 17 assisted tackles. He also had five tackles for loss and 1.5 sacks along with three pass breakups and one forced fumble. In 2009, he led Bishop's with 6.5 tackles for loss, recorded a sack and a forced fumble and returned an interception 39 yards for a touchdown.

## TURNER JUNIOR

## **7** DEFENSIVE LINEMAN NATIONAL

College: Bishop's HT: 6.03 WT: 266 Born: Sept. 2, 1988 Birthplace: Toronto, ON

Calgary: 8th Season CFL: 8th Season

#### CAREER STATISTICS (REGULAR SEASON)

DEFENSIVE		TACKLES					RCEPTIC	ONS			FUMBLE RECOVERIES					
YEAR	TEAM	TKL	STT	SK	TFL	INT	YDS	LG	TD	KD	FF	FR	YDS	LG	TD	
2011	Cgy.	27	2	2	0	0	0	0	0	0	1	0	0	0	0	
2012	Cgy.	11	0	1	0	0	0	0	0	0	0	0	0	0	0	
2013	Cgy.	20	0	1	0	0	0	0	0	0	0	0	0	0	0	
2014	Cgy.	33	1	3	3	0	0	0	0	2	0	1	0	0	0	
2015	Cgy.	32	0	3	5	0	0	0	0	4	0	1	46	46	0	
2016	Cgy.	14	0	2	2	0	0	0	0	1	0	0	0	0	0	
2017	Cgy.	5	0	1	0	0	0	0	0	1	0	0	0	0	0	
CAREE	R	142	3	13	10	0	0	0	0	8	1	2	46	46	0	



#### PERSONAL

Turner is an active participant in PinkPower, the Stamps' program to raise funds for the battle against women's cancers. His cousin Steven Turner was a teammate at Bishop's and was drafted by the Toronto Argonauts in 2010.



#### **ACOUIRED**

Signed as a free agent on May 22, 2017.

#### PRO PATH

Vaughters originally signed with the Stampeders on July 25, 2016, and was on the club's practice roster until Aug. 10, 2016. He signed with the National Football League's Green Bay Packers as an undrafted free agent on May 8, 2015, and he spent time on the club's practice roster. He signed with the New England Patriots on Jan. 21, 2016, and was released on May 2, 2016.

#### 2017

(Calgary) Vaughters played 17 games (eight starts) and recorded 26 defensive tackles including three tackles for loss, six quarterback sacks, 15 QB pressures, six special-teams tackles, two knockdowns and a blocked convert. He had a two-sack game against Saskatchewan in Week 5. Vaughters dressed for both post-season games, recording one special-teams tackle and one quarterback pressure in the Western Final and one special-teams tackle and one kickoff return for 12 yards in the Grey Cup.

#### COLLEGE

Vaughters played linebacker for four seasons at Stanford (2011-14), appearing in 54 games and making 18 starts. He recorded 124 total tackles for the Cardinal, including 21.5 tackles for loss, as well as 12.5 sacks, three forced fumbles and two fumble recoveries. As a senior in 2014, Vaughters had 50 tackles and 6.5 sacks including two-sack games against Utah and Maryland.

#### PERSONAL

Vaughters starred in football and track at Tucker High School in Tucker, Ga., and helped the Tigers win a regional football championship during his senior season. He also excelled in academics as he was on the honour roll and was a two-time Georgia Merit Scholar.

## **VAUGHTERS** JAMES


## 98 DEFENSIVE LINEMAN INTERNATIONAL

College: Stanford HT: 6.02 WT: 250 Born: June 27, 1993 Birthplace: Chicago, IL

Calgary: 3rd Season CFL: 3rd Season

#### CAREER STATISTICS (REGULAR SEASON)

DEFE	NSIVE	TACKLES					RCEPTIC	ONS			FUMBLE RECOVERIES					
YEAR	TEAM	TKL	STT	SK	TFL	INT	YDS	LG	TD	KD	FF	FR	YDS	LG	TD	
2017	Cgy.	26	6	6	3	0	0	0	0	2	0	0	0	0	0	
CAREE	R	26	6	6	3	0	0	0	0	2	0	0	0	0	0	





Regular season: 97 (18 with Cgy. in 2017, 18 with Cgy. in 2016, 18 with Cgy. in 2014, 12 with Cgy. in 2013, 13 with Cgy. in 2014)

Playoffs: 6 (1 with Cgy. in 2017, 1 with Cgy. in 2016, 2 with Cgy. in 2015, 1 with Cgy. in 2014, 1 with Cgy. in 2013)

Grey Cup: 3 (with Cgy. in 2014, 2016 and 2017)

Grey Cup wins: 1 (with Cgy. in 2014)

#### ACQUIRED

Signed as a free agent on June 10, 2012.

#### PRO PATH

Wall was selected in the sixth round (196th overall) by the Dallas Cowboys in the 2010 National Football League draft. After attending training camp with Dallas, he played for the Houston Texans and the Philadelphia Eagles during the 2010 season. He signed with the Arena Football League's Georgia Force on Feb. 2, 2012.

#### 2017

(Calgary) Wall started 18 all regularseason games and had 55 tackles, a forced fumble, a fumble recovery, two interceptions and five knockdowns. He had an interception and a forced fumble in a Week 1 game in Ottawa. Wall started both post-season games, recording one tackle in the Western Final and two tackles including one tackle for loss as well as one quarterback pressure in the Grey Cup.

#### NOTABLE

- First CFL game: July 12, 2012, at Montreal
- First sack:
  - Sept. 3, 2012, vs Edmonton
- · Career high:
- Ten tackles on Sept. 18, 2015, vs BC
- First interception:
   Aug. 17, 2013, at BC
- First pick-six:
- Oct. 24, 2014, vs Saskatchewan

### WALL JAMAR

## 29 DEFENSIVE BACK INTERNATIONAL

College: Texas Tech HT: 5.10 WT: 195
Born: Jan. 10, 1988 Birthplace: Lubbock, TX
Calgary: 7th Season
CFL: 7th Season

#### CAREER STATISTICS (REGULAR SEASON)

DEFE	TACKL	.ES			INTER	RCEPTIC	INS			FUMBLE RECOVERIES					
YEAR	TEAM	TKL	STT	SK	TFL	INT	YDS	LG	TD	KD	FF	FR	YDS	LG	TD
2012	Cgy.	34	1	2	1	0	0	0	0	3	0	0	0	0	0
2013	Cgy.	41	0	0	0	4	2	2	0	2	0	2	19	19	1
2014	Cgy.	64	2	0	1	6	130	50	1	5	0	0	0	0	0
2015	Cgy.	72	2	0	1	2	39	29	1	10	0	1	0	0	0
2016	Cgy.	47	0	0	2	4	118	60	1	17	3	0	0	0	0
2017	Cgy.	55	0	0	0	2	0	0	0	5	1	1	0	0	0
CAREE	R	313	5	2	5	18	289	60	3	42	4	4	19	19	1



Leader:

Tops on Stamps and shared league lead with six interceptions in 2014

- West Division all-star: 2014, 2016
- CFL all-star: 2014, 2016

#### COLLEGE

Wall played four seasons at Texas Tech and was a starter for three years. Over the course of his Red Raiders career, he recorded 185 tackles and nine interceptions. He was named the defensive MVP of the Alamo Bowl in 2009, his senior season, after recording six tackles and an interception against Michigan State. He was second-team all-Big 12 Conference in 2007 after leading the team with five interceptions.

#### **PERSONAL**

Wall was a running back, defensive back and punter for Plainview High School and rushed for 2,735 yards and 42 touchdowns during his senior season.



Regular season: 46 (17 with Cgy. in 2017, 13 with Cgy. in 2016, 16 with Cgy. in 2015)

Playoffs: 3 (1 with Cgy. in 2017, 2 with Cgy. in 2015)

Grey Cup: 2 (with Cgy. in 2016 and 2017)

Grey Cup wins: 0

#### **ACQUIRED**

Signed on Feb. 18, 2015. Wiggan was selected in the fourth round (34th overall) of the 2014 CFL draft and originally signed with the Stampeders on May 27, 2014.

#### 2017

(Calgary) Wiggan played 17 games and made 11 starts. He had 20 tackles including two tackles for loss, one special-teams tackle, two sacks and five QB pressures. Wiggan played offensive line at the end of the game in Week 2 due to injuries. He was on the one-game injury list for Game 17. He started both post-season games and had one tackle in the Western Final and one tackle and one quarterback pressure in the Grev Cup.

#### NOTABLE

- First CFL game:
  - June 26, 2015, vs Hamilton
- · First tackle:
- July 18, 2015, vs Winnipeg
- First sack:
  - Aug. 22, 2015, at Saskatchewan

#### **COLLEGE**

With Queen's in 2014, Wiggan made 36 total tackles and led the Gaels with 5.5 sacks. He led Ontario University Athletics with four fumble recoveries and also had 12 tackles for loss and one forced fumble. Wiggan was named a second-team OUA all-star. In 2013, he recorded 28 total tackles along with three pass breakups, 5.5 sacks and two forced fumbles and was named a first-team all-star for a second consecutive season. He was chosen to play in the 2013 East-West

## WIGGAN DEREK

## 97 DEFENSIVE LINEMAN NATIONAL

College: Queen's HT: 6.01 WT: 295 Born: July 27, 1992 Birthplace: Toronto, ON

Calgary: 4th Season CFL: 4th Season

#### CAREER STATISTICS (REGULAR SEASON)

DEFE	NSIVE	TACKI	.ES			INTE	RCEPTIC	ONS			FUME	BLE REC	OVERIE	s	
YEAR	TEAM	TKL	STT	SK	TFL	INT	YDS	LG	TD	KD	FF	FR	YDS	3 LG	TD
2015	Cgy.	13	3	3	1	0	0	0	0	0	1	0	0	0	0
2016	Cgy.	12	0	2	1	0	0	0	0	1	0	0	0	0	0
2017	Cgy.	20	1	2	2	0	0	0	0	0	0	0	0	0	0
CAREE	R	45	4	7	4	0	0	0	0	1	1	0	0	0	0



Bowl. In 2012, Wiggan led the Gaels with six sacks and also recorded 30.5 tackles including 6.5 tackles for loss.

#### PERSONAL

Wiggan attended high school at St. Michael's College in Toronto and was part of the school's city championship team in 2008. He was a history major at Queen's.



Regular season: 5 (with Cgy. in 2017)

Playoffs: 0 Grey Cup: 0 Grey Cup wins: 0

#### **ACQUIRED**

Signed as a free agent on May 16, 2017.

#### PRO PATH

Williams was signed as an undrafted free agent by the National Football League's New York Jets on Aug. 3, 2016. He was released on Aug. 28, 2016. He also attended rookie minicamp with the New York Giants in 2016.

#### 2017

(Calgary) Williams played five games (one start) and had 21 carries for 187 yards and one touchdown and 15 kickoff returns for 312 yards. He also had five catches for 88 yards and one punt block. Williams was named the CFL's player of the week for Week 15 after rushing for 156 yards and three touchdowns against the Montreal Alouettes in his first career start.

#### **NOTABLE**

- First CFL game: June 29, 2017, vs Ottawa
- First touchdown: Sept. 29, 2017, vs Montreal
- Honoured: A CFL player of the week for Week 15 of the 2017 season

#### COLLEGE

Williams was a second-team all-Pennsylvania State Athletic Conference all-star in both of his seasons (2014 and 2015) at Kutztown. In 2015, he rushed for 817 yards and 13 touchdowns while adding five catches for 68 yards and a major. His 98-yard run in an Oct. 24 game against East Stroudsburg set a school

## WILLIAMS TERRY

## 38 RUNNING BACK INTERNATIONAL

College: Kutztown HT: 5.09 WT: 201

Born: Mar. 11, 1992 Birthplace: Morristown, NJ

Calgary: 2nd Season CFL: 2nd Season

#### CAREER STATISTICS (REGULAR SEASON)

<b>RUSHING</b>						
YEAR	TEAM	REC	YDS	AVG	LG	TD
2017	Cgy.	21	187	8.9	45	3
CAREER		21	187	8.9	45	3

RECEIVING													
YEAR	TEAM	REC	YDS	AVG	LG	TD							
2017	Cgy.	5	88	17.6	37	0							
CAREER		5	88	17.6	37	0							



record for longest rushing touchdown. In 2014, he rushed for 725 yards and nine touchdowns. Prior to attending Kutztown, Williams played two seasons at Phoenix College, a junior college in Arizona.

#### **PERSONAL**

Williams is an alumnus of Cosby High School in Midlothian, Va.



## WILLIAMS UCAMBRE

## 61 OFFENSIVE LINEMAN INTERNATIONAL

College: South Alabama HT: 6.03 WT: 298 Born: Aug. 1, 1992 Birthplace: Phenix City, AL

Calgary: 3rd Season CFL: 3rd Season

### GAMES PLAYED THROUGH 2017

Regular season: 21 (18 with Cgy. in 2017, 3 with Cgy. in 2016)

Playoffs: 1 (with Cgy. in 2017) Grey Cup: 2 (with Cgy. in 2016 and

Grey Cup wins: 0

#### **ACQUIRED**

Signed as a free agent on May 12, 2016.

(Calgary) Williams started 18 games at centre. He was the Stamps' nominee for Most Outstanding Offensive Lineman and was named a West Divison all-star. He also started the Western Final and the Grev Cup.

#### **NOTABLE**

- · First CFL start:
  - July 29, 2016, vs BC
- · Honoured: Stamps' nominee for Most Outstanding Offensive Lineman in 2017
- West Division all-star: 2017

#### **COLLEGE**

Williams played four seasons at South Alabama and made 28 starts over his final three seasons (2012-14) with the Jaguars. He was second-team all-Sun Belt Conference as a junior in 2013.

#### PERSONAL

His full name is Ucambre Jakieron Thembiance Williams. He was a captain for the football and basketball teams for Central High School in Phenix City, Ala.





## WILSON SPENCER

## 50 OFFENSIVE LINEMAN NATIONAL

Junior: Calgary Colts HT: 6.07 WT: 336
Born: April 7, 1988 Birthplace: Toronto, ON
Calgary: 8th Season
CFL: 8th Season

#### GAMES PLAYED THROUGH 2017

Regular season: 91 (12 with Cgy. in 2017, 18 with Cgy. in 2016, 18 with Cgy. in 2016, 18 with Cgy. in 2014, 12 with Cgy. in 2013, 10 with Cgy. in 2012, 3 with Cgy. in 2011)

Playoffs: 7 (1 with Cgy. in 2017, 1 with Cgy. in 2016, 2 with Cgy. in 2015, 1 with Cgy. in 2014, 1 with Cgy. in 2013, 1 with Cgy. in 2011)

Grey Cup: 3 (with Cgy. in 2014, 2016 and 2017)

Grey Cup wins: 1 (with Cgy. in 2014)

#### **ACQUIRED**

Signed as a free agent on May 18, 2011.

#### 2017

(Calgary) Wilson played 12 games and started 11 – eight at left tackle, two at left guard and one at right tackle. He caught a two-point convert on July 29 against Hamilton for his first career catch. Wilson also dressed for both the Western Final and the Grey Cup. He was placed on the six-game injury list prior to Game 10.

#### **NOTABLE**

- · First CFL game:
- Oct. 21, 2011, vs Saskatchewan
   First start:
- Aug. 9, 2012, at Hamilton
- First catch:
- vs Hamilton
   Honoured:
  Stamps' nominee for Most

Two-point convert on July 29, 2017,

- Outstanding Offensive Lineman in 2015
   Honoured:
  Stamps' nominee for the Jake
- Gaudaur Veterans' Award in 2016
   West Division all-star:
  2015, 2016
- CFL all-star: 2015, 2016



#### **JUNIOR**

Wilson spent three seasons with the Calgary Colts of the Prairie Football Conference and was named to the PFC's all-star team for three straight seasons. He was named the Colts' most valuable lineman on three occasions and in 2009 was named the team's MVP. Prior to his time with the Colts, Wilson played for the Okanagan Sun junior football team.

#### PERSONAL

Wilson is the Stamps' player rep for the CUPS organization and also works with the Heart and Stroke Foundation and the Jump Rope for Heart program. He is an alumnus of Calgary's Henry Wise Wood High School.

# FREE STAMPS STAMPS APP MOBILE APP

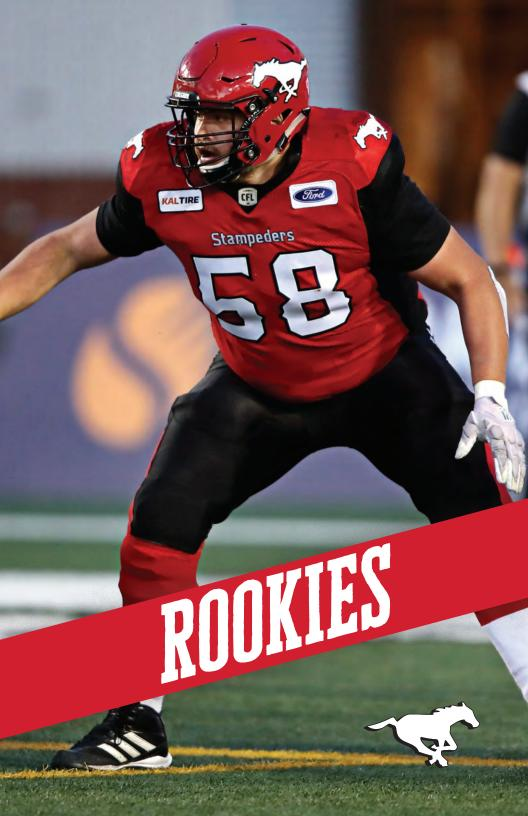


Real-time news, video, scores, stats, standings, highlights and much more – anytime, anywhere!











## BRIHM JR. LARRY

## 17 QUARTERBACK INTERNATIONAL

College: Bethune-Cookman HT: 5.11 WT: 209 Born: Oct. 22, 1993 Birthplace: Boynton Beach, FL

CFL·1 | STAMPS·1

#### **ACOUIRED**

Signed as a free agent on May 22, 2018.

#### COLLEGE

Brihm played 41 games over four seasons (2014-17) at Bethune-Cookman. He earned third-team all-Mid-Eastern Athletic Conference honours following his senior season after throwing for 2,210 yards and 12 touchdowns and adding six rushing majors. During his career with the Wildcats, he completed 387 of 647 passes with 31 touchdowns and 11 interceptions. Brihm added 736 rushing yards and 15 touchdowns.

#### **PERSONAL**

In high school, Brihm threw for more than 2,500 yards during his senior season at Village Academy in Delray Beach, Fla.



### **BUTLER** DEVIN

## 35 DEFENSIVE BACK

College: Syracuse HT: 6.00 WT: 189 Born: Apr. 7, 1995 Birthplace: Washington, DC

CFL·1 | STAMPS·1

#### ACOUIRED

Signed as a free agent on May 9, 2018.

#### COLLEGE

Butler played his senior season at Syracuse in 2017 and recorded 20 tackles including two tackles for a loss, one sack and two pass breakups in 12 games. He played his first three seasons at Notre Dame and appeared in 37 games for the Fighting Irish, collecting 39 tackles, one interception and seven pass breakups.

#### PERSONAL

Butler played receiver and defensive back and also returned kicks at Gonzaga College High School in Washington, D.C. He played for the U.S. team in the 2013 International Bowl.



# HAYES GUMP

# 47 DEFENSIVE BACK INTERNATIONAL

College: Arizona State HT: 5.09 WT: 186 Born: July 18, 1992 Birthplace: Richmond, VA

### CFL·1 | STAMPS·1

### **ACOUIRED**

Signed as a free agent on May 9, 2018.

### PRO PATH

Hayes signed with the National Football League's Arizona Cardinals as an undrafted free agent on May 2, 2017. He attended training camp and was released on Sept. 2, 2017.

### COLLEGE

Hayes played 25 games over two seasons (2015-16) at Arizona State. He played as a running back in his junior season and had 16 carries for 57 yards and 11 catches for 44 yards. He made the switch to defensive back for his senior year and had 42 tackles including three tackles for loss, three interceptions and six pass breakups. Hayes also returned 11 kickoffs for 202 yards and 17 punts for 124 yards. Prior to Arizona State, he played at the junior college level for Lackawanna College in Scranton, Pa.

### **PERSONAL**

His full name is De'Chavon Rashard Hayes. He is an alumnus of Varina High School in Richmond, Va.



# JACKSON DON

# 25 RUNNING BACK

College: Nevada HT: 5.10 WT: 202

Born: Sept. 7, 1993 Birthplace: Sacramento, CA

CFL·1 | STAMPS·1

### **ACOUIRED**

Signed as a free agent on May 11, 2018.

### PRO PATH

Jackson signed with the National Football League's Green Bay Packers as an undrafted free agent on May 6, 2016. He was released by the Packers on July 25, 2016, and later joined the team's practice squad. He made his NFL debut with Green Bay later that year, appearing in a total of three games. Jackson was placed on injured reserve on Nov. 16, 2016. He re-signed with the Packers on Mar. 8, 2017, and was released on May 1, 2017.

### **COLLEGE**

Jackson played three seasons (2013-15) at Nevada after transferring from lowa Western Community College. He had 2,318 rushing yards and 19 touchdowns on 520 carries as well as 23 catches for 269 yards and two majors in his career at Nevada.

### PERSONAL

Jackson majored in communications at Nevada. He attended Laguna Creek High School in Elk Grove, Calif.



# KASITATI NILA

# 62 OFFENSIVE LINEMAN INTERNATIONAL

College: Oklahoma HT: 6.04 WT: 331 Born: Apr. 25, 1993 Birthplace: Euless, TX

CFL·1 | STAMPS·1

### **ACOUIRED**

Signed as a free agent on May 10, 2018.

### PRO PATH

Kasitati signed with the National Football League's Washington Redskins as an undrafted free agent on May 16, 2016, and was released at the conclusion of training camp on Sept. 3, 2016. He then joined the practice squad of the Jacksonville Jaguars on Dec. 14, 2016. He signed a reserves/futures contract with the Jaguars on Jan. 2, 2017, and was released on Sept. 3, 2017.

### **COLLEGE**

Kasitati made 25 starts in 42 games over four seasons (2012-15) at Oklahoma. He redshirted in 2011. As a senior in 2015, he started all 13 games at right guard for the Sooners and was named first-team all-Big 12. That season, Kasitati helped Oklahoma finish first in the conference in both scoring offence and rushing touchdowns.

### PERSONAL

Kasitati attended Trinity High School in Euless, Tex. He was named to the preseason watch list for the Polynesian College Football Player of the Year Award heading into his senior season.



# KLUKAS MICHAEL

81 RECEIVER

College: Calgary HT: 6.00 WT: 186 Born: May 2, 1994 Birthplace: Calgary, AB

CFL·1 | STAMPS·1

### ACOUIRED

Signed as a free agent on Dec. 7, 2017.

### **COLLEGE**

Klukas made 46 catches for 739 yards in eight games with the University of Calgary in 2017 and shared the team lead with seven receiving touchdowns. He had four 100-yard games including a season-high 129 yards and two touchdowns in a Sept. 16 contest against Manitoba. Over five seasons (2013-17) with the Dinos he had 82 receptions for 1,253 yards. Klukas also saw special-teams action with the Dinos and in 2015 he returned a punt 110 yards for a touchdown against UBC.

### **PERSONAL**

Klukas is an alumnus of Calgary's St. Mary's High School where he also competed in basketball, hockey and track.



# LAWRENCE JUSTIN

# **68** OFFENSIVE LINEMAN NATIONAL

College: Alberta HT: 6.00 WT: 310 Born: Mar. 14, 1996 Birthplace: Edmonton, AB

### CFL·1 | STAMPS·1

### **ACOUIRED**

Selected in the fifth round (39th overall) of the 2018 CFL draft and signed on May 14, 2018.

### COLLEGE

Lawrence played four years (2014-17) at Alberta. In 2017, he was a first-team all-Canadian and blocked for a Canada West-leading attack that compiled 1,769 rushing yards. Lawrence was a second-team all-star at centre in 2016 and a first-team all-star at guard in 2015.

### PERSONAL

Lawrence attended Spruce Grove Composite High School before enrolling at the University of Alberta.



# METCHIE ROYCE

# 16 DEFENSIVE BACK

College: Guelph HT: 5.11 WT: 215 Born: Sept. 11, 1996 Birthplace: Lagos, NG

CFL·1 | STAMPS·1

### **ACOUIRED**

Selected in the third round (25th overall) of the 2018 CFL draft and signed on May 14, 2018.

### **COLLEGE**

Metchie played 28 games over four seasons (2014-17) at Guelph and recorded 108 tackles including six tackles for loss, one sack, two interceptions, one fumble recovery, one forced fumble and nine pass breakups. In 2017, he was second on the Gryphons with 50 tackles.

### **PERSONAL**

Metchie was born in Nigeria and grew up in Brampton, Ont., where he graduated from St. Edmund Campion School. He also played for the Ontario Varsity Football League's Brampton Bulldogs.



# MEZZALIRA ERIC

# LINEBACKER

College: McMaster HT: 6.00 WT: 215 Born: Mar. 10, 1994 Birthplace: Hamilton, ON

CFL · 1 | STAMPS · 1

### **ACOUIRED**

Selected in the second round (17th overall) of the 2018 CFL draft and signed on May 14, 2018.

### **COLLEGE**

Mezzalira played 28 games over four seasons (2014-17) at McMaster and accumulated 95.5 total tackles including 8.5 tackles for loss, two sacks, three fumble recoveries, one forced fumble and two pass breakups. In 2017, he led the Marauders with 43 tackles and had five tackles for loss.

### **PERSONAL**

Mezzalira starred at Cardinal Newman Secondary School in Stoney Creek, Ont.



# MORRIS ROMAR

# **RUNNING BACK**

College: North Carolina HT: 5.10 WT: 190 Born: Oct. 21, 1992 Birthplace: Salisbury, NC

CFL · 1 | STAMPS · 1

### ACOUIRED

Signed as a free agent on May 11, 2018.

### PRO PATH

Morris signed with the National Football League's New York Jets as an undrafted free agent on May 24, 2016, and was placed on the injured reserve list on Aug. 31, 2016. He was released on Sept. 3, 2017.

### **COLLEGE**

Morris made 13 starts in 50 career games over four seasons (2012-15) at North Carolina, rushing for 1,024 yards and 12 touchdowns on 213 carries. He also made 54 receptions for 499 yards and two touchdowns, returned 27 kickoffs for 597 yards and ran back two punts for 11 yards.

### PERSONAL

Morris rushed for 1,780 yards and 30 touchdowns and caught 20 passes for 258 yards as a senior at Salisbury High School. He won back-to-back state 2AA titles and helped lead Salisbury to its first state title in 53 years. He also competed on the basketball and track and field teams and was state champion in the 100- and 200-metre dashes. He also ran track in college.



# ORIMOLADE FOLARIN

# 90 DEFENSIVE LINEMAN INTERNATIONAL

College: Dartmouth HT: 5.10 WT: 234

Born: Nov. 23, 1995 Birthplace: Washington, DC

### CFL·1 | STAMPS·1

### **ACOUIRED**

Signed as a free agent on May 11, 2018.

### PRO PATH

Orimolade signed with the National Football League's Los Angeles Rams as an undrafted free agent on May 2, 2017. He attended training camp with the Rams and was waived on Sept. 2, 2017.

### **COLLEGE**

Orimolade played 39 games at linebacker over four seasons (2013-16) at Dartmouth. He recorded 143 total tackles including 35 tackles for loss and also accumulated 23.5 sacks. 10 forced fumbles and eight pass breakups. The career sack total was second highest in Big Green history. He was the Ivy League's defensive player of the year in 2016 and was a finalist for the Buck Buchanan Award as the best defensive player in Division I after recording 83 tackles including 14.5 tackles for loss, nine sacks, five forced fumbles and three pass breakups.

### PERSONAL

Orimolade was a senior captain at James Hubert Blake High School in Silver Spring, Md., playing on both the offensive and defensive lines. His full name is Adefolarin Adebayo Orimolade.



# ROBERSON TRE

# 31 DEFENSIVE BACK

College: Illinois State HT: 6.00 WT: 189
Born: Oct. 22, 1992 Birthplace: Indianapolis, IN

CFL·1 | STAMPS·1

### ACOUIRED

Signed as a free agent on May 9, 2018.

### PRO PATH

Roberson signed with the National Football League's Minnesota Vikings as an undrafted free agent on May 9, 2016. He attended training camp and was released on Sept. 3, 2016, later joining the Vikings' practice squad. He was released by Minnesota on Sept. 2, 2017.

### COLLEGE

Roberson played quarterback in college including two seasons (2014-15) at Illinois State. He established school records for career rushing yards (1,806) and touchdowns (22) by a quarterback. He threw for 5,446 career yards for the Redbirds and had 48 touchdown passes. He started his collegiate career at Indiana and was the first quarterback in school history to start as a true freshman. In 23 career games for the Hoosiers, he passed for 2,433 yards and 20 touchdowns and rushed for 982 yards and 10 scores.

### PERSONAL

Roberson starred at Lawrence Central High School and was named Indiana's Mr. Football in 2010 after throwing for 2,611 yards and 24 touchdowns and rushing for 1,992 yards and 21 scores. He is the grandson of Canadian Football Hall of Fame member Larry Highbaugh, who played 13 seasons in the CFL including 12 for the Edmonton Eskimos.



# SCEVIOUR RYAN

# 🗖 🖸 OFFENSIVE LINEMAN

College: Calgary HT: 6.04 WT: 320 Born: June 29, 1995 Birthplace: Calgary, AB

### CFL·1 | STAMPS·1

### **ACOUIRED**

Selected in the first round (eighth overall) of the 2018 CFL draft and signed on May 14, 2018.

### **COLLEGE**

Sceviour played four seasons at the University of Calgary (2014-17) and dressed for 43 games in his career. He was named a second-team all-Canadian in 2016 and 2017 and helped the Dinos' offence rush for 1,275 yards in 2017, good for the second-best total in Canada West.

### **PERSONAL**

Sceviour is an alumnus of Calgary's Bowness High School. His 22 reps on the bench press at the 2018 CFL draft combine tied for third among all players.



# SINDANI RICHARD

**RECEIVER** 

College: Calgary HT: 6.02 WT: 204 Born: June 23, 1995 Birthplace: Regina, SK

CFL·1 | STAMPS·1

### **ACQUIRED**

Signed on Feb. 9, 2018. He was selected in the eighth round (70th overall) of the 2017 draft and originally signed on May 16, 2017.

### 2017

Sindani attended training camp with the Stampeders before joining the University of Calgary Dinos. In two pre-season contests for the Stamps, he had two catches for 34 yards and one touchdown

### JUNIOR/COLLEGE

Sindani played a total of nine regularseason and playoff games for the University of Calgary in 2017 and he had 31 catches for 408 yards and two touchdowns. One of the scores came in the Dinos' Canada West final win over UBC. Prior to joining the Dinos, Sindani played one season for the Calgary Colts juniors and in eight games he made 31 catches for 414 yards and two touchdowns. He added seven catches for 73 yards in two playoff contests. He previously played three seasons (2013-15) at the University of Regina and accumulated 33 catches for 467 yards and three touchdowns in 20 games.

### PERSONAL

Sindani played his high-school football at Campbell Collegiate in Regina, earning league all-star honours in his senior season. He played for Saskatchewan at the 2012 Football Canada Cup.





# GEAR UP

2018 SIDELINE GEAR AVAILABLE NOW

CALGARY



### STAMPS STORE HOURS

Monday - Friday	. 8:30 a.m 5 p.m.
Saturday	10 a.m 3 p.m.
Sunday	Closed

Extended hours in the days before home games.

STORE.STAMPEDERS.COM

49 SINGLETON

# FOOTBALL STATISTICS

### CFL 2017 STANDINGS

### **WEST DIVISION**

### **EAST DIVISION**

	W	L	T	F	Α	PCT
Calgary	13	4	1	523	349	.750
Winnipeg	12	6	0	554	492	.667
Edmonton	12	6	0	510	495	.667
Saskatchewan	10	8	0	510	430	.556
BC	7	11	0	469	501	.389

	W	L	T	F	Α	PCT
Toronto	9	9	0	482	456	.500
Ottawa	8	9	1	495	452	.472
Hamilton	6	12	0	443	545	.333
Montreal	3	15	0	314	580	.167

### CALGARY STAMPEDERS 2017 RESULTS

GAME	DATE	AWAY		HOME		ATT	RECORD
PRE-SE	ASON .						
1	Tuesday, June 6	BC	18	Calgary	23	25,139	1-0
2	Sunday, June 11	Calgary	36	Edmonton	35	25,723	2-0
REGUL	AR SEASON						
1	Friday, June 23	Calgary	31	Ottawa	31	24,565	0-0-1
2	Thursday, June 29	Ottawa	39	Calgary	43	24,613	1-0-1
3	Friday, July 7	Calgary	29	Winnipeg	10	30,165	2-0-1
4	Friday, July 14	Calgary	23	Montreal	30	18,610	2-1-1
5	Saturday, June 22	Saskatchewan	10	Calgary	27	30,274	3-1-1
6	Saturday, July 29	Hamilton	1	Calgary	60	25,492	4-1-1
7	Thursday, Aug. 3	Calgary	41	Toronto	24	11,616	5-1-1
8	Friday, Aug. 18	Calgary	21	BC	17	20,622	6-1-1
9	Saturday, Aug. 26	Toronto	7	Calgary	23	26,150	7-1-1
10	Monday, Sept. 4	Edmonton	18	Calgary	39	33,731	8-1-1
11	Saturday, Sept. 9	Calgary	25	Edmonton	22	34,312	9-1-1
12	Saturday, Sept. 16	BC	13	Calgary	27	28,176	10-1-1
13	Sunday, Sept. 24	Calgary	15	Saskatchewan	9	33,350	11-1-1
14	Friday, Sept. 29	Montreal	11	Calgary	59	26,394	12-1-1
15	Friday, Oct. 13	Calgary	28	Hamilton	25	23,672	13-1-1
16	Friday, Oct. 20	Saskatchewan	30	Calgary	7	27,316	13-2-1
17	Saturday, Oct. 28	Calgary	20	Edmonton	29	30,601	13-3-1
18	Friday, Nov. 3	Winnipeg	23	Calgary	5	24,281	13-4-1
<b>PLAYO</b>	FFS						
WF	Sunday, Nov. 19	Edmonton	28	Calgary	32	30,116	
GC	Sunday, Nov. 26	Calgary	24	Toronto	27	36,154	

### TEAM STATS

Total first downs	356	343	Punts
Rushing	106	107	Pun
Passing	213	201	Pun
Penalty	37	35	Punt re
Yards passing	5,066	4,582	Pun
Yds/game	281.4	254.6	Pun
Completions/attempts	385/596	408/614	Kickoff
Percentage complete	64.6	66.4	Kickoff
Yards/attempt	8.5	7.5	Kick
Yards/completion	13.2	11.2	Kickoff
Yards rushing	1,663	1,535	Kick
Yards/game	92.4	85.3	Kick
Total rushes	333	317	Total tu
Yards/rush	5.0	4.8	Pas
Gross offence	6,729	6,117	Fun
Team losses	237	453	Dov
Net offence	6,492	5,664	Penalti
Avg. net offence	360.7	314.7	Yard
Plays from scrimmage	975	994	

Calgary

Opponents

	Calgary	Opponents
Punts	112	129
Punt yds.	4,890	5,986
Punt avg.	43.7	46.4
Punt returns	104	86
Punt return yds.	1,598	764
Punt return avg.	15.4	8.9
Kickoffs	81	62
Kickoff yds.	5,274	3,966
Kickoff avg.	65.1	64.0
Kickoff returns	59	77
Kickoff return yds.	1,297	1,560
Kickoff return avg.	22.0	20.3
Total turnovers	25	45
Passes intercepted	14	20
Fumbles lost	9	11
Downs	3	14
Penalties	141	152
Yards penalized	1,415	1,577

ring (Kickin	IG)			
PLAYER	FG	CON	S	PTS
R. Paredes	53	35	5	199
R. Maver	0	0	4	4
	53	35	9	203
ents	34	21	9	132
	RING (KICKIN PLAYER R. Paredes R. Maver	R. Paredes 53 R. Maver 0	PLAYER         FG         CON           R. Paredes         53         35           R. Maver         0         0           53         35	PLAYER         FG         CON         S           R. Paredes         53         35         5           R. Maver         0         0         4           53         35         9

SCORING (TD)

NO.	PLAYER I	RSH	REC	KR	PR	MFG	INT	FUM	2PT	PTS
33	J. Messam	9	0	0	0	0	0	0	0	54
88	K. Jorden	1	6	0	0	0	0	0	1	44
16	M. McDaniel	0	4	0	0	0	0	0	3	30
89	D. Daniels	0	4	0	0	0	0	0	0	24
86	<ul> <li>A. Parker</li> </ul>	1	3	0	0	0	0	0	0	24
14	R. Finch	0	0	0	3	0	0	0	- 1	20
15	A. Buckley	3	0	0	0	0	0	0	0	18
80	M. Michel	0	3	0	0	0	0	0	0	18
38	T. Williams	3	0	0	0	0	0	0	0	18
27	T. Adeleke	0	0	0	2	0	0	0	0	12
1	L. Durant	0	2	0	0	0	0	0	0	12
37	M. Harris	0	0	0	0	0	- 1	1	0	12
84	R. Begelton	0	1	0	0	0	0	0	0	6
26	R. Cote	0	1	0	0	0	0	0	0	6
23	W. Langlais	0	0	0	0	0	0	1	0	6
34	A. Milanovic-Litre	1	0	0	0	0	0	0	0	6
35	S. Richardson	0	0	0	0	0	- 1	0	0	6
50	S. Wilson	0	0	0	0	0	0	0	1	2
Total		18	24	0	5	0	2	2	6	318
Oppor	ents	11	17	0	2	0	3	2	5	220

### **PASSING**

NO.	PLAYER	CMP	ATT	PCT	YDS	AVG	LG	TDS	INT
19	B. Mitchell	349	546	63.9%			60	23	- 11
15	A. Buckley	32	42	76.2%			60	- 1	- 1
12	R. Stanzi	4	8	50.0%	53	6.6	28	0	2
Tota	ıl	385	596	64.6%	5,066	8.5	60	24	14
Opp	onents	408	614	66.4%	4.582	7.5	80	17	20

### RECEIVING

NO.	PLAYER	REC	YDS	AVG	LG	TD
16	M. McDaniel	65	860	13.2	49	4
80	M. Michel	41	780	19.0	60	3
89	D. Daniels	47	743	15.8	46	4
88	K. Jorden	52	717	13.8	55	6
86	<ul> <li>A. Parker</li> </ul>	36	482	13.4	51	3
1	L. Durant	22	313	14.2	48	2
84	R. Begelton	22	304	13.8	32	1
82	J. Brescacin	19	260	13.7	41	0
33	J. Messam	33	183	5.5	25	0
14	R. Finch	18	133	7.4	25	0
38	T. Williams	5	88	17.6	37	0
87	R. Kohlert	7	77	11.0	21	0
26	R. Cote	7	52	7.4	13	1
23	W. Langlais	3	30	10.0	13	0
21	A. Woodson	3	19	6.3	13	0
85	J. Lynch	2	18	9.0	10	0
17	D. Williams	1	8	8.0	8	0
50	S. Wilson	1	3	3.0	3	0
15	A. Buckley	1	-4	-4.0	0	0
Total		385	5,066	13.2	60	24
Oppor	nents	408	4,582	11.2	80	17

### RUSHING

NO.	PLAYER	CAR	YDS	AVG	LG	TD
33	J. Messam	215	1,016	4.7	28	9
38	T. Williams	21	187	8.9	45	3
14	R. Finch	21	114	5.4	37	0
15	<ul> <li>A. Buckley</li> </ul>	30	108	3.6	60	3
86	A. Parker	7	81	11.6	24	1
26	R. Cote	13	45	3.5	12	0
34	A. Milanovic-	Litre 8	26	3.3	8	1
6	R. Maver	1	24	24.0	24	0
21	A. Woodson	6	18	3.0	7	0
19	B. Mitchell	3	17	5.7	9	0
17	D. Williams	3	14	4.7	13	0
80	M. Michel	2	11	5.5	7	0
89	D. Daniels	2	1	0.5	1	1
88	K. Jorden	1	1	1.0	1	1
Total		333	1,663	5.0	60	18
Oppo	nents	317	1,535	4.8	27	11

### FIELD GOALS

NO.	PLAYER	ATT	MD	LG	PCT	S
30	R. Paredes	58	53	48	91.4%	2
Total		58	53	48	91.4%	2
Oppo	nents	34	33	52	97.1%	0

### **PUNTING**

NO.	PLAYER	NO	YDS	AVG	LG	S	NET
6	R. Maver	112	4,890	43.7	69	4	35.6
Total		112	4,890	43.7	69	4	35.6
Oppo	nents	129	5.986	46.4	69	3	33.2

### **KICKOFFS**

NO.	PLAYER	NO	YDS	AVG	LG	S
30	R. Paredes	78	5,096	65.3	95	3
6	R. Maver	3	178	59.3	61	0
Total		81	5,274	65.1	95	3
Onne	nonte	66	2 066	64.0	97	2

### **KICKOFF RETURNS**

NO.	PLAYER	RET	YDS	AVG	LG	TD
14	R. Finch	26	696	26.8	55	0
38	T. Williams	15	312	20.8	35	0
27	T. Adeleke	5	95	19.0	26	0
17	D. Williams	4	71	17.8	24	0
80	M. Michel	3	57	19.0	22	0
3	P. Levels	3	44	14.7	21	0
26	R. Cote	1	22	22.0	22	0
87	R. Kohlert	1	0	0	0	0
90	M. Klassen	1	0	0	0	0
Total		59	1,297	22.0	55	0
Oppo	nents	77	1,560	20.3	64	0

### **PUNT RETURNS**

NO.	PLAYER	RET	YDS	AVG	LG	TD
14	R. Finch	73	1,200	16.4	103	3
27	T. Adeleke	26	356	13.7	71	2
24	J. Burnett	4	32	8.0	14	0
1	L. Durant	1	10	10.0	10	0
Total		104	1,598	15.4	103	5
oaao	nents	86	764	8.9	96	2

### MISSED FG RETURNS

NO.	PLAYER	RET	YDS	AVG	LG	TD
14	R. Finch	1	18	18.0	18	0
Total		1	18	18.0	18	0
Oppo	nents	4	179	44.8	65	0

## **ALL-PURPOSE**

YAF	RDS	_
NO.	PLAYER	YDS
14	R. Finch	2,161
33	J. Messam	1,199
16	M. McDaniel	860
80	M. Michel	791
89	D. Daniels	744
88	K. Jorden	718
38	T. Williams	587
86	A. Parker	563
27	T. Adeleke	451
1	L. Durant	323
84	R. Begelton	304
82	J. Brescacin	260
26	R. Cote	119
15	A. Buckley	104
17	D. Williams	93
87	R. Kohlert	77
3	P. Levels	44
21	A. Woodson	37
24	J. Burnett	32
23	W. Langlais	30
34	A. Milanovic-Li	
6	R. Maver	24
85	J. Lynch	18
19	B. Mitchell	17
50	S. Wilson	3
Total		9,642
Oppor	ients	8,620

### YARDS FROM SCRIMMAGE

<b>DL</b> I	SIMMAGE	
NO.	PLAYER	YDS
33	J. Messam	1,199
16	M. McDaniel	860
80	M. Michel	791
89	D. Daniels	744
88	K. Jorden	718
86	<ul> <li>A. Parker</li> </ul>	563
1	L. Durant	313
84	R. Begelton	304
38	T. Williams	275
82	J. Brescacin	260
14	R. Finch	247
15	<ul> <li>A. Buckley</li> </ul>	104
26	R. Cote	97
87	R. Kohlert	77
21	<ul> <li>A. Woodson</li> </ul>	37
23	W. Langlais	30
34	A. Milanovic-Li	
6	R. Maver	24
17	D. Williams	22
85	J. Lynch	18
19	B. Mitchell	17
50	S. Wilson	3
Total		6,729
Oppor	nents	6,117

### **FUMBLES** PLAYER FUM LST 33 J. Messam R. Finch 14 1 15 A. Buckley 88 K. Jorden 16 M. McDaniel 1 80 M. Michel J. Bush 8 0 19 B. Mitchell A. Parker 86 0 12 R. Stanzi 0 56 J. Thurman 0 Total 9 Opponents 20 11

SA	CKS	
NO.	PLAYER	SK
39	C. Hughes	11
95	J. Davis	9
4	M. Johnson	9
98	J. Vaughters	6
49	A. Singleton	4
48	W. McManis	2
97	D. Wiggan	2
27	T. Adeleke	1
11	J. Bell	1
92	B. Hall	- 1
37	M. Harris	1
35	S. Richardson	1
56	J. Thurman	- 1
7	.l Turner	- 1

# SPECIAL-TEAMS TACKLES

50

Total

Opponents

NO.	PLAYER	STT
46	C. Power	17
23	W. Langlais	16
27	T. Adeleke	13
56	J. Thurman	13
52	R. Jones	12
35	S. Richardson	9
40	D. Janke	8
48	W. McManis	7
2	<ul> <li>A. Thibault</li> </ul>	6
54	P. Caron	6
98	J. Vaughters	6
26	R. Cote	5
31	O. Odiase	5
3	P. Levels	4
34	A. Milanovic-Litre	
30	R. Paredes	3 2 2 2 2 2 1
84	R. Begelton	2
82	J. Brescacin	2
8	J. Bush	2
37	M. Harris	2
49	<ul> <li>A. Singleton</li> </ul>	2
15	A. Buckley	1
25	T. Campbell	1
77	R. Frank	1
85	J. Lynch	1
6	R. Maver	1
20	D. Norman	1
44	K. Olugbode	1
44	B. D'Aguilar	1
97	D. Wiggan	1
Total		152

### DEFENSIVE TACKLES

IAL	KLLJ	
NO.	PLAYER	TKL
49	A. Singleton	123
29	J. Wall	55
0	C. Evans	53
56	J. Thurman	52
35	S. Richardson	48
28	B. Smith	45
39	C. Hughes	40
25	T. Campbell	37
4	M. Johnson	34
95	J. Davis	32
11	J. Bell	31
98	J. Vaughters	26
37	M. Harris	21
97	D. Wiggan	20
3	P. Levels	16
27	T. Adeleke	15
24	J. Burnett	11
90	M. Klassen	10
99	M. Kashak	6
96	R. Colling	5
7	J. Turner	5
2	A. Thibault	4
53	B. Erdos	3
92	B. Hall	3
52	R. Jones	3
80	M. Michel	3
77	R. Frank	2
31	T. Glover-Wright	3 2 2
93	D. Mason	2
16	M. McDaniel	2
48	W. McManis	2 2 2
91	M. Rose	2
84	R. Begelton	1
89	D. Daniels	1
94	K. Fraser	1
88	K. Jorden	1
87	R. Kohlert	1
20	D. Norman	1
44	K. Olugbode	1
86	A. Parker	1
93	A. Whiteside	1
61	U. Williams	1
45	J. Wilson	1
Totals		724

### TACKLES FOR LOSS

FUF	ł LUSS		
NO.	PLAYER	TFL	YDS
49	A. Singleton	4	5
98	J. Vaughters	3	26
37	M. Harris	2	4
39	C. Hughes	2	3
4	M. Johnson	2	6
99	M. Kashak	2	3
35	S. Richardson	n 2	8
97	D. Wiggan	2	11
11	J. Bell	1	1
24	J. Burnett	1	37
95	J. Davis	1	2
94	K. Fraser	1	2
28	B. Smith	1	1
56	J. Thurman	1	3
Totals		25	112

### **FUMBLE RETURNS**

NO.	PLAYER	NO	YDS	LG	TD	FF
95	J. Davis	2	0	0	0	2
15	A. Buckley	1	0	0	0	- 1
37	M. Harris	1	46	46	1	0
39	C. Hughes	1	9	9	0	1
99	M. Kashak	1	0	0	0	0
23	W. Langlais	1	2	2	1	0
44	K. Olugbode	1	0	0	0	0
35	S. Richardson	1	0	0	0	- 1
56	J. Thurman	1	10	10	0	2
29	J. Wall	1	0	0	0	1
27	T. Adeleke	0	0	0	0	- 1
11	J. Bell	0	0	0	0	1
0	C. Evans	0	0	0	0	1
49	A. Singleton	0	0	0	0	- 1
28	B. Smith	0	0	0	0	1
Total		11	67	67	2	13

### **INTERCEPTIONS**

41 4 1	LINCE! IIO!	-			
NO.	PLAYER	NO	YDS	LG	TD
0	C. Evans	5	37	31	0
35	S. Richardson	4	115	47	1
25	T. Campbell	2	2	2	0
56	J. Thurman	2	45	28	0
29	J. Wall	2	0	0	0
11	J. Bell	1	-2	0	0
24	J. Burnett	1	5	5	0
37	M. Harris	1	27	27	1
49	A. Singleton	1	40	40	0
28	B. Smith	1	0	0	0
Total		20	289	47	2
Oppo	nents	14	353	115	3

### **BLOCKED KICKS**

	,				
NO.	PLAYER	BK	FG	PUNT	CON
95	J. Davis	1	0	1	0
46	C. Power	1	0	1	0
98	J. Vaughters	1	0	0	1
38	T. Williams	1	0	1	0
Total		4	0	3	1

### PASS KNOCKDOWNS

NO.	PLAYER	KD	
25	T. Campbell	7	
0	C. Evans	6	
35	S. Richardson	6	
28	B. Smith	6	
29	J. Wall	5	
49	A. Singleton	4	
3	P. Levels	3	
11	J. Bell	2	
92	B. Hall	2	
98	J. Vaughters	2	
24	J. Burnett	1	
4	M. Johnson	1	
56	J. Thurman	1	
7	J. Turner	1	
Totals	S	47	<del></del>

# **GAME PARTICIPATION**

/I	PLAYER	AT OTT	vs OTT	AT WPG	AT MTL	vs SSK	VS HAM	7 AT TOR	AT BC	ys TOR	vs EDM	AT EDM	vs BC	AT SSK	14 vs MTL	AT HAM	16 vs SSK	AT EDM	vs WPG	P1 vs EDM	P2 AT TOR	TO GP	TAI
	ADELEKE, Tunde	44	44	44	1G	44	D	D	D	44	44	44	44	44	44	44	44	44	D	D	44	19	Т
	ALLEN, Josh					DD	DD		44	00	DD.	DD	^	_	_	44	PR 44	PR	PR	PR PR	PR PR	0	Ŧ
Н	BEGELTON, Reggie BELL, Joshua	D	D	D	D	PR D	PR 1G	44 1G	1G	PR D	PR D	PR D	0 D	0 D	0 D	144 D	44 D	0 D	D	D PK	D PR	17	+
	BERGMAN, Shane	0	0	1G	1G	0	0	0	0	1G	1G	0	0	0	0	0	0	1G	1G	0	0	14	1
	BOYKIN, Jarrett	1G	1G	1G	1G	PR	PR	PR														0	Т
	BRESCACIN, Juwan	44	44	44	44	6G	6G	6G	6G	44	44	44	44	44	44	44	44	44	44	44	44	16	1
	BUCKLEY, Andrew BURNETT, Joe	44 D	44 D	44	44	44 D	44 D	44 D	44	44	44	44	44 6G	44 6G	44 60	44 60	44 60	44 6G	0	44	44 10	20	+
	BUSH, Jarrett	44	44	PR	PR	D	U	D	44	44	44	44	00	Ou	6G	6G	6G	ou	6G	44	1G	12	$^{+}$
H	BUTLER, Mario								PR	PR	PR	PR	PR									0	Ť
П	CAMPBELL, Tommie	1G	D	D	D	D	D	D	D	D	D	D	D	D	D	D	D	D	D	D	D	19	Ť
	CARON, Pierre-Luc	44	44	1G	44	44	44	44	44	44	44	44	44	44	44	44	44	44	44	44	44	19	+
V	COLLING, Randy	1G 0	1G 0	0	1G 0	PR	PR 1G	1G 1G	1G 0	1G 0	0	1G 0	1G 0	1G 0	0	PR 0	1G 0	44	44	44	44	17	$^{+}$
<u>\</u>	COTE, Rob DABLE, Anthony	0	U	U	0	1G	IU	16	U	0	U	0	0	U	0	PR	U	0	0	U	0	0	+
_	D'AGUILAR, Ben				44	44	44	44								111						4	t
Π	DANIELS, DaVaris	0	1G	0	0	0	0	0	0	0	0	0	1G	1G	1G	Т	0	0	0	0	0	15	İ
	DAVIS, Ja'Gared	D	6G	6G	6G	6G	6G	6G	44	D	D	D	D	D	D	D	D	1G	1G	D	D	12	T
	DURANT, Lemar	0	0	0	0	0	0	0	6G	6G	6G	6G	6G	6G	6G	6G	6G	6G	6G	6G	6G	7	4
ı.	ERDOS, Brad EVANS, Ciante	0 D	0 D	0 D	0 D	0 D	0 D	0 D	0 D	0 D	0 D	0 D	0	0 	0 D	20	$^{+}$						
	FEDERKEIL, Dan	0	0	0	0	0	0	0	0	1G	0	0	0	0	0	0	0	0	1G 0	0	0	19	
	FINCH, Roy	44	S	S	44	44	44	44	44	44	44	44	44	44	44	1G	1G	1G	44	44	44	15	+
	FRANK, Reuben				D	PR	PR	PR	44	1G	44	1G	44	44	PR	PR	44	PR	PR	PR	PR	6	İ
	FRASER, Kashawn	44	D	D	6G	6G	6G	6G	6G	6G	6G	6G	6G	6G	6G	6G	6G	6G	6G	6G	6G	3	1
	GLOVER-WRIGHT, Tay	00	00	00	00	00	00	00	00	00	00	00	00	00	00	00	PR	PR	44	00	00	1	+
	GROZMAN, Roman GUY, Dillon	6G	6G	6G	6G PR	6G PR	6G PR	6G PR	6G PR	6G PR	6G PR	6G PR	6G PR	6G PR	6G PR	0	+						
	HALL, Bryan	D	D			44	44	44	1G	1G	- 11	. 11	- 11	- 11	. 11		- 11	. 11	111	- 11	. 11	5	+
	HARRIS, Maleki	D	D	D	D	D	D	1G	6G	6G	6G	6G	6G	6G	6G	6G	6G	6G	6G	6G	6G	6	1
	HUGHES, Charleston	D	D	1G	1G	D	D	D	D	1G	1G	D	D	D	D	D	D	D	D	D	D	16	Ţ
Ц	JANKE, Dexter	44	44	44	6G	6G	6G	6G	6G	6G		1G	1G	1	44	44	44	44	44	1G	1G	8	4
Н	JOHNSON, Micah JONES, Riley	D 44	D 44	D 44	D 44	D 44	D 44	D 44	D 44	D 44	D 44	D 44	D 1G	D 44	D 44	20 19	+						
Η	JORDEN, Kamar	0	0	0	0	0	0	6G	6G	6G	6G	6G	6G	6G	6G	0	0	0	0	0	0	12	+
	KASHAK, Michael	PR	PR	PR	44	44	44	44	PR	44	PR	PR	PR	PR	PR	PR	PR	PR	44	PR	PR	6	†
Ш	KLASSEN, Michael	- 1		44	44	-	- 1	- 1	1	1	1G		44	44	44	44	44	D	-	- 1	1G	8	I
ı	KOHLERT, Rory	1G	1G	44	PR	44	44	44	44	44	44	44	44	44	44	44	44	44	44	44	44	17	I
	LANDRY, Beau	6G 44	6G 44	44	44	44	44	44	44	44	44	44	44	44	44	0	+						
	LANGLAIS, William LAVERTU, Pierre	6G	6G	6G	6G	6G	6G	6G	6G	6G	6G	6G	6G	6G	6G	20	+						
	LAW. Cordarro	6G	6G	6G	6G	6G	6G	6G	6G	6G	6G	6G	6G	1G	I	0	+						
┪	LAWRENCE, Rashad	- 00	- 00	- 00		- 00	- Ou	- 00		- 00	- 00	- 00		00	- 00	PR	PR	PR	PR			0	t
	LEVELS, Patrick	D	PR	PR	44	44	44	44	44	PR	PR	PR	44	44	44	44	44	PR	D	44	44	14	T
	LYNCH, Julan	PR	PR	44	44	44	44	44	44	PR	PR	44	PR	PR	PR	7	4						
	MASON, Danny MAVER, Rob	44	44	44	44	44	44	44	44	44	44	44	44	44	44	PR 44	PR 44	44	PR 44	44	44	20	+
-	MAYO, Deron	6G	6G	6G	6G	6G	6G	1G	1G	44	1G	1G	1G	1G	1G	1G	1G	1G	1G	1G	1G	1	+
	McDANIEL, Marguay	0	0	0	0	0	0	0	0	0	0	0	0	0	0	0	1G	1G	1G	0	0	17	+
	McMANIS, Wynton	PR	PR	44	44	44	44	44	44	44	44	44	44	44	44	6G	6G	6G	6G	6G	6G	12	I
	MESSAM, Jerome	0	0	0	0	0	0	0	0	0	0	0	0	0	1G	0	0	0	0	0	0	19	Ţ
	MICHEL, Marken MILANOVIC-LITRE, Ante	PR PR	0 PR	PR 44	PR 44	44	44	0 44	0 44	O PR	O PR	O PR	O PR	O PR	O PR	O PR	O PR	1G PR	1G PR	44	44	15 8	+
	MITCHELL Bo Levi	0	0	0	0	0	0	0	0	0	0	0	0	0	0	0	0	0	44	0	0	20	+
	NORMAN, Dwyane		Ü			Ŭ			Ť		PR	PR	PR	PR	PR	44	44	PR	44	44	44	5	†
	ODIASE, Osagie	1G	1G	D	D	PR	44	44														4	Ť
	OLUGBODE, Kenneth																PR	44	44	PR		2	I
П	PAREDES, Rene	44	44	44	44	44	44	44	44	44	44	44	44	44	44	44	44	44	44	44	44	20	4
H	PARKER, Anthony POWER, Charlie	44	44	44	44	0	44	44	0	44	44	44	44	0	44	0	44	44	0	44	44	20	+
_	RENFROW, Justin	PR	PR	PR	0	1G	PR	PR	PR	0	0	44	PR	PR	0	PR	PR	0	1G	1G	1G	6	†
	RICHARDS, Randy		1	0	- 1	1	1		1	0	0	0	0	0	1G	0	1G	0	0	0	0	11	1
	RICHARDSON, Shaq	D	D	D	D	D	D	D	D	D	D	D	D	D	D	D	D	D	D	1G	D	19	I
	ROSE, Mike	PR	PR	PR	PR	PR		PR	PR	PR	PR	PR	44	PR	PR	1	4						
	ROSS, Joel	44	44	PR	PR	PR	PR	DD	DD	PR			PR	PR	PR							0	+
$\dashv$	ROSS, Marvin SEFON, Jordan	PR	PR	PK												0	+						
П	SINGLETON, Alex	D	D	D	D	D	D	D	D	D	D	D	D	D	D	D	D	D	D	D	D	20	†
	SMITH, Brandon	6G	6G	6G	6G	6G	6G	44	D	D	D	D	D	D	D	D	D	D	1G	D	D	13	İ
	SMITH, Quinn	6G	6G	6G	6G	6G	6G	PR	1G	44	44		- 1	- 1		1	- 1	1G	1	1G	1G	2	ſ
Н	STANZI, Ricky THIBAULT, Adam	44	44	44 1G	44 6G	44 6G	44 6G	44 6G	44 6G	44	44	44	44 1G	44	44	44	44	44	44	44	44	20	4
Н	THORN, Cam	44	44	1G 44	44	44	44	44	44	44	44 1G	1G	1G 44	44	44	44	44	44	44	44	44	12	+
Η	THURMAN, Jameer	44	44	44	44	44	44	D D	D D	D	D	D	D D	D D	D D	D D	D D	b	D D	D	b	20	+
_	TURNER, Junior	6G	6G	6G	6G	6G	6G	1G	44	D	D	D	6G	6G	6G	6G	6G	6G	6G	6G	6G	4	†
	VAUGHTERS, James	PR	44	44	D	D	D	D	D	D	D	44	44	44	44	44	44	D	D	44	44	19	Ī
	WALKER, Kenneth																PR	PR	PR			0	Ţ
Ц	WALL, Jamar	D	D	D	D	D	D	D	D	D	D	D	D	D	D	D	D	D	D	D	D	20	4
	WHITESIDE, Aston	44	44	D	6G D	6G D	6G D	6G D	6G	6G 44	44	44	D	D	D	D	D		D	D	D	19	+
Н	WIGGAN, Derek WILLIAMS, Dominique	44	44	D	U	U	U	U	D	44	44	PR	PR	PR	PR	PR	PR	44	PR	1G	1G	19	+
	WILLIAMS, Terry	PR	44	44	PR	PR	PR	PR	PR	PR	PR	PR	PR	PR	0	44	44	PR	PR	PR	PR	5	+
	WILLIAMS, Ucambre	0	0	0	0	0	0	0	0	0	0	0	0	0	0	0	0	0	0	0	0	20	t
	WILSON, Julian												PR	PR	PR	PR	PR	44	44	PR	PR	2	1
ıl	WILSON, Spencer	0 6G	0 6G	0 6G	0 6G	0	0	0	0	0	6G	6G	6G	6G	6G	6G	0	44	0	44	44	14	+
	WOODSON, Anthony					6G	6G	PR	PR	PR	44	44	44	1G	6G	6G	6G	6G	6G	1G	1G	3	- 1


O: Started on offence D: Started on defence

44: Dressed I: Inactive (on 46-man) PR: Practice roster 6G: Six-game injury list

1G: One-game injury list DIS: Disabled

GS: Games started GP: Games played

S: Suspended



# **MILESTONES**



9-0

The Stampeders won their 300th home game against Montreal on Aug. 12, 2006.

	AT 648)

1	Aug. 31, 1946	Regina	9-0				
50	Aug. 29, 1953	at Saskatchewan	29-17				
100	Oct. 21, 1961	at Saskatchewan	22-17				
200	Aug. 2, 1972	Winnipeg	31-7				
250	Nov. 4, 1979	Saskatchewan	41-8				
300	Oct. 13, 1986	Toronto	37-14				
400	Aug. 12, 1995	at San Antonio	38-32				
500	Oct. 30, 2005	at Winnipeg	46-24				
600	Sept. 6, 2014	at Edmonton	41-34				
HOME WINS (380)							

1	Aug. 31, 1946	Regina	9-(
50	Aug. 31, 1959	Saskatchewan	28-10
100	Aug., 10, 1970	BC	16-9
200	Aug. 8, 1991	BC	34-30 (OT
250	Aug. 7, 1997	Toronto	45-3
300	Aug. 12, 2006	Montreal	27-24

### ROAD WINS (268)

1	Sept. 7, 1946	at Regina	6-0
50	Oct. 13, 1962	at Winnipeg	19-15
100	Oct. 29, 1978	at Winnipeg	28-24
200	July 7, 2005	at Winnipeg	21-15
250	Nov. 7, 2014	at BC	33-16

### LOSSES (521)

1	Sept. 16, 1946	Winnipeg	5-13
50	Aug. 21, 1954	at Winnipeg	5-17
100	Oct. 27, 1958	at Winnipeg	10-37
200	Oct. 14, 1973	Ottawa	8-32
250	Oct. 1, 1978	at Saskatchewan	19-20
300	Aug. 11, 1985	Montreal	6-29
400	Nov. 5, 2000	at Hamilton	22-24
500	July 12, 2012	at Montreal	32-33

### TIES (21)

Oct. 24, 1953 Saskatchewan 13-13

### **GAMES PLAYED (1,190)**

1	Aug. 31, 1946	Regina	9-0 W
50	Sept. 23, 1950	at Edmonton	8-33 L
100	Oct. 17, 1953	Saskatchewan	18-24 L
200	Aug. 15, 1960	Winnipeg	23-38 L
250	Aug. 23, 1963	at Saskatchewan	17-16 W
300	Aug. 27, 1966	at Edmonton	5-26 L
400	Oct. 1, 1972	Saskatchewan	31-14 W
500	Oct. 22, 1978	at Hamilton	35-1 W
600	July 21, 1985	BC	14-39 L
700	Oct. 7, 1990	Saskatchewan	23-16 W
800	Aug. 5, 1996	Saskatchewan	38-11 W
900	Oct. 20, 2001	Montreal	29-9 W
1,000	Aug. 17, 2007	BC	45-45 T

### **HOME GAMES PLAYED (595)**

Aug. 31, 1946	Regina	9-0 W
Oct. 19, 1953	Winnipeg	6-18 L
Aug. 15, 1960	Winnipeg	23-38 L
Sept. 24, 1972	Montreal	34-15 W
Oct. 15, 1978	Saskatchewan	32-13 W
July 21, 1985	BC	14-39 L
Aug. 5, 1996	Saskatchewan	38-11 W
Aug. 17, 2007	BC	45-45 T
	Oct. 19, 1953 Aug. 15, 1960 Sept. 24, 1972 Oct. 15, 1978 July 21, 1985 Aug. 5, 1996	Oct. 19, 1953 Winnipeg Aug. 15, 1960 Winnipeg Sept. 24, 1972 Montreal Oct. 15, 1978 Saskatchewan July 21, 1985 BC Aug. 5, 1996 Saskatchewan

### ROAD GAMES DI AVED (595)

NUAL	J URIVILJ F LR	I LD (333)	
1	Sept. 7, 1946	at Regina	6-0 W
50	Oct. 5, 1953	at Saskatchewan	9-8 W
100	Aug. 12, 1960	at Saskatchewan	15-15 T
200	Oct. 7, 1972	at Hamilton	24-50 L
250	Oct. 22, 1978	at Hamilton	35-1 W
300	July 10, 1985	at Montreal	18-22 L
400	July 29, 1996	at Winnipeg	36-38 L
500	Aug 0 2007	at Montreal	18-30 [

# **ALL-TIME ROSTER 1945-2017**

Includes all players who have played regular-season and/or playoff games for the Stampeders and the years in which they saw action.

### Current players in red (as of June 1, 2018)



Abdullah, Khalid LB • 2006 Abdullah, Rahim

DL • 2005-06

Adams, Dave

(Steaky)

G • 1946-48

Adams, Raymonn

BB • 2002

Adeleke, Tunde DB • 2017

Agler, Bob HB • 1951 Aguirre, Johnny

T • 1948-50 Ah You, Harland

Aiken, Wayne HB • 1959-60

Albert, Frankie QB • 1953

Alderton, John E • 1956 Alexander, Andre

WR • 1989 Alexander, Bill

HB • 1946-47

Alexander, George HB • 1945-47

Alexander, Ray

Alexis, Alton WR • 1981-82

WR • 1981-8

G • 1951-52 Alford, Ted

Ali, Moustafa

Allbright, Ron G • 1956-67

Allen, Barclay DHB • 1972

Allen, David

RB • 2005-06

Allen, Gary RB • 1986-88

Allen, Kevin

Allen, Taurean DB • 2010

Allison, Wayne

Alridge, Waymon

Amadi, Ronnie DB • 2009

Ambrosie, Randy OT • 1985-87

Amer, Dave TE • 1982

Anderson, Chuck

Anderson, Dave QB • 1952

Anderson, Dwight DB • 2008-10

Anderson, Ezzrett (Sugarfoot) E • 1949-54

Anderson, Harry (Auby) T • 1945-49, 1954

Anderson, Kelvin RB • 1996-2002 Anderson, Larry

Anderson, Scotty WR • 2006

Anderson, Steve DT • 1996-99, 2002

Andrews, Rupe E, HB • 1954

Andruski, Frank
DHB • 1966-73
Anonsen, Victor

Anthony, Charles DB • 1991

Anthony, Cornelius LB • 2005-07

Anthony, Karl DB • 1990-93

Antwi, Akwasi LB • 2011-12 Archambault, Gill

Archambault, Gilles
T • 1954-55
Archibald, Ben

OL • 2008-10

Arlain, Andre
SR • 1998-2000

SB • 1998-2000, 2003-04

Armour, JoJuan LB • 2008 Armstead, Jason

R • 2012 Armstead, Willie WR • 1976,

NH • 1976, 1978-83 Armstrong, Derek

OL • 2006-08 Armstrong, Sandy DT • 1987

DT • 1987
Arnett, Alric

R • 2013 Armstrong, Spencer R • 2013

Arnold, Travis
OL • 2004
Arthur, Jabari

R • 2008, 2010-15 Assmann, Charles

Assmann, Charle LB • 2003-04 Atamian, John

Atcheson, Jeff DHB • 1965-68 Audet, Earl

T • 1950

Austin, Da'Shann DB • 2001-02

Austin, Larry DB • 2003

Avery, Don

B

Bachman, Ted DHB • 1973-74 Baggs, Stevie

DL • 2012 Bailey, Ace G • 1945

Bailey, Don QB • 1956 Bailey, Fred

Baillie, Ray T • 1954-55

Bain, Lu HB • 1964-66 Baker, Art

FB • 1966 Baker, Jim LB • 1976-78

Bakhtiar, Jim FB • 1958

Bakken, Ollie LB • 1976-79

Balkovec, Frank LB • 1988-89 Ballard, Walter DE • 1983-84,

1990-91 **Balog, Brock** S • 2001

S • 2001 Bandiera, Dean

G • 1954-55 Bandy, Opie

T • 1959-61

Bannister, Calvin
DB • 2007-08

DB • 2007-08 Barber, Willie E • 1960-61

Bark, Basil C • 1970-77 Barker, Larry

Barker, Larry LB • 1982 Barnes, Joe

Barnes, Joe DB • 2001-02 Barnes, Joe

Barnes, Pat OB • 2001

Barrett, Danny QB • 1983-85 1989-91, 1996 Barry, Ed

C • 1951 Bass, Danny LB • 1981-83

LB • 1981-83 Battershill, Doug DB • 1979-84 Battle, Julian
DB • 2007-08
Bauman, Chris

R • 2012 Beals, Shawn SB • 1990-92 Beard, Gene

DHB • 1969 Beaton, Bruce

Beatty, Don E • 1952

Beatty, Harold T • 1961-62 Begelton, Reggie

Bell, Bill HB • 1960

Bell, Joshua DB • 2014-17 Bell, Ricky

DB • 2001 Belliveau, Eugene DT • 1985-89

Beltre, Frank DL • 2014-16

Belway, Brian OT • 1986-83 Benini, Lou

G, T • 1945 **Bennett, Fred** DB • 2012-16

Bennett, John E • 1958 Bennett, Keith

HB • 1950-53 Berger, Adam DB • 2013-16

Bergman, Shane OL • 2013-17 Bernard, Ray

Bernard, Ray LB • 1997 Berry, Dave

E • 1946-51 Berryman, Kerry OL • 1984-85

Besler, Randy

Beverly, Dwight RB • 1985-86,

RB • 1985-86, 1988 Biassou, Yudonn

DB • 2000 Bickell, Don FB • 1947

Biggs, Raymond LB • 1993-2000

Bilan, Mike G, T • 1950-52 Bishop III, Freddie DL • 2013-15

Bishop, Michael QB • 2011 Bissessar, Scott WR • 1985 Bjarnason, Barney FW • 1949-52

Black, Tristan LB • 2009

Blackburn, Bill C • 1951-52 Blackmon, Tray

Blair, Don WR • 2002-03

Blair, Wayne LB • 1999

Blanchard, Joe T • 1954 Blanchard, Leo

OT • 1988-91 Bland, Carl WR • 1991-9

Blenkhorn, Paul DL • 2000-01 Bleue, Chris

TE • 1988 Blyth, John G • 1960

Boa, Bruce T • 1952

Boerigter, Marc WR • 2000-01, 2007

Boese, Joey DB • 2003-06 Bohjland, Ed

OT • 1966 **Bolden, Demonte'** DL • 2012-14, 2016

Boleski, Lanny DE, G • 1965-73 Bomar, Maalik

Bomar, Maalik LB • 2014 Bonaventura, Joey

LB • 2004 **Bond, Jim** OT • 1971-75

Border, Bert T • 1946, 194 Borger, John

E • 1956-57 **Botterill, Mike**LB • 2009

Bottoms, Lynn HB • 1954-60 Boudreaux, Brandon

DL • 2015-16 **Bowen, Alvin** LB • 2013-14

Bowerman, Bill RB • 1977 Bowles, Randy FB • 2004 Bradley, Dick

- • 1952 Bradley, Marcus DB • 2000, 2003 Bradley, Melvin

DT • 2002

Branch, Jesse HB • 1963-64 Brandon, Dwan

LB • 1991 Branyan, Bob T • 1953

Braun, Karl DB • 1986 Bray, Jayson

Bray, Jayson
DB • 2002-03
Brenner, Craig

FB • 1994-95 **Brescacin, Juwan** R • 2016-17

Bresciani, Rob SB • 1985-86 Brewster, Doug

LB • 1992 Bridges, Harold (Bubba) OI • 1975

Bright, Johnny FB • 1952-54 Brightful, Lamont

Brightful, Lamon DB • 2007 Brislin, Chuck

DE • 1976 Brito, Gene E. HB • 1954

Britton, Bill FB • 1962-64 Britton, Eddie

WR • 1993 Brooks, Derrius

DB • 2012-13 **Brown, Doug** T • 1955, 1958-60

Brown, Eddie WR • 1990

Brown, Ernie DT • 1996-97 Brown, Gordon (Porky) G, T • 1950-51,

1953-60 Brown, Justin DL • 2009

Brown, Steve LB • 1973 Brown, Tim KB. RB • 2015

Browner, Brandon
DB • 2007-10
Bryant, Bob

T • 1952-53

Bryant, Ladrelle
DI • 2006

Bryant, Romby
R • 2009-12
Bryant, Stanley

OL • 2010-14 Bua, Tony I B • 2007

Buchanan, Bob (Buck) E • 1945 Buchanan, Ed HB • 1961-63

Buchanan, Harold G T • 1945

Buckley, Andrew QB • 2016-17 Bucknor, Matt

DB • 2016 Budd, Frank

OE • 1965-66 Brian Bulcke

DL • 2011-12 Burden, Willie HR • 1974-81

Burgess, James LB • 2002

Burleson, Al DHB • 1976-81

Burnett, Joe DB • 2015-17

Burns, Chris OT • 1997 Burnthorne, Bryan

• 1956

Burris, Henry QB • 1997-99. 2005-11

Burris, Kurt C • 1960

Burrow, Jim DB • 1980 Bush, Jarrett

DB • 2017

**Butler, Quincy** DB • 2011-14

Byrd, Willie DB • 2008



Cadogan, Gerald OI • 2011

Cafazzo, Lou OL • 1989-93

Cain, Jim Caldwell, Jim

Calixte, Marc

LB • 2003-12

Cameron, Neal HR • 1945

Campbell G • 1950

Campbell, Dave DB • 1975

Campbell, Gary

Campbell, Jack

OT • 1987 Campbell, Jerry

LB • 1966-68,

Campbell, Tevaughn

Campbell, Tommie DB • 2016-17

Campora, Donald 1954 Canale, Justin

OI • 1973 Capham, Ron C • 1969

Capozzi, Herb T • 1952

Caraway, Don FB. HB • 1957

Carlson, Zac OI • 2010 Carmichael, Al

HB • 1959 Caron, Max

DB • 2016 Caron, Pierre-Luc

Carpenter, Dwaine I R • 2007-09 Carpenter, Steve

IR • 1984-85 Carr, Craig RB • 2005

Carr, George DE • 1966 Carr, Greg B • 2013

Carr, Larry

Carroll, Terrence Carruthers, Joe

Carter, Andrew

OI • 2002-03 Carter, Norm G • 1948-50

Carter, Phillip Carter, Yannick

LB • 2013-14 Cassidy, Pat

OB • 1946 Caston, Willie (Butch) RB • 1989

Cates, Larry OHR • 1974-76 Cates, Wes

RB • 2006 Cawley, Mike

OB • 2000

Ceci, Parri SB • 1985

Chahine, Samir OI • 2003

Chahley, Walt HR • 1949-50 Chamberlain, Bill

IB • 2004 Chambers, Jackie WR • 2009

Champagne, Ed HB. F • 1951

Chandler, Tom IB • 197 Chapdelaine,

Jacques SR • 1989 Chapman, Vic

F • 1952 Charbonneau-

Campeau, Simon R • 2014-16 Charles, Hugh

RB • 2014 Charles, Jean-Agnes DR • 1996

Charron, Phil WR • 1984

Chatman, Jermaine DB • 2005-07

Cheatham, Ray DB • 2010

Cheng, Paul DI • 2002

Cherry, Tony RB • 1990

Chevrier, Randy DL LS • 2005-15 Chikowsky, Chick

Childress, Fred 1996-2003

Childress, John F • 1962

Childs, Clarence HB • 1961 Choulakos, Ernie

F • 1946, 1949 Christensen, Fric

F • 1956-57 Christensen, Jay SR • 1986-80

Christian, Glen HB • 1953-55. 1057

Christoff, Jim G • 1960 Chronopoulos,

Denny OL • 1995 Chumley, Don

DT • 1985 Cichowski, Gene

QB, P • 1960-61 Claridge, Bruce E • 1961, 1963-64

Claridge, Pat

Clark, Bert Clark, Brian

LB • 2004-07 Clark, Daryll

QB • 2010 Clark, Dick

Clark, Morgan

Clarkson, Reg HR • 1951

Clatney, Paul S • 1990-92

Clausi, Joe

Claybrooks, DeVone DI • 2009-11 Clayton, Riley

Clemett, Jason LB • 1997-2000.

Clemons, Crance DB • 2006-07

Clinkscale, Ron OB. HB • 1956-58 Coe. Scott

LB • 2004-07 Cofield, Tim DF • 1991-92

Coflin, John C • 1986-87

Coker, LaMarcus RB • 2011-12

Coleman, Dennis LB, DE • 1972-73

Coleman, Lovell FB • 1960-67

Coleman, Marvin DB • 1994-2000

Collier, Ozell DHB • 1974

Colling, Randy

Collins, Milt DB • 2008-11 Collins, Phil

RR • 1991 Colvey, Joe

Comiskey, Dan OI • 2010

Comiskey, John OI • 2005-07

Commissiona. Gerald FB • 2007 Conn, Justin

LR • 2011 Connell, Albert WR • 2003-04

Coody, Jerry Cook, Duke

Cooper, Joe LB • 2002

Cooper, Larry HB • 1952

Copeland, Henry RB • 1973

Copeland, Jeremaine SB • 2005-09 Copeland, Royal

HB • 1950-5 Corley, David

Cornell, Mike LB. RB • 2010

Cornish, Jon BB • 2007-15 Costa, Dave

OI • 2007 Cote, Rob FB • 2007-17

Cotton, James DF • 2001-02 Covernton, Bruce

OT • 1992-96 Cowie. Don DHB • 1975

Cox. Ken HB • 1949 Cox, Rufus

WR • 1985 Coyle, Ross

Crabbe, Dave HB • 1969-72 Craft, Douglass

DB • 1993-94 Craighead, Brander OI • 2014

Crandell, Marcus OB • 2001-04 Cranmer, Dave HB • 1968-70

Crawford, Bill G • 1961-64

Crawford, Derrick WR • 1990-93 Crawford, Scott

RR • 1977 Criss, Shadwick

DB • 1999 Crotty, Jim

Crouse, Ray

Crump, Richard

Crysdale, Jamie OI • 1993-2005 Culpepper, Knox

**Cummings, Aubrey** SB • 1998-2001

Cuncic, Wavne OI • 1976 Cunningham, Sederrik

R • 2014-15 Curry, Nate

WR • 2008 Cvitanich, Grant DT • 1972 Cyr, Barry

HB • 1958-61 Cyr, Cliff



D'Aguilar, Ben DI • 2013-17

Dales, Burke P • 2005-1 Danchuk, Ken DHR • 1965

Daniels, DaVaris R • 2016-17

Daniels, Shawn FB • 1994-95

Daniels, William DI • 1981 Danielsen, Vince SB • 1994-2001

Danjean, Ernie

Dankewich, Steve FR HR • 1957 Dattilio, Gerry

OB • 1982-83 Davidson, Cotton OB • 1958 Davies, Doug

Davis, Adrian Davis, Brett

RB • 1982 Davis, Eddie DB • 1996-2000 Davis, Ja'Gared

DL • 2016-1 Davis, Jerome DI • 2000 Davis, Jim

DL • 2009 Davis, Torrey DL • 2011-12 Davis, Tyree WR • 2002

Dawsey, Stacey WR • 1988-89 Dawson, Skye

KR. R • 2015 Day, Eagle QB • 1961-66

De La Perralle, David

Deane, J'Micheal OL. DL • 2011-13 DeAngelis, Sandro

K • 2005-09 Deck, Lawrence DB • 2001-03.

DeForest, Joe LB • 1988

2005

Deibert, Scott FB • 2001-05

Delvecchin Jne F • 1951 1953 Den Braber, David

OB • 1989 Denison, Tommy QB • 2004

Dennis, Derek OI • 2015-16 Dennis, Trov

Dermer, Hank C. LB • 1952

Derricott, Danny DB • 2003

DeSouza, Wilkerson RB • 2013 Dewit, Mark

OI • 2012 Dibbles, Larry

Dickenson, Dave QB • 1997-2000, 2008

Dickerson, Anthony LB • 1978

Dickerson, Kori Dickerson, Tom

Dillard, James (J.R.)

OG • 1989 Dillard, Jim HB • 1962-64

Dillard, Mel HB • 1958 Dilworth, John

DHB • 1976 Disley, Dan SB • 1999-2000

Dittman, Seth OI • 2004 Dixon, Johnnie

DB • 2010-11 Dixon. Kevin DI • 2011

Dmytryshyn, Duane SB • 1993-94

Dobbin, Jim HB • 1948 Dobrovolny, Jerry

OT • 1983-84 Doering, Harry DF • 1983

Doll, Garrett Dombrowksi, Ken

DT • 1979-81 Doucette, Jerry

QB, HB • 1960 Douglas, Karl QB • 1974-75

Dowdell, Marcus WR • 1999 Doyle, Mickey

Drinkwalter, Wayne

DT • 1996 Dube, Marc

IR • 1992-93 **Duclair**, Farrell

**Dudley, Paul** HB • 1964-65

Duquid, Gerry Duguid, Harold

HR • 1946 Duncan, Maury OB • 1958

Duncan, Ted QB, HB • 1957-58,

Dupuis, Dick HB • 1965-67

Dupuis, Michel LB • 2002-03

**Durant, Lemar** R • 2015-17

**Dutton, Norm** 



Eaglin, Greg

Early, Bob HR • 1950

Easter, Bobby Joe FR • 1977

Ediger, Wes • 1957

Edwards, Dwight WR • 1985

Edwards, Tyrone

Ellis, Craig

RB • 1983 Ellis, Godfrey

OL • 2005-09

Ellis, Kai

DL • 2003 Elmore, Doug

QB, HB • 1963

Embree, Mel

Emery, Eric

Emery, Mike LB • 1986-87

Endriss, Albert

E • 1953

Engram, Bryan E • 1956-58

Erdos, Brad OL • 2014-17

Eshenko, Peter WR • 1984

Estes, John OI • 2015

Eubanks, John DB • 2009

Evans, Ciante DB • 2015-17

Evans, DeQuin DL • 2014-15 Evans, Gordon

Evans, Omar

Evans, Stacy DF • 1997 Evanshen, Terry

F • 1966-69 Ewing, Bill HB • 1953

Exelby, Clare HB • 1960



Fairbanks, Lloyd OG • 1975-82 1989-91

Falconer, Doug DHR • 1977-78 Fann, Donava

OI • 1987-88 Fanucci, Mike

Fassitt, Greg DB • 2011

Faulkner, Shawn RB • 1988-89 Federkeil, Dan

OI • 2013-17 Fells, Willie

LB • 2001-03 Fennenboch, Chuck

Ferris, Neil

HR • 1954 Ferrone, Dan OG • 1989

Feterik, Kevin

QB • 2001-03 Ficklin, Tony

DI • 2006 Fieger, Greg

FB • 1985-86 Fields, Howard

DB • 1989 Fields, William

DB • 2001-04 Filice, Fabio

OL • 2008 Filipski, Gene HB • 1958-61

Finch, Roy

KR, RB • 2016-17 Finks, Jim OB • 1957

Finlay, Matt IB • 1987-95

Fish, Ronnie HB • 1945

Fisher, Oattem G • 1959

DB • 1988

Fitzpatrick, Eugene

Flagel, Scott

Fleming, Flint DF • 1989

Fleming, Fred G • 1962-65

Fleming, Joe DL • 2000-01, 2003-04

Floyd, Gonzalo Floyd, Otis

Flutie, Doug

OB • 1992-95 Fodor, Carl QB • 1987-88

Forbes, Rob FB • 1979-83

Ford, Derrick

Ford, Ken LB • 1988-90

Forde, Duane FR • 1991-92 1996-2000

Foret, Ted T • 1960 Forsberg, Fred

Fortin, Stephane

Forzani, Joe LB, DE • 1968-75

Forzani, John OG • 1971-76

Forzani, Johnny R • 2010-12

Forzani, Tom Frank, Reuben

Franklin, Arjei

B • 2009-12 Franks, Bob E • 1951, 1953

Fraser, Eric DB • 2010-13

Fraser, Kashawn

Frazier, Bob

Freeman, Eddie DI • 2007-08 French, Frankie

HB • 1949-50

Frers, Greg S • 1993-95, 1998-2002

Frise, Paul

Frnese, Art FB • 1967-68

Fuller, Jeff R • 2013-15

Furey, Jim C, LB • 1958 Furlong, Jim



Gaddis, Versie WR • 2002 Galbos, Rick RB • 1973-77

Garcia, Jeff Gardiner, Roy

C • 1951 Gargiulo, Anthony DL • 2007

Garrett, Kevin DB • 2007

Gaskins, Bill Gauthier, Alexandre

OI • 2005-06 Geary, Bob G • 1955-57

Gehring, Mark TE • 1987 George, Tearrius 2009-10

Geremia, Bruno S • 1987-88

Geremia, Mass FR • 1987 Gervais, Brian

SR • 1977 Gesser, Jason QB • 2005

Gibbs, Beau SB • 2006

Gilbert, George Giles, Larry

WR • 1976 Gilkes, Gordon (Gobbo) E • 1945-46

Gilkes, Jimmy HB • 1945-46 Glenn, Kevin

Glover-Wright, Tay DB • 2017

Goddard, Na'Shan OI • 2012 Godfrey, Wilf

HB • 1950-52 Goldsmith, Vince

Goltz, Rick Goods, Rill

FB • 1965-67 Gordon, Jerry

WR • 1987 Goree, Roger

LB • 1973-74 Gorrell, Miles DT • 1978-82

Gott, Jon Gotta, Jack

Grace, John LB • 2004-06 Graham, Bill G • 1961

Graham, Lorenzo RB • 1989 Graham, Vern

G, K • 1947. 1949-51 Grant, Bakari

R • 2016 Graves, Howard Gray, Mike HB • 1966

Greathouse, Clinton P K • 2004

Green, Bruce IR • 1987-88 Green, Calvin

HB • 1952, 1954 Green, Lyle

Greene, Sammy Greer, Daniel

DT • 2001 Griffin, Bob C • 1959 Griffing, Dean

C • 1945-47 Gromer, Yorg (Mike) SB • 1986

Grootegoed, Matt LB • 2007-09

Grozman, Roman OI • 2016 Grupp, Bobby

**Gundry-White, Lionel** 

Gunn, Mark DI • 1999 Guy, Mark WR • 1991

> Gyles, Cedric HB • 1948, 1950-51



Hajash, Mickey HB • 1949

Hall, Aaron Hall, Antonio

01 • 2008-09 Hall, Bryan DI • 2017

Hall, Darran WR • 2001

Hall, Darryl DB • 1990-92, 1996-2000

Hall, Richie DB • 1983-87 Hallman, Harold

DI • 1986-88 Hamilton, Marshall DB • 1984

Hammond, Al HR • 1947

Hampton, William DB • 1997-99 Hannabach, Jock

HB. G • 1961 Hansen, George T • 1959-66 Hanson, Fritz

HB • 1947-48 Harber, Robin DB • 1977-78 Hardee, Billy DB • 1978

Harding, Glen C • 1961 Harding, Rodney

DT • 1996

Harper, Glenn Harper, Lester

I B • 1984 Harper, Michael SR • 1984-85

Harrawood, Floyd T • 1953-54, 1956-57

Harris, Bill

Harris, Donnie DB • 1985 Harris, Gerald

WR • 2005 Harris, Jamie WR • 1986 Harris, Jim

Harris, Josh

Harris, Lou FR • 1977 Harris, Maleki

IB • 2015-17 Harris, Wayne C, LB • 1961-72

Harris, Wayne Jr. Harrison, Bob

T • 1945-46 Harrison, Edwin OI • 2010-15 Harrison, Hal

E • 1945-47 Harrison, Herm E • 1964-72

Harrison, Tory RB • 2015-16 Harvey, Willie

Hasselbach, Harald DI • 1990-93

Haw, Brandon DB • 2006-07 Hawkins, Mike

RR • 1981 Hawthorne, Tim

R • 2013 Hay, J.T. K • 1979-88

Haynes, Larry F • 1946 Heasman, David

OL • 2000-03 Heath, Stan HB • 1951-52.

1954 Hebert, Billy Bob SR • 1989

Hebert, Charlie

Hecht, Jeff DB • 2012-16 Hector, Willie

G • 1962-63 Hefney, Jonathan DB • 2013

Helton, John DE • 1969-78 Henderson, Jon

DHB • 197 Henke, Ed LB, E • 1954-55 Henley, Jahi Henry, Aldi DB • 1997-2002

Henry, Bill OG • 1991

Herbert, Dave TE • 1973

Herman, Mark TF • 1973

Herring, George Hess, Burdette

 1955-57 Hetherington, Greg SB • 2007

Higgins, Michael

Higgins, Tom DT • 1976 Hill. Len

Hill, Norm

E • 1948-50, 1954 Hinds, Pat

Hitchings, Brian OG • 1990

Hitchler, Conrad F • 1963

Hobbs, Harry HB • 1945-47

Hobbs, Jack

Hodges, Howard DL • 2008

Hogan, Bill WR • 1972

Hogarth, Gordon C • 1950

Hogue, Larry

Holdsworth, Jack

Holland, John

WR • 1981

Holloway, Chuck HB • 1958

Holloway, Derek WR • 1988

Holm. Wavne

Holmes, Bernard

Holmes, Pat

 1962-65 Holmes, Reggie

HB • 1971-72 Holton, Harold OT • 1974-78

Hood, Harry HB • 1948-52

Hook, Jim

Hoople, Chris

Hopely, Norm OI • 1981

Hopkins, Ron DB • 1983-91

Hornes, Bob DHB • 1976

Hornett, Gerry

Horton, Bill G • 1956

Horton, Mike OL • 1979-80

Hover, Don IR • 1980 Howell, Markus

R, DB • 2006-09

Huber, Max

Huffman, Dick Hufnagel, John

**Hughes, Charleston** DL • 2008-17

Humphrey, Tom OT • 1978-79

Hundon, James Hunter, Funtaine

**Hunter, Tony** 

Huntley, Kevin

Huth, Henry HR • 1962-64



lannone. Bert

Ike, Victor RB • 2004 Inglis, Jeff OT • 1981-84

Ingram, Lepoleon DB • 1980-83

Irvin, Terry DHB • 1977-83, 1987

Irving, Harry OB • 1948 Irving, Reginald

OI • 1988 Isaac, Brandon

DB • 2010-11 Izquierdo, J.P.

SB • 1997

Jackson, Billy I B • 1988

Jackson, Buddy DB • 2014-15 Jackson, Chris

WR • 2008 .lackson .lermaine

Jackson, Malik

Jackson, Moody

Jackson, Spencer WR • 1985

Jacobs, Ray DL • 1998-2001 James, Fred DF • 1967-75 James, lan IR • 1989

James, Larry

James, Shannon LB • 2006-09 James, William

WR • 1984 Janes, Jerry

Janke, Dexter

Jarvis, Ralph

Jauch, Jim Jean-Pierre, Leonard

RB • 1997 Jeffers, Lemont LB • 1987-89

Jenkins, Julian DI • 2008

Jenkins, Keyvan RR • 1990-93 Jenkins, Martay

Jenkins, Melvin DB • 1984-86

Jenkins, Ronney RB • 2004-05

Jennings, Bill C • 1957 Jennings, Michael

Jenson, Roy

G I B • 1951-55 Johnson, Alondra

LB • 1991-2003 Johnson, Andre DB • 1977

Johnson, Art HR • 1963-65 Johnson, Bill • 1961

Johnson, Curtis Johnson, Don

G • 1947 Johnson, Eric DF • 1993

Johnson, Jeff FB • 1988

Johnson, John Henry

Johnson, Ken

Johnson, Kevin IB • 1999-2001 Johnson, Micah

DI • 2013-17 Johnson, Nate WR • 1984

Johnson, Rick OB • 1985-88

Johnson, Robert WR • 2002

Johnson, Ron WR • 2006 Johnson, Teyo FB • 2008-09

Johnson, Tim LB • 2009 Johnson, Tom DL • 2009-10 Johnson, Uriel

SF • 1970

Johnson, Will DE • 1989-96

Jokanovich, Roy • 1962-64

Jolitz, Evan LB • 1975-76 Jonassen, Andy

DE • 1976-80 Jones, Brett

Jones, Garrick Jones, John J.

OR • 1976-77 Jones, Khari OB • 2004

Jones, Riley

Jones, Terrence OB • 1989-91 Jones, Tommy

OB • 2004 Jordan, Alfred

Jordan, Brandon Jorden, Kamar R • 2014-17

Juhasz, Mike WR • 2003-05

Juneau, Curry F • 1961 Juntunen, Craig



Kalin, John S • 1997 Kaluznick, Stan HB • 1950-54 Kaminsky, Les

Kapp, Joe OB • 1959-61

Karikari, Richard DB • 2008 Kasapis, Gus DT • 1966

Kashak, Michael DL • 2017

Kashama, Alain DI • 2009

Kashama, Fernand DI • 2009 Kauric, Jerry

P • 1991 Keeling, Jerry QB • 1961-72

Keir, Ken T • 1949-53

Kellogg, Jackie DB • 1995-2001 Kelly, Ben

Kelly, Ron HB, G • 1957-59 Kelly, Ron

R • 2010 Kelsey, Irvine G • 1945

Kemp, Dennis OT • 1971

Kennedy, Darnell OB • 2002-03

Kerr, Gary WR. TE • 1972 Kessel, Phil OR • 1982

Khan, Obby OI • 2012 Kim, Jung-Yul OT • 1996.

1998-99 King, Franklin DI • 1981-82 Kirk, Kelvin

WR • 1978-80 Kirkley, Mike FB • 1982

Kirzinger, Dave Kliewer, Cliff HB • 1948-50

Klippert, Mert HB • 1946

Klosterman, Don QB • 1955-56 Klym, William

G, T • 1946-47 Knapple, Jeff

Knickerehm, Gus T • 1951-52 Knill, Paul

DHB. P • 1973 Knox, Greg S • 1992-98

Knox, Ronnie QB • 1956 Kochel, Rob DHB • 1978-80

Kohlert, Rory REC • 2017 Koinzan, Craig DF • 1969-

Konopka, Rick IB • 1975-76

Kopp, Darcy S • 1986-92

Kopp, Troy QB • 2000 Korchak, Bud

HB, E, K • 1957 Kornegay, Tad

Kosec, Frank Kramer, Erik OB • 1988

Kramer, Roger OT • 1965-70 Krebs, Hal

G • 1962-67 Krebs, Tom OG • 1979-83 Krogh, Darcy

WR • 1981 Kruger, Blaine R • 2009 Kruger, Harry

DB • 1981-83 Kudaba, Tom G • 1976 Kunyk, Gerald

Kushnir, Bill G • 1954

Kwong, Normie HR • 1948-50



DL • 2007-10 Laird. Stu DT • 1985-96

Lamb, Jack G • 1956-59 Lamoureux, Blain I B • 1973-75

Landry, Doug (Tank) LB • 1988-89

Landry, Mike DI • 2010

Langford, Harry G T • 1950-58 Langford, Jim

G, T • 1949-51 Langlais, William

Larochelle, Bill F HR • 1953 Larsen, Bob

Latimore, Marion

Lavertu, Pierre Lavoie, Karl OI • 2015

Law, Cordarro DL • 2012-13, 16

Law, Cordarro

Lawrence, Jack Lawrence, Larry

OR • 1970 Lazeo, Rob OI • 2007-10

Lazetich, Peter DE, LB • 1975 Lea, Paul

Leachman, Lamar

Lear, Les G • 1948-50 Leatham, Bob

F • 1946-48 Leathem, Larry WR • 1977

LeBaron, Eddie OB. HB • 1954 Lee, Robert

Legare, Etienne DI • 2013

Legault, Cameron DI • 1999

Lemon, Shawn DL • 2013-14 Leonard, Kenton DB • 1991-97

Leschuk, Terry K • 1983 Levels, Patrick

Levenhagen, Bob T • 1953

Levenseller, Mike WR • 1983-84

Levy, Darcey WR • 2004 Lewis, Chris

SB • 1997 Lewis, Leo

RB • 1980 Lewis, Marc

WR • 1988 Lewis, Milo

DB • 2004

Lewis, Nik
R • 2004-14
Lewis, Reggie
DI • 1977-81

Lezi, Gilles FB • 2006

Lide, William

Liggins, Granville (Granny) DT. LB • 1968-73

Lindsay, Anton (A.J.)
DL • 2007

Lindsey, Jim QB • 1971-73

Linterman, Rudy OHB • 1968-77 Lipinski, Jim

G, T • 1951 Liske, Peter QB • 1966-68,

1973-74 Livingstone, Ivan

HB • 1954-55 Lloyd, Ricky

WR • 2003 Lochbaum, Kelly

LB • 2001

Logan, Mike DHB • 1975-76

Logosz, Steve G, T • 1946

Lohmann, Phil

Loney, Don

C • 1954 Long, Khari

DL • 2010 Loorman, Kevin

DE • 1974

Lossow, Rodney OL • 1988

Loud, Kamil

WR • 2001-02 Love. Glenn

LB • 2013-16

Lubig, Bob OG • 1978-85 Lumsden, Jesse

RB • 2010

Ludwig, Rube T • 1946-48

T • 1946-48 Lueck. Bob

Lueck, Bob OG • 1966-70 Luft, Don

E, T • 1955 Lunsford, Earl FB • 1956,

FB • 1956, 1959-63 Luzzi, Don T • 1958-69 Lynch, Dick

G, T • 1950 **Lynch, Julan** B • 2017

Lynem, Tyler

G, T • 2004-07 Lysack, Wes

DB • 2003-10

MacArthur, Scott DL • 1981-83

MacDonald, Pat
DL • 2007-08

MacDougall, Keenan

DB • 2012-14 Mace, Corey DL • 2010-14

Machan, Blake SB • 2003

Mackey, Earl LB • 1997-98 Macklin, Alex G • 1955-56

MacLean, Alan OG • 1978

Macon, Eddie HB • 1954 Mahon, Pat

Mahoney, Mike

LB • 2004 Major, Chris DB • 1987-89

Malbrough, Anthony DB • 2002-03,

2005 Malinowsky, John

Malinowsky, John OT, DT • 1978 Mallett, Martell

Mallett, Marte RB • 2014 Malone, Art

DB • 1990 Malveaux, Kelly

DB • 2001-03

Manning, Pete

E • 1962-65 Manning, Sean

March, Joe DE • 1989

Marcil, Brian E, LB • 1970-74

E, LB • 1970-74 Marof, Frank

SB • 1992-93
Marshall, Willis

WR • 1998-99 Martin, Bob

Martin, Bob DE • 1976-77

Martin, Kennard RB • 1989

Martino, Tony
P • 1992-2000
Mason, Danny

DL • 2017

Mason, Larry

Mason, Larry RB • 1985 Massie, Rick

WR • 1984 Masson, Pascal DB • 2004-06 Matheson, Riley (Rattler) G • 1949-50

Matich, Brent P • 1989-91 Matsko, John C • 1959

Matthews, Ray

Mattison, Steve RB • 1995

Maver, Rob K, P • 2010-17

Maxie, Demetrious DL • 2003-07

Mayne, Shawn DL • 2011

Mayo, Deron LB • 2012-17 McAleney, Ed

McCallum, Ross — • 1952

McCarthy, Bob HB • 1967-70 McCartney, Karl

LB • 2010-15 McClanahan, Anthony

LB • 1995-98 McClinon, Rudy DHB • 1976

McCourt, Bill FB • 1947 McCoy, Chris

McCoy, Chris DL • 2011-12 McCoy, Mike

QB • 1999 McCrary, David Lee DB • 1987-90

DB • 1987-90 McCullough, Saladin RB • 2003

McCune, Robert
DL • 2010-11
McDaniel, Marquay

R • 2012-17 McDonald, Brandon DB • 2014-15

McDonald, Darnell WR • 2003

McDonald, Mark WR • 1978

McDonald, Rob
OT • 1991-92

McEvans, Terrence
DB • 1998
McEadden Ken

McFadden, Ken E • 1952 McFall, Cyril K • 1974-78

McFarlane, Dave T • 1953 McGarity, Wane

WR • 2002-04 McGee, Don

DB • 2005 McGill, Jim T • 1948-49 McKay, Bob

E, FW • 1951-52 McKay, Paul DHB, P • 1974

McKenna, Bill E • 1955-56, 1959-61, 1963 McKenzie, Scott P • 1999

McKeown, Sean DL • 1984-86, 1988

McKinnie, Silas OHB • 1973 McKinnis, Hugh HB • 1970-72

HB • 1970-72 McKnight, Matt S • 2003-04

McLaughlin, Brian G • 1977

McLeod, Craig G, LB • 1971

McLoughlin, Mark K • 1988-2003 McLurg, Jerry DE • 1965-66

McMahon, Bill HB • 1951

McManis, Wynton LB • 2017 McManus, Danny

QB • 2006 McMurtry, John FB • 1961

McNeil, Jay
OL • 1994-2007
McQuay, Leon

RB • 1973 McTague, Mike WR. P • 1979-84

WR, P • 1979-84 McTavish, lan E • 1950

McVey, Andy FB • 1987-93 Meakin, Jack

E • 1955-56 Means, Dave DT • 1975

Medford, Jody OT • 1977 Medlock, Jason DF • 1995

Messam, Jerome RB • 2015-17

Meyer, Dennis DHB • 1975-77 Meyer, Rohn

OL • 1996-99 Meyers, Bob FB • 1955

Michel, Marken R • 2017

Mike, Bob T • 1952-53 Milanovic-Litre, Ante BB • 2017

RB • 2017 Milanovich, Scott QB • 2003

Milbreath, Mel T • 1947

Miles, Jermaine
DL • 1997-99
Milian, Ted
C • 1983

Millar, Cam FB, G • 1946 Miller, Bill FB • 1945, 1947

Miller, Bill HB • 1960-64 Miller, Bronzell DL • 1996-99

Miller, Gerald G • 1946

Miller, Ken DB • 1985-86 Mims, Jesse

OHB • 1971-73 Miner, Tom E. K • 1954-55

Minter, Zach DL • 2016

Mintsoulis, Bill WR • 1983-84 Mitchel, Eric

RB • 1991-92 Mitchell, Bo Levi QB • 2012-17

Mitchell, Ed RB • 1960 Mitchell, Marc

LB • 2004-06
Mitchener, Jim

Moir, Darrell WR, DB • 1979-85

Molle, Kevin OT • 1983-84 Momsen, Anton

(Tony) LB, C • 1953 Moniz, Bryant OB • 2014-15

Monroe, Aries
DL • 2003
Montana, Denis

WR • 1998, 2004 **Moore, Ken** DL, OL • 1983-84,

1991-94 Moore, Ken

Moore, Ken G, T • 1946, 1951 Moore, Larry DT • 1974-76

Moore, Mark LB • 1991

Moore, Shawn QB • 1995

Moore, Terrence
DB • 2004

Moore, Travis
WR • 1994 1996-

Moore, Will

WR • 1992-94 Moors, Mark OL • 1980-82

Morgan, Bob G, T • 1955-56

Morgan, Kenyatte WR • 2003 Morgan, Octavius

Demetrice Morley DB, LB • 2011-13

Morley, Steve OL • 2003 Morris, Alex

Morris, Jim HB • 1945 Morris, Ron

HB, QB • 1955, 1959-61 Morrison, Bernie LB • 1978-88

Morse, Jim HB • 1957-58

Moselle, Dominic HB • 1955 Moulton, Don

DHB, P • 1972-75 Mueller, Gary LB • 1976

Muir, Peter HB • 1953-56 Mulhern, Brian

HB • 1951-53 Muntz, Phil FB. HB • 1956

Murdock, Geary OT • 1974-75, 1977

Murphy, Deon
R • 2010
Musgrove, Harold

HB • 1947 Myddelton, Steve OL • 2010-13



Nagle, Doug (Baz) HB • 1954-57

Napastuk, Sheldon DL • 2003-06 Nealy, Barrick

QB • 2007-09 Neiles, Kevin

Nelson, Mark LB • 1980-85

Nettles, Ray LB • 1980 Newby, Henry

Newman, Jesse

**Newton, Hal** E • 1958-59

Nicholson, Darrell LB • 1985 Nixon, Jamal

R • 2016

Norman, Dwayne

LB • 2017 Norton, Bill

- • 1976 Nugent, Brian



O'Bradovich, Ed

O'Brien, Tom

O'Mahony, Duncan P, K • 2001-03, 2007

O'Neil, Bob G. T • 1958-60

0'Neill, Tim OL • 2008-11 Odiase, Osagie DB • 2016-17

Odom, Mark DE • 1991

# ALL-TIME ROSTER THISTORY

Odums, Ray DB • 1977-84 Ontko, Cameron

LB • 2015

Owens, Dondre DB • 1994-95

Owens, Johnny • 1976

Petrow, Bill

Pachall, Casev OR • 2014

Paggett, Ron DF • 1980-81

Pagliei, Joe HB • 1956 Paiaczkowski. Tony

G T • 1955-65 Palazeti, John OI • 1988 RB • 1977-81,

1022 OB • 2010 Palma, Paul Pierson, Tony OG • 1985

Palmer, Bill LB • 1976-77 Palumho, Mike

OG • 1985 1987-90 Pandelidis, Bobby

OG • 1994-95 Pisarcik, Joe Pantages, Rod QB • 1974-76 HR • 1948-49

Paquette, Don DE • 1965 Ploen, Doug Paredes, Rene

K • 2011-17 Poage, Gary Paremore, Bob OHB • 1967-68

Parker, Anthony Polamountain, Greg Parker, Anthony

DHB • 1966

Pollard, Al HB. FB • 1957

WR • 1982 Ponder, David Parsons, Dale C, G • 1960-66

Passman, Allan

Patrick, Terrence DI • 2005-07

B • 2011-17

Parker, Marcus

DI • 2007-08

Parrish, Jerry

Pattemore, Bill G. T • 1948

Patterson, DeWayne DL • 1995-97

Paus, Cory QB • 2003

Payne, Ron E • 1963-69

Peach, Billy OI • 2013

Pearce, Mark DT • 1993-95

Pearl, Jeremy DB • 2004

Pearson, Paul WR • 1978

Peoples, Shont'e DL, LB • 1998,

Perez, Greg (Gig) DHB • 1970

Petcoff, Peter

Peterson, Greg DB • 1984-92

Peterson, Kamau WR • 2001-03 Petros, Tim

RB • 1984-90

Pettway, Kenny

Phillips, Justin DI • 2007-13

Phillips, Kim DB • 1995 Phillips, Lawrence

RB • 2003 Phillips, Rudy

Pickett, Cody

Pillman, Brian

Pilon, Jeff 01 • 2000-09

Pilon, Marc DL • 1999-2001

Pitts, Allen 1990-2000

HB • 1962 Pol. David

Poley, Bob C • 1985-88

Pope, Marvin LB • 1992-97 Pope, O'Lester

OI • 2002-03

Porras, Tom QB • 1989-90

Posey, Odie Potter, Ryan

Powell, Jim

OT • 1947, 1949 Powell, Kevin

FR • 1990 Power, Charlie

FB • 2014-17 Prassas, John

Prendergast, John Preston, Rock

RR • 1999-2000 Price, Maurice R • 2012-14

Price, Mitchell DT • 1988-90

Priester, Floyd DHR • 1972-73

Prior, Anthony DB • 2000-01. 2003

Probherbs, Hassan DB • 2003

Proctor, Will

Pullar, Bill E • 1946-48.

1952-56 Pveatt. John E • 1956-57

Pvne. Rob DHR • 1974



Quarles, Bernard OB • 1983-84

Queen, Dave HB • 1946 Quick, Vernon

Quilter, Chuck

Quinn, Vernell I R • 1989



Rachal, Latario WR • 2003 Radzick, Walt

• 1058-50 Raeford, Peter

Ragon, Randy WR • 1975 Rainh, Brett

B • 2005-09 Rambo, Ken-Yon

R • 2005-11 Randle, Chris

Rankin, Al

Rasheed, Saleem LB • 2008

Rayam, Thomas OT • 1999-2001

Raymond, Harold HB • 1946-47

Raymond, Keon DB LB • 2008-15

Redell, Bill QB, DHB • 1969

Redkey, Bob FB. LB • 1952

Reed, Matthew QB • 1977-78

Reed, Taylor IB • 2016 Reeves, Hal G • 1955

Regimbald, Scott FR • 2000-04

Reid, Doug FB, HB • 1950-51 Reid, Kevin WR • 1995-96

Reid, Lorne

Reimer, Tom DHB • 1978-81

Reinson, Roger IR • 1994-99 Renfro, Dean

HB • 1956-57 Renfroe, Gilbert

Renfrow, Justin

Retherford, Dave W/R • 1984 Reykdal, John

C • 1970 Reynard, Greg

DI • 1988-89 Reynolds, Joffrey RB • 2004-11

Rhinehart, Cohy DB • 2005-06 Richards, Randy

Richardson, Bruce

Richardson, Eddie WR • 1977

Richardson, Shaquille DB • 2016-17

Riddick, Eric DT • 2002 Ring, Kent

2000-01 Robb, Don

Robede, Miguel DI • 2006-10

Roberson, Clay DI • 2005 Roberson, Vernon

DHB • 1975-76 Roberts, Butch

Roberts, Willie LB, E, FW • 1955, 1957

Robertson, Taylor Robertson, Wesley

LB • 2004 Robinson, Donovan

DI • 2012 Robinson, Ken

Robinson, Larry DHB, K, QB • 1961-74

TF • 1974

Robinson, Robert DL • 1997, 1999

Robinson, Ron WR • 1980-81 Rodgers, Tyrone

DE • 2002 Rodriguez, Robert LB • 2006-07

Rogers, Eric Rogers, Joseph

WR • 1997

Romano, Rocco OG • 1987, 1992-2000

Rome, Anthony (Tag) SB • 1985-86

Rooney, Clare Rose, Mike

Ross, Marvin DR • 2017

Ross, Rae E, DB • 1958

Ross, Willie

Rothwell, Harry HB • 1954-5 Roundtree, Andre

DF • 1976 Rowe, Paul

HR • 1945-50

Rowell, Lemarcus LB • 2008 Rowland, Ronnie

RB • 1978 Roy, Billy OG • 1968-70

Roy, Sebastien

Ruffin, Aaron Ruffin, J.R.

DB • 2006-08 Runge, Dan SB • 1985

Russell, Frank DB • 1996

Ryan, Titus WR • 2009 Rylance, Heath



Salata, Paul E • 1951-52 Sam. P.K.

R • 2010 Sampson, Oteman QB • 1999-2000

Sanchez, Davis DB • 2003

Sanders, Jock RB • 2014 Sanderson, Norm

C • 1945-46 Sanford, Sulecio WR • 2004

Sankey, Ben QB • 2000-02. 2007-08

Sapuniis, Dave SB • 1990-96

Satele, Alvis LB • 1986

Savage, Ray LB • 1991 Sawyer, Bob HB. FB • 1959. 1961

Schaefer, Grea OI • 2004

Schlosser, Al F • 1960-61 Schumm, Herb DT • 1967-73

Schumm, Howie

Scolnik, Glenn WR • 1975

Scott, Randy I B • 1980

Scott, Sam DI • 2011 Scott, Tommy

SB • 1984 Scullion, Art E • 1957-60

Seaholm, J.T. Searight, Jerry C • 1945-46

Senst, John SF • 1971-73

Seyferth, Fritz FB • 1972-73 Seymour, Jim E • 1949-51

Shabazz, Saddeeg LB • 2010

Shantz, Bert • 1945

Sharun, Corbin IB • 2015 Shaver, Lukas S • 2001

Shaw, Bob E, K • 1951-53

Shaw, Dan OT • 197 Shaw, Dave

Shaw, Gerry OE, DHB • 1965-74

Shaw, Rick QB, HB • 1968-69 Shell, Lin-J

DB • 2014 Shepherd, Jacoby DB • 2005

Sherbina, Lorne Sherman, Tom

OB • 1976 Sherman, Willard

F • 1953 Sides, Jim

FB, HB • 1956 Silye, Jim HB • 1969-71, 1973-75

Simien, Kevin Simmerling, Christian

Simmons, Jasper LB • 2015 Simmons, Ramsey

DB • 2004

DE • 1976 Simms, Ed HB • 1956

Simonton, Ken RB • 2007 Simpson, Hugh

FB • 1958-59 Simpson, Jacki G. Ť • 1961

Simpson, Juwan DL. LB • 2008-15 Sims, Freddie RB • 1986

Singer, Mark

LB • 1990-92

Singer, Rudy Singh, Robby OL • 2002-03. 2007

Singh, Nanjo G • 1951 Singleton, Alex LB • 2016-17

Sinopoli, Brad Siroishka, Mike

WR • 1988 Skinner, Len T • 1959-60

Skopelianos, Chris DB • 1976

Skutack, Dan

Slaughter, Nathan Sluman, Ken

E • 1946-47 Small, George

DT • 1981-83 Smith, Akili

mith, Brandon DB • 2008 2010-17

Smith, Brock WR • 1989-90

Smith, Clifton RR • 2013 Smith, Damon

CB • 1994 Smith, Darrell

RB • 1982-83

Smith, Darryl DB • 1982

Smith. Demetrius (Peewee) WR • 1990-95

Smith, Dorian DI • 2012

Smith, Frank G • 1953

Smith, Garrett

DI • 2003-04 Smith, Henry

Smith, Keith

OB • 2003 Smith, Quinn

DL • 2014-17

Smith, Rob OL • 1986-88

Smith, Ward HR • 1969

Snowden, Herb

Southern, Jerame

DI • 2005 Souza, Michael

QB • 2004

Sovio, Henry TE • 1975-76

Spaith, Keith

QB, K • 1948-54 Sparks, Len

OHB • 1966-67 Sparks, Robert DB • 1979-80

Sparrow, Bert • 1946

Spear, Craig

Spencer, Walter LB • 2006

Spitzer, Mike OG • 1968

Spivey, Lee OL • 1987-88 Spoletini, Tom

OG • 1985-90 Spoletini, Tony

RB • 1989, 1991 Spruill, Skippy DF • 196

Stafford, Kenny R • 2013

Stallings, Tony RB • 2005

Standen, Bob T • 1949 Stanzi, Ricky

OB • 2017 Starks, Howard HB • 1966. 1969-75

Steer, Gil C • 1951-52 Stephens, Wally

HR • 1947 Stephenson, Don

Stevenson, Bill OR • 1955-57

Stewart, Anwar DL • 2001, 2012 Stewart, Brandon DB • 2007-08

Stewart, Gordon DE • 1974

Stewart. Ron FR • 1957

Stewart, Ron OB. P • 1967-68. 1970

Stewart, Tony RB • 1993-95

Stocks, Arnie

Stone, Daren

Stone, Don HB, T • 1959-61

Storme, Todd OG • 1992-93

Stover, Michael DI • 2012

Strode, Woody F • 1948-50

Strong, Brian OI • 1984-85

St. Pierre, Tim FB • 2011-15

Sturm, Jerry T • 1959-60

Suderman, Dick E • 1964-68, 1970-72

Sullivan, Murray Summers, Demetris

RR • 2008-09

Sumner, Terry HB • 1952

Sutton, Don

Sutton, Fric DB • 1999-2000

Sweder, Herb G • 1949

Sweeney, Jack HB • 1946 Sweeney, Leo

C. G • 1953 Swiston, Paul

Switzer, Veryl

Sykes, James

RB • 1978-83 Syptak, John

DL • 2007 Tait, George

HB • 1959-60. 1962 Talley, Landan

R • 2010-12 Tarves, Terry

F • 1945-47 Tate, Davanzo

Tate, Drew OB • 2009-16

Taylor, Billy HR • 1972

Taylor, Bobby HB • 1961-65

Taylor, Derrick DB • 1988-89 Taylor, Jason

Taylor, Larry

Taylor, Leo OHB • 1970-71

Taylor, Ross T • 1951

Taylor, Steve

QB • 1991-94 Tedford, Jeff

Ternovatsky, Neil

LB • 2007-08 Terry, Corey

Terry, Nate

DB • 2004-05 Tesone, Fred

HR • 1955 Thelwell, Ryan

R • 2007-10 Thibault, Adam DB • 2014-1

Thodos, Pete HB • 1948-49

1952-53 Thoman, Russ

Thomas, Byron

FB • 1974

G • 1957 Thomas, Albert

Thomas, Eugene

Thomas, Willie OG • 1977-79. 1983-84

Thompson, Laurence WR • 1985 Thorn, Cam

OL • 2016-17 Thrasher, Frank

Threadgill, Bruce

Thurman, Jameer LB • 201

Thurman, Ulyses (.lunior) DB • 1989-94

Thurmon, Elijah WR • 2006

Tiller, Tony Tisdale, Geoff

Tittley, Larry C • 1976-79

Tolbert, Emanuel SB • 1985-88

Tolver, J.R. Tomich, Tyler

Tomlinson, Dave HB • 1945, 1947-48, 1954

Toner, Marshall SB • 1986-91

Torrance, Bob OB • 1991-92. 1995

Tounkara, Ibrahim SB • 2000-02 Toussaint, Darrel DB • 1982-83,

1987 Townsend, Jamie

Trautman, Randy DI • 1982-85

Traversy, Jeff DT • 1997-2002

Truran, Jack HB • 1964 Trygstad, Bob

DI • 1967 Tsoumpas, Dimitri

Tucker, Erroll

Tucker, Marshawn WR • 2002

Turner, Dave QB • 1946 Turner, Doug

G, T • 1949 Turner, Joe HB • 1949

Turner, Junior Turner, Robert DB • 1986-87

Tyler, Dione RB • 1996



Ulmer, Mike DB • 1981 Uperesa, Tuufuli



Valdes, Al

Van Belleghem, David S • 1998 Van Burklen, Bill

DB. P • 1971 Vander Kelen, Ron OB • 1968

Vasquez, Luis Vaughn, Gerald

DB • 1993-95 Vaughn, Terry WR • 1995-98

Vaughters, James DL • 2017 Vavra, Greg

QB • 1984-85 Viccars, Bob

Vital, Lionel RB • 1986



Wacker, Louis HB • 1956

Waddy, Jude

Wade, Michael Wagner, Lowell

Waite, Rob

DI • 1982 Walden, Jim QB • 1961-62

Walker, Danny Walker, Dell

Walker, James

DF • 1985-86 Walker, Kenny DF • 1994-95

Walker, Lewis RR • 1984-85 Walker, Merv

DB • 1979-82 Walker, Tom

Wall, Jamar DB • 2012-17 Wallace, Darrell

RR • 1990 Wallace, Victor WR • 1983

Walls, Lenny DB • 2008 Walsh. Don

G • 1953-55 Walter, Matt RB • 2012-15 Walton, Shane DB • 2005

Wardein, Del OB FW K • 1947

Ware, Sean IR • 2011 Warlick, Ernie

F • 1957-61 Warnock, Kent

Warren, Antonio RB • 2001-02 Warren, Kirby

Warren, Peter F • 1966

RR • 1987

Washington, Dick HB • 1957-58 Washington, Tony

OI • 2011 Watrin, Ray DT • 1969

Watson, Anthony DI • 2002

Watson, Craig OG • 1988-89 Watson, Derek

RB • 2009 Watson, Gerald FB • 1968-69

Watson, Ken DB • 1991-93

Waugh, Howard HB • 1954 1957 Way, Guy

Wayne, Clinton DI • 2001

Weaver, Walt HR • 1962

Webb, Dee DB • 2009 Werth, Bill

Weselowski, Dick FB • 1973-76

West, Dave HB • 1951-52

West, Ed QB, HB • 1956

West, James LB • 1982-84 West, Joe

Westlake, Bob FR • 1952-53

Wheeler, Ron TF • 1987 White, Alvin (Seth)

QB • 1980 White, Ed FB • 1973

White, George LB • 2003-06 White, Marvin

Whitehouse, Dounia DB • 2005

Whiteside, Aston DL • 2017 Whitney, Ken

OT, DT • 1992 Wicklum, Dan IB • 1989-91

91

### Wiggan, Derek 2015-17

Wiggins, Brian WR • 1993-94

Wilburn, Steve DL • 1983-85 Wilcox, Gerald

SB • 1997 Wilkens, Terrence

WR • 2005

Williams, Aaron DI • 2002

Williams, Chris OI • 1999 Williams, Dave QB • 1976

Williams, Dominique RB • 2017

Williams, Ed WR • 1998

Williams, Garry OL • 2015 Williams, Gary HB • 1958

Williams, Jeremy DB • 2014

Williams, John OHB • 1967

Williams, John RB • 1988 Williams, Jonathan

RB • 2013 Williams, Keron DL • 2006-07

Williams, Khary DB • 1999

Williams, Lafann DB • 2000 Williams, Len

OR • 1995 Williams, Payton DB • 2002

Williams, Quency DE • 1987-88

Williams, Reggie WR • 2008 Williams, Sadrick DB • 2006-07

Williams, Shomari DL • 2015

Williams, Terry DL • 2017

Williams, Tyrone WR • 1995

Williams, Ucambre OL • 2016-17 Willingham, Don

RB • 1974 Willis, Larry

WR • 1986-89 Willis, Odell

DL • 2009 Wilmot, Fred HB, K • 1948

Wilson, Greg R • 2015-16 Wilson, Mel

C • 1949-51 Wilson, Melvin DHB • 1976

Wilson, Spencer OI • 2011-17

Wilson, Terry DHR • 1968-72 Wimprine, Danny QB • 2005

Winton, Norm DT • 1968

Wirkowski, Nobby QB • 1957-59

Woodlief, Doug • 1972

Woodlock, Gerry G • 1945-47

Woodruff, Tony WR • 1986-87

Woods, Ted HB • 1964-66, 1968-69

Woodson, Anthony Jr. RB • 2017

Woodson, Anthony LB • 1985-86

Woodson, Ben OHB • 1967

Woodward, Doug QB • 1982

Woodward, Rod

Worman, Rick QB • 1986-88. 1990

Worthy, Fred DL • 1985

Woznesensky, Lyall DF • 1979, 1984

**Wusyk, Bill** QB • 1945-48

Wyatt, Bob OHB • 1972-73

Wylie, Harvey HB • 1956-6



Yakunin, Alex Yamauchi, Joe

FB • 1955-56 Yausie, Jeff DB • 1988

Yelverton, Bill T • 1960

Yeow, Cam LB • 2006 Yli-Renko, Kari

Young, Andre LB • 1983

Young, Antwone DI • 2002-04

Young, Sam DB • 2003

Young, Trey LB, ĎB • 2005-07



Zerr, Blair FB • 1992-94

Zickefoose, Chuck C, LB • 1957-58, 1965-68

Ziegler, Bill RB • 1976

Zivkovich, Lou T • 1961-64 Zizakovic, Lubo

DI • 1994-95 Zizakovic, Srecko DT • 1990-95

Zubedi, Farwan WR • 2001



# **ALL-TIME NUMBERS** 1945-2017

Includes all players who have played regular-season and/or playoff games for the Stampeders and the years in which they saw action.

2006

### Current players in red (as of June 1, 2018)



2010

**Quincy Butler Ciante Evans** 

Tim Johnson

Ezzrett (Sugarfoot) Anderson 1949-53



Andre Alexander 1989

Henry Rurris 2005-11 LaMarcus Coker

Marcus Crandell

**Lemar Durant** 2015-17

Jonathan Hefney 2013

Tom Porras

1989-90 Lin-J Shell

2014 Steve Taylor 1991-92

Scotty Anderson 2006

JoJuan Armour

Tim Brown

2015 Jermaine

Chatman William Fields

John (J.T.) Hay

1979-88

Ronney Jenkins

**Kevin Johnson** Tevo Johnson

Scott McKenzie

Duncan O'Mahony

1999-2000

P.K. Sam 2010

Davis Sanchez 2003 Jock Sanders 2014

> Larry Taylor Adam Thibault 2016-1

Illyses (Junior) Thurman

Ibrahim Tounkara Terry Vaughn

1995-98 Alton Alexis

**Phil Charron** 1984 **Rufus Cox** 

Douglass Craft 1993-94

**Greg Fassitt** 

Jeff Fuller 2015 Jackie Kellogg

1995-96, 1998-Darcy Krogh

1981 **Patrick Levels** 

**Chris Lewis** 1997

Wes Lysack 2005

Anthony Malbrough

**Kelly Malveaux** 2001-03

David Lee McCrarv 1987-90

Terrence Moore

**Taylor Reed** Coby Rhinehart

Ron Robinson 1980-81

Brad Sinopoli **Rvan Thelwell** 

2007-10

**Erroll Tucker** 1991-92

Julian Battle

2007-08

Doug Brewster 2001-02 **David Corley** 

Scott Deibert

Darryl Hall 1996-2000 Micah Johnson

**Brent Matich** Darrell Moir

1979-85 Will Proctor 2008

Drew Tate 2009-16

Harry Hood 1948-52

Danny Barrett 1996

Jason Clemett 1998-99 **Gerry Dattilio** 

Rob Forbes 1979-81

Stephane Fortin

**Greg Frers Matt Grootegoed** 

2007-09 Mark Guv

Glenn Harper 1986-88

Anthony (Tony) Hunter 1990

Victor Ike 2004 Craig Juntunen

Jackie Kellogg

Jack Lawrence 1945-46 **Kamil Loud** 

**Rob Maver** 

**Harold Musgrove** Kamau Peterson 2003

Lawrence Phillips Nate Terry

Lewis Walker 1984-85

Antonio Warren

Don Bickell

**Tony Bua** 2007

Dwaine Carpenter Mike Cawley

Kevin Feterik 2002-03 **Greg Fieger** 

1985-86 Eric Fraser **Paul Frise** 

Jeff Garcia 1994-98

**Kevin Garrett** John Grace 2004-06

Darryl Hall Robin Harber

1977-78 Lenoleon Ingram 1980-83

Paul Lea

Marc Lewis 1988 .lne Pisarcik 1975-76

Bernard Quarles

**Heath Rylance** 

Ben Sankey 2001, 2008 Jack Sweeney 1946

Ross Taylor 1951 Junior Turner

Mel Wilson

1949-51

Cornelius Anthony 2005-07

Danny Barrett 1983-85 1080-01 Fred Rennett 2012-16

Jarrett Bush 2017 Dan Disley

Marcus Dowdell 1999

Charlie Hebert 2004 Spencer Jackson

Richard Karikari 2008 Phil Kessel

1982 Jeff Knapple

**Greg Knox** 1992-98 Rob Kachal

1978-80 Kamau Peterson Siddeeg Shabazz

**Daren Stone** 2011



1995 Wayne Allison

Bill Bowerman Jon Cornish

2007-15 Aldi Henry 1997-02

Derek Holloway **Rernard Holmes** 

1996 Terrence Jones

1989-91 Pascal Masson Mark McDonald

Mike McTague

1979-84 Doug Ploen 1985

Mike Siroishka Steve Taylor

1993-94 Jeff Tedford 1986 **Dave Williams** 

1976 Ted Bachman

Willie Burden 1974-81 Walt Chahley 1949-50

Jerry Doucette

Harry Irving 1948 Jerry Keeling 1961-72

Brian Mulhern

Charles Anthony 1991

Jeff Atcheson Joshua Bell

2014-17 Jayson Bray

Rob Bresciani **Bill Britton** 

1962-64 Joe Colvey Carl Fodor

1987-88 Sammy Greene 1984

Lionel Gundry-White 1945 Malik Jackson

2010-13 Roy Jenson 1951-53

John J. Jones Joe Kapp

Jerry Kauric 1991

**Tony Martino** 1992-2000 Riley (Rattler) Mathèson

1949-50 Lawrence Phillips

**Brett Ralph Dave Retherford** 

Oteman Sampson 1999 **Bob Sawyer** 1961

Tom Sherman **Howard Starks** 1966, 1969-75 James Sykes

1978-83 Nate Terry 2004 Albert Thomas

1990 .lim Walden John Williams

1967

**Tony Woodruff** 1986-87 Marc Zeno 1989

Gene Cichowski 1960-61

Eagle Day 1961-66 Sandro DeAngelis

**Grea Frers** 1998-02 Brian Gervais 1977

Clinton Greathouse 2004

Gerald Kunyk 1975 .lim I indsev

Shawn Moore 1995 Tim Petros

Rill Radall 1060

Ronnie Rowland 1978 Juwan Simnson

2010-15 **Keith Smith** 

Ricky Stanzi

**Ron Stewart** 1967-68 1970 Walt Weaver

Len Williams

Frankie Albert

1953 Mark Mcl oughlin

Alvis Satele Jerry Searight 1945 Greg Vavra

1984-85

Moustafa Ali 1990 Pat Barnes

2001 Jesse Branch 1964

Milt Collins

**Tommy Denison** 2004 **Danny Derricott** 2003 John Dilworth **Karl Douglas** 1974-75 **Doug Elmore** 1963 1960

Clare Exelby Roy Finch

**Burke Dales** 

2016-17 **Bobby Grupp** 

Jim Harris Bill Hogan

1972

Larry Hogue 1984-88 John Holland

Kelvin Kirk 1978-80 **Larry Lawrence** 1970

Peter Liske 1966-68 73-74 Wes Lysack

Danny McManus 2006 Dondre Owens

1994-95 **Cory Paus** 

Joe Pisarcik **Rock Preston** 1999-2000

Bernard Ouarles Gilbert Renfroe

1991 Larry Robinson

1961 **Aaron Ruffin** 

1992 **Ben Sankey** 

David Van Belleghem

1998 .lim Walden

Matt Walter 2012-15

Walt Weaver 1962

Lvnn Bottoms 1960

Marcus Bradley

**Andrew Buckley** 

**Lovell Coleman** 1960-62 Dave Dickenson 1997-2000, 2008

Chuck Fennenboch 1950

Kevin Glenn Ron Hopkins

1984-91 **Barrick Nealy** 2007 Casev Pachall

**Cody Pickett** 

**Larry Robinson** 1962-74

Frank Russell Brad Sinopoli

Michael Souza 2004 **Eugene Thomas** 

**Danny Wimprine** 2005

Rick Worman 1986 Sam Young 2003

Lu Bain

1964-66 **Henry Burris** 1997-99 Jim Burrow

Phillip Carter 1984 Burke Dales 2006-11

Kevin Feterik

**Howard Fields** 1989

Art Froese 1967-68 Josh Harris

George Herring

**Wayne Holm** 

John Hufnagel 1976-79

Rick Johnson 1985-88 Tommy Jones 2004

Darnell Kennedy 2002-03 Mike Kirkley

1982 **Troy Kopp** 2000

Marquay McDaniel 2012-17

Scott Milanovich 2003 Larry Robinson

1963 **Tyler Tomich** 

**Rob Torrance** 1991-92 Rill Van Rurklen

Dick Weselowski 1973-76

Joe Barnes

Michael Bishop 2011

Terrence Carroll

**Daryll Clark** 

Marvin Coleman 1994-2000 Sederrik Cunningham

2015 Skye Dawson

**David Den Braber** Dick Dupuis 1965-67

Jason Gesser 2005 **Billy Hardee** 

Andre Johnson

Khari Jones 2004 Rudy Linterman

1968-77 **Barrick Nealy Maurice Price** 

2012-14 Marvin Ross 2017 Ben Sankey

Lukas Shaver 2001

Akili Smith 2007 Bruce Threadgill

Danny Walker 1979 Dell Walker

Dominique Williams

2017

Rick Worman 1987-88, 1990

Willie Armstead

1976 1978-83 Donald (Donnie) Harris

1985 Erik Kramer Allen Pitts

1991-2000 Vernon Roberson 1975-76

Victor Anonsen

Karl Anthony 1990-93 **Brock Balog** 

1990 Greg Polamountain 1966

Calvin Bannister Gene Beard

1969 Anthony (Tony) Cherry 1990

Craig Ellis 1983

Ken Johnson 1978-81 Mike Juhasz

2003-05 John Kalin

1997 Larry Leathem

Terry Leschuk 1983 Mike Logan

1975-76 Mike McCov 1999 Jesse Mims

1971-73 Bo Levi Mitchell

Ben Sankev 2000 **Emanuel Tolbert** 1985-88

**Bob Torrance** Ron Vander Kelen 1968

Ben Woodson 1967 Doug Woodward

Wayne Aiken

1982

1960 Dwight Beverly Matt Bucknor

2016 Clarence Childs 1961

Ken Danchuk 1965

Jim Dillard 1962-64 Gene Filipski

1960-61 Doug Flutie

Mike Hawkins 1981

Jon Henderson 1971 Chris Major

1987-89 Rick Massie Bob McCarthy

1967-70 Cyril McFall 1974-78

Bryant Moniz **Dwayne Norman** 

Anthony Parker

**Robert Sparks** 1979-80 **Bobby Taylor** 1961

Floyd Priester

Peter Warren

Marvin White 2012

Gary Allen 1986

Jeff Atcheson 1965-68 Adam Berger 2013-16

**Randy Bowles** 2004 Jean-Agnes Charles

1996 Phil Collins 1991 **Dave Crabbe** 

1969-72 Scott Crawford 1977

Greg Eaglin 1993 Rick Galbos

William Hampton 1997-99 Paul Knill 1973

Mike Levenseller Ken Miller 1985-86 Fric Mitchel

1991-92 Alex Morris

**Paul Pearson** 1978 Scott Regimbald

2001-04 Joffrey Reynolds Tony Stewart

1994-95 **Derrick Taylor** 1988-89

**Darrel Toussaint** 1983, 1987

Alvin (Seth) White 1980 Anthony Woodson Jr.

Harvey Wylie 1960-64

Wayne Aiken 1960

Dave Anderson Rill Rall 1960 Ed Ruchanan

1961 Clarence Childs 1961

Dick Clark

Ted Duncan

Mike Gray

Jock Hannahach

Brandon Isaac

Ronney Jenkins

1966

1961

2004

Keenan

2012-14

Saladin

2003

2005

2010

1984-92

1978-81

**Don Stone** 

Bobby Taylor

Melvin Wilson

Doug Battershill

Dave Campbell

Tommie Campbell

1979-84

2016-17

Wes Cates

1960-61

1961-65

Tom Reimer

**Ken Simonton** 

MacDougall

McCullough

Don McGee

Deon Murnhy

Greg Peterson

**Lovell Coleman** 1962-67 Tom Forzani

1973-83 **Ray Matthews** 

Peter Muir Gary Poage 1962 Bob Sawyer

1961 **Tommy Scott** 1984

Jim Walden 1961 Terry Wilson 1968-72

Raymonn Adams

Gary Allen Jahari Arthur

Yudonn Biassou

Joev Boese 2003-06 Alvin Rowen

Reg Clarkson 1951 Tyrone Edwards

1990-93

1948-50

2015-1

1975-7

Rome

1985-86

1982-83

Normie Kwong

William Langlais

Dennis Meyer

**Bill Mintsoulis** 

Anthony (Tag)

**Darrell Smith** 

**Terry Sumner** 

**Junior Turner** 

John Wiliams

Frank Andruski

Joe Burnett

**Ozell Collier** 

**Ray Crouse** 

2015-17

1974

1988

1995 **Bob Franks** 

Fritz Hanson 2006 1947 **Henry Copeland** J.P. Izquierdo 1997

Lawrence Deck Shannon James 2005 2006-09 Keyvan Jenkins

Paul Dudley 1964-65 Terry Evanshen 1066-60

Shawn Faulkner 1988-89 **Bob Hornes** 1976

Milo Lewis 2004 John McMurtry

1961 Bill Miller 1960-64 Ed Mitchell 1960

Randy Ragon

**Keon Raymond** 2008-15 Matthew Reed 1977-78

**David Sapunjis Brandon Stewart** 

2007-08 **Billy Taylor** 1972 Leo Taylor

Dave Turner 1946

94

Kirby Warren 1987

Lionel Vital

Don Willingham 1974



Ricky Bell 2001

Willie (Butch) Caston 1989

**Larry Cates** 

Crance Clemons 2006

**Rob Cote** Barry Cyr

1960-61 Omar Evans 2004

Bill Goods 1965-67 Dean Griffing 1945-47

Mark Herman

Norm Hill 1948-50

**Henry Huth** 1062-64 Bill Kushnir 1954

Blain Lamoureux

Anthony Malbrough 2002-03

Bob McKay 1951-52

Kim Phillips 1995

Fritz Seyferth 1972-73

Jacoby Shepherd 2005

Tony Stewart 1993

George Tait 1960

Robert Turner Mery Walker

1979-82

Darrell Wallace 1990

Gerald Watson 1968-69

**Rod Woodward** 



2017 Art Baker

1966

Brandon Browner

Willie Burden 1974

Al Burleson 1976-81

Pat Cassidy Johnnie Dixon

**Bill Gaskins** 1966-67 Richie Hall 1983-87 Al Hammond

**Brandon Haw** 

2007 Jeff Hecht 2012-16 Reggie Holmes

Uriel Johnson

Alfred Jordan 1995-97

Farl Luneford 1960-63 **Rudy McClinon** 1976

Terrence McEvans 1998 Matt McKnight 2004

Leon McQuay 1973 .lim Morris

Rob Pyne 1974

Bruce Richardson 1950 **Rick Shaw** 

Tony Spoletini 1989, 1991

Arnie Stocks 1951

Fric Sutton 1999-2000 Pete Thodos 1948-49

1952-53 **Payton Williams** 2002

Dave (Steaky) Adams 1946-48

**Larry Austin** 

Jesse Branch 1963 Ed Buchanan

1961-63

Shadwick (Shad) 1999

Duane Dmytryshyn 1993-94 **Farrell Duclair** 

1996-98 Scott Flagel

Jimmy Gilkes 1945

Bill Harris 1964 Jahi Henley

2002 Terry Irvin 1977-83, 1987 Melvin Jenkins

Jim Langford 1949-51 Art Malone

1990 Kennard Martin

Andy McVey

Ron Morris 1960-61 Don Moulton

1972-75 **Coby Rhinehart** 

**Eddie Richardson** 

Willie Ross 1966 J.R. Ruffin

2006-07 Jim Silve 1969-71 Christian

Simmerling 2004 Chris Skopelianos 1976

**Brandon Smith** 2008, 2010-17 Murray Sullivan

Jamie Townsend 1989

Jack Truran 1964

Lafann Williams 2000

Dwight Beverly 1988

Scott Bissessar

Craig Brenner 1994-95 **Dwaine Carpenter** 

2007-08 Ray Cheatham

Paul Clatney 1990-92

Ken Cox 1949

**Eddie Davis** 1996-2000 John Fuhanks

2009 William Fields

2001-03 Larry Giles

Stan Heath 1951-52 Bill Larochelle

1953 Bill Petrow 1951

Bill Pullar 1946-48 Norm Sanderson

1945 Tony Tiller 2006

**Geoff Tisdale** 

Darrel Touissaint

Jamar Wall

Dounia Whitehouse

Charles Assmann 2003-04

Joe Barnes

2001-02 **Danny Bass** 1981-83

Tray Blackmon **Craig Carr** 

2005 **Bobby Joe Easter** 

Lou Harris **Hal Harrison** 

1945-47 Brandon Isaac

Jim Jauch 1989 Cliff Kliewer 1948-50

Kenton Leonard 1991-97 Gary Mueller

**Rene Paredes** 

Dave West 1951-52 Khary Williams

Sadrick Williams 2006-07

Dashann Austin 2001

**Keith Bennett** 1950-53

Duane Forde 1991-92 Jeff Fuller

Tay Glover-Wright

Yorg (Mike) Gromer 1986

Ren Kelly 2005 Wes Lysack

2004, 2006-10 Brandon McDonald

2015 Silas McKinnie 1973

**Hugh McKinnis** 1970-72 Demetrice Morley 2011-13 John Palazeti

1977-81, 1983 **Bob Paremore** 1967-68 Peter Raeford 1985

Roger Reinson

**Howie Schumm** 1969 Jasper Simmons

2015 **Darryl Smith** 

Ward Smith 1969 Jamar Wall 2016 Ed White

Bill Wusyk 1945-48 Bill Ziegler 1976

David Allen

2005-06 Kelvin Anderson 1996-2002

Jesse Branch 1963 **Derrius Brooks** 

2012-13 Bob (Buck) Buchanan 1945

Tevaughn Camphell 2015

Ed Champagne **Crance Clemons** 

Moody Jackson 1974

Darcy Kopp 1986-92 **Earl Lunsford** 

Brandon McDonald 2014

Jim McGill

Ian McTavish 1950 Osagie Odiase 2016-17

Ray Odums 1977-84 Allan Passman

1953 Greg (Gig) Perez

**Joffrey Reynolds** 2004 **Butch Roberts** 1947

Jerry Searight 1946 **Damon Smith** 

1994 **Demetris Summers** 2008-09

**Guy Way** 1952 Ted Woods 1964-66, 1968-69

**Bob Wyatt** 1972-73

Barclay Allen

1972 **Dwight Anderson** 2008-10

Dashann Austin Don Beatty

1952 **Dave Berry** 1946-51

Raymond Biggs 1999-2000 **Hugh Charles** 2014

**Dave Cranmer** 1968-70 Jim Crotty 1963

Richard Crumn **Brett Davis** 

1982 **Dwight Edwards** 1985

Peter Eshenko 1984 **Doug Falconer** 1977-78 Mass Geremia

Lorenzo Graham 1080

Art Johnson 1963-65 Jeff Johnson 1988

Leo Lewis Kelly Lochbaum

Mike Mahoney 2004 Larry Mason

**Steve Mattison** 1995

Jerome Messam 2015-17 Rvan Potter

**Chris Randle** 2012-13 .lim Silve

1973-75 Frank Smith 1953

Herb Snowden 1945 Len Sparks

Ken Watson 1991-93 Shomari Williams

Trey Young 2005-07

1966-67

Barney Bjarnason 1949-52

Joev Bonaventura 2004 Karl Braun 1986

Lamont Brightful **Shawn Daniels** 

1994-95 Jim Dobbin 1948

**Harold Duquid** Bill Ewing 1953

**Duane Forde** 1996-2000 Gordon (Gobbo) Gilkes 1945-46

**Tory Harrison** 2015-16 Jack Holdsworth

**Funtaine Hunter** 2008 Les Kaminsky 1984

Fernand Kashama 2009

Tad Kornegay 2012 Gilles Lezi 2006 Jesse Lumsden

2010 Martell Mallett

Matt McKnight 2003 Andy McVey

1988-93 Ante Milanovic-Litre

Jim Mitchener 1948 Kevin Neiles

1986 Bill Palmer 1976-77

Kent Ring Freddie Sims

1986 Tony Stallings

Javson Brav

Bill Chamberlain 2004 Jason Clemett

1997 Johnnie Dixon 2010 **Gerry Duguid** 1952

**Eric Emery** 1986 Otis Floyd

Sammy Greene Fritz Hanson 1948

Michael Higgins 1981 John Henry Johnson 1953

Tony Pierson Scott Regimbald Shaquille

Richardson 2016-17 Tim St. Pierre

2011-14 **Terry Tarves** 1945-47

Dione Tyler 1996 Victor Wallace

1983 Lenny Walls 2008

Dan Wicklum 1989-91

Willie Byrd

2008 Lou Cafazzo Jim Caldwell

Lawrence Deck 2001-03 Leonard Jean-

Pierre Glenn Love

2013-16 Roh Mike

1952 Cam Millar

Rill Miller 1945, 1947 Jeremy Pearl

2004 Kenny Pettway 2012

Ibrahim Tounkara 2000

Robert Turner 1986

Mike IIImer 1021

Fred Wilmot 1948 Jeff Yausie

1988 Blair Zerr 1992-94

Marc Calixte

2004-12 Glen Christian

1953 **Matt Finlay** 

1987-95 Calvin Green 1952

Marchall Hamilton

Maleki Harris 2015-17

Harry Kruger 1981-83 Rube Ludwig

**Anthony Prior** 2000-01, 2003 Doug Reid **Bob Standen** 

1949 Jeremy Williams 2014

Jonathan Williams 2013

Quincy Butler

2011 **Doug Davies** 

Eugene Fitzpatrick 1947

Bruce Green 1987-88 **Buddy Jackson** 2014-15

**Curtis Johnson** Les Lear

Steve Logosz 1946 J.R. Ruffin

2008 Gerald Vaughn Dee Webb

2009 George White 2003-06

**Terry Williams** 

Doug Davies

1991 Marc Dube

Willie Fells 2001-03 Bruno Geremia 1987-88

Aaron Hall 1996

Charleston Hughes 2008-17

Don Johnson 1947

Doug (Tank) Landry 1988-89 Gerald Miller

Marc Mitchell

Paul Alford

1951-52 Ronnie Amadi

**Chuck Anderson** 1948

Harry (Auby) Anderson 1954 Bert Clark 1953

Jerry Coody

Mike Cornell 2010 **Garrett Doll** 

1986 Jim Furev

Jack Hobbs 1945

**Harry Hobbs** 1946-47 Dexter Janke 2015-17

Shawn Lemon 2013-14

Sam Scott 2011

Bill Alexander

1946-47 Don Avery

1950 Kerry Berryman 1984-85

Wavne Blair 1999 Jermaine

Chatman 2005-06 LaMarcus Coker

**Dennis Coleman** 1972-73 Wilkerson

DeSouza 2013 Anthony

Dickerson 1978 Ronnie Fish

Ian James

Cordarro Law Les Lear

1948-49 **Bob Levenhagen** 

Sean Manning 2007

Anthony McClanahan

1995-98 Mark Moors 1981-82

Gary Mueller 1976 **Brian Pillman** 

Hassan Probherbs 2003 Kent Ring

Clare Rooney Gil Steer

1951-52 Herb Sweder 1949

Adam Thihault 2014-15

Khalid Abdullah 2006 Fd Rarry

1951 Mike Bilan

1950 **Bob Bryant** 1952-53

Harold Buchanan 1945 Lyle Green

Mert Klippert 1946 Mike Labinjo 2007-10

Deron Mavo 2012-17 Woody Strode

1948-50 Shane Walton 2005 Del Wardien

1947

Johnny Bright 1952-54 Max Caron

Norm Carter 10/18-50 Brandon Haw 2006

Harry Hobbs 1945

Saleem Rasheed Clifton Smith 2013

Derek Watson Gerry Woodlock

1945-47

Raymond Biggs 1995-98 Marcus Bradley

Ben D'Aquilar 2014-1

Joe DeForest 1988 Larry Hogue

Don Hover 1980

Kevin Johnson 1999, 2001 Mel Milbreath 1947

Kenneth Oluabode

Justin Phillins 2007-13 John Prassas

Wesley Robertson 2004 Norm Sanderson 1946

Mark Singer 1990-92 Cam Yeow

2006

Harry (Auby) Anderson 1945-49 Ray Baillie

Basil Bark 1970-77 Mike Bilan 1950-52

John Borger 1957 Mike Botterill 2009

**Kurt Burris** 1960 Morgan Clark

1960 Gerald Commisiong 2007

Duke Cook 1956 Michel Dupuis 2002-03

Jim Furey Glen Harding 1961 Willie Hector

1962 Billy Jackson

Hal Krebs 1963-67 Don Loney 1954

John Matsko 1959 **Karl McCartney** 2010-15

**Bob Mike** 1953 Vernell Quinn

1020 Sebastian Rov 2005 Jacki Simpson

1961 Walter Spencer 2006

Davanzo Tate 2009 Julian Wilson

Chick Chikowski

1948 Jason Clemett 2003

Jimmy Gilkes 1946 Lester Harper

**Ron Hopkins** 1983 Robert McCune Mark Nelson 1980-82

**Charlie Power** 2014-1

Donovan Robinson 2012

Art Scullion 1960 **Dave Shaw** 

1961 **Wally Stephens** 1947

Larry Tittley 1976-79 Chuck Zickefoose

1965-68

George Alexander 1945-47

Akwasi Antwi Larry Barker

1982 Tristan Black 2009

Maalik Bomar 2014 Alvin Bowen 2013

Gordon (Porky) Brown 1950-51, 1953 Cliff Cyr

1952 **Garrett Doll** 1985 **Bob Griffin** 

Bert lannone 1948-49 Fred James

1968-75 Bill Jennings 1957

Roy Jenson Andy Jonassen

1976-80 Lamar Leachman 1056 Dale Parsons

1960-66 John Prendergast 1956

Corbin Sharun 2015 **Neil Ternovatsky** 2007-08

Andre Young 1983 Chuck Zickefonse 1957-58

Ron Capham

1969 Yannick Carter 2013-14 **Brian Clark** 

Justin Conn 2011 Wynton McManis

Cameron Ontko 2015

John Reykdal

Juwan Simpson 2008-09

Ken Sluman 1946-47 Keith Spaith 1948-53

Bob Agler 1951

Frank Balkovec 1988-89 Herh Canozzi

1952 **Ernie Choukalos** 1949

Antonio (Tony) Ficklin 2006

**Bob Harrison** 1945-46 Gordon Hogarth 1950

Malik Jackson Cordarro Law

2013 Pat MacDonald

Jim McGill Vernon Quick

1953 **Alex Singleton** 2016-17

Dave Tomlinson Sean Ware

2011 Ollie Bakken

1976-79 Lanny Boleski 1965

Harld (Bubba) Bridges 1975

Gordon (Porky) Brown 1954-60 Bill Crawford

James (J.R.) Dillard 1989 Mel Embree

1961-64

Roger Goree **Norm Hopely** 

1981 Rill Johnson 1961 **Evan Jolitz** 

Stan Kaluznick 1950 Rill McMahon

1951 Jav McNeil

Mike Palumbo

96

**Paul Rowe** 1945-50 Billy Roy

Kevin Powell

1968-70 Lee Spivey

**Bob Westlake** 1952-53

Spencer Wilson 2011-17



1986-87

Larry Anderson 1961-67 Rort Rordon 10/6

Gary Campbell 1976

**Larry Carr Gordon Evans** 

1947 Donava Fann

1987-88 Ted Foret 1960

Floyd Harrawood 1956

Tom Humphrey 1978-79 Jeff Inalis 1980-84

Alondra Johnson 1991-2003 Tom Kudaba

Granville (Granny) Liggins 1968-73

Rodney Lossow

1988 Dick Lynch

1950 Brian McLaughlin

1977

Ken Moore

Ray Nettles 1980

**Bill Norton** 

Bob O'Neill 1958-60

John Prendergast

1956 Bill Pullar

1952-55 Rudy Singer

1948-49 **Don Sutton** 

**Russ Thorman** 1957

Doug Turner

1949

John Blyth 1960

Jerry Campbell 1976

**Wayne Cuncic** 

Mickey Doyle

Miles Gorrell 1979-81 **Rill Graham** 

1961 Vern Graham

Cedric Gyles 1948

Willie Hector 1963 **Brian Hitchings** 

1990 **Riley Jones** 

**Hal Krebs** 

Dave Means

Herb Schumm 1967-73 **Bobby Singh** 

2007 **Bert Sparrow** 1946

Don Stephenson 1963-65 Frank Thrasher 1963

Rob Waite Tom Walker

Rahim Abdullah

2005-06 Ron Allbright

Denny Chronopoulos 1995

William Daniels

1981 **Mark Dewit** 

2012

**Harry Doering** 1983

**Brad Erdos** 

**Edwin Harrison** 2010-1

Jack Holdsworth

**Gerry Hornett** 

Reginald Irving

**Harry Langford** 1954-58 Pat Mahon

Thomas Rayam

**Greg Reynard** 1989 Randy Scott

1980 Dan Skutack

Dean Bandiera 1954-55

Jerry Campbell 1966-68

Zac Carlson

Pierre-Luc Caron 2016-17

Jim Christoff

1960 Riley Clayton

Ernie Danjean 1960-63

John Forzani 1971-76 **Bob Geary** 1956

George Hansen

Wayne Harris, Jr.

David Heasman 2000-03 **Bob Lubia** 1978-81

Alex Macklin 1955-56 Robert (Rob) McDonald

1991-92 **Harold Raymond** 1946-47 Bert Shantz

1945 Len Skinner **Rob Smith** 

1986-88 Paul Swiston

Doug Brown

1958-60 **Bob Geary** 1955-57

Wayne Harris Ken Keir

1949-53 Bob Leatham

1946-48 Alex Macklin

Dave Tomlinson

1954

Marc Calixte

Randy Chevrier 2008-15 Scott Coe 2004-07

John Coflin **Doug Davies** 

1990-94 Floyd Harrawood 1956

**Burdette Hess** Chris Hoople

William Klym 1946-47 Tom Krebs

1979-83 Rill Kushnir 1954

Blain Lamoureux

Craig McLeod

Ted Milian 1983 Tonv

Pajaczkowski 1957-65 **Shont'e Peoples** 1998, 2000

Mike Spitzer 1968

Skippy Spruill 1967 Jameer Thurman

Ron Allbright 1956-60

John Atamian 1970-72 Walter Ballard 1983-84

Rill Blackhurn 1951-52 Chris Burns 1997

Justin Canale Joe Carruthers 1961

David De La Perralle 2005 Oattem Fisher

Fred Flemina 1962-65 Fred Forsberg 1966

**Harold Holton** Roy Jenson

Karl Lavoie 2015 Bill McCourt

Anton (Tony) Momsen

1953 Ken Moore 1946 **Bob Morgan** 1955

Billy Peach **Bob Poley** 1985-88 Rav Watrin

1969

Travis Arnold 2004 Ed Bohjland

1966 Lou Cafazzo 1991-93 Brander

Craighead Ernie Danjean Antonio Hall

2008-09

Jack Lamb

**Marion Latimore** 1972-74

Rob Lueck 1966-70 Tyler Lynem

**Don Paquette** Thomas Rayam

2000-01 Cam Thorn 2016-17

Frank Thrasher 1963

Don Walsh 1954-55 James West 1982-84

Leo Blanchard 1988-91

Jock Hannabach **Robert Lee** 

1961 **Bob Lubia** 1982-85 Phil Muntz

1956 Steve Myddelton **Randy Richards** 

Rocco Romano 1987 1992-

2000

Gilles Archambault 1954-55 Derek Armstrong

2006-08 Shane Bergman

Paul Blenkhorn 2000-01 James (Jim) Bond 1971-75

Samir Chahine Randy Chevrier

2005 .loe Clausi 1990 Dan Comiskey

2010 **Bruce Covernton** 1992-96 **Harold Hallman** 1026

Pat Holmes 1962-65 Dick Huffman 1956-57 Fred James

**Gus Kasapis** 1966 Obby Khan

2012 Reggie Lewis 1977-81

**Bob Martin** 

Lorne Reid 1958-61 **Bob Shaw** 

1951-53 **Byron Thomas** 

**Tony Washington** 

Randy Ambrosie

1985 Ray Baillie Opie Bandy

1959-61 Randy Besler 1981 Gerald Cadonan

2011 Eric Christensen

1957 **Godfrey Ellis** 2005-09 Roy Jokanovich

1962-64 Craig Koinzan 1969-74

William Lide 1974 Jerry McLurg

Larry Moore 1974-75

Bob Morgan 1956 Tom Spoletini

Willie Thomas 1977-79, 1983-84

Tuufuli Uneresa 1975

**Ucambre Williams** 2016-17

Norm Winton 1968

Stanley Bryant 2010-11 John Comiskey 2005-07

Seth Dittman Ken Dombrowski 1979-81

Llovd Fairbanks 1989 **Edwin Harrison** 2012-15

**Pat Hinds** Dennis Kemp 1971

Jung-Yul Kim 1996, 1998-99 Don Luzzi Alan MacLean

1978

**Geary Murdock** 1974-75, 1977 Jesse Newman 2008-09

Tom O'Brien

**Bobby Pandelidis** 1994

**David Ponder** 1986 **Bobby Singh** 

Randy Trautman 1982-85

Lanny Boleski

1966-73 Jack Campbell 1987

**Don Chumley** 1985 George Gilbert 1986

Rick Goltz 1983 Jon Gott 2009-13

Bill Henry 1991 Pierre Lavertu 2014-16

John Malinosky 1978 Rohn Mever 1996-99

Steve Morley **Ron Paggett** 1980-81

David Pol O'Lester Pope 2002-03 Lorne Sherbina

1974-77

Ron Allbright 1961-67 **Bruce Beaton** 

1995 **Brian Belway** 1986-87 **Doug Brown** 

J'Micheal Deane 2011-13 Derek Dennis 2015-16

Wayne Drinkwalter 1996 Max Huber

1972-76 Ed McAleney 1977-83 Ken Moore

1991-94 Jeff Pilon 2000-09 Chuck Quilter 1960

**Justin Renfrow** 

Robert Robinson 1999 James Walker 1985-86 **Craig Watson** 1988-89

Ben Archibald 2008-10

Harold Reatty 1961

**Ernie Choukalos** Larry Cooper 1952

**Larry Dibbles** 1973

Jerry Dobrovolny 1983-84 Norm Dutton

Dan Federkeil 2013-17 **Burdette Hess** 

1956-57 Frank Kosec 1981

Roger Kramer 1965-70 Sean McKeown

Mark Moors 1980

Mike Palumbo 1987-90

**Taylor Robertson** 2003-06 Jim Seymour

10/0-51 **Gordon Stewart** 

Jerry Sturm 1959-60

Leo Sweeney **Bill Yelverton** 

1960 Lou Zivkovich

1961-64 Stanley Bryant

2012-14 Bryan Burnthorne 1956

Fric Christensen

**Grant Cyitanich** 1972

John Estes 2015

Llovd Fairbanks 1975-82

1990-91 Dan Ferrone

1989 Alexandre Gauthier 2005-06

George Hansen 1960-66 Floyd Harrawood

1954 1957 **Garrick Jones** 

**Harry Langford** 

1950-53 Tim O'Noill 2008-11

Tony Pajaczkowski 1955

Paul Palma **Rod Pantages** 1948-49

**Bob Trygstad** 

Steve Wilburn

Don Campora

Jamie Crysdale

1993-2005

Wes Ediger

Ed Henke

Mike Horton

Franklin King

**Kevin Loorman** 

Jody Medford

Larry Moore

Pajaczkowski

Rudy Phillips

Walt Radzick

Andre Roundtree

**Ramsey Simmons** 

**Brian Strong** 

Dick Suderman

Dimitri Tsoumpas

**Garry Williams** 

Fred Worthy

Chuck Brislin

Fred Childress

1996-2003

**Bob Franks** 

Na'Shan Goddard

Roman Grozman

2016

Rob Lazeo

Kevin Molle

Ken Whitney

**Chris Williams** 

1983-84

1992

Mike Fanucci

1985

1976

1984-85

1964-68,

1970-72

2008-13

1958-59

1976

Tonv

1956

1988

1976

1979-80

1981-82

1983-85

J.T. Seaholm 1958 Lou Cafazzo Len Skinner

1989-90 **Andrew Carter Dave Costa** 2007

Fabio Filice

Kari Yli-Renko

2008 Flovd Harrawood

**Brett Jones** 

2013-14 Dave Kirzinger

1978-86 Sean McKeown

**Bohby Pandelidis** 1995

**Bob Redkey** Greg Schaefer

**Ouinn Smith Todd Storme** 1992-93

Srecko Zizakovic 1991

Raymond Biggs

1993-94 Bruce Claridge

1961 Dick Clark

Ross Coyle 1960 Jim Furlong

1962-73 Norm Hill **Curry Juneau** 

1961 Stan Kaluznick

1950-53 Rob Larsen

Bill McKenna 1955-56 Ken Moore

1983 Latario Rachal 2003

Willie Roberts 1957 Rae Ross

**Rob Viccars** 1975-81

Johnny Aquirre

1948-50 Willie Barber 1960-61

**Bob Branyan** Frank Budd 1965-66 John Childress

1962

Jay Christensen

Henry (Hank) Dermer 1952

Brvan Engram 1956-58 Dave Herbert

Rick Konopka 1975-76

Jim Lipinski 1951 **Brian Marcil** 

1970-74 Bill McKenna

1963 Tom Miner

1954-55 Octavius Morgan

Hal Newton 1958-59 Fd O'Bradovich

1961 Don Robb

Lemarcus Rowell 2008 Harvey Wylie

1964 Ezzret (Sugarfoot) Anderson 1954

Jim Christoff Bruce Claridge

1963-64 Don Cowie 1975

Jerry Janes 1960

Ross McCallum 1952 Bernie Morrison

1978-88 Peter Petcoff 1053

Bill Pullar 1956

**Hal Reeves** 1955

Al Schlosser 1960-61 Art Scullion

Gerry Shaw 1965-74 George Tait 1962

Rupe Andrews

Lanny Boleski 1965 Jim Cain

George Carr 1966 Fred Forsberg

1966 Joe Forzani 1968-75

Jack Gotta

William James 1984 Jack Meakin 1955-56

Frank Andruski 1966

John Bennett 1958 John Borger

1956 Melvin Bradley 2002

Parri Ceci 1985 Tom Chandler

1977 Miles Gorrell 1978 1982 Pete Manning 1962-65

Paul McKay John Prendergast

1957 Mitchell Price 1988-90

Ken Robinson John Senst

**Henry Sovio** 1975-76 Anwar Stewart

John Alderton 1956

Harold Beatty 1962

Ed Henke **Tom Higgins** 1976

Pat Holmes 1962 Garv Kerr

1972 Stu Laird 1985-96

Blain Lamoureux 1974, 1977-78

Don Luft 1055 Scott MacArthur

1981 **Bill Mintsoulis** 1983

Ron Payne 1963-69 Al Rankin

Ernie Warlick 1957-61

Jim Baker 1976-78 Randy Chevrier 2005-07

Joe Fleming 2000-01.

2003-04 **Bob Frazier** 

**Herm Harrison** 1964-72

Cordarro Law 2012

Peter Lazetich Johnny Owens 1976

Marshall Toner 1986-91

Lvall Woznesensky 1979 1984

Willie Barber

1961 Paul Blenkhorn

Paul Cheng 2002 Pat Claridge

1968 Royal Copeland

1950-5 Knox Culpepper 1985

Ben D'Aguilar 2013 Reuben Frank

Frankie French 1949 Tearrius George

**Rodney Harding** 

John Helton 1969-78 Len Hill

1948 **Conrad Hitchler Larry James** 

1982 Tom Johnson 2009-10

Phil I ohmann 1962 Bill McKenna

1959-61 Jerry McLurg

1965 Mark Moore 1991 Darrell Nicholson

1985 Jeff Pilon

David Pol 2001

Alric Arnett 2013 Vince Goldsmith 1985-87

Robert Johnson 2002 Ricky I lovd

Joe March 1989

**Hal Newton** 

John Pyeatt 1956-57 Willie Roberts 1955

**Ed Simms** George Small 1981-83

Walter Ballard 1990-91

Gene Brito 1954 Steve Brown 1973

Darran Hall 2001 Frank Marof

1992-93 **Greg Reynard** 1988

Glenn Scolnik 1975

Ted Alford 2004

Bruce Boa 1952 Vic Chapman

.leremaine Coneland 2005-09

Gene Filipski Johnny Forzani

2010-12 Cedric Gyles 1950-51

Mickey Haiash

Stan Heath 1954 Kamil Loud

2001 Willis Marshall 1998-99

Darnell McDonald

Marken Michel

Jamal Nixon 2016 **Eric Rogers** 2014-15

Joseph Rogers 1997 **Kevin Simien** 

Bill Stevenson 1955-5 Don Walsh

1953 **Dick Washington** 1957-58 **Brian Wiggins** 

1993-94

Jabari Arthur

Don Bailev Al Carmichael Tyrone Williams 1959 1995

**Cotton Davidson** 1958 Stacev Dawsev

1988-89 Jim Finks 1957

Beau Gibbs 2006

Rakari Grant 2016 **Gerald Harris** 

Jamie Harris

1986

Greg Hetherington 2007-08

Michael Jennings 2008

Will Johnson 1989-96

Ronnie Knox 1956 Blaine Kruger

2009 Sulecio Sanford 2004

**Bob Sawyer** 

Terrence Wilkens 2005

Alex Yakunin 1955

Farwan Zuhedi 2001

Andre Arlain

1998-2000 Don Blair

Juwan Brescacin

Jerry Gordon 1987

Joe Kapp

Nik Lewis 2004-14 Will Moore

1992-94 Mark Nelson

1983-85

Lvnn Bottoms

1954-59 Juwan Brescacin

Romby Bryant 2009-12

Albert Connell 2003-04

Derrick Crawford 1990-93

Ron Johnson

Travis Moore 1994, 1996-02

Terrence Patrick 2005

Titus Ryan

Nathan Slaughter

Don Bailey

1985-89

2008

**Nate Curry** 

Tyree Davis

1995-96

Ray Jacobs

1998-01

2005

Gonzalo Floyd

Tim Hawthorne

**Martay Jenkins** 

Eric Johnson

**Darcey Levy** 

Ken Moore

Joe Pagliei

Eric Riddick

Don Robb

**Larry Robinson** 

Landan Talley

Flijah Thurmon

Louis Wacker

**Greg Wilson** 

Nobby Wirkowski

2010-12

1956-57

2015-16

1957-59

Fred Bailev

Carl Bland

Dan Disley

Mike Fmery

1986-87

**Neil Ferris** 

Wilf Godfrey

Julan Lynch

Dave McFarlane

Denis Montana

Ron Morris

Phil Muntz

1950-52

Ron Kelly

1953

2004

1999

1991-92

2006

1961

Kenvatte Morgan

1984

2003

Reggie Begelton

Eugene Belliveau

1956

Ken-Yon Rambo 2005-11

Hugh Simpson 1958-59 **Brock Smith** 

Brian Nugent

Craig Spear

Joe West 2012-16

Jackie Chambers

2009 Ron Clinkscale

Tom Dickerson 1955

Ted Duncan 1957-58 **Bob Early** 

1950 Albert Endriss

Gene Filinski 1959 Mark Gehring 1987

**Howard Graves** 1956 Billy Bob Hebert

Teyo Johnson

Wane McGarity 2002-04 **Anthony Parker** 

Kamau Peterson

Harry Rothwell 1955

Paul Salata Demetrius

(Peewee) Smith 1990-95 Marshawn Tucker

**Lowell Wagner** 1954

Spencer Armstrong 2013 Jabari Arthur 2008

Chris Bleue 1988 Jacques

Chapdelaine 1989

Simon Charbonneau-Campeau 2014-16

Glen Christian 1954-55

Aubrev Cummings 1998-2001 Ariei Franklin Chris Jackson

2008

Blake Machan Jim Morse

1957-58 Kevin Reid 1995-96

Jim Sides George Tait

J.R. Tolver 2007 Gerald Wilcox 1997

Ray Alexander

Andre Arlain 2003-04 Jason Armstead 2012

Shawn Beals 1990-92

**Eddie Britton** Grea Carr

Jay Christensen

Vince Danielsen 1994-2001 Tony Dennis

Kori Dickerson

**Maury Duncan** 1958 Vern Graham

Michael Harper 1984-85

Markus Howell 2006-09 Kamar Jorden

Ron Kelly Ken McFadden

Dominic Moselle 1955

Jerry Parrish 1982 Willard Sherman 1953

Keith Spaith 1954

**Kenny Stafford** Al Valdes

1956-58 Ron Wheeler 1987

Chris Bauman

Marc Boerigter 2000-01, 2007 **Eddie Britton** 

1993 **Eddie Brown** 1990 Sederrik Cunningham 2014-15

**DeVaris Daniels** 

Versie Gaddis

James Hundon 2003 Jermaine

Jackson 2009-10 Nate Johnson 1984

Scott MacArthur 1982-83

Denis Montana 2004 Laurence

Thompson 1985 Michael Wade 1984

Ed Williams 1998

Reggie Williams 2008 **Larry Willis** 

1986-89

Harland AhYou 1998 Sandy Armstrong

Tim Cofield 1991-92

**Adrian Davis** 2011

Flint Fleming Julian Jenkins

2008 Mike Klassen 2017

**Etienne Legare** 2013 Ivan Livingstone

1954-55 Chris McCov 2011-12 Aries Monroe

Robert Robinson 1997

**Quinn Smith** 2014-16 Jude Waddy

2005 **Clinton Wayne** 2001

Harvey Wylie 1956-59

Demonte' Bolden

Justin Brown 2009 **Kevin Dixon** 

**DeQuin Evans** 2014-15

Tearrius George 2009-10 Mark Gunn 1999

Ron Kelly 1958-59

Pat MacDonald **Demetrious Maxie** 

2003-07 Doug (Baz) Nagle 1954-57

Duncan O'Mahony **Henry Newby** 

1998 Marvin Pope 1992-97 Mike Rose

Ray Savage **Quency Williams** 1987-88

Wavne Aiken

1959 Steve Anderson

1997-99, 2002 **Anthony Gargiulo** 

Bryan Hall 2017 Willie Harvey

Ralph Jarvis 1989

Brandon Jordan **Bud Korchak** 1957

Khari Long Shawn Mayne

Jason Medlock 1995

Peter Muir 1954-56 Sheldon Napastuk

2003-06 DeWayne Patterso 1995-96

Al Pollard 1957 **Henry Smith** 1990

Michael Stover **Gary Williams** 

1958 Steve Anderson

1996 Rill Rall 1960

Glen Christian 1957 Barry Cyr 1958-59

**Howard Hodges** 2008 Jim Hook Micah Johnson 2013-16

**Eddie LeBaron** 1954 Danny Mason 2017

Terrence Patrick

DeWayne Patterson 1997 Marc Pilon

1999-01 Odie Posev 1955

Dan Runge 1985 **Ed Simms** 

**Dorian Smith** Jason Taylor 2004

Fred Tesone 1955 Kent Warnock

1987-92 Aston Whiteside 2017

Aaron Williams 2002

Frank Beltre

2014-16

Brian Bulcke 2011-12 Steve Dankewich

Kashawn Fraser 2017 Chuck Holloway

1958 Mike Landry

Anton (A.J.) Lindsay

Marcus Parker 2007-08 Don Stone

Jeff Traversy 1997-02 Alex Yakunin

105/

Stevie Baggs

Ray Bernard Freddie Bishop III 2013-15

Don Caraway 1957 DeVone Claybrooks

2009-11 Joe Cooper

James Cotton 2002 Ja'Gared Davis

Mel Dillard 1958 **Derrick Ford** 

2004 Calvin Green 1954

Harald Hasselbach 1990-93 **Lemont Jeffers** 

1987-89 **Earl Lunsford** 

Jermaine Miles 1997-99 Ron Morris 1959

**Mark Pearce** 1994-95

Clav Roberson Robert Rodriguez

2006-07 **Anthony Watson** 2002

Keron Williams 2007

Demonte' Bolden 2012-14

Steve Carpenter 1984-85 Jason Clemett

2000 John Coflin 1986

**Randy Colling** 

Rob Forbes Stan Kaluznick 1954

Bronzell Miller 1996-99 Zach Minter

2016 Miguel Robede 2006-10

**Tyrone Rodgers** 2002

**Garrett Smith** 2003-04 Anthony Woodson 1985-86

Srecko Zizakovic 1990-95

Dave Amer 1982

Dwan Brandon 1991 Ron Clinkscale

Jerome Davis 2000 Garrett Doll 1987

Ken Ford 1988-90 **Eddie Freeman** 

Alain Kashama 2009 **Eddie Macon** 

1954 Sean McKeown 1984-85

**Duncan O'Mahony** 2002-03 Jerame Southern

2005 **Anwar Stewart** 2012

John Syptak 2007 Derek Wiggan

2015-17 Keron Williams

Joe Yamauchi 1955-56

Earl Audet

Jim Bakthiar 1958 **Brandon** 

Boudreaux 2015-16 **Ernie Brown**  Joe Delvecchio 1951, 1953

**Torrey Davis** 2011-12 **Roy Gardiner** 1951

Gus Knickerehm

**Cameron Legault** 

1951-52

Mark Odom

Harry Rothwell

**Ron Stewart** 

**Corey Terry** 

Luis Vasquez

James Vaughters

**Howard Waugh** 

Antwone Young

**Odell Willis** 

2002-04

1999

1991

1957

2002

1957

Ladrelle Bryant Daniel Greer 2006 **James Burgess Kevin Huntley** 

2002 James Cotton Don Klosterman 2001 1955-56

Jim Davis 2009 Kai FIlis 2003

Lubo Zizakovic

Stacy Evans 1997 **Harold Hallman** 

1987-88 Michael Kashak

> **Earl Lunsford** 1959 **Corey Mace** 2010-14

Earl Mackey 1997-98 **Bob Meyers** 

1955 Mark Pearce 1993 Dean Renfro

1956-57

Veryl Switzer

Kenny Walker 1994-95 **Howard Waugh** 

1954 Ed West 1956

Ace Bailey

1945 Lou Benini 1945

Joe Blanchard 1954 Dick Bradley

**Neal Cameron** 

1945 \* Campbell 1950

Al Hammond 1946 Larry Haynes 1946

**Bill Horton** 1956 Irvine Kelsey 1945

Darcy Krogh 1981

Bill Pattemore

Jim Powell 1947, 1949 Dave Queen 1946


Dan Shaw Nanjo Singh

Joe Turner 1949 **Bill Werth** 1945

\*First name unavailable



# **EXECUTIVES**



### **MANAGING PARTNERS**

2008	Ted Hellard
2009-10	Ted Hellard
	(Football Operations)
2009-11	John Forzani
2012	John Forzani/Ken King
2013-present	Calgary Sports and Entertainment Corporation

### **CHAIRMAN OF THE BOARD**

.....Bill McKay

### **OWNERS**

Lawrence Ryckman
Sig Gutsche
Michael Feterik
Calgary Stampeder Limited Partnership
Calgary Stampeders 2012 Limited Partnership
Calgary Sports and Entertainment Corporation

### **GENERAL MANAGERS**

Larry Price
John T. Thompson
Archie McGillis
Bob Robinett
Bob Masterson
Jim Finks
Rogers Lehew
Gary Hobson
Jack Gotta
Walter Prisco
Earl Lunsford
Norman L. Kwong
Wally Buono
Matt Dunigan
Jim Barker
John Hufnagel

### **PRESIDENTS**

1 11601061110	
1945-47	Jack M. Grogan
1948-51	
1952	Cecil E. "Cec" Chesher
1953	Donald P. McLaws
1954-55	Ed O'Connor
1956-58	Mervyn A. "Red" Dutton
1959	Edward H. LaBorde
1960-67	George L. McMahon
1968	Pat Mahoney
1969-70	Gordon Burton
1971-72	Roy Graves
1973-74	Tony Anselmo
1975-76	Roy Jennings
1977-78	Art Evans
1979-80	Frank Finn
1981-82	Howard Paillefer
1983-84	William L. Britton
1985	J.P. (Pat) Peacock
1986	L.A. (Larry) Shaw
1987	Vern Siemens
1988	Norman L. Kwong
1990	Norman L. Kwong
1991-95	Lawrence Ryckman
1996-03	Stan Schwartz
2003	Mark McLoughlin
2003-04	Ron Rooke
2005-07	Ted Hellard
2008-09	Scott Ackles
2010-12	Lyle Bauer
2013-15	Gordon Norrie
2016-present	John Hufnagel

# **ALL-TIME RESULTS**

ALL'I	IIVIE NE	DL.	
1945 (0-0)			
Head coach: De	an Griffing		
	regular-season gan	nes	
West semifinal	(total-point):		
Oct. 27	at Regina	W	3-1
Nov. 3 West final:	Regina	W	12-0
Nov. 10	at Winnipeg	L	5-9
	at willingog	_	0 0
1946 (5-3)			
Head coach: De			
Sept. 2	Regina	W	9-0
Sept. 7 Sept. 9	at Regina at Winnipeg	W	6-0 3-1
Sept. 16	Winnipeg	L	5-13
Sept. 21	Regina	W	19-7
Oct. 5	at Regina	L	9-10
Oct. 7	at Winnipeg	L	3-6
Oct. 12	Winnipeg	W	6-0
Home: 3-1, Awa			60-37
West final (total Oct. 26	-point): Winnipeg	W	21-18
Nov. 2	at Winnipeg	L	0-12
	1.0		
1947 (4-4)			
Head coach: De			
Sept. 8	Winnipeg	L	11-13
Sept. 13 Sept. 27	Regina at Regina	W L	16-11 7-12
Sept. 29	at Winnipeg	L	0-16
Oct. 6	Regina	W	9-8
Oct. 11	Winnipeg	W	25-13
Oct. 25	at Regina	W	6-5
Oct. 27	at Winnipeg	L	5-15
Home: 3-1, Awa			79-93
West final (total	at Winnipeg	L	4-16
Nov. 11	Winnipeg	W	15-3
Nov. 15	at Winnipeg	L	3-10
1948 (12-0)	GREY CUP C	<b>ЦЛМ</b> Б	אחוכ
Head coach: Le		11-11-11	10115
Aug. 25	Saskatchewan	W	12-1
Aug. 30	Winnipeg	W	30-0
Sept. 3	at Winnipeg	W	10-5
Sept. 6	at Saskatchewan	W	14-8
Sept. 13	Winnipeg	W	18-0
Sept. 25 Oct. 2	Saskatchewan at Saskatchewan	W	13-12 12-11
Oct. 4	at Winnipeg	W	26-6
Oct. 9	Winnipeg	W	35-3
Oct. 16	at Saskatchewan	W	8-7
Oct. 18	at Winnipeg	W	21-8
Oct. 23	Saskatchewan	W	19-0
Home: 6-0, Awa			218-61
West final (total Nov. 6,	at Saskatchewan	Т	4-4
Nov. 11	Saskatchewan	W	17-6
Grey Cup at Var	sity Stadium in Tor		
Nov. 27	Ottawa	W	12-7
1949 (13-1)			
Head coach: Le	s Lear		
Sept. 5	at Edmonton	W	20-6
Sept. 10	0 1 4 - 1	W	22-19
	Saskatchewan		
Sept. 12 Sept. 17	Winnipeg at Winnipeg	W	32-7 20-1

W

at Saskatchewan

13-1

Sept. 24	Edmonton	W	41-5
Oct. 1	at Edmonton	W	12-8
Oct. 8	at Saskatchewan	W	10-3
Oct. 10	at Winnipeg	W	3-0
Oct. 15	Edmonton	W	31-6
Oct. 22	Saskatchewan	L	6-9
Oct. 24	Winnipeg	W	22-11
Oct. 29	Edmonton	W	27-0
Oct. 31	at Edmonton	W	11-1
Home: 6-1, A	way: 7-0		270-77
West final (to	otal-point):		
Nov. 5	at Saskatchewan	W	18-12
Nov. 11	Saskatchewan	L	4-9
Grey Cup at	Varsity Stadium in Tor	onto:	
Nov. 26	Montreal	L	15-28
1950 (4-10	<b>)</b>		
Head coach:	Les Lear		
Aug. 26	at Saskatchewan	L	12-25
Aug. 28	at Winnipeg	L	4-7
Sept. 2	Edmonton	L	13-19
Sept. 4	at Edmonton	L	8-18
Sept. 9	Saskatchewan	L	11-16
Sept. 11	Winnipeg	W	13-6
Sept. 16	Edmonton	L	22-29
Sept. 23	at Edmonton	L	8-33
Sept. 30	Winnipeg	L	0-20
Oct. 2	Saskatchewan	W	16-13
Oct. 7	at Winnipeg	L	13-25
Oct. 9	at Saskatchewan	L	0-21
Oct. 14	at Edmonton	W	19-12
Oct. 21	Edmonton	W	13-7
Home: 3-4, A	way: 1-6		152-251
40.54 (4.40			

### 1951 (4-10)

Head coach: Les Lear							
Aug. 25	at Saskatchewan	L	1-8				
Aug. 27	at Winnipeg	L	24-34				
Sept. 1	Edmonton	L	17-18				
Sept. 3	at Edmonton	L	0-5				
Sept. 8	Saskatchewan	W	9-7				
Sept. 10	Winnipeg	W	18-12				
Sept. 15	Edmonton	L	15-30				
Sept. 22	at Edmonton	L	11-30				
Sept. 29	Winnipeg	L	18-33				
Oct. 1	Saskatchewan	L	12-22				
Oct. 6	at Winnipeg	W	18-16				
Oct. 8	at Saskatchewan	L	18-28				
Oct. 13	at Edmonton	L	18-31				
Oct. 20	Edmonton	W	26-25				
Home: 3-4. A	way: 1-6		205-299				

### 1952 (7-9)

Head coach: L	Head coach: Les Lear							
Aug. 23	at Winnipeg	W	12-8					
Aug. 25	at Saskatchewan	W	21-14					
Aug. 30	Edmonton	W	14-7					
Sept. 1	at Edmonton	L	10-17					
Sept. 6	Saskatchewan	L	8-18					
Sept. 8	Winnipeg	L	6-7					
Sept. 13	at Saskatchewan	W	30-20					
Sept. 20	at Edmonton	L	18-35					
Sept. 22	Edmonton	L	9-10					
Sept. 27	at Saskatchewan	W	16-9					
Sept. 29	at Winnipeg	L	28-39					
Oct. 4	Winnipeg	L	30-41					
Oct. 6	Saskatchewan	W	30-27					
Oct. 11	at Edmonton	W	33-30					

Sept. 19

Oct. 13	Edmonton	L	10-16	Sept. 1	Saskatchewan	W	27-17
Oct. 18	Winnipeg	L	18-42	Sept. 8	at BC	L	15-45
Home: 2-6, A			293-340	Sept. 10	Edmonton	L	15-28
	al (total-point):			Sept. 15	Winnipeg	W	16-6
Oct. 22	Edmonton	W	31-12	Sept. 17	at Saskatchewan	L	1-18
Oct. 25	at Edmonton	L	7-30	Sept. 22	at Edmonton	L	0-52
4055 /5 45	(a)			Sept. 29	Winnipeg	L	14-37
1953 (3-12	<del>!</del> -1)			Oct. 6	at BC	L	7-24
Head coach:	Bob Snyder			Oct. 8	Edmonton	L	8-36
Aug. 29	at Saskatchewan	W	29-17	Oct. 15	BC	L	21-22
Aug. 31	at Winnipeg	L	10-16	Oct. 20	at Winnipeg	W	25-17
Sept. 5	Edmonton	L	6-18	Oct. 22	Saskatchewan	W	29-19
Sept. 7	at Edmonton	L	5-19	Oct. 27	at Saskatchewan	L	0-33
Sept. 12	Winnipeg	W	23-14	Home: 3-5, A	lway: 1-7		229-410
Sept. 14	Saskatchewan	L	2-34	1957 (6-10	n)		
Sept. 19	at Winnipeg	L	15-16				
Sept. 26	at Edmonton	L	6-15		Otis Douglas	147	
Sept. 28	Edmonton	L	12-21	Aug. 19	BC	W	8-1
Oct. 3	at Winnipeg	L W	17-24	Aug. 24	Edmonton	W	10-6
Oct. 5	at Saskatchewan Edmonton	I V	9-8 13-34	Aug. 26	at BC Saskatchewan	W	22-20
Oct. 10 Oct. 12	at Edmonton	L	6-22	Aug. 31 Sept. 9	at Edmonton	L	26-22 2-22
Oct. 17	Saskatchewan	L	18-24	Sept. 14	Winnipeg	L	13-40
Oct. 19	Winnipeg	Ĺ	6-18	Sept. 16	at Saskatchewan	L	27-44
Oct. 24	Saskatchewan	T	13-13	Sept. 21	at Winnipeg	L	7-30
Home: 1-6-1,		- '	190-313	Sept. 25	BC	W	22-21
			100 010	Oct. 5	Saskatchewan	W	36-9
1954 (8-8)				Oct. 7	at BC	L	1-27
Head coach:	Larry Siemering			Oct. 12	at Edmonton	L	7-46
Aug. 21	at Winnipeg	L	5-17	Oct. 14	Edmonton	L	6-32
Aug. 23	at Saskatchewan	L	7-11	Oct. 19	Winnipeg	L	7-31
Aug. 28	Saskatchewan	W	34-0	Oct. 26	at Saskatchewan	L	14-32
Aug. 30	Winnipeg	W	41-0	Oct. 28	at Winnipeg	L	13-30
Sept. 4	BC	W	34-0	Home: 5-3, A	way: 1-7		221-413
Sept. 11	at Edmonton	L	11-30	West semifir	nal (total-point):		
Sept. 13	Edmonton	W	20-6	Nov. 9	at Winnipeg	Т	13-13
Sept. 18	at BC	L	4-9	Nov. 11	Winnipeg	L	3-15
Sept. 25	Saskatchewan	W	18-10	10E0 (E 0	1)		
Sept. 27	Winnipeg	L	4-6	1958 (6-9			
Oct. 2	Edmonton	L	12-13		Otis Douglas		
Oct. 4	at Edmonton	L	6-21	Aug. 18	BC	W	42-0
Oct. 9	at BC BC	W	13-6	Aug. 23	Edmonton	W	35-7
Oct. 11			42-6	Aug. 25	at BC	W	34-13
Oct. 16 Oct. 18	at Saskatchewan at Winnipeg	L W	8-19 12-11	Sept. 1 Sept. 8	Winnipeg at Edmonton	L	11-3 28-32
Home: 6-2, A		**	271-165	Sept. 13	Winnipeg	L	7-20
			271-103	Sept. 15	at Saskatchewan	L	7-20
1955 (4-12	))			Sept. 20	at Winnipeg	Ĺ	9-36
	Jack Hennemeier			Sept. 27	BC	W	29-15
Aug. 20	Edmonton	L	10-13	Oct. 4	Saskatchewan	L	14-22
Aug. 22	at BC	Ĺ	8-14	Oct. 6	at BC	L	14-15
Aug. 27	Saskatchewan	Ĺ	12-29	Oct. 11	at Edmonton	L	10-17
Aug. 29	at Winnipeg	W	15-13	Oct. 13	Edmonton	L	14-19
Sept. 5	Winnipeg	W	12-9	Oct. 18	at Saskatchewan	W	21-17
Sept. 10	at Saskatchewan	L	23-24	Oct. 25	Saskatchewan	Τ	29-29
Sept. 12	at Edmonton	L	12-24	Oct. 27	at Winnipeg	L	10-37
Sept. 19	BC	L	18-24	Home: 4-3-1	, Away: 2-6		314-312
Sept. 24	Edmonton	L	0-15	1050 (0.0	1		
Sept. 26	at Winnipeg	L	6-25	1959 (8-8)	<i>)</i>		
Oct. 3	BC	W	18-6	Head coach:	Otis Douglas		
Oct. 8	Winnipeg	L	12-13	Aug. 14	at Saskatchewan	W	28-8
Oct. 10	at Saskatchewan	L	16-18	Aug. 17	Winnipeg	L	21-22
Oct. 15	at BC	L	18-36	Aug. 20	at Winnipeg	W	23-21
Oct. 24	Saskatchewan	W	24-6	Aug. 24	BC	W	29-17
Oct. 29	at Edmonton	L	5-30	Aug. 31	Saskatchewan	W	28-10
Home: 3-5, A	way: 1-7		209-299	Sept. 7	Edmonton	L	10-16
1956 (4-12	))			Sept. 12	at Edmonton	L	20-27
				Sept. 14	at BC	L	8-14
	Jack Hennemeier (2-7)/			Sept. 21	Winnipeg	L	10-15
Aug. 18	BC	L	14-17	Sept. 26	BC	L	10-28
Aug. 25	at Edmonton	L	22-23	Sept. 28	at Saskatchewan	W	18-15
Aug. 27	at Winnipeg	L	15-16	Oct. 5	at Winnipeg	L	24-38

Ļ	ſ	٦
ŀ		
2		J
3	3	ב
ι	Ì	ī
L	ī	İ
C	I I	1
	_	_
-		7
7	7	
ŀ	1	
•	◁	
L	<b>イレクア</b>	Ì
2	>	-
Ī	Ē	₹
	S	
ī	_	1
•	-	
	-	Į
	-	1
•	7	
		4

Oct. 10	Saskatchewan	W	53-13	Oct. 27	Saskatchewan	L	15-23
Oct. 10	at Edmonton	W	41-23	Home: 3-4-1			352-335
Oct. 12	Edmonton	W	25-24		nal (total-point):		332-333
Oct. 24	at BC	Ľ	8-10	Nov. 10	Saskatchewan	W	25-0
Home: 4-4, A			356-301	Nov. 12	at Saskatchewan	W	18-7
				West final (b	est-of-three):		
1960 (6-8				Nov. 17	Winnipeg	W	20-14
Head coach:	Otis Douglas (0-2-1)/S	teve O	wen (6-6-1)	Nov. 21	at Winnipeg	L	11-19
Aug. 12	at Saskatchewan	Т	15-15	Nov. 24	at Winnipeg	L	7-12
Aug. 15	Winnipeg	L	23-38	1963 (10-	A.2)		
Aug. 18	at Winnipeg	L	7-50				
Aug. 22	BC	L	19-26		: Bobby Dobbs	14/	
Aug. 29	Saskatchewan Edmonton	W	23-15	Aug. 6	Winnipeg	W	36-27 24-8
Sept. 5	at Edmonton	L L	28-29 10-41	Aug. 12	at Winnipeg Hamilton	W	35-31
Sept. 10 Sept. 12	at BC	T	21-21	Aug. 19 Aug. 23	at Saskatchewan	W	17-16
Sept. 12 Sept. 19	Winnipeg	Ĺ	17-19	Aug. 26	BC	L	19-22
Sept. 24	BC	W	28-14	Sept. 2	Edmonton	W	13-11
Sept. 26	at Saskatchewan	L	35-45	Sept. 7	at BC	Ľ	21-37
Oct. 1	at Winnipeg	Ĺ	21-31	Sept. 14	Saskatchewan	T	4-4
Oct. 5	Saskatchewan	W	39-22	Sept. 22	at Toronto	W	50-0
Oct. 8	at Edmonton	W	31-11	Sept. 24	at Montreal	L	17-25
Oct. 15	Edmonton	W	35-17	Sept. 30	at BC	L	14-32
Oct. 22	at BC	W	22-10	Oct. 7	Ottawa	W	47-17
Home: 4-4, A	Away: 2-4-2		374-404	Oct. 14	Winnipeg	W	14-8
West semifir	nal (total-point):			Oct. 19	at Saskatchewan	Τ	33-33
Nov. 2	at Edmonton	L	7-30	Oct. 26	at Edmonton	W	45-28
Nov. 5	Edmonton	L	21-40	Nov. 2	Edmonton	W	38-24
1961 (7-9)	)				, Away: 4-3-1		427-323
					nal (total-point):	W	35-9
	: Bobby Dobbs		17-18	Nov. 9 Nov. 11	Saskatchewan at Saskatchewan	L	12-39
Aug. 7 Aug. 10	Winnipeg at Saskatchewan	L W	20-10	INOV. II	at Saskatchewan	L	12-39
Aug. 10 Aug. 19	Saskatchewan	L	15-22	1964 (12-	4)		
Aug. 15 Aug. 26	Ottawa	Ĺ	1-32		: Bobby Dobbs		
Sept. 4	Edmonton	Ĺ	9-10	Aug. 3	Saskatchewan	L	4-15
Sept. 9	at BC	W	35-17	Aug. 7	at Edmonton	W	52-15
Sept. 16	Hamilton	L	36-37	Aug. 10	at BC	L	4-22
Sept. 23	BC	W	28-9	Aug. 17	Edmonton	W	39-6
Sept. 29	at Toronto	L	19-22	Aug. 24	at Saskatchewan	W	14-13
Oct. 2	at Montreal	W	6-2	Sept. 3	at Winnipeg	W	13-10
Oct. 7	at Edmonton	W	28-21	Sept. 7	Winnipeg	W	25-8
Oct. 14	Winnipeg	L	6-25	Sept. 12	at Ottawa	L	12-52
Oct. 21	at Saskatchewan	W	22-17	Sept. 15	at Hamilton	W	20-18
Oct. 23	at Winnipeg	L	7-42	Sept. 22	BC	L	7-12
Oct. 30	Edmonton	L	8-20	Sept. 29	Toronto	W	30-25
Nov. 5	at BC	W	43-7	Oct. 4	at Winnipeg	W	24-16
Home: 1-7, A			300-311	Oct. 10	Montreal	W	23-7
	nal (total-point):	W	40.0	Oct. 17	Saskatchewan	W	42-0
Nov. 11 Nov. 13	Edmonton at Edmonton	L VV	10-8	Oct. 24 Oct. 28	at Edmonton BC	W	17-16 26-14
	est-of-three):	L	17-18	Home: 6-2,		VV	352-249
Nov. 18	Winnipeg	L	1-14		nal (total-point):		332-249
Nov. 22	at Winnipeg	Ĺ	14-43	Nov. 7	at Saskatchewan	_	25-34
		_		Nov. 9	Saskatchewan	W	51-6
1962 (9-6	i-1)				est-of-three):		
Head coach:	: Bobby Dobbs			Nov. 14	BC	L	10-24
Aug. 6	at Saskatchewan	L	6-17	Nov. 18	at BC	W	14-10
Aug. 13	Winnipeg	L	27-45	Nov. 22	at BC	L	14-33
Aug. 16	at BC	W	35-20	10CF (45	4)		
Aug. 20	BC	L	4-12	1965 (12-			
Aug. 27	Saskatchewan	Т	7-7		: Jerry Williams		
Aug. 30	at Winnipeg	L	1-26	Aug. 2	Saskatchewan	W	37-8
Sept. 3	Edmonton	W	49-17	Aug. 6	at Saskatchewan	L	18-20
Sept. 8	at Edmonton	W	17-12	Aug. 11	at Winnipeg	L	8-19
Sept. 15	Montreal	W	17-7	Aug. 18	Edmonton	W	16-15
Sept. 21	at Ottawa	W	36-32	Aug. 23	at Edmonton	W	20-4
Sept. 24	at Hamilton	W	38-21	Aug. 28	Hamilton	W	18-11
Oct. 1	Toronto	L	23-38	Sept. 6	Winnipeg	W	35-7
Oct. 6	at Edmonton	W	22-15	Sept. 11	at BC	L	10-24
()ct 13	at Winninga	۱۸/	10-15	Sant 10	at Sackatchowan	۱۸/	

W

W

at Saskatchewan

BC

15-12

21-7

Oct. 13

Oct. 20

at Winnipeg

BC

W

W

19-15

36-28

Sept. 18

Sept. 25

Oct. 2	Ottawa	W	31-18	Oct. 26	BC	W	42-23
Oct. 8	at Toronto	W	27-26	Nov. 3	at Winnipeg	L	24-28
Oct. 11	at Montreal	W	36-21	Home: 5-3, A	Away: 5-3		412-249
Oct. 16	Edmonton	W	28-19	West semifir	nal:		
Oct. 27	Winnipeg	L	0-22	Nov. 10	Edmonton	W	29-13
Oct. 31	at BC	W	20-10	West final (b	est-of-three):		
Home: 7-1, Awa			340-243	Nov. 16	at Saskatchewan	W	32-0
West final (bes				Nov. 20	Saskatchewan	W (OT)	25-12
Nov. 13	Winnipeg	W	27-9		CNE Stadium in Toror		
Nov. 17	at Winnipeg	Ĺ	11-15	Nov. 30	Ottawa	L	21-24
Nov. 20,	Winnipeg	Ĺ	12-19	1404.00	Ottawa	_	2127
		_	12 10	1969 (9-7)	)		
1966 (6-9-1)				Head coach:			
Head coach: Je				July 30	at BC	W	32-7
		L	0.01	,	Ottawa		
Aug. 3	BC		3-21	Aug. 6		L	19-35
Aug. 10	at Ottawa	L	6-13	Aug. 15	at Saskatchewan	L W	8-24
Aug. 13	at Hamilton	L	3-21	Aug. 20	at Winnipeg		17-10
Aug. 17	Saskatchewan	W	26-1	Aug. 25	Hamilton	L	26-27
Aug. 23	at Winnipeg	L	9-19	Sept. 1	Edmonton	W	16-14
Aug. 27	at Edmonton	L	5-26	Sept. 6	at Edmonton	W	20-10
Sept. 5	Toronto	W	13-8	Sept. 13	BC	W	28-20
Sept. 10	at BC	L	3-14	Sept. 20	Saskatchewan	L	12-31
Sept. 17	Winnipeg	W	11-8	Sept. 27	at BC	W	22-17
Sept. 24	Edmonton	Т	18-18	Oct. 5	at Montreal	W	35-29
Sept. 27	at Winnipeg	W	16-9	Oct. 8	at Toronto	L	25-31
Oct. 1	Montreal	L	15-26	Oct. 12	Winnipeg	W	16-15
Oct. 8	at Saskatchewan	W	35-18	Oct. 19	at Saskatchewan	L	18-24
Oct. 17	BC	L	9-13	Oct. 25	Edmonton	L	1-11
Oct. 25	Saskatchewan	L	26-28	Nov. 1	Winnipeg	W	32-9
Oct. 29	at Edmonton	W	29-16	Home: 4-4, A	way: 5-3		327-314
Home: 3-4-1, A	way: 3-5		227-259	West semifir	nal:		
40 CT (47 4)				Nov. 8	BC	W	35-21
1967 (12-4)				West final (b	est-of-three):		
Head coach: Je	erry Williams			Nov. 15	at Saskatchewan	L	11-17
Aug. 1	BC	W	20-7	Nov. 19	Saskatchewan	L	13-36
Aug. 9	at Winnipeg	L	16-27	4070 (0.7	,		
Aug. 15	Saskatchewan	W	36-10	1970 (9-7)			
Aug. 23	Edmonton	W	16-0	Head coach:	Jim Duncan		
Aug. 27	at BC	W	16-7	July 29	Winnipeg	W	34-10
Sept. 4	Winnipeg	W	39-0	Aug. 5	at Edmonton	L	2-14
Sept. 12	Ottawa	W	20-13	Aug. 10	BC	W	16-9
Sept. 16	at Montreal	W	4-0	Aug. 17	at Saskatchewan	W	30-0
Sept. 20	at Toronto	L	13-22	Aug. 20	at BC	L	13-27
Sept. 24	at Saskatchewan	L	27-28	Aug. 26	Saskatchewan	Ĺ	17-21
Sept. 30	at Edmonton	W	25-5	Sept. 2	at Winnipeg	W	29-8
Oct. 7	Hamilton	W	34-10	Sept. 7	Edmonton	W	28-13
Oct. 15	Winnipeg	W	51-29	Sept. 16	at Hamilton	L	18-39
Oct. 22	at Saskatchewan	W	19-11	Sept. 19	at Ottawa	Ĺ	1-9
Oct. 28	Edmonton	L	11-20	Sept. 27	Toronto	W	27-12
Nov. 4	at BC	W	35-30	Oct. 7	Montreal	W	11-4
Home: 7-1, Awa		VV	382-219	Oct. 12	at Edmonton	L	13-16
West final (bes			302-213	Oct. 12	Saskatchewan	L	14-21
Nov. 18	Saskatchewan	W			BC	W	29-0
Nov. 22						VV	
			15-11	Oct. 25		14/	
	at Saskatchewan	L	9-11	Nov. 1	at Winnipeg	W	11-6
Nov. 26				Nov. 1 <b>Home: 6-2, A</b>	at Winnipeg	W	293-209
Nov. 26	at Saskatchewan Saskatchewan	L	9-11	Nov. 1  Home: 6-2, A  West semifir	at Winnipeg Away: 3-5 nal:		293-209
Nov. 26 <b>1968 (10-6)</b>	at Saskatchewan Saskatchewan	L	9-11	Nov. 1 Home: 6-2, A West semifir Nov. 8	at Winnipeg Away: 3-5 nal: at Edmonton	W	
Nov. 26  1968 (10-6)  Head coach: Je	at Saskatchewan Saskatchewan	L	9-11 13-17	Nov. 1  Home: 6-2, A  West semifir  Nov. 8  West final (b	at Winnipeg Away: 3-5 nal: at Edmonton est-of-three):	W	<b>293-209</b> 16-9
Nov. 26  1968 (10-6)  Head coach: Je  July 30	at Saskatchewan Saskatchewan Perry Williams Saskatchewan	L	9-11 13-17 ————————————————————————————————————	Nov. 1  Home: 6-2, A  West semifir  Nov. 8  West final (b  Nov. 14	at Winnipeg Away: 3-5 hal: at Edmonton est-of-three): at Saskatchewan	W	16-9 28-11
Nov. 26  1968 (10-6)  Head coach: Je July 30  Aug. 6	at Saskatchewan Saskatchewan  erry Williams Saskatchewan at BC	L	9-11 13-17 24-25 41-7	Nov. 1  Home: 6-2, A  West semifir  Nov. 8  West final (b  Nov. 14  Nov. 18	at Winnipeg Away: 3-5 nal: at Edmonton est-of-three): at Saskatchewan Saskatchewan	W W L	293-209 16-9 28-11 3-11
Nov. 26  1968 (10-6)  Head coach: Je July 30  Aug. 6  Aug. 11	at Saskatchewan Saskatchewan Perry Williams Saskatchewan at BC Winnipeg	L W W	9-11 13-17 24-25 41-7 43-8	Nov. 1 Home: 6-2, A West semifir Nov. 8 West final (b Nov. 14 Nov. 18 Nov. 22	at Winnipeg Away: 3-5 nal: at Edmonton est-of-three): at Saskatchewan Saskatchewan at Saskatchewan	W W L W	16-9 28-11
Nov. 26  1968 (10-6)  Head coach: Je July 30  Aug. 6 Aug. 11  Aug. 18	at Saskatchewan Saskatchewan erry Williams Saskatchewan at BC Winnipeg at Winnipeg	L W W	9-11 13-17 24-25 41-7 43-8 31-0	Nov. 1 Home: 6-2, A West semifir Nov. 8 West final (b Nov. 14 Nov. 18 Nov. 22 Grey Cup at	at Winnipeg  Away: 3-5  nal:  at Edmonton  est-of-three):  at Saskatchewan  Saskatchewan  at Saskatchewan  CNE Stadium in Toror	W L W ato:	293-209 16-9 28-11 3-11 15-14
Nov. 26  1968 (10-6)  Head coach: Je July 30  Aug. 6  Aug. 11  Aug. 18  Aug. 21	at Saskatchewan Saskatchewan  erry Williams  Saskatchewan at BC Winnipeg at Winnipeg Toronto	L W W W L	9-11 13-17 24-25 41-7 43-8 31-0 7-19	Nov. 1 Home: 6-2, A West semifir Nov. 8 West final (b Nov. 14 Nov. 18 Nov. 22	at Winnipeg Away: 3-5 nal: at Edmonton est-of-three): at Saskatchewan Saskatchewan at Saskatchewan	W W L W	293-209 16-9 28-11 3-11
Nov. 26 <b>1968 (10-6)</b> <b>Head coach: Je</b> July 30 Aug. 6 Aug. 11 Aug. 18 Aug. 21 Aug. 28	at Saskatchewan Saskatchewan  Perry Williams  Saskatchewan at BC Winnipeg at Winnipeg Toronto at Edmonton	L W W W L	9-11 13-17 24-25 41-7 43-8 31-0 7-19 12-7	Nov. 1 Home: 6-2, A West semifir Nov. 8 West final (b Nov. 14 Nov. 18 Nov. 22 Grey Cup at Nov. 28	at Winnipeg  Away: 3-5  nal:  at Edmonton  est-of-three):  at Saskatchewan  Saskatchewan  at Saskatchewan  CNE Stadium in Toror  Montreal	W L W oto:	293-209 16-9 28-11 3-11 15-14
Nov. 26  1968 (10-6)  Head coach: Jo July 30  Aug. 6  Aug. 11  Aug. 18  Aug. 21  Aug. 28  Sept. 2	at Saskatchewan Saskatchewan Saskatchewan at BC Winnipeg at Winnipeg Toronto at Edmonton BC	L W W W L W	9-11 13-17 24-25 41-7 43-8 31-0 7-19 12-7 26-6	Nov. 1 Home: 6-2, A West semifir Nov. 8 West final (b Nov. 14 Nov. 18 Nov. 22 Grey Cup at Nov. 28	at Winnipeg  Nway: 3-5  nal:  at Edmonton  est-of-three):  at Saskatchewan Saskatchewan at Saskatchewan at Saskatchewan ONE Stadium in Toror Montreal  1)  GREY CUP C	W L W oto:	293-209 16-9 28-11 3-11 15-14
Nov. 26  1968 (10-6)  Head coach: Je July 30  Aug. 6  Aug. 11  Aug. 18  Aug. 21  Aug. 21  Aug. 22  Sept. 2  Sept. 8	at Saskatchewan Saskatchewan  Saskatchewan at BC Winnipeg at Winnipeg Toronto at Edmonton BC Edmonton	L W W W L W	9-11 13-17 24-25 41-7 43-8 31-0 7-19 12-7 26-6 8-10	Nov. 1 Home: 6-2, A West semifir Nov. 8 West final (b Nov. 14 Nov. 18 Nov. 22 Grey Cup at Nov. 28  1971 (9-6- Head coach:	at Winnipeg  Away: 3-5  nal:  at Edmonton  est-of-three):  at Saskatchewan  Saskatchewan  Saskatchewan  CNE Stadium in Toror  Montreal  1) GREY CUP Columns  E Jim Duncan	W L W nto:	28-11 3-11 15-14 10-23
Nov. 26 1968 (10-6) Head coach: Ja July 30 Aug. 6 Aug. 11 Aug. 18 Aug. 21 Aug. 28 Sept. 2 Sept. 8 Sept. 18	at Saskatchewan Saskatchewan Saskatchewan at BC Winnipeg at Winnipeg Toronto at Edmonton BC Edmonton at Hamilton	L W W W L W	9-11 13-17 24-25 41-7 43-8 31-0 7-19 12-7 26-6 8-10 35-14	Nov. 1 Home: 6-2, A West semifir Nov. 8 West final (b Nov. 14 Nov. 22 Grey Cup at Nov. 28  1971 (9-6- Head coach: July 30	at Winnipeg Away: 3-5 nal: at Edmonton est-of-three): at Saskatchewan Saskatchewan at Saskatchewan CNE Stadium in Toror Montreal  1) GREY CUP Color Sim Duncan at Saskatchewan	W L W Ato: L HAMPI	293-209 16-9 28-11 3-11 15-14 10-23 ONS
Nov. 26  1968 (10-6)  Head coach: Je July 30  Aug. 6  Aug. 11  Aug. 18  Aug. 21  Aug. 28  Sept. 2  Sept. 8  Sept. 18  Sept. 18  Sept. 21	at Saskatchewan Saskatchewan Saskatchewan at BC Winnipeg at Winnipeg Toronto at Edmonton BC Edmonton at Hamilton at Ottawa	L W W W L W W	9-11 13-17 24-25 41-7 43-8 31-0 7-19 12-7 26-6 8-10	Nov. 1 Home: 6-2, A West semifir Nov. 8 West final (b Nov. 14 Nov. 18 Nov. 22 Grey Cup at Nov. 28  1971 (9-6- Head coach: July 30 Aug. 4	at Winnipeg Away: 3-5 nal: at Edmonton est-of-three): at Saskatchewan Saskatchewan at Saskatchewan ONE Stadium in Toror Montreal  I) GREY CUP College I Jim Duncan at Saskatchewan Ottawa	W L W tto: L HAMPI	28-11 3-11 15-14 10-23
Nov. 26  1968 (10-6)  Head coach: Je July 30  Aug. 6  Aug. 11  Aug. 18  Aug. 21  Aug. 28  Sept. 2  Sept. 8  Sept. 8  Sept. 18  Sept. 18  Sept. 21  Sept. 29	at Saskatchewan Saskatchewan Saskatchewan at BC Winnipeg at Winnipeg Toronto at Edmonton BC Edmonton at Hamilton at Ottawa Saskatchewan	L W W W L W W W	9-11 13-17 24-25 41-7 43-8 31-0 7-19 12-7 26-6 8-10 35-14 27-24 38-35	Nov. 1 Home: 6-2, A West semifir Nov. 8 West final (b Nov. 14 Nov. 18 Nov. 22 Grey Cup at Nov. 28  1971 (9-6- Head coach: July 30 Aug. 4 Aug. 11	at Winnipeg Away: 3-5 nal:  at Edmonton est-of-three): at Saskatchewan Saskatchewan at Saskatchewan CNE Stadium in Toror Montreal  1) GREY CUP C Jim Duncan at Saskatchewan Ottawa at Edmonton	W W L W wto: L HAMPI	293-209 16-9 28-11 3-11 15-14 10-23 ONS 21-0 9-8 31-1
Nov. 26  1968 (10-6)  Head coach: Jo July 30  Aug. 6  Aug. 11  Aug. 18  Aug. 21  Aug. 28  Sept. 2  Sept. 8  Sept. 18  Sept. 18  Sept. 21  Sept. 21  Sept. 29  Oct. 9	at Saskatchewan Saskatchewan Saskatchewan at BC Winnipeg at Winnipeg Toronto at Edmonton BC Edmonton at Hamilton at Ottawa Saskatchewan Montreal	L W W W L W W W W	9-11 13-17 24-25 41-7 43-8 31-0 7-19 12-7 26-6 8-10 35-14 27-24	Nov. 1 Home: 6-2, A West semifir Nov. 8 West final (b Nov. 14 Nov. 18 Nov. 22 Grey Cup at Nov. 28  1971 (9-6- Head coach: July 30 Aug. 4	at Winnipeg Away: 3-5 nal: at Edmonton est-of-three): at Saskatchewan Saskatchewan at Saskatchewan ONE Stadium in Toror Montreal  I) GREY CUP College I Jim Duncan at Saskatchewan Ottawa	W L W tto: L HAMPI	293-209 16-9 28-11 3-11 15-14 10-23 ONS 21-0 9-8
Nov. 26  1968 (10-6)  Head coach: Je July 30  Aug. 6  Aug. 11  Aug. 18  Aug. 21  Aug. 28  Sept. 2  Sept. 8  Sept. 8  Sept. 18  Sept. 18  Sept. 21  Sept. 29	at Saskatchewan Saskatchewan Saskatchewan at BC Winnipeg at Winnipeg Toronto at Edmonton BC Edmonton at Hamilton at Ottawa Saskatchewan	L W W W L W W W	9-11 13-17 24-25 41-7 43-8 31-0 7-19 12-7 26-6 8-10 35-14 27-24 38-35	Nov. 1 Home: 6-2, A West semifir Nov. 8 West final (b Nov. 14 Nov. 18 Nov. 22 Grey Cup at Nov. 28  1971 (9-6- Head coach: July 30 Aug. 4 Aug. 11	at Winnipeg Away: 3-5 nal:  at Edmonton est-of-three): at Saskatchewan Saskatchewan at Saskatchewan CNE Stadium in Toror Montreal  1) GREY CUP C Jim Duncan at Saskatchewan Ottawa at Edmonton	W W L W wto: L HAMPI	293-209 16-9 28-11 3-11 15-14 10-23 ONS 21-0 9-8 31-1

Sept. 1

at Winnipeg

13-14

Oct. 20

at Edmonton

L

15-31

L

0 1 0							
Sept. 6	Edmonton	W	23-7	Oct. 20	Toronto	W	21-18
Sept. 12	at BC	W	25-10	Oct. 27	Winnipeg	W	44-11
Sept. 15	Winnipeg	W	20-7	Nov. 3	at Winnipeg	L	9-19
Sept. 22	at Montreal	Ĺ	11-26	Home: 4-4, A			287-307
Sept. 25	at Toronto	L	7-18				
Oct. 3	Hamilton	W	17-1	<i>1975 (6-10</i>	1)		
Oct. 11	Saskatchewan	L	17-24			S - I 1	(0.4)
					Jim Wood (4-6)/Bob I		
Oct. 17	at Saskatchewan	T	7-7	July 23	at Saskatchewan	L	2-20
Oct. 23	Edmonton	L	12-34	July 30	BC	W	30-28
Oct. 30	at BC	L	7-31	Aug. 5	at BC	W	28-13
Home: 6-2, Av			290-218	Aug. 12	Winnipeg	L	15-18
West final (be				Aug. 21	Ottawa	W	23-6
Nov. 13	Saskatchewan	W	30-21	Aug. 26	at Winnipeg	L	22-25
Nov. 17	at Saskatchewan	W	23-21	Sept. 1	Edmonton	L	31-35
Grey Cup at E	mpire Stadium in Va	ncouve	er:	Sept. 10	at Saskatchewan	L	17-31
Nov. 28	Toronto	W	14-11	Sept. 16	Saskatchewan	W	38-17
(				Sept. 21	at Toronto	L	17-23
1972 (6-10)	)			Sept. 28	Edmonton	L	36-37
Head coach:	Jim Duncan			Oct. 4	at BC	W	38-12
Aug. 2	Winnipeg	W	31-7	Oct. 13	at Edmonton	Ĺ	12-21
Aug. 8	at Winnipeg	L	14-41	Oct. 18	Hamilton	Ĺ	23-25
Aug. 14	BC	W	19-14	Oct. 26	at Montreal	Ĺ	20-26
Aug. 14 Aug. 22	Saskatchewan	L	10-12	Nov. 2	Winnipeg	W	35-26
-						VV	387-363
Aug. 27	at Saskatchewan	L	3-35	Home: 4-4, A	way: 2-6		367-363
Sept. 4	Edmonton	L	19-31	1976 (2-12	1.7)		
Sept. 10	at Edmonton	L	20-27				
Sept. 16	at Winnipeg	L	8-22		Bob Baker (0-9-1)/Jo		, ,
Sept. 24	Montreal	W	34-15	July 20	at Edmonton	L	22-24
Oct. 1	Saskatchewan	W	31-14	July 29	Montreal	Т	20-20
Oct. 7	at Hamilton	L	24-50	Aug. 3	at Winnipeg	L	3-49
Oct. 9	at Ottawa	L	30-45	Aug. 11	BC	L	9-13
Oct. 15	Toronto	L	27-33	Aug. 20	Saskatchewan	L	13-38
Oct. 21	at BC	W	19-17	Aug. 25	at Hamilton	L	11-18
Oct. 28	BC	W	28-3	Sept. 1	at Winnipeg	L	20-29
Nov. 5	at Edmonton	L	14-28	Sept. 6	Edmonton	L	17-19
Home: 5-3, Av	way: 1-7		331-394	Sept. 12	at BC	L	15-30
	-				_		00.00
4000 (0.40				Sept. 18	Toronto	L	20-28
1973 (6-10)	)			Sept. 18 Sept. 26		L	
		ı Wood	I (1-2)	Sept. 18 Sept. 26 Oct. 9	Toronto at Saskatchewan Winnipeg		10-35 22-10
Head coach:	Jim Duncan (5-8)/Jim	Wood	I (1-2) 23-15	Sept. 26 Oct. 9	at Saskatchewan Winnipeg	L	10-35 22-10
Head coach: Aug. 2	Jim Duncan (5-8)/Jim Saskatchewan	W	23-15	Sept. 26 Oct. 9 Oct. 16	at Saskatchewan	L W L	10-35 22-10 36-37
Head coach: Aug. 2 Aug. 9	Jim Duncan (5-8)/Jim Saskatchewan at Winnipeg	W L	23-15 7-30	Sept. 26 Oct. 9 Oct. 16 Oct. 24	at Saskatchewan Winnipeg at Ottawa BC	L W L T	10-35 22-10 36-37 31-31
Head coach: Aug. 2 Aug. 9 Aug. 15	Jim Duncan (5-8)/Jim Saskatchewan at Winnipeg Winnipeg	W L W	23-15 7-30 18-9	Sept. 26 Oct. 9 Oct. 16 Oct. 24 Oct. 31	at Saskatchewan Winnipeg at Ottawa BC at Edmonton	L W L T	10-35 22-10 36-37 31-31 36-28
Head coach: Aug. 2 Aug. 9 Aug. 15 Aug. 22	Jim Duncan (5-8)/Jim Saskatchewan at Winnipeg Winnipeg Edmonton	W L W L	23-15 7-30 18-9 4-24	Sept. 26 Oct. 9 Oct. 16 Oct. 24 Oct. 31 Nov. 7	at Saskatchewan Winnipeg at Ottawa BC at Edmonton Saskatchewan	L W L T	10-35 22-10 36-37 31-31 36-28 31-33
Head coach: Aug. 2 Aug. 9 Aug. 15 Aug. 22 Aug. 28	Jim Duncan (5-8)/Jim Saskatchewan at Winnipeg Winnipeg Edmonton at BC	W L W L	23-15 7-30 18-9 4-24 2-9	Sept. 26 Oct. 9 Oct. 16 Oct. 24 Oct. 31	at Saskatchewan Winnipeg at Ottawa BC at Edmonton Saskatchewan	L W L T	10-35 22-10 36-37 31-31 36-28
Head coach: Aug. 2 Aug. 9 Aug. 15 Aug. 22 Aug. 28 Sept. 3	Jim Duncan (5-8)/Jim Saskatchewan at Winnipeg Winnipeg Edmonton at BC Winnipeg	W L W L L	23-15 7-30 18-9 4-24 2-9 25-24	Sept. 26 Oct. 9 Oct. 16 Oct. 24 Oct. 31 Nov. 7 Home: 1-5-2	at Saskatchewan Winnipeg at Ottawa BC at Edmonton Saskatchewan Away: 1-7-0	L W L T	10-35 22-10 36-37 31-31 36-28 31-33
Head coach: Aug. 2 Aug. 9 Aug. 15 Aug. 22 Aug. 28 Sept. 3 Sept. 9	Jim Duncan (5-8)/Jim Saskatchewan at Winnipeg Winnipeg Edmonton at BC Winnipeg at Saskatchewan	W L W L W	23-15 7-30 18-9 4-24 2-9 25-24 25-8	Sept. 26 Oct. 9 Oct. 16 Oct. 24 Oct. 31 Nov. 7 Home: 1-5-2	at Saskatchewan Winnipeg at Ottawa BC at Edmonton Saskatchewan , Away: 1-7-0	L W L T	10-35 22-10 36-37 31-31 36-28 31-33
Aug. 2 Aug. 9 Aug. 15 Aug. 22 Aug. 22 Aug. 28 Sept. 3 Sept. 9 Sept. 15	Jim Duncan (5-8)/Jim Saskatchewan at Winnipeg Winnipeg Edmonton at BC Winnipeg at Saskatchewan at Edmonton	W L W L W W	23-15 7-30 18-9 4-24 2-9 25-24 25-8 22-33	Sept. 26 Oct. 9 Oct. 16 Oct. 24 Oct. 31 Nov. 7 Home: 1-5-2 1977 (4-12 Head coach:	at Saskatchewan Winnipeg at Ottawa BC at Edmonton Saskatchewan , Away: 1-7-0	L W L T W L	10-35 22-10 36-37 31-31 36-28 31-33 <b>316-442</b>
Aug. 2 Aug. 9 Aug. 15 Aug. 22 Aug. 28 Sept. 3 Sept. 9 Sept. 15 Sept. 23	Jim Duncan (5-8)/Jim Saskatchewan at Winnipeg Winnipeg Edmonton at BC Winnipeg at Saskatchewan at Edmonton BC	W L W L W W	23-15 7-30 18-9 4-24 2-9 25-24 25-8 22-33 13-12	Sept. 26 Oct. 9 Oct. 16 Oct. 24 Oct. 31 Nov. 7 Home: 1-5-2 Head coach: July 12	at Saskatchewan Winnipeg at Ottawa BC at Edmonton Saskatchewan Away: 1-7-0 Jack Gotta at BC	L W L T W L	10-35 22-10 36-37 31-31 36-28 31-33 <b>316-442</b>
Aug. 2 Aug. 9 Aug. 15 Aug. 22 Aug. 28 Sept. 3 Sept. 9 Sept. 15 Sept. 23 Sept. 30	Jim Duncan (5-8)/Jim Saskatchewan at Winnipeg Winnipeg Edmonton at BC Winnipeg at Saskatchewan at Edmonton BC Hamilton	W L W L L W W L	23-15 7-30 18-9 4-24 2-9 25-24 25-8 22-33 13-12 29-31	Sept. 26 Oct. 9 Oct. 16 Oct. 24 Oct. 31 Nov. 7 Home: 1-5-2  1977 (4-12 Head coach: July 12 July 19	at Saskatchewan Winnipeg at Ottawa BC at Edmonton Saskatchewan , Away: 1-7-0  Jack Gotta at BC Hamilton	L W L T W L	10-35 22-10 36-37 31-31 36-28 31-33 <b>316-442</b> 9-14
Aug. 2 Aug. 9 Aug. 15 Aug. 22 Aug. 28 Sept. 3 Sept. 9 Sept. 15 Sept. 23 Sept. 30 Oct. 6	Jim Duncan (5-8)/Jim  Saskatchewan at Winnipeg Winnipeg Edmonton at BC Winnipeg at Saskatchewan at Edmonton BC Hamilton at Toronto	W L W L W W L	23-15 7-30 18-9 4-24 2-9 25-24 25-8 22-33 13-12 29-31 10-37	Sept. 26 Oct. 9 Oct. 16 Oct. 24 Oct. 31 Nov. 7 Home: 1-5-2 1977 (4-12 Head coach: July 12 July 19 July 26	at Saskatchewan Winnipeg at Ottawa BC at Edmonton Saskatchewan Away: 1-7-0  Jack Gotta at BC Hamilton at Montreal	L W L T W L	10-35 22-10 36-37 31-31 36-28 31-33 <b>316-442</b> 9-14 13-11 6-17
Aug. 2 Aug. 9 Aug. 15 Aug. 22 Aug. 28 Sept. 3 Sept. 15 Sept. 23 Sept. 30 Oct. 6 Oct. 8	Jim Duncan (5-8)/Jim Saskatchewan at Winnipeg Winnipeg Edmonton at BC Winnipeg at Saskatchewan at Edmonton BC Hamilton at Toronto at Montreal	W L W L W W L L	23-15 7-30 18-9 4-24 2-9 25-24 25-8 22-33 13-12 29-31 10-37 0-45	Sept. 26 Oct. 9 Oct. 16 Oct. 24 Oct. 31 Nov. 7 Home: 1-5-2 1977 (4-12 Head coach: July 12 July 19 July 26 Aug. 3	at Saskatchewan Winnipeg at Ottawa BC at Edmonton Saskatchewan , Away: 1-7-0    Jack Gotta at BC Hamilton at Montreal BC	L W L T W L	10-35 22-10 36-37 31-31 36-28 31-33 <b>316-442</b> 9-14 13-11 6-17 26-30
Aug. 2 Aug. 9 Aug. 15 Aug. 22 Aug. 28 Sept. 3 Sept. 9 Sept. 15 Sept. 23 Sept. 30 Oct. 6 Oct. 8 Oct. 14	Jim Duncan (5-8)/Jim Saskatchewan at Winnipeg Winnipeg Edmonton at BC Winnipeg at Saskatchewan at Edmonton BC Hamilton at Toronto at Montreal Ottawa	W L W L W W L U	23-15 7-30 18-9 4-24 2-9 25-24 25-8 22-33 13-12 29-31 10-37 0-45 8-32	Sept. 26 Oct. 9 Oct. 16 Oct. 24 Oct. 31 Nov. 7 Home: 1-5-2 Head coach: July 12 July 19 July 26 Aug. 3 Aug. 16	at Saskatchewan Winnipeg at Ottawa BC at Edmonton Saskatchewan Away: 1-7-0  Jack Gotta at BC Hamilton at Montreal BC at Edmonton	L W L T W L	10-35 22-10 36-37 31-31 36-28 31-33 <b>316-442</b> 9-14 13-11 6-17 26-30 19-32
Aug. 2 Aug. 9 Aug. 15 Aug. 22 Aug. 28 Sept. 3 Sept. 9 Sept. 15 Sept. 23 Sept. 30 Oct. 6 Oct. 8 Oct. 14 Oct. 21	Jim Duncan (5-8)/Jim Saskatchewan at Winnipeg Winnipeg Edmonton at BC Winnipeg at Saskatchewan at Edmonton BC Hamilton at Toronto at Montreal Ottawa at Saskatchewan	W L W L W W L L L L	23-15 7-30 18-9 4-24 2-9 25-24 25-8 22-33 13-12 29-31 10-37 0-45 8-32 7-34	Sept. 26 Oct. 9 Oct. 16 Oct. 24 Oct. 31 Nov. 7 Home: 1-5-2 1977 (4-12 Head coach: July 12 July 19 July 26 Aug. 3	at Saskatchewan Winnipeg at Ottawa BC at Edmonton Saskatchewan Away: 1-7-0  Jack Gotta at BC Hamilton at Montreal BC at Edmonton Winnipeg	L W L T W L	10-35 22-10 36-37 31-31 36-28 31-33 <b>316-442</b> 9-14 13-11 6-17 26-30
Aug. 2 Aug. 9 Aug. 15 Aug. 22 Aug. 28 Sept. 3 Sept. 9 Sept. 15 Sept. 23 Sept. 30 Oct. 6 Oct. 8 Oct. 14 Oct. 21 Oct. 27	Jim Duncan (5-8)/Jim Saskatchewan at Winnipeg Winnipeg Edmonton at BC Winnipeg at Saskatchewan at Edmonton BC Hamilton at Toronto at Montreal Ottawa at Saskatchewan	W L W L W W L L L L	23-15 7-30 18-9 4-24 2-9 25-24 25-8 22-33 13-12 29-31 10-37 0-45 8-32 7-34	Sept. 26 Oct. 9 Oct. 16 Oct. 24 Oct. 31 Nov. 7 Home: 1-5-2 Head coach: July 12 July 19 July 26 Aug. 3 Aug. 16	at Saskatchewan Winnipeg at Ottawa BC at Edmonton Saskatchewan Away: 1-7-0  Jack Gotta at BC Hamilton at Montreal BC at Edmonton	L W L T W L	10-35 22-10 36-37 31-31 36-28 31-33 <b>316-442</b> 9-14 13-11 6-17 26-30 19-32 12-35 19-30
Aug. 2 Aug. 2 Aug. 9 Aug. 15 Aug. 22 Aug. 28 Sept. 3 Sept. 15 Sept. 23 Sept. 30 Oct. 6 Oct. 8 Oct. 14 Oct. 21 Oct. 27 Nov. 3	Jim Duncan (5-8)/Jim Saskatchewan at Winnipeg Winnipeg Edmonton at BC Winnipeg at Saskatchewan at Edmonton BC Hamilton at Toronto at Montreal Ottawa at Saskatchewan at Edmonton	W L W L W W L L L L	23-15 7-30 18-9 4-24 2-9 25-24 25-8 22-33 13-12 29-31 10-37 0-45 8-32 7-34 14-10 7-15	Sept. 26 Oct. 9 Oct. 16 Oct. 24 Oct. 31 Nov. 7 Home: 1-5-2  1977 (4-12  Head coach: July 12 July 19 July 26 Aug. 3 Aug. 16 Aug. 23	at Saskatchewan Winnipeg at Ottawa BC at Edmonton Saskatchewan Away: 1-7-0  Jack Gotta at BC Hamilton at Montreal BC at Edmonton Winnipeg	L W L T W L	10-35 22-10 36-37 31-31 36-28 31-33 <b>316-442</b> 9-14 13-11 6-17 26-30 19-32 12-35
Aug. 2 Aug. 9 Aug. 15 Aug. 22 Aug. 28 Sept. 3 Sept. 9 Sept. 15 Sept. 23 Sept. 30 Oct. 6 Oct. 8 Oct. 14 Oct. 21 Oct. 27	Jim Duncan (5-8)/Jim Saskatchewan at Winnipeg Winnipeg Edmonton at BC Winnipeg at Saskatchewan at Edmonton BC Hamilton at Toronto at Montreal Ottawa at Saskatchewan at Edmonton	W L W L W W L L L L	23-15 7-30 18-9 4-24 2-9 25-24 25-8 22-33 13-12 29-31 10-37 0-45 8-32 7-34	Sept. 26 Oct. 9 Oct. 16 Oct. 24 Oct. 31 Nov. 7 Home: 1-5-2 Head coach: July 12 July 19 July 26 Aug. 3 Aug. 16 Aug. 23 Aug. 28 Sept. 5 Sept. 10	at Saskatchewan Winnipeg at Ottawa BC at Edmonton Saskatchewan Away: 1-7-0  Jack Gotta at BC Hamilton at Montreal BC at Edmonton Winnipeg at Saskatchewan	L W L T W L	10-35 22-10 36-37 31-31 36-28 31-33 <b>316-442</b> 9-14 13-11 6-17 26-30 19-32 12-35 19-30
Aug. 2 Aug. 2 Aug. 15 Aug. 22 Aug. 28 Sept. 3 Sept. 15 Sept. 23 Sept. 30 Oct. 6 Oct. 8 Oct. 14 Oct. 21 Oct. 27 Nov. 3	Jim Duncan (5-8)/Jim Saskatchewan at Winnipeg Winnipeg Edmonton at BC Winnipeg at Saskatchewan at Edmonton BC Hamilton at Toronto at Montreal Ottawa at Saskatchewan at Saskatchewan at BC Way: 1-7	W L W L W W L L L L	23-15 7-30 18-9 4-24 2-9 25-24 25-8 22-33 13-12 29-31 10-37 0-45 8-32 7-34 14-10 7-15	Sept. 26 Oct. 9 Oct. 16 Oct. 24 Oct. 31 Nov. 7 Home: 1-5-2 1977 (4-12 Head coach: July 12 July 19 July 26 Aug. 3 Aug. 16 Aug. 23 Aug. 28 Sept. 5	at Saskatchewan Winnipeg at Ottawa BC at Edmonton Saskatchewan Away: 1-7-0     Jack Gotta at BC Hamilton at Montreal BC at Edmonton Winnipeg at Saskatchewan Edmonton	L W L T W L L L L L	10-35 22-10 36-37 31-31 36-28 31-33 <b>316-442</b> 9-14 13-11 6-17 26-30 19-32 12-35 19-30 8-22
Aug. 2 Aug. 2 Aug. 9 Aug. 15 Aug. 22 Aug. 28 Sept. 3 Sept. 15 Sept. 23 Sept. 30 Oct. 6 Oct. 8 Oct. 14 Oct. 21 Oct. 27 Nov. 3	Jim Duncan (5-8)/Jim Saskatchewan at Winnipeg Winnipeg Edmonton at BC Winnipeg at Saskatchewan at Edmonton BC Hamilton at Toronto at Montreal Ottawa at Saskatchewan at Saskatchewan at BC Way: 1-7	W L W L W W L L L L	23-15 7-30 18-9 4-24 2-9 25-24 25-8 22-33 13-12 29-31 10-37 0-45 8-32 7-34 14-10 7-15	Sept. 26 Oct. 9 Oct. 16 Oct. 24 Oct. 31 Nov. 7 Home: 1-5-2 Head coach: July 12 July 19 July 26 Aug. 3 Aug. 16 Aug. 23 Aug. 28 Sept. 5 Sept. 10	at Saskatchewan Winnipeg at Ottawa BC at Edmonton Saskatchewan , Away: 1-7-0   Jack Gotta at BC Hamilton at Montreal BC at Edmonton Winnipeg at Saskatchewan Edmonton at BC	L W L T W L L L L L	10-35 22-10 36-37 31-31 36-28 31-33 <b>316-442</b> 9-14 13-11 6-17 26-30 19-32 12-35 19-30 8-22 21-33
Aug. 2 Aug. 2 Aug. 15 Aug. 22 Aug. 28 Sept. 3 Sept. 15 Sept. 23 Sept. 30 Oct. 6 Oct. 8 Oct. 14 Oct. 21 Oct. 27 Nov. 3	Jim Duncan (5-8)/Jim Saskatchewan at Winnipeg Winnipeg Edmonton at BC Winnipeg at Saskatchewan at Edmonton BC Hamilton at Toronto at Montreal Ottawa at Saskatchewan Edmonton at BC way: 1-7	W L W L W W L L L L	23-15 7-30 18-9 4-24 2-9 25-24 25-8 22-33 13-12 29-31 10-37 0-45 8-32 7-34 14-10 7-15	Sept. 26 Oct. 9 Oct. 16 Oct. 24 Oct. 31 Nov. 7 Home: 1-5-2 1977 (4-12 Head coach: July 12 July 26 Aug. 3 Aug. 16 Aug. 23 Aug. 28 Sept. 5 Sept. 10 Sept. 17	at Saskatchewan Winnipeg at Ottawa BC at Edmonton Saskatchewan Away: 1-7-0  Jack Gotta at BC Hamilton at Montreal BC at Edmonton Winnipeg at Saskatchewan Edmonton at BC Winnipeg Winnipeg	L W L T W L L L L U L	9-14 13-11 6-17 26-30 31-31 316-442 9-14 13-11 6-17 26-30 19-32 12-35 19-30 8-22 21-33 16-10
Aug. 2 Aug. 9 Aug. 15 Aug. 22 Aug. 28 Sept. 3 Sept. 9 Sept. 15 Sept. 23 Sept. 30 Oct. 6 Oct. 8 Oct. 14 Oct. 21 Oct. 27 Nov. 3 Home: 5-3, Av	Jim Duncan (5-8)/Jim Saskatchewan at Winnipeg Winnipeg Edmonton at BC Winnipeg at Saskatchewan at Edmonton BC Hamilton at Toronto at Montreal Ottawa at Saskatchewan Edmonton at BC way: 1-7	W L W L W W L L L L	23-15 7-30 18-9 4-24 2-9 25-24 25-8 22-33 13-12 29-31 10-37 0-45 8-32 7-34 14-10 7-15	Sept. 26 Oct. 9 Oct. 16 Oct. 24 Oct. 31 Nov. 7 Home: 1-5-2  1977 (4-12  Head coach: July 12 July 19 July 26 Aug. 3 Aug. 16 Aug. 23 Aug. 28 Sept. 5 Sept. 10 Sept. 17 Sept. 25 Oct. 2	at Saskatchewan Winnipeg at Ottawa BC at Edmonton Saskatchewan Away: 1-7-0  Jack Gotta at BC Hamilton at Montreal BC at Edmonton Winnipeg at Saskatchewan Edmonton at BC Winnipeg Saskatchewan	L W L T W L L L L L L U	10-35 22-10 36-37 31-31 36-28 31-33 <b>316-442</b> 9-14 13-11 6-17 26-30 19-32 12-35 19-30 8-22 21-33 16-10
Aug. 2 Aug. 9 Aug. 15 Aug. 22 Aug. 28 Sept. 3 Sept. 9 Sept. 15 Sept. 23 Sept. 30 Oct. 6 Oct. 8 Oct. 14 Oct. 21 Oct. 27 Nov. 3 Home: 5-3, Av  1974 (6-10) Head coach:	Jim Duncan (5-8)/Jim Saskatchewan at Winnipeg Winnipeg Edmonton at BC Winnipeg at Saskatchewan at Edmonton BC Hamilton at Toronto at Montreal Ottawa at Saskatchewan Edmonton at BC way: 1-7 Jim Wood	W L W L W L L L L	23-15 7-30 18-9 4-24 2-9 25-24 25-8 22-33 13-12 29-31 10-37 0-45 8-32 7-34 14-10 7-15 214-368	Sept. 26 Oct. 9 Oct. 16 Oct. 24 Oct. 31 Nov. 7 Home: 1-5-2  1977 (4-12  Head coach: July 12 July 19 July 26 Aug. 3 Aug. 16 Aug. 23 Aug. 28 Sept. 5 Sept. 10 Sept. 17 Sept. 17 Sept. 25 Oct. 2 Oct. 8	at Saskatchewan Winnipeg at Ottawa BC at Edmonton Saskatchewan Away: 1-7-0  Jack Gotta at BC Hamilton at Montreal BC at Edmonton Winnipeg at Saskatchewan Edmonton at BC Winnipeg Saskatchewan at Saskatchewan at Saskatchewan Ottawa	L W L L L L L W W L L	10-35 22-10 36-37 31-31 36-28 31-33 <b>316-442</b> 9-14 13-11 6-17 26-30 19-32 12-35 19-30 8-22 21-33 16-10 11-1
Aug. 2 Aug. 9 Aug. 15 Aug. 22 Aug. 28 Sept. 3 Sept. 9 Sept. 15 Sept. 23 Sept. 30 Oct. 6 Oct. 8 Oct. 14 Oct. 21 Oct. 27 Nov. 3 Home: 5-3, Au  1974 (6-10) Head coach: 4 July 25 July 31	Jim Duncan (5-8)/Jim Saskatchewan at Winnipeg Winnipeg Edmonton at BC Winnipeg at Saskatchewan at Edmonton BC Hamilton at Toronto at Montreal Ottawa at Saskatchewan Edmonton at BC Way: 1-7 Jim Wood at BC	W L W L L L L L L L L L L L L L L L L L	23-15 7-30 18-9 4-24 2-9 25-24 25-8 22-33 13-12 29-31 10-37 0-45 8-32 7-34 14-10 7-15 214-368	Sept. 26 Oct. 9 Oct. 16 Oct. 24 Oct. 31 Nov. 7 Home: 1-5-2 1977 (4-12 Head coach: July 12 July 26 Aug. 3 Aug. 16 Aug. 23 Aug. 28 Sept. 5 Sept. 10 Sept. 17 Sept. 25 Oct. 2 Oct. 8 Oct. 23	at Saskatchewan Winnipeg at Ottawa BC at Edmonton Saskatchewan Away: 1-7-0  Jack Gotta  at BC Hamilton at Montreal BC at Edmonton Winnipeg at Saskatchewan Edmonton at BC Winnipeg Saskatchewan at Saskatchewan at Saskatchewan at Saskatchewan at Saskatchewan at Saskatchewan at Winnipeg	L W L L L L L L L L L L L L L L L L L L	9-14 13-17 26-30 19-32 19-32 19-32 19-32 19-32 19-32 19-32 11-33 16-10 11-1 17-19 20-24 13-19
Aug. 2 Aug. 9 Aug. 15 Aug. 22 Aug. 28 Sept. 3 Sept. 9 Sept. 15 Sept. 23 Sept. 30 Oct. 6 Oct. 8 Oct. 14 Oct. 21 Oct. 27 Nov. 3 Home: 5-3, Au  1974 (6-10) Head coach: July 25 July 25 July 31 Aug. 5	Jim Duncan (5-8)/Jim Saskatchewan at Winnipeg Winnipeg Edmonton at BC Winnipeg at Saskatchewan at Edmonton BC Hamilton at Toronto at Montreal Ottawa at Saskatchewan Edmonton at BC way: 1-7  Jim Wood at BC Saskatchewan at BC Saskatchewan at BC Saskatchewan at Edmonton	W L W L W L L L L	23-15 7-30 18-9 4-24 2-9 25-24 25-8 22-33 13-12 29-31 10-37 0-45 8-32 7-34 14-10 7-15 214-368	Sept. 26 Oct. 9 Oct. 16 Oct. 24 Oct. 31 Nov. 7 Home: 1-5-2  1977 (4-12  Head coach: July 12 July 26 Aug. 3 Aug. 16 Aug. 23 Aug. 28 Sept. 5 Sept. 10 Sept. 17 Sept. 25 Oct. 2 Oct. 8 Oct. 23 Oct. 30	at Saskatchewan Winnipeg at Ottawa BC at Edmonton Saskatchewan Away: 1-7-0  Jack Gotta  at BC Hamilton at Montreal BC at Edmonton Winnipeg at Saskatchewan Edmonton at BC Winnipeg Saskatchewan at Saskatchewan at Saskatchewan at Winnipeg Edmonton	L W L L L L L L L L L L L L L L L L L L	10-35 22-10 36-37 31-31 36-28 31-33 <b>316-442</b> 9-14 13-11 6-17 26-30 19-32 12-35 19-30 8-22 21-33 16-10 11-1 17-19 20-24 13-19 21-23
Aug. 2 Aug. 2 Aug. 15 Aug. 22 Aug. 28 Sept. 3 Sept. 15 Sept. 23 Sept. 30 Oct. 6 Oct. 8 Oct. 14 Oct. 21 Oct. 27 Nov. 3 Home: 5-3, Av  1974 (6-10) Head coach: 4 Aug. 25 Aug. 14	Jim Duncan (5-8)/Jim Saskatchewan at Winnipeg Winnipeg Edmonton at BC Winnipeg at Saskatchewan at Edmonton BC Hamilton at Toronto at Montreal Ottawa at Saskatchewan at BC way: 1-7  Jim Wood at BC Saskatchewan at BC Saskatchewan at Edmonton	W L L L L W L L L L W W	23-15 7-30 18-9 4-24 2-9 25-24 25-8 22-33 13-12 29-31 10-37 0-45 8-32 7-34 14-10 7-15 214-368	Sept. 26 Oct. 9 Oct. 16 Oct. 24 Oct. 31 Nov. 7 Home: 1-5-2  1977 (4-12  Head coach: July 12 July 19 July 26 Aug. 3 Aug. 16 Aug. 23 Aug. 28 Sept. 5 Sept. 10 Sept. 17 Sept. 25 Oct. 2 Oct. 8 Oct. 23 Oct. 30 Nov. 5	at Saskatchewan Winnipeg at Ottawa BC at Edmonton Saskatchewan Away: 1-7-0	L W L L L L L L L L L L L L L L L L L L	10-35 22-10 36-37 31-31 36-28 31-33 <b>316-442</b> 9-14 13-11 6-17 26-30 19-32 12-35 19-30 8-22 21-33 16-10 11-1 17-19 20-24 13-19 21-23 10-7
Aug. 2 Aug. 9 Aug. 15 Aug. 22 Aug. 28 Sept. 3 Sept. 9 Sept. 15 Sept. 23 Sept. 30 Oct. 6 Oct. 8 Oct. 14 Oct. 27 Nov. 3 Home: 5-3, Av July 25 July 31 Aug. 5 Aug. 14 Aug. 21	Jim Duncan (5-8)/Jim  Saskatchewan at Winnipeg Edmonton at BC Winnipeg at Saskatchewan at Edmonton BC Hamilton at Toronto at Montreal Ottawa at Saskatchewan at Edmonton at BC Way: 1-7  Jim Wood at BC Saskatchewan at Edmonton	W L L L L W L L L L W L L L L L W L L L L L W L L L L L L L L W L L L L L W L L L L L W L	23-15 7-30 18-9 4-24 2-9 25-24 25-8 22-33 13-12 29-31 10-37 0-45 8-32 7-34 14-10 7-15 214-368	Sept. 26 Oct. 9 Oct. 16 Oct. 24 Oct. 31 Nov. 7 Home: 1-5-2  1977 (4-12  Head coach: Jully 12 July 19 July 26 Aug. 3 Aug. 16 Aug. 23 Aug. 28 Sept. 5 Sept. 10 Sept. 17 Sept. 25 Oct. 2 Oct. 8 Oct. 23 Oct. 30 Nov. 5 Home: 3-5, A	at Saskatchewan Winnipeg at Ottawa BC at Edmonton Saskatchewan Away: 1-7-0   Jack Gotta at BC Hamilton at Montreal BC at Edmonton Winnipeg at Saskatchewan Edmonton at BC Winnipeg Saskatchewan at Saskatchewan at Saskatchewan at Winnipeg Edmonton at Winnipeg Edmonton at Toronto	L W L L L L L L L L L L L L L L L L L L	10-35 22-10 36-37 31-31 36-28 31-33 <b>316-442</b> 9-14 13-11 6-17 26-30 19-32 12-35 19-30 8-22 21-33 16-10 11-1 17-19 20-24 13-19 21-23
Aug. 2 Aug. 9 Aug. 15 Aug. 22 Aug. 28 Sept. 3 Sept. 9 Sept. 15 Sept. 23 Sept. 30 Oct. 6 Oct. 8 Oct. 14 Oct. 21 Oct. 27 Nov. 3 Home: 5-3, Au  1974 (6-10) Head coach: 4 Aug. 5 Aug. 14 Aug. 5 Aug. 14 Aug. 21 Aug. 28	Jim Duncan (5-8)/Jim Saskatchewan at Winnipeg Winnipeg Edmonton at BC Winnipeg at Saskatchewan at Edmonton BC Hamilton at Toronto at Montreal Ottawa at Saskatchewan Edmonton at BC way: 1-7  Jim Wood at BC Saskatchewan at Edmonton BC Saskatchewan at Edmonton	W L W W L L L L W L L L L L L L L L L L	23-15 7-30 18-9 4-24 2-9 25-24 25-8 22-33 13-12 29-31 10-37 0-45 8-32 7-34 14-10 7-15 214-368	Sept. 26 Oct. 9 Oct. 16 Oct. 24 Oct. 31 Nov. 7 Home: 1-5-2  1977 (4-12  Head coach: Jully 12 July 19 July 26 Aug. 3 Aug. 16 Aug. 23 Aug. 28 Sept. 5 Sept. 10 Sept. 17 Sept. 25 Oct. 2 Oct. 8 Oct. 23 Oct. 30 Nov. 5 Home: 3-5, A	at Saskatchewan Winnipeg at Ottawa BC at Edmonton Saskatchewan Away: 1-7-0   Jack Gotta at BC Hamilton at Montreal BC at Edmonton Winnipeg at Saskatchewan Edmonton at BC Winnipeg Saskatchewan at Saskatchewan at Saskatchewan at Winnipeg Edmonton at Winnipeg Edmonton at Toronto	L W L L L L L L L L L L L L L L L L L L	10-35 22-10 36-37 31-31 36-28 31-33 <b>316-442</b> 9-14 13-11 6-17 26-30 19-32 12-35 19-30 8-22 21-33 16-10 11-1 17-19 20-24 13-19 21-23 10-7
Head coach: Aug. 2 Aug. 2 Aug. 9 Aug. 15 Aug. 22 Aug. 28 Sept. 3 Sept. 9 Sept. 15 Sept. 23 Sept. 30 Oct. 6 Oct. 8 Oct. 14 Oct. 21 Oct. 27 Nov. 3 Home: 5-3, Au 1974 (6-10) Head coach: Aug. 21 Aug. 25 Aug. 14 Aug. 21 Aug. 28 Sept. 2	Jim Duncan (5-8)/Jim Saskatchewan at Winnipeg Winnipeg Edmonton at BC Winnipeg at Saskatchewan at Edmonton BC Hamilton at Toronto at Montreal Ottawa at Saskatchewan at BC way: 1-7  Jim Wood at BC Saskatchewan at Edmonton bC Saskatchewan at Edmonton at BC Saskatchewan at Edmonton at BC	W L U U U U U U U U U U U U U U U U U U	23-15 7-30 18-9 4-24 2-9 25-24 25-8 22-33 13-12 29-31 10-37 0-45 8-32 7-34 14-10 7-15 214-368  20-23 18-24 6-20 20-18 8-10 30-31 16-20	Sept. 26 Oct. 9 Oct. 16 Oct. 24 Oct. 31 Nov. 7 Home: 1-5-2  1977 (4-12  Head coach: July 12 July 26 Aug. 3 Aug. 16 Aug. 23 Aug. 28 Sept. 5 Sept. 10 Sept. 17 Sept. 25 Oct. 2 Oct. 8 Oct. 23 Oct. 30 Nov. 5 Home: 3-5, A	at Saskatchewan Winnipeg at Ottawa BC at Edmonton Saskatchewan Away: 1-7-0  Jack Gotta  at BC Hamilton at Montreal BC at Edmonton Winnipeg at Saskatchewan Edmonton at BC Winnipeg Saskatchewan at Saskatchewan at Saskatchewan at Winnipeg Edmonton at Toronto  way: 1-7	L W L L L L L L L L L L L L L L L L L L	10-35 22-10 36-37 31-31 36-28 31-33 <b>316-442</b> 9-14 13-11 6-17 26-30 19-32 12-35 19-30 8-22 21-33 16-10 11-1 17-19 20-24 13-19 21-23 10-7
Aug. 2 Aug. 2 Aug. 9 Aug. 15 Aug. 22 Aug. 28 Sept. 3 Sept. 15 Sept. 23 Sept. 30 Oct. 6 Oct. 8 Oct. 14 Oct. 21 Oct. 27 Nov. 3 Home: 5-3, Av  1974 (6-10) Head coach: . July 25 July 31 Aug. 5 Aug. 14 Aug. 21 Aug. 28 Sept. 1	Jim Duncan (5-8)/Jim Saskatchewan at Winnipeg Winnipeg Edmonton at BC Winnipeg at Saskatchewan at Edmonton BC Hamilton at Toronto at Montreal Ottawa at Saskatchewan at BC way: 1-7  Jim Wood at BC Saskatchewan at Edmonton BC Saskatchewan at Winnipeg Edmonton at Winnipeg Edmonton at Hamilton	W L U U U U U U U U U U U U U U U U U U	23-15 7-30 18-9 4-24 2-9 25-24 25-8 22-33 13-12 29-31 10-37 0-45 8-32 7-34 14-10 7-15 214-368	Sept. 26 Oct. 9 Oct. 16 Oct. 24 Oct. 31 Nov. 7 Home: 1-5-2  1977 (4-12  Head coach: Jully 12 July 19 July 26 Aug. 3 Aug. 16 Aug. 23 Aug. 28 Sept. 5 Sept. 10 Sept. 17 Sept. 25 Oct. 2 Oct. 8 Oct. 23 Oct. 30 Nov. 5 Home: 3-5, A	at Saskatchewan Winnipeg at Ottawa BC at Edmonton Saskatchewan Away: 1-7-0     Jack Gotta  at BC Hamilton at Montreal BC at Edmonton Winnipeg at Saskatchewan Edmonton at BC Winnipeg Saskatchewan at Saskatchewan at Saskatchewan at Winnipeg Edmonton at Toronto  Iway: 1-7   Jack Gotta	L W L L L L L L W W W L L L L W W W M M M M	10-35 22-10 36-37 31-31 36-28 31-33 316-442 9-14 13-11 6-17 26-30 19-32 12-35 19-30 8-22 21-33 16-10 11-1 17-19 20-24 13-19 21-23 10-7 241-327
Head coach: Aug. 2 Aug. 2 Aug. 9 Aug. 15 Aug. 22 Aug. 28 Sept. 3 Sept. 9 Sept. 15 Sept. 23 Sept. 30 Oct. 6 Oct. 8 Oct. 14 Oct. 21 Oct. 27 Nov. 3 Home: 5-3, Au 1974 (6-10) Head coach: Aug. 21 Aug. 25 Aug. 14 Aug. 21 Aug. 28 Sept. 2	Jim Duncan (5-8)/Jim Saskatchewan at Winnipeg Winnipeg Edmonton at BC Winnipeg at Saskatchewan at Edmonton BC Hamilton at Toronto at Montreal Ottawa at Saskatchewan at BC way: 1-7  Jim Wood at BC Saskatchewan at Edmonton bC Saskatchewan at Edmonton at BC Saskatchewan at Edmonton at BC	W L U U U U U U U U U U U U U U U U U U	23-15 7-30 18-9 4-24 2-9 25-24 25-8 22-33 13-12 29-31 10-37 0-45 8-32 7-34 14-10 7-15 214-368  20-23 18-24 6-20 20-18 8-10 30-31 16-20	Sept. 26 Oct. 9 Oct. 16 Oct. 24 Oct. 31 Nov. 7 Home: 1-5-2  1977 (4-12  Head coach: July 12 July 26 Aug. 3 Aug. 16 Aug. 23 Aug. 28 Sept. 5 Sept. 10 Sept. 17 Sept. 25 Oct. 2 Oct. 8 Oct. 23 Oct. 30 Nov. 5 Home: 3-5, A	at Saskatchewan Winnipeg at Ottawa BC at Edmonton Saskatchewan Away: 1-7-0  Jack Gotta  at BC Hamilton at Montreal BC at Edmonton Winnipeg at Saskatchewan Edmonton at BC Winnipeg Saskatchewan at Saskatchewan at Saskatchewan at Winnipeg Edmonton at Toronto  way: 1-7	L W L L L L L L L L L L L L L L L L L L	10-35 22-10 36-37 31-31 36-28 31-33 <b>316-442</b> 9-14 13-11 6-17 26-30 19-32 12-35 19-30 8-22 21-33 16-10 11-1 17-19 20-24 13-19 21-23 10-7

38-13

10-34

7-20

24-10

July 19

July 25

Aug. 9

Aug. 16

ВС

at BC

Montreal

at Winnipeg

23-21

19-19

14-28

29-21

W

Т

L

W

W

L

L

W

Sept. 24

Sept. 29

Oct. 6

Oct. 14

Montreal

ВС

at Saskatchewan

at Edmonton

Aug. 22	Saskatchewan	W	43-22	Aug. 29	at BC	L	21-31
0							
Aug. 30	at Ottawa	L	16-27	Sept. 7	Toronto	W	23-5
Sept. 4	Edmonton	Τ	28-28	Sept. 19	Edmonton	L	10-21
Sept. 17	BC	W	14-4	Sept. 27	at Toronto	L	26-29
Sept. 24	at Edmonton	Т	20-20	Oct. 4	at Montreal	L	16-22
Oct. 1	at Saskatchewan	L	19-20	Oct. 10	Montreal	W	29-3
Oct. 7	Toronto	w	22-16	Oct. 18	at Ottawa	Ľ	10-21
		• • •					
Oct. 15	Saskatchewan	W	32-13	Oct. 25	Saskatchewan	L	11-24
Oct. 22	at Hamilton	W	35-1	Nov. 1	at Winnipeg	L	6-44
Oct. 29	at Winnipeg	W	28-24	Home: 5-3, A	way: 1-7		306-367
Nov. 5	Winnipeg	W	22-14	1000 (0.5	a)		
Home: 6-1-1, A	wav: 3-3-2		381-311	1982 (9-6-	-1)		
West semifinal				Head coach:	Jack Gotta		
Nov. 12	Winnipeg	W	38-4	July 8	at Toronto	Т	24-24
West final:	vviiiiipog	**	00-4		Saskatchewan	Ĺ	
	at Edmonton		40.00	July 24			19-25
Nov. 18	at Edmonton	L	13-26	July 31	at Hamilton	W	30-12
1979 (12-4)				Aug. 6	Ottawa	W	30-19
19/9 (12-4)				Aug. 14	at BC	W	30-8
Head coach: Ja	ack Gotta			Aug. 20	Winnipeg	L	4-35
July 18	Winnipeg	W	35-7	Aug. 27	at Montreal	W	31-30
July 25	at Montreal	W	19-7	Sept. 6	Edmonton	W	32-20
July 31	at Edmonton	L	9-44	Sept. 11	at Winnipeg	W	15-11
	Ottawa	W	27-17	Sept. 17	Toronto	Ľ	30-34
Aug. 8							
Aug. 15	BC	W	22-10	Sept. 26	at Edmonton	L	17-36
Aug. 22	at Saskatchewan	W	6-5	Oct. 3	at Saskatchewan	L	8-53
Aug. 28	at BC	L	17-18	Oct. 9	Montreal	W	34-24
Sept. 3	Edmonton	L	1-27	Oct. 17	Hamilton	W	55-48
Sept. 16	at Saskatchewan	W	52-10	Oct. 23	at Ottawa	L	19-42
Sept. 23	Winnipeg	W	28-23	Oct. 31	BC	W	25-19
Sept. 30	Edmonton	W	26-19	Home: 5-3, A			403-440
Oct. 8	at Winnipeg	W	18-13	West semifin			400-440
	Hamilton					_	0.04
Oct. 14		L	16-26	Nov. 14	at Winnipeg	L	3-24
Oct. 20	at BC	W	37-32	1983 (8-8)	)		
Oct. 28	at Toronto	W	28-12	1202 (0.0)	<i>,</i>		
Nov. 4	Saskatchewan	W	41-8	Head coach:	Jack Gotta		
Home: 6-2, Aw	av: 6-2		382-278	Luky 7	Toronto	-	30-45
				July /	Toronto	L	30-43
			002-270	July 7 July 21			
West semifinal	:	W		July 21	at Ottawa	W	27-16
West semifinal Nov. 10		W	37-2	July 21 July 31	at Ottawa Montreal	W	27-16 42-10
West semifinal Nov. 10 West final:	BC		37-2	July 21 July 31 Aug. 7	at Ottawa Montreal at BC	W W L	27-16 42-10 16-32
West semifinal Nov. 10	:	W		July 21 July 31 Aug. 7 Aug. 14	at Ottawa Montreal at BC at Saskatchewan	W W L W	27-16 42-10 16-32 36-28
West semifinal Nov. 10 West final: Nov. 18	BC		37-2	July 21 July 31 Aug. 7 Aug. 14 Aug. 21	at Ottawa Montreal at BC at Saskatchewan Hamilton	W W L W	27-16 42-10 16-32 36-28 29-15
West semifinal Nov. 10 West final: Nov. 18  1980 (9-7)	BC at Edmonton		37-2	July 21 July 31 Aug. 7 Aug. 14 Aug. 21 Aug. 28	at Ottawa Montreal at BC at Saskatchewan Hamilton at Winnipeg	W W L W W	27-16 42-10 16-32 36-28 29-15 21-36
West semifinal Nov. 10 West final: Nov. 18	BC at Edmonton		37-2	July 21 July 31 Aug. 7 Aug. 14 Aug. 21	at Ottawa Montreal at BC at Saskatchewan Hamilton	W W L W	27-16 42-10 16-32 36-28 29-15
West semifinal Nov. 10 West final: Nov. 18  1980 (9-7)	BC at Edmonton		37-2	July 21 July 31 Aug. 7 Aug. 14 Aug. 21 Aug. 28	at Ottawa Montreal at BC at Saskatchewan Hamilton at Winnipeg	W W L W W	27-16 42-10 16-32 36-28 29-15 21-36
West semifinal Nov. 10 West final: Nov. 18  1980 (9-7) Head coach: A	BC at Edmonton	L	37-2 7-19	July 21 July 31 Aug. 7 Aug. 14 Aug. 21 Aug. 28 Sept. 5	at Ottawa Montreal at BC at Saskatchewan Hamilton at Winnipeg Edmonton	W W L W L	27-16 42-10 16-32 36-28 29-15 21-36 18-15
Nov. 10 West final: Nov. 18  1980 (9-7) Head coach: Ad July 8 July 15	BC at Edmonton  rdell Wiegandt at Ottawa Montreal	L	37-2 7-19 20-26 19-8	July 21 July 31 Aug. 7 Aug. 14 Aug. 21 Aug. 28 Sept. 5 Sept. 16 Sept. 24	at Ottawa Montreal at BC at Saskatchewan Hamilton at Winnipeg Edmonton Winnipeg at Toronto	W W L W L W	27-16 42-10 16-32 36-28 29-15 21-36 18-15 14-19 49-20
Nov. 10 West final: Nov. 18 1980 (9-7) Head coach: Additional and the state of the	BC at Edmonton  rdell Wiegandt at Ottawa Montreal Saskatchewan	L W W	37-2 7-19 20-26 19-8 40-24	July 21 July 31 Aug. 7 Aug. 14 Aug. 21 Aug. 28 Sept. 5 Sept. 16 Sept. 24 Oct. 2	at Ottawa Montreal at BC at Saskatchewan Hamilton at Winnipeg Edmonton Winnipeg at Toronto at Edmonton	W W L W L W L L W L	27-16 42-10 16-32 36-28 29-15 21-36 18-15 14-19 49-20 28-31
Nov. 10 West final: Nov. 18  1980 (9-7) Head coach: Al July 8 July 15 July 23 July 29	at Edmonton  rdell Wiegandt at Ottawa Montreal Saskatchewan at Winnipeg	L W W L	37-2 7-19 20-26 19-8 40-24 18-35	July 21 July 31 Aug. 7 Aug. 14 Aug. 21 Aug. 28 Sept. 5 Sept. 16 Sept. 24 Oct. 2 Oct. 8	at Ottawa Montreal at BC at Saskatchewan Hamilton at Winnipeg Edmonton Winnipeg at Toronto at Edmonton Ottawa	W W L W L L L	27-16 42-10 16-32 36-28 29-15 21-36 18-15 14-19 49-20 28-31 24-29
Nov. 10 West final: Nov. 18  1980 (9-7) Head coach: Addition to the state of the st	at Edmonton  rdell Wiegandt at Ottawa Montreal Saskatchewan at Winnipeg at BC	L W W L L	7-19 20-26 19-8 40-24 18-35 23-31	July 21 July 31 Aug. 7 Aug. 14 Aug. 21 Aug. 28 Sept. 5 Sept. 16 Sept. 24 Oct. 2 Oct. 2 Oct. 16	at Ottawa Montreal at BC at Saskatchewan Hamilton at Winnipeg Edmonton Winnipeg at Toronto at Edmonton Ottawa BC	W W L W L L W	27-16 42-10 16-32 36-28 29-15 21-36 18-15 14-19 49-20 28-31 24-29 25-16
West semifinal Nov. 10 West final: Nov. 18 1980 (9-7) Head coach: Ai July 8 July 23 July 29 Aug. 5 Aug. 12	at Edmonton  at Edmonton  at Ottawa  Montreal  Saskatchewan  at Winnipeg  at BC  BC	L W W L L	7-19 20-26 19-8 40-24 18-35 23-31 24-7	July 21 July 31 Aug. 7 Aug. 14 Aug. 21 Aug. 28 Sept. 5 Sept. 16 Sept. 24 Oct. 2 Oct. 8 Oct. 16 Oct. 22	at Ottawa Montreal at BC at Saskatchewan Hamilton at Winnipeg Edmonton Winnipeg at Toronto at Edmonton Ottawa BC at Montreal	W W L W L L W L L W L	27-16 42-10 16-32 36-28 29-15 21-36 18-15 14-19 49-20 28-31 24-29 25-16 8-27
West semifinal Nov. 10 West final: Nov. 18 1980 (9-7) Head coach: Ai July 8 July 15 July 23 July 29 Aug. 5 Aug. 12 Aug. 19	at Edmonton  rdell Wiegandt at Ottawa Montreal Saskatchewan at Winnipeg at BC BC at Edmonton	L W W L L W	7-19  20-26 19-8 40-24 18-35 23-31 24-7 16-15	July 21 July 31 Aug. 7 Aug. 14 Aug. 21 Aug. 28 Sept. 5 Sept. 16 Sept. 24 Oct. 2 Oct. 8 Oct. 16 Oct. 22 Oct. 30	at Ottawa Montreal at BC at Saskatchewan Hamilton at Winnipeg Edmonton Winnipeg at Toronto at Edmonton Ottawa BC at Montreal at Hamilton	W W L W L W L L W L W	27-16 42-10 16-32 36-28 29-15 21-36 18-15 14-19 49-20 28-31 24-29 25-16 8-27 35-12
Nov. 10 West final: Nov. 18 1980 (9-7) Head coach: Al July 8 July 15 July 23 July 29 Aug. 5 Aug. 12 Aug. 19 Sept. 1	at Edmonton  rdell Wiegandt at Ottawa Montreal Saskatchewan at Winnipeg at BC BC at Edmonton Edmonton	L W W L L W	7-19  20-26 19-8 40-24 18-35 23-31 24-7 16-15 23-38	July 21 July 31 Aug. 7 Aug. 14 Aug. 21 Aug. 28 Sept. 5 Sept. 16 Sept. 24 Oct. 2 Oct. 8 Oct. 16 Oct. 22 Oct. 30 Nov. 6	at Ottawa Montreal at BC at Saskatchewan Hamilton at Winnipeg Edmonton Winnipeg at Toronto at Edmonton Ottawa BC at Montreal at Hamilton Saskatchewan	W W L W L L W L L W L	27-16 42-10 16-32 36-28 29-15 21-36 18-15 14-19 49-20 28-31 24-29 25-16 8-27 35-12 23-27
Nest semifinal Nov. 10 West final: Nov. 18  1980 (9-7) Head coach: Al July 8 July 15 July 23 July 29 Aug. 5 Aug. 12 Aug. 19 Sept. 1 Sept. 7	at Edmonton  rdell Wiegandt at Ottawa Montreal Saskatchewan at Winnipeg at BC BC at Edmonton	L W W L L W	7-19  20-26 19-8 40-24 18-35 23-31 24-7 16-15	July 21 July 31 Aug. 7 Aug. 14 Aug. 21 Aug. 28 Sept. 5 Sept. 16 Sept. 24 Oct. 2 Oct. 8 Oct. 16 Oct. 22 Oct. 30	at Ottawa Montreal at BC at Saskatchewan Hamilton at Winnipeg Edmonton Winnipeg at Toronto at Edmonton Ottawa BC at Montreal at Hamilton Saskatchewan	W W L W L W L L W L W	27-16 42-10 16-32 36-28 29-15 21-36 18-15 14-19 49-20 28-31 24-29 25-16 8-27 35-12
Nov. 10 West final: Nov. 18 1980 (9-7) Head coach: Al July 8 July 15 July 23 July 29 Aug. 5 Aug. 12 Aug. 19 Sept. 1	at Edmonton  rdell Wiegandt at Ottawa Montreal Saskatchewan at Winnipeg at BC BC at Edmonton Edmonton	L W W L L W	7-19  20-26 19-8 40-24 18-35 23-31 24-7 16-15 23-38	July 21 July 31 Aug. 7 Aug. 14 Aug. 21 Aug. 28 Sept. 5 Sept. 16 Sept. 24 Oct. 2 Oct. 8 Oct. 16 Oct. 22 Oct. 30 Nov. 6	at Ottawa Montreal at BC at Saskatchewan Hamilton at Winnipeg Edmonton Winnipeg at Toronto at Edmonton Ottawa BC at Montreal at Hamilton Saskatchewan	W W L W L W L L W L W	27-16 42-10 16-32 36-28 29-15 21-36 18-15 14-19 49-20 28-31 24-29 25-16 8-27 35-12 23-27
Nest semifinal Nov. 10 West final: Nov. 18  1980 (9-7) Head coach: Al July 8 July 15 July 23 July 29 Aug. 5 Aug. 12 Aug. 19 Sept. 1 Sept. 7	at Edmonton  rdell Wiegandt at Ottawa Montreal Saskatchewan at Winnipeg at BC BC at Edmonton Edmonton at Winnipeg	L W W L L W	20-26 19-8 40-24 18-35 23-31 24-7 16-15 23-38 29-30	July 21 July 31 Aug. 7 Aug. 14 Aug. 21 Aug. 28 Sept. 5 Sept. 16 Sept. 24 Oct. 2 Oct. 8 Oct. 16 Oct. 22 Oct. 30 Nov. 6	at Ottawa Montreal at BC at Saskatchewan Hamilton at Winnipeg Edmonton Winnipeg at Toronto at Edmonton Ottawa BC at Montreal at Hamilton Saskatchewan	W W L W L W L L W L W	27-16 42-10 16-32 36-28 29-15 21-36 18-15 14-19 49-20 28-31 24-29 25-16 8-27 35-12 23-27
West semifinal Nov. 10 West final: Nov. 18 1980 (9-7) Head coach: Ai July 8 July 23 July 29 Aug. 5 Aug. 12 Aug. 19 Sept. 1 Sept. 7 Sept. 20	at Edmonton  rdell Wiegandt at Ottawa Montreal Saskatchewan at Winnipeg at BC BC at Edmonton Edmonton at Winnipeg BC BC	L W W L L W	7-19  20-26 19-8 40-24 18-35 23-31 24-7 16-15 23-38 29-30 24-16	July 21 July 31 Aug. 7 Aug. 14 Aug. 21 Aug. 28 Sept. 5 Sept. 16 Sept. 24 Oct. 2 Oct. 8 Oct. 16 Oct. 22 Oct. 30 Nov. 6 Home: 4-4, A	at Ottawa Montreal at BC at Saskatchewan Hamilton at Winnipeg Edmonton Winnipeg at Toronto at Edmonton Ottawa BC at Montreal at Hamilton Saskatchewan way: 4-4	W W L W L W L L W L W	27-16 42-10 16-32 36-28 29-15 21-36 18-15 14-19 49-20 28-31 24-29 25-16 8-27 35-12 23-27
Nest semifinal Nov. 10 West final: Nov. 18 1980 (9-7) Head coach: Ai July 8 July 23 July 29 Aug. 5 Aug. 12 Aug. 19 Sept. 1 Sept. 1 Sept. 20 Sept. 28 Oct. 5	at Edmonton  rdell Wiegandt at Ottawa Montreal Saskatchewan at Winnipeg at BC BC at Edmonton Edmonton at Winnipeg BC at Saskatchewan Toronto	L W W L L W L W	7-19  20-26 19-8 40-24 18-35 23-31 24-7 16-15 23-38 29-30 24-16 14-18 27-14	July 21 July 31 Aug. 7 Aug. 14 Aug. 21 Aug. 28 Sept. 5 Sept. 16 Sept. 24 Oct. 2 Oct. 8 Oct. 16 Oct. 22 Oct. 30 Nov. 6 Home: 4-4, A	at Ottawa Montreal at BC at Saskatchewan Hamilton at Winnipeg Edmonton Winnipeg at Toronto at Edmonton Ottawa BC at Montreal at Hamilton Saskatchewan way: 4-4	W W L W L L W L L W L L W L L	27-16 42-10 16-32 36-28 29-15 21-36 18-15 14-19 49-20 28-31 24-29 25-16 8-27 35-12 23-27
West semifinal Nov. 10 West final: Nov. 18 1980 (9-7) Head coach: Al July 8 July 23 July 29 Aug. 5 Aug. 12 Aug. 19 Sept. 1 Sept. 7 Sept. 7 Sept. 20 Sept. 28 Oct. 5 Oct. 13	at Edmonton  at Edmonton  at Ottawa Montreal Saskatchewan at Winnipeg at BC BC at Edmonton Edmonton at Winnipeg BC at Saskatchewan at Winnipeg BC at Saskatchewan Toronto at Hamilton	L W W L L W L L W	7-19  20-26 19-8 40-24 18-35 23-31 24-7 16-15 23-38 29-30 24-16 14-18 27-14 28-30	July 21 July 21 July 31 Aug. 7 Aug. 14 Aug. 21 Aug. 28 Sept. 5 Sept. 16 Sept. 24 Oct. 2 Oct. 8 Oct. 16 Oct. 22 Oct. 30 Nov. 6 Home: 4-4, A  1984 (6-10  Head coach: June 29	at Ottawa Montreal at BC at Saskatchewan Hamilton at Winnipeg Edmonton Winnipeg at Toronto at Edmonton Ottawa BC at Montreal at Hamilton Saskatchewan way: 4-4  Steve Buratto Winnipeg	W W L W L L W L L W L W L W L W L W L W	27-16 42-10 16-32 36-28 29-15 21-36 18-15 14-19 49-20 28-31 24-29 25-16 8-27 35-12 23-27 425-378
West semifinal Nov. 10 West final: Nov. 18  1980 (9-7) Head coach: Ai July 23 July 23 July 29 Aug. 5 Aug. 12 Aug. 19 Sept. 1 Sept. 7 Sept. 20 Sept. 28 Oct. 5 Oct. 13 Oct. 19	at Edmonton  rdell Wiegandt at Ottawa Montreal Saskatchewan at Winnipeg at BC BC at Edmonton Edmonton at Winnipeg BC at Saskatchewan Toronto at Hamilton Winnipeg	L W W L L W L W L	7-19  20-26 19-8 40-24 18-35 23-31 24-7 16-15 23-38 29-30 24-16 14-18 27-14 28-30 31-28	July 21 July 21 July 31 Aug. 7 Aug. 14 Aug. 21 Aug. 28 Sept. 5 Sept. 16 Sept. 24 Oct. 2 Oct. 8 Oct. 16 Oct. 22 Oct. 30 Nov. 6 Home: 4-4, A  1984 (6-10 Head coach: June 29 July 7	at Ottawa Montreal at BC at Saskatchewan Hamilton at Winnipeg Edmonton Winnipeg at Toronto at Edmonton Ottawa BC at Montreal at Hamilton Saskatchewan way: 4-4  )) Steve Buratto Winnipeg at Ottawa	W W L W L W L L W	27-16 42-10 16-32 36-28 29-15 21-36 18-15 14-19 49-20 28-31 24-29 25-16 8-27 35-12 23-27 425-378
West semifinal Nov. 10 West final: Nov. 18 1980 (9-7) Head coach: Ai July 8 July 23 July 29 Aug. 5 Aug. 12 Aug. 19 Sept. 1 Sept. 7 Sept. 20 Sept. 28 Oct. 5 Oct. 13 Oct. 19 Oct. 26	at Edmonton  rdell Wiegandt at Ottawa Montreal Saskatchewan at Winnipeg at BC BC at Edmonton Edmonton at Winnipeg BC at Saskatchewan Toronto at Hamilton Winnipeg at Edmonton	L W W L L W W L L W W	7-19  20-26 19-8 40-24 18-35 23-31 24-7 16-15 23-38 29-30 24-16 14-18 27-14 28-30 31-28 34-25	July 21 July 21 July 31 Aug. 7 Aug. 14 Aug. 21 Aug. 28 Sept. 5 Sept. 16 Sept. 24 Oct. 2 Oct. 8 Oct. 16 Oct. 22 Oct. 30 Nov. 6 Home: 4-4, A  1984 (6-10 Head coach: June 29 July 7 July 13	at Ottawa Montreal at BC at Saskatchewan Hamilton at Winnipeg Edmonton Winnipeg at Toronto at Edmonton Ottawa BC at Montreal at Hamilton Saskatchewan way: 4-4  Winnipeg at Ottawa at Edmonton	W W L W L L W L L W L L W L L L L L L L	27-16 42-10 16-32 36-28 29-15 21-36 18-15 14-19 49-20 28-31 24-29 25-16 8-27 35-12 23-27 425-378
West semifinal Nov. 10 West final: Nov. 18 1980 (9-7) Head coach: Ai July 8 July 23 July 29 Aug. 5 Aug. 12 Aug. 19 Sept. 1 Sept. 1 Sept. 20 Sept. 20 Sept. 28 Oct. 5 Oct. 13 Oct. 19 Oct. 26 Nov. 2	at Edmonton  rdell Wiegandt at Ottawa Montreal Saskatchewan at Winnipeg at BC BC at Edmonton Edmonton at Winnipeg BC at Saskatchewan Toronto at Hamilton Winnipeg at Edmonton Saskatchewan	L W W L L W L W L	7-19  20-26 19-8 40-24 18-35 23-31 24-7 16-15 23-38 29-30 24-16 14-18 27-14 28-30 31-28 34-25 37-10	July 21 July 21 July 31 Aug. 7 Aug. 14 Aug. 21 Aug. 28 Sept. 5 Sept. 16 Sept. 24 Oct. 2 Oct. 8 Oct. 16 Oct. 22 Oct. 30 Nov. 6 Home: 4-4, A  1984 (6-10 Head coach: June 29 July 7 July 13 July 20	at Ottawa Montreal at BC at Saskatchewan Hamilton at Winnipeg Edmonton Winnipeg at Toronto at Edmonton Ottawa BC at Montreal at Hamilton Saskatchewan way: 4-4  Steve Buratto Winnipeg at Ottawa at Edmonton	W W L W L L W L L W L L W L L W W L L W W L L W W L L W W L L W W L W W M M M M	27-16 42-10 16-32 36-28 29-15 21-36 18-15 14-19 49-20 28-31 24-29 25-16 8-27 35-12 23-27 425-378
West semifinal Nov. 10 West final: Nov. 18  1980 (9-7) Head coach: Ai July 8 July 15 July 23 July 29 Aug. 5 Aug. 12 Aug. 19 Sept. 1 Sept. 7 Sept. 20 Sept. 28 Oct. 5 Oct. 13 Oct. 19 Oct. 26 Nov. 2 Home: 7-1, Awa	at Edmonton  at Edmonton  at Edmonton  at Ottawa Montreal Saskatchewan at Winnipeg at BC BC at Edmonton Edmonton at Winnipeg BC at Saskatchewan Toronto at Hamilton Winnipeg at Edmonton Saskatchewan Torosto at Hamilton Winnipeg at Edmonton Saskatchewan	L W W L L W W L L W W	7-19  20-26 19-8 40-24 18-35 23-31 24-7 16-15 23-38 29-30 24-16 14-18 27-14 28-30 31-28 34-25	July 21 July 21 July 31 Aug. 7 Aug. 14 Aug. 21 Aug. 28 Sept. 5 Sept. 16 Sept. 24 Oct. 2 Oct. 8 Oct. 16 Oct. 22 Oct. 30 Nov. 6 Home: 4-4, A  1984 (6-10 Head coach: June 29 July 7 July 13	at Ottawa Montreal at BC at Saskatchewan Hamilton at Winnipeg Edmonton Winnipeg at Toronto at Edmonton Ottawa BC at Montreal at Hamilton Saskatchewan way: 4-4  Winnipeg at Ottawa at Edmonton	W W L W L W L L W L L W L L W L L W L L W L L W L L W L L W L L W L L W L L W L L W L L W L L W L L W L L W L L W L L W L L W M L L W M L L W M L L W M L M M M M	27-16 42-10 16-32 36-28 29-15 21-36 18-15 14-19 49-20 28-31 24-29 25-16 8-27 35-12 23-27 425-378
West semifinal Nov. 10 West final: Nov. 18 1980 (9-7) Head coach: Ai July 8 July 23 July 29 Aug. 5 Aug. 12 Aug. 19 Sept. 1 Sept. 1 Sept. 20 Sept. 20 Sept. 28 Oct. 5 Oct. 13 Oct. 19 Oct. 26 Nov. 2	at Edmonton  at Edmonton  at Edmonton  at Ottawa Montreal Saskatchewan at Winnipeg at BC BC at Edmonton Edmonton at Winnipeg BC at Saskatchewan Toronto at Hamilton Winnipeg at Edmonton Saskatchewan Torosto at Hamilton Winnipeg at Edmonton Saskatchewan	L W W L L W W L L W W	7-19  20-26 19-8 40-24 18-35 23-31 24-7 16-15 23-38 29-30 24-16 14-18 27-14 28-30 31-28 34-25 37-10	July 21 July 21 July 31 Aug. 7 Aug. 14 Aug. 21 Aug. 28 Sept. 5 Sept. 16 Sept. 24 Oct. 2 Oct. 8 Oct. 16 Oct. 22 Oct. 30 Nov. 6 Home: 4-4, A  1984 (6-10 Head coach: June 29 July 7 July 13 July 20	at Ottawa Montreal at BC at Saskatchewan Hamilton at Winnipeg Edmonton Winnipeg at Toronto at Edmonton Ottawa BC at Montreal at Hamilton Saskatchewan way: 4-4  Steve Buratto Winnipeg at Ottawa at Edmonton	W W L W L L W L L W L L W L L W W L L W W L L W W L L W W L L W W L W W M M M M	27-16 42-10 16-32 36-28 29-15 21-36 18-15 14-19 49-20 28-31 24-29 25-16 8-27 35-12 23-27 425-378
West semifinal Nov. 10 West final: Nov. 18  1980 (9-7) Head coach: Ai July 8 July 15 July 23 July 29 Aug. 5 Aug. 12 Aug. 19 Sept. 1 Sept. 7 Sept. 20 Sept. 28 Oct. 5 Oct. 13 Oct. 19 Oct. 26 Nov. 2 Home: 7-1, Awa	at Edmonton  at Edmonton  at Edmonton  at Ottawa Montreal Saskatchewan at Winnipeg at BC BC at Edmonton Edmonton at Winnipeg BC at Saskatchewan Toronto at Hamilton Winnipeg at Edmonton Saskatchewan Torosto at Hamilton Winnipeg at Edmonton Saskatchewan	L W W L L W W L L W W	7-19  20-26 19-8 40-24 18-35 23-31 24-7 16-15 23-38 29-30 24-16 14-18 27-14 28-30 31-28 34-25 37-10	July 21 July 21 July 31 Aug. 7 Aug. 14 Aug. 21 Aug. 28 Sept. 5 Sept. 16 Sept. 24 Oct. 2 Oct. 8 Oct. 16 Oct. 22 Oct. 30 Nov. 6 Home: 4-4, A  1984 (6-1)( Head coach: June 29 July 7 July 13 July 20 July 27 Aug. 4	at Ottawa Montreal at BC at Saskatchewan Hamilton at Winnipeg Edmonton Winnipeg at Toronto at Edmonton Ottawa BC at Montreal at Hamilton Saskatchewan way: 4-4  Steve Buratto Winnipeg at Ottawa at Edmonton Ottawa	W W L W L W L L W L L W L L W L L W L L W L L W L L W L L W L L W L L W L L W L L W L L W L L W L L W L L W L L W L L W L L W M L L W M L L W M L L W M L M M M M	27-16 42-10 16-32 36-28 29-15 21-36 18-15 14-19 49-20 28-31 24-29 25-16 8-27 35-12 23-27 425-378
West semifinal Nov. 10 West final: Nov. 18  1980 (9-7) Head coach: Ai July 8 July 15 July 23 July 29 Aug. 5 Aug. 12 Aug. 19 Sept. 7 Sept. 20 Sept. 28 Oct. 13 Oct. 19 Oct. 26 Nov. 2 Home: 7-1, Awa West semifinal Nov. 9	at Edmonton  rdell Wiegandt at Ottawa Montreal Saskatchewan at Winnipeg at BC BC at Edmonton Edmonton at Winnipeg BC at Saskatchewan Toronto at Hamilton Winnipeg at Edmonton Saskatchewan Toroto at Hamilton Winnipeg at Edmonton Saskatchewan ay: 2-6	L W W L L W W L L W W W W W W W	7-19  20-26 19-8 40-24 18-35 23-31 24-7 16-15 23-38 29-30 24-16 14-18 27-14 28-30 31-28 34-25 37-10 407-355	July 21 July 21 July 31 Aug. 7 Aug. 14 Aug. 21 Aug. 28 Sept. 5 Sept. 16 Sept. 24 Oct. 2 Oct. 8 Oct. 16 Oct. 22 Oct. 30 Nov. 6 Home: 4-4, A 1984 (6-10 Head coach: June 29 July 7 July 13 July 20 July 27 Aug. 4 Aug. 19	at Ottawa Montreal at BC at Saskatchewan Hamilton at Winnipeg Edmonton Winnipeg at Toronto at Edmonton Ottawa BC at Montreal at Hamilton Saskatchewan way: 4-4  )) Steve Buratto Winnipeg at Ottawa at Edmonton Hamilton Toronto at Edmonton Asskatchewan	W W L W L L W L L W L L W W L L W W L L W W L L W W L L W W L L W W M L M W M M M M	27-16 42-10 16-32 36-28 29-15 21-36 18-15 14-19 49-20 28-31 24-29 25-16 8-27 35-12 23-27 425-378 24-17 16-17 13-40 23-18 17-43 14-28 32-11
West semifinal Nov. 10 West final: Nov. 18  1980 (9-7) Head coach: Ai July 8 July 15 July 23 July 29 Aug. 5 Aug. 12 Aug. 19 Sept. 7 Sept. 20 Sept. 28 Oct. 13 Oct. 19 Oct. 26 Nov. 2 Home: 7-1, Awa West semifinal Nov. 9	at Edmonton  rdell Wiegandt at Ottawa Montreal Saskatchewan at Winnipeg at BC BC at Edmonton Edmonton at Winnipeg BC at Saskatchewan Toronto at Hamilton Winnipeg at Edmonton Saskatchewan Toroto at Hamilton Winnipeg at Edmonton Saskatchewan ay: 2-6	L W W L L W W L L W W W W W W W	7-19  20-26 19-8 40-24 18-35 23-31 24-7 16-15 23-38 29-30 24-16 14-18 27-14 28-30 31-28 34-25 37-10 407-355	July 21 July 21 July 31 Aug. 7 Aug. 14 Aug. 21 Aug. 28 Sept. 5 Sept. 16 Sept. 24 Oct. 2 Oct. 8 Oct. 16 Oct. 22 Oct. 30 Nov. 6 Home: 4-4, A  1984 (6-10  Head coach: June 29 July 7 July 13 July 20 July 27 Aug. 4 Aug. 19 Aug. 25	at Ottawa Montreal at BC at Saskatchewan Hamilton at Winnipeg Edmonton Winnipeg at Toronto at Edmonton Ottawa BC at Montreal at Hamilton Saskatchewan Way: 4-4  Steve Buratto Winnipeg at Ottawa at Edmonton Hamilton Toronto at Montreal	W W L W L L W L L W L L W L L W L L W L L L W L L L W L L L W L L L W L L L W L L L W L L L W L L L W L L L W L L L W L L L W L L L W L L L W L L L W L L L W L L M M L L L W M L L L W M L L M M M M	27-16 42-10 16-32 36-28 29-15 21-36 18-15 14-19 49-20 28-31 24-29 25-16 8-27 35-12 23-27 <b>425-378</b> 24-17 16-17 13-40 23-18 17-43 14-28 32-11 4-15
West semifinal Nov. 10 West final: Nov. 18  1980 (9-7) Head coach: Ai July 8 July 15 July 23 July 29 Aug. 5 Aug. 12 Aug. 19 Sept. 1 Sept. 7 Sept. 20 Sept. 28 Oct. 5 Oct. 13 Oct. 19 Oct. 26 Nov. 2 Home: 7-1, Awa West semifinal Nov. 9	at Edmonton  rdell Wiegandt  at Ottawa Montreal Saskatchewan at Winnipeg at BC BC at Edmonton Edmonton at Winnipeg BC at Saskatchewan Toronto at Hamilton Winnipeg at Edmonton Saskatchewan ay: 2-6 : at Winnipeg	L W W L L W W L W W W W W	7-19  20-26 19-8 40-24 18-35 23-31 24-7 16-15 23-38 29-30 24-16 14-18 27-14 28-30 31-28 34-25 37-10 407-355	July 21 July 21 July 31 Aug. 7 Aug. 14 Aug. 21 Aug. 28 Sept. 5 Sept. 16 Sept. 24 Oct. 2 Oct. 8 Oct. 16 Oct. 22 Oct. 30 Nov. 6 Home: 4-4, A  1984 (6-10 Head coach: June 29 July 7 July 13 July 20 July 27 Aug. 4 Aug. 19 Aug. 25 Sept. 3	at Ottawa Montreal at BC at Saskatchewan Hamilton at Winnipeg Edmonton Winnipeg at Toronto at Edmonton Ottawa BC at Montreal at Hamilton Saskatchewan  Way: 4-4  Steve Buratto Winnipeg at Ottawa at Edmonton Chawa at Hamilton Saskatchewan  Way: 4-4  Steve Buratto Winnipeg at Ottawa at Edmonton Hamilton Toronto at Montreal Saskatchewan at BC Edmonton	W W L W L L W L L W L L L W L L L L L L	27-16 42-10 16-32 36-28 29-15 21-36 18-15 14-19 49-20 28-31 24-29 25-16 8-27 35-12 23-27 425-378 24-17 16-17 13-40 23-18 17-43 14-28 32-11 4-15 28-30
West semifinal Nov. 10 West final: Nov. 18  1980 (9-7) Head coach: Ai July 8 July 15 July 23 July 29 Aug. 5 Aug. 12 Aug. 19 Sept. 7 Sept. 20 Sept. 28 Oct. 13 Oct. 19 Oct. 26 Nov. 2 Home: 7-1, Awa West semifinal Nov. 9  1981 (6-10) Head coach: Ard	at Edmonton  rdell Wiegandt at Ottawa Montreal Saskatchewan at Winnipeg at BC BC at Edmonton Edmonton at Winnipeg BC at Saskatchewan Toronto at Hamilton Winnipeg at Edmonton Saskatchewan ay: 2-6 : at Winnipeg	L W W L L W W L L W W L L W W L L W W L L W W W W M W M	37-2 7-19 20-26 19-8 40-24 18-35 23-31 24-7 16-15 23-38 29-30 24-16 14-18 27-14 28-30 31-28 34-25 37-10 407-355	July 21 July 21 July 31 Aug. 7 Aug. 14 Aug. 21 Aug. 28 Sept. 5 Sept. 16 Sept. 24 Oct. 2 Oct. 8 Oct. 16 Oct. 22 Oct. 30 Nov. 6 Home: 4-4, A  1984 (6-10 Head coach: June 29 July 7 July 13 July 20 July 27 Aug. 4 Aug. 19 Aug. 25 Sept. 3 Sept. 9	at Ottawa Montreal at BC at Saskatchewan Hamilton at Winnipeg Edmonton Winnipeg at Toronto at Edmonton Ottawa BC at Montreal at Hamilton Saskatchewan way: 4-4  ))  Steve Buratto Winnipeg at Ottawa at Edmonton Hamilton Toronto at Montreal saskatchewan at Edmonton Hamilton Toronto at Montreal Saskatchewan at BC Edmonton at Saskatchewan at BC Edmonton at Saskatchewan	W W L W L L W L L W L L W L L W W L L W W L L W W L L W W L L W W L L W W L L W W M M M M	27-16 42-10 16-32 36-28 29-15 21-36 18-15 14-19 49-20 28-31 24-29 25-16 8-27 35-12 23-27 425-378 24-17 16-17 13-40 23-18 14-28 32-11 4-15 28-30 32-18
West semifinal Nov. 10 West final: Nov. 18  1980 (9-7) Head coach: Ai July 8 July 23 July 29 Aug. 5 Aug. 12 Aug. 19 Sept. 1 Sept. 7 Sept. 20 Sept. 28 Oct. 13 Oct. 19 Oct. 26 Nov. 2 Home: 7-1, Awa West semifinal Nov. 9  1981 (6-10) Head coach: Ard July 11	at Edmonton  rdell Wiegandt at Ottawa Montreal Saskatchewan at Winnipeg at BC BC at Edmonton Edmonton at Winnipeg BC at Saskatchewan Toronto at Hamilton Winnipeg at Edmonton Saskatchewan ay: 2-6 at Winnipeg at Winnipeg	L W W L L W W W L L W W L L W L L W L L W L L W L L W W L L W	37-2  7-19  20-26 19-8 40-24 18-35 23-31 24-7 16-15 23-38 29-30 24-16 14-18 27-14 28-30 31-28 34-25 37-10 407-355  14-32	July 21 July 21 July 31 Aug. 7 Aug. 14 Aug. 21 Aug. 28 Sept. 5 Sept. 16 Sept. 24 Oct. 2 Oct. 8 Oct. 16 Oct. 22 Oct. 30 Nov. 6 Home: 4-4, A  1984 (6-10 Head coach: June 29 July 7 July 13 July 20 July 27 Aug. 4 Aug. 19 Aug. 25 Sept. 3 Sept. 9 Sept. 14	at Ottawa Montreal at BC at Saskatchewan Hamilton at Winnipeg Edmonton Winnipeg at Toronto at Edmonton Ottawa BC at Montreal at Hamilton Saskatchewan way: 4-4  )) Steve Buratto Winnipeg at Ottawa at Edmonton Hamilton Toronto at Edmonton Hamilton Saskatchewan at Edmonton Hamilton Toronto at Montreal Saskatchewan at BC Edmonton at Saskatchewan at BC Edmonton at Saskatchewan Ottawa	W W L W L L W L L W L L W W L L W W L L W W L L W W L L W W M W W W W	27-16 42-10 16-32 36-28 29-15 21-36 18-15 14-19 49-20 28-31 24-29 25-16 8-27 35-12 23-27 425-378  24-17 16-17 13-40 23-18 17-43 14-28 32-11 4-15 28-30 32-18 23-21
West semifinal Nov. 10 West final: Nov. 18  1980 (9-7) Head coach: Ai July 8 July 15 July 23 July 29 Aug. 19 Sept. 1 Sept. 7 Sept. 20 Sept. 28 Oct. 13 Oct. 19 Oct. 26 Nov. 2 Home: 7-1, Awa West semifinal Nov. 9  1981 (6-10) Head coach: Ard July 17	at Edmonton  rdell Wiegandt at Ottawa Montreal Saskatchewan at Winnipeg at BC BC at Edmonton Edmonton at Winnipeg BC at Saskatchewan Toronto at Hamilton Winnipeg at Edmonton Saskatchewan ay: 2-6 at Winnipeg at Edmonton Saterbewan ay: 2-6 at Winnipeg	L W W L W W L W W L W W L W W W W W W W	37-2 7-19 20-26 19-8 40-24 18-35 23-31 24-7 16-15 23-38 29-30 24-16 14-18 27-14 28-30 31-28 34-25 37-10 407-355	July 21 July 21 July 31 Aug. 7 Aug. 14 Aug. 21 Aug. 28 Sept. 5 Sept. 16 Sept. 24 Oct. 2 Oct. 8 Oct. 16 Oct. 22 Oct. 30 Nov. 6 Home: 4-4, A  1984 (6-10 Head coach: June 29 July 7 July 13 July 20 July 27 Aug. 4 Aug. 19 Aug. 25 Sept. 3 Sept. 9 Sept. 14 Sept. 23	at Ottawa Montreal at BC at Saskatchewan Hamilton at Winnipeg Edmonton Winnipeg at Toronto at Edmonton Ottawa BC at Montreal at Hamilton Saskatchewan Way: 4-4  Winnipeg at Ottawa at Edmonton Ottawa BC at Montreal at Hamilton Saskatchewan at Hamilton Saskatchewan at Edmonton Hamilton Toronto at Montreal Saskatchewan at BC Edmonton at Saskatchewan at BC Edmonton at Saskatchewan Ottawa at Hamilton	W W L W L L W L L W L L L W L L L L W L L L L W L L L L W L L L W M L L L W M L L L W M L L L W M L L L W M L L L W M L L L W M L L L W M M L L L W M M L L L W M M L L L W M M L L M M M M	27-16 42-10 16-32 36-28 29-15 21-36 18-15 14-19 49-20 28-31 24-29 25-16 8-27 35-12 23-27 425-378 24-17 16-17 13-40 23-18 14-28 32-11 4-15 28-30 32-18
West semifinal Nov. 10 West final: Nov. 18  1980 (9-7) Head coach: Ai July 8 July 23 July 29 Aug. 5 Aug. 12 Aug. 19 Sept. 1 Sept. 7 Sept. 20 Sept. 28 Oct. 13 Oct. 19 Oct. 26 Nov. 2 Home: 7-1, Awa West semifinal Nov. 9  1981 (6-10) Head coach: Ard July 11	at Edmonton  rdell Wiegandt at Ottawa Montreal Saskatchewan at Winnipeg at BC BC at Edmonton Edmonton at Winnipeg BC at Saskatchewan Toronto at Hamilton Winnipeg at Edmonton Saskatchewan ay: 2-6 at Winnipeg at Winnipeg	L W W L L W W W L L W W L L W L L W L L W L L W L L W W L L W	37-2  7-19  20-26 19-8 40-24 18-35 23-31 24-7 16-15 23-38 29-30 24-16 14-18 27-14 28-30 31-28 34-25 37-10 407-355  14-32	July 21 July 21 July 31 Aug. 7 Aug. 14 Aug. 21 Aug. 28 Sept. 5 Sept. 16 Sept. 24 Oct. 2 Oct. 8 Oct. 16 Oct. 22 Oct. 30 Nov. 6 Home: 4-4, A  1984 (6-10 Head coach: June 29 July 7 July 13 July 20 July 27 Aug. 4 Aug. 19 Aug. 25 Sept. 3 Sept. 9 Sept. 14	at Ottawa Montreal at BC at Saskatchewan Hamilton at Winnipeg Edmonton Winnipeg at Toronto at Edmonton Ottawa BC at Montreal at Hamilton Saskatchewan way: 4-4  )) Steve Buratto Winnipeg at Ottawa at Edmonton Hamilton Toronto at Edmonton Hamilton Saskatchewan at Edmonton Hamilton Toronto at Montreal Saskatchewan at BC Edmonton at Saskatchewan at BC Edmonton at Saskatchewan Ottawa	W W L W L L W L L W L L W W L L W W L L W W L L W W L L W W M W W W W	27-16 42-10 16-32 36-28 29-15 21-36 18-15 14-19 49-20 28-31 24-29 25-16 8-27 35-12 23-27 425-378  24-17 16-17 13-40 23-18 17-43 14-28 32-11 4-15 28-30 32-18 23-21
West semifinal Nov. 10 West final: Nov. 18  1980 (9-7) Head coach: Ai July 8 July 15 July 23 July 29 Aug. 19 Sept. 1 Sept. 7 Sept. 20 Sept. 28 Oct. 13 Oct. 19 Oct. 26 Nov. 2 Home: 7-1, Awa West semifinal Nov. 9  1981 (6-10) Head coach: Ard July 17	at Edmonton  rdell Wiegandt at Ottawa Montreal Saskatchewan at Winnipeg at BC BC at Edmonton Edmonton at Winnipeg BC at Saskatchewan Toronto at Hamilton Winnipeg at Edmonton Saskatchewan ay: 2-6 at Winnipeg at Edmonton Saterbewan ay: 2-6 at Winnipeg	L W W L W W L W W L W W L W W W W W W W	37-2  7-19  20-26 19-8 40-24 18-35 23-31 24-7 16-15 23-38 29-30 24-16 14-18 27-14 28-30 31-28 34-25 37-10 407-355  14-32	July 21 July 21 July 31 Aug. 7 Aug. 14 Aug. 21 Aug. 28 Sept. 5 Sept. 16 Sept. 24 Oct. 2 Oct. 8 Oct. 16 Oct. 22 Oct. 30 Nov. 6 Home: 4-4, A  1984 (6-10 Head coach: June 29 July 7 July 13 July 20 July 27 Aug. 4 Aug. 19 Aug. 25 Sept. 3 Sept. 9 Sept. 14 Sept. 23	at Ottawa Montreal at BC at Saskatchewan Hamilton at Winnipeg Edmonton Winnipeg at Toronto at Edmonton Ottawa BC at Montreal at Hamilton Saskatchewan Way: 4-4  Winnipeg at Ottawa at Edmonton Ottawa BC at Montreal at Hamilton Saskatchewan at Hamilton Saskatchewan at Edmonton Hamilton Toronto at Montreal Saskatchewan at BC Edmonton at Saskatchewan at BC Edmonton at Saskatchewan Ottawa at Hamilton	W W L W L L W L L W L L L W L L L L W L L L L W L L L L W L L L W M L L L W M L L L W M L L L W M L L L W M L L L W M L L L W M L L L W M M L L L W M M L L L W M M L L L W M M L L M M M M	27-16 42-10 16-32 36-28 29-15 21-36 18-15 14-19 49-20 28-31 24-29 25-16 8-27 35-12 23-27 425-378  24-17 16-17 13-40 23-18 17-43 14-28 32-11 4-15 28-30 32-18 23-21 26-29
West semifinal Nov. 10 West final: Nov. 18  1980 (9-7) Head coach: Ai July 8 July 15 July 23 July 29 Aug. 5 Aug. 12 Aug. 19 Sept. 7 Sept. 20 Sept. 28 Oct. 13 Oct. 19 Oct. 26 Nov. 2 Home: 7-1, Awa West semifinal Nov. 9  1981 (6-10) Head coach: Ard July 11 July 17 July 24 July 31	at Edmonton  rdell Wiegandt  at Ottawa Montreal Saskatchewan at Winnipeg at BC  at Edmonton Edmonton Edmonton at Winnipeg BC at Saskatchewan Toronto at Hamilton Winnipeg at Edmonton Saskatchewan ay: 2-6  at Winnipeg  at Edmonton Saskatchewan ay: 2-6  at Winnipeg at Edmonton Saskatchewan ay: 2-6  at Winnipeg	L W W L W W L W W L W W U W W W W W W W	7-19  20-26 19-8 40-24 18-35 23-31 24-7 16-15 23-38 29-30 24-16 14-18 27-14 28-30 31-28 34-25 37-10 407-355  14-32	July 21 July 21 July 31 Aug. 7 Aug. 14 Aug. 21 Aug. 28 Sept. 5 Sept. 16 Sept. 24 Oct. 2 Oct. 8 Oct. 16 Oct. 22 Oct. 30 Nov. 6 Home: 4-4, A  1984 (6-10 Head coach: June 29 July 7 July 13 July 20 July 27 Aug. 4 Aug. 19 Aug. 25 Sept. 3 Sept. 9 Sept. 14 Sept. 23 Sept. 29 Oct. 8	at Ottawa Montreal at BC at Saskatchewan Hamilton at Winnipeg Edmonton Winnipeg at Toronto at Edmonton Ottawa BC at Montreal at Hamilton Saskatchewan way: 4-4  ))  Steve Buratto  Winnipeg at Ottawa at Edmonton Hamilton Toronto at Montreal Saskatchewan at BC Edmonton at Saskatchewan at BC Edmonton at Saskatchewan at BC Edmonton at Saskatchewan Ottawa at Hamilton Montreal at Winnipeg at Winnipeg	W W L W L L W L L W L L W L L L L L L L	27-16 42-10 16-32 36-28 29-15 21-36 18-15 14-19 49-20 28-31 24-29 25-16 8-27 35-12 23-27 425-378  24-17 16-17 13-40 23-18 17-43 14-28 32-11 4-15 28-30 32-18 23-21 26-29 13-27 8-46
West semifinal Nov. 10 West final: Nov. 18  1980 (9-7) Head coach: Ai July 8 July 15 July 23 July 29 Aug. 5 Aug. 12 Aug. 19 Sept. 7 Sept. 20 Sept. 28 Oct. 5 Oct. 13 Oct. 19 Oct. 26 Nov. 2 Home: 7-1, Awa West semifinal Nov. 9  1981 (6-10) Head coach: Ard July 11 July 17 July 24	at Edmonton  rdell Wiegandt at Ottawa Montreal Saskatchewan at Winnipeg at BC BC at Edmonton Edmonton Edmonton at Winnipeg BC at Saskatchewan Toronto at Hamilton Winnipeg at Edmonton Saskatchewan ay: 2-6 : at Winnipeg dell Wiegandt (5-7)/J at Edmonton Hamilton at Saskatchewan	L W W L L W W W L L W W W W W W W W W W	7-19  20-26 19-8 40-24 18-35 23-31 24-7 16-15 23-38 29-30 24-16 14-18 27-14 28-30 31-28 34-25 37-10 407-355  14-32	July 21 July 21 July 31 Aug. 7 Aug. 14 Aug. 21 Aug. 28 Sept. 5 Sept. 16 Sept. 24 Oct. 2 Oct. 8 Oct. 16 Oct. 22 Oct. 30 Nov. 6 Home: 4-4, A  1984 (6-10 Head coach: June 29 July 7 July 13 July 20 July 27 Aug. 4 Aug. 19 Aug. 25 Sept. 3 Sept. 9 Sept. 14 Sept. 23 Sept. 29	at Ottawa Montreal at BC at Saskatchewan Hamilton at Winnipeg Edmonton Winnipeg at Toronto at Edmonton Ottawa BC at Montreal at Hamilton Saskatchewan Way: 4-4   Steve Buratto Winnipeg at Ottawa at Edmonton Hamilton Toronto at Montreal Saskatchewan at BC Edmonton at Saskatchewan at BC Edmonton at Saskatchewan Ottawa at Hamilton Ottawa at Hamilton Ottawa at Hamilton Ottawa at Hamilton Ottawa at Hamilton	W W L W L L W L L W L L W L L L L L L L	27-16 42-10 16-32 36-28 29-15 21-36 18-15 14-19 49-20 28-31 24-29 25-16 8-27 35-12 23-27 425-378  24-17 16-17 13-40 23-18 17-43 14-28 32-11 4-15 28-30 32-18 23-21 26-29 13-27

W

30-18

Ottawa

Aug. 21

Home: 4-4, Away: 2-6

## 1985 (3-13)

Head coach: Steve Buratto (0-5)/Bud Riley (3-8)			
July 10	at Montreal	L	18-22
July 21	BC	L	14-39
July 28	at Ottawa	L	12-14
Aug. 3	Saskatchewan	L	17-30
Aug. 11	Montreal	L	6-29
Aug. 17	at BC	W	35-32
Aug. 25	at Winnipeg	L	6-43
Sept. 2	Edmonton	L	28-34
Sept. 14	Ottawa	W	32-7
Sept. 21	at Edmonton	L	6-17
Sept. 29	Hamilton	L	13-30
Oct. 4	at Saskatchewan	L	10-21
Oct. 14	Toronto	W	28-17
Oct. 20	at Toronto	L	10-26
Oct. 25	Winnipeg	L	4-47
Nov. 2	at Hamilton	L	17-21
Home: 2-6. A	Away 1-7		256-429

### 1986 (11-7)

	•			
Head coach: Bob Vespaziani				
June 24	Edmonton	L	20-21	
June 29	at Saskatchewan	L	14-28	
July 10	at Ottawa	W	31-15	
July 18	Hamilton	W	23-21	
July 24	at Winnipeg	L	20-25	
July 31	BC	L	17-18	
Aug. 8	at Toronto	W	31-26	
Aug. 14	Montreal	W	21-10	
Aug. 21	at BC	W	30-14	
Sept. 1	Edmonton	L	19-42	
Sept. 11	Winnipeg	W	28-27	
Sept. 21	at Hamilton	L	15-20	
Sept. 28	at Saskatchewan	W	39-24	
Oct. 3	Ottawa	W	41-21	
Oct. 13	Toronto	W	37-14	
Oct. 19	at Edmonton	L	30-38	
Oct. 24	at Montreal	W	32-12	
Oct. 31	Saskatchewan	W	36-4	
Home: 6-3, A	way: 5-4		484-380	
West semifin	al:			
Nov. 16	at Edmonton	L	18-27	

### 1987 (10-8)

Head coach: Bob Vespaziani (2-6)/Lary Kuharich (8-2)				
June 21	at Saskatchewan	W	29-28	
June 27	at Edmonton	L	16-54	
July 1	BC	L	15-40	
July 10	at Winnipeg	L	22-38	
July 16	Winnipeg	L	14-21	
July 22	at Toronto	L	16-26	
Aug. 2	Toronto	L	13-32	
Aug. 9	at Ottawa	W	39-38	
Aug. 20	BC	W	31-26	
Sept. 7	Edmonton	W	29-20	
Sept. 13	at Winnipeg	L	5-40	
Sept. 18	Ottawa	W	41-19	
Sept. 27	at Hamilton	W	33-17	
Oct. 3	Saskatchewan	W	28-11	
Oct. 11	at BC	W	34-6	
Oct. 25	BC	L	12-32	
Nov. 1	at Hamilton	W	34-33	
Nov. 6	Hamilton	W	42-36	
Home: 5-4, A	Away: 5-4		453-517	
West semifir	nal:			
Nov. 15	at Edmonton	L	16-30	

## 1988 (6-12)

Head coach: Lary Kuharich				
July 14	at Edmonton	L	0-33	
July 22	at BC	L	31-44	
July 30	Hamilton	L	20-45	
Aug. 5	at Hamilton	W	38-14	
Aug. 10	Saskatchewan	W	48-10	
Aug. 20	at Saskatchewan	L	21-24	
Aug. 24	Winnipeg	L	11-12	
Aug. 31	at Toronto	L	17-33	
Sept. 5	Edmonton	L	11-27	
Sept. 10	Ottawa	W (OT)	17-16	
Sept. 17	at Winnipeg	W	20-14	
Sept. 23	BC	W	40-22	
Sept. 30	Toronto	L	25-42	
Oct. 9	at Saskatchewan	L	17-47	
Oct. 16	Edmonton	L	29-32	
Oct. 22	at Ottawa	L	3-19	
Oct. 30	Saskatchewan	W	28-22	
Nov. 6	at Edmonton	L	19-20	
Home: 4-5, A	way: 2-7		395-476	

## 1989 (10-8)

Head coach:	: Lary Kuharich		
July 12	at Saskatchewan	L	29-32
July 21	Edmonton	L	4-54
July 26	at BC	W	28-26
Aug. 1	Ottawa	W	35-29
Aug. 10	Hamilton	W	40-8
Aug. 16	at Winnipeg	L	24-27
Aug. 22	Winnipeg	W	31-10
Aug. 28	at Hamilton	W	34-22
Sept. 4	Edmonton	L	14-31
Sept. 8	at Edmonton	L	27-38
Sept. 15	Toronto	W	36-16
Sept. 23	at Toronto	W	20-13
Oct. 1	at Ottawa	W	33-13
Oct. 8	Saskatchewan	L	26-39
Oct. 14	BC	W	51-11
Oct. 22	at Saskatchewan	W	23-17
Oct. 29	Saskatchewan	L	19-34
Nov. 4	at BC	L	21-46
Home: 5-4, A	495-466		
West semifin	nal:		
Nov. 12	Saskatchewan	L	26-33

### 1990 (11-6-1)

Nov. 18

Head coach:	Wally Buono			
July 13	at BC	T (OT)	38-38	
July 19	Saskatchewan	W	30-25	
July 27	at Saskatchewan	W	54-16	
Aug. 3	Hamilton	W	40-35	
Aug. 9	Toronto	W	42-17	
Aug. 14	at Edmonton	L	20-46	
Aug. 22	Ottawa	W	34-31	
Aug. 28	at Winnipeg	L (OT)	37-39	
Sept. 3	Edmonton	L	4-38	
Sept. 7	at Edmonton	L	17-34	
Sept. 14	Winnipeg	W	18-17	
Sept. 20	at Toronto	L	18-70	
Sept. 30	at Ottawa	W	52-8	
Oct. 7	Saskatchewan	W	23-16	
Oct. 14	BC	L	25-33	
Oct. 21	at Hamilton	W	48-42	
Oct. 27	at BC	W	54-29	
Nov. 4	Edmonton	W	34-32	
Home: 7-2, A	Home: 7-2, Away: 4-4-1 588-566			
West final:				

Edmonton

1991 (11-7)				Oct. 23	at Saskatchewan	L	45-48
Head coach: Wa	ally Buono			Oct. 30	Sacramento	W	41-8
July 11	at BC	W	39-34	Nov. 7	at Edmonton	L	21-39
July 18	Saskatchewan	W	48-28	Home: 9-0, Av West semifina			646-418
July 24	at Ottawa	W	42-28	Nov. 14	BC	W	17-9
Aug. 2	at Hamilton	W	21-11	West final:	ВС	VV	17-3
Aug. 8	BC	W (OT)	34-30	Nov. 21	Edmonton		15-29
Aug. 15	at BC	W (OT)	37-28			_	10 2
Aug. 22	Winnipeg	L	26-39	1994 (15-3)			
Aug. 27	at Winnipeg	L	15-28	Head coach: \	Wally Buono		
Sept. 2	Edmonton	W	48-36	July 8	at Saskatchewan	L	21-2
Sept. 6	at Edmonton	L	37-51	July 16	at Baltimore	W	42-10
Sept. 15	Toronto	W	33-24	July 23	Winnipeg	W	58-19
Sept. 22	Hamilton	W L	28-17 21-40	July 29	BC	W	62-2
Sept. 29 Oct. 6	at Saskatchewan BC	L	34-49	Aug. 3	at Ottawa	W	30-2
Oct. 13	Ottawa	W	44-24	Aug. 10	Sacramento	W	25-1
Oct. 20	at Toronto	i	27-34	Aug. 19	Saskatchewan	W	54-1
Oct. 27	at Edmonton	L	23-24	Aug. 25	at Toronto	W	52-0
Nov. 3	Saskatchewan	W	39-27	Sept. 5	Edmonton	W	48-1
Home: 7-2, Awa			596-552	Sept. 9	at Edmonton	L	12-38
West semifinal:				Sept. 16	Las Vegas	W	35-2
Nov. 10	BC	W	43-41	Sept. 24 Oct. 2	at Sacramento	W	39-28 45-26
West final:				Oct. 2 Oct. 10	at Las Vegas Ottawa	W	45-20 28-2
Nov. 17	at Edmonton	W	38-36	Oct. 16	at Hamilton	L	24-27
	nnipeg Stadium in \	Winnipeg	:	Oct. 21	Shreveport	W	52-8
Nov. 24	Toronto	L	21-36	Oct. 30	Hamilton	W	47-10
1002 (12 E)	GREY CUP CI		ONIC	Nov. 5	at BC	W	24-20
1992 (13-5)		TAMPIC	באונ	Home: 9-0, Av	vay: 6-3		698-35
Head coach: W		14/	44.00	West semifina	al:		
July 8	at Saskatchewan	W	44-26	Nov. 13	Saskatchewan	W	36-0
July 16	Hamilton	W	34-22 37-19	West final:			
July 23	at BC Toronto	W	28-26	Nov. 20	BC	L	36-3
July 30 Aug. 7	at Saskatchewan	L	21-30	1005 (15.5)	1		
Aug. 13	at Ottawa	L	11-32	1995 (15-3)			
Aug. 21	BC	W	44-23	Head coach: \			
Aug. 28	at Edmonton	W (OT)	45-38	June 29	Memphis	W	24-18
Sept. 7	Edmonton	L (2.,	21-34	July 8	at Shreveport	W	48-1
Sept. 13	at Toronto	W	31-0	July 13	at Ottawa BC	W	57-
Sept. 20	Winnipeg	W	57-29	July 21 July 28	Shreveport	W	46-2 27-1
Sept. 27	at Winnipeg	L	16-17	Aug. 6	Baltimore	W	29-1
Oct. 4	Ottawa	W	47-11	Aug. 12	at San Antonio	W	38-3
Oct. 10	at BC	W	40-21	Aug. 12 Aug. 18	Birmingham	L	28-3
Oct. 18	Saskatchewan	W	34-30	Aug. 26	at Birmingham	W	37-14
Oct. 24	Edmonton	W	40-23	Sept. 4	Edmonton	W	51-26
Nov. 1	at Hamilton	L	17-32	Sept. 8	at Edmonton	W	33-1
Nov. 8	Saskatchewan	W	40-17	Sept. 19	Winnipeg	W	43-28
Home: 8-1, Awa	ıy: 5-4		607-430	Sept. 24	at Winnipeg	W	43-39
West final:				Sept. 30	Toronto	W	26-19
Nov. 22	Edmonton	W	23-22	Oct. 9	at BC	W	41-2
	ydome in Toronto:			Oct. 14	at Saskatchewan	L	20-2
Nov. 29	Winnipeg	W	24-10	Oct. 22	Saskatchewan	W	18-1
1993 (15-3)				Oct. 27	at Toronto	L	22-3
				Home: 8-1, Av	vay: 7-2		631-404
Head coach: Wa	14.0	۱۸/	E4 04	North semifin			
July 6	Winnipeg et Seeremente	W	54-34	Nov. 4	Hamilton	W	30-10
July 17 July 24	at Sacramento at BC	W	38-36 34-20	North final:			
July 28	Toronto	W	39-36	Nov. 12	Edmonton	W	37-
Aug. 3	at Winnipeg	W	40-35		aylor Field in Regina		
Aug. 6	at Ottawa	W	47-22	Nov. 19	Baltimore	L	20-3
Aug. 14	Ottawa	W	21-7	1996 (13-5)	)		
Aug. 20	at Hamilton	W	31-12				
Aug. 27	BC	W	35-30	Head coach: \		141	
Sept. 6	Edmonton	W	33-13	June 23	at Saskatchewan	W	33-10
Sept. 10	at Edmonton	L	16-29	June 29	Winnipeg	W	39-1
Sept. 18	BC	W	40-21	July 10	at Montreal	W	62-22
Sept. 24	Hamilton	W	26-3	July 20	Hamilton	W	40-2
Oct. 10	Saskatchewan	W	34-18	July 29	at Winnipeg	L	36-38
Oct. 18	at Toronto	W	51-7	Aug. 5	Saskatchewan at BC	W	38-1 <sup>-</sup>

Aug. 10

at BC

W

Aug. 16	at Hamilton	W	47-10	Aug. 13	at Saskatchewan	W	37-22
Aug. 10 Aug. 21	BC	W	23-21	Aug. 19	Winnipeg	W	29-17
Sept. 2	Edmonton	W	31-13	-	at Winnipeg	W	36-11
Sept. 6	at Edmonton	L	19-20	Aug. 26	. 0		
Sept. 0 Sept. 13	Montreal	L	23-25	Sept. 6	Edmonton	L (OT)	30-33
Sept. 13 Sept. 21	at Toronto	L	22-23	Sept. 10	at Edmonton Toronto	W	38-13
Sept. 27	Ottawa	W	24-17	Sept. 18			29-26
Oct. 5	at Ottawa	W	31-24	Sept. 25	at BC	L	20-21
Oct. 14	Toronto	W	30-23	Oct. 1	Hamilton	W	21-17
Oct. 27	at Edmonton	L	32-41	Oct. 9	at Toronto	L	13-24
Nov. 3	Saskatchewan	W	46-23	Oct. 17	at Saskatchewan	W	34-31
Home: 8-1, Away		**	608-365	Oct. 24	BC	W	14-1
West final:	y. o 4		000 000	Oct. 31	Montreal	W	31-24
Nov. 17	Edmonton	L	12-15	Nov. 6	at Hamilton	L	28-31
		_		Home: 7-2, Awa			503-393
1997 (10-8)				West semifinal Nov. 14	Edmonton	W	30-17
Head coach: Wa	Illy Buono			West final:	Editionion	v	30-17
June 25	Edmonton	L	22-23	Nov. 21	at BC	W	26-24
July 3	at BC	L	16-17		Place in Vancouve		20 24
July 9	at Montreal	L	28-34	Nov. 28	Hamilton		21-32
July 18	Saskatchewan	W	22-13	140V. 20	Harrintori	_	21-02
July 26	at Saskatchewan	L	19-21	2000 (12-5-	1)		
Aug. 1	Winnipeg	W	43-22	Head coach: W	-		
Aug. 7	Toronto	W	45-35	July 5	Edmonton	W	44-22
Aug. 14	at Winnipeg	W	35-24	July 14	at Winnipeg	W	42-38
Aug. 22	at BC	L	23-37	July 20	BC	W	35-2
Sept. 1	Edmonton	W	27-14	July 28	at Saskatchewan	T (OT)	52-52
Sept. 5	at Edmonton	L	20-24	Aug. 4	Toronto	W W	37-17
Sept. 14	Saskatchewan	W	28-24	Aug. 10	at BC	W	47-26
Sept. 21	at Hamilton	W	25-21	Aug. 16	Winnipeg	W	37-16
Sept. 28	Montreal	W	43-22	Aug. 25	at Montreal	i	13-48
Oct. 5	at Edmonton	L (OT)	32-42	Sept. 4	Edmonton	Ī	18-30
Oct. 13	Hamilton	W	31-13	Sept. 8	at Edmonton	L	10-31
Oct. 18	at Toronto	L	17-48	Sept 16	Hamilton	W (OT)	41-38
Oct. 26	BC	W	43-9	Sept. 22	at Saskatchewan	W	40-17
Home: 8-1, Awa	y: 2-7		519-443	Sept. 28	at Toronto	W	31-14
West semifinal:				Oct. 6	Saskatchewan	W	28-18
Nov. 2	Saskatchewan	L	30-33	Oct. 15	at Edmonton	Ľ	30-33
1998 (12-6)	GREY CUP CI	LAMDI	IONE	Oct. 22	BC	W	45-38
		THIVIP	באוט	Oct. 29	Montreal	W	32-31
Head coach: Wa		147	01.00	Nov. 5	at Hamilton	L	22-24
July 1	Hamilton	W	21-20	Home: 8-1, Awa	ay: 4-4-1		604-495
July 9	at Toronto	W	22-19	West final:			
July 16	Montreal	L	26-29	Nov. 19	BC	L	23-37
July 24	at Winnipeg	W	44-25	2001 (0.10	0 1) CDEV CUD	CLIABAT	MONG
July 30	Toronto	L	14-15	<b>2001 (8-10-</b>	<mark>0-1)</mark> GREY CUP	LHAMP	ZVIUI
Aug. 7	at Saskatchewan	W (OT) W	46-27	Head coach: W	ally Buono		
Aug. 13	Saskatchewan	W	47-24	July 4	Winnipeg	L	20-48
Aug. 20	at BC		55-9	July 12	at Montreal	L	14-32
Aug. 28	at Montreal Edmonton	L W	32-40	July 20	at Edmonton	L	23-33
Sept. 7	at Edmonton	W	26-8 30-23	July 27	BC	W	28-22
Sept. 11	at Edmonton Saskatchewan	W		Aug. 3	Toronto	L	35-36
Sept. 18 Sept. 27	at Saskatchewan	L	35-18 22-27	Aug. 11	at Saskatchewan	W	35-4
	BC	L	11-22	Aug. 17	Saskatchewan	W	37-13
Oct. 4		W	35-18	Aug. 25	at BC	L	13-27
Oct. 11	at Hamilton			Sept. 3	Edmonton	L	32-33
Oct. 18	Winnipeg	W	39-23	Sept. 7	at Edmonton	W	34-33
Oct. 25	Edmonton at BC	W	31-19	Sept 17	Saskatchewan at Hamilton	W L (OT)	21-14
Oct. 31 Home: 6-3, Awa		L	22-31 <b>558-397</b>	Sept. 22 Sept. 28	at Hamilton at Toronto	L (OT) L	26-29 31-33
West final:	y. 0-0		330-331	Oct. 8	Hamilton	L	33-35
Nov. 15	Edmonton	W	33-10	Oct. 14	at Saskatchewan	W	29-26
	nipeg Stadium in \			Oct. 14	Montreal	W	29-9
Nov. 22	Hamilton	Winnibe	26-24	Oct. 28	BC	L	16-34
	ιαπιιοπ	v v	20-24	Nov. 2	at Winnipeg	W	22-15
1999 (12-6)				Home: 4-5, Aw			478-476
Head coach: Wa	Illy Buone			West semifinal			
July 7	Saskatchewan	W	28-18	Nov. 11	BC	W	28-19
July 15	at BC	L	27-37	West final:			
July 22	Edmonton	W	41-37	Nov. 18	at Edmonton	W	34-16
,				Grev Cup at Oh	vmpic Stadium in M	ontreal:	

July 29

Aug. 5

at Montreal

ВС

W

L

38-17

9-13

Nov. 25

Grey Cup at Olympic Stadium in Montreal:

Winnipeg

## 2002 (6-12-0-2)

Head coach: Wally Buono			
June 28	Edmonton	L	21-27
July 5	at Saskatchewan	L	21-32
July 12	at Hamilton	L (OT)	31-34
July 18	Montreal	L	20-37
July 25	Saskatchewan	W	26-21
Aug. 1	at BC	W	23-15
Aug. 8	Toronto	W	31-11
Aug. 15	at Montreal	L	23-38
Aug. 23	at Winnipeg	L (OT)	48-51
Sept. 2	Edmonton	L	20-28
Sept. 6	at Edmonton	L	11-45
Sept. 14	Ottawa	L	12-26
Sept. 22	at Ottawa	W (OT)	26-22
Oct. 4	Hamilton	W	43-5
Oct. 11	at BC	L	14-37
Oct. 18	Winnipeg	L	20-35
Oct. 27	BC	W	16-15
Nov. 3	at Toronto	L	32-33
Home: 4-5-0	)-0. Away: 2-7-0-2		438-512

## 2003 (5-13)

2002 (D :2)				
Head coach: Jin	n Barker			
June 16	Montreal	L (OT)	20-23	
June 26	at Edmonton	L	24-34	
July 1	Ottawa	W	32-12	
July 11	at Hamilton	W	17-11	
July 19	at Montreal	L	25-36	
July 26	Toronto	L	24-41	
Aug. 1	Saskatchewan	L	11-27	
Aug. 8	at BC	L	4-48	
Aug. 16	BC	L	7-30	
Aug. 22	at Winnipeg	L	17-52	
Sept. 1	Edmonton	W	28-22	
Sept. 5	at Edmonton	L	0-38	
Sept. 14	Winnipeg	W	21-19	
Sept. 26	at Ottawa	L	21-26	
Oct. 3	Hamilton	W	32-12	
Oct. 13	at Saskatchewan	L	22-24	
Oct. 19	Saskatchewan	L	6-34	
Oct. 24	at Toronto	L	12-13	
Home: 4-5, Away	323-502			

### 2004 (4-14)

Home: 3-6, A	396-552		
Oct. 29	at Winnipeg	L	16-37
Oct. 22	at BC	L	17-19
Oct. 16	Toronto	W	29-11
Sept. 29	at Toronto	L	24-49
Sept. 24	BC	W	22-21
Sept. 17	Ottawa	L	24-26
Sept. 10	at Edmonton	L	12-44
Sept. 6	Edmonton	L	7-25
Aug. 27	at Hamilton	L	7-26
Aug. 21	BC	L (OT)	18-25
Aug. 14	at Saskatchewan	L	16-46
Aug. 7	Winnipeg	W	49-27
July 29	at Ottawa	L	30-31
July 24	Saskatchewan	L	21-40
July 15	at Montreal	L	23-42
July 4	Hamilton	L	34-41
June 27	Montreal	L	14-32
June 20	at Saskatchewan	W	33-10
Head coach: Matt Dunigan			

Head coach: Tom Higgins			
July 1	Toronto	L	16-22
July 7	at Winnipeg	W	21-15
July 16	at Ottawa	L	18-33
July 23	Saskatchewan	W	44-18
July 29	at BC	L	27-40
Aug.6	Winnipeg	W	30-21
Aug. 12	BC	L	31-39
Aug. 18	at Montreal	W	40-37
Aug. 24	at Toronto	L	16-25
Sept. 5	Edmonton	L	23-25
Sept. 9	at Edmonton	W	16-11
Sept. 17	at Hamilton	W	39-17
Sept. 22	Ottawa	W	45-23
Oct. 1	Montreal	L	11-32
Oct. 14	Hamilton	W	34-17
Oct. 23	at Saskatchewan	W	29-21
Oct. 30	at Winnipeg	W	46-24
Nov. 6	Edmonton	W	43-23
Home: 5-4, Away: 6-3 5			529-443

#### West semifinal: Nov. 13 Edmonton

20	00	140	~1
711	I II	,,,,,	.xı

Head coach: Tom Higgins				
June 17	Edmonton	W	24-14	
June 24	at Edmonton	L	14-18	
June 29	Hamilton	W	23-22	
July 8	at Saskatchewan	W	53-36	
July 14	at Hamilton	L	17-20	
July 21	BC	L	20-43	
July 29	at Saskatchewan	L	9-19	
Aug. 5	Saskatchewan	W	23-7	
Aug. 12	Montreal	W	27-24	
Aug. 24	at Montreal	W	41-23	
Sept. 4	Edmonton	W	44-23	
Sept. 8	at Edmonton	L	26-35	
Sept. 15	Winnipeg	W	43-9	
Sept. 23	Toronto	W	39-18	
Sept. 30	at Toronto	L	16-23	
Oct. 6	at BC	L	13-39	
Oct. 15	BC	W	32-25	
Oct. 21	at Winnipeg	L	13-28	
Home: 8-1, Away: 2-7 477-426				

Saskatchewan

West semifinal:

Head coach: Tom Higgins				
June 30	Hamilton	W	37-9	
July 8	at Saskatchewan	L	8-49	
July 12	at Toronto	L	15-48	
July 21	Toronto	W	33-10	
July 28	BC	L	27-32	
Aug. 4	at Edmonton	W	34-32	
Aug. 9	at Montreal	L	18-30	
Aug. 17	BC	T (OT)	45-45	
Sept. 3	Edmonton	W	35-24	
Sept. 7	at Edmonton	W	20-17	
Sept. 15	Saskatchewan	W	44-22	
Sept. 21	at Hamilton	L	20-24	
Sept. 29	at BC	L	9-42	
Oct. 8	Saskatchewan	L	21-33	
Oct. 14	Winnipeg	W	38-25	
Oct. 19	at Winnipeg	L	13-27	
Oct. 27	Montreal	L	32-33	
Nov. 3	at BC	L	24-25	

Home: 5-3-1, Away: 2-7			473-527
West semifir	nal:		
Nov. 11	at Saskatchewan	L	24-26

2000 (12 E)	GREY CUP C	LIANT	IONIC	Oct. 22	BC	L	31-36
		HAIMP	ZVIUIS	Oct. 29	Hamilton	W	55-24
Head coach: Joh				Nov. 5	at Winnipeg	W	35-32
June 26	BC	W	28-18	Home: 7-2, Aw	ay: 6-3		626-459
July 3	at Edmonton	L	31-34	West final:			
July 10	at Montreal	W	23-19	Nov. 21	Saskatchewan	L	16-20
July 17	Hamilton	W	43-16	2044 (44.7)			
July 24	at Winnipeg	L	28-32	2011 (11-7)			
Aug. 2	Saskatchewan at Saskatchewan	L W	21-22 30-25	Head coach: J	ohn Hufnagel		
Aug. 7 Aug. 22	at BC	W	36-29	July 1	Toronto	L	21-23
Sept. 1	Edmonton	I	36-29 16-37	July 8	at BC	W	34-32
Sept. 5	at Edmonton	W	38-33	July 14	at Winnipeg	W	21-20
Sept. 12	Montreal	W	41-30	July 23	Edmonton	L	19-24
	Toronto	W	34-4	July 30	at Saskatchewan	W	22-18
Sept. 20	at Toronto	W	34-4 44-16	Aug. 6	Hamilton	W	32-20
Sept. 27 Oct. 3	at Saskatchewan		34-37	Aug. 12	at Saskatchewan	W	45-35
Oct. 13	Saskatchewan	L W	42-5	Aug. 27	Montreal	W	38-31
		W		Sept. 5	Edmonton	L	7-35
Oct. 18	Winnipeg	• • •	37-16	Sept. 9	at Edmonton	W	30-20
Oct. 24	at Hamilton	W	28-17	Sept. 17	BC	L	19-32
Nov. 1	BC	W	41-30	Sept. 25	at Hamilton *	L	36-55
Home: 7-2, Away	/: 6-3		595-420	Oct. 1	Saskatchewan	W	40-3
West final:	BC	W	00.40	Oct. 8	at BC	L	31-33
Nov. 15		••	22-18	Oct. 14	at Toronto	L	29-31
	npic Stadium in M			Oct. 21	Saskatchewan	W	25-13
Nov. 23	Montreal	W	22-14	Oct. 30	at Montreal	W	32-27
2009 (10-7-1)				Nov. 5	Winnipeg	W	30-24
				* Played in Monc			
Head coach: Joh	Montreal	1	27-40	Home: 5-4, Aw	<u> </u>		511-476
July 1 July 10	at Winnipeg	L	30-42	West semifina			
July 17	Toronto	W	44-9	Nov. 13	at Edmonton	L	19-33
*	at BC	W	48-10	2012 (12.6)			
July 24 Aug. 1	Saskatchewan	L	23-24	2012 (12-6)			
0	Winnipeg	W	31-23	Head coach: J	ohn Hufnagel		
Aug. 8	at Edmonton	L	35-38	July 1	Montreal	W	38-10
Aug. 13 Aug. 28	at Toronto	W	23-20	July 7	at Toronto	L	36-39
Sept. 7	Edmonton	W	32-8	July 12	at Montreal	L	32-33
	at Edmonton	W	35-34	July 19	Saskatchewan	W (OT)	41-38
Sept. 11 Sept. 18	at Hamilton	I	17-24	July 28	BC	L	8-34
Sept. 16 Sept. 25	BC	W	27-18	Aug. 9	at Hamilton	W	31-20
Oct. 3	Hamilton	W	15-14	Aug. 18	Toronto	L	14-22
Oct. 12	at Montreal	L	11-32	Aug. 25	at Saskatchewan	W	17-10
Oct. 12	Saskatchewan	T (OT)	44-44	Sept. 3	Edmonton	W	31-30
Oct. 23	Edmonton	W (O1)	30-7	Sept. 7	at Edmonton	W	20-18
Oct. 23	at BC	W	28-26	Sept. 14	Winnipeg	W	44-3
	at Saskatchewan	L	14-30	Sept. 23	at Saskatchewan	L	25-30
Nov. 7		L		Sept. 28	Edmonton	W	39-15
Home: 6-2-1, Aw West semifinal:	ay: 4-5		514-443	Oct. 6	at BC	L	22-27
Nov. 15	Edmonton	W	24-21	Oct. 13	at Winnipeg	W	32-21
West final:	Edmonton	٧V	24-21	Oct. 20	Hamilton	W	34-32
Nov. 22	at Saskatchewan	1	17-27	Oct. 26	BC	W	41-21
INOV. 22	at Saskatchewan	L	17-27	Nov. 2	at Edmonton	W	30-27
2010 (13-5)				Home: 7-2, Aw West semifina			535-430
Head coach: Joh				Nov. 11	Saskatchewan	W	36-30
July 1	Toronto	W	30-16	West final:	545.44.511044411		
July 10	at Hamilton	W	23-22	Nov. 18	at BC	W	34-29
July 14	at Toronto	L	24-27		ogers Centre in Tord		0 7 20
July 24	Saskatchewan	W	40-20	Nov.25	Toronto	L	22-35
July 31	Winnipeg	W	23-20	. 101.20	.510110	_	22 00

Aug. 7

Aug. 15

Aug. 27

Sept. 6

Sept. 10

Sept. 17

Sept. 25

Oct. 1

Oct. 11

Oct. 17

Edmonton

Edmonton

at Edmonton

at Saskatchewan

at Saskatchewan

at BC

at BC

ВС

Montreal

at Montreal

W

W

W

W

W

L

W

L

W

L (OT)

27-22

56-15

48-35 52-5

36-20

37-43

10-29

46-21

19-46

## 2013 (14-4)

West final: Nov. 17

Head coach:	John Hufnagel		
June 28	BC	W	44-32
July 5	at Saskatchewan	L	21-36
July 12	at Montreal	W	22-14
July 20	Montreal	W	38-27
July 26	at Winnipeg	W	37-24
Aug. 9	Saskatchewan	W	42-27
Aug. 17	at BC	L	22-26
Aug. 23	at Toronto	W	35-14
Sept. 2	Edmonton	W	37-34
Sept. 6	at Edmonton	W	22-12
Sept. 13	Hamilton	W	26-22
Sept. 21	Toronto	L	27-33
Sept. 28	at Hamilton *	W	35-11
Oct. 5	Winnipeg	W	38-11
Oct. 11	BC	W	40-26
Oct. 18	at Edmonton	W	27-13
Oct. 26	Saskatchewan	W	29-25
Nov. 1	at BC	L	7-26
* Played in Gue	elph, Ont.		
Home: 8-1. A	way: 6-3		549-413

## Nov. 17 vs Saskatchewan L 13 2014 (15-3) GREY CUP CHAMPIONS

	CILL I COI	~ II II II II I	10110
Head coach: Jo	hn Hufnagel		
June 28	Montreal	W	29-8
July 12	at Toronto	W	34-15
July 18	Hamilton	W	10-7
July 24	at Edmonton	W	26-22
Aug. 1	BC	L	24-25
Aug. 9	Ottawa	W	38-17
Aug. 16	at Hamilton	W	30-20
Aug. 24	at Ottawa	W	32-7
Sept. 1	Edmonton	W	28-13
Sept. 6	at Edmonton	W	41-34
Sept. 13	Toronto	W	40-33
Sept. 21	at Montreal	L	15-31
Sept. 27	BC	W	14-7
Oct. 3	at Saskatchewa	ın W	31-24
Oct. 18	at Winnipeg	W	33-23
Oct. 24	Saskatchewan	W	40-27
Nov. 1	Winnipeg	L	13-18
Nov. 7	at BC	W	33-16
Home: 7-2, Awa	y: 8-1		511-331
West final:			
Nov. 23	Edmonton	W	43-18
<b>Grey Cup at BC</b>	Place in Vancou	ıver:	
Nov. 30	Hamilton	W	20-16

### 2015 (14-4)

Head coach: John Hufnagel				
June 26	Hamilton	W	24-23	
July 3	at Montreal	L	11-29	
July 13	Toronto	W	25-20	
July 18	Winnipeg	W	26-25	
July 24	at Ottawa	L	26-29 (OT)	
Aug. 1	Montreal	W	25-22	
Aug. 15	Ottawa	W	48-3	
Aug. 22	at Saskatchewan	W	34-31	
Aug. 29	at Winnipeg	W	36-8	
Sept. 7	Edmonton	W	16-7	
Sept. 12	at Edmonton	L	16-27	
Sept. 18	BC	W	35-23	
Sept. 25	at Winnipeg	W	25-23	
Oct. 2	at Hamilton	W	23-20	
Oct. 10	Edmonton	L	11-15	
Oct. 17	at Toronto	W	27-15*	

Oct. 31	Saskatchewan	W	42-19
Nov. 7	at BC	W	28-7
* Played in Hai	milton		
Home: 8-1,	Away: 6-3		478-346
West semifi	nal:		
Nov. 15	BC	W	35-9
West final:			
Nov. 22	at Edmonton	L	31-45

## 2016 (15-2-1)

Head coach: Dave Dickenson				
June 25	at BC	L	18-20	
July 1	Winnipeg	W	36-22	
July 8	at Ottawa	Τ	26-26 (OT)	
July 21	at Winnipeg	W	33-18	
July 29	BC	W	44-41 (OT)	
Aug. 4	Saskatchewan	W	35-15	
Aug. 13	at Saskatchewan	W	19-10	
Aug. 19	at BC	W	37-9	
Aug. 28	Hamilton	W	30-24	
Sept. 5	Edmonton	W	45-24	
Sept. 10	at Edmonton	W	34-28 (OT)	
Sept. 17	Ottawa	W	48-23	
Sept. 24	Winnipeg	W	36-34	
Oct. 1	at Hamilton	W	36-17	
Oct. 10	at Toronto	W	48-20	
Oct. 15	Montreal	W	22-8	
Oct. 21	Toronto	W	31-13	
Oct. 30	at Montreal	L	8-17	
Home: 9-0, Away: 6-2-1 586-369				

West final:			
Nov. 20	BC	W	42-15
Grey Cup at	<b>BMO</b> Field in Toro	onto:	
Nov. 27	Ottawa	L	33-39 (OT)

#### 2017 (13-4-1)

West final:					
Home: 7-2, Away: 6-2-1 523-349					
Nov. 3	Winnipeg	L	5-23		
Oct. 28	at Edmonton	L	20-29		
Oct. 20	Saskatchewan	L	7-30		
Oct. 13	at Hamilton	W	28-25		
Sept. 29	Montreal	W	59-11		
Sept. 24	at Saskatchewan	W	15-9		
Sept. 16	BC	W	27-13		
Sept. 9	at Edmonton	W	25-22		
Sept. 4	Edmonton	W	39-18		
Aug. 26	Toronto	W	23-7		
Aug. 18	at BC	W	21-17		
Aug. 3	at Toronto	W	41-24		
July 29	Hamilton	W	60-1		
July 22	Saskatchewan	W	27-10		
July 14	at Montreal	L	23-30		
July 7	at Winnipeg	W	29-10		
June 29	Ottawa	W	43-39		
June 23	at Ottawa	Т	31-31 (OT)		
Head coach: Dave Dickenson					

Woot iiiiaii			
Nov. 19	Edmonton	W	32-28
Grey Cup at	TD Place Stadium i	in Ottawa:	
Nov 26	Toronto		24-27

# YEAR-BY-YEAR STANDINGS



Roy Finch was the CFL's Most Outstanding Special Teams Player in 2017.

YR	POS	W	L	T	PF	PA	HEAD COACH	POST-SEASON RESULT
1945	No I	eague	e plav d	lue to	World \	Nar II	Dean Griffing	Lost West final to Winnipeg
1946	1	5	3	0	60	37	Dean Griffing	Lost West final to Winnipeg
1947	2	4	4	0	79	93	Dean Griffing	Lost West final to Winnipeg
1948	1	12	0	0	218	61	Les Lear	Won Grey Cup 12-7 over Ottawa
1949	1	13	1	0	270	77	Les Lear	Lost Grey Cup 28-15 to Montreal
1950	4	4	10	0	152	251	Les Lear	Missed playoffs
1951	4	4	10	0	205	299	Les Lear	Missed playoffs
1952	3	7	9	0	293	340	Les Lear	Lost West semifinal to Edmonton
1953	4	3	12	1	190	313	Bob Snyder	Missed playoffs
1954	4	8	8	0	271	165	Larry Siemering	Missed playoffs
1955	5	4	12	0	209	299	Jack Hennemeier	Missed playoffs
1956	5	4	12	0	229	410	Jack Hennemeier/Otis Douglas	Missed playoffs
1957	3	6	10	0	221	413	Otis Douglas	Lost West semifinal to Winnipeg
1958	4	6	9	1	314	312	Otis Douglas	Missed playoffs
1959	4	8	8	0	356	301	Otis Douglas	Missed playoffs
1960	3	6	8	2	374	404	Otis Douglas/Steve Owen	Lost West semifinal to Edmonton
1961	3	7	9	0	300	311	Bobby Dobbs	Lost West final to Winnipeg
1962	2	9	6	1	352	335	Bobby Dobbs	Lost West final to Winnipeg
1963	2	10	4	2	427	323	Bobby Dobbs	Lost West semifinal to Saskatchewan
1964	2	12	4	0	352	249	Bobby Dobbs	Lost West final to BC
1965	1	12	4	0	340	243	Jerry Williams	Lost West final to Winnipeg
1966	4	6	9	1	227	259	Jerry Williams	Missed playoffs
1967	1	12	4	0	382	219	Jerry Williams	Lost West final to Saskatchewan
1968	2	10	6	0	412	249	Jerry Williams	Lost Grey Cup 24-21 to Ottawa
1969	2	9	7	0	327	314	Jim Duncan	Lost West final to Saskatchewan
1970	3	9	7	0	293	209	Jim Duncan	Lost Grey Cup 23-10 to Montreal
1971	1	9	6	1	290	218	Jim Duncan	Won Grey Cup 14-11 over Toronto
1972	4	6	10	0	331	394	Jim Duncan	Missed playoffs
1973	4	6	10	0	214	368	Jim Duncan/Jim Wood	Missed playoffs
1974	5	6	10	0	287	307	Jim Wood	Missed playoffs
1975	4	6	10	0	387	363	Jim Wood/Bob Baker	Missed playoffs
1976	5	2	12	2	316	442	Bob Baker/Joe Tiller	Missed playoffs
1977	5	4	12	0	241	327	Jack Gotta	Missed playoffs
1978	2	9	4	3	381	311	Jack Gotta	Lost West final to Edmonton
1979	2	12	4	0	382	278	Jack Gotta	Lost West final to Edmonton
1980	3	9	7	0	407	355	Ardell Wiegandt	Lost West semifinal to Winnipeg



Marken Michel was named the Outstanding Rookie in the West Division in 2017.

YR	POS	W	L	T	PF	PA	HEAD COACH	POST-SEASON RESULT
1981	5	6	10	0	306	367	Ardell Wiegandt/Jerry Williams	Missed playoffs
1982	3	9	6	1	403	440	Jack Gotta	Lost West semifinal to Winnipeg
1983	4	8	8	0	425	378	Jack Gotta	Missed playoffs
1984	5	6	10	0	314	425	Steve Buratto	Missed playoffs
1985	5	3	13	0	256	429	Steve Buratto/Bud Riley	Missed playoffs
1986	4	11	7	0	484	380	Bob Vespaziani	Lost West semifinal to Edmonton
1987	3	10	8	0	453	517	Bob Vespaziani/Lary Kuharich	Lost West semifinal to Edmonton
1988	4	6	12	0	395	476	Lary Kuharich	Missed playoffs
1989	2	10	8	0	495	466	Lary Kuharich	Lost West semifinal to Saskatchewan
1990	1	11	6	1	588	566	Wally Buono	Lost West final to Edmonton
1991	2	11	7	0	596	552	Wally Buono	Lost Grey Cup 36-21 to Toronto
1992	1	13	5	0	607	430	Wally Buono	Won Grey Cup 24-10 over Winnipeg
1993	1	15	3	0	646	418	Wally Buono	Lost West final to Edmonton
1994	1	15	3	0	698	355	Wally Buono	Lost West final to BC
1995	1	15	3	0	631	404	Wally Buono	Lost Grey Cup 37-20 to Baltimore
1996	1	13	5	0	608	365	Wally Buono	Lost West final to Edmonton
1997	2	10	8	0	519	443	Wally Buono	Lost semifinal to Saskatchewan
1998	1	12	6	0	558	397	Wally Buono	Won Grey Cup 26-24 over Hamilton
1999	2	12	6	0	503	393	Wally Buono	Lost Grey Cup 32-21 to Hamilton
2000	1	12	5	1	604	495	Wally Buono	Lost West final to BC
2001	2	8	10	0	478	476	Wally Buono	Won Grey Cup 27-19 over Winnipeg
2002	5	6	12	0	438	512	Wally Buono	Missed playoffs
2003	5	5	13	0	323	502	Jim Barker	Missed playoffs
2004	5	4	14	0	396	552	Matt Dunigan	Missed playoffs
2005	2	11	7	0	529	443	Tom Higgins	Lost West semifinal to Edmonton
2006	2	10	8	0	477	426	Tom Higgins	Lost West semifinal to Saskatchewan
2007	3	7	10	1	473	527	Tom Higgins	Lost West semifinal to Saskatchewan
2008	1	13	5	0	595	420	John Hufnagel	Won Grey Cup 22-14 over Montreal
2009	2	10	7	1	514	443	John Hufnagel	Lost West final to Saskatchewan
2010	1	13	5	0	626	459	John Hufnagel	Lost West final to Saskatchewan
2011	3	11	7	0	511	476	John Hufnagel	Lost West semifinal to Edmonton
2012	2	12	6	0	535	430	John Hufnagel	Lost Grey Cup 35-22 to Toronto
2013	1	14	4	0	549	413	John Hufnagel	Lost West final to Saskatchewan
2014	1	15	3	0	511	347	John Hufnagel	Won Grey Cup 20-16 over Hamilton
2015	2	14	4	0	478	346	John Hufnagel	Lost West final to Edmonton
2016	1	15	2	1	586	369	Dave Dickenson	Lost Grey Cup to Ottawa
2017	1	13	4	1	523	349	Dave Dickenson	Lost Grey Cup to Toronto

## THE REGULAR SEASON

### **HOME GAMES**

Played	595
Wins	
Losses	205
Ties	10
Longest home winning streak	27
(Sept. 20, 1992 to Aug. 18, 1995)	
Longest home losing streak	6
(Sept. 29, 1984 to Sept. 2, 1985)	

## ROAD GAMES

r layou	000
Wins	268
Losses	316
Ties	11
Longest road winning streak	13
(Sept. 3, 1948 to Oct. 31, 1949)	
Longest road losing streak	12
(Sept. 10, 1955 to Oct. 6, 1956)	
Most consecutive seasons with a winning record-	12

505

#### TOTAL GAMES

Played:	1,190
Wins:	648
Losses:	521
Ties:	21

Most consecutive seasons with a winning record: .	12
(1989 to 2000)	
Most consecutive seasons with a losing record:	6
(1072 to 1077)	

#### Most consecutive seasons in the playoffs: ......13 (1989 to 2001) Most consecutive seasons out of the playoffs: ...... 6 (1972 to 1977)

#### **TEAM FINISHES**

**FIRST** SECOND 1946, 1948, 1949, 1965, 1967, 1971, 1990, 1992, 1993, 1994, 1995, 1996, 1998, 2000, 2008, 2010, 2013, 2014,

THIRD FOURTH

FIFTH

1947, 1962, 1963, 1964, 1968, 1969, 1978, 1979, 1989, 1991, 1997, 1999, 2001, 2005, 2006, 2009, 2012, 2015 1952, 1957, 1960, 1961, 1970, 1980, 1982, 1987, 2007, 2011 1950, 1951, 1953, 1954, 1958, 1959, 1966, 1972, 1973, 1975, 1983, 1986, 1988

1955, 1956, 1974, 1976, 1977, 1981, 1984, 1985, 2002, 2003, 2004

#### HOME GAME RECORD

1945*	0-0	1964	6-2	1983	4-4	2002	4-5
1946	3-1	1965	7-1	1984	4-4	2003	4-5
1947	3-1	1966	3-4-1	1985	2-6	2004	3-6
1948	6-0	1967	7-1	1986	6-3	2005	5-4
1949	6-1	1968	5-3	1987	5-4	2006	8-1
	18-3	1969	4-4	1988	4-5	2007	5-3-1
1950	3-4	4	16-31-3	1989	5-4	2008	7-2
1951	3-4	1970	6-2		47-37	2009	6-2-1
1952	2-6	1971	6-2	1990	7-2	5	4-34-2
1953	1-6-1	1972	5-3	1991	7-2	2010	7-2
1954	6-2	1973	5-3	1992	8-1	2011	5-4
1955	3-5	1974	4-4	1993	9-0	2012	7-2
1956	3-5	1975	4-4	1994	9-0	2013	8-1
1957	5-3	1976	1-5-2	1995	8-1	2014	7-2
1958	4-3-1	1977	3-5	1996	8-1	2015	8-1
1959	4-4	1978	6-1-1	1997	8-1	2016	9-0
	34-42-2	1979	6-2	1998	6-3	2017	7-2
1960	4-4	4	16-31-3	1999	7-2		58-14
1961	1-7	1980	7-1		77-13		
1962	3-4-1	1981	5-3	2000	8-1		

#### AWAY GAME RECORD

1945*		1964	6-2	1983	4-4	2002	2-7-0-2
1946	2-2	1965	5-3	1984	2-6	2003	1-8
1947	1-3	1966	3-5	1985	1-7	2004	1-8
1948	6-0	1967	5-3	1986	5-4	2005	6-3
1949	7-0	1968	5-3	1987	5-4	2006	2-7
	16-5	1969	5-3	1988	2-7	2007	2-7
1950	1-6		47-30-3	1989	5-4	2008	6-3
1951	1-6	1970	3-5		31-52-1	2009	4-5
1952	5-3	1971	3-4-1	1990	4-4-1	32	2-57-1-3
1953	2-6	1972	1-7	1991	4-5	2010	6-3
1954	2-6	1973	1-7	1992	5-4	2011	6-3
1955	1-7	1974	2-6	1993	6-3	2012	5-4
1956	1-7	1975	2-6	1994	6-3	2013	6-3
1957	1-7	1976	1-7	1995	7-2	2014	8-1
1958	2-6	1977	1-7	1996	5-4	2015	6-3
1959	4-4	1978	3-3-2	1997	2-7	2016	6-2-1
	20-58	1979	6-2	1998	6-3	2017	6-2-1
1960	2-4-2		23-54-3	1999	5-4		49-21-2
1961	6-2	1980	2-6		50-39-1	*No leag	<i>jue</i>
1962	6-2	1981	1-7	2000	4-4-1	play du	
1963	4-3-1	1982	4-3-1	2001	4-5-0-1	World I	War II

### 6-1-1 **ATTENDANCE**

1963

1982

5-3

2001

YEAR	CAP.	TOTAL	AVG.	YEAR	CAP.	TOTAL	AVG.
1966	19,536	155,363	19,420	1989	38,205	198,003	22,003
1967	19,536	168,689	21,086	1990	38,205	222,256	24,725
1968	23,680	158,712	19,834	1991	38,205	218,279	24,253
1969	23,680	162,068	20,259	1992	38,205	229,230	25,470
1970	23,680	169,240	21,155	1993	38,205	228,031	25,336
1971	23,680	185,166	23,146	1994	37,317	226,220	25,135
1972	23,680	168,915	21,114	1995	37,317	240,836	26,760
1973	27,188	184,249	23,031	1996	37,317	212,483	23,609
1974	27,188	173,969	21,746	1997	37,317	250,633	27,848
1975	27,188	201,732	25,217	1998	37,317	270,362	30,040
1976	27,188	196,266	24,533	1999	37,317	284,771	31,641
1977	27,188	202,570	25,321	2000	35,967	323,762	35,973
1978	27,188	212,750	26,594	2001	35,967	301,940	33,584
1979	34,828	252,781	32,525	2002	35,967	293,766	32,640
1980	34,828	259,632	32,454	2003	36,251	289,605	32,178
1981	34,828	252,781	31,598	2004	35,651	273,608	30,401
1982	34,828	244,240	30,530	2005	35,652	279,403	31,045
1983	34,828	205,473	25,684	2006	35,650	276,944	30,772
1984	34,828	178,656	22,332	2007	35,650	281,214	31,246
1985	34,828	118,991	14,878	2008	35,650	292,755	32,528
1986	34,828	245,573	27,286	2009	35,650	328,516	36,501*
1987	38,205	217,848	24,205	2010	35,650	276,336	30,704
1988	38,205	197,775	21,975	2011	35,650	275,475	30,608

4-5

YEAR	CAP.	TOTAL	AVG.
2012	35,650	258,096	28,677
2013	35,542	263,271	29,263
2014	35,400	266,035	29,559
2015	35,400	273,114	30,346
2016	35,400	247,268	27,474
2017	35.393	246.427	27.381

\*Due to additional seating added for the 98th Grey Cup, four home games exceeded regular capacity. Note: 1986-present, nine home games; 1966-1985, eight home games

#### LARGEST REGULAR-SEASON **CROWD**

45.010 - Oct. 29, 2000 vs Mtl.

LARGEST PLAYOFF CROWD 35,650 - Nov. 15, 2008 vs BC

LARGEST GREY CUP CROWD 50,035 - Nov. 28, 1993 - Edm. vs Wpg.

LARGEST 2017 CROWD 33,731 - Sept. 4 vs Edm.

# **RIVALRIES**

		ALL-TIME	RECORD				
BC		GP	W	L	T	F	Α
	HOME	96	60	35	2	2,437	1,997
18 × 5	ROAD	95	45	47	3	2,246	2,154
	TOTAL	191	105	81	5	4,683	4,151
EDMONTO	V	GP	W	L	Т	F	Α
	HOME	113	54	57	2	2,600	2,382
	ROAD	113	43	69	1	2,293	2,892
	TOTAL	226	97	126	3	4,893	5,274
SASKATCH	EWAN	GP	W	L	Т	F	Α
~~~	HOME	115	75	35	5	2,977	2,108
	ROAD	113	54	55	4	2,392	2,488
	TOTAL	228	129	90	9	5,369	4,596
WINNIPEG		GP	W	L	Т	F	Α
	HOME	100	66	34	0	2,467	1,856
│	ROAD	101	44	57	0	1,962	2,397
	TOTAL	201	110	91	0	4,429	4,253
HAMILTON		GP	W	L	Т	F	Α
(ER-CA)	HOME	46	37	9	0	1,409	958
	ROAD	47	26	21	0	1,232	1,067
	TOTAL	93	63	30	0	2,641	2,025
TORONTO		GP	W	L	Т	F	A
	HOME	46	30	16	0	1,275	1,028
	ROAD	47	20	26	1	1,220	1,137
	TOTAL	93	50	42	1	2,495	2,165
OTTAWA*		GP	W	L	T	F	A
	HOME	33	26	7	0	966	664
(7)	ROAD	34	15	17	2	870	819
	TOTAL	67	41	24	2	1,836	1,483
* Includes results					_		
MONTREAL		GP	W	L	Τ	F	A
	HOME	38	25	12	1	1,033	770
	ROAD	38	14	24	0	826	1,016
	TOTAL	76	39	36	1	1,859	1,786
AMERICAN		GP	W	L	T	F	A 105
	HOME	8	7	1	0	261	135
المراجعة المراجعة	ROAD	7	7	0	0	287	166
5	TOTAL	15	14	1	0	548	301

# YEARLY CATEGORY LEADERS

SCO	RING						RUS	HING					
YEAR	PLAYER	TD	CON	FG	s	PTS	YEAR	PLAYER	CAR	YDS	AVG	LG	TD
1946	Bill Wusyk	0	4	8	4	32	1946	Paul Rowe	23	170	7.4	24	1
1947	Bill Wusyk	0	8	4	1	21	1947	Paul Rowe	30	304	10.1	95	1
1948	Paul Rowe	7	0	0	0	35	1948	Paul Rowe	45	381	8.5	64	7
1949 1950	Vern Graham Roval Copeland	2 6	27 0	7 0	0	58 30	1949 1950	Normie Kwong Royal Copeland	62 94	631 412	10.2 4.4	71 52	3 5
1951	Bob Shaw	4	30	3	2	61	1951	Stan Kaluznick	67	341	5.1	20	2
1952	Bob Shaw	9	38	8	3	110	1952	Johnny Bright	144	815	5.6	75	2
1953	Pete Thodos	10	4	0	0	54	1953	John Henry Johnson	107	648	6.0	51	5
1954	Tom Miner	1	33	14	4	84	1954	Howard Waugh	166	1,043	6.2	43	7
1955	Tom Miner	1	28	1	4	40	1955	Lynn Bottoms	85	402	4.7	20	1
1956 1957	Earl Lunsford Dean Renfro	8 5	0	0	0	48 30	1956 1957	Earl Lunsford Al Valdes	216 111	1,283 553	5.9 5.0	57 42	7 2
1958	Doug Brown	0	36	4	3	51	1958	Jim Bakhtiar	192	971	5.1	24	4
1959	Doug Brown	0	37	14	4	83	1959	Earl Lunsford	183	1027	5.6	22	10
1960	Doug Brown	0	40*	11*	8	81	1960	Earl Lunsford	214	1,343	6.2	85	13
1961	Earl Lunsford	10	0	0	0	60	1961	Earl Lunsford	296	1,794*	6.0	62	10
1962	Larry Robinson	3	35	8	2	79	1962	Earl Lunsford	180	1,016	5.6	64	8
1963 1964	Larry Robinson Larry Robinson	0	45* 31	15 22*	9 9*	99 106*	1963 1964	Lovell Coleman Lovell Coleman	237 260*	1,343* 1,629*	5.7 6.3	51 85	13* 10
1965	Larry Robinson	1	36*	15	8	95*	1965	Lovell Coleman	249	1,509	6.1	69	8
1966	Larry Robinson	1	19	13*	13*	77	1966	Jeff Atcheson	55	230	4.1	18	0
1967	Terry Evanshen	17*	0	0	0	102	1967	Lovell Coleman	120	594	4.9	49	3
1968	Larry Robinson	1	45*	12	10	97	1968	Dave Cranmer	140	572	4.1	23	3
1969	Larry Robinson	0	30	18	11	95	1969	Ted Woods	182	739	4.1	30	5
1970	Larry Robinson	0	28	12 11	10	74	1970	Hugh McKinnis Hugh McKinnis	205*	1,135*	5.5	37	9*
1971 1972	Larry Robinson Larry Robinson	1 1	30 32	19	12 5	81 100	1971 1972	Jesse Mims	191 132	910 728	4.8 5.5	89 52	6 6
1973	Larry Robinson	0	18	19	5	80	1973	Bob Wyatt	94	335	3.6	25	1
1974	Cyril McFall	0	17	17	3	71	1974	Willie Burden	94	541	5.8	71	3
1975	Cyril McFall	0	41*	21	7	111	1975	Willie Burden	332*	1,896*	5.7*	40	10
1976	Cyril McFall	0	26	29	11	124	1976	Willie Burden	181	962	5.3	35	7
1977	Cyril McFall	0	11	30	8	109	1977	Willie Burden	220	1,032	4.7	47 31	3 13*
1978 1979	Cyril McFall J.T. Hay	0	36 38	37* 21	16 14	163 115	1978 1979	James Sykes James Sykes	204 151	1,020 703	5.0 4.7	38	5
1980	J.T. Hay	0	28	22	6	100	1980	James Sykes	222	1,263*	5.7	75	10
1981	J.T. Hay	0	22	36	11	141	1981	James Sykes	240	1,107*	4.6	68	6
1982	J.T. Hay	0	37	29	7	131	1982	James Sykes	193	1,046	5.4	84	11
1983	J.T. Hay	0	41	27	12	134	1983	Ray Crouse	124	703	5.7	67	9
1984 1985	J.T. Hay	0	25 21	33 27	11 18	135 120	1984 1985	Lewis Walker Larry Mason	139 51	732 247	5.3 4.8	87 39	2
1986	J.T. Hay J.T. Hay	0	47	40*	14	181	1986	Gary Allen	205*	1,153*	5.6	38	4
1987	J.T. Hay	0	42	39	13	172	1987	Gary Allen	165	857	5.2	34	5
1988	Mark McLoughlin	0	17	24	8	97	1988	Tim Petros	161	737	4.6	74	9
1989	Mark McLoughlin	0	43	48	15	202	1989	Lorenzo Graham	136	650	4.8	38	6
1990	Mark McLoughlin	0	56	45	18	209	1990	Tony Cherry	88	391	4.4	28	6
1991 1992	Mark McLoughlin Mark McLoughlin	0	57 63	46 44	13 13	208 208*	1991 1992	Keyvan Jenkins Doug Flutie	166 96	801 669	4.8 7.0	59 44	10 11
1993	Mark McLoughlin	0	63	47	11	215*	1993	Keyvan Jenkins	96	435	4.5	26	0
1994	Mark McLoughlin	0	80*	37	8	199	1994	Tony Stewart	208	1,120	5.4	65	14*
1995	Mark McLoughlin	0	63	50	7	220	1995	Tony Stewart	153	735	4.8	18	3
1996	Mark McLoughlin	0	55	54	3	220	1996	Kelvin Anderson	240	1,068	4.4	49	10
1997	Mark McLoughlin	0	50	39	7	174	1997	Kelvin Anderson	246	1,088	4.4	34	9
1998 1999	Mark McLoughlin Mark McLoughlin	0	56 44	35 48	15 4	176 192	1998 1999	Kelvin Anderson Kelvin Anderson	236 262	1,325 1,306	5.6 5.0	44 39	9
2000	Mark McLoughlin	0	63	43	7	199	2000	Kelvin Anderson	203	1,048	5.2	49	6
2001	Mark McLoughlin	0	44	42	10	180	2001	Kelvin Anderson	262	1,383	5.3	46	6
2002	Mark McLoughlin	0	42	34	7	151	2002	Kelvin Anderson	221	1,074	4.9	40	4
2003	Mark McLoughlin	0	19	28	4	107	2003	Saladin McCullough	129	734	5.7	27	3
2004	Charlie Hebert	0	24	19	11	92	2004	Joffrey Reynolds	90	497	5.5	55	2
2005 2006	Sandro DeAngelis Sandro DeAngelis	0	54 42	40 56*	5 4	179 214*	2005 2006	Joffrey Reynolds Joffrey Reynolds	247 259	1,453 1,541	5.9 5.9	46 53	8 9
2007	Sandro DeAngelis	0	51	30	3	144	2007	Joffrey Reynolds	214	1,231	5.8	46	2
2008	Sandro DeAngelis	0	61*	50*	6	217*	2008	Joffrey Reynolds	227*	1,310*	5.8	50	10
2009	Sandro DeAngelis	0	48	42	2	176	2009	Joffrey Reynolds	235	1,504*	6.4	38	11
2010	Rob Maver	0	70*	37	4	185*	2010	Joffrey Reynolds	217	1,200	5.5	32	8
2011	Rene Paredes	0	48	35	5	158	2011	Jon Cornish	119	863	7.2*	57	9*
2012 2013	Rene Paredes Rene Paredes	0	49 49*	40 54*	1	170 213*	2012 2013	Jon Cornish Jon Cornish	259* 258	1,457* 1,813*	5.6 7.0	73 53	11* 12*
2013	Rene Paredes	0	53*	33	2	155	2013	Jon Cornish	139	1,082*	7.0	79	5
2015	Rene Paredes	0	26	41	7	156	2015	Jon Cornish	115	622	5.4	26	4
2016	Rene Paredes	0	30	56	5	203	2016	Jerome Messam	206*	1,198*	5.8	53	11*
2017	Rene Paredes	0	35	53	5	199	2017	Jerome Messam	215*	1.016	4.7	28	9*

YEAR         PLAYER         REC         VDS         AVG         LG         TD           1946         Hal Harrison         4         75         18.8         33         0           1947         Hal Harrison         4         75         18.8         33         0           1948         Woody Strode         25         544         21.8         75         5           1949         Sugarfoot Anderson         30         539         18.0         50         3           1951         Bob Shaw         61         980         16.1         54         4           1952         Bob Shaw         51         1,094         21.4         83         9           1953         Pete Thodos         58         795         13.7         84         7           1955         Pugi (Baz) Nagle         22         345         15.6         51         0           1956         Doug (Baz) Nagle         22         345         15.6         51         0           1957         Jack Gotta         39         652         15.6         47         22           1958         Erie Warlick         37         486         13.1         31	REC	EIVING					
1946			REC	YDS	AVG	LG	TD
1948   Woody Strode		Hal Harrison	4	75	18.8	33	0
1949	1947	Hal Harrison			17.0	25	
1950   Sugarfoot Anderson   46   673   14.6   28   3   1951   80b Shaw   51   1,094   21.4   83   9   1953   Pete Thodos   58   795   13.7   84   7   7   7   7   7   7   7   7   7							
1951							
1952   Bob Shaw   51   1,094   21.4   83   9   1953   Pete Thodos   58   795   13.7   84   7   7   7   7   7   7   7   7   7							
Pete Thodos							
1954   Rupe Andrews   32   904   28.2   95   5   1955   Willie Roberts   59   1,091   18.4   76   5   1956   Doug (Baz) Nagle   22   345   15.6   51   0   1957   Jack Gotta   39   652   16.7   47   2   2   2   2   2   2   3   17.3   90   5   1959   Ernie Warlick   53   909   17.1   43   4   4   4   4   4   1960   Gene Filipski   47   875   18.6   61   6   6   6   6   6   6   6   6							
1955   Willie Roberts							
1957							
1958	1956	Doug (Baz) Nagle	22	345	15.6	51	0
1959	1957	Jack Gotta	39	652	16.7	47	
1960							
1961         Ernie Warlick         37         486         13.1         31         2           1962         Pete Manning         52         756         14.5         52         3           1963         Bobby Taylor         66         917         13.8         50         9           1965         Herm Harrison         66         917         13.8         50         9           1966         Terry Evanshen         67         1,200*         17.9         9         9           1966         Terry Evanshen         67         1,200*         17.3         63         17*           1968         Herm Harrison         67         1,306*         19.5         48         7           1968         Herm Harrison         67         1,024         14.6         47         12           1970         Herm Harrison         70*         980         14.0         44         4           1970         Herm Harrison         65         1,002         14.6         47         12*           1971         Herm Harrison         65         1,002         15.4         70         12*           1973         Tom Forzani         55         971							
1962         Pete Manning         52         756         14.5         52         3           1963         Bobby Taylor         66         917         13.8         50         9           1965         Herm Harrison         53         826         15.6         43         4           1966         Terry Evanshen         67*         1,200*         17.9         109         9           1967         Terry Evanshen         67*         1,200*         17.9         109         9           1968         Herm Harrison         67*         1,306*         19.5         48         7           1969         Herm Harrison         60*         1,024         14.6         47         12           1970         Herm Harrison         70*         1,024         14.6         47         12           1971         Herm Harrison         70*         1,022         15.4         70         12*           1971         Herm Harrison         70*         1,022         15.4         70         12*           1971         Herm Harrison         68         1,002         15.4         70         12*           1971         Torr         60         7901							
1963							
1964   Bobby Taylor   66							
1965							
1966         Terry Evanshen         67*         1,200*         17.9         109         9           1967         Terry Evanshen         96*         1,662*         17.3         63         17*           1968         Herm Harrison         67         1,306*         19.5         48         7           1969         Herm Harrison         70*         1,024         14.6         47         12           1971         Herm Harrison         70*         1,024         14.6         47         12           1971         Herm Harrison         70*         1,024         14.6         47         12*           1972         Gerry Shaw         65         1,002         15.4         70         12*           1973         Tom Forzani         62         731         11.8         46         4           1975         Tom Forzani         55         971         17.7         49         9           1976         Tom Forzani         51         894         17.5         74         5           1977         Tom Forzani         50         792         15.8         86         5           1978         Willie Armstead         48         968							
1967							
1968         Herm Harrison         67         1,306*         19.5         48         7           1969         Herm Harrison         68         1,043         15.3         43         4           1970         Herm Harrison         70*         1,024         14.6         47         12           1971         Herm Harrison         70*         980         14.0         44         4           1972         Gerry Shaw         65         1,002         15.4         70         12*           1973         Tom Forzani         65         1,002         15.4         70         12*           1974         Rudy Linterman         64*         951         14.9         62         1           1975         Tom Forzani         51         901         15.8         56         9           1976         Tom Forzani         57         901         15.8         56         9           1977         Tom Forzani         50         792         15.8         86         5           1978         Willie Armstead         48         968         20.2         105         8           1980         Tom Forzani         50         792         15.8<							
1969         Herm Harrison         68         1,043         15.3         43         4           1970         Herm Harrison         70*         1,024         14.6         47         12           1971         Herm Harrison         70*         1,022         15.4         70         12*           1972         Gerry Shaw         65         1,002         15.4         70         12*           1973         Tom Forzani         62         731         11.8         46         4           1974         Rudy Linterman         64*         951         14.9         62         1           1975         Tom Forzani         57         901         15.8         56         9           1976         Tom Forzani         51         894         17.5         74         5           1977         Tom Forzani         51         884         12.6         101         9           1978         Willie Armstead         48         968         20.2         105         8           1980         Tom Forzani         50         792         15.8         86         5           1980         Willie Armstead         61         1,081         17.							
1971         Herm Harrison         70*         980         14.0         44         4           1972         Gerry Shaw         65         1,002         15.4         70         12*           1973         Tom Forzani         62         731         11.8         46         4           1974         Rudy Linterman         64*         951         14.9         62         1           1975         Tom Forzani         55         971         17.7         49         9           1976         Tom Forzani         57         901         15.8         56         9           1977         Tom Forzani         57         901         15.8         56         9           1978         Willie Armstead         48         968         20.2         105         8           1980         Tom Forzani         50         792         15.8         86         5           1980         Tom Forzani         50         792         15.8         86         5           1980         Tom Forzani         50         792         15.8         86         5           1981         John Holland         56         1,017         18.2 <td< td=""><td></td><td></td><td></td><td></td><td></td><td></td><td></td></td<>							
1972         Gerry Shaw         65         1,002         15.4         70         12*           1973         Tom Forzani         62         731         11.8         46         4           1974         Rudy Linterman         62*         731         11.8         46         4           1975         Tom Forzani         55         971         17.7         49         9           1976         Tom Forzani         57         901         15.8         56         9           1977         Tom Forzani         51         894         17.5         74         5           1978         Willie Armstead         39         881         22.6         101         9           1979         Willie Armstead         48         968         20.2         105         8           1980         Tom Forzani         50         792         15.8         86         5           1981         John Holland         56         1,017         18.2         81         4           1982         Willie Armstead         61         1,017         18.2         81         4           1982         Willie Armstead         46         750         16.3		Herm Harrison		1,024			12
1973         Tom Forzani         62         731         11.8         46         4           1974         Rudy Linterman         64*         951         14.9         62         1           1975         Tom Forzani         55         971         17.7         49         9           1976         Tom Forzani         57         901         15.8         56         9           1977         Tom Forzani         51         894         17.5         74         5           1978         Willie Armstead         48         968         20.2         105         8           1980         Tom Forzani         50         792         15.8         86         5           1981         John Holland         56         1,017         18.2         81         4           1982         Willie Armstead         61         1,081         17.7         7         5           1983         Willie Armstead         46         750         16.3         50         7           1984         Tommy Scott         48         689         14.4         40         3           1985         Earnuel Tolbert         67         1,124         16.8							
1974         Rudy Linterman         64*         951         14.9         62         1           1975         Tom Forzani         55         971         17.7         49         9           1976         Tom Forzani         55         971         15.8         56         9           1977         Tom Forzani         51         894         17.5         74         5           1978         Willie Armstead         48         968         20.2         105         8           1980         Tom Forzani         50         792         15.8         86         5           1981         John Holland         56         1,017         18.2         81         4           1982         Willie Armstead         61         1,081         17.7         74         5           1983         Willie Armstead         46         750         16.3         50         7           1984         Tommy Scott         48         689         14.4         40         3           1985         Emanuel Tolbert         67         1,124         16.8         70         6           1986         Ray Alexander         88         1,590         18.1 <td></td> <td></td> <td></td> <td></td> <td></td> <td></td> <td></td>							
1975         Tom Forzani         55         971         1.7.7         49         9           1976         Tom Forzani         57         901         15.8         56         9           1977         Tom Forzani         51         894         17.5         74         5           1978         Willie Armstead         48         968         20.2         105         8           1980         Tom Forzani         50         792         15.8         86         5           1981         John Holland         56         1,017         18.2         81         4           1982         Willie Armstead         61         1,081         17.7         74         5           1983         Willie Armstead         46         750         16.3         50         7           1984         Tommy Scott         48         689         14.4         40         3           1985         Emanuel Tolbert         67         1,124         16.8         70         6           1986         Ray Alexander         88         1,590         18.1         59         10           1987         Larry Willis         73         1,451         19.9 </td <td></td> <td></td> <td></td> <td></td> <td></td> <td></td> <td></td>							
1976         Tom Forzani         57         901         15.8         56         9           1977         Tom Forzani         51         894         17.5         74         5           1978         Willie Armstead         39         881         22.6         101         9           1979         Willie Armstead         48         968         20.2         105         8           1980         Tom Forzani         50         792         15.8         86         5           1981         John Holland         56         1,017         18.2         81         4           1982         Willie Armstead         61         1,081         17.7         74         5           1983         Willie Armstead         46         750         16.3         50         7           1984         Tommy Scott         48         689         14.4         40         3           1985         Emanuel Tolbert         67         1,124         16.8         70         6           1986         Ray Alexander         88         1,590         18.1         59         10           1987         Larry Willis         73         1,328         18							
1977         Tom Forzani         51         894         17.5         74         5           1978         Willie Armstead         39         881         22.6         101         9           1979         Willie Armstead         48         968         20.2         105         8           1981         John Holland         56         1,017         18.2         81         4           1982         Willie Armstead         61         1,081         17.7         74         5           1983         Willie Armstead         66         750         16.3         50         7           1984         Tommy Scott         48         689         14.4         40         3           1985         Emanuel Tolbert         67         1,124         16.8         70         6           1986         Ray Alexander         88         1,590         18.1         59         10           1987         Larry Willis         74         1,477         20.0         86         10           1988         Larry Willis         73         1,328         18.2         72         9           1988         Larry Willis         73         1,451							
1978         Willile Armstead         39         881         22.6         101         9           1979         Willie Armstead         48         968         20.2         105         8           1980         Tom Forzani         50         792         15.8         86         5           1981         John Holland         56         1,017         18.2         81         4           1982         Willie Armstead         61         1,081         17.7         74         5           1983         Willie Armstead         61         1,081         17.7         74         5           1984         Tommy Scott         48         689         14.4         40         3           1985         Emanuel Tolbert         67         1,124         16.8         70         6           1986         Ray Alexander         88         1,590         18.1         59         10           1987         Larry Willis         73         1,328         18.2         72         9           1988         Larry Willis         73         1,451         19.9         80         10           1999         Allen Pitts         118         1,764*							-
1979         Willie Armstead         48         968         20.2         105         8           1980         Tom Forzani         50         792         15.8         86         5           1981         John Holland         56         1,017         18.2         81         4           1982         Willie Armstead         61         1,081         17.7         74         5           1983         Willie Armstead         46         750         16.3         50         7           1984         Tommy Scott         48         689         14.4         40         3           1985         Emanuel Tolbert         67         1,124         16.8         70         6           1986         Ray Alexander         88         1,590         18.1         59         10           1987         Larry Willis         73         1,451         19.9         80         10           1988         Larry Willis         73         1,451         19.9         80         10           1999         Allen Pitts         118* 1,764*         14.9         87         15*           1991         Allen Pitts         118* 1,794*         14.4         75							
1980         Tom Forzani         50         792         15.8         86         5           1981         John Holland         56         1,017         18.2         81         4           1982         Willile Armstead         61         1,081         17.7         74         5           1983         Willile Armstead         46         750         16.3         50         7           1984         Tommy Scott         48         689         14.4         40         3           1985         Emanuel Tolbert         67         1,124         16.8         70         6           1986         Ray Alexander         88         1,590         18.1         59         10           1987         Larry Willis         73         1,328         18.2         72         9           1989         Larry Willis         73         1,451         19.9         80         10           1999         Allen Pitts         65         1,172         18.0         67         6           1991         Allen Pitts         103*         1,591*         18.4         75         15*           1992         Allen Pitts         106*         1,62							
1982         Willie Armstead         61         1,081         1.7.7         74         5           1983         Willie Armstead         46         750         16.3         50         7           1984         Tommy Scott         48         689         14.4         40         3           1985         Emanuel Tolbert         67         1,124         16.8         70         6           1986         Ray Alexander         88         1,590         18.1         59         10           1987         Larry Willis         73         1,328         18.2         72         9           1988         Larry Willis         73         1,451         19.9         80         10           1990         Allen Pitts         165         1,172         18.0         67         6           1991         Allen Pitts         103*         1,591*         15.4         53         13           1992         Allen Pitts         103*         1,484*         14.4         75         15*           1994         Allen Pitts         126*         2,036**         16.2         54         21*           1995         David Sapunjis         111         1,6		Tom Forzani					
1983         Willie Armstead         46         750         16.3         50         7           1984         Tommy Scott         48         689         14.4         40         3           1985         Emanuel Tolbert         67         1,124         16.8         70         6           1986         Ray Alexander         88         1,590         18.1         59         10           1987         Larry Willis         74         1,477         20.0         86         10           1988         Larry Willis         73         1,328         18.2         72         9           1989         Larry Willis         73         1,451         19.9         80         10           1990         Allen Pitts         65         1,172         18.0         67         6           1991         Allen Pitts         103*         1,591*         15.4         53         13           1992         Allen Pitts         103*         1,484*         14.4         75         15*           1994         Allen Pitts         126*         2,036**         16.2         54         21*           1995         David Sapunjis         111         1,655 </td <td>1981</td> <td>John Holland</td> <td>56</td> <td>1,017</td> <td>18.2</td> <td>81</td> <td>4</td>	1981	John Holland	56	1,017	18.2	81	4
1984         Tommy Scott         48         689         14.4         40         3           1985         Emanuel Tolbert         67         1,124         16.8         70         6           1986         Ray Alexander         88         1,590         18.1         59         10           1987         Larry Willis         74         1,477         20.0         86         10           1988         Larry Willis         73         1,328         18.2         72         9           1998         Larry Willis         73         1,451         19.9         80         10           1990         Allen Pitts         165         1,172         18.0         67         6           1991         Allen Pitts         103*         1,591*         15.4         53         13           1993         David Sapunjis         103*         1,591*         16.2         54         21*           1994         Allen Pitts         126*         2,036**         16.2         54         21*           1995         David Sapunjis         111         1,655         14.9         48         12           1995         Allen Pitts         96         1,37	1982	Willie Armstead	61	1,081	17.7	74	5
1985         Emanuel Tolbert         67         1,124         16.8         70         6           1986         Ray Alexander         88         1,590         18.1         59         10           1987         Larry Willis         73         1,328         18.2         72         9           1988         Larry Willis         73         1,351         19.9         80         10           1990         Allen Pitts         65         1,172         18.0         67         6           1991         Allen Pitts         118*         1,764*         14.9         87         15*           1992         Allen Pitts         103*         1,591*         15.4         53         13           1993         David Sapunjis         103*         1,484*         14.4         75         15*           1994         Allen Pitts         162*         2,036**         16.2         54         21*           1995         David Sapunjis         111         1,655*         14.9         48         12           1996         Allen Pitts         86         1,309         15.2         41         11           1997         Vince Danielsen         91	1983	Willie Armstead	46	750	16.3	50	7
1986         Ray Alexander         88         1,590         18.1         59         10           1987         Larry Willis         74         1,477         20.0         86         10           1988         Larry Willis         73         1,328         18.2         72         9           1989         Larry Willis         73         1,451         19.9         80         10           1990         Allen Pitts         165         1,172         18.0         67         6           1991         Allen Pitts         103*         1,591*         15.4         53         13           1993         David Sapunjis         103*         1,484*         14.4         75         15*           1994         Allen Pitts         126*         2,036**         16.2         54         21*           1995         David Sapunjis         111         1,655         14.9         48         12           1995         Allen Pitts         26*         2,036**         16.2         54         21*           1997         Vince Danielsen         91         1,174         12.9         52         6           1998         Allen Pitts         96         <		,					
1987         Larry Willis         74         1,477         20.0         86         10           1988         Larry Willis         73         1,328         18.2         72         9           1989         Larry Willis         73         1,451         19.9         80         10           1990         Allen Pitts         165         1,172         18.0         67         6           1991         Allen Pitts         118*         1,764*         14.9         87         15*           1992         Allen Pitts         103*         1,591*         15.4         53         13           1993         David Sapunjis         103*         1,484*         14.4         75         15*           1994         Allen Pitts         126*         2,036**         16.2         54         21*           1995         David Sapunjis         111         1,655         14.9         48         12           1996         Allen Pitts         86         1,309         15.2         41         11           1997         Vince Danielsen         91         1,174         12.9         52         6           1998         Allen Pitts         96 <td< td=""><td></td><td></td><td></td><td></td><td></td><td></td><td></td></td<>							
1988         Larry Willis         73         1,328         18.2         72         9           1989         Larry Willis         73         1,451         19.9         80         10           1990         Allen Pitts         118*         1,764*         14.9         87         15*           1991         Allen Pitts         118*         1,764*         14.9         87         15*           1992         Allen Pitts         103*         1,591*         15.4         53         13           1993         David Sapunjis         103*         1,484*         14.4         75         15*           1994         Allen Pitts         126*         2,036**         16.2         54         21*           1995         David Sapunjis         111         1,655*         14.9         48         12           1996         Allen Pitts         86         1,309         15.2         41         11           1997         Vince Danielsen         91         1,174         12.9         52         6         11           1999         Allen Pitts         96         1,372         14.3         62         11           1999         Allen Pitts		,					
1989         Larry Willis         73         1,451         19.9         80         10           1990         Allen Pitts         65         1,172         18.0         67         6           1991         Allen Pitts         118*         1,764*         14.9         87         15*           1992         Allen Pitts         103*         1,591*         15.4         53         13           1993         David Sapunjis         103*         1,484*         14.4         75         15*           1994         Allen Pitts         126*         2,036***         16.2         54         21*           1995         David Sapunjis         111         1,655         14.9         48         12           1996         Allen Pitts         86         1,309         15.2         41         11           1997         Vince Danielsen         91         1,174         12.9         52         6           1998         Allen Pitts         96         1,372         14.3         62         11           1999         Allen Pitts         97*         1,449*         14.9         63         10           2001         Travis Moore         71         <		,					
1990         Allen Pitts         65         1,172         18.0         67         6           1991         Allen Pitts         118* 1,764*         14.9         87         15*           1992         Allen Pitts         103* 1,494*         15.4         53         13           1993         David Sapunjis         103* 1,484*         14.4         75         15*           1994         Allen Pitts         126* 2,036**         16.2         54         21*           1995         David Sapunjis         111 1,655         14.9         48         12           1996         Allen Pitts         86         1,309         15.2         41         11           1997         Vince Danielsen         91         1,174         12.9         52         6           1998         Allen Pitts         96         1,372         14.3         62         11           1999         Allen Pitts         96         1,372         14.3         62         11           1999         Allen Pitts         97*         1,449*         14.9         63         10           2000         Travis Moore         76         1,298         17.1         64         6							
1991         Allen Pitts         118* 1,764* 14.9         87         15* 1992           1992         Allen Pitts         103* 1,591* 15.4         35         13         13           1993         David Sapunjis         103* 1,691* 14.4         75         15* 15* 15* 15* 16.2         54         21* 1994         Allen Pitts         126* 2,036** 16.2         54         21* 1995         1994         Allen Pitts         110* 1,655         14.9         48         12         1996         Allen Pitts         86         1,309         15.2         41         11         1997         Vince Danielsen         91         1,174         12.9         52         6         6         1998         Allen Pitts         96         1,372         14.3         62         11         1999         Allen Pitts         96         1,372         14.3         62         11         1999         10         1,174         12.9         52         6         6         10         10         10         10         10         10         10         10         10         10         10         10         10         10         10         10         10         10         10         10         10         10         10         10							
1993         David Sapunjis         103*         1,484*         14.4         75         15*           1994         Allen Pitts         126*         2,036***         16.2         54         21*           1995         David Sapunjis         111         1,655*         14.9         48         12           1996         Allen Pitts         86         1,309         15.2         41         11           1997         Vince Danielsen         91         1,174         12.9         52         6           1998         Allen Pitts         96         1,372         14.3         62         1           2000         Travis Moore         71         1,449*         14.9         63         10           2001         Travis Moore         76         1,298         17.1         64         6           2001         Travis Moore         70         1,108         15.8         80         10           2003         Darnell McDonald         67         1,002         15.0         47         4           2004         Nik Lewis         72         1,045         14.5         42         8           2005         Nik Lewis         77         1,114							
1994         Allen Pitts         126*         2,036**         16.2         54         21*           1995         David Sapunjis         111         1,655         14.9         48         12           1996         Allen Pitts         86         1,309         15.2         41         11           1997         Vince Danielsen         91         1,174         12.9         52         6           1998         Allen Pitts         96         1,372         14.3         62         11           1999         Allen Pitts         97*         1,449*         14.9         63         10           2000         Travis Moore         76         1,298         17.1         64         6           2001         Travis Moore         70         1,108         15.8         80         10           2003         Darnell McDonald         67         1,002         15.0         47         4           2004         Nik Lewis         72         1,045         14.5         42         8           2005         Nik Lewis         72         1,045         14.5         50         5           2007         Jeremaine Copeland         67         1,114 </td <td>1992</td> <td>Allen Pitts</td> <td>103*</td> <td>1,591*</td> <td>15.4</td> <td>53</td> <td>13</td>	1992	Allen Pitts	103*	1,591*	15.4	53	13
1995         David Sapunjis         111         1,655         14.9         48         12           1996         Allen Pitts         86         1,309         15.2         41         11           1997         Vince Danielsen         91         1,174         12.9         52         6           1998         Allen Pitts         96         1,372         14.3         62         11           1999         Allen Pitts         97*         1,449*         14.9         63         10           2000         Travis Moore         76         1,298         17.1         64         6           2001         Travis Moore         70         1,108         15.8         80         10           2002         Travis Moore         70         1,002         15.0         47         4           2004         Nik Lewis         72         1,045         14.5         42         8           2005         Nik Lewis         80         1,379         17.2         46         9           2006         Nik Lewis         77         1,114         14.5         50         5           2007         Jeremaine Copeland         67         1,110	1993	David Sapunjis	103*		14.4	75	
1996         Allen Pitts         86         1,309         15.2         41         11           1997         Vince Danielsen         91         1,174         12.9         52         6           1998         Allen Pitts         96         1,372         14.3         62         11           1999         Allen Pitts         97*         1,449*         14.9         63         10           2000         Travis Moore         70         1,108         15.8         80         10           2001         Travis Moore         70         1,108         15.8         80         10           2002         Travis Moore         70         1,108         15.8         80         10           2003         Darmell McDonald         67         1,002         15.0         47         4           2004         Nik Lewis         72         1,045         14.5         42         8           2004         Nik Lewis         72         1,045         14.5         42         8           2006         Nik Lewis         77         1,114         14.5         50         5           2007         Jeremaine Copeland         67         1,110							
1997         Vince Danielsen         91         1,174         12.9         52         6           1998         Allen Pitts         96         1,372         14.3         62         11           1999         Allen Pitts         96         1,372         14.3         62         11           1999         Allen Pitts         97*         1,449*         14.9         63         10           2000         Travis Moore         71         1,431         20.2         71         15           2001         Travis Moore         76         1,298         17.1         64         6           2003         Darnell McDonald         67         1,002         15.0         47         4           2004         Nik Lewis         72         1,045         14.5         42         8           2005         Nik Lewis         77         1,114         14.5         50         5           2007         Jeremaine Copeland         67         1,110         16.6         84         10*           2008         Ken-Yon Rambo         100         1,473*         14.7         81         8           2019         Jeremaine Copeland         81         1,235							
1998         Allen Pitts         96         1,372         14.3         62         11           1999         Allen Pitts         97*         1,449*         14.9         63         10           2000         Travis Moore         76         1,298         17.1         64         6           2002         Travis Moore         70         1,108         15.8         80         10           2003         Darnell McDonald         67         1,002         15.0         47         4           2004         Nik Lewis         72         1,045         14.5         42         8           2005         Nik Lewis         77         1,114         14.5         50         5           2007         Jeremaine Copeland         67         1,110         16.6         84         10*           2008         Ken-Yon Rambo         100         1,473*         14.7         81         8           2009         Jeremaine Copeland         81         1,235         15.2         57         12*           2010         Nik Lewis         93         1,209         13.0         62         5           2011         Nik Lewis         93         1,209							
1999         Allen Pitts         97*         1,449*         14.9         63         10           2000         Travis Moore         76         1,298         17.1         64         6           2001         Travis Moore         70         1,108         15.8         80         10           2002         Travis Moore         70         1,108         15.8         80         10           2003         Darnell McDonald         67         1,002         15.0         47         4           2004         Nik Lewis         72         1,045         14.5         42         8           2005         Nik Lewis         80         1,379         17.2         46         9           2006         Nik Lewis         77         1,114         14.5         50         5           2007         Jeremaine Copeland         67         1,110         16.6         84         10*           2019         Jeremaine Copeland         67         1,235         15.2         57         12*           2011         Nik Lewis         93         1,209         13.0         62         5           2011         Nik Lewis         10*         1,241				,			
2000         Travis Moore         71         1,431         20.2         71         15           2001         Travis Moore         76         1,298         17.1         64         6           2002         Travis Moore         70         1,108         15.8         80         10           2003         Darnell McDonald         67         1,002         15.0         47         4           2004         Nik Lewis         72         1,045         14.5         42         8           2005         Nik Lewis         77         1,114         14.5         50         5           2006         Nik Lewis         77         1,114         14.5         50         5           2007         Jeremaine Copeland         67         1,110         16.6         84         10*           2008         Ken-Yon Rambo         100         1,473*         14.7         81         8           2019         Jeremaine Copeland         81         1,235         15.2         57         12*           2010         Nik Lewis         93         1,262         14.0         74         9           2011         Nik Lewis         93         1,209							
2001         Travis Moore         76         1,298         17.1         64         6           2002         Travis Moore         70         1,108         15.8         80         10           2003         Darnell McDonald         67         1,002         15.0         47         4           2004         Nik Lewis         72         1,045         14.5         42         8           2005         Nik Lewis         80         1,379         17.2         46         9           2006         Nik Lewis         77         1,114         14.5         50         5           2007         Jeremaine Copeland         67         1,110         16.6         84         10*           2008         Ken-Yon Rambo         100         1,473*         14.7         81         8           2009         Jeremaine Copeland         81         1,235         15.2         57         12*           2010         Nik Lewis         90         1,262         14.0         74         9           2011         Nik Lewis         93         1,209         13.0         62         5           2012         Nik Lewis         100*         1,241				,			
2002         Travis Moore         70         1,108         15.8         80         10           2003         Darnell McDonald         67         1,002         15.0         47         4           2004         Nik Lewis         72         1,045         14.5         42         8           2005         Nik Lewis         80         1,379         17.2         46         9           2006         Nik Lewis         77         1,114         14.5         50         5           2007         Jeremaine Copeland         67         1,110         16.6         84         10*           2008         Ken-Yon Rambo         100         1,473*         14.7         81         8           2009         Jeremaine Copeland         81         1,235         15.2         57         12*           2010         Nik Lewis         93         1,209         13.0         62         5           2011         Nik Lewis         93         1,209         13.0         62         5           2012         Nik Lewis         100*         1,241         12.4         52         10           2013         Marquay McDaniel         76         1,047							
2003         Darnell McDonald         67         1,002         15.0         47         4           2004         Nik Lewis         72         1,045         14.5         42         8           2005         Nik Lewis         80         1,379         17.2         46         9           2006         Nik Lewis         77         1,114         14.5         50         5           2007         Jeremaine Copeland         67         1,110         16.6         84         10*           2008         Ken-Yon Rambo         100         1,473*         14.7         81         8           2010         Nik Lewis         81         1,235         15.2         57         12*           2011         Nik Lewis         93         1,262         14.0         74         9           2012         Nik Lewis         93         1,209         13.0         62         5           2012         Nik Lewis         100*         1,241         12.4         52         10           2013         Marquay McDaniel         76         1,047         13.8         63         8           2014         Marquay McDaniel         77         1,248							
2005         Nik Lewis         80         1,379         17.2         46         9           2006         Nik Lewis         77         1,114         14.5         50         5           2007         Jeremaine Copeland         67         1,110         16.6         84         10*           2008         Ken-Yon Rambo         100         1,473*         14.7         81         8           2009         Jeremaine Copeland         81         1,235         15.2         57         12*           2010         Nik Lewis         90         1,262         14.0         74         9           2011         Nik Lewis         93         1,209         13.0         62         5           2012         Nik Lewis         100*         1,241         12.4         52         10           2013         Marquay McDaniel         76         1,047         13.8         63         8           2014         Marquay McDaniel         54         792         14.7         43         4           2015         Eric Rogers         87         1,448*         16.6         49         10*           2016         Marquay McDaniel         3         1,074 <td>2003</td> <td>Darnell McDonald</td> <td>67</td> <td></td> <td>15.0</td> <td>47</td> <td>4</td>	2003	Darnell McDonald	67		15.0	47	4
2006         Nik Lewis         77         1,114         14.5         50         5           2007         Jeremaine Copeland         67         1,110         16.6         84         10°           2008         Ken-Yon Rambo         100         1,473°         14.7         81         8           2009         Jeremaine Copeland         81         1,235         15.2         57         12°           2010         Nik Lewis         90         1,262         14.0         74         9           2011         Nik Lewis         93         1,209         13.0         62         5           2012         Nik Lewis         100°         1,241         12.4         52         10           2013         Marquay McDaniel         76         1,047         13.8         63         8           2014         Marquay McDaniel         54         792         14.7         43         4           2015         Eric Rogers         87         1,448°         16.6         49         10°           2016         Marquay McDaniel         33         1,074         12.9         53         4							
2007         Jeremaine Copeland         67         1,110         16.6         84         10*           2008         Ken-Yon Rambo         100         1,473*         14.7         81         8           2009         Jeremaine Copeland         81         1,235         15.2         57         12*           2010         Nik Lewis         90         1,262         14.0         74         9           2011         Nik Lewis         93         1,209         13.0         62         5           2012         Nik Lewis         100*         1,241         12.4         52         10           2013         Marquay McDaniel         76         1,047         13.8         63         8           2014         Marquay McDaniel         77         792         14.7         43         4           2015         Eric Rogers         87         1,448*         16.6         49         10*           2016         Marquay McDaniel         83         1,074         12.9         53         4							
2008         Ken-Yon Rambo         100         1,473*         14.7         81         8           2009         Jeremaine Copeland         81         1,235         15.2         57         12*           2010         Nik Lewis         90         1,262         14.0         74         9           2011         Nik Lewis         93         1,209         13.0         62         5           2012         Nik Lewis         100*         1,241         12.4         52         10           2013         Marquay McDaniel         76         1,047         13.8         63         8           2014         Marquay McDaniel         76         1,047         16.6         49         10*           2015         Eric Rogers         87         1,448*         16.6         49         10*           2016         Marquay McDaniel         3         1,074         12.9         53         4							
2009         Jeremaine Copeland         81         1,235         15.2         57         12*           2010         Nik Lewis         90         1,262         14.0         74         9           2011         Nik Lewis         93         1,209         13.0         62         5           2012         Nik Lewis         100*         1,241         12.4         52         10           2013         Marquay McDaniel         76         1,047         13.8         63         8           2014         Marquay McDaniel         54         792         14.7         43         4           2015         Eric Rogers         87         1,448*         16.6         49         10*           2016         Marquay McDaniel         3         1,074         12.9         53         4							
2010         Nik Lewis         90         1,262         14.0         74         9           2011         Nik Lewis         93         1,209         13.0         62         5           2012         Nik Lewis         100*         1,241         12.4         52         10           2013         Marquay McDaniel         76         1,047         13.8         63         8           2014         Marquay McDaniel         54         792         14.7         43         4           2015         Eric Rogers         87         1,448*         16.6         49         10*           2016         Marquay McDaniel         83         1,074         12.9         53         4							
2011         Nik Lewis         93         1,209         13.0         62         5           2012         Nik Lewis         100*         1,241         12.4         52         10           2013         Marquay McDaniel         76         1,047         13.8         63         8           2014         Marquay McDaniel         7792         14.7         43         4           2015         Eric Rogers         87         1,448*         16.6         49         10*           2016         Marquay McDaniel         83         1,074         12.9         53         4							
2012         Nik Lewis         100*         1,241         12.4         52         10           2013         Marquay McDaniel         76         1,047         13.8         63         8           2014         Marquay McDaniel         54         792         14.7         43         4           2015         Eric Rogers         87         1,448*         16.6         49         10*           2016         Marquay McDaniel         83         1,074         12.9         53         4							
2013         Marquay McDaniel         76         1,047         13.8         63         8           2014         Marquay McDaniel         54         792         14.7         43         4           2015         Eric Rogers         87         1,448*         16.6         49         10*           2016         Marquay McDaniel         83         1,074         12.9         53         4							
2014         Marquay McDaniel         54         792         14.7         43         4           2015         Eric Rogers         87         1,448*         16.6         49         10*           2016         Marquay McDaniel         83         1,074         12.9         53         4							
2015 Eric Rogers 87 1,448* 16.6 49 10* 2016 Marquay McDaniel 83 1,074 12.9 53 4							
2016 Marquay McDaniel 83 1,074 12.9 53 4							10*
2017 Marquay McDaniel 65 860 13.2 49 4	2016		83	1,074		53	
	2017	Marquay McDaniel	65	860	13.2	49	4

DΛ	SING						
YEAR	PLAYER	ATT	СОМ	YDS	PCT	LG	TD INT
1946	Pat Cassidy	40	9	153	22.5	20	0 2
1947	Del Wardein	42	12	157	28.6	30	0 3
1948 1949	Keith Spaith Keith Spaith	151 206	75 89	1,246 1.643	49.7 43.2	42 73	13 10 14 19
1950	Keith Spaith	263	124	1,920	47.1	55	6 13
1951	Keith Spaith	216	116	1,749	53.7	50	8 18
1952	Dave Anderson	143	64	1,350	44.8	90	17 12
1953 1954	Frankie Albert	225	104 116	1,568	46.2	84 79	12 16 8 24
1955	Eddie LeBaron Don Klosterman	251 279	154	1,815 2.405	46.2 55.2	104	13 20
1956	Don Klosterman	177	97	1,398	54.8	62	5 15
1957	Nobby Wirkowski	181	94	1,736	51.9	82	9 10
1958	Nobby Wirkowski	269	149	2,300	55.4	90	13 12
1959 1960	Joe Kapp Joe Kapp	328 337	196 182	2,990 3,060	59.8 54.0	85 80	21 14 17 18
1961	Eagle Day	201	106	1,800	52.7	100	10 10
1962	Eagle Day	262	156	2,494	59.5	85	15 8
1963	Eagle Day	374	228	3,126	60.9	61	13 10
1964	Eagle Day	285	177	2,197	62.1	46	11 14
1965 1966	Eagle Day Peter Liske	215 283	124 146	1,892 2,177	57.6 51.5	90 63	12 8 14 15
1967	Peter Liske	508*	303*	4,479*	59.6*		40* 25
1968	Peter Liske	438*	271*	4,333*	61.9*		31* 28
1969	Jerry Keeling	411*	229*	3,179	55.7	70	20 28
1970	Jerry Keeling	327	161	2,247	49.2	59	18* 21
1971 1972	Jerry Keeling Jerry Keeling	279 292	161 157	2,038 2,451	58.4 53.7	58 73	8 17 18 27
1973	Peter Liske	409	226	2,861	55.2	53	12 21
1974	Peter Liske	333	199	2,891	59.8	97	9 12
1975	Joe Pisarcik	320	181	2,252	56.5	52	18 15
1976	John Hufnagel	156	86	1,327	55.1	78	13 9
1977 1978	John Hufnagel John Hufnagel	330 315	183 169	2,276 2,663	55.4 53.6	60 82	9 13
1979	Ken Johnson	312	176	2,344	56.4	105	19 8
1980	Ken Johnson	389	218	3,019	56.1	95	22 16
1981	Ken Johnson	319	190	2,429	59.6	81	13 10
1982 1983	Gerry Dattilio	387	194 179	2,788 2,841	50.1	68	11 22 17 19
1984	Bernard Quarles Greg Vavra	323 324	161	1,901	55.4 50.3	57 41	10 16
1985	Joe Barnes	362	212	2,864	58.6	67	11 19
1986	Rick Johnson	604*	302	4,379*	50.0	59	31* 27
1987	Rick Worman	356	179	3,021	50.3	86	16 19
1988 1989	Rick Worman Danny Barrett	302 333	151 160	2,441 2,608	50.0 47.4	86 80	16 13 16 13
1990	Danny Barrett	295	155	2,677	52.5	67	19 13
1991	Danny Barrett	438	249	3,453	56.8	83	19 5
1992	Doug Flutie	688	396	5,945	57.6	81	32 30
1993	Doug Flutie	703	416	6,092	59.2	75	44* 17
1994 1995	Doug Flutie Jeff Garcia	659 364	403 230	5,726 3,358	61.2 63.2	106 60	48** 1 25 7
1996	Jeff Garcia	537	315	4,225	58.6	104	25 16
1997	Jeff Garcia	566	354	4,573	62.5	52	33 14
1998	Jeff Garcia	554	349	4,276	62.8	62	28 15
1999	Dave Dickenson	343	219	3,048	63.8	76 71	16 10
2000 2001	Dave Dickenson Marcus Crandell	493 386	317 239	4,636 3,407	64.3* 61.9	72	36* 6 14 11
2002	Marcus Crandell	516	268	4,072	51.9	80	26 20
2003	Marcus Crandell	291	147	2,019	50.5	65	10 13
2004	Marcus Crandell	372	211	2,389	56.7	70	7 16
2005	Henry Burris	435	265	4,290	60.9	70	23 12
2006 2007	Henry Burris Henry Burris	537 471	305 285	4,453 4,279	56.8 60.5	74 85	23* 18 34* 14
2008	Henry Burris	591	381	5,094	64.5	85	39 14
2009	Henry Burris	571	339	4,831	59.0	62	22 16
2010	Henry Burris	559	370	4,945	66.2		38* 20
2011	Henry Burris	442	281	3,687	63.6	81 57	20 12 25 16
2012 2013	Kevin Glenn Kevin Glenn	487 335	325 223	4,220 2,710	66.7 66.6	57 52	18 7
2014	Bo Levi Mitchell	417	264	3,389	63.3	102	
2015	Bo Levi Mitchell	555	364	4,551	65.6	63	26 13
2016	Bo Levi Mitchell	606	412	5,385	68.0	76	32* 8
2017	Bo Levi Mitchell	546	349	4,700	63.9	60	23 11

PUNTING	>	200						
1946   George Alexander   Go   2,406   40,11   90   0   0   1947   1948   Keith Spaith   109   4,636   42,5   80   15   1948   Keith Spaith   109   4,636   42,5   80   15   1949   Keith Spaith   109   4,672   41,1   75   8   1950   Keith Spaith   109   4,672   41,1   75   8   1950   Keith Spaith   109   4,672   41,1   75   8   1950   Keith Spaith   109   4,672   41,1   75   8   1951   Keith Spaith   109   4,672   41,1   76   8   1951   Keith Spaith   109   3,672   38,1   70   8   1952   Keith Spaith   102   3,946   38,7   65   1   1954   Eddie LeBaron   109   4,264   39,1   80   5   1955   Bob Meyers   100   4,260   42,8   38   8   1955   Bob Meyers   100   4,260   42,8   38   8   1957   Ted Duncan   119   5,008   42,1   72   9   1958   Ted Duncan   148   6,180   41,7   66   4   41,7   66   4   41,7   66   4   41,7   66   4   41,7   66   4   41,7   66   4   41,7   66   4   41,7   6   6   4   41,7   6   6   4   41,7   6   6   4   41,7   6   6   4   41,7   6   6   4   41,7   6   6   4   41,7   6   6   4   4   4   4   4   4   4   4	R							
Section   Section   Section   Section   Section   Section   Section   Section   Section   Section   Section   Section   Section   Section   Section   Section   Section   Section   Section   Section   Section   Section   Section   Section   Section   Section   Section   Section   Section   Section   Section   Section   Section   Section   Section   Section   Section   Section   Section   Section   Section   Section   Section   Section   Section   Section   Section   Section   Section   Section   Section   Section   Section   Section   Section   Section   Section   Section   Section   Section   Section   Section   Section   Section   Section   Section   Section   Section   Section   Section   Section   Section   Section   Section   Section   Section   Section   Section   Section   Section   Section   Section   Section   Section   Section   Section   Section   Section   Section   Section   Section   Section   Section   Section   Section   Section   Section   Section   Section   Section   Section   Section   Section   Section   Section   Section   Section   Section   Section   Section   Section   Section   Section   Section   Section   Section   Section   Section   Section   Section   Section   Section   Section   Section   Section   Section   Section   Section   Section   Section   Section   Section   Section   Section   Section   Section   Section   Section   Section   Section   Section   Section   Section   Section   Section   Section   Section   Section   Section   Section   Section   Section   Section   Section   Section   Section   Section   Section   Section   Section   Section   Section   Section   Section   Section   Section   Section   Section   Section   Section   Section   Section   Section   Section   Section   Section   Section   Section   Section   Section   Section   Section   Section   Section   Section   Section   Section   Section   Section   Section   Section   Section   Section   Section   Section   Section   Section   Section   Section   Section   Section   Section   Section   Section   Sect	2							
### 1949   Keith Spaith   109   4,072   41.1   75   8   1950   Keith Spaith   109   4,151   41.5   74   8   1951   Keith Spaith   109   4,151   41.5   74   8   1952   Keith Spaith   102   3,946   38.7   65   1   1952   Keith Spaith   102   3,946   38.7   65   1   1953   Keith Spaith   102   3,946   38.7   65   1   1955   Both Meyers   100   4,280   42.8   83   8   1956   Joe Pagliel   64   2,415   37.7   58   4   4   1957   Ted Duncan   148   6,180   41.7   66   4   4   4   4   4   4   4   4	S		•					
1950   Keith Spaith	7							
Page								
1974   Paul McKay   81   3,332   41.1   58   1   1975   Gerald Kunyk   101   4,636   45.9     76   7*   1976   Cyril McFall   89   3,687   41.4   65   2   1977   Bill Palmer   128   5,769   45.1   95   6   1979   Mike McTague   146   6,331   43.4   81   11   1980   Mike McTague   125   5,485   43.9   73   11   1981   Mike McTague   120   5,171   43.1   74   5   1982   Mike McTague   125   5,471   43.1   74   5   1982   Mike McTague   120   5,171   43.1   74   5   1983   Mike McTague   112   5,371   48.0   89   13*   1984   Mike McTague   112   5,371   48.0   89   13*   1985   J.T. Hay   163   6,682   41.0   77   5   1986   Glenn Harper   156   6,487   41.6   83   5   1987   Glenn Harper   156   6,684   40.5   81   4   1989   Brent Matich   144   6,116   42.5*   72   7   1990   Brent Matich   133   5,728   43.1*   71   5   1991   Brent Matich   133   5,728   43.1*   71   5   1992   Tony Martino   111   4,347   39.2   82   7   1993   Tony Martino   111   4,347   39.2   82   7   1994   Tony Martino   104   4,432   42.6   75   5   1995   Tony Martino   108   4,531   42.0   72   7   1996   Tony Martino   120   5,221   43.5   73   6   1997   Tony Martino   121   5,396   44.6   79   7   1998   Tony Martino   121   5,396   44.6   79   7   1998   Tony Martino   121   5,396   44.6   79   7   1998   Tony Martino   121   5,396   44.6   79   7   1998   Tony Martino   121   5,396   44.6   79   7   1998   Tony Martino   121   5,396   44.6   79   7   1998   Tony Martino   120   5,221   43.5   73   6   1997   Tony Martino   121   5,396   44.6   79   7   1998   Tony Martino   120   5,221   43.5   73   6   1997   Tony Martino   121   5,396   44.6   79   7   1998   Tony Martino   120   5,221   43.5   73   6   1997   Tony Martino   120   5,221   43.5   73   6   1997   Tony Martino   120   5,221   43.5   73   6   1997   Tony Martino   120   5,221   43.5   73   6   1997   Tony Martino   120   5,221   43.5   73   6   1998   Tony Martino   120   5,221   43.5   73   6   1999   Tony Martino   138   5,952   43.1   74   7   2001   Duncan	S						-	
1974   Paul McKay   81   3,332   41.1   58   1   1975   Gerald Kunyk   101   4,636   45.9     76   7*   1976   Cyril McFall   89   3,687   41.4   65   2   1977   Bill Palmer   128   5,769   45.1   95   6   1979   Mike McTague   146   6,331   43.4   81   11   1980   Mike McTague   125   5,485   43.9   73   11   1981   Mike McTague   120   5,171   43.1   74   5   1982   Mike McTague   125   5,471   43.1   74   5   1982   Mike McTague   120   5,171   43.1   74   5   1983   Mike McTague   112   5,371   48.0   89   13*   1984   Mike McTague   112   5,371   48.0   89   13*   1985   J.T. Hay   163   6,682   41.0   77   5   1986   Glenn Harper   156   6,487   41.6   83   5   1987   Glenn Harper   156   6,684   40.5   81   4   1989   Brent Matich   144   6,116   42.5*   72   7   1990   Brent Matich   133   5,728   43.1*   71   5   1991   Brent Matich   133   5,728   43.1*   71   5   1992   Tony Martino   111   4,347   39.2   82   7   1993   Tony Martino   111   4,347   39.2   82   7   1994   Tony Martino   104   4,432   42.6   75   5   1995   Tony Martino   108   4,531   42.0   72   7   1996   Tony Martino   120   5,221   43.5   73   6   1997   Tony Martino   121   5,396   44.6   79   7   1998   Tony Martino   121   5,396   44.6   79   7   1998   Tony Martino   121   5,396   44.6   79   7   1998   Tony Martino   121   5,396   44.6   79   7   1998   Tony Martino   121   5,396   44.6   79   7   1998   Tony Martino   121   5,396   44.6   79   7   1998   Tony Martino   120   5,221   43.5   73   6   1997   Tony Martino   121   5,396   44.6   79   7   1998   Tony Martino   120   5,221   43.5   73   6   1997   Tony Martino   121   5,396   44.6   79   7   1998   Tony Martino   120   5,221   43.5   73   6   1997   Tony Martino   120   5,221   43.5   73   6   1997   Tony Martino   120   5,221   43.5   73   6   1997   Tony Martino   120   5,221   43.5   73   6   1997   Tony Martino   120   5,221   43.5   73   6   1998   Tony Martino   120   5,221   43.5   73   6   1999   Tony Martino   138   5,952   43.1   74   7   2001   Duncan	Œ							
1974   Paul McKay   81   3,332   41.1   58   1   1975   Gerald Kunyk   101   4,636   45.9     76   7*   1976   Cyril McFall   89   3,687   41.4   65   2   1977   Bill Palmer   128   5,769   45.1   95   6   1979   Mike McTague   146   6,331   43.4   81   11   1980   Mike McTague   125   5,485   43.9   73   11   1981   Mike McTague   120   5,171   43.1   74   5   1982   Mike McTague   125   5,471   43.1   74   5   1982   Mike McTague   120   5,171   43.1   74   5   1983   Mike McTague   112   5,371   48.0   89   13*   1984   Mike McTague   112   5,371   48.0   89   13*   1985   J.T. Hay   163   6,682   41.0   77   5   1986   Glenn Harper   156   6,487   41.6   83   5   1987   Glenn Harper   156   6,684   40.5   81   4   1989   Brent Matich   144   6,116   42.5*   72   7   1990   Brent Matich   133   5,728   43.1*   71   5   1991   Brent Matich   133   5,728   43.1*   71   5   1992   Tony Martino   111   4,347   39.2   82   7   1993   Tony Martino   111   4,347   39.2   82   7   1994   Tony Martino   104   4,432   42.6   75   5   1995   Tony Martino   108   4,531   42.0   72   7   1996   Tony Martino   120   5,221   43.5   73   6   1997   Tony Martino   121   5,396   44.6   79   7   1998   Tony Martino   121   5,396   44.6   79   7   1998   Tony Martino   121   5,396   44.6   79   7   1998   Tony Martino   121   5,396   44.6   79   7   1998   Tony Martino   121   5,396   44.6   79   7   1998   Tony Martino   121   5,396   44.6   79   7   1998   Tony Martino   120   5,221   43.5   73   6   1997   Tony Martino   121   5,396   44.6   79   7   1998   Tony Martino   120   5,221   43.5   73   6   1997   Tony Martino   121   5,396   44.6   79   7   1998   Tony Martino   120   5,221   43.5   73   6   1997   Tony Martino   120   5,221   43.5   73   6   1997   Tony Martino   120   5,221   43.5   73   6   1997   Tony Martino   120   5,221   43.5   73   6   1997   Tony Martino   120   5,221   43.5   73   6   1998   Tony Martino   120   5,221   43.5   73   6   1999   Tony Martino   138   5,952   43.1   74   7   2001   Duncan	Ш							
1974   Paul McKay   81   3,332   41.1   58   1   1975   Gerald Kunyk   101   4,636   45.9     76   7*   1976   Cyril McFall   89   3,687   41.4   65   2   1977   Bill Palmer   128   5,769   45.1   95   6   1979   Mike McTague   146   6,331   43.4   81   11   1980   Mike McTague   125   5,485   43.9   73   11   1981   Mike McTague   120   5,171   43.1   74   5   1982   Mike McTague   125   5,471   43.1   74   5   1982   Mike McTague   120   5,171   43.1   74   5   1983   Mike McTague   112   5,371   48.0   89   13*   1984   Mike McTague   112   5,371   48.0   89   13*   1985   J.T. Hay   163   6,682   41.0   77   5   1986   Glenn Harper   156   6,487   41.6   83   5   1987   Glenn Harper   156   6,684   40.5   81   4   1989   Brent Matich   144   6,116   42.5*   72   7   1990   Brent Matich   133   5,728   43.1*   71   5   1991   Brent Matich   133   5,728   43.1*   71   5   1992   Tony Martino   111   4,347   39.2   82   7   1993   Tony Martino   111   4,347   39.2   82   7   1994   Tony Martino   104   4,432   42.6   75   5   1995   Tony Martino   108   4,531   42.0   72   7   1996   Tony Martino   120   5,221   43.5   73   6   1997   Tony Martino   121   5,396   44.6   79   7   1998   Tony Martino   121   5,396   44.6   79   7   1998   Tony Martino   121   5,396   44.6   79   7   1998   Tony Martino   121   5,396   44.6   79   7   1998   Tony Martino   121   5,396   44.6   79   7   1998   Tony Martino   121   5,396   44.6   79   7   1998   Tony Martino   120   5,221   43.5   73   6   1997   Tony Martino   121   5,396   44.6   79   7   1998   Tony Martino   120   5,221   43.5   73   6   1997   Tony Martino   121   5,396   44.6   79   7   1998   Tony Martino   120   5,221   43.5   73   6   1997   Tony Martino   120   5,221   43.5   73   6   1997   Tony Martino   120   5,221   43.5   73   6   1997   Tony Martino   120   5,221   43.5   73   6   1997   Tony Martino   120   5,221   43.5   73   6   1998   Tony Martino   120   5,221   43.5   73   6   1999   Tony Martino   138   5,952   43.1   74   7   2001   Duncan								
1974   Paul McKay   81   3,332   41.1   58   1   1975   Gerald Kunyk   101   4,636   45.9     76   7*   1976   Cyril McFall   89   3,687   41.4   65   2   1977   Bill Palmer   128   5,769   45.1   95   6   1979   Mike McTague   146   6,331   43.4   81   11   1980   Mike McTague   125   5,485   43.9   73   11   1981   Mike McTague   120   5,171   43.1   74   5   1982   Mike McTague   125   5,471   43.1   74   5   1982   Mike McTague   120   5,171   43.1   74   5   1983   Mike McTague   112   5,371   48.0   89   13*   1984   Mike McTague   112   5,371   48.0   89   13*   1985   J.T. Hay   163   6,682   41.0   77   5   1986   Glenn Harper   156   6,487   41.6   83   5   1987   Glenn Harper   156   6,684   40.5   81   4   1989   Brent Matich   144   6,116   42.5*   72   7   1990   Brent Matich   133   5,728   43.1*   71   5   1991   Brent Matich   133   5,728   43.1*   71   5   1992   Tony Martino   111   4,347   39.2   82   7   1993   Tony Martino   111   4,347   39.2   82   7   1994   Tony Martino   104   4,432   42.6   75   5   1995   Tony Martino   108   4,531   42.0   72   7   1996   Tony Martino   120   5,221   43.5   73   6   1997   Tony Martino   121   5,396   44.6   79   7   1998   Tony Martino   121   5,396   44.6   79   7   1998   Tony Martino   121   5,396   44.6   79   7   1998   Tony Martino   121   5,396   44.6   79   7   1998   Tony Martino   121   5,396   44.6   79   7   1998   Tony Martino   121   5,396   44.6   79   7   1998   Tony Martino   120   5,221   43.5   73   6   1997   Tony Martino   121   5,396   44.6   79   7   1998   Tony Martino   120   5,221   43.5   73   6   1997   Tony Martino   121   5,396   44.6   79   7   1998   Tony Martino   120   5,221   43.5   73   6   1997   Tony Martino   120   5,221   43.5   73   6   1997   Tony Martino   120   5,221   43.5   73   6   1997   Tony Martino   120   5,221   43.5   73   6   1997   Tony Martino   120   5,221   43.5   73   6   1998   Tony Martino   120   5,221   43.5   73   6   1999   Tony Martino   138   5,952   43.1   74   7   2001   Duncan	Ä							
1974   Paul McKay   81   3,332   41.1   58   1   1975   Gerald Kunyk   101   4,636   45.9     76   7*   1976   Cyril McFall   89   3,687   41.4   65   2   1977   Bill Palmer   128   5,769   45.1   95   6   1979   Mike McTague   146   6,331   43.4   81   11   1980   Mike McTague   125   5,485   43.9   73   11   1981   Mike McTague   120   5,171   43.1   74   5   1982   Mike McTague   125   5,471   43.1   74   5   1982   Mike McTague   120   5,171   43.1   74   5   1983   Mike McTague   112   5,371   48.0   89   13*   1984   Mike McTague   112   5,371   48.0   89   13*   1985   J.T. Hay   163   6,682   41.0   77   5   1986   Glenn Harper   156   6,487   41.6   83   5   1987   Glenn Harper   156   6,684   40.5   81   4   1989   Brent Matich   144   6,116   42.5*   72   7   1990   Brent Matich   133   5,728   43.1*   71   5   1991   Brent Matich   133   5,728   43.1*   71   5   1992   Tony Martino   111   4,347   39.2   82   7   1993   Tony Martino   111   4,347   39.2   82   7   1994   Tony Martino   104   4,432   42.6   75   5   1995   Tony Martino   108   4,531   42.0   72   7   1996   Tony Martino   120   5,221   43.5   73   6   1997   Tony Martino   121   5,396   44.6   79   7   1998   Tony Martino   121   5,396   44.6   79   7   1998   Tony Martino   121   5,396   44.6   79   7   1998   Tony Martino   121   5,396   44.6   79   7   1998   Tony Martino   121   5,396   44.6   79   7   1998   Tony Martino   121   5,396   44.6   79   7   1998   Tony Martino   120   5,221   43.5   73   6   1997   Tony Martino   121   5,396   44.6   79   7   1998   Tony Martino   120   5,221   43.5   73   6   1997   Tony Martino   121   5,396   44.6   79   7   1998   Tony Martino   120   5,221   43.5   73   6   1997   Tony Martino   120   5,221   43.5   73   6   1997   Tony Martino   120   5,221   43.5   73   6   1997   Tony Martino   120   5,221   43.5   73   6   1997   Tony Martino   120   5,221   43.5   73   6   1998   Tony Martino   120   5,221   43.5   73   6   1999   Tony Martino   138   5,952   43.1   74   7   2001   Duncan	77							
1974   Paul McKay   81   3,332   41.1   58   1   1975   Gerald Kunyk   101   4,636   45.9     76   7*   1976   Cyril McFall   89   3,687   41.4   65   2   1977   Bill Palmer   128   5,769   45.1   95   6   1979   Mike McTague   146   6,331   43.4   81   11   1980   Mike McTague   125   5,485   43.9   73   11   1981   Mike McTague   120   5,171   43.1   74   5   1982   Mike McTague   125   5,471   43.1   74   5   1982   Mike McTague   120   5,171   43.1   74   5   1983   Mike McTague   112   5,371   48.0   89   13*   1984   Mike McTague   112   5,371   48.0   89   13*   1985   J.T. Hay   163   6,682   41.0   77   5   1986   Glenn Harper   156   6,487   41.6   83   5   1987   Glenn Harper   156   6,684   40.5   81   4   1989   Brent Matich   144   6,116   42.5*   72   7   1990   Brent Matich   133   5,728   43.1*   71   5   1991   Brent Matich   133   5,728   43.1*   71   5   1992   Tony Martino   111   4,347   39.2   82   7   1993   Tony Martino   111   4,347   39.2   82   7   1994   Tony Martino   104   4,432   42.6   75   5   1995   Tony Martino   108   4,531   42.0   72   7   1996   Tony Martino   120   5,221   43.5   73   6   1997   Tony Martino   121   5,396   44.6   79   7   1998   Tony Martino   121   5,396   44.6   79   7   1998   Tony Martino   121   5,396   44.6   79   7   1998   Tony Martino   121   5,396   44.6   79   7   1998   Tony Martino   121   5,396   44.6   79   7   1998   Tony Martino   121   5,396   44.6   79   7   1998   Tony Martino   120   5,221   43.5   73   6   1997   Tony Martino   121   5,396   44.6   79   7   1998   Tony Martino   120   5,221   43.5   73   6   1997   Tony Martino   121   5,396   44.6   79   7   1998   Tony Martino   120   5,221   43.5   73   6   1997   Tony Martino   120   5,221   43.5   73   6   1997   Tony Martino   120   5,221   43.5   73   6   1997   Tony Martino   120   5,221   43.5   73   6   1997   Tony Martino   120   5,221   43.5   73   6   1998   Tony Martino   120   5,221   43.5   73   6   1999   Tony Martino   138   5,952   43.1   74   7   2001   Duncan	>							
1974   Paul McKay   81   3,332   41.1   58   1   1975   Gerald Kunyk   101   4,636   45.9     76   7*   1976   Cyril McFall   89   3,687   41.4   65   2   1977   Bill Palmer   128   5,769   45.1   95   6   1979   Mike McTague   146   6,331   43.4   81   11   1980   Mike McTague   125   5,485   43.9   73   11   1981   Mike McTague   120   5,171   43.1   74   5   1982   Mike McTague   125   5,471   43.1   74   5   1982   Mike McTague   120   5,171   43.1   74   5   1983   Mike McTague   112   5,371   48.0   89   13*   1984   Mike McTague   112   5,371   48.0   89   13*   1985   J.T. Hay   163   6,682   41.0   77   5   1986   Glenn Harper   156   6,487   41.6   83   5   1987   Glenn Harper   156   6,684   40.5   81   4   1989   Brent Matich   144   6,116   42.5*   72   7   1990   Brent Matich   133   5,728   43.1*   71   5   1991   Brent Matich   133   5,728   43.1*   71   5   1992   Tony Martino   111   4,347   39.2   82   7   1993   Tony Martino   111   4,347   39.2   82   7   1994   Tony Martino   104   4,432   42.6   75   5   1995   Tony Martino   108   4,531   42.0   72   7   1996   Tony Martino   120   5,221   43.5   73   6   1997   Tony Martino   121   5,396   44.6   79   7   1998   Tony Martino   121   5,396   44.6   79   7   1998   Tony Martino   121   5,396   44.6   79   7   1998   Tony Martino   121   5,396   44.6   79   7   1998   Tony Martino   121   5,396   44.6   79   7   1998   Tony Martino   121   5,396   44.6   79   7   1998   Tony Martino   120   5,221   43.5   73   6   1997   Tony Martino   121   5,396   44.6   79   7   1998   Tony Martino   120   5,221   43.5   73   6   1997   Tony Martino   121   5,396   44.6   79   7   1998   Tony Martino   120   5,221   43.5   73   6   1997   Tony Martino   120   5,221   43.5   73   6   1997   Tony Martino   120   5,221   43.5   73   6   1997   Tony Martino   120   5,221   43.5   73   6   1997   Tony Martino   120   5,221   43.5   73   6   1998   Tony Martino   120   5,221   43.5   73   6   1999   Tony Martino   138   5,952   43.1   74   7   2001   Duncan	Œ							
1974   Paul McKay   81   3,332   41.1   58   1   1975   Gerald Kunyk   101   4,636   45.9     76   7*   1976   Cyril McFall   89   3,687   41.4   65   2   1977   Bill Palmer   128   5,769   45.1   95   6   1979   Mike McTague   146   6,331   43.4   81   11   1980   Mike McTague   125   5,485   43.9   73   11   1981   Mike McTague   120   5,171   43.1   74   5   1982   Mike McTague   125   5,471   43.1   74   5   1982   Mike McTague   120   5,171   43.1   74   5   1983   Mike McTague   112   5,371   48.0   89   13*   1984   Mike McTague   112   5,371   48.0   89   13*   1985   J.T. Hay   163   6,682   41.0   77   5   1986   Glenn Harper   156   6,487   41.6   83   5   1987   Glenn Harper   156   6,684   40.5   81   4   1989   Brent Matich   144   6,116   42.5*   72   7   1990   Brent Matich   133   5,728   43.1*   71   5   1991   Brent Matich   133   5,728   43.1*   71   5   1992   Tony Martino   111   4,347   39.2   82   7   1993   Tony Martino   111   4,347   39.2   82   7   1994   Tony Martino   104   4,432   42.6   75   5   1995   Tony Martino   108   4,531   42.0   72   7   1996   Tony Martino   120   5,221   43.5   73   6   1997   Tony Martino   121   5,396   44.6   79   7   1998   Tony Martino   121   5,396   44.6   79   7   1998   Tony Martino   121   5,396   44.6   79   7   1998   Tony Martino   121   5,396   44.6   79   7   1998   Tony Martino   121   5,396   44.6   79   7   1998   Tony Martino   121   5,396   44.6   79   7   1998   Tony Martino   120   5,221   43.5   73   6   1997   Tony Martino   121   5,396   44.6   79   7   1998   Tony Martino   120   5,221   43.5   73   6   1997   Tony Martino   121   5,396   44.6   79   7   1998   Tony Martino   120   5,221   43.5   73   6   1997   Tony Martino   120   5,221   43.5   73   6   1997   Tony Martino   120   5,221   43.5   73   6   1997   Tony Martino   120   5,221   43.5   73   6   1997   Tony Martino   120   5,221   43.5   73   6   1998   Tony Martino   120   5,221   43.5   73   6   1999   Tony Martino   138   5,952   43.1   74   7   2001   Duncan	0							
1974   Paul McKay   81   3,332   41.1   58   1   1975   Gerald Kunyk   101   4,636   45.9     76   7*   1976   Cyril McFall   89   3,687   41.4   65   2   1977   Bill Palmer   128   5,769   45.1   95   6   1979   Mike McTague   146   6,331   43.4   81   11   1980   Mike McTague   125   5,485   43.9   73   11   1981   Mike McTague   120   5,171   43.1   74   5   1982   Mike McTague   125   5,471   43.1   74   5   1982   Mike McTague   120   5,171   43.1   74   5   1983   Mike McTague   112   5,371   48.0   89   13*   1984   Mike McTague   112   5,371   48.0   89   13*   1985   J.T. Hay   163   6,682   41.0   77   5   1986   Glenn Harper   156   6,487   41.6   83   5   1987   Glenn Harper   156   6,684   40.5   81   4   1989   Brent Matich   144   6,116   42.5*   72   7   1990   Brent Matich   133   5,728   43.1*   71   5   1991   Brent Matich   133   5,728   43.1*   71   5   1992   Tony Martino   111   4,347   39.2   82   7   1993   Tony Martino   111   4,347   39.2   82   7   1994   Tony Martino   104   4,432   42.6   75   5   1995   Tony Martino   108   4,531   42.0   72   7   1996   Tony Martino   120   5,221   43.5   73   6   1997   Tony Martino   121   5,396   44.6   79   7   1998   Tony Martino   121   5,396   44.6   79   7   1998   Tony Martino   121   5,396   44.6   79   7   1998   Tony Martino   121   5,396   44.6   79   7   1998   Tony Martino   121   5,396   44.6   79   7   1998   Tony Martino   121   5,396   44.6   79   7   1998   Tony Martino   120   5,221   43.5   73   6   1997   Tony Martino   121   5,396   44.6   79   7   1998   Tony Martino   120   5,221   43.5   73   6   1997   Tony Martino   121   5,396   44.6   79   7   1998   Tony Martino   120   5,221   43.5   73   6   1997   Tony Martino   120   5,221   43.5   73   6   1997   Tony Martino   120   5,221   43.5   73   6   1997   Tony Martino   120   5,221   43.5   73   6   1997   Tony Martino   120   5,221   43.5   73   6   1998   Tony Martino   120   5,221   43.5   73   6   1999   Tony Martino   138   5,952   43.1   74   7   2001   Duncan	9							
1974   Paul McKay   81   3,332   41.1   58   1   1975   Gerald Kunyk   101   4,636   45.9     76   7*   1976   Cyril McFall   89   3,687   41.4   65   2   1977   Bill Palmer   128   5,769   45.1   95   6   1979   Mike McTague   146   6,331   43.4   81   11   1980   Mike McTague   125   5,485   43.9   73   11   1981   Mike McTague   120   5,171   43.1   74   5   1982   Mike McTague   125   5,471   43.1   74   5   1982   Mike McTague   120   5,171   43.1   74   5   1983   Mike McTague   112   5,371   48.0   89   13*   1984   Mike McTague   112   5,371   48.0   89   13*   1985   J.T. Hay   163   6,682   41.0   77   5   1986   Glenn Harper   156   6,487   41.6   83   5   1987   Glenn Harper   156   6,684   40.5   81   4   1989   Brent Matich   144   6,116   42.5*   72   7   1990   Brent Matich   133   5,728   43.1*   71   5   1991   Brent Matich   133   5,728   43.1*   71   5   1992   Tony Martino   111   4,347   39.2   82   7   1993   Tony Martino   111   4,347   39.2   82   7   1994   Tony Martino   104   4,432   42.6   75   5   1995   Tony Martino   108   4,531   42.0   72   7   1996   Tony Martino   120   5,221   43.5   73   6   1997   Tony Martino   121   5,396   44.6   79   7   1998   Tony Martino   121   5,396   44.6   79   7   1998   Tony Martino   121   5,396   44.6   79   7   1998   Tony Martino   121   5,396   44.6   79   7   1998   Tony Martino   121   5,396   44.6   79   7   1998   Tony Martino   121   5,396   44.6   79   7   1998   Tony Martino   120   5,221   43.5   73   6   1997   Tony Martino   121   5,396   44.6   79   7   1998   Tony Martino   120   5,221   43.5   73   6   1997   Tony Martino   121   5,396   44.6   79   7   1998   Tony Martino   120   5,221   43.5   73   6   1997   Tony Martino   120   5,221   43.5   73   6   1997   Tony Martino   120   5,221   43.5   73   6   1997   Tony Martino   120   5,221   43.5   73   6   1997   Tony Martino   120   5,221   43.5   73   6   1998   Tony Martino   120   5,221   43.5   73   6   1999   Tony Martino   138   5,952   43.1   74   7   2001   Duncan	Ш		-					
1974   Paul McKay   81   3,332   41.1   58   1   1975   Gerald Kunyk   101   4,636   45.9     76   7*   1976   Cyril McFall   89   3,687   41.4   65   2   1977   Bill Palmer   128   5,769   45.1   95   6   1979   Mike McTague   146   6,331   43.4   81   11   1980   Mike McTague   125   5,485   43.9   73   11   1981   Mike McTague   120   5,171   43.1   74   5   1982   Mike McTague   125   5,471   43.1   74   5   1982   Mike McTague   120   5,171   43.1   74   5   1983   Mike McTague   112   5,371   48.0   89   13*   1984   Mike McTague   112   5,371   48.0   89   13*   1985   J.T. Hay   163   6,682   41.0   77   5   1986   Glenn Harper   156   6,487   41.6   83   5   1987   Glenn Harper   156   6,684   40.5   81   4   1989   Brent Matich   144   6,116   42.5*   72   7   1990   Brent Matich   133   5,728   43.1*   71   5   1991   Brent Matich   133   5,728   43.1*   71   5   1992   Tony Martino   111   4,347   39.2   82   7   1993   Tony Martino   111   4,347   39.2   82   7   1994   Tony Martino   104   4,432   42.6   75   5   1995   Tony Martino   108   4,531   42.0   72   7   1996   Tony Martino   120   5,221   43.5   73   6   1997   Tony Martino   121   5,396   44.6   79   7   1998   Tony Martino   121   5,396   44.6   79   7   1998   Tony Martino   121   5,396   44.6   79   7   1998   Tony Martino   121   5,396   44.6   79   7   1998   Tony Martino   121   5,396   44.6   79   7   1998   Tony Martino   121   5,396   44.6   79   7   1998   Tony Martino   120   5,221   43.5   73   6   1997   Tony Martino   121   5,396   44.6   79   7   1998   Tony Martino   120   5,221   43.5   73   6   1997   Tony Martino   121   5,396   44.6   79   7   1998   Tony Martino   120   5,221   43.5   73   6   1997   Tony Martino   120   5,221   43.5   73   6   1997   Tony Martino   120   5,221   43.5   73   6   1997   Tony Martino   120   5,221   43.5   73   6   1997   Tony Martino   120   5,221   43.5   73   6   1998   Tony Martino   120   5,221   43.5   73   6   1999   Tony Martino   138   5,952   43.1   74   7   2001   Duncan	A.							
1974   Paul McKay   81   3,332   41.1   58   1   1975   Gerald Kunyk   101   4,636   45.9     76   7*   1976   Cyril McFall   89   3,687   41.4   65   2   1977   Bill Palmer   128   5,769   45.1   95   6   1979   Mike McTague   146   6,331   43.4   81   11   1980   Mike McTague   125   5,485   43.9   73   11   1981   Mike McTague   120   5,171   43.1   74   5   1982   Mike McTague   125   5,471   43.1   74   5   1982   Mike McTague   120   5,171   43.1   74   5   1983   Mike McTague   112   5,371   48.0   89   13*   1984   Mike McTague   112   5,371   48.0   89   13*   1985   J.T. Hay   163   6,682   41.0   77   5   1986   Glenn Harper   156   6,487   41.6   83   5   1987   Glenn Harper   156   6,684   40.5   81   4   1989   Brent Matich   144   6,116   42.5*   72   7   1990   Brent Matich   133   5,728   43.1*   71   5   1991   Brent Matich   133   5,728   43.1*   71   5   1992   Tony Martino   111   4,347   39.2   82   7   1993   Tony Martino   111   4,347   39.2   82   7   1994   Tony Martino   104   4,432   42.6   75   5   1995   Tony Martino   108   4,531   42.0   72   7   1996   Tony Martino   120   5,221   43.5   73   6   1997   Tony Martino   121   5,396   44.6   79   7   1998   Tony Martino   121   5,396   44.6   79   7   1998   Tony Martino   121   5,396   44.6   79   7   1998   Tony Martino   121   5,396   44.6   79   7   1998   Tony Martino   121   5,396   44.6   79   7   1998   Tony Martino   121   5,396   44.6   79   7   1998   Tony Martino   120   5,221   43.5   73   6   1997   Tony Martino   121   5,396   44.6   79   7   1998   Tony Martino   120   5,221   43.5   73   6   1997   Tony Martino   121   5,396   44.6   79   7   1998   Tony Martino   120   5,221   43.5   73   6   1997   Tony Martino   120   5,221   43.5   73   6   1997   Tony Martino   120   5,221   43.5   73   6   1997   Tony Martino   120   5,221   43.5   73   6   1997   Tony Martino   120   5,221   43.5   73   6   1998   Tony Martino   120   5,221   43.5   73   6   1999   Tony Martino   138   5,952   43.1   74   7   2001   Duncan	Ü							
1974   Paul McKay   81   3,332   41.1   58   1   1975   Gerald Kunyk   101   4,636   45.9     76   7*   1976   Cyril McFall   89   3,687   41.4   65   2   1977   Bill Palmer   128   5,769   45.1   95   6   1979   Mike McTague   146   6,331   43.4   81   11   1980   Mike McTague   125   5,485   43.9   73   11   1981   Mike McTague   120   5,171   43.1   74   5   1982   Mike McTague   125   5,471   43.1   74   5   1982   Mike McTague   120   5,171   43.1   74   5   1983   Mike McTague   112   5,371   48.0   89   13*   1984   Mike McTague   112   5,371   48.0   89   13*   1985   J.T. Hay   163   6,682   41.0   77   5   1986   Glenn Harper   156   6,487   41.6   83   5   1987   Glenn Harper   156   6,684   40.5   81   4   1989   Brent Matich   144   6,116   42.5*   72   7   1990   Brent Matich   133   5,728   43.1*   71   5   1991   Brent Matich   133   5,728   43.1*   71   5   1992   Tony Martino   111   4,347   39.2   82   7   1993   Tony Martino   111   4,347   39.2   82   7   1994   Tony Martino   104   4,432   42.6   75   5   1995   Tony Martino   108   4,531   42.0   72   7   1996   Tony Martino   120   5,221   43.5   73   6   1997   Tony Martino   121   5,396   44.6   79   7   1998   Tony Martino   121   5,396   44.6   79   7   1998   Tony Martino   121   5,396   44.6   79   7   1998   Tony Martino   121   5,396   44.6   79   7   1998   Tony Martino   121   5,396   44.6   79   7   1998   Tony Martino   121   5,396   44.6   79   7   1998   Tony Martino   120   5,221   43.5   73   6   1997   Tony Martino   121   5,396   44.6   79   7   1998   Tony Martino   120   5,221   43.5   73   6   1997   Tony Martino   121   5,396   44.6   79   7   1998   Tony Martino   120   5,221   43.5   73   6   1997   Tony Martino   120   5,221   43.5   73   6   1997   Tony Martino   120   5,221   43.5   73   6   1997   Tony Martino   120   5,221   43.5   73   6   1997   Tony Martino   120   5,221   43.5   73   6   1998   Tony Martino   120   5,221   43.5   73   6   1999   Tony Martino   138   5,952   43.1   74   7   2001   Duncan	<b>&gt;</b>							
1974   Paul McKay   81   3,332   41.1   58   1   1975   Gerald Kunyk   101   4,636   45.9     76   7*   1976   Cyril McFall   89   3,687   41.4   65   2   1977   Bill Palmer   128   5,769   45.1   95   6   1979   Mike McTague   146   6,331   43.4   81   11   1980   Mike McTague   125   5,485   43.9   73   11   1981   Mike McTague   120   5,171   43.1   74   5   1982   Mike McTague   125   5,471   43.1   74   5   1982   Mike McTague   120   5,171   43.1   74   5   1983   Mike McTague   112   5,371   48.0   89   13*   1984   Mike McTague   112   5,371   48.0   89   13*   1985   J.T. Hay   163   6,682   41.0   77   5   1986   Glenn Harper   156   6,487   41.6   83   5   1987   Glenn Harper   156   6,684   40.5   81   4   1989   Brent Matich   144   6,116   42.5*   72   7   1990   Brent Matich   133   5,728   43.1*   71   5   1991   Brent Matich   133   5,728   43.1*   71   5   1992   Tony Martino   111   4,347   39.2   82   7   1993   Tony Martino   111   4,347   39.2   82   7   1994   Tony Martino   104   4,432   42.6   75   5   1995   Tony Martino   108   4,531   42.0   72   7   1996   Tony Martino   120   5,221   43.5   73   6   1997   Tony Martino   121   5,396   44.6   79   7   1998   Tony Martino   121   5,396   44.6   79   7   1998   Tony Martino   121   5,396   44.6   79   7   1998   Tony Martino   121   5,396   44.6   79   7   1998   Tony Martino   121   5,396   44.6   79   7   1998   Tony Martino   121   5,396   44.6   79   7   1998   Tony Martino   120   5,221   43.5   73   6   1997   Tony Martino   121   5,396   44.6   79   7   1998   Tony Martino   120   5,221   43.5   73   6   1997   Tony Martino   121   5,396   44.6   79   7   1998   Tony Martino   120   5,221   43.5   73   6   1997   Tony Martino   120   5,221   43.5   73   6   1997   Tony Martino   120   5,221   43.5   73   6   1997   Tony Martino   120   5,221   43.5   73   6   1997   Tony Martino   120   5,221   43.5   73   6   1998   Tony Martino   120   5,221   43.5   73   6   1999   Tony Martino   138   5,952   43.1   74   7   2001   Duncan	7							
1974   Paul McKay   81   3,332   41.1   58   1   1975   Gerald Kunyk   101   4,636   45.9     76   7*   1976   Cyril McFall   89   3,687   41.4   65   2   1977   Bill Palmer   128   5,769   45.1   95   6   1979   Mike McTague   146   6,331   43.4   81   11   1980   Mike McTague   125   5,485   43.9   73   11   1981   Mike McTague   120   5,171   43.1   74   5   1982   Mike McTague   125   5,471   43.1   74   5   1982   Mike McTague   120   5,171   43.1   74   5   1983   Mike McTague   112   5,371   48.0   89   13*   1984   Mike McTague   112   5,371   48.0   89   13*   1985   J.T. Hay   163   6,682   41.0   77   5   1986   Glenn Harper   156   6,487   41.6   83   5   1987   Glenn Harper   156   6,684   40.5   81   4   1989   Brent Matich   144   6,116   42.5*   72   7   1990   Brent Matich   133   5,728   43.1*   71   5   1991   Brent Matich   133   5,728   43.1*   71   5   1992   Tony Martino   111   4,347   39.2   82   7   1993   Tony Martino   111   4,347   39.2   82   7   1994   Tony Martino   104   4,432   42.6   75   5   1995   Tony Martino   108   4,531   42.0   72   7   1996   Tony Martino   120   5,221   43.5   73   6   1997   Tony Martino   121   5,396   44.6   79   7   1998   Tony Martino   121   5,396   44.6   79   7   1998   Tony Martino   121   5,396   44.6   79   7   1998   Tony Martino   121   5,396   44.6   79   7   1998   Tony Martino   121   5,396   44.6   79   7   1998   Tony Martino   121   5,396   44.6   79   7   1998   Tony Martino   120   5,221   43.5   73   6   1997   Tony Martino   121   5,396   44.6   79   7   1998   Tony Martino   120   5,221   43.5   73   6   1997   Tony Martino   121   5,396   44.6   79   7   1998   Tony Martino   120   5,221   43.5   73   6   1997   Tony Martino   120   5,221   43.5   73   6   1997   Tony Martino   120   5,221   43.5   73   6   1997   Tony Martino   120   5,221   43.5   73   6   1997   Tony Martino   120   5,221   43.5   73   6   1998   Tony Martino   120   5,221   43.5   73   6   1999   Tony Martino   138   5,952   43.1   74   7   2001   Duncan	4							
1974   Paul McKay   81   3,332   41.1   58   1   1975   Gerald Kunyk   101   4,636   45.9     76   7*   1976   Cyril McFall   89   3,687   41.4   65   2   1977   Bill Palmer   128   5,769   45.1   95   6   1979   Mike McTague   146   6,331   43.4   81   11   1980   Mike McTague   125   5,485   43.9   73   11   1981   Mike McTague   120   5,171   43.1   74   5   1982   Mike McTague   125   5,471   43.1   74   5   1982   Mike McTague   120   5,171   43.1   74   5   1983   Mike McTague   112   5,371   48.0   89   13*   1984   Mike McTague   112   5,371   48.0   89   13*   1985   J.T. Hay   163   6,682   41.0   77   5   1986   Glenn Harper   156   6,487   41.6   83   5   1987   Glenn Harper   156   6,684   40.5   81   4   1989   Brent Matich   144   6,116   42.5*   72   7   1990   Brent Matich   133   5,728   43.1*   71   5   1991   Brent Matich   133   5,728   43.1*   71   5   1992   Tony Martino   111   4,347   39.2   82   7   1993   Tony Martino   111   4,347   39.2   82   7   1994   Tony Martino   104   4,432   42.6   75   5   1995   Tony Martino   108   4,531   42.0   72   7   1996   Tony Martino   120   5,221   43.5   73   6   1997   Tony Martino   121   5,396   44.6   79   7   1998   Tony Martino   121   5,396   44.6   79   7   1998   Tony Martino   121   5,396   44.6   79   7   1998   Tony Martino   121   5,396   44.6   79   7   1998   Tony Martino   121   5,396   44.6   79   7   1998   Tony Martino   121   5,396   44.6   79   7   1998   Tony Martino   120   5,221   43.5   73   6   1997   Tony Martino   121   5,396   44.6   79   7   1998   Tony Martino   120   5,221   43.5   73   6   1997   Tony Martino   121   5,396   44.6   79   7   1998   Tony Martino   120   5,221   43.5   73   6   1997   Tony Martino   120   5,221   43.5   73   6   1997   Tony Martino   120   5,221   43.5   73   6   1997   Tony Martino   120   5,221   43.5   73   6   1997   Tony Martino   120   5,221   43.5   73   6   1998   Tony Martino   120   5,221   43.5   73   6   1999   Tony Martino   138   5,952   43.1   74   7   2001   Duncan	H							
1975   Gerald Kunyk   101   4,636   45.9*   76   7*   1976   Cyril McFall   89   3,687   41.4   65   2   1977   Bill Palmer   128   5,152   40.3   61   0   1978   Cyril McFall   128   5,769   45.1   95   6   1979   Mike McTague   146   6,331*   43.4   81   11   1980   Mike McTague   120   5,145   43.9   73   11   1981   Mike McTague   120   5,171   43.1   74   5   1982   Mike McTague   120   5,171   43.1   74   5   1982   Mike McTague   112   5,371   48.0   89   13*   1984   Mike McTague   112   5,371   48.0   89   13*   1984   Mike McTague   153   6,796   44.4   92   11   1985   J.T. Hay   163   6,682   41.0   77   5   1986   Glenn Harper   156   6,487   41.6   83   5   1987   Glenn Harper   140   5,986   42.8   69   3   1988   Glenn Harper   165   6,684   40.5   81   4   1989   Brent Matich   144   6,116   42.5*   72   7   1990   Brent Matich   120   5,124   42.7   69   6   1992   Tony Martino   111   4,347   39.2   82   7   7   1993   Tony Martino   121   4,939   40.8   76   2   1994   Tony Martino   104   4,432   42.6   75   5   5   1995   Tony Martino   108   4,531   42.0   72   7   1996   Tony Martino   108   4,531   42.0   72   7   1998   Tony Martino   120   5,221   43.5   73   6   1997   Tony Martino   121   5,396   44.6   79   7   1998   Tony Martino   121   5,396   44.6   79   7   1998   Tony Martino   123   5,451   48.2*   81   9   1999   Tony Martino   133   5,952   43.1   74   7   2001   Duncan O'Mahony   122   5,169   42.4   63   2   2   2   2   2   2   2   3   5   68   5   2   2   3   3   3   3   3   3   3   3	Z							
1976   Cyril McFail   89   3,687   41.4   65   2   1977   Bill Palmer   128   5,152   40.3   61   0   1978   Cyril McFail   128   5,769   45.1   95   6   1979   Mike McTague   146   6,331*   43.4   81   11   1980   Mike McTague   125   5,485   43.9   73   11   1981   Mike McTague   125   5,485   43.9   73   11   1982   Mike McTague   148*   6,316*   42.7   67   4   1983   Mike McTague   112   5,371   48.0   89   13*   1984   Mike McTague   112   5,371   48.0   89   13*   1985   J.T. Hay   163   6,682   41.0   77   5   1986   Glenn Harper   156   6,487   41.6   83   5   1987   Glenn Harper   140   5,986   42.8   69   3   1988   Glenn Harper   165   6,684   40.5   81   4   1989   Brent Matich   144   6,116   42.5*   72   7   1990   Brent Matich   133   5,728   43.1*   71   5   1991   Brent Matich   120   5,124   42.7   69   6   1992   Tony Martino   111   4,347   39.2   82   7   1993   Tony Martino   121   4,939   40.8   76   2   1994   Tony Martino   104   4,432   42.6   75   5   1995   Tony Martino   120   5,221   43.5   73   6   1997   Tony Martino   121   5,396   44.6   79   7   1998   Tony Martino   120   5,221   43.5   73   6   1997   Tony Martino   121   5,396   44.6   79   7   1998   Tony Martino   120   5,221   43.5   73   6   1997   Tony Martino   121   5,396   44.6   79   7   1998   Tony Martino   120   5,221   43.5   73   6   1997   Tony Martino   121   5,396   44.6   79   7   1998   Tony Martino   120   5,221   43.5   68   5   2000   Duncan O'Mahony   122   5,169   42.4   63   2   2001   Duncan O'Mahony   152   6,290   41.4   84   5   2005   Burke Dales   115   5,094   44.3   86   4   2006   Burke Dales   115   5,094   44.3   86   4   2007   Burke Dales   115   5,094   44.3   86   4   2008   Burke Dales   110   5,076   46.1   68   6   2009   Burke Dales   112   4,839   43.2   85*   5   2011   Burke Dales   115   5,094   44.7   80   4   2012   Rob Maver   124   5,661   45.7   67   5   2013   Rob Maver   124   5,661   45.7   67   5   2014   Rob Maver   124   5,661   45.7   67   5			,					
1977   Bill Palmer   128   5,152   40.3   61   0     1978   Cyril McFall   128   5,769   45.1   95   6     1979   Mike McTague   146   6,331*   43.4   81   11     1980   Mike McTague   125   5,485   43.9   73   11     1981   Mike McTague   120   5,171   43.1   74   5     1982   Mike McTague   148*   6,316*   42.7   67   4     1983   Mike McTague   112   5,371   48.0   89   13*     1984   Mike McTague   153   6,796   44.4   92   11     1985   J.T. Hay   163   6,682   41.0   77   5     1986   Glenn Harper   156   6,487   41.6   83   5     1987   Glenn Harper   140   5,986   42.8   69   3     1988   Glenn Harper   140   5,986   42.8   69   3     1988   Glenn Harper   165   6,684   40.5   81   4     1989   Brent Matich   144   6,116   42.5*   72   7     1990   Brent Matich   133   5,728   43.1*   71   5     1991   Brent Matich   120   5,124   42.7   69   6     1992   Tony Martino   111   4,347   39.2   82   7     1993   Tony Martino   104   4,432   42.6   75   5     1995   Tony Martino   104   4,432   42.6   75   5     1996   Tony Martino   108   4,531   42.0   72   7     1997   Tony Martino   108   4,531   42.0   72   7     1998   Tony Martino   121   5,396   44.6   79   7     1998   Tony Martino   121   5,396   44.6   79   7     1998   Tony Martino   138   5,952   43.1   74   7     2001   Duncan O'Mahony   152   6,290   41.4   84   5     2002   Duncan O'Mahony   152   6,290   41.4   84   5     2003   Burke Dales   115   5,094   44.3   86   4     2006   Burke Dales   115   5,094   44.3   86   4     2007   Burke Dales   115   5,094   44.3   86   4     2008   Burke Dales   115   5,095   46.0   7   1     2010   Burke Dales   115   5,095   46.0   7   1     2011   Burke Dales   115   5,094   44.3   86   4     2012   Rob Maver   124   4,839   43.2   85   5     2013   Rob Maver   124   5,661   45.7   62   7     2014   Rob Maver   124   5,661   45.7   65   68   5     2015   Rob Maver   124   5,661   45.7   65   68   5     2017   Rob Maver   127   5,588   45.4   68   68     2015   Rob Maver   127   5,588   45.4   68   68								
1979 Mike McTague 146 6,331* 43.4 81 11 1980 Mike McTague 125 5,485 43.9 73 11 1981 Mike McTague 120 5,171 43.1 74 5 1982 Mike McTague 148* 6,316* 42.7 67 4 1983 Mike McTague 112 5,371 48.0 89 13* 1984 Mike McTague 153 6,796 44.4 92 11 1985 JT. Hay 163 6,682 41.0 77 5 1986 Glenn Harper 156 6,487 41.6 83 5 1987 Glenn Harper 140 5,986 42.8 69 3 1988 Glenn Harper 165 6,684 40.5 81 4 1989 Brent Matich 144 6,116 42.5* 72 7 1990 Brent Matich 133 5,728 43.1* 71 5 1991 Brent Matich 120 5,124 42.7 69 6 1992 Tony Martino 111 4,347 39.2 82 7 1993 Tony Martino 104 4,432 42.6 75 5 1994 Tony Martino 104 4,432 42.6 75 5 1995 Tony Martino 104 4,432 42.6 75 5 1996 Tony Martino 105 5,221 43.5 73 6 1997 Tony Martino 104 4,432 42.0 72 7 1998 Tony Martino 105 5,221 43.5 73 6 1997 Tony Martino 107 5,221 43.5 73 6 1997 Tony Martino 108 4,531 42.0 72 7 1998 Tony Martino 109 4,521 43.5 73 6 1997 Tony Martino 113 5,451 48.2* 81 9 1999 Tony Martino 138 5,952 43.1 74 7 2001 Duncan O'Mahony 122 5,169 42.4 63 2 2002 Duncan O'Mahony 152 6,290 41.4 84 5 2005 Burke Dales 115 5,094 44.3 86 4 2006 Burke Dales 105 5,076 46.1 68 6 2009 Burke Dales 105 5,076 46.1 68 6 2009 Burke Dales 110 5,076 46.1 68 6 2009 Burke Dales 110 5,076 46.1 68 6 2009 Burke Dales 112 4,839 43.2 85* 5 2011 Burke Dales 111 5,243 47.2* 82 11* 2012 Rob Maver 112 4,839 43.2 85* 5 2013 Rob Maver 124 5,661 45.7 62 7 2014 Rob Maver 124 5,661 45.7 62 7 2015 Rob Maver 124 5,661 45.7 62 7 2016 Rob Maver 124 5,681 45.7 83* 10* 2017 Rob Maver 124 5,681 45.7 83* 10* 2018 Rob Maver 140 6,90 45 75 80 84 84 84 84 84 84 84 84 84 84 84 84 84					5,152			
1980   Mike McTague   125   5,485   43,9   73   11   1981   Mike McTague   120   5,171   43,1   74   5   1982   Mike McTague   148"   6,316"   42,7   67   4   1983   Mike McTague   112   5,371   48,0   89   13"   1984   Mike McTague   153   6,796   44,4   92   11   1985   J.T. Hay   163   6,682   41,0   77   5   1986   Glenn Harper   156   6,487   41,6   83   5   1987   Glenn Harper   140   5,986   42,8   69   3   1988   Glenn Harper   165   6,684   40,5   81   4   1989   Brent Matich   144   6,1116   42,5"   72   7   7   1990   Brent Matich   133   5,728   43,1"   71   5   1991   Brent Matich   120   5,124   42,7   69   6   1992   Tony Martino   121   4,939   40,8   76   2   1994   Tony Martino   104   4,432   42,6   75   5   1995   Tony Martino   104   4,432   42,6   75   5   1995   Tony Martino   120   5,221   43,5   73   6   1997   Tony Martino   120   5,221   43,5   73   6   1997   Tony Martino   121   5,396   44,6   79   7   1998   Tony Martino   121   5,396   44,6   79   7   1998   Tony Martino   121   5,396   44,6   79   7   1998   Tony Martino   121   5,396   44,6   79   7   1998   Tony Martino   121   5,396   44,6   79   7   1998   Tony Martino   121   5,396   44,6   79   7   1998   Tony Martino   121   5,396   44,6   79   7   1998   Tony Martino   120   5,278   42,8   8   3   2000   Tony Martino   138   5,952   43,1   74   7   2001   Duncan O'Mahony   122   5,169   42,4   63   2   2002   Duncan O'Mahony   152   6,290   41,4   84   5   2005   Burke Dales   115   5,094   44,3   86   4   4   2008   Burke Dales   110   5,076   46,1   68   6   2009   Burke Dales   115   5,094   44,3   86   4   4   2008   Burke Dales   115   5,094   44,3   86   4   4   2008   Burke Dales   115   5,094   44,3   86   4   4   2008   Burke Dales   115   5,094   44,3   86   4   4   2008   Burke Dales   115   5,094   44,3   86   4   4   2008   Burke Dales   115   5,094   44,3   86   4   4   2008   Burke Dales   115   5,094   44,3   86   4   4   2008   Burke Dales   115   5,094   44,3   86   4   4   2008   Burke Dales   115   5								
1981   Mike McTague   120   5,171   43.1   74   5     1982   Mike McTague   148*   6,316*   42.7   67   4     1983   Mike McTague   112   5,371   48.0   89   13*     1984   Mike McTague   112   5,371   48.0   89   13*     1985   J.T. Hay   163   6,682   41.0   77   5     1986   Glenn Harper   136   6,682   41.0   77   5     1987   Glenn Harper   140   5,986   42.8   69   3     1988   Glenn Harper   140   5,986   42.8   69   3     1988   Glenn Harper   165   6,684   40.5   81   4     1989   Brent Matich   144   6,116   42.5*   72   7     1990   Brent Matich   120   5,124   42.7   69   6     1992   Tony Martino   111   4,347   39.2   82   7     1993   Tony Martino   111   4,347   39.2   82   7     1994   Tony Martino   104   4,432   42.6   75   5     1995   Tony Martino   108   4,531   42.0   72   7     1996   Tony Martino   110   5,221   43.5   73   6     1997   Tony Martino   113   5,451   48.2*   81   9     1999   Tony Martino   113   5,451   48.2*   81   9     1999   Tony Martino   138   5,952   43.1   74   7     2001   Duncan O'Mahony   126   5,732   45.5   68   5     2003   Duncan O'Mahony   126   5,732   45.5   68   5     2004   Charlie Hebert   81   3,584   44.2   89   8     2005   Burke Dales   115   5,094   44.3   86   4     2006   Burke Dales   115   5,094   44.3   86   4     2007   Burke Dales   115   5,094   44.7   80   4     2008   Burke Dales   115   5,094   44.3   86   4     2009   Burke Dales   115   5,094   44.3   86   4     2008   Burke Dales   115   5,094   44.3   86   4     2009   Burke Dales   115   5,094   44.3   86   4     2008   Burke Dales   115   5,094   44.3   86   4     2009   Burke Dales   115   5,094   44.7   80   4     2011   Burke Dales   115   5,094   44.7   80   4     2012   Rob Maver   124   4,839   43.2   85*   5     2013   Rob Maver   124   5,661   45.7   62   7     2014   Rob Maver   124   5,661   45.7   62   7     2015   Rob Maver   125   5,588   45.4   88   8     2015   Rob Maver   126   5,684   44.6   69   67   5     2017   Rob Maver   127   5,686   44.6   69   67   5								
1983         Mike McTague         112         5,371         48.0         89         13*           1984         Mike McTague         153         6,796         44.4         92         11           1985         J.T. Hay         163         6,682         41.0         77         5           1986         Glenn Harper         156         6,687         41.6         83         5           1987         Glenn Harper         165         6,684         40.5         81         4           1989         Brent Matich         140         5,986         42.8         69         3           1989         Brent Matich         144         6,116         42.5         72         7           1990         Brent Matich         120         5,728         43.1*         71         5           1991         Brent Matich         120         5,124         42.7         69         6           1991         Tony Martino         121         4,939         40.8         76         2           1993         Tony Martino         104         4,432         42.6         75         5           1994         Tony Martino         120         5,236		1981						
1984         Mike McTague         153         6,796         44.4         92         11           1985         J.T. Hay         163         6,682         41.0         77         5           1986         Glenn Harper         140         5,986         42.8         69         3           1987         Glenn Harper         165         6,684         40.5         81         4           1988         Glenn Harper         165         6,684         40.5         81         4           1980         Brent Matich         144         6,116         42.5         72         7           1990         Brent Matich         120         5,124         42.7         69         6           1991         Brent Matich         120         5,124         42.7         69         6           1992         Tony Martino         111         4,347         39.2         82         7           1993         Tony Martino         104         4,432         42.6         75         5           1994         Tony Martino         108         4,531         42.0         72         7           1995         Tony Martino         121         5,396								
1985 J.T. Hay 163 6,682 41.0 77 5 1986 Glenn Harper 156 6,487 41.6 83 5 1987 Glenn Harper 140 5,986 42.8 69 3 1988 Glenn Harper 165 6,684 40.5 81 4 1989 Brent Matich 144 6,116 42.5* 72 7 1990 Brent Matich 133 5,728 43.1* 71 5 1991 Brent Matich 120 5,124 42.7 69 6 1992 Tony Martino 111 4,347 39.2 82 7 1993 Tony Martino 121 4,939 40.8 76 2 1994 Tony Martino 104 4,432 42.6 75 5 1995 Tony Martino 108 4,531 42.0 72 7 1996 Tony Martino 120 5,221 43.5 73 6 1997 Tony Martino 121 5,396 44.6 79 7 1998 Tony Martino 121 5,396 44.6 79 7 1998 Tony Martino 13 5,451 48.2* 81 9 1999 Tony Martino 65 2,783 42.8 78 3 2000 Tony Martino 138 5,952 43.1 74 7 2001 Duncan O'Mahony 122 5,169 42.4 63 2 2002 Duncan O'Mahony 126 5,732 45.5 68 5 2003 Duncan O'Mahony 126 5,732 45.5 68 5 2004 Charlie Hebert 81 3,584 44.2 89 8 2005 Burke Dales 115 5,094 44.3 86 4 2006 Burke Dales 109 4,902 45.0 74 5 2007 Burke Dales 109 4,902 45.0 74 5 2007 Burke Dales 110 5,076 46.1 68 6 2009 Burke Dales 110 5,076 46.1 68 6 2009 Burke Dales 110 5,076 46.1 68 6 2009 Burke Dales 110 5,076 46.1 68 6 2009 Burke Dales 112 5,433 47.2* 82 11* 2012 Rob Maver 124 5,661 45.7 62 7 2014 Rob Maver 124 5,661 45.7 62 7 2015 Rob Maver 124 5,681 45.7 83* 10* 2016 Rob Maver 124 5,681 45.7 83* 10* 2017 Rob Maver 199 4,641 46.9 67 5								
1987         Glenn Harper         140         5,986         42.8         69         3           1988         Glenn Harper         165         6,684         40.5         81         4           1989         Brent Matich         144         6,116         42.5*         72         7           1990         Brent Matich         133         5,728         43.1*         71         5           1991         Brent Matich         120         5,124         42.7         69         6           1992         Tony Martino         111         4,939         40.8         76         2           1993         Tony Martino         104         4,432         42.6         75         5           1994         Tony Martino         108         4,531         42.0         72         7           1995         Tony Martino         120         5,221         43.5         73         6           1997         Tony Martino         121         5,396         44.6         79         7           1998         Tony Martino         113         5,451         48.2*         81         9           1999         Tony Martino         113         5,952								
1988         Glenn Harper         165         6,684         40.5         81         4           1989         Brent Matich         144         6,116         42.5*         72         7           1990         Brent Matich         133         5,728         43.1*         71         5           1991         Brent Matich         120         5,124         42.7         69         6           1992         Tony Martino         111         4,347         39.2         82         7           1993         Tony Martino         104         4,432         42.6         75         5           1995         Tony Martino         108         4,531         42.0         72         7           1996         Tony Martino         120         5,221         43.5         73         6           1997         Tony Martino         120         5,221         43.5         73         6           1997         Tony Martino         113         5,451         48.2*         81         9           1998         Tony Martino         138         5,952         43.1         74         7           2001         Duncan O'Mahony         122         5,169 <th></th> <td></td> <td></td> <td></td> <td></td> <td></td> <td></td> <td></td>								
1989         Brent Matich         144         6,116         42.5*         72         7           1990         Brent Matich         133         5,728         43.1*         71         5           1991         Brent Matich         120         5,124         42.7         69         6           1992         Tony Martino         111         4,939         40.8         76         2           1993         Tony Martino         104         4,432         42.6         75         5           1994         Tony Martino         108         4,531         42.0         72         7           1995         Tony Martino         120         5,221         43.5         73         6           1996         Tony Martino         120         5,221         43.5         73         6           1997         Tony Martino         121         5,396         44.6         79         7           1998         Tony Martino         138         5,952         43.1         74         7           2001         Duncan O'Mahony         122         5,169         42.4         63         2           2001         Duncan O'Mahony         122         5,169<								
1991   Brent Matich   120   5,124   42.7   69   6     1992   Tony Martino   111   4,347   39.2   82   7     1993   Tony Martino   121   4,939   40.8   76   2     1994   Tony Martino   104   4,432   42.6   75   5     1995   Tony Martino   108   4,531   42.0   72   7     1996   Tony Martino   121   5,221   43.5   73   6     1997   Tony Martino   121   5,396   44.6   79   7     1998   Tony Martino   113   5,451   48.2   81   9     1999   Tony Martino   138   5,952   43.1   74   7     2001   Tony Martino   138   5,952   43.1   74   7     2001   Duncan O'Mahony   122   5,169   42.4   63   2     2002   Duncan O'Mahony   122   5,169   42.4   63   2     2003   Duncan O'Mahony   152   6,290   41.4   84   5     2004   Charlie Hebert   81   3,584   44.2   89   8     2005   Burke Dales   115   5,094   44.3   86   4     2006   Burke Dales   109   4,902   45.0   74   5     2007   Burke Dales   110   5,076   46.1   68   6     2009   Burke Dales   112   5,076   46.1   68   6     2009   Burke Dales   112   5,076   46.1   68   6     2010   Burke Dales   112   5,076   46.1   68   6     2011   Burke Dales   115   5,074   45.5   68   5     2011   Burke Dales   112   5,076   46.1   68   6     2012   Rob Maver   112   4,839   43.2   85   5     2013   Rob Maver   124   5,661   45.7   62   7     2014   Rob Maver   124   5,661   45.7   62   7     2016   Rob Maver   199   4,641   46.9   67   5     2017   Rob Maver   190   4,601   45.7   60   60   60     2018   Rob Maver   199   4,641   46.9   67   5     2017   Rob Maver   190   4,601   45.7   60   60   60     2018   Rob Maver   199   4,641   46.9   67   5     2017   Rob Maver   190   4,601   45.7   60   60   60     2018   Rob Maver   199   4,641   46.9   67   5     2017   Rob Maver   190   4,601   45.7   60   60   60     2018   Rob Maver   199   4,641   46.9   67   5     2016   Rob Maver   199   4,641   46.9   67   5     2017   Rob Maver   190   4,601   45.7   60   60   60     2018   Rob Maver   190   4,601   45.7   60   60   60     2019   4,601   601   601   601   601   601   601   60								
1992         Tony Martino         111         4,347         39.2         82         7           1993         Tony Martino         121         4,939         40.8         76         2           1994         Tony Martino         104         4,432         42.6         75         5           1995         Tony Martino         108         4,531         42.0         72         7           1996         Tony Martino         120         5,221         43.5         73         6           1997         Tony Martino         121         5,396         44.6         79         7           1998         Tony Martino         113         5,451         48.2*         81         9           1999         Tony Martino         138         5,952         43.1         74         7           2001         Duncan O'Mahony         122         5,169         42.4         63         2           2002         Duncan O'Mahony         122         5,169         42.4         63         2           2003         Duncan O'Mahony         126         5,732         45.5         68         5           2004         Charlie Hebert         81         3,5								
1993         Tony Martino         121         4,939         40.8         76         2           1994         Tony Martino         104         4,432         42.6         75         5           1995         Tony Martino         108         4,531         42.0         72         7           1996         Tony Martino         120         5,221         43.5         73         6           1997         Tony Martino         113         5,451         48.2*         81         9           1998         Tony Martino         138         5,952         43.1         74         7           2000         Tony Martino         138         5,952         43.1         74         7           2001         Duncan O'Mahony         122         5,169         42.4         63         2           2002         Duncan O'Mahony         122         5,169         42.4         63         2           2003         Duncan O'Mahony         122         5,169         44.4         85         5           2004         Charlie Hebert         81         3,584         44.2         89         8           2005         Burke Dales         115         5,09								
1995         Tony Martino         108         4,531         42.0         72         7           1996         Tony Martino         120         5,221         43.5         73         6           1997         Tony Martino         121         5,396         44.6         79         7           1998         Tony Martino         113         5,451         48.2*         81         9           1999         Tony Martino         138         5,952         43.1         74         7           2001         Duncan O'Mahony         122         5,169         42.4         63         2           2002         Duncan O'Mahony         126         5,732         45.5         68         5           2003         Duncan O'Mahony         152         6,290         41.4         84         5           2004         Charlie Hebert         81         3,584         44.2         89         8           2005         Burke Dales         115         5,094         44.3         86         4           2006         Burke Dales         109         4,902         45.0         74         5           2007         Burke Dales         110         5,076<								
1996         Tony Martino         120         5,221         43.5         73         6           1997         Tony Martino         121         5,396         44.6         79         7           1998         Tony Martino         113         5,451         48.2*         81         9           1999         Tony Martino         65         2,783         42.8         78         3           2000         Tony Martino         138         5,952         43.1         74         7           2001         Duncan O'Mahony         122         5,169         42.4         63         2           2003         Duncan O'Mahony         125         6,290         41.4         84         5           2004         Charlie Hebert         81         3,584         44.2         89         8           2005         Burke Dales         115         5,094         44.3         86         4           2007         Burke Dales         109         4,902         45.0         74         5           2007         Burke Dales         110         5,076         46.1         68         6           2008         Burke Dales         112         5,099								
1997 Tony Martino 121 5,396 44.6 79 7 1998 Tony Martino 113 5,451 48.2* 81 9 1999 Tony Martino 152 2,783 42.8 78 3 2000 Tony Martino 138 5,952 43.1 74 7 2001 Duncan O'Mahony 122 5,169 42.4 63 2 2002 Duncan O'Mahony 152 6,732 45.5 68 5 2003 Duncan O'Mahony 155 6,290 41.4 84 5 2004 Charlie Hebert 81 3,584 44.2 89 8 2005 Burke Dales 115 5,094 44.3 86 4 2006 Burke Dales 109 4,902 45.0 74 5 2007 Burke Dales 109 4,902 45.0 74 5 2008 Burke Dales 110 5,076 46.1 68 6 2009 Burke Dales 122* 5,609* 46.0* 71 10* 2010 Burke Dales 118 5,371 45.5* 68 5 2011 Burke Dales 111 5,243 47.2* 82 11* 2012 Rob Maver 112 4,839 43.2 85* 5 2013 Rob Maver 124 5,661 45.7 62 7 2014 Rob Maver 123 5,588 45.4 88 8 2015 Rob Maver 199 4,641 46.9 67 5			,					
1998         Tony Martino         113         5,451         48.2*         81         9           1999         Tony Martino         65         2,783         42.8         78         3           2000         Tony Martino         138         5,952         43.1         74         7           2001         Duncan O'Mahony         122         5,169         42.4         63         2           2002         Duncan O'Mahony         152         6,290         41.4         84         5           2003         Duncan O'Mahony         152         6,290         41.4         84         5           2004         Charlie Hebert         81         3,584         44.2         89         8           2005         Burke Dales         115         5,094         44.3         86         4           2006         Burke Dales         110         5,076         46.1         68         6           2007         Burke Dales         110         5,076         46.1         68         6           2009         Burke Dales         112         5,089         46.0°         71         10°           2010         Burke Dales         112         5,243<			*					
2000         Tony Martino         138         5,952         43.1         74         7           2001         Duncan O'Mahony         122         5,169         42.4         63         2           2002         Duncan O'Mahony         126         5,732         45.5         68         5           2003         Duncan O'Mahony         152         6,290         41.4         84         5           2004         Charlie Hebert         81         3,584         44.2         89         8           2005         Burke Dales         115         5,094         44.3         86         4           2006         Burke Dales         109         4,902         45.0         74         5           2007         Burke Dales         110         5,076         46.1         68         6           2009         Burke Dales         112         5,069*         46.0*         71         10*           2010         Burke Dales         111         5,243         47.2*         82         11*           2011         Burke Dales         111         5,243         47.2*         82         11*           2012         Rob Maver         112         4,8								9
2001         Duncan O'Mahony         122         5,169         42.4         63         2           2002         Duncan O'Mahony         126         5,732         45.5         68         5           2003         Duncan O'Mahony         152         6,290         41.4         84         5           2004         Charlie Hebert         81         3,584         44.2         89         8           2005         Burke Dales         115         5,094         44.3         86         4           2006         Burke Dales         109         4,902         45.0         74         5           2007         Burke Dales         110         5,076         46.1         68         6           2009         Burke Dales         110         5,076         46.0         71         10*           2010         Burke Dales         118         5,371         45.5*         68         5           2011         Burke Dales         111         5,243         47.2*         82         11*           2012         Rob Maver         112         4,839         43.2         85*         5           2013         Rob Maver         124         5,661 <th></th> <td></td> <td>,</td> <td></td> <td></td> <td></td> <td></td> <td></td>			,					
2002         Duncan O'Mahony         126         5,732         45.5         68         5           2003         Duncan O'Mahony         152         6,290         41.4         84         5           2004         Charlie Hebert         81         3,584         44.2         89         8           2005         Burke Dales         115         5,094         44.3         86         4           2006         Burke Dales         109         4,902         45.0         74         5           2007         Burke Dales         110         5,076         46.1         68         6           2009         Burke Dales         110         5,074         46.1         68         6           2010         Burke Dales         118         5,371         45.5*         68         5           2011         Burke Dales         111         5,243         47.2*         82         11*           2012         Rob Maver         112         4,839         43.2         85*         5           2013         Rob Maver         124         5,681         45.7         62         7           2014         Rob Maver         123         5,588			. ,					
2004         Charlie Hebert         81         3,584         44.2         89         8           2005         Burke Dales         115         5,094         44.3         86         4           2006         Burke Dales         109         4,902         45.0         74         5           2007         Burke Dales         72         3,218         44.7         80         4           2008         Burke Dales         110         5,076         46.1         68         6           2009         Burke Dales         122*         5,609*         46.0*         71         10*           2010         Burke Dales         111         5,243         47.2*         82         11*           2011         Burke Dales         111         5,243         47.2*         82         11*           2012         Rob Maver         112         4,839         43.2         85*         5           2013         Rob Maver         124         5,681         45.7         62         7           2014         Rob Maver         134         6,118*         45.7         83*         10*           2015         Rob Maver         199         4,641								
2005         Burke Dales         115         5,094         44.3         86         4           2006         Burke Dales         109         4,902         45.0         74         5           2007         Burke Dales         72         3,218         44.7         80         4           2008         Burke Dales         110         5,076         46.1         68         6           2009         Burke Dales         112         5,609*         46.0*         71         10*           2010         Burke Dales         111         5,243         47.2*         82         11*           2011         Burke Dales         111         5,243         47.2*         82         11*           2012         Rob Maver         112         4,839         43.2         85*         5           2013         Rob Maver         124         5,661         45.7         62         7           2014         Rob Maver         123         5,588         45.4         88         8           2015         Rob Maver         134         6,118*         45.7         83*         10*           2016         Rob Maver         99         4,641								
2006         Burke Dales         109         4,902         45.0         74         5           2007         Burke Dales         72         3,218         44.7         80         4           2008         Burke Dales         110         5,076         46.1         68         6           2009         Burke Dales         122*         5,609*         46.0*         71         10*           2010         Burke Dales         118         5,371         45.5*         68         5           2011         Burke Dales         111         5,243         47.2*         82         11*           2012         Rob Maver         112         4,839         43.2         85*         5           2013         Rob Maver         124         5,681         45.7         62         7           2014         Rob Maver         123         5,588         45.4         88         8           2015         Rob Maver         134         6,118*         45.7         83*         10*           2016         Rob Maver         99         4,641         46.9         67         5								
2008         Burke Dales         110         5,076         46.1         68         6           2009         Burke Dales         122*         5,609*         46.0*         71         10*           2010         Burke Dales         118         5,371         45.5*         68         5           2011         Burke Dales         111         5,243         47.2*         82         11*           2012         Rob Maver         112         4,839         43.2         85*         5           2013         Rob Maver         124         5,681         45.7         62         7           2014         Rob Maver         134         6,118*         45.7         83*         10*           2015         Rob Maver         99         4,641         46.9         67         5           2017         Rob Maver         124         6,001         46.9         67         5								
2009         Burke Dales         122* 5,609* 46.0* 71         10*           2010         Burke Dales         118 5,371 45.5* 68 5           2011         Burke Dales         111 5,243 47.2* 82         11*           2012         Rob Maver         112 4,839 43.2         85* 5           2013         Rob Maver         124 5,661 45.7         62 7           2014         Rob Maver         123 5,588 45.4         88 8           2015         Rob Maver         134 6,118* 45.7         83* 10*           2016         Rob Maver         99 4,641 46.9         67 5           2017         Rob Maver         112 4,900 42.7         800 42.7		2007		72	3,218	44.7		4
2010         Burke Dales         118         5,371         45.5*         68         5           2011         Burke Dales         111         5,243         47.2*         82         11*           2012         Rob Maver         112         4,839         43.2         85*         5           2013         Rob Maver         124         5,661         45.7         62         7           2014         Rob Maver         123         5,588         45.4         88         8           2015         Rob Maver         134         6,118*         45.7         83*         10*           2016         Rob Maver         99         4,641         46.9         67         5           2017         Rob Maver         112         48.90         42.7         60.4         46.9								
2011         Burke Dales         111         5,243         47.2*         82         11*           2012         Rob Maver         112         4,839         43.2         85*         5           2013         Rob Maver         124         5,661         45.7         62         7           2014         Rob Maver         123         5,588         45.4         88         8           2015         Rob Maver         134         6,118*         45.7         83*         10*           2016         Rob Maver         99         4,641         46.9         67         5           2017         Rob Maver         112         4,900         42.7         60.4         46.9								
2013         Rob Maver         124         5,661         45.7         62         7           2014         Rob Maver         123         5,588         45.4         88         8           2015         Rob Maver         134         6,118*         45.7         83*         10*           2016         Rob Maver         99         4,641         46.9         67         5           2017         Rob Maver         112         4.90         42.7         60         42.7		2011	Burke Dales	111	5,243	47.2*	82	11*
2014 Rob Maver 123 5,588 45.4 88 8 2015 Rob Maver 134 6,118* 45.7 83* 10* 2016 Rob Maver 99 4,641 46.9 67 5								
2015 Rob Maver 134 6,118* 45.7 83* 10* 2016 Rob Maver 99 4,641 46.9 67 5								
2016 Rob Mayer 99 4,641 46.9 67 5								
120   2017   ROD Maver   112 4,890 43.7 69 4								5
	120	2017	HOD Maver	112	4,890	43./	69	4

## PUNT RETURNS

PUN	I KETUKNS					
YEAR	PLAYER	NO	YDS	AVG	LG	TD
1951	David West	32	345	10.8	-	0
1952	Gerry Duguid	41	224	5.4	-	8
1953	John Henry Johnson	47	386	8.2	25	0
1954	Glen Christian	39	415	10.6	93	1
1955	Doug (Baz) Nagle	56	414	7.3	22	0
1956	Doug (Baz) Nagle	25	210	8.4	17	0
1957	Lynn Bottoms	56	330	5.9	16	0
1958	Lynn Bottoms	70	507	7.2	21	0
1959	Lynn Bottoms	79	441	5.5	17	0
1960	Clare Exelby	39	225	5.7	22	0
1961	Harvey Wylie	57	387	6.7	39	0
1962	Harvey Wylie	53	329	6.2	25	0
1963	Doug Elmore	25	227	9.0*	22	0
1964	Jesse Branch	29	306	10.5*	105	1
1965	Dick Dupuis	65	386	5.9	16	0
1966	Dick Dupuis	69	380	5.5	17	0
1967	Dick Dupuis	42	335	8.0	25	0
1968	Rudy Linterman	112*	668*	6.0	30	0
1969	Jim Silye	89*	566*	6.4	22	0
1970	Jim Silye	120**	729	6.1	22	0
1971	Al Rankin	62 71	391	6.3	19 19	0
1972	John Senst		353	5.0		-
1973 1974	John Senst	56 46	275	4.9	13 20	0
1974	Jim Silye	31	326 246	7.1 7.9	24	0
1975	Dennis Meyer Dennis Meyer	65	639	9.8	61	0
1976	Tom Forzani	50	406	8.1	35	0
1978	Kelvin Kirk	36	367	10.2	31	0
1979	Tom Forzani	55	544	9.9	59	0
1980	James Sykes	18	217	12.1	33	0
1981	Lepoleon Ingram	57	488	8.6	95	1
1982	Harry Kruger	47	306	6.5	23	0
1983	Richie Hall	50	561	11.2	74	1
1984	Mel Jenkins	41	349	8.5	43	0
1985	Richie Hall	54	442	8.2	43	0
1986	Gary Allen	61	768*	12.6	72	0
1987	Richie Hall	64	738*	11.5	54	0
1988	Shaun Faulkner	38	439	11.6	49	0
1989	David McCrary	35	348	9.9	36	0
1990	Derrick Crawford	56	796	14.2*	82	3*
1991	Pee Wee Smith	48	713	14.9*	87	2
1992	Pee Wee Smith	81	615	7.6	69	0
1993	Derrick Crawford	65	589	9.1*	70	1*
1994	Marvin Coleman	42	479	11.4	68	1
1995	Marvin Coleman	69	793	11.5	83	1
1996	Marvin Coleman	62	714	11.5	55	0
1997	Marvin Coleman	56	481	8.6	39	0
1998	Marvin Coleman	64	635	9.9	28	0
1999	Marvin Coleman	65	647	10.0	81	2
2000	Marvin Coleman	95*	946*	10.0	71	1
2001	Antonio Warren	74	764	10.3	32	0
2002	Antonio Warren	27	265	9.8	45	0
2003	Wane McGarity	52	663	12.8	70	2
2004	Nik Lewis	31	385	12.4	41	0
2005	Ken-Yon Rambo	26	329	12.7	36	0
2006	Markus Howell	35	384	11.0	57	0
2007	Markus Howell	79	746	9.4	96	1*
2008	Markus Howell	67	591	8.8	55	0
2009	Titus Ryan	42	315	7.5	31	0
2010	Deon Murphy	84	533	6.4	24	0
2011	Larry Taylor	67	538	8.0	48	0
2012	Larry Taylor	44	484	11.0	64	0
2013	Larry Taylor	82*	615*	7.5	70	0
2014	Jock Sanders	48	506	10.5	52	0
2015	Tim Brown	64	559	8.7	35	0
2016	Roy Finch	71	993	14.0	85	1
2017	Roy Finch	73	1,200*	16.4*	103*	3*

## KICKOFF RETURNS

MCA	UFF NL I UNI	42				
YEAR	PLAYER	NO	YDS	AVG	LG	TD
1951	David West	7	230	32.8	90	1
1952	Pete Thodos	32	816	25.5	104	0
1953	John Henry Johnson	20	578	28.9	105	1
1954	Eddie Macon	10	302	30.2	85	1
1955	Peter Muir	15	385	25.6	50	0
1956	Doug (Baz) Nagle	17	400	23.5	37	0
1957	Harvey Wylie	20	559	28.0	50	0
1958	Harvey Wylie	15	428	28.5	95	1
1959	Harvey Wylie	19	537	28.2	105	1
1960	Harvey Wylie	20	670*	33.5	110	1
1961	Harvey Wylie	21	622*	29.6	104	1
1962	Harvey Wylie	28	876*	31.2	102	1
1963	Jim Dillard	15	338	22.5	65	0
1964	Lovell Coleman	18	545	30.2	105	1
1965	Ted Woods	21	586	27.9	47	0
1966	Willie Ross	7	181	25.8	31	0
1967	Ben Woodson	13	268	20.6	30	0
1968	Ted Woods	15	361	24.1	53	0
1969	Rudy Linterman	19	505	26.6	35	0
1970	Leo Taylor	9	247	27.4	37	0
1971	Jesse Mims	8	215	26.9	35	0
1972	Jesse Mims	12	304	25.3	31	0
1973	Rudy Linterman	19	417	21.9	43	0
1974	Rudy Linterman	12	269	22.4	42	0
1975	Larry Cates	26	748	28.8	67	0
1976	Larry Cates	32	901	28.2	73	0
		12	299	24.9	42	0
1977	Al Burleson					-
1978	James Sykes	20	496	24.8	36	0
1979	Kelvin Kirk	10	290	29.0	95	1
1980	James Sykes	30	715	23.8	61	0
1981	James Sykes	25	594	23.8	45	0
1982	Jerry Parrish	18	403	22.4	37	0
1983	Darrell Smith	17	467	27.5	49	0
1984	Mel Jenkins	15	312	20.8	42	0
1985	Ron Hopkins	15	294	19.6	50	0
1986	Ron Hopkins	30	633	21.1	93	0
1987	Ron Hopkins	47	1,098*	23.4	48	0
1988	Ron Hopkins	18	388	21.6	49	0
1989	Ron Hopkins	37	904	24.4	100	1
1990	Ron Hopkins	50	1,287	25.7	96	1
1991	Pee Wee Smith	29	700	24.1	89	1
1992	Pee Wee Smith	41	924	22.5	51	0
					46	
1993	Brian Wiggins	24	510	21.3		0
1994	Brian Wiggins	28	640	22.9	79	0
1995	Marvin Coleman	20	443	22.2	57	0
1996	Marvin Coleman	42	1,039	24.7	51	0
1997	Marvin Coleman	52	1,297*	24.9	72	0
1998	Marvin Coleman	43	1,115	25.9	50	0
1999	Rock Preston	25	543	21.7	80	0
2000	Marvin Coleman	35	766	21.7	51	0
2001	Antonio Warren	58*	1501*	25.9*	90	0
2002	Raymonn Adams	23	777	33.8	87	0
2003	James Hundon	19	411	21.6	103	1
2004	Sulecio Sanford	31	631	20.4	36	0
2005	Ronney Jenkins	26	487	18.7	30	0
2006	J.R. Ruffin	63*	1,461*	23.2	90	1*
2007	Markus Howell	24	475	19.8	30	Ó
2007	Demetris Summers	27	657	24.3	60	0
2009	Titus Ryan	42	984	23.4	104	1
2010	Deon Murphy	40	911	22.8	50	0
2011	Larry Taylor	43	1,008	23.4	60	0
2012	Larry Taylor	44	900	20.5	42	0
2013	Larry Taylor	53	1,147	21.6	56	0
2013	Sederrik Cunningham	34	734	21.6	48	0
		26	609		34	
2015	Tim Brown			23.4		0
2016	Roy Finch	43	1,060	24.7	59	0
2017	Roy Finch	26	696	26.8	55	0

## INTERCEPTIONS

IINIL	EKLEP I IUNS					
YEAR	PLAYER	NO	YDS	AVG	LG	TD
1946	Harry Hobbs	2	12	6.0	12	0
1947	Del Wardein	2	_	-	-	-
1947	Dean Griffing	2			_	-
1948	Rod Pantages	4	55	13.8	40	1
1949	Rod Pantages	4	36	9.0	20	1
1950	Riley Matheson	5	_	_	_	_
1951 1952	Reg Clarkson Keith Bennett	2	30	15.0	_	0
1952	John Henry Johnson	5	20	4.0	_	0
1954	Eddie Macon	7	84	12.0		1
1955	Peter Muir	5	28	5.6	_	0
1956	Harvey Wylie	5	41	8.2	_	0
1957	Jack Gotta	5	60	12.0	- - -	0
1958	Rae Ross	9	127	14.1	_	0
1959	Harvey Wylie	10	96	9.6	_	0
1960	Clare Exelby	8	142	17.8	_	1
1961	Harvey Wylie	5	123	24.6	37	0
1962	Harvey Wylie	5	9	1.8	-	0
1963	Larry Robinson	9	28	3.1	15	0
1964	Jerry Keeling	4	3	8.0	2	0
1965	Jim Furlong	6	47	7.8	12	0
1966	Larry Robinson	5	115	23.0	64	1
1967	Frank Andruski	5	84	16.8	53	1
1968	Ron Stewart	5	57	11.4	22	0
1969	Larry Robinson	6	64	10.7	27	0
1970	Terry Wilson	7	66	9.4	40	0
1971	Frank Andruski	7	178	25.4	49	1
1972	Frank Andruski	6	75	12.5	45	0
1973	Frank Andruski	4	204* 101	51.0	105	1
1974	Howard Starks Vernon Roberson	5		20.2	69	1
1975 1976	Vernon Roberson Vernon Roberson	10* 3	145 51	14.5 17.0	67 29	2
1977	Al Burleson	4	24	6.0	15	0
1977	Terry Irvin	7	159	22.7	73	1
1979	Al Burleson	9	130	14.4	35	0
1980	Terry Irvin	6	67	11.2	31	0
1981	Terry Irvin	6	29	4.8	13	0
1982	Darrell Moir	6	118	19.7	51	1
1983	Darrell Moir	7	192	27.4	54	2
1984	Darrell Moir	5	172	34.4	106	1
1985	Darrell Moir	4	46	11.5	40	0
1986	Richie Hall	8	116	14.5	46	0
1987	Ron Hopkins	6	71	11.8	43	0
1988	Chris Major	10*	153	15.3	39	1
1989	Ron Hopkins	5	131	26.2	62	0
1990	David McCrary	6	62	10.3	18	1
1991	Junior Thurman	5	13	2.6	6	0
1992	Darryl Hall	5	202	40.4	88	1
1993	Karl Anthony	6	145	24.2	115	1
1994	Greg Knox	10	151	15.1	111	1
1995	Marvin Coleman	6	92	15.3	45	1
1996	Al Jordan	8*	102	12.8	53	0
1997	Eddie Davis	4	94	23.5	34	0
1998	Jack Kellogg	8	72	9.0	56	1
1999	William Hampton	8	193	24.1	80	3*
2000	Greg Frers William Fields	7	146	20.9	46 110	2
2001 2002		5	181	36.2		0
2002	Kelly Malveaux William Fields	3 2	5 56	1.7 28	4 54	0
2003		4	50	12.5	24	0
2004	Wes Lysack Trey Young	4	97	24.3	44	0
2005	Coby Rhinehart	7	27	3.9	15	0
2007	Trey Young	4	47	11.8	37	0
2008	Wes Lysack	4	101	25.3	57	1
2009	Brandon Browner	3	25	8.3	25	1
2009	Dwight Anderson	3	53	17.6	52	1
2010	Dwight Anderson	5	246*	49.2	89*	2*
2011	Keon Raymond	5	237*	47.4	117*	2
2012	Keon Raymond	5	126	25.2	100	1
2013	Chris Randle	4	65	16.3	65	1
2013	Jamar Wall	4	2	0.5	2	0
2014	Jamar Wall	6*	130	21.6	50*	1
2015	Keon Raymond	4	160	40.0	98	1
2016	Jamar Wall	4	118	29.5	60	1
2017	Ciante Evans	5	37	7.4	31	0

## CFL AWARDS

CILAVIA			
Winners Finalists No	minees	1986 Bob Poley	2012 Chris Randle
	2001 Joe Fleming	1985 Dave Kirzinger	2011 Demetrice Morley
MOST OUTSTANDING   PLAYER	2000 Joe Fleming	1984 Dave Kirzinger 1983 Dave Kirzinger	2010 Edwin Harrison 2009 Malik Jackson
2017 Alex Singleton	1999 Darryl Hall	1982 Lloyd Fairbanks	2008 Dimitri Tsoumpas
2016 Bo Levi Mitchell	1998 Alondra Johnson 1997 Marvin Coleman	1981 Lloyd Fairbanks	2007 Tearrius George
2015 Bo Levi Mitchell	1996 Marvin Coleman	1980 Lloyd Fairbanks 1979 Lloyd Fairbanks	2006 J.R. Ruffin
2014 Jon Cornish 2013 Jon Cornish	1995 Alondra Johnson	1978 Lloyd Fairbanks	2005 Sandro DeAngelis 2004 Nik Lewis
2012 Jon Cornish	1994 Will Johnson	1977 Harold Holton	2003 Joey Boese
2011 Nik Lewis	1993 Marvin Pope 1992 Darryl Hall	1976 Lloyd Fairbanks	2002 Robert Johnson
2010 Henry Burris	1991 Will Johnson	1975 Max Huber 1974 Harold Holton	2001 Antonio Warren
2009 Joffrey Reynolds 2008 Henry Burris	1990 Kent Warnock		2000 Marc Boerigter 1999 Shadwick Criss
2007 Henry Burris	1989 Doug Landry 1988 Ken Ford	MOST OUTSTANDING	1998 Ray Jacobs
2006 Joffrey Reynolds	1987 Ron Hopkins	CANADIAN 2017 Alex Singleton	1997 William Hampton
2005 Henry Burris 2004 John Grace	1986 Harold Hallman	2016 Jerome Messam	1996 Kelvin Anderson
2003 Joe Fleming	1985 Larry Hogue 1984 Lyall Woznesensky	2015 Junior Turner	1995 Anthony McClanahan 1994 Marvin Coleman
2002 Kelvin Anderson	1983 Danny Bass	2014 Jon Cornish 2013 Jon Cornish	1993 Brian Wiggins
2001 Kelvin Anderson 2000 Dave Dickenson	1982 Danny Bass	2012 Jon Cornish	1992 Bruce Covernton
1999 Allen Pitts	1981 Ed McAleney	2011 Jon Cornish	1991 Kenton Leonard 1990 Darryl Hall
1998 Kelvin Anderson	1980 Ed McAleney 1979 Ed McAleney	2010 Jon Cornish 2009 Dimitri Tsoumpas	1990 Darryl Hall 1989 Brent Matich
1997 Jeff Garcia 1996 Allen Pitts	1978 John Helton	2008 Mike Labinjo	1988 Mark McLoughlin
1996 Allen Pitts 1995 David Sapunjis	1977 Al Burleson	2007 Brett Ralph	1987 David McCrary
1994 Doug Flutie	1976 John Helton 1975 John Helton	2006 Sandro DeAngelis 2005 Sheldon Napastuk	1986 Harold Hallman 1985 Randy Ambrosie
1993 Doug Flutie	1974 John Helton	2004 Scott Coe	1984 Mel Jenkins
1992 Doug Flutie 1991 Allen Pitts	MOST OUTSTANDING	2003 Bobby Singh	1983 Bernard Quarles
1990 Derrick Crawford	LINEMAN*	2002 Duncan O'Mahony 2001 Jay McNeil	1982 Larry Barker
1989 Doug Landry	1973 John Helton	2001 Jay McNeil 2000 Greg Frers	1981 Norm Hopely 1980 Ron Paggett
1988 Emanuel Tolbert 1987 Larry Willis	1972 John Helton	1999 Mark McLoughlin	1979 Mike McTague
1987 Larry Willis 1986 Rick Johnson	1971 Wayne Harris	1998 Vince Danielsen	1978 James Sykes
1985 Larry Hogue	1970 Wayne Harris 1969 Granville Liggins	1997 Vince Danielsen 1996 Mark McLoughlin	1977 Willie Thomas
1984 Lewis Walker	1968 Wayne Harris	1995 David Sapunjis	1976 Tom Higgins 1975 Vernon Roberson
1983 Danny Bass 1982 Danny Bass	1967 Wayne Harris	1994 Greg Knox	1974 Harold Holton
1981 James Sykes	1966 Wayne Harris 1965 Wayne Harris	1993 David Sapunjis 1992 David Sapunjis	1973 Tom Forzani
1980 James Sykes	1964 Don Luzzi	1991 Matt Finlay	1972 Gary Kerr
1979 Ed McAleney 1978 James Sykes	1963 Wayne Harris	1990 Kent Warnock	MOST OUTSTANDING
1977 Willie Burden	1962 Wayne Harris 1961 Wayne Harris	1989 Eugene Belliveau 1988 Tim Petros	SPECIAL TEAMS
1976 Tom Forzani	1960 Tony Pajaczkowski	1987 Bernie Morrison	PLAYER
1975 Willie Burden 1974 John Helton	1959 Opie Bandy	1986 Bernie Morrison	2017 Roy Finch 2016 Rene Paredes
1973 Rudy Linterman	1958 Don Luzzi 1957 Dick Huffman	1985 Eugene Belliveau 1984 Lyall Woznesensky	2015 Rene Paredes
1972 Gerry Shaw	1956 Dick Huffman	1983 Bernie Morrison	2014 Rob Maver
1971 Wayne Harris 1970 Wayne Harris	*Award discontinued in 1974	1982 Doug Battershill	2013 Rene Paredes
1969 Jerry Keeling	MOST OUTSTANDING	1981 J.T. Hay 1980 Lloyd Fairbanks	2012 Rene Paredes 2011 Larry Taylor
1968 Herm Harrison	OFFENSIVE LINEMAN	1979 Tom Forzani	2010 Burke Dales
1967 Peter Liske 1966 Don Luzzi	2017 Ucambre Williams	1978 John Palazeti 1977 Tom Forzani	2009 Sandro DeAngelis
1965 Lovell Coleman	2016 Derek Dennis	1977 Tom Forzani	2008 Sandro DeAngelis 2007 Sandro DeAngelis
1964 Lovell Coleman	2015 Spencer Wilson 2014 Brett Jones	1975 Tom Forzani	2006 Sandro DeAngelis
1963 Lovell Coleman 1962 Eagle Day	2013 Stanley Bryant	1974 Rudy Linterman 1973 Rudy Linterman	2005 Sandro DeAngelis
1962 Eagle Day 1961 Earl Lunsford	2012 Dimitri Tsoumpas	1973 Rudy Linterman 1972 Gerry Shaw	2004 Nik Lewis 2003 Wane McGarity
1960 Earl Lunsford	2011 Stanley Bryant 2010 Ben Archibald	1971 Larry Robinson	2002 Duncan O'Mahony
1959 Joe Kapp	2009 Ben Archibald	1970 Dave Cranmer 1969 Larry Robinson	
1958 Don Luzzi 1957 Dick Huffman	2008 Rob Lazeo	1968 Dave Cranmer	COACH OF THE YEAR ANNIS STUKUS TROPHY
1956 Earl Lunsford	2007 Jay McNeil 2006 Jay McNeil	1967 Terry Evanshen	2016 Dave Dickenson
MOST OUTSTANDING	2005 Jay McNeil	1966 Terry Evanshen 1965 Larry Robinson	2014 John Hufnagel
DEFENSIVE PLAYER	2004 Jay McNeil	1965 Larry Robinson 1964 Larry Robinson	2008 John Hufnagel
2017 Alex Singleton	2003 Bobby Singh 2002 Jay McNeil	1963 Harvey Wylie	2005 Tom Higgins 1993 Wally Buono
2016 Charleston Hughes	2001 Jay McNeil	1962 Harvey Wylie 1961 Tony Pajaczkowski	1992 Wally Buono
2015 Deron Mayo 2014 Shawn Lemon	2000 Fred Childress	1961 Tony Pajaczkowski 1960 Tony Pajaczkowski	1978 Jack Gotta
2014 Shawn Lemon 2013 Charleston Hughes	1999 Rocco Romano 1998 Fred Childress	1959 Tony Pajaczkowski	1967 Jerry Williams
2012 Charleston Hughes	1997 Fred Childress	1958 Harry Langford 1957 Al Valdes	SPORTSMANSHIP
2011 Brandon Smith 2010 Juwan Simpson	1996 Rocco Romano	1957 Al values 1956 Harry Langford	AND DEDICATION
2009 Dwight Anderson	1995 Jamie Crysdale 1994 Rocco Romano	MOST OUTSTANDING	TOM PATE MEMORIAL AWARD
2008 Shannon James	1993 Bruce Covernton	MUST UUTSTANDING ROOKIE	2014 Randy Chevrier 2010 Wes Lysack
2007 Shannon James 2006 Brian Clark	1992 Ken Moore	2017 Marken Michel	2002 Greg Frers
2005 John Grace	1991 Lloyd Fairbanks 1990 Lloyd Fairbanks	2016 DaVaris Daniels	1997 Mark McLoughlin
2004 John Grace	1989 Dan Ferrone	2015 Tory Harrison	1995 Mark McLoughlin 1991 Stu Laird

Dan Ferrone Tom Spoletini

1987 Bob Poley

2014

2013 Brett Jones

Sederrik Cunningham

1991

Stu Laird

1978 John Helton

1988

2003 Joe Fleming 2002 Alondra Johnson

## **WEST DIVISION AWARD WINNERS**



Alex Singleton won Most Outstanding Defensive Player at the CFL Awards in 2017.

MOST	VALU	IABLE	PLA	YER
JEFF NIC	KLIN M	EMORIA	LTROP	НΥ

2016	Bo Levi Mitchell
2015	Bo Levi Mitchell
2013	Jon Cornish
2012	Jon Cornish
2010	Henry Burris
<b>2010</b> 2009	Henry Burris Joffrey Reynolds

2000 Dave Dickenson 1999 Allen Pitts 1998 Kelvin Anderson

1997 Jeff Garcia 1995 Dave Sapuniis 1994 Doug Flutie

1993 Doug Flutie 1992 Doug Flutie

1975 Willie Burden 1967 Peter Liske 1962 Eagle Day

John Henry Johnson 1953

1949 Keith Spaith 1948 Keith Spaith 1946 Bill Wusyk

#### **OUTSTANDING** CANADIAN PLAYER DR. BEATTIE MARTIN TROPHY

2016 Jerome Messam 2014 Jon Cornish

2013 Jon Cornish 2012 Jon Cornish

1998 Vince Danielsen 1995 David Sapunjis

1993 David Sapunjis 1975 Tom Forzani

1974 Rudy Linterman 1968 Dave Cranmer\*

1961 Larry Robinson\* 1958 Walt Radzick\*

1954 Lynn Bottoms\* 1950 Gordon Brown\*

\*Prior to 1974, the trophy was presented to the West Division's outstanding Canadian rookie

#### OUTSTANDING **DEFENSIVE PLAYER**

NORM FIELDGATE TROPHY 2017 Alex Singleton

2013 Charleston Hughes 2010 Juwan Simpson 2005 John Grace 2004 John Grace

2003 Joe Fleming 1998 Alondra Johnson 1991 Will Johnson 1983 Danny Bass

John Helton 1974 OUTSTANDING OFFENSIVE LĪNEMAN

DEMARCO-BECKET FOUNDATION TROPHY

2016 Derek Dennis 2014 Brett Jones 2013 Charleston Hughes 2010 Ben Archibald

2009 Ben Archibald 2001 Jav McNeil

1998 Fred Childress 1997 Fred Childress 1996 Rocco Romano

1994 Rocco Romano 1993 Bruce Covernton 1987 Bob Poley 1982 Llovd Fairbanks

1972 John Helton\* 1971 Wavne Harris\* 1966 Wavne Harris\* 1958 Don Luzzi\*

\*Prior to 1974, the trophy was presented to the West Division's outstanding lineman

#### OUTSTANDING ROOKIE JACKIE PARKER TROPHY

2017 Marken Michel 2016 **DaVaris Daniels** 

2013 Brett Jones 2004 Nik Lewis

1996 Kelvin Anderson 1993 Brian Wiggins 1992 Bruce Covernton 1986 Harold Hallman

#### LEADING RUSHER **EDDIE JAMES MEMORIAL TROPHY**

2016 Jerome Messam - 1.198 2014 Jon Cornish - 1,082 2013 Jon Cornish - 1,813 yard 2012 Jon Cornish - 1.457 2009 Joffrey Reynolds - 1,504 2008 Joffrey Reynolds - 1,310 2006 Joffrey Reynolds - 1,541 2001 Kelvin Anderson - 1,383 2000 Kelvin Anderson - 1.048 1998 Kelvin Anderson - 1,325 1997 Kelvin Anderson - 1.088 1987 Gary Allen - 857

1981 James Sykes - 1,107 1980 James Sykes - 1,263 1975 Willie Burden - 1,896 1970 Hugh McKinnis - 1.135 1964 Lovell Coleman - 1.629 1963 Lovell Coleman - 1,343

Gary Allen - 1,153

1986

1961 Earl Lunsford - 1,794 1960 Farl Lunsford - 1 343 1954 Howard Waugh - 1,043 1952 Johnny Bright - 815

#### LEADING SCORER

DAVE DRYBURGH MEMORIAL TROPHY 2013 Rene Paredes - 213 points

Rob Maver - 185 2010 2009 Sandro DeAngelis - 176 2008 Sandro DeAngelis - 217

Sandro DeAngelis - 214 2006 2005 Sandro DeAngelis - 179 2000 Mark McLoughlin - 199 1999 Mark McLoughlin - 192

1996 Mark McLoughlin - 220 1995 Mark McLoughlin - 220 1993 Mark McLoughlin - 215 1992 Mark McLoughlin - 208

Terry Evanshen - 102 1967 Larry Robinson - 95 1965 1964 Larry Robinson - 106 1952 Bob Shaw - 110

1951 Bob Shaw - 61 1949 Vern Graham - 58 1948 Paul Rowe - 35 1946 Bill Wusyk - 32

Note: Bold and red indicates CFL award winner or leader

## WEST ALL-STARS

1946 (3) Steaky Adams, G Paul Rowe, FB Bill Wusvk, FW

1947 (5) Steaky Adams, G Bill Pullar, T Paul Rowe, HB Ken Sluman, E

Bill Wusyk, FW

1948 (7) Johnny Aguirre, T Chuck Anderson, C Bert lannone, G Paul Rowe FR Keith Spaith, QB

Woody Strode, E

Dave Tomlinson, G

1949 (7) Johnny Aquirre, T Sugarfoot Anderson, F. Vern Graham, HB Riley Matheson, G Paul Rowe, FB Mel Wilson, C Woody Strode, E

1950 (1) Riley Matheson. G

1952 (3) Bill Blackburn, C Johnny Bright, RB Bob Shaw, OE

1953 (3) Gord Brown, G Anton Momsen, LB Sugarfoot Anderson, DE

1954 (5) Gene Brito, DE Fd Henke, I B Roy Jenson, G. Eddie Macon, RB Howard Waugh, RB

1955 (2) Harry Langford, G

Willie Roberts, LB 1956 (2)

Dick Huffman, DT Harry Langford, G

1957 (5) Jack Gotta, OE Jack Gotta, DE Dick Huffman, DT Dick Huffman, OT Harry Langford, G

1958 (5) Jim Furey, C Jack Gotta, DF Harry Langford, G Don Luzzi, OT Ernie Warlick, TE

1959 (3) Ernie Warlick, TE Harvey Wylie, DB Gene Filinski RR

1960 (6) Clare Exelby, DB

Earl Lunsford, RB Don Luzzi, DT Tony Pajaczkowski, G Ernie Warlick, TE Harvey Wylie, DB

1961 (5) Wayne Harris, LB Earl Lunsford, RB Don Luzzi, OT Tony Pajaczkowski, G Harvey Wylie, DB

1962 (7) Eagle Day, QB Wayne Harris, LB Earl Lunsford, RB Don Luzzi, OT Pete Manning, TE Tony Pajaczkowski, G Harvey Wylie, DB

1963 (7) Jim Dillard, RB Lovell Coleman, RB Wayne Harris, LB Don Luzzi, DT Pete Manning, TE Tony Pajaczkowski. G Harvey Wylie, DB

1964 (5) Lovell Coleman, RB Wayne Harris, LB Jerry Keeling, DB Pete Manning, TE Tony Pajaczkowski, G

1965 (8) Lovell Coleman. RB Jim Furlong, LB Wayne Harris, LB Herm Harrison, TE Pat Holmes, DT Jerry Keeling, DB Tony Pajaczkowski, G Larry Robinson, DB

1966 (4) Terry Evanshen, WR Wayne Harris, LB Jerry Keeling, DB Don Luzzi DT

1967 (9) Frank Andruski, DB Wayne Harris, LB Herm Harrison, TE Jerry Keeling, DB Roger Kramer, OT Peter Liske OR Bob Lueck, G

Terry Evanshen, WR 1968 (6) Frank Andruski, DB Terry Evanshen, WR Wavne Harris, LB Herm Harrison, TE Jerry Keeling, DB

Bob Lueck, G

Dick Suderman, DE

1969 (6)

Frank Andruski, DB Lanny Boleski, OT Terry Evanshen, WR Wayne Harris, LB Herm Harrison, TE John Helton, DF

1970 (5) Lanny Boleski, OT Wayne Harris, LB Herm Harrison, TE John Helton, DT Hugh McKinnis RR

1971 (9) Frank Andruski, DB Basil Bark, C. Wayne Harris, LB Herm Harrison, TE John Helton, DT Craig Koinzan. DE Granny Liggins, G Larry Robinson, DB Dick Suderman, DE

1972 (5) Frank Andruski, DB John Helton, DT Granny Liggins, G Larry Robinson, DB Gerry Shaw, WR

1973 (5) Frank Andruski, DB Basil Bark, C Tom Forzani, WR Roger Goree, LB John Helton, DT

1974 (5) Tom Forzani, WR Roger Goree, LB John Helton, DT Rudy Linterman, WR Howard Starks, DB

1975 (4) Willie Burden, RB Joe Forzani, I.B. John Helton, DT Vernon Roberson, DB

1976 (1) John Helton, DT

1977 (2) Willie Burden, RB Tom Forzani, WR

1978 (8) Willie Armstead, RFC Al Burleson, DB Lloyd Fairbanks, OT John Helton, DT Harold Holton, G Terry Irvin, DB Reggie Lewis, DE James Sykes, RB

1979 (6) Willie Armstead, REC Al Burleson, DB Lloyd Fairbanks, OT Terry Irvin, DB Reggie Lewis, DE Ray Odums, DB

1980 (5)

Mike Horton, G Reggie Lewis, DE Ed McAleney, DT Ray Odums, DB James Sykes, RB

1981 (2) Ray Odums, DB Merv Walker, DB

1982 (5) Willie Armstead, REC Danny Bass, LB Lloyd Fairbanks, OT Ray Odums, DB James Sykes, RB

1983 (6) Danny Bass, LB Ray Crouse, RB Richie Hall, DB Dave Kirzinger, OT Randy Trautman, DT James West I R

1984 (1) Randy Trautman, DT

1986 (8) Ray Alexander, REC Gary Allen, RB Gary Allen, ST Harold Hallman, DT J.T. Hav. K Mel Jenkins, CB Rick Johnson, QB Bob Polev, C

1987 (3) Gary Allen, RB Harold Hallman, DT Glenn Harper, P

1988 (4) Ken Ford, I B Chris Major, CB Emanuel Tolbert, SB Larry Willis, REC

1989 (2) Dan Ferrone, G Brent Matich, P

1990 (8) Leo Blanchard, G Derrick Crawford, ST Lloyd Fairbanks, OT Will Johnson, DE Brent Matich, P David McCrary, DB Greg Peterson, S Kent Warnock, DT

1991 (6) Darryl Hall, DB Alondra Johnson, LB Will Johnson, DE Brent Matich, P Allen Pitts, SB Junior Thurman, CB

1992 (9)

Matt Finlay, LB Doug Flutie, QB Darryl Hall, DB Alondra Johnson, LB Will Johnson DE Mark McLoughlin, K Allen Pitts, SB Rocco Romano, G Junior Thurman, CB

1993 (8) Karl Anthony, CB

Bruce Covernton, OT Harald Hasselbach, DT Doug Flutie, QB Will Johnson, DE Marvin Pope, LB Rocco Romano, G David Sapunjis, SB

1994 (9) Bruce Covernton, OT Doug Flutie, QB Will Johnson, DE Greg Knox, S Stu Laird, DT Tony Martino, P Mark McLoughlin, K Allen Pitts, SB Rocco Romano, G

1995 (8 Jeff Garcia, QB Alondra Johnson, LB Marvin Coleman, CB Will Johnson, DE Mark McLoughlin, K Allen Pitts, SB Rocco Romano, G David Sapunjis, SB

1996 (11) Fred Childress, OT Marvin Coleman, CB Marvin Coleman, ST Jeff Garcia, QB Rodney Harding, DT Al Jordan, CB Tony Martino, P Mark McLoughlin, K Rocco Romano, G Allen Pitts, SB Terry Vaughn, REC

1997 (9) Kelvin Anderson, RB Fred Childress, G Marvin Coleman, CB Vince Danielsen, SB Jeff Garcia, QB Alondra Johnson I B Tony Martino, P Mark McLoughlin, K Terry Vaughn, REC

1998 (13) Kelvin Anderson, RB Fred Childress, G Vince Danielsen, SB Jeff Garcia, QB Alondra Johnson, LB Tony Martino, P Allen Pitts, SB Marvin Coleman, CB Marvin Coleman, ST Jack Kellogg, DB Darryl Hall, LB Jamie Crysdale, C

Terry Vaughn, REC

1999 (8)

William Hampton, CB Greg Frers, S Jack Kellogg, DB Allen Pitts, SB Travis Moore, REC Rocco Romano, T Kelvin Anderson, RB Mark McLoughlin, K

2000 (12)

Marvin Coleman, CB Greg Frers, S Eddie Davis, DB Alondra Johnson, LB Shont'e Peoples, DE Joe Fleming, DT Marvin Coleman, ST Fred Childress, G Dave Dickenson. QB Travis Moore, REC Kelvin Anderson, RB Tony Martino, P

2001 (8) Kelvin Anderson, RB Marc Boerigter, SB Travis Moore, REC Jay McNeil, G Fred Childress, T Joe Fleming, DT Grea Frers. S Antonio Warren, ST

2002 (2) Jay McNeil. G Duncan O'Mahony, P

2003 (3) Joe Fleming, OT

Wane McGarity, ST Darnell McDonald, REC 2004 (4.

Joey Boese, DB Seth Dittman, OT John Grace, LB Jay McNeil, G

2005 (8) Henry Burris, QB Joffrey Reynolds, RB Jay McNeil, G Jeff Pilon, OT Sheldon Napastuk, DT John Grace, LB George White, LB Sandro DeAngelis, K

2006 (7) Brian Clark, LB Burke Dales, P Sandro DeAngelis, K. Nik Lewis, REC Jay McNeil, G Joffrey Reynolds, RB Coby Rhinehart, CB

2008 (6) Henry Burris, QB Ken-Yon Rambo REC Joffrey Reynolds, RB Rob Lazeo, C Brandon Browner, CB Sandro DeAngelis, K

## **WEST ALL-STARS**

#### 2009 (8) Jeremaine Copeland,

Joffrey Reynolds, RB Ben Archibald, OT Dimitri Tsoumpas, G Dwight Anderson, CB Brandon Browner, CB Burke Dales, P Sandro DeAngelis, K

### 2010 (13)

Henry Burris, QB Joffrey Reynolds, RB Romby Bryant, REC Nik Lewis, REC Ben Archibald, OT Dimitri Tsoumpas, G DeVone Claybrooks, DT Tom Johnson, DT Charleston Hughes, DE Juwan Simpson, LB Dwight Anderson, CB Brandon Browner, CB Burke Dales, P

#### 2011 (6) Jon Cornish, RB

Nik Lewis, REC Dimitri Tsoumpas, G Keon Raymond, HB Burke Dales, P Larry Taylor, KR

## 2012 (8)

Jon Cornish, RB Nik Lewis, REC Dimitri Tsoumpas, G Charleston Hughes, DE Juwan Simpson, LB Keon Raymond, CB Rene Paredes, K Rob Maver, P

### 2013 (10)

Stanley Bryant, OT Jon Cornish, RB Jon Gott, G Charleston Hughes, DE Brett Jones, C Rob Mayer, P Marquay McDaniel, REC Rene Paredes, K Juwan Simpson, LB Larry Taylor, ST

### 2014 (7)

Fred Bennett, DB Stanley Bryant, OT Jon Cornish, RB Brett Jones C. Rob Maver, P Brandon Smith, HB Jamar Wall, HB

#### 2015 (8)

Joshua Bell. S Charleston Hughes, DE Pierre Lavertu, C Jerome Messam, RB Bo Levi Mitchell, QB Rene Paredes K Eric Rogers, REC Spencer Wilson, OG

#### 2016 (9)

Tommie Campbell, CB Derek Dennis, OT Ciante Evans CR Charleston Hughes, DE Micah Johnson, DT Jerome Messam, RB Bo Levi Mitchell, QB Jamar Wall, DB Spencer Wilson, OG

### 2017 (7)

Ciante Evans, CB Roy Finch, ST Charleston Hughes, DE Micah Johnson, DT Rene Paredes, K Alex Singleton, LB Ucambre Williams, C

## CFL ALL-STARS

## 1962 (5)

Earl Lunsford, RB Eagle Day, QB Don Luzzi, T Wayne Harris, LB Harvey Wylie, DB

#### 1963 (5)

Lovell Coleman, RB Tony Pajaczkowski, G Pete Manning, E Don Luzzi, T Harvey Wylie, DB

## 1964 (4)

Jerry Keeling, HB Lovell Coleman, RR Tony Pajaczkowski, G Wavne Harris, LB

## 1965 (5)

Lovell Coleman, RB Tony Pajaczkowski, G Wayne Harris, LB Jerry Keeling, DB Pat Holmes, T

## 1966 (2)

Don Luzzi T

### Wayne Harris, LB 1967 (5)

Terry Evanshen, WR Peter Liske, QB Wavne Harris, MLB Jerry Keeling, DB Frank Andruski, DB

## 1968 (3)

Wavne Harris, LB Herm Harrison, TE Frank Andruski, DB

## 1969 (1)

Herm Harrison, TE

## 1970 (3)

Wayne Harris, LB Herm Harrison, TE Hugh McKinnis, RB

## 1971 (5)

John Helton, DT Craig Koinzan, DE Granny Liggins, G Frank Andruski, DB Wavne Harris, LB

#### 1972 (1) John Helton, DT

1973 (1)

## John Helton, DT

#### 1974 (2) John Helton, DT

Roger Goree, LB

#### 1975 (3) John Helton, DT Willie Burden, RB

Vernon Roberson, DB 1976 (1)

## John Helton, DT

1977 (1) Tom Forzani, WR

## 1978 (4)

John Helton, DT James Sykes, RB Harold Holton, OG Reggie Lewis, DE

## 1979 (4)

Willie Armstead, SB Al Burleson, DB Lloyd Fairbanks, OT Reggie Lewis, DE

#### 1980 (3) James Sykes, RB Reggie Lewis, DE

Ray Odums, CB 1981 (1)

## Ray Odums, CB

1982 (3) Ray Odums, CB Danny Bass, LB Lloyd Fairbanks, OT

## 1983 (2)

Danny Bass, LB Richie Hall, DB

## 1986 (5)

Rick Johnson, QB Gary Allen, RB Gary Allen, ST Bob Poley, C Harold Hallman, DT

#### 1987 (1) Emanuel Tolbert, SB

1988 (1)

## Emanuel Tolbert, SB

1990 (2) Kent Warnock, DT Grea Peterson, S

## 1991 (4)

Will Johnson, DE Darryl Hall, DB Junior Thurman, CB Allen Pitts, SB

## 1992 (6)

Doug Flutie, QB Allen Pitts, SB Rocco Romano, OG Will Johnson, DE Junior Thurman, CB Darryl Hall, DB

## 1993 (6)

Doug Flutie, QB David Sapunjis, SB Bruce Covernton, OT Harold Hasselbach, DT Will Johnson, DE Karl Anthony, CB

## 1994 (6)

Doug Flutie, QB Allen Pitts, SB Rocco Romano, OG Mark McLoughlin, K Will Johnson DF Grea Knox, S

## 1995 (5)

Allen Pitts, SB David Sapunjis, SB Rocco Romano, OT Will Johnson, DE Alondra Johnson, LB

## 1996 (5

Al Jordan, CB Marvin Coleman, CB Fred Childress, OT Rocco Romano, OG Mark McLoughlin, K

## 1997 (2)

Marvin Coleman, CB Fred Childress, OG

## 1998 (7)

Alondra Johnson J.R. Fred Childress, OG Allen Pitts, SB Jeff Garcia, QB Terry Vaughn, WR Kelvin Anderson, RB Tony Martino, P

## 1999 (6)

William Hampton, CB Rocco Romano, T Travis Moore, WR Allen Pitts, SB Kelvin Anderson, RB Mark McLoughlin, K

## 2000 (8)

Dave Dickenson, QB Travis Moore, WR Shont'e Peoples, DE Joe Fleming, DT Marvin Coleman, CB Eddie Davis, DB Greg Frers, S Alondra Johnson, LB

## 2001 (4)

Kelvin Anderson, RB Jay McNeil, G Travis Moore, WR Joe Fleming, DT

## *2002 (1)*

Jay McNeil, G 2003 (1)

#### Joe Fleming, DT 2004 (1)

John Grace, LB

## 2005 (3)

Joffrey Reynolds, RB John Grace, LB Sandro DeAngelis, K

## 2006 (5)

Brian Clark, LB Sandro DeAngelis, K Jav McNeil G Joffrey Reynolds, RB Coby Rhinehart, CB

## 2008 (4)

Ken-Yon Rambo, REC Joffrey Reynolds, RB Brandon Browner, CB Sandro DeAngelis, K

## 2009 (4)

Jeremaine Copeland, REC Joffrey Reynolds, RB Ben Archibald, OT Brandon Browner, CB

## *2010 (8)*

Henry Burris, QB Nik Lewis RFC Ben Archibald, OT Dimitri Tsoumpas, G Juwan Simpson, LB Dwight Anderson, CB Brandon Browner, CB Burke Dales, P

### 2011 (3) Nik Lewis, REC

Dimitri Tsoumpas, G Burke Dales, P

## 2012 (6)

Jon Cornish, RB Nik Lewis, REC Dimitri Tsoumpas, G Charleston Hughes, DE Rene Paredes, K Roh Mayer P

## 2013 (7)

Stanley Bryant, OT Jon Cornish, RB Charleston Hughes, DE Rob Maver, P Marguay McDaniel, REC Rene Paredes, K Larry Taylor, ST

## 2014 (5)

Stanley Bryant, OT Jon Cornish, RB Brett Jones, C Brandon Smith, HB Jamar Wall, HB

## 2015 (3)

Rene Paredes, K Eric Rogers, REC Spencer Wilson, OL

## 2016 (9)

Tommie Campbell, CB Derek Dennis, OT Ciante Evans, CB Charleston Hughes, DE Micah Johnson, DT Jerome Messam, RB Bo Levi Mitchell. QB Jamar Wall, DB Spencer Wilson, OG

## 2017 (6)

Ciante Evans, CB Roy Finch, ST Charleston Hughes, DE Micah Johnson, DT Rene Paredes, K Alex Singleton, LB

## **WEST DIVISION SEMIFINAL HISTORY**

The Stampeders have played in the West semifinal 32 times, compiling a record of 18 wins and 14 losses. Here is a complete rundown of Calgary's semifinal history:

1945	Oct. 27	at Reg.	3-1	W	1964	Nov. 7	at Ssk.	34-25	L
	Nov. 3	vs Reg.	12-0	W		Nov. 9 vs	s Ssk.	51-6	W
	Calgary wir	is two-game	total point	15-1	Ca	lgary wins	two-game tota	al point 76	-40
1952	Oct. 22	vs Edm.	31-12	W	1968	Nov. 10	vs Edm.	29-13	W
	Oct. 25	at Edm.	30-7	L	1969	Nov. 8	at BC	35-21	W
Edm	nonton wins	two-game to	otal point 42	2-38	1970	Nov. 8	at Edm.	16-9	W
1957	Nov. 9	at Wpg.	13-13	T	1978	Nov. 12	vs Wpg.	38-4	W
	Nov. 11	vs Wpg.	15-3	L	1370	NOV. 12	vs wpg.	30-4	
Wii	nnipeg wins	two-game to	otal point 28	8-16	1979	Nov. 10	vs BC	37-2	W
1960	Nov. 2	at Edm.	30-7	L	1980	Nov. 9	at Wpg.	32-14	L
	Nov. 5 vs	s Edm.	40-21	L	1982	Nov. 14	at Wpg.	24-3	L
Edm	nonton wins	two-game to	otal point 70	)-28	1986	Nov. 16	at Edm.	27-18	L
1961	Nov. 11	vs Edm.	10-8	W	1987	Nov. 15	at Edm.	30-16	L
	Nov. 13	at Edm.	18-17	L	1989	Nov. 12	vs Ssk.	33-26	1
C	algary wins	two-game to	otal point 27	7-26					
1962	Nov. 10	vs Ssk.	25-0	W	1991	Nov. 10	vs BC	43-41	W
	Nov. 12	at Ssk.	18-7	W	1993	Nov. 14	vs BC	17-9	W
	Calgary win	s two-game	total point	43-7	1994	Nov. 13	vs Ssk.	36-3	W
1963	Nov. 9	vs Ssk.	35-9	W	1995*	Nov. 4	vs Ham.	30-13	W
	Nov. 11 a	at Ssk.	39-12	L	1997	Nov. 2	vs Ssk.	33-30	L
	Sask. wins	two-game to	otal point 48	8-47				00	

1999	Nov. 14 vs Edm.	30-17	W					
2001	Nov. 11 vs BC	28-19	W					
2005	Nov. 13 vs Edm.	33-26	l					
2006	Nov. 5 vs Ssk.	30-21	Į					
2007	Nov. 11 at Ssk.	26-24	Į					
2009	Nov. 15 vs Edm.	24-21	W					
2011	Nov. 13 at Edm.	33-19	Į					
2012	Nov. 11 vs Ssk.	36-30	W					
2015	Nov. 15 vs BC	35-9	W					
*Stampeders played in North Division								
SEMIEINAI DECODO-								

Edmonton	5-6
Regina/Saskatchewan	5-5
BC	6-0
Winnipeg	1-3
Hamilton	1-0

## **WEST DIVISION FINAL HISTORY**

The Stampeders have played in the West Division final 36 times, compiling a record of 16 wins and 20 losses. Through the 1990s and into the 2000s, the Stamps had a streak during which they reached the division final 11 times in 12 years (including 1995 when they played in the North Division). Here's a complete rundown of Calgary's West final history:

1945	Nov. 10	at Winnipeg	5-9	L
1946	Oct. 26	vs Winnipeg	21-18	W
	Nov. 2	at Winnipeg	0-12	L
Win	nipeg wins	two-game tot	al point 3	30-21
1947	Nov. 1	at Winnipeg	4-16	L
	Nov. 11	vs Winnipeg	15-3	W
	Nov. 15	at Winnipeg	3-10	L
	Wini	nipeg wins bes	t-of-thre	e 2-1
1948	Nov. 6	at Regina	4-4	Т
	Nov. 11	vs Regina	17-6	W
Ca	algary wins	two-game tot	al point 2	21-10
1949	Nov. 5	at Regina	18-12	W
	Nov. 11	vs Regina	9-4	L
Ca	lgary wins	two-game tot	al point 2	22-21
1961	Nov. 18	vs Winnipeg	14-1	L
	Nov. 22	at Winnipeg	43-14	L
	Winr	nipeg wins bes	t-of-thre	e 2-0
1962	Nov. 17	vs Winnipeg	20-14	W
	Nov. 21	at Winnipeg	19-11	L
	Nov. 24	at Winnipeg	12-7	L
	Wini	nipeg wins bes	t-of-thre	e 2-1
1964	Nov. 14	vs BC	24-10	L
	Nov. 18	at BC	14-10	W
	Nov. 22	at BC	33-14	L
		BC wins bes	t-of-thre	e 2-1

1965	Nov. 13	vs Winnipeg	27-9	W
	Nov. 17	at Winnipeg	15-11	L
	Nov. 20	vs Winnipeg	19-12	L
	Winr	nipeg wins bes	t-of-thre	e 2-1
1967	Nov. 18	vs Ssk.	15-11	W
	Nov. 22	at Ssk.	11-9	L
	Nov. 26	vs Ssk.	17-13	L
	Saskatch	ewan wins bes	t-of-thre	e 2-1
1968	Nov. 16	at Ssk.	32-0	W
	Nov. 20	vs Ssk.	25-12 (	OT)W
	Cal	gary wins bes	t-of-thre	e 2-0
1969	Nov. 15	at Ssk.	17-11	L
	Nov. 19	vs Ssk.	36-13	L
	Saskatche	wan wins bes	t-of-thre	e 2-0
1970	Nov. 14	at Ssk.	28-11	W
	Nov. 18	vs Ssk.	11-3	L
	Nov. 22	at Ssk.	15-14	W
	Ca	lgary wins bes	t-of-thre	ee 2-1
1971	Nov. 13	vs Ssk.	30-21	W
	Nov. 17	at Ssk.	23-21	W
	Cal	gary wins bes	t-of-thre	e 2-0
1978	Nov. 18	at Edmonton	26-13	L
1979	Nov. 18	at Edmonton	19-7	L
1990	Nov. 18	vs Edmonton	43-23	L
1991	Nov. 17	at Edmonton	38-36	W
1992	Nov. 22	vs Edmonton	23-22	W

1993	Nov. 21	vs Edmonton	29-15	L		
1994	Nov. 20	vs BC	37-36	L		
1995*	Nov. 12	vs Edmonton	37-4	W		
1996	Nov. 17	vs Edmonton	15-12	L		
1998	Nov. 15	vs Edmonton	33-10	W		
1999	Nov. 21	at BC	26-24	W		
2000	Nov. 19	vs BC	37-23	L		
2001	Nov. 18	at Edmonton	34-16	W		
2008	Nov. 15	vs BC	22-18	W		
2009	Nov. 22	at Ssk.	27-17	L		
2010	Nov. 21	vs Ssk.	20-16	L		
2012	Nov. 18	at BC	34-29	W		
2013	Nov. 17	vs Ssk.	35-13	L		
2014	Nov. 23	vs Edmonton	43-18	W		
2015	Nov. 22	at Edmonton	45-31	L		
2016	Nov. 20	vs BC	42-15	W		
2017	Nov. 19	vs Edmonton	32-28	W		
	*St	ampeders played	in North	Division		
EINAI DECODO-						

#### FINAL RECORD:

Edmonton	7-6
Regina/Saskatchewan	5-5
BC	4-3
Winnipeg	0-6

## GREY CUP HISTORY

The Calgary Stampeders have made it to the Grey Cup 16 times in their history and have seven championships to their credit.

The Stamps won their first championship in just their fourth year of existence, claiming the 1948 title. They returned to the Grey Cup in 1949 but this time lost the match

to Montreal

That would mark the end of the Stamps' participation in the big game until nearly two full decades later in 1968.
Calgary lost the '68 contest but the appearance started a run in which the Red and White advanced to the Grey Cup three times in four

seasons, culminating with a victory in 1971.

Then came another drought, this one lasting exactly 20 years before Calgary reached the Grey Cup in 1991. While the Stamps lost the 1991 Grey Cup game to Toronto, the contest nevertheless marked the dawn of an era of Stampeders excellence. The Red and White reached the Grey Cup game six

times in 11 years and won

three titles.

After a relatively short lull of six seasons, the Stamps returned to the pinnacle in 2008 and won again in 2014.

YEAR	DATE/OPPONENT	LOCATION	SCORE	RESULT
1948	Nov. 27 vs Ottawa	Toronto	12-7	w
1949	Nov. 26 vs Montreal	Toronto	28-15	L
1968	Nov. 30 vs Ottawa	Toronto	24-21	L
1970	Nov. 28 vs Montreal	Toronto	23-10	L
1971	Nov. 28 vs Toronto	Vancouver	14-11	W
1991	Nov. 24 vs Toronto	Winnipeg	36-21	L
1992	Nov. 29 vs Winnipeg	Toronto	24-10	W
1995	Nov. 19 vs Baltimore	Regina	37-20	L
1998	Nov. 22 vs Hamilton	Winnipeg	26-24	W
1999	Nov. 28 vs Hamilton	Vancouver	32-21	L
2001	Nov. 25 vs Winnipeg	Montreal	27-19	W
2008	Nov. 23 vs Montreal	Montreal	22-14	W
2012	Nov. 25 vs Toronto	Toronto	35-22	L
2014	Nov. 30 vs Hamilton	Vancouver	20-16	W
2016	Nov. 27 vs Ottawa	Toronto	39-33 (OT)	L
2017	Nov. 26 vs Toronto	Ottawa	24-27	L

#### HERE'S A CLOSER LOOK AT THE STAMPS' SEVEN GREY CUP CHAMPIONSHIPS:

1948 STAMPEDERS 12 OTTAWA ROUGH RIDERS 7

#### 36™ GREY CUP AT VARSITY STADIUM IN TORONTO

The Stamps capped a 12-0 regular-season record with this win. It remains the only perfect season in CFL history.

#### SCORING SUMMARY

FIRST QUARTER

OTT — Tony Golab single

#### **SECOND QUARTER**

CGY — Norm Hill TD pass from Keith Spaith (Fred Wilmot convert)

#### THIRD QUARTE

OTT — Bob Paffrath TD run (Eric Chipper convert)

#### **FOURTH QUARTER**

CGY — Pete Thodos TD run (Wilmot convert)

## 1971

STAMPEDERS ARGONAUTS 14

#### 59™ GREY CUP AT EMPIRE STADIUM IN VANCOUVER

Turnovers and defence were the order of the day as Calgary avenged its loss the previous season. Of course, Leon McQuay's fumble lives on in infamy.

#### **SCORING SUMMARY**

#### FIRST QUARTER

CGY — Herm Harrison 14-yard TD pass from Jerry Keeling (Larry Robinson convert)

#### **SECOND QUARTER**

TOR - Ivan MacMillan 11-yard FG

CGY — Jesse Mims 6-yard TD run (Robinson convert)

#### THIRD QUARTER

TOR — Roger Scales 33-yard fumble-return TD (lateral from Joe Vijuk) (MacMillan convert)

TOR - MacMillan single on missed 27-yard FG

#### **FOURTH QUARTER**

No scoring

#### STAMPEDERS **BLUE BOMBERS** 10

#### 80<sup>™</sup> GREY CUP AT EXHIBITION STADIUM IN TORONTO

Doug Flutie passed for 480 yards and a pair of touchdowns while the Stamps received a stellar defensive effort in a convincing win.

#### SCORING SUMMARY

#### FIRST QUARTER

CGY - Mark McLoughlin 37-yard FG

CGY - McLoughlin single on 50-yard missed FG

CGY — Dave Sapunjis 35-yard TD catch from Doug Flutie (McLoughlin convert)

#### SECOND QUARTER

CGY - McLoughlin 17-vard FG

CGY - McLoughlin 17-yard FG

#### THIRD QUARTER

No scoring

#### **FOURTH QUARTER**

CGY — Allen Pitts 15-yard TD pass from Flutie (McLoughlin convert)

WPG - Troy Westwood 46-yard FG

WPG — Gerald Alphin 27-yard TD pass from Danny McManus (Westwood convert)

**STAMPEDERS** TIGER-CATS

26 24

27

19

#### 86<sup>™</sup> GREY CUP AT WINNIPEG STADIUM IN WINNIPEG

Mark McLoughlin nailed a 35-yard field goal at the buzzer for the win and quarterback Jeff Garcia played his final CFL game before finding fame in the National Football League.

#### SCORING SUMMARY

#### **FIRST QUARTER**

CGY - Mark McLoughlin single on 48-yard missed FG

HAM — Paul Osbaldiston 24-yard FG

CGY — McLoughlin 34-yard FG

**SECOND QUARTER** CGY - Kelvin Anderson 3-yard TD run

HAM — Osbaldiston 20-yard FG

**HAM** — Ronald Williams 35-yard TD pass from Danny McManus

(Osbaldiston convert)

HAM — Osbaldiston 40-vard FG

#### THIRD QUARTER

HAM - Osbaldiston single on 32-yard missed FG

**HAM** — Osbaldiston 66- yard punt single

CGY — Jeff Garcia 1-yard TD run (McLoughlin convert)

#### **FOURTH QUARTER**

CGY — McLoughlin 22-yard FG

CGY - McLoughlin 32-yard FG

HAM — Williams 1-yard TD run

CGY - McLoughlin 35-yard FG

#### **STAMPEDERS BLUE BOMBERS**

#### 89<sup>™</sup> GREY CUP AT OLYMPIC STADIUM IN MONTREAL

Coming off an 8-10 regular-season record, the Stamps were colossal underdogs against the 14-4 Blue Bombers. It didn't matter, as offence, defence and special teams contributed to the win

#### SCORING SUMMARY

#### **FIRST QUARTER**

WPG - Troy Westwood 29-yard FG

WPG - Westwood single on missed 49-yard FG

#### SECOND QUARTER

CGY - Mark McLoughlin 37-yard FG

CGY — Marc Boerigter 68-yard TD pass from Marcus Crandell (McLoughlin convert)

**CGY** — Travis Moore 9-yard TD pass from Crandell (McLoughlin convert)

WPG — Arland Bruce III 23-vard TD pass from Khari Jones (Westwood convert)

WPG — Westwood single on missed 54-yard FG

#### **FOURTH QUARTER**

CGY — Willie Fells 11-yard TD return on blocked punt (McLoughlin convert)

WPG — Milt Stegall 23-yard TD pass from Jones (Westwood convert)

CGY - McLoughlin 24-yard FG

## STAMPEDERS **ALOUETTES**

#### 96™ GREY CUP AT OLYMPIC STADIUM IN MONTREAL

After starting the season 5-4, the Stamps won 10 of their last 11 games, including their last six contests. The sixth consecutive triumph was in the Grey Cup against the host Alouettes. It also was the third win over Montreal on the season.

#### SCORING SUMMARY

#### **FIRST QUARTER**

MTL - Damon Duval 14-yard FG

#### SECOND QUARTER

CGY — Sandro DeAngelis 44-yard FG

MTL - Avon Cobourne 16-yard TD run (Duval covert)

MTL - Duval 19-yard FG

CGY — Brett Ralph 20-yard TD pass from Henry Burris (DeAngelis convert)

#### THIRD QUARTER

CGY — DeAngelis 12-yard FG

MTL — Duval 63-yard punt single

CGY — DeAngelis 21-yard FG

### **FOURTH QUARTER**

CGY — DeAngelis 30-yard FG

CGY — DeAngelis 50-yard FG

#### STAMPEDERS TIGER-CATS

20 16

#### 102<sup>ND</sup> GREY CUP AT BC PLACE IN VANCOUVER

The offence staked the Stamps to a 17-0 and the defence made several critical stops in the fourth quarter to hold the Tiger-Cats to field goals as Calgary won its seventh Grey Cup championship in franchise history.

#### SCORING SUMMARY

#### **FIRST QUARTER**

CGY — Tate 1-yard TD run (Paredes convert)

#### SECOND QUARTER

CGY — Tate 1-yard TD run (Paredes convert)

CGY -- Paredes 11-yard FG

HAM — Banks 45-yard TD pass from Collaros (Medlock convert)

#### THIRD QUARTER

CGY - Paredes 20-yard FG

#### **FOURTH QUARTER**

HAM - Medlock 25-yard FG

HAM - Medlock 12-yard FG

HAM — Medlock 37-yard FG

## GREY CUP AWARDS

The following Stamps players have won individual awards at the Grey Cup


## MOST VALUABLE PLAYER

2014 2008 Henry Burris 2001 Marcus Crandell Jeff Garcia 1998 1992 Doug Flutie Wayne Harris

## MOST OUTSTANDING ANADIAN

2008	Sandro DeAngelis
2001	Aldi Henry
1998	Vince Danielsen
1995	David Sapunjis
1992	David Sapunjis
1991	David Sapunjis
1971	Dick Suderman

# STAMPEDERS WALL OF FAME



Instituted in 1985, the Wall of Fame recognizes the great players and important off-field contributors in Stampeders history. The inaugural class of players to have their names and jersey

numbers immortalized at McMahon Stadium were Paul Rowe, Wayne (Thumper) Harris and John Helton. Since then, 29 more players and 11 builders have been honoured.

#### **PLAYERS**

	II LI 12		
YEAR	NO.	NAME	YEARS
1985	50	Paul Rowe	1945-50
	55	Wayne Harris	1961-72
	77	John Helton	1969-78
1986	62	Don Luzzi	1958-69
	15	Larry Robinson	1961-74
1988	76	Herm Harrison	1964-72
	21	Harvey Wylie	1956-64
1990	10	Jerry Keeling	1961-72
	00	Sugarfoot Anderson	1949-54
1992	10	Willie Burden	1974-81
	53	Harry Langford	1950-58
1994	22	Tom Forzani	1973-83
	27	Earl Lunsford	1956, 1959-63
1996	56	Tony Pajaczkowski	1955-65
	66	Lloyd Fairbanks	1975-82, 1989-91
1999	22	Lovell Coleman	1960-67
	66	George Hansen	1959-66
2002	14	Peter Liske	1966-68, 1973-74
	48	Keith Spaith	1948-54
2004	18	Allen Pitts	1990-2000
2006	25	Dave Sapunjis	1990-96
	2	J.T. Hay	1979-88
2008	20	Doug Flutie	1992-95
	24	Frank Andruski	1966-73
	59	Rocco Romano	1987, 1992-2000
2010	51	Alondra Johnson	1991-2003
	81	Will Johnson	1989-96
	72	Bernie Morrison	1978-88
2012	32	Kelvin Anderson	1996-2002
	7	Jeff Garcia	1994-98
	17	Rudy Linterman	1968-77
	72	Gerry Shaw	1965-74
2014	11	James Sykes	1978-83
	57, 64	Ron Allbright	1956-67
	67	Jamie Crysdale	1993-2005
	75	Stu Laird	1984-96

### **BUILDERS**

YEAR	NAME
2001	Tony Anselmo
	Tom Brook
	Roy Jennings
	George McMahon
	Frank McMahon
2004	Rogers Lehew
	Stan Schwartz
2006	Dr. Vince Murphy
2010	Jim Finks
2012	Normie Kwong
	Sig Gutsche
2014	Pat Clayton
	George Hopkins
	•

# STAMPEDERS IN THE HALL OF FAME



Stan Schwartz (Builder) was inducted into the Canadian Football Hall of Fame in 2017.

NAME	CATEGORY	YEAR	NAME	CATEGORY	YEAR
		_			
Kelvin Anderson	Player	2017	Dick Huffman	Player	1987
A.G. (Tony) Anselmo	Builder	2009	Les Lear	Player	1969
Danny Bass	Player	2000	Alondra Johnson	Player	2009
Johnny Bright	Player	1970	Joe Kapp	Player	1984
T.L. (Tom) Brook	Builder	1975	Jerry Keeling	Player	1989
Wally Buono	Builder	2014	Normie Kwong	Player	1969
Willie Burden	Player	2001	Les Lear	Player	1969
Jerry (Soupy) Campbell	Player	1996	Earl Lunsford	Player	1983
Royal Copeland	Player	1988	Don Luzzi	Player	1985
Eddie Davis	Player	2015	Ray Nettles	Player	2005
Dave Dickenson	Player	2015	Bob O'Billovich	Builder	2015
Terry Evanshen	Player	1984	Tony Pajaczkowski	Player	1988
Dan Ferrone	Player	2013	Rudy Phillips	Player	2009
Gregory B. Fulton	Builder	1995	Allen Pitts	Player	2006
Doug Flutie	Player	2008	Larry Robinson	Player	1998
Miles Gorrell	Player	2013	Rocco Romano	Player	2007
Dean Griffing	Player	1965	Paul Rowe	Player	1964
Fritz Hanson	Player	1963	Stan Schwartz	Builder	2017
Rodney Harding	Player	2016	Tom Scott	Player	1998
Wayne Harris	Player	1976	James West	Player	2016
Herm Harrison	Player	1993	Harvey Wylie	Player	1980
John Helton	Player	1986			

## PRESIDENTS' RING



The Presidents' Ring is presented annually to the Calgary Stampeders player deemed by his teammates to have best combined excellence on the football field with leadership, inspiration and motivational skills.

Joshua Bell was the 2017 winner of this award. In what would prove to be his final season as an active player, Bell served as one of Calgary's team captains. He started 15 games at safety and had 31 tackles including a tackle for loss. He also had one sack, one interception, two knockdowns, one forced fumble and three OB pressures.

In addition to his play on the field, Bell often delivered emotional pre-game speeches to the players in the locker room and he started the practice – eventually picked up by other members of the defence – of painting his face in team colours for games.

The Presidents' Ring was established in 1967 by team president George McMahon and general manager Rogers Lehew.

#### AWARD RECIPIENTS

1967 – Wayne Harris 1968 – Herm Harrison 1969 – Jerry Keeling 1970 – Wayne Harris 1971 – Jerry Keeling 1972 – Larry Robinson 1973 – Rudy Linterman 1974 – John Helton 1975 – Willie Burden 1976 – Tom Forzani 1977 – Willie Burden 1978 – James Sykes 1979 – Ed McAleney

1980 – James Sykes 1981 – Lloyd Fairbanks 1982 – Ed McAleney 1983 – Danny Bass 1984 – Lyall Woznesensky 1985 – Bernie Morrison

1986 – Bob Poley 1987 – Bernie Morrison 1988 – Stu Laird 1989 – Danny Barrett

1990 – Danny Barrett 1991 – Lloyd Fairbanks 1992 – Stu Laird 1994 – Allen Pitts 1995 – Stu Laird 1996 – Danny Barrett 1997 – Rocco Romano 1998 – Mark McLoughlin 1999 – Allen Pitts 2000 – Dave Dickenson 2001 – Alondra Johnson 2002 – Alondra Johnson 2003 – Joe Fleming

2004 - Jamie Crysdale

2005 - Jay McNeil

1993 - Andy McVey

2006 – Jay McNeil 2007 – Henry Burris 2008 – Henry Burris 2009 – Henry Burris 2010 – Rob Lazeo 2011 – Keon Raymond 2012 – Keon Raymond 2013 – Rob Cote 2014 – Corey Mace 2015 – Rob Cote 2016 – Deron Mayo

2017 - Joshua Bell

## HERM HARRISON MEMORIAL AWARD



Honouring the memory of one the legendary figures in Stampeders history, the Herm Harrison Memorial Award was instituted in 2014 and recognizes a Stampeders player who distinguishes himself in the field of community service. Harrison passed away on Nov. 2, 2013, at the age of 74.

One of the franchise's all-time greats, Harrison played for the Stampeders from 1964-72 and was a West Division all-star on six occasions and a CFL all-star three times. Harrison settled in Calgary after his playing career and was an active member of numerous community activities as an alumnus. Among the many causes he supported, the Special Olympics were a particular favourite. He was added to the Stampeders

Wall of Fame in 1988 and inducted into the Canadian Football Hall of Fame in 1993.

In 2017, Joshua Bell won the award in what would prove to be his final season as an active player. Bell is actively involved as a mentor to young men and women and also provides financial assistance to low-income families. Since 2009, he's been a volunteer track coach at his alma mater – Skyline High School in Dallas – and offers guidance and moral support to young athletes. He's also provided coaching to track athletes in Calgary.

In 2015, Bell started an annual charity flag football program involving approximately 100 kids from Dallas-area schools and uses the event as an opportunity to mentor the youngsters.

The same leadership qualities Bell demonstrates in the community were also apparent in the football locker room. He consistently provided guidance to the Stamps' young cornerbacks and was voted by teammates to serve as one of the team captains. In 2018, he will serve as Calgary's defensive backs coach.

#### AWARD RECIPIENTS

2013 - Rob Cote 2014 - Randy Chevrier 2016 – Bo Levi Mitchell 2017 – Joshua Bell

2015 - Bo Levi Mitchell

# **RECENT DRAFT**

				••			
2018	,				2012	,	
ZU IC		DI AVED	200	0011505	ZU IZ	•	
ROUND	OVERALL 8	PLAYER Rvan Sceviour	POS OL	College	1	OVERALL 5	_
2	17	Eric Mezzalira	LB	McMaster	3	15	í
3	25	Royce Metchie	DB	Guelph	3	19	i
4	28	David Brown	0L	Western	4	27	
5	59	Justin Lawrence	0L	Alberta	4	30	
5	42	William (Dagogo) Maxwell		UBC	5	31	
6	50	Atlee Simon	RB	Regina	6	43	
7	59	Gabriel Ferraro	K	Guelph	6	45	
8	68	Boston Rowe	LB	Calgary	2011	1	
2017	7				ROUND	OVERALL	
ROUND	OVERALL	PLAYER	POS	COLLEGE	1	3	
1	6	Randy Colling	DL	Gannon	2	9	
2	17	Julan Lynch	WR	Saskatchewan	4	26	
3 4	25 28	Tunde Adeleke	DB RB	Carleton	4 5	29 34	
<del>4</del> 5	43	Ante Milanovic-Litre Felix Gacusana	OL OL	Simon Fraser Simon Fraser	5 6	34 45	
6	52	Alexandre Gagnon	DI	Sherbrooke			,
7	61	Adam Laurensse	DB	Calgary	2010	)	
8	70	Richard Sindani	WR	Calgary Colts	ROUND	OVERALL	
2010	-				1	5	1
2016					2	13	
ROUND 1	OVERALL 6	PLAYER Alex Singleton	POS LB	COLLEGE Montana State	3	17 21	,
2	15	Juwan Brescacin	WR	Northern Illinois	5 5	37	i
4	33	Roman Grozman	OL	Concordia	6	46	
5	38	Jean-Philippe Bolduc		Laval			
5	42	Pierre-Luc Caron	LB	Laval	<i>200</i>	9	
6	51	Michael Kashak	DL	McMaster	ROUND	OVERALL	
8	68	Quinn Horton	0L	Simon Fraser	1	8	
2015	-				2	16	
ROUND	OVERALL	PLAYER	POS	COLLEGE	3	24	
1	9	Karl Lavoie	OL.	Laval	4	28 30	
2	18	Lemar Durant	WR	Simon Fraser	4	32	
3	19	Tyler Varga	RB	Yale	5	40	ĺ
3	22	Tevaughn Campbell	DB	Okanagan Sun jrs.	6	48	,
3	27	William Langlais	FB	Sherbrooke	700	_	
5	44	Dexter Janke	DB	Saskatchewan	200	-	
6	53	Aaron Picton	0L	Regina	ROUND	OVERALL	
7	62	Andrew Buckley	QB	Calgary	1	2	-
2014	1				1 2	3 16	
ROUND	OVERALL	PLAYER	POS	COLLEGE	4	27	
1	1	Pierre Lavertu	0L	Laval	5	35	
1	7	Quinn Smith	DL	Concordia	6	43	Ì
2	16	Max Caron	LB	Concordia			
3	19	Laurent Duvernay-Tardif		McGill	200	/	
3 3	24 25	Adam Thibault	DB OL	Laval	ROUND	OVERALL	
4	25 34	Joe Circelli Derek Wiggan	DI	Western Queen's	1	3	
5	40	Tyler Crapigna	K/P	McMaster	1	5	,
7	61	Brian Marshall	REC	Western	1	6 14	
		Ditan Maronan	1120	***************************************	2	21	
2013					5	35	ı
ROUND	OVERALL	PLAYER	POS	COLLEGE	5	38	i
1	7	Brander Craighead	0L	UTEP	6	45	
2	13 16	Ben D'Aguilar Brett Jones	DL OL	McMaster Regina		_	
3	16 25	Yannick Morin-Plante		Regina Laval	200	_	
4	28	Charlie Power	REC	Saskatchewan	ROUND	OVERALL	
6	48	Shane Bergman	0L	Western	2	13	
7	59	Dumitru Ionita	Р	Concordia	4	27 30	
					5	38	ľ
					6	30 44	
					0	40	- 1

2012	,			
	•			
ROUND	OVERALL	PLAYER	POS	COLLEGE
1	5	Ameet Pall	DL	Wofford
3	15	Keenan MacDougall	DB	Saskatchewan
3	19	Billy Peach	0L	Jacksonville
4	27	Brad Erdos	0L	Simon Fraser
4	30	Adam Berger	DB	Simon Fraser
5	31	Mike Filer	0L	Mount Allison
6	43	Jordan Spence	DL	Eastern Oregon
6	45	Wilkerson DeSouza	LB	Toronto
2011	1			
ROUND	OVERALL	PLAYER	POS	COLLEGE
1	3	Anthony Parker	WR	Calgary
2	9	Junior Turner	DI	Bishop's
4	26	Akwasi Antwi	DI	Mount Allison
4	29	Brad Sinopoli	QB	Ottawa
5	34	Matt Walter	RB	Calgary
6	45	Jared Manchulenko	TF	Concordia
-		Jaieu Mailchuleilku	IL	Concordia
2010	)			
ROUND	OVERALL	PLAYER	POS	COLLEGE
ROUND 1	OVERALL 5	Rob Maver	K/P	COLLEGE Guelph
1	5	Rob Maver	K/P	Guelph
1 2 3 3	5 13	Rob Maver Taurean Allen	K/P DB	Guelph Wilfrid Laurier
1 2 3	5 13 17	Rob Maver Taurean Allen John Bender	K/P DB OL	Guelph Wilfrid Laurier Nevada
1 2 3 3	5 13 17 21	Rob Maver Taurean Allen John Bender J'Michael Deane	K/P DB OL OL	Guelph Wilfrid Laurier Nevada Michigan State
1 2 3 3 5 6	5 13 17 21 37 46	Rob Maver Taurean Allen John Bender J'Michael Deane Karl McCartney	K/P DB OL OL LB	Guelph Wilfrid Laurier Nevada Michigan State Saint Mary's
1 2 3 3 5 6	5 13 17 21 37 46	Rob Maver Taurean Allen John Bender J'Michael Deane Karl McCartney Oamo Culbreath	K/P DB OL OL LB	Guelph Wilfrid Laurier Nevada Michigan State Saint Mary's
1 2 3 3 5 6 <b>200</b> 2 ROUND	5 13 17 21 37 46	Rob Maver Taurean Allen John Bender J'Michael Deane Karl McCartney Oamo Culbreath	K/P DB OL OL LB OL	Guelph Wilfrid Laurier Nevada Michigan State Saint Mary's UBC
1 2 3 3 5 6 <b>200</b> 2 ROUND 1	5 13 17 21 37 46 <b>9</b> <b>OVERALL</b> 8	Rob Maver Taurean Allen John Bender J'Michael Deane Karl McCartney Oamo Culbreath	K/P DB OL OL LB OL POS DB	Guelph Wilfrid Laurier Nevada Michigan State Saint Mary's UBC COLLEGE Central Michigan
1 2 3 3 5 6 <b>200</b> . <b>ROUND</b> 1 2	5 13 17 21 37 46 <b>9</b> <b>OVERALL</b> 8 16	Rob Maver Taurean Allen John Bender J'Michael Deane Karl McCartney Oamo Culbreath  PLAYER Eric Fraser Tristan Black	K/P DB OL OL LB OL POS DB LB	Guelph Wilfrid Laurier Nevada Michigan State Saint Mary's UBC  COLLEGE Central Michigan Wayne State
1 2 3 3 5 6 <b>200</b> <b>ROUND</b> 1 2 3	5 13 17 21 37 46 <b>9</b> <b>OVERALL</b> 8 16 24	Rob Maver Taurean Allen John Bender J'Michael Deane Karl McCartney Oamo Culbreath  PLAYER Eric Fraser Tristan Black John Hashem	K/P DB OL OL LB OL POS DB LB OL	Guelph Wilfrid Laurier Nevada Michigan State Saint Mary's UBC  COLLEGE Central Michigan Wayne State Regina
1 2 3 3 5 6 <b>2000 ROUND</b> 1 2 3 4	5 13 17 21 37 46 <b>9</b> <b>OVERALL</b> 8 16 24 28	Rob Maver Taurean Allen John Bender John Bender J'Michael Deane Karl McCartney Oamo Culbreath  PLAYER Eric Fraser Tristan Black John Hashem Spencer Armstrong	K/P DB OL OL LB OL POS DB LB OL REC	Guelph Wilfrid Laurier Nevada Michigan State Saint Mary's UBC  COLLEGE Central Michigan Wayne State Regina Air Force
1 2 3 3 5 6 <b>2000 ROUND</b> 1 2 3 4 4 4	5 13 17 21 37 46 <b>9</b> <b>0VERALL</b> 8 16 24 28 30	Rob Maver Taurean Allen John Bender John Bender J'Michael Deane Karl McCartney Oamo Culbreath  PLAYER Eric Fraser Tristan Black John Hashem Spencer Armstrong Steve Myddelton	K/P DB OL OL LB OL POS DB LB OL REC OL	Guelph Wilfrid Laurier Nevada Michigan State Saint Mary's UBC  COLLEGE Central Michigan Wayne State Regina Air Force St. Francis Xavier
1 2 3 3 5 6 <b>200</b> <b>ROUND</b> 1 2 3 4 4 4	5 13 17 21 37 46 <b>9</b> <b>OVERALL</b> 8 16 24 28 30 32	Rob Maver Taurean Allen John Bender J'Michael Deane Karl McCartney Oamo Culbreath  PLAYER  Eric Fraser Tristan Black John Hashem Spencer Armstrong Steve Myddelton Scott McHenry	K/P DB OL OL LB OL POS DB LB OL REC OL REC	Guelph Wilfrid Laurier Nevada Michigan State Saint Mary's UBC  COLLEGE Central Michigan Wayne State Regina Air Force St. Francis Xavier Saskatchewan
1 2 3 3 5 6 <b>200</b> <b>ROUND</b> 1 2 3 4 4 4 5	5 13 17 21 37 46 <b>9</b> <b>OVERALL</b> 8 16 24 28 30 32 40	Rob Maver Taurean Allen John Bender J'Michael Deane Karl McCartney Oamo Culbreath  PLAYER Eric Fraser Tristan Black John Hashem Spencer Armstrong Steve Myddelton Scott McHenry Osie Ukwuoma	K/P DB OL OL LB OL POS DB LB OL REC OL REC DL	Guelph Wilfrid Laurier Nevada Michigan State Saint Mary's UBC  COLLEGE Central Michigan Wayne State Regina Air Force St. Francis Xavier Saskatchewan Queen's
1 2 3 3 5 6 <b>200</b> <b>ROUND</b> 1 2 3 4 4 4	5 13 17 21 37 46 <b>9</b> <b>OVERALL</b> 8 16 24 28 30 32	Rob Maver Taurean Allen John Bender J'Michael Deane Karl McCartney Oamo Culbreath  PLAYER  Eric Fraser Tristan Black John Hashem Spencer Armstrong Steve Myddelton Scott McHenry	K/P DB OL OL LB OL POS DB LB OL REC OL REC	Guelph Wilfrid Laurier Nevada Michigan State Saint Mary's UBC  COLLEGE Central Michigan Wayne State Regina Air Force St. Francis Xavier Saskatchewan
1 2 3 3 5 6 <b>2000 ROUND</b> 1 2 3 4 4 4 5 5 6	5 13 17 21 37 46 <b>9</b> <b>OVERALL</b> 8 16 24 28 30 32 40 48	Rob Maver Taurean Allen John Bender J'Michael Deane Karl McCartney Oamo Culbreath  PLAYER Eric Fraser Tristan Black John Hashem Spencer Armstrong Steve Myddelton Scott McHenry Osie Ukwuoma	K/P DB OL OL LB OL POS DB LB OL REC OL REC DL	Guelph Wilfrid Laurier Nevada Michigan State Saint Mary's UBC  COLLEGE Central Michigan Wayne State Regina Air Force St. Francis Xavier Saskatchewan Queen's
1 2 3 3 5 6 6 2000 1 2 3 4 4 4 4 5 5 6 6 2000 0	5 13 17 21 37 46 <b>9</b> OVERALL 8 16 24 28 30 32 40 48 <b>8</b>	Rob Maver Taurean Allen John Bender J'Michael Deane Karl McCartney Oamo Culbreath  PLAYER  Eric Fraser Tristan Black John Hashem Spencer Armstrong Steve Myddelton Scott McHenry Osie Ukwuoma John Kanaroski	K/P DB OL OL LB OL POS DB LB OL REC OL REC DL REC	Guelph Wilfrid Laurier Nevada Michigan State Saint Mary's UBC  COLLEGE Central Michigan Wayne State Regina Air Force St. Francis Xavier Saskatchewan Queen's Regina
1 2 3 3 5 6 <b>2000 ROUND</b> 1 2 3 4 4 4 5 5 6	5 13 17 21 37 46 <b>9</b> <b>OVERALL</b> 8 16 24 28 30 32 40 48	Rob Maver Taurean Allen John Bender J'Michael Deane Karl McCartney Oamo Culbreath  PLAYER Eric Fraser Tristan Black John Hashem Spencer Armstrong Steve Myddelton Scott McHenry Osie Ukwuoma	K/P DB OL OL LB OL POS DB LB OL REC OL REC DL	Guelph Wilfrid Laurier Nevada Michigan State Saint Mary's UBC  COLLEGE Central Michigan Wayne State Regina Air Force St. Francis Xavier Saskatchewan Queen's

KUUND	UVERALL	PLAYER	PUS	COLLEGI
1	2	Dimitri Tsoumpas	0L	Weber State
1	3	Jesse Newman	0L	Louisiana-Lafayette
2	16	Fernand Kashama	DE	Western Michigar
4	27	Ronald Hilaire	DL	Buffalo
5	35	Jon Gott	0L	Boise State
6	43	Jonathan Lapointe	FB	Montrea

ROUND	OVERALL	PLAYER	POS	COLLEGE
1	3	Mike Gyetvai	0L	Michigan State
1	5	Justin Phillips	LB	Wilfrid Laurier
1	6	Jarbari Arthur	REC	Akron
2	14	Kevin Challenger	REC	Boston College
3	21	Patrick MacDonald	DL	Alberta
5	35	Henry Bekkering	REC	Eastern Washington
5	38	Ian Hazlett	LB	Queens's
6	45	Greg Hetherington	REC	McGill

ROUND	OVERALL	PLAYER	POS	COLLEGE
2	13	Jon Cornish	RB	Kansas
4	27	Riley Clayton	0L	Manitoba
4	30	Gerald Commissiong	RB	Stanford
5	38	Derek Armstrong	0L	St. Francis Xavier
6	44	Andre Knights	DB	Saint Mary's
6	46	Marc Trenanier	ΙB	Montreal





## ALL-TIME COACHING RECORDS







Jerry Williams

Dean Griffing	Jerry William	aris Jack Gotta		
YEARS	HEAD COACH	REGULAR SEASON	<b>PLAYOFFS</b>	GREY CUP
1945-47	Dean Griffing	9-7	4-4	_
1948-52	Les Lear	40-30	3-2-1	1-1
1953	Bob Snyder	3-12-1	_	_
1954	Larry Siemering	8-8	_	_
1955-56	Jack Hennemeier	6-19	_	_
1956-60	Otis Douglas	22-34-2	0-1-1	_
1960	Steve Owen	6-6-1	0-2	_
1961-64	Bobby Dobbs	38-23-3	7-9	_
1965-68, 1981	Jerry Williams	41-26-1	5-4	0-1
1969-73	Jim Duncan	38-38-1	6-3	1-1
1973-75	Jim Wood	11-18	_	_
1975-76	Bob Baker	2-13-1	_	_
1976	Joe Tiller	2-3-1	_	_
1976-79, 1982-83	Jack Gotta	42-34-4	2-3	_
1980-81	Ardell Wiegandt	14-14	0-1	_
1984-85	Steve Buratto	6-15	_	_
1985	Bud Riley	3-8	_	_
1986-87	Bob Vespaziani	13-13	0-1	_
1987-89	Lary Kuharich	24-22	0-2	_
1990-2002	Wally Buono	153-79-2	12-6	3-3
2003	Jim Barker	5-13	_	_
2004	Matt Dunigan	4-14	_	_
2005-07	Tom Higgins	28-25-1	0-3	_
2008-15	John Hufnagel	102-41-1	6-5	2-1
2016-17	Dave Dickenson	28-6-2	2-0	0-2

### REGULAR SEASON

#### MOST GAMES COACHED

234 Wally Buono 144 John Hufnagel

Jack Gotta 80 77 Jim Duncan

70 Les Lear

Jerry Williams Bobby Dobbs

#### **MOST VICTORIES**

153 Wally Buono John Hufnagel 102

42 Jack Gotta

Jerry Williams Les Lear

Bobby Dobbs 38 Jim Duncan

#### MOST LOSSES

Wally Buono 79 John Hufnagel 41

Jim Duncan

Jack Gotta

Otis Douglas Les Lear

### **PLAYOFFS**

#### **MOST VICTORIES**

Wally Buono Bobby Dobbs

6 Jim Duncan

John Hufnagel

Jerry Williams Dean Griffing

#### MOST LOSSES

Bobby Dobbs 6 Wally Buono

John Hufnagel 5

Dean Griffing Jerry Williams

### GREY CUP

#### MOST VICTORIES

Wally Buono John Hufnagel 2

Les Lear Jim Duncan

## MOST LOSSES

Wally Buono

Dave Dickenson John Hufnagel

Jerry Williams

Les Lear Jim Duncan

## INDIVIDUAL RECORDS

## SCORING (TOTAL POINTS)

CARE	ER		
2,957	Mark McLoughlin	(664 FG, 815 Con., 150 S)	1988-2003
1,275	J.T. Hay	(282 FG, 320 Con., 109 S)	1979-88
1,254	Rene Paredes	(312 FG, 290 Con., 28 S)	2011-17
1,030	Larry Robinson	(9 TD, 171 FG, 362 Con., 101 S)	1961-74
930	Sandro DeAngelis	(218 FG, 256 Con., 20 S)	2005-09
710	Allen Pitts	(117 TD, 4 two-point conversions)	1990-2000
578	Cyril McFall	(134 FG, 131 Con., 45 S)	1974-78
458	Kelvin Anderson	(76 TD, 1 two-point convert)	1996-2002
404	Nik Lewis	(67 TD, 1 two-point convert)	2004-14
378	Tom Forzani	(62 TD, 3 two-point converts)	1973-83
366	Joffrey Reynolds	(61 TD)	2004-11
366	Lovell Coleman	(61 TD)	1960-67
346	Travis Moore	(57 TD, 2 two-point converts)	1994, 1996-2002
336	Earl Lunsford	(56 TD)	1956, 1959-63
SEAS	ON		
220	Mark McLoughlin	(50 FG, 63 Con., 7 S)	1995
220	Mark McLoughlin	(54 FG, 55 Con., 3 S)	1996
217	Sandro DeAngelis	(50 FG, 61 Con., 6 S)	2008
215	Mark McLoughlin	(47 FG, 63 Con., 11 S)	1993
214	Sandro DeAngelis	(56 FG, 42 Con., 4 S)	2006
213	Rene Paredes	(54 FG, 49 Con., 2 S)	2013
209	Mark McLoughlin	(45 FG, 56 Con., 18 S)	1990
208	Mark McLoughlin	(46 FG, 57 Con., 13 S)	1991
208	Mark McLoughlin	(44 FG, 63 Con., 13 S)	1992
203	Rene Paredes	(56 FG, 30 Con., 5 S)	2016
202	Mark McLoughlin	(48 FG 43 Con 15 S)	1989

199	Mark McLoughlin	(37 FG, 80 Con., 8 S)	1994
199	Rene Paredes	(53 FG, 35 Con., 5 S)	2017
GAM	IE		
30	Earl Lunsford	(5 TD)	vs Edm., Sept. 3, 1962
26	Mark McLoughlin	(8 FG, 2 Con.)	vs Ssk., Aug. 5, 1996
24	Gene Filipski	(4 TD)	at BC, Nov. 5, 1961
24	Herm Harrison	(4 TD)	at Wpg., Sept. 2, 1970
23	Sandro DeAngelis	(6 FG, 5 Con.)	at Ssk., July 8, 2006
21	Sandro DeAngelis	(6 FG, 3 Con.)	vs Tor., Sept. 23, 2006
21	Mark McLoughlin	(6 FG, 3 Con.)	at BC, July 11, 1991
21	Mark McLoughlin	(6 FG. 3 Con.)	vs Ssk., Nov. 3, 1996

CARE	ER	
664	Mark McLoughlin	1988-2003
312	Rene Paredes	2011-17
282	J.T. Hay	1979-88
218	Sandro DeAngelis	2005-09
171	Larry Robinson	1961-74
134	Cyril McFall	1974-78
SEAS	ON	
56	Rene Paredes	2016
56	Sandro DeAngelis	2006
54	Rene Paredes	2013
54	Mark McLoughlin	1996
53	Rene Paredes	2017
50	Mark McLoughlin	1995
50	Sandro DeAngelis	2008
48	Mark McLoughlin	1989
48	Mark McLoughlin	1999
47	Mark McLoughlin	1993
46	Mark McLoughlin	1991
45	Mark McLoughlin	1990
44	Mark McLoughlin	1992
43	Mark McLoughlin	2000
GAM	E	
8	Mark McLoughlin	

vs Ssk., Aug. 5, 1996 Sandro DeAngelis (3 times) vs Tor., Sept. 23, 2006 at Ssk., July 8, 2006 at Ssk., Oct. 23, 2005 Mark McLoughlin (5 times)

at BC, July 11, 1991 vs Ssk., Oct. 22, 1995 vs Ssk., Nov. 3, 1996 at Mtl., Aug. 28, 1998 at Wpg., July 14, 2000

#### **CONVERTS** CAREER

815	Mark McLoughlin	1988-2003
362	Larry Robinson	1961-74
320	J.T. Hay	1979-88
290	Rene Paredes	2011-17
256	Sandro DeAngelis	2005-09
131	Cyril McFall	1974-78
SEAS	ON	
80	Mark McLoughlin	1994
70	Rob Maver	2010
63	Mark McLoughlin	1992
63	Mark McLoughlin	1993
63	Mark McLoughlin	1995
63	Mark McLoughlin	2000
61	Sandro DeAngelis	2008
57	Mark McLoughlin	1991
56	Mark McLoughlin	1990
56	Mark McLoughlin	1998
55	Mark McLoughlin	1996
54	Sandro DeAngelis	2005
53	Rene Paredes	2014
51	Sandro DeAngelis	2007
GAME		

Mark McLoughlin vs Wpg., July 23, 1994

Mark McLoughlin vs BC, July 29, 1994 Mark McLoughlin

at Ott., July 13, 1995



TOL	ICHDOWN.	5
CAREE	R	
117	Allen Pitts	1990-2000
76	Kelvin Anderson	1996-2002
67	Nik Lewis	2004-14
62	Tom Forzani	1973-83
61	Joffrey Reynolds	2004-11
61	Lovell Coleman	1960-67
57	Travis Moore	1994, 1996-2002
56	Earl Lunsford	1956, 1959-63
53	Jon Cornish	2007-15
50	Willie Armstead	1976, 1978-83
49	James Sykes	1978-83
48	Willie Burden	1974-81
47	David Sapunjis	1990-96
43	Jeremaine Copeland	2005-09
43	Herm Harrison	1964-72
43	Terry Evanshen	1966-69
SEASO		
21	Allen Pitts	1994
19	Tony Stewart	1994

40	Herminamoon	1004 12		
43	Terry Evanshen	1966-69		
SEASON				
21	Allen Pitts	1994		
19	Tony Stewart	1994		
17	Terry Evanshen	1967		
16	Kelvin Anderson	1998		
15	Lovell Coleman	1963		
15	Willie Burden	1975		
15	James Sykes	1978		
15	Derrick Crawford	1990		
15	Allen Pitts	1991		
15	David Sapunjis	1993		
15	Travis Moore	2000		
15	Romby Bryant	2010		
14	Jon Cornish	2014		
14	Kelvin Anderson	1996		
13	Jon Cornish	2012		
13	Joffrey Reynolds	2009		
13	Earl Lunsford	1960		
13	Jim Dillard	1963		
13	Keyvan Jenkins	1991		
13	Allen Pitts	1992		
GAME				

- Earl Lunsford
- vs Edm., Sept. 3, 1962 Jon Cornish
- vs Ssk., Aug. 9, 2013 Gene Filipski

at Wpg., Sept. 2, 1970

at BC, Nov. 5, 1961 Herm Harrison

1996-2002

MU	SHING		1,084 1,047	Lovell Coleman James Sykes	1960-67 1978-83
			1,026	Jon Cornish	2007-15
YARL			565	Henry Burris	1997-99, 2005-11
0,213	Joffrey Reynolds	2004.11	488	Tim Petros	1984-90
3,213	Kelvin Anderson	2004-11 1996-2002	480	Ted Woods	1964-66, 1968-69
	Earl Lunsford	1956, 1959-63	460	Hugh McKinnis	1970-72
5,844		2007-15	449	Jerome Messam	2015-17
	Lovell Coleman	1960-67	414	Tony Stewart	1993-95
	Willie Burden	1974-81	412	Keyvan Jenkins	1990-93
,361	James Sykes	1978-83	SEAS		
,724		1997-99, 2005-11	332	Willie Burden	1975
2,394		2015-17	296	Earl Lunsford	1961
2,358		1994-98	262	Kelvin Anderson Kelvin Anderson	1999
	Hugh McKinnis	1970-72	262 260	Lovell Coleman	2001 1964
2,267		1964-66, 1968-69	259	Jon Cornish	2012
,228		1984-90	259	Joffrey Reynolds	2006
2,110	Gary Allen	1986-88	258	Jon Cornish	2013
2,090		1992-95	249	Lovell Coleman	1965
2,076		1958-61	247	Joffrey Reynolds	2005
,051	Tony Stewart	1993-95	246	Kelvin Anderson	1997
	Keyvan Jenkins	1990-93	240	James Sykes	1981
EAS			240	Kelvin Anderson	1996
,896	Willie Burden	1975	237	Lovell Coleman	1963
,813	Jon Cornish	2013	236	Kelvin Anderson	1998
794	Earl Lunsford	1961	235	Joffrey Reynolds	2009
,629	Lovell Coleman	1964	227	Joffrey Reynolds	2008
,541	Joffrey Reynolds	2006	222	James Sykes	1980
,509	Lovell Coleman	1965	221	Kelvin Anderson	2002
,504	Joffrey Reynolds	2009	220	Willie Burden	1977
457	Jon Cornish	2012	217	Joffrey Reynolds	2010
,453	Joffrey Reynolds	2005	216	Earl Lunsford	1956
,383	Kelvin Anderson	2001	215	Jerome Messam	2017
,343	Earl Lunsford	1960	214	Earl Lunsford	1960
,343	Lovell Coleman	1963	214	Joffrey Reynolds Tony Stewart	2007
,325	Kelvin Anderson	1998	208 206	Jerome Messam	1994 2016
,310	Joffrey Reynolds	2008	205	Gary Allen	1986
,306	Kelvin Anderson	1999	205	Hugh McKinnis	1970
283	Earl Lunsford	1956	GAME		1070
263	James Sykes	1980	36	Lovell Coleman	
,231	Joffrey Reynolds	2007	30	at Wpg., Aug. 12,	1963
,200	Joffrey Reynolds	2010	34	Willie Burden vs W	
AME			31	Earl Lunsford vs B	
38	Lovell Coleman		29	Joffrey Reynolds	0, 1404. 0, 1001
	at Ham., Sept. 15,			vs Ott., Sept. 22, 2	2005
238	Willie Burden vs Wp	g., Nov. 2, 1975	29	Kelvin Anderson	
24	Lovell Coleman			vs Edm., Oct. 25,	1998
	vs Edm., Aug. 18, 1		26	Earl Lunsford at Ed	
111	Earl Lunsford vs Ed		26	Kelvin Anderson	
09	Earl Lunsford vs BC			at Wpg., Aug. 14,	1997
80!	Jon Cornish vs Wpg	j., uct. 5, 2013	26	Kelvin Anderson	
89	Joffrey Reynolds	0.4		at Ham., Oct. 11, 1	1998
05	vs Tor., Oct. 16, 20		26	Kelvin Anderson	
85 85	Jon Cornish at Edm	., σεμι. 1, 2012		vs Ham., Oct. 1, 19	999
UU	Joffrey Reynolds vs Ott., Sept. 22, 2	005	1000	)-YARD SEAS(	NC
80	Jon Cornish vs. Edr		CARE		1142
79	Kelvin Anderson	Jopt. 20, 2012	7	Kelvin Anderson	1996-2002
	vs Ham., Oct. 8, 20	001	6	Joffrey Reynolds	2005-11
75	Jon Cornish vs Ssk.		5	Earl Lunsford	1956, 1959-63
75	Kelvin Anderson	, .g, -5.0	4	James Sykes	1978-83
-	vs Edm., Oct. 25, 1	998	3	Lovell Coleman	1960-67
74	Jon Cornish vs Tor,		3	Jon Cornish	2007-14
72	Jon Cornish vs BC,		2	Willie Burden	1974-81
70	Jon Cornish at Ham		2	Jerome Messam	2015-17
	Kelvin Anderson	,,			2010-11
67	at Ham., Oct. 11, 19	998		SECUTIVE	
67	Jon Cornish vs Edm		1 '	O-YARD SEASO	
		. P. 7 T.	7	Kelvin Anderson	1996-2002
63	Joffrey Reynolds	2006	6	Joffrey Reynolds	2005-10
63	vs Wpg., Sept. 15,		4	Earl Lunsford	1959-62
63 62		1			
63 62	vs Wpg., Sept. 15,		3	Jon Cornish	2007-14
63 62 61	vs Wpg., Sept. 15, 3 Saladin McCullough	003	3	Lovell Coleman	1963-65
63 62 61	vs Wpg., Sept. 15, 2 Saladin McCullough at Ott., Sept. 26, 20 Jon Cornish at Wpg	003			
CARE	vs Wpg., Sept. 15, 3 Saladin McCullough at Ott., Sept. 26, 20 Jon Cornish at Wpg EMPTS ER	003 j., Oct. 18, 2014	3	Lovell Coleman James Sykes YARD GAMES	1963-65
63 62 61 60 <b>ATTE</b> <b>ARE</b> 670	vs Wpg., Sept. 15, : Saladin McCullough at Ott., Sept. 26, 20 Jon Cornish at Wpg EMPTS ER Kelvin Anderson	003 J., Oct. 18, 2014 1996-2002	3 3 100-1	Lovell Coleman James Sykes YARD GAMES	1963-65
63 62 61 60	vs Wpg., Sept. 15, 3 Saladin McCullough at Ott., Sept. 26, 20 Jon Cornish at Wpg EMPTS ER	003 j., Oct. 18, 2014	3 3 100-1 CARE	Lovell Coleman James Sykes YARD GAMES ER	1963-65 1980-82

67	23	Kelvin Anderson	1996-2002
33	22	Willie Burden	1974-81
15	22	Jon Cornish	2007-15
11	18	James Sykes	1978-83
90	SEAS		1975
39	10 9	Willie Burden Jon Cornish	2013
72 17	9	Joffrey Reynolds	2013
95	8	Lovell Coleman	1964
93	8	Earl Lunsford	1961
90	7	Kelvin Anderson	2001
75			2001
31		SECUTIVE	
99		YARD GAMES	
01	5	Jon Cornish	2013
64	5	Willie Burden	1975
12	4	Earl Lunsford Lovell Coleman	1961
)6	4	Willie Burden	1964 1975
13	4	Kelvin Anderson	2001
35 )5			
)3 97		GEST RUNNIN	
31	89		Ssk., July 3, 1971
96	89	Bill Van Burkleo	
3	0.7	at Edm., Sept. 6,	
98	87		ott., Sept. 14, 1984
9	86 85	Ed Buchanan at B Earl Lunsford	U, Aug. 0, 1902
8(	00	vs Edm., Sept. 5,	1060
30	85	Lovell Coleman	1500
)2 77	""	at Ham., Sept. 15	. 1964
10	84		lam., Oct. 17, 1982
6	84	Rock Preston vs T	or., Aug. 4, 2000
17	TOU	CHDOWNS	
60	CARE		
)7	55	Earl Lunsford	1956, 1959-63
94	53	Joffrey Reynolds	2004-11
16 36	52	Kelvin Anderson	1996-2002
70	45	James Sykes	1978-83
0	44	Jon Cornish	2007-15
_	41	Lovell Coleman	1960-67
	39	Henry Burris	1997-99, 2005-11
	35 32	Doug Flutie Willie Burden	1992-95 1974-81
	24	Jeff Garcia	1994-98
	24	Drew Tate	2009-16
	21	Jerry Keeling	1961-72
	20	Jerome Messam	2015-17
,	18	Tim Petros	1984-90
'	18	Danny Barrett	1983-85, 1989-91,
			1996
	18	Keyvan Jenkins	1990-93
	18	Tony Stewart	1993-95
	SEAS 14	Tony Stewart	1994
	13	Earl Lunsford	1960
	13	Lovell Coleman	1963
	13	James Sykes	1978
)2	12	Jon Cornish	2013
11	11	James Sykes	1982
3	11	Doug Flutie	1992
33	11	Doug Flutie	1993
67	11	Joffrey Reynolds	2009
14	11	Henry Burris	2009
31	11 11	Jon Cornish Jerome Messam	2012 2016
17	10	Earl Lunsford	1959
	10	Earl Lunsford	1961
	10	Lovell Coleman	1964
)2	10	Willie Burden	1975
10	10	James Sykes	1980
52	10	Keyvan Jenkins	1991
14	10 10	Kelvin Anderson Joffrey Reynolds	1996 2008
35	10	Drew Tate	2014
32	GAME		2014
	5		dm., Sept. 3, 1962
	4	Jon Cornish vs Ss	
11	3	17 tied at 3: mos	st recent –

17 tied at 3; most recent -

Jerome Messam vs Ham.,

July 29, 2017

Kelvin Anderson

## PASSING

## YARDS

CAREE	R	
32,191	Henry Burris	1997-99, 2005-11
20,551	Doug Flutie	1992-95
19,349	<b>Bo Levi Mitchell</b>	2012-17
16,741	Peter Liske	1966-68, 1973-74
16,449	Jeff Garcia	1994-98
13,300	Jerry Keeling	1961-72
11,867	Marcus Crandell	2001-04
11,810	Eagle Day	1961-66
10,347	Danny Barrett	1983-85, 1989-91
		1996
9,340	Dave Dickenson	1997-2000, 2008
8,906	Keith Spaith	1948-54
8,427	Ken Johnson	1978-81
7,063	John Hufnagel	1976-79
6,972	Rick Johnson	1985-88
6,930	Kevin Glenn	2012-13
6,688	Rick Worman	1986-88, 1990
SEASO	N	
6.092	Doug Flutie	1993

0,088	RICK WORMAN	1986-88, 1990
SEAS	DN	
6,092	Doug Flutie	1993
5,945	Doug Flutie	1992
5,726	Doug Flutie	1994
5,385	Bo Levi Mitchell	2016
5,094	Henry Burris	2008
4,945	Henry Burris	2010
4,831	Henry Burris	2009
4,700	Bo Levi Mitchell	2017
4,636	Dave Dickenson	2000
4,573	Jeff Garcia	1997
4,479	Peter Liske	1967
4,453	Henry Burris	2006
4,551	Bo Levi Mitchell	2015
4,379	Rick Johnson	1986
4,333	Peter Liske	1968
4,290	Henry Burris	2005
4,279	Henry Burris	2007
4,276	Jeff Garcia	1998
4,225	Jeff Garcia	1996
4,220	Kevin Glenn	2012
4,072	Marcus Crandell	2002
3,687	Henry Burris	2011
3,453		1991
3,407		2001
3,389	Bo Levi Mitchell	2014
3,358	Jeff Garcia	1995
3,179	Jerry Keeling	1969
3,126	Eagle Day	1963
3,060	Joe Kapp	1960
3,048	Dave Dickenson	1999
3,021	Rick Worman	1987
3,019	Ken Johnson	1980
GAME		
E E O	D FI :: 1 O :: 1	0 4000

GAME	
556	Ī

UMIT	
556	Doug Flutie at Ott., Aug. 6, 1993
553	Peter Liske vs Ssk., Sept. 29, 1968
547	Doug Flutie at Ssk., Oct. 23, 1993
546	Jeff Garcia vs Edm., Sept. 4, 1995
487	Doug Flutie at Ssk., July 7, 1992
481	Doug Flutie at Wpg., Oct. 3, 1993
479	Henry Burris at Edm., Aug. 13, 2009
477	Doug Flutie vs Tor., July 28, 1993
476	Dave Dickenson
	at Ssk., July 28, 2000
457	Dave Dickenson
	at Edm., Sept. 10, 1999
454	Dave Dickenson
	ve Wng. Aug. 16, 2000

- vs Wpg., Aug. 16, 2000 447 Doug Flutie
- at Sacramento, July 17, 1993 Danny Barrett vs Ott., Aug. 22, 1990 446 445 Jeff Garcia
- at Birmingham, Aug. 26, 1995 435 Jeff Garcia at Ssk., June 23, 1996
- 434 Don Klosterman at Ssk., Sept. 10, 1955

#### ATTEMPTS CARFFR

OMILL	-11	
3,677	Henry Burris	1997-99, 2005-11
2,382	Doug Flutie	1992-95
2,280	<b>Bo Levi Mitchell</b>	2012-17
2,024	Jeff Garcia	1994-98
1,971	Peter Liske	1966-68, 1973-74
1,788	Jerry Keeling	1961-72
1,564	Marcus Crandell	2001-04
1,392	Eagle Day	1961-66
1,289	Danny Barrett	1983-85, 1989-91
		1996
1,166	Keith Spaith	1948-54
1,079	Ken Johnson	1978-81
1,050	Rick Johnson	1985-88
1,007	Dave Dickenson	1997-2000, 2008
921	John Hufnagel	1976-79
020	Dist. Wasses	1000 00 1000

830	Rick Worman	1986-88, 1990		
SEAS				
703	Doug Flutie	1993		
688	Doug Flutie	1992		
659	Doug Flutie	1994		
606	Bo Levi Mitchell	2016		
604	Rick Johnson	1986		
591	Henry Burris	2008		
571	Henry Burris	2009		
566	Jeff Garcia	1997		
559	Henry Burris	2010		
555	Bo Levi Mitchell	2015		
554	Jeff Garcia	1998		
546	Bo Levi Mitchell	2017		
537	Henry Burris	2006		
537	Jeff Garcia	1996		
516	Marcus Crandell	2002		
508	Peter Liske	1967		
493	Dave Dickenson	2000		
487	Kevin Glenn	2012		
471	Henry Burris	2007		
442	Henry Burris	2011		
438	Peter Liske	1968		
438	Danny Barrett	1991		
435	Henry Burris	2005		
417	Bo Levi Mitchell	2014		
411	Jerry Keeling	1969		

GAME	
63	Doug Flutie at Ssk., Aug. 7, 199
59	Marcus Crandell
	at Edm., Sept. 10, 2004

1973

Peter Liske

57 Danny Barrett vs BC, Aug. 8, 1991 56 Doug Flutie at Ssk., Oct. 23, 1993

52 Doug Flutie vs Tor., July 7, 1993 52 Jeff Garcia at Mtl., July 9, 1997

51 Doug Flutie at Wpg., Aug. 13, 1993 51 Marcus Crandell vs Ham., July 4, 2004

50 Tommy Jones at Ott., July 29, 2004 50 **Bo Levi Mitchell** 

## at Mtl., July 14, 2017

49 Ken Johnson at BC, Aug. 29, 1981 49 Doug Flutie vs Edm., Sept. 6, 1993

49 Doug Flutie

409

vs Baltimore, Aug. 6, 1995 48 Peter Liske at Edm., Sept. 15, 1973 48 Doug Flutie at Edm., Aug. 28, 1992

48 Dave Dickenson at Wpg., July 14, 2000

#### 48 **Bo Levi Mitchell** at Ott., June 23, 2017

47 Danny Barrett vs Ott., Aug. 22, 1990 Doug Flutie vs BC, July 21, 1995 47 47 Troy Kopp vs Edm., Sept. 4, 2000

Henry Burris vs Edm., July 23, 2011 45 Henry Burris at Edm., Aug. 13, 2009

#### COMPLETIONS

CARE	R	
	Henry Burris	1997-99, 2005-1
	Bo Levi Mitchell	2012-1
1,438	Doug Flutie	1992-9
1,250	Jeff Garcia	1994-98
1,145	Peter Liske	1966-68, 1973-7
935	Jerry Keeling	1961-7
864	Marcus Crandell	2001-04
818	Eagle Day	1961-66
678	Danny Barrett	1983-85, 1989-9 1996
656	Dave Dickenson	1997-2000, 2008
620	Ken Johnson	1978-8
555	Keith Spaith	1948-5
548	Kevin Glenn	2012-13
508	John Hufnagel	1976-79
SEASO		
416	Doug Flutie	1993
412	Bo Levi Mitchell	2016
403	Doug Flutie	1994
396	Doug Flutie	199
381	Henry Burris	2008
370	Henry Burris	2010
364	Bo Levi Mitchell	201
354	Jeff Garcia	199
349	Jeff Garcia	1998
349	Bo Levi Mitchell	201
339	Henry Burris	2009
325	Kevin Glenn	201
317	Dave Dickenson	2000
315	Jeff Garcia	1996
305	Henry Burris	2006
303	Peter Liske	196
302	Rick Johnson	1986
285	Henry Burris	200
281	Henry Burris	201
271	Peter Liske	1968
268	Marcus Crandell	200
265	Henry Burris	200
GAME		

#### 37 Doug Flutie at Ssk., Oct. 23, 1993

34 Ken Johnson at BC, Aug. 29, 1981 34 Doug Flutie vs Tor., July 28, 1993 34 Marcus Crandell

#### at Edm., Sept. 10, 2004 34 **Bo Levi Mitchell**

at Mtl., July 14, 2017 33 Peter Liske vs BC, Oct. 26, 1968 33 Jeff Garcia vs Edm., Sept. 4, 1995 33 Jeff Garcia at Ssk., Aug. 7, 1998

32 Gerry Dattilio vs Tor., July 7, 1983 32 Danny Barrett vs BC, Aug. 8, 1991

32 Doug Flutie vs Edm, Sept. 7, 1992 Doug Flutie vs Baltimore, Aug. 6, 1995

## TOUCHDOWN PASSES

CARE	EK	
203	Henry Burris	1997-99, 2005-11
140	Doug Flutie	1992-95
115	Bo Levi Mitchell	2012-17
111	Jeff Garcia	1994-98
106	Peter Liske	1966-68, 1973-74
89	Jerry Keeling	1961-72
68	Danny Barrett	1983-85, 1989-91,
		1996
64	Dave Dickenson	1997-2000, 2008
61	Eagle Day	1961-66
58	Ken Johnson	1978-81
57	Marcus Crandell	2001-04
49	Keith Spaith	1948-54

43	Kevin Glenn	2012-13	63.9	Drew Tate	101/158, 2011	RE	CEIVING	
42 40	Rick Johnson John Hufnagel	1985-88	63.9	Mike McCoy	117/183, 1999			
39	Joe Kapp	1976-79 1959-61	63.9	Bo Levi Mitchell			EPTIONS	
39	Rick Worman	1986-88, 1990	63.8	Dave Dickenson	219/343, 1999	CARE		
SEAS	ON		63.6	Henry Burris	281/442, 2011	966	Allen Pitts	1990-2000
48	Doug Flutie	1994	63.2	Jeff Garcia	230/364, 1995	805 553	Nik Lewis	2004-14
44	Doug Flutie	1993	63.0 62.5	Jeff Garcia Jeff Garcia	349/554, 1998	470	Tom Forzani Travis Moore 199	1973-83 4, 1996-2002
40	Peter Liske	1967	62.1	Eagle Day	354/566, 1997 177/285, 1964	468	Vince Danielsen	1994-2001
39	Henry Burris	2008	61.9	Marcus Crandell	239/386, 2001	460	David Sapunjis	1990-96
38	Henry Burris	2010	61.9	Peter Liske	271/438, 1968	443	Herm Harrison	1964-72
36	Dave Dickenson	2000	61.2	Doug Flutie	403/659, 1994	417	Marquay McDaniel	2012-17
34 33	Henry Burris Jeff Garcia	2007	61.0	Eagle Day	228/374, 1963	406	Ken-Yon Rambo	2005-11
32	Bo Levi Mitchell	1997 2016	60.9	Henry Burris	265/435, 2005	368	Rudy Linterman	1968-77
32	Doug Flutie	1992	60.5	Henry Burris	285/471, 2007	318	Jeremaine Copeland	2005-09
31	Peter Liske	1968	GAME	(MIN. 10 ATTEN		313	Gerry Shaw	1965-74
31	Rick Johnson	1986	87.9	Bo Levi Mitchell, 2	9/33	308	Terry Vaughn	1995-98
28	Jeff Garcia	1998		at Wpg., July 26, 2		299	Willie Burden	1974-81
26	Marcus Crandell	2002	85.0	Mike McCoy, 17/2		294	Kelvin Anderson	1996-2002
26	Bo Levi Mitchell	2015	84.0	at Tor., Oct. 9, 199 Henry Burris, 21/2		292	Willie Armstead	1976-83
25	Kevin Glenn	2012	04.0	vs Wpg., Oct. 30,		291	Terry Evanshen	1966-69
25	Jeff Garcia	1995	82.9	Henry Burris, 29/3		260	Emanuel Tolbert	1985-88
25	Jeff Garcia	1996		at Edm, Sept. 10,		SEAS		
23	Henry Burris	2005	81.3	Marcus Crandell, 1		126	Allen Pitts	1994
23	Henry Burris	2006	79.2	vs Mtl., July 19, 20 Bo Levi Mitchell,		118	Allen Pitts	1991
23	Bo Levi Mitchell	2017	15.2	at Tor., Aug. 3, 2		111	David Sapunjis	1995
GAME	E		78.9		at Tor., July 7, 2012	103	Allen Pitts	1992
6	Peter Liske vs Wp		78.9	Henry Burris, 15/1		103	David Sapunjis	1993
6	Doug Flutie vs Wp Jeff Garcia vs Edn			vs Ssk., Oct. 1, 20		100 100	Nik Lewis Allen Pitts	2012 1995
6 6	Dave Dickenson	1., Sept. 4, 1995	78.9 78.6	Henry Burris, 15/1 Kevin Glenn, 22/2	9 at BC, Oct. 8, 2011	100	Ken-Yon Rambo	2008
Ü	at Ssk., July 28, 2	2000	70.0	at Mtl., July 12, 20		97	Allen Pitts	1999
5	Doug Flutie at Wp		78.1	Bo Levi Mitchell, 2		96	Terry Evanshen	1967
5	Doug Flutie			vs Edm., Sept. 5, 2		96	Allen Pitts	1998
_	vs Shreveport, Oct	t. 21, 1994	77.1	Bo Levi Mitchell, 2		93	Nik Lewis	2011
5	Dave Dickenson at Wpg., July 24,	1008	70.7	at Wpg., Sept. 25,		91	Vince Danielsen	1997
5	Jeff Garcia at BC,		76.7	Kevin Glenn, 23/3 vs Edm, Sept. 3, 2		90	Nik Lewis	2010
5	Marcus Crandell	.,	76.0	Henry Burris, 19/2		88	Ray Alexander	1986
	at Wpg., Aug. 23,			vs Ham., Oct. 29,		87	Eric Rogers	2015
5		sk., Sept. 15, 2007	76.0	Drew Tate, 19/25	at Ssk., July 7, 2013	87	Nik Lewis	2008
5 5		tl., Sept. 12, 2008 pg., Oct. 18, 2008	INTE	RCEPTIONS 1	THROWN	86	Marquay McDaniel	2015
			CAREI	ER		86	Allen Pitts	1996
	PLETION PER		127	Jerry Keeling	1961-72	83	Vince Danielsen	1998
66.7	Kevin Glenn	2012-13	111	Henry Burris	1997-99, 2005-11	83	Marquay McDaniel	2016
66.4	Drew Tate	2009-16	101 86	Peter Liske Keith Spaith	1966-68, 1973-74 1948-54	82	David Sapunjis	1996
65.6	Bo Levi Mitchell	2012-17	71	Doug Flutie	1992-95	81	Jeremaine Copeland	2009
65.1	Dave Dickenson	1997-2000, 2008	60	Marcus Crandell	2001-04	81	Terry Vaughn	1997
63.9	Mike McCoy	1999	57	Rick Johnson	1985-88	81	Terry Vaughn	1998
63.6	Kevin Feterik	2001-03	56	Eagle Day	1961-66	80	Nik Lewis	2005
63.4	Ben Sankey	2000-02, 2007-08	52 45	Jeff Garcia Jim Lindsey	1994-98 1971-73	GAME		
61.8	Jeff Garcia	1994-98	45 45	Bo Levi Mitchell		16	Brian Wiggins at Ssk., Oct. 23, 1993	
61.6	Henry Burris	1997-99, 2005-11	42	Danny Barrett	1983-85, 1989-91,	14	Mike Levenseller	
60.4	Doug Flutie	1992-95			1996		vs Ssk., Aug. 19, 1984	
58.8	Eagle Day	1961-66	40	John Hufnagel	1976-79	13	Chuck Holloway	
58.6	Joe Barnes	1985	SEASO		1000	40	vs Ssk., Sept. 15, 1958	
58.1	Peter Liske	1966-68, 1973-74	30 28	Doug Flutie Peter Liske	1992 1968	13	David Sapunjis at Birmingham, Aug. 26,	1005
57.5	Ken Johnson	1978-81	28	Jerry Keeling	1969	12	Marquay McDaniel	.550
56.3	Joe Kapp	1959-60	27	Jerry Keeling	1972	-	at BC, Nov. 7, 2014	
SEAS			27	Rick Johnson	1986	12	Nik Lewis	
68.0	Bo Levi Mitchell	412/606, 2016	25	Peter Liske	1967	10	vs Mtl., July 1, 2012	
67.1	Doug Flutie	223/332, 1995	24 22	Eddie LeBaron Gerry Dattilio	1954 1982	12	Terry Evanshen vs Wpg., Sept. 4, 1967	
66.7	Kevin Glenn	325/487, 2012	21	Jerry Keeling	1970	12	Herm Harrison	
66.6 66.2	Kevin Glenn Henry Burris	223/335, 2013 370/559, 2010	21	Peter Liske	1973	-	vs Ssk., Sept. 29, 1968	
65.6	Bo Levi Mitchell	555/364, 2015	GAME			12	Allen Pitts at Ssk., Sept.	22, 2000
64.6	Bo Levi Mitchell	264/417, 2014	6 6	Gerry Dattilio at To	or., July 8, 1982 m., Oct. 16, 1988	12	Ken-Yon Rambo	
64.5	Henry Burris	381/591, 2008	6	Doug Flutie vs Edi			at Ssk., Oct. 13, 2008	

64.0 Kevin Feterik

64.3 Dave Dickenson

317/493, 2000

119/186, 2003

5

4

Steve Taylor at Edm., Sept. 6, 1991

Troy Kopp vs Edm., Sept. 4, 2000

Several tied at 4

TOUC	:HDOWNS		1,590	Ray Alexander	1996	LON	GEST PASS PL	AYS
CAREE	ER		1,492	Allen Pitts	1995	109	Terry Evanshen (fr	om Jerry Keeling)
117	Allen Pitts	1990-2000	1,484	David Sapunjis	1993		at Wpg., Sept. 27,	1966
65	Nik Lewis	2004-14	1,477	Larry Willis	1987	106	Pee Wee Smith (D	
62	Tom Forzani	1973-83	1,473	Ken-Yon Rambo	2008		vs Ham., Oct. 30,	
57	Travis Moore 1994	1, 1996-2002	1,451	Larry Willis	1989	105	Willie Armstead (k	en Johnson)
50	Willie Armstead	1976-82	1,449		1999		vs Ssk., Nov. 4, 19	
46	David Sapunjis	1990-96	1,448	Eric Rogers	2015	104	Bill McKenna (Dor	
43	Jeremaine Copeland	2005-09	1,431	Travis Moore	2000		vs Ssk., Oct. 24, 1	
43	Terry Evanshen	1966-69	1,379	Nik Lewis	2005	104	Terry Vaughn (Jef	
43	Herm Harrison	1964-72	1,372		1998		at Ssk., June 23,	
39	Ken-Yon Rambo	2005-11	1,328		1988	102	Maurice Price (Bo	
34	Gerry Shaw	1965-74	1,328	Emanuel Tolbert	1988		vs Mtl., June 28, 2	
33	Vince Danielsen	1994-2001	1,317	David Sapunjis	1992	101	Willie Armstead (k	
30	Emanuel Tolbert	1985-88	1,309	Allen Pitts	1996		vs Wpg., Nov. 5, 1	
SEASO			1,306	Herm Harrison	1968	100	Lovell Coleman (E	
21	Allen Pitts	1994	GAME				vs Wpg., Oct. 23,	
17	Terry Evanshen	1967	237	Herm Harrison		100	Ken-Yon Rambo (H	Henry Burris)
15	Allen Pitts	1991		vs Ssk., Sept. 29, 196			vs Mtl., Oct. 1, 20	
15	David Sapunjis	1993	230	Brian Wiggins at Ssk.,		97	Moody Jackson (F	
15	Travis Moore	2000	216	Bob Shaw at Edm., Oc			vs Mtl., Sept. 24,	
15	Romby Bryant	2010	211	Romby Bryant vs Edm.	, Oct. 23, 2009	95	Rupe Andrews (St	
13	Allen Pitts	1992	210	Darnell McDonald		~~	at Ssk., Aug. 23,	
2	Jeremaine Copeland	2009		at Mtl., July 19, 2003		95	Ron Robinson (Ke	
12	Herm Harrison	1970	208	David Sapunjis		33	vs Wpg., Oct. 19,	
12	Gerry Shaw	1972		at Birmingham, Aug. 2	6, 1995		10 11pg., Oct. 13,	
12	Will Moore	1993	200	Derrick Crawford		IAL	TERCEPTI	ONS
12	David Sapunjis	1995		at Wpg., Aug. 28, 199	0			
1	Paul Salata	1952	199	Ryan Thelwell vs Edm.		CARE	ER	
11	Emanuel Tolbert	1932	196	Allen Pitts	-	50	Larry Robinson	1961-74
11	Derrick Crawford	1986		at Las Vegas, Sept. 16	, 1994	35	Harvey Wylie	1956-6
11	Will Moore	1990	193	Derrick Crawford		34	Terry Irvin	1977-83
11	Allen Pitts			at Wpg., Aug. 28, 199	0	30	Frank Andruski	1966-73
11	Allen Pitts	1995 1996	192	David Sapunjis at Ott.,		28	Wayne Harris	1961-7
11			190	Travis Moore at Wpg.,		28	Jerry Keeling	1961-7
	Allen Pitts	1998	190	Marken Michel		27	Ron Hopkins	1983-9
11 Carae	Marc Boerigter	2001		vs Ham., July 29, 20	17	26	Al Burleson	1976-8
GAME			CONS	ECUTIVE GAMES		26	Howard Starks	1966-67, 1969-75
4	Herm Harrison			A RECEPTION		24	Keon Raymond	2008-15
	at Wpg., Sept. 2, 1970	17 1000	166	Nik Lewis	2004-14	24	Ray Odums	1977-84
3 3	Bobby Taylor vs Ssk., Oc		85	Allen Pitts	1990-95	23	Darrell Moir	1979-85
	Larry Willis at Ssk., Aug.		82	Allen Pitts	1996-2000	22	Greg Knox	1992-98
3	Larry Willis vs BC, Oct. 1	4, 1989	81	Ken-Yon Rambo	2006-2011	22	Greg Peterson	1984-9
3	Derrick Crawford		78	Marquay McDaniel	2012-17	21	Jackie Kellogg	1995-200
	at Wpg., Aug. 28, 1990		60	Herm Harrison	1968-72	21	Richie Hall	1983-8
3	Brian Wiggins at Ssk., Oc	et. 23, 1993	55	Marquay McDaniel	2012-15	20	Marvin Coleman	1994-2000
3	Allen Pitts		55	Larry Willis	1986-89	20	Bernie Morrison	1978-88
	vs Shreveport, Oct. 21, 1			ECUTIVE SEASONS	1000 00	SEAS		
3	Allen Pitts vs Edm., Sept.			A RECEPTION		10	Harvey Wylie	1959
3	Travis Moore at Wpg., Au		11	Tom Forzani	1973-83	10	Vernon Roberson	197
3	Romby Bryant vs Ham., 0	oct. 29, 2010	11	Allen Pitts	1990-2000	10	Chris Major	1988
3	Romby Bryant		11	Nik Lewis	2004-14	10	Greg Knox	1994
	at Ham., Sept. 25, 2011		8	Vince Danielsen	1994-2001	9	Rae Ross	1958
3	Nik Lewis vs Ssk., July 1:		7	David Sapunjis	1990-96	9	Larry Robinson	1963
3	Maurice Price vs Edm., S	ept. 2, 2013	7	Kelvin Anderson	1996-2002	9	Al Burleson	1979
YARD	05		7	Travis Moore	1996-2002	8	Clare Exelby	1960
CARE					1330-2002	8	Richie Hall	1986
	Allen Pitts	1990-2000	100-	YARD GAMES		8	Al Jordan	1996
	Nik Lewis	2004-14	CARE			8	Jackie Kellogg	199
	Tom Forzani		64	Allen Pitts	1990-2000	8		
7,536		1973-83	28	Nik Lewis	2004-14	GAM	William Hampton	199
		1, 1996-2002	22		194, 1996-2002	3		at recent
	Herm Harrison	1964-72	19	Herm Harrison	1964-72	3	Many players; mo:	
	David Sapunjis	1990-96	17	Larry Willis	1986-89		Greg Knox vs Ham	., UCT. 3U, 1994
5,068	Vince Danielsen	1994-2001	17	David Sapunjis	1990-96	RET	URN YARDS	
,995	Ken-Yon Rambo	2005-11	SEAS		.550 50	CARE		
5,555	Marquay McDaniel	2012-17	11	Allen Pitts	1994	756	Keon Raymond	2008-201
5,425	Willie Armstead	1976-82	9	Allen Pitts	1991	717	Larry Robinson	1961-7
5,298	Jeremaine Copeland	2005-09	8	Terry Evanshen	1967	676	Frank Andruski	1966-7
1,815	Terry Evanshen	1966-69	8	Allen Pitts	1995	563	Darrell Moir	1979-8
1,809	Rudy Linterman	1968-77	6	David Sapunjis	1993	526	Ray Odums	1977-8
1,752	Emanuel Tolbert	1985-88	6	Allen Pitts		509	Howard Starks	1966, 1969-7
4,732	Gerry Shaw	1967-74		Allen Pitts Allen Pitts	1996	473	Terry Irvin	1977-8
1,328	Larry Willis	1986-89	6		1999	432	William Hampton	1997-9
,257	Terry Vaughn	1995-98	6	Ken-Yon Rambo	2010			
SEASO			5	Allen Pitts	1993	423	Ron Hopkins	1983-9
2,036	Allen Pitts	1994	5	David Sapunjis	1995	421	Greg Peterson	1984-9
,764	Allen Pitts	1991	5	Allen Pitts	1998	408	Harvey Wylie	1956-6
,662	Terry Evanshen	1967	5	Travis Moore	1999	389	Wayne Harris	1961-7
	David Sapunjis	1995	5	Travis Moore	2000	384	Richie Hall	1983-87
1,655								
1,591	Allen Pitts	1992	5 5	Travis Moore Ken-Yon Rambo	2001 2008	369 338	Marvin Coleman Karl Anthony	1994-2000 1990-93

Ken-Yon Rambo

338

2008

Karl Anthony

1990-93

330	Jackie Kellogg	1995-2001	2 2		3-95, 1998-2000
313 306	Dwight Anderson William Fields	2008-10	2	Brian Clark	2004-05
300		2001-04 -95, 1998-2002	2	George White Vernon Roberson	2004-05 1975-76
SEAS		-93, 1990-2002	2	Terry Irvin	1977-83, 1987
246	Dwight Anderson	2010	2	Karl Anthony	1990-93
237	Keon Raymond	2010	2	Mel Jenkins	1984-86
204	Frank Andruski	1973	2	Matt Finlay	1987-95
203	Keon Raymond	2014	2	Rod Pantages	1948-49
202	Darryl Hall	1992	2	Roger Goree	1973-74
193	William Hampton	1999	2	Larry Cates	1974-76
192	Darrell Moir	1983	2	Brandon Browner	2007-10
181	William Fields	2001	SEAS		2007-10
178	Frank Andruski	1971	3	William Hampton	1999
177	John Grace	2004	2	Roger Goree	1974
172	Darrell Moir	1984	2	Vernon Roberson	1975
160	Keon Raymond	2015	2	Larry Cates	1975
159	Terry Irvin	1978	2	Darrell Moir	1983
159	William Hampton	1998	2	Marvin Coleman	1996
158	Larry Robinson	1971	2	Jackie Kellogg	2000
153	Chris Major	1988	2	Greg Frers	2000
GAM		1300	2	John Grace	2004
1138	Jackie Kellogg		2	Dwight Anderson	2010
1100	vs Ham., Sept. 16, 20	nn	2	Keon Raymond	2011
131	William Fields at Edm.		GAM		2011
117	Keon Raymond at Ssk		2	Vernon Roberson	
115	Karl Anthony vs Ssk.,		_	at BC, Oct. 30, 1975	5
113	Nate Terry at Edm., Se		2	Jackie Kellogg	,
112	Mel Jenkins vs Wpg.,		_	vs Ham., Sept. 16, 2	000
111	Greg Knox vs Ham., O				
106	Darrell Moir vs Edm., S			IGEST INTERCEI	PIION
105	Frank Andruski at Ssk		1	TURNS	
100	Keon Raymond		117	Keon Raymond at S	
	vs Ham., Oct. 20, 201	2	115	Karl Anthony vs Ssk	
98	Keon Raymond		112	Mel Jenkins vs Wpg	
	vs Ham., June 26, 20	15	111	Greg Knox vs Ham.,	Oct. 30, 1994
95	John Grace vs Wpg., A	Aug. 7, 2004	110	Jackie Kellogg	2000
92	Brian Clark at Ham., S		440	vs Ham., Sept. 16,	2000
90	Larry Robinson at Wpg	g., Sept. 1, 1971	110	William Fields	04 (0 1 1)
89	Dwight Anderson		106	at Edm., Sept. 7, 20	
	vs Edm., Aug. 15, 201	0	105	Darrelli Moir vs Edm	
88	Darryl Hall vs Ssk., Oc	t. 18, 1992	100	Frank Andruski at Sa	sк., sept. 9, т97 г
86	Davis Sanchez		100	Keon Raymond vs Ham., Oct. 20, 20	112
	vs Wpg., Sept. 14, 20	03	98	Keon Raymond	112
86	Dwight Anderson		30	vs Ham., June 26, 2	015
	vs Ham., Oct. 29, 201		92	Brian Clark at Ham.,	
84	George White vs BC, S		32	Dilan Olark at Hain.,	Jept. 17, 2003
82	John Grace vs Mtl., Ju	ine 27, 2004	DI	INTING	
80	William Hampton		FU	INITING	
	at Mtl., July 29, 1999		PUN	ITS	
79	Anthony Prior		CAR		
	vs Ham., Sept. 16, 20	00	1.001		1992-2000
78	Marvin Coleman		804	Mike McTague	1979-84
	vs Edm., Sept. 2, 199	6	757	Burke Dales	2005-11
78	Greg Knox (50) to		707	Jim Furlong	1962-73
	Anthony McClanahan		707 704	Rob Maver	2010-17
	vs Wpg., June 29, 199		605	Keith Spaith	1948-54
77	Derrick Taylor vs Ssk.,		461	Glenn Harper	1986-88
74	Darryl Hall at BC, July		451	Duncan O'Mahony	2001-03, 2007
73	Terry Irvin vs Ssk., Oc		397	Brent Matich	1989-91
70	Kevin Johnson vs Tor.,	Sept. 18, 1999	301	Ted Duncan	1957-58, 1961
67	Jermaine Chatman		245	Ron Stewart	1967-68, 1970
0.7	vs Edm., Nov. 6, 2005	)	SEAS		1001 00, 1070
67	Charleston Hughes		165	Glenn Harper	1988
	vs Ssk., Oct. 21, 2011		163	J.T. Hay	1985
RET	<b>TURNS FOR TOUC</b>	HDOWN	156	Glenn Harper	1986
CADI	EED		1	3101111 11dl pol	1000

330

CAREER 5

5 4

4

4

3

3

3

3

3

3

2

William Hampton

Keon Raymond

Frank Andruski

Larry Robinson

Marvin Coleman

Dwight Anderson

Jackie Kellogg

Darrell Moir

Ray Odums

John Grace

Jamar Wall

Greg Peterson

1997-99

2008-15

1966-73

1979-85

1961-74

1977-84

1994-99

2004-06

2008-10

2012-17

1984-92

137

134

133

131

Jim Furlong

Rob Maver

Brent Matich

Ron Stewart

1995-2001

Jackie Kellogg

1995-2001 2

Greg Frers

1993-95, 1998-2000

UAIL	LII				
1,001	Tony Martino	1992-2000			
804	Mike McTague	1979-84			
757	Burke Dales	2005-11			
707	Jim Furlong	1962-73			
704	Rob Maver	2010-17			
605	Keith Spaith	1948-54			
461	Glenn Harper 1986-				
451	Duncan O'Mahony	2001-03, 2007			
397	Brent Matich	1989-91			
301	Ted Duncan	1957-58, 1961			
245	Ron Stewart	1967-68, 1970			
SEASON					
165	Glenn Harper	1988			
163	J.T. Hay	1985			
156	Glenn Harper	1986			
153	Mike McTague	1982			
152	Duncan O'Mahony	2003			
148	Ted Duncan	1958			
148	Mike McTague	1982			
146	Mike McTague	1979			
144	Brent Matich	1989			
140	Bill Van Burkleo	1971			
140	Glenn Harper	1987			
138	Tony Martino	2000			

1965

2015

1990

1970

GAME						
14	Ted Duncan at Wpg	., Oct. 23, 1961				
14	Mike McTague vs B					
14	Glenn Harper vs Wp	g., Aug. 24, 1988				
13	Jim Furlong vs BC,	Sept. 25, 1965				
13	Jim Furlong vs Wpg	., Oct. 27, 1965				
13	Mike McTague at W	pg., Oct. 8, 1984				
13	Glenn Harper at Wp					
13	Tony Martino at Edr					
13	Burke Dales at Ssk.	, July 8, 2007				
12	Tony Martino at Mtl	., Aug. 25, 2000				
12	Duncan O'Mahony					
12	vs Mtl., June 17, 2003 Duncan O'Mahony					
10	at BC, Aug. 8, 2003	3				
12	Duncan O'Mahony at Tor., Oct. 24, 200	าว				
12	Rob Maver at BC. N					
12	Rob Maver vs Ott.,					
		Aug. 15, 2015				
	YARDS					
CAREE						
	Tony Martino	1992-2000				
	Mike McTague	1979-84				
	Burke Dales	2005-11				
	Rob Maver	2010-17				
	Jim Furlong	1962-73				
	Keith Spaith	1948-54				
19,349	Duncan O'Mahony Glenn Harper					
		1986-88 1989-91				
	Brent Matich					
12,459		1957-58, 1961 1974-78				
	Cyril McFall Ron Stewart					
SEASO		1967-68, 1970				
6.796	Mike McTague	1984				
6,684	Glenn Harper	1988				
6,682	J.T. Hay	1985				
6,487	Glenn Harper	1986				
6,331	Mike McTague	1979				
6,316	Mike McTague	1982				
6,290	Duncan O'Mahony	2003				
6,180	Ted Duncan	1958				
6,118	Rob Maver	2015				
6,116	Brent Matich	1989				
5,986	Glenn Harper	1987				
GAME						
635	Mike McTague vs B					
594	Mike McTague at Ed					
587	Burke Dales at Ssk.					
580	Jim Furlong vs Edm					
580	Mike McTague vs To					
575	Jim Furlong at Ssk.					
575	Rob Maver at BC, N					
547	Rob Maver vs OTT.,					
513	Tony Martino vs Edi					
509	Burke Dales at BC,					
506	Burke Dales vs Edm					
501	Tony Martino vs Ssl					
499	Tony Martino at Mtl	., Aug. 25, 2000				
488	Duncan O'Mahony					
	vs Ssk., July 25, 20	102				

## AVEDACE VADDO

AVERAGE TARDS							
CARE	ER (MIN. 100 PUN)	ΓS)					
45.9	Gerald Kunyk	1975					
45.6	Burke Dales	2005-11					
45.1	Rob Maver	2010-17					
44.1	Mike McTague	1979-84					
43.2	Cyril McFall	1974-78					
43.0	Tony Martino	1992-2000					
42.9	Duncan O'Mahony	2001-03, 2007					
42.8	Bob Meyers	1955					
42.7	Brent Matich	1989-91					
41.8	Bill Van Burkleo	1971					
41.6	Glenn Harper	1986-88					
41.4	Ted Duncan	1957-58, 1961					
40.9	Jim Furlong	1962-73					

SEAS	ON		74	Bob McCarthy	1967	TOL	ICHDOWNS	
48.2	Tony Martino	1998	74	Antonio Warren	2001	CAR		
48.0	Mike McTague	1983	73	Roy Finch	2017	5	Marvin Coleman	1994-2000
47.2	Burke Dales	2011	71	Roy Finch	2016	4	Derrick Crawford	1990-93
46.9	Rob Maver	2016	71	John Senst	1972	4	Pee Wee Smith	1990-95
46.1	Burke Dales	2008	70	Lynn Bottoms	1958	4	Roy Finch	2016-17
46.0	Burke Dales	2009	69	Dick Dupuis	1966	2	Wane McGarity	2003
45.9	Gerald Kunyk	1975	69	Marvin Coleman	1995	SEAS		2000
45.7	Rob Maver	2015	68	Jim Silye	1971	3	Derrick Crawford	1990
45.7	Rob Mayer	2013	67	Markus Howell	2008	3	Roy Finch	2017
45.5	Duncan O'Mahony	2002	GAME			2	Pee Wee Smith	1991
45.5	Burke Dales	2010	14	Rudy Linterman		2	Marvin Coleman	1999
45.1	Cyril McFall	1978		at Edm., Aug. 28, 19	68	2	Wane McGarity	2003
45.0	Burke Dales	2006	12	Jim Silye vs Ssk., Oc				
44.6	Tony Martino	1997	10	Bill Miller vs Edm., Au		LON	IGEST PUNT RET	URNS
44.5	Jim Furlong	1967	VADI			105	Jessie Branch vs Tor.	, Sept. 19, 1964
44.4	Mike McTague	1984	YARI			103	Roy Finch at Tor., A	ug. 3, 2017
GAMI			CARE			97	Roy Finch vs Ham.,	July 29, 2017
60.0	Tony Martino vs Ssk., N	lov. 3. 1996	4,695	Marvin Coleman	1994-2000	96	Markus Howell at Ssk	., Oct. 8, 2007
57.7	Burke Dales vs BC, Sep		2,451	Pee Wee Smith	1990-95	95	Rupe Andrews vs Edr	n., Oct. 2, 1954
57.4	Mike McTaque vs Ssk.,		2,317	Richie Hall	1983-87	95	Lepoleon Ingram	
57.0	Tony Martino vs Mtl., Ju		2,196	Jim Silye	1969-75		at Ott., Oct. 18, 1981	
56.4	Rob Maver vs Ham., Jul		2,193	Roy Finch	2016-17	93	Glen Christian vs Ssk	., Aug. 28, 1954
56.0	Burke Dales vs Ssk., Oc		2,030	Markus Howell	2006-09	90	Roy Finch vs Edm.,	
56.0	Burke Dales at Ssk., Jul		1,788	Lynn Bottoms	1954-60	87	Pee Wee Smith at Ha	
55.8	Tony Martino vs Ssk., A		1,637	Larry Taylor	2011-13	85	Stacey Dawsey at Ssl	
54.7	Burke Dales at Edm., Se		1,580	Terry Vaughn	1995-98	85	Roy Finch vs Edm., S	ept. 5, 2016
54.7	Tony Martino at Tor., Ju		1,555	Harvey Wylie	1956-64	83	Marvin Coleman at To	
54.4	Burke Dales vs Ham., A		1,461	Derrick Crawford	1990-93	82	Derrick Crawford	
54.4	Tony Martino vs Ham., (		1,461	Tom Forzani	1973-83		at Edm., Sept. 7, 199	0
53.7	Burke Dales vs BC, July		SEAS			81	Marvin Coleman	
53.6	Tony Martino vs Edm., (		1,200	Roy Finch	2017		at Wpg., Aug. 27, 199	99
54.2	Cyril McFall vs Wpg., No		993	Roy Finch	2016	80	Pee Wee Smith at Tor	
54.0	Duncan O'Mahony	04. 0, 1070	946	Marvin Coleman	2000			
04.0	vs Edm., Sept. 14, 200	12	796	Derrick Crawford	1990	- KI	CKOFF RETU	IRNS
53.8	Tony Martino	, <u>L</u>	793	Marvin Coleman	1995			
00.0	at Sacramento, July 17,	1993	768	Gary Allen	1986	CARL		
53.4	Rob Maver vs Edm., Sej		764	Antonio Warren	2001	226	Ron Hopkins	1983-91
52.3	Duncan O'Mahony	pt. 0, 2010	746	Markus Howell	2007	223	Marvin Coleman	1994-2000
02.0	vs Edm., Sept. 2, 2002		738	Richie Hall	1987	151	Harvey Wylie	1956-64
52.0	Rob Maver vs Tor., Sept		729	Jim Silye	1975	140	Larry Taylor	2011-13
52.0	Burke Dales vs Ssk., Oc		714	Marvin Coleman	1996	115	Pee Wee Smith	1990-95
		J. 21, 2011	713	Pee Wee Smith	1991	87	James Sykes	1978-83
LON	IGEST PUNTS		668	Rudy Linterman	1968	78	Rudy Linterman	1968-77
95	Cyrill McFall vs Wpg., N		663	Wane McGarity	2003	75	Markus Howell	2006-09
92	Mike McTague vs Edm.,	Sept. 3, 1984	647	Marvin Coleman	1999	74	Antonio Warren	2001-02
90	George Alexander		639	Dennis Meyer	1976	73	J.R. Ruffin	2006-08
	at Regina, Sept. 21, 19	46	635	Marvin Coleman	1998	71	Derrick Crawford	1990-93
89	Mike McTague at Wpg.,	July 28, 1983	GAME			70	Kelvin Anderson	1996-2001
89	Charlie Hebert vs Ssk.,	June 20, 2004	181	Marvin Coleman vs B		SEAS		
88	Rob Maver vs Mtl., June	28, 2014	174	Roy Finch vs BC, S	ept. 16, 2017	63	J.R. Ruffin	2006
87	Jim Furlong vs Ham., Ju	uly 12, 1963	164	Marvin Coleman		58	Antonio Warren	2001
87	Jim Furlong at Ssk., Oc	t. 22, 1967		vs Shreveport, July 2		53	Larry Taylor	2013
86	Burke Dales vs Mtl., Oc	t. 1, 2005	164	Roy Finch at Tor., A		52	Marvin Coleman	1997
86	Jim Furlong at Ham., O	ct. 24, 1964	155	Gary Allen vs Mtl., Se	pt. 14, 1986	50	Ron Hopkins	1990
			148	Mark Guy at Ham., A	ug. 2, 1991	47	Ron Hopkins	1987
PU	NT RETURN	5	147	Wane McGarity		44	Larry Taylor	2012
				vs Mtl., June 17, 200	3	43	Roy Finch	2016
CARE		1004.0000	147	Roy Finch vs Ham.,	July 29, 2017	43	Larry Taylor	2011
453	Marvin Coleman	1994-2000	140	Shaun Falkner vs Ssk	., Oct. 30, 1988	43	Marvin Coleman	1998
391	Jim Silye	1969-75	139	Marvin Coleman		42	Marvin Coleman	1996
287	Lynn Bottoms	1954-60		vs Edm., Sept. 4, 200	00	42	Titus Ryan	2009
257	Harvey Wylie	1956-64	137	Derrick Crawford		41	Pee Wee Smith	1992
231	Pee Wee Smith	1990-95		at Edm., Sept. 7, 199	0	40	Deon Murphy	2010
224	Markus Howell	2006-09	107	Dog Was Cmith at He		37	Ron Honkine	1080

IONINETONNE							
CAREER							
453	Marvin Coleman	1994-2000					
391	Jim Silye	1969-75					
287	Lynn Bottoms	1954-60					
257	Harvey Wylie	1956-64					
231	Pee Wee Smith	1990-95					
224	Markus Howell	2006-09					
221	Richie Hall	1983-87					
193	Larry Taylor	2011-13					
186	Rudy Linterman	1968-77					
181	Tom Forzani	1973-83					
176	Dick Dupuis	1965-67					
SEAS							
120	Jim Silye	1970					
112	Rudy Linterman	1968					
95	Marvin Coleman	2000					
89	Jim Silye	1969					
84	Deon Murphy	2010					
82	Larry Taylor	2013					
81	Pee Wee Smith	1992					
79	Lynn Bottoms	1959					
79	Markus Howell	2007					

7
98

Marvin Coleman at Wpg., Aug. 27, 1999 Glen Christian vs Ssk., Sept. 28, 1954

Pee Wee Smith at Ham., Aug. 2, 1991

137

132

131

122 Pee Wee Smith at Tor., Oct. 20, 1991 119 Wane McGarity vs Tor., July 26, 2003 117 Larry Taylor vs. Ssk., July 19, 2012

113 Roy Finch vs Edm., Sept. 4, 2017 112 Antonio Warren vs Ham., Oct. 8, 2001 111

Roy Finch vs Edm., Sept. 5, 2016 109 Roy Finch vs Tor., Aug. 26, 2017 108 Larry Taylor vs Ham., Sept. 13, 2013

	Hommo	1000 01
223	Marvin Coleman	1994-2000
151	Harvey Wylie	1956-64
140	Larry Taylor	2011-13
115	Pee Wee Smith	1990-95
87	James Sykes	1978-83
78	Rudy Linterman	1968-77
75	Markus Howell	2006-09
74	Antonio Warren	2001-02
73	J.R. Ruffin	2006-08
71	Derrick Crawford	1990-93
70	Kelvin Anderson	1996-2001
SEAS	ON	
63	J.R. Ruffin	2006
58	Antonio Warren	2001
53	Larry Taylor	2013
52	Marvin Coleman	1997
50	Ron Hopkins	1990
47	Ron Hopkins	1987
44	Larry Taylor	2012
43	Roy Finch	2016
43	Larry Taylor	2011
43	Marvin Coleman	1998
42	Marvin Coleman	1996
42	Titus Ryan	2009
41	Pee Wee Smith	1992
40	Deon Murphy	2010
37	Ron Hopkins	1989
35	Marvin Coleman	2000
GAM		
8	Scott Deibert at Wpg.	, Aug. 22, 2003

8 Larry Taylor at Tor., July 7, 2012 Andy McVey at BC, July 22, 1988

7 Derek Holloway

vs Ham., July 30, 1988 7 Wane McGarity vs Ham., July 4, 2004

Ronney Jenkins vs BC, July 29, 2005 Ronney Jenkins at Ott., July 16, 2005 7

Demetris Summers vs Ssk., Oct. 17, 2009

7 Larry Taylor at Mtl., July 12, 2012 Larry Taylor vs Tor., Sept. 21, 2013

	Kon Hopkins	1983-91
4,767	Larry Taylor	2011-13
4,293	Harvey Wylie	1956-64
2,458	Pee Wee Smith	1990-95
2,124	Roy Finch	2016-17
2,028	James Sykes	1978-83
2,008	Antonio Warren	2001-02
1,830	Rudy Linterman	1968-77
1,774	Larry Cates	1974-76
1,672	J.R. Ruffin	2006-08
1,669	Derrick Crawford	1990-93
SEASO		
1,501	Antonio Warren	2001
1,461	J.R. Ruffin	2006
1,297	Marvin Coleman	1997
1,287	Ron Hopkins	1990
1,147	Larry Taylor	2013
1,115	Marvin Coleman	1998
1,098	Ron Hopkins	1987
1,060	Roy Finch	2016
1,039	Marvin Coleman	1996
1,008	Larry Taylor	2011
984	Titus Ryan	2009
924	Pee Wee Smith	1992
911	Deon Murphy	2010
904	Ron Hopkins	1989
901	Larry Cates	1976
900	Larry Taylor	2012
876	Harvey Wylie	1962
816	Pete Thodes	1952
777	Raymonn Adams	2002
766	Marvin Coleman	2000
GAME	Wai viii Ooloman	2000
224	Derrick Crawford	
	at Ham., Oct. 21, 1990	
222	Larry Taylor at Tor., July 7, 2	2012
219	Pete Thodes vs Wpg., Oct.	
210	Jason Armstead	0, 1002
210	vs Ham., Oct. 20, 2012	
209	Ron Hopkins vs Ham., Aug.	3 1990
205	Roy Finch vs Wpg., Sept. 24	
190	Harvey Wylie vs Ssk., Aug.	
189	J.R. Ruffin at BC, Oct. 6, 20	
183	Larry Taylor vs Tor., Sept. 2	
182	Antonio Warren at Tor., Nov	
173	James Sykes at Edm., July	
170	Marvin Coleman vs Tor., Au	
167	Ronney Jenkins at Ott., July	
166	Marvin Coleman at Tor., Oc	
161	Antonio Warren vs BC, Oct.	
160	Raymonn Adams	20, 2001
100	vs Mtl., July 18, 2002	
156	Marvin Coleman	
.00	at Edm., Oct. 27, 1996	
156	Wayne McGarity	
.00	at Mtl., July 15, 2004	
150	Pee Wee Smith at Edm., Jul	v 13 1978
		, .0, 1010
TOUC	:HDOWNS	

YARDS CAREER

Marvin Coleman

5,238 Ron Hopkins

1994-2000 1983-91

TOUCHDOV	VNS
CAREER	

CAK	EEK	
5	Harvey Wylie	1956-64
2	Ron Hopkins	1983-91
2	David West	1951-52
1	John Henry Johnson	1953
1	Eddie Macon	1954
1	Lovell Coleman	1960-67
1	Kelvin Kirk	1978-80
1	Derrick Crawford	1990-93
1	Peewee Smith	1990-95
1	Marvin Coleman	1994-2000
1	Antonio Warren	2001-02
1	James Hundon	2003
1	J.R. Ruffin	2006-08
1	Titus Ryan	2009

SEASON			
1	David West	1951	
1	David West	1952	
1	John Henry Johnson	1953	
1	Eddie Macon	1954	
1	Harvey Wylie	1958	
1	Harvey Wylie	1959	
1	Harvey Wylie	1960	
1	Harvey Wylie	1961	
1	Harvey Wylie	1962	
1	Lovell Coleman	1964	
1	Kelvin Kirk	1979	
1	Ron Hopkins	1989	
1	Ron Hopkins	1990	
1	Derrick Crawford	1990	
1	Peewee Smith	1991	
1	Marvin Coleman	1994	
1	Antonio Warren	2002	
1	James Hundon	2003	
1	J.R. Ruffin	2006	
1	Titus Ryan	2009	
LONGEST KICKOFF RETURNS			

MEN	OI I INC I OINING
112	Dave West at Ssk., Sept. 13, 1952
110	Harvey Wylie vs Ssk., Aug. 29, 1960
105	Harvey Wylie at Wpg., Oct. 5, 1959
105	Lovell Coleman vs Edm., Aug. 7, 1964
104	John Henry Johnson
	vs Edm., Sept. 28, 1953
104	Harvey Wylie vs Ssk., Aug. 19, 1961
104	Titus Ryan vs Mtl., July 1, 2009
103	James Hundon
	vs Edm., Sept. 1, 2003

#### MISSED FIELD GOAL RETURNS LONGEST

128	Ron Hopkins vs Wpg., Sept. 14, 1990
126	Wane McGarity
	vs Edm., Sept. 1, 2003
125	Larry Taylor at Tor., July 7, 2012
122	Larry Taylor at BC, Oct. 8, 2011
121	Jock Sanders at Tor., July 12, 2014
108	Marvin Coleman
	vs Wpg., Sept. 19, 1995

Deon Murphy at Ham., July 10, 2010

Larry Taylor vs Ham., Sept. 13, 2013

#### KICKOFFS

105

103

CARE	EK	
1,369	Mark McLoughlin	1988-2003
577	J.T. Hay	1979-88
565	Rene Paredes	2011-17
544	Larry Robinson	1961-74
451	Sandro DeAngelis	2005-09
214	Cyril McFall	1974-78
190	Rudy Linterman	1968-77
134	Tony Pajaczkowski	1955-65
129	Rob Maver	2010-17
108	Doug Brown	1955, 1958-60
76	Tom Miner	1954-55
64	Duncan O'Mahony	2001-03, 2007
SEAS	ON	
112	Mark McLoughlin	1990

70	rom winer	1954-55
64	Duncan O'Mahony	2001-03, 2007
SEASO	N	
112	Mark McLoughlin	1990
111	Mark McLoughlin	1991
110	Rob Maver	2010
109	Sandro DeAngelis	2009
108	Mark McLoughlin	1994
105	Mark McLoughlin	1995
102	Mark McLoughlin	1992
98	Sandro DeAngelis	2008
96	Mark McLoughlin	1998
94	Mark McLoughlin	1999
91	Mark McLoughlin	1989
90	Mark McLoughlin	1996
90	Mark McLoughlin	2000

88	Mark McLoughlin	1997
88	Rene Paredes	2011
87	Mark McLoughlin	1993
87	Mark McLoughlin	2001
87	Rene Paredes	2012
84	Sandro DeAngelis	2005
84	Sandro DeAngelis	2006
84	J.T. Hay	1986
1/45	nnc	

#### YARDS

CAREE	:n	
80,067	Mark McLoughlin	1988-2003
36,004	Rene Paredes	2011-17
32,755	J.T. Hay	1979-88
31,677	Larry Robinson	1961-74
26,801	Sandro DeAngelis	2005-09
12,023	Cyril McFall	1974-78
11,777	Rudy Linterman	1968-77
7,661	Rob Maver	2010-17
7,159	Tony Pajaczkowski	1955-65
5,748	Doug Brown	1955, 1958-60
3,964	Tom Miner	1954-55
3,619	Duncan O'Mahony	2001-03, 2007
SEASO	N	
6,615	Sandro DeAngelis	2009

SEASO	DN	
6,615	Sandro DeAngelis	2009
6,510	Rob Maver	2010
6,502	Mark McLoughlin	1994
6,476	Mark McLoughlin	1990
6,391	Mark McLoughlin	1991
6,126	Mark McLoughlin	1995
5,891	Sandro DeAngelis	2008
5,843	Mark McLoughlin	1998
5,754	Mark McLoughlin	1992
5,500	Rene Paredes	2012
5,469	Mark McLoughlin	1989
5,431	Mark McLoughlin	1999
5,397	Mark McLoughlin	1996
5,378	Rene Paredes	2016
5,313	Mark McLoughlin	2000
5,289	Rene Paredes	2011
5,286	Mark McLoughlin	1997
5,147	Rene Paredes	2013
5,096	Rene Paredes	2017

#### SINGLES Career

5,089 Mark McLoughlin

22	Rene Paredes	2011-17
18	J.T. Hay	1979-88
9	Mark McLoughlin	1988-2003
8	Larry Robinson	1961-74
7	Rudy Linterman	1968-77
6	Sandro DeAngelis	2005-09
SEA	SON	
5	Rene Paredes	2017

1993

JEAGON			
5	Rene Paredes	2017	
4	Rudy Linterman	1973	
4	J.T. Hay	1979	
4	J.T. Hay	1985	
4	Rene Paredes	2015	
3	J.T. Hay	1981	
3	J.T. Hay	1984	
3	Sandro DeAngelis	2008	

#### FUMBLE RETURNS

CARE	ER	
24	Wayne Harris	1961-72
21	Harvey Wylie	1956-64
17	Larry Robinson	1961-74
15	Alondra Johnso	n 1991-03
15	Sugarfoot Ande	rson 1949-55
14	Matt Finlay	1987-95
13	Bill Pullar	1946-48, 1952-56
12	Bernie Morrison	1978-88
11	Darryl Hall	1990-92, 1996-2000
11	Dave Berry	1946-51
11	Stu Laird	1985-96
SEAS	ON	
_	I I - m M E -	1000

DEAGUN			
3	Harvey Wylie	1956	
5	Sugarfoot Anderson	1952	
5	Larry Carr	1975	
5	Vince Goldsmith	1987	
5	Willie Fells	2002	

#### YARDS

#### CAREER

219	Larry Robinson	1961-74
175	Alondra Johnson	1991-2003
149	Larry Hogue	1983-87
134	Junior Thurman	1989-94
219	Larry Robinson	1961-74
175	Alondra Johnson	1991-2003
149	Larry Hogue	1983-87
134	Junior Thurman	1989-94
117	Sugarfoot Anderson	1949-55
117	Richie Hall	1983-87
114	Matt Finlay	1987-95
114	Dick Suderman 1964-6	68, 1970-72
102	Jerry Keeling	1961-72
101	Darryl Hall 1990-92,	1996-2000
101 SEASO		1996-2000
		1996-2000
SEASO	)N	
114	Dick Suderman	1970
114 114	Dick Suderman Junior Thurman	1970 1991
114 114 102	Dick Suderman Junior Thurman Jerry Keeling	1970 1991 1964
114 114 102 90	Dick Suderman Junior Thurman Jerry Keeling Paul Rowe	1970 1991 1964 1947
114 114 102 90 89	Dick Suderman Junior Thurman Jerry Keeling Paul Rowe Dwaine Carpenter	1970 1991 1964 1947 2009
114 114 102 90 89 85	Dick Suderman Junior Thurman Jerry Keeling Paul Rowe Dwaine Carpenter Chuck Zickefoose	1970 1991 1964 1947 2009 1957
114 114 102 90 89 85 85	Dick Suderman Junior Thurman Jerry Keeling Paul Rowe Dwaine Carpenter Chuck Zickefoose Willie Fells	1970 1991 1964 1947 2009 1957 2002
114 114 102 90 89 85 85 82	Dick Suderman Junior Thurman Jerry Keeling Paul Rowe Dwaine Carpenter Chuck Zickefoose Willie Fells Larry Robinson	1970 1991 1964 1947 2009 1957 2002 1968

#### **TOUCHDOWNS**

Chris Major

Larry Robinson

Rupe Andrews

Larry Hoque

Darryl Hall

Jayson Bray

#### CAREER

77

76

75

73

73

70

4	Sugarfoot Anderson	1949-55
4	Bill Pullar 19	46-48, 1952-56
3	Vince Goldsmith	1985-87
3	Alondra Johnson	1991-2003
3	Junior Thurman	1989-94
2	Frank Andruski	1966-73
2	Larry Hogue	1983-88
2	Paul Clatney	1990-92
2	Woody Strode	1948-50
2	Nik Lewis	2004-14
2	Keon Raymond	2008-14
2	Malik Jackson	2009-12
2	Keenan MacDougall	2012-14
SEAS	ON	
2	Woody Strode	1949
2	Don Beatty	1952
2	Sugarfoot Anderson	1953
2	Vince Goldsmith	1987
2	Junior Thurman	1991
2	Paul Clatney	1991

#### LONGEST FUMBLE RETURNS

Jerry Keeling vs BC, Sept. 2, 1964

90	Paul Rowe vs Wpg., Sept. 8, 1947
88	Don Luzzi (10 yards) to
	Jessie Branch (78)
	at Ott., July 12, 1964
85	Chuck Zickefoose
	vs BC, Aug. 19, 1957
80	Dick Suderman
	at Wpg., Sept. 12, 1970
77	Jim Furlong vs Wpg., Sept. 6, 1965

#### SACKS

#### CAREER Will Johnson 1989-96 99 Charleston Hughes 2008-17 72 Stu Laird 1984-96 Alondra Johnson 1991-2003 43 38 Kent Warnock 1987-92 Harold Hallman 1986-88 38 33 Vince Goldsmith 1985-86 33 Joe Fleming 2000-01, 2003-04 31 Randy Trautman 1982-85 28 Eugene Belliveau 1985-89

#### 2013-17 27 Micah Johnson 26 Demetrious Maxie 2003-07 26 Marvin Pope 1992-97

SEASON			
19	Harold Hallman	1986	
18	Charleston Hughes	2013	
17	Will Johnson	1994	
16	Will Johnson	1990	
16	Kent Warnock	1990	
16	Charleston Hughes	2016	
15	Lyall Woznesensky	1984	
15	Vince Goldsmith	1986	
15	Harold Hallman	1987	
15	Will Johnson	1991	
14	Ed McAleney	1982	
14	Kent Warnock	1989	
14	Cordarro Law	2013	
13	Shawn Lemon	2014	

#### 13 GAME

1988

1969

1954

1984

1996

2002

2005

Harold F	łaliman	
un Edm	June 24	100

Marvin Pope

- Stu Laird vs Edm., June 24, 1986
- 4 Alvis Satele vs Tor., Oct. 13, 1986
- 4 Stu Laird at Edm., Nov. 15, 1988 4 Will Johnson
- vs Las Vegas, Oct. 2, 1994
- 4 Anwar Stewart vs BC, Oct. 26, 2012
- 3 Many tied at 3; most recent -

**Ja'Gared Davis** vs Ssk., Sept. 24, 2017

#### SERVICE TIME

SEL	VAICE LIIVI	5
SEASO	ONS	
16	Mark McLoughlin	1988-2003
14	Larry Robinson	1961-74
14	Jay McNeil	1994-2007
13	Stu Laird	1984-96
13	Alondra Johnson	1991-2003
13	Jamie Crysdale	1993-2005
12	Ron Allbright	1956-67
12	Don Luzzi	1958-69
12	Jerry Keeling	1961-72
12	Wayne Harris	1961-72
12	Jim Furlong	1962-73
11	Tom Forzani	1973-83
11	Bernie Morrison	1978-88
11	Lloyd Fairbanks	1975-82, 1989-91
11	Allen Pitts	1990-2000
11	Nik Lewis	2004-14
11	Randy Chevrier	2005-15
11	Rob Cote	2007-17
10	Gerry Shaw	1965-74
10	Rudy Linterman	1968-77
10	John Helton	1969-78
10	J.T. Hay	1979-88
10	Rocco Romano	1987, 1992-2000
10	Jeff Pilon	2000-09
10	Charleston Hughes	2008-17
10	Brandon Smith	2008-17
GAME	S	
276	Mark McLoughlin	1988-2003
224	Larry Robinson	1961-74

175 Rocco Romano 1987, 1992-2000 Tom Forzani 1973-83 Note: For career records, red indicates a current player as of June 1, 2018. For season

and game records, red indicates a 2017 mark.

1994-2007

1993-2005

1991-2003

1961-72

2004-14

2007-17

1961-72

2005-15 1990-2000

223

216

214

188

184 179

179

178

178

176

1995

Jay McNeil

Jamie Crysdale

Alondra Johnson

Ron Allbright Jerry Keeling

Wayne Harris

Allen Pitts

Randy Chevrier

Nik Lewis

Rob Cote

2

Nik Lewis

# **TEAM RECORDS**



Paul Rowe, Tom Brook and Les Lear (left to right) celebrate the 1948 Grey Cup and the only undefeated season in CFL history.

#### WINS IN Δ SFASON

***	WINDINA DEADON				
15	1993, 1994, 1995, 2014, 2016				
14	2013, 2015				
13	1949-y, 1992, 1996, 2008, 2010, <b>2017</b>				
12	1948-x, 1964-z, 1965-z, 1967-z, 1979-z,				
	1998, 1999, 2000, 2012				
11	1986, 1990, 1991, 2005, 2011				

#### LOSSES IN A SEASON

14	2004
13	1985-z, 2003
12	1953-z, 1955-z, 1956-z
-	1976-z, 1977-z, 1988, 2002
x-12-game season	l

y-14-game season z-16-game season

#### MOST CONSECUTIVE VICTORIES

1948-1949

#### MOST CONSECUTIVE HOME VICTORIES

1992-1995

#### POINTS SCORED

г	U	ш	A	ı	_	•
S	E/	۱S	(	)(	V	

535 2012

SE	ASON	
698	3 1994	1
646	1993	3
631	1995	5
626	3 2010	)
608	3 1996	6
607	1992	2
604	1 2000	)
596	1991	
595	2008	3
588	3 1990	)
586	2016	3
558	1998	3
549	2013	3

#### GAME

62	at Mtl., July 10, 1996 (62-22)
62	vs BC, July 29, 1994 (62-21)
60	vs Ham., July 29, 2017 (60-1)
59	vs Mtl., Sept. 29, 2017 (59-11)
58	vs Wpg., July 23, 1994 (58-19)
57	vs Wpg., Sept. 20, 1992 (57-29)
57	at Ott., July 13, 1995 (57-7)
56	vs Edm., Aug. 15, 2010 (56-15)
55	vs Ham., Oct. 17, 1982 (55-48)
55	at BC, Aug. 20, 1998 (55-9)
55	vs Ham., Oct. 29, 2010 (55-24)
54	at BC, Oct. 27, 1990 (54-29)
54	vs Wpg., July 6, 1993 (54-34)
54	vs Ssk., Aug. 19, 1994 (54-15)
54	at Ssk., July 27, 1990 (54-16)

#### **POINTS ALLOWED**

1991

#### SEASON 566 1990 552

552 2004

527	2007
517	1987
512	2002
502	2003
495	2000
476	2001
476	2011
GAME	
70	at Tor

., Sept. 20, 1990 (18-70) at Ham., Sept. 25, 2011 (36-55) at Edm., June 27, 1987 (16-54) vs Edm., July 21, 1989 (4-54) 54

53 at Ssk., Oct. 3, 1982 (8-53) 52 at Ott., Sept. 12, 1964 (12-52) 52 at Wpg., Aug. 22, 2003 (17-52)

52 at Ssk., July 28, 2000 (52-52) 52 at Edm., Sept. 22, 1956 (0-52) vs BC, July 31, 1981 (29-52)

#### HIGHEST-SCORING GAME

HIGHES L'SCONING GAME		ES L'SCONING GAME
	104	at Ssk., July 28, 2000 (52-52 OT)
	103	vs Ham., Oct. 17, 1982 (55-48)
	99	at Wpg., Aug. 23, 2002 (48-51 OT)
	93	at Ssk., Oct. 23, 1993 (45-48)
	91	at Ham., Sept. 25, 2011 (36-55)
	90	at Ham., Oct. 21, 1990 (48-42)
	90	vs BC, Aug. 17, 2007 (45-45 OT)
	88	at Edm., Sept. 6, 1991 (37-51)
	88	at Tor., Sept. 20, 1990 (18-70)
	88	vs Wpg., July 6, 1993 (54-34)
	88	vs Ssk., Oct. 17, 2009 (44-44 0T)

#### LOWEST-SCORING GAME

at Wpg., Oct. 10, 1949 (3-0) at Wpg., Sept. 9. 1946 (3-1) 4 at Mtl., Sept. 16, 1967 (4-0) at Edm., Sept. 3, 1951 (5-0) vs Wpg., Oct. 12, 1946 (6-0) at Ssk., Sept. 7, 1946 (0-6) at Mtl., Oct. 2, 1961 (6-2) vs Ssk., Sept. 14, 1963 (4-4)

#### LARGEST MARGIN OF VICTORY

59	vs Ham., July 29, 2017 (60-1)
50	at Ott., July 13, 1995 (57-7)
50	at Tor., Sept. 22, 1963 (50-0)
49	at Tor., Aug. 25, 1994 (52-3)
48	vs Mtl., Sept 29, 2017 (59-11)
47	vs Edm., Sept. 6, 2010 (52-5)
45	vs Ott., Aug. 15, 2015 (48-3)

at Tor., Oct. 18, 1993 (51-7) 44 at BC, Aug. 20, 1998 (55-9) 46 at Ott., Sept. 30, 1990 (52-8) 44 44 vs Shreveport, Oct. 21, 1994 (52-8)

42 at Ssk., Sept. 16, 1979 (52-10) 42 vs Ssk., Oct. 17, 1964 (42-0) 42

vs BC, Aug. 18, 1958 (42-0) 41 vs Wpg., Aug. 30, 1954 (41-0) 41 vs BC, July 29, 1994 (62-21)

41

vs Edm., Aug. 15, 2010 (56-15) vs Wpg., Sept. 14, 2012 (44-3)

#### LARGEST MARGIN OF DEFEAT

O,	
52	at Tor., Sept. 20, 1990 (18-70)
52	at Edm., Sept. 22, 1956 (0-52)
50	vs Edm., July 21, 1989 (4-54)
46	at Wpg., Aug. 3, 1976 (3-49)
45	at Mtl., Oct. 8, 1982 (0-45)
45	at Ssk., Oct. 3, 1982 (8-53)
44	at BC, Aug. 8, 2003 (4-48)
43	vs Wpg., Oct. 25, 1985 (4-47)
43	at Wpg., Aug.18, 1960 (7-50)
41	at Ssk., July 8, 2007 (8-49)
40	at Ott., Sept. 12, 1964 (12-52)

#### TAMPS

HIGI	HEST SHUTOUT BY ST
50	at Tor., Sept. 22, 1963
42	vs BC, Aug. 18, 1958
42	vs Ssk., Oct. 18, 1964
41	vs Wpg., Aug. 30, 1954
34	vs BC, Sept. 4, 1954
31	at Tor., Sept. 13, 1992

#### at Tor., Sept. 13, 1992 PS

HIGH	HEST SHUTOUT OF STAME
52	at Edm., Sept. 22, 1956
45	at Mtl., Oct. 8, 1973
38	at Edm., Sept. 5, 2003
33	at Ssk., Oct. 27, 1956
33	at Edm., July 4, 1988
27	at Ham., Sept. 11, 1972

#### FEWEST POINTS SCORED IN A SEASON

14 games	152	1950
16 games	209	1955
	214	1973
	221	1957
18 games	323	2003
	395	1988

#### FEWEST POINTS ALLOWED IN A SEASON

14 games	77	1949
16 games	165	1954
	209	1970
	218	1971
18 games	346	2015
	347	2014
	349	2017
	355	1994
	365	1996

#### TOUCHDOWNS SCORED

#### SEASON

82	1994	
70	1993	
70	2010	
67	1995	
64	1992, 2000	
63	1991	
61	1990, 1996, 1998, 2008	
58	2016	
57	2012	
56	2014	
56	2005	

00	2014
56	2005
GAME	
8	vs Ssk., Oct. 10, 1959
	vs Wpg., July 23, 1994
	vs BC, July 29, 1994
	at Ott., July 13, 1995
	vs Ham., July 29, 2017
7	vs Wpg., Oct. 15, 1967
	at Ssk., Sept. 16, 1979
	vs Ham., Oct. 17, 1982
	at BC, Oct. 27, 1990
	vs Wpg., Sept. 20, 1992
	at Tor., Oct. 18, 1993
	at Mtl., July 10, 1996
	at BC, Aug. 20, 1998

vs Edm., Aug. 15, 2010 vs Ham., Oct. 29, 2010 24 times; most recent

vs Mtl., Sept. 29, 2017

#### TOUCHDOWNS ALLOWED IN A SEASON

59	1990
57	1991
53	1987
53	2007
52	2011
50	1989
50	2000
50	2002
49	1997
48	2001
46	1988
46	2004
46	2012

2013

46

#### MOST FIELD GOALS MADE

SEASUN		
56	2006	
56	2016	
55	1996	
54	2013	
53	2017	
50	1995, 2008	
48	1989, 1999	
47	1993	
46	1991	
45	1990	
44	1992	

#### GAME vs Ssk., Aug. 5, 1996 vs Tor., Sept. 23, 2006 6 6 at Ssk., July 6, 2006

6 vs BC, Oct. 31, 1982 6 at BC, July 11, 1991 vs Ssk., Oct. 22, 1995 6 vs Ssk., Nov. 3, 1996 6 at Mtl., Aug. 28, 1998 at Wpg., July 14, 2000

CON SEAS	<i>iverts made</i> Son	
80	1994	
70	2010	
63	1992, 1993, 1995, 2000	
61	2008	
58	1996	
57	1991, 1998	
56	1990	
56	1998	
54	2005	
53	2014	
51	2007	
50	1997	
GΔM	F	

# vs Wpg., July 23, 1994 vs BC. July 29, 1994

	vs Do, July 29, 1994
	at Ott., July 13, 1995
7	at Ssk., Sept. 16, 1979
	vs Ham., Oct. 17, 1990
	at BC, Oct. 27, 1990
	at Tor., Aug. 25, 1994
	at Mtl., July 10, 1996
	at BC, Aug. 20, 1998
	vs Edm., Aug. 15, 2010

vs Ham., Oct. 29, 2010

SIN	GLES IN A SEASUN
25	1979, 1983
24	1998
23	1990
22	1980, 1984, 1989
20	1992

SAFE	TY TOUCHES IN A SEASO
8	1971
8	2010
7	2004
6	2000
5	2003, 2005, 2007
4	1992, 2001, 2002

#### FIRST DOWNS

SEASO	N
475	1995
458	1994
450	1998
445	2010
444	2008
436	1992
421	1993
406	2007
405	1997
403	2009
402	2011
400	2016
395	2012
394	2013
391	2000
390	1991
389	1999
388	1996
GAME	
42	vs Ssk., Oct. 10, 1959
42	at Ott., July 13, 1995
36	vs Ssk., Aug. 13, 1998

#### at Edm., Sept. 10, 1999 at Edm., Sept. 10, 2010 FIRST DOWNS PASSING

at Ssk., Aug. 7, 1992

vs Ott., Aug. 21, 1981 at Shreveport, July 8, 1995

at Ham., Oct. 18, 1998

34

33

33 33

33

SEASO	ON	
319	1995	
289	1993	
285	1992	
282	1994	
282	1998	
260	2007	
253	2010	
252	2008	
247	1997	
245	1991	
243	2000	
GAME		

#### 32 32 at Ott., July 13, 1995 vs Edm., Sept. 4, 1995 29 at Ssk., Oct. 23, 1993

25 vs Tor., July 7, 1983 25 vs Tor., July 28, 1990 25 at Ssk., Aug. 7, 1992 23 vs Ssk., July 19, 2012

22 at Mtl., July 19, 2003 vs Wpg., Aug. 16, 2000

#### FIRST DOWNS RUSHING

SEASU	JN
187	1959
176	1960, 1963
171	1961
165	1964
163	1956
162	2010
160	2013
GAME	
21	vs BC Aug 24 1971

GAME	
21	vs BC, Aug. 24, 1971
20	at Ssk., Sept. 16, 1979
18	vs Ham., July 20, 1996
17	at BC, Aug. 5, 1975
17	vs Ham., Aug. 16, 1992
16	Five times; most recent -
	vs Ssk., Aug. 13, 1998

#### FIRST DOWNS ALLOWED IN A SEASON

449	1990
404	1991
395	2005
387	2007
385	1987
384	1988
382	2006

6

382	2002
377	2016
376	2009
367	2004 2011
366	
SEASO	<i>IS RUSHING</i> On
3,113	1963
3,095	1964
3,010	1960
2,928	1961 1959
GAME	1999
387	at BC, Aug. 16, 1962
332	vs Ssk., July 23, 1980
310 303	vs Edm., Aug. 18, 1965
282	vs BC, Aug. 24, 1971 at Ssk., Aug. 14, 1983
280	vs Ham., Oct. 8, 2001
261	vs Wpg., Oct. 5, 2013
247	vs Ssk., July 24, 2010
241 236	vs Edm., Sept. 28, 2012
	vs Ham., July 20, 1996 at Ham., Aug. 9, 2012
230	vs Ssk., Oct. 1, 2011
228	vs Ssk., Sept. 15, 2007
225	vs Ham., Oct. 3, 2003
223 221	vs Ssk., Aug. 9, 2013 at Ssk., Oct. 17, 2010
219	at BC, July 24, 2009
217	vs Wpg., Nov. 1, 2014
216	vs Mtl., Sept. 29, 2017
215	at BC, Aug. 27, 2010
RUSH	HING ATTEMPTS
603	1959
594	1961
570 564	1956 1963
557	1960
GAME	
50 48	vs BC, Aug. 24, 1971 at Ssk., Sept. 15, 1979
47	at BC, Sept. 12, 1971
46	at BC, Aug. 5, 1975
43	vs Ssk., Oct. 1, 1972
YARD SEASO	S PASSING
6,494	1993
6,398	1995
6,263	1992
6,204 5,655	1994 2016
5,627	2000
5,529	1998
5,466	2010
5,453 5,446	1991 2007
5,288	1996
5,270	2008
5,256	1999
GAME 556	at Ott., Aug. 6, 1993
553	vs Ssk., Sept. 29, 1968
547	at Ssk., Oct. 23, 1993
546	vs Edm., Sept. 4, 1995
493 487	at Ott., July 13, 1995 at Ssk., Aug. 7, 1992
481	at Wpg., Aug. 3, 1993
479	at Edm., Aug. 13, 2009
476	at Ssk., July 28, 2000
475 457	at Ssk., June 23, 1996 at Edm., Sept. 10, 1999
454	vs Wpg., Aug. 16, 2000
452	at Mtl., July 19, 2003
445	at BC, Aug. 20, 1998

DΔS	SATTEMPTS	
SEAS		
759	1993	
728	1992	
724	1995	
707 703	1991 1994	
689	2004	
678	1998	
657	1996	
652	2016	
642	1986	
629 629	1988 2007	
GAMI		
63	at Ssk., Aug. 7, 1992	
60	vs Wpg., July 16, 1987	
59	at Edm., Sept. 10, 2004	
57	vs BC, Aug. 8, 1991	
56 52	vs BC, Aug. 8, 1993 vs Tor., July 28, 1993	
52	at Mtl., July 9, 1997	
51	at BC, Nov. 4, 1989	
51	at BC, Aug. 3, 1993	
51	at Ssk., Sept. 27, 1998	
51	vs Ham., July 4, 2004	
PAS SEAS	S COMPLETIONS	
469	1995	
444	1993	
441	2016	
433	1998	
430	1994	
422 414	1992 2010	
394	2015	
393	2008	
391	1997	
386	1996	
385 <b>385</b>	1991 <b>2017</b>	
384	2000	
383	2012	
382	2011	
GAMI		
37 35	at Ssk., Oct. 23, 1993 at Ott., July 13, 1995	
34	at BC, Aug. 29, 1981	
34	vs Tor., July 28, 1993	
34	at Edm., Sept. 10, 2004	
34	at Mtl., July 14, 2017	
33 33	vs BC, Oct. 26, 1968 vs Edm., Sept. 4, 1995	
	ERCEPTIONS	
SEAS		
35	1971	
34	1997	
32	1988	
31 30	1959, 1967, 1970, 2004 1983, 1990, 1994	
GAMI	E	
7	vs Mtl., Sept. 24, 1972	
7	vs Ssk., Sept. 15, 1975	
6	vs BC, Oct. 25, 1970	
6	vs Wpg., Sept. 15, 1971 at Ott., July 21, 1983	
6	at Edm., Aug. 14, 1990	
	ERCEPTION	
RET SEAS	URN YARDS	
596	1971	
555	1975	
545 537	2000	
508	1983 2010	
490	1993	
483	1988	
171	1060	

	GAME	
_	217	vs Ham., Sept. 16, 2000
	205 179	at Wpg., Sept. 1, 1971 vs Ssk., Oct. 10, 1993
	169	at Ssk., Aug. 12, 2011
	158	at Wpg., Sept. 11, 1985
	155 155	vs Mtl., Sept. 24, 1972 at Ssk., Sept. 9, 1973
	145	vs Ssk., Sept. 16, 1975
	135	vs Edm., July 5, 2000
	131	at Edm., Sept. 7, 2001
	PUN	T RETURNS
	SEAS	
	168 154	1970 1968
-	147	1971
	147	1972
	145	1986
	GAME 17	vs Ssk., Sept. 14, 1963
	15	at Edm., Aug. 28, 1968
	15	vs Ham., July 20, 1984
	14 14	at Ham., Aug. 18, 1968
		at Tor., July 22, 1987
	SEAS	T RETURN YARDS
	1,598	2017
_	1,461	1991
	1,447 1,443	1986 1990
	1,278	1988
	1,267	1996
	1,211	1983
	1,211 1,191	1998 2016
	1,189	1995
	1,133	1984
	1,131 1,128	1976 1993
	1,114	2000
	GAME	
	285 229	at Ham., Aug. 29, 1991 vs BC, July 29, 1994
	200	vs Mtl., Aug. 14, 1986
	187	vs Mtl., June 17, 2003
-	174	vs BC, Sept. 16, 2017
	165 <b>164</b>	vs Tor., Oct. 13, 1986 at Tor., Aug. 3, 2017
	164	vs Mtl., Sept. 29, 2017
	160	at BC, Oct. 11, 1987
	160 153	at Ham., Aug. 20, 1993 vs Edm., Sept. 4, 2000
	152	vs Wpg., June 29, 1996
	148	at Wpg., July 24, 1998
	147 <b>147</b>	vs BC, Oct. 11, 1987
-	132	vs Ham., July 29, 2017 at Wpg., Aug. 26, 1999
		OFF RETURNS
	SEAS	DN
	113	1990
	108 91	1991 1987
-	90	2009
	88	1976
	88 82	2004 1992
	81	2012
	80	2003
	80	2011 1993
	79 79	2002
_	78	1997
	78	2007
	78 GAME	2010
	GAME 9	at Ssk., Aug. 20, 1976
	9	at Tor., Sept. 18, 1993
	9	at Ssk., Oct. 23, 1993 Many times; most recent
	0	- at Mtl., July 12, 2012

205

	OFF RETURN YARDS
SEAS	***
2,761	
2,297	
2,163	
2,137	
1,922	
1,866	
1,862	
1,819	
1,759	
1,735	
1,730	
1,711	
GAME	
287	vs Wpg., Oct. 4, 1952
258	at Edm., July 20, 1976
257	at Edm., Aug. 14, 1990
256	at Ham., Oct. 21, 1990
246	at Wpg., July 28, 1990
232	at Wpg., Sept. 1, 1976
232	vs Edm., Sept. 6, 1999
232	at Tor., Nov. 3, 2002
229	at Edm., Sept. 6, 1991
223	vs Ssk., Aug. 20, 1976
222	vs Tor., Aug. 7, 1997
222	at Tor., July 7, 2012
DIME	TC

#### **PUNTS** SEASON

180	1985
175	1970
166	1984
165	1971, 1988
164	1973

#### GAME

Several times; most recent vs Wpg., Aug. 24, 1988

#### **PUNT AVERAGE**

#### SEASON

48.2	1998
47.2	2011
47.1	1983
46.9	2016
46.1	2008
45.9	2009
45.7	2015
45.6	2013
45.5	2002
45.5	2010
45.3	2014
45.1	1975
45.0	2006
GAME	
80.0	vs Tor., July 21, 2007

UAIVIL	
80.0	vs Tor., July 21, 2007
60.0	vs Ssk., Nov. 3, 1996
57.4	vs Ssk., Nov. 6, 1983
57.0	at Tor., July 9, 1998
56.0	vs Ssk., Oct. 17, 2009
56.0	at Ssk., July 8, 2006
55.8	vs Ssk., Aug. 13, 1998
54.7	at Edm., Sept. 8, 2006
54.4	vs Ham., Oct. 13, 1997
54.4	vs Ham., Aug. 6, 2011
54.2	vs Wpg., Nov. 5, 1978
54.0	vs Ott., Sept. 14, 2002

#### **FUMBLES IN A SEASON**

48	1991	
45	1990	
42	1956	
41	1989	
39	1955	
37	1988	
36	1960	
36	1985	
36	1992	
34	1983	

#### **FUMBLES LOST** SON

IN A	SEAS
33	1955
33	1956
31	1990
29	1960
27	1991
26	1957
25	1971

#### SACKS IN A SEASON

SALI	13 IN A 3EA3
85	1986
63	1987
63	2013
62	1989
59	1995
56	1985
54	1982
52	2016
51	1990
50	2014
50	2017
49	2015
49	1983

# SACKS ALLOWED

IN A	SEASON	
75	1985	
73	1987	
73	1991	
63	1988	
59	1999	
55	2000	
52	1989	
52	2006	
51	1982	
47	2001	

#### **PENALTIES** SEASON

-	LAGO	114
2	42	2004
2	31	2007
2	29	1999
2	13	1991
2	13	2003
2	109	1992
2	109	1995
2	:05	1998
1	96	2002
1	94	2006
1	94	2000

#### 194 2000

GAIVIE		
	22	at Edm., Aug. 4, 2007
	22	vs Edm., Sept. 2, 1991
	22	at Tor., Nov. 3, 2002
	22	vs Edm., Sept. 1, 2003
	21	vs Wpg., Oct. 14, 2007
	21	vs Wpg., July 18, 1979
	21	at Wpg., Aug. 23, 2002
	21	vs Mtl., June 27, 2004
	20	at Edm., July 13, 1978
	20	at Ssk., Aug. 14, 2004

#### PENALTY YARDS

PENALI Y YARUS	
SEAS	ON
1,978	2007
1,891	1999
1,883	2004
1,761	1995
1,714	2002
1,711	1991
1,709	1992
1,646	1993
1,633	2010
1,584	2009
1,572	1997
1,524	2011
1,520	2000
1,504	1998
1,480	1990
GAME	
237	at Ott., Sept. 22, 2002
216	vs Edm., Sept. 2, 1991

#### 182 at Edm., Aug. 4, 2007 vs Ott., Aug. 22, 1990 182 178 at BC, Nov. 3, 2007 at Ssk., Oct. 14, 1995 176 vs Mtl., June 27, 2004 175

vs Edm., Sept. 1, 2003

at Ssk., Aug. 14, 2004

vs Mtl., Sept. 12, 2008

#### 172 vs Wpg., July 18, 1979 **TOTAL YARDS GAINED**

SEAS	ON
8,164	1995
7,984	1994
7,894	1992
7,769	2010
7,658	2007
7,553	2000
7,409	2008
7,348	1993
7,167	2016
7,157	1998
6,991	2009
6,954	2011

211

199

191

6,902 2013 6,820 1996 6,786 2012 6,683 1999 6,624 1997 6,591 2001 6,538 2014 6,512 1963 6,492 2017

#### 6,448 1991 GAME

UAIVIL	
661	vs Ssk., Oct. 10, 1959
654	vs Ssk., Oct. 5, 1957
651	vs Edm., Sept. 4, 1995
634	vs Wpg., July 23, 1994
634	at Ssk., July 28, 2000
622	vs Wpg., Oct. 5, 2013
607	at Ssk., Oct. 23, 1993
602	at Edm., Sept. 10, 1999
595	vs BC, Aug. 21, 1992
595	at Ott., July 13, 1995
593	at Ssk., July 18, 1992
590	vs Ssk., Sept. 19, 1968
589	vs Ham., July 16, 1992
587	at Edm., Sept. 10, 2010
579	vs Edm., Sept. 28, 2012
578	at BC, Aug. 20, 1998

Note: Red indicates a 2017 mark.

# INDIVIDUAL PLAYOFF RECORDS

vs Edm., Nov. 10, 1968 (SF)

#### RUSHING

### YARDS

CAREE	:K
1,074	Lovell Coleman
824	Earl Lunsford
744	Ted Woods
500	Jon Cornish
461	Joffrey Reynolds
450	Tony Stewart
428	Doug Flutie
423	Kelvin Anderson
366	James Sykes
362	Hugh McKinnis
318	Eagle Day
283	Jim Dillard
277	Jerome Messam
270	Dave Cranmer
244	Henry Burris
237	Gene Filipski
235	Rudy Linterman

#### GAME

109	LOVEII COIEITIATI
	vs Ssk., Nov. 9, 1964 (SF)
148	Lovell Coleman
	vs Wpg., Nov. 20, 1965 (F)
136	James Sykes
	vs Wpg., Nov. 12, 1978 (SF)
127	Jon Cornish
	at Edm., Nov. 13, 2011 (SF)
127	Joffrey Reynolds
	vs Edm., Nov. 15, 2009 (SF
122	Dave Cranmer

122	Dave Granner
	vs Edm., Nov. 10, 1968 (SF)
119	Lovell Coleman
	at Wpg., Nov. 24, 1962 (F)
119	Lovell Coleman
	ve Wng Nov 13 1965 (F)

117	Ted Woods
	vs Ssk., Nov. 9, 1964 (SF)
113	Tony Stewart
	vs Ham., Nov. 4, 1995 (SF)
112	Jon Cornish
	-+ DO N 10 0010 /F)

112	Jon Cornish
	at BC, Nov. 18, 2012 (F)
109	Jon Cornish
	vs Ssk., Nov. 11, 2012 (SF)
103	Jesse Mims
	at Ssk., Nov. 17, 1971 (F)

Hugh McKinnis at Ssk., Nov. 17, 1971 (F)

#### **CARRIES**

103

19

#### CAREER

205	Lovell Coleman
161	Earl Lunsford
127	Ted Woods
103	Kelvin Anderson
92	Eagle Day
89	Hugh McKinnis
82	Joffrey Reynolds
80	Tony Stewart
80	James Sykes
76	Jon Cornish
66	Jim Dillard
66	Rudy Linterman
55	Doug Flutie
55	Jerome Messam

GAME	
23	Lovell Coleman
	vs Ssk., Nov. 9, 1964 (SF)
21	Kelvin Anderson

Dave Cranmer

21	Kelvin Anderson
	vs Edm., Nov. 14, 1999 (SF)
20	Jim Dillard
	vs Wng Nov 17 1962 (F)

19	Hugh McKinnis
	at Edm., Nov. 8, 1970 (SF)
19	Tony Stewart
	vs Edm., Nov. 12, 1995 (F)
19	Hugh McKinnis
	at Ssk., Nov. 14, 1970 (F)
18	Joffrey Reynolds
	vs Edm., Nov. 15, 2009 (SF
18	Lovell Coleman
	vs Wpg., Nov. 20, 1965 (F)
18	James Sykes
	vs Wpg., Nov. 12, 1978 (SF
18	Lovell Coleman
	at Wpg., Nov. 24, 1962 (F)
18	Jon Cornish
	at BC, Nov. 18, 2012 (F)

#### **TOUCHDOWNS** CAREER

Jon Cornish vs Ssk., Nov. 11, 2012 (SF)

18

8	Earl Lunsford
7	Tony Stewart
6	Lovell Coleman
4	Henry Burris
4	Jerry Keeling
4	Ted Woods
GAME	
3	Tony Stewart
	vs BC, Nov. 20, 199
2	Keith Snaith

	vs BC, Nov. 20, 1994 (F)
2	Keith Spaith
	vs Ssk, Nov. 11, 1948 (F)
2	Doug Flutie,
	vs Edm., Nov. 22, 1992 (F)
2	Tony Stewart
	vs Edm., Nov. 12, 1995 (F)
2	Earl Lunsford
	at Edm., Nov. 13, 1961 (SF)
2	Willie Burden
	vs Wpg., Nov. 12, 1978 (SF)
2	Earl Lunsford
	vs Ssk., Nov. 9, 1963 (SF)
2	Henry Rurris

#### YARDS PER CARRY **CAREER (MIN. 20 CARRIES)** 78 Doug Flutie Gene Filipski

vs Edm., Nov. 13, 2005 (SF)

6.6	Jon Cornish
6.4	Danny Barrett
6.3	Jesse Mims
5.9	Ted Woods
5.7	Joffrey Reynolds
5.6	Tony Stewart
5.5	Dave Cranmer
5.5	Henry Burris
5.2	Lovell Coleman
5.2	Ed Buchanan
GAME	(MIN. 10 CARRIE

GAME	(MIN. 10 CARRI	ES
5.2	Ed Buchanan	

9.1	JOH COMISH
	at Edm., Nov. 13, 2011 (SF
8.2	Lovell Coleman
	vs Wpg., Nov. 20, 1965 (F
8.0	Dave Cranmer
	at Ssk., Nov. 16, 1968 (F)
7.9	Jesse Mims

	at Ssk., Nov. 17, 1971 (F)
7.6	James Sykes
	vs Wpg., Nov. 12, 1978 (SF)
7.5	Joffrey Reynolds

at Calc Nav. 22, 2000 (F)

	at 55k., NOV. 22, 2009 (F)
7.5	Doug Flutie
	vs BC, Nov. 14, 1993 (SF)
7.4	Howard Waugh

	at Wpg., Nov. 9, 1957 (SF)
7.2	Doug Flutie
	vs Edm., Nov. 22, 1992 (F)
7.1	Joffrey Reynolds
	vs Edm., Nov. 15, 2009 (SF)
7.1	Tony Stewart
	vs Ham., Nov. 4, 1995 (SF)
7.0	Lovell Coleman
	vs Wpg., Nov. 13, 1965 (F)

#### PASSING

#### YARDS CAREER

2,821	Eagle Day
2,328	Jerry Keeling
1,845	Henry Burris
1,668	Doug Flutie
1,557	Bo Levi Mitchell
1,381	Peter Liske
1,308	Danny Barrett
1,085	Ken Johnson
844	Dave Dickenson
629	Jeff Garcia
586	Keith Spaith
559	Marcus Crandell

#### GAME

467	Ken Johnson
	vs BC, Nov. 10, 1979 (SF)
448	Jeff Garcia
	vs Edm., Nov. 15, 1998 (F)
420	Danny Barrett
	vs BC, Nov. 10, 1991 (SF)
408	Jerry Keeling
	at Ssk., Nov. 15, 1969 (F)
381	Bo Levi Mitchell
	at Edm., Nov. 22, 2015 (F)
373	Danny Barrett
	at Edm., Nov. 17, 1991 (F)
367	Ken Johnson
	at Wpg., Nov. 9, 1980 (SF)

365	Bo Levi Mitchell
	vs BC, Nov. 20, 2016 (F)
363	Drew Tate
	vs Ssk., Nov. 11, 2012 (SF)
359	Doug Flutie

	vs Ssk., Nov. 13, 1994 (SF)
339	Peter Liske
	vs Edm., Nov. 10, 1968 (SF)

330	Bo Levi Milchell
	vs Edm, Nov 23, 2014 (F)
323	Jerry Keeling
	vs BC, Nov. 8, 1969 (SF)

323	Marcus Crandell
	at Edm., Nov. 18, 2001 (SF)
323	Henry Burris
	at Ssk., Nov. 11, 2007 (SF)
314	Joe Kapp

vs Edm., Nov. 5, 1960 (SF) Doug Flutie vs BC, Nov. 20, 1994 (F)

#### **ATTEMPTS** CARFER

74

60

UNITE	.11
397	Eagle Day
297	Jerry Keeling
225	Doug Flutie
224	Henry Burris
203	Peter Liske
149	<b>Bo Levi Mitche</b>
145	Danny Barrett
130	Ken Johnson
99	Dave Dickenson

Jeff Garcia

Joe Kapp

ìΑ	N	I	Ε
0			

UNITE	
48	Ken Johnson
	at Edm., Nov. 18, 1979 (F)
47	Doug Flutie
47	
	vs Edm., Nov. 21, 1993 (F)
46	Ken Johnson
	at Wpg., Nov. 9, 1980 (SF)
46	Jeff Garcia
	vs Edm., Nov. 15, 1998 (F)
45	Peter Liske
45	
	vs Ssk., Nov. 20, 1968 (F)
43	Jerry Keeling
	at Ssk., Nov. 15, 1969 (F)
42	Gerry Dattilio
	at Wpg., Nov. 14, 1982 (SF)
40	Doug Flutie
40	
	vs Ssk., Nov. 13, 1994 (SF)
гом	PLETIONS
CARE	
198	Eagle Day
153	Jerry Keeling
130	Doug Flutie
131	Henry Burris
110	Peter Liske
97	Bo Levi Mitchell
76	Danny Barrett
10	Daility Dailott
74	V I-b
74	Ken Johnson
66	Dave Dickenson
66 45	
66	Dave Dickenson
66 45	Dave Dickenson
66 45 <b>GAME</b>	Dave Dickenson Jeff Garcia
66 45 <b>GAME</b> 32	Dave Dickenson Jeff Garcia Jeff Garcia vs Edm., Nov. 15, 1998 (F)
66 45 <b>GAME</b>	Dave Dickenson Jeff Garcia Jeff Garcia vs Edm., Nov. 15, 1998 (F) Ken Johnson
66 45 <b>GAME</b> 32 28	Dave Dickenson Jeff Garcia Jeff Garcia vs Edm., Nov. 15, 1998 (F) Ken Johnson vs BC, Nov. 10, 1979 (SF)
66 45 <b>GAME</b> 32	Dave Dickenson Jeff Garcia Jeff Garcia vs Edm., Nov. 15, 1998 (F) Ken Johnson vs BC, Nov. 10, 1979 (SF) Ken Johnson
66 45 <b>GAME</b> 32 28 26	Dave Dickenson Jeff Garcia Jeff Garcia vs Edm., Nov. 15, 1998 (F) Ken Johnson vs BC, Nov. 10, 1979 (SF) Ken Johnson at Wpg., Nov. 9, 1980 (SF)
66 45 <b>GAME</b> 32 28	Dave Dickenson Jeff Garcia Jeff Garcia vs Edm., Nov. 15, 1998 (F) Ken Johnson vs BC, Nov. 10, 1979 (SF) Ken Johnson at Wpg., Nov. 9, 1980 (SF) Doug Flutie
66 45 <b>GAME</b> 32 28 26	Dave Dickenson Jeff Garcia Jeff Garcia vs Edm., Nov. 15, 1998 (F) Ken Johnson vs BC, Nov. 10, 1979 (SF) Ken Johnson at Wpg., Nov. 9, 1980 (SF)
66 45 <b>GAME</b> 32 28 26	Dave Dickenson Jeff Garcia Jeff Garcia vs Edm., Nov. 15, 1998 (F) Ken Johnson vs BC, Nov. 10, 1979 (SF) Ken Johnson at Wpg., Nov. 9, 1980 (SF) Doug Flutie
66 45 <b>GAME</b> 32 28 26 26	Dave Dickenson Jeff Garcia Jeff Garcia vs Edm., Nov. 15, 1998 (F) Ken Johnson vs BC, Nov. 10, 1979 (SF) Ken Johnson at Wpg., Nov. 9, 1980 (SF) Doug Flutie vs Ssk., Nov. 13, 1994 (SF) Bo Levi Mitchell
66 45 <b>GAME</b> 32 28 26 26 25	Dave Dickenson Jeff Garcia Vs Edm., Nov. 15, 1998 (F) Ken Johnson vs BC, Nov. 10, 1979 (SF) Ken Johnson at Wpg., Nov. 9, 1980 (SF) Doug Flutie vs Ssk., Nov. 13, 1994 (SF) Bo Levi Mitchell at Edm., Nov. 22, 2015 (F)
66 45 <b>GAME</b> 32 28 26 26	Dave Dickenson Jeff Garcia  Jeff Garcia vs Edm., Nov. 15, 1998 (F) Ken Johnson vs BC, Nov. 10, 1979 (SF) Ken Johnson at Wpg., Nov. 9, 1980 (SF) Doug Flutie vs Ssk., Nov. 13, 1994 (SF) Bo Levi Mitchell at Edm., Nov. 22, 2015 (F) Jerry Keeling
66 45 <b>GAME</b> 32 28 26 26 25	Dave Dickenson Jeff Garcia  Jeff Garcia vs Edm., Nov. 15, 1998 (F) Ken Johnson vs BC, Nov. 10, 1979 (SF) Ken Johnson at Wpg., Nov. 9, 1980 (SF) Doug Flutie vs Ssk., Nov. 13, 1994 (SF) Bo Levi Mitchell at Edm., Nov. 22, 2015 (F) Jerry Keeling at Ssk., Nov. 15, 1969 (F)
66 45 <b>GAME</b> 32 28 26 26 25	Dave Dickenson Jeff Garcia  Jeff Garcia vs Edm., Nov. 15, 1998 (F) Ken Johnson vs BC, Nov. 10, 1979 (SF) Ken Johnson at Wpg., Nov. 9, 1980 (SF) Doug Flutie vs Ssk., Nov. 13, 1994 (SF) Bo Levi Mitchell at Edm., Nov. 22, 2015 (F) Jerry Keeling at Ssk., Nov. 15, 1969 (F) Joe Kapp
66 45 <b>GAME</b> 32 28 26 26 25 25 25	Dave Dickenson Jeff Garcia  Jeff Garcia vs Edm., Nov. 15, 1998 (F) Ken Johnson vs BC, Nov. 10, 1979 (SF) Ken Johnson at Wpg., Nov. 9, 1980 (SF) Doug Flutie vs Ssk., Nov. 13, 1994 (SF) Bo Levi Mitchell at Edm., Nov. 22, 2015 (F) Jerry Keeling at Ssk., Nov. 15, 1969 (F) Joe Kapp vs Edm., Nov. 5, 1960 (SF)
66 45 <b>GAME</b> 32 28 26 26 25	Dave Dickenson Jeff Garcia  Jeff Garcia vs Edm., Nov. 15, 1998 (F) Ken Johnson vs BC, Nov. 10, 1979 (SF) Ken Johnson at Wpg., Nov. 9, 1980 (SF) Doug Flutie vs Ssk., Nov. 13, 1994 (SF) Bo Levi Mitchell at Edm., Nov. 22, 2015 (F) Jerry Keeling at Ssk., Nov. 15, 1969 (F) Joe Kapp vs Edm., Nov. 5, 1960 (SF) Peter Liske
66 45 <b>GAME</b> 32 28 26 26 25 25 25	Dave Dickenson Jeff Garcia  Jeff Garcia vs Edm., Nov. 15, 1998 (F) Ken Johnson vs BC, Nov. 10, 1979 (SF) Ken Johnson at Wpg., Nov. 9, 1980 (SF) Doug Flutie vs Ssk., Nov. 13, 1994 (SF) Bo Levi Mitchell at Edm., Nov. 22, 2015 (F) Jerry Keeling at Ssk., Nov. 15, 1969 (F) Joe Kapp vs Edm., Nov. 5, 1960 (SF)
66 45 <b>GAME</b> 32 28 26 26 25 25 25	Dave Dickenson Jeff Garcia  Jeff Garcia vs Edm., Nov. 15, 1998 (F) Ken Johnson vs BC, Nov. 10, 1979 (SF) Ken Johnson at Wpg., Nov. 9, 1980 (SF) Doug Flutie vs Ssk., Nov. 13, 1994 (SF) Bo Levi Mitchell at Edm., Nov. 22, 2015 (F) Jerry Keeling at Ssk., Nov. 15, 1969 (F) Joe Kapp vs Edm., Nov. 5, 1960 (SF) Peter Liske
66 45 <b>GAME</b> 32 28 26 26 25 25 25	Dave Dickenson Jeff Garcia  Jeff Garcia vs Edm., Nov. 15, 1998 (F) Ken Johnson vs BC, Nov. 10, 1979 (SF) Ken Johnson at Wpg., Nov. 9, 1980 (SF) Doug Flutie vs Ssk., Nov. 13, 1994 (SF) Bo Levi Mitchell at Edm., Nov. 22, 2015 (F) Jerry Keeling at Ssk., Nov. 15, 1969 (F) Joe Kapp vs Edm., Nov. 5, 1960 (SF) Peter Liske vs Edm., Nov. 10, 1968 (SF) Dave Dickenson
66 45 <b>GAME</b> 32 28 26 26 25 25 25 25	Dave Dickenson Jeff Garcia  Jeff Garcia vs Edm., Nov. 15, 1998 (F) Ken Johnson vs BC, Nov. 10, 1979 (SF) Ken Johnson at Wpg., Nov. 9, 1980 (SF) Doug Flutie vs Ssk., Nov. 13, 1994 (SF) Bo Levi Mitchell at Edm., Nov. 22, 2015 (F) Jerry Keeling at Ssk., Nov. 15, 1969 (F) Joe Kapp vs Edm., Nov. 5, 1960 (SF) Peter Liske vs Edm., Nov. 10, 1968 (SF) Dave Dickenson vs Ssk., Nov. 2, 1997 (SF)
66 45 <b>GAME</b> 32 28 26 26 25 25 25	Dave Dickenson Jeff Garcia  Jeff Garcia vs Edm., Nov. 15, 1998 (F) Ken Johnson vs BC, Nov. 10, 1979 (SF) Ken Johnson at Wpg., Nov. 9, 1980 (SF) Doug Flutie vs Ssk., Nov. 13, 1994 (SF) Bo Levi Mitchell at Edm., Nov. 22, 2015 (F) Jerry Keeling at Ssk., Nov. 15, 1969 (F) Joe Kapp vs Edm., Nov. 5, 1960 (SF) Peter Liske vs Edm., Nov. 10, 1968 (SF) Dave Dickenson vs Ssk., Nov. 2, 1997 (SF) Peter Liske
66 45 <b>GAME</b> 32 28 26 26 25 25 25 25 25 25	Dave Dickenson Jeff Garcia  Jeff Garcia vs Edm., Nov. 15, 1998 (F) Ken Johnson vs BC, Nov. 10, 1979 (SF) Ken Johnson at Wpg., Nov. 9, 1980 (SF) Doug Flutie vs Ssk., Nov. 13, 1994 (SF) Bo Levi Mitchell at Edm., Nov. 22, 2015 (F) Jerry Keeling at Ssk., Nov. 15, 1969 (F) Joe Kapp vs Edm., Nov. 5, 1960 (SF) Peter Liske vs Ssk., Nov. 2, 1997 (SF) Peter Liske vs Ssk., Nov. 2, 1997 (SF)
66 45 <b>GAME</b> 32 28 26 26 25 25 25 25	Dave Dickenson Jeff Garcia  Jeff Garcia vs Edm., Nov. 15, 1998 (F) Ken Johnson vs BC, Nov. 10, 1979 (SF) Ken Johnson at Wpg., Nov. 9, 1980 (SF) Doug Flutie vs Ssk., Nov. 13, 1994 (SF) Bo Levi Mitchell at Edm., Nov. 22, 2015 (F) Jerry Keeling at Ssk., Nov. 15, 1969 (F) Joe Kapp vs Edm., Nov. 5, 1960 (SF) Peter Liske vs Edm., Nov. 10, 1968 (SF) Dave Dickenson vs Ssk., Nov. 2, 1997 (SF) Peter Liske vs Ssk., Nov. 20, 1968 (F) Doug Flutie
66 45 <b>GAME</b> 32 28 26 26 25 25 25 25 25 25	Dave Dickenson Jeff Garcia  Jeff Garcia vs Edm., Nov. 15, 1998 (F) Ken Johnson vs BC, Nov. 10, 1979 (SF) Ken Johnson at Wpg., Nov. 9, 1980 (SF) Doug Flutie vs Ssk., Nov. 13, 1994 (SF) Bo Levi Mitchell at Edm., Nov. 22, 2015 (F) Jerry Keeling at Ssk., Nov. 15, 1969 (F) Joe Kapp vs Edm., Nov. 5, 1960 (SF) Peter Liske vs Ssk., Nov. 2, 1997 (SF) Peter Liske vs Ssk., Nov. 2, 1997 (SF)

#### **TOUCHDOWNS** CAREER

23

MIL	LN
2	Jerry Keeling
2	Bo Levi Mitchel

Gerry Dattilio

Danny Barrett vs BC, Nov. 10, 1991 (SF)

at Wpg., Nov. 14, 1982 (SF)

9	Peter Liske
8	Eagle Day
8	Danny Barrett
7	Henry Burris
7	Marcus Crandell
6	Dave Dickenson
6	Doug Flutie
5	Keith Spaith
4	Ken Johnson
4	Joe Kapp
3	Jeff Garcia
3	Kevin Glenn
3	Drew Tate

GAM	E	INT	ERCEPTIONS	8	Kelvin Anderson	GAM	E
5	Danny Barrett		OWN		vs Edm., Nov. 15, 1998 (F)	197	Willie Armstead
	vs BC, Nov. 10, 1991 (SF)	CAR		8	Allen Pitts		vs BC, Nov. 10, 1979 (SF)
4	Marcus Crandell	18	Jerry Keeling		vs Edm., Nov. 15, 1998 (F)	183	Allen Pitts
	at Edm., Nov. 18, 2001 (SF)	16	Eagle Day	8	Travis Moore		vs Ssk., Nov. 13, 1994 (SF)
4	Keith Spaith	13	Peter Liske		at Edm., Nov. 18, 2001 (SF)	173	Allen Pitts
	vs Edm., Oct. 22, 1952 (SF)	12	Henry Burris	8	Joe West vs Edm., Nov. 22, 2015 (F)	170	vs BC, Nov. 21, 1999 (F)
4	Bo Levi Mitchell vs Edm., Nov. 23, 2014 (F)	8	Doug Flutie			173	Allen Pitts vs BC, Nov. 10, 1991 (SF)
3	Bo Levi Mitchell	6	Danny Barrett		CHDOWNS	154	Ken-Yon Rambo
	vs BC, Nov. 20, 2016 (F)	6 5	Ken Johnson	CARE			at Ssk., Nov. 11, 2007 (SF)
3	Kevin Glenn	4	Jeff Garcia Mike Cawley	7	Allen Pitts	140	Herm Harrison
	at BC, Nov. 18, 2012 (F)	GAM		6	Travis Moore		vs BC, Nov. 8, 1969 (SF)
3	Ken Johnson	4	Peter Liske	5	Terry Evanshen	139	Herm Harrison
	vs BC, Nov. 10, 1979 (SF)	l '	at Ssk., Nov. 22, 1967 (F)	5 5	Herm Harrison		at Ssk., Nov. 22, 1967 (F)
3	Jeff Garcia	4	Ken Johnson	4	Eric Rogers Vince Danielsen	131	Marquay McDaniel
	vs Edm., Nov. 15, 1998 (F)		at Edm., Nov. 18, 1979 (F)	4	Marquay McDaniel	407	vs BC, Nov. 20, 2016 (F)
3	Doug Flutie vs Ssk., Nov. 13, 1994 (SF)	4	Doug Flutie	4	Gerry Shaw	127	Kelvin Kirk vs BC, Nov. 10, 1979 (SF)
3	Joe Kapp	١.	vs Ham., Nov. 4, 1995 (SF)	3	Romby Bryant	127	Peewee Smith
"	vs Edm., Nov. 5, 1960 (SF)	4	Henry Burris	3	Jim Dillard	127	at Edm., Nov. 17, 1991 (F)
3	Marcus Crandell	4	vs Ssk., Nov. 5, 2006 (SF) Mike Cawley	3	Ken-Yon Rambo	126	Dave Cranmer
	vs BC, Nov. 11, 2001 (SF)	4	vs BC, Nov. 19, 2000 (F)	3	Larry Robinson		at Ssk., Nov. 14, 1970 (F)
3	Jerry Keeling	3	Jeff Tedford	3	David Sapunjis	126	Larry Willis
	at Ssk., Nov. 14, 1970 (F)	~	at Edm., Nov. 16, 1986 (SF)	GAME			vs Ssk., Nov. 12, 1989 (SF)
COM	IPLETION	3	Jerry Keeling	2	Kamau Peterson	125	Allen Pitts
	CENTAGE		at Ssk., Nov. 15, 1969 (F)	2	at Edm., Nov. 18, 2001 (SF)	124	vs Edm., Nov. 15, 1998 (F)
CARE		3	Peter Liske	2	Marc Boerigter vs BC, Nov. 11, 2001 (SF)	124	Gerry Shaw vs Edm., Nov. 10, 1968 (SF)
(MIN.	OF 40 ATTEMPTS)		vs Ssk., Nov. 20, 1968 (F)	2	Allen Pitts	123	Bob McCarthy
70.2	Marcus Crandell	3	Peter Liske	-	vs BC, Nov. 10, 1991 (SF)	123	at Ssk., Nov. 15, 1969 (F)
66.7	Dave Dickenson	3	vs Ssk., Nov. 18, 1967 (F)	2	Ken-Yon Rambo	120	Jon Cornish
65.1	Bo Levi Mitchell	3	Jerry Keeling vs Ssk., Nov. 19, 1969 (F)		at Ssk., Nov. 11, 2007 (SF)		vs Edm., Nov. 23, 2014 (F)
63.3	Joe Kapp	3	Danny Barrett	2	Bobby Taylor	117	Jon Henderson
60.8	Jeff Garcia		vs Ssk., Nov. 12, 1989 (SF)		vs Ssk., Nov. 9, 1964 (SF)		vs Ssk., Nov. 13, 1971 (F)
59.3	Keith Spaith	3	Jerry Keeling	2	Johnny Bright	117	Maurice Price
58.5 57.8	Henry Burris		at BC, Nov. 22, 1964 (F)		vs Edm., Oct. 22, 1952 (SF)		vs Ssk., Nov. 11, 2012 (SF)
56.9	Doug Flutie Ken Johnson	3	Henry Burris	2	Gerry Shaw vs Ssk., Nov. 13, 1971 (F)	117	Maurice Price at BC, Nov. 18, 2012 (F)
56.1	Drew Tate		at Ssk., Nov. 22, 2009 (F)	2	Tom Forzani	117	Eric Rogers
54.8	Gerry Dattilio	DE	CEWING	-	vs Wpg., Nov. 12, 1978 (SF)	'''	at Edm., Nov. 22, 2015 (F)
54.2	Peter Liske	KE	CEIVING	2	Emmanuel Tolbert	115	Kamau Peterson
52.4	Danny Barrett	DEC	EPTIONS		at Edm., Nov. 16, 1986 (SF)		at Edm., Nov. 18, 2001 (SF)
51.5	Jerry Keeling	CARI		2	Eric Rogers	113	Allen Pitts
	E (MIN. 20 ATTEMPTS)	78	Allen Pitts	١.	vs Edm., Nov. 23, 2014 (F)		vs Ssk., Nov. 2, 1997 (SF)
77.8	Ken Johnson	66	Herm Harrison	2	Eric Rogers	111	Kamar Jorden
75.0	vs BC, Nov. 10, 1979 (SF)	44	Vince Danielsen		vs BC., Nov. 15, 2015 (SF)	110	vs Edm., Nov. 19, 2017 (F) Herm Harrison
75.0	Bo Levi Mitchell vs BC, Nov. 20, 2016 (F)	44	Gerry Shaw	YARI	DS .	110	vs Wpg., Nov. 13, 1965 (F)
75.0	Marcus Crandell	38	Jim Dillard	CARE		106	Terry Vaughn
70.0	at Edm., Nov. 18, 2001 (SF)	38	Nik Lewis	1,290	Allen Pitts		vs Edm., Nov. 15, 1998 (F)
71.4	Dave Dickenson	38	Pete Manning	1,101	Herm Harrison	106	Joe West
	vs Edm., Nov. 14, 1999 (SF)	35 33	Travis Moore Terry Evanshen	660 580	Gerry Shaw Pete Manning		vs Edm., Nov. 22, 2015 (F)
71.0	Jerry Keeling	31	Lovell Coleman	549	Vince Danielsen	105	Willie Armstead
	vs BC, Nov. 8, 1969 (SF)	31	Bob McCarthy	482	Jim Dillard	104	at Edm., Nov. 18, 1979 (F)
70.8	Dave Dickenson	31	David Sapunjis	436	Traivs Moore	104	Ron Robinson at Wpg., Nov. 9, 1980 (SF)
70.6	at BC, Nov. 21, 1999 (F) Doug Flutie	30	Bobby Taylor	436	David Sapunjis	104	Rudy Linterman
70.0	vs BC, Nov. 20, 1994 (F)	28	Rudy Linterman	427	Terry Evanshen		at Ssk., Nov. 17, 1971 (F)
70.4	Eagle Day	28	Terry Vaughn	421	Bob McCarthy	104	Marquay McDaniel
1	vs Ssk., Nov. 9, 1963 (SF)	23	Kelvin Anderson	413	Nik Lewis		at BC, Nov. 18, 2012 (F)
70.0	Doug Flutie	23 21	Willie Armstead Jeremaine Copeland	409 406	Terry Vaughn Bobby Taylor	103	Bob McCarthy
	vs Edm., Nov. 12, 1995 (F)	21	Dave Cranmer	404	Marquay McDaniel		vs Ssk., Nov. 20, 1968 (F)
69.7	Danny Barrett	21	Marguay McDaniel	397	Willie Armstead	103	Gerry Shaw
00.0	vs BC, Nov. 10, 1991 (SF)	21	James Sykes	391	Romby Bryant	103	vs BC, Nov. 8, 1969 (SF) Terry Vaughn
69.6	Jeff Garcia vs Edm., Nov. 15, 1998 (F)	GAM		374	Rudy Linterman	103	vs Edm., Nov. 12, 1995 (F)
69.4	Peter Liske	12	Allen Pitts	334	Lovell Coleman	102	Romby Bryant
33.4	vs Edm., Nov. 10, 1968 (SF)		vs Ssk., Nov. 13, 1994 (SF)	331	Jeremaine Copeland		vs Ssk., Nov. 11, 2012 (SF)
69.4	Joe Kapp	10	Willie Armstead	330	Ken-Yon Rambo	101	Joe West
1	vs Edm., Nov. 5, 1960 (SF)	9	vs BC, Nov. 10, 1979 (SF) Bob McCarthy	310 306	Maurice Price Peewee Smith		vs Ssk., Nov 17, 2013 (F)
69.4	Dave Dickenson	] "	at Ssk., Nov. 15, 1969 (F)	276	Dave Cranmer	100	Nik Lewis
	vs Ssk., Nov. 2, 1997 (SF)	9	Allen Pitts	252	Ernie Warlick	100	vs Edm., Nov. 15, 2009 (SF)
67.9	Henry Burris	-	vs BC, Nov. 21, 1999 (F)	248	Eric Rogers	100	Bob Shaw at Edm., Oct. 25, 1952 (SF)
65.7	vs Ssk., Nov. 21, 2010 (F) Bo Levi Mitchell	8	Pete Manning	244	Larry Willis	100	at Editi., Oct. 25, 1952 (SF)  Dave West
00.7	at Edm., Nov. 22, 2015 (F)		vs Ssk., Nov. 9, 1963 (SF)	238	Joe West	100	at Edm., Oct. 25, 1952 (SF)
65.5	Marcus Crandell	8	Gerry Shaw	220	Kelvin Kirk	1	
55.5	vs BC, Nov. 11, 2001 (SF)	_	vs Edm., Nov. 10, 1968 (SF)	Note: F	or career records, red indicates a d	current pla	ayer as of June 8, 2018.
1	. ,	8	Vince Danielsen vs BC, Nov. 20, 1994 (F)		ne records, red indicates a 2017 n		

8 For game records, red indicates a 2017 mark. vs BC, Nov. 20, 1994 (F) (SF) — Division semifinal 8 Terry Vaughn

vs Ssk., Nov. 2, 1997 (SF)

# INDIVIDUAL GREY CUP RECORDS

#### RUSHING

#### YARDS

CAREER			
155	Kelvin Anderson		
105	Paul Rowe		
98	Hugh McKinnis		
97	Jerome Messam		
91	Pete Thodos		
79	Henry Burris		
66	Jon Cornish		

65 Doug Flutie 60 Harry Hood 53 Keyvan Jenkins

47 Jeff Garcia 43 Rod Pantages 37 Jesse Mims **DaVaris Daniels** 33

33 Tony Stewart Joffrey Reynolds GAME

Kelvin Anderson vs Ham., Nov. 22, 1998 Henry Burris

vs Mtl., Nov. 23, 2008 62 Jerome Messam

vs Tor., Nov. 26, 2017 Jon Cornish

vs Tor., Nov. 25, 2012 Pete Thodos vs Ott., Nov. 27, 1948 53 Paul Rowe

vs Mtl., Nov. 26, 1949 52 Paul Rowe vs Ott., Nov. 27, 1948

50 Harry Hood vs Mtl., Nov. 26, 1949 50 Hugh McKinnis

vs Tor., Nov. 28, 1971 48 Hugh McKinnis vs Mtl., Nov. 29, 1970

47 Jeff Garcia vs Ham., Nov. 22, 1998 45 Doug Flutie

vs Bal., Nov. 19, 1995 Pete Thodos vs Mtl., Nov. 26, 1949

Jesse Mims vs Tor., Nov. 28, 1971

CARRIES CAREER

37

Kelvin Anderson 25 Paul Rowe 24 Hugh McKinnis Jon Cornish 21 Jerome Messam Harry Hood 16 Kevvan Jenkins Doug Flutie 14 14 Rudy Linterman 11 Rod Pantages Jeff Garcia 11 Jesse Mims 11 Joffrey Reynolds

10 Tony Stewart 10 Pete Thodos GAME Kelvin Anderson

vs Ham., Nov. 22, 1998 15 Jon Cornish vs Tor., Nov. 25, 2012 14 Paul Rowe

vs Mtl., Nov. 26, 1949 Jerome Messam

12

vs Tor., Nov. 26, 2017 Harry Hood vs Mtl., Nov. 26, 1949

Hugh McKinnis vs Tor Nov 28 1971 12 Hugh McKinnis vs Mtl., Nov. 29, 1970 11 vs Ott., Nov. 27, 1948 Jesse Mims vs Tor., Nov. 28, 1971 Jeff Garcia 11 vs Ham., Nov. 22, 1998 11 Joffrey Reynolds vs Mtl. Nov. 23, 2008 10 Doug Flutie vs Bal., Nov. 19, 1995 10 Tony Stewart vs Bal., Nov. 19, 1995

#### **TOUCHDOWNS**

CAREER

Drew Tate Kelvin Anderson Danny Barrett Andrew Buckley **DaVaris Daniels** Doug Flutie Duane Forde Jeff Garcia Harry Hood Peter Liske Hugh McKinnis Jerome Messam Jesse Mims Pete Thodos

GAME

Drew Tate vs Ham., Nov. 30, 2014 Kelvin Anderson vs Ham., Nov. 22, 1998 Jesse Mims vs Tor., Nov. 28, 1971 Hugh McKinnis vs Mtl., Nov. 29, 1970 Jeff Garcia vs Ham., Nov. 22, 1998 Doug Flutie vs Bal., Nov. 19, 1995 Danny Barrett vs Tor., Nov. 24, 1991 Peter Liske

vs Ott., Nov. 30, 1968 Duane Forde vs Ham., Nov. 28, 1999 Pete Thodos

vs Ott., Nov. 27, 1948 Harry Hood vs Mtl., Nov. 26, 1949

Andrew Buckley vs Ott., Nov. 27, 2016 DaVaris Daniels

vs Ott., Nov. 27, 2016 Jerome Messam vs Tor., Nov. 26, 2017

#### PASSING

YARDS CAREER

Bo Levi Mitchell 1,178 767 Doug Flutie Danny Barrett 377 328 Henry Burris 324 Keith Spaith 321 Dave Dickenson 309 Marcus Crandell 259 Jeff Garcia

258 Peter Liske 230 Jerry Keeling GAME

Doug Flutie vs Wpg., Nov. 29, 1992 Bo Levi Mitchell vs Ott., Nov. 27, 2016 377 Danny Barrett

vs Tor., Nov. 24, 1991 373 **Bo Levi Mitchell** vs Tor., Nov. 26, 2017

Bo Levi Mitchell vs Ham., Nov 30, 2014 328 Henry Burris vs Mtl., Nov. 23, 2008

321 Dave Dickenson vs Ham., Nov. 28, 1999 309 Marcus Crandell

vs Wpg., Nov. 25, 2001

#### **ATTEMPTS** CAREER

129 Bo Levi Mitchell 98 Doug Flutie 56 Danny Barrett

53 Jerry Keeling 50 Keith Spaith 39 Dave Dickenson 37 Henry Burris

36 Peter Liske 35 Marcus Crandell 32 Jeff Garcia

GAME

Danny Barrett vs Tor., Nov. 24, 1991 Doug Flutie vs Wpg., Nov. 29, 1992 49 Doug Flutie

vs Bal., Nov. 19, 1995 Bo Levi Mitchell vs Tor., Nov. 26, 2017

41 Bo Levi Mitchell vs Ott., Nov. 27, 2016 38 Dave Dickenson vs Ham., Nov. 28, 1999

Jerry Keeling vs Mtl., Nov. 28, 1970 Henry Burris vs Mtl., Nov. 23, 2008

#### **COMPLETIONS**

CAREER

Ro Levi Mitchell 56 Doug Flutie 34 Danny Barrett 29 Keith Spaith 28 Henry Burris 24 Dave Dickenson 22 Jerry Keeling 22 Jeff Garcia 21 Peter Liske

18 GAME

Danny Barrett vs Tor., Nov. 24, 1991 Doug Flutie 33 vs Wpg., Nov. 29, 1992

Marcus Crandell

33 **Bo Levi Mitchell** 

vs Tor., Nov. 26, 2017 28 Bo Levi Mitchell vs Ott., Nov. 27, 2016 28 Henry Burris vs Mtl., Nov. 23. 2008

25 Bo Levi Mitchell vs Ham., Nov. 30, 2014 Dave Dickenson

vs Ham., Nov. 28, 1999 23 Doug Flutie vs Bal., Nov. 19, 1995

#### TOUCHDOWN PASSES CAREER

Bo Levi Mitchell 3 Doug Flutie 2 Dave Dickenson 2 Marcus Crandell 2 Peter Liske Keith Spaith Jerry Keeling Henry Burris Danny Barrett

GAME 2

Doug Flutie vs Wpg., Nov. 29, 1992 Dave Dickenson vs Ham., Nov. 28, 1999 Peter Liske

2 vs Ott., Nov. 30, 1968 2 Marcus Crandell vs Ham., Nov. 25, 2001 2 Bo Levi Mitchell

vs Ott., Nov. 27, 2016 Bo Levi Mitchell vs Tor., Nov. 26, 2017

COMPLETION PERCENTAGE

CAREER (MIN. OF 30 ATTEMPTS) Henry Burris

71.3 **Bo Levi Mitchell** 

68.8 Jeff Garcia 61.5 Dave Dickenson 60.7 Danny Barrett 583 Peter Liske 58 N Keith Spaith Doug Flutie

Marcus Crandell **GAME (MIN. 10 ATTEMPTS)** 

Henry Burris vs Mtl., Nov. 23, 2008 Bo Levi Mitchell vs Ham., Nov. 30, 2014

73.3 **Bo Levi Mitchell** vs Tor., Nov. 26, 2017

68.8 Jeff Garcia vs Ham., Nov. 22, 1998

Bo Levi Mitchell vs Ott., Nov. 27, 2016 67.3

Doug Flutie vs Wpg., Nov. 29, 1992 Dave Dickenson

vs Ham., Nov. 28, 1999 Danny Barrett

60.7 vs Tor., Nov. 24, 1991

594 Keith Spaith vs Mtl., Nov. 26, 1949 Peter Liske

vs Ott., Nov. 30, 1968

#### INTERCEPTIONS CAREER Jerry Keeling

Bo Levi Mitchell Keith Snaith 3 Danny Barrett Doug Flutie

Dave Dickenson Henry Burris Peter Liske Kevin Glenn

GAME

3

Keith Snaith vs Mtl., Nov. 26, 1949 Jerry Keeling vs Tor., Nov. 28, 1971

3 Danny Barrett vs Tor., Nov. 24, 1991 3 Bo Levi Mitchell

vs Ott., Nov. 27, 2016 2 Jerry Keeling vs Mtl., Nov. 29, 1970

# NDIVIDUAL GREY CUP RECORDS

#### RECEIVING

#### RECEPTIONS

CAREER

Allen Pitts 19 Carl Bland 19 Dave Sapunjis

**DaVaris Daniels** 18 18

Marquay McDaniel 17 Vince Danielsen 16 11 Kamar Jorden

Gerry Shaw 10 Travis Moore 8 Kelvin Anderson

Woody Strode 8 Travis Beals Jeremaine Copeland

Maurice Price Peewee Smith Tony Stewart Pete Thodos

GAME

8

8

vs Tor., Nov. 24, 1991 11 **DaVaris Daniels** 

vs Tor., Nov. 26, 2017 11 Nik Lewis.

vs Mtl., Nov. 23, 2008 Carl Bland vs Wpg., Nov. 29, 1992 Dave Sapuniis

vs Bal., Nov. 19, 1995 Gerry Shaw vs Ott., Nov. 30, 1968 7

Shawn Reals vs Tor., Nov. 24, 1991 Allen Pitts

vs Wpg., Nov. 29, 1992 7 Dave Sapunjis

vs Wpg., Nov. 29, 1992 7 Tony Stewart

vs Bal., Nov. 19, 1995 Jeremaine Copeland vs Mtl., Nov. 23, 2008 Marquay McDaniel

vs Ham Nov 30 2014 YARDS CAREER

364 Allen Pitts 252 Carl Bland

252 Kamar Jorden

243 Dave Sapunjis 235 Nik Lewis

211 Marguay McDaniel **DaVaris Daniels** 202

195 Vince Danielsen 164 Travis Moore 162 Derrick Crawford

Gerry Shaw 118 Marc Roerinter 114

110 Kelvin Anderson 108 Eric Rogers

102 Woody Strode 91 Rudy Linterman Bob McCarthy 86

Ken-Yon Rambo 84

GAME

Derrick Crawford vs Wpg., Nov. 29, 1992 136 Carl Bland

vs Tor., Nov. 24, 1991 122 Nik Lewis vs Mtl., Nov. 23, 2008 117 Kamar Jorden

vs Tor., Nov. 26, 2017 113 **DaVaris Daniels** 

vs Tor., Nov. 26, 2017 116 Carl Bland

vs Wpg., Nov. 29, 1992 114 Marc Boerigter

vs Wpg., Nov. 25, 2001 113 David Sapunjis vs Bal., Nov. 19, 1995

108 Eric Rogers vs Ham., Nov. 30, 2014 101 Travis Moore vs Ham., Nov. 28, 1999

**TOUCHDOWNS** CAREER

Jerome Messam Allen Pitts Terry Evanshen Norm Hill

Vince Danielsen

Travis Moore Marc Boerigter

Herm Harrison Brett Ralph Marvin Pone

Dave Sanuniis Maurice Price **Lemar Durant** 

GAME

3

Terry Evanshen vs Ott., Nov. 30, 1968 Jerome Messam

Kamar Jorden

vs Tor., Nov 26, 2017 Norm Hill vs Ott., Nov. 27, 1948

Herm Harrison vs Tor., Nov. 28, 1971 Allen Pitts vs Tor., Nov. 24, 1991

Dave Sapuniis vs Wpg., Nov. 29, 1992 Allen Pitts

vs Wpg., Nov. 29, 1992 Marvin Pone vs Bal., Nov. 19, 1995

Allen Pitts vs Ham., Nov. 28, 1999 Vince Danielsen

vs Ham., Nov. 28, 1999 Marc Boerigter vs Wpg., Nov. 25, 2001

Travis Moore vs Wpg., Nov. 25, 2001

Brett Baloh vs Mtl., Nov. 23, 2008

Maurice Price vs Tor Nov 25 2012 Lemar Durant

vs Ott., Nov. 27, 2016 Kamar Jorden vs Tor., Nov. 26. 2017

Jerome Messam vs Ott., Nov. 27, 2016

#### KICKOFF RETURNS

CAREER

4

3

8 Larry Taylor Marvin Coleman 5 Roy Finch

4 Kelvin Anderson 4 Peewee Smith

Demetris Summers Ted Woods GAME

Larry Taylor vs Tor., Nov. 25, 2012

5 Roy Finch vs Ott., Nov. 27, 2016

Marvin Coleman vs Ham., Nov. 28, 1999

Demetris Summers 4 vs Mtl., Nov. 23, 2008 3 Ted Woods vs Ott., Nov. 30, 1968

3 Peewee Smith vs Tor., Nov. 24, 1991

YARDS CARFFR

Larry Taylor 123 Marvin Coleman Demetris Summers Roy Finch

89 GAME

90

Larry Taylor vs Tor., Nov. 25, 2012 90 Demetris Summers vs Mtl., Nov. 23, 2008 89 Roy Finch

vs Ott., Nov. 27, 2016 Ted Woods vs Ott., Nov. 30, 1968

Rod Pantages 72 vs Mtl., Nov. 26, 1949

#### PUNT RETURNS

#### RETURNS CAREER

Jim Silye 12 Roy Finch

9 Peewee Smith Marvin Coleman Derrick Crawford Larry Robinson

GAME

Jim Silye vs Mtl., Nov. 29, 1970 **Roy Finch** 

vs Tor., Nov. 26, 2017 Larry Robinson

vs Ott., Nov. 30, 1968 Jim Silye vs Tor., Nov. 28, 1971

Derrick Crawford vs Wpg., Nov. 29, 1992

#### YARDS CAREER

Roy Finch Derrick Crawford 70

Jim Sillye 67 65 Pete Thodos 63 Antonio Warren

Marvin Coleman 54 48 Peewee Smith

GAME

Derrick Crawford vs Wpa., Nov. 29, 1992 Antonio Warren 63

vs Wpg., Nov. 25, 2001 Jim Silye

vs Mtl., Nov. 28, 1970 Peewee Smith vs Tor Nov 24 1991

#### PUNTING

#### PLINTS CAREER

48

Keith Spaith 28 Tony Martino

Rob Mayer 22 24 Ron Stewart 1/ Jim Furlong

GAME

Keith Spaith vs Ott., Nov. 27, 1948 15 Ron Stewart

vs Mtl. Nov. 28, 1970 Jim Furlong 14 vs Tor., Nov. 28, 1971 12 Keith Spaith

vs Mtl., Nov. 26, 1949 YARDS

#### CAREER

Keith Spaith 992 Tony Martino 919 Ron Stewart

649 **Rob Maver** 532 Jim Furlong GAME

Keith Spaith vs Ott., Nov. 27, 1948

Ron Stewart 564 vs Mtl., Nov. 28, 1970 532 .lim Furlona vs Tor., Nov. 28, 1971

490 Keith Spaith vs Mtl., Nov. 26, 1949 380 Tony Martino

vs Ham., Nov. 28, 1999 367 Duncan O'Mahony

vs Wpg., Nov. 25, 2001

# FIELD GOALS

#### **ATTEMPTS** CAREER

Mark McLoughlin 9 Rene Paredes 5 Sandro DeAngelis Larry Robinson

GAME

5

Mark McLoughlin vs Wpg., Nov. 29, 1992 Mark McLoughlin vs Ham., Nov. 22, 1998

Sandro DeAngelis vs Mtl., Nov. 23, 2008

#### MADE CAREER

Mark McLoughlin Rene Paredes 5 Sandro DeAngelis Larry Robinson

GAME

Sandro DeAngelis vs Mtl., Nov. 23, 2008 4 Mark McLoughlin vs Ham., Nov. 22, 1998 Rene Paredes 4 vs Tor Nov 25 2012

3 Mark McLoughlin vs Wpg., Nov. 29, 1992

#### INTERCEPTIONS

CARFER

Frank Andruski Dwight Anderson Quincy Butler 1 **Ciante Evans** Vern Graham Aldi Henry Harry Hood Vern Graham

Shannon James Alondra Johnson Keith Spaith

GAME

1

1

1

1

Frank Andruski vs Mtl., Nov. 28, 1970 Keith Spaith

vs Ott., Nov. 27, 1948 1 Harry Hood vs Ott., Nov. 27, 1948

Vern Graham vs Mtl., Nov. 26, 1949 Grea Perez

vs Mtl., Nov. 28, 1970 Alondra Johnson vs Wpg., Nov. 29, 1992

Aldi Henry vs Ham., Nov. 22, 1998 Shannon James

vs Mtl., Nov. 23, 2008 1 Dwight Anderson vs Mtl., Nov. 23, 2008

Quincy Butler vs Tor., Nov. 25, 2012 Ciante Evans

vs Ott., Nov. 27, 2016 Note: For career records, red indicates a current player as of

For game records, red indicates a 2017 mark



# 2018 MEDIA POLICY SIDEUNE

# 2018 MEDIA POLICY

The 2018 Calgary Stampeders media policy was created in conjunction with the CFL Operations Manual. All Stampeders policies adhere to the CFL document and are subject to change in accordance with the document. The Stampeders communication staff also reserves the right to respond on a case-by-case basis with other measures to help the media do their job and/or to protect the football club.

#### MEDIA REGULATIONS

#### A. GAME DAY ACCESS

i) Pre-game: Media accredited with press box passes are allowed on the west sideline area of the field until five minutes prior to kickoff. Media accredited with sideline passes may remain. There will be no locker-room access prior to the game. Game day pre-game interview requests must be arranged 48 hours in advance and must be conducted no later than two hours prior to game.

Media interested in shooting a pre-game live feed during the regular season, not involving a player or coach, must request so with the Stampeders communications department 72 hours prior to the game. All media approved to shoot inside the stadium bowl must be finished shooting 15 minutes before the top or bottom of the hour (for a 7 p.m. advertised kickoff, live feeds must end by 6:45 p.m. or for a 7:30 p.m. advertised kickoff, live feeds must end by 7:15 p.m.). Pre-game live-feed shoots will not be permitted when TSN is airing a CFL on TSN pre-game show or when a local blackout is in effect for the game.

ii) During game: Media granted on-field sideline access during the game must remain outside the Players' Box and within designated areas at all times. Any members of the media found inside the Players' Box or outside of designated areas will be relocated and credentials may be revoked at the discretion of Stampeders communication staff, Sideline reporters seeking injury information or other team updates must speak to Jean Lefebvre, the team's director of communications

Because of limited space in the press box, an auxiliary media area will be created in the media room where the pregame meal will be served.

iii) Post-game: With five minutes remaining in the fourth quarter, media with press box passes will be escorted to a designated area at field level until the game's completion. In certain circumstances, controlled on-field media availability (players only) may occur immediately following the conclusion of the game to a maximum of five minutes after the end of the game (as determined by Stampeders communications staff). Following on-field availability, there will be a period designated as "team time" where no interviews will occur and the locker room is closed to the media. "Team time" will last no more than 15 minutes, after which head coach Dave Dickenson will be brought to the designated interview area. Once media is finished speaking with Dickenson, the locker room will open to working media and select players may be brought to the designated interview area.

#### **B. DAY BEFORE GAME**

A media availability will be held the day before games in a designated interview area of the home team. Both head coaches will be made available to answer questions from members of the media between the hours of 10 a.m. and 4 p.m. local time. If a team is not able to practise the day before a game or is unable to do a formal media availability because of flight delays or some other occurrence, the coach and select players will be made available to the media at a designated hotel or facility.

#### C. PRACTICE DAYS

- i) Practice schedules for the upcoming week will be released in advance and are accessible at Stampeders.com.
  - a) Open practices: In accordance with the CFL Media Policies and Procedures, the Stampeders have the option of closing one practice per week. All other practices must be open during regular season and playoffs. During Grey Cup week, one practice is closed to the media.
  - b) During practice: Members of the media are not permitted to speak with players - injured or otherwise - or coaches during practice unless specifically requested. All members of the media are prohibited from being in the players' box during practice. If required, pass through the back of players' box on the east side of the field to move down the sideline
- ii) Shooting practice: Stampeders communications staff reserves the right to restrict photography (still or video) during portions of practice. Photographers cannot shoot during team and skelly drills but generally can shoot stretching, individual and fundamental drills.

Tripods are permitted only on the East sideline of McMahon Stadium and must be manned at all times or completely removed from the field of play. For the protection of players, television and still photographers must remain at least five yards off the field of play, behind the line of scrimmage and out of the end-zones.

- iii) Coach interviews: Dave Dickenson will be available to the media shortly after practice sessions. Interviews with assistant coaches must be requested through the Stampeders communications staff and the coaches will be available as soon as possible after practice.
- iv) Player interviews: On practice days, players will be available to the media in an area just outside of the locker room. To assist with specific requests, media must identify player requests to Stampeders communications staff in advance.

#### D. OFF DAYS

Coach and player media availability is not required on offdays. In special circumstances, Stampeders communications staff may accommodate requests.

#### E. TRAINING CAMP

Plavers and Dave Dickenson are available immediately after the morning and afternoon sessions. Assistant coaches can be made available upon request but their availability is dependent upon meeting schedules. Regular-season rules apply with regards to shooting in camp.

#### STAMPEDERS COMMUNICATIONS STAFF

Jean Lefebyre - Director Communications 403-284-6460 • JLefebvre@Stampeders.com

Main switchboard - 403-289-0205

#### Max Campbell -

Coordinator, Community Relations & Communications 403-284-6474 • MaxCampbell@Stampeders.com

# **BROADCAST TEAM**

### Global News > RADIO **770 CHQR**

Catch all the Stampeders action on the Red and White's radio home - 770 CHQR.

The broadcast crew will call every play from every pre-season, regular-season and playoff game, with extensive pre-game and post-game coverage as well.

#### MARK STEPHEN PLAY-BY-PLAY



23rd year • Mark is a native Calgarian who began his broadcast career at CFCN Radio-TV. He is in his 23rd season as the voice of the Stampeders. In 2013, Mark was inducted into the Canadian Football Hall of Fame for his broadcast work, Along with Greg Peterson, Mark is part of the longest-serving broadcast duo in Canadian Football League history. He has also been the voice of the Western Hockey League's Calgary Wranglers, the National Lacrosse League's Calgary Roughnecks and the Pacific Coast League's Calgary Cannons. He is married with three children and resides in Calgary year-round.

#### **GREG PETERSON** COLOUR COMMENTATOR



22nd year • Greg is in his 22nd year as colour commentator and pre- and post-game analyst for the 770 CHQR radio broadcasts of the Stampeders. Greg played nine years with the Stampeders from 1984 to 1992 and in 1990 was named a CFL all-star and West Division all-star. He was a member of the Stamps' 1992 Grey Cup championship team. Greg played college football at Brigham Young University and was an NCAA academic all-American in 1982. Greg is actively involved in the Calgary minor football community and is the current president and director of the Greater Calgary Amateur Football

Association and the Calgary Midget Football Association. Greg is also entering his 13th season as the head football coach of the Calgary Bantam Football Association Selects team. Greg is a senior partner with a Calgary law firm - Gowling WLG LLP - and he and his wife Deborah are the parents of three children.

#### JOCK WILSON CO-HOST OF PRE-GAME AND POST-GAME SHOWS



14th year • Jock has been involved in the Calgary sports media scene for more than 35 years. He moved to Calgary in 1980 to take the broadcasting program at Mount Royal College. His sports broadcasting career started a year later with 107 KIK FM. He moved over to Calgary Flames Radio in 1990 and served as the host of Flames radio broadcasts for seven seasons. In 1998, Jock hosted Calgary's first ever prime-time sports radio talk show — "Sportstalk with Jock." In 2004, Jock joined 770 CHQR as a co-host of Sportstalk and a year later he also joined the Stampeders broadcast

team, first as the sideline host and then as the broadcast host. Jock is married to a third-generation Calgarian and has two active kids

# **DAVE ROWE** CO-HOST OF PRE-GAME AND POST-GAME SHOWS



9th year • Dave got his first taste of sideline reporting sneaking onto the turf at Empire Stadium in 1979 for warmup between the Lions and the Blue Bombers. Security didn't run him off then . . . and now he has the Stamps' permission to lurk by the bench during home games while trying to unravel Dave Dickenson's big plan. Catch Dave on the pre- and post-game shows and delivering sports on the morning news with Bruce Kenyon.

# **COMMUNITY FOUNDATION**

# **STAMPEDERS** UNDATION







The Stampeders Foundation is a community and charitable initiative dedicated to improving the lives of Calgarians and Southern Albertans.

The Stampeders Foundation consolidates and strengthens the club's many charitable endeavours and longstanding commitment to the community and allows the organization to build upon its relationship with the community.

Through the annual Stampeders poker tournament, 50/50 ticket sales at Stampeders home games and other fundraising initiatives, the Foundation supports grassroots and amateur football programs and education as well as health and wellness projects.

The entire Stampeders organization takes great pride in giving back to the community. The players and Outriders annually contribute hundreds of hours of their time to community service and charitable work.



#### THE STAMPEDERS' OFFICIAL DANCE TEAM

The Outriders cheer team consists of committed members who represent the football club on numerous occasions throughout the year.

The Outriders, presented by Century Downs and Century Casino, are selected through an intensive audition and interview process each winter and are evaluated on dance ability and experience, physical fitness and character.

When not serving as a member of the cheer team, these women are full-time professionals and postsecondary students.

The Outriders attend practices each week as well as pregame rehearsals from April through November to prepare for each Stampeders home game.

As a team, they perform hundreds of community appearance hours each year. All not-for-profit and civic Outrider appearances are pro bono. A minimal appearance fee is charged for corporate functions. All Outriders events allow the team to interact with Stamps fans and serve as fundraising efforts to send the team to the 106th Grey Cup in Edmonton.

A highlight of each and every season is the alwayspopular Little Miss Outrider program. This special experience consists of a preparation camp for youngsters to learn basic dance routines from the Outriders. Following the rehearsals, all participants perform as the halftime showcase at a Stampeders home game.

The Outriders head coach is Kyla Findlay.

For more information on the Outriders, please visit Stampeders.com

# **QUICK SIX**



When the Stamps score a touchdown at McMahon Stadium, the Stampeders Touchdown Horse leads the charge down the east sideline as the crowd erupts in celebration.

What had been a long-standing tradition at Stampeders football games was enhanced in 1993 when the club introduced a white gelding to match the team's trademark logo, the white mustang. Quick Six was introduced in 2003 and continues the tradition to this day.

Chelsea Drake, the other half of the Calgary Stampeders Touchdown Horse tandem, enters her third full season as Quick Six's rider. She is the daughter of Karyn Drake, who served as the touchdown horse rider for the previous 23 years.

# RALPH THE DOG THE CFL'S ORIGINAL MASCOT

# NO. 1 FAN | MASCOT | 🕮 44 | 🤝 44

HT: 6 paws, 3 tails WT: 27 dps ('dog' pounds)

Born: Labour Day, 1974 Birthplace: Calgary



#### PRO PATH

Ralph signed as a flea agent in the summer of 1975.

#### CAREER

First ever CFL mascot and the only mascot in the CFL with five Grey Cup rings. Ralph has been the #1 fan and mascot of the Stampeders for over four decades. He was voted MVP (most valuable pooch) and fan's best friend multiple times during his career. In addition to his game-day activity, he is an active member of the community

Personal: Resides year round in Calgary

Favourite Group: Club Stamps

Favourite Foods: Eskimo pies, Chicken Alouette,

Gopher gumbo

Favourite Movies: Dog Day Afternoon, All Dogs Go

To Heaven, The Bone Collector

Favourite TV Shows: Bones, Off-Leash.

Parks and Recreation Last Song I Downloaded: Sweet Caroline by

Neil Diamond

Favourite Playmates: Harvey the Hound, Farley the Fox,

Howie the Honey Badger

Who Would Play You in a Movie: Brian from Family Guy Advice to Kids: Have fun, stay active and enjoy

Pet Peeves: Cats, gophers, birds, polar bears

and angry footballs

# CFL DIRECTORY



Toronto, ON M5E 1C8 Tel: 416-322-9650 Fax: 416-322-9651 www.cfl.ca / www.lcf.ca

#### **Lucas Barrett**

Coordinator, Communications 0: 416-865-4066; C: 406-802-7852 F: lbarrett@cfl.ca



McMahon Stadium, 1817 Crowchild Trail NW Calgary, AB T2M 4R6 Administration: 403-289-0205 Stampeders' Ticket Office: 403-289-0258 Stamps Store: 403-289-4441 www.stampeders.com

#### Jean Lefebyre

Director, Communications 0: 403-284-6460; C: 403-607-0211 E: jlefebvre@stampeders.com

#### Max Campbell

Coordinator, Community Relations & Communications 0: 403-284-6464; C: 587-223-2152 E: mcampbell@stampeders.com



10605 City Parkway Surrey, BC V3T 4C8 Tel: 604-930-5466 www.bclions.com

#### Jamie Cartmell

Director Communications 0: 604-930-5469; C: 778-558-0761 E: jcartmell@bclions.com



11000 Stadium Rd. Edmonton, AB T5H 4E2 Tel: 780-448-1525 www.esks.com

#### Rose Mary Phillip

Vice-President, Marketing & Communications 0: 780-448-1533; C: 780-719-6820 E: rose.phillip@esks.com

#### Cliff Fewings

Coordinator, Communications 0: 780-448-1519; C: 780-292-4757 E: cliff.fewings@esks.com



1 Jarvis Street Hamilton, ON L8R 3J2 Football/Administration: 905-547-2287 www.ticats.ca

#### Aaron Gogishvili

Director, Communications 0: 905-547-2287 x223; C: 905-730-4691 E: agogishvili@ticats.ca



4545 Pierre-de-Coubertin Montréal, QC H1V 0B2 Tel: 514-787-2500

#### Charles Rooke

Director, Communications 0: 514-787-2508 crooke@montrealalouettes.com



1015 Bank St Ottawa, ON K1S 3W7 Tel: 613-232-6767

#### **Chris Hofley**

Specialist, Communications and Content 0: 613-232-6767 Ext 8252 C: 613-854-3321 E: chofley@oseg.ca



1734 Elphinstone St 4th Floor Regina, SK S4T 1K1 Main Office: 306-569-2323 Toll Free: 1-888-474-3377 www.riderville.com

#### Ryan Pollock

Director, Media Relations & Football Communications 0: 306-566-4268; C: 306-526-7448 E: ryanp@saskriders.com



10 Lower Spadina Ave. Suite 500 Toronto, ON M5V 2Z2 Tel: 416-341-2700 www.argonauts.ca

#### **Dave Haggith**

Senior Director, Communications C: 416-450-1681 E: dave.haggith@mlse.com



315 Chancellor Matheson Rd. Winnipeg, MB R3T 1Z2 Tel: 204-784-2583 www.bluebombers.com

#### **Darren Cameron**

Senior Director, Public & Player Relations 0: 204-784-7422; C: 204-292-9587 E: dcameron@bluebombers.com

# 2018 GAME SCHEDULE ► FRIDAY • JUNE 8 • 7:30 P.M. AT SASKATCHEWAN ROUGHRIDERS

SATURDAY • JUNE 16 • 5 P.M. 15 HAMILTON TIGER CATS SATURDAY · JUNE 23 · 5 P.M. AT TORONTO ARGONAUTS

THURSDAY · JUNE 28 · 7 P.M. 15 OTTAWA REDBLACKS

THURSDAY · JULY 12 · 5:30 P.M. AT OTTAWA REDBLACKS SATURDAY · JULY 21 · 7 P.M. IS MONTREAL ALOUETTES SATURDAY - JULY 28 - 7 P.M. A SASKATCHEWAN ROUGHRIDERS

SUNDAY • AUG. 19 • 5 P.M. II SASKATCHEWAN ROUGHRIDERS SATURDAY • AUG. 25 • 1:30 P.M. IS WINNIPEG BLUE BOMBERS

MONDAY · SEPT. 3 · 1 P.M. VS EDMONTON ESKIMOS

SATURDAY · SEPT. 8 · 5 P.M. AT EDMONTON ESKIMOS SATURDAY · SEPT. 15 · 2 P.M. II HAMILTON TIGER-CATS

FRIDAY • SEPT. 28 • 7 P.M. IS TORONTO ARGONAUTS

MONDAY • OCT. 8 • 11 A.M. II MONTREAL ALOUETTES

SATURDAY • OCT. 20 • 5 P.M. VS SASKATCHEWAN ROUGHRIDERS FRIDAY • OCT. 26 • 6:30 P.M. AT WINNIPEG BLUE BOMBERS

SATURDAY · NOV. 3 · 8 P.M. AT BC LIONS

▶PRE-SEASON FOME AWAY

TBD

TBD

WESTERN SEMI-FINAL PLAYOFFS

106TH GREY CUP IN EDMONTON 4 P.M. SUNDAY · NOV. 11 SUNDAY • NOV. 18

All times are listed in Mountain Time and are subject to change.

Global News > RADIO