



LAMAR HUNT

Born: August 2, 1932Died: December 13, 2006



The National Football League and the American sports community lost a true treasure on December 13, 2006 when Chiefs Founder Lamar Hunt passed away in Dallas, Texas, at the age of 74.

Hunt was originally diagnosed with prostate cancer in 1998 and quietly underwent many treatments and surgeries over the next eight years. He maintained his active schedule until entering the hospital for the final time on Nov. 22, 2006. He is survived by his wife, Norma, and four children; Lamar Jr., Sharron, Clark and Daniel. He was also the proud grandfather of 15 grandchildren.

Hunt is universally recognized as one of the greatest sportsmen in American history. No one would have savored the 50th anniversary celebrations for the American Football League and the Chiefs franchise in 2009 or the celebration of the team's 50th season in Kansas City during 2012 more than Hunt, the individual who served as the guiding force behind the formation of both football entities.

Hunt served as a positive influence on the game for 47 years dating back to his inception of the American Football League in 1959. He was the first AFL figure to be enshrined into the Pro Football Hall of Fame in 1972, a remarkable feat considering he became involved in the game just 13 years earlier.

As the catalyst who brought together the whimsically named "Foolish Club" comprised of the eight original AFL owners, Hunt's "impossible dream" became a reality when his fledgling league took the field for the 1960 season. On June 8, 1966, the AFL-NFL merger was announced by NFL Commissioner Pete Rozelle, and on Jan. 15, 1967, Hunt's Kansas City Chiefs were participating in the inaugural Super Bowl.

"Before there was a player, coach or a general manager in the league, there was Lamar Hunt," late Patriots owner William Sullivan remarked at Hunt's Hall of Fame induction ceremony. "Hunt was the cornerstone, the integrity of the league. Without him, there would have been no AFL."

Despite his many accomplishments, Hunt's humility was one of his most unwavering and endearing traits. While he modestly declined to take credit for his efforts, he truly played an important role in the design, ongoing development and direction of the modern-day National Football League.

Whether it was serving as the central figure behind the formation of the AFL, playing a key role in the AFL-NFL merger talks in the 1960s, or overseeing many crucial issues concerning pro football and the Chiefs franchise over five decades, few individuals helped change the face of America's favorite game for the better as much as this quiet Texan.

In addition to being a principal negotiator in the merger of the AFL and NFL in the late 1960s, he was a contributor to the design of the NFL playoff format. He is also credited with unintentionally putting the name "Super Bowl" on the NFL's championship game — the

name coming from his children's toy "Super Ball." It was Hunt who not only recommended enumerating each Super Bowl with Roman numerals, but he also suggested that the league's iconic championship trophy bear the name of Vince Lombardi.

For years, he was an advocate of the two-point conversion — a college and AFL rule that was finally adopted by the NFL in 1994. Hunt had also lobbied for many years that an additional Thanksgiving game be added to the NFL schedule, efforts that were rewarded when the Chiefs hosted the first-ever Thanksgiving contest at Arrowhead in 2006.



Chiefs Founder Lamar Hunt holds for his son, future Chiefs Chairman and CEO Clark Hunt.

When Arrowhead Stadium re-opened in 2010, Hunt's legacy was honored in Founder's Plaza, an expansive outdoor area that forms a dramatic entrance to the north side of the facility. A nine-foot heroic statue of Hunt stands as a tribute to the Chiefs late founder. In addition, eight fountains for the original eight AFL franchises symbolize Lamar's innovation and dedication to growing the game of football.

Perhaps Hunt's biggest influence on the league was his quiet, yet persuasive voice of reason. Hunt's name is rightfully mentioned alongside other legendary family surnames in pro football history such as Halas, Mara and Rooney for his commitment to putting the betterment of the league ahead of any potential individual gain. His AFL model for the equal sharing of television revenue has helped maintain competitive balance in the NFL for many years.

As the founder of the AFL, he helped pave the way for much of the modern growth of pro football. Possibly the greatest tribute to his contributions to the sport was the naming of the Lamar Hunt Trophy, which is presented annually to the champion of the American Football Conference.

The early days of the AFL were problem-filled and often tenuous, but Hunt saw his Dallas Texans achieve on-field success. In 1962, the Texans won the AFL Championship with a double-OT victory over the Houston Oilers, the first of three titles won by his franchise during the league's

10-year existence.

Hunt moved his team to Kansas City in 1963, where the organization was renamed the Chiefs. His team truly put Kansas City on the "big-league" map, thanks to a star-studded squad that was the winningest in the 10-year history of the AFL. The Chiefs were among the first teams to scout and sign players from historically black colleges and universities, a progressive approach that yielded key performers such as DT Buck Buchanan, LB Willie Lanier, WR Otis Taylor and CB Emmitt Thomas.

Hunt's team repeated as league champions in both 1966 and 1969. The Chiefs claimed Kansas City's first major sports championship by defeating Minnesota in Super Bowl IV. In the late 1960s, Hunt was closely involved in the original plans for Arrowhead. While other venues of a similar vintage have long since been demolished, Arrowhead serves as a point of pride for Kansas City.

Thanks in large part to the vision and lobbying efforts of Hunt, Jackson County (Missouri) voters approved a 3/8 cent sales tax in April of 2006. That measure raised \$250 million for renovation efforts at Arrowhead. Hunt's longtime dream of hosting a Super Bowl in Kansas City appeared to become a reality when NFL Commissioner Paul Tagliabue announced on November 16, 2005 that NFL owners had passed a proposal to bring the NFL's championship game to Kansas City in February of 2015.

Unfortunately, a provision in the April 2006 election that would have resurrected the "rolling roof" concept for Arrowhead Stadium did not pass. The "rolling roof" was part of Hunt's initial vision for Arrowhead in the 1960s. In its 21st century incarnation, the "rolling roof" would have provided a climate-controlled facility suitable for hosting the Super Bowl, the Final Four and other major events.

Hunt also worked diligently to bring college football to Kansas City. Arrowhead hosted the Dr Pepper Big 12 Conference Championship Game for the fifth time in 2008. In addition to numerous other college football games, Arrowhead also served as a venue for international soccer matches thanks to Hunt.

During the 1990s, Hunt took great pride in his franchise's on-field resurgence as Kansas City compiled a 102-58 (.638) regular season record. Under Hunt's stewardship, the Chiefs developed an intensely-loyal fan following, not just in mid-America, but across the country and around the globe. Kansas City represented the NFL in four American Bowl contests — Berlin, Germany (1990), Tokyo, Japan (1994, 1998) and Monterrey, Mexico (1996) and has since gone on to host a game in London (2015).

Nicknamed "Games" during his childhood, Hunt's love of sports was his true lifeblood, an enthusiasm which led to his involvement in six different professional sports leagues and seven sports franchises. Hunt was involved in the development of both NASL and World Championship Tennis.

Hunt was inducted into the respective Halls of Fame of both United States Soccer (1982) and International Tennis (1993). He was also honored by the state Sports Halls of Fame of both Texas (1984) and Missouri (1995). In total, Hunt has been selected to 11 "Halls of Fame." In 2008, Hunt's bust was added to the "Hall of Famous Missourians" at the state capitol in Jefferson City, Missouri.

In 1981, Hunt was inducted into the NFL Alumni

Association's prestigious Order of the Leather Helmet. He also received the Francis J. "Reds" Bagnell Award from the Maxwell Club in 1993.

In August of 2009, the Lamar Hunt Super Bowl Gallery officially opened at the Pro Football Hall of Fame in Canton, Ohio. This 4,000-square foot exhibit showcases the greatest moments in Super Bowl history199 and is appropriately named after the individual who gave the world's biggest single-game sporting spectacle its current monitor.

In October of 2009, the Missouri DOT officially designated a stretch of I-435 near the Truman Sports Complex as the "Lamar Hunt Memorial Highway."

Truly a sportsman for all seasons, Soccer America Magazine named Hunt one of its "25 Most Influential People" in 1999 after the 95-year-old U.S. Open Cup was renamed the "Lamar Hunt U.S. Open Cup." That same year he also received the U.S. Soccer Federation Hall of Fame Medal of Honor, joining former U.S. Soccer President Alan Rothenberg as the only other individual to earn that prestigious distinction. In 2005, the U.S. Soccer Foundation honored Hunt with its Lifetime Achievement Award.

The Hunt family served as the Investor/Operators of the Kansas City Wizards (Sporting KC) franchise of Major League Soccer from 1995-2006 and claimed the 2000 MLS Cup. The Hunt family served as the Investor/Operators of the Kansas City Wizards (Sporting KC) franchise of Major League Soccer from 1995-06 and claimed the 2000 MLS Cup. They also founded and operated the Columbus Crew for 18 years, eventually selling the operating rights of the Crew in 2013. The Hunt family still oversees the operations of F.C. Dallas. Hunt was also one of the founding investors in the six-time World Champion Chicago Bulls of the National Basketball Association. In total, the Hunt family owns 15 championship rings from five different professional sports associations (AFL/NFL, MLS, NBA, NASL and the U.S. Soccer "Open Cup").

A highly-successful businessman outside of sports, one of Hunt's most notable innovations was SubTropolis, the world's largest underground business complex, located just north of Arrowhead. Hunt also envisioned and developed Worlds of Fun, a 165-acre family entertainment complex which opened in 1973, as well as the 60-acre family water recreation park, Oceans of Fun, which was completed in 1982. While both of those entities were sold in 1995, Hunt Midwest Enterprises continues to oversee a diverse range of business interests.

Hunt was born on Aug. 2, 1932 in El Dorado, Arkansas, and graduated from SMU with a B.S. in Geology in 1956. While at SMU, he was a three-year reserve end on the varsity football team. Hunt was an avid supporter of his alma mater and was an annual fixture at the Cotton Bowl. In May of 2008, he was posthumously inducted as one of four inaugural members of the SMU Athletics Hall of Fame.

Hunt's wife, Norma, continues to be involved in numerous philanthropic and civic efforts in Texas and in Kansas City. She owns the distinction of being the only woman known to have attended all 51 Super Bowls, and was selected to preside over the coin toss at Super Bowl XLI along with Hall of Fame QB Dan Marino.



CLARK HUNT Chairman & CEO



Chairman & CEO: 2010-17Chairman of the Board: 2005-09

• Vice Chairman: 2002-04



Clark Hunt has been involved in the leadership of the Kansas City Chiefs for more than a decade and currently serves as the club's Chairman and CEO.

In January 2013, Hunt hired Head Coach Andy Reid and modified the leadership structure of the organization, announcing that for the first time in club history, the head coach, the general manager and the team president would all report directly to the chairman and CEO.

In the club's past four seasons with Reid at the helm, the Chiefs won more games (43) than any other new coach in that amount of time in franchise history. Off the field, the Chiefs have made significant strides developing the fan experience, utilizing new technologies and innovative ideas.

In 2013, Hunt and the Chiefs enjoyed a record-setting resurgence en route to a return to the NFL postseason. Kansas City set a franchise record for the best single-season turnaround in the organization's 57-year history as the team finished with an 11-5 record — a nine-win improvement from the 2012 season.

Following the dramatic turnaround in 2013, Hunt was named the 2014 Waddell & Reed Executive of the Year by the Kansas City Sports Commission for his outstanding leadership in the Kansas City sports community.

The Chiefs returned to the postseason following the 2015 season, which saw a historic turnaround from a 1-5 record to a franchise-record 10-game win streak to close out the season. The club went on to a 30-point shutout victory at Houston in the Wild Card round of the playoffs, marking the franchise's first postseason victory in more than 20 years.

The Chiefs secured a spot in the NFL postseason for the second-consecutive season in 2016, finishing with a 12-4 record and winning the AFC West for the first time since 2010. The 12-4 mark was the club's best finish since going 13-3 in 2003, earning a first-round bye and an AFC Divisional Game at Arrowhead Stadium. Kansas City swept the AFC West in 2016, the first time since 1995 that the club went undefeated in the division, and owns an 11-game win streak against AFC West foes entering the 2017 season. The club also has an NFL-best 22-4 record over the last 26 regular season games.

Prior to the start of the 2017 season, Hunt extended Reid's contract, making him the longest-tenured Chiefs head coach since Dick Vermeil (2001-05). On July 10, 2017, Hunt made a change in the leadership of the personnel department, naming Chiefs Co-Director of Player Personnel Brett Veach as the seventh General Manager in franchise history.

Hunt's proven business acumen, coupled with two decades of experience working side-by-side with his father, American sports pioneer and Chiefs Founder Lamar Hunt, helped shape his vision for the storied franchise

"Our fans are the foundation of the Chiefs. Our goal is to provide them with a team that can consistently compete for championships and the best gameday experience in the National Football League," Hunt said.

To meet that goal, Hunt and his family committed \$125 million to the renovation of Arrowhead Stadium — an extensive modernization project that will keep Kansas City "The Home of the Chiefs" for decades to come. The \$375-million renovation provides Chiefs fans with the first-class amenities of the finest sports venues in the world while maintaining the distinct soul and mystique that makes Arrowhead one of the most iconic stadiums in the NFL.

In addition to the on-field turnaround, Hunt is also focused on improving the gameday experience for Chiefs fans. In 2013, the Chiefs installed a new stadium-wide Wi-Fi network and launched the Chiefs Mobile application, enabling fans to connect to their team and to each other in new, unique ways. In 2017, the club was honored by the Kansas City Business Journal as a Champion of Business, recognizing leadership within industry, innovation and commitment to giving back to the community.

Over the last several years, Hunt has emerged as a leading voice among NFL owners. Hunt was one of 10 NFL owners charged by Commissioner Roger Goodell with negotiating the NFL's new Collective Bargaining Agreement which was completed in 2011. Goodell praised Hunt's ability to find creative compromises throughout the process and for his leadership in the negotiations.

"[Clark] had a critical role in getting [the] agreement completed and getting us back to football," Commissioner Goodell said in August 2011. "He is very credible, very smart and has a very strong ability to listen and find solutions. He was very effective with both sides. The players clearly expressed that to me, and the owners have expressed that to me. He has, obviously, not only my respect but, obviously, the respect of everyone involved in the negotiations."

In 2006, Hunt was asked to serve on the eightmember Commissioner Search Committee which recommended Goodell as the successor to then-Commissioner Paul Tagliabue. In 2007, Commissioner Goodell appointed Hunt to the NFL's Digital Media and International Committees, as well as the Executive Committee of the NFL Management Council. In 2011, Hunt was named Chairman of the International Committee and joined the league's Finance Committee. In 2015, Hunt was named as one of six members to the NFL's Committee on Los Angeles Opportunities. The committee evaluated various aspects of the league's potential return to Los Angeles, which came to fruition in early 2016 as the St. Louis Rams relocated to Los Angeles, the city where they spent 48 years (1946-1994) playing professional football. Hunt also serves on the league's Conduct, Compensation, and Chairmen's committees.

As Chairman of the International Committee, Hunt has played a key role in expanding the league's International Series and the NFL's footprint overseas. The league has hosted a regular-season contest in London's iconic Wembley Stadium since 2007. In response to the overwhelming demand from NFL fans in the United Kingdom, the league expanded the International Series to feature two games in 2013 and three games in the 2014, 2015 and 2016 seasons. In 2015, the Chiefs hosted the Detroit Lions in the third of three International Series games at Wembley Stadium, leaving the UK with a 45-10 victory. The league will host four games in London in 2017, including two at Wembley Stadium and two at Twickenham Stadium, home of the English rugby union team. In 2015, the NFL and the English Premier League's Tottenham Hotspur announced an agreement for a minimum of two games per year to be played at the soccer club's new London stadium, set to open in 2018. At the conclusion of the 2017 season, 26 teams will have played a total of 21 London contests.

In addition to his work at the league level, Hunt and his family continue to innovate and invest in new ways to reach fans. In 2013, after more than a year in development, the Hunt family debuted the first phase of the Arrowhead Art Collection, highlighting regional artwork while promoting culture, providing educational opportunities and engaging the community in a way that touches individuals of all ages and walks of life. In total, more than 30 pieces of art have been installed at Arrowhead Stadium, combining two parts of the cultural pieces of Kansas City — sports and the arts — inside a regional architectural masterpiece in its own right, Arrowhead Stadium.

The Dallas, Texas, native is also a founding investor-operator in Major League Soccer. Hunt serves as Chairman of Hunt Sports Group and FC Dallas. Hunt and his family were instrumental in bringing professional soccer to Kansas City, founding a charter franchise, the Kansas City Wizards, later renamed Sporting Kansas City. Hunt Sports Group sold the Kansas City franchise to local investors in 2006. In 2013, Hunt Sports Group sold the operating rights of the Columbus Crew franchise after founding the club and 18 years of ownership. Hunt is actively involved in the continued growth of MLS and serves as a member of the MLS Board of Governors, and Commissioner Don Garber's Executive Committee, and he is chairman of the competition committee.

Since 2000, Hunt Sports Group has celebrated ten championships with three different MLS clubs, including the 2000 (Kansas City) and 2008 (Columbus) MLS Cup Championships. Hunt Sports Group clubs also claimed the Lamar Hunt U.S. Open Cup in 2002 (Columbus), 2004 (Kansas City) and 2016 (Dallas), and earned the MLS Supporters' Shield – awarded to the MLS club with the best regular-season record – five times.

Hunt Sports Group has also been at the forefront of stadium development in the United States. In 1999, the Hunt family constructed Crew Stadium in Columbus, Ohio – the first soccer-specific stadium in the United States. In 2005, Hunt Sports Group opened Toyota Stadium in Frisco, Texas, which is widely regarded as one of the world's most unique soccer facilities. The stadium has served as a model for soccer-specific stadiums in North America and will serve as the new home of the National Soccer Hall of Fame, which is set to open in 2018 as part of a \$40 million renovation to Toyota Stadium.

Hunt graduated first in his class at Southern Methodist University in 1987, earning a degree in Business Administration with a concentration in finance. He was a two-time recipient of the university's highest academic honor, the Provost Award for Outstanding Scholar. During his career, he was a four-year letterman on the Mustangs'

nationally-ranked soccer team, earning first-team Academic All-America honors as a junior and senior and serving as a tri-captain his final season. He was named one of the SMU Cox School of Business Outstanding Young Alumni in 2004, and in 2005, he was appointed to the Cox School Executive Board of Trustees. Hunt currently serves on the SMU Board of Trustees.

Clark Knobel Hunt graduated from the St. Mark's School of Texas in 1983. He is married to the former Tavia Shackles of Kansas City. The Hunts are actively involved in numerous philanthropic initiatives in both Kansas City and Dallas, including Harvesters and Lift Up America, as well as the annual Chiefs Charity Game.

In its 34th year, the Chiefs Charity Game is one of the many Kansas City traditions started by the Hunt family and is the longest-running and most successful charity game in the NFL. Last year's game, the second of a three-year stretch benefitting The Children's Place, raised a record \$740,000. The initiative has netted more than \$6 million for various charities over the last 16 years. The club was named 2016 Business Philanthropist of the Year by Nonprofit Connect, an association linking the nonprofit community to education, resources and networking opportunities so organizations can more effectively achieve their missions.

In 2017, the Chiefs and the Hunt Family Foundation were voted a finalist for the prestigious Robert Wood Johnson Foundation Sports Award, recognizing the influence of sports in inspiring healthy change in communities through innovation and collaboration. Hunt was also honored as the ownership representative to win a Steinberg-DeNicola Humanitarian Award for using the NFL's platform and his own personal efforts to effect change in peoples' lives for the better.

In addition to the Chiefs Charity Game, the Hunt family continues its support of many city and teamthemed traditions that were established under the leadership of franchise Founder Lamar Hunt. Included in this list of Hunt family traditions are the 101 Awards — Kansas City's Salute to Professional Football, which celebrated its 47th edition in 2017, 50-plus years of the Chiefs Kickoff Luncheon and more than a quarter-century of Red Friday celebrations.

As part of the Chiefs celebration of 50 years in Kansas City in 2012, Hunt served as the featured speaker at the 10th Annual American Royal Business and Scholarship Luncheon, joining scholarship winners and the business community to kick off the American Royal Season, which has been a Kansas City tradition since 1899.

In September 2012, the Hunts served as honorary chairs for the 2012 "Treads & Threads" charity event benefiting The University of Kansas Hospital. In April 2013, Hunt and his family received the Metropolitan Community College 'Five Star Award' for their significant contributions to the Kansas City community over the last five decades. Hunt was also recognized as a Community SuperStar by the Jewish Community Center of Greater Kansas City for his commitment to the city through athletics and charitable giving in 2013.

In October 2013, Clark and Tavia Hunt served as honorary co-chairs of the Kemper Museum Gala and served as Honorary Chairs for the 2015 United Way Annual Luncheon. They also served as Honorary Co-Chairs at the 2016 JDRF Dream Gala and will be Honorary Chairs for the 2018 MOCSA Luncheon. In June of 2017, the Hunt Family Foundation and the Kansas City Chiefs were honored with the Partner in Excellence Award for The University of Kansas Health System Hall of Fame.

The Hunts have three children - Gracelyn, Knobel and Ava.



Mark Donovan

President



19th Year in NFL9th with Chiefs



Entering his 19th season in the National Football League and his ninth season in Kansas City in 2017, Mark Donovan was named the fifth president in Chiefs history in January 2011 after serving two years as the club's chief operating officer. As president, Donovan is responsible for all aspects of the club's business operations and reports directly to Chairman and CEO Clark Hunt.

Donovan brings unique experience and perspective to the team. He is one of only a few executives league-wide who has worked both at the NFL league office and for a club, with valuable perspective and strong relationships both in the Kansas City area and on a national level.

Building on the direction of the Hunt family and Founder Lamar Hunt, Donovan has led a renewed focus on the Chiefs fan experience. The team has emerged as a league leader in fan engagement with a focus on introducing technology-based solutions and celebrating the traditions and fan rituals that make Arrowhead special.

During Donovan's tenure, the Chiefs have invested heavily in enhancing the in-stadium experience for fans at Arrowhead. Those features include a stadium-wide Wi-Fi network and the Chiefs Mobile app, offering fans a fully integrated mobile experience at their fingertips. The free app puts live video, including in-game highlights and replay, in the palm of your hand. It includes access to NFL Red Zone, providing the ability to get highlights from around the NFL on game day. The app also offers location services, customer relations issue reporting, as well as ingame statistics, player and coach biographies, news, videos, photos and much more.

After introducing ticketless technology in 2012-13, the Chiefs expanded to mobile ticketing for the 2015 season, allowing fans to manage their accounts and tickets from their phones while still having access to membership benefits such as exclusive content and a points-based rewards program, Chiefs Kingdom Rewards. In 2015, the club announced the expansion of the rewards program to all fans worldwide. This enables Season Ticket Members and non-Season Ticket Members alike the opportunity to earn rewards points for simply being a Chiefs fan. Those points can be entered daily for unique prizes and experiences. This season the Chiefs introduced the Bud Light Gameday Pass, a digital-only season pass, designed to create access for fans and test a new technology experience.

Since his arrival in 2009, Donovan has led a focus on expanding the media presence of the Chiefs. Kansas City's award-winning production group, 65 Toss Power Trap Productions, has continued a trend of program expansion on chiefs.com and through local broadcast partners with six web-based programs, as well as channels dedicated to press conferences, highlights and community events. Chiefs content, including the team's four preseason broadcasts, is delivered to more than five million total television households across seven states (Missouri, Kansas, Nebraska, Oklahoma, Arkansas, Iowa

and Illinois) through the club's affiliate network.

Under Donovan's leadership, the Kansas City Chiefs partnered with The University of Kansas Health System, bringing a comprehensive healthcare program to the organization, encompassing its players, staff and fans. Besides providing care to the team, The Center for Sports Medicine at The University of Kansas Health System Training Complex is open to the public to serve athletes of all ages.

In 2015, the Chiefs participated in the NFL's International Series with a 45-10 victory over the Detroit Lions at Wembley Stadium on November 1. Several fan initiatives were designed to bring together Chiefs fans from around the world, including a pub party at The Admiralty in London's Trafalgar Square, which was highlighted by Chiefs Chairman and CEO Clark Hunt serving as celebrity bartender for fans and Season Ticket Members.

In addition to connecting Chiefs fans to the team they love, Donovan has overseen a period of tremendous business growth, re-establishing Arrowhead Stadium as a best-in-class venue for sports and entertainment. He serves as the President of Arrowhead Events, LLC, the special events arm of the Kansas City Chiefs. Arrowhead Events has seen exponential growth over the past seven years, bringing a number of major events to Kansas City. Since Donovan's arrival in 2009, the Rolling Stones, Guns N' Roses, Kenny Chesney, Taylor Swift and One Direction have all headlined concert stops at Arrowhead Stadium. In addition, Arrowhead has played host to three international soccer matches, an NCAA FBS match-up between the University of Missouri and Brigham Young University and multiple Fall Classic contests, featuring regional NCAA Division II football teams. The venue also hosted the largest barbecue competition in the country, bringing the four-day American Royal World Series of Barbecue to the Truman Sports Complex. The legendary Irish rock group U2 will headline the Arrowhead Stadium stage in 2017 as The Joshua Tree Tour stops in Kansas City on Tuesday, September 12.

In his time in Kansas City, Donovan has also created a new approach to sponsorships, setting a strategy to partner with companies which share the vision, qualities and values of the Kansas City Chiefs. This strategy has resulted in partnerships that are not only mutually beneficial to the Chiefs and the corporations but to Chiefs fans and the Kansas City community. In 2017, the Chiefs were recognized by the Kansas City Business Journal as a Champion of Business for leadership within industry, innovation and commitment to giving back to the community.

Locally, the Chiefs continue to be a major economic leader in the Kansas City community. Chiefs games and other events at Arrowhead Stadium generate more than \$660 million annually, including \$285 million in household income. They also support more than 5,000 jobs and provide \$16 million in annual tax revenue for the State of

Missouri. In January 2015, Donovan negotiated a threeyear extension with Missouri Western State University that will keep St. Joseph, Missouri, the home of Chiefs Training Camp presented by Mosaic Life Care through the summer of 2017. Since training camp moved to St. Joseph in 2010 more than 280,000 people have seen the Chiefs practice at Missouri Western State University.

His leadership extends to the community, where he has initiated a more strategic approach to the Chiefs charitable giving and community involvement, allowing the team to focus resources for greater impact to the community. This approach has identified a handful of causes: feeding the hungry in the region, children's health and wellness initiatives and providing support for families and children in crisis. The Chiefs Charity Game, one of the many Kansas City traditions started by the Hunt family, is the longest-running and most successful charity game in the National Football League. Last year's game, the second of a three-year relationship benefitting The Children's Place, raised an event-record \$740,000 while more than \$6 million has been raised over the past 16 years. For the club's efforts it was named the 2016 Business Philanthropist of the Year by Nonprofit Connect, an association linking the nonprofit community to education, resources and networking so organizations can more effectively achieve their missions. Donovan is also personally committed to the community, serving in numerous civic and charitable leadership roles, including serving as the first Board Chair for City Year Kansas City beginning in 2016. He and his wife, Kathy, served as Honorary Chairs for the 2017 Kansas City Repertory Theatre's Fearless Fete. He joined University of Kansas Men's Basketball Coach Bill Self to headline the KVC Hero Luncheon in 2015 and was a featured speaker at the J.A. Vickers Sr. and Robert F. Vickers Sr. Lecture Series for the University of Kansas School of Business.

Donovan arrived in Kansas City after six years with the Philadelphia Eagles as Senior Vice President of Business Operations (2003-08).

Prior to joining the Eagles, Donovan held leadership roles as the NFL's Senior Director of Sales and Marketing (1999-2003) and the Director of Sales and Marketing for the National Hockey League (1997-99). He also brings seven years of experience in the private business sector.

The Pittsburgh, Pennsylvania, native graduated from Brown University with a double major in political science and organizational behavior/management. He captained the Brown football squad as the team's quarterback and signed with the New York Giants as a free agent upon graduation.

He and his wife, Kathy, have two children and reside in Kansas City.



Andy Reid

Head Coach

- 26th Year in NFL
- 5th with Chiefs
- 19th Year NFL Head Coach
- 35 Years Overall Exp.



Andy Reid enters his fifth season at the helm of the Chiefs in 2017. He was hired as the club's 13th head coach in franchise history on January 7, 2013. Reid joined the Chiefs after 14 seasons as Head Coach/Executive Vice President of Football Operations of the Philadelphia Eagles where he compiled a 130-93-1 (.583) regular season record. He added six division titles, five NFC Championship appearances and one Super Bowl appearance. In his coaching career, Reid's teams have made the playoffs 18 times (20-17 record), and he has coached in three Super Bowls and eight NFC Championship Games. He owns three NFL Coach of the Year titles.

In 2016, Reid led the Chiefs to a 12-4 record and an AFC West title for the first time since 2010. The team finished a perfect 6-0 against its division foes. It was the club's best record since 2003. The Chiefs earned a first-round bye in the NFL playoffs and hosted a home AFC Divisional Game. Under Reid, Kansas City has qualified for the playoffs three out of four seasons. Heading into 2017, Reid owns 43 wins with Kansas City, the highest combined win total of any head coach in franchise history in his first four seasons.

In 2015, Reid's Chiefs rattled off 10 consecutive regular season wins to finish 11-5 and earn a playoff berth. The Chiefs defeated the Houston Texans 30-0 in an AFC Wild Card game in Houston marking



the team's first playoff win in 22 years. Reid and company advanced to the AFC Divisional Round. The club's 10 straight wins after starting just 1-5 marked the greatest turnaround in a single season in NFL history. Reid's efforts earned him AFC Coach of the Year honors.

Reid was named the 2013 AFC Coach of the Year by the 101 Committee after his squad recorded the greatest single-season turnaround in franchise history. In his first year at the helm, Reid's team finished with an 11-5 record, a nine-game turnaround from the previous season. The club qualified for the postseason for the first time since 2010. Additionally, Reid mentored 10 players who earned Pro Bowl honors, more than any other team in the NFL that season.

One of the most successful coaches in professional sports, Reid utilizes a passionate, yet workmanlike approach as an NFL head coach. A

former offensive lineman at BYU, Reid still lives and works with those humble principles he learned during his time in the trenches.

"Kansas City is just going to get better. This is just

I	REID'S FOOTBALL CAREER
1979-82	BYU
	Graduate Assistant ('82)
1983-85	San Francisco State Off. Coordinator/
	Offensive Line
1986	Northern Arizona Offensive Line
1987-88	Texas-El Paso Offensive Line
1989-91	Missouri Offensive Line
1992-98	Green Bay Packers TE/OL ('92-96)
	Quarterbacks ('97-98)
1999-12	Philadelphia Eagles Head Coach ('99-00)
	HC/Exec. V.P. Football Ops ('01-12)
2013-17	Kansas City Chiefs Head Coach

the start of it," Pro Football Hall of Fame Head Coach John Madden said upon Reid joining the Chiefs. "He has a plan. And he's very thorough, very smart. He's a good coach, always has been."

His vision, his dedication and his organizational skills have been impeccable during his coaching career. Reid joined Philadelphia as head coach in 1999 and remained in that role through the 2012 season, becoming one of just 11 first-time NFL head coaches to lead 12-or-more seasons with the same club. Reid assumed the additional role of Executive Vice President of Football Operations in 2001.

In addition to his 173-114-1 regular season record, he owns an 11-12 postseason record as a head coach. His 184 wins in regular season and postseason play rank 10th in NFL history. Among active head coaches through the end of the 2016 season, Reid ranks second in regular season wins, trailing only Bill Belichick. While compiling his 10-9 postseason record with Philadelphia, Reid led the Eagles franchise to one Super Bowl appearance, a game that saw Philadelphia fall by a mere field goal to the New England Patriots in Super Bowl XXXIX following the 2004 season.

Reid guided Philadelphia to nine playoff appearances (2000, 2001, 2002, 2003, 2004, 2006, 2008, 2009, 2010) during his 14-year tenure in the City of Brotherly Love. During that time period, only Indianapolis (12) and New England (10) had more postseason appearances than the Eagles. Reid's playoff accomplishments as a head coach include one AFC West division title (2016), six NFC East division titles (2001, 2002, 2003, 2004, 2006, 2010), five NFC Championship Games (2001, 2002, 2003, 2004, 2008) and one Super Bowl berth (XXXIX). When you include his time as an NFL assistant coach, his teams have made the playoffs 18 times (20-17 record), and he has coached in three Super Bowls and eight NFC Championship Games.

The Eagles captured their sixth NFC East division

title under Reid in 2010 as they set franchise records in points scored (439, 3rd in NFL), total net yards (6,230, 2nd in NFL) and yards per rushing attempt (5.4, 1st in NFL). Along the way, Reid played a vital role in the rebirth of QB Michael Vick, who earned Comeback Player of the Year honors as well as a Pro Bowl berth. Reid, himself, earned Coach of the Year honors from the Maxwell Football Club.

In 2008, Reid became the 37th coach to reach the 100-win plateau and the 22nd to win 100 games with one franchise. He overcame a 5-5-1 start to reach the NFC Championship Game.

In 2006, the Eagles lost six of their first 11 games and two of their most explosive players in QB Donovan McNabb and DE Jevon Kearse, but Reid led a season-ending, five-game win streak to capture the NFC East division title.

The 2004 Eagles clinched the NFC East title with five games remaining in the regular season and the No. 1 seed in the NFC playoffs after a 13-1 start. Along the way, Reid passed Greasy Neale for the most wins in franchise history as the Eagles earned their first trip to the Super Bowl since 1980.

In 2003, Philadelphia overcame an 0-2 start and a slew of injuries to post its second consecutive 12-win season. A year earlier, Reid was the overwhelming choice as the NFL's Coach of the Year as the Eagles thrived without the services of McNabb to still capture home-field advantage in the playoffs.

After a 5-11 mark in his first season, Reid led the 2000 Eagles to the greatest turnaround in franchise history, finishing second in the NFC East at 11-5 and earning a trip to the NFC Divisional Playoffs. For his efforts, Reid was named the NFL's Coach of the Year by the Maxwell Football Club, *The Sporting News*, and *Football Digest*.

Throughout his time in the NFL, Reid has continuously evaluated what is best for the game of football, serving on the NFL Competition Committee's Coaches Subcommittee. The subcommittee is instrumental in providing feedback to the NFL Competition Committee for potential rule changes and ways to improve the game.

"I am a huge fan of Coach Reid," NFL Commissioner Roger Goodell said. "He is a person I have tremendous respect for as a coach and family man. Andy has been very helpful to me as Commissioner. He has tremendous insight into our game, and we are fortunate to have him in the NFL."

Reid was originally introduced as the head coach of the Philadelphia Eagles on Jan. 11, 1999, after spending seven seasons as an assistant coach with the Green Bay Packers under Head Coach Mike Holmgren. During his seven years with the Packers, Reid served as the tight ends coach and assistant offensive line coach (1992-96) and as quarterbacks coach (1997-98). In his span with the Packers, the team reached the playoffs six times and represented the NFC twice in back-to-back Super Bowls, defeating New England in Super Bowl XXXII and falling to Denver in Super Bowl XXXII.

During his two-year stint as quarterbacks coach, Reid worked with Packers quarterback Brett Favre. While tutoring Favre, Reid and the Packers won their second straight NFC title, and Favre garnered league MVP honors for the third consecutive season. In his first NFL coaching role, Reid oversaw the tight ends while assisting Offensive Line Coach Tom Lovat.

MOST NFL WINS AS HEAD COACH				
1.	Don Shula	347		
2.	George Halas	324		
3.	Tom Landry	270		
4.	Bill Belichick	263		
5.	Curly Lambeau	229		
6.	Chuck Noll	209		
7.	Marty Schottenheimer	205		
8.	Dan Reeves	201		
9.	Chuck Knox	193		
10.	Andy Reid	184		
11.	Bill Parcells	183		
12.	Tom Coughlin	182		
13t.	Mike Shanahan	178		
	Jeff Fisher	178		
15.	Mike Holmgren	174		
16.	Joe Gibbs	171		
17.	Paul Brown	170		
18.	Bud Grant	168		
19.	Bill Cowher	161		
20.	Steve Owen	153		
21.	Marv Levy	154		
22.	Tony Dungy	148		
23.	Hank Stram	136		
24.	Weeb Ewbank	134		
25.	Mike Ditka	127		
- Playoffs Included				
* Bold L	Denotes Active NFL Coaches			

Under Reid's watchful eye, tight ends Mark Chmura and Keith Jackson earned trips to the Pro Bowl.

Prior to joining the NFL ranks, Reid's final collegiate stop was in Columbia, Missouri as he coached the offensive line at the University of Missouri (1989-91). Prior to his stint with the Tigers, Reid spent two years working with the offensive line at the University of Texas – El Paso, and before that, he held the same position with Northern Arizona. In 1983, Reid took the position of offensive coordinator and offensive line coach at San Francisco State, helping the Gators lead the nation in passing and total offense for three consecutive years (1983-85).

A tackle and guard at Brigham Young University from 1979-81, Reid entered the coaching ranks as a graduate assistant at BYU under Head Coach LaVell Edwards in 1982. It was in that time at BYU that Reid began his association with Holmgren, who served as the quarterbacks coach for the Cougars. While at BYU, Reid earned both a bachelor's degree in physical education and a master's degree in professional leadership in physical education and athletics. While playing for the Cougars, Reid was also a columnist for the Provo Daily Herald.

A native of Los Angeles, Reid prepped at John Marshall High School in Los Angeles and went on to go to Glendale (Calif.) Junior College before attending BYU. In 2012, Reid was inducted into the Marshall High School Athletic Hall of Fame and was named to the Glendale Junior College Hall of Fame in 2003.

Education: Brigham Young University (B.A. 1981). **Born:** Los Angeles, Calif. **Family:** Wife - Tammy; Children - Sons Spencer, Britt and the late Garrett, and daughters Drew Ann and Crosby. He has five grandchildren, Maverick, Somers, Saylor, Blake, and Canyon.

REID'S HEAD COACHING RECORD					
Year	Reg. Season	Pct.	Playoffs	Overall	Result
1999	5-11	.313	0-0	5-11	5th in NFC East
2000	11-5	.688	1-1	12-6	2nd in NFC East; reached divisional playoffs
2001	11-5	.688	2-1	13-6	1st in NFC East; reached NFC Championship Game
2002	12-4	.750	1-1	13-5	1st in NFC East; reached NFC Championship Game
2003	12-4	.750	1-1	13-5	1st in NFC East; reached NFC Championship Game
2004	13-3	.813	2-1	15-4	1st in NFC East; reached Super Bowl XXXIX
2005	6-10	.375	0-0	6-10	4th in NFC East
2006	10-6	.625	1-1	11-7	1st in NFC East; reached divisional playoffs
2007	8-8	.500	0-0	8-8	4th in NFC East
2008	9-6-1	.594	2-1	11-7-1	2nd in NFC East; reached NFC Championship Game
2009	11-5	.688	0-1	11-6	2nd in NFC East; reached wild card round
2010	10-6	.625	0-1	10-7	1st in NFC East; reached wild card round
2011	8-8	.500	0-0	8-8	2nd in NFC East
2012	4-12	.250	0-0	4-12	4th in NFC East
2013	11-5	.688	0-1	11-6	2nd in AFC West; reached wild card round
2014	9-7	.563	0-0	9-7	2nd in AFC West
2015	11-5	.688	1-1	12-6	2nd in AFC West; reached divisional playoffs
<u>2016</u>	12-4	.750	0-1	12-5	1st in AFC West; reached divisional playoffs
TOTALS	173-114-1	.602	11-12	184-126-1	12 Playoff Appearances, 7 Div. Titles, 1 NFC Title

REID'S COACHING TREE

Throughout his time in Philadelphia, Andy Reid constructed quality coaching staffs to assist him. A number of those assistants have since gone on to coordinator or head coaching responsibilities for other NFL franchises. Below is a list of notable coaches who have come from Andy Reid's Philadelphia staffs:

Baltimore Carolina Baltimore N.Y. Giants Minnesota Kansas City N.Y. Jets Philadelphia	2008-present 2011-present 2016-present 2015-present 2016-present 2013-present 2015-present 2016-present	Head Coach Head Coach Secondary Coach/Former MIN HC Def. Coordinator/Former STL HC Tight Ends Coach/Former CLE HC Asst. HC/Former MIN HC Head Coach Head Coach
Philadelphia Buffalo Bills	2016-present Hired in 2017	Head Coach Head Coach
	Carolina Baltimore N.Y. Giants Minnesota Kansas City N.Y. Jets Philadelphia	Carolina 2011-present Baltimore 2016-present N.Y. Giants 2015-present Minnesota 2016-present Kansas City 2013-present N.Y. Jets 2015-present Philadelphia 2016-present

REID'S STAFF MEMBERS WITH NFL PLAYING EXPERIENCE

Head Coach Andy Reid has assembled a staff with a number of coaches who are former NFL players to assist him in Kansas City. A total of eight assistant coaches on Reid's staff account for 67 total years of playing experience in the NFL. A list of the former players, their teams and playing years is below.

Coach	Position	Total Years	Team(s)	Years	Years of Service
Eric Bieniemy	RB	9	San Diego	1991-94	4
			Cincinnati	1995-98	4
			Philadelphia	1999	1
Al Harris	СВ	15	Tampa Bay	1997	1
			Philadelphia	1998-02	5
			Green Bay	2003-09	7
			Miami	2010	1
			St. Louis	2011	1
Andy Heck	OL	12	Seattle	1989-93	5
			Chicago	1994-98	5
			Washington	1999-00	2
Mike Kafka	QB	1	Philadelphia	2011	1
Greg Lewis	WR	8	Philadelphia	2003-08	6
			Minnesota	2009-10	2
Mike Smith	LB	4	Baltimore	2005-08	4
Emmitt Thomas	DB	13	Kansas City	1966-78	13
Rod Wilson	LB	5	Chicago	2006-07, 2010	3
			Tampa Bay	2009	1



Brett Veach

General Manager



- 11th Year in NFL
- 5th with Chiefs



Brett Veach was named the seventh general manager in Kansas City Chiefs history on July 10, 2017. Veach enters his first season as an NFL general manager and his 11th year in the National Football League. He will report directly to Chiefs Chairman and CEO Clark Hunt on all player personnel matters. Prior to being elevated, he previously served as the Chiefs Co-Director of Player Personnel. At 39 years old, Veach is the youngest general manager in the NFL.



"After a comprehensive search process, I am pleased to announce that we have hired Brett Veach to serve as the next General Manager of the Kansas City Chiefs," Hunt said in a statement upon his hire. "Brett has a sharp football mind, a tremendous work ethic and a keen eye for finding talent. Over the last four seasons he's played a critical role in building our football team. I look forward to working with him to continue to build on the strong foundation we have in place."

Veach is entering his fifth season with the Chiefs after originally joining the club in 2013. He was promoted to Co-Director of Player Personnel prior to the 2015 season after serving two seasons as the club's Pro and College Personnel Analyst (2013-14). He joined the Chiefs after spending six years with the Philadelphia Eagles (2007-12).


The Mt. Carmel, Pennsylvania, native, served as a Southeast Regional Scout (2011-12) after originally joining Philadelphia's Player Personnel Department as a Pro and College Scout in 2010. Prior to entering

VEACH'S FOOTBALL CAREER

the scouting department, Veach was the Assistant to Head Coach Andy Reid for three seasons (2007-09). Before joining the Eagles, Veach was the Supervisor of Intercollegiate Athletic Events at his alma mater, the University of Delaware (2005-06). He was a four-year letterman as a wide receiver for the Blue Hens, catching 99 passes for 1,470 yards (14.8 avg.). He left Delaware as the school's all-time leader in kickoff return yards with 1,558 yards.

Veach earned a bachelor's degree in health and physical education and a master's degree in education from Delaware. Along the way, he earned Atlantic 10 Conference All-Academic honors three times during his collegiate career. He was a standout running back for Mt. Carmel High School where he was named state player of the year in 1996 and was a two-time all-state selection. He was also selected to participate in the Big 33 game between the top high school players from Pennsylvania and Ohio.

Education: Delaware (B.S. 2002, Ed.M. 2004). Born: Mt. Carmel, Pa. Family: Wife - Alison; Children - twin sons, Elijah and Wylan, and a daughter, Ella.



VEACH'S NFL RECORD					
Year	Reg. Season	Pct.	Playoffs	Overall	Result
2007	8-8	.500	0-0	8-8	4th in NFC East
2008	9-6-1	.594	2-1	11-7-1	2nd in NFC East; reached NFC Championship Game
2009	11-5	.688	0-1	11-6	2nd in NFC East; reached wild card round
2010	10-6	.625	0-1	10-7	1st in NFC East; reached wild card round
2011	8-8	.500	0-0	8-8	2nd in NFC East
2012	4-12	.250	0-0	4-12	4th in NFC East
2013	11-5	.688	0-1	11-6	2nd in AFC West; Reached Wild Card Playoffs
2014	9-7	.563	0-0	9-7	2nd in AFC West
2015	11-5	.688	1-1	12-6	2nd in AFC West; Reached Divisional Playoffs
2016	12-4	.750	0-1	12-5	1st in AFC West; Reached Divisional Playoffs
TOTALS	93-66-1	.584	3-6	96-72-1	6 Playoff Appearances, 2 Div. Titles



BILL CHAPIN

Senior Vice President of Business Operations



- 13th Year in NFL
- 6th with Chiefs



Bill Chapin was named Senior Vice President of Business Operations on December 15, 2011, and enters his sixth season with Kansas City in 2017.

Chapin's responsibilities include overseeing marketing strategy and implementation, branding, advertising, market research, fan development, retail operations, digital and social media, community outreach, the Hunt Family Foundation, 65TPT productions, game experience and entertainment, the Arrowhead Art Collection, the Chiefs Cheerleaders, Red Coaters, Kansas City Ambassadors, Chiefs Women's Organization, KC Wolf and the US Army Information Operations Liaison Officer Program.

In 2016, Chapin and his team led record-breaking charitable efforts, raising \$740,000 for The Children's Place as part of the Chiefs Charity Game. His team also directed the most successful Red Friday community outreach fundraiser in the 26-year history of the event, celebrating "Red Friday" in honor of the season's home opener on Sept. 11 against the San Diego Chargers. The 2016 edition Chiefs Kingdom flag was sold, raising more than \$240,000 for Ronald McDonald House Charities of Kansas City.



Red Friday continues to expand beyond Kansas City and will be celebrated in Wichita, Kan., Omaha, Neb., and Springfield, Mo., in 2017. In addition, the Chiefs Community Outreach department orchestrated the largest food drive in NFL history, providing Harvesters and Kansas Citians in need 205,410 meals. In total, Chiefs hunger relief initiatives generated nearly 305,000 meals during the 2016 holiday season. Specific to first responders & the United States Military, Chapin and his team introduced a First Responder Moment of Recognition to honor those who protect our cities and country. At the annual Salute to Service game in November, Chiefs players wore custom Salute to Service hoodies with personalized names of Gold Star family

members who gave their lives to protect the freedoms that our country enjoys.

Beginning in 2017 Chiefs fans will enjoy the widest selection of Chiefs merchandise on shop.chiefs.com
powered by Fanatics through a new online retail agreement. Over 2,000 Chiefs items will be available, encompassing the largest one-stop selection of Chiefs merchandise online. As a benefit of membership, Chiefs Season Ticket Members will receive a 25% discount throughout the year on shop.chiefs.com.

Since joining the Chiefs, Chapin has led several organizational initiatives including celebrating 50 years in Kansas City with a personalized jersey for STMs and reintroducing traditions at Arrowhead including the pregame drum ceremony and the Ring of Honor in 2012. Within the past several years, the club has celebrated American Indian Heritage Month; coordinated a LISC/NFL grant to build a new football field at University Academy in Kansas City; debuted an hour-long postgame show on KCTV5 locally called Chiefs Kingdom; and launched the Chiefs Mobile App, which provides live replays, stadium information and showcases NFL Red Zone on Arrowhead Stadium's high-density Wi-Fi system.

Active in the Kansas City community, Chapin stewards the 101 Awards Gala, Kansas City's Salute to Professional Football, serves on Kansas City's Starlight Theatre Board, Visit KC board, and serves as the Board Chair for Kansas City Fellowship of Christian Athletes. Chapin also holds positions with a number of National Football League working groups, including the Database Working Group, Marketing Working Group and Unified Media Working Group. Chapin has spoken at numerous professional conferences, including National Football League meetings, the MIT Sloan Sports Analytics Conference in Boston, and the Global Sports Summit.

Chapin brings experience from all five major professional sports leagues to the Chiefs. He most recently served as Vice President of Business Development for Seattle Sounders FC. Prior to that position, Chapin served as the Director of Marketing and Partnership Development for the Seattle Seahawks and Seattle Sounders FC.

Prior to his tenure in Seattle, Chapin served as Director of Ticket Sales for the Anaheim Ducks (2000-04), Director of Group and Inside Sales for the Los Angeles Kings (1996-00), and was part of the management team in the construction of the STAPLES Center in Los Angeles in 1999. His other professional stops include stints with the San Diego Padres and the Los Angeles Clippers.

Education: University of California-Riverside (B.A. 1992); Pepperdine University (M.B.A. 2003). **Family:** Wife - Tori; Children - Samuel, Jacob and Peter.



Ted Crews

Vice President of Communications



20th Year in NFL6th with Chiefs



Ted Crews was hired as the Chiefs Vice President of Communications on Jan. 27, 2012 and begins his sixth season with Kansas City in 2017.

Crews serves as the club's primary contact and spokesman for the team's communication efforts, both football and business, and is the club's key liaison between coaches, players, team executives and local and national media members. He oversees a staff of seven that also works directly with the coaching and personnel departments on research, statistics and other miscellaneous projects.

Crews is responsible for media scheduling, preparation and speech writing for all facets of the organization. He works closely with Chiefs Chairman and CEO Clark Hunt, Head Coach Andy Reid, General Manager Brett Veach, President Mark Donovan and the club's key players to unify messaging across the board and problem solve.



In 2014, Crews oversaw the development of a corporate communications department designed to serve the needs of the club's business operations. Working closely with Donovan, Crews implemented a strategy that focused on assisting other departments within the organization to meet and exceed media preparation and exposure on both the local and national levels. Corporate success has included a portfolio of dozens of written pieces in several different outlets as well as several broadcast

interviews for organization-wide initiatives. In addition, Crews has also helped the organization prospect and develop strong relationships with both local and national sports business reporters and outlets.

In his first three seasons with the Chiefs, Crews played a critical role in helping the club transition to new coaching and personnel staffs. Entering his 20th season in the National Football League, Crews has been invited by the NFL nine times to serve as a captain on the league's Super Bowl public relations staff (XLIX, XLIV, XLV, XLVI, XLVII, XLVIII, XLVIII, XLIX, 50, LI) and has also been invited to work a number of Pro Bowls. In 2017 prior to the Super Bowl, the Fritz Pollard Alliance Foundation honored Crews at the Johnnie L. Cochran, Jr. Salute to Excellence Awards Ceremony for his outstanding work and success as an African American in an executive position in the NFL.

A graduate of South Carolina State, Crews was recognized in March of 2014 with one of the school's highest honors as he was selected to receive the Distinguished Young Alumnus Award. In 2013, he was named one of the first 20 people honored as part of the Who's Who in Black Kansas City. He now serves on the Who's Who Advisory Council Board and reviews future selections.

Prior to joining the Chiefs, Crews spent three seasons (2009-11) as Senior Director of Communications for the St. Louis Rams. In that capacity, he served as the primary contact on all football matters for the owners, general manager and head coach, in addition to serving as the team's official spokesperson.

Before joining the Rams, he held the title of Football Communications Manager with the Atlanta Falcons for four seasons (2005-08). In Atlanta, he provided media support for the general manager and head coach, in addition to the coaching staff and players.

The Columbia, Md., native, spent five seasons as Media Relations Assistant for the Carolina Panthers (2000-04) after originally entering the NFL as a department intern with the Panthers, serving two years in that role.

Education: South Carolina State University (B.A. 1999). **Family:** Wife - Michelle; Children - Tesdell Jacob IV, Olivia Celeste and Dean J. William.



DAN CRUMBChief Financial Officer



8th Year in NFL8th with Chiefs



Dan Crumb was named Kansas City's Chief Financial Officer on September 17, 2010. He enters his eighth season in the National Football League in 2017, working with Chiefs Chairman and CEO Clark Hunt and President Mark Donovan in directing the club's business operations.

Since joining the Chiefs, Crumb has been instrumental in strengthening the club's business operations by instituting changes that have improved the team's business efficiency, including implementation of business intelligence and data visualization systems and strengthening business continuity and disaster recovery plans. He also oversaw the recent development of a company-wide internal business planning system complete with dashboarding and benchmarking tools to maximize efficiency in the business planning process. Along with the club's finance department, Crumb also oversees the information systems department, which serves the technology needs of both the Chiefs and Hunt Midwest Enterprises. For his work, Crumb was recognized as a 2016 CFO of the Year by the Kansas City Business Iournal.

"Dan has a proven track record of success as a financial officer, and his leadership and experience make him a key addition to our business operations," Hunt said upon hiring Crumb.

Prior to joining the Chiefs, Crumb, a New Orleans native, worked for the New Orleans Hornets of the National Basketball Association as the team's Senior Vice President and Chief Financial Officer. During his time with the Hornets, he led the club's finance, human resources and information technology departments. He oversaw the transition of the finance department from Oklahoma City to New Orleans following Hurricane Katrina. In addition to financial leadership, Crumb was responsible for compliance with league standards and policies.

Before joining the Hornets, Crumb served as the Chief Financial Officer of Abita Springs Water Company, Inc. He

guided the company's rebuilding efforts through Hurricanes Katrina and Rita which included adjusting the company's business model, procuring product from alternate sources and preparing business interruption and property and casualty claims related to Hurricane Katrina. He also managed the company's finance, information technology and human resources departments for the organization's multi-state operation.

Crumb began his professional career at KPMG, an international audit, tax and advisory firm.

An active member of the New Orleans community, Crumb served on the Board of Directors for The Salvation Army, Café Hope and Second Harvest Food Bank of Greater New Orleans and Acadiana. He was also a guest lecturer at the Tulane University Law School Sports Law Program and has authored a number of articles for national and state CPA society journals.

Crumb has brought that same community involvement to the Midwest and is part of numerous philanthropic organizations in Kansas City. He sits on the Board of Trustees for the National World War I Museum and Memorial and is a member of the Board of Directors for Harvesters Community Food Network, assuming the role of Treasurer in 2012. He is also Chairman of the Audit Committee and serves on the Board of Directors of Catholic Charities of Northeast Kansas and is a Snow Ball Patron Committee member.

In addition to his community service, Crumb is a member of the American Institute of Certified Public Accountants, the Missouri Society of Certified Public Accountants and the Kansas Society of Certified Public Accountants. He also serves as Chairman of the Board of Trustees of the Kansas Society of Certified Public Accountants Educational Foundation.

Education: University of New Orleans (B.S. 1987); Tulane University (M.B.A. 1989). **Family:** Wife - Janet; Children - Pat and Ally.



TYLER EPPVice President of Business Development



- 5th Year in NFL
- 5th with Chiefs



Tyler Epp was hired as Kansas City's Vice President of Business Development on Aug. 30, 2013, and embarks on his fifth season with the club in 2017.

In his role with the Chiefs, Epp oversees corporate partnership sales and service, media rights, suite sales and service, as well as ticket sales and operations. He is responsible for maintaining and establishing relationships with the team's partners, as well as developing a strategy for innovative new revenue-generating concepts for the Chiefs. He also spearheads the club's premium seating and ticket sales efforts.

Epp joined the Chiefs after four years (2010-13) as the Vice President of Corporate Partnerships and later as Senior Vice President of Business Development of Major League Baseball's San Diego Padres. While with the Padres, Epp oversaw corporate partnerships, suite sales and non-baseball events revenue, in addition to marketing, in-game entertainment and production, creative services and business analytics.

Prior to his stint in San Diego, Epp spent a decade in various roles in the professional motorsports industry, including a number of years in NASCAR. From 2007-10, Epp held the title of General Manager of Hall of Fame Racing, a start-up NASCAR organization that was a joint venture of former Dallas Cowboys quarterbacks Roger

Staubach and Troy Aikman. He managed racing, engineering, race operations, manufacturing, finance, legal, human resources and marketing for the one-car team.

Before joining Hall of Fame Racing, he was Vice President of Business Development for Sports Management Network (2006-07), a pre-eminent motorsports representation and consulting firm and was also the Director of Team Operations and Business Development for Chip Ganassi Racings Teams (2003-07).

Epp got his start in motorsports at Kansas Speedway as a marketing assistant from 2001-02 where he developed relationships with Kansas City-area marketing partners.

A native of Newton, Kan., Epp currently sits on the boards of the Kansas City Sports Commission, United Inner City Services and Ronald McDonald House Charities of Kansas City. He was also involved in numerous community efforts in San Diego, serving on the Jackie Robinson YMCA Board, the United Way Marketing Committee and the San Diego Ad Club Executive Board. Epp was chosen as one of Ingram's Magazine 40 Under 40 in 2015.

Education: Davidson College (B.S. 1999), University of Kansas (J.D. 2003).



Brandon Hamilton

Vice President of Stadium Operations and Facilities



8th Year in NFL8th with Chiefs



Brandon Hamilton was named Kansas City's Vice President of Stadium Operations and Facilities on May 4, 2017 and is entering his eighth season with the Chiefs in 2017.

As VP of Stadium Operations and Facilities, Hamilton will oversee all aspects of stadium systems, stadium maintenance, stadium grounds and security for both Arrowhead and The University of Kansas Health System Training Complex.

Prior to being named to his current role, Hamilton



served as the club's Director of Facilities for seven seasons (2010-16). As the Director of Facilities, he was responsible for facility management of both the stadium and the club's practice facility and office complex.

Hamilton also directs the club's Extra Yard for the Environment program, a sustainability initiative designed to devise and implement new environmentally friendly policies. The program currently focuses on waste diversion, energy efficiency and recycling at Arrowhead Stadium, The University of Kansas Health System Training Complex and encourages fans to examine their sustainability efforts at home.

Prior to joining the Chiefs in 2010, Hamilton served as Program Manager at The Konrath Group. During his time there he worked on the Arrowhead Stadium renovation that took place between 2007-10. Before that he spent a decade working in residential construction as a builder and superintendent.

Hamilton majored in geology and geography at Northwest Missouri State and recently completed studies at IAVM Venue Management School in 2014.

Education: Northwest Missouri State University (B.S. 1995). **Family:** Wife - Cyndi; Children - Miranda, Kyle, Luke and Aiden.



TYLER KIRBY Vice President of Ticketing



- 10th Year in NFL
- 10th with Chiefs



Tyler Kirby was promoted to Vice President of Ticketing on May 4, 2017 and enters his 10th season with the club in 2017.

In his current position, Kirby will manage all aspects of the team's ticket sales and operations and will work with the club's business development team on ticket strategy for Season Ticket Members, single-game purchasers, group ticket buyers and other ticket stakeholders.

Prior to being elevated to his current position, Kirby served as the Director of Ticket Sales and Operations for four years (2013-16) and spent two seasons as Ticket Sales Manager (2011-12) after originally being hired by the club as a Ticket Sales Representative in February of 2009.

Prior to joining the Chiefs, he spent time with the

Illinois State University Athletic Department and as the Marketing Coordinator at U.S. Cellular Coliseum in Bloomington, Illinois.

Kirby received his bachelor's degree in marketing and business administration from Illinois State University in 2007 and received his MBA in marketing from the Bloch School of Management at the University of Missouri - Kansas City in 2011.

He is actively involved in the community as a member of the KC Chamber's Centurions Leadership Program Class of 2017.

Education: Illinois State University (B.A. 2007); University of Missouri - Kansas City (MBA 2011). **Family:** Wife - Ashley; Children - Colin and Emma.



Kirsten Krug

Vice President of Administration



- 8th Year in NFL
- 8th with Chiefs



Kirsten Krug enters her eighth season with the Chiefs in 2017 and her sixth serving as the club's Vice President of Administration, after being named to that position on March 21, 2012. In the position, Krug is responsible for overseeing all facets of human resources for the club, including benefits administration, recruiting, employee relations, compensation analysis, training and special projects. She also oversees the Chiefs Player Engagement Department, designed to assist players, coaches and staff members in making a positive contribution to the Chiefs and the NFL. The program uses various resources to help players prepare for life after football, including career placement and financial guidance.

Prior to being named the Vice President of Human Resources and Administration, Krug served as the Chiefs' Director of Human Resources for two years (2010-11). Before beginning her NFL career, she spent more than 13 years as the Director of Human Resources and Training for Amarr Garage Doors, one of the nation's largest manufacturers of residential and commercial garage doors. While there, she managed all aspects of human resources and training for the more than 600 employees that made up Amarr's workforce.



Prior to her stint at Amarr, Krug served as the Vice President of Business Development at the KU Credit Union and as a Quality Control Supervisor at Kemper Financial Services. The Lawrence, Kan., native was a letterwinner on the University of Kansas tennis team.

She was appointed by the mayor of Lawrence, Kan., to serve on the Lawrence Human Rights Commission for two consecutive terms. Her role with the commission includes overseeing the human rights code for Douglas County.

Education: University of Kansas (B.A. 1989). **Family:** Husband - Robin; Children - Ainsley and Payton.



Brad Childress

Assistant Head Coach



• 19th Year in NFL • 5th with Chiefs



Assistant Head Coach ('17)

Brad Childress enters his 19th year in the NFL and his fifth season with the Chiefs. Childress spent his first three seasons with the club as the spread game analyst/special projects coach. In 2016, he was promoted to co-offensive coordinator alongside Matt Nagy, and most recently was given the title as assistant head coach entering the 2017 season. He owns 37 years of coaching experience on both the collegiate and professional levels.

In four years with the club, he has helped the team reach the playoffs three times, including an AFC West Division title in 2017, the first division championship under this regime. QB Alex Smith's 64.5 completion percentage ranks first among starting quarterbacks in Chiefs history, and in 2017, Smith became the franchise's all-time leading rusher among QBs (1,317 yards). Childress has been instrumental in the club's 43-21 record since 2013, which ranks as the best record in the first four years of a regime in franchise history.



Prior to joining the Chiefs, Childress spent the 2012 season as the offensive coordinator for the Cleveland Browns. Before that, he had a five-year stint as the head coach of the Minnesota Vikings.

As head coach of the Vikings, Childress guided Minnesota to a 39-35 (.527) regular season record as the team won consecutive NFC North division titles (2008-09) for the first time in 28 years (1977-78). In 2009, the team's passing offense, led by quarterback Brett Favre, finished the season ranked eighth as Favre set careerhighs in passer rating (107.2) and completion percentage (68.4%), while throwing 33 touchdown passes. During Childress' first four seasons at the helm, the Vikings' rushing offense posted the fourth-most rushing yards in the NFL (136.1 yards per game) and the third-best average per rush attempt (4.5 avg.).

Defensively, the Vikings led the NFL in rushing defense for three straight seasons (2006-08) and finished second in 2009, while leading the league with 48.0 sacks. The defensive unit also ranked sixth in the NFL in total defense in both 2008 and 2009.

Prior to joining the Vikings, Childress spent seven seasons (1999-2005) with Chiefs Head Coach Andy Reid.

MILDRESS FOOTBALL CAREER
University of Illinois Grad. Assistant/
Running Backs/Wide Receivers
Indianapolis Colts Quarterbacks/Quality Control
Northern Arizona University Off. Coordinator
University of Utah Wide Receivers
University of Wisconsin Running Backs ('91)
Quarterbacks/Off. Coordinator ('92-98)
Philadelphia Eagles Quarterbacks ('99-01)
Off. Coordinator ('02-05)
Minnesota Vikings Head Coach
Cleveland Browns Off. Coordinator
Kansas City Chiefs Spread Game Analyst/
Special Projects ('13-15)
Co-Offensive Coordinator ('16)

In Philadelphia, Childress tutored the quarterbacks for three seasons (1999-01) and spent his final four years as the club's offensive coordinator (2002-05).

During his tenure with the club, the Eagles posted a 70-42 record (.625), captured four consecutive NFC East Division titles (2001-04) and advanced to the postseason five straight seasons (2000-04). Philadelphia also represented the NFC in Super Bowl XXXIX following the 2004 season. During that year, Eagles quarterback Donovan McNabb set franchise records in passer rating (104.7) and completion percentage (64.0 pct.), while becoming the first quarterback in NFL history with more than 30 touchdown passes (31) and fewer than 10 interceptions (eight) in a single season. As offensive coordinator, Childress led a group that ranked in the top 10 in total offense twice, amassed more than 5,000 yards each season and averaged 333.8 yards per game.

Childress began his coaching career at the University of Illinois, spending the 1978 season as a graduate assistant before coaching both the running backs and wide receivers for six seasons (1979-84). In 1985, he entered the NFL ranks as he spent one season as the quarterbacks coach/quality control with the Indianapolis Colts. Over the next 13 years, he made collegiate coaching stops at Northern Arizona (1986-89), Utah (1990) and Wisconsin (1991-98). As the quarterbacks coach/offensive coordinator at Wisconsin, the Badgers appeared in five bowl games, which included Rose Bowl victories in 1993 and 1998.

Childress began his collegiate playing career at the University of Illinois before transferring to Eastern Illinois, where he played quarterback and wide receiver. He graduated from Eastern Illinois with a degree in psychology. A native of Aurora, Ill., Childress attended Marmion Christian Academy.

Education: Eastern Illinois (B.A. 1978). **Born:** Aurora, Ill. **Family:** Wife - Dru-Ann; Children - Andrew, Christopher, Kyle and Cara; Grandsons - Aiden and Brecken, Granddaughters - Brie and Lilli.



MATT NAGY

Offensive Coordinator



- 8th Year in NFL
- 5th with Chiefs



Matt Nagy enters his fifth season in Kansas City and his first as offensive coordinator in 2017. Nagy was promoted following the 2016 season after serving as co-offensive coordinator alongside Brad Childress for a single season. Prior to that, Nagy spent two seasons as the Chiefs quarterbacks coach. He is in his eighth season as an NFL assistant coach.

In his four seasons with the Chiefs, Nagy has worked closely with QB Alex Smith. Smith owns a 64.5 completion percentage through his first four seasons in Kansas City, which ranks first among all Chiefs quarterbacks with at least 700 passing attempts. Smith has also recorded four consecutive seasons passing for 3,000 yards since joing the franchise in 2013. Smith became the franchise's all-time leading rusher among QBs after the 2016 season (1,317 yards).

In 2016, Smith led the Chiefs to a 12-4 regular-season record, the club's first AFC West title since 2010, the No. 2 overall seed in the AFC and a first-round bye. Smith has led the Chiefs to the postseason three times in his four seasons with the club. In 2015, he led the Chiefs to a 30-0 win over the Houston Oilers in the Wild Card Round of the 2015 playoffs, marking the first playoff win by the club in 22 years. In his first four seasons, Smith had a combined 41 wins, marking the most wins by a Chiefs QB in their first four seasons with the club.



In his first year with the Chiefs, Nagy worked with Smith in a season that brought him five 100.0 plus quarterback ratings, one of which was a perfect rating of 158.3 at Oakland (12/15/13). Focusing on ball protection, he coached Smith to a league-low seven interceptions with a minimum of 300 attempts and a 1.4 interception percentage, also the lowest in the NFL. Smith's interception percentage in the 2013 season has him solidified as the third-best single season mark in franchise history. Smith also earned his first Pro Bowl selection following his first season with the Chiefs in 2013.

NAGY'S FOOTBALL CAREER 1996-00 University of Delaware Quarterback 2001 Manheim Central High School Asst. Coach 2002-03 Cedar Crest High School Quarterbacks 2002 New York Dragons (AFL) Quarterback Carolina Cobras (AFL) Quarterback 2004 2005-06 Georgia Force (AFL) Quarterback 2007-08 Columbus Destroyers (AFL) Quarterback 2008-09 Palmyra Area High School Off. Coordinator 2010-12 Philadelphia Eagles Coaches Asst. ('10) Offensive Quality Control ('11-12) 2013-17 Kansas City Chiefs QB ('13-16) Co-Offensive ('16) Offensive Coordinator ('17)

Before joining the Chiefs coaching staff, Nagy spent three years on the offensive staff of the Philadelphia Eagles, most recently serving two seasons as the franchise's offensive quality control coach (2011-12). He was promoted to that role after he served as a coaches assistant during the 2010 campaign. His initial experience with the Eagles came in 2008 and 2009 when he served as a coaching intern during Eagles training camp

A former quarterback for the Arena Football League, Nagy played six seasons for the New York Dragons (2002), Carolina Cobras (2004), Georgia Force (2005-06) and Columbus Destroyers (2007-08). During his career, Nagy completed 65.5 percent of his passes for 18,866 yards, 374 touchdowns and a quarterback rating of 115.1

He played collegiately at Delaware, setting more than 20 career passing records at the time, including career marks for passing yards (8,214) and touchdowns (58). He ranked second for most career attempts (895) and most career completions (502) behind former Delaware star and current Baltimore Ravens QB Joe Flacco. Nagy earned All-America honors as a senior for the Blue Hens after setting single-season records in attempts (379), yards (3,436) and touchdowns (29).

After graduating from Delaware with a degree in health and physical education, Nagy gained coaching experience at several local high schools, as he served as an assistant coach at Manheim Central (2001), the quarterbacks coach at Cedar Crest (2002-03) and the offensive coordinator at Palmyra Area High School (2008-09).

Born on April 24, 1978, in Plainfield, N.J., the Lancaster, Pa., native attended Manheim Central High School, earning all-state honors as a senior.

Education: University of Delaware (B.S. 2001). **Born:** Plainfield, N.J. **Family:** Wife - Stacey; Sons - Brayden, Tate, Jaxon and Jett.



BOB SUTTON

Defensive Coordinator

1974



- 18th Year in NFL
- 5th with Chiefs



Bob Sutton enters his fifth year with the Chiefs in 2017 as defensive coordinator after spending 13 seasons with the New York Jets.

Since Sutton's arrival in 2013, the Chiefs defense repeatedly ranks in the top 5 in several defensive categories. In 2016, Kansas City ranked first in forced turnovers (33) and red zone takeaways (eight), on the way to earning its first AFC West Division Championship under Head Coach Andy Reid. In 2015, Kansas City scored six defensive touchdowns on the year, with four of those touchdowns coming via interception - both numbers tied for third-most in team history. In 2014, the unit was the only team in the league to not allow a 300yard passer or a completion of 50+ yards. Kansas City did not allow its first rushing touchdown of the season until Week 12, becoming one of just five teams in the Super Bowl era to not allow a rushing touchdown through the first 10 games of the season. They allowed only four rushing touchdowns in 2014, a single-season team record. In 2013, the Chiefs made their greatest singleseason turnaround in franchise history, improving from 2-14 to an 11-5 record. The defense was second in the league with 36 takeaways and tied for first in the league with six defensive touchdowns. The unit also finished the season ranked fifth in the NFL in points allowed (19.1).



Sutton has been instrumental in severald efensive players success since his arrival in 2013. Veteran S Eric Berry earned his fifth Pro Bowl selection following the 2016 season after he ranked second on the team with 77 tackles and added four interceptions with two returned for touchdowns. Following the 2015 Season, Berry was named the NFL's Comeback Player of the Year as well as being the recipient of the Ed Block Courage Award after overcoming Hodgkin's lymphoma and making one of the greatest comebacks in NFL history. CB Marcus Peters was voted to his second Pro Bowl following the 2016 season as he led the team and ranked tied-second in the league in interceptions (six). Following the 2015 season, Peters was named the AP Defensive Rookie of the Year. During the 2014 season, LB Justin Houston recorded a franchiserecord and NFL-leading 22.0 sacks. LB Derrick Johnson became the franchise leader in tackles during the 2016 season. LB D.J. Alexander earned his first Pro Bowl selection as an alternate following the 2016 season.

1972-73 Michigan Grad. Assistant/ Linebackers/Defensive Backs Syracuse Linebackers 1975-76 Western Michigan Def. Coord./Linebackers

SUTTON'S FOOTBALL CAREER

1977-79 Illinois Def. Coord./Linebackers 1980-81 Western Michigan Off. Coord./ Quarterbacks/Wide Receivers 1982 North Carolina State Running Backs 1983-99 Army Defensive Coordinator ('83-90) Head Coach ('90-99) 2000-12 New York Jets Linebackers ('00-05) Defensive Coordinator ('06-08)

> Sr. Def. Assistant/Linebackers ('09-11) Assistant Head Coach/Linebackers ('12)

2013-17 Kansas City Chiefs Defensive Coordinator

Prior to joining the Chiefs, Sutton served as the Jets assistant head coach/linebackers coach (2012) and as the team's senior defensive assistant/linebackers coach (2009-11) under Head Coach Rex Ryan. From 2006-08, Sutton was the Jets defensive coordinator after beginning his tenure as linebackers coach. In 2008, Sutton's unit topped the league in rushing defense (94.9 ypg) and yards per rush allowed (3.7 avg.).

Prior to joining the NFL, Sutton spent nine years as the head coach at Army (1991-99), which placed him second in coaching tenure, trailing only legendary Head Coach Earl "Red" Blaik, who guided the Cadets for 18 seasons. From 1995-96, Sutton's Army team had 11 straight wins, the longest winning streak at the school in five decades. Army finished as the nation's top-ranked rushing offense in 1993, 1996 and 1998. In the 1996 season, the Cadets posted one of their finest seasons in history with a teamrecord 10 victories and a trip to the Independence Bowl. He became the first Army coach to beat Navy five straight times (1992-96).

The 1996 Army squad won the Commander-In-Chief's Trophy, while Sutton won the Bobby Dodd Coach of the Year Award, making him the first Army coach since Tom Cahill in 1966 to earn the award. One of six finalists for the Bear Bryant Coach of the Year Award, he was named the Metropolitan Football Writers Division I Coach of the Year and the GTE Regional Coach of the Year by the

Prior to that, Sutton was the Cadets' defensive coordinator (1983-90). He coached the running backs at North Carolina State under Monte Kiffin (1982) and at Western Michigan under Elliott Uzelac (1980-81 and 1975-76), serving as defensive coordinator and offensive coordinator, respectively. Sutton was defensive coordinator/linebackers coach at Illinois (1977-79), and was the linebackers coach at Syracuse (1974). He began his coaching career as a graduate assistant at Michigan under legendary coach Bo Schembechler.

Education: Eastern Michigan. Born: Ypsilanti, Mich. Family: Wife - Debbie; Children - Andrew and Sarah; Grandchildren - Molly, Marissa and Walker.



DAVE TOUB

Special Teams Coordinator



17th Year in NFL5th with Chiefs



Dave Toub enters his fifth season as Kansas City's special teams coordinator in 2017.

In 2016, the Chiefs led the NFL with four special teams takeaways and finished tied for the league lead in kick return touchdowns with three - all three scored by rookie WR/KR Tyreek Hill. Hill also led the league in punt return yards (592), average (15.2) and KR/PR touchdowns (5), en route to earning his first Pro Bowl selection. K Cairo Santos proved to be critical kicking two game winning field goals (at CAR and at DEN), and P Dustin Colquitt earned a Pro Bowl selection as an alternate as he ranked second in the NFL with 38 punts inside the opponents' 20-yard line, adding to his franchise record of 391 total. Another special teams contributor, LB D.J. Alexander also earned a Pro Bowl nod as an alternate.

Since Toub's arrival in 2013, the Chiefs have nine special teams kick returns for touchdowns (five punt, four kickoff), which is tied for the most in the NFL over that span. The Chiefs took over the top mark for kick return average in NFL history in 2013 averaging 29.9 yards per return.

In the 2015 AFC Wild Card Game, RB Knile Davis returned the opening kickoff 106 yards for a touchdown and Santos converted two 49-yard field goals and a 33-yard field goal in Houston, setting a postseason franchise record as 49 yards is the longest converted field goal in a playoff game, a record previously held by PFHOF and Chiefs Hall of Fame kicker Jan Stenerud. Santos also tied the record for most field goals in a playoff game (three) against Houston.



Prior to arriving in Kansas City, Toub's special teams units in Chicago finished in the top third of the league for eight straight seasons (2004-11) according to the Dallas Morning News ranking system, including a No. 1 overall finish in 2006 and 2007. Toub was named Special Teams Coach of the Year in 2006 as voted on by his NFL

TOUB'S FOOTBALL CAREER				
1980-81	Springfield College Offensive Lineman			
1983-84	Texas-El Paso Offensive Lineman			
1986-88	Texas-El Paso Grad. Assistant ('86)			
	Strength & Conditioning ('87-88)			
1989-00	Missouri Defensive Line/Strength & Cond.			
2001-03	Phidadelphia Asst. Special Teams/			
	Asst. Defensive Line			
2004-12	Chicago Bears Special Teams Coord.			
2013-17	Kansas City Chiefs Special Teams Coord.			

coaching peers.

Toub guided five different Bears players to eight Pro Bowl berths, including Devin Hester's three selections (2006-07 and 2010) Johnny Knox (2009), Brendon Ayanbadejo (2006-07), Robbie Gould (2006) and Corey Graham (2011).

During Toub's tenure, Chicago had an NFL-high 22 kick return TDs compiled by six different players. The Bears also added a touchdown return on two missed field goals and a 92-yard kickoff return touchdown in Super Bowl XLI. Toub helped Hester develop into the NFL's all-time leader in kick return touchdowns (17) while compiling the fifth-best punt return average (12.1 avg.). Hester set an NFL single-season record with five kick return TDs in his rookie campaign in 2006 and surpassed that mark one year later with six kick return touchdowns.

During his stint with Philadelphia (2001-03), Toub helped Eagles special teams coordinator John Harbaugh earn 2001 NFL Special Teams Coach of the Year honors.

Toub spent 15 seasons coaching at the collegiate level, most recently at Missouri where he coached the defensive line (1998-00) after nine years (1989-97) as the school's head strength coach. Toub began his coaching career in 1986 at his alma mater, Texas-El Paso, as a graduate assistant, and one year later was named the school's head strength and conditioning coach.

Toub was selected in the ninth round of the 1985 NFL Draft by the Philadelphia Eagles as a center. He also spent time with the Los Angeles Rams in 1986. At the University of Texas-El Paso, Toub was a two-time All-WAC selection and earned two Academic All-WAC nominations (1983-84). He was a two-time team captain and was named the program's most outstanding offensive lineman during his junior and senior seasons. He began his collegiate playing career as an offensive lineman at Springfield College in Springfield, Mass. (1980-81). He earned his Bachelor's of Science and Master's of Education degrees from UTEP.

Education: University of Texas - El Paso (B.S. 1986, M.E.1988). **Born:** Ossining, N.Y. **Family:** Wife - Cheryl; Children - Shane and Nicolette.



Eric Bieniem y

Running Backs



- 19th Year in NFL
- 5th with Chiefs
- 10th Year NFL Coach



Eric Bieniemy enters his fifth season as the Kansas City Chiefs running backs coach in 2017. Under Bieniemy's tutelage in 2016, running backs Spencer Ware and Charcandrick West dualed as a double threat. Ware had 921 rushing yards and three rushing TDs and West rushed for 293 yards with a touchdown.

During Bieniemy's tenure with the club, he mentored one of Kansas City's biggest weapons in the NFL in both rushing and receiving, RB Jamaal Charles. In 2014, Charles recorded 1,000 yards for the fifth time in his career. Charles became the all-time leading rusher in franchise history and finished his career with 7,260 career rushing yards. His 5.5 yards per carry average is also the best in Chiefs history. In 2013 under Bieniemy, Charles led the NFL in touchdowns (19) and first downs (104) and ranked second in yards from scrimmage (1,980 yards). He recorded the most receiving yards by a running back in Chiefs history and led the AFC in rushing (1,287 yards).

Prior to returning to the NFL coaching ranks in 2013, Bieniemy spent two seasons (2011-12) at his alma mater Colorado after coaching the running backs for five seasons with the Minnesota Vikings (2006-10). While with the Vikings, he oversaw one of the most productive rushing units in the NFL. In those five seasons, the Vikings produced a 1,000-yard rusher each year while his stable of running backs broke the 100-yard mark 31 times in 80 regular season games.

In 2006, he coached Chester Taylor, who rushed for 1,216 yards; the next season, Taylor combined with Adrian Peterson to form one of the most dynamic duos in the NFL, as the two combined for 2,185 yards (1,341 by Peterson, who was All-Pro as a rookie). That season the Vikings led the NFL in rushing with 2,634 yards and set franchise marks of 5.3 yards per carry and 22 rushing touchdowns.



	BIENIEMY'S FOOTBALL CAREER				
1987-90 1991-94	Colorado				
1995-98	Cincinnati Bengals Running Back				
1999	Philadelphia Eagles Running Back				
2000	Thomas Jefferson HS (Colo) Asst. Coach				
2001-02	Colorado Running Backs				
2003-05	UCLA Running Backs ('03-04)				
	Running Backs/Recruiting Coordinator ('05)				
2006-10	Minnesota Vikings Running Backs				
2011-12	Colorado Off. Coord./Running Backs				
2013-17	Kansas City Chiefs Running Backs				

Peterson set a then-Vikings record with 1,760 yards in 2008, earning the Bert Bell Award as the Pro Football Player of the Year and was a runner-up in the Associated Press Offensive Player of the Year voting. Overall, Peterson totaled 5,782 rushing yards and 52 touchdowns in four seasons under Bieniemy's guidance.

Bieniemy made the move to the professional ranks after three seasons as the running backs coach at UCLA (2003-05).

While at UCLA, Bieniemy tutored former NFL RB Maurice Jones-Drew for three seasons. Jones-Drew earned Freshman All-America honors in 2003, rushed for 1,007 yards in 2004 and was a consensus All-America selection as a kick returner in 2005, when he averaged 28.5 yards per punt return, a school record and one of the top figures ever recorded nationally.

Bieniemy returned to Colorado in 2000 after his nineyear NFL career and got his first taste of coaching as an assistant at Thomas Jefferson High in Denver that fall.

In 2001, his first season as a running backs coach, Colorado ranked eighth in the nation in rushing. In 2002, the Buffs ranked sixth in the nation in rushing, and were first again with yards out of the running back positions.

He was a second-round draft pick of the San Diego Chargers in the 1991 NFL Draft (39th overall). He enjoyed a nine-year pro career with three teams: San Diego (1991-94), Cincinnati (1995-98) and Philadelphia (1999), where he played for Chiefs Head Coach Andy Reid. In 142 career NFL games, he rushed for 1,589 yards and 11 touchdowns while catching 146 passes for 1,223 yards. His final year with the Chargers, he played in Super Bowl XXIX.

He lettered in football and track at Bishop Amat High School in La Puente, Calif., earning second-team All-America honors in football as a senior when he rushed for 2,002 yards and 30 touchdowns.

Education: Colorado (B.A. 2001). Born: New Orleans, La. Family: Wife - Mia; Children - Eric III and Elijah.



TRAVIS CRITTENDEN

Strength & Conditioning Assistant



- 6th Year in NFL
- 5th with Chiefs



Travis Crittenden enters his fifth season as an assistant strength and conditioning coach with the Kansas City Chiefs after spending the 2012 season in the same capacity for the Philadelphia Eagles.

Prior to entering the NFL, he served as the director of football operations and general manager of Competitive Edge Sports in Atlanta, Ga., where he led professional athletes through offseason training and also prepared collegiate football players for the NFL Combine and pro days, in addition to working with several international and US Olympic athletes.

While at CES, Crittenden worked in partnership with Methodist Hospital Orthopedics and Sports Medicine in Houston, Texas, to research various methods of development in human performance. Additionally, Crittenden worked with Methodist to develop programs in "closing the loop" which are designed to shorten the time



between the point when an athlete is medically cleared to participate in activities to the point where they are physically at their best and ready for competition, thus reducing risk of re-injury and decline in performance.

CRITTENDEN'S FOOTBALL CAREER

2000-03	Virginia Military Institute Tackle
2004-07	AFL Tackle
2007-08	CES Director of Operations
2009-11	Stephenville (TX) HS DL/Speed Development
2012	Philadelphia Eagles Asst. Strength & Cond.
2013-17	Kansas City Chiefs Asst. Strength & Cond.

He was also a co-founder at Speedworx Sports. As co-founder, Crittenden worked with partners to research and develop better ways to produce sports performance training equipment based on what he learned in his years working with athletes, as well as time spent personally as an athlete. Together, Crittenden and his team produced an extensive line of equipment that is widely used in all sports for maximizing athletes potential as well as rehabilitation.

Crittenden spent three seasons (2009-11) as a defensive line coach and speed development coach for Stephenville (Texas) High School. During that time, the Yellow Jackets compiled a 28-12 record and reached the Texas State quarterfinals twice.

He played football at Fork Union Military Academy (1999) before finishing his collegiate career at Virginia Military Institute (2000-03), and he went on to play four seasons (2004-07) in the AFL at both defensive end and fullback. At VMI, he majored in psychology and education and minored in English. He competed in track and field, throwing the shot put, discus, hammer and 35lb weight. Crittenden collaborated with fellow colleagues at CES to write and publish a book titled "Football Training Like the Pros," as well as the nationally accredited "Movement Over Speed Resistance Reaction" also known as "MORR" Certification.

Education: Virginia Military Institute (B.A. 2003). **Born:** New Kent, Va. **Family:** Wife - Laura; son - Roman.



MARK DELEONE

Assistant Linebackers



- 6th Year in NFL
- 5th with Chiefs



Mark DeLeone enters his fifth campaign with the Kansas City Chiefs, and third as assistant linebackers coach in 2017. Before being promoted, DeLeone was a defensive quality control coach for three seasons, two with the Chiefs (2013-14) and one with the New York Jets (2012). DeLeone's time in Kansas City is highlighted by tutoring linebackers to a Pro Bowl berth in his first four seasons with the Chiefs.

Under DeLeone's guidance, LBs Derrick Johnson and Ramik Wilson ranked first and third on the roster in tackles with 90 and 76, respectively. Johnson has registered 801 tackles in eight seasons, becoming the Chiefs all-time leader in tackles in 2016 racking up 1,191 tackles since his rookie season in 2005. Dee Ford had a career-best 10.0 sacks on the season which led the Chiefs defense, while Justin Houston (4.0) and Tamba Hali (3.5) followed behind to finish second and third on the roster. Additionally, LB D.J. Alexander was selected to the Pro Bowl as an alternate.



DeLeone's third season with the Chiefs saw Tamba Hali, Justin Houston and Derrick Johnson all earn Pro Bowl berths, just the third time in franchise history that three Chiefs linebackers were selected to the NFL's all-star game, with all three occurences being held by Hali, Houston and Johnson.

In his second season, Houston broke the team's franchise record for sacks with 22.0, topping Derrick

DELEONE'S FOOTBALL CAREER				
2007-08	lowa	Student Assistant		
2009	New Hampshire	Dir. of Football Ops/		
		Asst. Off. Line		
2010	Florida	Quality Control		
2011	Temple	Graduate Assistant		
2012	New York Jets	Defensive Assistant		
2013-17	K.C. Chiefs	Def. Quality Control ('13-14)		
		Asst. Linebackers Coach ('15-16)		

Thomas' previous record of 20.0 sacks in a single season. Houston's performance led to him being named the Derrick Thomas award winner as the team's MVP.

Prior to entering the NFL coaching ranks with the Jets in 2012, DeLeone served as a graduate assistant at Temple University during 2011. He also served as a quality control coach at the University of Florida in 2010, working on Head Coach Urban Meyer's staff.

He worked with the wide receivers in the spring, and then moved on and worked with the offensive line and tight ends in the fall. During that season, the Gators produced seven All-SEC performers en route to their Outback Bowl victory.

In 2009, he held the titles of director of football operations and assistant offensive line coach at the University of New Hampshire. In that season, the Wildcats went 10-3 en route to the Colonial Athletic Association North championship and a quarterfinal showing in the Football Championship Subdivision playoffs.

He began his collegiate coaching career at the University of Iowa, where he was a defensive student assistant for Head Coach Kirk Ferentz and the Hawkeyes staff (2007-08). In 2007, he worked with the linebackers and switched to the defensive line in 2008. While with the Hawkeyes, Iowa won the 2009 Outback Bowl and produced 14 All-Big Ten selections and 22 NFL players.

DeLeone worked with two 2011 first-round NFL Draft picks in OL Mike Pouncey (Florida) and Adrian Clayborn (Iowa) during his time in the collegiate coaching ranks.

A 2009 graduate of the University of Iowa, DeLeone earned a bachelor's degree in liberal arts and sciences.

Education: University of Iowa (B.A. 2009). Born: Syracuse, N.Y. Family: Wife - Molly.



GARY GIBBS

Linebackers



16th Year in NFL9th with Chiefs

06 10 16 Division Titles

Gary Gibbs enters his ninth season as the Chiefs linebackers coach in 2017. He joined Kansas City in 2009 after spending three years as the defensive coordinator in New Orleans (2006-08).

Respected in both the NFL and college football ranks, Gibbs enters his 16th season in the pro game after a 22-year career on the collegiate level that featured six seasons as the head coach at the University of Oklahoma (1989-94).

Under Gibbs' guidance, veteran LBs Tamba Hali, Derrick Johnson and Justin Houston have flourished. Hali has registered 71.0 sacks in eight seasons, five of which were consecutive Pro Bowl seasons (2011-15). Johnson, a four-time Pro Bowler (2011, 2012, 2013, 2015), has registered 801 tackles in eight seasons, becoming the Chiefs all-time leader in tackles in 2016 racking up 1,191 tackles since his rookie season in 2005. Houston has tallied 60.0 sacks in his 69 career starts (-341.5 yards).

Most recently in 2016, Johnson and second-year LB Ramik Wilson ranked first and third on the roster in tackles with 90 and 76, respectively. Dee Ford had his best season, recording a career-best 10.0 sacks which led the defense, while Houston (4.0) and Hali (3.5) followed behind to finish second and third on the roster.



In 2015, the Chiefs linebacker group ranked second in the NFL for interceptions by linebackers, tallying six on the season.

In 2014, Houston captured the team's single-season sack record and led the NFL with 22.0 sacks. His 22.0 sacks surpassed the previous record of 20.0 held by Chiefs LB Derrick Thomas set in 1990. Houston's performance led to him being named the Derrick Thomas Award winner as the team's MVP. Houston also tied for the team lead with 11.0 sacks in 2013, including a 4.5-sack performance at Philadelphia (9/19/13), helping him earn AFC Defensive Player of the Month for September.

In 2012, the trio of Hali, Houston and Johnson each earned a spot in the Pro Bowl, marking the first time in franchise history that the club has sent three linebackers to the NFL All-Star Game in the same season. Gibbs served as the club's interim defensive coordinator for the final eight games of the 2012 season.

Following the 2011 season, Hali and Johnson combined as the first LB duo in team history selected to the Pro Bowl in the same season since Bobby Bell and Willie Lanier (1972 season).

GIBB'S FOOTBALL CAREER

1972-94	Oklahoma Linebacker ('72-74)
	Graduate Assistant ('75-77)
	Linebackers ('78-80)
	Defensive Coordinator ('81-88)
	Head Coach ('89-94)
2000	Georgia Defensive Coordinator
2001	LSU Defensive Coordinator
2002-05	Dallas Cowboys Linebackers
2006-08	New Orleans Saints Defensive Coordinator
2009-17	Kansas City Chiefs Linebackers

Prior to joining the Chiefs, Gibbs spent three seasons as the defensive coordinator with New Orleans (2006-08). In his first season, the Saints reached the NFC Championship Game for the first time in team history. They ranked 11th in total defense, allowing 307.3 ypg that season. After ranking 28th in the league in scoring defense in 2005, they ranked 13th in that category under Gibbs in 2006, allowing 20.1 ppg.

He joined the Saints after spending four seasons as linebackers coach in Dallas (2002-05). Gibbs entered the NFL after one-year stints as the defensive coordinator at LSU (2001) and Georgia (2000). At Georgia, Gibbs tutored a defense that allowed only 18.0 ppg and ranked ninth nationally in total defense.

Gibbs began his football career at Oklahoma, spending 23 years at the school as a player and coach. Over that span, the Sooners appeared in 16 bowl games and won three national championships (1974, 1975 and 1985). In his six seasons as head coach, the Sooners went to three bowl games: the 1990 Gator Bowl, 1993 John Hancock Bowl and 1994 Copper Bowl. Gibbs produced 25 NFL draftees during his head coaching stint despite probation stipulations that severely limited the school's scholarship allotment.

Gibbs began his coaching career at Oklahoma as a graduate assistant in 1975 and was promoted to linebackers coach in 1978. He guided the linebackers for three seasons before taking over the club's defensive coordinator duties in 1981. During his tenure, Oklahoma won the 1985 national championship and led the nation in total defense for three consecutive years (1985-87). A linebacker at Oklahoma from 1972-74, Gibbs helped the Sooners post a 32-1-1 overall mark during his playing tenure, including a national title in 1974. Gibbs attended training camp with the New England Patriots as a rookie free agent in 1975. He lettered in both football and baseball at Spring Branch High School in Houston, Texas.

Education: Oklahoma (B.B.A. 1974; M.B.A. 1976). **Born:** Beaumont, Texas. **Family:** Wife - Jeanne; Children - Whitley and Jordan.



AL HARRIS Secondary/Cornerbacks



- 20th Year in NFL
- 5th with Chiefs
- 5th year NFL Coach



Al Harris returns for his fifth season with the Chiefs and his second as secondary/cornerbacks coach in 2017 after spending his first three seasons as defensive assistant/secondary coach. Harris started his coaching career after a 15-year NFL playing career that saw him reach two Pro Bowls and earn an All-Pro selection.

Most recently in 2016, under Harris' direction, veteran S Eric Berry (5th selection) and second-year CB Marcus Peters (2nd selection) were named to the 2017 Pro Bowl. Peters led the team and ranked tied-second in the league in interceptions (six) while Berry finished second on the roster in tackles (77) and added four interceptions with two touchdowns. Both Peters and Berry were additionally named to the Associated Press' All-Pro Team, while Berry earned the club's Derrick Thomas Award as the team's MVP.

In Harris' third season with the Chiefs in 2015, the defense proved to be one of the best in the league. The club forced 29 opponent turnovers on defense and special teams. The Chiefs defense ranked second in the league with 22 interceptions with four returned for a touchdown. Under Harris' guidance, DB Ron Parker recorded 5.0 sacks giving him 7.0 sacks in his career, which ranks first in Chiefs history among defensive backs. Additionally, Peters set the franchise record for passes defensed in a single season with 26, en route to being named the NFL's Defensive Rookie of the Year, as well as the club's Mack Lee Hill Award Winner, an award voted on by teamates for the top rookie or first year player. Following the 2015 season, Berry was named the NFL's Comeback Player of the Year as well as being the recipient of the Ed Block Courage Award after overcoming Hodgkin's lymphoma and making one of the greatest comebacks in NFL history.



Prior to joining the Chiefs in 2012, Harris served as a coaching intern with the Miami Dolphins under Head Coach Joe Philbin.

Originally drafted by the Tampa Bay Buccaneers in the sixth round (169th overall) of the 1997 NFL Draft, Harris went on to play in 194 games (128 starts) in a 15-

1997Tampa Bay BuccaneersCornerback1998-02Philadelphia EaglesCornerback2003-09Green Bay PackersCornerback2010Miami DolphinsCornerback2011St. Louis RamsCornerback2012Miami DolphinsCoaching Intern2013-17KC ChiefsDef. Asst./Secondary ('13-15)Secondary/Cornerbacks ('16-17)

year NFL playing career. He recorded 469 tackles (423 solo), 4.0 sacks (-22.0 yards), 21 interceptions returned for 407 yards with three returned for touchdowns, 148 passes defensed, two forced fumbles and two fumble recoveries. He appeared in 12 postseason games with four playoff starts, recording 31 tackles (29 solo), one interception returned for a 52-yard touchdown, 11 passes defensed and one forced fumble.

After spending his entire rookie campaign (1997) on Tampa Bay's practice squad, he was waived and claimed by the Philadelphia Eagles for the 1998 season. He was a spot contributor in the defensive backfield appearing as the club's nickel cornerback for five seasons (1998-2002). Starting with the 1999 season, he played for Chiefs Head Coach Andy Reid, who held the same position with the Eagles.

With the Eagles, Harris was a part of two NFC East division championship teams in 2001-02 as the team went on to compete in back-to-back NFC Championship games.

Following the 2002 season with Philadelphia, Harris was acquired by the Green Bay Packers. He spent seven seasons with the Packers (2003-09).

With the Packers, Harris started all 102 regular season games in seven seasons with the team, including playing in five postseason games (four starts). He earned trips to the Pro Bowl following the 2007-08 seasons.

He finished his career playing three games with the Miami Dolphins in 2010 and appearing in nine games (five starts) with the St. Louis Rams in 2011.

Harris spent two seasons (1993-94) at Trinity Valley Community College in Athens, Texas, where he was a member of the 1994 national championship team. He transferred to Texas A&M University-Kingsville where he was a two-year starter and letterman (1995-96) and was a first-team All-Lone Star Conference pick as a senior.

Education: Texas A&M-Kingsville (B.A. 1997). Born: Pompano Beach, Fla. Family: Wife - Shyla; Children - Al Jr., Gavin and Gage.



ANDY HECK

Offensive Line



- 26th Year in NFL
- 5th with Chiefs
- 14th Year NFL Coach



Andy Heck enters his 26th year of professional football in 2017. He begins his 14th season as an NFL coach, including his fifth as the Chiefs offensive line coach. His time in the NFL includes a 12-year career as an offensive lineman.

In 2016, the offensive line proved its versatility once again as eight different lineman filled a starting role throughtout the season, allowing RBs Spencer Ware and Charcandrick West to dual as a double threat for the offense. Behind a Heck-coached offensive line, Ware had 921 rushing yards and three rushing touchdowns while West rushed for 293 yards and one touchdown. T Mitchell Schwartz started all 16 regular season games his first year with the club and ranks third among offensive tackles with 80 consecutive games started in his career.

In 2015, nine different offensive line combinations including eight different offensive linemen made up the starting lineup. Rookie Mitch Morse started all but one game at center, and T Eric Fisher solidified the left tackle spot during the club's 11-game winning streak.



During the 2014 season, the line helped RBs Jamaal Charles and Knile Davis carry the scoring load for the Chiefs. The two scored 22 of the Chiefs 40 total touchdowns, which ranked first among a pair of teammates across the NFL. Additionally, Charles surpassed Priest Holmes as the Chiefs all-time leading rusher with 6,856 rushing yards. Charles' 1,033 rushing yards in 2014 was his third consecutive year over 1,000 yards and second consecutive behind Heck's line.

In 2013, Heck led Kansas City's offensive line to help Charles reach 1,287 rushing yards, enough for third-most in the NFL. T Branden Albert made his first appearance in the Pro Bowl under Heck's guidance. He also coached the 2013 first overall draft pick T Eric Fisher who saw action in 14 games (13 starts).

Prior to joining the Chiefs staff, Heck served nine years on the Jacksonville Jaguars coaching staff (2004-12), including the final seven seasons as the club's offensive line coach (2006-12). Before being promoted to that role, he served as the team's assistant offensive line coach (2005) and offensive assistant/assistant offensive line coach (2004).

Under Heck's guidance in 2011, Jacksonville's offensive line paved the way for RB Maurice Jones-Drew to rush for 1,606 yards to earn the NFL rushing title. In 2010, the Jaguars boasted the third-ranked rushing

HECK'S FOOTBALL CAREER

1985-88 Notre Dame	Tight End/Tackle
1989-93 Seattle Seahawks	Tackle
1994-98 Chicago Bears	Tackle
1999-00 Washington Redskins	Tackle
2001-03 University of Viginia	Grad. Asst. ('01-02)
	Tight Ends ('03)
2004-12 Jacksonville Jaguars	Off. Asst./Asst. OL ('04)
Assi	stant Offensive Line ('05)
	Offensive Line ('06-12)
2012-17 Kansas City Chiefs	Offensive Line

offense in the NFL,averaging 149.7 yards per game, including a 4.7 yards per carry average to rank fifth in the league. The team racked up 2,395 rushing yards to rank as the second-most in team history at that point.

In 2006 and 2007, the offensive line led the offense to the two highest single-season rushing totals in franchise history to date and two of the three lowest sack totals. The Jaguars set the single-season franchise record for rushing yards (2,541) in 2006 and allowed only 30.0 sacks, the second-fewest in team history.

In 2007, the line helped the offense to 2,391 rushing yards (149.4 per game), the most in the AFC and second-highest total in the NFL, and they allowed only 31.0 sacks, the third-fewest in franchise history.

Prior to joining the Jaguars, Heck served three seasons on the University of Virginia coaching staff, the first two seasons as a graduate assistant and the final year as tight ends coach. He tutored All-America tight end Heath Miller, who set numerous Atlantic Coast Conference tight end records for receiving and scoring. Miller was a first-round pick of the Pittsburgh Steelers in 2005.

Prior to joining the Virginia staff, Heck played in the NFL for 12 seasons (1989-2000) as an offensive lineman. He finished his playing career with the Washington Redskins, where he played for two seasons. As the starting left tackle in 1999, he blocked for an offense that ranked second in the NFL. From 1994 to 1998, Heck was a five-year starter for the Chicago Bears. In 1995, he gave up no sacks as part of an offensive line that yielded the fewest sacks in the NFL.

Heck was drafted in the first round (15th overall) by the Seattle Seahawks, where he was a unanimous All-Rookie selection in 1989. A starter for all five years with the Seahawks, he played three seasons without missing a snap.

A 1989 graduate of Notre Dame, Heck received a bachelor's degree in American studies. A first-team All-America selection, he co-captained the 1988 national championship team that finished 12-0. He was a tight end for his first three seasons at Notre Dame before moving to tackle in spring drills in his senior season.

Education: Notre Dame (B.A. 1989). Born: Fargo, N.D. Family: Wife - Jennifer; Children - Jonathan, Charlie, Molly



Greg Lewis Wide Receivers



 11th Year in NFL 1st with Chiefs





Greg Lewis enters his first season as a wide receivers coach with the Kansas City Chiefs in 2017. This season marks his third year in the NFL, with prior stops as a wide receivers coach in Philadelphia (2016) and as an offensive assistant in New Orleans (2015).

Lewis spent the 2016 season in Philadelphia guiding a young receiving core. The Lewis-led group of Eagles wideouts produced 1,839 receiving yards on 170 receptions (10.8 yards per catch) with eight touchdowns.

Prior to joining the Eagles, Lewis served as an offensive assistant in New Orleans, which was his first full-time coaching role in the National Football League. The 2015 Saints, led by quarterback Drew Brees, put together a league-leading 460 completions for 5,205 passing yards.

Prior to coaching stints in the National Football League, Lewis spent three seasons coaching in the collegiate ranks, spending time with the University of Pittsburgh (2014), San Jose State (2013) and the University of San Diego (2012).

Working with the wide receivers at Pittsburgh in 2014, Lewis tutored wide receiver Tyler Boyd, a second-round pick by the Cincinnati Bengals in the 2016 NFL Draft. Boyd ranked second in the ACC with 1,261 yards in 2014, and left the Panthers as the school's all-time leading receiver in receptions (254), receiving yards (3,361) and finished second in all-purpose yards (5,243), earning a first-team All-ACC nod as a wide receiver.



In his one season coaching at San Jose State, senior Chandler Jones and freshman Tyler Winston, were All-Mountain West Conference honorees. Jones was a firstteam selection with 79 receptions for 1,356 yards and a single-season school-record 15 touchdown catches. Jones

	LEWIS' FOOTBALL CAREER		
1999-02	Illinois	Wide Receiver	
2003-08	Philadelphia Eagles	Wide Receiver	
2009-10	Minnesota Vikings	Wide Receiver	
2012	San Diego State	Wide Receivers Coach	
2013	San Jose State	Wide Receivers Coach	
2014	Pittsburgh	Wide Receivers Coach	
2015	New Orleans Saints	Offensive Assistant	
2016	Philadelphia Eagles	Wide Receivers Coach	
2017	Kansas City Chiefs	Wide Receivers Coach	

also established a new University record for career TD receptions with 29. Despite starting only eight games, Winston was named the Mountain West Freshman of the Year. He finished 2013 with 58 receptions for 858 yards and five touchdowns. Winston led all Football Bowl Subdivision (FBS) freshmen with four games of 100 or more receiving yards.

Under Lewis' direction, four Spartans wide receivers finished the 2013 season with at least 100 career receptions. Jones and team captain Noel Grigsby completed their college careers with 248 and 237 receptions, respectively.

Lewis began his coaching career in 2012 as a wide receivers coach at the University of San Diego. The Lewisled group of wideouts totaled 2,287 yards on 182 receptions (12.6 yards per catch) with 21 touchdowns.

Prior to coaching, Lewis enjoyed an eight-year playing career in the National Football League. Undrafted out of the University of Illinois, then-head coach Andy Reid first signed Lewis in Philadelphia where he appeared in 90 games (23 starts), logging 127 catches for 1,699 yards (13.3 yards per catch) and seven touchdowns. His time with the Eagles was highlighted by a fourth-quarter touchdown pass in Super Bowl XXXIX.

The Chicago, Illinois, native finished his pro career in Minnesota, where he spent two seasons and appeared in 26 games (six starts), tallying 293 yards on 25 catches (11.7 yards per catch) with one touchdown. His most notable achievement in Minnesota came on one of the most dramatic finishes in Vikings history, when he made a tightrope catch in the back of the end zone with two seconds left to lift Minnesota past the San Francisco 49ers, 27-24. Lewis would go on to share an ESPY Award for 'Best Play' with then-Vikings quarterback Brett Favre.

A standout at the University of Illinois, Lewis appeared in 44 games, logging 103 reception for 1,456 yards (14.1 yards per catch) and 12 touchdowns.

Education: University of Illinois (B.A. 2002). Born: Chicago. Family: Wife - Tamika, Sons - Sonny, Gavin and Greyson.



COREY MATTHAEI

Assistant Quarterbacks



- 10th Year in NFL
- 5th with Chiefs



Corey Matthaei enters his fifth season with the Chiefs and his third as the team's assistant quarterbacks coach in 2017. In addition to tutoring the quarterbacks, Matthaei will also assist offensive line coach Andy Heck, working with the offensive line. Before being promoted in 2015, Matthaei was an offensive quality control coach for two seasons with the team and spent five seasons with the Philadelphia Eagles as a coaching assistant.

Since Matthaei's arrival in Kansas City in 2013, he has assisted QB Alex Smith in owning a 64.5 completion percentage, which ranks first among all Chiefs quarterbacks with at least 700 passing attempts. Under Matthaei's guidance, Smith has also recorded four consecutive seasons passing for 3,000 yards since joing the franchise in 2013. Smith became the franchise's all-time leading rusher among QBs after the 2016 season (1,317 yards).

In 2013, Matthaei assisted an offensive staff that saw the Kansas City offense improve exponentially as the season progressed. Running Back Jamaal Charles led the NFL in first downs (104), ranked second in yards from

scrimmage



MATTHAEI'S FOOTBALL CAREER

2003-06	Willamette University .	Offensive Lineman
2007	Willamette University .	Offensive Assistant
2008-12	Philadelphia Eagles	Coaching Asst. ('08-09)
	Assi	stant to the Head Coach ('09-12)
2013-17	Kansas City Chiefs	Off. Quality Control('13-14)
		Asst. Quarterbacks ('15-17)

with 1,980 and recorded the most receiving (693) yards by a running back in Chiefs history. QB Alex Smith threw only seven interceptions, ranking him first in the NFL for fewest interceptions (min. 300 attempts) and set a career record for most pass attempts in a single season (508).

Prior to his move to Kansas City, Matthaei served three seasons under Chiefs Head Coach Andy Reid with the Philadelphia Eagles as the assistant to the head coach from 2010-12 after completing two seasons with the Eagles as a coaching assistant (2008-09). He spent 2006-07 as Philadelphia's football operations assistant for training camp.

Before embarking on his NFL career, Matthaei played on the offensive line at Willamette University in Salem, Ore., (2003-06). Upon graduating, he spent one season as the offensive assistant at his alma mater.

Education: Willamette University (B.A. 2007). **Born:** Fircrest, Wash. **Family:** Wife - Cari; Children - Taylor, Brayden and Kacey.



Tom Melvin

Tight Ends







19th Year in NFL5th with Chiefs

Tom Melvin enters his fifth season as Kansas City's tight ends coach and is beginning his 19th season as an NFL assistant coach in 2017.

Under Melvin's leadership, TE Travis Kelce has solidified himself as one of the elite tight ends in the National Football League. In 2016, the two-time Pro Bowler and 2017 Pro Bowl MVP led the club with 85 receptions for 1,125 yards and four touchdowns. He also added six 100-plus yard receiving games, including a franchise-best by a tight end 160-yard outing against Denver on Christmas night.

Melvin has produced well-rounded tight ends including the development of TE Demetrius Harris. Harris entered the league in 2014 after playing college basketball at UW-Milwaukee. In Harris' third season with the club, he recorded 17 catches for 123 yards and one touchdown.

Prior to joining the Chiefs in 2013, Melvin spent 14 seasons on the offensive coaching staff in Philadelphia, including the last 11 years of his tenure as the Eagles tight ends coach. Prior to being elevated to tight ends coach, Melvin was the club's offensive assistant/quality control coach.



In his time overseeing the tight ends in Philadelphia, Melvin played a key role in the development of Brent Celek, who caught 280 passes for 3,472 yards and 20 touchdowns in his six-year career playing for Melvin and the Eagles. Celek ranked second on the Eagles squad for the second straight season with 57 receptions after hauling in 62 in 2011. He had 684 receving yards in 2012 after registering 811 yards in 2011 with six touchdowns in the past two seasons.

	MELVIN'S FOOTBALL CAREER
1982-83	San Francisco State Offensive Lineman
1984-85	San Francisco State Graduate Assistant
1986-87	Northern Arizona RB/OL/TE
1988-90	UC Santa Barbara Off. Coord./OL
1991-98	Occidental College Off. Coord./OL
1999-12	Philadelphia Eagles Off. Asst./QC ('99-01)
	Tight Ends ('02-12)
2013-17	Kansas City Chiefs Tight Ends

In 2011, Celek topped all NFL tight ends with an average of 8.1 yards after the catch. Celek turned in one of the finest seasons ever by an Eagles tight end in 2009 with 76 receptions for 971 yards and eight touchdowns.

Melvin joined the Eagles after an eight-year stint at Occidental College, where he served as the school's offensive coordinator and offensive line coach. In 1993, he led the Tigers to a then school record 326 points and 2,526 rushing yards on the way to an 8-1 record.

Prior to his time at Occidental, he served as the offensive coordinator/offensive line coach at the University of California—Santa Barbara. At UCSB, Melvin directed the nation's fifth-ranked offense in 1989 while coaching five All-America selections.

From 1982-83, Melvin played on the offensive line at San Francisco State University. During the 1983 season, his position coach at SFSU was current Chiefs Head Coach Andy Reid.

Following his playing career at San Francisco State, Melvin began his coaching career as a graduate assistant at his alma mater, serving on the same staff with Reid. He then moved on to Northern Arizona, where he mentored TE Shawn Collins, a first-round draft pick of Atlanta in the 1989 NFL Draft.

Melvin attended Cubberley High School in Palo Alto, Calif. Today, he holds a bachelor's degree in physical education from San Francisco State and a master's degree in educational administration from Northern Arizona.

Melvin's cousin, Bob Melvin, is a former major league catcher and current manager of the Oakland Athletics.

Education: San Francisco State University (B.A. 1984, M.E. 1987). **Born:** Redwood City, Calif. **Family:** Wife - Kathy; Children - Justin, Joshua, J.T., Heather; Granddaughter - Haylee.



Britt Reid

Defensive Line



- 5th Year in NFL
- 5th with Chiefs



Britt Reid enters his fifth season with the Kansas City Chiefs and his second as defensive line coach after spending the previous three years as assistant defensive line coach (2015) and quality control coach (2013-14). Prior to joining the Chiefs, Reid spent three seasons (2010-12) at Temple University as a graduate assistant working with the offense.



In 2016, the Chiefs defensive line showed continued success as 11 Chiefs combined to register 28.0 sacks (-162 yards) and 67.0 tackles for loss. Reid played a key role in the development of rookie Chris Jones. Jones appeared in 16 games (11 starts), logging 28 tackles, 2.0 sacks, four passes defensed and four tackles for loss. Jones was additionally voted to the 2016 All-Rookie team by the Pro Football Writer's of America (PFWA). Additionally, Reid helped guide second-year DL Rakeem-Nunez-Roches into an every-game role. Nunez-Roches appeared in the Chiefs final 11 regular-season contests in addition to the Divisional Playoff game. Nunez-Roches totaled 24 tackles, 1.0 sack and three quarterback hurries.

REID'S FOOTBALL CAREER

2009	St. Joseph's Prep	Asst. Offensive Line
2010-12	Temple University	Student Asst. ('10-11)
		Graduate Assistant ('12)
2013-17	Kansas City Chiefs	Quality Control ('13-14)
		Asst. Defensive Line ('15)
		Defensive Line ('16-17)

The 2015 season saw four different players start at multiple positions along the defensive line. The Kansas City defensive line tallied 14.0 sacks and 27 tackles for loss under Reid's watch.

Prior to his graduation, Reid served as a student assistant for the Temple football program for two seasons assisting the offense.

Reid also spent two years (2011-12) working the Steve Addazio football camp.

In 2009, he was a training camp coordinator intern for the Philadelphia Eagles, and in 2008, he was an assistant offensive line coach at St. Joseph's Preparatory in Philadelphia.

Reid has a bachelor's degree in communications from Temple University. He played football at Harriton High School and was a captain for three seasons. He played in the East-West All-Star Game as a senior.

Education: Temple University (B.A. 2012). **Born:** San Francisco, Calif. **Family:** Wife - Kristen. Son - Maverick and Daughters - Somers and Saylor.



Barry Rubin

Strength & Conditioning



Division Titles

21st Year in NFL5th with Chiefs

Barry Rubin enters his fifth season as the Chiefs strength and conditioning coach in 2017. Rubin played a critical role during his first four seasons with the club, implementing and maintaining a strength and conditioning program throughout the year that prepared the team for four consecutive winning seasons including a 12-4 record in 2017, earning the club its first AFC West Division Championship since the 2010 season.

He joined the Chiefs after serving the previous three seasons in the same capacity with the Philadelphia Eagles (2010-12).

Prior to being promoted to the Eagles Head Strength and Conditioning Coach in 2010, he was an assistant for two years (2008-09).

Before his move to Philadelphia, he spent seven years as the head strength and conditioning coach (1999-2005) and four years as an assistant for the Green Bay Packers (1995-98).



RUBIN'S FOOTBALL CAREER

1976-77	Louisiana State Running Back/Punter
1978-80	Northwestern (La) State Tight End/Punter
1982-83	Northeast Louisiana Strength Coach
1984-85	Louisiana Sate Strength & Cond.
1987-90	Northeast Louisiana Strength Coach
1994	Northeast Louisiana Strength Coach
1995-05	Green Bay Packers Asst. Str.& Cond.('95-98)
	Strength & Cond. ('99-05)
2008-12	Phil. Eagles Asst. Str.& Cond. ('08-09)
	Strength & Cond. ('10-12)
2013-17	Kansas City Chiefs Strength & Cond.

During his tenure in Green Bay, the Packers earned six division titles, two NFC championship titles and a Super Bowl XXXI victory under Head Coach Mike Holmgren. He also served as a strength coach at Northeast Louisiana (1982-83, 1987-90 and 1994) and LSU (1984-85).

Rubin was inducted into the Northwestern (La.) State Hall of Fame in 2014, where he played with former Chiefs great Joe Delaney, and the USA Strength and Conditioning Coaches Hall of Fame in 2003.

He played tight end and punter at Northwestern State from 1978-80 after serving as a running back and punter at LSU from 1976-77.

Education: Northwestern (La.) State (B.A. 1981). **Born:** Monroe, La. **Family:** Wife - Nicole; Daughter - Daley.



EMMITT THOMAS

Defensive Backs



- 21st with Chiefs
- 37th Year NFL Coach
- 8th with Chiefs



Emmitt Thomas returned to his football roots in Kansas City in 2010, joining the Chiefs as the defensive backs coach. Inducted into the Pro Football Hall of Fame in 2008 and the Chiefs Hall of Fame in 1986, Thomas played cornerback for 13 seasons with Kansas City (1966-78) and finished his career with a franchise-record 58 interceptions. He was inducted into the Missouri Sports Hall of Fame in 2012, the Texas Sports Hall of Fame in 2009, as well as the Texas Black Sports Hall of Fame and the Black College Hall of Fame in 2016.

Thomas enters his 37th season as an NFL assistant coach (eighth in Kansas City) and his 50th overall NFL campaign in 2017. He was a member of both of Kansas City's Super Bowl squads, registering four INTs during the club's postseason run in 1969 that culminated with a win in Super Bowl IV. He also owns a pair of Super Bowl rings working on Joe Gibbs' staff with the Washington Redskins.



Most recently in 2016, under Thomas' direction, veteran S Eric Berry (5th selection) and second-year CB Marcus Peters (2nd selection) were named to the 2017 Pro Bowl. Peters led the team and ranked tied-second in the league in interceptions (six) while Berry finished second on the roster in tackles (77) and added four interceptions with two touchdowns. Both Peters and Berry were additionally named to the Associated Press' All-Pro Team, while Berry earned the club's Derrick Thomas Award as the team's MVP.

In 2015, Thomas' defensive backs group helped the Chiefs defense rank second in the NFL with 92 passes defensed and 22 interceptions. Rookie CB Marcus Peters tied for the top spots in the league for passes defensed (26) and interceptions (8), on the way to earning his first Pro Bowl selection.

Prior to re-joining the Chiefs, Thomas spent eight seasons coaching with the Atlanta Falcons (2002-09), including a stint as interim head coach for the final three games in 2007. He owns seven seasons of NFL experience as a defensive coordinator, including a two-year tenure in that role with Minnesota (2000-01). The Vikings won the NFC Central and advanced to the NFC Championship Game during the 2000 season, and he held the same capacity with Green Bay (1999), helping CB Mike McKenzie earn all-rookie accolades.

	THOMAS' FOOTBALL CAREER
1962-65	Bishop College (Texas) QB/WR
1966-78	Kansas City Chiefs Cornerback
1979-80	Central Missouri Def. Coord. ('79)
	Secondary ('80)
1981-85	St. Louis Cardinals Tight Ends/WRs
1986-94	Washington Redskins WRs ('86)
	Secondary ('87-94)
1995-98	Philadelphia Eagles Defensive Coord.
1999	Green Bay Packers Defensive Coord.
2000-01	Minnesota Vikings Defensive Coord.
2002-09	Atlanta Falcons Secondary ('02-03)
	Senior Def. Asst./Secondary ('04-06)
	DBs/Interim Head Coach ('07)
	Asst. Head Coach/Secondary ('08-09)
2010-17	Kansas City Chiefs Defensive Backs

He served as defensive coordinator for four seasons in Philadelphia (1995-98). In 1998, the Eagles defense led the NFL in pass defense (170.0 ypg) and was third in the league in sacks per pass attempt (8.6). Philadelphia finished fifth in the NFL in total defense in 1996 and fourth in 1995, advancing to the playoffs both of those years.

Thomas spent nine seasons as an assistant coach with Washington (1986-94), where he coached two Pro Football Hall of Famers – CB Darrell Green and WR Art Monk. Thomas served as the secondary coach his final eight campaigns with the Redskins, helping Green earn three Pro Bowl berths.

Thomas helped guide the Redskins to five playoff appearances, including wins in Super Bowl XXII and Super Bowl XXVI. He began his tenure with the club as receivers coach in 1986 when both Monk and WR Gary Clark earned Pro Bowl honors.

The Angleton, Texas, native began his NFL coaching career as the wide receivers/tight ends coach with the St. Louis Cardinals (1981-85). Under Thomas' tutelage, WR Roy Green tied for the NFC lead with 78 receptions in 1983. He began his coaching career at Central Missouri (1979-80).

On 58 INTs in 181 regular season games, he recorded a Chiefs record 938 INT return yards and produced five INT return TDs and seven fumble recoveries. He was named to the Pro Bowl or the AFL All-Star Game on five occasions and was a first-team All-Pro selection in 1974 when he led the NFL with 12 INTs. He won two AFL titles with the Chiefs and was a member of the club's Super Bowl I squad, as well as the club's team that claimed a victory in Super Bowl IV. Thomas joined the Chiefs as an undrafted free agent in 1966 from Bishop College in Dallas, Texas, where he played quarterback and wide receiver.

Education: Bishop College (B.S. 1965). **Born:** Angleton, Texas. **Family:** Wife - Jacqui; Children - Derek and Dedra.



JOE BLEYMAIER Offensive Quality Control



2nd Year in NFL2nd with Chiefs

Division Titles

Joe Bleymaier enters his second season as the Chiefs offensive quality control coach in 2017. Bleymaier comes to Kansas City after previously spending three seasons at the University of Colorado (2013-15), with his final season spent as an offensive quality control coach.

In his first season with the Chiefs, Bleymaier has helped the Chiefs to a 12-4 record, winning the first AFC West Division Title under this regime.

Prior to his time at Colorado, Bleymaier spent two seasons at Wauwatosa East High School in Milwaukee, Wis., while he was attending law school.



BLEYMAIER'S FOOTBALL CAREER

2002-05	Delaware Wide Receiver
2006-07	Wauwatosa High School Asst. Coach
2007-09	Philadelphia Eagles Football Ops. Summer Intern
2013-15	Colorado Offensive Quality Control
2016-17	Kansas City Chiefs Offensive Quality Control

Additionally, Bleymaier spent three summers as a football operations intern with Andy Reid and the Philadelphia Eagles (2007-09) while Reid was the Head Coach and Executive Vice President of Football Operations in Philadelphia.

Bleymaier was a four-year letterman as a wide receiver at Delaware (2002-05), where he hauled in 74 career receptions for 864 yards (11.7 avg.) with 11 total offensive touchdowns. In his sophomore season, Bleymaier was a member of the Blue Hens' 15-1, I-AA National Championship team.

Education: University of Delaware (B.A., 2005; J.D. 2009). **Born:** Boise, Idaho. **Family:** Wife - Stephanie; Son - Calvin.



Terry Bradden

Defensive Assistant



- 1st Year in NFL
- 1st with Chiefs

Terry Bradden enters his first season as a defensive assistant with the Kansas City Chiefs in 2017. Prior to joining the Chiefs, Bradden served as a quarterback graduate assistant at Bethune Cookman University for the 2016 season. He was named to the first American Football Coaches Association top 30 under 30 class that year.



Prior to his time in Daytona Beach, Bradden spent the 2014 season at Florida Atlantic University as the quality control special teams coach before returning to his

BRADDEN'S FOOTBALL CAREER

2009-11	Howard University Quarterback
2011-13	Tuskegee University Quarterback
2014	Florida Atlantic University Quality Control
	Special Teams
2015	Inlet Grove HS Athletic Dir.& Head Coach
2016	Bethune Cookman QB Graduate Asst.
2017	Kansas City Chiefs Defensive Assistant

alma mater, Inlet Grove High School as the head football coach and athletic director for the 2015 season. He claimed the title of the youngest head football coach and athletic director in the state of Florida at the age of 24. Bradden played two seasons at Inlet Grove, leading the Hurricanes to consecutive Class 2A regional semifinal berths as a junior and senior (2008-09).

The Riviera Beach, Florida, native played quarterback for two seasons at Howard University (2009-11) in Washington, D.C., before transferring to Tuskegee University (2011-14), where he graduated with a degree in social work.

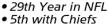
Education: Tuskegee University (B.S. 2014) **Born:** Riviera Beach, Fla. **Family:** Son - Christopher.



TOMMY BRASHER

Special Projects







A veteran defensive line coach with 29 years of NFL experience, Tommy Brasher enters his fifth season with the Chiefs and his second season working on special projects for the club.

Under Brasher's guidance as defensive line coach, DL Allen Bailey, recorded a career-high 5.0 sacks in 2014. Brasher helped the 2015 defensive line amass 14.0 sacks on the season in addition to DL Jaye Howard setting career-highs in tackles (57) and sacks (5.5).

Brasher served as defensive line coach on the Philadelphia Eagles staff in 1985 and from 1999-2005 under Chiefs Head Coach Andy Reid when he held the same position in Philadelphia. It was during his longest stint in Philadelphia that Brasher became a beacon of toughness and courage. Throughout most of 2001, he battled a bout with cancer. After being diagnosed with a cancerous tumor in his parotid gland on Oct. 16, Brasher underwent a six-hour surgery to have it removed. Three weeks later, he underwent another prodecure to have 67 lymph nodes removed from his neck and shoulder. He missed just five days of work and not one snap of football.

His battle with cancer earned him the Ed Block Courage Award in 2001. Although this award is given annually to one player from each NFL team, Brasher became just the third special, non-player recipient of this prestigious honor.

Under Brasher's guidance, the defensive line was an area of strength for the Eagles during his second stint in Philadelphia. In 2004, that position group contributed 32.0 of the club's 47.0 sacks (second in the NFL). Both Corey Simon and Hugh Douglas became Pro Bowl players under Brasher.



E	BRASHER'S FOOTBALL CAREER
1962-63	Arkansas Linebacker
1970	Arkansas Defensive Assistant
1971	Virginia Tech Defensive Line/Linebackers
1974	Northeast Louisiana Defensive Coordinator
1975	Shreveport (WFL) Defensive Coordinator
1976	Northeast Louisiana Defensive Coordinator
1977-81	Southern Methodist Defensive Line
1982-84	New England Patriots Defensive Line
1985	Philadelphia Eagles Defensive Line
1986-89	Atlanta Falcons Defensive Line
1990	Tampa Bay Buccaneers Defensive Line
1992-98	Seattle Seahawks Defensive Line
1999-05	Philadelphia Eagles Defensive Line
2013-17	Kansas City Chiefs Defensive Line (2013-15)
	Special Projects (2016-17)

Brasher served in the same capacity with the Eagles in 1985 as a member of then-head coach Marion Campbell's staff. In his one season with the Eagles, two of his defensive ends eached tallied 13.0 sacks — Greg Brown, and a rookie by the name of Reggie White.

Brasher enjoyed a seven-year run as Seattle's defensive line coach (1992-98), seeing two of his players - Cortez Kennedy and Michael Sinclair - earn multiple Pro Bowl appearances. Kennedy was also named defensive player of the year in 1992. Brasher held identical posts at New England (1982-84), Atlanta (1986-89) and Tampa Bay (1990).

An all-conference selection as a linebacker at Arkansas from 1962-63, Brasher was a college teammate of Cowboys owner Jerry Jones and former NFL head coach Jimmy Johnson.

After beginning his coaching career with a six-year tour of the high school ranks, Brasher's alma mater provided him with his first collegiate coaching assignment when he was named Arkansas' defensive assistant in 1970. He also had stops at Virginia Tech, Northeast Louisiana and Southern Methodist Univeristy, with a one-year stay as the defensive coordinator of the World Football League's Shreveport Steamer in 1975.

Brasher attended El Dorado High School in his hometown of El Dorado, Ark., also the hometown of Chiefs Founder Lamar Hunt.

Education: Arkansas (B.A. 1964). **Born:** El Dorado, Ark. **Family:** Wife - LaNelle; Children - Melodie and Christy; Grandsons - Nicholas, Brennen, Quintin and Zane.



Porter Ellett

Senior Assistant to the Head Coach



- 1st Year in NFL
- 1st with Chiefs

Porter Ellett enters his first season as the Senior Assistant to the Head Coach with the Kansas City Chiefs in 2017. With the Chiefs, Ellett works directly with Head Coach Andy Reid in organizing the day-to-day operations of the team. His responsibilities include overseeing player and staff communications with the head coach and managing the football calendar, which includes the offseason program, mini-camp and in-season schedules.



ELLETT'S FOOTBALL CAREER

2010-14	BYU Equipment Room Attendant
2016 2017	SMG Stadium Graduate Assistant
2017	Kansas City Chiefs Senior Asst. to the Head Coach

Prior to his arrival, Ellett served as a graduate assistant at SMG McLane Stadium at Baylor University while pursuing his Masters in Sport Management. While pursuing his undergraduate degree at Brigham Young University, he served as an equipment room attendant for the football team.

Outside of athletics, Ellett has a long history of service work under his belt. Since 2007, he has partnered with Coolspeak as a motivational speaker and facilitator, delivering over 1,000 keynotes across the country.

Additionally, Ellett owns Camp Overcome, a youth development program that implements positive attitudes through sports. When he isn't volunteering, Ellett trains and competes in Paralympic swimming and triathlons.

Education: Brigham Young University (B.S. 2014); Baylor University (M.S. Sports Management). **Family:** Wife - Carlie, the two are expecting a son.



Mike Frazier

Statistical Analysis Coordinator









Mike Frazier enters his fifth season as the Chiefs Statistical Analysis Coordinator in 2017. He arrived in Kansas City in 2013 after spending 10 seasons in the same role with the Philadelphia Eagles (2003-12).

In his current position, he assists Head Coach Andy Reid and the Chiefs coaching staff with player statistics and situational analysis, as well as team and league-wide trends.

Frazier joined the Eagles following his graduation from The College of Wooster in Wooster, Ohio (1999-03). While completing his undergraduate degree, Frazier held internships with Morgan Stanley (formerly Smith Barney)

FRAZIER'S FOOTBALL CAREER

2003-12 Philadelphia Eagles Stat. Analysis Coord. 2013-17 Kansas City Chiefs Statistical Analysis Coord.

and Wells Fargo (formerly Wachovia). He also interned with the Philadelphia Eagles in 2002 where he worked with Reid, Assistant Head Coach Brad Childress and a number of current Chiefs assistant coaches who served on the Eagles coaching staff.

Education: The College of Wooster (B.A. 2003).



MIKE KAFKA Offensive Quality Control



• 7th Year in NFL • 1st with Chiefs



Mike Kafka enters his first season with the Kansas City Chiefs in 2017 as an offensive quality control coach. Prior to joining the Chiefs, Kafka returned to his alma mater, serving as graduate assistant (offense) at Northwestern University. With Kafka's assistance, the Wildcats averaged 398.2 yards per game and 26.0 points per game, which led to a New Era Pinstripe Bowl selection where they beat No. 23 Pittsburgh, 31-24, inside Yankee Stadium.



Under Kafka's guidance, Northwestern saw numerous highlights throughout the course of the season. For the first time in NU history, senior wide receiver Austin Carr accepted the league's Richter-Howard Big Ten Receiver of the Year honor after leading the Big Ten in receptions (84), receiving yards (1,196) and touchdowns (12) during the regular season. He was also a finalist for the Biletnikoff Award.

KAFKA'S FOOTBALL CAREER

2006-09	Northwestern	Quarterback
2010-12	Philadelphia Eagles	Quarterback
2013	New England Patriots	Quarterback
2014	Tampa Bay Buccaneers	Quarterback
2015	Minnesota Vikings	Quarterback
2016	Northwestern	Graduate Assistant (Off.)
2017	Kansas City Chiefs	Offensive Quality Control

Prior to joining the coaching ranks, Kafka enjoyed a sixyear playing career in the National Football League where he primarily saw action as a backup quarterback and practice squad member with several teams. Kafka was drafted in the fourth round of the 2010 NFL Draft (122nd overall) by then-Head Coach Andy Reid and the Philadelphia Eagles. He appeared in four games throughout his career, all with the Eagles in the 2011 season.

A collegiate standout at Northwestern University, Kafka appeared in 30 games as a Wildcat, completing 408 of 637 passes (64.1 pct.) for 4,265 yards with 19 touchdowns. He set single-game records in both passing yards (532 vs. Auburn, 2010) and rushing yards by a quarterback (217 vs. Minnesota, 2008). Additionally, his 3,725 yards of total offense as a senior in 2009 still stands as the No. 2 season in program history.

A product of Chicago's St. Rita High School, Kafka earned a degree in communication studies from Northwestern.

Education: Northwestern (B.S. 2009). Born: Chicago.



RYAN REYNOLDS

Strength & Conditioning Assistant



- 2nd Year in NFL
- 2nd with Chiefs



Ryan Reynolds enters his second NFL season with Kansas City in 2017 as the club's strength & conditioning assistant with a focus on sports science.



Prior to working for the Chiefs, Reynolds served as the assistant strength & conditioning coach for the UCLA Bruins football team for four seasons (2012-15). He also spent time with Arizona State University's football program as an assistant coach focusing on sports performance (2008-12) and as a sports performance

REYNOLDS' FOOTBALL CAREER

2005	Iowa Strength & Conditioning Intern
2006-08	Arizona State Sports Performance Grad. Asst.
2008	Louisville Asst. Sports Performance Coach
2008-12	Arizona State Asst. Sports Performance ('08-09)
	Asst. Coach Sports Performance ('09-12)
2012-15	UCLA Asst. Strength & Conditioning
2016-17	Kansas City Chiefs Str. & Cond. Asst.

graduate assistant for the university's basketball and football teams (2006-08). Between his time as a graduate assistant and an assistant coach at ASU, Reynolds spent time as a sports performance assistant for the University of Louisville's football team (2008).

Reynolds got his start as an intern for the University of Iowa, focusing on men's basketball, olympic sports and football strength & conditioning (2001-06).

Reynolds graduated with a Bachelor's in exercise science from the University of Iowa in 2005, and received a Master of Education from Arizona State University in 2007.

Education: University of Iowa (B.S. 2005), Arizona State University (M.Ed. 2007). **Born:** Fulton, III.



MIKE SMITH Assistant Defensive Line



- 9th Year in NFL
- 2nd with Chiefs
- 5th year NFL coach



Mike Smith begins his fifth NFL season and second in Kansas City in 2017 as the assistant defensive line coach. In his first season with the Chiefs in 2016, Smith alongside Defensive Line Coach Britt Reid, helped guide a defensive line that helped limit opponents to 19.4 points per game, which ranked seventh in the league. Additionally, 11 Chiefs combined to register 28.0 sacks (-162 yards) and 67.0 tackles for loss. Smith also played an instrumental role in the development of Chiefs rookie DL Chris Jones, who appeared in all 16 regular-season contests (11 starts) and totaled 17 tackles (11 solo), 10 quarterback hurries, 2.0 sacks and was named to the Pro Football Writer's of America's (PFWA) 2016 All-Rookie team.

Prior to his arrival in Kansas City, Smith coached at Texas Tech, where he served as the co-defensive coordinator and tutored the defensive line for two seasons (2013-15). Smith served as the interim defensive coordinator for the final nine games of the 2014 season and under his guidance, junior Pete Robertson led the Big 12 Conference in sacks (12.0). In 2013, the Red Raider defense nearly doubled its turnover production from the previous season and featured three players with 70-plus tarkles.



SMITH'S FOOTBALL CAREER

	Baltimore Ravens University of Hawaii	
2010-12	New York Jets	Outside Linebackers
	Texas Tech Co- Kansas City Chiefs	· ·

Smith found his way back to his alma mater after spending two years as a coaching intern and one season as the outside linebackers coach with the New York Jets under then-assistant head coach/linebackers and current Chiefs defensive coordinator Bob Sutton (2010-12).

Under his guidance in 2011, free agent acquisition Aaron Maybin led the Jets with 6.0 sacks and four forced fumbles in only 13 games of action.

Prior to his time with the Jets, Smith was the linebackers coach at the University of Hawaii for one season (2009).

Before his coaching career began, Smith was drafted by the Baltimore Ravens and played four seasons (2005-08) before his career was cut short by injuries.

A product of Lubbock Coronado High School in Lubbock, Texas, Smith enjoyed a stellar career at Texas Tech in which he made 45 career starts and played in 50 games. Smith's career culminated with an upset victory over then No. 4 California in the Holiday Bowl in his senior season. As a senior, he led the Red Raiders with 83 total tackles and earned All-Big 12 Honorable Mention accolades.

Education: Texas Tech (2004). **Born:** Lubbock, Texas. **Family:** Wife - Emily; Son - Weston, Daughter - Kennedy.



Rod Wilson

Assistant Special Teams



7th Year in NFL1st with Chiefs





Rod Wilson enters his first season as the assistant special teams coach with the Kansas City Chiefs in 2017. Prior to joining the Chiefs, Wilson spent four seasons at Charleston Southern coaching the safties for one season (2013) and the inside linebackers for three seasons(2014-16), following a six-year NFL career. Within his four years at CSU, he made a brief stop in Kansas City as part of the league's Bill Walsh NFL Minority Coaching Fellowship during the club's 2015 training camp.

Under Wilson's tutelage, CSU landed at least one linebacker on the Big South's All-Conference squad each of his four seasons. In 2016, Wilson helped guide the Buccaneers defense to top rankings within the league, limiting opponents to the fewest rushing touchdowns (15) and fewest total rushing yards (1,488). The 2015 Buccaneers ranked atop the league in total defense (292.0 yards per game) and held opponents to the second-fewest rushing yards per game (147.1) which helped earn an outright Big South title and the program's first-ever berth into the FCS Playoffs.



WI	LSON'S FOOTBALL CAREER
2001-04	South Carolina Linebacker
2005-08	Chicago Bears Linebacker
2009	Tampa Bay Buccaneers Linebacker
2010	Chicago Bears Linebacker
2013-16	Charleston Southern Safties ('13)
	Inside Linebackers ('14-16)
2017	Kansas City Chiefs Assistant Special Teams

Prior to his collegiate coaching career, Wilson enjoyed a six-year playing career in the National Football League. Originally selected in the seventh round of the 2005 NFL Draft (220th overall) by the Chicago Bears, Wilson appeared in 51 games for the Chicago Bears and

Tampa Bay Buccaneers, tallying 47 tackles and one forced fumble while primarily playing a special teams role under then-Special Teams Coach Dave Toub. Wilson's career highlights include four playoff appearances, which included two NFC Championship appearances and a trip to Super Bowl XLI.

The Cross, S.C. native attended the University of South Carolina, where he played five different positions for the Gamecocks (quarterback, wide receiver, spur, safety and linebacker) and put together an outstanding senior year as one of USC's captains, leading the team in tackles (68) while earning All-SEC honors, and SEC Academic Honor Roll accolades.

Education: South Carolina (B.S. 2005). **Born:** Cross, S.C. **Family:** Son, Jaylen.



DEVIN WOODHOUSE

Strength and Conditioning Assistant



- 2nd Year in NFL
- 2nd with Chiefs



Devin Woodhouse enters his second season as a strength and conditioning assistant with the Kansas City Chiefs in 2017 after spending two seasons (2014-15) as a strength and conditioning intern for the Chiefs.



WOODHOUSE'S FOOTBALL CAREER

2014-15 Kansas City Chiefs Str. & Cond. Intern 2016-17 Kansas City Chiefs Str. & Cond Assistant

Prior to entering the NFL, Woodhouse studied sports science at Utah Valley University (2012-2013) and taught Spanish at the Missionary Training Center at Brigham Young University during that time.

Education: United States Sports Academy (B.S.S. - Strength and Conditioning, 2017). **Born:** Pomona, Calif. **Family:** Wife - Drew; Daughter - Blake Elizabeth.



RICK BURKHOLDER

Head Athletic Trainer









Known as one of the top athletic trainers in the National Football League, Rick Burkholder enters his 25th NFL season and his fifth with the Chiefs in 2017.

On Feb. 19, 2014, Burkholder received one of the highest honors in his profession as he was elected to a three-year term as President of the Professional Football Athletic Trainers Society (PFATS), which serves the players of the NFL, the member clubs and other members of the community, while ensuring the highest quality of health care provided to the NFL. During his term, he focused on two specific initiatives – emphasizing the need for gender equality in the NFL's athletic trainers, as well as the importance of athletic trainers at youth and high school levels.

In 2016, Burkholder was inducted into the Pennsylvania Athletic Training Hall of Fame. In back to back years, Burkholder received prestigious awards for his work in the field. In 2016, he earned the National Athletic Trainers' Association's Most Distinguished Athletic Trainer Award. In 2017, he became just the second person and first athletic trainer to receive the NATA's President's Award, honoring his contribution to the profession.

Spending 17 years with Chiefs Head Coach Andy Reid, who held the same position with the Philadelphia Eagles (1999-2012), Burkholder became well known for his expertise in his rehabilitation programs. He and his staff were recognized by their peers following the 2010 season, being named the NFL's top training staff for the year.

Throughout his career, Burkholder has had numerous success stories rehabilitating players. In 2004, an aggressive rehabilitation program allowed wide receiver Terrell Owens to return from a surgically-repaired ankle in seven weeks to play in Super Bowl XXXIX with the Eagles. He also helped Duce Staley return to the field in 2001, who suffered a severe Lis Franc sprain in his foot. The process went so well that Burkholder has since been published and has spoken nationally on the Lis Franc injury and its rehabilitation process. In addition, Burkholder designed a rehab program for Steelers cornerback Rod Woodson in 1995 after he suffered a torn anterior cruciate ligament (ACL) in the season opener, and Woodson returned just four and a half months after surgery to play in Super Bowl XXX.

Burkholder has created specialized rehab programs for several Chiefs over the last three years, including the Achilles' tendon injuries on both of linebacker Derrick Johnson's and the Achilles' of former defensive end Mike DeVito in 2014. He also played a major role in safety Eric Berry's return to the field in 2015 after battling Hodgkin's lymphoma.

Burkholder has been very proactive in sports medicine, emphasizing programs that prevent and combat dehydration, asthma and lower back injuries. In

Philadelphia, he was instrumental in injury prevention by modifying the team's stretching program and instituting a torso-strengthening program known as "back school."

Before joining the Eagles training staff, he spent six seasons as an assistant athletic trainer with the Pittsburgh Steelers and three seasons as an assistant football athletic trainer at his alma mater, the University of Pittsburgh. A 1987 Pittsburgh graduate, Burkholder went on to earn his master's degree in athletic training from the University of Arizona where he spent two seasons as a graduate assistant and another as an assistant athletic trainer.

Burkholder is a certified athletic trainer and a member of the National Athletic Trainers Association, the Pennsylvania Athletic Trainers Society, in addition to his membership in PFATS. While with Philadelphia, he served as the NFC head athletic trainer representative on the PFATS executive committee.

In 2013, he was a part of a football safety clinic geared specifically for moms at The University of Kansas Hospital Training Complex. He is actively involved in the Kansas City community having given educational presentations on concussions and heat and hydration as part of The University of Kansas Hospital Sports Medicine and Performance Center. Burkholder was instrumental in obtaining funding from the NFL Foundation and a matching grant from the Hunt Family Foundation with which the Chiefs and The University of Kansas Hospital will provide athletic training coverage to KC United, a local youth football league currently without any medical coverage.

Burkholder first gained NFL experience serving as a summer intern with the New England Patriots training staff in 1986. He was influenced by his father, Richard, a long-time athletic trainer at Carlisle High School, and his mother, Nancy, a registered nurse. In 2003, Burkholder and his father were named distinguished alumni of Carlisle High School and in 2013 Rick was honored with the Pennsylvania Athletic Trainers Society Distinguished Merit Award.

Education: Pittsburgh (B.S. 1987), Arizona (M.S. 1989). **Born:** Carlisle, Pa. **Family:** Wife - Kristine; Children - Quinn Taylor and Carly Ann.

PLAYER PERSONNEL AND SCOUTING



MIKE BORGONZI Director of Player Personnel



- 9th Year in NFL
- 9th with Chiefs



Mike Borgonzi begins his ninth season with Kansas City in 2017. He was promoted to Co-Director of Player Personnel prior to the 2015 season after serving two seasons as the club's Assistant Director of Pro Scouting (2013-14).

Borgonzi was promoted to Assistant Director of Pro Scouting in May 2013 after two seasons as the club's Pro Personnel Scout. In that role, he assisted the personnel department with the scouting of all current players with professional playing experience as well as the scouting of future Chiefs opponents.

In 2010, he served as the Manager of Football Operations where he coordinated all the team's logistics, managed day-to-day football operations and wrote player evaluation reports on a weekly basis for the club's

advance scouting.

In 2009, Borgonzi served as the team's college scouting administrator. Prior to joining the Chiefs, he served two seasons as the Assistant Recruiting Coordinator at Boston College (2007-08). Prior to a stint in the financial sector, he served as tight ends coach at Amherst College in 2002

The Everett, Mass., native had a tryout with the Buffalo Bills in 2002 and attended training camp with the Green Bay Blizzard of Arena Football 2 in 2003 before an injury forced his retirement. He was a four-year starter as a fullback at Brown University, earning All-Ivy League honors three times.

Education: Brown (B.A. 2002). **Family:** Wife - Jill; Son, Joseph; Daughter, Nina.



TIM TERRY Director of Pro Personnel



- 14th Year in NFL
- 1st with Chiefs



Tim Terry, a former NFL linebacker, enters his first season in Kansas City and 14th NFL season as the club's Director of Pro Personnel. Terry spent the previous 13 seasons in the Packers' pro personnel department, most recently serving as Green Bay's Assistant Director of Pro Personnel. Terry's primary duties are scouting professional prospects in the NFL, CFL and Arena Football League. He also is involved with in-season advance scouting of upcoming Packers opponents.

In 2008, Terry was named assistant director of pro personnel after serving as a pro personnel assistant the previous three years. During the 2007 season, he continued to work in the personnel department while also serving as the director of player development.

Terry originally entered the NFL as an undrafted free agent out of Temple with the Cincinnati Bengals in 1997. As a rookie, he saw action in five games, logging three stops and five special teams tackles. Terry spent the 1998 season on the team's practice squad.

In 1999, he went to camp with the Kansas City Chiefs, but was released and subsequently signed with the Hamilton Tiger-Cats of the CFL, helping that club to a Grey Cup championship.

Terry then joined the Seattle Seahawks' practice squad in early 2000 before being signed to the active roster, playing in six games, collecting two special teams

stops and forcing a fumble on a kickoff return.

Terry saw action in all 16 games for Seattle each of the following two seasons (2001-02), with his best professional campaign coming in 2002, when he took over as a starter for the final eight games after LB Chad Brown (broken foot) was lost to injury. That year, Terry posted a career-high 42 tackles, including 1.0 sack, one pass defensed, one forced fumble and one fumble recovery.

He was released by the Seahawks during training camp in 2003. His NFL career included 43 games played (eight starts), 55 tackles, 3.5 sacks and 19 special teams stops.

At Temple, Terry played in all 44 games (43 starts) as a defensive lineman during his four seasons at Temple, finishing his career with 208 tackles. Terry graduated with a degree in political science and a minor in African-American studies. He obtained his master's degree in management at the University of Wisconsin-Green Bay in the winter of 2011. Terry was also a recipient of The Network Journal's 40 Under Forty achievement award in 2012.

An all-state selection at Hempstead (N.Y.) High School, he also lettered in track, basketball and lacrosse.

Education: Temple (B.S. 1997), University of Wisconsin-Green Bay (M.S. 2011). Family: Wife - Andrea; Children - Zoe, Timothy II and Jayden.



RYAN POLES Director of College Scouting



9th Year in NFL9th with Chiefs



Ryan Poles enters his ninth season with the Kansas City Chiefs in 2017. He enters his first season as the club's Director of College Scouting, following four seasons as the College Scouting Coordinator (2013-16) and three seasons as the College Scouting Administrator (2010-12). Poles originally joined the Chiefs in 2009 as the team's Player Personnel Assistant.

Prior to joining the Chiefs, Poles served as a Recruiting Assistant for his alma mater, Boston College (2008-09), after signing with the Chicago Bears as an undrafted free agent in 2008.

The Canandaigua, N.Y., native played offensive tackle

for five seasons for the Golden Eagles (2003-07), protecting current Atlanta Falcons QB Matt Ryan. At Boston College, he played alongside Chiefs Area Scout Trey Koziol, who was a tight end for the Golden Eagles. Poles was honored with the Paul Cavanaugh Award in 2007 as the student-athlete with total commitment to football both on and off the field and for his dedication to volunteerism, ethics and community. He played his prep football at Canandaigua Academy in Canandaigua, N.Y.

Education: Boston College (2007). **Family:** Wife - Katie; Son - Mason.



BRANDT TILIS

Director of Football Administration



11th Year in NFL8th with Chiefs



Brandt Tilis begins his eighth season with the Chiefs in 2017 and first as Director of Football Administration, having spent the previous three seasons as Director of Salary Cap & Football Operations Analytics, after originally joining the club in 2010 as Salary Cap/Contract Analyst.

Tilis works directly with General Manager Brett Veach on managing the salary cap and complying with the NFL's Collective Bargaining Agreement while also serving as the club's lead player contract negotiator and overseeing Analytics efforts for the Player Personnel Department.

Prior to joining the Chiefs, Tilis spent three seasons in the Labor Operations Department for the National Football League Management Council (2007-09). While at the league office, Tilis served as Labor Operations Coordinator (2008-09) after originally joining the NFL Management Council as a Labor Operations Intern (2007).

The Dallas, Texas, native spent three summers (2004-06) as a Football Operations Intern for the Oakland Raiders before joining the NFL office.

Education: University of Rochester (2007). **Family:** Wife - Elizabeth; Daughter - Samantha.



CHRIS SHEA Salary Cap and Legal



• 19th Year in NFL • First with Chiefs

Executive



Shea enters his first season with the Chiefs and his 19th in the NFL. He has diverse experience in coaching, recruiting, scouting, salary cap management, analytics, instant replay officiating, as well as being an attorney. Shea has held various roles with the NFL Management Council, six NFL clubs, two NCAA football programs, and at the high school level.

In his current role, Shea assists General Manager Brett Veach in all football operations related legal matters, the strategic planning of the club's salary cap, and the development of football administration procedures. He is responsible for drafting player contracts and serves as the club's liaison to the NFL Management Council on legal affairs.

Prior to joining the Chiefs, Shea spent the previous two seasons with the Philadelphia Eagles (2015-16), serving as the Director of Scouting Administration/Personnel Scout in 2016 after initially joining the Eagles as Director of Scouting Administration/Strategic Management in 2015. In Philadelphia, he helped develop roster-building strategy, scouted pro and college players, advance scouted opponents, oversaw daily operations of the player personnel department, coordinated data research for player personnel, and managed development of the club's scouting-related technology.

Shea spent seven seasons with the Miami Dolphins (2008-14), including his final four as Assistant Director of Pro Personnel. In that capacity, he served as the Dolphins primary advance scout, was a senior evaluator of all pro players, and oversaw the daily administration of Miami's pro scouting department. He was promoted in May 2011 after previously serving as the Dolphins Player Personnel Administrator (2010-11) and Player Personnel Coordinator (2008-10). In those roles, he combined scouting, legal,

salary cap management and information technology duties.

During 2007-08, he was employed by the NFL Management Council. Initially, Shea served as a Law Clerk focusing on player grievances and litigation. Shea was later hired as the Coordinator of Labor Operations. In that capacity, he reviewed all player contracts to ensure compliance with League policies and the NFL CBA, advised club executives on player contract and salary cap issues, and was a speaker at the NFL's annual Labor Seminar. He was also an Instant Replay Communicator for the NFL Officiating Department in 2007. Shea was a Scouting Consultant with the Dallas Cowboys in 2005-06. From 2000-04, he was the New York Jets' Pro Personnel Assistant.

Shea broke into the NFL in 1995 as an operations/equipment intern for the Carolina Panthers. Shea worked in college football from 1992-2000 as the Football Recruiting Assistant at Boston College (1998-2000), the Asst. Offensive Line Coach for Harvard University (1997-98), and a Student Football Manager at Boston College (Head 1994-96, Varsity 1992-93). While at Harvard, he coached four future NFL players including Pro Bowl center Matt Birk. In 1991, Shea was as an assistant coach at Belmont High School (Mass.).

Shea is licensed to practice law in New York. The Belmont, Massachusetts, native has also been employed as a Law Clerk at the New York law firm of Colleran, O'Hara and Mills, and as a Temporary Corrections Officer in Middlesex County (Mass.) Sheriff's Department.

Education: Hoftra University School of Law (J.D. 2007), Boston College (B.A. 1998). **Family:** Wife - Kirsten, Children - Caitlin.



RYNE NUTT Assistant Director of College Scouting



• 8th Year in NFL • 8th with Chiefs



Ryne Nutt enters his eighth season in the Chiefs personnel department and his first as the Assistant Director of College Scouting in 2017. Prior to entering his current role, Nutt spent five seasons as an area scout, covering the West/Northwest, Northeast and Southeast parts of the country.

Prior to being promoted to an area scout in 2012, Nutt spent his first two NFL seasons as a scouting assistant with Kansas City (2010-11).

Prior to joining the Chiefs, Nutt spent one season as the

tight ends coach at Wagner College (2009). In 2008, he served as the defensive line coach at Iona College. After spending four seasons playing offensive line for Central Connecticut State and graduating Summa Cum Laude, Nutt served as a summer camp volunteer coach for the Blue Devils.

Nutt was a Mid-Major All-American on the field, as well as an academic All-American his junior and senior years.

Education: Central Connecticut State (2007).



RANDY BALL

Pro Personnel Scouting Assistant



- 5th Year in NFL
- 5th with Chiefs



Randy Ball enters his fifth season as Kansas City's Pro Personnel Scouting Assistant in 2017. Prior to joining the Chiefs in 2013, Ball served as the Director of Player Personnel for the Las Vegas Locomotives of the United Football League (UFL).

Before moving to the UFL, Ball served as the defensive line coach at Drake University in 2007.

He served as the head coach at Missouri State University in Springfield, Mo., from 1999-2005, compiling a 34-42 record in seven seasons with the Bears football program.

Prior to joining Missouri State, Ball was head coach at Western Illinois (1990-98), leading the Leathernecks program to a 64-41-1 record in nine seasons. That total ranked him first at Western Illinois in total wins and sixth in winning percentage (60.8%).

In 2016, Ball was inducted into both the Missouri Sports Hall of Fame and the Western Illinois Hall of Fame.

In 1997, Ball was the Eddie Robinson Award finalist for the national coach of the year, in addition to being named the Bruce Craddock Award recipient and Gateway Conference Coach of the Year.

Ball was named the American Football Coaches Association Regional Coach of the Year in 1998 after leading the Leathernecks to their second outright conference title in school history with a 6-0 record.

Prior to being named head coach in 1990, Ball served as an assistant coach at Western Illinois for seven years (1982-89).

As a student-athlete, Ball was team captain and earned all-conference honors (1970-71) as part of the Northeast Missouri State football program (now known as Truman State University) in Kirksville, Mo. He was a member of three league championship teams between 1969-72 and was a two-time All-MIAA offensive guard. He graduated from Truman State in 1973 with a degree in physical education and earned a master's degree in 1977 from the University of Missouri.

He spent four years as a high school coach before coaching stints at Missouri Western (1977), Illinois State (1978-80) and his alma mater, Truman State (1982).

A native of Muskogee, Okla., Ball prepped at Columbia Hickman High School, earning varsity letters in both football and track and field (1966-68).

Education: Truman State (B.S.E. 1973), Missouri (Ed.M. 1977). **Family:** Wife - Sandi. Children - son, Andy, daughter, Kati. The Balls have three grandchildren.



Dan Zegers

College Scouting Coordinator





• 14th Year in NFL 5th with Chiefs

Dan Zegers enters his fifth year with the Chiefs and his first as Kansas City's College Scouting Coordinator in 2017. Zegers originally joined the Chiefs in 2013 as a Player Personnel Assistant.

Zegers worked with the Green Bay Packers organization for nine seasons as an equipment assistant (2004-12) and a scouting assistant during the 2008-2013 NFL Drafts.

In his current role, Zegers' duties include tracking Kansas City's scouts as they evaluate players on the road, coordinating combine and draft meetings, and maintaining our college computer system as the team prepares for the annual NFL Draft.

In his previous role with Kansas City, Zegers assisted the personnel department with various administrative responsibilities, coordinated free agent workouts and helped in the preparation of advance scouting and the NFL Draft.

Zegers attended St. Norbert College (2007-11) in De Pere, Wis., graduating with a degree in business administration and leadership. He attended De Pere High School in De Pere, Wis.

Education: St. Norbert College (B.A. 2011). Family: Wife - Amanda, Son - Ezekiel.



MICHAEL DAVIS

Personnel Executive



20th Year in NFL1st with Chiefs



Michael Davis enters his first season with the Chiefs as the Personnel Executive in 2017. Davis will oversee the scouting of top collegiate prospects and assist in pro personnel operations, while holding other administrative functions. Davis joins the Chiefs after three seasons with the Philadelphia Eagles. He was the Midwest Area scout in the 2013-14 seasons before being promoted to Personnel Executive in 2015. Prior to joining the Eagles, Davis spent 16 seasons with the New York Jets as the assistant director of college scouting. He assisted in the operation of the college scouting department, while also scouting the southeast region, including ACC and SEC schools. Davis entered the NFL ranks as part of the NFL's minority internship program during the Washington Redskins training camp in 1996.

Before his start in the NFL, Davis returned to his alma mater, Virginia State University, coaching the wide receivers and special teams. During his tenure, he helped the Trojans win back-to-back CIAA Championships in 1995-96. He was also the recruiting coordinator and liaison to professional teams in his time at VSU. Davis was a CIAA All-American receiver at Virginia State, setting the school record for single season receiving yards in 1987. He was inducted into Virginia State's Athletic Hall of Fame on June 6, 1997. Davis has a degree in marketing and management from Virginia State.

Education: Virginia State University (1992). **Family:** Wife - Pamela; Children - daughters, Kamryn and Mia, son, Michael.



DANIEL RICCIPlayer Personnel Assistant



3rd Year in NFL2nd with Chiefs

Daniel Ricci enters his first year as Kansas City's Player Personnel Assistant in 2017. He rejoins the Chiefs after beginning his NFL career as a communications seasonal assistant with the club during the 2014 season.

Prior to his return to Kansas City, Ricci spent the 2016 season with NFL Media in Los Angeles, Calif., where he worked with the league tracking data as a researcher for Next Gen Stats. He spent the 2015 season as a public relations intern for the Minnesota Vikings.

In his current role with Kansas City, Ricci assists

General Manager Brett Veach with various administrative responsibilities, coordinates free agent workouts and assists with analytics and salary cap projects.

Ricci attended Macalester College (2010-14) in Saint Paul, Minn., where he played running back and graduated with a degree in economics. He prepped at Brookfield Academy High School in Brookfield, Wis., where he lettered in football, basketball and baseball.

Education: Macalester College (B.A. 2014).



WILLIE DAVIS

Area Scout



• 18th Year in NFL • 17th with Chiefs

> 93 95 03 10 16 Division Titles

Former Chiefs WR Willie Davis enters his 12th season as an area scout with the Chiefs in 2017, scouting the Southwest region. He was recognized as the AFC Scout of the Year by the Fritz Pollard Alliance following the 2013 season.

Davis enjoyed a five-year playing career with the Chiefs (1991-95), playing in 63 games (58 starts), catching 172 passes for 3,014 yards (17.5 avg.) with 20 touchdowns. After spending the 1990-91 seasons on the club's practice squad, he honed his skills with the World League's Orlando Thunder and was named the Chiefs Mack Lee Hill Award winner following the 1992 campaign. Davis spent three seasons (1996-98) with

Houston/Tennessee. In 108 career NFL games (97 starts), Davis accumulated 286 receptions for 4,503 yards with 33 touchdowns.

The Central Arkansas product served an NFL Minority Coaching Fellowship with Indianapolis in 2005 and with Kansas City in 2004 after serving as wide receivers coach at Arkansas - Pine Bluff in 2003. A native of Altheimer, Arkansas., Davis concluded his collegiate career at Central Arkansas with 63 catches for 667 yards and 10 touchdowns.

Education: Central Arkansas (B.S. 2006) **Family:** Wife - Sheronda; Children - Taylor, Andre, William, Vincent, Avri, Tiana, Jeremy and Chelsea.



TERRY DELP

Area Scout



- 17th Year in NFL
- 17th with Chiefs



Terry Delp enters his 17th year with the Chiefs and is in his 12th season as an area scout for the club, currently scouting the Midlands.

Delp originally joined the Chiefs as an intern in the personnel department following his graduation from the University of Kansas in 2001.

Prior to being named one of the club's area scouts, he served as Scouting Administrator/Football Operations for the Chiefs. In that role, he evaluated talent at local colleges, assisted in the department's preparation for the

NFL Draft and helped maintain the team's college scouting database. Delp also handled a number of operational duties for the club, including work with the team's football budget.

A graduate of Great Bend High School in Great Bend, Kansas, Delp was an all-area selection as both a cornerback and wide receiver on the football squad. He also lettered in basketball, baseball and tennis.

Education: Kansas (B.S. 2001). **Family:** Wife - Jennifer; Children - Jackson and Carson.



MATT DONAHOE

Area Scout



5th Year in NFL5th with Chiefs



Matt Donahoe begins his fifth season in Kansas City's player personnel department. He enters his third season as the Northeast area scout in 2017. Prior to being promoted to this post, he spent one season as an NFS Scout, covering the states of Missouri, Kansas, Nebraska and Illinois. He joined the Chiefs Player Personnel department in 2013 as a Scouting Intern where he assisted with daily scouting activities, compilation of information and attended various pro games, college pro days and all-star games.

Prior to joining the Chiefs, Donahoe spent the summer

of 2012 in a summer scouting internship for the Green Bay Packers. Donahoe also spent multiple summers working as a ball boy for both the Steelers and the Bills at their training camps.

The Pittsburgh, Pennsylvania, native lettered four years as a part of the Allegheny golf team where he was a two-time Academic All-American. Donahoe graduated with a Bachelor of Arts in economics and minored in communication arts.

Education: Allegheny College (B.A. 2012).



DAVID HINSON

Area Scout



- 19th Year in NFL
- 1st with Chiefs



David Hinson enters his first year in the Kansas City Chiefs personnel department as the Southeast area scout in 2017. Before joining the Chiefs, Hinson was the Midwest area scout for the Philadelphia Eagles in 2015-16. Prior to joining the Eagles, Hinson served as a college area scout with the New York Jets (2013-14), the Cleveland Browns (2009-12) and the New Orleans Saints (2005-08). Hinson joined the Saints after three years with the Buffalo Bills, where he had been the team's scout for the BLESTO (Bears Lions Eagles Steelers Talent Organization) scouting service from 2002-04, and he was

previously in the team's player personnel department before being promoted.

A native of Jamestown, N.Y., Hinson played tailback for the University at Buffalo while earning a degree in business management in 1999. He was a standout prep running back at Jamestown High School, where he was an all-state athlete and was selected as the New York Player of the Year in 1994.

Education: University of Buffalo (1999). **Family:** Wife - Lindsey; Daughter - Aza.



TREY KOZIOL

Area Scout



- 7th Year in NFL
- 5th with Chiefs



Trey Koziol begins his fifth season with the Kansas City Chiefs as an area scout in 2017. Prior to joining the Chiefs in 2013, Koziol spent four years as a pro scout with the Tennessee Titans (2009-12).

In his role as an area scout, Koziol scouts college players with future NFL potential on the West Coast.

With Tennessee, Koziol helped scout future Titans opponents and assessed talent in all professional leagues, including the NFL, the CFL and the Arena Football League. He also helped coordinate free agent visits and tryouts and monitored the NFL transactions. He

originally joined Tennessee as an intern for the 2008 season.

After attending Hinsdale Central High School in Hinsdale, Illinois, Koziol attended Boston College where he played tight end from 2003-2007 alongside Chiefs College Scouting Coordinator Ryan Poles. He graduated with a degree in history. After having his career cut short due to injuries, he returned to Boston College as a graduate assistant in 2008 prior to joining Tennessee.

Education: Boston College (2007).



PAT SPERDUTO

Area Scout



17th Year in NFL9th with Chiefs



Veteran National Football League scout Pat Sperduto enters his ninth season as an area scout with Kansas City in 2017.

Prior to joining the Chiefs in 2009, Sperduto spent eight seasons as a college and pro scout with the Tennessee Titans (2001-08).

He served as the head coach for the Arena Football League's Columbus Destroyers in 2008 while Chiefs Offensive Coordinator Matt Nagy played quarterback for club. He also enjoyed two different stints with the AFL's Nashville Kats, serving as the Director of Football Operations and Head Coach from 1998-2001 and again from 2005-07. Sperduto won three AFL championships, two as a player (1991 and 1993) and one as an assistant coach (1995) with the Tampa Bay Storm.

Education: Massachusetts - Boston (B.A. and B.S. 1989). **Family:** Wife - Laura; Children - Roseann, Cosmo and Sofia.



Jim Noel Pro Scout



• 3rd Year in NFL • 3rd with Chiefs



Jim Noel enters his third season in Kansas City's player personnel department in 2017 and his first season as a Pro Scout. In 2015, Noel joined the club as a scouting intern and after one season was promoted to a full time scouting assistant. Noel was promoted to Pro Scout following the 2016 season.

Prior to his time with the Chiefs, he spent one year as a volunteer assistant tight end coach for Temple University and additionally assisted with recruiting and quality

control.

The Everett, Mass., native attended Boston College and spent four years (2009-12) with the team as a defensive back, serving as a team captain his senior season. Noel played 45 games (23 starts), logging 115 tackles and seven interceptions in his career, earning him a Rookie Minicamp Invite from the Seattle Seahawks during their 2013 offseason program.

Education: Boston College (B.S. 2013).



JASON LAMB Midwest NFS Area Scout



3rd Year in NFL3rd with Chiefs



Jason Lamb enters his third season in Kansas City's personnel department in 2017 as the club's Midwest NFS Area Scout. In his role, he scouts college seniors entering the upcoming NFL Draft, as well as assists with the operation of the NFL Combine. Prior to joining the Chiefs, Lamb served as a pro personnel assistant in the Houston Texans organization. In 2013, he served as a player personnel intern during training camp for the Green Bay Packers. He originally entered the NFL ranks as a college free agent signed by the New York Jets and spent training

camp with the Jets.

Between his NFL stops, the Richardson, Texas, native worked as a student research assistant, while he earned a Juris Doctor degree from the University of Houston Law Center. He earned a Bachelor's of Business Administration from Baylor University where he played defensive end and was a two-time All-Big 12 honoree and four-time Academic All-Big 12.

Education: Baylor University (B.A. 2009), University of Houston Law Center (J.D. 2014).

FOOTBALL SUPPORT STAFF



BRIAN SHAFAR DIRECTOR OF TEAM SECURITY



RYAN GILBRETH TEAM SECURITY MANAGER



MITCH REYNOLDS FOOTBALL OPERATIONS MANAGER



SPENCER WILLIAMS FOOTBALL OPERATIONS COORDINATOR



B.J. STABLER PLAYER ENGAGEMENT DIRECTOR



RAMZEE ROBINSON PLAYER ENGAGEMENT ASSISTANT

EQUIPMENT



ALLEN WRIGHT EQUIPMENT DIRECTOR



KYLE CRUMBAUGH ASSISTANT EQUIPMENT MANAGER



CHRIS SHROPSHIRE ASSISTANT EQUIPMENT MANAGER



JAY WHITE ASSISTANT EQUIPMENT MANAGER



CALE KIRBY ASSISTANT EQUIPMENT MANAGER

VIDEO



PAT BRAZIL DIRECTOR OF VIDEO OPERATIONS



KEN RADINO ASSISTANT VIDEO DIRECTOR



JOSH SCHMIDT VIDEO ASSISTANT



COLIN CLARK VIDEO ASSISTANT

GROUNDS CREW



TRAVIS HOGAN HEAD GROUNDSKEEPER



TERRY LEE ASSISTANT GROUNDS CREW



SCOTT MARTIN SKILLED LANDSCAPE AND FIELD MAINTENANCE



DOUG SCHALLENBERG SKILLED LANDSCAPE AND FIELD MAINTENANCE



ALEC WICKEY GROUNDS CREW

ATHLETIC TRAINING



RICK BURKHOLDER HEAD ATHLETIC TRAINER



AARON BORGMANN ASSISTANT ATHLETIC TRAINER



EVAN CRAFT ASSISTANT ATHLETIC TRAINER



DAVID GLOVER ASSISTANT ATHLETIC TRAINER



TIFFANY MORTON ASSISTANT ATHLETIC TRAINER

COMMUNICATIONS CONTACTS AND INFORMATION



TED CREWS VICE PRESIDENT OF COMMUNICATIONS



BRAD GEE
DIRECTOR OF FOOTBALL
COMMUNICATIONS



LUKE SHANNO CORPORATE COMMUNICATIONS MANAGER



CYDNEY RICKER COMMUNICATIONS COORDINATOR

CONTACT INFORMATION

STAFF MEMBER	OFFICE PHONE	EMAIL ADDRESS	
Ted Crews	(816) 920-4359	tcrews@chiefs.nfl.com	
Brad Gee	(816) 920-4349	bgee@chiefs.nfl.com	
Luke Shanno	(816) 920-4351	lshanno@chiefs.nfl.com	
Cydney Ricker	(816) 920-4352	cricker@chiefs.nfl.com	
PR Pho	ne: (816) 920-4352	PR Fax: (816) 923-4719	

MEDIA GUIDE & MEDIA WEBSITE

The site is designed to be a one-stop-shop for all users, providing the standard media guide materials, as well as featuring an in-game statistics monitoring platform using official NFL statistics through GSIS. The site offers users the opportunity to generate a full PDF of updated material, including player biographies and records throughout the season.

MEDIA POLICIES

Arrowhead Info: The Press Box and Radio Booths at Arrowhead are located on the Press Level (Level 9). Enter the Tower Gate on the south side of the stadium. Use the west elevators to access Level 9. The Press Box and Radio Booths are located directly off the elevators. The network television booth can be accessed via the Broadcast Lounge located on the Plaza Level (Level 3).

Media Will Call Location: Media will call is in a ticket window on the south side of Arrowhead Stadium located to the left of the Tower Gate entrance.

Photo Work Room: The Photo Work Room is located in the E-Tunnel up a short set of stairs on the left hand side as you're approaching the field.

Credential Requests: The link to the Chiefs Media Credential Request Application can be found by visiting NFLOMG.com. All requests must be submitted by 5 p.m. at least 5 days prior to the day of the game.

Practice: During the regular season, local media is permitted to attend practice for stretching and individual drills Wednesday through Friday. Check with Chiefs Communications on specific times and policies.

Interview Requests: All interview requests for General Manager Brett Veach, Head Coach Andy Reid, the coaching staff and team executives should be made well in advance to Ted Crews. Requests for Chiefs players may be made to any member of the Chiefs Communications staff.

Head Coach Availability: Head Coach Andy Reid is available to the media on Wednesday and Friday during the week, in addition to his weekly press conference on Mondays. Days and times are subject to change. Please check with the Chiefs Communications staff for updates.

Player Availablity: During the regular season, players are available to the media for a minimum of 45 minutes following the conclusion of practice each day. Requests for one-on-one interviews and other special requests should be coordinated through Chiefs Communications in advance.

Staff





DARREN ADAMS TICKET SALES MANAGER



BOBBY ADAMSON PARTNERSHIP ACTIVATION COORDINATOR



ARMAAN AHLUWALIA BUSINESS ANALYTICS COORDINATOR



JEREMY ARMSTRONG
IT HELP DESK TECHNICIAN



JACK BAGBY CARPENTER



TRAVIS BAKER EVENT SERVICES MANAGER



BRENT BARNES LEAD APPLICATION DEVELOPER



KELLEN BEGNOCHE DIRECTOR OF SERVICE AND ACTIVATION



LUKE BENNA PRODUCER



MCKENZIE BENOIT CLIENT SERVICES COORDINATOR



JONATHAN BIRD UTILITY MAINTENANCE



JOHN BISHOP SKILLED MAINTENANCE



JESSICA BOESCHE EVENT SERVICES ADMINISTRATOR



RAY BOLEN SECURITY



MARTY BRASHEAR SECURITY



KEVIN BREBNER DIRECTOR OF PRODUCTION



DAVID BRONSON TICKET SALES REPRESENTATIVE



NATHAN BRUNZIE MANAGER OF DIGITAL MEDIA



CHRIS BRYANS STADIUM SYSTEMS MANAGER



AMANDA CARLO COMMUNITY OUTREACH MANAGER



CHAD CARSON PROJECT COORDINATOR



CHUCK CASTELLANO DIRECTOR OF COMMUNITY OUTREACH



KRISTIN CONLON PAYROLL MANAGER



GARY COOPER



SHARON CORNIO UTILITY MAINTENANCE



BETH COSTANTE EXECUTIVE ASSISTANT TO MARK DONOVAN



RICHARD COX SECURITY



SAMUEL CRUSE TICKET SALES ACCOUNT EXECUTIVE



JACOB CUEVAS TICKET SALES REPRESENTATIVE



MICHAEL DAVIDSON ASSOCIATE HISTORIAN



PETER DAVIS UTILITY MAINTENANCE



JOSEPH DEFREES HVAC TECHNICIAN



JACKSON DELAY MARKETING & EVENTS COORDINATOR



JAMIE DIAZ SECURITY



BRIAN DUNN CONTROLLER



DON EDMONDSON SKILLED MAINTENANCE



DAVID FELSEN SPECIAL PROJECTS



DAVID FINKEMEIER UTILITY MAINTENANCE



SCOTT FLETCHER NETWORK ARCHITECT



TY FOWLER
COMMUNICATIONS AND
LOYALTY COORDINATOR



JOHN FRANIUK PLUMBER



SAM GEHLING TICKET SALES REPRESENTATIVE



JORDAN GIESLER CREATIVE SERVICES AND BRAND MANAGER



XOCHITL GLASER FANS FIRST REPRESENTATIVE



SEAN GLASSBURN UTILITY MAINTENANCE



COLBY HARRISON ASSISTANT MANAGER OF SAFETY AND EVENT SECURITY



JIM HEARD HVAC TECHNICIAN



KEVIN HIGGINS DIRECTOR OF INFORMATION TECHNOLOGY



MITCH HOLTHUS VOICE OF THE CHIEFS



BRIAN HOOVER UTILITY MAINTENANCE



AUSTIN HORD IT HELP DESK



GRACE HOY SOCIAL MEDIA MANAGER



KEVIN HUTSELL SKILLED MAINTENANCE



TONYA IDEL PROJECT COST COORDINATOR



ALAN JOHNSON UTILITY MAINTENANCE



JUSTIN JOHNSON SYSTEMS MANAGER



DONTAE JONES UTILITY MAINTENANCE



BLAKE JORDAN SECURITY



RAY JORDAN GROUP SALES SENIOR ACCOUNT EXECUTIVE



STEPHANIE JUDAH CHEERLEADER DIRECTOR



BJ KISSEL CHIEFS REPORTER



BEN KRAEMER LANDSCAPE & FIELD MAINTENANCE



KIMBERLY KRUSE EVENT SALES MANAGER



JACQUELINE LABARAGE EVENT COORDINATOR



SHERRI LATHROP ACCOUNTING MANAGER



HANNAH LITTLE HUMAN RESOURCES COORDINATOR



JAYNE MARTIN DIRECTOR OF FAN EXPERIENCE



PATRICK MARTIN DESKTOP SUPPORT ANALYST



ANTHONY MATTHIES DIRECTOR OF SUITE SALES



ROCCO MAZZELLA STADIUM SERVICES MANAGER



CHARLI MCCORD FANS FIRST REPRESENTATIVE



RYAN MCCOY PARTNERSHIP DEVELOPMENT MANAGER



TIM MCMASTER COMMUNITY OUTREACH ASST. & PROJECT COORD.



DAN MEERS KC WOLF



LISA MEHRER PAYROLL/ACCOUNTING COORDINATOR



JOHN MEISSNER TICKET SALES REPRESENTATIVE



CAROLYN MESSICK HUMAN RESOURCES GENERALIST



EVAN MILLER LEAD PRODUCER



CALEB MONTGOMERY STADIUM OPERATIONS COORDINATOR



MATTHEW MONTGOMERY SENIOR ACCOUNT EXECUTIVE



DOUGLAS MORGAN SKILLED MAINTENANCE



MARK NACPIL MANAGER OF TICKET OPERATIONS



CHRISTOPHER
OLDENBURG
TICKET SALES
REPRESENTATIVE



BRIAN PATERSON CONVERSION AND CLEANING SUPERVISOR



WILL PATTERSON MANAGER OF PARTNERSHIP DEVELOPMENT



STEVEN PIERCE SKILLED MAINTENANCE



CLAIRE PRATHER BUSINESS DEVELOPMENT COORDINATOR



KRISTEN PUGH MANAGER OF PRODUCTION AND GAME ENTERTAINMENT



MICHAEL RAGSDALE DIRECTOR OF FINANCIAL PLANNING ANALYSIS



BRANDON RAMOS
PARTNERSHIP ACTIVATION
COORDINATOR



RYANNE RIDGE SUITE SERVICES COORDINATOR



MARK ROBERTSON SECURITY



DANIEL ROBINSON EVENT COORDINATOR



STEPHEN ROWE SKILLED MAINTENANCE ELECTRICIAN



JAMES ROYER DIRECTOR OF DIGITAL MEDIA & STRATEGY



KIM RUTTER ACCOUNT PAYABLE ASSISTANT



SAMANTHA SANDELLI EVENT MANAGER



STEVE SANDERS TEAM PHOTOGRAPHER



JUSTIN SAUSER DIRECTOR OF TICKET OPERATIONS



ANNE SCHARF
DIRECTOR OF FOUNDATION
& CIVIC AFFAIRS



DEREK SCHLESINGER SUITE SALES MANAGER



BRYAN SCOTT SECURITY



ANTHONY SHELTON UTILITY MAINTENANCE



DON SHOOK SKILLED MAINTENANCE



ERIC SHORT TICKET SALES REPRESENTATIVE



JEREMY SLAVENS DIRECTOR OF MARKETING & EVENT AQUISITION



BRIAN SLOAN COURIER



CYNDI SLOAN RECEPTIONIST



RYAN SMART SENIOR PARKING OPERATIONS & LOGISTICS COORD.



ANDREW SMITKA MANAGER OF YOUTH OUTREACH



GARY SPANI DIRECTOR OF SPECIAL EVENTS



MARC SPARKS SKILLED MAINTENANCE



RANDY SPEARMAN SECURITY



CHRIS STATHOS PARTNERSHIP ACTIVATION COORDINATOR



DANIEL SWARTS SECURITY



SETH TANNER LEAD PRODUCER



DANNY THOMAN CARPENTER



ALISSA THOMASON STAFF ACCOUNTANT



ANNA TOBKIN PRODUCER



BRYAN VAN FLEET SECURITY



DANE VAN WHY LEAD PRODUCER



SHANE VITTENGL UTILITY MAINTENANCE



JEFFREY VOGEL MANAGER OF SAFETY AND EVENT SECURITY



TRAVIS WEGENER TICKET OPERATIONS COORDINATOR



STEVE WEISSMAN SECURITY



JEFF WHITE FINANCIAL ANALYST



KURT WHITLOW GROUP SALES MANAGER



MARK WILLIAMS SENIOR PROJECT MANAGER



STEVEN WILSON ENVIRONMENTAL CLEANER



DANA WITT MGR OF PRODUCTION & GAME ENTERTAINMENT



GARRETT WITTMAIER STADIUM SERVICES SUPERVISOR



LAURA WOLFE EXECUTIVE ASSISTANT



BRADLEY YOUNG MANAGER OF PRODUCTION



LORI YOUNG TICKET OPERATIONS COORDINATOR



TREY ZARTMAN GROUP SALES REPRESENTATIVE

KCFX - CHIEFS FOOTBALL RADIO NETWO

For the 28th-consecutive year, all Chiefs games will be carried in Kansas City by KCFX Radio/101.1 FM. The Chiefs Fox Football Radio Network, with KCFX as its anchor, includes 86-plus affiliates throughout a twelve-state region. KCFX will broadcast all Chiefs preseason, regular season and playoff games live.

One of the Midwest's most recognizable radio and television personalities, Mitch Holthus handles the play-by-play duties for the 24th-straight year, giving him more years of service than any other "Voice of the Chiefs" in team history. Holthus has called a franchise-record 379 regular and postseason contests for Kansas City.

Holthus is a past president of the National Sportscasters and Sportswriters Association, an eight-time winner of the Kansas Sportscaster of the Year Award and was inducted into the Kansas Broadcaster Hall of Fame in 2008. The Smith Center, Kansas, native also served as the voice of Kansas State athletics for 14 years from 1983-96. In addition to his Chiefs duties, he began his duties as the lead TV play-by-play broadcaster for FOX Sports coverage of the Missouri Valley Conference in 1995. In 2008, Holthus added TV play-byplay coverage of Big 12 basketball to his resume and continued to broadcast select Missouri Valley basketball contests.

Former Chiefs QB Len Dawson will provide additional commentary. The 1987 Pro Football Hall of Fame inductee was the MVP in Kansas City's Super Bowl IV triumph over Minnesota and guided the franchise to three AFL titles.

Pro Bowler Kendall Gammon enters his 10th season providing pre-game and in game commentary. A 15-year NFL veteran, Gammon played 106 games in a Chiefs uniform and was a member of the Pittsburgh Steelers Super Bowl XXX squad.

Former women's professional football player Dani Welniak will provide sideline coverage. Welniak was a receiver and running back for the Dallas Diamonds where she became a 3-time pro-bowler and won a Super Bowl Championship in 2008. Welniak now serves as a sports anchor and reporter for KCTV-5 (CBS).

Dan Israel enters his 28th season serving as the Executive Producer of the Chiefs Radio Network. Israel can also be heard co-hosting pre-game and post-game segments.

"Voice of the Missouri State Bears" Art Hains anchors the pre-game show, halftime and in-game reports. Hains voice and talent have been an integral role in the highly rated programs since 2008.



Mitch Holthus Voice of the Chiefs



Len Dawson Commentate



Kendall Gammon Color Analyst



Dani Welniak Sideline Reporter

KKLE/1550 AM | MACON KIRK/99.9 FM



VOICES OF THE CHIEFS

(Radio play-by-play announcers)

Charlie Jones 1960-62

Merle Harmon. 1963

Tom Hedrick 1964-70

Dick Carlson 1971-73

Ray Scott 1974-75

Al Wisk 1976

Tom Hopkins. 1977

Wayne Larrivee 1978-84

Kevin Harlan 1985-93

Dan Israel Executive Producer / Co-host

KRAP/1350 AM

WENTZVILLE

2017 CHIEFS RADIO NETWORK AFFILIATE LIST

ARKANSAS CITY STATION	ATCHIS
CITY STATION	
BENTONVILLE KYNG/1590 AM	ATWOO
CARLISLE KASR/92.7 FM	BELOIT
CONWAY KASR/92.7 FM	BREWS
FAYETTEVILLE KYNG/1590 AM	CAWKE
FORT SMITH KYAL/97.1 FM	CHANU
KYNG/1590 AM	CLAY C
LITTLE ROCK KASR/92.7 FM	COFFE
MAMMOTH SPRING KAMS/95.1 FM	COLBY
PARAGOULD KLSC/92.9 FM	
PINE BLUFF KASR/92.7 FM	CONCO
SEARCY KASR/92.7 FM	DODGE
STUTTGARTKASR/92.7 FM	EMPOR
	FORT S
COLORADO	0
CITY STATION	GARDE
BURLINGTON KXXX/790 AM	GREAT
	HAYS
IOWA	HIAWAT
CITY STATION	1 117 (4 47 (1
ATLANTIC KJAN/1220 AM	
KJAN/101.1 FM	нитсн
BLOOMFIELD KRXL/94.5 FM	1101011
BURLINGTON KBKB/1360 AM	IOLA
KBKB/104.5 FM	JUNCTI
CENTERVILLE KRXL/94.5 FM	MANHA
DES MOINES KBGG/1700 AM	IVIAINITA
FORT MADISON KBKB/1360AM	MANKA.
KBKB/104.5 FM	MARYS
MONTROSE KBKB/1360 AM	MCPHE
MT. PLEASANT KBKB/1360 AM	MICPHE
NEW LONDON KBKB/1360 AM	OAKLEY
OTTUMWA KRXL/94.5 FM	
SHENANDOAH KFEQ/680 AM	OBERLI OSBOR
SIOUX CITY KSCJ/1360 AM	
KSCJ/94.9 FM WEST POINT KBKB/1360 AM	PARSO
WEST POINTKBKB/1360 AM	DITTOD
IDALIO	PITTSBI
IDAHO CITY STATION	PRATT.
EVANSVILLE KLSC/92.9 FM	SALINA
LVANSVILLE KLSC/92.9 FW	SALINA
ILLINOIS	
CITY STATION	SENEC
CARTHAGEKBKB/1360 AM	SMITH (
QUINCYKICK/97.9 FM	TOPEKA
STRONGHURST KBKB/1360 AM	WAMEG
	WASHIN
KANSAS	WELLIN
CITY STATION	VALLELIN
ABILENE KSKG/99.9 FM	WICHITA
ABILENE KSKG/99.9 FM ARKANSAS CITY KKLE/1550 AM	74101111
	'

ATCHISON	KSJQ/92 7 FM	WINFIELD
ATWOOD	KRDQ/100.3 FM	
BELOIT	KZDY/96 3 FM	
BREWSTER		KENTUC
CAWKER CITY		CITY
CHANUTE		PADUCAH
CLAY CENTER		
COFFEYVILLE		MISSOL
COLBY		CITY
	KRDQ/100.3 FM	AVA
CONCORDIA		
DODGE CITY		BETHANY
EMPORIA		
FORT SCOTT		K
		BETHELBONNE TERRE
GARDEN CITY	KK IO/07 3 FM	BONNE TERRE I
GREAT BEND	L//CD/404 2 EM	BOWLING GREEN
HAYS		BROOKFIELD BUTLER
HIAWATHA		BUTLER
111/3/1/3/11//	KTNC/1230 AM	
	KSJQ/92.7 FM	CALIFORNIA
HUTCHINSON		CAMDENTON
	KWBW/98.5 FM	CAMERON K
IOLA		CAPE GIRARDEAU
JUNCTION CITY	KIOL/13/U AIVI	CARTHAGE
MANHATTAN	NJCN/ 1420 AW	
WANDALIAN	KMAN/93.3 FM	CHESTERFIELD
MANKATO	KINIAIN/93.3 FIVI	CHILLICOTHE
MARYSVILLE		CLINTON
MCPHERSON		COLUMBIA
WICPHERSON	NDDE/90.7 FIVI	CUBA
OAKLEY	KNGL/1540 AW	DIXONk
OBERLIN	KRDQ/100.3 FW	EDINA
OSBORNE		ELDON
		ELSBERRY
PARSONS		EOLIA
PITTSBURG	KLKC/93.5 FM	FARMINGTON FORT LEONARD
PITTSBURG	KKOW/860 AM	FORT LEONARD
PRATT	KKOW/106.1 FM	HANNIBAL
PRAIT	.KMMM/1290 AM	HANNIBAL
SALINA		ICONIUM
	KINA/94.5 FM	
	KSKG/99.9 FM	JOPLIN
SENECA	. KINC/1230 AM	KANSAS CITY
SMITH CENTER		KNOB NOSTER
TOPEKA		KIRKSVILLE
WAMEGO		LAVE OZADV
WASHINGTON		LAKE OZARK
WELLINGTON		LEBANON K
WICHITA	KLEY/100.3 FM	LLDAINOIN
WICHI IA	. KNSS/1330 AM	LOWRY CITY
	KNSS/98.7 FM	201111

	KLEY/1130 AM
	KLEY/100.3 FM
KENTU	ICKY
CITY	STATION
PADUCAH	KI SC/02 0 FM
171000711	INLOGIOZ.O I W
MISSO	NIDI
	STATION
AVA	. KKOZ/1430 AM
AVA	KKOZ/92.1 FM
BETHANY	KNUZ/92.1 FIVI
DETHANT	KAAN/07 U AWI
	KAAN/95.5 FM
BETHELBONNE TERRE	KKWK/100.1 FM
BETHEL	KICK/97.9 FM
BONNE TERRE	. KFMO/1240 AM
BOWLING GREEN	KICK/97.9 FM
BROOKFIELD	. KDWD/99.1 FM
BUTLER	. KMAM/1530 AM
	KMOE/92.1 FM
CALIFORNIA	KTKS/95.1 FM
CAMDENTON	KTKS/95.1 FM
CAMERON	KKWK/100 1 FM
CAMERON	KLSC/92.9 FM
CARTHAGE	KRMO/990 AM
	IZLIOTZZOA Z EM
CHESTERFIELD	KDAD/1350 AM
CHILLICOTHE	KDWD/00 4 EM
CLINTON	LYEA/404 0 EM
COLUMBIA	. KDDIVI/100.1 FIVI
CUBA	
DIXON	
EDINA	KRXL/94.5 FM
ELDON	KTKS/95.1 FM
ELSBERRY	
EOLIA	. KYRO/1280 AM
FARMINGTON	. KFMO/1240 AM
FORT LEONARD	KLPW/107.3 FM
HANNIBAL	KUMR/104.5 FM
HANNIBAL	KICK/97.9 FM
ICONIUM	. KXEA/104.9 FM
JEFFERSON CITY.	.KBBM/100.1 FM
JOPLIN	KKOW/860 AM
	KHST/101 7 FM
KANSAS CITY	. KCFX/101.1 FM
KNOB NOSTER	KSDL/92.3 FM
KIRKSVILLE	
LAKE OZARK	KTKS/95 1 FM
LAMAR	KHST/101 7 FM
LEBANON	KIIMD/ 101.7 FM
	1001111017 7 511
LOWRY CITY	KNLT/104./ FIVI
LOWRY CITY	. KAEAV 104.9 FM

MANSFIELD	KKOZ/1430 AM
	KKOZ/92.1 FM
MARCELINE	KKOZ/92.1 FM KDWD/99.1 FM
MARSHALL	KMMO/1300 AM
	KMMO/102.9 FM
MARYVILLE	KMMO/102.9 FM KFEQ/680 AM KKWK/100 1 FM
WALLE	KKWK/100 1 FM
	KSQJ/92.7 FM
MEMBUUO	
MEMPHIS	KRXL/94.5 FM
MEXICO	KDWD/99.1 FM KIRK/99.9 FM KRMO/990 AM .KICK/97.9 FM
MOBERLY	KIRK/99.9 FM
MONETT	KRMO/990 AM
MONROE CITY	KICK/97.9 FM
MT. VERNON	KRMO/990 AM
NEOSHO	KRTN/1//20 AM
	KRMO/990 AM KMDO/1600 AM
NEVADA	KMDO/1600 AM
11217127111111	KOMB/103 9 FM
NEW HAVEN	KOMB/103.9 FM KRAP/1350 AM
NOT TINGFILL	KKOZ/1430 AW
O'EALLON	KROZ/9Z.1 FW
OCACE BEACH	KKOZ/1430 AM KKOZ/92.1 FM KRAP/1350 AM KTKS/95.1 FM KXEA/14.9 AM
OSAGE BEACH .	KIKO/93.1 FW
DADICHILLO	KAEAV 104.9 FW
PARK HILLS	KFMO/1240 AM KFEQ/680 AM
ROCK PORT	KFEQ/680 AM
ROLLA	KLPW/107.3 FM
	KLPW/107.3 FM KUMR/104.5 FM KSJQ/92.7 FM
SAVANNAH	KSJQ/92.7 FM
SEDALIA	KMMO/1300 AM
	KMMO/102.9 FM
	KSDL/92.3 FM KLSC/92.9 FM KKLH/104.7 FM
SIKESTON	KLSC/92.9 FM
SPRINGFIELD	KKLH/104.7 FM
STUCSEPH	KEEC/680 AM
ST. LOUIS	KMOX/1120 AM
K	YKY/98.1(HD3) FM
SULLIVAN	KMOX/1120 AM YKY/98.1(HD3) FM KLPW/107.3 FM
THAYER	KAMS/95.1 FM KXEA/104.9 FM
TIGHTWAD	KXFA/104.9 FM
TIPTON	KTKS/95.1 FM
TDENTON	KKWK/400 4 EM
TDOV	KVDO/1280 AM
LINION	KTKO/1200 AW
UNION	KRAF/1330 AW
LINIONIVILLE	KYRO/1280 AM KRAP/1350 AM KRAP/107.1 FM KRXL/94.5 FM KTKS/95.1 FM
VEDCALLEC	KKAL/94.3 FM
VERSAILLES	KIK5/95.1 FM
VIENNA	KUMR/104.5 FM
WARRENTON	KUMR/104.5 FM KRAP/1350 AM
	KYRO/1280 AM . KXEA/104.9 FM . KRAP/1350 AM
WARSAW	KXEA/104.9 FM
WASHINGTON	KRAP/1350 AM

KYRO/1280 AM
KSDL/92.3 FM
. KYRO/1280 AM
ASKA
STATION
. KRGI/106.9 FM
. KTNC/1230 AM
KRGI/1430 AM
KRGI/106.9 FM
KRGI/1430 AM
KRGI/106.9 FM
. KUVR/1380 AM
KUVR/96.9 FM
KRGI/1430 AM
KRGI/106.9 FM
KUVR/1380 AM
KUVR/96.9 FM
. KFOR/1240 AM
KFOR/103.3 FM
KXXX/790 AM
KFEQ/680 AM
. KUVR/1380 AM
KOIL/1290 AM
. KRGI/106.9 FM
KZDY/96.3 FM
. KRGI/106.9 FM
KZDY/96.3 FM
KRDQ/ 100.3 FM
. KRGI/106.9 FM
10114
HOMA
STATION
KPAK/97.5 FM

OKLAH	OMA
CITY	STATION
ALVA	KPAK/97.5 FM
BARTLESVILLE	KGGF/690 AM
CHEROKEE	KPAK/97.5 FM
MIAMI	KKOW/860 AM
MUSKOGEE	KYAL/97.1 FM
OKLAHOMA CITY.	KGGF/690 AM
	KNSS/1330 AM
STILLWATER	KGGF/690 AM
	KNSS/1330 AM
TULSA	KGGF/690 AM
	KYAL/97.1 FM
WAYNOKA	KPAK/97.5 FM
SOUTH D	
CITY	
YANKTON	KYN1/1450 AM

TENNESSEE

CITY STATION TIPTONVILLE KLSC/92.9 FM

2017 CHIEFS TRAINING CAMP



The Kansas City Chiefs will host their eighth training camp at Missouri Western State University in St. Joseph, Mo., in 2017. In January 2015, the Board of Governors at Missouri Western approved a contract amendment keeping the site of Chiefs Training Camp at MWSU through 2017.

In 2010, Chiefs Training Camp moved back to the state of Missouri for the first time in 20 years. St. Joseph and Missouri Western are located approximately an hour north of Arrowhead Stadium and roughly 40 minutes north of Kansas City International Airport. This community of 72,000 and Missouri Western have embraced the Chiefs. The famed Pony Express got its start in St. Joseph



The Missouri Development Finance Board approved a \$25 million tax credit in June of 2009 to help bring Chiefs training camp back to Missouri. Through the Hunt family's additional contributions to the Arrowhead project, the family and the Chiefs organization made a \$10 million investment toward the Griffon Indoor Complex at Missouri Western. The Kansas City Chiefs have committed to holding the club's training camp in the state of Missouri through 2019, while the club and the Missouri Western State University agreed to keep Kansas City's training camp in St. Joseph through at least the 2017 season.



in 1860, while noted Wild West figure Jesse James met his demise in the city in 1882.

The Chiefs enjoy a number of amenities at the new climate-controlled Griffon Indoor Complex, including state-of-the-art locker rooms, training rooms, meeting rooms, weight room facilities and a 120-yard indoor field. In addition to the indoor practice area, two 120-yard regulation NFL grass fields have been installed. The team also has access to the artificial surface of Spratt Stadium. Blum Union houses the team's dining needs and serves as the club's media headquarters.





TRAINING CAMP SITES LOCATION **YEARS** New Mexico Military Institute Roswell, New Mexico 1960 1961-62 Southern Methodist University Dallas, Texas William Jewell College Liberty, Missouri 1963-90 University of Wisconsin - River Falls River Falls, Wisconsin 1991-09 Missouri Western State University 2010-17 St. Joseph, Missouri

CHIEFS PRESEASON TV - A 65TPT PRODUCTION

CBS Sports' Carter Blackburn pairs with former Chiefs All-Pro QB Trent Green and Chiefs Reporter BJ Kissel on the Chiefs preseason TV broadcast. Chiefs preseason broadcasts will air in 12 different markets in a six-state region. Produced by the Chiefs in-house production team, 65 Toss Power Trap Productions, and aired by KCTV5 in Kansas City, all preseason games will be available in high definition.

During the 2017 preseason, Blackburn will handle play-by-play with Green serving as the color commentator and Chiefs Reporter BJ Kissel returns as the sideline reporter.

"We are extremely excited to have Carter Blackburn and Trent Green leading the on-air broadcast for the 2017 preseason on the Chiefs Television Network," Chiefs President Mark Donovan said. "Carter and Trent provide a great combination of local Chiefs knowledge and National Football League perspective."

KCTV5 will carry Chiefs preseason contests for the 15th consecutive year. KMOV will carry Chiefs preseason games in St. Louis. Mo., for the second straight season.

Carter Blackburn joined CBS Sports in August 2014 as CBS Sports Network's lead play-by-play announcer for college football and college basketball, also calling college football and basketball for CBS Sports.

Entering the 2015 football season, while continuing his college football duties for CBS, Blackburn was brought into the NFL on CBS rotation, alongside color commentator Chris Simms. Outside of football, his recent work with the network includes play-by-play work throughout the 2016 NCAA men's basketball tournament, as well as commentary of the Masters for CBS Sports. Blackburn has also worked for CBS College Sports Network (2003-09) as an announcer for college football, college basketball and college baseball, and called the NCAA Division I Men's Basketball Championship for CBS Sports in 2008 and 2009

Green concluded his 16-year NFL playing career in 2008 and launched his broadcasting career with FOX Sports in 2009. In six seasons with Kansas City (2001-06), Green established then-franchise career records for passer rating (87.3) and completion percentage (61.9), and continues to hold the record for most 300-yard games (24). A two-time winner of the Derrick Thomas Award as Kansas City's MVP (2003-04), Green threw for 21,459 yards and 118 TDs in a Chiefs uniform, numbers topped only by Hall of Fame QB Len Dawson.

65 Toss Power Trap Productions, the production arm of the Chiefs organization, will enter its sixth season of live game production in the 2017 preseason. Each game will be fully created and designed in-house by the team's staff of producers and directors.



65 TOSS POWER TRAP PRODUCTIONS



BJ Kissel Sideline Reporter



Trent Green Color Commentator



Carter Blackburn Play-by-Play

CHIEFS PRESEASON TV

KCTV5. Kansas City, Mo., Kansas City, Kan.

 KMOV
 St. Louis, Mo.

 KTUL
 Tulsa, Okla.

 KDSM
 Des Moines, Iowa

KWCH..... Wichita, Kan., Hutchison, Kan.

KMIZ/KQFX..... Columbia, Mo., Jefferson City, Mo.

KSNF/KODE Joplin, Mo., Pittsburg, Kan.

KQTV ... St. Joseph, Mo.

KPTM ... Omaha, Neb.

KOLR ... Springfield, Mo.

WIBW ... Topeka, Kan.



PLAYER BIOGRAPHIES



KENNETH ACKER CORNERBACK



6-0 • 195 • Born: 02/06/92

Portland, Ore. • NFL Exp: Fourth Season (2nd with Chiefs)

GP/GS (Playoffs) 24/14 (0/0) T(SF)-16 • Southern Methodist

- Fourth-year cornerback enters his second season with the Chiefs in 2017.
- Has appeared in 24 games in the NFL (14 starts) making 79 tackles (69 solo), three interceptions and 11 passes defended.
- Made his first postseason appearance on Jan. 15, 2017 vs. the Steelers.
- Sidelined by a foot injury for all of 2014, Acker made his NFL debut on Sept. 14, 2015, against the Minnesota Vikings.

Transactions:

Acquired via trade from the San Francisco 49ers (8/27/16) ... Originally entered the NFL as a sixth-round pick (180th overall) by the San Francisco 49ers in the 2014 NFL Draft.

COLLEGE

A three-year starter at Southern Methodist University, Acker appeared in 46 games and made 38 starts at defensive back ... Totaled 159 tackles, 29 pass breakups and seven interceptions ... Gathered Preseason All-American Athletic Conference First-Team honors, American Athletic Conference Second-Team accolades, was Second-Team All-Conference USA and was named to the Thorpe Award Watch List.

- Born February 6, 1992
- · Native of Portland, Ore.
- · Attended Grant High School
- Played quarterback, running back, and wide receiver and kicker
- Was the first-ever player to earn Offensive and Defensive Player of the Year by Portland Interscholastic League
- Was also a standout basketball player
- Brother, Karl, was a wide receiver at LSU

	KENNETH ACKER - NFL REGULAR SEASON STATISTICS																									
	TACKLES INTERCEPTIONS O. FUMB ST MIS TEAM GP GS TK S A TFL YDS SK YDS QBH NO YDS LG TD PD FF FR YDS TK S A FF FR S															sc										
-	TEAM	GP	GS	TK	S	A	TFL	YDS	SK	YDS	QBH	NO	YDS	LG	TD	PD	FF	FR	YDS	TK	S	A	FF	FR	S	Α
2014	49ers	0	0	0	0	0	0	0	0.0	0.0	0	0	0	0	0	0	0	0	0	0	0	0	0	0	0	0
2015	49ers	15	13	63	53	10	2	6	0.0	0.0	0	3	45	45	0	8	0	0	0	2	2	0	0	0	0	0
2016	Chiefs	9	1	16	16	0	0	0	0.0	0.0	0	0	0	0	0	3	0	0	0	1	0	1	0	0	0	0
NFL TOTA	LS	24	14	79	69	10	2	6	0.0	0.0	0	3	45	45	0	11	0	0	0	3	2	1	0	0	0	0

	KENNETH ACKER - NFL PLAYOFF STATISTICS																									
TACKLES INTERCEPTIONS O. FUMB TEAM GP GS TK S A TFL YDS SK YDS QBH NO YDS LG TD PD FF FR YDS															ST MIS											
-	ГЕАМ	GP	GS	ΤK	S	A	TFL	YDS	SK	YDS	QBH	NO	YDS	LG	TD	PD	FF	FR	YDS	TK	S	Α	FF	FR	S	A
2016	Chiefs	0	0	0	0	0	0	0	0.0	0.0	0	0	0	0	0	0	0	0	0	0	0	0	0	0	0	0
NFL TOTA	LS	0	0	0	0	0	0	0	0.0	0.0	0	0	0	0	0	0	0	0	0	0	0	0	0	0	0	0

SINGLE-GAME HIGHS

Defensive Tackles 11 at Cleveland Browns, Dec 13, 2015

8 vs. Arizona Cardinals, Nov 29, 2015

7 at Arizona Cardinals, Sep 27, 2015

6 at Pittsburgh Steelers, Sep 20, 2015 2 at Denver Broncos, Nov 27, 2016

2 vs. Baltimore Ravens, Oct 18, 2015 $1\ \mathrm{vs.}\ \mathrm{Tampa}\ \mathrm{Bay}\ \mathrm{Buccaneers},\ \mathrm{Nov}\ 20,\ 2016$ 1 at Cleveland Browns, Dec 13, 2015

...5 more at 1.

Pass Defenses

Tackles For Loss 1 at Los Angeles Rams, Nov 01, 2015

1 at Pittsburgh Steelers, Sep 20, 2015

Interceptions

Special Team Tackles

1 vs. Seattle Seahawks, Oct 22, 2015 1 vs. Baltimore Ravens, Oct 18, 2015 1 at Arizona Cardinals, Sep 27, 2015

6 vs. Tampa Bay Buccaneers, Nov 20, 2016 Interception Return Yards 45 vs. Baltimore Ravens, Oct 18, 2015

1 vs. Jacksonville Jaguars, Nov 06, 2016 1 vs. Los Angeles Rams, Jan 03, 2016

1 vs. Cincinnati Bengals, Dec 20, 2015

2014 GAME-BY-GAME REGULAR SEASON STATISTICS (49ERS)

				TACKL						PTION		O. Fl			51			SC		
	OPPONENT	TK S	\ SK	YDS 1	rfl YI	DS QI	вн і	NO Y	DS L	G TD	PD	FF FR	YDS	TK S	5 A	FF FF	S	Α		SCORE
09/07	at Cowboys						RE	SERV	E/INJL	IRED									W	28-17
09/14	BEARS						RE	SERV	E/INJL	IRED									L	20-28
09/21	at Cardinals						RE	SERV	E/INJL	IRED									L	14-23
09/28	EAGLES						RE	SERV	E/INJU	IRED									W	26-21
10/05	CHIEFS						RE	SERV	E/INJU	IRED									W	22-17
10/13	at Rams						RE	SERV	E/INJL	IRED									W	31-17
10/19	at Broncos						RE	SERV	E/INJL	IRED									L	17-42
11/02	RAMS						RE	SERV	E/INJL	IRED									L	10-13
11/09	at Saints						RE	SERV	E/INJU	IRED									W	27-24+
11/16	at Giants						RE	SERV	E/INJL	IRED									W	16-10
11/23	REDSKINS						RE	SERV	E/INJL	IRED									W	17-13
11/27	SEAHAWKS						RE	SERV	E/INJL	IRED									L	3-19
12/07	at Raiders						RE	SERV	E/INJL	IRED									L	13-24
12/14	at Seahawks						RE	SERV	E/INJL	IRED									L	7-17
12/20	CHARGERS						RE	SERV	E/INJL	IRED									L	35-38+
12/28	CARDINALS						RE	SERV	E/INJL	IRED									W	20-17
2014	TOTALS	000	0.0	0.0	0	0	0	0	0 (0	0	0 0	0	0 (0 0	0 (0	0		8-8

2015 GAME-BY-GAME REGULAR SEASON STATISTICS (49ERS)

					T	ACKL	ES			IN	TERC	EPT	101	ıs	0	. FU	MВ			S1	Γ		MIS	SC		
OPPONENT		ΤK	S	Α	SK	YDS	TFL	YDS	QBH	NO	YDS	LG	TD	PD	FF	FR	YDS	ΤK	S	A	FF	FR	S	A		SCORE
09/14 VIKINGS	S	4	3	1	0.0	0.0	0	0	0	0	0	0	0	0	0	0	0	0	0	0	0	0	0	0	W	20-3
09/20 at Steelers	S	6	5	1	0.0	0.0	1	1	0	0	0	0	0	0	0	0	0	0	0	0	0	0	0	0	L	18-43
09/27 at Cardinals	S	7	6	1	0.0	0.0	0	0	0	1	0	0	0	1	0	0	0	0	0	0	0	0	0	0	L	7-47
10/04 PACKERS	S	5	5	0	0.0	0.0	0	0	0	0	0	0	0	0	0	0	0	0	0	0	0	0	0	0	L	3-17
10/11 at Giants	S	4	3	1	0.0	0.0	0	0	0	0	0	0	0	1	0	0	0	0	0	0	0	0	0	0	L	27-30
10/18 RAVENS	S	2	2	0	0.0	0.0	0	0	0	1	45	45	0	2	0	0	0	0	0	0	0	0	0	0	W	25-20
10/22 SEAHAWKS	S	1	1	0	0.0	0.0	0	0	0	1	0	0	0	1	0	0	0	0	0	0	0	0	0	0	L	3-20
11/01 at Rams	S	3	2	1	0.0	0.0	1	5	0	0	0	0	0	0	0	0	0	0	0	0	0	0	0	0	L	6-27
11/08 FALCONS										IN	ACTIV	Έ													W	17-16
11/22 at Seahawks	S	4	3	1	0.0	0.0	0	0	0	0	0	0	0	0	0	0	0	0	0	0	0	0	0	0	L	13-29
11/29 CARDINALS	S	8	7	1	0.0	0.0	0	0	0	0	0	0	0	1	0	0	0	0	0	0	0	0	0	0	L	13-19
12/06 at Bears	S	5	5	0	0.0	0.0	0	0	0	0	0	0	0	1	0	0	0	0	0	0	0	0	0	0	W	26-20+
12/13 at Browns	S	11	8	3	0.0	0.0	0	0	0	0	0	0	0	1	0	0	0	0	0	0	0	0	0	0	L	10-24
12/20 BENGALS	S	2	2	0	0.0	0.0	0	0	0	0	0	0	0	0	0	0	0	1	1	0	0	0	0	0	L	14-24
12/27 at Lions	Р	1	1	0	0.0	0.0	0	0	0	0	0	0	0	0	0	0	0	0	0	0	0	0	0	0	L	17-32
01/03 RAMS	Р	0	0	0	0.0	0.0	0	0	0	0	0	0	0	0	0	0	0	1	1	0	0	0	0	0	W	19-16+
2015 TOTALS	15-13	63	53	10	0.0	0.0	2	6	0	3	45	45	0	8	0	0	0	2	2	0	0	0	0	0		5-11

^{+ -} Overtime

					T.	ACKL	.ES		INTERCEPTIONS					Ο.	FUN	1B		S	Т		MIS	SC			
OPPONENT		TK	S	A	SK	YDS	TFL	YDS	QBH	NO	YDS	LG	TD	PD	FF	FR Y	/DS	TK :	S A	FF	FR	S	Α		SCORE
09/11 CHARGERS										INA	4CTIV	Æ				'								W	33-27+
09/18 at Texans										INA	4CTIV	Æ												L	12-19
09/25 JETS										INA	ACTIV	Æ												W	24-3
10/02 at Steelers	Р	0	0	0	0.0	0.0	0	0	0	0	0	0	0	0	0	0	0	0	0 0	0	0	0	0	L	14-43
10/16 at Raiders										IN	4CTIV	/Ε												W	26-10
10/23 SAINTS	Р	0	0	0	0.0	0.0	0	0	0	0	0	0	0	0	0	0	0	0	0 0	0	0	0	0	W	27-21
10/30 at Colts	Р	0	0	0	0.0	0.0	0	0	0	0	0	0	0	0	0	0	0	0	0 0	0	0	0	0	W	30-14
11/06 JAGUARS	Р	0	0	0	0.0	0.0	0	0	0	0	0	0	0	0	0	0	0	1	0 1	0	0	0	0	W	19-14
11/13 at Panthers	Р	4	4	0	0.0	0.0	0	0	0	0	0	0	0	0	0	0	0	0	0 0	0	0	0	0	W	20-17
11/20 BUCCANEERS	S	6	6	0	0.0	0.0	0	0	0	0	0	0	0	1	0	0	0	0	0 0	0	0	0	0	L	17-19
11/27 at Broncos	Р	4	4	0	0.0	0.0	0	0	0	0	0	0	0	2	0	0	0	0	0 0	0	0	0	0	W	30-27+
12/04 at Falcons										IN	4CTIV	Æ												W	29-28
12/08 RAIDERS										INA	4CTIV	Æ												W	21-13
12/18 TITANS										INA	ACTIV	Æ												L	17-19
12/25 BRONCOS	Р	1	1	0	0.0	0.0	0	0	0	0	0	0	0	0	0	0	0	0	0 0	0	0	0	0	W	33-10
01/01 at Chargers	Р	1	1	0	0.0	0.0	0	0	0	0	0	0	0	0	0	0	0	0	0 0	0	0	0	0	W	37-27
2016 TOTALS	9-1	16	16	0	0.0	0.0	0	0	0	0	0	0	0	3	0	0	0	1	0 1	0	0	0	0		12-4

+ - Overtime

	TACKLES		O. FUMB		MISC
OPPONENT	TK S A SK YDS TFL YDS QBH	NO YDS LG TD PD	FF FR YDS	TK S A FF FR	S A SCORE
01/15 STEELERS	DID N	IOT PLAY (NON-INJURY)			L 16-18
2016 TOTALS	0 0 0 0.0 0.0 0 0	0 0 0 0	0 0 0	00000	0 0 0-1



ALLEN BAILEY DEFENSIVE LINEMAN



6-3 • 288 • Born: 03/25/89

Sapelo Island, Ga. • NFL Exp: Seventh Season (7th with Chiefs)

GP/GS (Playoffs) 72/35 (3/2)

D3b-11 • Miami

- Seventh-year player enters his seventh season with the Chiefs in 2017.
- Has played in 72 games (35 starts) recording 131 tackles (94 solo), 11.5 sacks (-71.0 yards), three fumble recoveries, six passes defended and two forced fumbles.
- Has also played in three postseason games, seeing action on defense and special teams, recording four tackles (three solo), 2.0 sacks in a single game against Houston, two forced fumbles and one pass defended.
- Joined Kansas City as the second of two third-round

picks in the 2011 NFL Draft.

• Made his initial NFL start at right defensive end vs. Baltimore (10/7/12), filling in for an injured DE Glenn Dorsey.

Transactions:

Signed with Kansas City (7/28/11) ... Originally entered the NFL as the second of two third-round picks (86th overall) in the 2011 NFL Draft.

COLLEGE

Played in 50 games with 27 starts for Miami (19 at left defensive end, five at left defensive tackle and three at right defensive end) ... Recorded 103 tackles (55 solo) with 19.0 sacks (-146.0 yards) and 31.0 tackles for loss (-183.0 yards) ... Also had two forced fumbles, three passes defensed and 18 quarterback pressures ... Two-time All-Atlantic Coast Conference selection ... An All-ACC second-team selection after leading Miami with 7.0 sacks (-34.0 yards) and forced three quarterback pressures as a senior ... Elected defensive captain for the Hurricanes ... Earned the team's Strength Training Athlete of the Year award his final two seasons ... Recorded a career-high 3.5 sacks vs. North Carolina to earn ACC Defensive Lineman of the Week honors ... Produced five tackles, tying a career-high with four solo stops vs. Pittsburgh ... A first-team All-ACC selection at defensive tackle after recording 34 tackles (19 solo) and leading the team with 7.0 sacks (-66.0 yards) and 11.0 tackles for loss (-77.0 yards) with two forced fumbles as a junior ... Recorded 24 tackles (15 solo) and led Miami with 5.0 sacks (-46.0 yards) as a sophomore ... Saw majority of playing time on special teams as a true freshman.

- Played linebacker and fullback at McIntosh County Academy in Darien, Ga.
- Grew up in the historic Hog Hammock community on Sapelo Island, Ga., a state-protected village off of the Georgia coast that can only be reached by airplane or boat, with a ferry covering the seven-mile, 20-minute trip. The island covers 434 acres and has a population of 70 citizens. Bailey rode the ferry daily to the mainland on his way to school.
- Was honored with "Allen Bailey Day" in Hog Hammock on April 7, 2012 on Sapelo Island.
- Ranked in the Tampa Tribune "Best of the South" and the Atlanta Journal-Constitution "Super Southern 100.
- Member of Allen Wallace's PrepStar 100 team.
- Majored in communications.

		,	4L	LEI	V E	3 <i>A</i>	ILE	Ύ-	NFL	. RE	GU	LA	R S	ΕΑ	اكر	DN	2	TΑ	TIS	TIC	<u></u>	<u> </u>				
							TA	CKL	ES			IN	TERC	EPT	ΠΟΝ	IS	Ο.	FU	МВ			S1	Г		MI	sc
	TEAM	GP	GS	TK	S	Α	TFL	YDS	SK	YDS	QBH	NO	YDS	LG	TD	PD	FF	FR	YDS	ΤK	S	Α	FF	FR	S	Α
2011	Chiefs	16	0	10	8	2	4	0	1.0	9.0	3	0	0	0	0	2	0	1	0	0	0	0	0	0	0	0
2012	Chiefs	10	1	5	3	2	0	0	0.0	0.0	0	0	0	0	0	0	0	1	1	0	0	0	0	0	0	0
2013	Chiefs	15	3	30	25	5	1	8	1.0	8.0	2	0	0	0	0	2	0	0	0	0	0	0	0	0	0	0
2014	Chiefs	14	14	41	27	14	10	38	5.0	32.0	8	0	0	0	0	2	0	0	0	0	0	0	0	0	0	0
2015	Chiefs	12	12	38	26	12	7	21	4.5	22.0	8	0	0	0	0	0	2	1	0	0	0	0	0	0	0	0
2016	Chiefs	5	5	7	5	2	1	2	0.0	0.0	0	0	0	0	0	0	0	0	0	0	0	0	0	0	0	0
NFL TOT/	ALS	72	35	131	94	37	23	69	11.5	71.0	21	0	0	0	0	6	2	3	1	0	0	0	0	0	0	0

				/	41	LL	ΕN	BA	ILE	Y	NFL	PL	AY	OF	F	STA	47	157	כאר	-						
							Т	ACKL	.ES			IN	TERC	EPT	ION	IS	0	FU	МВ			ST	•		MIS	5C
	TEAM	GP	GS	TK	S	A	TFL	YDS	SK	YDS	QBH	NO	YDS	LG	TD	PD	FF	FR	YDS	ΤK	S	A	FF	FR	S	Α
2013	Chiefs	1	0	0	0	0	0	0	0.0	0.0	0	0	0	0	0	1	0	0	0	0	0	0	0	0	0	0
2015	Chiefs	2	2	4	3	1	0	0	2.0	17.0	0	0	0	0	0	0	2	0	0	0	0	0	0	0	0	0
2016	Chiefs	0	0	0	0	0	0	0	0.0	0.0	0	0	0	0	0	0	0	0	0	0	0	0	0	0	0	0
NFL TOTA	\LS	3	2	4	3	1	0	0	2.0	17.0	0	0	0	0	0	1	2	0	0	0	0	0	0	0	0	0

SINGLE-GAME HIGHS

Tackles For Loss

Defensive Tackles 9 at San Diego Chargers, Dec 29, 2013

8 at Minnesota Vikings, Oct 18, 2015 8 at Buffalo Bills, Nov 09, 2014

7 vs. Chicago Bears, Oct 11, 2015 6 at Denver Broncos, Nov 17, 2013 2 at Houston Texans, Sep 13, 2015

1.5 vs. Chicago Bears, Oct 11, 20151.5 vs. Los Angeles Rams, Oct 26, 20141.5 at San Francisco 49ers, Oct 05, 20141 at Minnesota Vikings, Oct 18, 2015

...4 more at 1.

Pass Defenses 1 at Pittsburgh Steelers, Dec 21, 2014

1 at Miami Dolphins, Sep 21, 2014 1 vs. San Diego Chargers, Nov 24, 2013

...3 more at 1.

Forced Fumbles 1 at Minnesota Vikings, Oct 18, 2015

1 vs. Chicago Bears, Oct 11, 2015 Fumble Recoveries 1 at Houston Texans, Sep 13, 2015

1 at Pittsburgh Steelers, Nov 12, 2012

1 at New England Patriots, Nov 21, 2012

3 at Minnesota Vikings, Oct 18, 2015 3 at Buffalo Bills, Nov 09, 2014 2 at Houston Texans, Sep 13, 2015 1 vs. San Diego Chargers, Sep 11, 2016

1 vs. Oakland Raiders, Jan 03, 2016

...13 more at 1.

SINGLE-GAME HIGHS - POST SEASON

Defensive Tackles 4 at Houston Texans, Jan 09, 2016 Pass Defenses 1 at Indianapolis Colts, Jan 04, 2014
Sacks 2 at Houston Texans, Jan 09, 2016 Forced Fumbles 2 at Houston Texans, Jan 09, 2016

2011 GAME-BY-GAME REGULAR SEASON STATISTICS (CHIEFS)

						•	TACK	LES			IN	TERC	EPT	ION	IS	0.	FU	МВ			ST	Γ		MI	sc		
	OPPONENT		ΤK	S	A	SK	YDS	TFL	YDS	QBH	NO	YDS	LG	TD	PD	FF	FR	YDS	ΤK	S	Α	FF	FR	S	A		SCORE
09/11	BILLS	Р	0	0	0	0.0	0.0	0	0	0	0	0	0	0	0	0	0	0	0	0	0	0	0	0	0	L	7-41
09/18	at Lions	Ρ	0	0	0	0.0	0.0	0	0	0	0	0	0	0	0	0	0	0	0	0	0	0	0	0	0	L	3-48
09/25	at Chargers	Ρ	1	1	0	0.0	0.0	1	0	0	0	0	0	0	1	0	0	0	0	0	0	0	0	0	0	L	17-20
10/02	VIKINGS	Ρ	0	0	0	0.0	0.0	0	0	0	0	0	0	0	0	0	0	0	0	0	0	0	0	0	0	W	22-17
10/09	at Colts	Р	2	0	2	0.0	0.0	0	0	0	0	0	0	0	0	0	0	0	0	0	0	0	0	0	0	W	28-24
10/23	at Raiders	Ρ	0	0	0	0.0	0.0	0	0	0	0	0	0	0	0	0	0	0	0	0	0	0	0	0	0	W	28-0
10/31	CHARGERS	Р	1	1	0	0.0	0.0	0	0	0	0	0	0	0	0	0	0	0	0	0	0	0	0	0	0	W	23-20+
11/06	DOLPHINS	Р	0	0	0	0.0	0.0	0	0	0	0	0	0	0	1	0	0	0	0	0	0	0	0	0	0	L	3-31
11/13	BRONCOS	Ρ	0	0	0	0.0	0.0	0	0	0	0	0	0	0	0	0	0	0	0	0	0	0	0	0	0	L	10-17
11/21	at Patriots	Ρ	1	1	0	0.0	0.0	0	0	0	0	0	0	0	0	0	1	0	0	0	0	0	0	0	0	L	3-34
11/27	STEELERS	Ρ	1	1	0	0.0	0.0	1	0	1	0	0	0	0	0	0	0	0	0	0	0	0	0	0	0	L	9-13
12/04	at Bears	Р	0	0	0	0.0	0.0	0	0	0	0	0	0	0	0	0	0	0	0	0	0	0	0	0	0	W	10-3
12/11	at Jets	Р	0	0	0	0.0	0.0	0	0	0	0	0	0	0	0	0	0	0	0	0	0	0	0	0	0	L	10-37
12/18	PACKERS	Ρ	1	1	0	1.0	9.0	1	0	1	0	0	0	0	0	0	0	0	0	0	0	0	0	0	0	W	19-14
12/24	RAIDERS	Ρ	1	1	0	0.0	0.0	0	0	1	0	0	0	0	0	0	0	0	0	0	0	0	0	0	0	L	13-16+
01/01	at Broncos	Ρ	2	2	0	0.0	0.0	1	0	0	0	0	0	0	0	0	0	0	0	0	0	0	0	0	0	W	7-3
2011	TOTALS		10	8	2	1.0	9.0	4	0	3	0	0	0	0	2	0	1	0	0	0	0	0	0	0	0		7-9

+ - Overtime

Sacks

					T	ACK	LES			IN.	TERC	EPT	ION	IS	0.	FUI	ИΒ			ST	•		MIS	SC		
OPPONENT		TK	S	A S	SK \	/DS	TFL	YDS	QBH	NO	YDS	LG	TD	PD	FF	FR	YDS	ΤK	S	ΑI	FF	FR	S	Α		SCORE
09/09 FALCONS										IN	NACTI	/E									·				L	24-40
09/16 at Bills										IN	NACTI	/E													L	17-35
09/23 at Saints	Р	0	0	0 0	0.0	0.0	0	0	0	0	0	0	0	0	0	0	0	0	0	0	0	0	0	0	W	27-24+
09/30 CHARGERS	Р	0	0	0 0	0.0	0.0	0	0	0	0	0	0	0	0	0	0	0	0	0	0	0	0	0	0	L	20-37
10/07 RAVENS	S	2	2	0 0	0.0	0.0	0	0	0	0	0	0	0	0	0	0	0	0	0	0	0	0	0	0	L	6-9
10/14 at Buccaneers	Р	0	0	0 0	0.0	0.0	0	0	0	0	0	0	0	0	0	0	0	0	0	0	0	0	0	0	L	10-38
10/28 RAIDERS	Р	1	0	1 0	0.0	0.0	0	0	0	0	0	0	0	0	0	0	0	0	0	0	0	0	0	0	L	16-26
11/01 at Chargers	Р	1	0	1 0	0.0	0.0	0	0	0	0	0	0	0	0	0	0	0	0	0	0	0	0	0	0	L	13-31
11/12 at Steelers	Р	1	1	0 0	0.0	0.0	0	0	0	0	0	0	0	0	0	1	1	0	0	0	0	0	0	0	L	13-16+
11/18 BENGALS	Р	0	0	0 0	0.0	0.0	0	0	0	0	0	0	0	0	0	0	0	0	0	0	0	0	0	0	L	6-28
11/25 BRONCOS	Р	0	0	0 0	0.0	0.0	0	0	0	0	0	0	0	0	0	0	0	0	0	0	0	0	0	0	L	9-17
12/02 PANTHERS	Р	0	0	0 0	0.0	0.0	0	0	0	0	0	0	0	0	0	0	0	0	0	0	0	0	0	0	W	27-21
12/09 at Browns									R	ESEF	RVE/IN	IJUR	ED												L	7-30
12/16 at Raiders									R	ESEF	RVE/IN	IJUR	ED												L	0-15
12/23 COLTS									R	ESEF	RVE/IN	IJUR	ED												L	13-20
12/30 at Broncos									R	ESEF	RVE/IN	IJUR	ED												L	3-38
2012 TOTALS	10-1	5	3	2 0	.0	0.0	0	0	0	0	0	0	0	0	0	1	1	0	0	0	0	0	0	0		2-14

+ - Overtime

2013 GAME-BY-GAME REGULAR SEASON STATISTICS (CHIEFS)

	_0.5	_,				_								•						٠,			-	-,		
						Т	ACKI	.ES			IN.	TERC	EPT	101	IS	0	. FU	MB		S	Т		MI:	sc		
	OPPONENT		ΤK	S	A	SK	YDS	TFL	YDS	QBH	NO	YDS	LG	TD	PD	FF	FR	YDS	TK S	5 A	FF	FR	S	A		SCORE
09/08	at Jaguars										IN	ACTI\	Æ												W	28-2
09/15	COWBOYS	Р	0	0	0	0.0	0.0	0	0	0	0	0	0	0	0	0	0	0	0 (0 0	0	0	0	0	W	17-16
09/19	at Eagles	Р	0	0	0	0.0	0.0	0	0	0	0	0	0	0	0	0	0	0	0 (0 0	0	0	0	0	W	26-16
09/29	GIANTS	Р	3	3	0	1.0	8.0	1	8	1	0	0	0	0	0	0	0	0	0 (0 0	0	0	0	0	W	31-7
10/06	at Titans	Р	1	1	0	0.0	0.0	0	0	0	0	0	0	0	0	0	0	0	0 (0 0	0	0	0	0	W	26-17
10/13	RAIDERS	Р	1	1	0	0.0	0.0	0	0	0	0	0	0	0	1	0	0	0	0 (0 0	0	0	0	0	W	24-7
10/20	TEXANS	Р	0	0	0	0.0	0.0	0	0	0	0	0	0	0	0	0	0	0	0 (0 0	0	0	0	0	W	17-16
10/27	BROWNS	Р	0	0	0	0.0	0.0	0	0	0	0	0	0	0	0	0	0	0	0 (0 0	0	0	0	0	W	23-17
11/03	at Bills	Р	0	0	0	0.0	0.0	0	0	0	0	0	0	0	0	0	0	0	0 (0 0	0	0	0	0	W	23-13
11/17	at Broncos	Р	6	5	1	0.0	0.0	0	0	0	0	0	0	0	0	0	0	0	0 (0 0	0	0	0	0	L	17-27
11/24	CHARGERS	S	1	1	0	0.0	0.0	0	0	0	0	0	0	0	1	0	0	0	0 (0 0	0	0	0	0	L	38-41
12/01	BRONCOS	S	2	1	1	0.0	0.0	0	0	1	0	0	0	0	0	0	0	0	0 (0 0	0	0	0	0	L	28-35
12/08	at Redskins	Р	1	1	0	0.0	0.0	0	0	0	0	0	0	0	0	0	0	0	0 (0 0	0	0	0	0	W	45-10
12/15	at Raiders	Р	2	2	0	0.0	0.0	0	0	0	0	0	0	0	0	0	0	0	0 (0 0	0	0	0	0	W	56-31
12/22	COLTS	Р	4	3	1	0.0	0.0	0	0	0	0	0	0	0	0	0	0	0	0 (0 0	0	0	0	0	L	7-23
12/29	at Chargers	S	9	7	2	0.0	0.0	0	0	0	0	0	0	0	0	0	0	0	0 (0 0	0	0	0	0	L	24-27+
2013	TOTALS	15-3	30	25	5	1.0	8.0	1	8	2	0	0	0	0	2	0	0	0	0 (0	0	0	0	0		11-5
. 0.4																										

+ - Overtime

2014 GAME-BY-GAME REGULAR SEASON STATISTICS (CHIEFS)

					T	ACKL	ES			IN'	TERC	EP1	TION	IS	0	. FU	ІМВ			Sī	Γ		MI	sc		
OPPONENT		ΤK	S	Α	SK	YDS	TFL	YDS	QBH	NO	YDS	LG	TD	PD	FF	FR	YDS	ΤK	S	Α	FF	FR	S	Α		SCORE
09/07 TITANS	S	2	2	0	1.0	10.0	1	10	2	0	0	0	0	0	0	0	0	0	0	0	0	0	0	0	L	10-26
09/14 at Broncos	S	0	0	0	0.0	0.0	0	0	0	0	0	0	0	0	0	0	0	0	0	0	0	0	0	0	L	17-24
09/21 at Dolphins	S	3	1	2	0.0	0.0	1	3	0	0	0	0	0	1	0	0	0	0	0	0	0	0	0	0	W	34-15
09/29 PATRIOTS	S	0	0	0	0.0	0.0	0	0	0	0	0	0	0	0	0	0	0	0	0	0	0	0	0	0	W	41-14
10/05 at 49ers	S	4	3	1	1.5	9.0	1	5	2	0	0	0	0	0	0	0	0	0	0	0	0	0	0	0	L	17-22
10/19 at Chargers	S	2	1	1	0.0	0.0	0	0	0	0	0	0	0	0	0	0	0	0	0	0	0	0	0	0	W	23-20
10/26 RAMS	S	4	3	1	1.5	7.0	1	5	3	0	0	0	0	0	0	0	0	0	0	0	0	0	0	0	W	34-7
11/02 JETS	S	4	2	2	0.0	0.0	1	2	0	0	0	0	0	0	0	0	0	0	0	0	0	0	0	0	W	24-10
11/09 at Bills	S	8	6	2	0.0	0.0	3	4	0	0	0	0	0	0	0	0	0	0	0	0	0	0	0	0	W	17-13
11/16 SEAHAWKS	S	2	2	0	0.0	0.0	0	0	0	0	0	0	0	0	0	0	0	0	0	0	0	0	0	0	W	24-20
11/20 at Raiders	S	4	1	3	0.0	0.0	0	0	0	0	0	0	0	0	0	0	0	0	0	0	0	0	0	0	L	20-24
11/30 BRONCOS	S	4	2	2	0.0	0.0	1	3	0	0	0	0	0	0	0	0	0	0	0	0	0	0	0	0	L	16-29
12/07 at Cardinals										INA	ACTIV	E													L	14-17
12/14 RAIDERS										INA	ACTIV	E													W	31-13
12/21 at Steelers	S	1	1	0	0.0	0.0	0	0	0	0	0	0	0	1	0	0	0	0	0	0	0	0	0	0	L	12-20
12/28 CHARGERS	S	3	3	0	1.0	6.0	1	6	1	0	0	0	0	0	0	0	0	0	0	0	0	0	0	0	W	19-7
2014 TOTALS	14-14	41	27	14	5.0	32.0	10	38	8	0	0	0	0	2	0	0	0	0	0	0	0	0	0	0		9-7

					T	ACKL	ES			IN.	TERC	EPT	ION	IS	Ο.	. FU	MB			ST	Γ		MI:	sc		
OPPONENT		ΤK	S	Α	SK	YDS	TFL	YDS	QBH	NO	YDS	LG	TD	PD	FF	FR	YDS	ΤK	S	Α	FF	FR	S	A		SCORE
09/13 at Texans	S	4	3	1	2.0	10.0	2	10	2	0	0	0	0	0	0	1	0	0	0	0	0	0	0	0	W	27-20
09/17 BRONCOS	S	2	2	0	0.0	0.0	0	0	0	0	0	0	0	0	0	0	0	0	0	0	0	0	0	0	L	24-31
09/28 at Packers	S	1	0	1	0.0	0.0	0	0	1	0	0	0	0	0	0	0	0	0	0	0	0	0	0	0	L	28-38
10/04 at Bengals	S	3	2	1	0.0	0.0	0	0	0	0	0	0	0	0	0	0	0	0	0	0	0	0	0	0	L	21-36
10/11 BEARS	S	7	5	2	1.5	7.0	1	3	2	0	0	0	0	0	1	0	0	0	0	0	0	0	0	0	L	17-18
10/18 at Vikings	S	8	5	3	1.0	5.0	3	7	2	0	0	0	0	0	1	0	0	0	0	0	0	0	0	0	L	10-16
10/25 STEELERS	S	5	3	2	0.0	0.0	0	0	0	0	0	0	0	0	0	0	0	0	0	0	0	0	0	0	W	23-13
11/01 LIONS	S	1	1	0	0.0	0.0	0	0	0	0	0	0	0	0	0	0	0	0	0	0	0	0	0	0	W	45-10
11/15 at Broncos										INA	CTIV	E													W	29-13
11/22 at Chargers										INA	ACTIV	E													W	33-3
11/29 BILLS										INA	ACTIV	E													W	30-22
12/06 at Raiders										INA	ACTIV	E													W	34-20
12/13 CHARGERS	S	1	1	0	0.0	0.0	0	0	0	0	0	0	0	0	0	0	0	0	0	0	0	0	0	0	W	10-3
12/20 at Ravens	S	1	0	1	0.0	0.0	0	0	1	0	0	0	0	0	0	0	0	0	0	0	0	0	0	0	W	34-14
12/27 BROWNS	S	3	2	1	0.0	0.0	0	0	0	0	0	0	0	0	0	0	0	0	0	0	0	0	0	0	W	17-13
01/03 RAIDERS	S	2	2	0	0.0	0.0	1	1	0	0	0	0	0	0	0	0	0	0	0	0	0	0	0	0	W	23-17
2015 TOTALS	12-12	38	26	12	4.5	22.0	7	21	8	0	0	0	0	0	2	1	0	0	0	0	0	0	0	0		11-5

2016 GAME-BY-GAME REGULAR SEASON STATISTICS (CHIEFS)

					•	TACK	LES			IN	TERC	EPT	ION	ıs	Ο.	FU	MB		S	Т		MI	sc		
OPPONENT		TK	S	A	SK	YDS	TFL	YDS	QBH	NO	YDS	LG	TD	PD	FF	FR	YDS	TK :	5 A	FF	FR	S	A		SCORE
09/11 CHARGERS	S	2	2	0	0.0	0.0	1	2	0	0	0	0	0	0	0	0	0	0	0 0	0	0	0	0	W	33-27+
09/18 at Texans	S	1	0	1	0.0	0.0	0	0	0	0	0	0	0	0	0	0	0	0	0 0	0	0	0	0	L	12-19
09/25 JETS	S	1	1	0	0.0	0.0	0	0	0	0	0	0	0	0	0	0	0	0	0 0	0	0	0	0	W	24-3
10/02 at Steelers	S	2	1	1	0.0	0.0	0	0	0	0	0	0	0	0	0	0	0	0	0 0	0	0	0	0	L	14-43
10/16 at Raiders	S	1	1	0	0.0	0.0	0	0	0	0	0	0	0	0	0	0	0	0	0 0	0	0	0	0	W	26-10
10/23 SAINTS									R	ESE	RVE/II	JUR	ED											W	27-21
10/30 at Colts									R	ESE	RVE/I	NJUR	ED											W	30-14
11/06 JAGUARS									R	ESE	RVE/I	NJUR	ED											W	19-14
11/13 at Panthers									R	ESE	RVE/I	NJUR	ED											W	20-17
11/20 BUCCANEERS									R	ESE	RVE/I	NJUR	ED											L	17-19
11/27 at Broncos									R	ESE	RVE/I	NJUR	ED											W	30-27+
12/04 at Falcons									R	ESE	RVE/I	NJUR	ED											W	29-28
12/08 RAIDERS									R	ESE	RVE/I	NJUR	ED											W	21-13
12/18 TITANS									R	ESE	RVE/I	NJUR	ED											L	17-19
12/25 BRONCOS									R	ESE	RVE/I	NJUR	ED											W	33-10
01/01 at Chargers									R	ESE	RVE/I	NJUR	ED											W	37-27
2016 TOTALS	5-5	7	5	2	0.0	0.0	1	2	0	0	0	0	0	0	0	0	0	0	0 0	0	0	0	0		12-4
+ - Overtime																									

2013 GAME-BY-GAME PLAYOFF STATISTICS (CHIEFS)

							TACK	LES			IN	ITERC	EPT	ION	S	О	. FU	МВ			S	Г		МΙ	SC	
	OPPONE	NT	ΤK	S	A	SK	YDS	TFL	YDS	QBH	NO	YDS	LG	TD	PD	FF	FR	YDS	ΤK	S	A	FF	FR	S	A	SCORE
01/04	at Colts	Р	0	0	0	0.0	0.0	0	0	0	0	0	0	0	1	0	0	0	0	0	0	0	0	0	0	L 44-45
2013	TOTALS		0	0	0	0.0	0.0	0	0	0	0	0	0	0	1	0	0	0	0	0	0	0	0	0	0	0-1

2015 GAME-BY-GAME PLAYOFF STATISTICS (CHIEFS)

						TACK	LES			IN	TERC	EPT	ION	IS	0.	. FU	МВ			Sī	Γ		MI	sc		
OPPONEN ⁻	Γ	TI	K S	A	SK	YDS	TFL	YDS	QBH	NO	YDS	LG	TD	PD	FF	FR	YDS	ΤK	S	Α	FF	FR	S	A		SCORE
01/09 at Texans	S		4 3	1	2.0	17.0	0	0	0	0	0	0	0	0	2	0	0	0	0	0	0	0	0	0	W	30-0
01/16 at Patriots	S	(0 0	0	0.0	0.0	0	0	0	0	0	0	0	0	0	0	0	0	0	0	0	0	0	0	L	20-27
2015 TOTALS	2-2	-	4 3	1	2.0	17.0	0	0	0	0	0	0	0	0	2	0	0	0	0	0	0	0	0	0		1-1

				TACK	LES			IN	ITERC	EPT	TION	IS	0	. FU	MB		9	ST.		ΜI	sc	
	OPPONENT	TK S A	SK	YDS	TFL	YDS	QBH	NO	YDS	LG	TD	PD	FF	FR	YDS	ΤK	S	A FF	FR	S	Α	SCORE
01/15	STEELERS						ı	RESE	RVE/IN	JUR	ED											L 16-18
2016	TOTALS	0 0 0	0.0	0.0	0	0	0	0	0	0	0	0	0	0	0	0	0 (0 0	0	0	0	0-1



ERIC BERRY SAFETY



6-0 • 212 • Born: 12/29/88

Fairburn, Ga. • NFL Exp: Eighth Season (8th with Chiefs)

GP/GS (Playoffs) 86/84 (5/5)

D1-10 • Tennessee

- Eightth-year safety returns for his eighth season with the Chiefs in 2017.
- Has appeared in 86 games (84 starts) and recorded 429 tackles (361 solo), 5.5 sacks (-37.5), 14 interceptions, 53 passes defended, three forced fumbles and two fumble recoveries.
- Was selected to his fifth Pro Bowl following the 2016 season. His other trips to the NFL's annual all-star game came following his rookie year (2010), after the 2012, 2013 and 2015 seasons.
- Was the club's Walter Payton NFL Man of the Year nominee for 2015 and won Nationwide's inaugural Charity Challenge, awarding the Eric Berry Foundation \$20,000.
 He won the challenge after his unique hashtag, #BerryWPMOYChallenge, was used more than 94,000 times.
- Was named the NFL's Comeback Player of the Year following the 2015 season after being diagnosed with Hodgkin lymphoma during the 2014 season and being declared cancer-free prior to the start training camp the following season.
- He and QB Alex Smith earned the club's Derrick Thomas Award given to the team's MVP, an award voted on by teammates.
- Honored with the PFWA's George Halas Award, honoring an NFL player, coach or staff member who overcomes the most adversity to succeed.
- Was named first-team All-Pro following the 2013 season, the first All-Pro defensive player since for Kansas City since LB Derrick Johnson in 2011 and the Chiefs first All-Pro safety since Deron Cherry following the 1988 season
- Was additionally named first-team All-Pro by the Associated Press, as well as the Pro Football Writers of America again in 2015 and 2016.
- Was voted All-Pro safety by Sporting News following the

2016 regular season.

- Was named to the Pro Football Writers of America (PFWA) All-NFL Team following the 2013 and 2016 seasons, joining RB Jamaal Charles and PR Dexter McCluster in 2013 and Travis Kelce, Marcus Peters and Tyreek Hill in 2016. Was additionally named All-AFC by the PFWA in 2016.
- Was named a team captain for the defense in a vote by teammates for the 2013, 2015 and 2016 postseasons.
- Returned an interception for a touchdown against Atlanta on Dec. 4, 2016, giving him five interception return touchdowns for his career. That mark ranks second tied for second in team history for most interception return touchdowns for a career.
- Was named the AFC Defensive Player of the Week following Week 10 of the 2016 NFL season where he had nine tackles (7 solo), two passes defensed, one tackle for loss and one interception returned for a touchdown in a win over the Carolina Panthers.
- Had a career-high 3.5 sacks (-26.5 yards) in 2013, a number that tied for first among all defensive backs in the league. Has 5.5 career sacks (-37.5 yards) to rank fourth in team history for defensive backs, needing just 1.5 more sacks to tie the franchise record for most QB takedowns by a defensive back.
- Has started in all five postseason contests he's played in
- Led the Chiefs with four interceptions as a rookie in 2010
- \bullet Joined the Chiefs as the fifth overall selection in the 2010 NFL Draft.

Transactions:

Signed with Kansas City (7/30/10) ... Selected with the Chiefs first pick (fifth overall) in the 2010 NFL Draft.

COLLEGE

Started 39 games in three years at Tennessee ... Made 37 starts at strong safety, one at left cornerback and one at nickel back ... Tallied 245 tackles (157 solo), 17.5 tackles for loss (-45.0 yards), 3.0 sacks (-11.0 yards) and 14 INTs for 494 yards with three TDs ... Also had 31 passes defensed, four fumble recoveries, two forced fumbles and three QB pressures ... Rushed seven times for 37 yards and caught one pass for three yards ... Returned six kickoffs for 132 yards and added 14 special teams tackles ... Was a two-time unanimous All-America pick ... Opened all 13 games as a junior in 2009, recording 87 tackles (56 solo), two INTs for seven yards, nine passes defensed, two fumble recoveries, one forced fumble and three QB pressues. Added 14 special teams tackles and four kickoff returns for 100 yards. Earned All-America honors for the second consecutive year. Received the Jim Thorpe Award as the nation's top defensive back ... Started 12 games as a sophomore in 2008, totaling 72 tackles (44 solo), 3.0 sacks, seven INTs for 265 yards with two TDs and 13 passes defensed. Added two kickoff returns for 32 yards, seven carries for 37 yards and one catch for three yards ... Unanimous All-America selection ... Named Jack Tatum Award winner as the best defensive back in college football and was named the SEC Defensive Player of the year ... Opened all 14 games as a true freshman in 2007, tallying 86 tackles (57 solo).

PERSONAL

- Selected jersey number 29 with the Chiefs to honor former University of Tennessee teammate DB Inky Johnson, who suffered a severe shoulder injury in 2006.
- Berry's father, James, was a four-year letterman as a running back at Tennessee ('78-81), serving as team captain as a senior.
- Twin younger brothers, Elliott and Evan, play football at Tennessee.
- Was a Parade All-America selection as a senior at Creekside High School in Fairburn, Ga., where he played QB and DB.
- Named Georgia High School Player of the Year by Gatorade and the Atlanta Journal-Constitution.
- Also ran track and set school records in the long jump (22'-8") and the 200-meter dash (21.76 seconds).
- Interned in a dental office while in high school.

	ERIC BERRY - NFL REGULAR SEASON STATISTICS																									
	TACKLES INTERCEPTIONS O. FUMB ST MIS															sc										
	TEAM GP GS TK S A TFL YDS SK YDS QBH NO YDS LG TD PD FF FR YDS TK S A FF FR S															Α										
2010	010 Chiefs 16 16 94 73 21 5 0 2.0 11.0 6 4 102 54t 1 11 1 0 0 5 5 0 0 0 0 0															0										
2011	010 Chiefs 16 16 94 73 21 5 0 2.0 11.0 6 4 102 54t 1 11 1 0 0 5 5 0 0 0 0 0 0 0 1 Chiefs 1 1 0 0 0 0 0 0 0 0 0 0 0 0 0 0 0 0 0															0										
2012	Chiefs	16	16	86	73	13	10	0	0.0	0.0	0	1	0	0	0	10	0	0	0	0	0	0	0	0	0	0
2013	Chiefs	15	15	74	66	8	11	41	3.5	26.5	7	3	134	49	2	11	1	2	24	0	0	0	0	0	0	0
2014	Chiefs	6	5	37	32	5	0	0	0.0	0.0	1	0	0	0	0	2	0	0	0	0	0	0	0	0	0	0
2015	Chiefs	16	15	61	55	6	0	0	0.0	0.0	0	2	40	25	0	10	0	0	0	0	0	0	0	0	0	0
2016	Chiefs	16	16	77	62	15	2	2	0.0	0.0	0	4	98	42t	2	9	1	0	0	0	0	0	0	0	0	0
NFL TOT/	ALS	86	84	429	361	68	28	43	5.5	37.5	14	14	374	54t	5	53	3	2	24	5	5	0	0	0	0	0

					E	RI	IC E	BER	RY	- N	FL F	PLA	YO	FF	57	A	TIS	TI	CS							
																MI	sc									
	TEAM GP GS TK S A TFL YDS SK YDS QBH NO YDS LG TD PD FF FR YDS TK S A FF FR															FR	S	Α								
2010	Chiefs	1	1	10	9	1	0	0	0.0	0.0	0	0	0	0	0	4	0	0	0	0	0	0	0	0	0	0
2013	Chiefs	1	1	9	7	2	0	0	0.0	0.0	0	0	0	0	0	0	1	0	0	0	0	0	0	0	0	0
2015	Chiefs	2	2	10	8	2	1	2	0.0	0.0	0	1	0	0	0	1	0	0	0	0	0	0	0	0	0	0
2016	Chiefs	1	1	7	4	3	1	1	0.0	0.0	0	1	0	0	0	1	0	0	0	0	0	0	0	0	0	0
NFL TOTA	LS	5	5	36	28	8	2	3	0.0	0.0	0	2	0	0	0	6	1	0	0	0	0	0	0	0	0	0

SINGLE-GAME HIGHS

		_,	
Defensive Tackles	15 vs. Tennessee Titans, Sep 07, 2014 11 vs. Tennessee Titans, Dec 18, 2016 11 at Oakland Raiders, Dec 16, 2012 11 vs. Cincinnati Bengals, Nov 18, 2012 10 vs. Denver Broncos, Dec 05, 2010 1 more at 10.	Tackles For Loss Interceptions	3 vs. San Diego Chargers, Nov 24, 2013 2 vs. Denver Broncos, Dec 01, 2013 2 at Oakland Raiders, Dec 16, 2012 2 at Oakland Raiders, Nov 07, 2010 1 more at 2. 2 at Oakland Raiders, Dec 15, 2013
Sacks	2 at Oakland Raiders, Nov 07, 2010 1 at Washington Redskins, Dec 08, 2013 1 vs. San Diego Chargers, Nov 24, 2013 1 vs. Oakland Raiders, Oct 13, 2013 0.5 at Jacksonville Jaguars, Sep 08, 2013		1 vs. Denver Broncos, Dec 25, 2016 1 at Atlanta Falcons, Dec 04, 2016 1 at Carolina Panthers, Nov 13, 2016 9 more at 1. 96 at Oakland Raiders, Dec 15, 2013
Pass Defenses	4 at Denver Broncos, Nov 15, 2015 3 vs. New York Jets, Sep 25, 2016 3 vs. New York Giants, Sep 29, 2013 3 at Los Angeles Rams, Dec 19, 2010 2 at Carolina Panthers, Nov 13, 2016 11 more at 2.	Special Team Tackles	54 vs. Tennessee Titans, Dec 26, 2010 42 at Carolina Panthers, Nov 13, 2016 38 at Philadelphia Eagles, Sep 19, 2013 37 at Atlanta Falcons, Dec 04, 2016 2 at Los Angeles Rams, Dec 19, 2010 1 vs. Denver Broncos, Dec 05, 2010
Forced Fumbles Fumble Recoveries	1 vs. Tennessee Titans, Dec 18, 2016 1 vs. Indianapolis Colts, Dec 22, 2013 1 vs. Jacksonville Jaguars, Oct 24, 2010 5 1 vs. New York Giants, Sep 29, 2013		1 at Seattle Seahawks, Nov 28, 2010 1 vs. Jacksonville Jaguars, Oct 24, 2010

1 vs. Dallas Cowboys, Sep 15, 2013

SINGLE-GAME HIGHS - POST SEASON

Interceptions

Defensive Tackles 10 vs. Baltimore Ravens, Jan 09, 2011

9 at Indianapolis Colts, Jan 04, 2014

7 vs. Pittsburgh Steelers, Jan 15, 2017 7 at New England Patriots, Jan 16, 2016

3 at Houston Texans, Jan 09, 2016

Pass Defenses 4 vs. Baltimore Ravens, Jan 09, 2011

1 vs. Pittsburgh Steelers, Jan 15, 2017 1 at Houston Texans, Jan 09, 2016

Forced Fumbles 1 at Indianapolis Colts, Jan 04, 2014

Tackles For Loss 1 vs. Pittsburgh Steelers, Jan 15, 2017

1 at New England Patriots, Jan 16, 2016

1 vs. Pittsburgh Steelers, Jan 15, 2017 1 at Houston Texans, Jan 09, 2016

2010 GAME-BY-GAME REGULAR SEASON STATISTICS (CHIEFS)

					T.	ACKL	ES			IN	TERC	EPT	101	IS	0	. FL	JMB			ST			MIS	sc		
OPPONENT		ΤK	S	Α	SK	YDS	TFL	YDS	QBH	NO	YDS	LG	TD	PD	FF	FR	YDS	ΤK	S	ΑI	FF	FR	S	A		SCORE
09/13 CHARGERS	S	6	5	1	0.0	0.0	0	0	0	0	0	0	0	0	0	0	0	0	0	0	0	0	0	0	W	21-14
09/19 at Browns	S	7	7	0	0.0	0.0	2	0	1	0	0	0	0	0	0	0	0	0	0	0	0	0	0	0	W	16-14
09/26 49ERS	S	4	2	2	0.0	0.0	0	0	0	0	0	0	0	0	0	0	0	0	0	0	0	0	0	0	W	31-10
10/10 at Colts	S	5	3	2	0.0	0.0	0	0	0	0	0	0	0	0	0	0	0	0	0	0	0	0	0	0	L	9-19
10/17 at Texans	S	5	3	2	0.0	0.0	0	0	0	0	0	0	0	0	0	0	0	0	0	0	0	0	0	0	L	31-35
10/24 JAGUARS	S	5	4	1	0.0	0.0	0	0	2	1	35	35	0	2	1	0	0	1	1	0	0	0	0	0	W	42-20
10/31 BILLS	S	10	7	3	0.0	0.0	0	0	0	1	13	13	0	1	0	0	0	0	0	0	0	0	0	0	W	13-10+
11/07 at Raiders	S	4	3	1	2.0	11.0	2	0	3	0	0	0	0	0	0	0	0	0	0	0	0	0	0	0	L	20-23+
11/14 at Broncos	S	5	5	0	0.0	0.0	0	0	0	0	0	0	0	0	0	0	0	0	0	0	0	0	0	0	L	29-49
11/21 CARDINALS	S	8	5	3	0.0	0.0	0	0	0	0	0	0	0	0	0	0	0	0	0	0	0	0	0	0	W	31-13
11/28 at Seahawks	S	2	2	0	0.0	0.0	0	0	0	0	0	0	0	0	0	0	0	1	1	0	0	0	0	0	W	42-24
12/05 BRONCOS	S	10	6	4	0.0	0.0	0	0	0	0	0	0	0	2	0	0	0	1	1	0	0	0	0	0	W	10-6
12/12 at Chargers	S	7	7	0	0.0	0.0	0	0	0	1	0	0	0	2	0	0	0	0	0	0	0	0	0	0	L	0-31
12/19 at Rams	S	5	3	2	0.0	0.0	0	0	0	0	0	0	0	3	0	0	0	2	2	0	0	0	0	0	W	27-13
12/26 TITANS	S	4	4	0	0.0	0.0	1	0	0	1	54	54	1	1	0	0	0	0	0	0	0	0	0	0	W	34-14
01/02 RAIDERS	S	7	7	0	0.0	0.0	0	0	0	0	0	0	0	0	0	0	0	0	0	0	0	0	0	0	L	10-31
2010 TOTALS	16-16	94	73	21	2.0	11.0	5	0	6	4	102	54t	1	11	1	0	0	5	5	0	0	0	0	0		10-6
1 Overtime																										

+ - Overtime

2011 GAME-BY-GAME REGULAR SEASON STATISTICS (CHIEFS)

					TACK	I EC			LNI	TEDCE	PTION	ıc		FUM	ID		ST	-		MIS	ć	
OPPONENT		TK	S	\ SK	YDS	TFL	YDS	QBH	NO	YDS	LG TD	PD	FF I	FRY	'DS	TKS	A	FF	FR	S	Α	SCORE
09/11 BILLS	S	0	0 (0.0	0.0	0	0	0	0	0	0 0	0	0	0	0	0 0	0	0	0	0	0 L	7-41
09/18 at Lions								R	ESEF	RVE/IN	URED										L	3-48
09/25 at Chargers								R	ESEF	RVE/IN	URED										L	17-20
10/02 VIKINGS								R	ESEF	RVE/IN	URED										W	22-17
10/09 at Colts								R	ESEF	RVE/IN	URED										W	28-24
10/23 at Raiders								R	ESEF	RVE/IN	URED										W	28-0
10/31 CHARGERS								R	ESEF	RVE/IN	URED										W	23-20+
11/06 DOLPHINS								R	ESEF	RVE/IN	URED										L	3-31
11/13 BRONCOS								R	ESEF	RVE/IN	URED										L	10-17
11/21 at Patriots								R	ESEF	RVE/IN	URED										L	3-34
11/27 STEELERS								R	ESEF	RVE/IN	URED										L	9-13
12/04 at Bears								R	ESEF	RVE/IN	URED										W	10-3
12/11 at Jets								R	ESEF	RVE/IN	URED										L	10-37
12/18 PACKERS								R	ESEF	RVE/IN	URED										W	19-14
12/24 RAIDERS								R	ESEF	RVE/IN	URED										L	13-16+
01/01 at Broncos								R	ESEF	RVE/IN	URED										W	7-3
2011 TOTALS	1-1	0	0 (0.0	0.0	0	0	0	0	0	0 0	0	0	0	0	0 0	0	0	0	0	0	7-9

					T/	ACKL	ES			INT	TERC	EPT	ΠΟΙ	NS	Ο.	. FU	JMB			S1	Г		МΙ	sc		
OPPONENT		TK	S	Α	SK	YDS	TFL	YDS	QBH	NO	YDS	LG	TD	PD	FF	FR	YDS	ΤK	S	Α	FF	FR	S	A		SCORE
09/09 FALCONS	S	2	2	0	0.0	0.0	0	0	0	0	0	0	0	1	0	0	0	0	0	0	0	0	0	0	L	24-40
09/16 at Bills	S	4	3	1	0.0	0.0	0	0	0	0	0	0	0	0	0	0	0	0	0	0	0	0	0	0	L	17-35
09/23 at Saints	S	8	3	5	0.0	0.0	1	0	0	0	0	0	0	0	0	0	0	0	0	0	0	0	0	0	W	27-24+
09/30 CHARGERS	S	6	6	0	0.0	0.0	1	0	0	0	0	0	0	0	0	0	0	0	0	0	0	0	0	0	L	20-37
10/07 RAVENS	S	5	5	0	0.0	0.0	0	0	0	0	0	0	0	0	0	0	0	0	0	0	0	0	0	0	L	6-9
10/14 at Buccaneers	S	4	3	1	0.0	0.0	0	0	0	0	0	0	0	0	0	0	0	0	0	0	0	0	0	0	L	10-38
10/28 RAIDERS	S	3	2	1	0.0	0.0	1	0	0	0	0	0	0	0	0	0	0	0	0	0	0	0	0	0	L	16-26
11/01 at Chargers	S	8	6	2	0.0	0.0	1	0	0	1	0	0	0	1	0	0	0	0	0	0	0	0	0	0	L	13-31
11/12 at Steelers	S	5	5	0	0.0	0.0	1	0	0	0	0	0	0	2	0	0	0	0	0	0	0	0	0	0	L	13-16+
11/18 BENGALS	S	11	11	0	0.0	0.0	0	0	0	0	0	0	0	0	0	0	0	0	0	0	0	0	0	0	L	6-28
11/25 BRONCOS	S	4	3	1	0.0	0.0	1	0	0	0	0	0	0	2	0	0	0	0	0	0	0	0	0	0	L	9-17
12/02 PANTHERS	S	1	1	0	0.0	0.0	0	0	0	0	0	0	0	0	0	0	0	0	0	0	0	0	0	0	W	27-21
12/09 at Browns	S	4	3	1	0.0	0.0	0	0	0	0	0	0	0	1	0	0	0	0	0	0	0	0	0	0	L	7-30
12/16 at Raiders	S	11	11	0	0.0	0.0	2	0	0	0	0	0	0	1	0	0	0	0	0	0	0	0	0	0	L	0-15
12/23 COLTS	S	4	4	0	0.0	0.0	1	0	0	0	0	0	0	2	0	0	0	0	0	0	0	0	0	0	L	13-20
12/30 at Broncos	S	6	5	1	0.0	0.0	1	0	0	0	0	0	0	0	0	0	0	0	0	0	0	0	0	0	L	3-38
2012 TOTALS	16-16	86	73	13	0.0	0.0	10	0	0	1	0	0	0	10	0	0	0	0	0	0	0	0	0	0		2-14

+ - Overtime

2013 GAME-BY-GAME REGULAR SEASON STATISTICS (CHIEFS)

2013	zors di une bi di une med												○ .	• –	• • •	. ,		, – .	٠ ,	<u> </u>	•••	. –	• /		
					Т	ACKL	ES			IN'	TERC	EPT	ION	IS	Ο.	FU	MB		S	Т		MIS	SC		
OPPONENT		ΤK	S	A	SK	YDS	TFL	YDS	QBH	NO	YDS	LG	TD	PD	FF	FR	YDS	ΤK	SA	FF	FR	S	A		SCORE
09/08 at Jaguars	S	7	6	1	0.5	2.5	1	2	1	0	0	0	0	0	0	0	0	0	0 0	0	0	0	0	W	28-2
09/15 COWBOYS	S	2	2	0	0.0	0.0	0	0	0	0	0	0	0	0	0	1	22	0	0 0	0	0	0	0	W	17-16
09/19 at Eagles	S	5	5	0	0.0	0.0	0	0	0	1	38	38	1	2	0	0	0	0	0 0	0	0	0	0	W	26-16
09/29 GIANTS	S	2	2	0	0.0	0.0	0	0	0	0	0	0	0	3	0	1	2	0	0 0	0	0	0	0	W	31-7
10/06 at Titans	S	5	3	2	0.0	0.0	0	0	0	0	0	0	0	1	0	0	0	0	0 0	0	0	0	0	W	26-17
10/13 RAIDERS	S	6	6	0	1.0	11.0	1	11	1	0	0	0	0	0	0	0	0	0	0 0	0	0	0	0	W	24-7
10/20 TEXANS	S	3	3	0	0.0	0.0	0	0	0	0	0	0	0	2	0	0	0	0	0 0	0	0	0	0	W	17-16
10/27 BROWNS	S	4	4	0	0.0	0.0	1	1	0	0	0	0	0	0	0	0	0	0	0 0	0	0	0	0	W	23-17
11/03 at Bills	S	6	3	3	0.0	0.0	0	0	0	0	0	0	0	0	0	0	0	0	0 0	0	0	0	0	W	23-13
11/17 at Broncos	S	6	6	0	0.0	0.0	1	1	0	0	0	0	0	0	0	0	0	0	0 0	0	0	0	0	L	17-27
11/24 CHARGERS	S	8	8	0	1.0	5.0	3	9	3	0	0	0	0	1	0	0	0	0	0 0	0	0	0	0	L	38-41
12/01 BRONCOS	S	5	5	0	0.0	0.0	2	7	1	0	0	0	0	0	0	0	0	0	0 0	0	0	0	0	L	28-35
12/08 at Redskins	S	5	5	0	1.0	8.0	1	8	1	0	0	0	0	0	0	0	0	0	0 0	0	0	0	0	W	45-10
12/15 at Raiders	S	3	1	2	0.0	0.0	0	0	0	2	96	49	1	2	0	0	0	0	0 0	0	0	0	0	W	56-31
12/22 COLTS	S	7	7	0	0.0	0.0	1	2	0	0	0	0	0	0	1	0	0	0	0 0	0	0	0	0	L	7-23
12/29 at Chargers										IN	ACTIV	Æ.												L	24-27+
2013 TOTALS	15-15	74	66	8	3.5	26.5	11	41	7	3	134	49	2	11	1	2	24	0	0	0	0	0	0		11-5

2014 GAME-BY-GAME REGULAR SEASON STATISTICS (CHIEFS)

					Т	ACKL	.ES			IN	TERC	EPT	ION	IS	Ο.	FU	МВ		9	ST		N	4IS	C	
OPPONENT		ΤK	S	A	SK	YDS	TFL	YDS	QBH	NO	YDS	LG	TD	PD	FF	FR	YDS	ΤK	S	A F	FF	R	S	A	SCORE
09/07 TITANS	S	15	14	1	0.0	0.0	0	0	1	0	0	0	0	1	0	0	0	0	0	0	0	0	0	0 L	10-26
09/14 at Broncos	S	0	C	0	0.0	0.0	0	0	0	0	0	0	0	0	0	0	0	0	0	0	0	0	0	0 L	17-24
09/21 at Dolphins										IN	ACTI\	Æ												W	34-15
09/29 PATRIOTS										IN	ACTI\	Æ												W	41-14
10/05 at 49ers										IN	ACTI\	Æ												L	17-22
10/19 at Chargers										IN	ACTI\	Æ												W	23-20
10/26 RAMS										IN	ACTI\	Æ												W	34-7
11/02 JETS	Р	6	5	1	0.0	0.0	0	0	0	0	0	0	0	0	0	0	0	0	0	0	0	0	0	0 W	24-10
11/09 at Bills	S	6	4	1 2	0.0	0.0	0	0	0	0	0	0	0	0	0	0	0	0	0	0	0	0	0	0 W	17-13
11/16 SEAHAWKS	S	5	5	0	0.0	0.0	0	0	0	0	0	0	0	1	0	0	0	0	0	0	0	0	0	0 W	24-20
11/20 at Raiders	S	5	4	1	0.0	0.0	0	0	0	0	0	0	0	0	0	0	0	0	0	0	0	0	0	0 L	20-24
11/30 BRONCOS									PI	RACT	TCE S	QUA	.D											L	16-29
12/07 at Cardinals									PI	RACT	TCE S	QUA	D											L	14-17
12/14 RAIDERS									PI	RACT	TCE S	QUA	D											W	31-13
12/21 at Steelers									PI	RACT	TCE S	QUA	D											L	12-20
12/28 CHARGERS									PI	RACT	TCE S	QUA	D											W	19-7
2014 TOTALS	6-5	37	32	5	0.0	0.0	0	0	1	0	0	0	0	2	0	0	0	0	0	0	0	0	0	O	9-7

					Т	ACKL	.ES			IN	TERC	EPT	ION	IS	Ο.	FU	MB		:	ST	•		MI	SC		
OPPONENT		TK	S	A	SK	YDS	TFL	YDS	QBH	NO	YDS	LG	TD	PD	FF	FR	YDS	TK S	5	A	FF	FR	S	A		SCORE
09/13 at Texans	Р	2	2	0	0.0	0.0	0	0	0	0	0	0	0	1	0	0	0	0	0	0	0	0	0	0	W	27-20
09/17 BRONCOS	S	4	4	0	0.0	0.0	0	0	0	0	0	0	0	0	0	0	0	0	0	0	0	0	0	0	L	24-31
09/28 at Packers	S	5	4	1	0.0	0.0	0	0	0	0	0	0	0	0	0	0	0	0	0	0	0	0	0	0	L	28-38
10/04 at Bengals	S	5	4	1	0.0	0.0	0	0	0	0	0	0	0	0	0	0	0	0	0	0	0	0	0	0	L	21-36
10/11 BEARS	S	3	3	0	0.0	0.0	0	0	0	0	0	0	0	2	0	0	0	0	0	0	0	0	0	0	L	17-18
10/18 at Vikings	S	3	3	0	0.0	0.0	0	0	0	0	0	0	0	0	0	0	0	0	0	0	0	0	0	0	L	10-16
10/25 STEELERS	S	6	3	3	0.0	0.0	0	0	0	1	15	15	0	1	0	0	0	0	0	0	0	0	0	0	W	23-13
11/01 LIONS	S	3	3	0	0.0	0.0	0	0	0	0	0	0	0	0	0	0	0	0	0	0	0	0	0	0	W	45-10
11/15 at Broncos	S	2	2	0	0.0	0.0	0	0	0	1	25	25	0	4	0	0	0	0	0	0	0	0	0	0	W	29-13
11/22 at Chargers	S	8	8	0	0.0	0.0	0	0	0	0	0	0	0	0	0	0	0	0	0	0	0	0	0	0	W	33-3
11/29 BILLS	S	5	5	0	0.0	0.0	0	0	0	0	0	0	0	0	0	0	0	0	0	0	0	0	0	0	W	30-22
12/06 at Raiders	S	3	3	0	0.0	0.0	0	0	0	0	0	0	0	0	0	0	0	0	0	0	0	0	0	0	W	34-20
12/13 CHARGERS	S	5	4	1	0.0	0.0	0	0	0	0	0	0	0	0	0	0	0	0	0	0	0	0	0	0	W	10-3
12/20 at Ravens	S	4	4	0	0.0	0.0	0	0	0	0	0	0	0	0	0	0	0	0	0	0	0	0	0	0	W	34-14
12/27 BROWNS	S	3	3	0	0.0	0.0	0	0	0	0	0	0	0	2	0	0	0	0	0	0	0	0	0	0	W	17-13
01/03 RAIDERS	S	0	0	0	0.0	0.0	0	0	0	0	0	0	0	0	0	0	0	0	0	0	0	0	0	0	W	23-17
2015 TOTALS	16-15	61	55	6	0.0	0.0	0	0	0	2	40	25	0	10	0	0	0	0	0	0	0	0	0	0		11-5

2016 GAME-BY-GAME REGULAR SEASON STATISTICS (CHIEFS)

TACKLES											TERC	EPT	ION	IS	0	. FU	МВ			S1	Γ		MI:	SC		
OPPONENT		TK	S	Α	SK	YDS	TFL	YDS	QBH	NO	YDS	LG	TD	PD	FF	FR	YDS	ΤK	S	A	FF	FR	S	A		SCORE
09/11 CHARGERS	S	6	6	0	0.0	0.0	0	0	0	0	0	0	0	0	0	0	0	0	0	0	0	0	0	0	W	33-27+
09/18 at Texans	S	5	2	3	0.0	0.0	0	0	0	0	0	0	0	0	0	0	0	0	0	0	0	0	0	0	L	12-19
09/25 JETS	S	3	3	0	0.0	0.0	0	0	0	1	0	0	0	3	0	0	0	0	0	0	0	0	0	0	W	24-3
10/02 at Steelers	S	3	3	0	0.0	0.0	0	0	0	0	0	0	0	0	0	0	0	0	0	0	0	0	0	0	L	14-43
10/16 at Raiders	S	2	1	1	0.0	0.0	0	0	0	0	0	0	0	0	0	0	0	0	0	0	0	0	0	0	W	26-10
10/23 SAINTS	S	8	6	2	0.0	0.0	0	0	0	0	0	0	0	1	0	0	0	0	0	0	0	0	0	0	W	27-21
10/30 at Colts	S	3	3	0	0.0	0.0	0	0	0	0	0	0	0	0	0	0	0	0	0	0	0	0	0	0	W	30-14
11/06 JAGUARS	S	6	5	1	0.0	0.0	0	0	0	0	0	0	0	1	0	0	0	0	0	0	0	0	0	0	W	19-14
11/13 at Panthers	S	9	7	2	0.0	0.0	1	1	0	1	42	42	1	2	0	0	0	0	0	0	0	0	0	0	W	20-17
11/20 BUCCANEERS	S	3	2	1	0.0	0.0	0	0	0	0	0	0	0	0	0	0	0	0	0	0	0	0	0	0	L	17-19
11/27 at Broncos	S	9	5	4	0.0	0.0	0	0	0	0	0	0	0	0	0	0	0	0	0	0	0	0	0	0	W	30-27+
12/04 at Falcons	S	2	2	0	0.0	0.0	0	0	0	1	37	37	1	1	0	0	0	0	0	0	0	0	0	0	W	29-28
12/08 RAIDERS	S	3	3	0	0.0	0.0	0	0	0	0	0	0	0	0	0	0	0	0	0	0	0	0	0	0	W	21-13
12/18 TITANS	S	11	10	1	0.0	0.0	1	1	0	0	0	0	0	0	1	0	0	0	0	0	0	0	0	0	L	17-19
12/25 BRONCOS	S	1	1	0	0.0	0.0	0	0	0	1	19	19	0	1	0	0	0	0	0	0	0	0	0	0	W	33-10
01/01 at Chargers	S	3	3	0	0.0	0.0	0	0	0	0	0	0	0	0	0	0	0	0	0	0	0	0	0	0	W	37-27
2016 TOTALS	16-16	77	62	15	0.0	0.0	2	2	0	4	98	42t	2	9	1	0	0	0	0	0	0	0	0	0		12-4
+ - Overtime																										

2010 GAME-BY-GAME PLAYOFF STATISTICS (CHIEFS)

							TACK	LES			IN	TERC	EP1	LION	IS	0	. FU	MB			S٦	Γ		MIS	sc		
	OPPONE	NT	TK	S	A	SK	YDS	TFL	YDS	QBH	NO	YDS	LG	TD	PD	FF	FR	YDS	ΤK	S	Α	FF	FR	S	A	SCC)RE
01/09	RAVENS	S	10	9	1	0.0	0.0	0	0	0	0	0	0	0	4	0	0	0	0	0	0	0	0	0	0	L 7-3	30
2010	TOTALS	1-1	10	9	1	0.0	0.0	0	0	0	0	0	0	0	4	0	0	0	0	0	0	0	0	0	0	0-	.1

2013 GAME-BY-GAME PLAYOFF STATISTICS (CHIEFS)

							TACK	LES			IN	ITERC	EP1	TION	IS	0	. FU	IMB			S	Γ		ΜI	SC		
	OPPONE	NT	TK	S	Α	SK	YDS	TFL	YDS	QBH	NO	YDS	LG	TD	PD	FF	FR	YDS	TK	S	Α	FF	FR	S	Α	!	SCORE
01/04	at Colts	S	9	7	2	0.0	0.0	0	0	0	0	0	0	0	0	1	0	0	0	0	0	0	0	0	0	L	44-45
2013	TOTALS	1-1	9	7	2	0.0	0.0	0	0	0	0	0	0	0	0	1	0	0	0	0	0	0	0	0	0		0-1

2015 GAME-BY-GAME PLAYOFF STATISTICS (CHIEFS)

						TACK					TERC			_	_		MB			S	Г		MI:			
OPPONEN [*]	Г	TK	S	A	SK	YDS	TFL	YDS	QBH	NO	YDS	LG	TD	PD	FF	FR	YDS	ΤK	S	A	FF	FR	S	A		SCORE
01/09 at Texans	S	3	2	1	0.0	0.0	0	0	0	1	0	0	0	1	0	0	0	0	0	0	0	0	0	0	W	30-0
01/16 at Patriots	S	7	6	1	0.0	0.0	1	2	0	0	0	0	0	0	0	0	0	0	0	0	0	0	0	0	L	20-27
2015 TOTALS	2-2	10	8	2	0.0	0.0	1	2	0	1	0	0	0	1	0	0	0	0	0	0	0	0	0	0		1-1

						TACK	LES			IN	TERC	EPI	ION	ıs	O	. FU	MR			SI			MI	SC		
OPPONEN'	Т	TK	S	A	SK	YDS	TFL	YDS	QBH	NO	YDS	LG	TD	PD	FF	FR	YDS	ΤK	S	Α	FF	FR	S	Α	5	SCORE
01/15 STEELERS	S	7	4	3	0.0	0.0	1	1	0	1	0	0	0	1	0	0	0	0	0	0	0	0	0	0	L	16-18
2016 TOTALS	1-1	7	4	3	0.0	0.0	1	1	0	1	0	0	0	1	0	0	0	0	0	0	0	0	0	0		0-1



TYLER BRAY QUARTERBACK





6-6 • 215 • Born: 12/27/91

Kingsburg, Calif. • NFL Exp: Fifth Season (5th with Chiefs)

GP/GS (Playoffs) 0/0 (0/0) CFA-13 • Tennessee

- Fifth-year quarterback enters his fifth season with the Chiefs in 2017.
- Was inactive in the first 15 games of 2013 and was active but did not play in the season finale.
- Spent the 2014-2015 seasons on Injured Reserve.

Transactions: Signed with Kansas City as an undrafted free agent (5/1/13).

COLLEGE

Played in 28 games (24 starts) with Tennessee, completing 540 passes on 922 attempts (58.6 pct.) for 7,444 yards with 69 touchdowns and 28 interceptions ... His 3,612 passing yards in 2012 ranked second on the school season-record list, topped by only Peyton Manning (3,819 in 1997) ... Majored in sociology at Tennessee.

- Prepped at Kingsburg High School in Kingsburg, Calif.
- Received Valley League Sophomore of the Year honors after throwing for 1,784 yards on 99 completions.
- Named Valley League Player of the Year, throwing for 2,411 yards and 26 touchdowns as a junior.
- Led the team to an undefeated 13-0 season and a Valley League championship as a senior while completing 185-of-302 passes (61.2%) for 3,321 yards and 41 touchdowns.
- Also lettered in basketball and baseball.

TYLE	R BR	AY-	NFL	REGL	JLAR	SEAS	SON F	2Z <i>S</i>	ING .	STA	TIST	רוכג	
TEAM	GP	GS	ATT.	CMP.	PCT.	YDS	AVG.	TD	INT.	LG	SK	LST	RATE
2013 Chiefs	0	0	0	0	0.0	0	0.0	0	0	0	0	0	0.0
2014 Chiefs	0	0	0	0	0.0	0	0.0	0	0	0	0	0	0.0
2015 Chiefs	0	0	0	0	0.0	0	0.0	0	0	0	0	0	0.0
2016 Chiefs	0	0	0	0	0.0	0	0.0	0	0	0	0	0	0.0
CAREER TOTALS	0	0	0	0	0.0	0	0.0	0	0	0	0	0	0.0

	TYLE	R BI	RAY -	NFL I	PLAY	OFF I	PASSI	NG.	STAT	ISTI	CZ		
TEAM	GP	GS	ATT.	CMP.	PCT.	YDS	AVG.	TD	INT.	LG	SK	LST	RATE
2013 Chiefs	0	0	0	0	0.0	0	0.0	0	0	0	0	0	0.0
2015 Chiefs	0	0	0	0	0.0	0	0.0	0	0	0	0	0	0.0
2016 Chiefs	0	0	0	0	0.0	0	0.0	0	0	0	0	0	0.0
CAREER TOTALS	0	0	0	0	0.0	0	0.0	0	0	0	0	0	0.0

TYLER BRAY	' - NFL REGUL	AR SEASON	RUSHING S	STATISTIC.	2
TEAM	NO.	YDS.	AVG.	LG	TD
2013 Chiefs	0	0	0.0	0	0
2014 Chiefs	0	0	0.0	0	0
2015 Chiefs	0	0	0.0	0	0
2016 Chiefs	0	0	0.0	0	0
CAREER TOTALS	0	0	0.0	0	0

TYLER	BRAY - NFL PL	AYOFF RUS	HING STAT	ISTICS	
TEAM	NO.	YDS.	AVG.	LG	TD
2013 Chiefs	0	0	0.0	0	0
2015 Chiefs	0	0	0.0	0	0
2016 Chiefs	0	0	0.0	0	0
CAREER TOTALS	0	0	0.0	0	0

2013 GAME-BY-GAME REGULAR SEASON STATISTICS (CHIEFS) PASSING RUSHING

							PASSIN	IG				K	OSHI	NG		
	OPPONENT	P/S	ATT	CMP	YDS	PCT	Y/A Y/C	TD II	IT LG	SK/YD	RATE	ATT	YDS	LG '	TD W/	L SCORE
09/08	at Jaguars						INACTIV	Έ							W	28-2
09/15	COWBOYS						INACTIV	Έ							W	17-16
09/19	at Eagles						INACTIV	Έ							W	26-16
09/29	GIANTS						INACTI\	Έ							W	31-7
10/06	at Titans						INACTIV	Έ							W	26-17
10/13	RAIDERS						INACTIV	Έ							W	24-7
10/20	TEXANS						INACTIV	Έ							W	17-16
10/27	BROWNS						INACTIV	Έ							W	23-17
11/03	at Bills						INACTIV	Έ							W	23-13
11/17	at Broncos						INACTIV	Έ							L	17-27
11/24	CHARGERS						INACTIV	Έ							L	38-41
12/01	BRONCOS						INACTIV	Έ							L	28-35
12/08	at Redskins						INACTIV	Έ							W	45-10
12/15	at Raiders						INACTIV	Έ							W	56-31
12/22	COLTS						INACTIV	Έ							L	7-23
12/29	at Chargers						INACTIV	Έ							L	24-27+
2013	TOTALS	0-0	0	0	0	0.0	0.0 0.0	0	0 0	0/0	0.0	0	0	0	0 11-	5

2014 GAME-BY-GAME REGULAR SEASON STATISTICS (CHIEFS)

							PA	SSING					R	USHI	NG			
	OPPONENT	P/S	ATT	CMP	YDS	PCT	Y/A	Y/C TI	O INT	r LG	SK/YD	RATE	ATT	YDS	LG	TD	W/L	SCORE
09/07	TITANS					R	ESER\	VE/INJU	RED								L	10-26
09/14	at Broncos					R	ESER\	VE/INJU	RED								L	17-24
09/21	at Dolphins					R	ESER\	VE/INJU	RED								W	34-15
09/29	PATRIOTS					R	ESER\	VE/INJU	RED								W	41-14
10/05	at 49ers					R	ESER\	VE/INJU	RED								L	17-22
10/19	at Chargers					R	ESER\	VE/INJU	RED								W	23-20
10/26	RAMS					R	ESER\	VE/INJU	RED								W	34-7
11/02	JETS					R	ESER\	VE/INJU	RED								W	24-10
11/09	at Bills					R	ESER\	VE/INJU	RED								W	17-13
11/16	SEAHAWKS					R	ESER\	VE/INJU	RED								W	24-20
11/20	at Raiders					R	ESER\	VE/INJU	RED								L	20-24
11/30	BRONCOS					R	ESER\	VE/INJU	RED								L	16-29
12/07	at Cardinals					R	ESER\	VE/INJU	RED								L	14-17
12/14	RAIDERS					R	ESER\	VE/INJU	RED								W	31-13
12/21	at Steelers					R	ESER\	VE/INJU	RED								L	12-20
12/28	CHARGERS					R	ESER\	VE/INJU	RED								W	19-7
2014	TOTALS	0-0	0	0	0	0.0	0.0	0.0	0 (0 (0/0	0.0	0	0	0	0	9-7	

	_							_			_					,	
							PA	ASSIN	IG				R	USHI	NG		
	OPPONENT	P/S	ATT	CMP	YDS	PCT	Y/A	Y/C	TD IN	T LG	SK/YD	RATE	ATT	YDS	LG 1	TD W/L	SCORE
09/13	at Texans					F	RESER	VE/IN	JURED							W	27-20
09/17	BRONCOS					F	RESER	VE/IN	JURED							L	24-31
09/28	at Packers					F	RESER	VE/IN	JURED							L	28-38
10/04	at Bengals					F	RESER	VE/IN	JURED							L	21-36
10/11	BEARS					F	RESER	VE/IN	JURED							L	17-18
10/18	at Vikings					F	RESER	VE/IN	JURED							L	10-16
10/25	STEELERS					F	RESER	VE/IN	JURED							W	23-13
11/01	LIONS					F	RESER	VE/IN	JURED							W	45-10
11/15	at Broncos					F	RESER	VE/IN	JURED							W	29-13
11/22	at Chargers					F	RESER	VE/IN	JURED							W	33-3
11/29	BILLS					F	RESER	VE/IN	JURED							W	30-22
12/06	at Raiders					F	RESER	VE/IN	JURED							W	34-20
12/13	CHARGERS					F	RESER	VE/IN	JURED							W	10-3
12/20	at Ravens					F	RESER	VE/IN	JURED							W	34-14
12/27	BROWNS					F	RESER	VE/IN	JURED							W	17-13
01/03	RAIDERS					F	RESER	VE/IN	JURED							W	23-17
2015	TOTALS	0-0	0	0	0	0.0	0.0	0.0	0	0 0	0/0	0.0	0	0	0	0 11-5	

2016 GAME-BY-GAME REGULAR SEASON STATISTICS (CHIEFS)

							PASSIN	G				F	RUSHI	NG		
	OPPONENT	P/S	ATT	CMP	YDS	PCT	Y/A Y/C	TD II	IT LG	SK/YD	RATE	ATT	YDS	LG 1	D W/L	SCORE
09/11	CHARGERS						INACTIV	E							W	33-27+
09/18	at Texans						INACTIV	E							L	12-19
09/25	JETS						INACTIV	E							W	24-3
10/02	at Steelers						INACTIV	E							L	14-43
10/16	at Raiders						INACTIV	E							W	26-10
10/23	SAINTS						INACTIV	E							W	27-21
10/30	at Colts						INACTIV	E							W	30-14
11/06	JAGUARS						INACTIV	E							W	19-14
11/13	at Panthers						INACTIV	E							W	20-17
11/20	BUCCANEERS						INACTIV	E							L	17-19
11/27	at Broncos						INACTIV	E							W	30-27+
12/04	at Falcons						INACTIV	E							W	29-28
12/08	RAIDERS						INACTIV	E							W	21-13
12/18	TITANS						INACTIV	E							L	17-19
12/25	BRONCOS						INACTIV	E							W	33-10
01/01	at Chargers						INACTIV	E							W	37-27
2016	TOTALS	0-0	0	0	0	0.0	0.0 0.0	0	0 0	0/0	0.0	0	0	0	0 12-4	

2013 GAME-BY-GAME PLAYOFF STATISTICS (CHIEFS)

							PA	221IA	G					r	CODI	NG			
	OPPONENT	P/S	ATT	CMP	YDS	PCT	Y/A	Y/C	TD	INT	LG	SK/YD	RATE	ATT	YDS	LG	TD	W/L	SCORE
01/04	at Colts						INA	ACTIV	E									L	44-45
2013	TOTALS	0-0	0	0	0	0.0	0.0	0.0	0	0	0	0/0	0.0	0	0	0	0	0-1	

2015 GAME-BY-GAME PLAYOFF STATISTICS (CHIEFS)

							PA	ASSIN	IG					R	USHI	NG			
	OPPONENT	P/S	ATT	CMP	YDS	PCT	Y/A	Y/C	TD	INT	LG	SK/YD	RATE	ATT	YDS	LG	TD	W/L	SCORE
01/09	at Texans					R	ESER	VE/IN	JURI	ΞD								W	30-0
01/16	at Patriots					R	ESER	VE/IN	JURI	ΕD								L	20-27
2015	TOTALS	0-0	0	0	0	0.0	0.0	0.0	0	0	0	0/0	0.0	0	0	0	0	1-1	

							P	122IN	G					H	USHI	NG			
	OPPONENT	P/S	ATT	CMP	YDS	PCT	Y/A	Y/C	TD	INT	LG	SK/YD	RATE	ATT	YDS	LG	TD	W/L	SCORE
01/15	STEELERS						IN.	ACTIV	Έ									L	16-18
2016	TOTALS	0-0	0	0	0	0.0	0.0	0.0	0	0	0	0/0	0.0	0	0	0	0	0-1	



ORSON CHARLES TIGHT END



6-3 • 247 • Born: 01/27/91

Tampa, Fla. • NFL Exp: Third Season

GP/GS (Playoffs) 31/6 (2/2)

FA-17 • Georgia

- Third-year tight end enters his first season with the Chiefs in 2017.
- Orginally entered the NFL as the Cincinnati Bengals fourth-round pick (116th overall) in the 2012 NFL Draft.

Transactions:

Signed to Kansas City's practice squad (9/3/17) ... Released by Kansas City (9/2/17) ... Signed with Kansas City (6/1/17) ... Signed by the Detroit Lions (6/16/16) ... Released by the New Orleans Saints (9/5/15) ... Signed by the Saints (12/29/14) ... Signed to the New Orleans Saints practice squad (9/23/14) ... Rleased by the Tennessee Titans (9/9/14) ... Signed to the Tennessee Titans practice squad (9/1/14) ... Released by the Cincinnati Bengals (8/30/14) ... Orginally entered the NFL as the Cincinnati Bengals fourth-round pick (116th overall) in the 2012 NFL Draft.

COLLEGE

Played three seasons (2009-11) at Georgia, entering NFL draft after his junior campaign ... Saw action in 40 games, with 26 of his 29 starts coming his last two seasons ... Caught 94 passes for 1,370 yards and 10 touchdowns ... Started every game in 2011 as Georgia went 10-4 with an Outback Bowl loss to Michigan State.

- Played his first three prep seasons at Riverview (Fla.) High School, and transferred to Plant High School in Tampa for his senior year.
- Started at both TE and DE in 2008.
- Led Plant to a second place finish in the state with a 14-1 record, and his contributions on offense included 75 receptions for 1,421 yards and 21 touchdowns.
- Majored in sociology at Georgia.

0	ORSON CHARLES - NFL REGULAR SEASON STATISTICS														
				RU:	SHING				REC	EIVING					
TEAM	GP	GS	NO.	YDS.	AVG.	LG	TD	NO.	YDS	AVG	LG	TD			
2012 Bengals	16	6	0	0	0.0	0	0	8	101	12.6	25	0			
2013 Bengals	13	0	0	0	0.0	0	0	1	8	8.0	8	0			
2014 Titans	0	0	0	0	0.0	0	0	0	0	0.0	0	0			
				Went f	rom Titan	s to Sai	ints.								
2014 Saints	0	0	0	0	0.0	0	0	0	0	0.0	0	0			
2016 Lions	2	0	0	0	0.0	0	0	0	0	0.0	0	0			
NFL TOTALS	31	6	0	0	0.0	0	0	9	109	12.1	25	0			

	0	RSO	N CHA	ARLES	- NFL	PLAY	<i>OFF</i>	STA7	TSTIC.	2					
	RUSHING RECEIVING														
TEAM	GP	GS	NO.	YDS.	AVG.	LG	TD	NO.	YDS	AVG	LG	TD			
2012 Bengals	1	1	0	0	0.0	0	0	0	0	0.0	0	0			
2013 Bengals	1	1	0	0	0.0	0	0	0	0	0.0	0	0			
NFL TOTALS	2	2	0	0	0.0	0	0	0	0	0.0	0	0			

(ORSO	N CHAI	RLES -	NFL RE	EGUL	AR S	ΕΑΣΟΙ	N RET	TURN .	STATI	STICS	
			KICKOFF	RETURNS	;			Р	UNT RET	JRNS		
1	ГЕАМ	RET.	YDS.	AVG.	LG	TD	NO.	FC	YDS	AVG	LG	TD
2012	Bengals	2	17	8.5	10	0	0	0	0	0.0	0	0
2013	Bengals	0	0	0.0	0	0	0	0	0	0.0	0	0
2014	Titans	0	0	0.0	0	0	0	0	0	0.0	0	0
				Wen	it from T	itans to	Saints.					
2014	Saints	0	0	0.0	0	0	0	0	0	0.0	0	0
2016	Lions	0	0	0.0	0	0	0	0	0	0.0	0	0
NFL T	OTALS	2	17	8.5	10	0	0	0	0	0.0	0	0

0	RSON	CHARI	LES - N	FL PL	AYO	FF RE	TURN	I STAT	TSTICS	5					
	KICKOFF RETURNS PUNT RETURNS														
TEAM	RET.	YDS.	AVG.	LG	TD	NO.	FC	YDS	AVG	LG	TD				
2012 Bengals	0	0	0.0	0	0	0	0	0	0.0	0	0				
2013 Bengals	0	0	0.0	0	0	0	0	0	0.0	0	0				
NFL TOTALS	0	0	0.0	0	0	0	0	0	0.0	0	0				

SINGLE-GAME HIGHS

	2		
Receptions	2 vs. Oakland Raiders, Nov 25, 2012	Kickoff Returns	1 at Philadelphia Eagles, Dec 13, 2012
	1 vs. Baltimore Ravens, Dec 29, 2013		1 vs. Dallas Cowboys, Dec 09, 2012
	1 vs. Dallas Cowboys, Dec 09, 2012	Kickoff Return Yards	10 vs. Dallas Cowboys, Dec 09, 2012
	1 vs. New York Giants, Nov 11, 2012		7 at Philadelphia Eagles, Dec 13, 2012
	4 more at 1.	Longest Kickoff Return	n 10 vs. Dallas Cowboys, Dec 09, 2012
Receiving Yards	25 at Washington Redskins, Sep 23, 2012		7 at Philadelphia Eagles, Dec 13, 2012
	19 vs. New York Giants, Nov 11, 2012	Special Team Tackles	2 vs. Minnesota Vikings, Dec 22, 2013
	17 vs. Dallas Cowboys, Dec 09, 2012		1 vs. New York Jets, Oct 27, 2013
	14 vs. Oakland Raiders, Nov 25, 2012		1 vs. New England Patriots, Oct 06, 2013
	12 at Cleveland Browns, Oct 14, 2012		

19 vs. New York Giants, Nov 11, 2012 17 vs. Dallas Cowboys, Dec 09, 2012 12 at Cleveland Browns, Oct 14, 2012 10 vs. Oakland Raiders, Nov 25, 2012 ...1 more at 10. All-purpose yards 27 vs. Dallas Cowboys, Dec 09, 2012

Longest Receptions 25 at Washington Redskins, Sep 23, 2012

25 at Washington Redskins, Sep 23, 2012 19 vs. New York Giants, Nov 11, 2012 14 vs. Oakland Raiders, Nov 25, 2012 12 at Cleveland Browns, Oct 14, 2012

2012 GAME-BY-GAME REGULAR SEASON STATISTICS (BENGALS)

	RECEIVING RUSHING												
	OPPONENT	P/S	NO	YDS	LG	TD	ATT	YDS	LG	TD	W/L	SCORE	
09/10	at Ravens	S	0	0	0	0	0	0	0	0	L	13-44	
09/16	BROWNS	Р	0	0	0	0	0	0	0	0	W	34-27	
09/23	at Redskins	Р	1	25	25	0	0	0	0	0	W	38-31	
09/30	at Jaguars	Р	1	10	10	0	0	0	0	0	W	27-10	
10/07	DOLPHINS	Р	0	0	0	0	0	0	0	0	L	13-17	
10/14	at Browns	S	1	12	12	0	0	0	0	0	L	24-34	
10/21	STEELERS	Р	0	0	0	0	0	0	0	0	L	17-24	
11/04	BRONCOS	Р	1	4	4	0	0	0	0	0	L	23-31	
11/11	GIANTS	Р	1	19	19	0	0	0	0	0	W	31-13	
11/18	at Chiefs	S	0	0	0	0	0	0	0	0	W	28-6	
11/25	RAIDERS	S	2	14	10	0	0	0	0	0	W	34-10	
12/02	at Chargers	Р	0	0	0	0	0	0	0	0	W	20-13	
12/09	COWBOYS	Р	1	17	17	0	0	0	0	0	L	19-20	
12/13	at Eagles	Р	0	0	0	0	0	0	0	0	W	34-13	
12/23	at Steelers	S	0	0	0	0	0	0	0	0	W	13-10	
12/30	RAVENS	S	0	0	0	0	0	0	0	0	W	23-17	
2012 TO	OTALS	16-6	8	101	25	0	0	0	0	0	10-6		

	OPPONENT	P/S	NO	YDS	LG	TD	ATT	YDS	LG	TD	W/L	SCORE
09/08	at Bears	Р	0	0	0	0	0	0	0	0	L	21-24
09/16	STEELERS					INAC	ΓΙVΕ				W	20-10
09/22	PACKERS	Р	0	0	0	0	0	0	0	0	W	34-30
09/29	at Browns	Р	0	0	0	0	0	0	0	0	L	6-17
10/06	PATRIOTS	Р	0	0	0	0	0	0	0	0	W	13-6
10/13	at Bills	Р	0	0	0	0	0	0	0	0	W	27-24+
10/20	at Lions	Р	0	0	0	0	0	0	0	0	W	27-24
10/27	JETS	Р	0	0	0	0	0	0	0	0	W	49-9
10/31	at Dolphins	Р	0	0	0	0	0	0	0	0	L	20-22+
11/10	at Ravens	Р	0	0	0	0	0	0	0	0	L	17-20+
11/17	BROWNS	Р	0	0	0	0	0	0	0	0	W	41-20
12/01	at Chargers	Р	0	0	0	0	0	0	0	0	W	17-10
12/08	COLTS					INAC	ΓΙVΕ				W	42-28
12/15	at Steelers					INAC	ΓIVE				L	20-30
12/22	VIKINGS	Р	0	0	0	0	0	0	0	0	W	42-14
12/29	RAVENS	Р	1	8	8	0	0	0	0	0	W	34-17
2013 TO	OTALS	13-0	1	8	8	0	0	0	0	0	11-5	

+ - Overtime

2014 GAME-BY-GAME REGULAR SEASON STATISTICS (TITANS/SAINTS)

				RECEIVI	NG		F	RUSHIN	G			
	OPPONENT	P/S	NO	YDS	LG	TD	ATT	YDS	LG	TD	W/L	SCORE
09/07	at Chiefs	·			PR	ACTICE	SQUAD				W	26-10
			We	nt from ⁻	Titans	to Sai	nts.					
09/14	at Browns				NO	NO TC	ROSTER				L	24-26
09/21	VIKINGS				NO	NO TC	ROSTER				W	20-9
09/28	at Cowboys				PR	ACTICE	SQUAD				L	17-38
10/05	BUCCANEERS				PR	ACTICE	SQUAD				W	37-31+
10/19	at Lions				PR	ACTICE	SQUAD				L	23-24
10/26	PACKERS					W	44-23					
10/30	at Panthers				PR	ACTICE	SQUAD				W	28-10
11/09	49ERS				PR	ACTICE	SQUAD				L	24-27+
11/16	BENGALS				PR	ACTICE	SQUAD				L	10-27
11/24	RAVENS				PR	ACTICE	SQUAD				L	27-34
11/30	at Steelers				PR	ACTICE	SQUAD				W	35-32
12/07	PANTHERS				PR	ACTICE	SQUAD				L	10-41
12/15	at Bears				PR	ACTICE	SQUAD				W	31-15
12/21	FALCONS				PR	ACTICE	SQUAD				L	14-30
12/28	at Buccaneers				PR	ACTICE	SQUAD				W	23-20
2014 TC	OTALS	0-0	0	0	0	0	0	0	0	0	8-8	

2016 GAME-BY-GAME REGULAR SEASON STATISTICS (LIONS)


			ı	RECEIVI	NG			RUSHIN	G			
	OPPONENT	P/S	NO	YDS	LG	TD	ATT	YDS	LG	TD	W/L	SCORE
09/11	at Colts					INACT	ΊVΕ				W	39-35
09/18	TITANS	Р	0	0	0	0	0	0	0	0	L	15-16
09/25	at Packers					INACT	TIVE				L	27-34
10/02	at Bears	Р	0	0	0	0	0	0	0	0	L	14-17
10/09	EAGLES				NO	OT ON F	ROSTER				W	24-23
10/16	RAMS				NO	OT ON F	ROSTER				W	31-28
10/23	REDSKINS				NO	OT ON F	ROSTER				W	20-17
10/30	at Texans				NO	OT ON F	ROSTER				L	13-20
11/06	at Vikings				NO	OT ON F	ROSTER				W	22-16+
11/20	JAGUARS				NO	OT ON F	ROSTER				W	26-19
11/24	VIKINGS				NO	OT ON F	ROSTER				W	16-13
12/04	at Saints				NO	OT ON F	ROSTER				W	28-13
12/11	BEARS				NO	OT ON F	ROSTER				W	20-17
12/18	at Giants				NO	OT ON F	ROSTER				L	6-17
12/26	at Cowboys				NO	OT ON F	ROSTER				L	21-42
01/01	PACKERS				NO	OT ON F	ROSTER				L	24-31
2016 TO	OTALS	2-0	0	0	0	0	0	0	0	0	9-7	

2012 GAME-BY-GAME PLAYOFF STATISTICS (BENGALS)

				RECEIVI	NG			RUSHIN	G			
	OPPONENT	P/S	NO	YDS	LG	TD	ATT	YDS	LG	TD	W/L	SCORE
01/05	at Texans	S	0	0	0	0	0	0	0	0	L	13-19
2012 TOTALS		1.1	0	0	0	n	0	0	0	n	0-1	

2013 GAME-BY-GAME PLAYOFF STATISTICS (BENGALS) RECEIVING RUSHING

	OPPONENT	P/S	NO	YDS	LG	TD	ATT	YDS	LG	TD	W/L	SCORE
01/05	CHARGERS	S	0	0	0	0	0	0	0	0	L	10-27
2013 TOTALS		1-1	0	0	0	0	0	0	0	0	0-1	



JOSEPH CHEEK OFFENSIVE LINEMAN



6-7 • 311 • Born: 12/02/92

Seguin, Texas • NFL Exp: First Season (2nd with Chiefs)

GP/GS (Playoffs) 0/0 (0/0) FA-17 • Texas A&M

- First-year offensive lineman enters his second season with the Chiefs in 2017.
- Originally entered the NFL as an undrafted free agent with the New Orleans Saints in 2016.

Signed to Kansas City's practice squad (9/3/17) ... Released by Kansas City (9/2/17) ... Signed by the Chiefs (1/17/17) ... Signed to the Kansas City Chiefs practice squad (11/1/16) ... Released by the Houston Texans (10/27/16) ... Signed to the Houston Texans practice squad (9/5/16) ... Released by the New Orleans Saints (9/3/16) ... Originally entered the NFL as an undrafted free agent with the New Orleans Saints in 2016.

Transactions:

COLLEGE

Appeared in 51 career games (22 starts) with the Texas A&M Aggies ... Started all 13 games in 2015 at right guard when the Aggies totaled 424.7 yards per game ... Started 9-of-12 games in 2014 when the Aggies led the SEC in both passing yards and touchdowns.


- Born Dec. 2, 1992
- Native of Seguin, Texas
- Attended Seguin High School where he received Class 5A all-state recognition as a junior and senior.
- Father, Louis, was a standout tackle for Texas A&M (1984-87) and was selected in the eighth round of the 1988 NFL Draft by the Miami Dolphins.
- University studies major (architecture) at Texas A&M.

	-	201	SEPH CHEEK - NFL REGULAR SEASON STATISTICS
TEAM	GF	GS	
2016 Texar	ıs (0	Went from Texans to Chiefs .
2016 Chiefs	(0	
NFL TOTALS	(0	

			JOSEPH CHEEK - NFL PLAYOFF STATISTICS
TEAM O	SP (GS	
2016 Chiefs	0	0	
NFL TOTALS	0	0	

OPPONENT	P/S		W/L	SCORE
09/11 BEARS		PRACTICE SQUAD	W	23-14
09/18 CHIEFS		PRACTICE SQUAD	W	19-12
09/22 at Patriots		PRACTICE SQUAD	L	0-27
10/02 TITANS		PRACTICE SQUAD	W	27-20
10/09 at Vikings		PRACTICE SQUAD	L	13-31
10/16 COLTS		PRACTICE SQUAD	W	26-23+
10/24 at Broncos		PRACTICE SQUAD	L	9-27
10/30 LIONS		NOT ON ROSTER	W	20-13
		Went from Texans	to Chiefs .	
11/06 JAGUARS		PRACTICE SQUAD	W	19-14
11/13 at Panthers		PRACTICE SQUAD	W	20-17
11/20 BUCCANEERS		PRACTICE SQUAD	L	17-19
11/27 at Broncos		PRACTICE SQUAD	W	30-27+
12/04 at Falcons		PRACTICE SQUAD	W	29-28
12/08 RAIDERS		PRACTICE SQUAD	W	21-13
12/18 TITANS		PRACTICE SQUAD	L	17-19
12/25 BRONCOS		PRACTICE SQUAD	W	33-10
01/01 at Chargers		PRACTICE SQUAD	W	37-27
2016 TOTALS	0-0		12-5	

OPPONENT P/S		W/L	SCORE
01/15 STEELERS	PRACTICE SQUAD	L	16-18
2016 TOTALS 0-0		0-1	



JEHU CHESSON Wide receiver



6-3 • 203 • Born: 12/19/93

St. Louis, Mo. • NFL Exp: R (R on Chiefs)

GP/GS (Playoffs) 0/0 (0/0)

D4-17 • Michigan

- Rookie wide receiver enters his first season with the Chiefs in 2017.
- Originally entered the NFL as a fourth-round pick (139th overall) by the Kansas City Chiefs in the 2017 NFL Draft.
- The Chiefs traded two fifth-round selections to Minnesota in order to acquire the Vikings fourth-round

pick, which was used to select Chesson with the 139th overall pick in the 2017 NFL Draft.

Transactions:

Originally entered the NFL as a fourth-round pick (139th overall) by the Kansas City Chiefs in the 2017 NFL Draft.

COLLEGE

A four-year letterman at the University of Michigan, Chesson appeared in 50 games (25 starts) in four years with the Wolverines ... Totaled 1,639 receiving yards on 114 receptions (14.4 avg.) with 12 touchdowns ... Tallied 16 career touchdowns (12 receiving, three rushing and one kick return) ... Career was highlighted with a 200-yard receiving performance with four receiving touchdowns against Indiana in 2015 ... Was named team MVP following performance in the 2016 Citrus Bowl win over Florida (5 rec, 118 yards, TD) ... Gathered several honors throughout his career in Ann Arbor: 2015 Bo Schembechler MVP, 2015 All-Big Ten first team honors (coaches) and 2016 All-Big Ten honorable mention (media).

- Born December 19, 1993, in Monrovia, the capital of Liberia.
- Moved to St. Louis, Mo. at the age of five.
- Attended Ladue Horton Watkin High School.
- Was a multi-sport athlete as a prep, competing in football and track and field.



DUSTIN COLQUITT PUNTER



2/

6-3 • 210 • Born: 05/06/82

Knoxville, Tenn. • NFL Exp: Thirteenth Season (13th with Chiefs)

GP/GS (Playoffs) 190/0 (6/0)

D3-05 • Tennessee

- Left-footed punter enters his 13th season with the Chiefs in 2017.
- Selected to his first Pro Bowl following the 2012 season.
- Earned his second trip to the Pro Bowl following the 2016 regular season.
- Owns the top spots in franchise history with a 39.6-yard career net average and a 44.8-yard gross average.
- Ranks 11th in NFL annals since the AFL-NFL merger with a 39.6-yard net punting average.
- Is first in club history with 391 regular-season punts inside the 20-yard line, a mark that ranks fifth in NFL history. His 391 punts inside the 20 are the most of any punter in the NFL from 2005-16.
- Is second all-time in NFL history for most punts inside the 20-yard line in a single season with 45 punts inside the 20-yard line in 2012. His 45 inside the 20 surpassed the old NFL record of 42, but trailed Arizona P Dave Zastudil's 2012 mark of 46 punts inside the 20 for the NFL record.
- His 45 punts inside the 20 in 2012 set a single-season franchise record, passing his old mark of 41 set in the 2009 season.
- He led the AFC and tied for the lead in the NFL in punts inside the 20 in 2013 with 35.
- Was voted by teammates to be one of two special

teams captains for the club's 2013 and 2016 postseasons, joining fellow special teams captain S Husain Abdullah in 2013 and Tyreek Hill in 2016.

- Ranks second in team annals with 966 career punts (regular season) for 43,310 yards, trailing only P Jerrel Wilson (1,018 punts for 44,218 yards).
- Boasted a team-record 45.49-yard gross punting average in 2007, the second-highest mark in team history behind only the single-season mark of 45.53 set by Wilson in '73.
- Led the NFL with a 39.3-yard net average in 2006.
- Has played in six postseason contests, producing 22 punts for 1,016 yards (46.2 gross, 41.7 net) with nine inside the 20-yard line and two touchbacks.
- Originally joined the Chiefs as the team's third-round draft selection (99th overall) in the 2005 NFL Draft, becoming the first punter drafted by the club since P/K Robbie Keen in '91.

Transactions:

Signed with Kansas City (3/4/13) ... Signed with Kansas City (2/28/08) ... Signed with Kansas City (7/26/05) ... Drafted by Kansas City in the third round (99th overall) in 2005.

COLLEGE

Played in 52 games at Tennessee, punting 240 times for 10,216 yards (42.6 gross, 38.4 net) with 73 inside the 20-yard line and 29 touchbacks ... Ranked first in Volunteers history with 240 career punts upon the completion of his collegiate career ... Added 14 kickoffs with two touchbacks and one pass for 19 yards on a fake punt ... Appeared in 13 games, punting 56 times for 2,282 yards (40.8 gross, 39.2 net) with 17 inside the 20 as a senior ... Also completed a 19-yard pass ... A second-team All-SEC selection ... Played in 13 games his junior season in 2003, punting 68 times for 3,081 yards (45.3 gross, 39.1 net) with 21 inside the 20 ... Was a consensus All-America and All-SEC selection ... His 45.3-yard average led the SEC ... Had 19 punts of 50+ yards ... Saw duty in 13 games as a sophomore in 2002 ... Had 65 punts for 2,833 yards (43.6 gross, 39.1 net) with 22 inside the 20 ... Named second-team All-SEC by AP ... Had 16 punts of 50+ yards ... Played in 13 games in 2001 as a redshirt freshman, punting 51 times for 2,020 yards (39.6 gross, 35.5 net) with 13 inside the 20 ... Also had two touchbacks on 14 kickoffs ... Redshirted as a true freshman in 2000 ... Graduated with a degree in Political Science.

- Played his senior season at Bearden High School in Knoxville, Tenn.
- Handled the club's punting and kicking duties.
- A three-year letterwinner in soccer.
- Named the Knoxville Interscholastic League Soccer Player of the Year in 2000.
- His soccer squad advanced to the state semi-finals during his senior campaign when he won all-state and all-south
- Created the "Colquitt for Kids Foundation" to work with TLC for Children and Families.
- Along with his wife, volunteers at TLC for Children and Families, a center that provides social services to children who are facing abuse, neglect or family disruption. The couple has also served as honorary chairpersons for TLC's annual
- Serves as a spokesperson for All-Pro Dad, a program that helps men become better fathers.
- Father, Craig, played in the NFL for Pittsburgh ('78-84) and Indianapolis ('87). He won two Super Bowls with the Steelers.

- In addition to his father, who played for the Volunteers ('75-77), is one of four members of the Colquitt family to punt for Tennessee.
- Cousin, Jimmy, punted at Tennessee ('81-84). He played in the NFL with Seattle in '85.
- Brother, Britton, punted at the University of Tennessee (2004-08).
- Attended the University of Tennessee with Kansas City Royals 2006 first-round draft pick Luke Hochevar and is close friends with the pitcher.
- Married; wife, Christia with four sons and a daughter.

DUSTI	N CC	DLQU	ITT - N	FL RE	GULA	R SEA	SON P	JNTIN	1G Z	TATIS	TIC.	2
					OPP.		NET.					
TEAM	GP	NO.	YDS.	AVG.	RET.	YDS.	YDS.	AVG.	ТВ	IN20	LG	BK
2005 Chiefs	16	65	2,564	39.4	23	179	2,285	35.2	5	27	62	0
2006 Chiefs	16	71	3,145	44.3	32	254	2,791	39.3	5	23	72	0
2007 Chiefs	16	95	4,322	45.5	50	387	3,755	39.1	9	27	81	1
2008 Chiefs	14	70	3,110	44.4	28	209	2,741	39.2	8	27	73	0
2009 Chiefs	16	96	4,361	45.4	40	285	3,956	40.8	6	41	70	1
2010 Chiefs	16	88	3,908	44.4	42	361	3,347	37.6	10	33	72	1
2011 Chiefs	16	89	4,084	45.9	36	411	3,573	40.1	5	27	68	0
2012 Chiefs	16	83	3,887	46.8	27	362	3,385	40.8	7	45	71	0
2013 Chiefs	16	87	4,005	46.0	38	246	3,539	40.2	11	35	65	1
2014 Chiefs	16	71	3,164	44.6	29	190	2,874	40.5	5	31	69	0
2015 Chiefs	16	75	3,333	44.4	26	170	3,063	40.8	5	37	62	0
2016 Chiefs	16	76	3,427	45.1	30	157	3,090	40.7	9	38	64	0
NFL TOTALS	190	966	43,310	44.8	401	3,211	38,399	39.6	85	391	81	4

D	DUSTIN COLQUITT - NFL PLAYOFF PUNTING STATISTICS														
TEAM	GP	NO.	YDS.	AVG.	OPP. RET.	YDS.	NET. YDS.	AVG.	ТВ	IN20	LG	вк			
2006 Chiefs	1	6	314	52.3	3	28	286	47.7	0	1	66	0			
2010 Chiefs	1	3	153	51.0	0	0	113	37.7	2	1	54	0			
2013 Chiefs	1	2	78	39.0	0	0	78	39.0	0	1	47	0			
2015 Chiefs	2	7	288	41.1	1	22	266	38.0	0	5	56	0			
2016 Chiefs	1	4	183	45.8	2	9	174	43.5	0	1	54	0			
NFL TOTALS	6	22	1,016	46.2	6	59	917	41.7	2	9	66	0			

SINGLE-GAME HIGHS

11 at Chicago Bears, Dec 04, 2011 **Punts** 10 at New York Jets, Dec 30, 2007 9 at Denver Broncos, Nov 27, 2016 9 at Jacksonville Jaguars, Sep 08, 2013 9 vs. San Diego Chargers, Sep 13, 2010

...1 more at 9.

Gross Punting Yards 447 at Chicago Bears, Dec 04, 2011

442 at New York Jets, Dec 30, 2007 431 at Denver Broncos, Nov 27, 2016 399 at Philadelphia Eagles, Sep 27, 2009 395 vs. Oakland Raiders, Sep 14, 2008

Gross Punting Avg

62 at Cincinnati Bengals, Oct 04, 2015 57.2 vs. San Diego Chargers, Oct 31, 2011 54.7 vs. Pittsburgh Steelers, Oct 25, 2015 54.7 at Oakland Raiders, Dec 16, 2012 54 vs. Indianapolis Colts, Dec 22, 2013 406 at New York Jets, Dec 30, 2007

Net Punting Yards

402 at Philadelphia Eagles, Sep 27, 2009 397 at Denver Broncos, Nov 27, 2016 388 at Chicago Bears, Dec 04, 2011 366 at Denver Broncos, Dec 30, 2012 55 at Cincinnati Bengals, Oct 04, 2015

Net Punting Avg

Longest Punts

54 vs. Pittsburgh Steelers, Oct 25, 2015 52.5 vs. Denver Broncos. Sep 17, 2015 52 at Indianapolis Colts, Oct 10, 2010 51.9 at Oakland Raiders, Dec 16, 2012 81 vs. San Diego Chargers, Dec 02, 2007 73 vs. Oakland Raiders, Sep 14, 2008

72 at Los Angeles Rams, Dec 19, 2010 72 at Oakland Raiders, Dec 23, 2006

71 at Oakland Raiders, Dec 16, 2012

Yards Passing

Pass Attempts Pass Completions Rush Attempts

Inside the 20

5 vs. Oakland Raiders, Dec 08, 2016 5 at Denver Broncos, Nov 27, 2016 5 vs. Oakland Raiders, Dec 14, 2014 ...5 more at 5.

1 at Pittsburgh Steelers, Dec 21, 2014 1 at Pittsburgh Steelers, Dec 21, 2014 6 at Pittsburgh Steelers, Dec 21, 2014 1 vs. Miami Dolphins, Nov 06, 2011 1 at Cincinnati Bengals, Dec 27, 2009 1 vs. Seattle Seahawks, Oct 29, 2006

Special Team Tackles 1 vs. Los Angeles Rams, Oct 26, 2014 1 vs. New York Giants, Sep 29, 2013 1 at Jacksonville Jaguars, Nov 08, 2009

...3 more at 1.

SINGLE-GAME HIGHS - POST SEASON

Inside the 20

Punts 6 at Indianapolis Colts, Jan 06, 2007

4 vs. Pittsburgh Steelers, Jan 15, 2017 4 at Houston Texans, Jan 09, 2016 3 at New England Patriots, Jan 16, 2016 3 vs. Baltimore Ravens, Jan 09, 2011

Gross Punting Yards 314 at Indianapolis Colts, Jan 06, 2007

183 vs. Pittsburgh Steelers, Jan 15, 2017 181 at Houston Texans, Jan 09, 2016 153 vs. Baltimore Ravens, Jan 09, 2011 107 at New England Patriots, Jan 16, 2016

Gross Punting Avg

Net Punting Yards

52.3 at Indianapolis Colts, Jan 06, 2007 51 vs. Baltimore Ravens, Jan 09, 2011 45.8 vs. Pittsburgh Steelers, Jan 15, 2017 45.3 at Houston Texans, Jan 09, 2016 39 at Indianapolis Colts, Jan 04, 2014 286 at Indianapolis Colts, Jan 06, 2007 181 at Houston Texans, Jan 09, 2016

174 vs. Pittsburgh Steelers, Jan 15, 2017 113 vs. Baltimore Ravens, Jan 09, 2011 85 at New England Patriots, Jan 16, 2016 Net Punting Avg 47.7 at Indianapolis Colts, Jan 06, 2007

45.3 at Houston Texans, Jan 09, 2016 43.5 vs. Pittsburgh Steelers, Jan 15, 2017 39 at Indianapolis Colts, Jan 04, 2014 37.7 vs. Baltimore Ravens, Jan 09, 2011 66 at Indianapolis Colts, Jan 06, 2007

Longest Punts

56 at Houston Texans, Jan 09, 2016 54 vs. Pittsburgh Steelers, Jan 15, 2017 54 vs. Baltimore Ravens, Jan 09, 2011 47 at Indianapolis Colts, Jan 04, 2014 3 at Houston Texans, Jan 09, 2016 2 at New England Patriots, Jan 16, 2016

1 vs. Pittsburgh Steelers, Jan 15, 2017 1 at Indianapolis Colts, Jan 04, 2014 1 vs. Baltimore Ravens, Jan 09, 2011

...1 more at 1.

						OPP		NET							
	OPPONENT		NO.	YDS.	AVG.	RET.	YDS.	YDS.	AVG	TB	IN20	LG	BK	W/L	SCORE
09/11	JETS	Р	2	97	48.5	2	8	89	44.5	0	0	50	0	W	27-7
09/18	at Raiders	Р	3	120	40.0	2	34	66	22.0	1	1	49	0	W	23-17
09/26	at Broncos	Р	6	227	37.8	2	1	206	34.3	1	2	52	0	L	10-30
10/02	EAGLES	Р	4	192	48.0	2	2	170	42.5	1	1	62	0	L	31-37
10/16	REDSKINS	Р	5	168	33.6	0	0	168	33.6	0	2	42	0	W	28-21
10/21	at Dolphins	Р	5	227	45.4	2	55	172	34.4	0	3	56	0	W	30-20
10/30	at Chargers	Р	6	238	39.7	3	29	209	34.8	0	2	53	0	L	20-28
11/06	RAIDERS	Р	5	209	41.8	2	-6	215	43.0	0	3	49	0	W	27-23
11/13	at Bills	Р	3	106	35.3	0	0	106	35.3	0	3	50	0	L	3-14
11/20	at Texans	Р	4	159	39.8	1	37	102	25.5	1	1	48	0	W	45-17
11/27	PATRIOTS	Р	3	108	36.0	2	9	99	33.0	0	1	43	0	W	26-16
12/04	BRONCOS	Р	2	76	38.0	1	1	55	27.5	1	0	41	0	W	31-27
12/11	at Cowboys	Р	5	193	38.6	0	0	193	38.6	0	3	44	0	L	28-31
12/17	at Giants	Р	5	192	38.4	1	-4	196	39.2	0	4	48	0	L	17-27
12/24	CHARGERS	Р	5	153	30.6	2	3	150	30.0	0	1	42	0	W	20-7
01/01	BENGALS	Р	2	99	49.5	1	10	89	44.5	0	0	51	0	W	37-3
2005 1	TOTALS	16	65	2,564	39.4	23	179	2,285	35.2	5	27	62	0	10-6	

2006 GAME-BY-GAME REGULAR SEASON STATISTICS (CHIEFS)

						OPP		NET							
	OPPONENT		NO.	YDS.	AVG.	RET.	YDS.	YDS.	AVG	TB	IN20	LG	BK	W/L	SCORE
09/10	BENGALS	Р	4	165	41.3	1	2	163	40.8	0	1	47	0	L	10-23
09/17	at Broncos	Р	6	281	46.8	2	7	234	39.0	2	3	53	0	L	6-9+
10/01	49ERS	Р	3	137	45.7	1	2	135	45.0	0	1	59	0	W	41-0
10/08	at Cardinals	Р	6	304	50.7	2	21	243	40.5	2	1	62	0	W	23-20
10/15	at Steelers	Р	7	341	48.7	5	55	286	40.9	0	2	59	0	L	7-45
10/22	CHARGERS	Р	5	237	47.4	2	52	185	37.0	0	2	58	0	W	30-27
10/29	SEAHAWKS	Р	1	50	50.0	1	11	39	39.0	0	0	50	0	W	35-28
11/05	at Rams	Р	6	262	43.7	2	-2	264	44.0	0	3	53	0	W	31-17
11/12	at Dolphins	Р	8	325	40.6	4	56	269	33.6	0	1	52	0	L	10-13
11/19	RAIDERS	Р	3	123	41.0	1	-1	124	41.3	0	1	46	0	W	17-13
11/23	BRONCOS	Р	2	75	37.5	1	0	75	37.5	0	2	51	0	W	19-10
12/03	at Browns	Р	3	135	45.0	3	10	125	41.7	0	0	50	0	L	28-31+
12/10	RAVENS	Р	3	108	36.0	2	-2	110	36.7	0	2	51	0	L	10-20
12/17	at Chargers	Р	7	283	40.4	3	19	264	37.7	0	1	50	0	L	9-20
12/23	at Raiders	Р	3	161	53.7	1	7	154	51.3	0	2	72	0	W	20-9
12/31	JAGUARS	Р	4	158	39.5	1	17	121	30.3	1	1	60	0	W	35-30
2006 T	OTALS	16	71	3,145	44.3	32	254	2,791	39.3	5	23	72	0	9-7	

+ - Overtime

2007 GAME-BY-GAME REGULAR SEASON STATISTICS (CHIEFS)

						OPP		NET							
	OPPONENT		NO.	YDS.	AVG.	RET.	YDS.	YDS.	AVG	TB	IN20	LG	BK	W/L	SCORE
09/09	at Texans	Р	4	182	45.5	4	14	168	42.0	0	0	53	0	L	3-20
09/16	at Bears	Р	8	346	43.3	5	143	183	22.9	1	1	52	0	L	10-20
09/23	VIKINGS	Р	6	293	48.8	3	27	226	37.7	2	0	65	0	W	13-10
09/30	at Chargers	Р	4	204	51.0	3	28	156	39.0	1	1	61	0	W	30-16
10/07	JAGUARS	Р	7	322	46.0	4	28	274	39.1	1	2	55	0	L	7-17
10/14	BENGALS	Р	7	326	46.6	4	14	312	44.6	0	4	56	0	W	27-20
10/21	at Raiders	Р	8	371	46.4	5	27	344	43.0	0	2	55	0	W	12-10
11/04	PACKERS	Р	7	320	45.7	4	32	288	41.1	0	3	56	0	L	22-33
11/11	BRONCOS	Р	3	131	43.7	1	-5	136	45.3	0	1	54	0	L	11-27
11/18	at Colts	Р	5	184	36.8	2	16	168	33.6	0	1	44	0	L	10-13
11/25	RAIDERS	Р	3	110	36.7	0	0	110	36.7	0	1	50	0	L	17-20
12/02	CHARGERS	Р	6	278	46.3	3	3	255	42.5	1	1	81	0	L	10-24
12/09	at Broncos	Р	8	370	46.3	4	14	356	44.5	0	3	58	0	L	7-41
12/16	TITANS	Р	4	178	44.5	3	20	158	39.5	0	2	55	0	L	17-26
12/23	at Lions	Р	5	265	53.0	3	30	215	35.8	1	0	65	1	L	20-25
12/30	at Jets	Р	10	442	44.2	2	-4	406	40.6	2	5	60	0	L	10-13+
2007 T	OTALS	16	95	4,322	45.5	50	387	3,755	39.1	9	27	81	1	4-12	

+ - Overtime

						OPP		NET							
	OPPONENT		NO.	YDS.	AVG.	RET.	YDS.	YDS.	AVG	TB	IN20	LG	BK	W/L	SCORE
09/07	at Patriots	Р	6	259	43.2	2	2	237	39.5	1	3	55	0	L	10-17
09/14	RAIDERS	Р	8	395	49.4	6	46	349	43.6	0	5	73	0	L	8-23
09/21	at Falcons	Р	6	309	51.5	6	37	272	45.3	0	2	57	0	L	14-38
09/28	BRONCOS	Р	3	133	44.3	1	36	97	32.3	0	2	54	0	W	33-19
10/05	at Panthers	Р	7	343	49.0	5	68	275	39.3	0	1	57	0	L	0-34
10/19	TITANS	Р	7	333	47.6	2	2	291	41.6	2	1	66	0	L	10-34
10/26	at Jets			IN	IACTIVE									L	24-28
11/02	BUCCANEERS			IN	IACTIVE									L	27-30+
11/09	at Chargers	Р	6	244	40.7	1	-2	246	41.0	0	4	48	0	L	19-20
11/16	SAINTS	Р	4	133	33.3	0	0	133	33.3	0	2	38	0	L	20-30
11/23	BILLS	Р	3	110	36.7	0	0	110	36.7	0	0	39	0	L	31-54
11/30	at Raiders	Р	5	202	40.4	1	0	182	36.4	1	1	62	0	W	20-13
12/07	at Broncos	Р	3	153	51.0	0	0	113	37.7	2	1	56	0	L	17-24
12/14	CHARGERS	Р	5	182	36.4	1	4	178	35.6	0	1	41	0	L	21-22
12/21	DOLPHINS	Р	1	31	31.0	0	0	31	31.0	0	1	31	0	L	31-38
12/28	at Bengals	Р	6	283	47.2	3	16	227	37.8	2	3	55	0	L	6-16
2008 1	TOTALS	14	70	3,110	44.4	28	209	2,741	39.2	8	27	73	0	2-14	

2009 GAME-BY-GAME REGULAR SEASON STATISTICS (CHIEFS)

						OPP		NET							
	OPPONENT		NO.	YDS.	AVG.	RET.	YDS.	YDS.	AVG	TB	IN20	LG	BK	W/L	SCORE
09/13	at Ravens	Р	5	246	49.2	3	9	237	47.4	0	2	61	0	L	24-38
09/20	RAIDERS	Р	5	218	43.6	2	0	198	39.6	1	2	55	0	L	10-13
09/27	at Eagles	Р	9	399	44.3	2	-3	402	44.7	0	3	64	0	L	14-34
10/04	GIANTS	Р	7	339	48.4	3	19	320	45.7	0	2	59	0	L	16-27
10/11	COWBOYS	Р	8	330	41.3	2	0	330	41.3	0	4	57	0	L	20-26+
10/18	at Redskins	Р	7	273	39.0	4	19	234	33.4	1	3	50	0	W	14-6
10/25	CHARGERS	Р	5	241	48.2	1	18	203	33.8	1	3	53	1	L	7-37
11/08	at Jaguars	Р	7	326	46.6	1	44	282	40.3	0	4	70	0	L	21-24
11/15	at Raiders	Р	6	283	47.2	3	-2	285	47.5	0	4	61	0	W	16-10
11/22	STEELERS	Р	6	287	47.8	3	27	240	40.0	1	2	51	0	W	27-24+
11/29	at Chargers	Р	4	161	40.3	1	0	161	40.3	0	2	46	0	L	14-43
12/06	BRONCOS	Р	7	376	53.7	6	83	293	41.9	0	1	63	0	L	13-44
12/13	BILLS	Р	5	167	33.4	0	0	147	29.4	1	1	38	0	L	10-16
12/20	BROWNS	Р	6	274	45.7	5	40	234	39.0	0	3	59	0	L	34-41
12/27	at Bengals	Р	6	282	47.0	2	22	240	40.0	1	3	60	0	L	10-17
01/03	at Broncos	Р	3	159	53.0	2	9	150	50.0	0	2	65	0	W	44-24
2009 T	OTALS	16	96	4,361	45.4	40	285	3,956	40.8	6	41	70	1	4-12	

+ - Overtime

2010 GAME-BY-GAME REGULAR SEASON STATISTICS (CHIEFS)

						OPP		NET							
	OPPONENT		NO.	YDS.	AVG.	RET.	YDS.	YDS.	AVG	TB	IN20	LG	BK	W/L	SCORE
09/13	CHARGERS	Р	9	344	38.2	5	33	311	34.6	0	3	51	0	W	21-14
09/19	at Browns	Р	6	249	41.5	1	5	224	37.3	1	2	59	0	W	16-14
09/26	49ERS	Р	4	177	44.3	1	0	177	44.3	0	3	59	0	W	31-10
10/10	at Colts	Р	4	212	53.0	3	4	208	52.0	0	0	60	0	L	9-19
10/17	at Texans	Р	4	202	50.5	1	0	162	40.5	2	1	59	0	L	31-35
10/24	JAGUARS	Р	3	136	45.3	1	49	87	29.0	0	1	50	0	W	42-20
10/31	BILLS	Р	6	260	43.3	2	42	178	29.7	2	3	56	0	W	13-10+
11/07	at Raiders	Р	8	351	43.9	6	30	301	37.6	1	1	60	0	L	20-23+
11/14	at Broncos	Р	3	130	43.3	2	27	103	34.3	0	1	44	0	L	29-49
11/21	CARDINALS	Р	5	264	52.8	2	11	213	42.6	2	1	64	0	W	31-13
11/28	at Seahawks	Р	4	182	45.5	1	-2	184	36.8	0	3	55	1	W	42-24
12/05	BRONCOS	Р	7	293	41.9	3	37	256	36.6	0	4	59	0	W	10-6
12/12	at Chargers	Р	8	365	45.6	5	76	289	36.1	0	3	61	0	L	0-31
12/19	at Rams	Р	6	285	47.5	3	48	217	36.2	1	3	72	0	W	27-13
12/26	TITANS	Р	5	232	46.4	3	1	211	42.2	1	1	56	0	W	34-14
01/02	RAIDERS	Р	6	226	37.7	3	0	226	37.7	0	3	50	0	L	10-31
2010 T	OTALS	16	88	3,908	44.4	42	361	3,347	37.6	10	33	72	1	10-6	

+ - Overtime

						OPP		NET							
	OPPONENT		NO.	YDS.	AVG.	RET.	YDS.	YDS.	AVG	TB	IN20	LG	BK	W/L	SCORE
09/11	BILLS	Р	8	328	41.0	4	35	293	36.6	0	0	58	0	L	7-41
09/18	at Lions	Р	5	198	39.6	1	7	191	38.2	0	2	44	0	L	3-48
09/25	at Chargers	Р	4	182	45.5	2	9	173	43.3	0	1	53	0	L	17-20
10/02	VIKINGS	Р	3	146	48.7	1	12	134	44.7	0	2	61	0	W	22-17
10/09	at Colts	Р	6	269	44.8	1	2	247	41.2	1	2	60	0	W	28-24
10/23	at Raiders	Р	7	368	52.6	4	39	329	47.0	0	3	65	0	W	28-0
10/31	CHARGERS	Р	5	286	57.2	3	53	233	46.6	0	1	68	0	W	23-20+
11/06	DOLPHINS	Р	5	229	45.8	4	51	178	35.6	0	0	57	0	L	3-31
11/13	BRONCOS	Р	7	339	48.4	2	16	283	40.4	2	3	67	0	L	10-17
11/21	at Patriots	Р	5	199	39.8	2	81	118	23.6	0	3	56	0	L	3-34
11/27	STEELERS	Р	3	112	37.3	0	0	112	37.3	0	0	46	0	L	9-13
12/04	at Bears	Р	11	447	40.6	3	39	388	35.3	1	2	53	0	W	10-3
12/11	at Jets	Р	7	359	51.3	4	43	316	45.1	0	3	61	0	L	10-37
12/18	PACKERS	Р	2	99	49.5	1	0	99	49.5	0	0	54	0	W	19-14
12/24	RAIDERS	Р	3	146	48.7	2	1	145	48.3	0	1	54	0	L	13-16+
01/01	at Broncos	Р	8	377	47.1	2	23	334	41.8	1	4	58	0	W	7-3
2011 T	OTALS	16	89	4,084	45.9	36	411	3,573	40.1	5	27	68	0	7-9	

+ - Overtime

2012 GAME-BY-GAME REGULAR SEASON STATISTICS (CHIEFS)

						OPP		NET							
	OPPONENT		NO.	YDS.	AVG.	RET.	YDS.	YDS.	AVG	TB	IN20	LG	BK	W/L	SCORE
09/09	FALCONS	Р	1	47	47.0	0	0	47	47.0	0	1	47	0	L	24-40
09/16	at Bills	Р	7	313	44.7	3	98	195	27.9	1	2	66	0	L	17-35
09/23	at Saints	Р	5	208	41.6	1	2	206	41.2	0	4	55	0	W	27-24+
09/30	CHARGERS	Р	4	205	51.3	1	0	205	51.3	0	3	60	0	L	20-37
10/07	RAVENS	Р	5	236	47.2	1	10	226	45.2	0	3	58	0	L	6-9
10/14	at Buccaneers	Р	6	276	46.0	3	21	255	42.5	0	3	62	0	L	10-38
10/28	RAIDERS	Р	5	236	47.2	3	38	198	39.6	0	2	57	0	L	16-26
11/01	at Chargers	Р	1	43	43.0	1	2	41	41.0	0	0	43	0	L	13-31
11/12	at Steelers	Р	8	337	42.1	3	4	313	39.1	1	5	57	0	L	13-16+
11/18	BENGALS	Р	7	356	50.9	4	24	312	44.6	1	4	68	0	L	6-28
11/25	BRONCOS	Р	6	272	45.3	0	0	232	38.7	2	4	58	0	L	9-17
12/02	PANTHERS	Р	3	128	42.7	1	12	116	38.7	0	2	55	0	W	27-21
12/09	at Browns	Р	7	336	48.0	4	144	192	27.4	0	4	57	0	L	7-30
12/16	at Raiders	Р	7	383	54.7	0	0	363	51.9	1	4	71	0	L	0-15
12/23	COLTS	Р	3	138	46.0	0	0	118	39.3	1	1	53	0	L	13-20
12/30	at Broncos	Р	8	373	46.6	2	7	366	45.8	0	3	59	0	L	3-38
2012 1	TOTALS	16	83	3,887	46.8	27	362	3,385	40.8	7	45	71	0	2-14	

+ - Overtime

2013 GAME-BY-GAME REGULAR SEASON STATISTICS (CHIEFS)

						OPP		NET							
	OPPONENT		NO.	YDS.	AVG.	RET.	YDS.	YDS.	AVG	TB	IN20	LG	BK	W/L	SCORE
09/08	at Jaguars	Р	9	363	40.3	1	0	323	32.3	2	5	58	1	W	28-2
09/15	COWBOYS	Р	7	307	43.9	1	22	265	37.9	1	5	65	0	W	17-16
09/19	at Eagles	Р	5	218	43.6	3	14	204	40.8	0	3	53	0	W	26-16
09/29	GIANTS	Р	5	223	44.6	4	35	188	37.6	0	2	56	0	W	31-7
10/06	at Titans	Р	6	225	37.5	4	18	207	34.5	0	0	54	0	W	26-17
10/13	RAIDERS	Р	8	392	49.0	3	34	338	42.3	1	4	60	0	W	24-7
10/20	TEXANS	Р	4	174	43.5	1	6	168	42.0	0	2	63	0	W	17-16
10/27	BROWNS	Р	5	240	48.0	4	19	221	44.2	0	1	56	0	W	23-17
11/03	at Bills	Р	6	317	52.8	3	27	270	45.0	1	4	59	0	W	23-13
11/17	at Broncos	Р	7	358	51.1	3	17	281	40.1	3	1	60	0	L	17-27
11/24	CHARGERS	Р	4	178	44.5	1	5	173	43.3	0	1	48	0	L	38-41
12/01	BRONCOS	Р	5	229	45.8	3	5	224	44.8	0	3	58	0	L	28-35
12/08	at Redskins	Р	2	84	42.0	0	0	64	32.0	1	0	47	0	W	45-10
12/15	at Raiders	Р	4	198	49.5	1	6	172	43.0	1	2	61	0	W	56-31
12/22	COLTS	Р	5	270	54.0	4	32	238	47.6	0	2	61	0	L	7-23
12/29	at Chargers	Р	5	229	45.8	2	6	203	40.6	1	0	54	0	L	24-27+
2013 T	OTALS	16	87	4,005	46.0	38	246	3,539	40.2	11	35	65	1	11-5	

+ - Overtime

						OPP		NET							
	OPPONENT		NO.	YDS.	AVG.	RET.	YDS.	YDS.	AVG	TB	IN20	LG	BK	W/L	SCORE
09/07	TITANS	Р	5	213	42.6	1	-2	215	43.0	0	2	52	0	L	10-26
09/14	at Broncos	Р	2	80	40.0	0	0	80	40.0	0	2	40	0	L	17-24
09/21	at Dolphins	Р	5	255	51.0	3	11	244	48.8	0	2	64	0	W	34-15
09/29	PATRIOTS	Р	4	180	45.0	2	10	170	42.5	0	4	54	0	W	41-14
10/05	at 49ers	Р	4	161	40.3	0	0	141	35.3	1	1	51	0	L	17-22
10/19	at Chargers	Р	4	173	43.3	0	0	153	38.3	1	2	51	0	W	23-20
10/26	RAMS	Р	4	182	45.5	2	42	140	35.0	0	3	55	0	W	34-7
11/02	JETS	Р	4	153	38.3	1	3	150	37.5	0	2	45	0	W	24-10
11/09	at Bills	Р	8	368	46.0	6	50	298	37.3	1	1	55	0	W	17-13
11/16	SEAHAWKS	Р	2	104	52.0	1	10	94	47.0	0	1	53	0	W	24-20
11/20	at Raiders	Р	7	297	42.4	2	5	292	41.7	0	4	69	0	L	20-24
11/30	BRONCOS	Р	5	218	43.6	4	41	177	35.4	0	0	47	0	L	16-29
12/07	at Cardinals	Р	4	197	49.3	2	6	171	42.8	1	0	53	0	L	14-17
12/14	RAIDERS	Р	7	279	39.9	2	1	258	36.9	1	5	62	0	W	31-13
12/21	at Steelers	Р	1	48	48.0	0	0	48	48.0	0	1	48	0	L	12-20
12/28	CHARGERS	Р	5	256	51.2	3	13	243	48.6	0	1	61	0	W	19-7
2014 T	OTALS	16	71	3,164	44.6	29	190	2,874	40.5	5	31	69	0	9-7	

2015 GAME-BY-GAME REGULAR SEASON STATISTICS (CHIEFS)

						OPP		NET							
	OPPONENT		NO.	YDS.	AVG.	RET.	YDS.	YDS.	AVG	TB	IN20	LG	BK	W/L	SCORE
09/13	at Texans	Р	7	307	43.9	4	14	253	36.1	2	4	56	0	W	27-20
09/17	BRONCOS	Р	4	210	52.5	0	0	210	52.5	0	1	58	0	L	24-31
09/28	at Packers	Р	6	301	50.2	4	30	271	45.2	0	2	61	0	L	28-38
10/04	at Bengals	Р	1	62	62.0	1	7	55	55.0	0	0	62	0	L	21-36
10/11	BEARS	Р	7	331	47.3	3	20	291	41.6	1	4	55	0	L	17-18
10/18	at Vikings	Р	6	250	41.7	2	14	236	39.3	0	3	55	0	L	10-16
10/25	STEELERS	Р	3	164	54.7	1	2	162	54.0	0	0	57	0	W	23-13
11/01	LIONS	Р	4	164	41.0	1	2	162	40.5	0	3	46	0	W	45-10
11/15	at Broncos	Р	5	226	45.2	1	11	215	43.0	0	4	59	0	W	29-13
11/22	at Chargers	Р	5	203	40.6	1	0	203	40.6	0	4	43	0	W	33-3
11/29	BILLS	Р	3	117	39.0	1	5	112	37.3	0	0	41	0	W	30-22
12/06	at Raiders	Р	5	250	50.0	3	21	229	45.8	0	2	55	0	W	34-20
12/13	CHARGERS	Р	4	154	38.5	0	0	134	33.5	1	2	48	0	W	10-3
12/20	at Ravens	Р	5	232	46.4	2	27	205	41.0	0	3	57	0	W	34-14
12/27	BROWNS	Р	5	184	36.8	2	17	147	29.4	1	1	47	0	W	17-13
01/03	RAIDERS	Р	5	178	35.6	0	0	178	35.6	0	4	41	0	W	23-17
2015 TC	OTALS	16	75	3,333	44.4	26	170	3,063	40.8	5	37	62	0	11-5	

2016 GAME-BY-GAME REGULAR SEASON STATISTICS (CHIEFS)

						OPP		NET							
	OPPONENT		NO.	YDS.	AVG.	RET.	YDS.	YDS.	AVG	TB	IN20	LG	BK	W/L	SCORE
09/11	CHARGERS	Р	5	197	39.4	2	8	169	33.8	1	1	50	0	W	33-27+
09/18	at Texans	Р	6	285	47.5	4	12	273	45.5	0	3	57	0	L	12-19
09/25	JETS	Р	4	172	43.0	1	12	160	40.0	0	2	48	0	W	24-3
10/02	at Steelers	Р	6	257	42.8	1	4	233	38.8	1	3	58	0	L	14-43
10/16	at Raiders	Р	3	122	40.7	2	13	109	36.3	0	2	46	0	W	26-10
10/23	SAINTS	Р	4	191	47.8	2	10	141	35.3	2	1	60	0	W	27-21
10/30	at Colts	Р	5	245	49.0	2	5	240	48.0	0	3	54	0	W	30-14
11/06	JAGUARS	Р	7	353	50.4	4	34	319	45.6	0	4	59	0	W	19-14
11/13	at Panthers	Р	5	245	49.0	1	9	216	43.2	1	2	64	0	W	20-17
11/20	BUCCANEERS	Р	3	130	43.3	1	13	117	39.0	0	1	58	0	L	17-19
11/27	at Broncos	Р	9	431	47.9	5	14	397	44.1	1	5	61	0	W	30-27+
12/04	at Falcons	Р	3	150	50.0	1	-1	111	37.0	2	0	61	0	W	29-28
12/08	RAIDERS	Р	5	168	33.6	1	2	166	33.2	0	5	39	0	W	21-13
12/18	TITANS	Р	6	273	45.5	2	22	231	38.5	1	2	57	0	L	17-19
12/25	BRONCOS	Р	4	164	41.0	1	0	164	41.0	0	3	52	0	W	33-10
01/01	at Chargers	Р	1	44	44.0	0	0	44	44.0	0	1	44	0	W	37-27
2016 1	OTALS	16	76	3,427	45.1	30	157	3,090	40.7	9	38	64	0	12-4	

+ - Overtime

						OPP		NET							
	OPPONENT		NO.	YDS.	AVG.	RET.	YDS.	YDS.	AVG	TB	IN20	LG	BK	W/L	SCORE
01/06	at Colts	Р	6	314	52.3	3	28	286	47.7	0	1	66	0	L	8-23
2006 T	TOTALS	1	6	314	52.3	3	28	286	47.7	0	1	66	0	0-1	

2010 GAME-BY-GAME PLAYOFF STATISTICS (CHIEFS)

	OPPONENT		NO.	YDS.	AVG.	OPP RET.	YDS.	NET YDS.	AVG	ТВ	IN20	LG	вк	W/L	SCORE
01/09	RAVENS	Р	3	153	51.0	0	0	113	37.7	2	1	54	0	L	7-30
2010 T	OTALS	1	3	153	51.0	0	0	113	37.7	2	1	54	0	0-1	

2013 GAME-BY-GAME PLAYOFF STATISTICS (CHIEFS)

	OPPONENT		NO.	YDS.	AVG.	OPP RET.	YDS.	NET YDS.	AVG	тв	IN20	LG	BK	W/L	SCORE
01/04	at Colts	Р	2	78	39.0	0	0	78	39.0	0	1	47	0	L	44-45
2013 1	TOTALS	1	2	78	39.0	0	0	78	39.0	0	1	47	0	0-1	

2015 GAME-BY-GAME PLAYOFF STATISTICS (CHIEFS)

						OPP		NET							
	OPPONENT		NO.	YDS.	AVG.	RET.	YDS.	YDS.	AVG	TB	IN20	LG	BK	W/L	SCORE
01/09	at Texans	Р	4	181	45.3	0	0	181	45.3	0	3	56	0	W	30-0
01/16	at Patriots	Р	3	107	35.7	1	22	85	28.3	0	2	42	0	L	20-27
2015 T	TOTALS	2	7	288	41.1	1	22	266	38.0	0	5	56	0	1-1	

	OPPONENT		NO.	YDS.	AVG.	OPP RET.	YDS.	NET YDS.	AVG	ТВ	IN20	LG	BK	W/L	SCORE
01/15	STEELERS	Р	4	183	45.8	2	9	174	43.5	0	1	54	0	L	16-18
2016 1	OTALS	1	4	183	45.8	2	9	174	43.5	0	1	54	0	0-1	



CHRIS CONLEY Wide receiver



6-3 • 205 • Born: 10/25/92

Dallas, Ga. • NFL Exp: Third Season (3rd with Chiefs)

GP/GS (Playoffs) 32/16 (3/1)

D3a-15 • Georgia

 \bullet Wide receiver enters his third NFL season in Kansas City in 2017.

• In his first career postseason game, he caught a nine yard pass from Alex Smith for a touchdown against

Houston in the AFC Wild Card game.

Transactions:

Entered the NFL as the first of two third-round picks (76th overall) in the 2015 NFL Draft.

COLLEGE

Appeared in 49 games (23 starts), recording 117 receptions for 1,938 yards (16.6 avg.) and 20 TDs ... Recorded five 100-yard receiving games in college career ... Named SEC Scholar Athlete of the Year in 2014 ... Led his team in receiving yards in 2013 and 2014 ... Set a Georgia bowl record 87-yard TD catch in the Capital One Bowl vs. Nebraska.

- Attended North Paulding High School in Dallas, Ga.
- Graduated high school in December to enroll early at Georgia.
- Named to the SuperPrep All-Dixie team and PrepStar All-Southeast Region team.
- Tallied 61 receptions for 1,021 yards and 15 touchdowns during senior season and 81 passes for 848 yards and six touchdowns as a junior.
- Totaled 45 tackles on defense as a safety.
- Ranked the No. 45 wide receiver in the nation and No. 29 prospect (all positions) in Georgia by Rivals.com.

	CHR	IS CC	ONLEY	′- NFL	REGL	ILAR	SEAS	ZON 2	TATIS	TICS		
				RUS	SHING				REC	EIVING		
TEAM	GP	GS	NO.	YDS.	AVG.	LG	TD	NO.	YDS	AVG	LG	TD
2015 Chiefs	16	5	0	0	0.0	0	0	17	199	11.7	44	1
2016 Chiefs	16	11	0	0	0.0	0	0	44	530	12.0	39	0
NFL TOTALS	32	16	0	0	0.0	0	0	61	729	12.0	44	1

CHRIS CONLEY - NFL PLAYOFF STATISTICS												
	RUSHING							RECEIVING				
TEAM	GP	GS	NO.	YDS.	AVG.	LG	TD	NO.	YDS	AVG	LG	TD
2015 Chiefs	2	0	0	0	0.0	0	0	6	42	7.0	16	1
2016 Chiefs	1	1	0	0	0.0	0	0	2	19	9.5	12	0
NFL TOTALS	3	1	0	0	0.0	0	0	8	61	7.6	16	1

(CHR	IZ COV	VLEY -	NFL RE	GUL	AR SE	ΑΣΟΛ	I RET	URN S	TATIS	TICS	
			KICKOFF	RETURNS	5			Р	UNT RET	JRNS		
TE.	AM	RET.	YDS.	AVG.	LG	TD	NO.	FC	YDS	AVG	LG	TD
2015 Ch	niefs	1	14	14.0	14	0	0	0	0	0.0	0	0
2016 Ch	niefs	0	0	0.0	0	0	0	0	0	0.0	0	0
NFL TOTALS	5	1	14	14.0	14	0	0	0	0	0.0	0	0

	CHRIS	CONL	EY - N	FL PL	AYOF	F RET	URN	STATI	STICS		
		KICKOFF	RETURNS	,			Р	UNT RET	URNS		
TEAM	RET.	YDS.	AVG.	LG	TD	NO.	FC	YDS	AVG	LG	TD
2015 Chiefs	0	0	0.0	0	0	0	0	0	0.0	0	0
2016 Chiefs	0	0	0.0	0	0	0	0	0	0.0	0	0
NFL TOTALS	0	0	0.0	0	0	0	0	0	0.0	0	0

SINGLE-GAME HIGHS

Receptions 6 at Pittsburgh Steelers, Oct 02, 2016 6 vs. Pittsburgh Steelers, Oct 25, 2015

4 at San Diego Chargers, Jan 01, 2017 4 vs. Tampa Bay Buccaneers, Nov 20, 2016

...1 more at 4.

Receiving Yards 70 vs. Oakland Raiders, Dec 08, 2016

70 at Pittsburgh Steelers, Oct 02, 2016 63 vs. Pittsburgh Steelers, Oct 25, 2015 59 at Indianapolis Colts, Oct 30, 2016 55 at San Diego Chargers, Jan 01, 2017

Longest Receptions 44 at Cincinnati Bengals, Oct 04, 2015

Receiving TDs

All-purpose yards

39 vs. Oakland Raiders, Dec 08, 2016 33 at Indianapolis Colts, Oct 30, 2016 31 vs. Oakland Raiders, Dec 08, 2016 25 vs. Pittsburgh Steelers, Oct 25, 2015 1 vs. Pittsburgh Steelers, Oct 25, 2015 70 vs. Oakland Raiders, Dec 08, 2016

70 at Pittsburgh Steelers, Oct 02, 2016 63 vs. Pittsburgh Steelers, Oct 25, 2015 59 at Indianapolis Colts, Oct 30, 2016 55 at San Diego Chargers, Jan 01, 2017

Kickoff Returns 1 vs. Oakland Raiders, Jan 03, 2016

Most TDs

Kickoff Return Yards 14 vs. Oakland Raiders, Jan 03, 2016 Longest Kickoff Return 14 vs. Oakland Raiders, Jan 03, 2016 Special Team Tackles 2 at Baltimore Ravens, Dec 20, 2015 1 vs. Cleveland Browns, Dec 27, 2015

1 at Oakland Raiders, Dec 06, 2015 Miscellaneous Tackles 1 at Houston Texans, Sep 18, 2016 1 vs. Pittsburgh Steelers, Oct 25, 2015

SINGLE-GAME HIGHS - POST SEASON

Receptions 5 at New England Patriots, Jan 16, 2016

2 vs. Pittsburgh Steelers, Jan 15, 2017 1 at Houston Texans, Jan 09, 2016

Receiving Yards 33 at New England Patriots, Jan 16, 2016 19 vs. Pittsburgh Steelers, Jan 15, 2017

9 at Houston Texans, Jan 09, 2016

Longest Receptions 16 at New England Patriots, Jan 16, 2016

12 vs. Pittsburgh Steelers, Jan 15, 2017 10 at New England Patriots, Jan 16, 2016 9t at Houston Texans, Jan 09, 2016 7 vs. Pittsburgh Steelers, Jan 15, 2017

Receiving TDs 1 at Houston Texans, Jan 09, 2016 All-purpose yards 33 at New England Patriots, Jan 16, 2016

19 vs. Pittsburgh Steelers, Jan 15, 2017 9 at Houston Texans, Jan 09, 2016

Most TDs 1 at Houston Texans, Jan 09, 2016

				KECEIVI	NG			KUSHIN	G			
	OPPONENT	P/S	NO	YDS	LG	TD	ATT	YDS	LG	TD	W/L	SCORE
09/13	at Texans	Р	0	0	0	0	0	0	0	0	W	27-20
09/17	BRONCOS	Р	0	0	0	0	0	0	0	0	L	24-31
09/28	at Packers	Р	1	16	16	0	0	0	0	0	L	28-38
10/04	at Bengals	S	2	53	44	0	0	0	0	0	L	21-36
10/11	BEARS	S	1	6	6	0	0	0	0	0	L	17-18
10/18	at Vikings	Р	3	16	8	0	0	0	0	0	L	10-16
10/25	STEELERS	S	6	63	25	1	0	0	0	0	W	23-13
11/01	LIONS	Р	1	6	6	0	0	0	0	0	W	45-10
11/15	at Broncos	Р	0	0	0	0	0	0	0	0	W	29-13
11/22	at Chargers	Р	1	17	17	0	0	0	0	0	W	33-3
11/29	BILLS	Р	0	0	0	0	0	0	0	0	W	30-22
12/06	at Raiders	Р	0	0	0	0	0	0	0	0	W	34-20
12/13	CHARGERS	S	0	0	0	0	0	0	0	0	W	10-3
12/20	at Ravens	Р	0	0	0	0	0	0	0	0	W	34-14
12/27	BROWNS	S	0	0	0	0	0	0	0	0	W	17-13
01/03	RAIDERS	Р	2	22	16	0	0	0	0	0	W	23-17
2015 TC	TALS	16-5	17	199	44	1	0	0	0	0	11-5	

2016 GAME-BY-GAME REGULAR SEASON STATISTICS (CHIEFS)

				RECEIV	ING			RUSHIN	G			
	OPPONENT	P/S	NO	YDS	LG	TD	ATT	YDS	LG	TD	W/L	SCORE
09/11	CHARGERS	S	4	43	13	0	0	0	0	0	W	33-27+
09/18	at Texans	Р	2	15	10	0	0	0	0	0	L	12-19
09/25	JETS	Р	3	44	20	0	0	0	0	0	W	24-3
10/02	at Steelers	S	6	70	17	0	0	0	0	0	L	14-43
10/16	at Raiders	S	3	26	13	0	0	0	0	0	W	26-10
10/23	SAINTS	S	2	29	18	0	0	0	0	0	W	27-21
10/30	at Colts	S	3	59	33	0	0	0	0	0	W	30-14
11/06	JAGUARS	S	3	28	12	0	0	0	0	0	W	19-14
11/13	at Panthers	S	1	12	12	0	0	0	0	0	W	20-17
11/20	BUCCANEERS	S	4	28	9	0	0	0	0	0	L	17-19
11/27	at Broncos	S	3	26	13	0	0	0	0	0	W	30-27+
12/04	at Falcons	S	0	0	0	0	0	0	0	0	W	29-28
12/08	RAIDERS	Р	2	70	39	0	0	0	0	0	W	21-13
12/18	TITANS	Р	2	11	9	0	0	0	0	0	L	17-19
12/25	BRONCOS	S	2	14	8	0	0	0	0	0	W	33-10
01/01	at Chargers	Р	4	55	17	0	0	0	0	0	W	37-27
2016 TO	OTALS	16-11	44	530	39	0	0	0	0	0	12-4	

+ - Overtime

2015 GAME-BY-GAME PLAYOFF STATISTICS (CHIEFS)

				RECEIVI	NG			RUSHIN	G			
	OPPONENT	P/S	NO	YDS	LG	TD	ATT	YDS	LG	TD	W/L	SCORE
01/09	at Texans	Р	1	9	9t	1	0	0	0	0	W	30-0
01/16	at Patriots	Р	5	33	16	0	0	0	0	0	L	20-27
2015 TO	OTALS	2-0	6	42	16	1	0	0	0	0	1-1	

				KECEIVI	NG			KUSHIN	G			
	OPPONENT	P/S	NO	YDS	LG	TD	ATT	YDS	LG	TD	W/L	SCORE
01/15	STEELERS	S	2	19	12	0	0	0	0	0	L	16-18
2016 T	OTALS	1-1	2	19	12	0	0	0	0	0	0-1	



JORDAN DEVEY GUARD



6-6 • 320 • Born: 01/11/88

American Fork, Utah • NFL Exp: Fifth Season (2nd with Chiefs)

GP/GS (Playoffs) 23/14 (0/0)

W (SF)-16 • Memphis

- Fourth-year guard returns to Kansas City for his second season with the Chiefs in 2017.
- Played in 15 games (nine starts) in 2015 for the San Francisco 49ers.
- Part of an offensive line group that helped the team rush for 230 total yards vs. Minnesota (9/14/15), the most in franchise history during a season opening game.
- Saw action in seven games (four starts) with the New England Patriots.
- Made his NFL debut and first start at right guard in the 2014 season opener for New England at Miami (9/7).
- Made his first career start at left guard vs. NYJ (10/16).

Transactions:

Signed by the Chiefs (1/17/17) ... Signed to the Chiefs practice squad (11/7/16) ... Released by the Chiefs (11/5/16) ... Signed to the Chiefs active roster (9/16/16) ... Signed to Kansas City's practice squad (9/6/16) ... Released by the Chiefs (9/4/16) ... Claimed off waivers by the Chiefs from San Francisco (5/9/16) ... Released from San Francisco (5/6/16)... Resigned with the 49ers (4/4/16)... Traded to the San Francisco 49ers (8/18/15) ... Signed to the New England Patriots on (1/20/14)... Signed to the New England Patriots practice squad (9/3/13) ... Released by Baltimore (9/2/13) ... Signed to the Baltimore practice squad (9/1/13) ... Released by Baltimore (8/30/13) ... Originally entered the NFL as an undrafted free agent with the Baltimore Ravens (5/3/13).

COLLEGE

Played two years at Memphis after transferring from Snow Junior College in Ephraim, Utah ... Started at left guard for the East team at the 2013 East-West Shrine game ... Was on the field for all 1,558 snaps during his two years at Memphis ... Named team MVP after his senior season in 2012 ... Named offensive player of the year in 2010 for Snow Junior College after walking on in 2009.

- Attended American Fork (Utah) High School where he did not play football after suffering from Osgood-Schlatter Disease in junior high.
- Turned down music scholarships as a tuba player in order to serve a two-year church mission in Costa Rica.
- Born in American Fork, Utah.

	JORDAN DEVEY - NFL REGULAR SEASON STATISTICS
TEAM	GP GS
2013 Patriots	s 0 0
2014 Patriots	s 7 4
2015 49ers	15 9
2016 Chiefs	1 1
NFL TOTALS	5 23 14

			JORDAN DEVEY - NFL PLAYOFF STATISTICS
TEAM	GP	GS	
2013 Patriots	5 0	0	
2014 Patriots	6 0	0	
2016 Chiefs	0	0	
NFL TOTALS	0	0	

2013 GAME-BY-GAME REGULAR SEASON STATISTICS (PATRIOTS)

OPPONENT	P/S		W/L	SCORE
09/08 at Bills		PRACTICE SQUAD	W	23-21
09/12 JETS		PRACTICE SQUAD	W	13-10
09/22 BUCCANEERS	5	PRACTICE SQUAD	W	23-3
09/29 at Falcons		PRACTICE SQUAD	W	30-23
10/06 at Bengals		PRACTICE SQUAD	L	6-13
10/13 SAINTS		PRACTICE SQUAD	W	30-27
10/20 at Jets		PRACTICE SQUAD	L	27-30+
10/27 DOLPHINS		PRACTICE SQUAD	W	27-17
11/03 STEELERS		PRACTICE SQUAD	W	55-31
11/18 at Panthers		PRACTICE SQUAD	L	20-24
11/24 BRONCOS		PRACTICE SQUAD	W	34-31+
12/01 at Texans		PRACTICE SQUAD	W	34-31
12/08 BROWNS		PRACTICE SQUAD	W	27-26
12/15 at Dolphins		PRACTICE SQUAD	L	20-24
12/22 at Ravens		PRACTICE SQUAD	W	41-7
12/29 BILLS		PRACTICE SQUAD	W	34-20
2013 TOTALS	0-0		12-4	

2014 GAME-BY-GAME REGULAR SEASON STATISTICS (PATRIOTS)

		20: 1 4: 11:12 2: 4: 11:12 1:12 4 2: 11: 12: 12: 12: 12: 12: 12: 12: 12:	.,	, ,
OPPONENT	P/S		W/L	SCORE
09/07 at Dolphins	S		L	20-33
09/14 at Vikings	S		W	30-7
09/21 RAIDERS	S		W	16-9
09/29 at Chiefs		INACTIVE	L	14-41
10/05 BENGALS	Р		W	43-17
10/12 at Bills	Р		W	37-22
10/16 JETS	S		W	27-25
10/26 BEARS		INACTIVE	W	51-23
11/02 BRONCOS		INACTIVE	W	43-21
11/16 at Colts		INACTIVE	W	42-20
11/23 LIONS		INACTIVE	W	34-9
11/30 at Packers		INACTIVE	L	21-26
12/07 at Chargers		INACTIVE	W	23-14
12/14 DOLPHINS		INACTIVE	W	41-13
12/21 at Jets		INACTIVE	W	17-16
12/28 BILLS	Р		L	9-17
2014 TOTALS	7-4		12-4	

2015 GAME-BY-GAME REGULAR SEASON STATISTICS (49ERS)

OPPONENT	P/S		W/L	SCORE
09/14 VIKINGS	S		W	20-3
09/20 at Steelers	S		L	18-43
09/27 at Cardinals	S		L	7-47
10/04 PACKERS	S		L	3-17
10/11 at Giants	S		L	27-30
10/18 RAVENS	S		W	25-20
10/22 SEAHAWKS	S		L	3-20
11/01 at Rams	S		L	6-27
11/08 FALCONS	S		W	17-16
11/22 at Seahawks	P		L	13-29
11/29 CARDINALS	Р		L	13-19
12/06 at Bears	P		W	26-20+
12/13 at Browns	Р		L	10-24
12/20 BENGALS		INACTIVE	L	14-24
12/27 at Lions	Р		L	17-32
01/03 RAMS	Р		W	19-16+
2015 TOTALS	15-9		5-11	

2016 GAME-BY-GAME REGULAR SEASON STATISTICS (CHIEFS)

OPPONENT	P/S		W/L	SCORE
09/11 CHARGERS		PRACTICE SQUAD	W	33-27+
09/18 at Texans		INACTIVE	L	12-19
09/25 JETS	S		W	24-3
.0/02 at Steelers		INACTIVE	L	14-43
0/16 at Raiders		INACTIVE	W	26-10
.0/23 SAINTS		INACTIVE	W	27-21
0/30 at Colts		INACTIVE	W	30-14
1/06 JAGUARS		PRACTICE SQUAD	W	19-14
1/13 at Panthers		PRACTICE SQUAD	W	20-17
1/20 BUCCANEERS		PRACTICE SQUAD	L	17-19
1/27 at Broncos		PRACTICE SQUAD	W	30-27+
2/04 at Falcons		PRACTICE SQUAD	W	29-28
2/08 RAIDERS		PRACTICE SQUAD	W	21-13
2/18 TITANS		PRACTICE SQUAD	L	17-19
2/25 BRONCOS		PRACTICE SQUAD	W	33-10
1/01 at Chargers		PRACTICE SQUAD	W	37-27
2016 TOTALS	1-1		12-4	

2013 GAME-BY-GAME PLAYOFF STATISTICS (PATRIOTS)

OPPONENT P/S		W/L	SCORE
01/11 COLTS	PRACTICE SQUAD	W	43-22
01/19 at Broncos	PRACTICE SQUAD	L	16-26
2013 TOTALS 0-0		1-1	

2014 GAME-BY-GAME PLAYOFF STATISTICS (PATRIOTS)

OPPONENT F	P/S	W/L	SCORE
01/10 RAVENS	INACTIVE	W	35-31
01/18 COLTS	INACTIVE	W	45-7
02/01 at Seahawks	INACTIVE	W	28-24
2014 TOTALS)-0	3-0	

OPPONENT P/S		W/L	SCORE
01/15 STEELERS	PRACTICE SQUAD	L	16-18
2016 TOTALS 0-0		0-1	



GEHRIG DIETER WIDE RECEIVER





6-3 • 207 • Born: 02/24/93

South Bend, Ind. • NFL Exp: R (R on Chiefs)

GP/GS (Playoffs) 0/0 (0/0)

FA-17 • Alabama

- Rookie wide receiver enters his first season with the Chiefs in 2017.
- Originally entered the NFL as an undrafted free agent with the Chiefs in 2017.


Transactions:

Signed to Kansas City's practice squad (9/3/17) ... Released by Kansas City (9/2/17) ... Originally entered the NFL as an undrafted free agent with the Chiefs in 2017.

COLLEGE

Appeared in 48 games through four seasons with Southern Methodist University, Bowling Green State University and the University of Alabama ... Totaled 1,880 yards on 154 receptions with 16 touchdowns ... Departed from BGSU in 2015 with several single-season accomplishments, then-ranking fourth all-time in school history in single-season receptions (94), tied-seventh in single-season touchdowns (10) and ninth in single-season receiving yards (1,038) ... Gathered second team All-MAC honors after leading the Falcons to a MAC Championship win with seven receptions and 75 yards in the title game ... Played a key role in Alabama's National Title appearance run after starting 11 games and totaling 15 receptions, 214 yards and four touchdowns ... Was active in the 2017 BCS National Championship game, returning one punt for nine yards.

- Born February 24, 1993.
- Native of South Bend, Ind.
- Attended Washington High School where he was a team captain and named Indiana 4A Player of the Year as a senior.
- Departed high school owning national records for receiving yards in a game (437), receiving yards in a 4A state playoff game (168) and career touchdown receptions (49).
- Graduated from Bowling Green State University with a degree in sport management.
- Studied financial planning in graduate school at Alabama.



LAURENT 76 DUVERNA Y-TARDIF GUARD

6-5 • 321 • Born: 02/11/91

Montreal, Quebec • NFL Exp: Fourth Season (4th with Chiefs)

GP/GS (Playoffs) 30/27 (2/2)

D6b-14 • McGill

- Fourth-year offensive lineman enters his fourth NFL season with Kansas City in 2017.
- Became just the second player out of McGill to be selected in the NFL Draft, joining DT Randy Chevrier who was selected in the seventh round (241st overall) by the Jacksonville Jaguars in the 2001 NFL Draft.
- Originally entered the NFL as the second of two sixth-

round draft picks (200th overall) by the Kansas City Chiefs in the 2014 NFL Draft.

Transactions:

Originally entered the NFL as the second of two sixthround draft picks (200th overall) by the Kansas City Chiefs in the 2014 NFL Draft.

COLLEGE

Played in 32 games (29 starts) ... Played on the defensive line in 2010 ... Played on both the offensive and defensive lines as a sophomore and junior (2011-12) ... One of only two players selected to represent the CIS (Canadian Interuniversity Sport) at the East-West Shrine Game in 2014 ... Two-time All-Canadian tackle ... CIS Most Outstanding Lineman as a senior.

PERSONAL

- In his third year of medical school at the time of being drafted.
- Believed to be the first CIS player ever featured in Sports Illustrated (March 2014).
- Earned Academic All-American honors at McGill.
- · First language is French.
- Native of St. Hilaire, Quebec and prepped at College Andre-Grasset in Montreal.

LAURENT DUVERNAY-TARDIF - NFL REGULAR SEASON STATISTICS

TEAM GP GS 2014 Chiefs 0 0 2015 Chiefs 16 13 2016 Chiefs 14 14 NFL 30 27 TOTALS

LAURENT DUVERNAY-TARDIF - NFL PLAYOFF STATISTICS

	TEAM	GP	GS
2015	Chiefs	1	1
2016	Chiefs	1	1
NFL		2	2
TOTA	LS		

OPPONENT	P/S		W/L	SCORE
09/07 TITANS		INACTIVE	L	10-26
09/14 at Broncos		INACTIVE	L	17-24
09/21 at Dolphins		INACTIVE	W	34-15
09/29 PATRIOTS		INACTIVE	W	41-14
10/05 at 49ers		INACTIVE	L	17-22
10/19 at Chargers		INACTIVE	W	23-20
10/26 RAMS		INACTIVE	W	34-7
11/02 JETS		INACTIVE	W	24-10
11/09 at Bills		INACTIVE	W	17-13
11/16 SEAHAWKS		INACTIVE	W	24-20
11/20 at Raiders		INACTIVE	L	20-24
11/30 BRONCOS		INACTIVE	L	16-29
12/07 at Cardinals		INACTIVE	L	14-17
12/14 RAIDERS		INACTIVE	W	31-13
12/21 at Steelers		INACTIVE	L	12-20
12/28 CHARGERS		INACTIVE	W	19-7
2014 TOTALS	0-0		9-7	

2015 GAME-BY-GAME REGULAR SEASON STATISTICS (CHIEFS)

OPPONENT	P/S	W/L	SCORE
09/13 at Texans	S	W	27-20
09/17 BRONCOS	S	L	24-31
09/28 at Packers	S	L	28-38
10/04 at Bengals	Р	L	21-36
10/11 BEARS	Р	L	17-18
10/18 at Vikings	Р	L	10-16
10/25 STEELERS	S	W	23-13
11/01 LIONS	S	W	45-10
11/15 at Broncos	S	W	29-13
11/22 at Chargers	S	W	33-3
11/29 BILLS	S	W	30-22
12/06 at Raiders	S	W	34-20
12/13 CHARGERS	S	W	10-3
12/20 at Ravens	S	W	34-14
12/27 BROWNS	S	W	17-13
01/03 RAIDERS	S	W	23-17
2015 TOTALS	16-13	11-5	

2016 GAME-BY-GAME REGULAR SEASON STATISTICS (CHIEFS)

OPPONENT	P/S		W/L	SCORE
09/11 CHARGERS	S		W	33-27+
09/18 at Texans		INACTIVE	L	12-19
09/25 JETS		INACTIVE	W	24-3
10/02 at Steelers	S		L	14-43
10/16 at Raiders	S		W	26-10
10/23 SAINTS	S		W	27-21
10/30 at Colts	S		W	30-14
11/06 JAGUARS	S		W	19-14
11/13 at Panthers	S		W	20-17
11/20 BUCCANEERS	S		L	17-19
11/27 at Broncos	S		W	30-27+
12/04 at Falcons	S		W	29-28
12/08 RAIDERS	S		W	21-13
12/18 TITANS	S		L	17-19
12/25 BRONCOS	S		W	33-10
01/01 at Chargers	S		W	37-27
2016 TOTALS	14-14		12-4	

+ - Overtime

2015 GAME-BY-GAME PLAYOFF STATISTICS (CHIEFS)

OPPONENT P/S		W/L	SCORE
01/09 at Texans S		W	30-0
01/16 at Patriots	INACTIVE	L	20-27
2015 TOTALS 1-1		1-1	

OPPONENT P/S	W/L	SCORE
01/15 STEELERS S	L	16-18
2016 TOTALS 1-1	0-1	



PARKER EHINGER OFFENSIVE LINEMAN



6-6 • 310 • Born: 12/30/92

Rockford, Mich. • NFL Exp: Second Season (2nd with Chiefs)

GP/GS (Playoffs) 5/4 (0/0) D4a-16 • Cincinnati

• Second-year offensive lineman enters his second year with the Chiefs in 2017.

Transactions:

Originally entered the NFL as the Chiefs fourth round (105th overall) pick of the 2016 NFL Draft.

COLLEGE

Appeared in 52 games (51 starts) ... During his senior year helped the Bearcats offense rank fifth nationally in total offense and fourth in passing offense ... Voted first team All-American Athletic Conference selection.

PERSONAL

- Attended Rockford High School in Rockford, Mich.
- Two-year starter on the offensive line.
- Earned Division 1-2 All-State honors in 2010.
- Named to the Detroit Free Press Dream Team as a senior.
- Additionally played tight end and competed in track and field, throwing the discus and shot put.
- Majored in criminal justice.

PARKER EHINGER - NFL REGULAR SEASON STATISTICS

 TEAM
 GP GS

 2016
 Chiefs
 5
 4

 NFL
 5
 4

 TOTALS

PARKER EHINGER - NFL PLAYOFF STATISTICS

TEAM GP GS
2016 Chiefs 0 0
NFL 0 0
TOTALS

2016 GAME-BY-GAME REGULAR SEASON STATISTICS (CHIEFS)

OPPONENT	P/S		W/L	SCORE
09/11 CHARGERS	S		W	33-27+
09/18 at Texans		INACTIVE	L	12-19
09/25 JETS		INACTIVE	W	24-3
10/02 at Steelers	Р		L	14-43
10/16 at Raiders	S		W	26-10
10/23 SAINTS	S		W	27-21
10/30 at Colts	S		W	30-14
11/06 JAGUARS		RESERVE/INJURED	W	19-14
11/13 at Panthers		RESERVE/INJURED	W	20-17
11/20 BUCCANEERS	5	RESERVE/INJURED	L	17-19
11/27 at Broncos		RESERVE/INJURED	W	30-27+
12/04 at Falcons		RESERVE/INJURED	W	29-28
12/08 RAIDERS		RESERVE/INJURED	W	21-13
12/18 TITANS		RESERVE/INJURED	L	17-19
12/25 BRONCOS		RESERVE/INJURED	W	33-10
01/01 at Chargers		RESERVE/INJURED	W	37-27
2016 TOTALS	5-4		12-4	

+ - Overtime

OPPONENT P/S	5	W/L	SCORE
01/15 STEELERS	RESERVE/INJURED	L	16-18
2016 TOTALS 0-0		0-1	



UKEME ELIGWE LINEBACKER



6-2 • 239 • Born: 04/27/94

Stone Mountain, Ga. • NFL Exp: R (R on Chiefs)

GP/GS (Playoffs) 0/0 (0/0) D5-17 • Georgia Southern

• Rookie linebacker enters his first season with the Chiefs in 2017.

• Originally entered the NFL as a fifth-round pick (183rd overall) by the Kansas City Chiefs in the 2017 NFL Draft.

Transactions:

Originally entered the NFL as a fifth-round pick (183rd overall) by the Kansas City Chiefs in the 2017 NFL Draft.

COLLEGE

A standout linebacker, Eligwe appeared in 25 games throughout his career at both Florida State and Georgia Southern, totaling 134 tackles (83 solo), 4.5 sacks, one interception, three passes defensed, three forced fumbles and one fumble recovery ... Shared the team's Special Team Newcomer Award following his freshman year at Florida State when he appeared in 13-of-14 games and helped the Seminoles to a National Championship ... Utilized a medical redshirt in 2014 and sat out in 2015 after transferring to Georgia Southern ... Started and played in 11 games at UGSO, earning All-Sun Belt Honorable Mention and Sun Belt All-Newcomer Team honors after leading the Eagles in tackles (104), tackles for loss (11) and forced fumbles (three) ... Was an honor roll student at Georgia Southern.

- Born April 27, 1994, in Atlanta.
- Native of Stone Mountain, Ga.
- Attended Stone Mountain High School.
- Was a general studies major at Georgia Southern.



CAMERON ERVING OFFENSIVE LINEMAN



6-5 • 313 • Born: 08/23/92

Moultrie, Ga. • NFL Exp: Third Season (1st with Chiefs)

GP/GS (Playoffs) 29/17 (0/0) T (CLE)-17 • Florida State

- Third-year offensive lineman enters his first season with the Chiefs in 2017.
- Spent two seasons with the Browns playing 29 games (17 starts).
- In 2015 started at LG against the Pittsburgh Steelers earning his first career NFL start.

Transactions:

Traded to Kansas City from Cleveland (8/30/17) ... Originally entered the NFL as a first-round pick (19th overall) by the Cleveland Browns in the 2015 NFL Draft.

COLLEGE

Played in 55 games at Florida State ... Made 42 consecutive starts, including every one of Florida State's 29-game winning streak that stretched over the course of the 2013 and 2014 seasons ... Two-time winner of the Jacobs Blocking Trophy given to the ACC's top blocker as voted on by head coaches and defensive coordinators ... Started his career as a defensive lineman before moving to left tackle where he earned several All-America honors in 2013 ... Moved to center during the 2014 season, earning all-conference honors at two offensive line positions ... Helped Florida State set a school record with 42 rushing TDs, a national record with 723 points and school and conference records in single-season total offense (7,267), points per game (51.6), yards per play (7.67), total TDs (94) and passing TDs (42).

PERSONAL

- Amassed 98 tackles as a defensive tackle during his senior year at Colquitt County High School in Moultrie, Ga.
- Also played basketball and threw shot put and discus in high school.
- Originally recruited to Florida State as a defensive tackle.
- Graduated from Florida State with a degree in social science.

CAMERON ERVING - NFL REGULAR SEASON STATISTICS

TEAM GP GS
2015 Browns 16 4
2016 Browns 13 13
NFL 29 17
TOTALS


+ - Overtime

2015 GAME-BY-GAME REGULAR SEASON STATISTICS (BROWNS)

OPPONENT	P/S	W/L	SCORE
09/13 at Jets	Р	L	10-31
09/20 TITANS	Р	W	28-14
09/27 RAIDERS	Р	L	20-27
10/04 at Chargers	Р	L	27-30
10/11 at Ravens	Р	W	33-30+
10/18 BRONCOS	Р	L	23-26+
10/25 at Rams	Р	L	6-24
11/01 CARDINALS	Р	L	20-34
11/05 at Bengals	Р	L	10-31
11/15 at Steelers	S	L	9-30
11/30 RAVENS	S	L	27-33
12/06 BENGALS	Р	L	3-37
12/13 49ERS	Р	W	24-10
12/20 at Seahawks	Р	L	13-30
12/27 at Chiefs	S	L	13-17
01/03 STEELERS	S	L	12-28
2015 TOTALS	16-4	3-13	

2016 GAME-BY-GAME REGULAR SEASON STATISTICS (BROWNS)

OPPONENT	P/S		W/L	SCORE
09/11 at Eagles	S		L	10-29
09/18 RAVENS	S		L	20-25
09/25 at Dolphins		INACTIVE	L	24-30+
10/02 at Redskins		INACTIVE	L	20-31
10/09 PATRIOTS		INACTIVE	L	13-33
10/16 at Titans	S		L	26-28
10/23 at Bengals	S		L	17-31
10/30 JETS	S		L	28-31
11/06 COWBOYS	S		L	10-35
11/10 at Ravens	S		L	7-28
11/20 STEELERS	S		L	9-24
11/27 GIANTS	S		L	13-27
12/11 BENGALS	S		L	10-23
12/18 at Bills	S		L	13-33
12/24 CHARGERS	S		W	20-17
01/01 at Steelers	S		L	24-27+
2016 TOTALS	13-13		1-15	
+ - Overtime				



ERIC FISHER TACKLE



6-7 • 315 • Born: 01/05/91

Rochester, Mich. • NFL Exp: Fifth Season (5th with Chiefs)

GP/GS (Playoffs) 62/59 (3/3) D1-13 • Central Michigan

- Fifth-year offensive tackle has played in 62 games (59 starts) at both left and right tackle with the Chiefs.
- Joined the Chiefs as the club's first-round draft choice (first overall) in the 2013 NFL Draft.
- Was the first of five offensive tackles taken in the first round of the 2013 NFL Draft and the first of nine offensive linemen taken in the first round.
- Became the third player in team history to join the Chiefs from Central Michigan University, joining LB Frank Zombo (2013) and S Steve Bograkos (1976). He is the first Chippewa player to be drafted by Kansas City.
- Fisher is the second player the team has ever drafted with the first overall selection in either the AFL or NFL Draft. The Chiefs drafted Pro Football Hall of Fame DT Buck Buchanan out of Grambling State University with the first overall selection in the 1963 AFL Draft.
- With the selection of Fisher, it marked the fourth time an offensive lineman has been chosen first overall since

the advent of the common draft in 1967. The other three offensive linemen to have been chosen No. 1 during that span were also tackles - Pro Football Hall of Famer Ron Yary (1968), Orlando Pace (1997) and Jake Long (2008).

- Became the second player in Central Michigan history to be drafted in the first round, joining San Francisco 49ers Pro Bowl T Joe Staley (No. 28, 2007).
- First No. 1 overall selection from the MAC in conference history. The previous highest player drafted from the MAC was QB Byron Leftwich from Marshall at No. 7 overall in the 2003 NFL Draft to the Jacksonville Jaguars.
- Started his first NFL game at right tackle at Jacksonville (9/8/13).

Transactions:

Signed with Kansas City (7/26/13) ... Originally entered the NFL as the first overall selection in 2013 with the Kansas City Chiefs.

COLLEGE

Played in 42 games (32 starts) at Central Michigan ... Started 26 at left offensive tackle, four at right tackle and two at right guard ... As a starter, he registered 341 knockdowns/key blocks, as he also produced 45 touchdown resulting blocks ... Started all 13 games at left offensive tackles as a senior in 2012 and was named the Chippewas' Offensive Upfront Player of the Year for the second-straight season ... With him leading the charge, the offensive line allowed just 15 sacks (-101.0 yards) and helped amass 5,122 yards in total offense, their best figure since the 2007 squad set the school record with 6,258 yards ... Started 10 games at left tackle as a junior in 2011 and was named Central Michigan's Offensive Upfront Player of the Year ... Appeared in 11 games (nine starts) as a sophomore in 2010 ... Appeared in eight games (two starts) as a true freshman.

- Attended Stoney Creek High School in Rochester Hills, Mich.
- · Lettered three years in both football and basketball.
- Started playing left tackle his senior year of high school.
- Two-time all-area and all-league choice earned a berth on the Detroit Free Press "Fab 50" squad in 2008 and garnered All-State honorable mention accolades from the Detroit Free Press, Detroit News and Associated Press.
- Led the gridior team to the 2006 and 2007 OAA Blue Championships, as he was tabed first-team all-league, all-north and All-Detroit Metro.
- The All-Oakland County Dream Team member closed out his career after being selected to play in the Michigan High School Football Coaches Association all-star game.

	ERIC FISHER - NFL REGULAR SEASON STATISTICS
TEAM	GP GS
2013 Chiefs	s 14 13
2014 Chiefs	3 16 16
2015 Chiefs	3 16 14
2016 Chiefs	3 16 16
NFL TOTALS	62 59

			ERIC FISHER - NFL PLAYOFF STATISTICS
TEAM (GP (GS	
2013 Chiefs	0	0	
2015 Chiefs	2	2	
2016 Chiefs	1	1	
NFL TOTALS	3	3	

OPPONENT	P/S		W/L	SCORE
09/08 at Jaguars	S		W	28-2
09/15 COWBOYS	S		W	17-16
09/19 at Eagles	S		W	26-16
09/29 GIANTS	S		W	31-7
10/06 at Titans		INACTIVE	W	26-17
10/13 RAIDERS	S		W	24-7
10/20 TEXANS	S		W	17-16
10/27 BROWNS	S		W	23-17
11/03 at Bills	S		W	23-13
11/17 at Broncos	S		L	17-27
11/24 CHARGERS		INACTIVE	L	38-41
12/01 BRONCOS	Р		L	28-35
12/08 at Redskins	S		W	45-10
12/15 at Raiders	S		W	56-31
12/22 COLTS	S		L	7-23
12/29 at Chargers	S		L	24-27+
2013 TOTALS	14-13		11-5	
+ - Overtime				

2014 GAME-BY-GAME REGULAR SEASON STATISTICS (CHIEFS)

OPPONENT	P/S	W/L	SCORE
09/07 TITANS	S	L	10-26
09/14 at Broncos	S	L	17-24
09/21 at Dolphins	S	W	34-15
09/29 PATRIOTS	S	W	41-14
10/05 at 49ers	S	L	17-22
10/19 at Chargers	S	W	23-20
10/26 RAMS	S	W	34-7
11/02 JETS	S	W	24-10
11/09 at Bills	S	W	17-13
11/16 SEAHAWKS	S	W	24-20
11/20 at Raiders	S	L	20-24
11/30 BRONCOS	S	L	16-29
12/07 at Cardinals	S	L	14-17
12/14 RAIDERS	S	W	31-13
12/21 at Steelers	S	L	12-20
12/28 CHARGERS	S	W	19-7
2014 TOTALS	16-16	9-7	

2015 GAME-BY-GAME REGULAR SEASON STATISTICS (CHIEFS)

OPPONENT	P/S	W/L	SCORE
09/13 at Texans	Р	W	27-20
09/17 BRONCOS	Р	L	24-31
09/28 at Packers	S	L	28-38
10/04 at Bengals	S	L	21-36
10/11 BEARS	S	L	17-18
10/18 at Vikings	S	L	10-16
10/25 STEELERS	S	W	23-13
11/01 LIONS	S	W	45-10
11/15 at Broncos	S	W	29-13
11/22 at Chargers	S	W	33-3
11/29 BILLS	S	W	30-22
12/06 at Raiders	S	W	34-20
12/13 CHARGERS	S	W	10-3
12/20 at Ravens	S	W	34-14
12/27 BROWNS	S	W	17-13
01/03 RAIDERS	S	W	23-17
2015 TOTALS	16-14	11-5	

OPPONENT	P/S	W/L	SCORE
09/11 CHARGERS	S	W	33-27+
09/18 at Texans	S	L	12-19
09/25 JETS	S	W	24-3
10/02 at Steelers	S	L	14-43
10/16 at Raiders	S	W	26-10
10/23 SAINTS	S	W	27-21
10/30 at Colts	S	W	30-14
11/06 JAGUARS	S	W	19-14
11/13 at Panthers	S	W	20-17
11/20 BUCCANEERS	S	L	17-19
11/27 at Broncos	S	W	30-27+
12/04 at Falcons	S	W	29-28
12/08 RAIDERS	S	W	21-13
12/18 TITANS	S	L	17-19
12/25 BRONCOS	S	W	33-10
01/01 at Chargers	S	W	37-27
2016 TOTALS	16-16	12-4	
+ - Overtime			

2013 GAME-BY-GAME PLAYOFF STATISTICS (CHIEFS)

OPPONENT P/S		W/L	SCORE
01/04 at Colts	INACTIVE	L	44-45
2013 0-0 TOTALS		0-1	
TOTALS			

2015 GAME-BY-GAME PLAYOFF STATISTICS (CHIEFS)

OPPONENT P/S	W/L	SCORE
01/09 at Texans S	W	30-0
01/16 at Patriots S	L	20-27
2015 TOTALS 2-2	1-1	

OPPONENT P/S	W/L	SCORE
01/15 STEELERS S	L	16-18
2016 TOTALS 1-1	0-1	



DEE FORD Linebacker



6-2 • 252 • Born: 03/19/91

Odenville, Ala. • NFL Exp: Fourth Season (4th with Chiefs)

GP/GS (Playoffs) 45/19 (3/2)

D1-14 • Auburn

• Fourth-year linebacker enters his fourth NFL season with Kansas City in 2017.

• Drafted by the Chiefs with the 23rd overall pick in the first round of the 2014 NFL Draft.

Transactions:

Originally entered the NFL as the Chiefs first-round pick (23rd overall) in the 2014 NFL Draft.

COLLEGE

Played in 52 games (20 starts) at Auburn, recording 93 tackles (59 solo), 20.5 sacks (-163 yards), 27.5 tackles for losses (-263 yards) and 30 quarterback pressures ... Also forced three fumbles, deflected two passes and intercepted another and blocked one kick ... Among active NCAA Football Bowl Subdivision players, Ford closed out his career ranked fifth in tackle-for-loss yardage (263) ... Also tied for 17th with 20.5 sacks and his 163 sack yards tied for ninth in the NCAA.

- Attended St. Clair County High School in Odenville, Ala., where he played football.
- As a senior, he recorded 90 tackles, including 38 for loss and 18.0 sacks, an interception and three pass breakups, earning him a Class 4A All-State team selection by the Alabama Sports Writers Association.
- Majored in public administration at Auburn.

	DEE FORD - NFL REGULAR SEASON STATISTICS																									
TACKLES													INTERCEPTIONS					O. FUMB				ST	•		MI	5C
	TEAM	GP	GS	TK	S	Α	TFL	YDS	SK	YDS	QBH	NO	YDS	LG	TD	PD	FF	FR	YDS	ΤK	S	A	FF	FR	S	Α
2014	Chiefs	16	0	8	4	4	0	0	1.5	10.0	5	0	0	0	0	1	0	0	0	0	0	0	0	0	0	0
2015	Chiefs	14	5	23	21	2	6	28	4.0	25.0	10	0	0	0	0	2	0	0	0	0	0	0	0	0	0	0
2016	Chiefs	15	14	38	25	13	12	54	10.0	52.5	17	0	0	0	0	2	1	0	0	0	0	0	0	0	0	0
NFL TOTA	\LS	45	19	69	50	19	18	82	15.5	87.5	32	0	0	0	0	5	1	0	0	0	0	0	0	0	0	0

	DEE FORD - NFL PLAYOFF STATISTICS																									
TACKLES													INTERCEPTIONS				0			Sī	•		MISC			
	TEAM	GP	GS	ΤK	S	Α	TFL	YDS	SK	YDS	QBH	NO	YDS	LG	TD	PD	FF	FR	YDS	TK	S	A	FF	FR	S	Α
2015	Chiefs	2	1	6	6	0	2	8	0.0	0.0	1	0	0	0	0	0	0	0	0	0	0	0	0	0	0	0
2016	Chiefs	1	1	3	1	2	0	0	0.5	3.0	1	0	0	0	0	0	0	0	0	0	0	0	0	0	0	0
NFL TOTA	ALS	3	2	9	7	2	2	8	0.5	3.0	2	0	0	0	0	0	0	0	0	0	0	0	0	0	0	0

SINGLE-GAME HIGHS

Defensive Tackles 7 vs. San Diego Chargers, Dec 13, 2015

6 at Pittsburgh Steelers, Oct 02, 2016 5 at Indianapolis Colts, Oct 30, 2016 5 at Oakland Raiders, Oct 16, 2016 4 vs. San Diego Chargers, Sep 11, 2016

3.5 at Indianapolis Colts, Oct 30, 2016 3 vs. San Diego Chargers, Dec 13, 2015 2 vs. Jacksonville Jaguars, Nov 06, 2016 2 at Oakland Raiders, Oct 16, 2016 1 at Carolina Panthers, Nov 13, 2016 ...2 more at 1.

Pass Defenses 1 at Carolina Panthers, Nov 13, 2016

Sacks

1 at Houston Texans, Sep 18, 2016 1 vs. San Diego Chargers, Dec 13, 2015

...2 more at 1.

Forced Fumbles 1 at Oakland Raiders, Oct 16, 2016

Tackles For Loss 3 at Indianapolis Colts, Oct 30, 2016
3 vs. San Diego Chargers, Dec 13, 2015
2 at Carolina Panthers, Nov 13, 2016
2 vs. Jacksonville Jaguars, Nov 06, 2016

...1 more at 2.

SINGLE-GAME HIGHS - POST SEASON

Defensive Tackles 3 vs. Pittsburgh Steelers, Jan 15, 2017

3 at New England Patriots, Jan 16, 2016 3 at Houston Texans, Jan 09, 2016

Sacks 0.5 vs. Pittsburgh Steelers, Jan 15, 2017

Tackles For Loss 1 at New England Patriots, Jan 16, 2016 1 at Houston Texans, Jan 09, 2016

2014 GAME-BY-GAME REGULAR SEASON STATISTICS (CHIEFS)

							TACK	LES			IN	TERC	EPT	ION	IS	Ο.	. FU	МВ			ST	Γ		MIS	SC		
	OPPONENT		TK	S	A	SK	YDS	TFL	YDS	QBH	NO	YDS	LG	TD	PD	FF	FR	YDS	ΤK	S	A	FF	FR	S	A		SCORE
09/07	TITANS	Р	0	0	0	0.0	0.0	0	0	0	0	0	0	0	0	0	0	0	0	0	0	0	0	0	0	L	10-26
09/14	at Broncos	Ρ	0	0	0	0.0	0.0	0	0	0	0	0	0	0	0	0	0	0	0	0	0	0	0	0	0	L	17-24
09/21	at Dolphins	Ρ	1	1	0	0.0	0.0	0	0	0	0	0	0	0	1	0	0	0	0	0	0	0	0	0	0	W	34-15
09/29	PATRIOTS	Ρ	0	0	0	0.0	0.0	0	0	0	0	0	0	0	0	0	0	0	0	0	0	0	0	0	0	W	41-14
10/05	at 49ers	Ρ	0	0	0	0.0	0.0	0	0	0	0	0	0	0	0	0	0	0	0	0	0	0	0	0	0	L	17-22
10/19	at Chargers	Ρ	0	0	0	0.0	0.0	0	0	0	0	0	0	0	0	0	0	0	0	0	0	0	0	0	0	W	23-20
10/26	RAMS	Ρ	3	2	1	0.5	2.0	0	0	1	0	0	0	0	0	0	0	0	0	0	0	0	0	0	0	W	34-7
11/02	JETS	Ρ	0	0	0	0.0	0.0	0	0	0	0	0	0	0	0	0	0	0	0	0	0	0	0	0	0	W	24-10
11/09	at Bills	Ρ	0	0	0	0.0	0.0	0	0	0	0	0	0	0	0	0	0	0	0	0	0	0	0	0	0	W	17-13
11/16	SEAHAWKS	Ρ	0	0	0	0.0	0.0	0	0	0	0	0	0	0	0	0	0	0	0	0	0	0	0	0	0	W	24-20
11/20	at Raiders	Ρ	0	0	0	0.0	0.0	0	0	0	0	0	0	0	0	0	0	0	0	0	0	0	0	0	0	L	20-24
11/30	BRONCOS	Ρ	0	0	0	0.0	0.0	0	0	0	0	0	0	0	0	0	0	0	0	0	0	0	0	0	0	L	16-29
12/07	at Cardinals	Ρ	0	0	0	0.0	0.0	0	0	0	0	0	0	0	0	0	0	0	0	0	0	0	0	0	0	L	14-17
12/14	RAIDERS	Ρ	3	1	2	0.5	4.5	0	0	2	0	0	0	0	0	0	0	0	0	0	0	0	0	0	0	W	31-13
12/21	at Steelers	Ρ	0	0	0	0.0	0.0	0	0	1	0	0	0	0	0	0	0	0	0	0	0	0	0	0	0	L	12-20
12/28	CHARGERS	Р	1	0	1	0.5	3.5	0	0	1	0	0	0	0	0	0	0	0	0	0	0	0	0	0	0	W	19-7
2014	TOTALS		8	4	4	1.5	10.0	0	0	5	0	0	0	0	1	0	0	0	0	0	0	0	0	0	0		9-7

2015 GAME-BY-GAME REGULAR SEASON STATISTICS (CHIEFS)

09/13 at Texans P 2 2 0 0.0 0.							.ES			IN	TERC	EP1	TION	ıs	0	. FU	MB		9	ŝТ			MIS	sc		
OPPONENT		ΤK	S	A	SK	YDS	TFL	YDS	QBH	NO	YDS	LG	TD	PD	FF	FR	YDS	ΤK	S	4 I	FF F	₽R	S	A		SCORE
09/13 at Texans	Р	2	2	0	0.0	0.0	0	0	0	0	0	0	0	0	0	0	0	0	0 (0	0	0	0	0	W	27-20
09/17 BRONCOS	Р	0	0	0	0.0	0.0	0	0	1	0	0	0	0	0	0	0	0	0	0 (0	0	0	0	0	L	24-31
09/28 at Packers	Р	1	1	0	0.0	0.0	0	0	0	0	0	0	0	0	0	0	0	0	0 (0	0	0	0	0	L	28-38
10/04 at Bengals	Р	0	0	0	0.0	0.0	0	0	0	0	0	0	0	0	0	0	0	0	0 (0	0	0	0	0	L	21-36
10/11 BEARS	Р	2	1	1	0.0	0.0	0	0	0	0	0	0	0	0	0	0	0	0	0 (0	0	0	0	0	L	17-18
10/18 at Vikings	Р	0	0	0	0.0	0.0	0	0	0	0	0	0	0	0	0	0	0	0	0 (0	0	0	0	0	L	10-16
10/25 STEELERS	Р	2	2	0	0.0	0.0	0	0	0	0	0	0	0	0	0	0	0	0	0 (0	0	0	0	0	W	23-13
11/01 LIONS	Р	2	2	0	0.0	0.0	0	0	0	0	0	0	0	1	0	0	0	0	0 (0	0	0	0	0	W	45-10
11/15 at Broncos	Р	0	0	0	0.0	0.0	0	0	0	0	0	0	0	0	0	0	0	0	0 (0	0	0	0	0	W	29-13
11/22 at Chargers										IN	ACTIV	/E													W	33-3
11/29 BILLS										IN	ACTIV	/E													W	30-22
12/06 at Raiders	S	1	1	0	0.0	0.0	0	0	1	0	0	0	0	0	0	0	0	0	0 (0	0	0	0	0	W	34-20
12/13 CHARGERS	S	7	7	0	3.0	17.0	3	17	3	0	0	0	0	1	0	0	0	0	0 (0	0	0	0	0	W	10-3
12/20 at Ravens	S	2	2	0	0.0	0.0	1	2	1	0	0	0	0	0	0	0	0	0	0 (0	0	0	0	0	W	34-14
12/27 BROWNS	S	1	1	0	0.0	0.0	1	1	3	0	0	0	0	0	0	0	0	0	0 (0	0	0	0	0	W	17-13
01/03 RAIDERS	S	3	2	1	1.0	8.0	1	8	1	0	0	0	0	0	0	0	0	0	0 (0	0	0	0	0	W	23-17
2015 TOTALS	14-5	23	21	2	4.0	25.0	6	28	10	0	0	0	0	2	0	0	0	0	0 (0	0	0	0	0		11-5

TACKLES								IN	ΓERC	EPT	101	NS	0	. FU	МВ			S٦	Г		MI	sc				
OPPONENT		TK	S	Α	SK	YDS	TFL	YDS	QBH	NO	YDS	LG	TD	PD	FF	FR	YDS	ΤK	S	Α	FF F	R	S	A		SCORE
09/11 CHARGERS	S	4	4	0	1.0	10.0	1	10	1	0	0	0	0	0	0	0	0	0	0	0	0	0	0	0	W	33-27+
09/18 at Texans	S	3	2	1	0.0	0.0	0	0	1	0	0	0	0	1	0	0	0	0	0	0	0	0	0	0	L	12-19
09/25 JETS	S	1	1	0	0.0	0.0	0	0	0	0	0	0	0	0	0	0	0	0	0	0	0	0	0	0	W	24-3
10/02 at Steelers	S	6	2	4	0.5	2.5	0	0	1	0	0	0	0	0	0	0	0	0	0	0	0	0	0	0	L	14-43
10/16 at Raiders	S	5	4	1	2.0	4.0	2	7	2	0	0	0	0	0	1	0	0	0	0	0	0	0	0	0	W	26-10
10/23 SAINTS	S	1	0	1	0.0	0.0	0	0	0	0	0	0	0	0	0	0	0	0	0	0	0	0	0	0	W	27-21
10/30 at Colts	S	5	3	2	3.5	21.0	3	16	4	0	0	0	0	0	0	0	0	0	0	0	0	0	0	0	W	30-14
11/06 JAGUARS	S	3	3	0	2.0	8.0	2	8	3	0	0	0	0	0	0	0	0	0	0	0	0	0	0	0	W	19-14
11/13 at Panthers	S	3	2	1	1.0	7.0	2	9	2	0	0	0	0	1	0	0	0	0	0	0	0	0	0	0	W	20-17
11/20 BUCCANEERS	S	1	1	0	0.0	0.0	1	1	0	0	0	0	0	0	0	0	0	0	0	0	0	0	0	0	L	17-19
11/27 at Broncos										INA	CTIVE														W	30-27+
12/04 at Falcons	Р	1	0	1	0.0	0.0	0	0	0	0	0	0	0	0	0	0	0	0	0	0	0	0	0	0	W	29-28
12/08 RAIDERS	S	3	1	2	0.0	0.0	0	0	0	0	0	0	0	0	0	0	0	0	0	0	0	0	0	0	W	21-13
12/18 TITANS	S	0	0	0	0.0	0.0	0	0	0	0	0	0	0	0	0	0	0	0	0	0	0	0	0	0	L	17-19
12/25 BRONCOS	S	2	2	0	0.0	0.0	1	3	3	0	0	0	0	0	0	0	0	0	0	0	0	0	0	0	W	33-10
01/01 at Chargers	S	0	0	0	0.0	0.0	0	0	0	0	0	0	0	0	0	0	0	0	0	0	0	0	0	0	W	37-27
2016 TOTALS	15-14	38	25	13	10.0	52.5	12	54	17	0	0	0	0	2	1	0	0	0	0	0	0	0	0	0		12-4

+ - Overtime

2015 GAME-BY-GAME PLAYOFF STATISTICS (CHIEFS)

						TACK					TERC				_		МВ			S	Г		MI			
OPPONEN [*]	Γ	TK	S	A	SK	YDS	TFL	YDS	QBH	NO	YDS	LG	TD	PD	FF	FR	YDS	ΤK	S	A	FF	FR	S	A		SCORE
01/09 at Texans	Р	3	3	0	0.0	0.0	1	5	0	0	0	0	0	0	0	0	0	0	0	0	0	0	0	0	W	30-0
01/16 at Patriots	S	3	3	0	0.0	0.0	1	3	1	0	0	0	0	0	0	0	0	0	0	0	0	0	0	0	L	20-27
2015 TOTALS	2-1	6	6	0	0.0	0.0	2	8	1	0	0	0	0	0	0	0	0	0	0	0	0	0	0	0		1-1

						TACK					TERC			_						ST				sc	
OPPON	ENT	TK	S	A	SK	YDS	TFL	YDS	QBH	NO	YDS	LG	TD	PD	FF	FR	YDS	TK	S	A F	F	FR	S	Α	SCORE
01/15 STEELE																									
2016 TOTALS	1-1	. 3	1	2	0.5	3.0	0	0	1	0	0	0	0	0	0	0	0	0	0	0	0	0	0	0	0-1



ZACH FULTON OFFENSIVE LINEMAN



6-5 • 316 • Born: 09/23/91

Homewood, III. • NFL Exp: Fourth Season (4th with Chiefs)

GP/GS (Playoffs) 48/34 (3/3)

D6a-14 • Tennessee

• Fourth-year offensive lineman enters his fourth season with Kansas City after playing four years at guard for Tennessee.

• Started at left guard vs. Tennessee (9/7) and was the only rookie to start in the club's opening game of 2014. Fulton became the first sixth- or seventh-round Chiefs draft pick to start in the club's Week 1 contest in three decades. The last sixth-round draft pick to start was CB

Steve Taylor in 1976. In 1984, Chiefs CB Kevin Ross started in Week 1 as a rookie seventh-round draft pick.

• Drafted by the Chiefs with the 193rd overall pick in the sixth round of the 2014 NFL Draft.

Transactions:

Originally entered the NFL as the Chiefs sixth-round pick (193rd overall) in the 2014 NFL Draft.

COLLEGE

Played in 47 games (40 starts) at Tennessee at guard ... Started 40 of last 42 games dating back to 2010 at right guard ... Honored with SEC Offensive Lineman of the Week (Sept. 3, 2012).

- Selected to PrepStar Magazine's All-Region team out of high school.
- Named All-Conference as a senior at Homewood-Flossmoor High School.
- Younger brother of current Saskatchewan Roughriders (CFL) lineman, Xavier Fulton.

ZACH FULTON - NFL REGULAR SEASON STATISTICS TEAM GP GS 2014 Chiefs 16 16 2015 Chiefs 16 6 2016 Chiefs 16 12 NFL 48 34 TOTALS

			ZACH FULTON - NFL PLAYOFF STATISTICS
TEAM (SP (GS	
2015 Chiefs	2	2	
2016 Chiefs	1	1	
NFL TOTALS	3	3	

2014 GAME-BY-GAME REGULAR SEASON STATISTICS (CHIEFS)

OPPONENT	P/S	W/L	SCORE
09/07 TITANS	S	L	10-26
09/14 at Broncos	S	L	17-24
09/21 at Dolphins	S	W	34-15
09/29 PATRIOTS	S	W	41-14
10/05 at 49ers	S	L	17-22
10/19 at Chargers	S	W	23-20
10/26 RAMS	S	W	34-7
11/02 JETS	S	W	24-10
11/09 at Bills	S	W	17-13
11/16 SEAHAWKS	S	W	24-20
11/20 at Raiders	S	L	20-24
11/30 BRONCOS	S	L	16-29
12/07 at Cardinals	S	L	14-17
12/14 RAIDERS	S	W	31-13
12/21 at Steelers	S	L	12-20
12/28 CHARGERS	S	W	19-7
2014 TOTALS	16-16	9-7	

2015 GAME-BY-GAME REGULAR SEASON STATISTICS (CHIEFS)

OPPONENT	P/S	W/L	SCORE
09/13 at Texans	Р	W	27-20
09/17 BRONCOS	Р	L	24-31
09/28 at Packers	Р	L	28-38
10/04 at Bengals	S	L	21-36
10/11 BEARS	S	L	17-18
10/18 at Vikings	S	L	10-16
10/25 STEELERS	Р	W	23-13
11/01 LIONS	Р	W	45-10
11/15 at Broncos	Р	W	29-13
11/22 at Chargers	Р	W	33-3
11/29 BILLS	P	W	30-22
12/06 at Raiders	S	W	34-20
12/13 CHARGERS	S	W	10-3
12/20 at Ravens	S	W	34-14
12/27 BROWNS	Р	W	17-13
01/03 RAIDERS	Р	W	23-17
2015 TOTALS	16-6	11-5	

2016 GAME-BY-GAME REGULAR SEASON STATISTICS (CHIEFS)

		2070 47 11712 27 47 11712 172 40 27 117 227 1207 1		(= , , , = ,
OPPONENT	P/S		W/L	SCORE
09/11 CHARGERS	Р		W	33-27+
09/18 at Texans	S		L	12-19
09/25 JETS	S		W	24-3
10/02 at Steelers	S		L	14-43
10/16 at Raiders	Р		W	26-10
10/23 SAINTS	Р		W	27-21
10/30 at Colts	Р		W	30-14
11/06 JAGUARS	S		W	19-14
11/13 at Panthers	S		W	20-17
11/20 BUCCANEERS	S		L	17-19
11/27 at Broncos	S		W	30-27+
12/04 at Falcons	S		W	29-28
12/08 RAIDERS	S		W	21-13
12/18 TITANS	S		L	17-19
12/25 BRONCOS	S		W	33-10
01/01 at Chargers	S		W	37-27
2016 TOTALS	16-12		12-4	

+ - Overtime

2015 GAME-BY-GAME PLAYOFF STATISTICS (CHIEFS)

OPPONENT P/S	W/L SCORE	
01/09 at Texans S	W 30-0	
01/16 at Patriots S	L 20-27	
2015 TOTALS 2-2	1-1	

OPPONENT P/S	W/L	SCORE
01/15 STEELERS S	L	16-18
2016 TOTALS 1-1	0-1	



PHILLIP GAINES CORNERBACK



6-0 • 193 • Born: 04/04/91

Converse, Texas • NFL Exp: Fourth Season (4th with Chiefs)

GP/GS (Playoffs) 27/13 (1/0)

D3-14 • Rice

- Fourth-year cornerback enters his fourth NFL season in Kansas City in 2017.
- Drafted by the Chiefs with the 87th overall pick in the third round of the 2014 NFL Draft.
- Has appeared in 27 games (13 starts), collected 63 solo tackles, three tackles for loss, 11 passes defended, one quarterback pressure, two forced fumbles and four special teams tackles.
- Became the seventh player from Rice University drafted by the Chiefs and is the first since DT Cornelius Walker

was drafted in the third round (59th overall) of the 1975 NFL Draft.

• Was a two-time All-Conference USA selection and set a school career record by breaking up 38 passes in his career

Transactions:

Originally entered the NFL as the Chiefs third-round pick (87th overall) in the 2014 NFL Draft.

COLLEGE

Played in 52 games (40 starts) at Rice, recording 175 tackles (134 solo), 2.0 sacks (-25 yards), three fumble recoveries, one forced fumble, four interceptions returned for two yards, 11 tackles for loss and 38 pass breakups ... Two-time All-CUSA selection ... His 38 pass breakups marked a school career record.

- Was a two-year letterman at Converse Judson High School, where he registered 110 tackles and four interceptions during his two seasons.
- Blocked five kicks on special teams as a senior.
- Played in the Region III final at Rice Stadium as a junior as Judson advanced to the state title game.
- Ranked as one of the top 110 hurdlers in the state as a senior.
- Ran a leg on Judson's 4x100m relay that finished third at the state track meet as a junior.
- Member of the National Honor Society.
- Majored in economics.

		P	HI	LLI	IP (G,	ΑIN	IES	- N	IFL I	REC	iUL	LAR	SE	ΞA.	50	N.	57	ATI	72	70	2	•			
							T/	ACKLI	ES			IN	TERC	EPT	ION	IS	0.	FU	МВ			ST	-		MIS	5C
	TEAM GP GS TK S A TFL YDS SK YDS										QBH	NO	YDS	LG	TD	PD	FF	FR	YDS	ΤK	S	A	FF	FR	S	Α
2014	Chiefs	13	5	17	17	0	2	5	0.0	0.0	1	0	0	0	0	4	0	0	0	3	3	0	0	0	0	0
2015	Chiefs	3	3	6	5	1	0	0	0.0	0.0	0	0	0	0	0	0	0	0	0	0	0	0	0	0	0	0
2016	Chiefs	11	5	43	41	2	1	3	0.0	0.0	0	1	0	0	0	7	2	0	0	1	1	0	0	0	0	0
NFL TOTA	LS	27	13	66	63	3	3	8	0.0	0.0	1	1	0	0	0	11	2	0	0	4	4	0	0	0	0	0

				F	PH	IL	LIP	GA	IN	ES -	NF	L P	LAY	10	FF	57	A	צוז	TIC	2						
	TACKLES INTERCEPTIONS O. FUMB ST MISC															5C										
	TEAM	GP	GS	TK	S	Α	TFL	YDS	SK	YDS	QBH	NO	YDS	LG	TD	PD	FF	FR	YDS	TK	S	A	FF	FR	S	Α
2015	Chiefs	0	0	0	0	0	0	0	0.0	0.0	0	0	0	0	0	0	0	0	0	0	0	0	0	0	0	0
2016	Chiefs	1	0	0	0	0	0	0	0.0	0.0	0	0	0	0	0	0	0	0	0	0	0	0	0	0	0	0
NFL TOTA	\LS	1	0	0	0	0	0	0	0.0	0.0	0	0	0	0	0	0	0	0	0	0	0	0	0	0	0	0

SINGLE-GAME HIGHS

Defensive Tackles 7 vs. Jacksonville Jaguars, Nov 06, 2016

7 vs. New York Jets, Sep 25, 2016

5 vs. Tampa Bay Buccaneers, Nov 20, 2016

5 at Houston Texans, Sep 18, 2016

...1 more at 5.

Pass Defenses

3 at Denver Broncos, Nov 27, 2016

2 at Indianapolis Colts, Oct 30, 2016 2 at Arizona Cardinals, Dec 07, 2014 1 vs. Jacksonville Jaguars, Nov 06, 2016 1 at Houston Texans, Sep 18, 2016

...2 more at 1.

Forced Fumbles 1 vs. Jacksonville Jaguars, Nov 06, 2016

1 vs. New York Jets, Sep 25, 2016

Tackles For Loss

Interceptions

1 vs. Oakland Raiders, Dec 08, 2016 1 vs. Seattle Seahawks, Nov 16, 2014

1 vs. New York Jets, Nov 02, 2014 1 at Indianapolis Colts, Oct 30, 2016 Special Team Tackles 2 at Miami Dolphins, Sep 21, 2014

1 vs. Oakland Raiders, Dec 08, 2016 1 vs. New England Patriots, Sep 29, 2014

2014 GAME-BY-GAME REGULAR SEASON STATISTICS (CHIEFS)

				1	ACKI	.ES			IN.	TERC	EP1	ΓION	IS	0.	. FU	МВ		S	T		МΙ	sc		
OPPONENT		ΤK	SA	SK	YDS	TFL	YDS	QBH	NO	YDS	LG	TD	PD	FF	FR	YDS	TK S	5 4	١F١	FR	S	Α		SCORE
09/07 TITANS	Р	0	0 0	0.0	0.0	0	0	0	0	0	0	0	0	0	0	0	0	0 () () (0	0	L	10-26
09/14 at Broncos	Р	0	0 0	0.0	0.0	0	0	0	0	0	0	0	0	0	0	0	0	0 () (0	0	0	L	17-24
09/21 at Dolphins	Р	0	0 0	0.0	0.0	0	0	0	0	0	0	0	0	0	0	0	2	2 () (0	0	0	W	34-15
09/29 PATRIOTS	Р	0	0 0	0.0	0.0	0	0	0	0	0	0	0	0	0	0	0	1	1 () () (0	0	W	41-14
10/05 at 49ers	Р	0	0 0	0.0	0.0	0	0	0	0	0	0	0	0	0	0	0	0	0 () () (0	0	L	17-22
10/19 at Chargers	S	0	0 0	0.0	0.0	0	0	0	0	0	0	0	1	0	0	0	0	0 () (0	0	0	W	23-20
10/26 RAMS	Р	2	2 0	0.0	0.0	0	0	1	0	0	0	0	0	0	0	0	0	0 () () (0	0	W	34-7
11/02 JETS	S	4	4 0	0.0	0.0	1	2	0	0	0	0	0	0	0	0	0	0	0 () (0	0	0	W	24-10
11/09 at Bills	Р	0	0 0	0.0	0.0	0	0	0	0	0	0	0	0	0	0	0	0	0 () (0	0	0	W	17-13
11/16 SEAHAWKS	S	5	5 0	0.0	0.0	1	3	0	0	0	0	0	0	0	0	0	0	0 () (0	0	0	W	24-20
11/20 at Raiders	Р	1	1 0	0.0	0.0	0	0	0	0	0	0	0	0	0	0	0	0	0 () (0	0	0	L	20-24
11/30 BRONCOS	S	4	4 0	0.0	0.0	0	0	0	0	0	0	0	1	0	0	0	0	0 () (0	0	0	L	16-29
12/07 at Cardinals	S	1	1 0	0.0	0.0	0	0	0	0	0	0	0	2	0	0	0	0	0 () (0	0	0	L	14-17
12/14 RAIDERS									IN	ACTI\	/E												W	31-13
12/21 at Steelers									IN	ACTI\	/E												L	12-20
12/28 CHARGERS									IN	ACTI\	/E												W	19-7
2014 TOTALS	13-5	17	17 0	0.0	0.0	2	5	1	0	0	0	0	4	0	0	0	3	3 () (0	0	0		9-7

2015 GAME-BY-GAME REGULAR SEASON STATISTICS (CHIEFS)

					-	TACK	LES			IN	TERC	EPT	ION	IS	Ο.	FU	MB			ST	•		MIS	SC		
OPPON	ENT	TK	S	Α	SK	YDS	TFL	YDS	QBH	NO	YDS	LG	TD	PD	FF	FR	YDS	ΤK	S	Α	FF	FR	S	Α	9	CORE
09/13 at Texa	ıns S	0	0	0	0.0	0.0	0	0	0	0	0	0	0	0	0	0	0	0	0	0	0	0	0	٥ ١	Ν	27-20
09/17 BRONC	OS S	4	3	1	0.0	0.0	0	0	0	0	0	0	0	0	0	0	0	0	0	0	0	0	0	0	L	24-31
09/28 at Pack	ers S	2	2	0	0.0	0.0	0	0	0	0	0	0	0	0	0	0	0	0	0	0	0	0	0	0	L	28-38
10/04 at Ben	gals								R	ESEF	RVE/IN	IJUR	ED												L	21-36
10/11 BEARS									R	ESEF	RVE/IN	IJUR	ED												L	17-18
10/18 at Vikir	ngs								R	ESEF	RVE/IN	IJUR	ED												L	10-16
10/25 STEELE	RS								R	ESEF	RVE/IN	IJUR	ED											١	Ν	23-13
11/01 LIONS									R	ESEF	RVE/IN	IJUR	ED											١	Ν	45-10
11/15 at Bror	cos								R	ESEF	RVE/IN	IJUR	ED											١	Ν	29-13
11/22 at Cha	gers								R	ESEF	RVE/IN	IJUR	ED											١	Ν	33-3
11/29 BILLS									R	ESEF	RVE/IN	IJUR	ED											١	Ν	30-22
12/06 at Raid	ers								R	ESEF	RVE/IN	IJUR	ED											١	Ν	34-20
12/13 CHARG	ERS								R	ESEF	RVE/IN	IJUR	ED											١	Ν	10-3
12/20 at Rave	ens								R	ESEF	RVE/IN	IJUR	ED											١	Ν	34-14
12/27 BROWI	IS								R	ESEF	RVE/IN	IJUR	ED											١	Ν	17-13
01/03 RAIDER	lS.								R	ESEF	RVE/IN	IJUR	ED											١	Ν	23-17
2015 TOTALS	3-3	6	5	1	0.0	0.0	0	0	0	0	0	0	0	0	0	0	0	0	0	0	0	0	0	0		11-5

					Т	ACKI	.ES			IN	TERC	EPT	TIO!	15	0.	. FU	MB		S	T		MI	SC		
OPPONENT		TK	S	A	SK	YDS	TFL	YDS	QBH	NO	YDS	LG	TD	PD	FF	FR	YDS	ΤK	S	۱F	FFR	S	Α		SCORE
09/11 CHARGERS	S	4	4	0	0.0	0.0	0	0	0	0	0	0	0	0	0	0	0	0	0 ()	0 0	0	0	W	33-27+
09/18 at Texans	S	5	5	0	0.0	0.0	0	0	0	0	0	0	0	1	0	0	0	0	0 ()	0 0	0	0	L	12-19
09/25 JETS	S	7	7	0	0.0	0.0	0	0	0	0	0	0	0	0	1	0	0	0	0 ()	0 0	0	0	W	24-3
10/02 at Steelers										IN	ACTI\	/E												L	14-43
10/16 at Raiders	Р	2	2	0	0.0	0.0	0	0	0	0	0	0	0	0	0	0	0	0	0 ()	0 0	0	0	W	26-10
10/23 SAINTS										IN	ACTI\	/E												W	27-21
10/30 at Colts	Р	4	4	0	0.0	0.0	0	0	0	1	0	0	0	2	0	0	0	0	0 ()	0 0	0	0	W	30-14
11/06 JAGUARS	S	7	7	0	0.0	0.0	0	0	0	0	0	0	0	1	1	0	0	0	0 ()	0 0	0	0	W	19-14
11/13 at Panthers	Р	2	2	0	0.0	0.0	0	0	0	0	0	0	0	0	0	0	0	0	0 ()	0 0	0	0	W	20-17
11/20 BUCCANEERS	Р	5	4	1	0.0	0.0	0	0	0	0	0	0	0	0	0	0	0	0	0 ()	0 0	0	0	L	17-19
11/27 at Broncos	S	4	3	1	0.0	0.0	0	0	0	0	0	0	0	3	0	0	0	0	0 ()	0 0	0	0	W	30-27+
12/04 at Falcons										IN	IACTI\	/E												W	29-28
12/08 RAIDERS	Р	1	1	0	0.0	0.0	1	3	0	0	0	0	0	0	0	0	0	1	1 ()	0 0	0	0	W	21-13
12/18 TITANS										IN	IACTI\	/E												L	17-19
12/25 BRONCOS										IN	IACTI\	/E												W	33-10
01/01 at Chargers	Р	2	2	0	0.0	0.0	0	0	0	0	0	0	0	0	0	0	0	0	0 ()	0 0	0	0	W	37-27
2016 TOTALS	11-5	43	41	2	0.0	0.0	1	3	0	1	0	0	0	7	2	0	0	1	1 ()	0 0	0	0		12-4

+ - Overtime

2015 GAME-BY-GAME PLAYOFF STATISTICS (CHIEFS)

						_	ACK						ITER							МВ			S	Т			SC		
	OPPONENT	TK	S	Α	S	K	YDS	TF	L	YDS	QBH	NO	YDS	LC	TC	P	D	F	FR	YDS	TK	S	A	FF	FR	S	Α		SCORE
01/09	at Texans										ı	RESE	RVE/I	NJU	RED													W	30-0
01/16	at Patriots										ı	RESE	RVE/I	NJU	RED													L	20-27
2015	TOTALS	0	0	0	0.	0	0.0		0	0	0	0	0	0	()	0	0	0	0	0	0	0	0	0	0	0)	1-1

							TACK	LES			IN	ITERC	ЕРТ	ION	IS	0	. FU	МВ			S	Г		МІ	sc	
	OPPONENT		ΤK	S	A	SK	YDS	TFL	YDS	QBH	NO	YDS	LG	TD	PD	FF	FR	YDS	ΤK	S	Α	FF	FR	S	Α	SCORE
01/15	STEELERS	Р	0	0	0	0.0	0.0	0	0	0	0	0	0	0	0	0	0	0	0	0	0	0	0	0	0	L 16-18
2016	TOTALS		n	n	n	0.0	0.0	0	0	0	0	0	n	n	0	n	n	0	n	n	n	n	n	n	n	0-1



TAMBA HALI LINEBACKER



6-3 • 275 • Born: 11/03/83

Teaneck, N.J. • NFL Exp: Twelfth Season (12th with Chiefs)

GP/GS (Playoffs) 172/157 (6/4)

D1-06 • Penn State

- Outside linebacker has spent his entire 12-season career with Kansas City.
- Originally joined the Chiefs as the club's first-round pick (20th overall) in the 2006 NFL Draft.
- Spent his first three seasons as a defensive end before moving to an outside linebacker post in Kansas City's 3-4 defensive alignment in 2009.
- Has missed only four games since joining the club, starting 157 regular season contests (107 games at outside linebacker and 50 contests at defensive end).
- Has recorded 33 career forced fumbles which ranks second in team history, trailing only LB Derrick Thomas (45).
- Owns 89.5 sacks to rank second in team history behind Thomas (126.5).
- Earned five-consecutive Pro Bowl selections from 2011-15
- Was the recipient of the Chiefs prestigious Mack Lee Hill Award in 2006, an honor bestowed on Kansas City's top rookie or first-year player.
- Escaped from the war-torn African nation of Liberia when he was 10 years old, joining his father Henry, who

was a chemistry and physics teacher in the United States.

- Led the AFC and finished second in the NFL with 14.5 sacks in 2010.
- With 11.0 sacks in 2013, became just the third player in franchise history to record at least three seasons with double-digit sack totals, joining LB Derrick Thomas (seven) and DE Neil Smith (four).
- Has started 157 career regular season contests, owning 617 tackles (488 solo), 89.5 sacks (-584.5 yards), 33 forced fumbles, eight fumble recoveries, including one for a touchdown, two interceptions, including one for a touchdown and 16 passes defensed.
- Has also started four playoff games, recording 17 tackles (11 solo), 2.0 sacks (-8.0 yards), two QB pressures, two forced fumbles, one fumble recovery and one pass defensed.

Transactions:

Signed with Kansas City (3/10/16) ... Signed with Kansas City (8/4/11) ... Signed with Kansas City (7/28/06) ... Originally entered the NFL as the Chiefs first-round pick $(20th\ overall)$ in the 2006 NFL Draft.

COLLEGE

Saw duty in 47 games (34 starts) at Penn State ... Recorded 179 tackles (84 solo), 36.0 stops for loss and 14.0 sacks (-87.0 yards) ... Also had three QB pressures, six passes defensed, one fumble recovery, two forced fumbles and an interception for five yards ... Opened all 12 games at defensive end as a senior in 2005 ... Totaled 65 tackles (27 solo), 17.0 tackles for loss and a team-high 11.0 sacks (-79.0 yards) ... Also had two QB pressures, four passes defensed and a forced fumble ... Was a consensus All-America selection and was named first-team All-Big Ten ... Named the Big Ten Defensive Lineman of the Year ... His 11.0 sacks led the conference and ranked eighth in the NCAA ... Recorded nine tackles and tied a school single-game record with 4.0 sacks vs. Wisconsin ... Started all 11 games at defensive end as a junior in 2004 ... Totaled 51 tackles (29 solo), 12.0 stops for loss and 2.0 sacks (-17.0 yards) ... Earned second-team All-Big Ten honors ... Appeared in 12 games, starting 11 games at defensive tackle in 2003 as a sophomore ... Tallied 53 tackles (23 solo), including 6.0 tackles for loss, a sack, a fumble recovery and one pass defensed ... Played in 12 games, recording 10 tackles (five solo) in 2002.

- Was a nominee for the 2001 New Jersey Gatorade Player of the Year for Teaneck High School in Teaneck, N.J.
- Collected 64 solo tackles, including 23.0 stops for loss and 8.0 sacks as a senior.
- Recorded 45 solo tackles, 24.0 stops for loss and 12.0 sacks his junior campaign.
- Also played basketball during prep career.
- Spends much of his free time writing and recording music and has a recording studio in his basement.
- Grew up playing street soccer in Liberia.
- Has a daughter, Sia.
- · Graduated with a degree in journalism.

			TA	ME	BA I	HA.	LI -	NF	L R	EGL	ILA	R S	EΑ	SC	N	57	ΓΑ	TI.	STI	حح					
							TA	CKLE	S			IN	TERC	EPT	101	IS	Ο.	FU	МВ		9	T		MI	sc
	TEAM	GP	GS	TK	S	A	TFL	YDS	SK	YDS	QBH	NO	YDS	LG	TD	PD	FF	FR	YDS	ΤK	S	\ FF	FR	S	A
2006	Chiefs	16	16	61	43	18	0	0	8.0	48.0	7	1	-9	0	0	4	5	1	0	0	0) (0	0	0
2007	Chiefs	16	16	59	46	13	0	0	7.5	50.0	11	0	0	0	0	2	2	0	0	0	0) (0	0	0
2008	Chiefs	15	15	55	44	11	5	0	3.0	23.0	6	0	0	0	0	2	3	1	0	0	0) (0	0	0
2009	Chiefs	16	16	63	48	15	9	0	8.5	45.5	11	0	0	0	0	1	4	0	0	0	0) (0	0	0
2010	Chiefs	16	16	52	38	14	12	0	14.5	91.5	27	0	0	0	0	3	4	2	2	0	0	0	0	0	0
2011	Chiefs	16	16	67	50	17	12	0	12.0	80.0	27	0	0	0	0	0	4	0	0	0	0) (0	0	0
2012	Chiefs	15	15	51	43	8	13	1	9.0	57.0	16	0	0	0	0	2	1	0	0	0	0) (0	0	0
2013	Chiefs	15	15	46	39	7	12	90	11.0	78.5	15	1	10	10t	1	1	4	2	11	0	0) (0	0	0
2014	Chiefs	16	16	59	47	12	7	29	6.0	40.0	11	0	0	0	0	0	3	1	0	0	0	0	0	0	0
2015	Chiefs	15	14	48	39	9	11	55	6.5	53.0	18	0	0	0	0	1	2	0	0	0	0) (0	0	0
2016	Chiefs	16	2	34	24	10	4	22	3.5	25.0	9	0	0	0	0	0	0	1	0	0	0	0	0	0	0
NFL		172	157	595	461	134	85	197	89.5	591.5	158	2	1	10t	1	16	32	8	13	0	0	0	0	0	0
TOTA	ALS																								

					TA	4/	MΒ,	4 <i>H</i> ,	4L	/ - N	IFL I	PLA	4 <i>YC</i>)FF	- 2	TA	TI	ST	ارح							
							T/	ACKLI	ES			IN	TERC	EPT	ION	IS	0	. FU	МВ			ST	Г		MIS	sc
	TEAM	GP	GS	TK	S	Α	TFL	YDS	SK	YDS	QBH	NO	YDS	LG	TD	PD	FF	FR	YDS	TK	S	A	FF	FR	S	Α
2006	Chiefs	1	1	5	4	1	0	0	0.0	0.0	0	0	0	0	0	0	0	0	0	0	0	0	0	0	0	0
2010	Chiefs	1	1	7	5	2	0	0	2.0	8.0	1	0	0	0	0	1	1	1	0	0	0	0	0	0	0	0
2013	Chiefs	1	1	1	1	0	0	0	0.0	0.0	1	0	0	0	0	0	1	0	0	0	0	0	0	0	0	0
2015	Chiefs	2	1	3	1	2	0	0	0.0	0.0	0	0	0	0	0	0	0	0	0	0	0	0	0	0	0	0
2016	Chiefs	1	0	0	0	0	0	0	0.0	0.0	0	0	0	0	0	0	0	0	0	0	0	0	0	0	0	0
NFL TOT/	ALS	6	4	16	11	5	0	0	2.0	8.0	2	0	0	0	0	1	2	1	0	0	0	0	0	0	0	0

SINGLE-GAME HIGHS

Defensive Tackles 10 vs. Denver Broncos, Dec 06, 2009

9 at San Diego Chargers, Nov 01, 2012 9 at New York Jets, Dec 30, 2007 9 at Pittsburgh Steelers, Oct 15, 2006 8 vs. Tennessee Titans, Dec 16, 2007

...1 more at 8.

Sacks 3 vs. Green Bay Packers, Dec 18, 2011

3 vs. San Francisco 49ers, Sep 26, 2010 3 vs. Denver Broncos, Dec 06, 2009 2.5 vs. Houston Texans, Oct 20, 2013

 \dots 2 more at 2.5.

Pass Defenses 1 at Baltimore Ravens, Dec 20, 2015

1 at Jacksonville Jaguars, Sep 08, 2013 1 at Cleveland Browns, Dec 09, 2012 ...13 more at 1.

Forced Fumbles 2 vs. Houston Texans, Oct 20, 2013

2 vs. Denver Broncos, Dec 06, 2009 2 vs. San Diego Chargers, Dec 14, 2008

...1 more at 2.

Fumble Recoveries 1 at Oakland Raiders, Oct 16, 2016

1 vs. New England Patriots, Sep 29, 2014 1 at Oakland Raiders, Dec 15, 2013

...5 more at 1.

Tackles For Loss3 at San Diego Chargers, Nov 22, 2015

3 at Washington Redskins, Dec 08, 2013 3 vs. Oakland Raiders, Oct 13, 2013

...1 more at 3.

Interceptions 1 at Jacksonville Jaguars, Sep 08, 2013

1 at San Diego Chargers, Dec 17, 2006

Interception Return Yards 10 at Jacksonville Jaguars, Sep 08, 2013

SINGLE-GAME HIGHS - POST SEASON

Defensive Tackles 7 vs. Baltimore Ravens, Jan 09, 2011

5 at Indianapolis Colts, Jan 06, 2007 2 at Houston Texans, Jan 09, 2016 1 at New England Patriots, Jan 16, 2016 1 at Indianapolis Colts, Jan 04, 2014

Sacks 2 vs. Baltimore Ravens, Jan 09, 2011
Pass Defenses 1 vs. Baltimore Ravens, Jan 09, 2011

Forced Fumbles 1 at Indianapolis Colts, Jan 04, 2014

1 vs. Baltimore Ravens, Jan 09, 2011

Fumble Recoveries 1 vs. Baltimore Ravens, Jan 09, 2011

					T.	ACKL	ES			IN.	TERC	EPT	101	1S	Ο.	. FU	MB			ST	Γ		MI:	sc		
OPPONENT		TK	S	Α	SK	YDS	TFL	YDS	QBH	NO	YDS	LG	TD	PD	FF	FR	YDS	ΤK	S	Α	FF I	₽R	S	A		SCORE
09/10 BENGALS	S	8	3	5	0.0	0.0	0	0	0	0	0	0	0	0	0	0	0	0	0	0	0	0	0	0	L	10-23
09/17 at Broncos	S	4	3	1	0.0	0.0	0	0	0	0	0	0	0	0	0	0	0	0	0	0	0	0	0	0	L	6-9+
10/01 49ERS	S	3	2	1	1.5	7.5	0	0	1	0	0	0	0	0	1	0	0	0	0	0	0	0	0	0	W	41-0
10/08 at Cardinals	S	4	3	1	1.0	10.0	0	0	1	0	0	0	0	1	0	0	0	0	0	0	0	0	0	0	W	23-20
10/15 at Steelers	S	9	7	2	0.0	0.0	0	0	0	0	0	0	0	0	2	0	0	0	0	0	0	0	0	0	L	7-45
10/22 CHARGERS	S	2	2	0	1.0	1.0	0	0	1	0	0	0	0	0	0	1	0	0	0	0	0	0	0	0	W	30-27
10/29 SEAHAWKS	S	1	1	0	0.0	0.0	0	0	0	0	0	0	0	1	0	0	0	0	0	0	0	0	0	0	W	35-28
11/05 at Rams	S	2	2	0	0.0	0.0	0	0	0	0	0	0	0	0	0	0	0	0	0	0	0	0	0	0	W	31-17
11/12 at Dolphins	S	1	1	0	0.0	0.0	0	0	0	0	0	0	0	0	0	0	0	0	0	0	0	0	0	0	L	10-13
11/19 RAIDERS	S	6	6	0	0.0	0.0	0	0	0	0	0	0	0	0	0	0	0	0	0	0	0	0	0	0	W	17-13
11/23 BRONCOS	S	6	3	3	1.5	6.5	0	0	1	0	0	0	0	0	1	0	0	0	0	0	0	0	0	0	W	19-10
12/03 at Browns	S	3	1	2	0.0	0.0	0	0	0	0	0	0	0	0	0	0	0	0	0	0	0	0	0	0	L	28-31+
12/10 RAVENS	S	3	3	0	0.0	0.0	0	0	0	0	0	0	0	0	0	0	0	0	0	0	0	0	0	0	L	10-20
12/17 at Chargers	S	2	1	1	1.0	6.0	0	0	1	1	-9	-9	0	1	0	0	0	0	0	0	0	0	0	0	L	9-20
12/23 at Raiders	S	6	4	2	1.0	9.0	0	0	0	0	0	0	0	0	1	0	0	0	0	0	0	0	0	0	W	20-9
12/31 JAGUARS	S	1	1	0	1.0	8.0	0	0	2	0	0	0	0	1	0	0	0	0	0	0	0	0	0	0	W	35-30
2006 TOTALS	16-16	61	43	18	8.0	48.0	0	0	7	1	-9	-9	0	4	5	1	0	0	0	0	0	0	0	0		9-7

+ - Overtime

2007 GAME-BY-GAME REGULAR SEASON STATISTICS (CHIEFS)

					T.	ACKL	ES			IN	TERC	EPT	ION	IS	Ο.	. FU	МВ			S1	Г		MI	SC		
OPPONENT		ΤK	S	Α	SK	YDS	TFL	YDS	QBH	NO	YDS	LG	TD	PD	FF	FR	YDS	ΤK	S	A	FF	FR	S	A		SCORE
09/09 at Texans	S	6	5	1	0.0	0.0	0	0	0	0	0	0	0	0	0	0	0	0	0	0	0	0	0	0	L	3-20
09/16 at Bears	S	3	3	0	0.0	0.0	0	0	0	0	0	0	0	0	0	0	0	0	0	0	0	0	0	0	L	10-20
09/23 VIKINGS	S	2	2	0	2.0	15.0	0	0	2	0	0	0	0	0	0	0	0	0	0	0	0	0	0	0	W	13-10
09/30 at Chargers	S	0	0	0	0.0	0.0	0	0	1	0	0	0	0	0	0	0	0	0	0	0	0	0	0	0	W	30-16
10/07 JAGUARS	S	3	3	0	0.0	0.0	0	0	1	0	0	0	0	0	0	0	0	0	0	0	0	0	0	0	L	7-17
10/14 BENGALS	S	1	0	1	0.5	4.0	0	0	1	0	0	0	0	1	0	0	0	0	0	0	0	0	0	0	W	27-20
10/21 at Raiders	S	3	1	2	0.0	0.0	0	0	0	0	0	0	0	0	0	0	0	0	0	0	0	0	0	0	W	12-10
11/04 PACKERS	S	3	2	1	0.5	3.0	0	0	0	0	0	0	0	0	1	0	0	0	0	0	0	0	0	0	L	22-33
11/11 BRONCOS	S	1	1	0	0.0	0.0	0	0	0	0	0	0	0	1	0	0	0	0	0	0	0	0	0	0	L	11-27
11/18 at Colts	S	5	4	1	1.0	7.0	0	0	0	0	0	0	0	0	1	0	0	0	0	0	0	0	0	0	L	10-13
11/25 RAIDERS	S	3	1	2	1.0	8.0	0	0	1	0	0	0	0	0	0	0	0	0	0	0	0	0	0	0	L	17-20
12/02 CHARGERS	S	5	4	1	0.0	0.0	0	0	1	0	0	0	0	0	0	0	0	0	0	0	0	0	0	0	L	10-24
12/09 at Broncos	S	3	3	0	1.0	6.0	0	0	1	0	0	0	0	0	0	0	0	0	0	0	0	0	0	0	L	7-41
12/16 TITANS	S	8	6	2	0.5	6.0	0	0	1	0	0	0	0	0	0	0	0	0	0	0	0	0	0	0	L	17-26
12/23 at Lions	S	4	3	1	0.0	0.0	0	0	0	0	0	0	0	0	0	0	0	0	0	0	0	0	0	0	L	20-25
12/30 at Jets	S	9	8	1	1.0	1.0	0	0	2	0	0	0	0	0	0	0	0	0	0	0	0	0	0	0	L	10-13+
2007 TOTALS	16-16	59	46	13	7.5	50.0	0	0	11	0	0	0	0	2	2	0	0	0	0	0	0	0	0	0		4-12

+ - Overtime

2008 GAME-BY-GAME REGULAR SEASON STATISTICS (CHIEFS)

					T	ACKL	ES			IN	ΓERC	EPT	101	IS	0	. FU	ІМВ			ST	•		MI	sc		
OPPONENT		ΤK	S	Α	SK	YDS	TFL	YDS	QBH	NO	YDS	LG	TD	PD	FF	FR	YDS	ΤK	S	ΑI	FF F	FR	S	A		SCORE
09/07 at Patriots	S	6	3	3	0.0	0.0	0	0	0	0	0	0	0	1	0	0	0	0	0	0	0	0	0	0	L	10-17
09/14 RAIDERS	S	4	3	1	0.0	0.0	1	0	0	0	0	0	0	0	0	0	0	0	0	0	0	0	0	0	L	8-23
09/21 at Falcons	S	3	3	0	0.0	0.0	0	0	0	0	0	0	0	0	0	0	0	0	0	0	0	0	0	0	L	14-38
09/28 BRONCOS	S	1	0	1	0.0	0.0	0	0	0	0	0	0	0	0	0	0	0	0	0	0	0	0	0	0	W	33-19
10/05 at Panthers	S	4	3	1	0.0	0.0	0	0	0	0	0	0	0	0	0	0	0	0	0	0	0	0	0	0	L	0-34
10/19 TITANS	S	1	1	0	0.0	0.0	0	0	0	0	0	0	0	1	0	0	0	0	0	0	0	0	0	0	L	10-34
10/26 at Jets	S	5	5	0	1.0	5.0	2	0	2	0	0	0	0	0	0	0	0	0	0	0	0	0	0	0	L	24-28
11/02 BUCCANEERS	S	4	3	1	0.0	0.0	0	0	2	0	0	0	0	0	1	0	0	0	0	0	0	0	0	0	L	27-30+
11/09 at Chargers	S	1	1	0	0.0	0.0	0	0	0	0	0	0	0	0	0	0	0	0	0	0	0	0	0	0	L	19-20
11/16 SAINTS										INA	CTIV	E													L	20-30
11/23 BILLS	S	3	3	0	0.0	0.0	0	0	0	0	0	0	0	0	0	0	0	0	0	0	0	0	0	0	L	31-54
11/30 at Raiders	S	2	2	0	0.0	0.0	0	0	0	0	0	0	0	0	0	0	0	0	0	0	0	0	0	0	W	20-13
12/07 at Broncos	S	6	5	1	0.0	0.0	0	0	0	0	0	0	0	0	0	0	0	0	0	0	0	0	0	0	L	17-24
12/14 CHARGERS	S	5	5	0	2.0	18.0	2	0	1	0	0	0	0	0	2	1	0	0	0	0	0	0	0	0	L	21-22
12/21 DOLPHINS	S	3	3	0	0.0	0.0	0	0	1	0	0	0	0	0	0	0	0	0	0	0	0	0	0	0	L	31-38
12/28 at Bengals	S	7	4	3	0.0	0.0	0	0	0	0	0	0	0	0	0	0	0	0	0	0	0	0	0	0	L	6-16
2008 TOTALS	15-15	55	44	11	3.0	23.0	5	0	6	0	0	0	0	2	3	1	0	0	0	0	0	0	0	0		2-14

+ - Overtime

					T.	ACKL	ES			IN.	TERC	EP1	TION	1S	Ο.	. FU	MB			S1	Г		ΜI	SC		
OPPONENT		ΤK	S	Α	SK	YDS	TFL	YDS	QBH	NO	YDS	LG	TD	PD	FF	FR	YDS	ΤK	S	Α	FF	FR	S	Α		SCORE
09/13 at Ravens	S	5	3	2	1.0	4.0	0	0	0	0	0	0	0	0	1	0	0	0	0	0	0	0	0	0	L	24-38
09/20 RAIDERS	S	0	0	0	0.0	0.0	0	0	0	0	0	0	0	1	0	0	0	0	0	0	0	0	0	0	L	10-13
09/27 at Eagles	S	2	2	0	0.0	0.0	0	0	0	0	0	0	0	0	0	0	0	0	0	0	0	0	0	0	L	14-34
10/04 GIANTS	S	6	5	1	1.0	8.0	0	0	1	0	0	0	0	0	1	0	0	0	0	0	0	0	0	0	L	16-27
10/11 COWBOYS	S	1	1	0	0.0	0.0	0	0	0	0	0	0	0	0	0	0	0	0	0	0	0	0	0	0	L	20-26+
10/18 at Redskins	S	4	2	2	1.0	7.0	1	0	1	0	0	0	0	0	0	0	0	0	0	0	0	0	0	0	W	14-6
10/25 CHARGERS	S	5	3	2	0.0	0.0	1	0	1	0	0	0	0	0	0	0	0	0	0	0	0	0	0	0	L	7-37
11/08 at Jaguars	S	4	4	0	0.0	0.0	2	0	1	0	0	0	0	0	0	0	0	0	0	0	0	0	0	0	L	21-24
11/15 at Raiders	S	3	1	2	0.5	6.5	1	0	1	0	0	0	0	0	0	0	0	0	0	0	0	0	0	0	W	16-10
11/22 STEELERS	S	7	5	2	0.0	0.0	1	0	0	0	0	0	0	0	0	0	0	0	0	0	0	0	0	0	W	27-24+
11/29 at Chargers	S	5	4	1	0.0	0.0	0	0	0	0	0	0	0	0	0	0	0	0	0	0	0	0	0	0	L	14-43
12/06 BRONCOS	S	10	9	1	3.0	12.0	1	0	2	0	0	0	0	0	2	0	0	0	0	0	0	0	0	0	L	13-44
12/13 BILLS	S	3	2	1	1.0	6.0	1	0	2	0	0	0	0	0	0	0	0	0	0	0	0	0	0	0	L	10-16
12/20 BROWNS	S	3	3	0	0.0	0.0	0	0	0	0	0	0	0	0	0	0	0	0	0	0	0	0	0	0	L	34-41
12/27 at Bengals	S	4	3	1	0.0	0.0	0	0	0	0	0	0	0	0	0	0	0	0	0	0	0	0	0	0	L	10-17
01/03 at Broncos	S	1	1	0	1.0	2.0	1	0	2	0	0	0	0	0	0	0	0	0	0	0	0	0	0	0	W	44-24
2009 TOTALS	16-16	63	48	15	8.5	45.5	9	0	11	0	0	0	0	1	4	0	0	0	0	0	0	0	0	0		4-12

+ - Overtime

2010 GAME-BY-GAME REGULAR SEASON STATISTICS (CHIEFS)

					TA	CKLE	S			IN	ΓERC	EPT	101	NS	0.	FU	МВ			S1	Γ		MI	SC		
OPPONENT		ΤK	S	Α	SK	YDS	TFL	YDS	QBH	NO	YDS	LG	TD	PD	FF	FR	YDS	ΤK	S	Α	FF	FR	S	Α		SCORE
09/13 CHARGERS	S	5	3	2	0.5	4.5	1	0	1	0	0	0	0	0	0	0	0	0	0	0	0	0	0	0	W	21-14
09/19 at Browns	S	0	0	0	0.0	0.0	0	0	1	0	0	0	0	0	0	0	0	0	0	0	0	0	0	0	W	16-14
09/26 49ERS	S	3	3	0	3.0	15.0	2	0	4	0	0	0	0	0	1	0	0	0	0	0	0	0	0	0	W	31-10
10/10 at Colts	S	6	6	0	1.0	0.0	0	0	2	0	0	0	0	1	1	0	0	0	0	0	0	0	0	0	L	9-19
10/17 at Texans	S	0	0	0	0.0	0.0	0	0	1	0	0	0	0	0	0	0	0	0	0	0	0	0	0	0	L	31-35
10/24 JAGUARS	S	3	2	1	1.0	6.0	2	0	3	0	0	0	0	0	0	0	0	0	0	0	0	0	0	0	W	42-20
10/31 BILLS	S	4	2	2	1.5	16.5	1	0	3	0	0	0	0	1	0	0	0	0	0	0	0	0	0	0	W	13-10+
11/07 at Raiders	S	4	2	2	1.0	5.0	1	0	2	0	0	0	0	0	0	0	0	0	0	0	0	0	0	0	L	20-23+
11/14 at Broncos	S	3	2	1	0.0	0.0	0	0	0	0	0	0	0	0	0	0	0	0	0	0	0	0	0	0	L	29-49
11/21 CARDINALS	S	1	1	0	0.0	0.0	0	0	1	0	0	0	0	0	0	0	0	0	0	0	0	0	0	0	W	31-13
11/28 at Seahawks	S	4	1	3	0.0	0.0	0	0	0	0	0	0	0	0	0	1	2	0	0	0	0	0	0	0	W	42-24
12/05 BRONCOS	S	4	4	0	2.0	14.0	1	0	2	0	0	0	0	0	1	1	0	0	0	0	0	0	0	0	W	10-6
12/12 at Chargers	S	6	5	1	1.0	5.0	0	0	0	0	0	0	0	0	1	0	0	0	0	0	0	0	0	0	L	0-31
12/19 at Rams	S	0	0	0	0.0	0.0	0	0	2	0	0	0	0	1	0	0	0	0	0	0	0	0	0	0	W	27-13
12/26 TITANS	S	3	2	1	1.0	12.0	1	0	1	0	0	0	0	0	0	0	0	0	0	0	0	0	0	0	W	34-14
01/02 RAIDERS	S	6	5	1	2.5	13.5	3	0	4	0	0	0	0	0	0	0	0	0	0	0	0	0	0	0	L	10-31
2010 TOTALS	16-16	52	38	14	14.5	91.5	12	0	27	0	0	0	0	3	4	2	2	0	0	0	0	0	0	0		10-6

+ - Overtime

2011 GAME-BY-GAME REGULAR SEASON STATISTICS (CHIEFS)

					TA	CKLE	S			IN.	TERC	EP1	ΓΙΟΙ	NS	Ο.	. FU	MB			ST	Γ		MIS	SC		
OPPONENT		ΤK	S	Α	SK	YDS	TFL	YDS	QBH	NO	YDS	LG	TD	PD	FF	FR	YDS	ΤK	S	Α	FF	FR	S	Α		SCORE
09/11 BILLS	S	6	4	2	1.0	7.0	2	0	2	0	0	0	0	0	0	0	0	0	0	0	0	0	0	0	L	7-41
09/18 at Lions	S	6	3	3	0.0	0.0	0	0	4	0	0	0	0	0	0	0	0	0	0	0	0	0	0	0	L	3-48
09/25 at Chargers	S	7	6	1	1.0	5.0	1	0	2	0	0	0	0	0	0	0	0	0	0	0	0	0	0	0	L	17-20
10/02 VIKINGS	S	7	6	1	2.0	12.0	2	0	5	0	0	0	0	0	0	0	0	0	0	0	0	0	0	0	W	22-17
10/09 at Colts	S	4	1	3	0.0	0.0	1	0	0	0	0	0	0	0	0	0	0	0	0	0	0	0	0	0	W	28-24
10/23 at Raiders	S	1	0	1	0.0	0.0	0	0	3	0	0	0	0	0	0	0	0	0	0	0	0	0	0	0	W	28-0
10/31 CHARGERS	S	3	3	0	2.0	17.0	1	0	1	0	0	0	0	0	1	0	0	0	0	0	0	0	0	0	W	23-20+
11/06 DOLPHINS	S	2	2	0	0.0	0.0	0	0	1	0	0	0	0	0	0	0	0	0	0	0	0	0	0	0	L	3-31
11/13 BRONCOS	S	4	2	2	0.0	0.0	1	0	0	0	0	0	0	0	0	0	0	0	0	0	0	0	0	0	L	10-17
11/21 at Patriots	S	3	2	1	1.0	9.0	1	0	2	0	0	0	0	0	0	0	0	0	0	0	0	0	0	0	L	3-34
11/27 STEELERS	S	2	1	1	0.0	0.0	0	0	2	0	0	0	0	0	1	0	0	0	0	0	0	0	0	0	L	9-13
12/04 at Bears	S	1	1	0	1.0	4.0	1	0	1	0	0	0	0	0	0	0	0	0	0	0	0	0	0	0	W	10-3
12/11 at Jets	S	7	5	2	1.0	13.0	0	0	0	0	0	0	0	0	1	0	0	0	0	0	0	0	0	0	L	10-37
12/18 PACKERS	S	4	4	0	3.0	13.0	1	0	3	0	0	0	0	0	1	0	0	0	0	0	0	0	0	0	W	19-14
12/24 RAIDERS	S	6	6	0	0.0	0.0	1	0	1	0	0	0	0	0	0	0	0	0	0	0	0	0	0	0	L	13-16+
01/01 at Broncos	S	4	4	0	0.0	0.0	0	0	0	0	0	0	0	0	0	0	0	0	0	0	0	0	0	0	W	7-3
2011 TOTALS	16-16	67	50	17	12.0	80.0	12	0	27	0	0	0	0	0	4	0	0	0	0	0	0	0	0	0		7-9

+ - Overtime

					Т	ACKL	.ES			IN	TERC	EP1	TION	1S	Ο.	. FUM	В		9	šΤ		М	ISC	:	
OPPONENT		ΤK	S	Α	SK	YDS	TFL	YDS	QBH	NO	YDS	LG	TD	PD	FF	FR Y	DS	ΤK	S	۱F	FFF	2 5	Δ.		SCORE
09/09 FALCONS									N	OT (ON RC	STE	R							·				L	24-40
09/16 at Bills	S	4	3	1	0.0	0.0	1	0	0	0	0	0	0	0	0	0	0	0	0	0	0 () ((L	17-35
09/23 at Saints	S	0	0	0	0.0	0.0	0	0	1	0	0	0	0	0	0	0	0	0	0	0	0 () () (W	27-24+
09/30 CHARGERS	S	5	5	0	1.0	10.0	2	0	1	0	0	0	0	0	0	0	0	0	0	0	0 () () (L	20-37
10/07 RAVENS	S	6	6	0	2.0	9.0	2	0	3	0	0	0	0	0	0	0	0	0	0	0	0 () ((L	6-9
10/14 at Buccaneers	S	2	2	0	1.0	10.0	0	0	1	0	0	0	0	0	1	0	0	0	0	0	0 () ((L	10-38
10/28 RAIDERS	S	2	2	0	0.0	0.0	0	0	1	0	0	0	0	0	0	0	0	0	0	0	0 () ((L	16-26
11/01 at Chargers	S	9	6	3	1.0	4.0	1	0	1	0	0	0	0	0	0	0	0	0	0	0	0 () ((L	13-31
11/12 at Steelers	S	2	1	1	0.0	0.0	0	0	1	0	0	0	0	1	0	0	0	0	0	0	0 () ((L	13-16+
11/18 BENGALS	S	5	4	1	1.0	6.0	2	0	1	0	0	0	0	0	0	0	0	0	0	0	0 () ((L	6-28
11/25 BRONCOS	S	3	3	0	0.0	0.0	0	0	0	0	0	0	0	0	0	0	0	0	0	0	0 () ((L	9-17
12/02 PANTHERS	S	3	3	0	0.0	0.0	1	1	2	0	0	0	0	0	0	0	0	0	0	0	0 () ((W	27-21
12/09 at Browns	S	4	2	2	2.0	13.0	2	0	2	0	0	0	0	1	0	0	0	0	0	0	0 () ((L	7-30
12/16 at Raiders	S	2	2	0	0.0	0.0	1	0	0	0	0	0	0	0	0	0	0	0	0	0	0 () ((L	0-15
12/23 COLTS	S	2	2	0	1.0	5.0	1	0	1	0	0	0	0	0	0	0	0	0	0	0	0 () ((L	13-20
12/30 at Broncos	S	2	2	0	0.0	0.0	0	0	1	0	0	0	0	0	0	0	0	0	0	0	0 () ((L	3-38
2012 TOTALS	15-15	51	43	8	9.0	57.0	13	1	16	0	0	0	0	2	1	0	0	0	0	0	0 () (0		2-14
1 Overtime																									

+ - Overtime

2013 GAME-BY-GAME REGULAR SEASON STATISTICS (CHIEFS)

			_	. –.							'											_	′		
				Т	ACKL	ES			IN	TERC	EPT	101	ıs	Ο.	. FU	IMB		:	ST	Г		MIS	SC		
OPPONENT		ΤK	S	A SK	YDS	TFL	YDS	QBH	NO	YDS	LG	TD	PD	FF	FR	YDS	ΤK	S	Α	FF	FR	S	A		SCORE
09/08 at Jaguars	S	2	2	0.0	0.0	0	0	1	1	10	10	1	1	0	0	0	0	0	0	0	0	0	0	W	28-2
09/15 COWBOYS	S	3	3	0.0	0.0	0	0	1	0	0	0	0	0	0	0	0	0	0	0	0	0	0	0	W	17-16
09/19 at Eagles	S	3	3	0 1.0	1.0	1	1	1	0	0	0	0	0	0	0	0	0	0	0	0	0	0	0	W	26-16
09/29 GIANTS	S	4	4	0 2.0	9.0	1	8	1	0	0	0	0	0	1	0	0	0	0	0	0	0	0	0	W	31-7
10/06 at Titans	S	1	1	0 1.0	6.0	0	0	1	0	0	0	0	0	1	0	0	0	0	0	0	0	0	0	W	26-17
10/13 RAIDERS	S	4	3	2.5	26.5		27	4	0	0	0	0	0	0	0	0	0	0	0	0	0	0	0	W	24-7
10/20 TEXANS	S	7	6	2.5	29.0	2	30	3	0	0	0	0	0	2	0	0	0	0	0	0	0	0	0	W	17-16
10/27 BROWNS	S	2	2	0.0	0.0	0	0	1	0	0	0	0	0	0	0	0	0	0	0	0	0	0	0	W	23-17
11/03 at Bills	S	4	2	2 0.0	0.0	0	0	0	0	0	0	0	0	0	1	11	0	0	0	0	0	0	0	W	23-13
11/17 at Broncos	S	4	3	0.0	0.0	1	1	0	0	0	0	0	0	0	0	0	0	0	0	0	0	0	0	L	17-27
11/24 CHARGERS	S	1	0	0.0	0.0	0	0	0		0	0	0	0	0	0	0	0	0	0	0	0	0	0	L	38-41
12/01 BRONCOS	S	2		0.0			1	0		0	0	0	0	0	0	0	0	0	0	0	0	0	0	L	28-35
12/08 at Redskins	S	6	5	2.0			22	2		0	-	0	0	0	0	0	0	0	0	0	0	0	0	W	
12/15 at Raiders	S	1	1	0.0	0.0	0	0	0	0	0	0	0	0	0	1	0	0	0	0	0	0	0	0	W	56-31
12/22 COLTS	S	2	2	0.0	0.0	0	0	0	_	0	-	0	0	0	0	0	0	0	0	0	0	0	0	L	7-23
12/29 at Chargers									IN	ACTIV	Έ								_					L	24-27+
2013 TOTALS	15-15	46	39	7 11.0	78.5	12	90	15	1	10	10t	1	1	4	2	11	0	0	0	0	0	0	0		11-5

2014 GAME-BY-GAME REGULAR SEASON STATISTICS (CHIEFS)

					T	ACKL	ES			IN	TERC	EPT	TION	ıs	0	FU	МВ		9	T		MI	SC		
OPPONENT		ΤK	S	Α	SK	YDS	TFL	YDS	QBH	NO	YDS	LG	TD	PD	FF	FR	YDS	ΤK	S	۱FF	FR	S	A		SCORE
09/07 TITANS	S	2	2	0	0.0	0.0	0	0	0	0	0	0	0	0	0	0	0	0	0 (0 0	0	0	0	L	10-26
09/14 at Broncos	S	4	4	0	1.0	5.0	2	8	1	0	0	0	0	0	0	0	0	0	0 (0	0	0	0	L	17-24
09/21 at Dolphins	S	5	4	1	1.0	8.0	1	8	0	0	0	0	0	0	1	0	0	0	0 (0 0	0	0	0	W	34-15
09/29 PATRIOTS	S	3	3	0	1.0	5.0	1	3	0	0	0	0	0	0	1	1	0	0	0 (0 0	0	0	0	W	41-14
10/05 at 49ers	S	2	1	1	0.0	0.0	0	0	0	0	0	0	0	0	0	0	0	0	0 (0 0	0	0	0	L	17-22
10/19 at Chargers	S	3	3	0	1.0	15.0	0	0	1	0	0	0	0	0	1	0	0	0	0 (0 0	0	0	0	W	23-20
10/26 RAMS	S	1	1	0	0.0	0.0	0	0	1	0	0	0	0	0	0	0	0	0	0 (0 0	0	0	0	W	34-7
11/02 JETS	S	5	5	0	0.0	0.0	0	0	0	0	0	0	0	0	0	0	0	0	0 (0 0	0	0	0	W	24-10
11/09 at Bills	S	3	0	3	0.0	0.0	0	0	0	0	0	0	0	0	0	0	0	0	0 (0 0	0	0	0	W	17-13
11/16 SEAHAWKS	S	7	7	0	1.0	2.0	1	2	3	0	0	0	0	0	0	0	0	0	0 (0 0	0	0	0	W	24-20
11/20 at Raiders	S	5	2	3	0.0	0.0	0	0	0	0	0	0	0	0	0	0	0	0	0 (0 0	0	0	0	L	20-24
11/30 BRONCOS	S	5	5	0	0.0	0.0	1	3	1	0	0	0	0	0	0	0	0	0	0 (0 0	0	0	0	L	16-29
12/07 at Cardinals	S	3	3	0	0.0	0.0	0	0	0	0	0	0	0	0	0	0	0	0	0 (0 0	0	0	0	L	14-17
12/14 RAIDERS	S	3	3	0	1.0	5.0	1	5	4	0	0	0	0	0	0	0	0	0	0 (0 0	0	0	0	W	31-13
12/21 at Steelers	S	6	2	4	0.0	0.0	0	0	0	0	0	0	0	0	0	0	0	0	0 (0 0	0	0	0	L	12-20
12/28 CHARGERS	S	2	2	0	0.0	0.0	0	0	0	0	0	0	0	0	0	0	0	0	0 (0 0	0	0	0	W	19-7
2014 TOTALS	16-16	59	47	12	6.0	40.0	7	29	11	0	0	0	0	0	3	1	0	0	0 (0	0	0	0		9-7

					Т	ACKL	.ES			IN.	TERC	EPT	TIO1	NS	Ο.	. FU	MB			ST	Γ		ΜI	sc		
OPPONENT		ΤK	S	Α	SK	YDS	TFL	YDS	QBH	NO	YDS	LG	TD	PD	FF	FR	YDS	ΤK	S	Α	FF I	FR	S	A		SCORE
09/13 at Texans	S	3	2	1	0.0	0.0	0	0	0	0	0	0	0	0	0	0	0	0	0	0	0	0	0	0	W	27-20
09/17 BRONCOS	S	1	1	0	0.0	0.0	0	0	2	0	0	0	0	0	0	0	0	0	0	0	0	0	0	0	L	24-31
09/28 at Packers	S	3	3	0	1.0	8.0	1	8	2	0	0	0	0	0	0	0	0	0	0	0	0	0	0	0	L	28-38
10/04 at Bengals	S	1	0	1	0.0	0.0	0	0	0	0	0	0	0	0	0	0	0	0	0	0	0	0	0	0	L	21-36
10/11 BEARS	S	2	2	0	0.0	0.0	0	0	0	0	0	0	0	0	0	0	0	0	0	0	0	0	0	0	L	17-18
10/18 at Vikings	S	5	4	1	0.0	0.0	1	5	0	0	0	0	0	0	0	0	0	0	0	0	0	0	0	0	L	10-16
10/25 STEELERS	S	5	4	1	2.0	17.0	1	8	2	0	0	0	0	0	1	0	0	0	0	0	0	0	0	0	W	23-13
11/01 LIONS	S	2	0	2	0.5	3.0	0	0	2	0	0	0	0	0	0	0	0	0	0	0	0	0	0	0	W	45-10
11/15 at Broncos	S	4	4	0	0.0	0.0	1	3	1	0	0	0	0	0	0	0	0	0	0	0	0	0	0	0	W	29-13
11/22 at Chargers	S	5	5	0	2.0	20.0	3	20	3	0	0	0	0	0	0	0	0	0	0	0	0	0	0	0	W	33-3
11/29 BILLS	S	4	3	1	1.0	5.0	0	0	3	0	0	0	0	0	1	0	0	0	0	0	0	0	0	0	W	30-22
12/06 at Raiders	S	4	3	1	0.0	0.0	2	8	1	0	0	0	0	0	0	0	0	0	0	0	0	0	0	0	W	34-20
12/13 CHARGERS	S	6	5	1	0.0	0.0	2	3	1	0	0	0	0	0	0	0	0	0	0	0	0	0	0	0	W	10-3
12/20 at Ravens	S	2	2	0	0.0	0.0	0	0	1	0	0	0	0	1	0	0	0	0	0	0	0	0	0	0	W	34-14
12/27 BROWNS										IN.	ACTIV	Æ													W	17-13
01/03 RAIDERS	Р	1	1	0	0.0	0.0	0	0	0	0	0	0	0	0	0	0	0	0	0	0	0	0	0	0	W	23-17
2015 TOTALS	15-14	48	39	9	6.5	53.0	11	55	18	0	0	0	0	1	2	0	0	0	0	0	0	0	0	0		11-5

2016 GAME-BY-GAME REGULAR SEASON STATISTICS (CHIEFS)

					T	ACKL	ES			IN.	TERC	EP1	TIOI	NS	0	. FU	ІМВ			S1	Г		MIS	SC		
OPPONENT		ΤK	S	Α	SK	YDS	TFL	YDS	QBH	NO	YDS	LG	TD	PD	FF	FR	YDS	ΤK	S	Α	FF	FR	S	A		SCORE
09/11 CHARGERS	Р	1	1	0	0.0	0.0	0	0	0	0	0	0	0	0	0	0	0	0	0	0	0	0	0	0	W	33-27+
09/18 at Texans	Р	3	2	1	1.0	6.0	1	6	1	0	0	0	0	0	0	0	0	0	0	0	0	0	0	0	L	12-19
09/25 JETS	Р	4	4	0	0.0	0.0	0	0	1	0	0	0	0	0	0	0	0	0	0	0	0	0	0	0	W	24-3
10/02 at Steelers	Р	3	2	1	0.0	0.0	0	0	0	0	0	0	0	0	0	0	0	0	0	0	0	0	0	0	L	14-43
10/16 at Raiders	Р	1	1	0	0.0	0.0	0	0	0	0	0	0	0	0	0	1	0	0	0	0	0	0	0	0	W	26-10
10/23 SAINTS	Р	3	1	2	0.0	0.0	0	0	1	0	0	0	0	0	0	0	0	0	0	0	0	0	0	0	W	27-21
10/30 at Colts	Р	3	2	1	0.5	5.0	0	0	1	0	0	0	0	0	0	0	0	0	0	0	0	0	0	0	W	30-14
11/06 JAGUARS	Р	1	1	0	0.0	0.0	0	0	0	0	0	0	0	0	0	0	0	0	0	0	0	0	0	0	W	19-14
11/13 at Panthers	Р	2	0	2	0.0	0.0	0	0	0	0	0	0	0	0	0	0	0	0	0	0	0	0	0	0	W	20-17
11/20 BUCCANEERS	Р	2	1	1	0.0	0.0	0	0	0	0	0	0	0	0	0	0	0	0	0	0	0	0	0	0	L	17-19
11/27 at Broncos	S	5	5	0	1.0	7.0	1	7	1	0	0	0	0	0	0	0	0	0	0	0	0	0	0	0	W	30-27+
12/04 at Falcons	Р	2	2	0	1.0	7.0	2	9	3	0	0	0	0	0	0	0	0	0	0	0	0	0	0	0	W	29-28
12/08 RAIDERS	Р	1	1	0	0.0	0.0	0	0	0	0	0	0	0	0	0	0	0	0	0	0	0	0	0	0	W	21-13
12/18 TITANS	Р	1	0	1	0.0	0.0	0	0	0	0	0	0	0	0	0	0	0	0	0	0	0	0	0	0	L	17-19
12/25 BRONCOS	Р	1	0	1	0.0	0.0	0	0	0	0	0	0	0	0	0	0	0	0	0	0	0	0	0	0	W	33-10
01/01 at Chargers	S	1	1	0	0.0	0.0	0	0	1	0	0	0	0	0	0	0	0	0	0	0	0	0	0	0	W	37-27
2016 TOTALS	16-2	34	24	10	3.5	25.0	4	22	9	0	0	0	0	0	0	1	0	0	0	0	0	0	0	0		12-4
+ - Overtime																										

2006 GAME-BY-GAME PLAYOFF STATISTICS (CHIEFS)

							TACK	LES			IN	TERC	EPT	TION	S	О	. FU	MB			S٦	Γ		ΜI	SC		
	OPPONE	NT	ΤK	S	Α	SK	YDS	TFL	YDS	QBH	NO	YDS	LG	TD	PD	FF	FR	YDS	ΤK	S	A	FF	FR	S	Α		SCORE
01/06	at Colts	S	5	4	1	0.0	0.0	0	0	0	0	0	0	0	0	0	0	0	0	0	0	0	0	0	0	L	8-23
2006 1	TOTALS	1-1	5	4	1	0.0	0.0	0	0	0	0	0	0	0	0	0	0	0	0	0	0	0	0	0	0		0-1

2010 GAME-BY-GAME PLAYOFF STATISTICS (CHIEFS)

							TACK	LES			IN	TERC	EPT	ION	IS	0	. FU	МВ			S	Г		МΙ	sc	
	OPPONE	TV	TK	S	A	SK	YDS	TFL	YDS	QBH	NO	YDS	LG	TD	PD	FF	FR	YDS	TK	S	A	FF	FR	S	Α	SCORE
01/09	RAVENS	S	7	5	2	2.0	8.0	0	0	1	0	0	0	0	1	1	1	0	0	0	0	0	0	0	0	L 7-30
2010	TOTALS	1-1	7	5	2	2.0	8.0	0	n	1	0	0	n	0	- 1	- 1	- 1	0	0	n	n	n	n	n	n	0-1

2013 GAME-BY-GAME PLAYOFF STATISTICS (CHIEFS)

							TACK	LES			IN	TERC	EP1	TION	IS	0	. FU	МВ			S٦	Γ		MI	sc		
	OPPONE	NT	TK	S	Α	SK	YDS	TFL	YDS	QBH	NO	YDS	LG	TD	PD	FF	FR	YDS	ΤK	S	Α	FF	FR	S	Α	:	SCORE
01/04	at Colts	S	1	1	0	0.0	0.0	0	0	1	0	0	0	0	0	1	0	0	0	0	0	0	0	0	0	L	44-45
2013	TOTALS	1-1	1	1	0	0.0	0.0	0	0	1	0	0	0	0	0	1	0	0	0	0	0	0	0	0	0		0-1

							TACK	LES			IN	TERC	EPT	TION	IS	Ο.	FU	MB			S	Г		MI	sc		
	OPPONENT		TK	S	Α	SK	YDS	TFL	YDS	QBH	NO	YDS	LG	TD	PD	FF	FR	YDS	ΤK	S	A	FF	FR	S	A		SCORE
01/09	at Texans	Р	2	0	2	0.0	0.0	0	0	0	0	0	0	0	0	0	0	0	0	0	0	0	0	0	0	W	30-0
01/16	at Patriots	S	1	. 1	0	0.0	0.0	0	0	0	0	0	0	0	0	0	0	0	0	0	0	0	0	0	0	L	20-27
2015	TOTALS	2-1	3	1	2	0.0	0.0	0	0	0	0	0	0	0	0	0	0	0	0	0	0	0	0	0	0		1-1

							TACK					ITERC				_					S	•		МΙ		
	OPPONENT		ΤK	S	Α	SK	YDS	TFL	YDS	QBH	NO	YDS	LG	TD	PD	FF	FR	YDS	TK	S	A	FF	FR	S	Α	SCORE
01/15	STEELERS	Ρ	0	0	0	0.0	0.0	0	0	0	0	0	0	0	0	0	0	0	0	0	0	0	0	0	0	L 16-18
2016	TOTALS		0	0	0	0.0	0.0	0	0	0	0	0	0	0	0	0	0	0	0	0	0	0	0	0	0	0-1



DEMETRIUS HARRIS TIGHT END



6-7 • 230 • Born: 07/29/91

Little Rock, Ark. • NFL Exp: Fifth Season (5th with Chiefs)

GP/GS (Playoffs) 40/23 (3/1) CFA-13 • Wisconsin-Milwaukee

- Fourth-year tight end enters his fifth season with the Chiefs in 2017.
- Has played in 40 games (23 starts) in his NFL career.
- \bullet Finished the 2014 season on injured reserve with an ankle injury.
- Was a collegiate basketball player at the University of Wisconsin-Milwaukee.
- Owns three career touchdowns. Scored his second career touchdown on Sept. 25, 2016, versus the New York

Jets when he recovered a second-quarter fumble on special teams and returned it 27 yards for a score.

Transactions:

Signed with Kansas City (1/6/14) ... Placed on practice squad/injured list (12/15/13) ... Added to Kansas City's practice squad (9/1/13) ... Released by Kansas City (8/31/13) ... Signed as a rookie free agent with Kansas City (5/1/13).

COLLEGE

Played basketball for UW-Milwaukee serving as the team's power forward ... Originally signed on to play football at Arkansas State after high school but then decided to pursue his basketball career ... As a senior, he led the team in rebounding and finished ninth in the league in field goal shooting ... Played two seasons at Mineral Area Community College.

- Jacksonville, Ark., native was an all-state football and basketball player at Jacksonville High School.
- Won a state title in basketball.
- Majored in information technology.

DE	EME7	RIUS	HAR	RIS - N	IFL RE	GUL	AR SE	ΕΑΣΟΙ	V <i>STA</i>	TISTIC					
	RUSHING RECEIVING														
TEAM	GP	GS	NO.	YDS.	AVG.	LG	TD	NO.	YDS	AVG	LG	TD			
2013 Chiefs	0	0	0	0	0.0	0	0	0	0	0.0	0	0			
2014 Chiefs	8	3	0	0	0.0	0	0	3	20	6.7	10	0			
2015 Chiefs	16	9	0	0	0.0	0	0	7	74	10.6	25	1			
2016 Chiefs	16	11	0	0	0.0	0	0	17	123	7.2	13	1			
NFL TOTALS	40	23	0	0	0.0	0	0	27	217	8.0	25	2			

	DI	EME7	TRIUS	HARR	IS - NF	L PL	AYO	F STA	ATISTI	CZ		
				RUS	SHING				REC	EIVING		
TEAM	GP	GS	NO.	YDS.	AVG.	LG	TD	NO.	YDS	AVG	LG	TD
2015 Chiefs	2	1	0	0	0.0	0	0	1	10	10.0	10	0
2016 Chiefs	1	0	0	0	0.0	0	0	0	0	0.0	0	0
NFL TOTALS	3	1	0	0	0.0	0	0	1	10	10.0	10	0

DEMET	rrius i	HARRIS	S - NFL	REGU	JLAR	SEAS	ON R	ETURI	V STAT	ΓΙΣΤΙΟ	.5
		KICKOFF	RETURNS	5			Р	UNT RET	JRNS		
TEAM	RET.	YDS.	AVG.	LG	TD	NO.	FC	YDS	AVG	LG	TD
2013 Chiefs	0	0	0.0	0	0	0	0	0	0.0	0	0
2014 Chiefs	0	0	0.0	0	0	0	0	0	0.0	0	0
2015 Chiefs	0	0	0.0	0	0	0	0	0	0.0	0	0
2016 Chiefs	1	19	19.0	19	0	0	0	0	0.0	0	0
NFL TOTALS	1	19	19.0	19	0	0	0	0	0.0	0	0

L	DEMET	RIUS H	ARRIS -	NFL	PLA'	YOFF R	PETUF	RN STA	ATISTIC		
		KICKOFI	FRETURNS	5			P	UNT RET	URNS		
TEAM	RET.	YDS.	AVG.	LG	TD	NO.	FC	YDS	AVG	LG	TD
2015 Chiefs	0	0	0.0	0	0	0	0	0	0.0	0	0
2016 Chiefs	1	25	25.0	25	0	0	0	0	0.0	0	0
NFL TOTALS	1	25	25.0	25	0	0	0	0	0.0	0	0

SINICLE CAME DICUS

	SINGLE-G	AME HIGHS	
Receptions	6 vs. Denver Broncos, Dec 25, 2016	Kickoff Returns	1 vs. New Orleans Saints, Oct 23, 2016
	3 at Indianapolis Colts, Oct 30, 2016	Kickoff Return Yards	19 vs. New Orleans Saints, Oct 23, 2016
	2 vs. New York Jets, Sep 25, 2016	Longest Kickoff Return	19 vs. New Orleans Saints, Oct 23, 2016
	2 vs. San Diego Chargers, Sep 11, 2016	Special Team Tackles	1 at Atlanta Falcons, Dec 04, 2016
	2 vs. San Diego Chargers, Dec 13, 2015		1 vs. Jacksonville Jaguars, Nov 06, 2016
	2 more at 2.		1 vs. New York Jets, Sep 25, 2016
Receiving Yards	37 vs. Denver Broncos, Dec 25, 2016		2 more at 1.
	26 at San Diego Chargers, Nov 22, 2015	Most TDs	1 vs. Denver Broncos, Dec 25, 2016
	20 vs. San Diego Chargers, Sep 11, 2016		1 vs. New York Jets, Sep 25, 2016
	18 vs. San Diego Chargers, Dec 13, 2015		1 vs. Oakland Raiders, Jan 03, 2016
	15 vs. Oakland Raiders, Jan 03, 2016		
	1 more at 15.		

Longest Receptions 25 at San Diego Chargers, Nov 22, 2015 15t vs. Oakland Raiders, Jan 03, 2016

13 vs. San Diego Chargers, Sep 11, 2016 12 at Indianapolis Colts, Oct 30, 2016 12 at Pittsburgh Steelers, Oct 02, 2016

...1 more at 12.

Receiving TDs 1 vs. Denver Broncos, Dec 25, 2016 1 vs. Oakland Raiders, Jan 03, 2016

All-purpose yards 41 vs. New York Jets, Sep 25, 2016

37 vs. Denver Broncos, Dec 25, 2016 29 vs. New Orleans Saints, Oct 23, 2016 26 at San Diego Chargers, Nov 22, 2015 20 vs. San Diego Chargers, Sep 11, 2016

SINGLE-GAME HIGHS - POST SEASON

Receptions **Receiving Yards All-purpose yards**

1 at New England Patriots, Jan 16, 2016 10 at New England Patriots, Jan 16, 2016 **Longest Receptions** 10 at New England Patriots, Jan 16, 2016 25 vs. Pittsburgh Steelers, Jan 15, 2017 10 at New England Patriots, Jan 16, 2016

Kickoff Returns

1 vs. Pittsburgh Steelers, Jan 15, 2017 Kickoff Return Yards 25 vs. Pittsburgh Steelers, Jan 15, 2017 Longest Kickoff Return 25 vs. Pittsburgh Steelers, Jan 15, 2017 Special Team Tackles 1 at New England Patriots, Jan 16, 2016

		RECEIVING RUSHING										
	OPPONENT	P/S	NO	YDS	LG	TD	ATT	YDS	LG	TD	W/L	SCORE
09/08	at Jaguars				PR	ACTICE	SQUAD				W	28-2
09/15	COWBOYS				PR	ACTICE	SQUAD				W	17-16
09/19	at Eagles				PR	ACTICE	SQUAD				W	26-16
09/29	GIANTS				PR	ACTICE	SQUAD				W	31-7
10/06	at Titans					W	26-17					
10/13	RAIDERS					W	24-7					
10/20	TEXANS					W	17-16					
10/27	BROWNS				PR	ACTICE	SQUAD				W	23-17
11/03	at Bills				PR	ACTICE	SQUAD				W	23-13
11/17	at Broncos				PR	ACTICE	SQUAD				L	17-27
11/24	CHARGERS				PR	ACTICE	SQUAD				L	38-41
12/01	BRONCOS				PR	ACTICE	SQUAD				L	28-35
12/08	at Redskins		PRACTICE SQUAD								W	45-10
12/15	at Raiders		PRACTICE SQUAD								W	56-31
12/22	COLTS		PRACTICE SQUAD								L	7-23
12/29	at Chargers				PR	ACTICE	SQUAD				L	24-27+
2013 T	OTALS	0	0	0	0	0	0	0	0	11-5		

2014 GAME-BY-GAME REGULAR SEASON STATISTICS (CHIEFS)

				RECEIVI	NG			RUSHIN	G			
	OPPONENT	P/S	NO	YDS	LG	TD	ATT	YDS	LG	TD	W/L	SCORE
09/07	TITANS	Р	0	0	0	0	0	0	0	0	L	10-26
09/14	at Broncos	Р	1	10	10	0	0	0	0	0	L	17-24
09/21	at Dolphins	S	0	0	0	0	0	0	0	0	W	34-15
09/29	PATRIOTS	S	0	0	0	0	0	0	0	0	W	41-14
10/05	at 49ers	Р	0	0	0	0	0	0	0	0	L	17-22
10/19	at Chargers	Р	0	0	0	0	0	0	0	0	W	23-20
10/26	RAMS	S	1	4	4	0	0	0	0	0	W	34-7
11/02	JETS	Р	1	6	6	0	0	0	0	0	W	24-10
11/09	at Bills					INACT	IVE				W	17-13
11/16	SEAHAWKS				RES	ERVE/I	NJURED				W	24-20
11/20	at Raiders				RES	ERVE/I	NJURED				L	20-24
11/30	BRONCOS				RES	ERVE/I	NJURED				L	16-29
12/07	at Cardinals				RES	ERVE/I	NJURED				L	14-17
12/14 RAIDERS					RES	ERVE/I	NJURED				W	31-13
12/21 at Steelers					RES	ERVE/I	NJURED				L	12-20
12/28	CHARGERS				RES	ERVE/I	NJURED				W	19-7
2014 TO	OTALS	8-3	3	20	10	0	0	0	0	0	9-7	

2015 GAME-BY-GAME REGULAR SEASON STATISTICS (CHIEFS)

			ļ	RECEIVI	NG		I	RUSHIN	G			
	OPPONENT	P/S	NO	YDS	LG	TD	ATT	YDS	LG	TD	W/L	SCORE
09/13	at Texans	Р	0	0	0	0	0	0	0	0	W	27-20
09/17	BRONCOS	S	0	0	0	0	0	0	0	0	L	24-31
09/28	at Packers	S	0	0	0	0	0	0	0	0	L	28-38
10/04	at Bengals	S	0	0	0	0	0	0	0	0	L	21-36
10/11	BEARS	Р	0	0	0	0	0	0	0	0	L	17-18
10/18	at Vikings	S	2	15	9	0	0	0	0	0	L	10-16
10/25	STEELERS	Р	0	0	0	0	0	0	0	0	W	23-13
11/01	LIONS	S	0	0	0	0	0	0	0	0	W	45-10
11/15	at Broncos	S	0	0	0	0	0	0	0	0	W	29-13
11/22	at Chargers	S	2	26	25	0	0	0	0	0	W	33-3
11/29	BILLS	S	0	0	0	0	0	0	0	0	W	30-22
12/06	at Raiders	S	0	0	0	0	0	0	0	0	W	34-20
12/13	CHARGERS	Р	2	18	12	0	0	0	0	0	W	10-3
12/20	at Ravens	Р	0	0	0	0	0	0	0	0	W	34-14
12/27	BROWNS	Р	0	0	0	0	0	0	0	0	W	17-13
01/03	RAIDERS	Р	1	15	15t	1	0	0	0	0	W	23-17
2015 TO	OTALS	16-9	7	74	25	1	0	0	0	0	11-5	

				RECEIV	NG		F	RUSHIN	G			
	OPPONENT	P/S	NO	YDS	LG	TD	ATT	YDS	LG	TD	W/L	SCORE
09/11	CHARGERS	Р	2	20	13	0	0	0	0	0	W	33-27+
09/18	at Texans	S	0	0	0	0	0	0	0	0	L	12-19
09/25	JETS	S	2	14	8	0	0	0	0	0	W	24-3
10/02	at Steelers	S	1	12	12	0	0	0	0	0	L	14-43
10/16	at Raiders	S	1	11	11	0	0	0	0	0	W	26-10
10/23	SAINTS	Р	1	10	10	0	0	0	0	0	W	27-21
10/30	at Colts	Р	3	13	12	0	0	0	0	0	W	30-14
11/06	JAGUARS	S	0	0	0	0	0	0	0	0	W	19-14
11/13	at Panthers	Р	0	0	0	0	0	0	0	0	W	20-17
11/20	BUCCANEERS	S	0	0	0	0	0	0	0	0	L	17-19
11/27	at Broncos	S	0	0	0	0	0	0	0	0	W	30-27+
12/04	at Falcons	Р	1	6	6	0	0	0	0	0	W	29-28
12/08	RAIDERS	S	0	0	0	0	0	0	0	0	W	21-13
12/18	TITANS	S	0	0	0	0	0	0	0	0	L	17-19
12/25	BRONCOS	S	6	37	11	1	0	0	0	0	W	33-10
01/01	at Chargers	S	0	0	0	0	0	0	0	0	W	37-27
2016 TO	OTALS	16-11	17	123	13	1	0	0	0	0	12-4	

^{+ -} Overtime

2015 GAME-BY-GAME PLAYOFF STATISTICS (CHIEFS)

	RECEIVING RUSHING											
	OPPONENT	P/S	NO	YDS	LG	TD	ATT	YDS	LG	TD	W/L	SCORE
01/09	at Texans	Р	0	0	0	0	0	0	0	0	W	30-0
01/16	at Patriots	S	1	10	10	0	0	0	0	0	L	20-27
2015 T	OTALS	2-1	1	10	10	0	0	0	0	0	1-1	

				KECEIVI	NG		r	козпім	J			
	OPPONENT	P/S	NO	YDS	LG	TD	ATT	YDS	LG	TD	W/L	SCORE
01/15	STEELERS	Р	0	0	0	0	0	0	0	0	L	16-18
2016 TO	OTALS	1-0	0	0	0	0	0	0	0	0	0-1	



TYREEK HILL WIDE RECEIVER



5-10 • 185 • Born: 03/01/94

Pearson, Ga. • NFL Exp: Second Season (2nd with Chiefs)

GP/GS (Playoffs) 16/1 (1/0) D5b-16 • West Alabama

- Second-year wide receiver enters his second NFL season with the Chiefs in 2017.
- For the first time in his career, Hill was named a firstteam All-Pro punt returner by the Associated Press after a phenomenal 2016 regular season campaign.
- Was voted All-Pro punt returner by Sporting News following the 2016 regular season.
- Collected his first-career kickoff return for a touchdown on an 86-yard free kick return following a safety forced in the second quarter on Nov. 27, 2016, in Week 12 at Denver.
- Named AFC Offensive Player of the Week on Nov. 30, 2016, following a breakout performance in Week 12 at Denver and was twice named AFC Special Teams player of the Week: first on on Dec. 14, following a Week 14 performance versus Oakland and once more on Jan. 4, 2017, following a Week 17 performance against San Diego.
- Following a three-touchdown performance against Denver in Week 12 of the 2016 season, Hill became the

first player to record a rushing touchdown, a receiving touchdown and a kick return touchdown in a single game since Gale Sayers accomplished the feat against the Minnesota Vikings on October 17, 1965.

- Was voted by teammates as a special teams captain in 2016 prior to his first playoff appearance against the Pittsburgh Steelers.
- Was named to the Pro Football Writers of America (PFWA) All-NFL Team as a punt returner following the 2016 season, joining Travis Kelce, Marcus Peters and Eric Berry. Also gathered All-AFC accolades from the PFWA as a kick returner and punt returner, and All-Rookie team alongside Chris Jones.
- Was named to the 2017 Pro Bowl for the first time following his rookie campaign in 2016.

Transactions:

Originally entered the NFL as the Chiefs fifth round (165th overall) pick in the 2016 NFL Draft.

COLLEGE

Played in 23 games (18 starts) with both Oklahoma State and West Alabama ... At UWA he tallied 25 rushes for 237 yards with one touchdown, caught 27 passes for 444 yards and three TDs ... Had 465 kick return yards with two TDs and 257 punt return yards with two TDs in 2015... For OSU in 2014 he tallied 102 rushes for 534 yards, caught 31 passes for 281 yards ... Had 740 kick return yards with two TDs and 256 punt return yards with one TD .. Was awarded All-Big 12 all-purpose player with 1,811 all-purpose yards ... His 996 combined return yards ranked second in the nation.

- Atteneded Coffee High School in Douglas, Ga.
- Was USA Today All-American track and field selection.

	TY	REEK	HILL	- NFL	REGUI	LAR S	EAS	72 NO	ATIST	TICS		
				RU	SHING				REC	EIVING		
TEAM	GP	GS	NO.	YDS.	AVG.	LG	TD	NO.	YDS	AVG	LG	TD
2016 Chiefs	16	1	24	267	11.1	70t	3	61	593	9.7	49	6
NFL TOTALS	16	1	24	267	11.1	70t	3	61	593	9.7	49	6

		TY	REEK	HILL -	NFL P	LAYC	ک FF	TATIS	TICS						
	RUSHING RECEIVING														
TEAM	GP	GS	NO.	YDS.	AVG.	LG	TD	NO.	YDS	AVG	LG	TD			
2016 Chiefs	1	0	3	18	6.0	8	0	4	27	6.8	9	0			
NFL TOTALS	1	0	3	18	6.0	8	0	4	27	6.8	9	0			

TY	REEK F	HILL - N	NFL RE	GULA	R SEA	NOZ4	RETL	JRN S	TATIST	7CS	
		KICKOFI	F RETURNS	5			F	UNT RET	URNS		
TEAM	RET.	YDS.	AVG.	LG	TD	NO.	FC	YDS	AVG	LG	TD
2016 Chiefs	14	384	27.4	86t	1	39	8	592	15.2	95t	2
NFL TOTALS	14	384	27.4	86t	1	39	8	592	15.2	95t	2

	TYRE	EEK HII	LL - NF	L PLA	YOFF	RETU	JRN S	TATIS	TICS		
		KICKOFF	RETURNS	,			Р	UNT RET	URNS		
TEAM	RET.	YDS.	AVG.	LG	TD	NO.	FC	YDS	AVG	LG	TD
2016 Chiefs	4	72	18.0	21	0	0	0	0	0.0	0	0
NFL TOTALS	4	72	18.0	21	0	0	0	0	0.0	0	0

SINGLE-GAME HIGHS

Rush Attempts	6 vs. Denver Broncos, Dec 25, 2016	Longest Kickoff Return	86t at Denver Broncos, Nov 27, 2016
	3 at San Diego Chargers, Jan 01, 2017		33 at Pittsburgh Steelers, Oct 02, 2016
Rushing Yards	95 vs. Denver Broncos, Dec 25, 2016	Kickoff Return TDs	1 at Denver Broncos, Nov 27, 2016
	68 vs. Tennessee Titans, Dec 18, 2016	Fair Catches	2 at Indianapolis Colts, Oct 30, 2016
Longest Runs	70t vs. Denver Broncos, Dec 25, 2016		1 vs. Tennessee Titans, Dec 18, 2016
_	68t vs. Tennessee Titans, Dec 18, 2016		5 more at 1.
Rushing TDs	1 vs. Denver Broncos, Dec 25, 2016	Punt Return Yards	99 vs. Oakland Raiders, Dec 08, 2016
_	2 more at 1.		95 at San Diego Chargers, Jan 01, 2017
Receptions	10 at Carolina Panthers, Nov 13, 2016	Longest Punt Return	95t at San Diego Chargers, Jan 01, 2017
	9 at Denver Broncos, Nov 27, 2016	-	78t vs. Oakland Raiders, Dec 08, 2016
Receiving Yards	98 at Indianapolis Colts, Oct 30, 2016	Punt Returns	6 vs. Oakland Raiders, Dec 08, 2016
	89 at Carolina Panthers, Nov 13, 2016		4 vs. Denver Broncos, Dec 25, 2016
Longest Receptions	49 at Indianapolis Colts, Oct 30, 2016		1 more at 4.
	42 vs. Tampa Bay Buccaneers, Nov 20, 2016	Punt Return TDs	1 at San Diego Chargers, Jan 01, 2017
Receiving TDs	1 vs. Oakland Raiders, Dec 08, 2016		1 more at 1.
_	5 more at 1.	Special Team Tackles	1 vs. Oakland Raiders, Dec 08, 2016
All-purpose yards	192 vs. Oakland Raiders, Dec 08, 2016	•	3 more at 1.
	183 at Indianapolis Colts, Oct 30, 2016	Most TDs	3 at Denver Broncos, Nov 27, 2016
Kickoff Returns	3 at Houston Texans, Sep 18, 2016		2 vs. Oakland Raiders, Dec 08, 2016
	2 at Pittsburgh Steelers, Oct 02, 2016	TD Runs	1 vs. Denver Broncos, Dec 25, 2016
	1 more at 2.		2 more at 1.
Kickoff Return Yards	86 at Denver Broncos, Nov 27, 2016		

SINGLE-GAME HIGHS - POST SEASON

83 at Houston Texans, Sep 18, 2016

4 vs. Pittsburgh Steelers, Jan 15, 2017

Rush Attempts	3 vs. Pittsburgh Steelers, Jan 15, 2017	All-purpose yards	117 vs. Pittsburgh Steelers, Jan 15, 2017
Rushing Yards	18 vs. Pittsburgh Steelers, Jan 15, 2017	Kickoff Returns	4 vs. Pittsburgh Steelers, Jan 15, 2017
Longest Runs	8 vs. Pittsburgh Steelers, Jan 15, 2017	Kickoff Return Yards	72 vs. Pittsburgh Steelers, Jan 15, 2017
	7 vs. Pittsburgh Steelers, Jan 15, 2017	Longest Kickoff Return	121 vs. Pittsburgh Steelers, Jan 15, 2017
	3 vs. Pittsburgh Steelers, Jan 15, 2017		20 vs. Pittsburgh Steelers, Jan 15, 2017
Receptions	4 vs. Pittsburgh Steelers, Jan 15, 2017		19 vs. Pittsburgh Steelers, Jan 15, 2017
Receiving Yards	27 vs. Pittsburgh Steelers, Jan 15, 2017		12 vs. Pittsburgh Steelers, Jan 15, 2017
Longest Receptions	9 vs. Pittsburgh Steelers, Jan 15, 2017	Miscellaneous Tackles	1 vs. Pittsburgh Steelers, Jan 15, 2017
	7 vs. Pittsburgh Steelers, Jan 15, 2017		
	7 vs. Pittsburgh Steelers, Jan 15, 2017		

				RECEIV	NG			RUSHIN	IG			
	OPPONENT	P/S	NO	YDS	LG	TD	ATT	YDS	LG	TD	W/L	SCORE
09/11	CHARGERS	Р	1	9	9t	1	0	0	0	0	W	33-27+
09/18	at Texans	Р	2	8	5	0	1	-1	-1	0	L	12-19
09/25	JETS	Р	3	26	13	0	1	-3	-3	0	W	24-3
10/02	at Steelers	Р	5	24	9t	1	1	-2	-2	0	L	14-43
10/16	at Raiders	Р	2	20	12	0	0	0	0	0	W	26-10
10/23	SAINTS	Р	1	38	38t	1	2	23	18	0	W	27-21
10/30	at Colts	Р	5	98	49	1	1	7	7	0	W	30-14
11/06	JAGUARS	Р	3	11	5	0	2	21	16	0	W	19-14
11/13	at Panthers	Р	10	89	27	0	1	12	12	0	W	20-17
11/20	BUCCANEERS	Р	4	53	42	0	1	8	8	0	L	17-19
11/27	at Broncos	Р	9	52	11	1	1	3	3t	1	W	30-27+
12/04	at Falcons	S	5	53	25	0	2	19	13	0	W	29-28
12/08	RAIDERS	Р	6	66	36t	1	1	2	2	0	W	21-13
12/18	TITANS	Р	0	0	0	0	1	68	68t	1	L	17-19
12/25	BRONCOS	Р	0	0	0	0	6	95	70t	1	W	33-10
01/01	at Chargers	Р	5	46	20	0	3	15	20	0	W	37-27
2016 TO	OTALS	16-1	61	593	49	6	24	267	70t	3	12-4	

^{+ -} Overtime

2016 GAME-BY-GAME PLAYOFF STATISTICS (CHIEFS)

				RECEIVI	NG			RUSHIN	G			
	OPPONENT	P/S	NO	YDS	LG	TD	ATT	YDS	LG	TD	W/L	SCORE
01/15	STEELERS	Р	4	27	9	0	3	18	8	0	L	16-18
2016 T	OTALS	1-0	4	27	9	0	3	18	8	0	0-1	



JUSTIN HOUSTON LINEBACKER



6-3 • 258 • Born: 01/21/89

Statesboro, Ga. • NFL Exp: Seventh Season (7th with Chiefs)

GP/GS (Playoffs) 75/69 (4/3)

D3-11 • Georgia

- Seventh-year linebacker earned his fourth-consecutive trip to the Pro Bowl in 2015.
- Was named the club's Mack Lee Hill Award winner following the 2011 season, an honor bestowed on Kansas City's top rookie or first-year player.
- His 22.0 sacks (-99.0 yards) in 2014 led the NFL and set a franchise record for single season sacks passing late Pro Football Hall of Famer LB Derrick Thomas' previous record of 20.0 set back in 1990. He finished just under Michael Strahan's NFL record of 22.5 set in 2001.
- Earned a First Team AP All-Pro honor following the 2014 season.
- Earned a First Team TSN All-Pro honor following the 2015 season.
- Became just the fourth player in franchise history to record at least three seasons with double-digit sack totals (10.0 2012, 11.0 2013, 22.0 2014), joining LB Derrick Thomas (seven seasons), DE Neil Smith (four seasons) and LB Tamba Hali (three seasons).
- He became the second-fastest player in Chiefs history to reach 30.0 career sacks, passing that plateau with 31.5 sacks in 47 games. Pro Football Hall of Fame LB Derrick Thomas recorded 30.0 sacks in his first 31 games.
- Set a single-game career-high with 4.5 sacks (-28.0 yards) of QB Michael Vick at Philadelphia (9/19/13), ranking as the third-best single-game performance in franchise history behind a pair of Derrick Thomas performances 7.0 vs. Seattle (11/11/90) and 6.0 vs.

Oakland (9/6/98).

- His 4.5 sacks at Philadelphia (9/19/13) tie for the NFL single-game high for the 2013 season.
- Earned AFC Defensive Player of the Week following performances in Week 1 and Week 3 and was named AFC Defensive Player of the Month for September compiling 19 tackles, 7.5 sacks, two fumble recoveries and one forced fumble as he helped the Chiefs to a 4-0 record in the season's opening month. He became the first Chiefs linebacker to win AFC Defensive Player of the Month since Pro Football Hall of Fame linebacker Derrick Thomas in 1997.
- Has appeared in four (three starts) career postseason games, tallying 13 tackles (10 solo), including one for loss, a sack (-7.0 yards), four QB pressures, one pass defensed and one fumble recovery.
- Was voted by teammates as a defensive team captain for the team's 2017 playoff game vs. Pittsburgh.
- Started all 16 games for the first time in his career in 2012, recording 66 tackles (53 solo), 10.0 sacks (-69.0 yards), one interception for 32 yards, six passes defensed, one forced fumble, one fumble recovery and 18 QB pressures.

Transactions:

Signed with Kansas City (8/4/11) ... Selected in the third round (70th overall) by Kansas City in the 2011 NFL Draft.

COLLEGE

Played in 36 games with 24 starts at Georgia ... Recorded 125 tackles (70 solo), with 20.0 sacks (-134.0 yards) and 38.0 tackles for loss (-168.0 yards) ... Forced two fumbles and recovered two, returning one for an 18-yard touchdown ... Added 78 QB pressures, five passes defensed and an interception ... Moved from defensive end to linebacker when team switched to 3-4 defense in 2010 ... Started all 13 games at weakside outside linebacker as a junior in 2010 ... Finished third on team with 67 tackles (38 solo) ... Led Georgia and ranked second in the SEC with a career-best 10.0 sacks (-67.0 yards) ... Also led the Bulldogs and ranked second in the SEC with 18.5 tackles for loss (-81.0 yards) ... Had 44 QB pressures, two passes defensed and an interception ... Chosen the team's most valuable player ... Earned All-SEC first-team honors from the Associated Press and SEC coaches ... First-team All-American choice by NFL Draft Report, the Football Writers Association of America and the Walter Camp Football Foundation ... Semifinalist for the Chuck Bednarik Award as the best defensive player as well as a finalist for the Bronko Nagurski Trophy as football's best defensive player and the Butkus Award as the country's top linebacker ... Started 10 games at strongside defensive end in 2009 as a sophomore ... Recorded 39 tackles (22 solo) ...Led the conference with 15.0 tackles for loss (-59.0 yards) ... Also had 17 QB pressures, one forced fumble and one pass defensed ... Named to the Georgia Athletic Director's Honor Roll ... An All-SEC second-team selection ... Had four tackles, 2.0 stops for a loss, including 1.0 sack vs. Arizona State, earning SEC Defensive Lineman of the Week honors ... Appeared in all 13 games (one start) as a redshirt freshman in 2008 ... Recorded 19 tackles (10 solo), 4.5 tackles for loss (-28.0 yards), 2.5 sacks (-25.0 yards) and 16 QB pressures ... Produced two passes defensed ... Redshirted as a true freshman in 2007 ... Majored in Housing.

PERSONAL

- Named Atlanta Journal-Constitution class AAAA All-State honorable mention at Statesboro High School in Statesboro, Ga.
- Best in Georgia Top 50 selection.
- Earned all-region honors as a junior and senior.
- Led team to State Class 4A championship as a junior.
- Also lettered in basketball.

		JL	בע	TIN	HC	DU	57	ON	- N	FL R	EGl	JL	AR.	SE	<u>A</u> S	501	٧.	57.	ATI	57	7/0	<u></u>	7			
							TA	CKL	ES			IN	TERC	EPT	101	IS	0.	. FU	МВ			ST			MI	sc
	TEAM	GΡ	GS	TK	S	Α	TFL	YDS	SK	YDS	QBH	NO	YDS	LG	TD	PD	FF	FR	YDS	ΤK	S	Α	FF	FR	S	Α
2011	Chiefs	16	10	51	43	8	10	0	5.5	27.5	9	0	0	0	0	4	1	1	0	5	3	2	0	0	0	0
2012	2 Chiefs	16	16	66	53	13	13	10	10.0	69.0	18	1	32	32	0	6	1	1	4	0	0	0	0	0	0	0
2013	3 Chiefs	11	11	44	41	3	11	63	11.0	75.0	15	0	0	0	0	4	1	2	0	0	0	0	0	0	0	0
2014	l Chiefs	16	16	69	60	9	23	112	22.0	99.0	25	0	0	0	0	5	4	0	0	0	0	0	0	0	0	0
2015	Chiefs	11	11	30	25	5	9	50	7.5	54.0	13	2	16	17t	1	6	1	0	0	0	0	0	0	0	0	0
2016	Chiefs	5	5	21	20	1	6	21	4.0	17.0	6	0	0	0	0	1	1	0	0	0	0	0	0	0	0	0
NFL TOT		75	69	281	242	39	72	256	60.0	341.5	86	3	48	32	1	26	9	4	4	5	3	2	0	0	0	0

				JL	727	Π	N H	OU	57	ON	- NI	=L	PLA	YC)FI	- 2	TA	TI.	STI	کت						
							T	ACKLI	ES			IN	TERC	EPT	ION	S	0.	FU	МВ			ST	•		MIS	5C
	TEAM	GP	GS	TK	S	A	TFL	YDS	SK	YDS	QBH	NO	YDS	LG	TD	PD	FF	FR	YDS	ΤK	S	A	FF	FR	S	Α
2013	Chiefs	1	1	4	3	1	1	7	1.0	7.0	3	0	0	0	0	1	0	1	7	0	0	0	0	0	0	0
2015	Chiefs	2	1	3	2	1	0	0	0.0	0.0	1	0	0	0	0	0	0	0	0	0	0	0	0	0	0	0
2016	Chiefs	1	1	6	5	1	0	0	0.0	0.0	0	0	0	0	0	0	0	0	0	0	0	0	0	0	0	0
NFL TOTA	\LS	4	3	13	10	3	1	7	1.0	7.0	4	0	0	0	0	1	0	1	7	0	0	0	0	0	0	0

SINGLE-GAME HIGHS

	ZINGLE	-GAINE HIGHS	
Defensive Tackles	10 at Denver Broncos, Nov 27, 2016	Tackles For Loss	4 at Denver Broncos, Nov 27, 2016
	10 at Denver Broncos, Nov 17, 2013		4 at Philadelphia Eagles, Sep 19, 2013
	9 at Denver Broncos, Dec 30, 2012		3 at Minnesota Vikings, Oct 18, 2015
	9 at San Diego Chargers, Nov 01, 2012		3 vs. San Diego Chargers, Dec 28, 2014
	8 vs. Denver Broncos, Nov 30, 2014		5 more at 3.
Sacks	4.5 at Philadelphia Eagles, Sep 19, 2013	Interceptions	1 at San Diego Chargers, Nov 22, 2015
	4 vs. San Diego Chargers, Dec 28, 2014		1 vs. Detroit Lions, Nov 01, 2015
	3 at Denver Broncos, Nov 27, 2016		1 at Tampa Bay Buccaneers, Oct 14, 2012
	3 vs. Los Angeles Rams, Oct 26, 2014	Interception Return Yards	s 32 at Tampa Bay Buccaneers, Oct 14, 2012
	3 at Jacksonville Jaguars, Sep 08, 2013		17 at San Diego Chargers, Nov 22, 2015
	2 more at 3.	Special Team Tackles	2 vs. Miami Dolphins, Nov 06, 2011
Pass Defenses	3 at Philadelphia Eagles, Sep 19, 2013		1 vs. Denver Broncos, Nov 13, 2011
	2 at Minnesota Vikings, Oct 18, 2015		1 vs. San Diego Chargers, Oct 31, 2011
	2 vs. Denver Broncos, Nov 30, 2014		1 at Oakland Raiders, Oct 23, 2011
	2 at New Orleans Saints, Sep 23, 2012		

Forced Fumbles 1 at Denver Broncos, Nov 27, 2016 1 at Houston Texans, Sep 13, 2015 1 vs. San Diego Chargers, Dec 28, 2014

...16 more at 1.

 $\dots 6 \ \text{more at 1}.$

Fumble Recoveries 2 at Philadelphia Eagles, Sep 19, 2013

1 at Oakland Raiders, Dec 16, 2012 1 at Denver Broncos, Jan 01, 2012

1 at Denver Broncos, Nov 27, 2016

SINGLE-GAME HIGHS - POST SEASON

Defensive Tackles 6 vs. Pittsburgh Steelers, Jan 15, 2017
4 at Indianapolis Colts, Jan 04, 2014
Tackles For Loss 1 at Indianapolis Colts, Jan 04, 2014
Tackles For Loss 1 at Indianapolis Colts, Jan 04, 2014

3 at Houston Texans, Jan 09, 2016

Sacks 1 at Indianapolis Colts, Jan 04, 2014

Pass Defenses 1 at Indianapolis Colts, Jan 04, 2014

					Т	ACKL	.ES			IN.	TERC	EP1	LION	1S	Ο.	. FU	MB		S	ĭΤ			MI:	sc		
OPPONENT		ΤK	S	Α	SK	YDS	TFL	YDS	QBH	NO	YDS	LG	TD	PD	FF	FR	YDS	TK S	5 4	۱F	FF	₽R	S	A		SCORE
09/11 BILLS	S	2	2	0	0.0	0.0	0	0	0	0	0	0	0	0	0	0	0	0	0 ()	0	0	0	0	L	7-41
09/18 at Lions	S	1	1	0	0.0	0.0	1	0	0	0	0	0	0	0	0	0	0	0	0 ()	0	0	0	0	L	3-48
09/25 at Chargers	Р	4	3	1	0.0	0.0	0	0	0	0	0	0	0	1	0	0	0	0	0 ()	0	0	0	0	L	17-20
10/02 VIKINGS	S	4	4	0	0.0	0.0	2	0	0	0	0	0	0	0	0	0	0	0	0 ()	0	0	0	0	W	22-17
10/09 at Colts	Р	1	0	1	0.0	0.0	0	0	1	0	0	0	0	0	0	0	0	0	0 ()	0	0	0	0	W	28-24
10/23 at Raiders	Р	3	1	2	0.0	0.0	0	0	0	0	0	0	0	0	0	0	0	1	0 :	L	0	0	0	0	W	28-0
10/31 CHARGERS	Р	2	2	0	0.0	0.0	0	0	0	0	0	0	0	0	0	0	0	1	1 ()	0	0	0	0	W	23-20+
11/06 DOLPHINS	Р	0	0	0	0.0	0.0	0	0	0	0	0	0	0	0	0	0	0	2	1 :	L	0	0	0	0	L	3-31
11/13 BRONCOS	Р	4	4	0	0.0	0.0	0	0	0	0	0	0	0	0	0	0	0	1	1 ()	0	0	0	0	L	10-17
11/21 at Patriots	S	2	2	0	0.0	0.0	0	0	1	0	0	0	0	0	0	0	0	0	0 ()	0	0	0	0	L	3-34
11/27 STEELERS	S	4	4	0	0.0	0.0	1	0	0	0	0	0	0	1	0	0	0	0	0 ()	0	0	0	0	L	9-13
12/04 at Bears	S	7	7	0	3.0	15.0	3	0	2	0	0	0	0	1	1	0	0	0	0 ()	0	0	0	0	W	10-3
12/11 at Jets	S	4	2	2	1.0	7.0	1	0	1	0	0	0	0	0	0	0	0	0	0 ()	0	0	0	0	L	10-37
12/18 PACKERS	S	4	3	1	0.0	0.0	0	0	1	0	0	0	0	0	0	0	0	0	0 ()	0	0	0	0	W	19-14
12/24 RAIDERS	S	2	2	0	0.0	0.0	0	0	0	0	0	0	0	1	0	0	0	0	0 ()	0	0	0	0	L	13-16+
01/01 at Broncos	S	7	6	1	1.5	5.5	2	0	3	0	0	0	0	0	0	1	0	0	0 ()	0	0	0	0	W	7-3
2011 TOTALS	16-10	51	43	8	5.5	27.5	10	0	9	0	0	0	0	4	1	1	0	5	3 2	2	0	0	0	0		7-9

+ - Overtime

2012 GAME-BY-GAME REGULAR SEASON STATISTICS (CHIEFS)

										·									١.			Ī	-,	_	
						CKLE					TERC						МВ			ST			IS	9	
OPPONENT		TK	S	Α	SK	YDS	TFL	YDS	QBH	NO	YDS	LG	TD	PD	FF	FR	YDS	ΤK	S	٩F	FF	S	1	4	SCORE
09/09 FALCONS	S	2	1	1	1.0	7.0	1	0	2	0	0	0	0	0	0	0	0	0	0	0) () () () L	24-40
09/16 at Bills	S	5	4	1	0.0	0.0	1	0	1	0	0	0	0	0	0	0	0	0	0	0) () () () L	. 17-35
09/23 at Saints	S	4	3	1	3.0	25.0	3	0	4	0	0	0	0	2	0	0	0	0	0	0) () () (O V	V 27-24+
09/30 CHARGERS	S	3	3	0	0.0	0.0	0	0	0	0	0	0	0	0	0	0	0	0	0	0) () () () L	20-37
10/07 RAVENS	S	4	4	0	2.0	13.0	2	0	2	0	0	0	0	0	0	0	0	0	0	0) () () () L	. 6-9
10/14 at Buccaneers	S	3	2	1	0.0	0.0	0	0	0	1	32	32	0	1	0	0	0	0	0	0) () () () L	10-38
10/28 RAIDERS	S	3	2	1	0.0	0.0	1	0	1	0	0	0	0	0	0	0	0	0	0	0) () () () L	16-26
11/01 at Chargers	S	9	6	3	0.0	0.0	0	0	0	0	0	0	0	0	0	0	0	0	0	0) () () () L	. 13-31
11/12 at Steelers	S	7	5	2	1.0	3.0	1	0	2	0	0	0	0	0	1	0	0	0	0	0) () () () L	13-16+
11/18 BENGALS	S	2	2	0	0.0	0.0	0	0	0	0	0	0	0	1	0	0	0	0	0	0) () () () L	6-28
11/25 BRONCOS	S	4	4	0	2.0	12.0	2	0	3	0	0	0	0	0	0	0	0	0	0	0) () () () L	9-17
12/02 PANTHERS	S	3	3	0	1.0	9.0	2	10	1	0	0	0	0	0	0	0	0	0	0	0) () () (O V	V 27-21
12/09 at Browns	S	2	1	1	0.0	0.0	0	0	1	0	0	0	0	0	0	0	0	0	0	0) () () () L	7-30
12/16 at Raiders	S	5	4	1	0.0	0.0	0	0	0	0	0	0	0	1	0	1	4	0	0	0) () () () L	0-15
12/23 COLTS	S	1	1	0	0.0	0.0	0	0	1	0	0	0	0	1	0	0	0	0	0	0) () () () L	13-20
12/30 at Broncos	S	9	8	1	0.0	0.0	0	0	0	0	0	0	0	0	0	0	0	0	0	0) () () () L	. 3-38
2012 TOTALS	16-16	66	53	13	10.0	69.0	13	10	18	1	32	32	0	6	1	1	4	0	0	0	0) () ()	2-14

+ - Overtime

2013 GAME-BY-GAME REGULAR SEASON STATISTICS (CHIEFS)

					TA	ACKLI	ES			IN.	TERC	EPT	TION	18	0	. FU	MB			ST	Γ		MI:	sc		
OPPONENT		ΤK	S	Δ :	5K	YDS	TFL	YDS	QBH	NO	YDS	LG	TD	PD	FF	FR	YDS	ΤK	S	A	FF	FR	S	A		SCORE
09/08 at Jaguars	S	5	5	0 3	3.0	27.0	3	27	3	0	0	0	0	0	0	0	0	0	0	0	0	0	0	0	W	28-2
09/15 COWBOYS	S	5	5	0 (0.0	0.0	0	0	0	0	0	0	0	0	0	0	0	0	0	0	0	0	0	0	W	17-16
09/19 at Eagles	S	7	6	1 4	1.5	28.0	4	21	5	0	0	0	0	3	1	2	0	0	0	0	0	0	0	0	W	26-16
09/29 GIANTS	S	2	2	0 (0.0	0.0	0	0	0	0	0	0	0	0	0	0	0	0	0	0	0	0	0	0	W	31-7
10/06 at Titans	S	4	4	0 :	1.0	0.0	1	4	1	0	0	0	0	0	0	0	0	0	0	0	0	0	0	0	W	26-17
10/13 RAIDERS	S	2	2	0 :	L.0	0.0	0	0	3	0	0	0	0	0	0	0	0	0	0	0	0	0	0	0	W	24-7
10/20 TEXANS	S	3	3	0 ().5	10.0	1	0	1	0	0	0	0	0	0	0	0	0	0	0	0	0	0	0	W	17-16
10/27 BROWNS	S	1	1	0 :	L. 0	10.0	1	10	2	0	0	0	0	0	0	0	0	0	0	0	0	0	0	0	W	23-17
11/03 at Bills	S	4	3	1 (0.0	0.0	1	1	0	0	0	0	0	0	0	0	0	0	0	0	0	0	0	0	W	23-13
11/17 at Broncos	S	10	9	1 (0.0	0.0	0	0	0	0	0	0	0	1	0	0	0	0	0	0	0	0	0	0	L	17-27
11/24 CHARGERS	S	1	1	0 (0.0	0.0	0	0	0	0	0	0	0	0	0	0	0	0	0	0	0	0	0	0	L	38-41
12/01 BRONCOS										INA	ACTIV	E													L	28-35
12/08 at Redskins										INA	ACTIV	E													W	45-10
12/15 at Raiders										INA	ACTIV	E													W	56-31
12/22 COLTS										INA	ACTIV	E													L	7-23
12/29 at Chargers										INA	ACTIV	E													L	24-27+
2013 TOTALS	11-11	44	41	3 11	.0	75.0	11	63	15	0	0	0	0	4	1	2	0	0	0	0	0	0	0	0		11-5

					T	ACKL	ES			IN.	TERC	EP1	TIOI	NS	0	. Fl	JMB		9	ST	•		MI:	sc		
OPPONENT		ΤK	S	A	SK	YDS	TFL	YDS	QBH	NO	YDS	LG	TD	PD	FF	FR	YDS	ΤK	S	4 I	FF	FR	S	A		SCORE
09/07 TITANS	S	3	3	0	2.0	3.0	2	3	2	0	0	0	0	0	0	0	0	0	0	0	0	0	0	0	L	10-26
09/14 at Broncos	S	2	1	1	0.0	0.0	0	0	0	0	0	0	0	0	0	0	0	0	0	0	0	0	0	0	L	17-24
09/21 at Dolphins	S	3	3	0	1.0	0.0	0	0	2	0	0	0	0	1	0	0	0	0	0	0	0	0	0	0	W	34-15
09/29 PATRIOTS	S	7	6	1	2.0	9.0	1	6	1	0	0	0	0	0	1	0	0	0	0	0	0	0	0	0	W	41-14
10/05 at 49ers	S	4	4	0	1.0	2.0	2	4	1	0	0	0	0	0	0	0	0	0	0	0	0	0	0	0	L	17-22
10/19 at Chargers	S	4	3	1	1.0	8.0	2	23	1	0	0	0	0	0	0	0	0	0	0	0	0	0	0	0	W	23-20
10/26 RAMS	S	5	5	0	3.0	17.0	3	17	4	0	0	0	0	0	0	0	0	0	0	0	0	0	0	0	W	34-7
11/02 JETS	S	4	3	1	2.0	10.0	2	10	2	0	0	0	0	0	0	0	0	0	0	0	0	0	0	0	W	24-10
11/09 at Bills	S	5	3	2	0.0	0.0	0	0	0	0	0	0	0	0	0	0	0	0	0	0	0	0	0	0	W	17-13
11/16 SEAHAWKS	S	4	2	2	0.0	0.0	0	0	3	0	0	0	0	1	0	0	0	0	0	0	0	0	0	0	W	24-20
11/20 at Raiders	S	4	4	0	1.0	2.0	2	4	1	0	0	0	0	0	0	0	0	0	0	0	0	0	0	0	L	20-24
11/30 BRONCOS	S	8	7	1	1.0	5.0	3	8	0	0	0	0	0	2	1	0	0	0	0	0	0	0	0	0	L	16-29
12/07 at Cardinals	S	3	3	0	2.0	14.0	1	8	2	0	0	0	0	0	1	0	0	0	0	0	0	0	0	0	L	14-17
12/14 RAIDERS	S	3	3	0	1.0	2.0	1	2	2	0	0	0	0	0	0	0	0	0	0	0	0	0	0	0	W	31-13
12/21 at Steelers	S	4	4	0	1.0	6.0	1	6	1	0	0	0	0	0	0	0	0	0	0	0	0	0	0	0	L	12-20
12/28 CHARGERS	S	6	6	0	4.0	21.0	3	21	3	0	0	0	0	1	1	0	0	0	0	0	0	0	0	0	W	19-7
2014 TOTALS	16-16	69	60	9	22.0	99.0	23	112	25	0	0	0	0	5	4	0	0	0	0	0	0	0	0	0		9-7

2015 GAME-BY-GAME REGULAR SEASON STATISTICS (CHIEFS)

					T	ACKL	.ES			IN	TERC	EPT	ION	S	0	. FU	МВ			ST	-		MIS	SC.		
OPPONENT		ΤK	S	A	SK	YDS	TFL	YDS	QBH	NO	YDS	LG	TD	PD	FF	FR	YDS	ΤK	S	Α	FF	FR	S	A		SCORE
09/13 at Texans	S	3	3	0	1.0	9.0	0	0	1	0	0	0	0	0	1	0	0	0	0	0	0	0	0	0	W	27-20
09/17 BRONCOS	S	6	5	1	2.0	14.0	2	14	3	0	0	0	0	1	0	0	0	0	0	0	0	0	0	0	L	24-31
09/28 at Packers	S	4	4	0	0.0	0.0	1	2	1	0	0	0	0	0	0	0	0	0	0	0	0	0	0	0	L	28-38
10/04 at Bengals	S	3	1	2	0.0	0.0	0	0	0	0	0	0	0	0	0	0	0	0	0	0	0	0	0	0	L	21-36
10/11 BEARS	S	2	2	0	0.0	0.0	0	0	1	0	0	0	0	0	0	0	0	0	0	0	0	0	0	0	L	17-18
10/18 at Vikings	S	3	3	0	1.0	7.0	3	13	1	0	0	0	0	2	0	0	0	0	0	0	0	0	0	0	L	10-16
10/25 STEELERS	S	2	1	1	0.0	0.0	0	0	0	0	0	0	0	1	0	0	0	0	0	0	0	0	0	0	W	23-13
11/01 LIONS	S	3	2	1	1.5	11.0	1	8	2	1	-1	-1	0	1	0	0	0	0	0	0	0	0	0	0	W	45-10
11/15 at Broncos	S	3	3	0	2.0	13.0	2	13	4	0	0	0	0	0	0	0	0	0	0	0	0	0	0	0	W	29-13
11/22 at Chargers	S	1	1	0	0.0	0.0	0	0	0	1	17	17	1	1	0	0	0	0	0	0	0	0	0	0	W	33-3
11/29 BILLS	S	0	0	0	0.0	0.0	0	0	0	0	0	0	0	0	0	0	0	0	0	0	0	0	0	0	W	30-22
12/06 at Raiders										IN	IACTI\	/E													W	34-20
12/13 CHARGERS										IN	IACTI\	/E													W	10-3
12/20 at Ravens										IN	IACTI\	/E													W	34-14
12/27 BROWNS										IN	IACTI\	/E													W	17-13
01/03 RAIDERS										IN	IACTI\	/E													W	23-17
2015 TOTALS	11-11	30	25	5	7.5	54.0	9	50	13	2	16	17t	1	6	1	0	0	0	0	0	0	0	0	0		11-5

2016 GAME-BY-GAME REGULAR SEASON STATISTICS (CHIEFS)

				-	TACKL	.ES			INTE	ERCE	PT	IONS	5	0.	FUM	В		ST	Г		MIS	C	
OPPONENT		ΤK	S	A SK	YDS	TFL	YDS	QBH	NO Y	'DS I	LG .	TD F	D	FF	FR Y	DS	TK S	5 A	FF I	FR	S	Α	SCORE
09/11 CHARGERS									ACTI\	/E/Pl	JP											W	33-27+
09/18 at Texans									ACTI\	/E/Pl	JP											L	12-19
09/25 JETS									ACTI\	/E/Pl	JP											W	24-3
10/02 at Steelers									ACTI\	/E/Pl	JP											L	14-43
10/16 at Raiders									ACTI\	/E/Pl	JP											W	26-10
10/23 SAINTS									ACTI\	/E/Pl	JP											W	27-21
10/30 at Colts									ACTI\	/E/Pl	JP											W	30-14
11/06 JAGUARS									ACTI\	/E/Pl	JP											W	19-14
11/13 at Panthers									INA	CTIVE	Ξ											W	20-17
11/20 BUCCANEERS	S	2	2	0.0	0.0	1	7	1	0	0	0	0	0	0	0	0	0	0 0	0	0	0	0 L	17-19
11/27 at Broncos	S	10	10	0 3.0	17.0	4	12	3	0	0	0	0	1	1	0	0	0	0 0	0	0	0	0 W	30-27+
12/04 at Falcons	S	4	4	0 1.0	0.0	1	2	1	0	0	0	0	0	0	0	0	0	0 0	0	0	0	0 W	29-28
12/08 RAIDERS	S	5	4	1 0.0	0.0	0	0	1	0	0	0	0	0	0	0	0	0	0 0	0	0	0	0 W	21-13
12/18 TITANS	S	0	0	0.0	0.0	0	0	0	0	0	0	0	0	0	0	0	0	0 0	0	0	0	0 L	17-19
12/25 BRONCOS									INA	CTIVE	Ξ.											W	33-10
01/01 at Chargers									INA	CTIVE	Ξ											W	37-27
2016 TOTALS	5-5	21	20	1 4.0	17.0	6	21	6	0	0	0	0	1	1	0	0	0 (0 0	0	0	0	0	12-4
+ - Overtime																							

2013 GAME-BY-GAME PLAYOFF STATISTICS (CHIEFS)

							TACK	LES			IN	TERC	EPT	TION	S	0	. FU	МВ			Sī	Γ		МΙ	sc	
OF	PONE	T	ΤK	S	A	SK	YDS	TFL	YDS	QBH	NO	YDS	LG	TD	PD	FF	FR	YDS	ΤK	S	Α	FF	FR	S	Α	SCORE
01/04 at	Colts	S	4	3	1	1.0	7.0	1	7	3	0	0	0	0	1	0	1	7	0	0	0	0	0	0	0	L 44-45
2013 TO	TALS	1-1	4	3	1	1.0	7.0	1	7	3	0	0	0	0	1	0	1	7	0	0	0	0	0	0	0	0-1

2015 GAME-BY-GAME PLAYOFF STATISTICS (CHIEFS)

TACKLES OPPONENT TK S A SK YDS TFL YDS QBI											TERC						MB			Sī	•			SC		
OPPONENT	Г	TK	S	A	SK	YDS	TFL	YDS	QBH	NO	YDS	LG	TD	PD	FF	FR	YDS	ΤK	S	Α	FF	FR	S	Α		SCORE
01/09 at Texans	S	3	3 2	1	0.0	0.0	0	0	1	0	0	0	0	0	0	0	0	0	0	0	0	0	0	0	W	30-0
01/16 at Patriots	Р	C	0	0	0.0	0.0	0	0	0	0	0	0	0	0	0	0	0	0	0	0	0	0	0	0	L	20-27
2015 TOTALS	2-1	3	2	1	0.0	0.0	0	0	1	0	0	0	0	0	0	0	0	0	0	0	0	0	0	0		1-1

2016 GAME-BY-GAME PLAYOFF STATISTICS (CHIEFS)

	TACKLES OPPONENT TK S A SK YDS TFL YDS QB													_	_		MB			ST			MI:		
OPPONEN ⁻	Г	TK	S	Α	SK	YDS	TFL	YDS	QBH	NO	YDS	LG	TD	PD	FF	FR	YDS	TK	S.	A F	F	FR	S	Α	SCORE
01/15 STEELERS	S	6	5	1	0.0	0.0	0	0	0	0	0	0	0	0	0	0	0	0	0	0	0	0	0	0	L 16-18
2016 TOTALS	1-1	6	5	1	0.0	0.0	0	0	0	0	0	0	0	0	0	0	0	0	0	0	0	0	0	0	0-1



KAREEM HUNT RUNNING BACK



5-11 • 216 • Born: 08/06/95

Willoughby, Ohio • NFL Exp: R (R on Chiefs)

GP/GS (Playoffs) 0/0 (0/0)

D3-17 • Toledo

- Rookie running back enters his first season with the Chiefs in 2017.
- Originally entered the NFL as a third-round pick (86th overall) by the Kansas City Chiefs in the 2017 NFL Draft.
- The Chiefs traded their third, fourth and seventh round picks to Minnesota in order to acquire Vikings third-round

pick which was used to select Hunt with the 22nd pick in the third round of the 2017 NFL Draft.

Transactions:

Originally entered the NFL as a third-round pick (86th overall) by the Kansas City Chiefs in the 2017 NFL Draft.

COLLEGE

A standout at the University of Toledo, Hunt finished his Rocket career as the school's (then) all-time leading rusher, totaling 4,945 yards on 782 rushes (6.3 avg.) with 44 touchdowns ... Added 555 yards on 43 receptions through the air (7.6 avg.) with one touchdown ... Posted a career average of 125.0 all-purpose yards per game ... Posted two 1,000-yard rushing seasons (2014, 2016) ... Since becoming a major contributor vs. Navy in the seventh game of his freshman season in 2013, Hunt rushed for 100 yards in 28 of 38 games ... Tallied three 200-yard outings ... Posted multi-touchdown performances 11 times ... Rushed for career-highs in both touchdowns (five) and yards (271) vs. Arkansas in the 2014 GoDaddy Bowl, (then) tying Oklahoma State's Barry Sanders for most touchdowns in a bowl game ... Was a two-time first-team All-MAC honoree.

- Born August 6, 1995.
- Native of Willoughby, Ohio.
- Attended Willoughby South High School, where he rushed for 2,685 yards and 44 touchdowns as a senior, becoming the Rebel's (then) all-time leader in single-season rushing yards.
- Also competed in track and field as a prep.



JARVIS JENKINS DEFENSIVE LINEMAN



6-4 • 300 • Born: 04/24/88

Clemson, S.C. • NFL Exp: Sixth Season (1st with Chiefs)

GP/GS (Playoffs) 75/49 (2/1)

UFA-17 • Clemson

- Sixth-year DE enters his first season with the Chiefs in 2016.
- Has appeared in 75 games (49 starts) making 122 tackles (76 solo), 6.0 sacks, nine tackles for loss, 20 quarterback hurries and one pass deflection.
- Originally entered the NFL as a second-round pick (41st overall) by the Washington Redskins in the 2011 NFL Draft.

Transactions:

Signed by the Chiefs (3/30/17) ... Signed by the Kansas City Chiefs (11/14/16) ... Released by the New York Jets (11/9/16) ... Signed by the New York Jets (3/30/16) ... Signed by the Chicago Bears (3/24/15) ... Originally entered the NFL as a second-round pick (41st overall) by the Washington Redskins in the 2011 NFL Draft (7/29/11).

COLLEGE

A standout at Clemson University, Jenkins was a three-year starter on the defensive line ... Made starts in each of the last 34 games in his career ... Totaled 164 tackles, 31 tackles for loss, 5.0 sacks, 31 quarterback pressures, and four blocked placekicks playing 48 games (37 starts) ... Missed the Presbyterian College game in 2010 with an injury, the only game he missed in his final three years at Clemson ... Departed from Clemson as the school's career leader in blocked kicks (4) ... Gathered several honors throughout his four-year career: Preseason first-team All-ACC by Phil Steele, fourth-team preseason All-American according to Phil Steele, winner of the Solid Rock Award for defensive tackles as voted on by the Tiger coaching staff.

- Born April 24, 1988
- Native of Central, South Carolina.
- Attended D.W. Daniel HS in Clemson, South Carolina.
- Gathered several honors as a prep: South Carolina Coaches Association Upperstate AAA Lineman-of-the-Year, Daily Journal/Messenger Player-of-the-Year, All-America recipient by PrepStar, three-time Pickens Sentinel All-County selection and was a Shrine Bowl selection.
- Also competed in basketball and track where he was a two-time all-region pick in basketball and an all-region thrower in the shot put and discus.

	ر	<i>IA</i>	RV	۔ کا′	JE	V <i>k</i>	(IN.	5 - 1	NF	L RE	GL	<i>IL</i>	AR S	ΣE	45	O۱	۷ ۷	TA	4712	ST	C	2				
							TA	CKLE	S			IN	TERC	EP1	ΓΙΟΝ	IS	0.	. FU	МВ			ST	<u>г</u>		MI	sc
	TEAM	GP	GS	TK	S	A	TFL	YDS	SK	YDS	QBH	NO	YDS	LG	TD	PD	FF	FR	YDS	ΤK	S	A	FF	FR	S	Α
2011	Redskins	0	0	0	0	0	0	0	0.0	0.0	0	0	0	0	0	0	0	0	0	0	0	0	0	0	0	0
2012	Redskins	16	14	25	11	14	2	0	0.0	0.0			0	0	0	0	0	0	0	0	0	0	0	0	0	0
2013	Redskins	12	5	22	12	10	1	3	2.0	8.0	3	0	0	0	0	0	0	0	0	0	0	0	0	0	0	0
2014	Redskins	16	14	29	19	10	3	4	0.0	0.0	2	0	0	0	0	0	0	0	0	0	0	0	0	0	0	0
2015	Bears	15	15	32	22	10	3	17	4.0	22.5	11	0	0	0	0	1	0	0	0	0	0	0	0	0	0	0
2016	Jets	9	1	9	7	2	0	0	0.0	0.0	0	0	0	0	0	0	0	0	0	0	0	0	0	0	0	0
									Wer	nt fron	ı Jets	to C	hiefs	i.												
2016	Chiefs	7	0	5	5	0	0	0	0.0	0.0	1	0	0	0	0	0	0	0	0	0	0	0	0	0	0	0
NFL:	TOTALS	75	49	122	76	46	9	24	6.0	30.5	20	0	0	0	0	1	0	0	0	0	0	0	0	0	0	0

		_	JΑI	R۱	//	5 J	ENF	</th <th>- کا</th> <th>NFL</th> <th>. Pl</th> <th>LAY</th> <th>′ОI</th> <th>FF.</th> <th>57.</th> <th>Α7</th> <th>75</th> <th>TIC.</th> <th>5</th> <th></th> <th></th> <th></th> <th></th> <th></th> <th></th>	- کا	NFL	. Pl	LAY	′ОI	FF.	57.	Α7	75	TIC.	5						
						=	ACKL					TERC				-	. FU				ST			MIS	5C
TEAM	GP	GS	TK	S	Α	TFL	YDS	SK	YDS	QBH	NO	YDS	LG	TD	PD	FF	FR	YDS	TK	S	Α	FF	FR	S	Α
2012 Redskins	1	1	5	0	5	0	0	0.0	0.0	0	0	0	0	0	0	0	1	0	0	0	0	0	0	0	0
2016 Chiefs	1	0	3	2	1	0	0	0.5	3.0	1	0	0	0	0	0	0	0	0	0	0	0	0	0	0	0
NFL TOTALS	2	1	8	2	6	0	0	0.5	3.0	1	0	0	0	0	0	0	1	0	0	0	0	0	0	0	0

SINGLE-GAME HIGHS

Defensive Tackles 10 at Seattle Seahawks, Sep 27, 2015

5 vs. Kansas City Chiefs, Dec 08, 2013 5 vs. Baltimore Ravens, Dec 09, 2012 4 vs. Oakland Raiders, Oct 04, 2015 4 vs. Tampa Bay Buccaneers, Nov 16, 2014

...3 more at 4.

Sacks 2 at Seattle Seahawks, Sep 27, 2015

1 vs. Oakland Raiders, Oct 04, 2015 1 vs. San Francisco 49ers, Nov 25, 2013 0.5 vs. San Francisco 49ers, Dec 06, 2015 0.5 at Detroit Lions, Oct 18, 2015

...2 more at 0.5.

Pass Defenses 1 vs. Green Bay Packers, Sep 13, 2015

Tackles For Loss 1 at Minnesota Vikings, Dec 20, 2015 1 vs. Oakland Raiders, Oct 04, 2015 1 at Seattle Seahawks, Sep 27, 2015

...6 more at 1.

Fumble Recoveries 1 vs. Seattle Seahawks, Jan 06, 2013

SINGLE-GAME HIGHS - POST SEASON

2011 GAME-BY-GAME REGULAR SEASON STATISTICS (REDSKINS)

Defensive Tackles 5 vs. Seattle Seahawks, Jan 06, 2013

3 vs. Pittsburgh Steelers, Jan 15, 2017

Sacks 0.5 vs. Pittsburgh Steelers, Jan 15, 2017

				٦	ΓΑCΚΙ	.ES			II	NTE	RCEF	OIT	IS	Ο.	FU№	IB		S	Γ		MIS	SC		
	OPPONENT	TK S	Α	SK	YDS	TFL	YDS	QBH	NC	YE	SL	G TD	PD	FF I	FR Y	/DS	TK	SA	FF	FR	S	Α	9	SCORE
09/11	GIANTS							F	RESE	RVE	/INJU	IRED										٧	V	28-14
09/18	CARDINALS							F	RESE	RVE	/INJU	IRED										٧	V	22-21
09/26	at Cowboys							F	RESE	RVE	/INJU	IRED										L	-	16-18
10/02	at Rams							F	RESE	RVE	/INJU	IRED										٧	V	17-10
10/16	EAGLES							F	RESE	RVE	/INJU	IRED										L	-	13-20
10/23	at Panthers							F	RESE	RVE	/INJU	IRED										l	-	20-33
10/30	at Bills							F	RESE	RVE	/INJU	IRED										l	-	0-23
11/06	49ERS							F	RESE	RVE	/INJU	IRED										L	-	11-19
11/13	at Dolphins							F	RESE	RVE	/INJU	IRED										L	-	9-20
11/20	COWBOYS							F	RESE	RVE	/INJU	IRED										L	_ :	24-27+
11/27	at Seahawks							F	RESE	RVE	/INJU	IRED										٧	V	23-17
12/04	JETS							F	RESE	RVE	/INJU	IRED										L	-	19-34
12/11	PATRIOTS							F	RESE	RVE	/INJU	IRED										l	-	27-34
12/18	at Giants							F	RESE	RVE	/INJU	IRED										٧	V	23-10
12/24	VIKINGS							F	RESE	RVE	/INJU	IRED										l	-	26-33
01/01	at Eagles							F	RESE	RVE	/INJU	IRED										l	-	10-34
2011	TOTALS	0 0	0	0.0	0.0	0	0	0	C)	0 0	0	0	0	0	0	0	0 0	0	0	0	0		5-11

2012 GAME-BY-GAME REGULAR SEASON STATISTICS (REDSKINS)

					T	ACKL	ES			IN.	TERC	EPT	101	IS	0	. FU	МВ			ST	-		MI	sc		
OPPONENT		ΤK	S	Α	SK	YDS	TFL	YDS	QBH	NO	YDS	LG	TD	PD	FF	FR	YDS	ΤK	S	Α	FF	FR	S	A		SCORE
09/09 at Saints	Р	0	0	0	0.0	0.0	0	0	0	0	0	0	0	0	0	0	0	0	0	0	0	0	0	0	W	40-32
09/16 at Rams	Р	1	1	0	0.0	0.0	0	0	0	0	0	0	0	0	0	0	0	0	0	0	0	0	0	0	L	28-31
09/23 BENGALS	S	1	0	1	0.0	0.0	0	0	0	0	0	0	0	0	0	0	0	0	0	0	0	0	0	0	L	31-38
09/30 at Buccaneers	S	1	1	0	0.0	0.0	0	0	0	0	0	0	0	0	0	0	0	0	0	0	0	0	0	0	W	24-22
10/07 FALCONS	S	4	1	3	0.0	0.0	0	0	0	0	0	0	0	0	0	0	0	0	0	0	0	0	0	0	L	17-24
10/14 VIKINGS	S	1	0	1	0.0	0.0	0	0	2	0	0	0	0	0	0	0	0	0	0	0	0	0	0	0	W	38-26
10/21 at Giants	S	3	1	2	0.0	0.0	0	0	0	0	0	0	0	0	0	0	0	0	0	0	0	0	0	0	L	23-27
10/28 at Steelers	S	0	0	0	0.0	0.0	0	0	0	0	0	0	0	0	0	0	0	0	0	0	0	0	0	0	L	12-27
11/04 PANTHERS	S	1	1	0	0.0	0.0	0	0	0	0	0	0	0	0	0	0	0	0	0	0	0	0	0	0	L	13-21
11/18 EAGLES	S	0	0	0	0.0	0.0	0	0	0	0	0	0	0	0	0	0	0	0	0	0	0	0	0	0	W	31-6
11/22 at Cowboys	S	0	0	0	0.0	0.0	0	0	1	0	0	0	0	0	0	0	0	0	0	0	0	0	0	0	W	38-31
12/03 GIANTS	S	3	1	2	0.0	0.0	0	0	0	0	0	0	0	0	0	0	0	0	0	0	0	0	0	0	W	17-16
12/09 RAVENS	S	5	3	2	0.0	0.0	1	0	0	0	0	0	0	0	0	0	0	0	0	0	0	0	0	0	W	31-28+
12/16 at Browns	S	1	0	1	0.0	0.0	0	0	0	0	0	0	0	0	0	0	0	0	0	0	0	0	0	0	W	38-21
12/23 at Eagles	S	1	1	0	0.0	0.0	1	0	0	0	0	0	0	0	0	0	0	0	0	0	0	0	0	0	W	27-20
12/30 COWBOYS	S	3	1	2	0.0	0.0	0	0	0	0	0	0	0	0	0	0	0	0	0	0	0	0	0	0	W	28-18
2012 TOTALS	16-14	25	11	14	0.0	0.0	2	0	3	0	0	0	0	0	0	0	0	0	0	0	0	0	0	0		10-6

+ - Overtime

2013 GAME-BY-GAME REGULAR SEASON STATISTICS (REDSKINS)

					TA	CKL	ES			INT	ERC	EPT	ION	S	Ο.	FUI	ΜВ		ST	•		MIS	C		
OPPONENT	•	TK	S	Α	SK	YDS	TFL	YDS	QBH	NO	YDS	LG	TD	PD	FF	FR	YDS	TKS	Α	FF	FR	S	A		SCORE
09/09 EAGLES									NC	10 TC	N ROS	STE	R											L	27-33
09/15 at Packers									NC	10 TC	N ROS	STE	R											L	20-38
09/22 LIONS									NC	10 TC	N ROS	STE	R											L	20-27
09/29 at Raiders									NC	10 TC	N ROS	STE	R										,	W	24-14
10/13 at Cowboys	Р	0	0	0	0.0	0.0	0	0	0	0	0	0	0	0	0	0	0	0 0	0	0	0	0	0	L	16-31
10/20 BEARS	Р	0	0	0	0.0	0.0	0	0	0	0	0	0	0	0	0	0	0	0 0	0	0	0	0	0	W	45-41
10/27 at Broncos	Р	1	1	0	0.0	0.0	0	0	0	0	0	0	0	0	0	0	0	0 0	0	0	0	0	0	L	21-45
11/03 CHARGERS	Р	2	1	1	0.0	0.0	0	0	0	0	0	0	0	0	0	0	0	0 0	0	0	0	0	0	W.	30-24+
11/07 at Vikings	S	2	1	1	0.0	0.0	0	0	0	0	0	0	0	0	0	0	0	0 0	0	0	0	0	0	L	27-34
11/17 at Eagles	Р	4	3	1	0.5	4.0	0	0	1	0	0	0	0	0	0	0	0	0 0	0	0	0	0	0	L	16-24
11/25 49ERS	S	2	1	1	1.0	3.0	1	3	1	0	0	0	0	0	0	0	0	0 0	0	0	0	0	0	L	6-27
12/01 GIANTS	S	2	0	2	0.0	0.0	0	0	0	0	0	0	0	0	0	0	0	0 0	0	0	0	0	0	L	17-24
12/08 CHIEFS	S	5	4	1	0.0	0.0	0	0	0	0	0	0	0	0	0	0	0	0 0	0	0	0	0	0	L	10-45
12/15 at Falcons	Р	3	0	3	0.5	1.0	0	0	1	0	0	0	0	0	0	0	0	0 0	0	0	0	0	0	L	26-27
12/22 COWBOYS	Р	1	1	0	0.0	0.0	0	0	0	0	0	0	0	0	0	0	0	0 0	0	0	0	0	0	L	23-24
12/29 at Giants	S	0	0	0	0.0	0.0	0	0	0	0	0	0	0	0	0	0	0	0 0	0	0	0	0	0	L	6-20
2013 TOTALS	12-5	22	12	10	2.0	8.0	1	3	3	0	0	0	0	0	0	0	0	0 0	0	0	0	0	0		3-13

+ - Overtime

2014 GAME-BY-GAME REGULAR SEASON STATISTICS (REDSKINS)

					T/	ACKL	ES			IN.	TERC	EP1	ION	IS	Ο.	FU	ІМВ		٠ :	ST	•		MI	sc	•	
OPPONENT		ΤK	S	A	SK	YDS	TFL	YDS	QBH	NO	YDS	LG	TD	PD	FF	FR	YDS	ΤK	S	A	FF	FR	S	Α		SCORE
09/07 at Texans	Р	3	3	0	0.0	0.0	1	3	0	0	0	0	0	0	0	0	0	0	0	0	0	0	0	0	L	6-17
09/14 JAGUARS	S	0	0	0	0.0	0.0	0	0	0	0	0	0	0	0	0	0	0	0	0	0	0	0	0	0	W	41-10
09/21 at Eagles	S	1	0	1	0.0	0.0	0	0	0	0	0	0	0	0	0	0	0	0	0	0	0	0	0	0	L	34-37
09/25 GIANTS	S	1	0	1	0.0	0.0	0	0	0	0	0	0	0	0	0	0	0	0	0	0	0	0	0	0	L	14-45
10/06 SEAHAWKS	S	4	2	2	0.0	0.0	0	0	0	0	0	0	0	0	0	0	0	0	0	0	0	0	0	0	L	17-27
10/12 at Cardinals	S	1	1	0	0.0	0.0	0	0	0	0	0	0	0	0	0	0	0	0	0	0	0	0	0	0	L	20-30
10/19 TITANS	S	3	1	2	0.0	0.0	0	0	0	0	0	0	0	0	0	0	0	0	0	0	0	0	0	0	W	19-17
10/27 at Cowboys	S	3	1	2	0.0	0.0	0	0	0	0	0	0	0	0	0	0	0	0	0	0	0	0	0	0	W	20-17+
11/02 at Vikings	S	2	1	1	0.0	0.0	0	0	1	0	0	0	0	0	0	0	0	0	0	0	0	0	0	0	L	26-29
11/16 BUCCANEERS	S	4	4	0	0.0	0.0	0	0	0	0	0	0	0	0	0	0	0	0	0	0	0	0	0	0	L	7-27
11/23 at 49ers	S	1	1	0	0.0	0.0	0	0	0	0	0	0	0	0	0	0	0	0	0	0	0	0	0	0	L	13-17
11/30 at Colts	Р	1	1	0	0.0	0.0	0	0	0	0	0	0	0	0	0	0	0	0	0	0	0	0	0	0	L	27-49
12/07 RAMS	S	1	1	0	0.0	0.0	1	1	0	0	0	0	0	0	0	0	0	0	0	0	0	0	0	0	L	0-24
12/14 at Giants	S	2	1	1	0.0	0.0	1	0	1	0	0	0	0	0	0	0	0	0	0	0	0	0	0	0	L	13-24
12/20 EAGLES	S	1	1	0	0.0	0.0	0	0	0	0	0	0	0	0	0	0	0	0	0	0	0	0	0	0	W	27-24
12/28 COWBOYS	S	1	1	0	0.0	0.0	0	0	0	0	0	0	0	0	0	0	0	0	0	0	0	0	0	0	L	17-44
2014 TOTALS	16-14	29	19	10	0.0	0.0	3	4	2	0	0	0	0	0	0	0	0	0	0	0	0	0	0	0		4-12
→ Overtime																										

+ - Overtime

2015 GAME-BY-GAME REGULAR SEASON STATISTICS (BEARS)

					T	ACKL	ES			IN	ΓERC	EPT	101	1S	Ο.	. FU	IMB			S٦	Γ		MI:	sc		
OPPONENT		ΤK	S	Α	SK	YDS	TFL	YDS	QBH	NO	YDS	LG	TD	PD	FF	FR	YDS	ΤK	S	Α	FF	FR	S	A		SCORE
09/13 PACKERS	S	1	1	0	0.0	0.0	0	0	0	0	0	0	0	1	0	0	0	0	0	0	0	0	0	0	L	23-31
09/20 CARDINALS	S	2	1	1	0.0	0.0	0	0	1	0	0	0	0	0	0	0	0	0	0	0	0	0	0	0	L	23-48
09/27 at Seahawks	S	10	4	6	2.0	8.0	1	8	2	0	0	0	0	0	0	0	0	0	0	0	0	0	0	0	L	0-26
10/04 RAIDERS	S	4	4	0	1.0	8.0	1	8	1	0	0	0	0	0	0	0	0	0	0	0	0	0	0	0	W	22-20
10/11 at Chiefs	S	0	0	0	0.0	0.0	0	0	0	0	0	0	0	0	0	0	0	0	0	0	0	0	0	0	W	18-17
10/18 at Lions	S	1	0	1	0.5	3.5	0	0	3	0	0	0	0	0	0	0	0	0	0	0	0	0	0	0	L	34-37+
11/01 VIKINGS	S	3	3	0	0.0	0.0	0	0	0	0	0	0	0	0	0	0	0	0	0	0	0	0	0	0	L	20-23
11/09 at Chargers	S	3	3	0	0.0	0.0	0	0	0	0	0	0	0	0	0	0	0	0	0	0	0	0	0	0	W	22-19
11/15 at Rams	S	0	0	0	0.0	0.0	0	0	1	0	0	0	0	0	0	0	0	0	0	0	0	0	0	0	W	37-13
11/22 BRONCOS	S	2	2	0	0.0	0.0	0	0	0	0	0	0	0	0	0	0	0	0	0	0	0	0	0	0	L	15-17
11/26 at Packers	S	2	1	1	0.0	0.0	0	0	0	0	0	0	0	0	0	0	0	0	0	0	0	0	0	0	W	17-13
12/06 49ERS	S	2	1	1	0.5	3.0	0	0	1	0	0	0	0	0	0	0	0	0	0	0	0	0	0	0	L	20-26+
12/13 REDSKINS	S	0	0	0	0.0	0.0	0	0	2	0	0	0	0	0	0	0	0	0	0	0	0	0	0	0	L	21-24
12/20 at Vikings	S	2	2	0	0.0	0.0	1	1	0	0	0	0	0	0	0	0	0	0	0	0	0	0	0	0	L	17-38
12/27 at Buccaneers	S	0	0	0	0.0	0.0	0	0	0	0	0	0	0	0	0	0	0	0	0	0	0	0	0	0	W	26-21
01/03 LIONS										INA	CTIVE	Ξ.													L	20-24
2015 TOTALS	15-15	32	22	10	4.0	22.5	3	17	11	0	0	0	0	1	0	0	0	0	0	0	0	0	0	0		6-10

+ - Overtime

				Т	ACKL	.ES			IN	TERC	EP1	TIO!	1S	Ο.	FU	MB		S	Т		MIS	sc		
	ΤK	S	A	SK	YDS	TFL	YDS	QBH	NO	YDS	LG	TD	PD	FF	FR	YDS	TK S	5 A	FF	FR	S	A		SCORE
Р	0	0	0	0.0	0.0	0	0	0	0	0	0	0	0	0	0	0	0 (0 0	0	0	0	0	L	22-23
Р	3	3	0	0.0	0.0	0	0	0	0	0	0	0	0	0	0	0	0 (0 0	0	0	0	0	W	37-31
Р	0	0	0	0.0	0.0	0	0	0	0	0	0	0	0	0	0	0	0 (0 0	0	0	0	0	L	3-24
Р	0	0	0	0.0	0.0	0	0	0	0	0	0	0	0	0	0	0	0 (0 0	0	0	0	0	L	17-27
Р	2	1	1	0.0	0.0	0	0	0	0	0	0	0	0	0	0	0	0 (0 0	0	0	0	0	L	13-31
Р	1	1	0	0.0	0.0	0	0	0	0	0	0	0	0	0	0	0	0 (0 0	0	0	0	0	L	3-28
Р	1	0	1	0.0	0.0	0	0	0	0	0	0	0	0	0	0	0	0 (0 0	0	0	0	0	W	24-16
Р	2	2	0	0.0	0.0	0	0	0	0	0	0	0	0	0	0	0	0 (0 0	0	0	0	0	W	31-28
5	0	0	0	0.0	0.0	0	0	0	0	0	0	0	0	0	0	0	0 (0 0	0	0	0	0	L	23-27
							٧	Vent f	rom	Jets	to C	Chie	fs.											
								N	OT (ON RC	STE	R											W	20-17
Р	0	0	0	0.0	0.0	0	0	0	0	0	0	0	0	0	0	0	0 (0 0	0	0	0	0	L	17-19
Р	2	2	0	0.0	0.0	0	0	0	0	0	0	0	0	0	0	0	0 (0 0	0	0	0	0	W	30-27+
Р	2	2	0	0.0	0.0	0	0	0	0	0	0	0	0	0	0	0	0 (0 0	0	0	0	0	W	29-28
Р	0	0	0	0.0	0.0	0	0	0	0	0	0	0	0	0	0	0	0 (0 0	0	0	0	0	W	21-13
Р	0	0	0	0.0	0.0	0	0	0	0	0	0	0	0	0	0	0	0 (0 0	0	0	0	0	L	17-19
Р	0	0	0	0.0	0.0	0	0	0	0	0	0	0	0	0	0	0	0 (0 0	0	0	0	0	W	33-10
Р	1	1	0	0.0	0.0	0	0	1	0	0	0	0	0	0	0	0	0 (0 0	0	0	0	0	W	37-27
5-1	14	12	2	0.0	0.0	0	0	1	0	0	0	0	0	0	0	0	0 (0	0	0	0	0		9-8
FFFFFF		0 0 3 0 0 0 0 0 0 0 0 0 0 0 0 0 0 0 0 0	0 0 0 0 0 0 0 0 0 0 0 0 0 0 0 0 0 0 0	0 0 0 0 0 0 0 0 0 0 0 0 0 0 0 0 0 0 0	TK S A SK 0 0 0 0 0 0.0 0 3 3 0 0.0 0 0 0 0 0 0.0 0 0 0 0 0 0.0 0 1 1 0 0.0 0 1 0 1 0.0 0 2 2 0 0.0 0 0 0 0 0.0 0 2 2 0 0.0 0 0 0 0 0.0 0 0 0 0 0.0 0 0 0 0 0	TK S A SK YDS 0 0 0 0.0 0.0 0 0 0 0.0 0.0 0 0 0 0.0 0.0 0 0 0 0.0 0.0 0 1 1 0.0 0.0 0 1 0 0.0 0.0 0 0 0 0.0 0.0 0 0 0 0.0 0.0 0 0 0 0.0 0.0 0 0 0 0.0 0.0 0 0 0 0.0 0.0 0 0 0 0.0 0.0 0 0 0 0.0 0.0 0 0 0 0.0 0.0 0 0 0 0.0 0.0 0 0 0 0.0 0.0 0 0	0 0 0 0 0.0 0.0 0.0 0 0 3 3 0 0.0 0.0 0 0 0 0 0 0.0 0.0 0 0 0 0 0 0	TK S A SK YDS TFL YDS 0 0 0 0 0 0.0 0.0 0 0 0 3 3 0 0.0 0.0 0.0 0 0 0 0 0 0.0 0.0 0 0 0 0 0	TK S A SK YDS TFL YDS QBH 0 0 0 0 0 0.0 0.0 0 0 0 0 0 3 3 0 0.0 0.0 0 0 0 0 0 0 0 0 0.0 0.0 0 0 0 0 0 0 0	TK S A SK YDS TFL YDS QBH NO 0 0 0 0 0 0.0 0.0 0.0 0 0 0 0 0 3 3 3 0 0.0 0.0 0.0 0 0 0 0 0 0 0 0 0 0.0 0.	TK S A SK YDS TFL YDS QBH NO YDS 0 0 0 0 0 0.0 0.0 0 0 0 0 0 0 0 0 0 3 3 3 0 0.0 0.0 0.0 0 0 0 0 0 0 0 0 0 0 0 0.0 0.	TK S A SK YDS TFL YDS QBH NO YDS LG 0 0 0 0 0 0.0 0.0 0 0 0 0 0 0 0 0 0 0 3 3 3 0 0.0 0.0 0 0 0 0 0 0 0 0 0 0 0 0 0 0.0 0.	TK S A SK YDS TFL YDS QBH NO YDS LG TD 0 0 0 0 0 0.0 0.0 0 0 0 0 0 0 0 0 0 0 0 3 3 3 0 0.0 0.0 0.0 0 0 0 0 0 0 0 0 0 0 0 0 0	TK S A SK YDS TFL YDS QBH NO YDS LG TD PD 0 0 0 0 0 0.0 0.0 0.0 0 0 0 0 0 0 0 0	TK S A SK YDS TFL YDS QBH NO YDS LG TD PD FF 0 0 0 0 0 0 0 0 0 0 0 0 0 0 0 0 0 0	TK S A SK YDS TFL YDS QBH NO YDS LG TD PD FF FR 0 0 0 0 0 0.0 0.0 0.0 0 0 0 0 0 0 0 0	TK S A SK YDS TFL YDS QBH NO YDS LG TD PD FF FR YDS 0 0 0 0 0 0.0 0.0 0 0 0 0 0 0 0 0 0 0	TK S A SK YDS TFL YDS QBH NO YDS LG TD PD FF FR YDS TK S O 0 0 0 0 0 0 0 0 0 0 0 0 0 0 0 0 0 0	TK S A SK YDS TFL YDS QBH NO YDS LG TD PD FF FR YDS TK S A S O O O O O O O O O O O O O O O O O	TK S A SK YDS TFL YDS QBH NO YDS LG TD PD FF FR YDS TK S A FF 0 0 0 0 0 0 0 0 0 0 0 0 0 0 0 0 0 0	TK S A SK YDS TFL YDS QBH NO YDS LG TD PD FF FR YDS TK S A FF FR QDS TK S	TK S A SK YDS TFL YDS QBH NO YDS LG TD PD FF FR YDS TK S A FF FR S S O O O O O O O O O O O O O O O O O	TK S A SK YDS TFL YDS QBH NO YDS LG TD PD FF FR YDS TK S A FF FR S A 0 0 0 0 0 0 0 0 0 0 0 0 0 0 0 0 0 0	TK S A SK YDS TFL YDS QBH NO YDS LG TD PD FF FR YDS TK S A FF FR S A 0 0 0 0 0 0 0 0 0 0 0 0 0 0 0 0 0 0

2012 GAME-BY-GAME PLAYOFF STATISTICS (REDSKINS)

					TACK	LES			IN	TERC	EP1	LION	IS	0	. FU	MВ			ST			MI:	sc	
OPPONENT		ΤK	SA	SK	YDS	TFL	YDS	QBH	NO	YDS	LG	TD	PD	FF	FR	YDS	TK	s.	ΑI	FF	FR	S	Α	SCORE
01/06 SEAHAWKS	S	5	0 5	0.0	0.0	0	0	0	0	0	0	0	0	0	1	0	0	0	0	0	0	0	0	L 14-24
2012 TOTALS	1-1	5	0 5	0.0	0.0	0	0	0	0	0	0	0	0	0	1	0	0	0	0	0	0	0	0	0-1

2016 GAME-BY-GAME PLAYOFF STATISTICS (CHIEFS)

							TACK	LES			IN	ITERC	EPT	TION	IS	0	. FU	MВ			S	Г		МΙ	sc	
	OPPONENT		ΤK	S	Α	SK	YDS	TFL	YDS	QBH	NO	YDS	LG	TD	PD	FF	FR	YDS	TK	S	Α	FF	FR	S	A	SCORE
01/15	STEELERS	Р	3	2	1	0.5	3.0	0	0	1	0	0	0	0	0	0	0	0	C	0	0	0	0	0	0	L 16-18
2016	TOTALS		3	2	1	0.5	3.0	0	0	1	0	0	0	0	0	O	0	0	0	n	n	0	0	O	0	0-1



DERRICK JOHNSON LINEBACKER



6-3 • 242 • Born: 11/22/82

Waco, Texas • NFL Exp: Thirteenth Season (13th with Chiefs)

GP/GS (Playoffs) 167/154 (5/5)

D1-05 • Texas

- 13th-year linebacker has spent his entire career with the Kansas City Chiefs.
- Four-time Pro Bowler (2011, 2012, 2013, 2015).
- Named Defensive MVP of the 2013 NFL Pro Bowl.
- In 2011, he was elected to the Pro Bowl, joining with LB Tamba Hali to become the first pair of linebackers in team history selected to the Pro Bowl in the same season since LBs Bobby Bell and Willie Lanier following the '72 season
- Named first-team All-Pro by the Associated Press and earned his first trip to the Pro Bowl after setting a franchise record with 179 tackles (131 solo) in 2011.
- Recipient of the Derrick Thomas Award as the Chiefs Most Valuable Player in 2011, as voted on by teammates.
- Holds the franchise record for most tackles with 1,191, and is just the fourth player in Chiefs annals to reach the 900-tackle plateau.
- Wrote his name in the NFL's record books, becoming just the third LB in NFL history to score two TDs on two INT returns in a single game in a 44-24 win at Denver (1/3/10).
- Became just the fourth Chiefs player to score a pair of defensive TDs in a game and only the third to record a pair of INT return TDs in a single contest to earn AFC Defensive Player of the Week (1/3/10).
- Produced a career-high 17 tackles (12 solo) and four

passes defensed at St. Louis to win AFC Defensive Player of the Week honors (12/19/10).

- Posted seven tackles, combined for a sack, an interception and forced fumble to earn AFC Defensive Player of the Week honors vs. Denver (9/28/08).
- Racked up 175 return yards on three interceptions in 2009, the fourth-highest total in the league.
- Earned the team's prestigious Mack Lee Hill Award in 2005, an honor bestowed on Kansas City's top rookie or first-year player.
- Joined LB Derrick Thomas (D1-89) and LB Percy Snow (D1-90) as the third Butkus Award winner to play for the Chiefs.
- Has played in 167 games (154 starts) with 1,191 tackles (945 solo), 77 tackles for loss, 27.5 sacks (-179.0 yards), 14 picks returned for 355 yards with four TDs, 71 passes defended, 22 forced fumbles, seven fumble recoveries and 18 special teams stops.

Transactions:

Re-signed unrestricted FA contract through 2018 (3/10/16) ... Signed five-year extension through 2015 (11/8/10) ... Signed one-year restricted FA with Kansas City (3/25/10) ... Signed with Kansas City (7/31/05) ... Selected by Kansas City in the first round (15th overall) of the 2005 NFL Draft.

COLLEGE

Appeared in 50 games (40 starts) at Texas, registering 458 tackles (281 solo), a school-record 65.0 tackles for loss, 10.5 sacks and 10 interceptions returned for 199 yards with a touchdown ... Also had five fumble recoveries, 11 forced fumbles, 39 QB pressures and 30 passes defensed ... Was the first player in Longhorn annals to win the Butkus Award ... Earned the Bronko Nagurski Trophy as the top collegiate defensive player in 2004 ... Opened all 12 games as a senior in 2004, finishing the year with a career-high 130 tackles (73 solo) and 2.0 sacks (-15.0 yards) ... Had an NCAA single-season record nine forced fumbles, breaking the previous mark of eight shared by Syracuse DE Dwight Freeney (2001) and Boise State S Quintin Mikell (2002) ... Also returned an interception for 18 yards, added eight passes defensed and 10 QB pressures ... Was a unanimous All-America and All-Big 12 selection ... Started 13 games at weakside linebacker in 2003 as a junior, leading the club with 125 tackles (78 solo) and 20.0 stops behind the line ... Also had 2.0 sacks (-10.0 yards), three fumble recoveries, a forced fumble, four interceptions returned for 92 yards with a touchdown, nine passes defensed and 10 QB pressures ... Started all 13 games as a sophomore in 2002 ... Ranked second on the club with 120 tackles (73 solo) ... Also had 2.0 sacks (-4.0 yards), 10 passes defensed, four interceptions for 85 yards and 10 QB pressures ... Was a first-team All-Big 12 selection ... Played in 12 games (two starts) in 2001 as a true freshman, ranking second on the squad with 83 tackles (57 solo) and fourth with 4.5 sacks (-29.0 yards) ... Added nine QB pressures, one interception, two fumble recoveries and three passes defensed ... Named Sporting News National Freshman of the Year ... Earned first-team Freshman All-America honors from Sporting News ... Chosen as the Big 12 Conference Co-Defensive Freshman of the Year ... Majored in Education.

- Registered 170 tackles (103 solo), 21.0 tackles for loss, 6.0 sacks, five forced fumbles and two interceptions, including one for a TD, as a senior at Waco High School in Waco, Texas.
- Once produced a career-high 30 tackles and four forced fumbles in a single game.
- Also lettered twice in basketball and ran a time of 10.5 seconds in the 100-meter dash.
- Established the "King of the Field The Derrick Johnson Foundation" in 2005 to help provide opportunities for youth to

achieve in both academics and in the community.

- "King of the Field Foundation" has paired with Thrivent Financial for Lutherans, KaBOOM! and more than 200 volunteers to construct three playgrounds in Kansas City.
- Serves as a spokesperson for Lift Up America, an organization that facilitates widespread compassion by providing gifts of food and comfort to our nation's less fortunate.
- Was named the 2007 Role Model of the Year by the children of the Greater Kansas City Boys & Girls Clubs.
- Brother, Dwight, played defensive tackle at Baylor ('96-99) and in the NFL with the Philadelphia Eagles (2000) and New York Giants (2002).
- Cousin, Bert Emanuel, was selected in the second round (45th overall) of the 1994 NFL Draft by Atlanta and played in the NFL?as a wide receiver with Atlanta ('94-97), Tampa Bay ('98-99) and Miami (2000).
- Cousin, Ben Emanuel, was a defensive back at UCLA (2000-04). He was a fifth-round selection (171st overall) of Carolina in the 2005 NFL?Draft.
- Cousin, Aaron Emanuel, was a standout running back at USC ('85-86, '88-89).
- Cousin, John Williams, was a defensive end at Oklahoma.
- Cousin, Kevin Emanuel, was a defensive lineman at Florida State (2000-03).

	L	DEF	RRI	CK.	JOI	HN.	20	N -	NF	L RE	GU	LA	R S	EΑ	15	01	۷ ۷	T,	ATI	57	10	2			
							TAC	CKLE	S			IN	TERC	EPT	101	NS	Ο.	FU	МВ		5	Τ		MIS	5C
	TEAM	GP	GS	TK	S	Α	TFL	YDS	SK	YDS	QBH	NO	YDS	LG	TD	PD	FF	FR	YDS	ΤK	S	۱FF	FR	S	Α
2005	Chiefs	16	16	110	87	23	0	0	2.0	14.0	0	0	0	0	0	5	2	1	0	1	1 (0	0	0	0
2006	Chiefs	13	12	83	66	17	0	0	4.5	22.5	5	0	0	0	0	2	2	2	0	0	0 (0	0	0	0
2007	Chiefs	16	16	107	91	16	1	2	4.0	34.0	6	2	18	12	0	6	3	0	0	1	1 (0	0	0	0
2008	Chiefs	14	14	90	65	25	6	0	1.5	12.5	2	1	7	7	0	6	4	0	0	1	1 (0	0	0	0
2009	Chiefs	15	3	33	24	9	2	0	1.0	7.0	1	3	175	70	2	5	1	0	0	5	4	L O	0	0	0
2010	Chiefs	16	16	147	107	40	8	0	1.0	11.0	1	1	15	15t	1	16	4	1	0	0	0 (0	0	0	0
2011	Chiefs	16	16	179	131	48	10	0	2.0	10.0	3	2	18	17	0	9	1	1	0	0	0 (0	0	0	0
2012	Chiefs	16	16	125	110	15	12	0	2.0	10.0	5	0	0	0	0	4	3	0	0	0	0 (0 0	0	0	0
2013	Chiefs	15	15	107	95	12	12	35	4.5	27.0	10	2	44	41	0	6	0	2	11	0	0 (0	0	0	0
2014	Chiefs	1	1	4	4	0	0	0	0.0	0.0	0	0	0	0	0	0	0	0	0	0	0 (0	0	0	0
2015	Chiefs	16	16	116	95	21	8	33	4.0	23.0	5	2	23	18	0	8	2	0	0	0	0 (0	0	0	0
2016	Chiefs	13	13	90	70	20	8	19	1.0	8.0	2	1	55	55t	1	3	0	0	0	0	0 (0	0	0	0
NFL TOTA		167	154	1191	945	246	67	89	27.5	179.0	40	14	355	70	4	70	22	7	11	8	7 :	L O	0	0	0

			L	DE	RF	RIC	K J	ОН	2V	ON	- N	FL	PL/	Y	OF.	F ک	TA	4 <i>TI</i>	STI	בכ	-					
																MI	5C									
	TEAM	GP	GS	TK	S	Α	TFL	YDS	SK	YDS	QBH	NO	YDS	LG	TD	PD	FF	FR	YDS	TK	S	Α	FF	FR	S	A
2006	Chiefs	1	1	12	10	2	0	0	0.0	0.0	0	0	0	0	0	0	0	0	0	0	0	0	0	0	0	0
2010	Chiefs	1	1	7	3	4	0	0	0.0	0.0	0	0	0	0	0	0	0	0	0	0	0	0	0	0	0	0
2013	Chiefs	1	1	3	2	1	0	0	0.0	0.0	0	0	0	0	0	0	0	0	0	0	0	0	0	0	0	0
2015	Chiefs	2	2	10	5	5	0	0	0.0	0.0	0	0	0	0	0	0	0	0	0	0	0	0	0	0	0	0
2016	Chiefs	0	0	0	0	0	0	0	0.0	0.0	0	0	0	0	0	0	0	0	0	0	0	0	0	0	0	0
NFL TOTA	ALS	5	5	32	20	12	0	0	0.0	0.0	0	0	0	0	0	0	0	0	0	0	0	0	0	0	0	0

SINGLE-GAME HIGHS

Defensive Tackles 17 at Los Angeles Rams, Dec 19, 2010

16 at New England Patriots, Nov 21, 2011
16 vs. San Diego Chargers, Oct 31, 2011
16 at Oakland Raiders, Oct 23, 2011
15 at New York Jets, Dec 11, 2011
2 vs. Oakland Raiders, Oct 13, 2013
2 at Chicago Bears, Sep 16, 2007

Sacks 2 vs. Oakland Raiders, Oct 13, 2013 2 at Chicago Bears, Sep 16, 2007 2 vs. Seattle Seahawks, Oct 29, 2006 1.5 vs. San Francisco 49ers, Oct 01, 2006

1 at Houston Texans, Sep 18, 2016

...18 more at 1.

Pass Defenses 4 at Los Angeles Rams, Dec 19, 2010

4 at Denver Broncos, Jan 03, 2010 3 at Detroit Lions, Sep 18, 2011 3 vs. Jacksonville Jaguars, Oct 24, 2010 2 vs. New York Jets, Sep 25, 2016

...9 more at 2.

Forced Fumbles 1 at Baltimore Ravens, Dec 20, 2015

1 at Oakland Raiders, Dec 06, 2015 1 at Cleveland Browns, Dec 09, 2012

...19 more at 1.

Fumble Recoveries 1 at Denver Broncos, Nov 17, 2013

1 vs. Houston Texans, Oct 20, 2013 1 at New York Jets, Dec 11, 2011

...4 more at 1.

Tackles For Loss 3 vs. Oa

Interceptions

Special Team Tackles

3 vs. Oakland Raiders, Oct 28, 2012 2 at Oakland Raiders, Oct 16, 2016 2 at Oakland Raiders, Dec 06, 2015 2 at Denver Broncos, Nov 15, 2015

...12 more at 2.

2 at Denver Broncos, Jan 03, 2010 1 vs. New York Jets, Sep 25, 2016 1 vs. San Diego Chargers, Dec 13, 2015 1 vs. Pittsburgh Steelers, Oct 25, 2015

...9 more at 1.

Interception Return Yards 105 at Denver Broncos, Jan 03, 2010

70 at Baltimore Ravens, Sep 13, 2009 55 vs. New York Jets, Sep 25, 2016 41 at Washington Redskins, Dec 08, 2013 18 vs. Pittsburgh Steelers, Oct 25, 2015 1 at Cincinnati Bengals, Dec 27, 2009 1 vs. Pittsburgh Steelers, Nov 22, 2009

1 at Oakland Raiders, Nov 15, 2009

...5 more at 1.

SINGLE-GAME HIGHS - POST SEASON

Defensive Tackles

12 at Indianapolis Colts, Jan 06, 2007 7 vs. Baltimore Ravens, Jan 09, 2011 6 at Houston Texans, Jan 09, 2016 4 at New England Patriots, Jan 16, 2016 3 at Indianapolis Colts, Jan 04, 2014

2005 GAME-BY-GAME REGULAR SEASON STATISTICS (CHIEFS)

					TA	CKLE	S			IN.	TERC	EP1	ΓΙΟΙ	NS	0	. FU	MB			S٦	Γ		MI:	SC		
OPPONENT		TK	S	Α	SK	YDS	TFL	YDS	QBH	NO	YDS	LG	TD	PD	FF	FR	YDS	ΤK	S	Α	FF	FR	S	A		SCORE
09/11 JETS	S	8	7	1	1.0	6.0	0	0		0	0	0	0	0	1	0	0	0	0	0	0	0	0	0	W	27-7
09/18 at Raiders	S	10	6	4	0.0	0.0	0	0		0	0	0	0	0	0	1	0	0	0	0	0	0	0	0	W	23-17
09/26 at Broncos	S	7	5	2	0.0	0.0	0	0		0	0	0	0	0	1	0	0	0	0	0	0	0	0	0	L	10-30
10/02 EAGLES	S	11	9	2	0.0	0.0	0	0		0	0	0	0	0	0	0	0	0	0	0	0	0	0	0	L	31-37
10/16 REDSKINS	S	10	9	1	0.0	0.0	0	0		0	0	0	0	0	0	0	0	0	0	0	0	0	0	0	W	28-21
10/21 at Dolphins	S	5	3	2	0.0	0.0	0	0		0	0	0	0	0	0	0	0	0	0	0	0	0	0	0	W	30-20
10/30 at Chargers	S	9	8	1	0.0	0.0	0	0		0	0	0	0	1	0	0	0	0	0	0	0	0	0	0	L	20-28
11/06 RAIDERS	S	5	4	1	0.0	0.0	0	0		0	0	0	0	0	0	0	0	0	0	0	0	0	0	0	W	27-23
11/13 at Bills	S	8	6	2	0.0	0.0	0	0		0	0	0	0	1	0	0	0	0	0	0	0	0	0	0	L	3-14
11/20 at Texans	S	5	4	1	0.0	0.0	0	0		0	0	0	0	2	0	0	0	0	0	0	0	0	0	0	W	45-17
11/27 PATRIOTS	S	3	3	0	0.0	0.0	0	0		0	0	0	0	0	0	0	0	0	0	0	0	0	0	0	W	26-16
12/04 BRONCOS	S	6	3	3	1.0	8.0	0	0		0	0	0	0	1	0	0	0	0	0	0	0	0	0	0	W	31-27
12/11 at Cowboys	S	4	3	1	0.0	0.0	0	0		0	0	0	0	0	0	0	0	0	0	0	0	0	0	0	L	28-31
12/17 at Giants	S	8	6	2	0.0	0.0	0	0		0	0	0	0	0	0	0	0	1	1	0	0	0	0	0	L	17-27
12/24 CHARGERS	S	5	5	0	0.0	0.0	0	0		0	0	0	0	0	0	0	0	0	0	0	0	0	0	0	W	20-7
01/01 BENGALS	S	6	6	0	0.0	0.0	0	0		0	0	0	0	0	0	0	0	0	0	0	0	0	0	0	W	37-3
2005 TOTALS	16-16	110	87	23	2.0	14.0	0	0	0	0	0	0	0	5	2	1	0	1	1	0	0	0	0	0		10-6

2006 GAME-BY-GAME REGULAR SEASON STATISTICS (CHIEFS)

					T.	ACKL	ES			IN.	TERC	EPT	ION	ıs	Ο.	. FU	MB			S٦	Γ		MI:	SC		
OPPONENT		ΤK	S	Α	SK	YDS	TFL	YDS	QBH	NO	YDS	LG	TD	PD	FF	FR	YDS	ΤK	S	Α	FF I	FR	S	A		SCORE
09/10 BENGALS	S	9	9	0	0.0	0.0	0	0	0	0	0	0	0	0	0	1	0	0	0	0	0	0	0	0	L	10-23
09/17 at Broncos	S	5	3	2	0.0	0.0	0	0	1	0	0	0	0	0	0	0	0	0	0	0	0	0	0	0	L	6-9+
10/01 49ERS	S	9	7	2	1.5	6.5	0	0	2	0	0	0	0	1	1	0	0	0	0	0	0	0	0	0	W	41-0
10/08 at Cardinals	S	8	6	2	0.0	0.0	0	0	0	0	0	0	0	0	0	0	0	0	0	0	0	0	0	0	W	23-20
10/15 at Steelers	S	7	5	2	0.0	0.0	0	0	0	0	0	0	0	0	0	0	0	0	0	0	0	0	0	0	L	7-45
10/22 CHARGERS	S	9	7	2	1.0	8.0	0	0	0	0	0	0	0	0	1	0	0	0	0	0	0	0	0	0	W	30-27
10/29 SEAHAWKS	S	5	2	3	2.0	8.0	0	0	2	0	0	0	0	0	0	0	0	0	0	0	0	0	0	0	W	35-28
11/05 at Rams	S	2	1	1	0.0	0.0	0	0	0	0	0	0	0	0	0	0	0	0	0	0	0	0	0	0	W	31-17
11/12 at Dolphins										INA	ACTIV	E													L	10-13
11/19 RAIDERS										INA	ACTIV	E													W	17-13
11/23 BRONCOS	Р	1	1	0	0.0	0.0	0	0	0	0	0	0	0	0	0	0	0	0	0	0	0	0	0	0	W	19-10
12/03 at Browns										INA	ACTIV	E													L	28-31+
12/10 RAVENS	S	7	6	1	0.0	0.0	0	0	0	0	0	0	0	0	0	0	0	0	0	0	0	0	0	0	L	10-20
12/17 at Chargers	S	7	6	1	0.0	0.0	0	0	0	0	0	0	0	1	0	0	0	0	0	0	0	0	0	0	L	9-20
12/23 at Raiders	S	9	9	0	0.0	0.0	0	0	0	0	0	0	0	0	0	1	0	0	0	0	0	0	0	0	W	20-9
12/31 JAGUARS	S	5	4	1	0.0	0.0	0	0	0	0	0	0	0	0	0	0	0	0	0	0	0	0	0	0	W	35-30
2006 TOTALS	13-12	83	66	17	4.5	22.5	0	0	5	0	0	0	0	2	2	2	0	0	0	0	0	0	0	0		9-7

^{+ -} Overtime

					TA	CKLE	S			IN	TERC	EPT	101	NS.	Ο.	FU	MB			ST	•		MI:	sc		
OPPONENT		TK	S	Α	SK	YDS	TFL	YDS	QBH	NO	YDS	LG	TD	PD	FF	FR	YDS	ΤK	S	Α	FF I	FR	S	Α		SCORE
09/09 at Texans	S	7	7	0	0.0	0.0	0	0	0	0	0	0	0	0	0	0	0	0	0	0	0	0	0	0	L	3-20
09/16 at Bears	S	7	5	2	2.0	18.0	0	0	2	0	0	0	0	2	0	0	0	1	1	0	0	0	0	0	L	10-20
09/23 VIKINGS	S	10	8	2	0.0	0.0	0	0	0	0	0	0	0	0	0	0	0	0	0	0	0	0	0	0	W	13-10
09/30 at Chargers	S	3	2	1	1.0	11.0	0	0	1	1	6	6	0	1	1	0	0	0	0	0	0	0	0	0	W	30-16
10/07 JAGUARS	S	5	5	0	0.0	0.0	0	0	1	0	0	0	0	0	0	0	0	0	0	0	0	0	0	0	L	7-17
10/14 BENGALS	S	2	2	0	0.0	0.0	0	0	0	0	0	0	0	0	0	0	0	0	0	0	0	0	0	0	W	27-20
10/21 at Raiders	S	10	10	0	0.0	0.0	0	0	0	0	0	0	0	0	0	0	0	0	0	0	0	0	0	0	W	12-10
11/04 PACKERS	S	9	7	2	0.0	0.0	0	0	0	0	0	0	0	0	0	0	0	0	0	0	0	0	0	0	L	22-33
11/11 BRONCOS	S	12	11	1	0.0	0.0	0	0	0	1	12	12	0	1	1	0	0	0	0	0	0	0	0	0	L	11-27
11/18 at Colts	S	5	4	1	0.0	0.0	0	0	1	0	0	0	0	0	0	0	0	0	0	0	0	0	0	0	L	10-13
11/25 RAIDERS	S	8	7	1	0.0	0.0	0	0	0	0	0	0	0	0	0	0	0	0	0	0	0	0	0	0	L	17-20
12/02 CHARGERS	S	7	6	1	1.0	5.0	1	2	1	0	0	0	0	0	1	0	0	0	0	0	0	0	0	0	L	10-24
12/09 at Broncos	S	2	2	0	0.0	0.0	0	0	0	0	0	0	0	0	0	0	0	0	0	0	0	0	0	0	L	7-41
12/16 TITANS	S	9	7	2	0.0	0.0	0	0	0	0	0	0	0	0	0	0	0	0	0	0	0	0	0	0	L	17-26
12/23 at Lions	S	7	5	2	0.0	0.0	0	0	0	0	0	0	0	0	0	0	0	0	0	0	0	0	0	0	L	20-25
12/30 at Jets	S	4	3	1	0.0	0.0	0	0	0	0	0	0	0	2	0	0	0	0	0	0	0	0	0	0	L	10-13+
2007 TOTALS	16-16	107	91	16	4.0	34.0	1	2	6	2	18	12	0	6	3	0	0	1	1	0	0	0	0	0		4-12

+ - Overtime

2008 GAME-BY-GAME REGULAR SEASON STATISTICS (CHIEFS)

					T	ACKL	ES			IN.	TERC	EPT	IOI	NS.	Ο.	FU	ІМВ			S1	Γ		MIS	SC		
OPPONENT		TK	S	Α	SK	YDS	TFL	YDS	QBH	NO	YDS	LG	TD	PD	FF	FR	YDS	ΤK	S	A	FF	FR	S	Α		SCORE
09/07 at Patriots	S	4	3	1	1.0	8.0	1	0	1	0	0	0	0	0	0	0	0	0	0	0	0	0	0	0	L	10-17
09/14 RAIDERS	S	6	4	2	0.0	0.0	0	0	0	0	0	0	0	0	0	0	0	1	1	0	0	0	0	0	L	8-23
09/21 at Falcons	S	2	1	1	0.0	0.0	0	0	0	0	0	0	0	0	0	0	0	0	0	0	0	0	0	0	L	14-38
09/28 BRONCOS	S	7	4	3	0.5	4.5	1	0	1	1	7	7	0	1	1	0	0	0	0	0	0	0	0	0	W	33-19
10/05 at Panthers	S	9	8	1	0.0	0.0	0	0	0	0	0	0	0	1	0	0	0	0	0	0	0	0	0	0	L	0-34
10/19 TITANS	S	7	5	2	0.0	0.0	1	0	0	0	0	0	0	0	0	0	0	0	0	0	0	0	0	0	L	10-34
10/26 at Jets	S	5	5	0	0.0	0.0	0	0	0	0	0	0	0	1	1	0	0	0	0	0	0	0	0	0	L	24-28
11/02 BUCCANEERS	S	5	4	1	0.0	0.0	0	0	0	0	0	0	0	0	1	0	0	0	0	0	0	0	0	0	L	27-30+
11/09 at Chargers										INA	CTIV	E													L	19-20
11/16 SAINTS										INA	ACTIV	E													L	20-30
11/23 BILLS	S	5	2	3	0.0	0.0	0	0	0	0	0	0	0	0	0	0	0	0	0	0	0	0	0	0	L	31-54
11/30 at Raiders	S	9	7	2	0.0	0.0	0	0	0	0	0	0	0	1	1	0	0	0	0	0	0	0	0	0	W	20-13
12/07 at Broncos	S	8	7	1	0.0	0.0	0	0	0	0	0	0	0	1	0	0	0	0	0	0	0	0	0	0	L	17-24
12/14 CHARGERS	S	5	3	2	0.0	0.0	0	0	0	0	0	0	0	0	0	0	0	0	0	0	0	0	0	0	L	21-22
12/21 DOLPHINS	S	7	5	2	0.0	0.0	1	0	0	0	0	0	0	0	0	0	0	0	0	0	0	0	0	0	L	31-38
12/28 at Bengals	S	11	7	4	0.0	0.0	2	0	0	0	0	0	0	1	0	0	0	0	0	0	0	0	0	0	L	6-16
2008 TOTALS	14-14	90	65	25	1.5	12.5	6	0	2	1	7	7	0	6	4	0	0	1	1	0	0	0	0	0		2-14

+ - Overtime

2009 GAME-BY-GAME REGULAR SEASON STATISTICS (CHIEFS)

					Т	ACKI	.ES			IN	TERC	EPT	ION	S	Ο.	. FU	MB		9	šΤ		М	ISC		
OPPONENT		TK	S	Α	SK	YDS	TFL	YDS	QBH	NO	YDS	LG	TD	PD	FF	FR	YDS	TK S	5 /	۱FI	FF	S		V.	SCORE
09/13 at Ravens	Р	4	3	1	0.0	0.0	0	0	0	1	70	70	0	1	0	0	0	0 (0 () () () () () L	24-38
09/20 RAIDERS	Р	1	1	0	1.0	7.0	1	0	1	0	0	0	0	0	0	0	0	0	0 () () () () (L	10-13
09/27 at Eagles										IN	IACTI\	/E												L	14-34
10/04 GIANTS	Р	0	0	0	0.0	0.0	0	0	0	0	0	0	0	0	0	0	0	0	0 () () () () (L	16-27
10/11 COWBOYS	Р	0	0	0	0.0	0.0	0	0	0	0	0	0	0	0	0	0	0	0	0 () () () () (L	20-26+
10/18 at Redskins	S	4	3	1	0.0	0.0	0	0	0	0	0	0	0	0	0	0	0	1	1 () () () () (W	14-6
10/25 CHARGERS	Р	1	1	0	0.0	0.0	1	0	0	0	0	0	0	0	0	0	0	0	0 () () () () (L	7-37
11/08 at Jaguars	Р	2	1	1	0.0	0.0	0	0	0	0	0	0	0	0	1	0	0	1	1 () () () () (L	21-24
11/15 at Raiders	Р	2	0	2	0.0	0.0	0	0	0	0	0	0	0	0	0	0	0	1 (0 :	1 () () () () W	16-10
11/22 STEELERS	Р	7	6	1	0.0	0.0	0	0	0	0	0	0	0	0	0	0	0	1	1 () () () () () W	27-24+
11/29 at Chargers	Р	1	1	0	0.0	0.0	0	0	0	0	0	0	0	0	0	0	0	0	0 () () () () (L	14-43
12/06 BRONCOS	Р	1	1	0	0.0	0.0	0	0	0	0	0	0	0	0	0	0	0	0	0 () () () () (L	13-44
12/13 BILLS	S	4	2	2	0.0	0.0	0	0	0	0	0	0	0	0	0	0	0	0	0 () () () () (L	10-16
12/20 BROWNS	Р	2	1	1	0.0	0.0	0	0	0	0	0	0	0	0	0	0	0	0	0 () () () () (L	34-41
12/27 at Bengals	Р	0	0	0	0.0	0.0	0	0	0	0	0	0	0	0	0	0	0	1	1 () () () () (L	10-17
01/03 at Broncos	S	4	4	0	0.0	0.0	0	0	0	2	105	60	2	4	0	0	0	0	0 () () () () () W	44-24
2009 TOTALS	15-3	33	24	9	1.0	7.0	2	0	1	3	175	70	2	5	1	0	0	5	4 :	L () () (()	4-12
+ - Overtime																									

					TA	CKLE	S			IN.	ΓERC	EPT	101	1S	Ο.	FU	МВ			ST	Г		MI	sc		
OPPONENT		TK	S	Α	SK	YDS	TFL	YDS	QBH	NO	YDS	LG	TD	PD	FF	FR	YDS	ΤK	S	Α	FF	FR	S	Α		SCORE
09/13 CHARGERS	S	13	10	3	0.0	0.0	1	0	0	0	0	0	0	0	1	0	0	0	0	0	0	0	0	0	W	21-14
09/19 at Browns	S	11	8	3	0.0	0.0	0	0	0	0	0	0	0	0	0	0	0	0	0	0	0	0	0	0	W	16-14
09/26 49ERS	S	9	3	6	0.0	0.0	0	0	0	0	0	0	0	1	0	0	0	0	0	0	0	0	0	0	W	31-10
10/10 at Colts	S	13	9	4	0.0	0.0	2	0	0	0	0	0	0	1	0	0	0	0	0	0	0	0	0	0	L	9-19
10/17 at Texans	S	7	5	2	0.0	0.0	0	0	0	0	0	0	0	0	0	0	0	0	0	0	0	0	0	0	L	31-35
10/24 JAGUARS	S	6	4	2	0.0	0.0	1	0	0	1	15	15	1	3	0	0	0	0	0	0	0	0	0	0	W	42-20
10/31 BILLS	S	11	8	3	0.0	0.0	0	0	0	0	0	0	0	2	1	0	0	0	0	0	0	0	0	0	W	13-10+
11/07 at Raiders	S	9	7	2	0.0	0.0	2	0	0	0	0	0	0	1	1	0	0	0	0	0	0	0	0	0	L	20-23+
11/14 at Broncos	S	14	12	2	0.0	0.0	1	0	0	0	0	0	0	2	0	0	0	0	0	0	0	0	0	0	L	29-49
11/21 CARDINALS	S	5	3	2	0.0	0.0	0	0	0	0	0	0	0	0	0	0	0	0	0	0	0	0	0	0	W	31-13
11/28 at Seahawks	S	6	5	1	1.0	11.0	0	0	1	0	0	0	0	1	1	0	0	0	0	0	0	0	0	0	W	42-24
12/05 BRONCOS	S	3	2	1	0.0	0.0	0	0	0	0	0	0	0	0	0	0	0	0	0	0	0	0	0	0	W	10-6
12/12 at Chargers	S	10	9	1	0.0	0.0	0	0	0	0	0	0	0	0	0	0	0	0	0	0	0	0	0	0	L	0-31
12/19 at Rams	S	17	12	5	0.0	0.0	0	0	0	0	0	0	0	4	0	0	0	0	0	0	0	0	0	0	W	27-13
12/26 TITANS	S	4	4	0	0.0	0.0	1	0	0	0	0	0	0	1	0	0	0	0	0	0	0	0	0	0	W	34-14
01/02 RAIDERS	S	9	6	3	0.0	0.0	0	0	0	0	0	0	0	0	0	1	0	0	0	0	0	0	0	0	L	10-31
2010 TOTALS	16-16	147	107	40	1.0	11.0	8	0	1	1	15	15t	1	16	4	1	0	0	0	0	0	0	0	0		10-6

+ - Overtime

2011 GAME-BY-GAME REGULAR SEASON STATISTICS (CHIEFS)

_					TA	CKLE	S			IN	ΓERC	EPT	ION	ıs	0.	FU	МВ			ST	-		MIS	, SC		
OPPONENT		TK	S	Α	SK	YDS	TFL	YDS	QBH	NO	YDS	LG	TD	PD	FF	FR	YDS	ΤK	S	A	FF	FR	S	Α		SCORE
09/11 BILLS	S	6	4	2	0.0	0.0	0	0	0	0	0	0	0	0	0	0	0	0	0	0	0	0	0	0	L	7-41
09/18 at Lions	S	7	4	3	0.0	0.0	0	0	0	0	0	0	0	3	0	0	0	0	0	0	0	0	0	0	L	3-48
09/25 at Chargers	S	9	7	2	0.0	0.0	0	0	0	0	0	0	0	1	0	0	0	0	0	0	0	0	0	0	L	17-20
10/02 VIKINGS	S	13	9	4	0.0	0.0	2	0	0	0	0	0	0	0	0	0	0	0	0	0	0	0	0	0	W	22-17
10/09 at Colts	S	10	6	4	0.0	0.0	0	0	0	0	0	0	0	0	0	0	0	0	0	0	0	0	0	0	W	28-24
10/23 at Raiders	S	16	12	4	0.0	0.0	0	0	0	0	0	0	0	0	0	0	0	0	0	0	0	0	0	0	W	28-0
10/31 CHARGERS	S	16	15	1	1.0	7.0	1	0	1	1	1	1	0	1	0	0	0	0	0	0	0	0	0	0	W	23-20+
11/06 DOLPHINS	S	6	5	1	0.0	0.0	1	0	0	0	0	0	0	0	0	0	0	0	0	0	0	0	0	0	L	3-31
11/13 BRONCOS	S	11	7	4	0.0	0.0	0	0	0	0	0	0	0	0	0	0	0	0	0	0	0	0	0	0	L	10-17
11/21 at Patriots	S	16	10	6	0.0	0.0	1	0	0	0	0	0	0	1	0	0	0	0	0	0	0	0	0	0	L	3-34
11/27 STEELERS	S	13	10	3	0.0	0.0	1	0	0	0	0	0	0	0	0	0	0	0	0	0	0	0	0	0	L	9-13
12/04 at Bears	S	13	11	2	1.0	3.0	2	0	2	0	0	0	0	0	0	0	0	0	0	0	0	0	0	0	W	10-3
12/11 at Jets	S	15	13	2	0.0	0.0	2	0	0	0	0	0	0	0	0	1	0	0	0	0	0	0	0	0	L	10-37
12/18 PACKERS	S	12	8	4	0.0	0.0	0	0	0	0	0	0	0	1	1	0	0	0	0	0	0	0	0	0	W	19-14
12/24 RAIDERS	S	9	5	4	0.0	0.0	0	0	0	1	17	17	0	2	0	0	0	0	0	0	0	0	0	0	L	13-16+
01/01 at Broncos	S	7	5	2	0.0	0.0	0	0	0	0	0	0	0	0	0	0	0	0	0	0	0	0	0	0	W	7-3
2011 TOTALS	16-16	179	131	48	2.0	10.0	10	0	3	2	18	17	0	9	1	1	0	0	0	0	0	0	0	0		7-9

+ - Overtime

2012 GAME-BY-GAME REGULAR SEASON STATISTICS (CHIEFS)

					TΑ	CKLE	S			IN.	TERC	EP1	LION	ıs	Ο.	FU	IМВ		9	ST		ı	MIS	SC		
OPPONENT		TK	S	A	SK	YDS	TFL	YDS	QBH	NO	YDS	LG	TD	PD	FF	FR	YDS	ΤK	S	A FI	FF	R	S	Α	SC	ORE
09/09 FALCONS	S	8	7	1	0.0	0.0	0	0	1	0	0	0	0	0	0	0	0	0	0	0	C	0	0	0	L 24	-40
09/16 at Bills	S	9	7	2	0.0	0.0	0	0	0	0	0	0	0	0	0	0	0	0	0	0 (0	0	0	0	L 17	-35
09/23 at Saints	S	9	5	4	1.0	10.0	1	0	2	0	0	0	0	0	0	0	0	0	0	0 (0	0	0	0	W 27-	24+
09/30 CHARGERS	S	6	6	0	0.0	0.0	1	0	0	0	0	0	0	0	0	0	0	0	0	0 (0	0	0	0	L 20	-37
10/07 RAVENS	S	6	6	0	0.0	0.0	0	0	0	0	0	0	0	0	0	0	0	0	0	0	0	0	0	0	L 6	-9
10/14 at Buccaneers	s S	12	10	2	0.0	0.0	0	0	0	0	0	0	0	0	0	0	0	0	0	0 (0	0	0	0	L 10	-38
10/28 RAIDERS	S	11	11	0	0.0	0.0	3	0	0	0	0	0	0	2	0	0	0	0	0	0 (0	0	0	0	L 16	-26
11/01 at Chargers	S	5	4	1	0.0	0.0	0	0	0	0	0	0	0	0	0	0	0	0	0	0	0	0	0	0	L 13	-31
11/12 at Steelers	S	13	12	1	0.0	0.0	2	0	0	0	0	0	0	0	1	0	0	0	0	0	0	0	0	0	L 13-	16+
11/18 BENGALS	S	10	10	0	0.0	0.0	1	0	0	0	0	0	0	0	1	0	0	0	0	0 (0	0	0	0	L 6-	28
11/25 BRONCOS	S	4	4	0	0.0	0.0	1	0	1	0	0	0	0	0	0	0	0	0	0	0 (0	0	0	0	L 9-	17
12/02 PANTHERS	S	5	5	0	0.0	0.0	0	0	0	0	0	0	0	0	0	0	0	0	0	0	0	0	0	0	W 27	-21
12/09 at Browns	S	7	5	2	0.0	0.0	2	0	0	0	0	0	0	0	1	0	0	0	0	0	0	0	0	0	L 7-	30
12/16 at Raiders	S	8	6	2	0.0	0.0	1	0	0	0	0	0	0	1	0	0	0	0	0	0 (0	0	0	0	L 0-	15
12/23 COLTS	S	7	7	0	1.0	0.0	0	0	1	0	0	0	0	0	0	0	0	0	0	0 (0	0	0	0	L 13	-20
12/30 at Broncos	S	5	5	0	0.0	0.0	0	0	0	0	0	0	0	1	0	0	0	0	0	0	0	0	0	0	L 3-	38
2012 TOTALS	16-16	125	110	15	2.0	10.0	12	0	5	0	0	0	0	4	3	0	0	0	0	0 ()	0	0	0	2-	14

+ - Overtime

					TA	CKLE	S			IN.	TERC	EPT	101	1S	0	. FU	IMB			ST	Γ		MI:	sc		
OPPONENT		TK	S	Α	SK	YDS	TFL	YDS	QBH	NO	YDS	LG	TD	PD	FF	FR	YDS	ΤK	S	Α	FF	FR	S	A		SCORE
09/08 at Jaguars	S	7	7	0	0.0	0.0	0	0	1	0	0	0	0	0	0	0	0	0	0	0	0	0	0	0	W	28-2
09/15 COWBOYS	S	6	5	1	0.0	0.0	0	0	0	0	0	0	0	0	0	0	0	0	0	0	0	0	0	0	W	17-16
09/19 at Eagles	S	8	7	1	0.5	5.0	0	0	2	0	0	0	0	1	0	0	0	0	0	0	0	0	0	0	W	26-16
09/29 GIANTS	S	9	8	1	0.0	0.0	1	1	1	0	0	0	0	1	0	0	0	0	0	0	0	0	0	0	W	31-7
10/06 at Titans	S	5	4	1	0.0	0.0	1	2	0	0	0	0	0	0	0	0	0	0	0	0	0	0	0	0	W	26-17
10/13 RAIDERS	S	9	8	1	2.0	8.0	2	8	2	0	0	0	0	0	0	0	0	0	0	0	0	0	0	0	W	24-7
10/20 TEXANS	S	5	5	0	1.0	5.0	1	5	1	0	0	0	0	0	0	1	0	0	0	0	0	0	0	0	W	17-16
10/27 BROWNS	S	12	12	0	0.0	0.0	2	4	1	0	0	0	0	1	0	0	0	0	0	0	0	0	0	0	W	23-17
11/03 at Bills	S	7	4	3	0.0	0.0	1	1	0	0	0	0	0	0	0	0	0	0	0	0	0	0	0	0	W	23-13
11/17 at Broncos	S	5	5	0	0.0	0.0	0	0	0	0	0	0	0	0	0	1	11	0	0	0	0	0	0	0	L	17-27
11/24 CHARGERS	S	10	9	1	0.0	0.0	1	1	0	0	0	0	0	0	0	0	0	0	0	0	0	0	0	0	L	38-41
12/01 BRONCOS	S	9	9	0	0.0	0.0	1	3	0	0	0	0	0	0	0	0	0	0	0	0	0	0	0	0	L	28-35
12/08 at Redskins	S	4	3	1	0.0	0.0	0	0	0	1	41	41	0	2	0	0	0	0	0	0	0	0	0	0	W	45-10
12/15 at Raiders	S	6	4	2	0.0	0.0	0	0	0	1	3	3	0	1	0	0	0	0	0	0	0	0	0	0	W	56-31
12/22 COLTS	S	5	5	0	1.0	9.0	2	10	2	0	0	0	0	0	0	0	0	0	0	0	0	0	0	0	L	7-23
12/29 at Chargers										INA	CTIVE														L	24-27+
2013 TOTALS	15-15	107	95	12	4.5	27.0	12	35	10	2	44	41	0	6	0	2	11	0	0	0	0	0	0	0		11-5

2014 GAME-BY-GAME REGULAR SEASON STATISTICS (CHIEFS)

							TACK	LES			IN.	TERC	EPT	ION	IS	Ο.	FUI	МВ			ST	Γ		MIS	SC		
	OPPONENT		ΤK	S	A	SK	YDS	TFL	YDS	QBH	NO	YDS	LG	TD	PD	FF F	R	YDS	ΤK	S	Α	FF	FR	S	Α		SCORE
09/07	TITANS	S	4	4	0	0.0	0.0	0	0	0	0	0	0	0	0	0	0	0	0	0	0	0	0	0	0	L	10-26
09/14	at Broncos									R	ESEF	RVE/IN	IJUR	ED												L	17-24
09/21	at Dolphins									R	ESEF	RVE/IN	IJUR	ED											,	W	34-15
09/29	PATRIOTS									R	ESEF	RVE/IN	IJUR	ED											,	W	41-14
10/05	at 49ers									R	ESEF	RVE/IN	IJUR	ED												L	17-22
10/19	at Chargers									R	ESEF	RVE/IN	IJUR	ED											1	W	23-20
10/26	RAMS									R	ESEF	RVE/IN	IJUR	ED											1	W	34-7
11/02	JETS									R	ESEF	RVE/IN	IJUR	ED											,	W	24-10
11/09	at Bills									R	ESEF	RVE/IN	IJUR	ED											,	W	17-13
11/16	SEAHAWKS									R	ESEF	RVE/IN	IJUR	ED											,	W	24-20
11/20	at Raiders									R	ESEF	RVE/IN	IJUR	ED												L	20-24
11/30	BRONCOS									R	ESEF	RVE/IN	IJUR	ED												L	16-29
12/07	at Cardinals									R	ESEF	RVE/IN	IJUR	ED												L	14-17
12/14	RAIDERS									R	ESEF	RVE/IN	IJUR	ED											,	W	31-13
12/21	at Steelers									R	ESEF	RVE/IN	IJUR	ED												L	12-20
12/28	CHARGERS									R	ESEF	RVE/IN	IJUR	ED											,	W	19-7
2014	TOTALS	1-1	4	4	0	0.0	0.0	0	0	0	0	0	0	0	0	0	0	0	0	0	0	0	0	0	0		9-7

2015 GAME-BY-GAME REGULAR SEASON STATISTICS (CHIEFS)

					TA	CKLE	S			IN	TERC	EPT	IOI	ıs	0	. FU	JМВ			S1	Γ		MIS	SC		
OPPONENT		TK	S	Α	SK	YDS	TFL	YDS	QBH	NO	YDS	LG	TD	PD	FF	FR	YDS	ΤK	S	A	FF	FR	S	A		SCORE
09/13 at Texans	S	8	6	2	1.0	9.0	2	9	1	0	0	0	0	1	0	0	0	0	0	0	0	0	0	0	W	27-20
09/17 BRONCOS	S	2	2	0	0.0	0.0	0	0	0	0	0	0	0	0	0	0	0	0	0	0	0	0	0	0	L	24-31
09/28 at Packers	S	8	8	0	0.0	0.0	0	0	0	0	0	0	0	1	0	0	0	0	0	0	0	0	0	0	L	28-38
10/04 at Bengals	S	2	1	1	0.0	0.0	0	0	0	0	0	0	0	0	0	0	0	0	0	0	0	0	0	0	L	21-36
10/11 BEARS	S	5	5	0	0.0	0.0	0	0	1	0	0	0	0	0	0	0	0	0	0	0	0	0	0	0	L	17-18
10/18 at Vikings	S	9	6	3	0.0	0.0	0	0	0	0	0	0	0	0	0	0	0	0	0	0	0	0	0	0	L	10-16
10/25 STEELERS	S	4	2	2	0.0	0.0	0	0	0	1	18	18	0	2	0	0	0	0	0	0	0	0	0	0	W	23-13
11/01 LIONS	S	5	5	0	1.0	7.0	1	7	1	0	0	0	0	0	0	0	0	0	0	0	0	0	0	0	W	45-10
11/15 at Broncos	S	7	6	1	1.0	7.0	2	9	1	0	0	0	0	0	0	0	0	0	0	0	0	0	0	0	W	29-13
11/22 at Chargers	S	9	8	1	0.0	0.0	0	0	0	0	0	0	0	1	0	0	0	0	0	0	0	0	0	0	W	33-3
11/29 BILLS	S	9	7	2	0.0	0.0	1	4	0	0	0	0	0	1	0	0	0	0	0	0	0	0	0	0	W	30-22
12/06 at Raiders	S	14	13	1	1.0	0.0	2	4	0	0	0	0	0	0	1	0	0	0	0	0	0	0	0	0	W	34-20
12/13 CHARGERS	S	6	5	1	0.0	0.0	0	0	0	1	5	5	0	1	0	0	0	0	0	0	0	0	0	0	W	10-3
12/20 at Ravens	S	12	7	5	0.0	0.0	0	0	1	0	0	0	0	0	1	0	0	0	0	0	0	0	0	0	W	34-14
12/27 BROWNS	S	6	6	0	0.0	0.0	0	0	0	0	0	0	0	0	0	0	0	0	0	0	0	0	0	0	W	17-13
01/03 RAIDERS	S	10	8	2	0.0	0.0	0	0	0	0	0	0	0	1	0	0	0	0	0	0	0	0	0	0	W	23-17
2015 TOTALS	16-16	116	95	21	4.0	23.0	8	33	5	2	23	18	0	8	2	0	0	0	0	0	0	0	0	0		11-5

					T	ACKL	ES			IN	TERC	EPT	ION	IS	0	. FU	МВ			Sī	Γ		MIS	sc		
OPPONENT		TK	S	A	SK	YDS	TFL	YDS	QBH	NO	YDS	LG	TD	PD	FF	FR	YDS	ΤK	S	Α	FF	FR	S	A		SCORE
09/11 CHARGERS	S	5	5	0	0.0	0.0	0	0	0	0	0	0	0	0	0	0	0	0	0	0	0	0	0	0	W	33-27+
09/18 at Texans	S	11	8	3	1.0	8.0	1	8	1	0	0	0	0	0	0	0	0	0	0	0	0	0	0	0	L	12-19
09/25 JETS	S	10	8	2	0.0	0.0	1	5	0	1	55	55	1	2	0	0	0	0	0	0	0	0	0	0	W	24-3
10/02 at Steelers	S	5	4	1	0.0	0.0	0	0	0	0	0	0	0	0	0	0	0	0	0	0	0	0	0	0	L	14-43
10/16 at Raiders	S	9	7	2	0.0	0.0	2	1	0	0	0	0	0	0	0	0	0	0	0	0	0	0	0	0	W	26-10
10/23 SAINTS	S	4	3	1	0.0	0.0	0	0	1	0	0	0	0	0	0	0	0	0	0	0	0	0	0	0	W	27-21
10/30 at Colts	S	10	8	2	0.0	0.0	0	0	0	0	0	0	0	0	0	0	0	0	0	0	0	0	0	0	W	30-14
11/06 JAGUARS	S	7	6	1	0.0	0.0	1	3	0	0	0	0	0	0	0	0	0	0	0	0	0	0	0	0	W	19-14
11/13 at Panthers	S	5	1	4	0.0	0.0	0	0	0	0	0	0	0	0	0	0	0	0	0	0	0	0	0	0	W	20-17
11/20 BUCCANEERS	S	7	6	1	0.0	0.0	1	1	0	0	0	0	0	0	0	0	0	0	0	0	0	0	0	0	L	17-19
11/27 at Broncos	S	7	4	3	0.0	0.0	1	1	0	0	0	0	0	1	0	0	0	0	0	0	0	0	0	0	W	30-27+
12/04 at Falcons	S	9	9	0	0.0	0.0	1	0	0	0	0	0	0	0	0	0	0	0	0	0	0	0	0	0	W	29-28
12/08 RAIDERS	S	1	1	0	0.0	0.0	0	0	0	0	0	0	0	0	0	0	0	0	0	0	0	0	0	0	W	21-13
12/18 TITANS									RE	SER	VE/IN	JURE	D												L	17-19
12/25 BRONCOS									RE	SER	VE/IN	JURE	D												W	33-10
01/01 at Chargers									RE	SER	VE/IN	JURE	D												W	37-27
2016 TOTALS	13-13	90	70	20	1.0	8.0	8	19	2	1	55	55t	1	3	0	0	0	0	0	0	0	0	0	0		12-4

+ - Overtime

2006 GAME-BY-GAME PLAYOFF STATISTICS (CHIEFS)

		TACKLES NENT TK S A SK YDS TFL YDS QB									IN	TERC	EPT	ION	IS	0	. FU	МВ			ST	•		MI	sc	
	OPPONE	NT	ΤK	S	Α	SK	YDS	TFL	YDS	QBH	NO	YDS	LG	TD	PD	FF	FR	YDS	ΤK	S	A	FF	FR	S	Α	SCORE
01/06	at Colts	S	12	10	2	0.0	0.0	0	0	0	0	0	0	0	0	0	0	0	0	0	0	0	0	0	0	L 8-23
2006	TOTALS	1-1	12	10	2	0.0	0.0	0	0	0	0	0	0	0	0	0	0	0	0	0	0	0	0	0	0	0-1

2010 GAME-BY-GAME PLAYOFF STATISTICS (CHIEFS)

							TACK	LES			IN	TERC	EPT	TION	IS	0	. FU	МВ			Sī	Γ		МΙ	sc		
	OPPONE	NT	TK	S	Α	SK	YDS	TFL	YDS	QBH	NO	YDS	LG	TD	PD	FF	FR	YDS	TK	S	Α	FF	FR	S	Α	S	CORE
01/09	RAVENS	S	7	3	4	0.0	0.0	0	0	0	0	0	0	0	0	0	0	0	0	0	0	0	0	0	0	L	7-30
2010	TOTALS	1-1	7	3	4	0.0	0.0	0	0	0	0	0	0	0	0	0	0	0	0	0	0	0	0	0	0		0-1

2013 GAME-BY-GAME PLAYOFF STATISTICS (CHIEFS)

							TACK	LES			IN	ITERC	EPT	TION	IS	О	. FU	MB			Sī	Γ		MI	SC	
C	PPONE	NT	ΤK	S	A	SK	YDS	TFL	YDS	QBH	NO	YDS	LG	TD	PD	FF	FR	YDS	ΤK	S	Α	FF	FR	S	Α	SCORE
01/04	at Colts	S	3	2	1	0.0	0.0	0	0	0	0	0	0	0	0	0	0	0	0	0	0	0	0	0	0	L 44-45
2013 T	OTALS	1-1	3	2	1	0.0	0.0	0	0	0	0	0	0	0	0	0	0	0	0	0	0	0	0	0	0	0-1

2015 GAME-BY-GAME PLAYOFF STATISTICS (CHIEFS)

	TAC ONENT TK S A SK YD										TERC			_	_		MB			S	Γ		MI			
OPPONEN ⁻	Γ	T	S	A	SK	YDS	TFL	YDS	QBH	NO	YDS	LG	TD	PD	FF	FR	YDS	ΤK	S	A	FF	FR	S	A		SCORE
01/09 at Texans	S	(6 3	3	0.0	0.0	0	0	0	0	0	0	0	0	0	0	0	0	0	0	0	0	0	0	W	30-0
01/16 at Patriots	S	4	4 2	2	0.0	0.0	0	0	0	0	0	0	0	0	0	0	0	0	0	0	0	0	0	0	L	20-27
2015 TOTALS	2-2	10	5	5	0.0	0.0	0	0	0	0	0	0	0	0	0	0	0	0	0	0	0	0	0	0		1-1

2016 GAME-BY-GAME PLAYOFF STATISTICS (CHIEFS)

						TACE	LES			IN	ITERC	EPT	ION	S	0	. FU	МВ			ST			MI	sc		
	OPPONENT	TK	S	A	SK	YDS	TFL	YDS	QBH	NO	YDS	LG	TD	PD	FF	FR	YDS	ΤK	S	A F	F	FR	S	Α	9	SCORE
01/15	STEELERS								F	RESE	RVE/IN	IJUR	ED												L	16-18
2016	TOTALS	0	0	0	0.0	0.0	0	0	0	0	0	0	0	0	0	0	0	0	0	0	0	0	0	0		0-1



Defensive lineman



6-6 • 310 • Born: 07/03/94

Houston, Miss. • NFL Exp: Second Season (2nd with Chiefs)

GP/GS (Playoffs) 16/11 (1/1) D2-16 • Mississippi State

• Second-year defensive lineman enters his second NFL season with the Chiefs in 2017.

• Was voted to the 2016 All-Rookie team by the Pro Football Writer's of America (PFWA) following his rookie season comprised of 28 tackles, two sacks, four passes

defensed and four tackles for loss for the Chiefs defense.

Transactions: Originally entered the NFL as the Chiefs second round (37th overall) pick of the 2016 NFL Draft.

COLLEGE

Appeared in 39 games (16 starts) ... Totaled 102 tackles, including 18.0 tackles for loss and 8.5 sacks ... Tallied nine passes defensed ... Named Second Team All-American by Pro Football Focus in 2015.

PERSONAL

- Attended Houston High School in Houston, Miss.
- Rated by ESPN.com as the number six defensive end in the country his senior year.
- As a senior, led the team in tackles with 160.
- Recorded 14.0 sacks, 10 pass deflections, two fumble recoveries and a 74-yard interception return for a touchdown.
- Five-year letterman for his high school varsity basketball team.
- Majored in communication at Mississippi State.

			Cŀ	I RI	. کا	JO	NE	، - ک	NF	L RE	EGU	ILA	R S	EΑ	120)N	2	TΑ	ZIT	TIC						
	TACKLES INTERCEPTIONS O. FUMB ST MISTER OF GROUND OF THE ST OF ST																									
	TEAM	GP	GS	TK	S	Α	TFL	YDS	SK	YDS	QBH	NO	YDS	LG	TD	PD	FF	FR	YDS	TK	S	Α	FF	FR	S	A
2016	Chiefs	16	11	28	17	11	5	26	2.0	19.0	10	0	0	0	0	4	0	0	0	0	0	0	0	0	0	0
NFL TOTA	\LS	16	11	28	17	11	5	26	2.0	19.0	10	0	0	0	0	4	0	0	0	0	0	0	0	0	0	0

					C	H	RIS	JO	NE.	5 - 1	V <i>FL</i>	PL	AY	OF.	F S	TA	\TI	57	705							
	TACKLES INTERCEPTIONS O. FUMB ST MISC TEAM GP GS TK S A TFL YDS SK YDS QBH NO YDS LG TD PD FF FR YDS TK S A FF FR S A																									
	TEAM	GP	GS	ΤK	S	A	TFL	YDS	SK	YDS	QBH	NO	YDS	LG	TD	PD	FF	FR	YDS	TK	S	A	FF	FR	S	Α
2016	Chiefs	1	1	2	1	1	0	0	0.0	0.0	0	0	0	0	0	2	0	0	0	0	0	0	0	0	0	0
NFL TOT/	ALS	1	1	2	1	1	0	0	0.0	0.0	0	0	0	0	0	2	0	0	0	0	0	0	0	0	0	0

SINGLE-GAME HIGHS

Defensive Tackles 5 vs. Oakland Raiders, Dec 08, 2016

4 at San Diego Chargers, Jan 01, 2017 3 at Carolina Panthers, Nov 13, 2016

2 vs. New Orleans Saints, Oct 23, 2016

...3 more at 2.

Sacks 1 at Carolina Panthers, Nov 13, 2016

1 at Indianapolis Colts, Oct 30, 2016

Pass Defenses 2 vs. Denver Broncos, Dec 25, 2016

1 at Denver Broncos, Nov 27, 2016

1 vs. Tampa Bay Buccaneers, Nov 20, 2016

1 at Denver Broncos, Nov 27, 2016 1 at Carolina Panthers, Nov 13, 2016

...2 more at 1.

SINGLE-GAME HIGHS - POST SEASON

					T	ACKL	ES			IN	ΓERC	EPT	1OI	IS	0	. FU	MB			ST	Γ		MI	sc		
OPPONENT		ΤK	S	Α	SK	YDS	TFL	YDS	QBH	NO	YDS	LG	TD	PD	FF	FR	YDS	ΤK	S	Α	FF	FR	S	A		SCORE
09/11 CHARGERS	Р	0	0	0	0.0	0.0	0	0	0	0	0	0	0	0	0	0	0	0	0	0	0	0	0	0	W	33-27+
09/18 at Texans	Р	2	0	2	0.0	0.0	0	0	0	0	0	0	0	0	0	0	0	0	0	0	0	0	0	0	L	12-19
09/25 JETS	Р	1	0	1	0.0	0.0	0	0	0	0	0	0	0	0	0	0	0	0	0	0	0	0	0	0	W	24-3
10/02 at Steelers	Р	2	0	2	0.0	0.0	0	0	0	0	0	0	0	0	0	0	0	0	0	0	0	0	0	0	L	14-43
10/16 at Raiders	Р	2	1	1	0.0	0.0	1	3	0	0	0	0	0	0	0	0	0	0	0	0	0	0	0	0	W	26-10
10/23 SAINTS	S	2	0	2	0.0	0.0	0	0	0	0	0	0	0	0	0	0	0	0	0	0	0	0	0	0	W	27-21
10/30 at Colts	S	1	1	0	1.0	7.0	1	7	2	0	0	0	0	0	0	0	0	0	0	0	0	0	0	0	W	30-14
11/06 JAGUARS	S	2	1	1	0.0	0.0	0	0	0	0	0	0	0	0	0	0	0	0	0	0	0	0	0	0	W	19-14
11/13 at Panthers	S	3	3	0	1.0	12.0	1	12	1	0	0	0	0	0	0	0	0	0	0	0	0	0	0	0	W	20-17
11/20 BUCCANEERS	S	1	1	0	0.0	0.0	0	0	2	0	0	0	0	1	0	0	0	0	0	0	0	0	0	0	L	17-19
11/27 at Broncos	S	1	1	0	0.0	0.0	1	1	0	0	0	0	0	1	0	0	0	0	0	0	0	0	0	0	W	30-27+
12/04 at Falcons	S	0	0	0	0.0	0.0	0	0	2	0	0	0	0	0	0	0	0	0	0	0	0	0	0	0	W	29-28
12/08 RAIDERS	S	5	3	2	0.0	0.0	0	0	1	0	0	0	0	0	0	0	0	0	0	0	0	0	0	0	W	21-13
12/18 TITANS	S	1	1	0	0.0	0.0	0	0	1	0	0	0	0	0	0	0	0	0	0	0	0	0	0	0	L	17-19
12/25 BRONCOS	S	1	1	0	0.0	0.0	0	0	1	0	0	0	0	2	0	0	0	0	0	0	0	0	0	0	W	33-10
01/01 at Chargers	S	4	4	0	0.0	0.0	1	3	0	0	0	0	0	0	0	0	0	0	0	0	0	0	0	0	W	37-27
2016 TOTALS	16-11	28	17	11	2.0	19.0	5	26	10	0	0	0	0	4	0	0	0	0	0	0	0	0	0	0		12-4

+ - Overtime

2016 GAME-BY-GAME PLAYOFF STATISTICS (CHIEFS)

					•	TACK	LES			IN	TERC	EP1	TION	IS	0	. FU	MB			S	Г		MI:	SC	
OPPONEN ⁻	Г	TK	S	Α	SK	YDS	TFL	YDS	QBH	NO	YDS	LG	TD	PD	FF	FR	YDS	ΤK	S	A	FF	FR	S	Α	SCORE
01/15 STEELERS	S	2	1	1	0.0	0.0	0	0	0	0	0	0	0	2	0	0	0	0	0	0	0	0	0	0	L 16-18
2016 TOTALS	1-1	2	1	1	0.0	0.0	0	0	0	0	0	0	0	2	0	0	0	0	0	0	0	0	0	0	0-1



TRAVIS KELCE TIGHT END



6-5 • 260 • Born: 10/05/89

Cleveland Heights, Ohio • NFL Exp: Fifth Season (5th with Chiefs)

GP/GS (Playoffs) 49/42 (3/3)

D3a-13 • Cincinnati

- Fifth-year tight end enters his fifth season with the Chiefs in 2017.
- Earned the 2017 Pro Bowl MVP after being named to the league's annual event for the second time following the 2016 regular season when he led the Chiefs with 1,125 receiving yards. He was first named to the Pro Bowl following the 2015 regular season after he posted 72 receptions for 825 yards, including five touchdowns.
- For the first time in his career, Kelce was named a firstteam AP All-Pro TE after a phenomenal 2016-17 regular season campaign.
- Was voted All-Pro tight end by Sporting News following the 2016 regular season.
- Led the team in receptions and receiving yards in 2014 with 67 catches for 862 yards.
- Spent the majority of the 2013 season on the club's injured reserve list.
- Recorded 8 receptions for 128 yards in his first postseason action against the Texans in the AFC Wild Card matchup, making him the eighth player in Chiefs history to record 100 or more receiving yards in a playoff contest.
- Was voted by teammates as an offensive team captain prior to the club's 2017 playoff game versus Pittsburgh.

- Was named to the Pro Football Writers of America (PFWA) All-NFL Team following the 2016 season, joining Tyreek Hill, Marcus Peters and Eric Berry. Also gathered All-AFC accolades from the PFWA as a Tight End.
- Became the 11th player in franchise history to record at least three seasons of 50 or more pass receptions in their career. He posted 67 receptions in 2014, 72 receptions in 2015 and has now has 65 receptions in 2016. Is just the second tight end in franchise history to record at least three such seasons in his career, joining Tony Gonzalez who registered 11 seasons of 50 or more receptions as a member of the Chiefs.
- Finished with a career-high 140 receiving yards on eight receptions versus the Atlanta Falcons on Dec. 4, 2016.
- Originally entered the league as the first of two Kansas City third-round draft selections (63rd overall) in the 2013 NFL Draft.

Transactions:

Signed with Kansas City (6/6/13) ... Originally entered the NFL as the first of two Kansas City third-round draft picks (63rd overall) in the 2013 NFL Draft.

COLLEGE

Played in 35 games (12 starts) at Cincinnati ... Spent the bulk of his 11-game freshman campaign being utilized as a quarterback ... Caught 59 passes for 875 yards (14.83 avg.) and 10 touchdowns, adding 47 yards and two scores on eight carries (5.88 avg.), in addition to recording two tackles (one solo) with a 13-yard kickoff return while completing his only pass attempt for a 39-yard touchdown ... In 21 games as a tight end, he snared 59-of-71 passes targeted to him, as his success rate (83.10 pct.) was the best for any active player in the collegiate ranks.

- Majored in exploratory studies.
- Three-year letterwinner at quarterback at Cleveland Heights High School.
- Recognized with All-Lake Erie League honors after totaling 2,539 yards of total offense as a senior and collected 1,016 yards rushing, including 10 touchdowns and 1,523 passing yards on 103-of-198 attempts, with 21 scores and eight interceptions in 2007.

	TRA	NVS.	KELCE	- NFL	. REGU	JLAR	SEA	NOZI	STATIS	TICS		
				RUS	SHING				RECE	IVING		
TEAM	GP	GS	NO.	YDS.	AVG.	LG	TD	NO.	YDS	AVG	LG	TD
2013 Chiefs	1	0	0	0	0.0	0	0	0	0	0.0	0	0
2014 Chiefs	16	11	0	0	0.0	0	0	67	862	12.9	34	5
2015 Chiefs	16	16	0	0	0.0	0	0	72	875	12.2	42t	5
2016 Chiefs	16	15	1	-5	-5.0	-5	0	85	1,125	13.2	80t	4
NFL TOTALS	49	42	1	-5	-5.0	0	0	224	2,862	12.8	80t	14

		TRA	IVIS K	ELCE -	NFL F	PLAY	OFF 1	TATI.	STICS						
	RUSHING RECEIVING														
TEAM	GP	GS	NO.	YDS.	AVG.	LG	TD	NO.	YDS	AVG	LG	TD			
2013 Chiefs	0	0	0	0	0.0	0	0	0	0	0.0	0	0			
2015 Chiefs	2	2	0	0	0.0	0	0	14	151	10.8	48	0			
2016 Chiefs	1	1	0	0	0.0	0	0	5	77	15.4	24	0			
NFL TOTALS	3	3	0	0	0.0	0	0	19	228	12.0	48	0			

SINGLE-GAME HIGHS

Rush Attempts
1 vs. Tampa Bay Buccaneers, Nov 20, 2016
Receptions
11 vs. Denver Broncos, Dec 25, 2016
8 at Atlanta Falcons, Dec 04, 2016
8 at Denver Broncos, Nov 27, 2016
8 vs. New England Patriots, Sep 29, 2014

7 vs. Tampa Bay Buccaneers, Nov 20, 2016

...3 more at 7.

Receiving Yards 160 vs. Denver Broncos, Dec 25, 2016

140 at Atlanta Falcons, Dec 04, 2016

106 at Houston Texans, Sep 13, 2015

110 at Arizona Cardinals, Dec 07, 2014 108 vs. Tampa Bay Buccaneers, Nov 20, 2016 Most TDs

Longest Receptions 80t vs. Denver Broncos, Dec 25, 2016

44 vs. Tampa Bay Buccaneers, Nov 20, 2016 42 vs. New York Jets, Sep 25, 2016

42t at Houston Texans, Sep 13, 2015 38 vs. Buffalo Bills, Nov 29, 2015

...1 more at 38.

Receiving TDs

2 at Houston Texans, Sep 13, 2015 1 vs. Denver Broncos, Dec 25, 2016 1 at Indianapolis Colts, Oct 30, 2016 1 at Pittsburgh Steelers, Oct 02, 2016

...9 more at 1.

All-purpose yards 160 vs. Denver Broncos, Dec 25, 2016

140 at Atlanta Falcons, Dec 04, 2016 110 at Arizona Cardinals, Dec 07, 2014 106 at Houston Texans, Sep 13, 2015

103 vs. Tampa Bay Buccaneers, Nov 20, 2016

2 at Houston Texans, Sep 13, 2015 1 vs. Denver Broncos, Dec 25, 2016 1 at Indianapolis Colts, Oct 30, 2016 1 at Pittsburgh Steelers, Oct 02, 2016

...10 more at 1.

SINGLE-GAME HIGHS - POST SEASON

Receptions 8 at Houston Texans, Jan 09, 2016

6 at New England Patriots, Jan 16, 2016

5 vs. Pittsburgh Steelers, Jan 15, 2017

Receiving Yards 128 at Houston Texans, Jan 09, 2016

77 vs. Pittsburgh Steelers, Jan 15, 2017

23 at New England Patriots, Jan 16, 2016 All-purpose yards

Longest Receptions 48 at Houston Texans, Jan 09, 2016

25 at Houston Texans, Jan 09, 2016 24 vs. Pittsburgh Steelers, Jan 15, 2017 21 vs. Pittsburgh Steelers, Jan 15, 2017 18 at Houston Texans, Jan 09, 2016

128 at Houston Texans, Jan 09, 2016 77 vs. Pittsburgh Steelers, Jan 15, 2017 23 at New England Patriots, Jan 16, 2016

100-YARD RECEIVING GAMES (9)

DATE TEAM	NO.	YDS.	AVG.	LG	TD
12/07/14 at Cardinals	7	110	15.7	29	0
09/13/15 at Texans	6	106	17.7	42t	2
01/09/16 at Texans	8	128	16.0	48	0
10/30/16 at Colts	7	101	14.4	21	1
11/20/16 BUCCANEERS	7	108	15.4	44	0
11/27/16 at Broncos	8	101	12.6	21	0
12/04/16 at Falcons	8	140	17.5	35	0
12/08/16 RAIDERS	5	101	20.2	34	0
12/25/16 BRONCOS	11	160	14.5	80t	1

				RECEIVI	NG		F	RUSHIN	G			
	OPPONENT	P/S	NO	YDS	LG	TD	ATT	YDS	LG	TD	W/L	SCORE
09/08	at Jaguars					INAC	ΓΙVΕ				W	28-2
09/15	COWBOYS	Р	0	0	0	0	0	0	0	0	W	17-16
09/19	at Eagles					INAC	ΓΙVΕ				W	26-16
09/29	GIANTS					INAC	ΓΙVΕ				W	31-7
10/06	at Titans					INAC	ΓIVE				W	26-17
10/13	RAIDERS				RE	SERVE/	INJURED				W	24-7
10/20	TEXANS				RE	SERVE/	INJURED				W	17-16
10/27	BROWNS				RE	SERVE/	INJURED				W	23-17
11/03	at Bills				RE	SERVE/	INJURED				W	23-13
11/17	at Broncos				RE	SERVE/	INJURED				L	17-27
11/24	CHARGERS				RE	SERVE/	INJURED				L	38-41
12/01	BRONCOS				RE	SERVE/	INJURED				L	28-35
12/08	at Redskins				RE	SERVE/	INJURED				W	45-10
12/15	at Raiders					W	56-31					
12/22	COLTS				RE	SERVE/	INJURED				L	7-23
12/29	at Chargers				RE	SERVE/	INJURED				L	24-27+
2013 TO	OTALS	1-0	0	0	0	0	0	0	0	0	11-5	

2014 GAME-BY-GAME REGULAR SEASON STATISTICS (CHIEFS)

			1	RECEIVI	NG		ı	RUSHIN	G			
	OPPONENT	P/S	NO	YDS	LG	TD	ATT	YDS	LG	TD	W/L	SCORE
09/07	TITANS	Р	3	49	27	0	0	0	0	0	L	10-26
09/14	at Broncos	Р	4	81	24	0	0	0	0	0	L	17-24
09/21	at Dolphins	S	3	36	20t	1	0	0	0	0	W	34-15
09/29	PATRIOTS	S	8	93	33	1	0	0	0	0	W	41-14
10/05	at 49ers	S	2	15	13	1	0	0	0	0	L	17-22
10/19	at Chargers	Р	4	33	16	0	0	0	0	0	W	23-20
10/26	RAMS	S	4	45	17	0	0	0	0	0	W	34-7
11/02	JETS	S	4	67	34	1	0	0	0	0	W	24-10
11/09	at Bills	Р	2	19	13	0	0	0	0	0	W	17-13
11/16	SEAHAWKS	S	3	37	23	0	0	0	0	0	W	24-20
11/20	at Raiders	S	4	67	27	0	0	0	0	0	L	20-24
11/30	BRONCOS	Р	3	36	19	0	0	0	0	0	L	16-29
12/07	at Cardinals	S	7	110	29	0	0	0	0	0	L	14-17
12/14	RAIDERS	S	5	59	20t	1	0	0	0	0	W	31-13
12/21	at Steelers	S	4	31	13	0	0	0	0	0	L	12-20
12/28	CHARGERS	S	7	84	24	0	0	0	0	0	W	19-7
2014 TC	OTALS	16-11	67	862	34	5	0	0	0	0	9-7	

2015 GAME-BY-GAME REGULAR SEASON STATISTICS (CHIEFS)

				RECEIV	ING			RUSHIN	G			
	OPPONENT	P/S	NO	YDS	LG	TD	ATT	YDS	LG	TD	W/L	SCORE
09/13	at Texans	S	6	106	42t	2	0	0	0	0	W	27-20
09/17	BRONCOS	S	4	58	29	0	0	0	0	0	L	24-31
09/28	at Packers	S	6	80	38	0	0	0	0	0	L	28-38
10/04	at Bengals	S	5	49	14	0	0	0	0	0	L	21-36
10/11	BEARS	S	3	35	16	0	0	0	0	0	L	17-18
10/18	at Vikings	S	5	88	37	0	0	0	0	0	L	10-16
10/25	STEELERS	S	5	73	26	0	0	0	0	0	W	23-13
11/01	LIONS	S	6	49	18	1	0	0	0	0	W	45-10
11/15	at Broncos	S	5	36	9	0	0	0	0	0	W	29-13
11/22	at Chargers	S	5	46	16	0	0	0	0	0	W	33-3
11/29	BILLS	S	4	69	38	1	0	0	0	0	W	30-22
12/06	at Raiders	S	2	42	26	0	0	0	0	0	W	34-20
12/13	CHARGERS	S	3	18	11	0	0	0	0	0	W	10-3
12/20	at Ravens	S	6	73	29	0	0	0	0	0	W	34-14
12/27	BROWNS	S	6	43	13t	1	0	0	0	0	W	17-13
01/03	RAIDERS	S	1	10	10	0	0	0	0	0	W	23-17
2015 T	OTALS	16-16	72	875	42t	5	0	0	0	0	11-5	

				RECEIVIN	١G		F	RUSHIN	IG			
	OPPONENT	P/S	NO	YDS	LG	TD	ATT	YDS	LG	TD	W/L	SCORE
09/11	CHARGERS	S	6	74	20	0	0	0	0	0	W	33-27+
09/18	at Texans	S	5	34	11	0	0	0	0	0	L	12-19
09/25	JETS	S	6	89	42	1	0	0	0	0	W	24-3
10/02	at Steelers	S	5	23	9	1	0	0	0	0	L	14-43
10/16	at Raiders	S	3	32	21	0	0	0	0	0	W	26-10
10/23	SAINTS	S	2	24	14	0	0	0	0	0	W	27-21
10/30	at Colts	S	7	101	21	1	0	0	0	0	W	30-14
11/06	JAGUARS	S	5	58	23	0	0	0	0	0	W	19-14
11/13	at Panthers	S	3	31	16	0	0	0	0	0	W	20-17
11/20	BUCCANEERS	S	7	108	44	0	1	-5	-5	0	L	17-19
11/27	at Broncos	S	8	101	21	0	0	0	0	0	W	30-27+
12/04	at Falcons	S	8	140	35	0	0	0	0	0	W	29-28
12/08	RAIDERS	S	5	101	34	0	0	0	0	0	W	21-13
12/18	TITANS	S	3	41	16	0	0	0	0	0	L	17-19
12/25	BRONCOS	S	11	160	80t	1	0	0	0	0	W	33-10
01/01	at Chargers	Р	1	8	8	0	0	0	0	0	W	37-27
2016 T	OTALS	16-15	85	1,125	80t	4	1	-5	-5	0	12-4	

^{+ -} Overtime

2013 GAME-BY-GAME PLAYOFF STATISTICS (CHIEFS)

				RECEIVI	NG			RUSHIN	G			
	OPPONENT	P/S	NO	YDS	LG	TD	ATT	YDS	LG	TD	W/L	SCORE
01/04	at Colts				RE	SERVE/	INJURED				L	44-45
2013 TO	OTALS	0-0	0	0	0	0	0	0	0	0	0-1	

2015 GAME-BY-GAME PLAYOFF STATISTICS (CHIEFS)

				RECEIVI	NG			RUSHIN	G			
	OPPONENT	P/S	NO	YDS	LG	TD	ATT	YDS	LG	TD	W/L	SCORE
01/09	at Texans	S	8	128	48	0	0	0	0	0	W	30-0
01/16	at Patriots	S	6	23	13	0	0	0	0	0	L	20-27
2015 TO	OTALS	2-2	14	151	48	0	0	0	0	0	1-1	

2016 GAME-BY-GAME PLAYOFF STATISTICS (CHIEFS)

				RECEIVI	NG			RUSHIN	G			
	OPPONENT	P/S	NO	YDS	LG	TD	ATT	YDS	LG	TD	W/L	SCORE
01/15	STEELERS	S	5	77	24	0	0	0	0	0	L	16-18
2016 T	OTALS	1-1	5	77	24	0	0	0	0	0	0-1	



MARCUS KEMP Wide receiver



7/

6-4 • 200 • Born: 08/04/95

Layton, Utah • NFL Exp: R (R on Chiefs)

GP/GS (Playoffs) 0/0 (0/0)

FA-17 • Hawaii

- Rookie wide receiver enters his first season with the Chiefs in 2017.
- Originally entered the NFL as an undrafted free agent with the Chiefs in 2017.

Transactions:

Signed to Kansas City's practice squad (9/3/17) ... Released by Kansas City (9/2/17) ... Originally entered the NFL as an undrafted free agent with the Chiefs in 2017.

COLLEGE

A standout at the University of Hawaii, Kemp appeared in 51 games (32 starts) for the Rainbow Warriors ... Totaled 2,570 yards on 176 receptions with 13 touchdowns ... Logged 12 career 100-yard outings ... Led all UH receivers with 1,100 yards on 73 receptions in 2016 and was awarded with All-MW honorable mention honors ... Named to the academic All-MW team ... Selected to the team's leadership council and was a recipient of the Alec Waterhouse Most Valuable Player Award at the annual Na Koa football banquet.

- Born August 14, 1995 in Ogden, Utah.
- Native of Layton, Utah.
- Attended Layton High School where he was a three-sport standout, also lettering in track and basketball.
- Majored in economics at Hawaii.



TANOH KPASSAGNON LINEBACKER



6-7 • 289 • Born: 06/14/94

Kalamazoo, Mich. • NFL Exp: R (R on Chiefs)

GP/GS (Playoffs) 0/0 (0/0)

D2-17 • Villanova

• Rookie defensive end enters his first season with the Chiefs in 2017.

• Originally entered the NFL as a second-round pick (59th overall) by the Kansas City Chiefs in the 2017 NFL Draft.

· Became first player drafted out of Villanova by the

Chiefs.

Transactions:

Originally entered the NFL as a second-round pick (59th overall) by the Kansas City Chiefs in the 2017 NFL Draft.

COLLEGE

A standout at Villanova University, Kpassagnon appeared in 41 games in four seasons with the Wildcats ... Totaled 105 tackles (65 solo), 22.0 sacks (-130 yards), 37.5 tackles for loss (-170 yards), four forced fumbles, three fumble recoveries and one interception which he returned for 29 yards ... Redshirted in 2012, played as a reserve in 2013 (15 tackles, 1.0 sack) and would miss eight games with a torn right MCL in his sophomore campaign (12 tackles, five for loss, 3.5 sacks in six games) ... Was healthy in 2015, turning in a first-team All-Colonial Athletic Association season with 9.5 tackles for loss and 6.5 sacks ... Garnered first-team Associated Press FCS All-American honors in 2016, ranking sixth in the FCS with 21.5 tackles for loss and tying for fifth nationally with 11.0 sacks ... Departed from Villanova with several additional honors: Preseason STATS FCS All-American and preseason All-CAA Football ... Candidate for CAA Football Defensive Player of the Year.

- Born June 14, 1994 in Kalamazoo, Mich.
- Native of Ambler, Pa.
- Attended Wissahickon High School where he was a three-sport athlete, lettering in track and basketball, where he received first-team All-League honors.
- Studied accounting and finance as a double major at Villanova.



ASHTON LAMPKIN CORNERBACK





6-0 • 189 • Born: 01/10/94

Fort Worth, Texas • NFL Exp: R (R on Chiefs)

GP/GS (Playoffs) 0/0 (0/0) CFA-17 • Oklahoma State

• Rookie cornerback enters his first season with the Chiefs in 2017.

• Originally entered the NFL as an undrafted free agent with the Chiefs in 2017.


Transactions:

Originally entered the NFL as an undrafted free agent with the Chiefs in 2017.

COLLEGE

Lampkin appeared in 55 games (25 starts) ... Totaled 111 tackles (89 solo), five interceptions, 12 passes defensed, one forced fumble and one fumble recovery ... Saw limited action in 2014 due to an ankle injury and played through the first half of 2015 with a broken thumb ... Gathered several honors: 2013 first team Academic All-Big 12, 2013 OSU Special Team's MVP and 2016 honorable mention All-Big 12 honors.

- Born Jan. 10, 1994.
- Native of Fort Worth, Tex.
- Attended Dunbar High School.
- Was a university studies/business administration major at Oklahoma State.



BENNIE LOGAN DEFENSIVE TACKLE



6-2 • 315 • Born: 12/28/89

Coushatta, LA • NFL Exp: Fifth Season (5th with Chiefs)

GP/GS (Playoffs) 59/51 (1/0) UFA-17 • Louisiana State

- Fifth-year defensive lineman enters his first season with the Chiefs in 2017.
- Has appeared in 59 games (51 starts), making 121 tackles (78 solo), 27 tackles for loss, 14 quarterback pressures, 5.5 sacks, three forced fumbles and two fumble recoveries.
- Made his NFL debut with the Philadelphia Eagles on

Sept. 9, 2013, at Washington.

• Originally entered the NFL as a third-round pick (67th overall) by the Philadelphia Eagles in the 2013 NFL Draft.

Transactions:

Signed by the Kansas City Chiefs (3/13/17) ... Originally entered the NFL as a third-round pick (67th overall) by the Philadelphia Eagles in the 2013 NFL Draft.

COLLEGE

A standout at Louisiana State University, Logan appeared in 30 games (25 starts) with the Tigers ... Totaled 107 tackles, 12.5 tackles for loss and 5.0 sacks ... Wore No. 18, which is an honor at LSU and presented to players who demonstrate success both on and off the field and carry themselves with a selfless attitude ... Gathered several honors during his four years in Baton Rouge, La., including 2012 All-SEC Second Team accolades by the Associated Press and was additionally named an SEC Defensive Lineman of the Week following a five-tackle, 1.0 sack performance versus Mississippi State in 2011.

- Born Dec. 28, 1989.
- Native of Coushatta, La.
- Attended Red River High School where he was a four-year starter, totaling 116 tackles, 30 tackles for loss and 15.0 sacks.
- Was a two-time 2A first-team All-State selection and a District 3-2A Defensive Co-MVP.
- Majored in general studies at LSU.

		В	E١	<i>INI</i>	E L	00	JAI	V - 1	NF	L RE	EGL	ILA	AR S	E	25	01	۷ ۷	TA	<i>1712</i>	TI	C	2				
								KLES					TERC						МВ			S	_		MI	sc
TEA	M (GΡ	GS	TK	S	A	TFL	YDS	SK	YDS	QBH	NO	YDS	LG	TD	PD	FF	FR	YDS	ΤK	S	A	FF	FR	S	Α
2013 Eag	013 Eagles 16 8 27 20 7 5 19 2.0 9.0 5 0 0 0 0 1 0 1 0 0 0 0 0 0 0 0 0															0										
2014 Eag	2013 Eagles 16 8 27 20 7 5 19 2.0 9.0 5 0 0 0 1 0 1 0 0 0 0 0 0 0 0 0 0 0 0															0										
2015 Eag	les	14	14	55	39	16	9	22	1.0	7.0	2	0	0	0	0	0	0	0	0	0	0	0	0	0	0	0
2016 Eag	les	13	13	24	16	8	5	28	2.5	12.0	6	0	0	0	0	0	2	1	0	0	0	0	0	0	0	0
NFL TOTALS		59	51	164	121	43	27	80	5.5	28.0	14	0	0	0	0	2	3	2	0	0	0	0	0	0	0	0

				В	ßΕ	N	NIE	LO	GA	N -	NF	L P	LAY	0	FF	57	A	<i>בו</i> ד	TIC.	2						
															MI	1										
	TEAM GP GS TK S A TFL YDS SK YDS QBH NO YDS LG TD PD FF FR YDS TK S A FF FR															S	Α									
2013	Eagles	1	0	4	4	0	0	0	0.0	0.0	0	0	0	0	0	0	0	0	0	0	0	0	0	0	0	0
NFL TOTA	\LS	1	0	4	4	0	0	0	0.0	0.0	0	0	0	0	0	0	0	0	0	0	0	0	0	0	0	0

SINGLE-GAME HIGHS

Tackles For Loss

Defensive Tackles 9 at Washington Redskins, Oct 04, 2015

7 vs. Washington Redskins, Sep 21, 2014 7 at Indianapolis Colts, Sep 15, 2014

6 vs. Washington Redskins, Dec 11, 2016 6 at New York Giants, Dec 28, 2014

1 at Detroit Lions, Oct 09, 2016 1 vs. Pittsburgh Steelers, Sep 25, 2016 1 vs. New Orleans Saints, Oct 11, 2015

...2 more at 1.

Pass Defenses 1 vs. Tennessee Titans, Nov 23, 2014

1 at Minnesota Vikings, Dec 15, 2013

Forced Fumbles 1 at Cincinnati Bengals, Dec 04, 2016

1 at Chicago Bears, Sep 19, 2016 1 vs. Tennessee Titans, Nov 23, 2014

Fumble Recoveries 1 at Cincinnati Bengals, Dec 04, 2016

1 vs. Arizona Cardinals, Dec 01, 2013 3 vs. New Orleans Saints, Oct 11, 2015

2 at Baltimore Ravens, Dec 18, 2016 2 at Detroit Lions, Oct 09, 2016 2 vs. Miami Dolphins, Nov 15, 2015

...2 more at 2.

SINGLE-GAME HIGHS - POST SEASON

Defensive Tackles

Sacks

4 vs. New Orleans Saints, Jan 04, 2014

2013 GAME-BY-GAME REGULAR SEASON STATISTICS (EAGLES)

					T.	ACKL	.ES			IN	TERC	EP1	TION	IS	0	. FU	MB			ST	•		MIS	sc		
OPPONENT		ΤK	S	A	SK	YDS	TFL	YDS	QBH	NO	YDS	LG	TD	PD	FF	FR	YDS	ΤK	S	A	FF	FR	S	A		SCORE
09/09 at Redskins	Р	0	0	0	0.0	0.0	0	0	0	0	0	0	0	0	0	0	0	0	0	0	0	0	0	0	W	33-27
09/15 CHARGERS	Р	1	1	0	0.0	0.0	0	0	0	0	0	0	0	0	0	0	0	0	0	0	0	0	0	0	L	30-33
09/19 CHIEFS	Р	0	0	0	0.0	0.0	0	0	0	0	0	0	0	0	0	0	0	0	0	0	0	0	0	0	L	16-26
09/29 at Broncos	Р	1	1	0	0.0	0.0	0	0	0	0	0	0	0	0	0	0	0	0	0	0	0	0	0	0	L	20-52
10/06 at Giants	Р	2	1	1	1.0	4.0	1	4	1	0	0	0	0	0	0	0	0	0	0	0	0	0	0	0	W	36-21
10/13 at Buccaneers	Р	1	1	0	1.0	5.0	1	5	2	0	0	0	0	0	0	0	0	0	0	0	0	0	0	0	W	31-20
10/20 COWBOYS	Р	0	0	0	0.0	0.0	0	0	0	0	0	0	0	0	0	0	0	0	0	0	0	0	0	0	L	3-17
10/27 GIANTS	Р	1	1	0	0.0	0.0	0	0	0	0	0	0	0	0	0	0	0	0	0	0	0	0	0	0	L	7-15
11/03 at Raiders	S	3	2	1	0.0	0.0	0	0	0	0	0	0	0	0	0	0	0	0	0	0	0	0	0	0	W	49-20
11/10 at Packers	S	2	2	0	0.0	0.0	0	0	1	0	0	0	0	0	0	0	0	0	0	0	0	0	0	0	W	27-13
11/17 REDSKINS	S	3	3	0	0.0	0.0	1	1	0	0	0	0	0	0	0	0	0	0	0	0	0	0	0	0	W	24-16
12/01 CARDINALS	S	3	2	1	0.0	0.0	0	0	0	0	0	0	0	0	0	1	0	0	0	0	0	0	0	0	W	24-21
12/08 LIONS	S	4	3	1	0.0	0.0	1	1	0	0	0	0	0	0	0	0	0	0	0	0	0	0	0	0	W	34-20
12/15 at Vikings	S	3	1	2	0.0	0.0	0	0	1	0	0	0	0	1	0	0	0	0	0	0	0	0	0	0	L	30-48
12/22 BEARS	S	2	2	0	0.0	0.0	1	8	0	0	0	0	0	0	0	0	0	0	0	0	0	0	0	0	W	54-11
12/29 at Cowboys	S	1	0	1	0.0	0.0	0	0	0	0	0	0	0	0	0	0	0	0	0	0	0	0	0	0	W	24-22
2013 TOTALS	16-8	27	20	7	2.0	9.0	5	19	5	0	0	0	0	1	0	1	0	0	0	0	0	0	0	0		10-6

2014 GAME-BY-GAME REGULAR SEASON STATISTICS (EAGLES)

					T	ACKL	ES			IN.	TERC	EP1	ION	IS	0	. FU	MВ			Sī	Γ		MIS	sc		
OPPONENT		ΤK	S	Α	SK	YDS	TFL	YDS	QBH	NO	YDS	LG	TD	PD	FF	FR	YDS	ΤK	S	Α	FF	FR	S	A		SCORE
09/07 JAGUARS	S	2	2	0	0.0	0.0	0	0	0	0	0	0	0	0	0	0	0	0	0	0	0	0	0	0	W	34-17
09/15 at Colts	S	7	6	1	0.0	0.0	1	1	0	0	0	0	0	0	0	0	0	0	0	0	0	0	0	0	W	30-27
09/21 REDSKINS	S	7	6	1	0.0	0.0	1	1	0	0	0	0	0	0	0	0	0	0	0	0	0	0	0	0	W	37-34
09/28 at 49ers	S	3	2	1	0.0	0.0	0	0	0	0	0	0	0	0	0	0	0	0	0	0	0	0	0	0	L	21-26
10/05 RAMS	S	3	1	2	0.0	0.0	0	0	0	0	0	0	0	0	0	0	0	0	0	0	0	0	0	0	W	34-28
10/12 GIANTS	S	2	2	0	0.0	0.0	0	0	0	0	0	0	0	0	0	0	0	0	0	0	0	0	0	0	W	27-0
10/26 at Cardinals	S	4	4	0	0.0	0.0	0	0	1	0	0	0	0	0	0	0	0	0	0	0	0	0	0	0	L	20-24
11/02 at Texans	S	5	4	1	0.0	0.0	2	4	0	0	0	0	0	0	0	0	0	0	0	0	0	0	0	0	W	31-21
11/10 PANTHERS	S	4	4	0	0.0	0.0	0	0	0	0	0	0	0	0	0	0	0	0	0	0	0	0	0	0	W	45-21
11/16 at Packers	S	1	1	0	0.0	0.0	1	0	0	0	0	0	0	0	0	0	0	0	0	0	0	0	0	0	L	20-53
11/23 TITANS	S	1	1	0	0.0	0.0	0	0	0	0	0	0	0	1	1	0	0	0	0	0	0	0	0	0	W	43-24
11/27 at Cowboys	S	1	1	0	0.0	0.0	0	0	0	0	0	0	0	0	0	0	0	0	0	0	0	0	0	0	W	33-10
12/07 SEAHAWKS	S	4	3	1	0.0	0.0	0	0	0	0	0	0	0	0	0	0	0	0	0	0	0	0	0	0	L	14-24
12/14 COWBOYS	S	5	3	2	0.0	0.0	2	2	0	0	0	0	0	0	0	0	0	0	0	0	0	0	0	0	L	27-38
12/20 at Redskins	S	3	3	0	0.0	0.0	0	0	0	0	0	0	0	0	0	0	0	0	0	0	0	0	0	0	L	24-27
12/28 at Giants	S	6	3	3	0.0	0.0	1	3	0	0	0	0	0	0	0	0	0	0	0	0	0	0	0	0	W	34-26
2014 TOTALS	16-16	58	46	12	0.0	0.0	8	11	1	0	0	0	0	1	1	0	0	0	0	0	0	0	0	0		10-6

					T/	ACKL	ES			IN	ΓERC	EPT	TIO	NS	Ο.	. FU	IMB			S1	Γ		MIS	sc		
OPPONENT		TK	S	Α	SK	YDS	TFL	YDS	QBH	NO	YDS	LG	TD	PD	FF	FR	YDS	ΤK	S	A	FF	FR	S	A		SCORE
09/14 at Falcons	S	4	2	2	0.0	0.0	1	5	0	0	0	0	0	0	0	0	0	0	0	0	0	0	0	0	L	24-26
09/20 COWBOYS	S	5	4	1	0.0	0.0	0	0	0	0	0	0	0	0	0	0	0	0	0	0	0	0	0	0	L	10-20
09/27 at Jets	S	3	2	1	0.0	0.0	0	0	0	0	0	0	0	0	0	0	0	0	0	0	0	0	0	0	W	24-17
10/04 at Redskins	S	9	3	6	0.0	0.0	0	0	1	0	0	0	0	0	0	0	0	0	0	0	0	0	0	0	L	20-23
10/11 SAINTS	S	5	4	1	1.0	7.0	3	9	1	0	0	0	0	0	0	0	0	0	0	0	0	0	0	0	W	39-17
10/19 GIANTS	S	3	3	0	0.0	0.0	1	2	0	0	0	0	0	0	0	0	0	0	0	0	0	0	0	0	W	27-7
10/25 at Panthers	S	3	0	3	0.0	0.0	0	0	0	0	0	0	0	0	0	0	0	0	0	0	0	0	0	0	L	16-27
11/08 at Cowboys	S	3	2	1	0.0	0.0	0	0	0	0	0	0	0	0	0	0	0	0	0	0	0	0	0	0	W	33-27+
11/15 DOLPHINS	S	4	4	0	0.0	0.0	2	4	0	0	0	0	0	0	0	0	0	0	0	0	0	0	0	0	L	19-20
11/22 BUCCANEERS	S	5	5	0	0.0	0.0	1	1	0	0	0	0	0	0	0	0	0	0	0	0	0	0	0	0	L	17-45
11/26 at Lions	S	5	5	0	0.0	0.0	1	1	0	0	0	0	0	0	0	0	0	0	0	0	0	0	0	0	L	14-45
12/06 at Patriots	S	1	0	1	0.0	0.0	0	0	0	0	0	0	0	0	0	0	0	0	0	0	0	0	0	0	W	35-28
12/13 BILLS	S	2	2	0	0.0	0.0	0	0	0	0	0	0	0	0	0	0	0	0	0	0	0	0	0	0	W	23-20
12/20 CARDINALS	S	3	3	0	0.0	0.0	0	0	0	0	0	0	0	0	0	0	0	0	0	0	0	0	0	0	L	17-40
12/26 REDSKINS										INA	CTIV	E													L	24-38
2015 TOTALS	14-14	55	39	16	1.0	7.0	9	22	2	0	0	0	0	0	0	0	0	0	0	0	0	0	0	0		6-9

+ - Overtime

2016 GAME-BY-GAME REGULAR SEASON STATISTICS (EAGLES)

	_,	_			_, _	ACKL	EC			INI	TERC	EDT		- IC	^	EII	MB		٠,	ST	•		MIS	- ,		
				1 - 1										-												
OPPONENT		TK	S	Α	SK	YDS	TFL	YDS	QBH	NO	YDS	LG	TD	PD	FF	FR	YDS	TK	S	ΑĮ	FF	FR	S	Α		SCORE
09/11 BROWNS	S	0	0	0	0.0	0.0	0	0	0	0	0	0	0	0	0	0	0	0	0	0	0	0	0	0	W	29-10
09/19 at Bears	S	1	1	0	0.0	0.0	0	0	0	0	0	0	0	0	1	0	0	0	0	0	0	0	0	0	W	29-14
09/25 STEELERS	S	2	1	1	1.0	8.0	1	8	1	0	0	0	0	0	0	0	0	0	0	0	0	0	0	0	W	34-3
10/09 at Lions	S	3	3	0	1.0	1.0	2	15	2	0	0	0	0	0	0	0	0	0	0	0	0	0	0	0	L	23-24
10/16 at Redskins	S	1	0	1	0.0	0.0	0	0	0	0	0	0	0	0	0	0	0	0	0	0	0	0	0	0	L	20-27
10/23 VIKINGS										IN.	ACTIV	/E													W	21-10
10/30 at Cowboys										IN.	ACTIV	/E													L	23-29+
11/06 at Giants										IN.	ACTIV	/E													L	23-28
11/13 FALCONS	S	0	0	0	0.0	0.0	0	0	1	0	0	0	0	0	0	0	0	0	0	0	0	0	0	0	W	24-15
11/20 at Seahawks	S	3	1	2	0.0	0.0	0	0	1	0	0	0	0	0	0	0	0	0	0	0	0	0	0	0	L	15-26
11/28 PACKERS	S	0	0	0	0.0	0.0	0	0	0	0	0	0	0	0	0	0	0	0	0	0	0	0	0	0	L	13-27
12/04 at Bengals	S	2	1	1	0.0	0.0	0	0	0	0	0	0	0	0	1	1	0	0	0	0	0	0	0	0	L	14-32
12/11 REDSKINS	S	6	4	2	0.5	3.0	0	0	1	0	0	0	0	0	0	0	0	0	0	0	0	0	0	0	L	22-27
12/18 at Ravens	S	4	3	1	0.0	0.0	2	5	0	0	0	0	0	0	0	0	0	0	0	0	0	0	0	0	L	26-27
12/22 GIANTS	S	1	1	0	0.0	0.0	0	0	0	0	0	0	0	0	0	0	0	0	0	0	0	0	0	0	W	24-19
01/01 COWBOYS	S	1	1	0	0.0	0.0	0	0	0	0	0	0	0	0	0	0	0	0	0	0	0	0	0	0	W	27-13
2016 TOTALS	13-13	24	16	8	2.5	12.0	5	28	6	0	0	0	0	0	2	1	0	0	0	0	0	0	0	0		7-9

2013 GAME-BY-GAME PLAYOFF STATISTICS (EAGLES)

		TACKLES OPPONENT TK S A SK YDS TFL YDS										I I	ITERC	EPT	ION	S	О	. FU	МВ			S	Γ		MI:	5C		
		OPPONE	NT	ΤK	S	A	SK	YDS	TFL	YDS	QBH	NO	YDS	LG	TD	PD	FF	FR	YDS	ΤK	S	A	FF	FR	S	Α	S	CORE
C	1/04	SAINTS	Р	4	4	0	0.0	0.0	0	0	0	0	0	0	0	0	0	0	0	0	0	0	0	0	0	0	L 2	4-26
2	2013	TOTALS		4	4	0	0.0	0.0	0	0	0	0	0	0	0	0	0	0	0	0	0	0	0	0	0	0		0-1



PATRICK MAHOMES QUARTERBACK



6-3 • 230 • Born: 09/17/95

Tyler, Texas • NFL Exp: R (R on Chiefs)

GP/GS (Playoffs) 0/0 (0/0) D1-17 • Texas Tech

• Rookie quarterback enters his first season with the Chiefs in 2017.

• Originally entered the NFL as a first-round pick (10th overall) by the Kansas City Chiefs in the 2017 NFL Draft.

• The Chiefs traded traded the No. 27 overall pick, a third-round pick and their 2018 first-round selection to

the Buffalo Bills in order to move up to the No. 10 spot where they selected Mahomes II.

Transactions:

Originally entered the NFL as a first-round pick (10th overall) by the Kansas City Chiefs in the 2017 NFL Draft.

COLLEGE

A three-year starter at Texas Tech, Mahomes finished his Red Raider career with 857 completions on 1,349 attempts (63.5 pct.) ... Totaled 11,252 yards, 93 touchdowns, and 845 rushing yards ... Began his career by starting the Red Raiders final four games as a true freshman, passing for 1,547 yards and 16 touchdowns with a 56.8 completion percentage with one of those games being a 598-yard, six-touchdown effort against a top-10 team in Baylor ... Gathered honorable mention All-Big 12 notice as a freshman in 2014 and was additionally honored in 2015 after starting every game and leading the FBS with 393 yards of total offense per game (totaled 4,653 yards, 36 TDs, 15 INTs, 63.5 completion percentage) ... Was a second-team all-conference pick in his final season at Tech in 2016, leading the FBS with 421 passing yards per game (5,052 total, 41 TDs, 10 INTs, 65.7 completion percentage) ... Set a (then) NCAA record with 819 yards of total offense, while also tying the NCAA mark for passing yards with 734 vs. No. 16 Oklahoma on Oct. 23.

- Born September 17, 1995.
- Native of Whitehouse, Texas.
- Attended Whitehouse High School where he earned several honors: MaxPreps 2013-14 National Male Athlete of the Year, 2013 Texas Associated Press Sports Editors High School Football Player of the Year, Associated Press Class 4A Offensive Player of the Year and All-East Texas Most Valuable Player.
- A three-sport star as a prep, Mahomes also lettered in basketball and baseball, where he was selected by the Detroit Tigers in the 2014 Major League Baseball First-Year Player Draft in the 37th Round (No. 1,120 overall selection).
- Father, Pat, pitched 11 years in Major League Baseball with six organizations, including five years with the Minnesota Twins.
- Studied marketing at Texas Tech.



DAMIEN MAMA



6-3 • 342 • Born: 06/27/95

Moreno Valley, Calif. • NFL Exp: R (R on Chiefs)

GP/GS (Playoffs) 0/0 (0/0) FA-17 • Southern California

• Rookie offensive lineman enters his first season with the Chiefs in 2017.

• Originally entered the NFL as an undrafted free agent with the Chiefs in 2017.

Transactions:

Signed to Kansas City's practice squad (9/3/17) ... Released by Kansas City (9/2/17) ... Originally entered the NFL as an undrafted free agent with the Chiefs in 2017.

COLLEGE

A standout at the University of Southern California, Mama appeared in 39 games (29 starts) for the Trojans ... Started four games as a true freshman, joining fellow newcomer Toa Lobendahn as just the second pair of USC first-year freshmen in the post-World War II era to start on the offensive line ... Helped guide the 2014 Trojan offense to the fourth-best scoring offense in the Pac 12 in while also averaging 160.9 rush yards per game ... Played a valuable role in USC's dominant offensive line in 2016, which rushed for over 200 yards per game and led the conference in fewest sacks allowed (12) ... Was named honorable mention All-Pac 12 by league coaches in 2015.

- Born June 27, 1995.
- Native of Moreno Valley, Calif.
- Attended St. John Bosco High School in Bellflower, Calif.
- · Majored in sociology at USC.



LEON MCQUAY Defensive back



6-1 • 195 • Born: 11/21/94

Seffner, Fla. • NFL Exp: R (R on Chiefs)

GP/GS (Playoffs) 0/0 (0/0) FA-17 • Southern California

- Rookie defensive back enters his first season with the Chiefs in 2017.
- Originally entered the NFL as a sixth-round pick (218th overall) by the Kansas City Chiefs in the 2017 NFL Draft.

Transactions:

Signed to Kansas City's practice squad (9/3/17) ... Released by Kansas City (9/2/17) ... Originally entered the NFL as a sixth-round pick (218th overall) by the Kansas City Chiefs in the 2017 NFL Draft.

COLLEGE

A standout at the University of Southern California, McQuay appeared in 49 games for the Trojans, totaling 123 tackles, 1.0 sack, five interceptions, 17 passes defensed, three forced fumbles and two fumble recoveries ... Gathered honorable-mention All-Pac 12 honors as a senior after posting 50 tackles, four tackles for loss, two interceptions and six passes defensed ... In his final collegiate appearance, McQuay hauled in a key interception during the 2017 Rose Bowl Game to set up the Trojan's game-winning field goal to propel USC over the Penn State Nittany Lions, 52-49.

- Born November 21, 1994.
- Native of Seffner, Fla.
- Attended Parade High School where he was an All-American and finalist for the Franklin D. Watkins Memorial Award as the top African-American male high school athlete.
- Was a music industry major at the University of Southern California.
- Grandson of the late Leon McQuay, who was a running back at the University of Tampa (1968-70), in the CFL (Toronto, Calgary) and in the NFL (Giants, Patriots, Saints).
- Played under Hank Stram with the New Orleans Saints during the 1976 season.



ROY MILLER DEFENSIVE TACKLE



6-2 • 310 • Born: 07/09/87

NFL Exp: Ninth Season (1st with Chiefs)

GP/GS (Playoffs) 112/84 (0/0)

Texas

- Ninth-year defensive tackle enters his first year with the Chiefs in 2017.
- Has appeared in 112 games (84 starts), totaling 245 tackles (166 solo) and 8.0 sacks.
- Made his NFL debut against the Green Bay Packers on Sept. 13, 2009 and made two solo tackles.
- As a rookie he appeared in 15 out of 16 games for the Buccaneers, starting in game one of the 2009 season.
- Originally entered the NFL as the third-round pick (81st

overall) by the Tampa Bay Buccaneers in the 2009 NFL Draft.

Transactions:

Signed by Kansas City (8/2/17) ... Released by Jacksonville (3/12/17) ... Signed by Jacksonville (3/15/13) ... Originally entered the NFL as the third-round pick (81st overall) by the Tampa Bay Buccaneers in the 2009 NFL Draft.

COLLEGE

A four-year defensive tackle at the University of Texas, Miller appeared in 49 games (19 starts) ... Recorded 138 tackles, 25 TFL, 10.0 sacks, a forced fumble and a fumble recovery during his career ... Started all 13 games at defensive tackle his senior season ... Earned Fiesta Bowl Defensive MVP honors ... Named first-team All-Big 12 by the league's coaches ... Helped UT rank first in the Big 12 in scoring defense (18.8 ppg/18th NCAA), total defense (342.9 ypg), rushing defense (83.5 ypg/third NCAA) and second in pass efficiency defense (124.2 rating).

PERSONAL

- Two-time all-state and three-time all-district performer at defensive tackle at Shoemaker High School.
- Named a captain in the 2005 U.S. Army All-American Bowl and recorded two sacks and three tackles.
- Totaled 264 tackles and 24.0 sacks for his prep career.
- Named all-area Defensive MVP as a senior.
- · Majored in corporate communications.

1	RO'	Y	MIL	LLE	R	- N	FL	RE	GU	LAF	3 2	EA.	SC	N	57	ΓΑ	TL	STI	ک						
						TAC	KLE	5			IN.	TERC	EP1	ΓΙΟΙ	NS	Ο.	FU	МВ			Sī	Г		MI	sc
TEAM	GP (GS	TK	S	Α	TFL	YDS	SK	YDS	QBH	NO	YDS	LG	TD	PD	FF	FR	YDS	ΤK	S	A	FF	FR	S	A
2009 Buccaneers	15	1	33	27	6	3	0	2.0	8.0	4	0	0	0	0	1	0	0	0	0	0	0	0	0	0	0
2010 Buccaneers	16	16	47	32	15	1	0	1.0	7.0	1	0	0	0	0	0	0	0	0	0	0	0	0	0	0	0
2011 Buccaneers	16	3	36	20	16	2	0	0.0	0.0	1	0	0	0	0	0	0	0	0	0	0	0	0	0	0	0
2012 Buccaneers	15	14	24	15	9	2	0	0.0	0.0	0	0	0	0	0	1	0	0	0	0	0	0	0	0	0	0
2013 Jaguars	14	14	24	19	5	3	6	0.0	0.0	1	0	0	0	0	0	0	0	0	0	0	0	0	0	0	0
2014 Jaguars	14	14	31	21	10	4	9	1.0	4.0	2	0	0	0	0	1	0	0	0	0	0	0	0	0	0	0
2015 Jaguars	16	16	40	22	18	6	21	4.0	18.5	6	0	0	0	0	1	1	0	0	0	0	0	0	0	0	0
2016 Jaguars	6	6	10	10	0	1	2	0.0	0.0	1	0	0	0	0	0	0	0	0	0	0	0	0	0	0	0
NFL TOTALS	112	84	245	166	79	22	38	8.0	37.5	16	0	0	0	0	4	1	0	0	0	0	0	0	0	0	0

SINGLE-GAME HIGHS

Defensive Tackles 6 at Houston Texans, Jan 03, 2016

6 at Baltimore Ravens, Nov 28, 2010 5 vs. San Diego Chargers, Nov 29, 2015 5 at Tampa Bay Buccaneers, Oct 11, 2015

...4 more at 5.

Sacks 1 at Houston Texans, Jan 03, 2016

1 vs. San Diego Chargers, Nov 29, 2015 1 at Tampa Bay Buccaneers, Oct 11, 2015

...4 more at 1.

Pass Defenses 1 vs. Tennessee Titans, Nov 19, 2015

1 at Cincinnati Bengals, Nov 02, 2014 1 vs. Kansas City Chiefs, Oct 14, 2012

...1 more at 1.

Forced Fumbles 1 at Houston Texans, Jan 03, 2016

Tackles For Loss 2 vs. San Diego Chargers, Nov 29, 2015

2 vs. Buffalo Bills, Oct 25, 2015 2 at San Diego Chargers, Sep 28, 2014

...1 more at 2.

2009 GAME-BY-GAME REGULAR SEASON STATISTICS (BUCCANEERS)

					Т	ACKL	.ES			IN.	TERC	EP1	ΠΟΝ	IS	0	. FU	МВ			S٦	Γ		MI	sc		
OPPONENT		TK	S	Α	SK	YDS	TFL	YDS	QBH	NO	YDS	LG	TD	PD	FF	FR	YDS	ΤK	S	Α	FF I	FR	S	Α		SCORE
09/13 COWBOYS	Р	2	2	0	0.0	0.0	0	0	0	0	0	0	0	0	0	0	0	0	0	0	0	0	0	0	L	21-34
09/20 at Bills	Р	3	2	1	1.0	2.0	1	0	1	0	0	0	0	0	0	0	0	0	0	0	0	0	0	0	L	20-33
09/27 GIANTS	Р	3	3	0	0.0	0.0	0	0	0	0	0	0	0	0	0	0	0	0	0	0	0	0	0	0	L	0-24
10/04 at Redskins	Р	3	2	1	0.0	0.0	0	0	0	0	0	0	0	0	0	0	0	0	0	0	0	0	0	0	L	13-16
10/11 at Eagles	Р	1	1	0	0.0	0.0	0	0	0	0	0	0	0	0	0	0	0	0	0	0	0	0	0	0	L	14-33
10/18 PANTHERS	Р	2	2	0	0.0	0.0	0	0	0	0	0	0	0	0	0	0	0	0	0	0	0	0	0	0	L	21-28
10/25 PATRIOTS	Р	4	4	0	0.0	0.0	1	0	0	0	0	0	0	0	0	0	0	0	0	0	0	0	0	0	L	7-35
11/08 PACKERS	Р	3	3	0	1.0	6.0	1	0	2	0	0	0	0	0	0	0	0	0	0	0	0	0	0	0	W	38-28
11/15 at Dolphins	Р	0	0	0	0.0	0.0	0	0	0	0	0	0	0	0	0	0	0	0	0	0	0	0	0	0	L	23-25
11/22 SAINTS	Р	2	2	0	0.0	0.0	0	0	1	0	0	0	0	0	0	0	0	0	0	0	0	0	0	0	L	7-38
11/29 at Falcons	Р	2	2	0	0.0	0.0	0	0	0	0	0	0	0	1	0	0	0	0	0	0	0	0	0	0	L	17-20
12/06 at Panthers										IN	ACTI\	/E													L	6-16
12/13 JETS	S	0	0	0	0.0	0.0	0	0	0	0	0	0	0	0	0	0	0	0	0	0	0	0	0	0	L	3-26
12/20 at Seahawks	Р	2	1	1	0.0	0.0	0	0	0	0	0	0	0	0	0	0	0	0	0	0	0	0	0	0	W	24-7
12/27 at Saints	Р	1	1	0	0.0	0.0	0	0	0	0	0	0	0	0	0	0	0	0	0	0	0	0	0	0	W	20-17+
01/03 FALCONS	Р	5	2	3	0.0	0.0	0	0	0	0	0	0	0	0	0	0	0	0	0	0	0	0	0	0	L	10-20
2009 TOTALS	15-1	33	27	6	2.0	8.0	3	0	4	0	0	0	0	1	0	0	0	0	0	0	0	0	0	0		3-13

+ - Overtime

2010 GAME-BY-GAME REGULAR SEASON STATISTICS (BUCCANEERS)

					T/	ACKL	EC		–	LNI.	TERC	EDI		ıc	_	EU	MB	'-	٠,	ST			MIS			-,
			i i																		1		1	,c		
OPPONENT		ΤK	S	Α	SK	YDS	TFL	YDS	QBH	NO	YDS	LG	TD	PD	FF	FR	YDS	TK	S	A F	FF	R	S	Α		SCORE
09/12 BROWNS	S	2	1	1	0.0	0.0	0	0	0	0	0	0	0	0	0	0	0	0	0	0	0	0	0	0	W	17-14
09/19 at Panthers	S	4	2	2	0.0	0.0	0	0	0	0	0	0	0	0	0	0	0	0	0	0	0	0	0	0	W	20-7
09/26 STEELERS	S	1	1	0	0.0	0.0	0	0	0	0	0	0	0	0	0	0	0	0	0	0	0	0	0	0	L	13-38
10/10 at Bengals	S	2	1	1	0.0	0.0	0	0	0	0	0	0	0	0	0	0	0	0	0	0	0	0	0	0	W	24-21
10/17 SAINTS	S	2	1	1	0.0	0.0	0	0	0	0	0	0	0	0	0	0	0	0	0	0	0	0	0	0	L	6-31
10/24 RAMS	S	3	3	0	0.0	0.0	0	0	0	0	0	0	0	0	0	0	0	0	0	0	0	0	0	0	W	18-17
10/31 at Cardinals	S	4	3	1	0.0	0.0	0	0	0	0	0	0	0	0	0	0	0	0	0	0	0	0	0	0	W	38-35
11/07 at Falcons	S	4	3	1	0.0	0.0	0	0	0	0	0	0	0	0	0	0	0	0	0	0	0	0	0	0	L	21-27
11/14 PANTHERS	S	3	2	1	0.0	0.0	0	0	0	0	0	0	0	0	0	0	0	0	0	0	0	0	0	0	W	31-16
11/21 at 49ers	S	3	3	0	0.0	0.0	1	0	0	0	0	0	0	0	0	0	0	0	0	0	0	0	0	0	W	21-0
11/28 at Ravens	S	6	4	2	0.0	0.0	0	0	0	0	0	0	0	0	0	0	0	0	0	0	0	0	0	0	L	10-17
12/05 FALCONS	S	2	1	1	0.0	0.0	0	0	0	0	0	0	0	0	0	0	0	0	0	0	0	0	0	0	L	24-28
12/12 at Redskins	S	5	3	2	0.0	0.0	0	0	0	0	0	0	0	0	0	0	0	0	0	0	0	0	0	0	W	17-16
12/19 LIONS	S	1	1	0	0.0	0.0	0	0	0	0	0	0	0	0	0	0	0	0	0	0	0	0	0	0	L	20-23+
12/26 SEAHAWKS	S	3	1	2	0.0	0.0	0	0	0	0	0	0	0	0	0	0	0	0	0	0	0	0	0	0	W	38-15
01/02 at Saints	S	2	2	0	1.0	7.0	0	0	1	0	0	0	0	0	0	0	0	0	0	0	0	0	0	0	W	23-13
2010 TOTALS	16-16	47	32	15	1.0	7.0	1	0	1	0	0	0	0	0	0	0	0	0	0	0	0	0	0	0		10-6

+ - Overtime

2011 GAME-BY-GAME REGULAR SEASON STATISTICS (BUCCANEERS)

					T/	ACKL	ES			IN.	TERC	EPT	LIOI	IS	Ο.	. FU	МВ		S	ĭΤ			MI:	SC		
OPPONENT		ΤK	S	Α	SK	YDS	TFL	YDS	QBH	NO	YDS	LG	TD	PD	FF	FR	YDS	TK :	5 4	۱F	FF	R	S	A		SCORE
09/11 LIONS	Р	1	1	0	0.0	0.0	0	0	0	0	0	0	0	0	0	0	0	0	0 ()	0	0	0	0	L	20-27
09/18 at Vikings	Р	4	3	1	0.0	0.0	0	0	0	0	0	0	0	0	0	0	0	0	0 ()	0	0	0	0	W	24-20
09/25 FALCONS	Р	2	1	1	0.0	0.0	0	0	0	0	0	0	0	0	0	0	0	0	0 ()	0	0	0	0	W	16-13
10/03 COLTS	Р	1	0	1	0.0	0.0	0	0	0	0	0	0	0	0	0	0	0	0	0 ()	0	0	0	0	W	24-17
10/09 at 49ers	Р	0	0	0	0.0	0.0	0	0	0	0	0	0	0	0	0	0	0	0	0 ()	0	0	0	0	L	3-48
10/16 SAINTS	Р	2	0	2	0.0	0.0	0	0	0	0	0	0	0	0	0	0	0	0	0 ()	0	0	0	0	W	26-20
10/23 BEARS	S	2	2	0	0.0	0.0	0	0	0	0	0	0	0	0	0	0	0	0	0 ()	0	0	0	0	L	18-24
11/06 at Saints	Р	2	0	2	0.0	0.0	0	0	1	0	0	0	0	0	0	0	0	0	0 ()	0	0	0	0	L	16-27
11/13 TEXANS	Р	3	2	1	0.0	0.0	1	0	0	0	0	0	0	0	0	0	0	0	0 ()	0	0	0	0	L	9-37
11/20 at Packers	Р	2	2	0	0.0	0.0	0	0	0	0	0	0	0	0	0	0	0	0	0 ()	0	0	0	0	L	26-35
11/27 at Titans	Р	3	1	2	0.0	0.0	0	0	0	0	0	0	0	0	0	0	0	0	0 ()	0	0	0	0	L	17-23
12/04 PANTHERS	Р	4	2	2	0.0	0.0	1	0	0	0	0	0	0	0	0	0	0	0	0 ()	0	0	0	0	L	19-38
12/11 at Jaguars	Р	2	0	2	0.0	0.0	0	0	0	0	0	0	0	0	0	0	0	0	0 ()	0	0	0	0	L	14-41
12/17 COWBOYS	Р	5	4	1	0.0	0.0	0	0	0	0	0	0	0	0	0	0	0	0	0 ()	0	0	0	0	L	15-31
12/24 at Panthers	S	1	0	1	0.0	0.0	0	0	0	0	0	0	0	0	0	0	0	0	0 ()	0	0	0	0	L	16-48
01/01 at Falcons	S	2	2	0	0.0	0.0	0	0	0	0	0	0	0	0	0	0	0	0	0 ()	0	0	0	0	L	24-45
2011 TOTALS	16-3	36	20	16	0.0	0.0	2	0	1	0	0	0	0	0	0	0	0	0	0 0)	0	0	0	0		4-12

2012 GAME-BY-GAME REGULAR SEASON STATISTICS (BUCCANEERS)

					T	ACKL	.ES			IN	TERC	EPT	TION	IS	0.	. FU	МВ			S٦	Г		MIS	sc		
OPPONENT		ΤK	S	A	SK	YDS	TFL	YDS	QBH	NO	YDS	LG	TD	PD	FF	FR	YDS	ΤK	S	A	FF	FR	S	A		SCORE
09/09 PANTHERS	S	2	2	0	0.0	0.0	0	0	0	0	0	0	0	0	0	0	0	0	0	0	0	0	0	0	W	16-10
09/16 at Giants	S	2	1	1	0.0	0.0	0	0	0	0	0	0	0	0	0	0	0	0	0	0	0	0	0	0	L	34-41
09/23 at Cowboys	Р	3	3	0	0.0	0.0	1	0	0	0	0	0	0	0	0	0	0	0	0	0	0	0	0	0	L	10-16
09/30 REDSKINS	S	1	1	0	0.0	0.0	0	0	0	0	0	0	0	0	0	0	0	0	0	0	0	0	0	0	L	22-24
10/14 CHIEFS	S	1	1	0	0.0	0.0	0	0	0	0	0	0	0	1	0	0	0	0	0	0	0	0	0	0	W	38-10
10/21 SAINTS	S	3	1	2	0.0	0.0	0	0	0	0	0	0	0	0	0	0	0	0	0	0	0	0	0	0	L	28-35
10/25 at Vikings	S	1	1	0	0.0	0.0	1	0	0	0	0	0	0	0	0	0	0	0	0	0	0	0	0	0	W	36-17
11/04 at Raiders	S	0	0	0	0.0	0.0	0	0	0	0	0	0	0	0	0	0	0	0	0	0	0	0	0	0	W	42-32
11/11 CHARGERS	S	3	1	2	0.0	0.0	0	0	0	0	0	0	0	0	0	0	0	0	0	0	0	0	0	0	W	34-24
11/18 at Panthers	S	3	2	1	0.0	0.0	0	0	0	0	0	0	0	0	0	0	0	0	0	0	0	0	0	0	W	27-21+
11/25 FALCONS	S	2	0	2	0.0	0.0	0	0	0	0	0	0	0	0	0	0	0	0	0	0	0	0	0	0	L	23-24
12/02 at Broncos	S	0	0	0	0.0	0.0	0	0	0	0	0	0	0	0	0	0	0	0	0	0	0	0	0	0	L	23-31
12/09 EAGLES										IN	ACTI\	Æ													L	21-23
12/16 at Saints	S	0	0	0	0.0	0.0	0	0	0	0	0	0	0	0	0	0	0	0	0	0	0	0	0	0	L	0-41
12/23 RAMS	S	1	1	0	0.0	0.0	0	0	0	0	0	0	0	0	0	0	0	0	0	0	0	0	0	0	L	13-28
12/30 at Falcons	S	2	1	1	0.0	0.0	0	0	0	0	0	0	0	0	0	0	0	0	0	0	0	0	0	0	W	22-17
2012 TOTALS	15-14	24	15	9	0.0	0.0	2	0	0	0	0	0	0	1	0	0	0	0	0	0	0	0	0	0		7-9
+ - Overtime																										

2013 GAME-BY-GAME REGULAR SEASON STATISTICS (JAGUARS)

					Т	ACKI	LES			IN	TERC	EPT	TION	IS	0	. FU	ІМВ		:	ST			MIS	SC		
OPPONENT		TK	S	A	SK	YDS	TFL	YDS	QBH	NO	YDS	LG	TD	PD	FF	FR	YDS	ΤK	S	A F	FF	R	S	A		SCORE
09/08 CHIEFS	S	2	2	0	0.0	0.0	0	0	0	0	0	0	0	0	0	0	0	0	0	0	0	0	0	0	L	2-28
09/15 at Raiders	S	3	3	0	0.0	0.0	2	4	0	0	0	0	0	0	0	0	0	0	0	0	0	0	0	0	L	9-19
09/22 at Seahawks	S	1	0	1	0.0	0.0	0	0	1	0	0	0	0	0	0	0	0	0	0	0	0	0	0	0	L	17-45
09/29 COLTS	S	2	2	0	0.0	0.0	0	0	0	0	0	0	0	0	0	0	0	0	0	0	0	0	0	0	L	3-37
10/06 at Rams	S	1	1	0	0.0	0.0	0	0	0	0	0	0	0	0	0	0	0	0	0	0	0	0	0	0	L	20-34
10/13 at Broncos	S	1	1	0	0.0	0.0	0	0	0	0	0	0	0	0	0	0	0	0	0	0	0	0	0	0	L	19-35
10/20 CHARGERS	S	0	0	0	0.0	0.0	0	0	0	0	0	0	0	0	0	0	0	0	0	0	0	0	0	0	L	6-24
10/27 49ERS	S	2	2	0	0.0	0.0	0	0	0	0	0	0	0	0	0	0	0	0	0	0	0	0	0	0	L	10-42
11/10 at Titans	S	2	0	2	0.0	0.0	0	0	0	0	0	0	0	0	0	0	0	0	0	0	0	0	0	0	W	29-27
11/17 CARDINALS	S	2	2	0	0.0	0.0	1	2	0	0	0	0	0	0	0	0	0	0	0	0	0	0	0	0	L	14-27
11/24 at Texans	S	2	1	1	0.0	0.0	0	0	0	0	0	0	0	0	0	0	0	0	0	0	0	0	0	0	W	13-6
12/01 at Browns	S	3	2	1	0.0	0.0	0	0	0	0	0	0	0	0	0	0	0	0	0	0	0	0	0	0	W	32-28
12/05 TEXANS	S	0	0	0	0.0	0.0	0	0	0	0	0	0	0	0	0	0	0	0	0	0	0	0	0	0	W	27-20
12/15 BILLS	S	3	3	0	0.0	0.0	0	0	0	0	0	0	0	0	0	0	0	0	0	0	0	0	0	0	L	20-27
12/22 TITANS										IN	ACTI\	/E													L	16-20
2013 TOTALS	14-14	24	19	5	0.0	0.0	3	6	1	0	0	0	0	0	0	0	0	0	0	0	0	0	0	0		4-11

2014 GAME-BY-GAME REGULAR SEASON STATISTICS (JAGUARS)

					T/	ACKL	ES			IN.	TERC	EPT	IOI	NS	Ο.	. FU	IMB			Sī	Γ		MI:	SC		
OPPONENT		TK	S	Α	SK	YDS	TFL	YDS	QBH	NO	YDS	LG	TD	PD	FF	FR	YDS	ΤK	S	Α	FF I	FR	S	A		SCORE
09/07 at Eagles	S	1	1	0	0.0	0.0	0	0	0	0	0	0	0	0	0	0	0	0	0	0	0	0	0	0	L	17-34
09/14 at Redskins	S	5	1	4	0.0	0.0	0	0	0	0	0	0	0	0	0	0	0	0	0	0	0	0	0	0	L	10-41
09/21 COLTS	S	1	1	0	0.0	0.0	0	0	1	0	0	0	0	0	0	0	0	0	0	0	0	0	0	0	L	17-44
09/28 at Chargers	S	4	3	1	1.0	4.0	2	5	1	0	0	0	0	0	0	0	0	0	0	0	0	0	0	0	L	14-33
10/05 STEELERS	S	1	1	0	0.0	0.0	0	0	0	0	0	0	0	0	0	0	0	0	0	0	0	0	0	0	L	9-17
10/12 at Titans	S	2	2	0	0.0	0.0	1	1	0	0	0	0	0	0	0	0	0	0	0	0	0	0	0	0	L	14-16
10/19 BROWNS	S	2	2	0	0.0	0.0	1	3	0	0	0	0	0	0	0	0	0	0	0	0	0	0	0	0	W	24-6
10/26 DOLPHINS	S	1	0	1	0.0	0.0	0	0	0	0	0	0	0	0	0	0	0	0	0	0	0	0	0	0	L	13-27
11/02 at Bengals	S	1	1	0	0.0	0.0	0	0	0	0	0	0	0	1	0	0	0	0	0	0	0	0	0	0	L	23-33
11/09 COWBOYS	S	3	2	1	0.0	0.0	0	0	0	0	0	0	0	0	0	0	0	0	0	0	0	0	0	0	L	17-31
11/23 at Colts	S	2	0	2	0.0	0.0	0	0	0	0	0	0	0	0	0	0	0	0	0	0	0	0	0	0	L	3-23
11/30 GIANTS	S	2	2	0	0.0	0.0	0	0	0	0	0	0	0	0	0	0	0	0	0	0	0	0	0	0	W	25-24
12/07 TEXANS	S	2	2	0	0.0	0.0	0	0	0	0	0	0	0	0	0	0	0	0	0	0	0	0	0	0	L	13-27
12/14 at Ravens	S	4	3	1	0.0	0.0	0	0	0	0	0	0	0	0	0	0	0	0	0	0	0	0	0	0	L	12-20
12/18 TITANS										INA	ACTIV	Έ													W	21-13
12/28 at Texans										INA	ACTIV	Έ													L	17-23
2014 TOTALS	14-14	31	21	10	1.0	4.0	4	9	2	0	0	0	0	1	0	0	0	0	0	0	0	0	0	0		3-13

2015 GAME-BY-GAME REGULAR SEASON STATISTICS (JAGUARS)

					T	ACKL	ES			IN	ΓERC	EPT	101	IS	Ο.	FU	МВ			ST	•		MIS	SC		
OPPONENT		TK	S	Α	SK	YDS	TFL	YDS	QBH	NO	YDS	LG	TD	PD	FF	FR	YDS	ΤK	S	ΑI	FF	FR	S	Α		SCORE
09/13 PANTHERS	S	2	2	0	0.0	0.0	0	0	0	0	0	0	0	0	0	0	0	0	0	0	0	0	0	0	L	9-20
09/20 DOLPHINS	S	1	0	1	0.5	4.0	0	0	1	0	0	0	0	0	0	0	0	0	0	0	0	0	0	0	W	23-20
09/27 at Patriots	S	3	1	2	0.5	2.5	0	0	1	0	0	0	0	0	0	0	0	0	0	0	0	0	0	0	L	17-51
10/04 at Colts	S	2	1	1	0.0	0.0	0	0	0	0	0	0	0	0	0	0	0	0	0	0	0	0	0	0	L	13-16+
10/11 at Buccaneers	S	5	1	4	1.0	9.0	1	9	1	0	0	0	0	0	0	0	0	0	0	0	0	0	0	0	L	31-38
10/18 TEXANS	S	2	1	1	0.0	0.0	0	0	1	0	0	0	0	0	0	0	0	0	0	0	0	0	0	0	L	20-31
10/25 BILLS	S	2	2	0	0.0	0.0	2	5	0	0	0	0	0	0	0	0	0	0	0	0	0	0	0	0	W	34-31
11/08 at Jets	S	0	0	0	0.0	0.0	0	0	0	0	0	0	0	0	0	0	0	0	0	0	0	0	0	0	L	23-28
11/15 at Ravens	S	4	1	3	0.0	0.0	0	0	0	0	0	0	0	0	0	0	0	0	0	0	0	0	0	0	W	22-20
11/19 TITANS	S	2	2	0	0.0	0.0	1	3	0	0	0	0	0	1	0	0	0	0	0	0	0	0	0	0	W	19-13
11/29 CHARGERS	S	5	4	1	1.0	3.0	2	4	1	0	0	0	0	0	0	0	0	0	0	0	0	0	0	0	L	25-31
12/06 at Titans	S	2	1	1	0.0	0.0	0	0	0	0	0	0	0	0	0	0	0	0	0	0	0	0	0	0	L	39-42
12/13 COLTS	S	0	0	0	0.0	0.0	0	0	1	0	0	0	0	0	0	0	0	0	0	0	0	0	0	0	W	51-16
12/20 FALCONS	S	1	1	0	0.0	0.0	0	0	0	0	0	0	0	0	0	0	0	0	0	0	0	0	0	0	L	17-23
12/27 at Saints	S	3	2	1	0.0	0.0	0	0	0	0	0	0	0	0	0	0	0	0	0	0	0	0	0	0	L	27-38
01/03 at Texans	S	6	3	3	1.0	0.0	0	0	0	0	0	0	0	0	1	0	0	0	0	0	0	0	0	0	L	6-30
2015 TOTALS	16-16	40	22	18	4.0	18.5	6	21	6	0	0	0	0	1	1	0	0	0	0	0	0	0	0	0		5-11
+ - Overtime																										

2016 GAME-BY-GAME REGULAR SEASON STATISTICS (JAGUARS)

						Т	ACKL	.ES			IN	TERC	EPT	ION	IS	0	. FU	МВ		•	ST		ı	MIS	sc	•	
	OPPONENT		ΤK	S	A	SK	YDS	TFL	YDS	QBH	NO	YDS	LG	TD	PD	FF	FR	YDS	TK	S	A F	FF	R	S	Α		SCORE
09/11	PACKERS	S	0	0	0	0.0	0.0	0	0	0	0	0	0	0	0	0	0	0	0	0	0	0	0	0	0	L	23-27
09/18	at Chargers	S	4	4	0	0.0	0.0	1	2	0	0	0	0	0	0	0	0	0	0	0	0	0	0	0	0	L	14-38
09/25	RAVENS	S	0	0	0	0.0	0.0	0	0	0	0	0	0	0	0	0	0	0	0	0	0	0	0	0	0	L	17-19
10/02	COLTS	S	2	2	0	0.0	0.0	0	0	1	0	0	0	0	0	0	0	0	0	0	0	0	0	0	0	W	30-27
10/16	at Bears	S	4	4	0	0.0	0.0	0	0	0	0	0	0	0	0	0	0	0	0	0	0	0	0	0	0	W	17-16
10/23	RAIDERS	S	0	0	0	0.0	0.0	0	0	0	0	0	0	0	0	0	0	0	0	0	0	0	0	0	0	L	16-33
10/27	at Titans									RE	SER	VE/IN	JURE	D												L	22-36
11/06	at Chiefs									RE	SER	VE/IN	JURE	D												L	14-19
11/13	TEXANS									RE	SER	VE/IN	JURE	D												L	21-24
11/20	at Lions									RE	SER	VE/IN	JURE	D												L	19-26
11/27	at Bills									RE	SER	VE/IN	JURE	D												L	21-28
12/04	BRONCOS									RE	SER	VE/IN	JURE	D												L	10-20
12/11	VIKINGS									RE	SER	VE/IN	JURE	D												L	16-25
12/18	at Texans									RE	SER	VE/IN	JURE	D												L	20-21
12/24	TITANS									RE	SER	VE/IN	JURE	D												W	38-17
01/01	at Colts									RE	SER	VE/IN	JURE	D												L	20-24
2016	TOTALS	6-6	10	10	0	0.0	0.0	1	2	1	0	0	0	0	0	0	0	0	0	0	0	0	0	0	0		3-13



TERRANCE MITCHELL CORNERBACK



5-11 • 190 • Born: 07/14/92

Sacramento, Calif. • NFL Exp: Fourth Season (2nd with Chiefs)

GP/GS (Playoffs) 15/2 (1/1)

FA-16 • Oregon

- Fourth-year CB enters his second season with the Chiefs in 2017.
- Has appeared in 15 NFL games (two starts), logging 32 tackles (27 solo), nine passes defended, 1.0 sack, one interception, one quarterback hurry and one forced fumble.
- Spent time with the Houston Texans, Dallas Cowboys and Chicago Bears organizations across the 2014-15 seasons.
- Made his NFL debut with the Chicago Bears on Sept. 13, 2015 vs. the Green Bay Packers.
- Originally entered the NFL as a seventh-round pick (254th overall) by the Dallas Cowboys in the 2014 NFL Draft.

Transactions:

Signed to the Chiefs active roster (11/23/16) ... Signed to

the Kansas City practice squad (11/9/16) ... Released by the Chiefs (11/7/16) \dots Signed to the Chiefs active roster (10/18/16) ... Release by Kansas City (9/18/16) ... Signed to the Kansas City Chiefs practice squad (9/6/16) ... Released by the Houston Texans (9/3/16) ... Claimed off of waivers by the Houston Texans (6/13/16) ... Released by the Dallas Cowboys (6/10/16) ... Activated to the Dallas Cowboys active roster (12/18/15) ... Added to the Dallas Cowboys practice squad (12/2/15) ... Released from the Chicago Bears practice squad (11/23/15) ... Added to the Chicago Bears practice squad (11/18/15) ... Released by the Chicago Bears (11/17/15) ... Activated on the Chicago Bears active roster (10/13/14) ... Added to the Chicago Bears practice squad (9/1/14) ... Released by the Dallas Cowboys (8/30/14) ... Originally entered the NFL as a seventh-round pick (254th overall) by the Dallas Cowboys in the 2014 NFL Draft.

COLLEGE

A standout at the University of Oregon, Mitchell appeared in 40 games (38 starts) at cornerback ... Totaled 144 tackles (86 solo), 25 passes defended, seven interceptions, four forced fumbles and one fumble recovery ... Finished his career ranked tied-10th in school history in career passes defended.

PERSONAL

- Born May 17, 1992
- · Native of Sacramento, Calif.
- Attended Luther Burbank High School
- Earned Metro League Offensive MVP honors in 2009.
- First-team All-Metro cornerback in 2008
- · Also played basketball where he gathered first-team All-Metro League honors as a sophomore and junior.

	TEF	RR/	4٨	ICI	Ξ Λ	ΛΙ	TC	HEL	.L -	NF	L RI	EG	ULA	٩R	SE	A.	50	N.	STA	A T	2	T		2		
								ACKL					TERC					FU				ST	-		MIS	5C
Т	EAM	GP	GS	ΤK	S	Α	TFL	YDS	SK	YDS	QBH	NO	YDS	LG	TD	PD	FF	FR	YDS	TK	S	Α	FF	FR	S	Α
2014 E	Bears	0	0	0	0	0	0	0	0.0	0.0	0	0	0	0	0	0	0	0	0	0	0	0	0	0	0	0
2015 E	Bears	5	0	1	1	0	0	0	0.0	0.0	0	0	0	0	0	1	0	0	0	0	0	0	0	0	0	0
								Ì	Went	from	Bear	s to	Cowb	oys	i.											
2015 (Cowboys	3	0	12	9	3	0	0	1.0	13.0	1	1	-2	0	0	2	1	0	0	0	0	0	0	0	0	0
2016	Chiefs	7	2	19	17	2	0	0	0.0	0.0	0	0	0	0	0	6	0	0	0	0	0	0	0	0	0	0
NFL T	OTALS	15	2	32	27	5	0	0	1.0	13.0	1	1	-2	0	0	9	1	0	0	0	0	0	0	0	0	0

			T	ΞR	R	4/	NCE	E M	ITC	HE	LL -	NF	L P	LA	YC	FF	. ح	TΑ	צוד	TIC	2					
							-	ACKL					ITERC									ST			MIS	1
	TEAM	GP	GS	ΤK	S	Α	TFL	YDS	SK	YDS	QBH	NO	YDS	LG	TD	PD	FF	FR	YDS	TK	S	A	FF	FR	S	Α
2016	Chiefs	1	1	1	0	1	0	0	0.0	0.0	0	0	0	0	0	0	0	0	0	0	0	0	0	0	0	0
NFL TOTA	\LS	1	1	1	0	1	0	0	0.0	0.0	0	0	0	0	0	0	0	0	0	0	0	0	0	0	0	0

SINGLE-GAME HIGHS

Defensive Tackles 6 vs. Denver Broncos, Dec 25, 2016

5 vs. Oakland Raiders, Dec 08, 2016 5 vs. Washington Redskins, Jan 03, 2016

4 at San Diego Chargers, Jan 01, 2017 4 at Buffalo Bills, Dec 27, 2015

Sacks Pass Defenses 1 vs. Washington Redskins, Jan 03, 2016 3 vs. Tennessee Titans, Dec 18, 2016 2 vs. Oakland Raiders, Dec 08, 2016

TACKI FS

1 vs. Denver Broncos, Dec 25, 2016 1 at Buffalo Bills, Dec 27, 2015 1 vs. New York Jets, Dec 19, 2015

...1 more at 1.

Forced Fumbles 1 vs. Washington Redskins, Jan 03, 2016 Interceptions 1 vs. New York Jets, Dec 19, 2015

SINGLE-GAME HIGHS - POST SEASON

Defensive Tackles

1 vs. Pittsburgh Steelers, Jan 15, 2017

2014 GAME-BY-GAME REGULAR SEASON STATISTICS (BEARS)

				-	TACK	LES			INT	ERCEP1	IONS	5	О. Б	UMB		ST	_	M	1ISC		
	OPPONENT	TK S	A	SK	YDS	TFL	YDS	QBH	NO Y	DS LG	TD I	PD F	FF	R YDS	TK	SA	FF F	R	S A		SCORE
09/07	BILLS							F	PRACTI	CE SQU	AD									L	20-23+
09/14	at 49ers							F	PRACTI	CE SQU	AD									W	28-20
09/22	at Jets							F	PRACTI	CE SQU	AD									W	27-19
09/28	PACKERS							F	PRACTI	CE SQU	AD									L	17-38
10/05	at Panthers							F	PRACTI	CE SQU	AD									L	24-31
10/12	at Falcons							F	PRACTI	CE SQU	AD									W	27-13
10/19	DOLPHINS								INA	CTIVE										L	14-27
10/26	at Patriots								INA	CTIVE										L	23-51
11/09	at Packers								INA	CTIVE										L	14-55
11/16	VIKINGS								INA	CTIVE										W	21-13
11/23	BUCCANEERS								INA	CTIVE										W	21-13
11/27	at Lions								INA	CTIVE										L	17-34
12/04	COWBOYS								INA	CTIVE										L	28-41
12/15	SAINTS								INA	CTIVE										L	15-31
12/21	LIONS								INA	CTIVE										L	14-20
12/28	at Vikings								INA	CTIVE										L	9-13
2014	TOTALS	0 (0	0.0	0.0	0	0	0	0	0 0	0	0	0	0 0	0	0 0	0	0	0 0		5-11

2015 GAME-BY-GAME REGULAR SEASON STATISTICS (BEARS/COWBOYS)

INTERCEPTIONS O FILME

MISC

						ACKL	E5			11/4	IEKC	EPI	IUN	13	U.	FU	IND			3 I			IVI I	SC			
	OPPONENT		ΤK	S	A	SK	YDS	TFL	YDS	QBH	NO	YDS	LG	TD	PD	FF	FR	YDS	ΤK	S	A	FF	FR	S	Α		SCORE
09/13	PACKERS	Р	0	0	0	0.0	0.0	0	0	0	0	0	0	0	0	0	0	0	0	0	0	0	0	0	0	L	23-31
09/20	CARDINALS	Ρ	1	1	0	0.0	0.0	0	0	0	0	0	0	0	1	0	0	0	0	0	0	0	0	0	0	L	23-48
09/27	at Seahawks	Ρ	0	0	0	0.0	0.0	0	0	0	0	0	0	0	0	0	0	0	0	0	0	0	0	0	0	L	0-26
10/04	RAIDERS	Ρ	0	0	0	0.0	0.0	0	0	0	0	0	0	0	0	0	0	0	0	0	0	0	0	0	0	W	22-20
10/11	at Chiefs	Ρ	0	0	0	0.0	0.0	0	0	0	0	0	0	0	0	0	0	0	0	0	0	0	0	0	0	W	18-17
10/18	at Lions									PF	RACT	ICE S	QUA	.D												L	34-37+
11/01	VIKINGS									PF	RACT	ICE S	QUA	.D												L	20-23
11/09	at Chargers									PF	RACT	ICE S	QUA	.D												W	22-19
11/15	at Rams									PF	RACT	ICE S	QUA	.D												W	37-13
11/22	BRONCOS									PF	RACT	ICE S	QUA	.D												L	15-17
									We	nt fro	m Be	ears t	o Co	owb	oys												
11/26	PANTHERS									N	OT C	ON RO	STE	R												L	14-33
12/07	at Redskins									PF	RACT	ICE S	QUA	.D												W	19-16
12/13	at Packers									PF	RACT	ICE S	QUA	.D												L	7-28
12/19	JETS	Ρ	3	1	2	0.0	0.0	0	0	0	1	-2	-2	0	1	0	0	0	0	0	0	0	0	0	0	L	16-19
12/27	at Bills	Ρ	4	3	1	0.0	0.0	0	0	0	0	0	0	0	1	0	0	0	0	0	0	0	0	0	0	L	6-16
01/03	REDSKINS	Ρ	5	5	0	1.0	13.0	0	0	1	0	0	0	0	0	1	0	0	0	0	0	0	0	0	0	L	23-34
2015	TOTALS		13	10	3	1.0	13.0	0	0	1	1	-2	-2	0	3	1	0	0	0	0	0	0	0	0	0		5-11

2016 GAME-BY-GAME REGULAR SEASON STATISTICS (CHIEFS)

		TACKLES								IN	ΓERC	EPT	ION	S	Ο.	FUM	1B		S	Т		MIS	SC		
OPPONENT		ΤK	S	A	SK	YDS	TFL	YDS	QBH	NO	YDS	LG	TD	PD	FF	FR Y	'DS	ΤK	SA	FF	FR	S	Α	SC	ORE
09/11 CHARGERS									PF	RACT	ICE S	QUA	۸D										۷	V 33	3-27+
09/18 at Texans									PF	RACT	ICE S	QUA	۸D										L	. 1	2-19
09/25 JETS									PF	RACT	ICE S	QUA	۸D										٧	V 2	24-3
10/02 at Steelers									PF	RACT	ICE S	QUA	۸D										L	. 1	4-43
10/16 at Raiders									N	OT C	N RO	STE	R										٧	V 2	6-10
10/23 SAINTS										IN	ACTIV	Έ											٧	V 2	7-21
10/30 at Colts	Р	0	0	0	0.0	0.0	0	0	0	0	0	0	0	0	0	0	0	0	0 0	0	0	0	0 V	۷ 3	0-14
11/06 JAGUARS									PF	RACT	ICE S	QUA	ΔD										٧	V 1	9-14
11/13 at Panthers									PF	RACT	ICE S	QUA	۸D										V	V 2	0-17
11/20 BUCCANEERS									PF	RACT	ICE S	QUA	۱D										L	. 1	7-19
11/27 at Broncos	Р	0	0	0	0.0	0.0	0	0	0	0	0	0	0	0	0	0	0	0	0 0	0	0	0	0 V	V 30)-27+
12/04 at Falcons	Р	2	2	0	0.0	0.0	0	0	0	0	0	0	0	0	0	0	0	0	0 0	0	0	0	0 V	V 2	9-28
12/08 RAIDERS	S	5	5	0	0.0	0.0	0	0	0	0	0	0	0	2	0	0	0	0	0 0	0	0	0	0 V	V 2	1-13
12/18 TITANS	Р	2	1	1	0.0	0.0	0	0	0	0	0	0	0	3	0	0	0	0	0 0	0	0	0	0 L	. 1	7-19
12/25 BRONCOS	Р	6	5	1	0.0	0.0	0	0	0	0	0	0	0	1	0	0	0	0	0 0	0	0	0	0 V	V 3	3-10
01/01 at Chargers	S	4	4	0	0.0	0.0	0	0	0	0	0	0	0	0	0	0	0	0	0 0	0	0	0	0 V	V 3	7-27
2016 TOTALS 7	7-2	19	17	2	0.0	0.0	0	0	0	0	0	0	0	6	0	0	0	0	0	0	0	0	0	1	.2-4

+ - Overtime

	TACKLES OPPONENT TK S A SK YDS TFL YDS QE											TERC				_					S1	•		MI			
	OPPONEN	Γ	TK	S	A	SK	YDS	TFL	YDS	QBH	NO	YDS	LG	TD	PD	FF	FR	YDS	TK	S	A	FF	FR	S	A		SCORE
01/15	STEELERS	S	1	. 0	1	0.0	0.0	0	0	0	0	0	0	0	0	0	0	0	0	0	0	0	0	0	0	L	16-18
2016 T	OTALS	1-1	1	0	1	0.0	0.0	0	0	0	0	0	0	0	0	0	0	0	0	0	0	0	0	0	0)	0-1



MITCH MORSE CENTER



6-6 • 305 • Born: 04/21/92

Austin, Texas • NFL Exp: Third Season (3rd with Chiefs)

GP/GS (Playoffs) 31/31 (1/1)

D2-15 • Missouri

- \bullet Third-year center enters his third season in the NFL with the Chiefs in 2017.
- Named to the 2015 Pro Football Writer's Association All-Rookie Team.
- Originally entered the NFL as the second-round pick

(49th overall) by the Kansas City Chiefs in the 2015 NFL Draft.

Transactions: Originally entered the NFL as the secondround draft pick (49th overall) by the Kansas City Chiefs in the 2015 NFL Draft.

COLLEGE

Played in 52 games (39 starts) ... Saw action in every position on the offensive line ... Started every game he saw action in his final three seasons ... Named to the SEC Academic Honor Roll in 2012-13.

PERSONAL

- ESPN.com ranked him as the nation's No. 19 offensive tackle talent.
- Three-year starter on the offensive line and played defensive tackle.
- Earned first-team all-state honors as an offensive lineman each of his last two years.
- Earned academic all-state honor twice.

MITCH MORSE - NFL REGULAR SEASON STATISTICS

	TEAM	GP	GS
2015	Chiefs	15	15
2016	Chiefs	16	16
NFL		31	31
TOTA	I C		

MITCH MORSE - NFL PLAYOFF STATISTICS

	TEAM	GP (55
2015	Chiefs	0	0
2016	Chiefs	1	1
NFL		1	1
TOTA	LS		

2015 GAME-BY-GAME REGULAR SEASON STATISTICS (CHIEFS)

OPPONENT	P/S		W/L	SCORE
09/13 at Texans	S		W	27-20
09/17 BRONCOS	S		L	24-31
09/28 at Packers	S		L	28-38
10/04 at Bengals	S		L	21-36
10/11 BEARS	S		L	17-18
10/18 at Vikings	S		L	10-16
10/25 STEELERS	S		W	23-13
11/01 LIONS	S		W	45-10
11/15 at Broncos	S		W	29-13
11/22 at Chargers	S		W	33-3
11/29 BILLS	S		W	30-22
12/06 at Raiders		INACTIVE	W	34-20
12/13 CHARGERS	S		W	10-3
12/20 at Ravens	S		W	34-14
12/27 BROWNS	S		W	17-13
01/03 RAIDERS	S		W	23-17
2015 TOTALS	15-15		11-5	

2016 GAME-BY-GAME REGULAR SEASON STATISTICS (CHIEFS)

OPPONENT	P/S	W/L	SCORE
09/11 CHARGERS	S	W	33-27+
09/18 at Texans	S	L	12-19
09/25 JETS	S	W	24-3
10/02 at Steelers	S	L	14-43
10/16 at Raiders	S	W	26-10
10/23 SAINTS	S	W	27-21
10/30 at Colts	S	W	30-14
11/06 JAGUARS	S	W	19-14
11/13 at Panthers	S	W	20-17
11/20 BUCCANEERS	S	L	17-19
11/27 at Broncos	S	W	30-27+
12/04 at Falcons	S	W	29-28
12/08 RAIDERS	S	W	21-13
12/18 TITANS	S	L	17-19
12/25 BRONCOS	S	W	33-10
01/01 at Chargers	S	W	37-27
2016 TOTALS	16-16	12-4	
+ - Overtime			

2015 GAME-BY-GAME PLAYOFF STATISTICS (CHIEFS)

OPPONENT P/S		W/L	SCORE
01/09 at Texans	INACTIVE	W	30-0
01/16 at Patriots	INACTIVE	L	20-27
2015 TOTALS 0-0		1-1	

OPPONENT P/S	W/L	SCORE
01/15 STEELERS S	L	16-18
2016 TOTALS 1-1	0-1	



ERIC MURRAY DEFENSIVE BACK



5-11 • 199 • Born: 01/07/94

Milwaukee, Wis. • NFL Exp: Second Season (2nd with Chiefs)

GP/GS (Playoffs) 16/0 (1/0) D4b-16 • Minnesota

• Second-year defensive back enters his second year in the NFL with the Chiefs in 2017.

Transactions: Originally entered the NFL as the Chiefs fourth round (106th overall) pick of the 2016 NFL Draft.

COLLEGE

Played in 52 games (39 starts) ... Totaled 192 tackles (142 solo), including 7.0 tackles for loss, two interceptipons, 24 passes defensed, three forced fumbles, three fumble recoveries and two blocked kicks ... Senior year was named All-Big Ten Third Team.

PERSONAL

- Attended Riverside University High School in Milwuakee, Wis.
- Voted first-team all-state defensive back by the Associated Press.
- Named all-southeast region by Wisconsin Football Coaches Association.
- Played both cornerback and running back.

		L	ER	IC	N	IL	IRR.	AY	- N	IFL I	REG	UL	.AR	SE	A .	201	V <u>'</u>	ST,	4 <i>TI</i> 2	STI		2				
	TACKLES INTERCEPTIONS O. FUMB ST MISC															1										
'	TEAM GP GS TK S A TFL YDS SK YDS QBH NO YDS LG TD PD FF FR YDS TK S A FF FR S															Α										
2016	Chiefs	16	0	3	3	0	0	0	0.0	0.0	0	0	0	0	0	0	0	1	0	6	6	0	0	0	0	0
NFL TOTA	LS	16	0	3	3	0	0	0	0.0	0.0	0	0	0	0	0	0	0	1	0	6	6	0	0	0	0	0

				ı	ΕF	₹/¢	C N	1UR	RA	Y-	NFL	. Pl	LAY	ΌF	F	STA	47	רצו	כאור	,						
	TACKLES INTERCEPTIONS O. FUMB ST MISC TEAM GP GS TK S A TFL YDS SK YDS QBH NO YDS LG TD PD FF FR YDS TK S A FF FR S A																									
	TEAM	GP	GS	TK	S	Α	TFL	YDS	SK	YDS	QBH	NO	YDS	LG	TD	PD	FF	FR	YDS	TK	S	A	FF	FR	S	Α
2016	Chiefs	1	0	0	0	0	0	0	0.0	0.0	0	0	0	0	0	0	0	0	0	1	1	0	0	0	0	0
NFL TOTA	\LS	1	0	0	0	0	0	0	0.0	0.0	0	0	0	0	0	0	0	0	0	1	1	0	0	0	0	0

SINGLE-GAME HIGHS

Defensive Tackles 2 vs. Denver Broncos, Dec 25, 2016

Fumble Recoveries 1 vs. New York Jets, Sep 25, 2016

 $\textbf{Special Team Tackles} \ 1 \ \text{vs. Tennessee Titans, Dec} \ 18, 2016$

1 at San Diego Chargers, Jan 01, 2017

1 vs. Tampa Bay Buccaneers, Nov 20, 2016

1 at Indianapolis Colts, Oct 30, 2016

...3 more at 1.

SINGLE-GAME HIGHS - POST SEASON

Special Team Tackles

1 vs. Pittsburgh Steelers, Jan 15, 2017

2016 GAME-BY-GAME REGULAR SEASON STATISTICS (CHIEFS)

TACKLES											IN	TERC	EPT	ION	IS	0	. FU	МВ			Sī	Γ		MI	sc		
	OPPONENT		ΤK	S	A	SK	YDS	TFL	YDS	QBH	NO	YDS	LG	TD	PD	FF	FR	YDS	ΤK	S	Α	FF	FR	S	A		SCORE
09/11	CHARGERS	Р	0	0	0	0.0	0.0	0	0	0	0	0	0	0	0	0	0	0	1	1	0	0	0	0	0	W	33-27+
09/18	at Texans	Р	0	0	0	0.0	0.0	0	0	0	0	0	0	0	0	0	0	0	1	1	0	0	0	0	0	L	12-19
09/25	JETS	Р	0	0	0	0.0	0.0	0	0	0	0	0	0	0	0	0	1	0	0	0	0	0	0	0	0	W	24-3
10/02	at Steelers	Р	0	0	0	0.0	0.0	0	0	0	0	0	0	0	0	0	0	0	1	1	0	0	0	0	0	L	14-43
10/16	at Raiders	Р	0	0	0	0.0	0.0	0	0	0	0	0	0	0	0	0	0	0	0	0	0	0	0	0	0	W	26-10
10/23	SAINTS	Р	0	0	0	0.0	0.0	0	0	0	0	0	0	0	0	0	0	0	0	0	0	0	0	0	0	W	27-21
10/30	at Colts	Р	0	0	0	0.0	0.0	0	0	0	0	0	0	0	0	0	0	0	1	1	0	0	0	0	0	W	30-14
11/06	JAGUARS	Р	0	0	0	0.0	0.0	0	0	0	0	0	0	0	0	0	0	0	0	0	0	0	0	0	0	W	19-14
11/13	at Panthers	Р	0	0	0	0.0	0.0	0	0	0	0	0	0	0	0	0	0	0	0	0	0	0	0	0	0	W	20-17
11/20	BUCCANEERS	Р	0	0	0	0.0	0.0	0	0	0	0	0	0	0	0	0	0	0	1	1	0	0	0	0	0	L	17-19
11/27	at Broncos	Р	0	0	0	0.0	0.0	0	0	0	0	0	0	0	0	0	0	0	0	0	0	0	0	0	0	W	30-27+
12/04	at Falcons	Р	0	0	0	0.0	0.0	0	0	0	0	0	0	0	0	0	0	0	0	0	0	0	0	0	0	W	29-28
12/08	RAIDERS	Р	0	0	0	0.0	0.0	0	0	0	0	0	0	0	0	0	0	0	0	0	0	0	0	0	0	W	21-13
12/18	TITANS	Р	0	0	0	0.0	0.0	0	0	0	0	0	0	0	0	0	0	0	1	1	0	0	0	0	0	L	17-19
12/25	BRONCOS	Р	2	2	0	0.0	0.0	0	0	0	0	0	0	0	0	0	0	0	0	0	0	0	0	0	0	W	33-10
01/01	at Chargers	Р	1	1	0	0.0	0.0	0	0	0	0	0	0	0	0	0	0	0	0	0	0	0	0	0	0	W	37-27
2016	TOTALS		3	3	0	0.0	0.0	0	0	0	0	0	0	0	0	0	1	0	6	6	0	0	0	0	0		12-4

+ - Overtime

							TACK	LES			IN	ITERC	EP1	ΓION	IS	0	. FU	MB			S	Г		MI	sc	
	OPPONENT	Γ	ΤK	S	A	SK	YDS	TFL	YDS	QBH	NO	YDS	LG	TD	PD	FF	FR	YDS	TK	S	A	FF	FR	S	Α	SCORE
01/15	STEELERS	Р	0	0	0	0.0	0.0	0	0	0	0	0	0	0	0	0	0	0	1	1	0	0	0	0	0	L 16-18
2016	TOTALS		0	0	0	0.0	0.0	0	0	0	0	0	0	0	0	0	0	0	1	1	0	0	0	0	0	0-1



STEVEN NELSON CORNERBACK



5-11 • 194 • Born: 01/22/93

Warner Robins, Ga. • NFL Exp: Third Season (3rd with Chiefs)

GP/GS (Playoffs) 27/15 (3/1) D3b-15 • Oregon State

• Cornerback enters his third NFL season with Kansas City after originally beginning his career as the club's third-round selection (98th overall) of the 2015 NFL Draft.

Transactions:

Originally entered the NFL as the Chiefs third-round pick (98th overall) in the 2015 NFL Draft.

COLLEGE

Played in 25 games (21 starts) at Oregon State, tallying 122 tackles (85 solo), eight interceptions, including one returned 26 yards for a touchdown, 24 passes defensed and one quarterback pressure ... Nelson attended College of Sequoias prior to Oregon State and collected 71 tackles, 19 passes defensed and six interceptions in his two-year career between 2011-12.

PERSONAL

- An All-Middle Georgia selection at Northside as a returner after returning seven punts for touchdowns as a senior.
- Earned All-Middle Georgia defensive back honors as a senior with 30 tackles and seven interceptions.
- Also ran track in high school and was part of 4x100 relay team that finished first place in the county.
- Has a son, Steven Nelson III.
- Majored in sociology.

		57	ΤΕ	VE	N	N	ELS	ON	- /	VFL	RE	GU	LAF	3 2	ΈΑ	اكر	DN	2	TAT	75	TI	<u>C</u>	2			
								ACKLI					TERC			-	_	FU				ST	•		MIS	5C
	TEAM	GP	GS	ΤK	S	A	TFL	YDS	SK	YDS	QBH	NO	YDS	LG	TD	PD	FF	FR	YDS	ΤK	S	Α	FF	FR	S	Α
2015	Chiefs	12	0	1	1	0	0	0	0.0	0.0	0	0	0	0	0	0	0	0	0	7	7	0	0	0	0	0
2016	Chiefs	15	15	64	58	6	4	5	0.0	0.0	1	0	0	0	0	16	0	2	0	1	1	0	0	0	0	0
NFL TOTA	ALS	27	15	65	59	6	4	5	0.0	0.0	1	0	0	0	0	16	0	2	0	8	8	0	0	0	0	0

				5	ΤΕ	Ēν	ΈN	NE	LS	ON	- NF	FL F	PLA	YC)FF	.2	TΑ	T/2	TIC	2.2						
							Т	ACKL	ES			IN	TERC	EPT	ION	IS	0.	. FU	МВ			Sī	-		MIS	5C
	TEAM	GP	GS	ΤK	S	Α	TFL	YDS	SK	YDS	QBH	NO	YDS	LG	TD	PD	FF	FR	YDS	TK	S	A	FF	FR	S	Α
2015	Chiefs	2	0	0	0	0	0	0	0.0	0.0	0	0	0	0	0	1	0	0	0	0	0	0	0	0	0	0
2016	Chiefs	1	1	5	4	1	0	0	0.0	0.0	0	0	0	0	0	0	0	0	0	0	0	0	0	0	0	0
NFL TOTA	ALS	3	1	5	4	1	0	0	0.0	0.0	0	0	0	0	0	1	0	0	0	0	0	0	0	0	0	0

SINGLE-GAME HIGHS

Defensive Tackles 9 vs. New Orleans Saints, Oct 23, 2016

8 vs. Tennessee Titans, Dec 18, 2016 8 vs. San Diego Chargers, Sep 11, 2016 7 vs. Tampa Bay Buccaneers, Nov 20, 2016

6 at Atlanta Falcons, Dec 04, 2016

...1 more at 6.

Pass Defenses 3 vs. Oakland Raiders, Dec 08, 2016

3 vs. Jacksonville Jaguars, Nov 06, 2016 3 vs. New York Jets, Sep 25, 2016 2 at Indianapolis Colts, Oct 30, 2016

1 vs. Denver Broncos, Dec 25, 2016

...4 more at 1.

Fumble Recoveries 1 vs. Tampa Bay Buccaneers, Nov 20, 2016

1 vs. Jacksonville Jaguars, Nov 06, 2016

Tackles For Loss

1 vs. Tennessee Titans, Dec 18, 2016 1 vs. Oakland Raiders, Dec 08, 2016 1 at Carolina Panthers, Nov 13, 2016

...1 more at 1.

Special Team Tackles 3 vs. Buffalo Bills, Nov 29, 2015

1 vs. San Diego Chargers, Sep 11, 2016 1 vs. Oakland Raiders, Jan 03, 2016 1 at Baltimore Ravens, Dec 20, 2015

...2 more at 1.

SINGLE-GAME HIGHS - POST SEASON

Defensive Tackles 5 vs. Pittsburgh Steelers, Jan 15, 2017 **Pass Defenses** 1 at Houston Texans, Jan 09, 2016

2015 GAME-BY-GAME REGULAR SEASON STATISTICS (CHIEFS)

						•	TACK	LES			IN	TERC	EPT	TION	IS	Ο.	FU	МВ			ST	•		MI	sc		
	OPPONENT		TK	S	A	SK	YDS	TFL	YDS	QBH	NO	YDS	LG	TD	PD	FF	FR	YDS	ΤK	S	Α	FF	FR	S	A		SCORE
09/13	at Texans										11	NACTI	VΕ													W	27-20
09/17	BRONCOS										11	NACTI	VΕ													L	24-31
09/28	at Packers										11	NACTI	VΕ													L	28-38
10/04	at Bengals										11	NACTI	٧E													L	21-36
10/11	BEARS	Р	0	0	0	0.0	0.0	0	0	0	0	0	0	0	0	0	0	0	0	0	0	0	0	0	0	L	17-18
10/18	at Vikings	Р	0	0	0	0.0	0.0	0	0	0	0	0	0	0	0	0	0	0	1	1	0	0	0	0	0	L	10-16
10/25	STEELERS	Р	1	1	0	0.0	0.0	0	0	0	0	0	0	0	0	0	0	0	0	0	0	0	0	0	0	W	23-13
11/01	LIONS	Р	0	0	0	0.0	0.0	0	0	0	0	0	0	0	0	0	0	0	0	0	0	0	0	0	0	W	45-10
11/15	at Broncos	Р	0	0	0	0.0	0.0	0	0	0	0	0	0	0	0	0	0	0	0	0	0	0	0	0	0	W	29-13
11/22	at Chargers	Р	0	0	0	0.0	0.0	0	0	0	0	0	0	0	0	0	0	0	0	0	0	0	0	0	0	W	33-3
11/29	BILLS	Р	0	0	0	0.0	0.0	0	0	0	0	0	0	0	0	0	0	0	3	3	0	0	0	0	0	W	30-22
12/06	at Raiders	Р	0	0	0	0.0	0.0	0	0	0	0	0	0	0	0	0	0	0	0	0	0	0	0	0	0	W	34-20
12/13	CHARGERS	Р	0	0	0	0.0	0.0	0	0	0	0	0	0	0	0	0	0	0	1	1	0	0	0	0	0	W	10-3
12/20	at Ravens	Р	0	0	0	0.0	0.0	0	0	0	0	0	0	0	0	0	0	0	1	1	0	0	0	0	0	W	34-14
12/27	BROWNS	Р	0	0	0	0.0	0.0	0	0	0	0	0	0	0	0	0	0	0	0	0	0	0	0	0	0	W	17-13
01/03	RAIDERS	Ρ	C	0	0	0.0	0.0	0	0	0	0	0	0	0	0	0	0	0	1	1	0	0	0	0	0	W	23-17
2015	TOTALS		1	1	0	0.0	0.0	0	0	0	0	0	0	0	0	0	0	0	7	7	0	0	0	0	0		11-5


2016 GAME-BY-GAME REGULAR SEASON STATISTICS (CHIEFS)

					Т	ACKL	.ES			IN.	TERC	EP1	ΓΙΟΙ	NS	0	. FU	МВ			S1	Γ		MIS	SC		
OPPONENT		ΤK	S	A	SK	YDS	TFL	YDS	QBH	NO	YDS	LG	TD	PD	FF	FR	YDS	ΤK	S	Α	FF	FR	S	A		SCORE
09/11 CHARGERS	S	8	8	0	0.0	0.0	1	2	0	0	0	0	0	0	0	0	0	1	1	0	0	0	0	0	W	33-27+
09/18 at Texans	S	1	1	0	0.0	0.0	0	0	0	0	0	0	0	0	0	0	0	0	0	0	0	0	0	0	L	12-19
09/25 JETS	S	3	3	0	0.0	0.0	0	0	0	0	0	0	0	3	0	0	0	0	0	0	0	0	0	0	W	24-3
10/02 at Steelers	S	2	2	0	0.0	0.0	0	0	0	0	0	0	0	0	0	0	0	0	0	0	0	0	0	0	L	14-43
10/16 at Raiders	S	3	1	2	0.0	0.0	0	0	0	0	0	0	0	0	0	0	0	0	0	0	0	0	0	0	W	26-10
10/23 SAINTS	S	9	8	1	0.0	0.0	0	0	0	0	0	0	0	0	0	0	0	0	0	0	0	0	0	0	W	27-21
10/30 at Colts	S	2	2	0	0.0	0.0	0	0	0	0	0	0	0	2	0	0	0	0	0	0	0	0	0	0	W	30-14
11/06 JAGUARS	S	2	2	0	0.0	0.0	0	0	1	0	0	0	0	3	0	1	0	0	0	0	0	0	0	0	W	19-14
11/13 at Panthers	S	6	4	2	0.0	0.0	1	1	0	0	0	0	0	1	0	0	0	0	0	0	0	0	0	0	W	20-17
11/20 BUCCANEERS	S	7	7	0	0.0	0.0	0	0	0	0	0	0	0	1	0	1	0	0	0	0	0	0	0	0	L	17-19
11/27 at Broncos										IN	ACTI\	/E													W	30-27+
12/04 at Falcons	S	6	6	0	0.0	0.0	0	0	0	0	0	0	0	1	0	0	0	0	0	0	0	0	0	0	W	29-28
12/08 RAIDERS	S	2	2	0	0.0	0.0	1	1	0	0	0	0	0	3	0	0	0	0	0	0	0	0	0	0	W	21-13
12/18 TITANS	S	8	7	1	0.0	0.0	1	1	0	0	0	0	0	1	0	0	0	0	0	0	0	0	0	0	L	17-19
12/25 BRONCOS	S	2	2	0	0.0	0.0	0	0	0	0	0	0	0	1	0	0	0	0	0	0	0	0	0	0	W	33-10
01/01 at Chargers	S	3	3	0	0.0	0.0	0	0	0	0	0	0	0	0	0	0	0	0	0	0	0	0	0	0	W	37-27
2016 TOTALS	15-15	64	58	6	0.0	0.0	4	5	1	0	0	0	0	16	0	2	0	1	1	0	0	0	0	0		12-4

+ - Overtime

							TACK	LES			IN	TERC	EPT	ION	IS	0	. FU	MB			S	Γ		МΙ	sc		
	OPPONENT	Γ	ΤK	S	A	SK	YDS	TFL	YDS	QBH	NO	YDS	LG	TD	PD	FF	FR	YDS	ΤK	S	A	FF	FR	S	A		SCORE
01/09	at Texans	Р	0	0	0	0.0	0.0	0	0	0	0	0	0	0	1	0	0	0	0	0	0	0	0	0	0	W	30-0
01/16	at Patriots	Ρ	0	0	0	0.0	0.0	0	0	0	0	0	0	0	0	0	0	0	0	0	0	0	0	0	0	L	20-27
2015	TOTALS		0	0	0	0.0	0.0	0	0	0	0	0	0	0	1	0	0	0	0	0	0	0	0	0	0		1-1

						TACK	LES			IN	TERC	EP1	TION	IS	0	. FU	MB			S	Γ		МΙ	SC	
OPPONEN	Т	TK	S	A	SK	YDS	TFL	YDS	QBH	NO	YDS	LG	TD	PD	FF	FR	YDS	TK	S	Α	FF	FR	S	Α	SCORE
01/15 STEELERS	S	5	4	1	0.0	0.0	0	0	0	0	0	0	0	0	0	0	0	0	0	0	0	0	0	0	L 16-18
2016 TOTALS	1-1	5	4	1	0.0	0.0	0	0	0	0	0	0	0	0	0	0	0	0	0	0	0	0	0	0	0-1



DADI NICOLAS LINEBACKER



6-3 • 235 • Born: 09/29/92

Port-au-Prince, Haiti • NFL Exp: Second Season (2nd with Chiefs)

GP/GS (Playoffs) 11/0 (0/0) D6b-16 • Virginia Tech

• Second-year linebacker enters his second year in the NFL with Kansas City in 2017.

Transactions:

Originally entered as the NFL as the Chiefs sixth round pick (203rd overall) of the 2016 NFL Draft.

COLLEGE

Played in all 49 games (26 starts) ... Totaled 166 tackles (87 solo), including 36.0 tackles for loss, 17.5 sacks, three forced fumbles and four fumble recoveries ... Voted to All-ACC Third Team in 2015.

PERSONAL

- Attended Atlantic High School in Delray Beach, Fla.
- Born in Port-au-Prince, Haiti.
- Graduated with a degree in sociology.

		L	DA	DΙ	Ν	IC	OL	.AS	- /	IFL .	REC	iUL	AR	SE	EA.	50	N I	ς <i>Τ</i> ,	ATI.	57	IC	2				
							-	ACKL					ITERC			_	_					Sī			MIS	1
	TEAM	GP	GS	TK	S	A	TFL	YDS	SK	YDS	QBH	NO	YDS	LG	TD	PD	FF	FR	YDS	ΤK	S	A	FF	FR	S	Α
2016	Chiefs	11	0	0	0	0	0	0	0.0	0.0	0	0	0	0	0	1	0	0	0	0	0	0	0	0	0	0
NFL TOTA	ALS	11	0	0	0	0	0	0	0.0	0.0	0	0	0	0	0	1	0	0	0	0	0	0	0	0	0	0

					DA	41	DI N	IICC	DLA	- 24	NFL	. PI	LAY	OF	FF.	ST	47	75	TICS	2						
	TACKLES INTERCEPTIONS O. FUMB ST MIS TEAM GP GS TK S A TFL YDS SK YDS QBH NO YDS LG TD PD FF FR YDS TK S A FF FR S																									
	TEAM	GP	GS	ΤK	S	A	TFL	YDS	SK	YDS	QBH	NO	YDS	LG	TD	PD	FF	FR	YDS	TK	S	A	FF	FR	S	Α
2016	Chiefs	0	0	0	0	0	0	0	0.0	0.0	0	0	0	0	0	0	0	0	0	0	0	0	0	0	0	0
NFL TOTA	LS	0	0	0	0	0	0	0	0.0	0.0	0	0	0	0	0	0	0	0	0	0	0	0	0	0	0	0

SINGLE-GAME HIGHS

Pass Defenses 1 at Indianapolis Colts, Oct 30, 2016

2016 GAME-BY-GAME REGULAR SEASON STATISTICS (CHIEFS)

							TACK	LES			IN	TERC	EPT	ION	IS	0.	FU	МВ			Sī	Γ		MIS	sc		
0	PPONENT		ΤK	S	Α	SK	YDS	TFL	YDS	QBH	NO	YDS	LG	TD	PD	FF	FR	YDS	ΤK	S	Α	FF	FR	S	A		SCORE
09/11 C	HARGERS	Р	0	0	0	0.0	0.0	0	0	0	0	0	0	0	0	0	0	0	0	0	0	0	0	0	0	W	33-27+
09/18 a	t Texans										11	NACTI\	/E													L	12-19
09/25 JE	ETS	Р	0	0	0	0.0	0.0	0	0	0	0	0	0	0	0	0	0	0	0	0	0	0	0	0	0	W	24-3
10/02 a	t Steelers	Р	0	0	0	0.0	0.0	0	0	0	0	0	0	0	0	0	0	0	0	0	0	0	0	0	0	L	14-43
10/16 a	t Raiders	Р	0	0	0	0.0	0.0	0	0	0	0	0	0	0	0	0	0	0	0	0	0	0	0	0	0	W	26-10
10/23 S	SAINTS	Р	0	0	0	0.0	0.0	0	0	0	0	0	0	0	0	0	0	0	0	0	0	0	0	0	0	W	27-21
10/30 a	t Colts	Р	0	0	0	0.0	0.0	0	0	0	0	0	0	0	1	0	0	0	0	0	0	0	0	0	0	W	30-14
11/06 JA	AGUARS										II.	NACTI\	/E													W	19-14
11/13 a	t Panthers	Р	0	0	0	0.0	0.0	0	0	0	0	0	0	0	0	0	0	0	0	0	0	0	0	0	0	W	20-17
11/20 B	BUCCANEERS										11	NACTI\	/E													L	17-19
11/27 a	t Broncos	Р	0	0	0	0.0	0.0	0	0	0	0	0	0	0	0	0	0	0	0	0	0	0	0	0	0	W	30-27+
12/04 a	t Falcons										11	NACTI\	/E													W	29-28
12/08 R	RAIDERS										II.	NACTI\	/E													W	21-13
12/18 T	TTANS	Р	0	0	0	0.0	0.0	0	0	0	0	0	0	0	0	0	0	0	0	0	0	0	0	0	0	L	17-19
12/25 B	RONCOS	Р	0	0	0	0.0	0.0	0	0	0	0	0	0	0	0	0	0	0	0	0	0	0	0	0	0	W	33-10
01/01 a	t Chargers	Р	0	0	0	0.0	0.0	0	0	0	0	0	0	0	0	0	0	0	0	0	0	0	0	0	0	W	37-27
2016 TO	OTALS		0	0	0	0.0	0.0	0	0	0	0	0	0	0	1	0	0	0	0	0	0	0	0	0	0		12-4

+ - Overtime

	TACKLES	INTERCEPTIONS	O. FUMB	ST	MISC
OPPONENT	TK S A SK YDS TFL YDS QBH	NO YDS LG TD PD	FF FR YDS	TK S A FF FR	S A SCORE
01/15 STEELERS		RESERVE/INJURED			L 16-18
2016 TOTALS	0 0 0 0.0 0.0 0 0 0	0 0 0 0 0	0 0 0	00000	0 0 0-1



RAKEEM NUNEZ-ROCHES DEFENSIVE LINEMAN



6-2 • 307 • Born: 07/03/93

Dangriga, Belize • NFL Exp: Third Season (3rd with Chiefs)

GP/GS (Playoffs) 18/5 (1/0) D6-15 • Southern Mississippi

- Third-year defensive lineman enters his third season with the Kansas City Chiefs in 2017.
- Drafted by the Chiefs with the 217th overall pick in the sixth-round of the 2015 NFL Draft.

Transactions:

Signed to the Chiefs active roster (10/18/16) ... Released by the Chiefs (10/18/16) ... Signed to the Chiefs practice squad (9/20/16) ... Released by Kansas City (9/20/16) ... Originally entered the NFL as the Chiefs sixth-round pick (217th overall) in the 2015 NFL Draft.

COLLEGE

Played in 31 games (24 starts) at Southern Miss, recording 105 tackles (57 solo), including 22 for a loss, 1.0 sack and seven quarterback pressures ... Also added one force fumble, a blocked kick and a blocked field goal ... Medical redshirted as a junior after participating in two games ... Named first-team All-Conference USA as a senior ... Earned Honorable Mention All-Conference USA as a sophmore ... Awarded Conference USA All-Freshman team accolades.

PERSONAL

- Named three-star defensive lineman by ESPN, Rivals.com and Scout.com in high school
- Picked second-team all-area by the Opelika-Auburn News and was an Alabama Top 50 player, ranking No. 39, by the Tuscaloosa News
- Helped the team finish 9-2 in 2010 and captured the Region 3 6A Championship.
- Earned all-state accolades in basketball and voted best pitcher in baseball.
- Majored in biological sciences.

	RAK	(EE	Ξ / /	N	UI	VE	Z-I	ROC	HE	- 2	NFL	L R	EGl	JL	4R	SE	ĒA.	SC	2 NG	TA	47	7/2	STI	C		
							T	ACKLI	ES			IN	TERC	EPT	ION	S	0.	FU	МВ			ST	•		MIS	5C
	TEAM	GP	GS	TK	S	A	TFL	YDS	SK	YDS	QBH	NO	YDS	LG	TD	PD	FF	FR	YDS	ΤK	S	A	FF	FR	S	Α
2015	Chiefs	7	0	4	4	0	0	0	0.0	0.0	0	0	0	0	0	0	0	0	0	0	0	0	0	0	0	0
2016	Chiefs	11	5	23	14	9	5	18	1.0	8.0	3	0	0	0	0	0	0	0	0	0	0	0	0	0	0	0
NFL TOTA	\LS	18	5	27	18	9	5	18	1.0	8.0	3	0	0	0	0	0	0	0	0	0	0	0	0	0	0	0

		R	Ak	Œ	ΞΛ	И	NU	NE	Z-R	OC	HES	- 1	V <i>FL</i>	PL	.A\	YO!	FF	57	AT	157	7/	2	-			
							-	ACKL					ITERC			_	_	FU				Sī			MIS	1
	TEAM	GP	GS	ΤK	S	Α	TFL	YDS	SK	YDS	QBH	NO	YDS	LG	TD	PD	FF	FR	YDS	TK	S	A	FF	FR	S	Α
2015	Chiefs	0	0	0	0	0	0	0	0.0	0.0	0	0	0	0	0	0	0	0	0	0	0	0	0	0	0	0
2016	Chiefs	1	0	1	0	1	0	0	0.0	0.0	0	0	0	0	0	0	0	0	0	0	0	0	0	0	0	0
NFL TOTA	ALS	1	0	1	0	1	0	0	0.0	0.0	0	0	0	0	0	0	0	0	0	0	0	0	0	0	0	0

SINGLE-GAME HIGHS

Defensive Tackles 6 at Denver Broncos, Nov 27, 2016

5 vs. Tampa Bay Buccaneers, Nov 20, 2016 4 at San Diego Chargers, Jan 01, 2017 4 at Carolina Panthers, Nov 13, 2016 2 vs. Detroit Lions, Nov 01, 2015 Tackles For Loss 2 at Denver Broncos, Nov 27, 2016

1 vs. Denver Broncos, Dec 25, 2016 1 vs. Oakland Raiders, Dec 08, 2016 1 vs. Tampa Bay Buccaneers, Nov 20, 2016

Sacks 1 vs. Oakland Raiders, Dec 08, 2016

SINGLE-GAME HIGHS - POST SEASON

Defensive Tackles

1 vs. Pittsburgh Steelers, Jan 15, 2017

2015 GAME-BY-GAME REGULAR SEASON STATISTICS (CHIEFS)

							TACK					TERC			-		FUN				ST			MI:	sc		
	OPPONENT		ΤK	S	A	SK	YDS	TFL	YDS	QBH	NO	YDS	LG	TD	PD	FF	FR '	YDS	ΤK	S	Α	FF	FR	S	A		SCORE
09/13	at Texans										IN	NACTI\	/E													W	27-20
09/17	BRONCOS										IN	NACTI\	/E													L	24-31
09/28	at Packers										IN	NACTI\	/E													L	28-38
10/04	at Bengals										IN	NACTI\	/E													L	21-36
10/11	BEARS										IN	NACTI\	/E													L	17-18
10/18	at Vikings	Р	1	1	0	0.0	0.0	0	0	0	0	0	0	0	0	0	0	0	0	0	0	0	0	0	0	L	10-16
10/25	STEELERS	Р	0	0	0	0.0	0.0	0	0	0	0	0	0	0	0	0	0	0	0	0	0	0	0	0	0	W	23-13
11/01	LIONS	Ρ	2	2	0	0.0	0.0	0	0	0	0	0	0	0	0	0	0	0	0	0	0	0	0	0	0	W	45-10
11/15	at Broncos	Ρ	0	0	0	0.0	0.0	0	0	0	0	0	0	0	0	0	0	0	0	0	0	0	0	0	0	W	29-13
11/22	at Chargers	Р	1	1	0	0.0	0.0	0	0	0	0	0	0	0	0	0	0	0	0	0	0	0	0	0	0	W	33-3
11/29	BILLS	Ρ	0	0	0	0.0	0.0	0	0	0	0	0	0	0	0	0	0	0	0	0	0	0	0	0	0	W	30-22
12/06	at Raiders	Р	0	0	0	0.0	0.0	0	0	0	0	0	0	0	0	0	0	0	0	0	0	0	0	0	0	W	34-20
12/13	CHARGERS										١N	NACTI\	/E													W	10-3
12/20	at Ravens										IN	NACTI\	/E													W	34-14
12/27	BROWNS										IN	NACTI\	/E													W	17-13
01/03	RAIDERS										IN	NACTI\	/E													W	23-17
2015	TOTALS		4	4	0	0.0	0.0	0	0	0	0	0	0	0	0	0	0	0	0	0	0	0	0	0	0		11-5

2016 GAME-BY-GAME REGULAR SEASON STATISTICS (CHIEFS)

					Т	ACKL	ES			IN	TERC	EPT	ION	IS	ο.	FUM	1B		:	ST		МІ	sc		
OPPONENT		ΤK	S	A	SK	YDS	TFL	YDS	QBH	NO	YDS	LG	TD	PD	FF	FR Y	'DS	ΤK	S	A FF	FR	S	Α		SCORE
09/11 CHARGERS										١N	IACTI\	/E												W	33-27+
09/18 at Texans									PF	RAC	TICE S	QUA	۱D											L	12-19
09/25 JETS									PF	RAC	TICE S	QUA	۱D											W	24-3
10/02 at Steelers									PF	RAC	TICE S	QUA	۱D											L	14-43
10/16 at Raiders									N	OT (ON RC	STE	R											W	26-10
10/23 SAINTS	Р	0	0	0	0.0	0.0	0	0	0	0	0	0	0	0	0	0	0	0	0	0 (0	0	0	W	27-21
10/30 at Colts	Р	0	0	0	0.0	0.0	0	0	1	0	0	0	0	0	0	0	0	0	0	0 (0	0	0	W	30-14
11/06 JAGUARS	Р	1	1	0	0.0	0.0	0	0	0	0	0	0	0	0	0	0	0	0	0	0 (0	0	0	W	19-14
11/13 at Panthers	S	4	1	3	0.0	0.0	0	0	0	0	0	0	0	0	0	0	0	0	0	0 (0	0	0	W	20-17
11/20 BUCCANEERS	S	5	3	2	0.0	0.0	1	4	0	0	0	0	0	0	0	0	0	0	0	0 (0	0	0	L	17-19
11/27 at Broncos	S	6	5	1	0.0	0.0	2	2	0	0	0	0	0	0	0	0	0	0	0	0 (0	0	0	W	30-27+
12/04 at Falcons	Р	1	0	1	0.0	0.0	0	0	0	0	0	0	0	0	0	0	0	0	0	0 (0	0	0	W	29-28
12/08 RAIDERS	Р	1	1	0	1.0	8.0	1	8	1	0	0	0	0	0	0	0	0	0	0	0 (0	0	0	W	21-13
12/18 TITANS	S	0	0	0	0.0	0.0	0	0	0	0	0	0	0	0	0	0	0	0	0	0 (0	0	0	L	17-19
12/25 BRONCOS	S	1	1	0	0.0	0.0	1	4	1	0	0	0	0	0	0	0	0	0	0	0 (0	0	0	W	33-10
01/01 at Chargers	Р	4	2	2	0.0	0.0	0	0	0	0	0	0	0	0	0	0	0	0	0	0 (0	0	0	W	37-27
2016 TOTALS	11-5	23	14	9	1.0	8.0	5	18	3	0	0	0	0	0	0	0	0	0	0	0 0	0	0	0		12-4
+ - Overtime																									

2015 GAME-BY-GAME PLAYOFF STATISTICS (CHIEFS)

	TACKLES	INTERCEPTIONS	O. FUMB	ST	MISC	
OPPONENT	TK S A SK YDS TFL YDS QBH	NO YDS LG TD PD	FF FR YDS	TK S A FF FR	SA	SCORE
01/09 at Texans		INACTIVE			١	V 30-0
01/16 at Patriots		INACTIVE				L 20-27
2015 TOTALS	0 0 0 0.0 0.0 0 0	0 0 0 0	0 0 0	00000	0 0	1-1

		_	-	_								•		_							_	-	,			
							TACK					ITERC			_						S	Т		МΙ		
	OPPONEN'	Т	TK	S	Α	SK	YDS	TFL	YDS	QBH	NO	YDS	LG	TD	PD	FF	FR	YDS	ΤK	S	A	FF	FR	S	A	SCORE
01/15	STEELERS	Ρ	1	0	1	0.0	0.0	0	0	0	0	0	0	0	0	0	0	0	0	0	0	0	0	0	0 1	_ 16-18
2016	TOTALS		- 1	n	1	0.0	0.0	0	0	0	0	0	0	0	0	O	0	0	n	n	n	n	n	n	n	0-1



RON PARKER DEFENSIVE BACK



6-0 • 206 • Born: 08/17/87

St. Helena Island, S.C. • NFL Exp: Seventh Season (5th with Chiefs)

GP/GS (Playoffs) 74/48 (4/3) W (SEA)-13 • Newberry

- Seventh-year defensive back joined the Chiefs via waivers from Seattle prior to the start of the 2013 regular season.
- Played 74 games (48 starts) with 240 tackles (210 solo), 7.0 sacks (-33.0), 39 passes defensed, seven interceptions returned for 45 yards, five forced fumbles and two fumble recoveries.
- His 7.0 sacks ranks first in franchise history for sacks by a defensive back.
- Originally signed with the Seattle Seahawks as an undrafted free agent on July 26, 2011.
- Recorded his first-career interception on a QB Terrelle Pryor pass at Oakland (12/15/13), returning it for 15 yards
- Tallied six tackles in his first-career start against San Diego (12/29/14).
- Has appeared in four postseason games, compiling 15 tackles (10 solo) and one special teams tackle.

Transactions:

Signed by the Chiefs (3/16/2015) ... Claimed by Kansas City via waivers from Seattle (9/1/13) ... Released by Seattle (8/31/13) ... Signed with Seattle (1/15/13) ... Added to Seattle's practice squad (12/31/12) ... Released by Seattle (12/28/12) ... Signed with Seattle from Carolina's practice squad (12/5/12) ... Added to Carolina's practice squad (11/7/12) ... Released by Carolina (11/5/12) ... Signed to Carolina's active roster from the practice squad (10/17/12) ... Added to Carolina's practice squad (10/10/12) ... Released by Carolina (10/8/12) ... Signed to Carolina's active roster from the practice squad (10/6/12) ... Added to Carolina's practice squad (9/2/12) ... Released by Seattle (8/26/12) ... Claimed by Seattle via waivers from Oakland (10/24/11) ... Released by Oakland (10/22/11) ... Signed to Oakland's active roster from the practice squad (10/1/11) ... Added to Oakland's practice squad (9/26/11) ... Released by Seattle (9/22/11) ... Added to Seattle's practice squad (9/5/11) ... Released by Seattle (8/31/11) ... Signed with Seattle as an undrafted free agent (7/26/11).

COLLEGE

Led the South Atlantic Conference in interceptoins (five) and fumble recoveries (three) in 2010, while racking up 59 tackles ... Led the team in tackles (83), led the team and conference in interceptions (six) and passes defensed (13) in 2009 ... Majored in sports management at Newberry College.

PERSONAL

• Prepped at Beaufort High School in Beaufort, S.C.

		R	2 N	IP)	4RF	(E	R -	NF	L F	REG	ULA	4R	SE	45	O	V <u>'</u>	ST_{λ}	A7	רצוי	Γ	2					
							TAC	KLE	5			IN.	TERC	EPT	101	ıs	0.	FU	МВ			ST			MIS	5C
	TEAM	GP	GS	TK	S	Α	TFL	YDS	SK	YDS	QBH	NO	YDS	LG	TD	PD	FF	FR	YDS	ΤK	S	A	FF	FR	S	Α
2011	Raiders	3	0	0	0	0	0	0	0.0	0.0	0	0	0	0	0	0	0	0	0	0	0	0	0	0	0	0
							į,	Went	fror	n Rai d	ders t	o S e	eaha	wks												
2011	Seahawks	2	0	0	0	0	0	0	0.0	0.0	0	0	0	0	0	0	0	0	0	0	0	0	0	0	0	0
2012	Panthers	3	0	0	0	0	0	0	0.0	0.0	0	0	0	0	0	0	0	0	0	1	1	0	0	0	0	0
							V	Vent	from	Pant	hers	to S	eaha	wk	5 .											
2012	Seahawks	2	0	0	0	0	0	0	0.0	0.0	0	0	0	0	0	0	0	0	0	2	2	0	0	0	0	0
2013	Chiefs	16	1	7	7	0	0	0	1.0	3.0	0	2	29	15	0	3	1	2	20	10	10	0	0	1	0	0
2014	Chiefs	16	15	94	84	10	2	18	1.0	14.0	1	1	10	10	0	12	1	0	0	0	0	0	0	0	0	0
2015	Chiefs	16	16	78	67	11	6	17	5.0	16.0	5	3	5	5	0	12	1	0	0	0	0	0	0	0	0	0
2016	Chiefs	16	16	61	52	9	1	1	0.0	0.0	0	1	1	1	0	12	2	0	0	0	0	0	0	0	0	0
NFL	TOTALS	74	48	240	210	30	9	36	7.0	33.0	6	7	45	15	0	39	5	2	20	13	13	0	0	1	0	0

					RC	וכ	V P	ARK	(EF	? - N	IFL .	PL	4 <i>YC</i>	DFF	- 2	TA	TL	ST	ICS							
							T/	ACKLI	ES			IN	TERC	EPT	TION	IS	0.	FU	МВ			ST	•		MIS	5C
	TEAM	GP	GS	TK	S	A	TFL	YDS	SK	YDS	QBH	NO	YDS	LG	TD	PD	FF	FR	YDS	ΤK	S	A	FF	FR	S	Α
2013	Chiefs	1	0	0	0	0	0	0	0.0	0.0	0	0	0	0	0	0	0	0	0	1	1	0	0	0	0	0
2015	Chiefs	2	2	10	6	4	0	0	0.0	0.0	0	0	0	0	0	0	0	0	0	0	0	0	0	0	0	0
2016	Chiefs	1	1	5	4	1	0	0	0.0	0.0	0	0	0	0	0	0	0	0	0	0	0	0	0	0	0	0
NFL TOTA	\LS	4	3	15	10	5	0	0	0.0	0.0	0	0	0	0	0	0	0	0	0	1	1	0	0	0	0	0

SINGLE-GAME HIGHS

Defensive Tackles	11 vs. Seattle Seahawks, Nov 16, 2014 10 at Arizona Cardinals, Dec 07, 2014 9 vs. Tennessee Titans, Dec 18, 2016 8 at Cincinnati Bengals, Oct 04, 2015 8 at Buffalo Bills, Nov 09, 2014	Tackles For Loss	2 vs. Detroit Lions, Nov 01, 2015 1 at Houston Texans, Sep 18, 2016 1 vs. Cleveland Browns, Dec 27, 2015 1 at Baltimore Ravens, Dec 20, 2015 4 more at 1.
Sacks	2 vs. Detroit Lions, Nov 01, 2015 1 vs. Oakland Raiders, Jan 03, 2016 1 at Baltimore Ravens, Dec 20, 2015 1 vs. San Diego Chargers, Dec 13, 2015 2 more at 1.	Interceptions	1 vs. Tennessee Titans, Dec 18, 2016 1 vs. Oakland Raiders, Jan 03, 2016 1 at Denver Broncos, Nov 15, 2015 4 more at 1. 5 15 at Oakland Raiders, Dec 15, 2013
Pass Defenses	3 at Buffalo Bills, Nov 09, 2014 2 vs. New York Jets, Sep 25, 2016 2 at Denver Broncos, Nov 15, 2015 2 vs. Detroit Lions, Nov 01, 20154 more at 2.	Special Team Tackles	14 at San Diego Chargers, Dec 29, 2013 10 vs. Los Angeles Rams, Oct 26, 2014 5 at Minnesota Vikings, Oct 18, 2015 1 vs. Tennessee Titans, Dec 18, 2016 4 at Washington Redskins, Dec 08, 2013
Forced Fumbles Fumble Recoverie	2 vs. New Orleans Saints, Oct 23, 2016 1 vs. Oakland Raiders, Jan 03, 2016 1 at Buffalo Bills, Nov 09, 2014 1 vs. Dallas Cowboys, Sep 15, 2013 5 1 at Washington Redskins, Dec 08, 2013 1 vs. Dallas Cowboys, Sep 15, 2013	Special reality recides	2 at Buffalo Bills, Dec 16, 2012 1 vs. Indianapolis Colts, Dec 22, 2013 1 vs. Cleveland Browns, Oct 27, 2013 1 vs. Oakland Raiders, Oct 13, 2013 4 more at 1.

SINGLE-GAME HIGHS - POST SEASON

Defensive Tackles 6 at New England Patriots, Jan 16, 2016
5 vs. Pittsburgh Steelers, Jan 15, 2017
4 at Houston Texans, Jan 09, 2016

Special Team Tackles 1 at Indianapolis Colts, Jan 04, 2014

4 at Houston Texans, Jan 09, 2016

2011 GAME-BY-GAME REGULAR SEASON STATISTICS (RAIDERS/SEAHAWKS)

						•	TAC	KLE	S			11	NTER	CE	PTI	ON	S	0	. FU	JMB			Sī	Γ		МΙ	sc		
	OPPONENT		ΤK	S	A	SK	YD	ST	EL.	YDS	QBH	NC	YD	S	LG .	ΤD	PD	FF	FR	YDS	TK	S	Α	FF	FR	S	Α		SCORE
09/12	at Broncos											NOT	ON	RO	STE	R												W	23-20
09/18	at Bills										1	NOT	ON	RO	STE	R												L	35-38
09/25	JETS										ı	NOT	ON	RO	STE	R												W	34-24
10/02	PATRIOTS	Ρ	0	0	0	0.0	0	.0	0	0	0	C)	0	0	0	0	0	0	0	C	0 (0	0	0	0	0	L	19-31
10/09	at Texans	Ρ	0	0	0	0.0	0	.0	0	0	0	C)	0	0	0	0	0	0	0	C	0 (0	0	0	0	0	W	25-20
10/16	BROWNS	Р	0	0	0	0.0	0	.0	0	0	0	C)	0	0	0	0	0	0	0	C	0 (0	0	0	0	0	W	24-17
										Wer	nt fror	n R a	aidei	rs 1	to S	eal	aw	ks.											
10/23	at Browns										ı	NOT	ON	RO	STE	R												L	3-6
10/30	BENGALS												NAC	ΓIV	Έ													L	12-34
11/06	at Cowboys												NAC	ΓIV	Έ													L	13-23
11/13	RAVENS												NAC	ΓIV	Έ													W	22-17
11/20	at Rams												NAC	ΓIV	Έ													W	24-7
11/27	REDSKINS												NAC	ΓIV	Έ													L	17-23
12/01	EAGLES	Ρ	0	0	0	0.0	0	.0	0	0	0	C)	0	0	0	0	0	0	0	C	0 (0	0	0	0	0	W	31-14
12/12	RAMS	Р	0	0	0	0.0	0	.0	0	0	0	C)	0	0	0	0	0	0	0	C	0 (0	0	0	0	0	W	30-13
2011	TOTALS		0	0	0	0.0	0	.0	0	0	0	0)	0	0	0	0	0	0	0	C	0	0	0	0	0	0		8-6

2012 GAME-BY-GAME REGULAR SEASON STATISTICS (PANTHERS/SEAHAWKS)

							TACK					ITERC			-		FU			ST			MIS			
	OPPONENT	1	ГК	S	A	SK	YDS	TFL	YDS	QBH	NO	YDS	LG	TD	PD	FF	FR	YDS	TK S	5 A	FF	FR	S	A		SCORE
09/09	at Buccaneers										NOT	ON R	OSTE	R											L	10-16
09/16	SAINTS										NOT	ON R	OSTE	R											W	35-27
09/20	GIANTS									1	NOT	ON R	OSTE	R											L	7-36
09/30	at Falcons									1	NOT	ON R	OSTE	R											L	28-30
10/07	SEAHAWKS	Р	0	0	0	0.0	0.0	0	0	0	0	0	0	0	0	0	0	0	1	1 0	0	0	0	0	L	12-16
10/21	COWBOYS	Р	0	0	0	0.0	0.0	0	0	0	0	0	0	0	0	0	0	0	0	0 0	0	0	0	0	L	14-19
10/28	at Bears	Р	0	0	0	0.0	0.0	0	0	0	0	0	0	0	0	0	0	0	0	0 0	0	0	0	0	L	22-23
11/04	at Redskins										- 1	NACTI	VE												W	21-13
									Wen	t from	Pai	nther	s to	Sea	hav	vks.										
11/11	JETS									1	NOT	ON R	OSTE	R											W	28-7
11/25	at Dolphins									1	NOT	ON R	OSTE	R											L	21-24
12/02	at Bears									1	NOT	ON R	OSTE	R											W	23-17+
12/09	CARDINALS										- 1	NACTI	VE												W	58-0
12/16	at Bills	Р	0	0	0	0.0	0.0	0	0	0	0	0	0	0	0	0	0	0	2	2 0	0	0	0	0	W	50-17
12/23	49ERS	Р	0	0	0	0.0	0.0	0	0	0	0	0	0	0	0	0	0	0	0	0 0	0	0	0	0	W	42-13
2012	TOTALS		0	0	0	0.0	0.0	0	0	0	0	0	0	0	0	0	0	0	3	3 0	0	0	0	0		7-7

2013 GAME-BY-GAME REGULAR SEASON STATISTICS (CHIEFS)

					-	TACK	LES			IN	TERC	EPT	ION	IS	0	. FU	МВ		9	ST			MI	sc		
OPPONENT		ΤK	S	A	SK	YDS	TFL	YDS	QBH	NO	YDS	LG	TD	PD	FF	FR	YDS	TK	S	A	FF	FR	S	A		SCORE
09/08 at Jaguars	Р	0	0	0	0.0	0.0	0	0	0	0	0	0	0	0	0	0	0	1	1	0	0	0	0	0	W	28-2
09/15 COWBOYS	Р	1	1	0	1.0	3.0	0	0	0	0	0	0	0	0	1	1	0	0	0	0	0	0	0	0	W	17-16
09/19 at Eagles	Р	0	0	0	0.0	0.0	0	0	0	0	0	0	0	0	0	0	0	1	1	0	0	0	0	0	W	26-16
09/29 GIANTS	Р	0	0	0	0.0	0.0	0	0	0	0	0	0	0	0	0	0	0	1	1	0	0	0	0	0	W	31-7
10/06 at Titans	Р	0	0	0	0.0	0.0	0	0	0	0	0	0	0	0	0	0	0	0	0	0	0	0	0	0	W	26-17
10/13 RAIDERS	Р	0	0	0	0.0	0.0	0	0	0	0	0	0	0	0	0	0	0	1	1	0	0	0	0	0	W	24-7
10/20 TEXANS	Р	0	0	0	0.0	0.0	0	0	0	0	0	0	0	0	0	0	0	0	0	0	0	0	0	0	W	17-16
10/27 BROWNS	Р	0	0	0	0.0	0.0	0	0	0	0	0	0	0	0	0	0	0	1	1	0	0	1	0	0	W	23-17
11/03 at Bills	Р	0	0	0	0.0	0.0	0	0	0	0	0	0	0	0	0	0	0	0	0	0	0	0	0	0	W	23-13
11/17 at Broncos	Р	0	0	0	0.0	0.0	0	0	0	0	0	0	0	0	0	0	0	0	0	0	0	0	0	0	L	17-27
11/24 CHARGERS	Р	0	0	0	0.0	0.0	0	0	0	0	0	0	0	0	0	0	0	0	0	0	0	0	0	0	L	38-41
12/01 BRONCOS	Р	0	0	0	0.0	0.0	0	0	0	0	0	0	0	0	0	0	0	0	0	0	0	0	0	0	L	28-35
12/08 at Redskins	Р	0	0	0	0.0	0.0	0	0	0	0	0	0	0	0	0	1	20	4	4	0	0	0	0	0	W	45-10
12/15 at Raiders	Р	0	0	0	0.0	0.0	0	0	0	1	15	15	0	1	0	0	0	0	0	0	0	0	0	0	W	56-31
12/22 COLTS	Р	0	0	0	0.0	0.0	0	0	0	0	0	0	0	0	0	0	0	1	1	0	0	0	0	0	L	7-23
12/29 at Chargers	S	6	6	0	0.0	0.0	0	0	0	1	14	14	0	2	0	0	0	0	0	0	0	0	0	0	L	24-27+
2013 TOTALS	16-1	7	7	0	1.0	3.0	0	0	0	2	29	15	0	3	1	2	20	10	10	0	0	1	0	0		11-5
+ - Overtime																										

2014 GAME-BY-GAME REGULAR SEASON STATISTICS (CHIEFS)

					- 17	ACKL	ES			IN	IEKC	EP I	IOI	45	U.	. FU	MR			5 I			MI	SC		
OPPONENT		TK	S	A	SK	YDS	TFL	YDS	QBH	NO	YDS	LG	TD	PD	FF	FR	YDS	ΤK	S	A	FF	FR	S	A		SCORE
09/07 TITANS	S	6	6	0	0.0	0.0	0	0	0	0	0	0	0	1	0	0	0	0	0	0	0	0	0	0	L	10-26
09/14 at Broncos	Р	7	7	0	0.0	0.0	0	0	0	0	0	0	0	0	0	0	0	0	0	0	0	0	0	0	L	17-24
09/21 at Dolphins	S	2	2	0	0.0	0.0	0	0	0	0	0	0	0	0	0	0	0	0	0	0	0	0	0	0	W	34-15
09/29 PATRIOTS	S	4	4	0	0.0	0.0	0	0	0	0	0	0	0	0	0	0	0	0	0	0	0	0	0	0	W	41-14
10/05 at 49ers	S	7	5	2	0.0	0.0	0	0	0	0	0	0	0	1	0	0	0	0	0	0	0	0	0	0	L	17-22
10/19 at Chargers	S	3	1	2	0.0	0.0	0	0	0	0	0	0	0	1	0	0	0	0	0	0	0	0	0	0	W	23-20
10/26 RAMS	S	4	4	0	1.0	14.0	1	14	1	1	10	10	0	1	0	0	0	0	0	0	0	0	0	0	W	34-7
11/02 JETS	S	7	6	1	0.0	0.0	0	0	0	0	0	0	0	1	0	0	0	0	0	0	0	0	0	0	W	24-10
11/09 at Bills	S	8	6	2	0.0	0.0	0	0	0	0	0	0	0	3	1	0	0	0	0	0	0	0	0	0	W	17-13
11/16 SEAHAWKS	S	11	11	0	0.0	0.0	0	0	0	0	0	0	0	0	0	0	0	0	0	0	0	0	0	0	W	24-20
11/20 at Raiders	S	7	6	1	0.0	0.0	0	0	0	0	0	0	0	0	0	0	0	0	0	0	0	0	0	0	L	20-24
11/30 BRONCOS	S	5	5	0	0.0	0.0	0	0	0	0	0	0	0	1	0	0	0	0	0	0	0	0	0	0	L	16-29
12/07 at Cardinals	S	10	9	1	0.0	0.0	1	4	0	0	0	0	0	0	0	0	0	0	0	0	0	0	0	0	L	14-17
12/14 RAIDERS	S	5	5	0	0.0	0.0	0	0	0	0	0	0	0	2	0	0	0	0	0	0	0	0	0	0	W	31-13
12/21 at Steelers	S	4	4	0	0.0	0.0	0	0	0	0	0	0	0	0	0	0	0	0	0	0	0	0	0	0	L	12-20
12/28 CHARGERS	S	4	3	1	0.0	0.0	0	0	0	0	0	0	0	1	0	0	0	0	0	0	0	0	0	0	W	19-7
2014 TOTALS	16-15	94	84	10	1.0	14.0	2	18	1	1	10	10	0	12	1	0	0	0	0	0	0	0	0	0		9-7

2015 GAME-BY-GAME REGULAR SEASON STATISTICS (CHIEFS)

					T.	ACKL	ES			IN.	TERC	EPT	101	1S	Ο.	. FU	MB			ST			MI	sc		
OPPONENT		ΤK	S	Α	SK	YDS	TFL	YDS	QBH	NO	YDS	LG	TD	PD	FF	FR	YDS	ΤK	S	ΑI	FF	FR	S	A		SCORE
09/13 at Texans	S	4	2	2	0.0	0.0	0	0	0	0	0	0	0	1	0	0	0	0	0	0	0	0	0	0	W	27-20
09/17 BRONCOS	S	6	6	0	0.0	0.0	0	0	0	0	0	0	0	0	0	0	0	0	0	0	0	0	0	0	L	24-31
09/28 at Packers	S	6	6	0	0.0	0.0	0	0	0	0	0	0	0	0	0	0	0	0	0	0	0	0	0	0	L	28-38
10/04 at Bengals	S	8	5	3	0.0	0.0	0	0	0	0	0	0	0	0	0	0	0	0	0	0	0	0	0	0	L	21-36
10/11 BEARS	S	2	2	0	0.0	0.0	0	0	0	0	0	0	0	2	0	0	0	0	0	0	0	0	0	0	L	17-18
10/18 at Vikings	S	4	4	0	0.0	0.0	0	0	0	1	5	5	0	2	0	0	0	0	0	0	0	0	0	0	L	10-16
10/25 STEELERS	S	3	1	2	0.0	0.0	0	0	0	0	0	0	0	0	0	0	0	0	0	0	0	0	0	0	W	23-13
11/01 LIONS	S	4	4	0	2.0	9.0	2	9	2	0	0	0	0	2	0	0	0	0	0	0	0	0	0	0	W	45-10
11/15 at Broncos	S	5	4	1	0.0	0.0	0	0	0	1	0	0	0	2	0	0	0	0	0	0	0	0	0	0	W	29-13
11/22 at Chargers	S	3	3	0	0.0	0.0	1	1	0	0	0	0	0	1	0	0	0	0	0	0	0	0	0	0	W	33-3
11/29 BILLS	S	5	5	0	0.0	0.0	0	0	0	0	0	0	0	1	0	0	0	0	0	0	0	0	0	0	W	30-22
12/06 at Raiders	S	7	7	0	0.0	0.0	0	0	0	0	0	0	0	0	0	0	0	0	0	0	0	0	0	0	W	34-20
12/13 CHARGERS	S	4	4	0	1.0	3.0	1	3	1	0	0	0	0	0	0	0	0	0	0	0	0	0	0	0	W	10-3
12/20 at Ravens	S	4	2	2	1.0	3.0	1	3	1	0	0	0	0	0	0	0	0	0	0	0	0	0	0	0	W	34-14
12/27 BROWNS	S	7	7	0	0.0	0.0	1	1	0	0	0	0	0	0	0	0	0	0	0	0	0	0	0	0	W	17-13
01/03 RAIDERS	S	6	5	1	1.0	1.0	0	0	1	1	0	0	0	1	1	0	0	0	0	0	0	0	0	0	W	23-17
2015 TOTALS	16-16	78	67	11	5.0	16.0	6	17	5	3	5	5	0	12	1	0	0	0	0	0	0	0	0	0		11-5

2016 GAME-BY-GAME REGULAR SEASON STATISTICS (CHIEFS)

					Т	ACKL	.ES			IN.	TERC	EP1	IOI	NS	0	. FU	ІМВ			SI	Г		MI	SC		
OPPONENT		ΤK	S	A	SK	YDS	TFL	YDS	QBH	NO	YDS	LG	TD	PD	FF	FR	YDS	ΤK	S	A	FF	FR	S	Α		SCORE
09/11 CHARGERS	S	4	3	1	0.0	0.0	0	0	0	0	0	0	0	1	0	0	0	0	0	0	0	0	0	0	W	33-27+
09/18 at Texans	S	5	3	2	0.0	0.0	1	1	0	0	0	0	0	1	0	0	0	0	0	0	0	0	0	0	L	12-19
09/25 JETS	S	3	3	0	0.0	0.0	0	0	0	0	0	0	0	2	0	0	0	0	0	0	0	0	0	0	W	24-3
10/02 at Steelers	S	2	1	1	0.0	0.0	0	0	0	0	0	0	0	0	0	0	0	0	0	0	0	0	0	0	L	14-43
10/16 at Raiders	S	5	4	1	0.0	0.0	0	0	0	0	0	0	0	1	0	0	0	0	0	0	0	0	0	0	W	26-10
10/23 SAINTS	S	7	7	0	0.0	0.0	0	0	0	0	0	0	0	1	2	0	0	0	0	0	0	0	0	0	W	27-21
10/30 at Colts	S	3	2	1	0.0	0.0	0	0	0	0	0	0	0	0	0	0	0	0	0	0	0	0	0	0	W	30-14
11/06 JAGUARS	S	2	2	0	0.0	0.0	0	0	0	0	0	0	0	1	0	0	0	0	0	0	0	0	0	0	W	19-14
11/13 at Panthers	S	4	4	0	0.0	0.0	0	0	0	0	0	0	0	0	0	0	0	0	0	0	0	0	0	0	W	20-17
11/20 BUCCANEERS	S	4	4	0	0.0	0.0	0	0	0	0	0	0	0	1	0	0	0	0	0	0	0	0	0	0	L	17-19
11/27 at Broncos	S	4	3	1	0.0	0.0	0	0	0	0	0	0	0	0	0	0	0	0	0	0	0	0	0	0	W	30-27+
12/04 at Falcons	S	2	2	0	0.0	0.0	0	0	0	0	0	0	0	0	0	0	0	0	0	0	0	0	0	0	W	29-28
12/08 RAIDERS	S	4	4	0	0.0	0.0	0	0	0	0	0	0	0	1	0	0	0	0	0	0	0	0	0	0	W	21-13
12/18 TITANS	S	9	9	0	0.0	0.0	0	0	0	1	1	1	0	1	0	0	0	0	0	0	0	0	0	0	L	17-19
12/25 BRONCOS	S	0	0	0	0.0	0.0	0	0	0	0	0	0	0	1	0	0	0	0	0	0	0	0	0	0	W	33-10
01/01 at Chargers	S	3	1	2	0.0	0.0	0	0	0	0	0	0	0	1	0	0	0	0	0	0	0	0	0	0	W	37-27
2016 TOTALS	16-16	61	52	9	0.0	0.0	1	1	0	1	1	1	0	12	2	0	0	0	0	0	0	0	0	0		12-4

+ - Overtime

2013 GAME-BY-GAME PLAYOFF STATISTICS (CHIEFS)

							TACK	LES			IN	ITERC	EPT	ION	S	0	. FU	МВ			S	Γ		МΙ	SC		
	OPPONE	NT	ΤK	S	A	SK	YDS	TFL	YDS	QBH	NO	YDS	LG	TD	PD	FF	FR	YDS	ΤK	S	A	FF	FR	S	Α	SCORI	E
01/04	at Colts	Ρ	0	0	0	0.0	0.0	0	0	0	0	0	0	0	0	0	0	0	1	1	0	0	0	0	0	L 44-45	
2013	TOTALS		0	0	0	0.0	0.0	0	0	0	0	0	0	0	0	0	0	0	1	1	0	0	0	0	0	0-1	

2015 GAME-BY-GAME PLAYOFF STATISTICS (CHIEFS)

	16 at Patriots S 6 4 2 0					TACK	LES			IN	TERC	EPT	ION	IS	0.	. FU	МВ			Sī	Γ		MI	sc		
OPPONENT	Г	TK	S	A	SK	YDS	TFL	YDS	QBH	NO	YDS	LG	TD	PD	FF	FR	YDS	ΤK	S	Α	FF	FR	S	A		SCORE
01/09 at Texans	S	4	2	2	0.0	0.0	0	0	0	0	0	0	0	0	0	0	0	0	0	0	0	0	0	0	W	30-0
01/16 at Patriots	S	6	4	2	0.0	0.0	0	0	0	0	0	0	0	0	0	0	0	0	0	0	0	0	0	0	L	20-27
2015 TOTALS	2-2	10	6	4	0.0	0.0	0	0	0	0	0	0	0	0	0	0	0	0	0	0	0	0	0	0		1-1

	OPPONENT TK S A SK 01/15 STEELERS S 5 4 1 0.0									IN	ITERC	EPT	TION	IS	0	. FU	MB			S.	Т		ΜI	SC		
OPPONEN	Т	T	S	Α	SK	YDS	TFL	YDS	QBH	NO	YDS	LG	TD	PD	FF	FR	YDS	ΤK	S	A	FF	FR	S	Α		SCORE
01/15 STEELERS	S	į	5 4	1	0.0	0.0	0	0	0	0	0	0	0	0	0	0	0	0	0	0	0	0	0	0	L	16-18
2016 TOTALS	1-1		5 4	1	0.0	0.0	0	0	0	0	0	0	0	0	0	0	0	0	0	0	0	0	0	0		0-1



MARCUS PETERS CORNERBACK



6-0 • 197 • Born: 01/09/93

Oakland, Calif. • NFL Exp: Third Season (3rd with Chiefs)

GP/GS (Playoffs) 31/31 (3/3)

D1-15 • Washington

- Cornerback begins his third NFL season in Kansas City in 2017 after originally joining Kansas City as the club's first-round selection (18th overall) of the 2015 NFL Draft.
- On his first career play from scrimmage, Peters intercepted Texans QB Brian Hoyer on the Houston seven yard line to set up a Chiefs Touchdown.
- Was named AFC defensive player of the week following a two-interception performance against the Jets in Week 3 of the 2016 season. Peters also recorded a pair of interceptions the preceeding week which brought him halfway to a then league-leading four interceptions through three weeks.
- Intercepted Peyton Manning at Arrowhead stadium for a 55-yard return for a touchdown on Thursday Night Football in the second game of his career.
- Named the NFL Defensive Rookie of the Month for December 2015, a month in which he recorded a league-leading four interceptions and 10 passes defensed as well as 16 total tackles and a 93-yard interception return for touchdown in December.
- Named AP Defensive Rookie of the Year following the 2015 season
- Earned his first trip to the Pro Bowl following his rookie season in 2015. Was additionally named to the 2016 Pro Bowl roster for the second-straight year.
- Named to the 2015 Pro Football Writer's Association All-

Rookie Team. The PFWA also named Peters the Defensive Rookie of the Year, becoming the first Chiefs player since CB/PR Dale Carter in 1992. Other Kansas City winners of the award were CB James Marsalis (AFL 1969) and LB Derrick Thomas (1989). Was additionally named to the PFWA's 2016 squad, joining Eric Berry, Travis Kelce and Tyreek Hill. Peters gathered All-AFC honors in addition to the All-NFL nod.

- For the first time in his career, Peters was named a first-team AP All-Pro cornerback after a phenomenal 2016-17 regular season campaign.
- Was voted All-Pro cornerback by Sporting News following the 2016 regular season.
- Winner of the Mack Lee Hill Award, given to the Chiefs top rookie or first-year player following the 2015 season.
- Received All-Pro honors after having 60 tackles (53 solo), eight interceptions returned for 280 yards, which ranks as the ninth-most return yards in NFL history and first in Chiefs history, 26 passes defended which was also a number one ranking in franchise history, two tackles for loss and one forced fumble.

Transactions:

Originally entered the NFL as the Chiefs first-round pick (18th overall) in the 2015 NFL Draft.

COLLEGE

Played in 34 games (27 starts) at Washington, recording 129 tackles (95 solo), 9.5 tackles for loss, 1.0 sacks (-7 yards), 11 interceptions returned for 72 yards, including one touchdown, 35 passes defensed, three fumble recoveries, one forced fumble and one quarterback pressure ... Named to NFL.com's Midseason All-American team in 2014 ... Redshirted his freshman season in 2011.

PERSONAL

- Attended McClymonds High School in Oakland, Calif.
- Named the MVP of the Oakland Athletic League as a senior in 2010.
- Led McClymonds to a 12-0 season as a senior, the first ever perfect season in school history.
- Tallied seven interceptions as a senior and also scored six touchdowns on kick or punt returns.
- Listed as the No. 69 cornerback prospect in the country by scout.com.
- Named first-team all-state by rivals.com (SectionSports.com) and ESPN.com (CalHiSports.com).
- · Awarded No. 30 cornerback in the nation and No. 43 prospect (all positions) in California by rivals.com.

		M	Αŀ	RCL	צע	PE	TE	RS	- N	FL .	REC	iUl	LAR	SE	A	50	N	57	ATI	57	7/	<u></u>	5			
							TA	CKLE	S			IN	ITERO	EPT	ION	S	0.	. FU	МВ			ST	•		MI	5C
	TEAM	GP	GS	TK	S	Α	TFL	YDS	SK	YDS	QBH	NO	YDS	LG	TD	PD	FF	FR	YDS	ΤK	S	Α	FF	FR	S	Α
2015	Chiefs	16	16	60	53	7	2	4	0.0	0.0	0	8	280	90t	2	26	1	0	0	0	0	0	0	0	0	0
2016	Chiefs	15	15	45	35	10	0	0	0.0	0.0	0	6	63	28	0	20	1	3	31	0	0	0	0	0	0	0
NFL TOTA	LS	31	31	105	88	17	2	4	0.0	0.0	0	14	343	90t	2	46	2	3	31	0	0	0	0	0	0	0

				M	AF	?(בטב	PE	TE	RS -	- NF	L F	PLA	YC	FF	57	ΓΑ	<i>ZIT</i>	TIC	2						
								ACKL I					TERC			_	_	FU				ST	•		MIS	1
	TEAM	GP	GS	TK	S	A	TFL	YDS	SK	YDS	QBH	NO	YDS	LG	TD	PD	FF	FR	YDS	ΤK	S	Α	FF	FR	S	Α
2015	Chiefs	2	2	9	6	3	0	0	0.0	0.0	0	1	2	2	0	3	0	0	0	0	0	0	0	0	0	0
2016	Chiefs	1	1	6	4	2	0	0	0.0	0.0	0	0	0	0	0	1	0	0	0	0	0	0	0	0	0	0
NFL TOTA	ALS	3	3	15	10	5	0	0	0.0	0.0	0	1	2	2	0	4	0	0	0	0	0	0	0	0	0	0

SINGLE-GAME HIGHS

Defensive Tackles 7 vs. Jacksonville Jaguars, Nov 06, 2016 **Tackles For Loss** 1 vs. Oakland Raiders, Jan 03, 2016

7 at Houston Texans, Sep 18, 2016 1 vs. Chicago Bears, Oct 11, 2015 7 vs. Chicago Bears, Oct 11, 2015 Interceptions 2 vs. New York Jets, Sep 25, 2016

...1 more at 7. 2 at Houston Texans, Sep 18, 2016

Pass Defenses4 at Carolina Panthers, Nov 13, 20162 at Baltimore Ravens, Dec 20, 20154 at Houston Texans, Sep 18, 20161 at San Diego Chargers, Jan 01, 2017

4 at Baltimore Ravens, Dec 20, 20157 more at 1.1 more at 4. Interception Return Yards 93 at Baltimore Ravens, Dec 20, 2015

Forced Fumbles 1 at Carolina Panthers, Nov 13, 2016 58 at Oakland Raiders, Dec 06, 2015

1 at Oakland Raiders, Dec 06, 2015 55 vs. Denver Broncos, Sep 17, 2015 Fumble Recoveries 1 at Carolina Panthers, Nov 13, 2016 47 at Houston Texans, Sep 18, 2016

1 vs. Jacksonville Jaguars, Nov 06, 2016 46 vs. Cleveland Browns, Dec 27, 2015 1 vs. New Orleans Saints, Oct 23, 2016

SINGLE-GAME HIGHS - POST SEASON

Defensive Tackles 6 vs. Pittsburgh Steelers, Jan 15, 2017 **Interceptions** 1 at Houston Texans, Jan 09, 2016

5 at New England Patriots, Jan 16, 2016 Interception Return Yards 2 at Houston Texans, Jan 09, 2016

4 at Houston Texans, Jan 09, 2016

Pass Defenses 2 at New England Patriots, Jan 16, 2016

1 vs. Pittsburgh Steelers, Jan 15, 2017 1 at Houston Texans, Jan 09, 2016

2015 GAME-BY-GAME REGULAR SEASON STATISTICS (CHIEFS)

					T	ACKI	_ES			IN	TERC	EPT	ION	S	Ο.	FU	МВ		S	Т		MI	SC		
OPPONENT		TK	S	A	SK	YDS	TFL	YDS	QBH	NO	YDS	LG	TD	PD	FF	FR	YDS	ΤK	SA	FF	FR	S	A		SCORE
09/13 at Texans	S	7	5	2	0.0	0.0	0	0	0	1	0	0	0	3	0	0	0	0	0 0	0	0	0	0	W	27-20
09/17 BRONCOS	S	5	5	0	0.0	0.0	0	0	0	1	55	55	1	4	0	0	0	0	0 0	0	0	0	0	L	24-31
09/28 at Packers	S	3	3	0	0.0	0.0	0	0	0	0	0	0	0	0	0	0	0	0	0 0	0	0	0	0	L	28-38
10/04 at Bengals	S	3	2	1	0.0	0.0	0	0	0	0	0	0	0	0	0	0	0	0	0 0	0	0	0	0	L	21-36
10/11 BEARS	S	7	7	0	0.0	0.0	1	1	0	0	0	0	0	1	0	0	0	0	0 0	0	0	0	0	L	17-18
10/18 at Vikings	S	6	6	0	0.0	0.0	0	0	0	1	0	0	0	2	0	0	0	0	0 0	0	0	0	0	L	10-16
10/25 STEELERS	S	4	4	0	0.0	0.0	0	0	0	0	0	0	0	0	0	0	0	0	0 0	0	0	0	0	W	23-13
11/01 LIONS	S	3	3	0	0.0	0.0	0	0	0	0	0	0	0	1	0	0	0	0	0 0	0	0	0	0	W	45-10
11/15 at Broncos	S	2	2	0	0.0	0.0	0	0	0	1	28	28	0	2	0	0	0	0	0 0	0	0	0	0	W	29-13
11/22 at Chargers	S	2	1	1	0.0	0.0	0	0	0	0	0	0	0	1	0	0	0	0	0 0	0	0	0	0	W	33-3
11/29 BILLS	S	2	2	0	0.0	0.0	0	0	0	0	0	0	0	2	0	0	0	0	0 0	0	0	0	0	W	30-22
12/06 at Raiders	S	6	6	0	0.0	0.0	0	0	0	1	58	58	0	2	1	0	0	0	0 0	0	0	0	0	W	34-20
12/13 CHARGERS	S	5	3	2	0.0	0.0	0	0	0	0	0	0	0	1	0	0	0	0	0 0	0	0	0	0	W	10-3
12/20 at Ravens	S	3	2	1	0.0	0.0	0	0	0	2	93	90	1	4	0	0	0	0	0 0	0	0	0	0	W	34-14
12/27 BROWNS	S	1	1	0	0.0	0.0	0	0	0	1	46	46	0	2	0	0	0	0	0 0	0	0	0	0	W	17-13
01/03 RAIDERS	S	1	1	0	0.0	0.0	1	3	0	0	0	0	0	1	0	0	0	0	0 0	0	0	0	0	W	23-17
2015 TOTALS	16-16	60	53	7	0.0	0.0	2	4	0	8	280	90t	2	26	1	0	0	0	0 0	0	0	0	0		11-5

2016 GAME-BY-GAME REGULAR SEASON STATISTICS (CHIEFS)

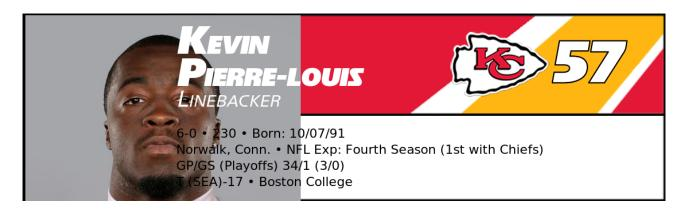
					T/	ACKL	ES			IN	TERC	EPT	ION	IS	0	. FU	MВ			ST	Γ		MIS	sc		
OPPONENT		TK	S	Α	SK	YDS	TFL	YDS	QBH	NO	YDS	LG	TD	PD	FF	FR	YDS	ΤK	S	Α	FF	FR	S	A		SCORE
09/11 CHARGERS	S	3	3	0	0.0	0.0	0	0	0	0	0	0	0	1	0	0	0	0	0	0	0	0	0	0	W	33-27+
09/18 at Texans	S	7	2	5	0.0	0.0	0	0	0	2	47	28	0	4	0	0	0	0	0	0	0	0	0	0	L	12-19
09/25 JETS	S	1	1	0	0.0	0.0	0	0	0	2	0	0	0	2	0	0	0	0	0	0	0	0	0	0	W	24-3
10/02 at Steelers	S	4	3	1	0.0	0.0	0	0	0	0	0	0	0	1	0	0	0	0	0	0	0	0	0	0	L	14-43
10/16 at Raiders	S	2	1	1	0.0	0.0	0	0	0	1	0	0	0	1	0	0	0	0	0	0	0	0	0	0	W	26-10
10/23 SAINTS	S	3	3	0	0.0	0.0	0	0	0	0	0	0	0	0	0	1	21	0	0	0	0	0	0	0	W	27-21
10/30 at Colts	S	1	1	0	0.0	0.0	0	0	0	0	0	0	0	2	0	0	0	0	0	0	0	0	0	0	W	30-14
11/06 JAGUARS	S	7	7	0	0.0	0.0	0	0	0	0	0	0	0	0	0	1	0	0	0	0	0	0	0	0	W	19-14
11/13 at Panthers	S	6	5	1	0.0	0.0	0	0	0	0	0	0	0	4	1	1	10	0	0	0	0	0	0	0	W	20-17
11/20 BUCCANEERS										IN	ACTIV	′Ε													L	17-19
11/27 at Broncos	S	2	1	1	0.0	0.0	0	0	0	0	0	0	0	0	0	0	0	0	0	0	0	0	0	0	W	30-27+
12/04 at Falcons	S	1	1	0	0.0	0.0	0	0	0	0	0	0	0	1	0	0	0	0	0	0	0	0	0	0	W	29-28
12/08 RAIDERS	S	2	2	0	0.0	0.0	0	0	0	0	0	0	0	1	0	0	0	0	0	0	0	0	0	0	W	21-13
12/18 TITANS	S	2	2	0	0.0	0.0	0	0	0	0	0	0	0	0	0	0	0	0	0	0	0	0	0	0	L	17-19
12/25 BRONCOS	S	1	1	0	0.0	0.0	0	0	0	0	0	0	0	1	0	0	0	0	0	0	0	0	0	0	W	33-10
01/01 at Chargers	S	3	2	1	0.0	0.0	0	0	0	1	16	16	0	2	0	0	0	0	0	0	0	0	0	0	W	37-27
2016 TOTALS	15-15	45	35	10	0.0	0.0	0	0	0	6	63	28	0	20	1	3	31	0	0	0	0	0	0	0		12-4

+ - Overtime

2015 GAME-BY-GAME PLAYOFF STATISTICS (CHIEFS)

	6 at Patriots S 5 4 1 (•	TACK	LES			IN	TERC	EPT	ION	IS	0	. FU	МВ			Sī	Γ		MI	sc		
OPPONEN'	Т	TH	S	Α	SK	YDS	TFL	YDS	QBH	NO	YDS	LG	TD	PD	FF	FR	YDS	ΤK	S	Α	FF	FR	S	A		SCORE
01/09 at Texans	S	4	1 2	2	0.0	0.0	0	0	0	1	2	2	0	1	0	0	0	0	0	0	0	0	0	0	W	30-0
01/16 at Patriots	S	į	5 4	1	0.0	0.0	0	0	0	0	0	0	0	2	0	0	0	0	0	0	0	0	0	0	L	20-27
2015 TOTALS	2-2	9	6	3	0.0	0.0	0	0	0	1	2	2	0	3	0	0	0	0	0	0	0	0	0	0		1-1

					TACK	LES			IN	TERC	EP1	ΓΙΟΝ	IS	0	. FU	MB			ST	•		МΙ	sc	
OPPONEN	Т	TK	S	A S	K YDS	TFL	YDS	QBH	NO	YDS	LG	TD	PD	FF	FR	YDS	ΤK	S	Α	FF	FR	S	Α	SCORE
01/15 STEELERS	S	6	4	2 0	.0 0.0	0	0	0	0	0	0	0	1	0	0	0	0	0	0	0	0	0	0	L 16-18
2016 TOTALS	1.1	6	4	2 0	0 0 0	0	n	0	n	0	n	0	- 1	n	n	n	n	n	n	n	n	n	n	0-1



- Fourth-year linebacker enters his first season with the Chiefs in 2017.
- Has played in 34 games in four NFL seasons with the Seattle Seahwaks.
- Recorded his first-career fumble recovery against Dallas (10/12/14).
- Rookie season was cut short (shoulder) after seven games played.

Transactions:

Traded to Kansas City from Seattle (7/28/17) ... Drafted with the third of three fourth-round choices (132nd overall) in the 2014 NFL Draft by Seattle.

COLLEGE

Started all 44 games played at Boston College, lining up at weakside outside linebacker for his first 31 contests before concluding his career with 13 starts on the strong-side ... Tied for eighth in school history with 360 tackles (214 solos) ... Had eight sacks for minus 66 yards and 23.0 stops for losses of 103 yards ... Deflected 11 passes and intercepted another, as he recovered two fumbles and caused another.

PERSONAL

- Attended King Low Heywood Thomas High School.
- The two-time New England Prep School Athletic Conference Class C All-Star lined up at middle linebacker and fullback, and was the 2009-10 Gatorade Connecticut Football Player of the Year.
- Two-time team captain led the Vikings to consecutive Fairchester Athletic Association titles (2008 and 2009).
- Finished prep career with 460 tackles and 10.5 sacks.
- Also played basketball and lacrosse.
- Oldest of five children.

Pass Defenses

• Majored in business administration.

	KE	///	I P	ΊΕ	RF	ßE-	LO	צוט	- /	VFL	RE	GL	JLA	R.	SE.	AS	O	N L	STA	TI	57	7/	ک			
								CKLE					TERC		_	_		FU				ST			MIS	1
	TEAM	GP	GS	ΤK	S	Α	TFL	YDS	SK	YDS	QBH	NO	YDS	LG	TD	PD	FF	FR	YDS	ΤK	S	A	FF	FR	S	A
2014	Seahawks	7	0	10	7	3	1	1	0.0	0.0	0	0	0	0	0	0	0	0	0	3	3	0	0	1	0	0
2015	Seahawks	14	1	12	3	9	0	0	0.0	0.0	1	0	0	0	0	1	0	0	0	6	5	1	0	0	0	0
2016	Seahawks	13	0	7	3	4	0	0	0.0	0.0	0	0	0	0	0	0	0	0	0	5	4	1	0	0	0	0
NFL	TOTALS	34	1	29	13	16	1	1	0.0	0.0	1	0	0	0	0	1	0	0	0	14	12	2	0	1	0	0

		k	(E)	/IN	V	Ρl	ERI	RE-I	LO	UIS	- N	FL	PL/	Y	OF	F <u> </u>	ST/	47	IST	וכי	5					
	TACKLES INTERCEPTIONS O. FUMB ST MISTERM GP GS TK S A TFL YDS SK YDS QBH NO YDS LG TD PD FF FR YDS TK S A FF FR S															5C										
	TEAM	GP	GS	TK	S	A	TFL	YDS	SK	YDS	QBH	NO	YDS	LG	TD	PD	FF	FR	YDS	ΤK	S	A	FF	FR	S	Α
2014	Seahawks	0	0	0	0	0	0	0	0.0	0.0	0	0	0	0	0	0	0	0	0	0	0	0	0	0	0	0
2015	Seahawks	1	0	0	0	0	0	0	0.0	0.0	0	0	0	0	0	0	0	0	0	1	1	0	0	0	0	0
2016	Seahawks	2	0	0	0	0	0	0	0.0	0.0	0	0	0	0	0	0	0	0	0	0	0	0	0	0	0	0
NFL	TOTALS	3	0	0	0	0	0	0	0.0	0.0	0	0	0	0	0	0	0	0	0	1	1	0	0	0	0	0

SINGLE-GAME HIGHS

Defensive Tackles 11 vs. Carolina Panthers, Oct 18, 2015

5 vs. New York Giants, Nov 09, 2014 3 at Tampa Bay Buccaneers, Nov 27, 2016 3 at Carolina Panthers, Oct 26, 2014

2 vs. Atlanta Falcons, Oct 16, 2016 1 vs. Carolina Panthers, Oct 18, 2015 Tackles For Loss

1 at Carolina Panthers, Oct 26, 2014

Special Team Tackles 2 vs. San Francisco 49ers, Nov 22, 2015 1 at San Francisco 49ers, Jan 01, 2017 1 vs. Buffalo Bills, Nov 07, 2016 1 vs. Atlanta Falcons, Oct 16, 2016

...9 more at 1.

SINGLE-GAME HIGHS - POST SEASON

Special Team Tackles

1 at Carolina Panthers, Jan 17, 2016

2014 GAME-BY-GAME REGULAR SEASON STATISTICS (SEAHAWKS)

					TACK					TERCE					FU				ST			MIS	SC.		
	OPPONENT		TK S A	SI	YDS	TFL	YDS	QBH	NO	YDS	LG .	TD	PD	FF	FR	YDS	ΤK	S	Α	FF	FR	S	Α		SCORE
09/04	PACKERS								IN	IACTIV	Æ													W	36-16
09/14	at Chargers								IN	IACTIV	Æ													L	21-30
09/21	BRONCOS	Р	0 0 0	0.0	0.0	0	0	0	0	0	0	0	0	0	0	0	1	1	0	0	0	0	0	W	26-20+
10/06	at Redskins								IN	IACTIV	Æ													W	27-17
10/12	COWBOYS	Р	0 0 0	0.0	0.0	0	0	0	0	0	0	0	0	0	0	0	0	0	0	0	1	0	0	L	23-30
10/19	at Rams	Р	0 0 0	0.0	0.0	0	0	0	0	0	0	0	0	0	0	0	1	1	0	0	0	0	0	L	26-28
10/26	at Panthers	Р	3 2 1	0.0	0.0	1	1	0	0	0	0	0	0	0	0	0	0	0	0	0	0	0	0	W	13-9
11/02	RAIDERS	Р	1 1 0	0.0	0.0	0	0	0	0	0	0	0	0	0	0	0	1	1	0	0	0	0	0	W	30-24
11/09	GIANTS	Р	5 3 2	0.0	0.0	0	0	0	0	0	0	0	0	0	0	0	0	0	0	0	0	0	0	W	38-17
11/16	at Chiefs	Р	1 1 0	0.0	0.0	0	0	0	0	0	0	0	0	0	0	0	0	0	0	0	0	0	0	L	20-24
11/23	CARDINALS								IN	IACTIV	Æ													W	19-3
11/27	at 49ers								IN	IACTIV	Æ													W	19-3
12/07	at Eagles							R	RESER	RVE/IN	JURE	D												W	24-14
12/14	49ERS							R	RESER	RVE/IN	JURE	D												W	17-7
12/21	at Cardinals							R	RESER	RVE/IN	JURE	D												W	35-6
12/28	RAMS							R	RESER	RVE/IN	JURE	D												W	20-6
2014	TOTALS		10 7 3	0.0	0.0	1	1	0	0	0	0	0	0	0	0	0	3	3	0	0	1	0	0		12-4
± - 0ve	rtime																								

+ - Overtime

2015 GAME-BY-GAME REGULAR SEASON STATISTICS (SEAHAWKS)

				-	TACK		IN	TERC	EPT	ION	IS	0	. FU	МВ			ST	_		MIS	SC						
	OPPONENT		TK	S	Α	SK	YDS	TFL	YDS	QBH	NO	YDS	LG	TD	PD	FF	FR	YDS	ΤK	S	Α	FF	FR	S	A		SCORE
09/13	at Rams	Р	0	0	0	0.0	0.0	0	0	0	0	0	0	0	0	0	0	0	1	1	0	0	0	0	0	L	31-34+
09/20	at Packers	Р	1	0	1	0.0	0.0	0	0	0	0	0	0	0	0	0	0	0	0	0	0	0	0	0	0	L	17-27
09/27	BEARS	Р	0	0	0	0.0	0.0	0	0	0	0	0	0	0	0	0	0	0	0	0	0	0	0	0	0	W	26-0
10/05	LIONS										11	NACTI	۷E													W	13-10
10/11	at Bengals										11	NACTI'	٧E													L	24-27+
10/18 PANTHERS S 11 3 8 0.0 0.0 0 0 0 0 0 0 1 0 0 0 0 0 0 0 0 0															23-27												
10/22	at 49ers	Р	0	0	0	0.0	0.0	0	0	0	0	0	0	0	0	0	0	0	0	0	0	0	0	0	0	W	20-3
11/01	at Cowboys	Р	0	0	0	0.0	0.0	0	0	0	0	0	0	0	0	0	0	0	1	1	0	0	0	0	0	W	13-12
11/15	CARDINALS	Р	0	0	0	0.0	0.0	0	0	0	0	0	0	0	0	0	0	0	0	0	0	0	0	0	0	L	32-39
11/22	49ERS	Р	0	0	0	0.0	0.0	0	0	1	0	0	0	0	0	0	0	0	2	2	0	0	0	0	0	W	29-13
11/29	STEELERS	Р	0	0	0	0.0	0.0	0	0	0	0	0	0	0	0	0	0	0	1	0	1	0	0	0	0	W	39-30
12/06	at Vikings	Р	0	0	0	0.0	0.0	0	0	0	0	0	0	0	0	0	0	0	0	0	0	0	0	0	0	W	38-7
12/13	at Ravens	Р	0	0	0	0.0	0.0	0	0	0	0	0	0	0	0	0	0	0	0	0	0	0	0	0	0	W	35-6
12/20	BROWNS	Р	0	0	0	0.0	0.0	0	0	0	0	0	0	0	0	0	0	0	1	1	0	0	0	0	0	W	30-13
12/27	RAMS	Р	0	0	0	0.0	0.0	0	0	0	0	0	0	0	0	0	0	0	0	0	0	0	0	0	0	L	17-23
01/03	at Cardinals	Р	0	0	0	0.0	0.0	0	0	0	0	0	0	0	0	0	0	0	0	0	0	0	0	0	0	W	36-6
2015	TOTALS	14-1	12	3	9	0.0	0.0	0	0	1	0	0	0	0	1	0	0	0	6	5	1	0	0	0	0		10-6
+ - Ove	rtime																										

+ - Overtime

2016 GAME-BY-GAME REGULAR SEASON STATISTICS (SEAHAWKS)

						7	ΓΑCΚ	LES			IN	TERC	EPT	ION	IS	0.	. FU	MB			Sī	Γ		MI:	sc		
	OPPONENT		ΤK	S	Α	SK	YDS	TFL	YDS	QBH	NO	YDS	LG	TD	PD	FF	FR	YDS	ΤK	S	Α	FF	FR	S	A		SCORE
09/11	DOLPHINS	Р	0	0	0	0.0	0.0	0	0	0	0	0	0	0	0	0	0	0	1	1	0	0	0	0	0	W	12-10
09/18	at Rams	Ρ	0	0	0	0.0	0.0	0	0	0	0	0	0	0	0	0	0	0	0	0	0	0	0	0	0	L	3-9
09/25	49ERS	Ρ	0	0	0	0.0	0.0	0	0	0	0	0	0	0	0	0	0	0	1	1	0	0	0	0	0	W	37-18
10/02	at Jets	Ρ	0	0	0	0.0	0.0	0	0	0	0	0	0	0	0	0	0	0	0	0	0	0	0	0	0	W	27-17
10/16	FALCONS	Ρ	2	0	2	0.0	0.0	0	0	0	0	0	0	0	0	0	0	0	1	1	0	0	0	0	0	W	26-24
10/23	at Cardinals										11	NACTI	٧E													L	6-6+
10/30	at Saints										11	NACTI'	٧E													L	20-25
11/07	BILLS	Р	0	0	0	0.0	0.0	0	0	0	0	0	0	0	0	0	0	0	1	0	1	0	0	0	0	W	31-25
11/13	at Patriots	Ρ	0	0	0	0.0	0.0	0	0	0	0	0	0	0	0	0	0	0	0	0	0	0	0	0	0	W	31-24
11/20	EAGLES										11	NACTI	٧E													W	26-15
11/27	at Buccaneers	Ρ	3	3	0	0.0	0.0	0	0	0	0	0	0	0	0	0	0	0	0	0	0	0	0	0	0	L	5-14
12/04	PANTHERS	Ρ	1	0	1	0.0	0.0	0	0	0	0	0	0	0	0	0	0	0	0	0	0	0	0	0	0	W	40-7
12/11	at Packers	Ρ	0	0	0	0.0	0.0	0	0	0	0	0	0	0	0	0	0	0	0	0	0	0	0	0	0	L	10-38
12/15	RAMS	Р	1	0	1	0.0	0.0	0	0	0	0	0	0	0	0	0	0	0	0	0	0	0	0	0	0	W	24-3
12/24	CARDINALS	Ρ	0	0	0	0.0	0.0	0	0	0	0	0	0	0	0	0	0	0	0	0	0	0	0	0	0	L	31-34
01/01	at 49ers	Р	0	0	0	0.0	0.0	0	0	0	0	0	0	0	0	0	0	0	1	1	0	0	0	0	0	W	25-23
2016	TOTALS		7	3	4	0.0	0.0	0	0	0	0	0	0	0	0	0	0	0	5	4	1	0	0	0	0		10-6

2014 GAME-BY-GAME PLAYOFF STATISTICS (SEAHAWKS)

				TACK					TERC			-			MB			ST			MIS	-	
	OPPONENT	TK S A	SK	YDS	TFL	YDS	QBH	NO	YDS	LG	TD	PD	FF	FR	YDS	TK	S	A F	F	FR	S	Α	SCORE
01/10	PANTHERS						F	RESE	RVE/IN	IJUR	ED											W	31-17
01/18	PACKERS						F	RESE	RVE/IN	IJUR	ED											W	28-22+
02/01	PATRIOTS						F	RESE	RVE/IN	IJUR	ED											L	24-28
2014	TOTALS	0 0 0	0.0	0.0	0	0	0	0	0	0	0	0	0	0	0	0	0	0	0	0	0	0	2-1

2015 GAME-BY-GAME PLAYOFF STATISTICS (SEAHAWKS)

	TACKLES	INTERCEPTIONS	O. FUMB	ST	MISC
OPPONENT	TK S A SK YDS TFL YDS QBH	NO YDS LG TD PD	FF FR YDS	TK S A FF FR	S A SCORE
01/10 at Vikings		INACTIVE			W 10-9
01/17 at Panthers P	0 0 0 0.0 0.0 0 0 0	0 0 0 0	0 0 0	1 1 0 0 0	0 0 L 24-31
2015 TOTALS	0 0 0 0.0 0.0 0 0	0 0 0 0	0 0 0	1 1 0 0 0	0 0 1-1

2016 GAME-BY-GAME PLAYOFF STATISTICS (SEAHAWKS)

							TACK	LES			IN	TERC	EPT	ION	IS	0	. FU	MB			S	Γ		ΜI	sc		
	OPPONENT	Γ	ΤK	S	A	SK	YDS	TFL	YDS	QBH	NO	YDS	LG	TD	PD	FF	FR	YDS	ΤK	S	A	FF	FR	S	A		SCORE
01/07	LIONS	Р	0	0	0	0.0	0.0	0	0	0	0	0	0	0	0	0	0	0	0	0	0	0	0	0	0	W	26-6
01/14	at Falcons	Р	0	0	0	0.0	0.0	0	0	0	0	0	0	0	0	0	0	0	0	0	0	0	0	0	0	L	20-36
2016	TOTALS		0	0	0	0.0	0.0	0	0	0	0	0	0	0	0	0	0	0	0	0	0	0	0	0	0		1-1



REGGIE RAGLAND LINEBACKER



6-2 • 252 • Born: 09/23/93

Madison, Ala. • NFL Exp: Second Season (1st with Chiefs)

GP/GS (Playoffs) 0/0 (0/0) T (BUF)-17 • Alabama

- Second-year linebacker enters his first season with the Chiefs in 2017.
- Spent the 2016 season on injured reserve after suffering a torn ACL during training camp.

Transactions:

Traded to Kansas City from Buffalo (8/28/17) ... Originally entered the NFL as a second-round pick (41st overall) by the Buffalo Bills in the 2016 NFL Draft.

COLLEGE

Ragland spent four years at Alabama, becoming one of three linebackers in Crimson Tide school history to earn unanimous first-team All-American honors ... Led the nation in rushing defense (78.9 yards), second in total defense (264.6 yards), third in scoring defense (14.3 points) and fifth in pass efficiency defense (100.97) ... Totaled 6.5 tackles for loss, 2.5 sacks, 5 pass breakups, 4 quarterback hurries and 2 forced fumbles his senior season ... Named SEC Defensive Player of the Year in 2015.

PERSONAL

- Varsity player at Bob Jones High School in both football and basketball.
- Credited with 97 tackles, 22 tackles for loss and 6.0 sacks his senior season.
- Was also on his high school track & field team, where he competed in the discus throw and the shot put.
- Graduated from Alabama with a degree in consumer affairs.

		RE	G	GIL	ΞΙ	R/	4 <i>GL</i>	ΔN	ID -	NF	LR	EG	ULA	4R	SE	ΆS	Ol	V <u>2</u>	TA	TIS	57	70	.2			
							-	ACKL					ITERC						МВ			ST	•		МІ	1
	TEAM	GP	GS	TK	S	Α	TFL	YDS	SK	YDS	QBH	NO	YDS	LG	TD	PD	FF	FR	YDS	ΤK	S	Α	FF	FR	S	Α
2016	Bills	0	0	0	0	0	0	0	0.0	0.0	0	0	0	0	0	0	0	0	0	0	0	0	0	0	0	0
NFL TOTA	ALS	0	0	0	0	0	0	0	0.0	0.0	0	0	0	0	0	0	0	0	0	0	0	0	0	0	0	0

2016 GAME-BY-GAME REGULAR SEASON STATISTICS (BILLS)

				TA	CKLES	5		IN	ITER	CEPT	ION	IS	Ο.	FUI	MB		Sī	Γ		MIS	C	
	OPPONENT	TK S	A S	K Y	DS TF	L YD	S QBH	NO	YD:	S LG	TD	PD	FF	FR	YDS	TK S	5 A	FF	FR	S	Α	SCORE
09/11	at Ravens							RESE	RVE/	INJUR	ED										L	7-13
09/15	JETS						ı	RESE	RVE/	INJUR	ED										L	31-37
09/25	CARDINALS						ı	RESE	RVE/	INJUR	ED										W	33-18
10/02	at Patriots						ı	RESE	RVE/	INJUR	.ED										W	16-0
10/09	at Rams						ı	RESE	RVE/	INJUR	ED										W	30-19
10/16	49ERS						ı	RESE	RVE/	INJUR	ED										W	45-16
10/23	at Dolphins						ı	RESE	RVE/	INJUR	ED										L	25-28
10/30	PATRIOTS						ı	RESE	RVE/	INJUR	.ED										L	25-41
11/07	at Seahawks						ı	RESE	RVE/	INJUR	ED										L	25-31
11/20	at Bengals						ı	RESE	RVE/	INJUR	ED										W	16-12
11/27	JAGUARS						ı	RESE	RVE/	INJUR	.ED										W	28-21
12/04	at Raiders						I	RESE	RVE/	INJUR	ED										L	24-38
12/11	STEELERS						I	RESE	RVE/	INJUR	ED										L	20-27
12/18	BROWNS						I	RESE	RVE/	INJUR	ED										W	33-13
12/24	DOLPHINS						I	RESE	RVE/	INJUR	.ED										L	31-34+
01/01	at Jets						ı	RESE	RVE/	INJUR	ED										L	10-30
2016	TOTALS	0 0	0 0	.0	0.0	0	0 0	0) (0 0	0	0	0	0	0	0 (0 0	0	0	0	0	7-9



DEVINE REDDINGRUNNING BACK



5-10 • 208 • Born: 02/05/96

Youngstown, Ohio • NFL Exp: R (R on Chiefs)

GP/GS (Playoffs) 0/0 (0/0)

FA-17 • Indiana

- Rookie running back enters his first season with the Chiefs in 2017.
- Originally entered the NFL as an undrafted free agent with the Chiefs in 2017.

Transactions:

Signed to Kansas City's practice squad (9/3/17) ... Released by Kansas City (9/2/17) ... Originally entered the NFL as an undrafted free agent with the Chiefs in 2017.

COLLEGE

A standout at the University of Indiana, Redding appeared in 36 games (17 starts) with the Hoosiers ... Posted 1,000-yard seasons during his sophomore and junior campaigns ... Totaled 2,252 career yards on 508 carries (4.4 avg.) with 17 touchdowns ... Hauled in 245 receiving yards on 40 receptions (6.1 avg.) with a pair of touchdowns ... Gathered several honors during his final season as a Hoosier: honorable mention All-Big Ten by coaches and media, Indiana's 2016 Offensive Teammate of the Year and the program's Corby Davis Memorial Award (Outstanding Back).

PERSONAL

- Born Feb. 5, 1996.
- Native of Youngstown, Ohio.
- · Attended Glenville High School in Cleveland, Ohio.
- Majored in liberal studies at Indiana.



DEMARCUS ROBINSON WIDE RECEIVER



6-1 • 203 • Born: 09/21/94

Fort Valley, Ga. • NFL Exp: Second Season (2nd with Chiefs)

GP/GS (Playoffs) 16/0 (1/0)

D4c-16 • Florida

• Second-year wide receiver enters his second NFL season with the Chiefs in 2017.

Transactions:

Originally entered the NFL as the fourth round (126th overall) pick of the Chiefs in the 2016 NFL Draft.

COLLEGE

Appeared in 33 games (20 starts), catching 106 passes for 1,355 yards (12.8 avg.) and nine TDs.

PERSONAL

- Attended Peach County High School in Fort Valley, Ga.
- Named the 2012 Class AAA All-State Team.
- Played in the U.S. Army All-American Bowl.
- Had more 1,000 yards receiving on 53 receptions as a senior.
- Scored 15 TDs as a senior in high school.

DEN	ЛARC	TUS F	ROBIN	- NOZ	NFL R	EGU	LAR .	SEAS	TZ NC	ATIST	ICS	
				RU:	SHING				REC	EIVING		
TEAM	GP	GS	NO.	YDS.	AVG.	LG	TD	NO.	YDS	AVG	LG	TD
2016 Chiefs	16	0	0	0	0.0	0	0	0	0	0.0	0	0
NFL TOTALS	16	0	0	0	0.0	0	0	0	0	0.0	0	0

	DEN	NARC	TUS R	OBINS	TON - 1	VFL P	LAY	OFF S	TATIS	TICS		
				RU:	SHING				REC	EIVING		
TEAM	GP	GS	NO.	YDS.	AVG.	LG	TD	NO.	YDS	AVG	LG	TD
2016 Chiefs	1	0	0	0	0.0	0	0	0	0	0.0	0	0
NFL TOTALS	1	0	0	0	0.0	0	0	0	0	0.0	0	0

DEMARG	SUS RC	DBINSC	DN - NF	L RE	<i>GULA</i>	R SEA	ZON	RETUI	RN STA	47157	105
		KICKOFF	RETURNS	,			Р	UNT RET	URNS		
TEAM	RET.	YDS.	AVG.	LG	TD	NO.	FC	YDS	AVG	LG	TD
2016 Chiefs	0	0	0.0	0	0	0	0	0	0.0	0	0
NFL TOTALS	0	0	0.0	0	0	0	0	0	0.0	0	0

DEI	MARCL	JS ROE	NOSNI	I - NF	L PLA	YOFF	RETU	JRN 5	TATIST	TCS	
		KICKOFF	RETURNS	5			P	UNT RET	URNS		
TEAM	RET.	YDS.	AVG.	LG	TD	NO.	FC	YDS	AVG	LG	TD
2016 Chiefs	0	0	0.0	0	0	0	0	0	0.0	0	0
NFL TOTALS	0	0	0.0	0	0	0	0	0	0.0	0	0

SINGLE-GAME HIGHS

Special Team Tackles

1 at Carolina Panthers, Nov 13, 2016 1 at Indianapolis Colts, Oct 30, 2016 1 vs. New Orleans Saints, Oct 23, 2016 ...1 more at 1.

2016 GAME-BY-GAME REGULAR SEASON STATISTICS (CHIEFS)

	LOTO GITTIL I	D 1		O L/ 1/		-/ 1_	0,10	. , , , , , _	, , , _	. - , ,	_, ,,_,	- /
			F	RECEIVI	NG		ı	RUSHIN	G			
	OPPONENT	P/S	NO	YDS	LG	TD	ATT	YDS	LG	TD	W/L	SCORE
09/11	CHARGERS	Р	0	0	0	0	0	0	0	0	W	33-27+
09/18	at Texans	Р	0	0	0	0	0	0	0	0	L	12-19
09/25	JETS	Р	0	0	0	0	0	0	0	0	W	24-3
10/02	at Steelers	Р	0	0	0	0	0	0	0	0	L	14-43
10/16	at Raiders	Р	0	0	0	0	0	0	0	0	W	26-10
10/23	SAINTS	Р	0	0	0	0	0	0	0	0	W	27-21
10/30	at Colts	Р	0	0	0	0	0	0	0	0	W	30-14
11/06	JAGUARS	Р	0	0	0	0	0	0	0	0	W	19-14
11/13	at Panthers	Р	0	0	0	0	0	0	0	0	W	20-17
11/20	BUCCANEERS	Р	0	0	0	0	0	0	0	0	L	17-19
11/27	at Broncos	Р	0	0	0	0	0	0	0	0	W	30-27+
12/04	at Falcons	Р	0	0	0	0	0	0	0	0	W	29-28
12/08	RAIDERS	Р	0	0	0	0	0	0	0	0	W	21-13
12/18	TITANS	Р	0	0	0	0	0	0	0	0	L	17-19
12/25	BRONCOS	Р	0	0	0	0	0	0	0	0	W	33-10
01/01	at Chargers	Р	0	0	0	0	0	0	0	0	W	37-27
2016 T	OTALS	16-0	0	0	0	0	0	0	0	0	12-4	
+ - Overti	ime					'						

^{+ -} Overtime

				KECEIVI	NG			KUSHIN	G			
	OPPONENT	P/S	NO	YDS	LG	TD	ATT	YDS	LG	TD	W/L	SCORE
01/15	STEELERS	Р	0	0	0	0	0	0	0	0	L	16-18
2016 TO	OTALS	1-0	0	0	0	0	0	0	0	0	0-1	



MARCUS RUSH LINEBACKER



6-3 • 251 • Born: 06/19/91

Cincinnati, Ohio • NFL Exp: First Season (1st with Chiefs)

GP/GS (Playoffs) 2/0 (0/0) FA-17 • Michigan State

- First-year linebacker enters his first season with the Chiefs in 2017.
- Originally entered the NFL as an undrafted free agent with the San Francisco 49ers in 2015.

TRANSACTIONS:

Signed to Kansas City's practice squad (9/3/17) ... Released by Kansas City (9/2/17) ... Signed by the Kansas City Chiefs (5/26/17) ... Released by the Jacksonville

Jaguars (5/9/17) ... Signed by the Jacksonville Jaguars (12/20/16) ... Signed to the San Francisco 49ers practice squad (9/4/16) ... Released by the San Francisco 49ers (9/3/16) ... Signed by the San Francisco 49ers (1/6/16) ... Signed to the San Francisco 49ers practice squad (9/6/15) ... Released by the San Francisco 49ers (9/5/15) ... Originally entered the NFL as an undrafted free agent with the San Francisco 49ers in 2015.

COLLEGE

A four-year letter winner at Michigan State University, Rush appeared in 54 games and recorded a then school record 53 career starts for the Spartans ... Logged 163 tackles (85 solo), 37.5 tackles for loss (-183 yards), 18.5 sacks (-131 yards), 16 passes defensed, five forced fumbles, one fumble recovery and two blocked kicks ... Gathered several accolades as a Spartan: Was a four-time honorable mention All-Big Ten honoree by coaches and media, was a corecipient of MSU's Downtown Coaches Club Award (outstanding senior on defense), the President's Award (senior lineman: defense) for perseverance, was named Big Ten Freshman Defensive MVP by ESPN.com and was named Freshman All-American by Football Writers Association of America.

PERSONAL

- Born June 19, 1991.
- Native of Cincinnati, Ohio.
- Attended Archbishop Moeller High School where he was selected as the Great Catholic League South Co-Athlete of the Year as a senior after leading the conference in sacks (11 for -73 yards).
- Received his bachelor's degree in advertising from Michigan State University in 2014.

	N	1 <i>A l</i>	RC	U	5	RU	SH	- N	FL I	REG	UL	.AR	SE	A	50	N.	ST.	ATI.	57	IC	2				
							ACKL					ITERC		_	_	_	. FU				ST			MI	SC
TEAM	GP	GS	TK	S	A	TFL	YDS	SK	YDS	QBH	NO	YDS	LG	TD	PD	FF	FR	YDS	TK	S	Α	FF	FR	S	Α
2015 49ers	0	0	0	0	0	0	0	0.0	0.0	0	0	0	0	0	0	0	0	0	0	0	0	0	0	0	0
2016 49ers	0	0	0	0	0	0	0	0.0	0.0	0	0	0	0	0	0	0	0	0	0	0	0	0	0	0	0
								W	ent fro	om 49	ers	to Jag	uar	S.											
2016 Jaguars	5 2	0	0	0	0	0	0	0.0	0.0	0	0	0	0	0	0	0	0	0	0	0	0	0	0	0	0
NFL TOTALS	2	0	0	0	0	0	0	0.0	0.0	0	0	0	0	0	0	0	0	0	0	0	0	0	0	0	0

2015 GAME-BY-GAME REGULAR SEASON STATISTICS (49ERS)

					ΓΑСΚΙ	_				ITERO			-		FUM			S			MIS		
OPPONEN	IT T	TK S	Α	SK	YDS	TFL	YDS	QBH	NO	YDS	LG	TD	PD	FF I	FR 1	/DS	TK	SA	FF	FR	S	Α	SCORI
09/14 VIKINGS								F	PRAC	TICE	SQU	٩D										٧	20-3
09/20 at Steelers	s							F	PRAC	TICE	SQUA	AD										L	18-43
09/27 at Cardina	als							F	PRAC	TICE	SQUA	AD										L	7-47
10/04 PACKERS								F	PRAC	TICE	SQU	ΔD										L	3-17
10/11 at Giants								F	PRAC	TICE	SQU	ΔD										L	27-30
10/18 RAVENS								F	PRAC	TICE	SQUA	AD										٧	25-20
10/22 SEAHAWK	S							F	PRAC	TICE	SQUA	AD										L	3-20
11/01 at Rams								F	PRAC	TICE	SQU	ΔD										L	6-27
11/08 FALCONS								F	PRAC	TICE	SQU	ΔD										٧	17-16
11/22 at Seahaw	vks							F	PRAC	TICE	SQUA	AD										L	13-29
11/29 CARDINAL	_S							F	PRAC	TICE	SQUA	AD										L	13-19
12/06 at Bears								F	PRAC	TICE	SQUA	AD										٧	26-20
12/13 at Browns								F	PRAC	TICE	SQUA	AD										L	10-24
12/20 BENGALS								F	PRAC	TICE	SQUA	AD										L	14-24
12/27 at Lions								F	PRAC	TICE	SQU	ΔD										L	17-32
01/03 RAMS								F	PRAC	TICE	SQU	ΔD										٧	19-16-
2015 TOTALS		0 0	0	0.0	0.0	0	0	0	0	0	0	0	0	0	0	0	0	0 0	0	0	0	0	5-11

2016 GAME-BY-GAME REGULAR SEASON STATISTICS (49ERS/JAGUARS)

					TACKL	ES			IN	TERC	EPTI	ONS	5	Ο.	FUM	IB		S	Г		MIS	С	
	OPPONENT	TK	S	A SK	YDS 1	ΓFL	YDS	QBH	NO	YDS	LG T	DF	PD	FF F	RY	'DS	TK S	5 A	FF I	FR	S	A	SCORE
09/12	RAMS							F	PRAC	TICE S	QUAI)										W	28-0
09/18	at Panthers							F	PRAC	TICE S	QUAI)										L	27-46
09/25	at Seahawks							F	PRAC	TICE S	QUAI)										L	18-37
10/02	COWBOYS							F	PRAC	TICE S	QUAI)										L	17-24
10/06	CARDINALS							F	PRAC	TICE S	QUAI)										L	21-33
10/16	at Bills							F	PRAC	TICE S	QUAI)										L	16-45
10/23	BUCCANEERS							F	PRAC	TICE S	QUAI)										L	17-34
11/06	SAINTS							F	PRAC	TICE S	QUAI)										L	23-41
11/13	at Cardinals							F	PRAC	TICE S	QUAI)										L	20-23
11/20	PATRIOTS							F	PRAC	TICE S	QUAI)										L	17-30
11/27	at Dolphins							F	PRAC	TICE S	QUAI)										L	24-31
12/04	at Bears							F	PRAC	TICE S	QUAI)										L	6-26
12/11	JETS							F	PRAC	TICE S	QUAI)										L	17-23+
12/18	at Falcons							F	PRAC	TICE S	QUAI)										L	13-41
							W	ent f	rom 4	19ers	to Ja	gua	ars.										
12/24	TITANS P	0	0	0.0	0.0	0	0	0	0	0	0	0	0	0	0	0	0	0 0	0	0	0	0 W	38-17
01/01	at Colts P	0	0	0.0	0.0	0	0	0	0	0	0	0	0	0	0	0	0	0 0	0	0	0	0 L	20-24
2016	TOTALS	0	0	0.0	0.0	0	0	0	0	0	0	0	0	0	0	0	0	0 0	0	0	0	0	2-14



CAIRO SANTOS KICKER



5-8 • 160 • Born: 11/21/91

St. Augustine, Fla. • NFL Exp: Fourth Season (4th with Chiefs)

GP/GS (Playoffs) 48/0 (3/0)

CFA-14 • Tulane

- Fourth-year kicker enters his fourth NFL season with Kansas City in 2017 after being signed by the club as a college free agent on May 19, 2014.
- Believed to be the first Brazilian-born player to make an opening-day NFL roster.
- Finished his rookie season with 25 made field goals,

which is tied with K Ryan Succop's 2009 mark for the most field goals made by a rookie kicker in franchise history.

Transactions:

Signed by Kansas City as an undrafted free agent (5/19/14).

COLLEGE

Played in 50 career games, scoring 312 points after hitting 61-of-78 field goals (.782) and 129-of-132 PATs (.980) while punting 15 times for 615 yards (41.0 avg) and kicking off 190 times for 11,887 yards (62.6 avg) and 78 touchbacks to go with three solo tackles ... His 26 made field goals (2012, 2013) is the second longest streak in NCAA history ... Sits atop the Tulane career record book in field goal percentage (.782) while ranking second in total points scored and points scored kicking (312), field goals made (61) and field goal attempts (78), third in PATs made (129) and PAT attempts (132), and tied for third in PAT percentage (.980) ... Earned All-Conference USA honors as a senior ... Won the Lou Groza National Collegiate Place-Kicker Award and was named the College Football Performance National Kicker of the Year in addition to earning an All-American selection as a junior.

PERSONAL

- Was a three-year letterman at St. Joseph's Academy where he saw time at wide receiver, kicker and punter.
- As a senior was named conference and district kicker of the year and earned first-team all-conference and all-district honors.
- Also as a senior set school records with a 51-yard FG against Monroe Day and broke his own mark later in the game with a 55-yarder.
- Won the 2009 National Expo Competition in Orlando, hosted by One-on-One Kicking.
- Also lettered three years in soccer where he scored 57 career goals and had 49 career assists.
- · Born in Sao Paulo, Brazil, and was part of a high school exchange program at St. Joseph's Academy.

	CAIF	RO SAN	ΤΟΣ - Ι	VFL RE	GULA	AR SEA	ZON Z	TATIST	TCS	
TEAM	GP	FGM	FGA	PCT.	LG	XP	XPA	PCT.	BLK	PTS
2014 Chiefs	16	25	30	83.3	53	38	38	100.0	0	113
2015 Chiefs	16	30	37	81.1	53	39	41	95.1	1	129
2016 Chiefs	16	31	35	88.6	54	36	39	92.3	0	129
NFL TOTALS	48	86	102	84.3	54	113	118	95.8	1	371

	(CAIRO L	SANTC)S - NFL	PLA	YOFF 2	STATIS	TICS		
TEAM	GP	FGM	FGA	PCT.	LG	XP	XPA	PCT.	BLK	PTS
2015 Chiefs	2	5	5	100.0	49	5	5	100.0	0	20
2016 Chiefs	1	1	1	100.0	48	1	1	100.0	0	4
NFL TOTALS	3	6	6	100.0	49	6	6	100.0	0	24

REGULAR SEASON FIELD-GOAL ACCURACY

TEAM	1-19	PCT.	20-29	PCT.	30-39	PCT.	40-49	PCT.	50 +	PCT.
2014 Chiefs	1-1	100.0	10-10	100.0	6-7	85.7	7-10	70.0	1-2	50.0
2015 Chiefs	0-0	0.0	7-8	87.5	10-10	100.0	9-11	81.8	4-8	50.0
2016 Chiefs	0-0	0.0	8-9	88.9	15-17	88.2	6-7	85.7	2-2	100.0
NFL TOTALS	1-1	100.0	25-27	92.6	31-34	91.2	22-28	78.6	7-12	58.3

PLAYOFF FIELD-GOAL ACCURACY

TEAM	1-19	PCT.	20-29	PCT.	30-39	PCT.	40-49	PCT.	50+	PCT.
2015 Chiefs	0-0	0.0	0-0	0.0	3-3	100.0	2-2	100.0	0-0	0.0
2016 Chiefs	0-0	0.0	0-0	0.0	0-0	0.0	1-1	100.0	0-0	0.0
NFL TOTALS	0-0	0.0	0-0	0.0	3-3	100.0	3-3	100.0	0-0	0.0

SINGLE-GAME HIGHS

Field Goals Made	7 at Cincinnati Bengals, Oct 04, 2015 5 at Denver Broncos, Nov 15, 2015 4 at Carolina Panthers, Nov 13, 2016 4 vs. Jacksonville Jaguars, Nov 06, 2016 4 at Houston Texans, Sep 18, 2016 2 more at 4.	PAT Attempts	6 vs. Detroit Lions, Nov 01, 2015 5 vs. New England Patriots, Sep 29, 2014 4 at San Diego Chargers, Jan 01, 2017 4 vs. Denver Broncos, Dec 25, 2016 4 at Atlanta Falcons, Dec 04, 2016 5 more at 4.
Field Goal Attempts	7 at Cincinnati Bengals, Oct 04, 2015 6 at Denver Broncos, Nov 15, 2015 5 vs. San Diego Chargers, Dec 28, 2014 4 at Carolina Panthers, Nov 13, 2016 4 vs. Jacksonville Jaguars, Nov 06, 2016 5 more at 4.	Points Special Team Tackle	21 at Cincinnati Bengals, Oct 04, 2015 17 at Denver Broncos, Nov 15, 2015 13 at San Diego Chargers, Jan 01, 2017 13 vs. Jacksonville Jaguars, Nov 06, 2016 13 vs. San Diego Chargers, Dec 28, 2014 5 1 vs. Denver Broncos, Dec 25, 2016

1 at Oakland Raiders, Oct 16, 2016

...1 more at 1.

1 at Baltimore Ravens, Dec 20, 2015

Longest Field Goals Made 54 at Houston Texans, Sep 18, 2016

53 at Baltimore Ravens, Dec 20, 2015 53 vs. Los Angeles Rams, Oct 26, 2014 51 vs. Jacksonville Jaguars, Nov 06, 2016 51 at Cincinnati Bengals, Oct 04, 2015

PATs Made

51 at Cincinnati Bengals, Oct 04, 2015
6 vs. Detroit Lions, Nov 01, 2015
5 vs. New England Patriots, Sep 29, 2014
4 at San Diego Chargers, Jan 01, 2017

4 at Baltimore Ravens, Dec 20, 2015 4 vs. Oakland Raiders, Dec 14, 2014 ...2 more at 4.

SINGLE-GAME HIGHS - POST SEASON

Field Goals Made	3 at Houston Texans, Jan 09, 2016 2 at New England Patriots, Jan 16, 2016 1 vs. Pittsburgh Steelers, Jan 15, 2017	PATs Made	3 at Houston Texans, Jan 09, 2016 2 at New England Patriots, Jan 16, 2016 1 vs. Pittsburgh Steelers, Jan 15, 2017
Field Goal Attempts	3 at Houston Texans, Jan 09, 2016 2 at New England Patriots, Jan 16, 2016 1 vs. Pittsburgh Steelers, Jan 15, 2017	PAT Attempt	s 3 at Houston Texans, Jan 09, 2016 2 at New England Patriots, Jan 16, 2016 1 vs. Pittsburgh Steelers, Jan 15, 2017
Longest Field Goals Mad	le 49 at Houston Texans, Jan 09, 2016 48 vs. Pittsburgh Steelers, Jan 15, 2017 34 at New England Patriots, Jan 16, 2016	Points	12 at Houston Texans, Jan 09, 2016 8 at New England Patriots, Jan 16, 2016 4 vs. Pittsburgh Steelers, Jan 15, 2017

FIELD GOALS									POINTS				
	OPPONENT		FGM	FGA	PCT	LG	XP	XPA	PCT	BLK	PTS	W/L	SCORE
09/07	TITANS	Р	1	2	50.0	35	1	1	100.0	0	4	L	10-26
09/14	at Broncos	Р	1	2	50.0	45	2	2	100.0	0	5	L	17-24
09/21	at Dolphins	Р	0	0	0.0	0	4	4	100.0	0	4	W	34-15
09/29	PATRIOTS	Р	2	2	100.0	31	5	5	100.0	0	11	W	41-14
10/05	at 49ers	Р	1	1	100.0	42	2	2	100.0	0	5	L	17-22
10/19	at Chargers	Р	3	3	100.0	48	2	2	100.0	0	11	W	23-20
10/26	RAMS	Р	2	2	100.0	53	4	4	100.0	0	10	W	34-7
11/02	JETS	Р	1	1	100.0	19	3	3	100.0	0	6	W	24-10
11/09	at Bills	Р	1	1	100.0	36	2	2	100.0	0	5	W	17-13
11/16	SEAHAWKS	Р	1	1	100.0	23	3	3	100.0	0	6	W	24-20
11/20	at Raiders	Р	2	2	100.0	25	2	2	100.0	0	8	L	20-24
11/30	BRONCOS	Р	1	1	100.0	39	1	1	100.0	0	4	L	16-29
12/07	at Cardinals	Р	0	0	0.0	0	2	2	100.0	0	2	L	14-17
12/14	RAIDERS	Р	1	3	33.3	41	4	4	100.0	0	7	W	31-13
12/21	at Steelers	Р	4	4	100.0	43	0	0	0.0	0	12	L	12-20
12/28	CHARGERS	Р	4	5	80.0	43	1	1	100.0	0	13	W	19-7
2014 TOTALS 16			25	30	83.3	53	38	38	100.0	0	113	9-7	

2015 GAME-BY-GAME REGULAR SEASON STATISTICS (CHIEFS)


			F	IELD GO	DALS			EXTRA	POINTS				
	OPPONENT		FGM	FGA	PCT	LG	ΧP	XPA	PCT	BLK	PTS	W/L	SCORE
09/13	at Texans	Р	2	3	66.7	48	3	3	100.0	0	9	W	27-20
09/17	BRONCOS	Р	1	1	100.0	35	3	3	100.0	0	6	L	24-31
09/28	at Packers	Р	0	0	0.0	0	2	2	100.0	0	2	L	28-38
10/04	at Bengals	Р	7	7	100.0	51	0	0	0.0	0	21	L	21-36
10/11	BEARS	Р	1	3	33.3	35	2	2	100.0	0	5	L	17-18
10/18	at Vikings	Р	1	1	100.0	48	1	1	100.0	0	4	L	10-16
10/25	STEELERS	Р	3	4	75.0	30	2	2	100.0	0	11	W	23-13
11/01	LIONS	Р	1	1	100.0	33	6	6	100.0	0	9	W	45-10
11/15	at Broncos	Р	5	6	83.3	50	2	2	100.0	0	17	W	29-13
11/22	at Chargers	Р	2	2	100.0	28	3	4	75.0	0	9	W	33-3
11/29	BILLS	Р	3	4	75.0	49	3	3	100.0	0	12	W	30-22
12/06	at Raiders	Р	0	0	0.0	0	2	3	66.7	0	2	W	34-20
12/13	CHARGERS	Р	1	2	50.0	40	1	1	100.0	0	4	W	10-3
12/20	at Ravens	Р	2	2	100.0	53	4	4	100.0	0	10	W	34-14
12/27	BROWNS	Р	1	1	100.0	40	2	2	100.0	0	5	W	17-13
01/03	RAIDERS	Р	0	0	0.0	0	3	3	100.0	0	3	W	23-17
2015 T	OTALS	16	30	37	81.1	53	39	41	95.1	0	129	11-5	

2016 GAME-BY-GAME REGULAR SEASON STATISTICS (CHIEFS)

			FIELD GOALS					EXTRA POINTS					
	OPPONENT		FGM	FGA	PCT	LG	ΧP	XPA	PCT	BLK	PTS	W/L	SCORE
09/11	CHARGERS	Р	2	2	100.0	47	3	3	100.0	0	9	W	33-27+
09/18	at Texans	Р	4	4	100.0	54	0	0	0.0	0	12	L	12-19
09/25	JETS	Р	1	1	100.0	27	3	3	100.0	0	6	W	24-3
10/02	at Steelers	Р	0	1	0.0	0	2	2	100.0	0	2	L	14-43
10/16	at Raiders	Р	2	3	66.7	44	2	3	66.7	0	8	W	26-10
10/23	SAINTS	Р	2	2	100.0	41	3	3	100.0	0	9	W	27-21
10/30	at Colts	Р	3	4	75.0	44	3	3	100.0	0	12	W	30-14
11/06	JAGUARS	Р	4	4	100.0	51	1	1	100.0	0	13	W	19-14
11/13	at Panthers	Р	4	4	100.0	47	0	0	0.0	0	12	W	20-17
11/20	BUCCANEERS	Р	1	1	100.0	22	2	2	100.0	0	5	L	17-19
11/27	at Broncos	Р	2	2	100.0	37	2	2	100.0	0	8	W	30-27+
12/04	at Falcons	Р	0	0	0.0	0	3	4	75.0	1	3	W	29-28
12/08	RAIDERS	Р	0	0	0.0	0	3	3	100.0	0	3	W	21-13
12/18	TITANS	Р	1	1	100.0	34	2	2	100.0	0	5	L	17-19
12/25	BRONCOS	Р	2	3	66.7	39	3	4	75.0	0	9	W	33-10
01/01	at Chargers	Р	3	3	100.0	37	4	4	100.0	0	13	W	37-27
2016 TOTALS 16			31	35	88.6	54	36	39	92.3	1	129	12-4	
+ - Overti	me												

			F	FIELD GO	DALS			EXTRA	POINTS				
	OPPONENT		FGM	FGA	PCT	LG	XP	XPA	PCT	BLK	PTS	W/L	SCORE
01/09	at Texans	Р	3	3	100.0	49	3	3	100.0	0	12	W	30-0
01/16	at Patriots	Р	2	2	100.0	34	2	2	100.0	0	8	L	20-27
2015 TOTALS 2			5	5	100.0	49	5	5	100.0	0	20	1-1	

				IELD G	JALS			EXINA	PUINTS				
	OPPONENT		FGM	FGA	PCT	LG	ΧP	XPA	PCT	BLK	PTS	W/L	SCORE
01/15	STEELERS	Р	1	1	100.0	48	1	1	100.0	0	4	L	16-18
2016 T	OTALS	1	1	1	100.0	48	1	1	100.0	0	4	0-1	



MITCHELL SCHWARTZ TACKLE



6-5 • 320 • Born: 06/08/89

Pacific Palisades, Calif. • NFL Exp: Sixth Season (2nd with Chiefs)

GP/GS (Playoffs) 80/80 (1/1)

UFA-16 • California

- Sixth-year tackle enters his second season with Kansas City in 2017.
- Schwartz has started all 80 games he has played, not missing a single snap in his NFL career.
- Named Second Team Associated Press.

Transactions:

Signed with Kansas City (3/10/16) ... Originally entered the NFL as Cleveland's second-round pick (37th overall) in the 2012 NFL Draft.

COLLEGE

Started all 51 games he played in at California, starting 35 games at left tackle and 16 at right tackle ... Named to the All-Pac 10 Team as well as Academic All-Conference all four seasons of his collegiate career.

- Schwartz and his brother, Geoff, became the first pair of Jewish-born brothers to play in the NFL since 1923.
- Attended Palisades Charter High School, playing defensive and offensive tackle.

MI	TCHELL SCHWARTZ - NFL REGULAR SEASON STATISTICS
TEAM	GP GS
2012 Browns	5 16 16
2013 Browns	3 16 16
2014 Browns	3 16 16
2015 Browns	3 16 16
2016 Chiefs	16 16
NFL TOTALS	80 80

		MITCHELL SCHWARTZ - NFL PLAYOFF STATISTICS
TEAM (GP	GS
2016 Chiefs	1	1
NFL TOTALS	1	1

2012 GAME-BY-GAME REGULAR SEASON STATISTICS (BROWNS)

OPPONENT	P/S	W/L	SCORE
09/09 EAGLES	S	L	16-17
09/16 at Bengals	S	L	27-34
09/23 BILLS	S	L	14-24
09/27 at Ravens	S	L	16-23
10/07 at Giants	S	L	27-41
10/14 BENGALS	S	W	34-24
10/21 at Colts	S	L	13-17
10/28 CHARGERS	S	W	7-6
11/04 RAVENS	S	L	15-25
11/18 at Cowboys	S	L	20-23+
11/25 STEELERS	S	W	20-14
12/02 at Raiders	S	W	20-17
12/09 CHIEFS	S	W	30-7
12/16 REDSKINS	S	L	21-38
12/23 at Broncos	S	L	12-34
12/30 at Steelers	S	L	10-24
2012 TOTALS	16-16	5-11	
+ - Overtime			

2013 GAME-BY-GAME REGULAR SEASON STATISTICS (BROWNS)

OPPONENT	P/S	W/L	SCORE
09/08 DOLPHINS	S	L	10-23
09/15 at Ravens	S	L	6-14
09/22 at Vikings	S	W	31-27
09/29 BENGALS	S	W	17-6
10/03 BILLS	S	W	37-24
10/13 LIONS	S	L	17-31
10/20 at Packers	S	L	13-31
10/27 at Chiefs	S	L	17-23
11/03 RAVENS	S	W	24-18
11/17 at Bengals	S	L	20-41
11/24 STEELERS	S	L	11-27
12/01 JAGUARS	S	L	28-32
12/08 at Patriots	S	L	26-27
12/15 BEARS	S	L	31-38
12/22 at Jets	S	L	13-24
12/29 at Steelers	S	L	7-20
2013 TOTALS	16-16	4-12	

2014 GAME-BY-GAME REGULAR SEASON STATISTICS (BROWNS)

OPPONENT	P/S	W/L	SCORE
09/07 at Steelers	S	L	27-30
09/14 SAINTS	S	W	26-24
09/21 RAVENS	S	L	21-23
10/05 at Titans	S	W	29-28
10/12 STEELERS	S	W	31-10
10/19 at Jaguars	S	L	6-24
10/26 RAIDERS	S	W	23-13
11/02 BUCCANEERS	S	W	22-17
11/06 at Bengals	S	W	24-3
11/16 TEXANS	S	L	7-23
11/23 at Falcons	S	W	26-24
11/30 at Bills	S	L	10-26
12/07 COLTS	S	L	24-25
12/14 BENGALS	S	L	0-30
12/21 at Panthers	S	L	13-17
12/28 at Ravens	S	L	10-20
2014 TOTALS	16-16	7-9	

2015 GAME-RY-GAME REGULAR SEASON STATISTICS (RROWNS)

		2013 GAME-BT-GAME NEGOLAN SEASON STATIST	(באוטטווט) באו
OPPONENT	P/S	W/L	SCORE
09/13 at Jets	S	L	10-31
09/20 TITANS	S	W	28-14
09/27 RAIDERS	S	L	20-27
10/04 at Chargers	S	L	27-30
10/11 at Ravens	S	W	33-30+
10/18 BRONCOS	S	L	23-26+
10/25 at Rams	S	L	6-24
11/01 CARDINALS	S	L	20-34
11/05 at Bengals	S	L	10-31
11/15 at Steelers	S	L	9-30
11/30 RAVENS	S	L	27-33
12/06 BENGALS	S	L	3-37
12/13 49ERS	S	W	24-10
12/20 at Seahawks	S	L	13-30
12/27 at Chiefs	S	L	13-17
01/03 STEELERS	S	L	12-28
2015 TOTALS	16-16	3-13	
+ - Overtime			

OPPONENT	P/S	W/L	SCORE
09/11 CHARGERS	S	W	33-27+
09/18 at Texans	S	L	12-19
09/25 JETS	S	W	24-3
10/02 at Steelers	S	L	14-43
10/16 at Raiders	S	W	26-10
10/23 SAINTS	S	W	27-21
10/30 at Colts	S	W	30-14
11/06 JAGUARS	S	W	19-14
11/13 at Panthers	S	W	20-17
11/20 BUCCANEERS	S	L	17-19
11/27 at Broncos	S	W	30-27+
12/04 at Falcons	S	W	29-28
12/08 RAIDERS	S	W	21-13
12/18 TITANS	S	L	17-19
12/25 BRONCOS	S	W	33-10
01/01 at Chargers	S	W	37-27
2016 TOTALS	16-16	12-4	
+ - Overtime			

OPPONENT P/S	W/L	SCORE
01/15 STEELERS S	L	16-18
2016 TOTALS 1-1	0-1	



ANTHONY SHERMAN FULLBACK



5-10 • 242 • Born: 12/11/88

North Attleborough, Mass. • NFL Exp: Seventh Season (5th with Chiefs)

GP/GS (Playoffs) 92/30 (4/1) T (ARI)-13 • Connecticut

- Seventh-year fullback enters his fifth season with Kansas City in 2017 after spending two seasons with the Arizona Cardinals.
- Joined Kansas City as part of a trade that sent CB Javier Arenas to Arizona.
- Served as lead blocker in 2013 and 2014 as RB Jamaal Charles racked up consecutive 1,000-yard rushing seasons.
- Led the Chiefs in special teams tackles in both 2013 and 2014 with 12 (11 solo) and 13 special teams tackles, respectively.
- Started his first playoff game in 2013.
- Helped lead the way for Arizona RB Beanie Wells to rush for his first career 1,000-yard season (1,047) and become the first Cardinals player in team history to rush for 1,000 yards and 10 touchdowns in a season in 2011.

- Earned an AFC Special Teams Player of the Week award after he forced and recovered a fumble on a punt play while posting three special-teams tackles at Buffalo (11/9/14).
- Named Second Team All-Pro by the Associated Press following the 2014 season.
- Originally entered the NFL as the Arizona Cardinals fifth-round selection (136th overall) in the 2011 NFL Draft.

Transactions:

Traded to Kansas City from Arizona in exchange for CB Javier Arenas (5/1/13) ... Signed with Arizona (7/20/11) ... Originally entered the NFL as a fifth-round pick (136th overall) of Arizona in the 2011 NFL Draft.

COLLEGE

Appeared in 51 games (28 starts) in four seasons at Connecticut ... Recorded 17 carries for 61 yards (3.6 avg.) and added 45 receptions for 414 yards with one touchdown ... Also added 63 special teams tackles, and recovered two fumbles and forced a fumble on the special teams units ... Was a two-year team captain ... Played in 12 games (eight starts) as a senior in 2010 ... Appeared in all 13 games (10 starts) as a junior in 2009 ... Played in 13 games (nine starts) as a sophomore in 2008 ... Appeared in all 13 games (two starts) as a freshman in 2007. ... Was a pre-kinesiology major at Connecticut.

- Attended North Attleboro (Mass.) High School where he was a three-sport athlete, competing in football, track and baseball.
- Named the 2006 Gatorade Player of the Year in Massachusetts and was an first-team all-state linebacker.
- Was a two-time Attleboro Sun-Chronicle all-star selection and added all-scholastic honors from both the Boston Globe and the Boston Herald.
- Was named team and league offensive MVP as a senior.
- Closed out his prep career as the school's all-time record-holder with 2,537 yards rushing, 48 touchdowns and 284 points.
- Served as squad captain in football, track and baseball, earning Sun-Chronicle all-star honors in all three and was twice named all-league in baseball.

ANT	HON	Y SH	IERM/	AN - N	FL REC	<i>GULA</i>	AR SI	ΕΑΣΟΙ	V <i>STA</i>	TISTIC	ZZ	
				RUS	SHING				REC	EIVING		
TEAM	GP	GS	NO.	YDS.	AVG.	LG	TD	NO.	YDS	AVG	LG	TD
2011 Cardinals	15	7	1	3	3.0	3	0	8	72	9.0	19	0
2012 Cardinals	13	4	0	0	0.0	0	0	5	39	7.8	19	0
2013 Chiefs	16	8	2	3	1.5	2	0	18	155	8.6	26	1
2014 Chiefs	16	6	2	8	4.0	4	0	10	71	7.1	24	1
2015 Chiefs	16	2	1	0	0.0	0	0	4	34	8.5	18	0
2016 Chiefs	16	3	0	0	0.0	0	0	4	11	2.8	6	0
NFL TOTALS	92	30	6	14	2.3	4	0	49	382	7.8	26	2

	A٨	ITHO	NY SI	HERMA	4N - N	FL PL	.AYO	FF ST.	ATIST	ICS		
				RU:	SHING				REC	EIVING		
TEAM	GP	GS	NO.	YDS.	AVG.	LG	TD	NO.	YDS	AVG	LG	TD
2013 Chiefs	1	1	0	0	0.0	0	0	2	1	0.5	5t	1
2015 Chiefs	2	0	0	0	0.0	0	0	2	4	2.0	3	0
2016 Chiefs	1	0	0	0	0.0	0	0	1	3	3.0	3	0
NFL TOTALS	4	1	0	0	0.0	0	0	5	8	1.6	5t	1

ANTHON	Y SHE	RMAN	- NFL I	REGL	JLAR	SEAS	ON R	ETURI	V STA	TISTI	CS
		KICKOFF	RETURNS	5			Р	UNT RET	URNS		
TEAM	RET.	YDS.	AVG.	LG	TD	NO.	FC	YDS	AVG	LG	TD
2011 Cardinals	0	0	0.0	0	0	0	0	0	0.0	0	0
2012 Cardinals	0	0	0.0	0	0	0	0	0	0.0	0	0
2013 Chiefs	0	0	0.0	0	0	0	0	0	0.0	0	0
2014 Chiefs	1	13	13.0	13	0	0	0	0	0.0	0	0
2015 Chiefs	2	20	10.0	11	0	0	0	0	0.0	0	0
2016 Chiefs	0	0	0.0	0	0	0	0	0	0.0	0	0
NFL TOTALS	3	33	11.0	13	0	0	0	0	0.0	0	0

AN	ITHON	IY SHE	RMAN	- NFL	PLA	YOFF F	RETU	RN ST.	ATISTI	CZ	
		KICKOFF	RETURNS	5			Р	UNT RET	URNS		
TEAM	RET.	YDS.	AVG.	LG	TD	NO.	FC	YDS	AVG	LG	TD
2013 Chiefs	0	0	0.0	0	0	0	0	0	0.0	0	0
2015 Chiefs	0	0	0.0	0	0	0	0	0	0.0	0	0
2016 Chiefs	0	0	0.0	0	0	0	0	0	0.0	0	0
NFL TOTALS	0	0	0.0	0	0	0	0	0	0.0	0	0

SINGLE-GAME HIGHS

	SINGLE-G	AME HIGHS	
Rush Attempts	1 at Minnesota Vikings, Oct 18, 2015	All-purpose yards	44 at Jacksonville Jaguars, Sep 08, 2013
	1 at Miami Dolphins, Sep 21, 2014		25 at Los Angeles Rams, Oct 04, 2012
	1 vs. Tennessee Titans, Sep 07, 2014		24 vs. Los Angeles Rams, Oct 26, 2014
	3 more at 1.		24 vs. New York Giants, Oct 02, 2011
Rushing Yards	4 at Miami Dolphins, Sep 21, 2014		23 vs. Cleveland Browns, Oct 27, 2013
	4 vs. Tennessee Titans, Sep 07, 2014	Kickoff Returns	1 at Denver Broncos, Nov 15, 2015
	3 vs. Seattle Seahawks, Jan 01, 2012		1 vs. Chicago Bears, Oct 11, 2015
	2 at Buffalo Bills, Nov 03, 2013		1 at Pittsburgh Steelers, Dec 21, 2014
	1 at Denver Broncos, Nov 17, 2013	Kickoff Return Yards	13 at Pittsburgh Steelers, Dec 21, 2014
Longest Runs	4 at Miami Dolphins, Sep 21, 2014		11 vs. Chicago Bears, Oct 11, 2015
	4 vs. Tennessee Titans, Sep 07, 2014		9 at Denver Broncos, Nov 15, 2015
	3 vs. Seattle Seahawks, Jan 01, 2012	Longest Kickoff Return	13 at Pittsburgh Steelers, Dec 21, 2014
	2 at Buffalo Bills, Nov 03, 2013		11 vs. Chicago Bears, Oct 11, 2015
	1 at Denver Broncos, Nov 17, 2013		9 at Denver Broncos, Nov 15, 2015
Receptions	4 at Jacksonville Jaguars, Sep 08, 2013	Special Team Tackles	3 at Buffalo Bills, Nov 09, 2014
	3 vs. Cleveland Browns, Oct 27, 2013		2 vs. Tennessee Titans, Dec 18, 2016
	2 vs. Oakland Raiders, Jan 03, 2016		2 at Oakland Raiders, Oct 16, 2016
	2 at Arizona Cardinals, Dec 07, 2014		2 vs. Oakland Raiders, Dec 14, 2014
	2 at San Diego Chargers, Oct 19, 2014		6 more at 2.
	6 more at 2.	Miscellaneous Tackles	1 at Cincinnati Bengals, Dec 24, 2011
Receiving Yards	44 at Jacksonville Jaguars, Sep 08, 2013		1 at Los Angeles Rams, Nov 27, 2011
	25 at Los Angeles Rams, Oct 04, 2012	Most TDs	1 at San Diego Chargers, Oct 19, 2014
	24 vs. Los Angeles Rams, Oct 26, 2014		1 vs. Cleveland Browns, Oct 27, 2013
	24 vs. New York Giants, Oct 02, 2011		
	23 vs. Cleveland Browns, Oct 27, 2013		
Longest Reception	s 26 at Jacksonville Jaguars, Sep 08, 2013		
	24 vs. Los Angeles Rams, Oct 26, 2014		
	19 at Los Angeles Rams, Oct 04, 2012		
	19 vs. New York Giants, Oct 02, 2011		
	10 0 11 1 1 1 00 0010		

18 vs. Oakland Raiders, Jan 03, 2016

1 at San Diego Chargers, Oct 19, 2014 1 vs. Cleveland Browns, Oct 27, 2013

Receiving TDs

SINGLE-GAME HIGHS - POST SEASON

Receptions 2 at Indianapolis Colts, Jan 04, 2014

1 vs. Pittsburgh Steelers, Jan 15, 2017 1 at New England Patriots, Jan 16, 2016

1 at Houston Texans, Jan 09, 2016

3 vs. Pittsburgh Steelers, Jan 15, 2017 3 at Houston Texans, Jan 09, 2016 1 at New England Patriots, Jan 16, 2016

1 at Indianapolis Colts, Jan 04, 2014

Longest Receptions 5t at Indianapolis Colts, Jan 04, 2014

3 vs. Pittsburgh Steelers, Jan 15, 2017 3 at Houston Texans, Jan 09, 2016 1 at New England Patriots, Jan 16, 2016

Receiving TDs 1 at Indianapolis Colts, Jan 04, 2014

All-purpose yards

3 vs. Pittsburgh Steelers, Jan 15, 2017 3 at Houston Texans, Jan 09, 2016 1 at New England Patriots, Jan 16, 2016 1 at Indianapolis Colts, Jan 04, 2014

Special Team Tackles 1 vs. Pittsburgh Steelers, Jan 15, 2017

Most TDs 1 at Indianapolis Colts, Jan 04, 2014

2011 GAME-BY-GAME REGULAR SEASON STATISTICS (CARDINALS)

				RECEIVI	NG		F	RUSHIN	G			
	OPPONENT	P/S	NO	YDS	LG	TD	ATT	YDS	LG	TD	W/L	SCORE
09/11	PANTHERS	S	1	6	6	0	0	0	0	0	W	28-21
09/18	at Redskins	Р	0	0	0	0	0	0	0	0	L	21-22
09/25	at Seahawks	Р	1	6	6	0	0	0	0	0	L	10-13
10/02	GIANTS	S	2	24	19	0	0	0	0	0	L	27-31
10/09	at Vikings	Р	0	0	0	0	0	0	0	0	L	10-34
10/23	STEELERS	S	1	15	15	0	0	0	0	0	L	20-32
10/30	at Ravens	Р	0	0	0	0	0	0	0	0	L	27-30
11/06	RAMS					INAC	TIVE				W	19-13+
11/13	at Eagles	Р	0	0	0	0	0	0	0	0	W	21-17
11/20	at 49ers	Р	0	0	0	0	0	0	0	0	L	7-23
11/27	at Rams	Р	1	4	4	0	0	0	0	0	W	23-20
12/04	COWBOYS	S	0	0	0	0	0	0	0	0	W	19-13+
12/11	49ERS	Р	0	0	0	0	0	0	0	0	W	21-19
12/18	BROWNS	S	1	6	6	0	0	0	0	0	W	20-17+
12/24	at Bengals	S	0	0	0	0	0	0	0	0	L	16-23
01/01	SEAHAWKS	S	1	11	11	0	1	3	3	0	W	23-20+
2011 TC	TALS	15-7	8	72	19	0	1	3	3	0	8-8	

+ - Overtime

Receiving Yards

2012 GAME-BY-GAME REGULAR SEASON STATISTICS (CARDINALS)

				RECEIVI	NG			RUSHIN	G			
	OPPONENT	P/S	NO	YDS	LG	TD	ATT	YDS	LG	TD	W/L	SCORE
09/09	SEAHAWKS	Р	0	0	0	0	0	0	0	0	W	20-16
09/16	at Patriots	S	0	0	0	0	0	0	0	0	W	20-18
09/23	EAGLES	S	0	0	0	0	0	0	0	0	W	27-6
09/30	DOLPHINS	Р	0	0	0	0	0	0	0	0	W	24-21+
10/04	at Rams	Р	2	25	19	0	0	0	0	0	L	3-17
10/14	BILLS					INAC	ΓIVE				L	16-19+
10/21	at Vikings					INAC	ΓIVE				L	14-21
10/29	49ERS	Р	2	11	7	0	0	0	0	0	L	3-24
11/04	at Packers	Р	1	3	3	0	0	0	0	0	L	17-31
11/18	at Falcons	Р	0	0	0	0	0	0	0	0	L	19-23
11/25	RAMS	Р	0	0	0	0	0	0	0	0	L	17-31
12/02	at Jets	Р	0	0	0	0	0	0	0	0	L	6-7
12/09	at Seahawks	S	0	0	0	0	0	0	0	0	L	0-58
12/16	LIONS	Р	0	0	0	0	0	0	0	0	W	38-10
12/23	BEARS	S	0	0	0	0	0	0	0	0	L	13-28
12/30	at 49ers					INAC	ΓIVE				L	13-27
2012 TO	TALS	13-4	5	39	19	0	0	0	0	0	5-11	

+ - Overtime

				KECEIVI	NG			KUSHIN	G			
	OPPONENT	P/S	NO	YDS	LG	TD	ATT	YDS	LG	TD	W/L	SCORE
09/08	at Jaguars	Р	4	44	26	0	0	0	0	0	W	28-2
09/15	COWBOYS	Р	0	0	0	0	0	0	0	0	W	17-16
09/19	at Eagles	S	1	10	10	0	0	0	0	0	W	26-16
09/29	GIANTS	Р	1	6	6	0	0	0	0	0	W	31-7
10/06	at Titans	S	2	13	8	0	0	0	0	0	W	26-17
10/13	RAIDERS	S	0	0	0	0	0	0	0	0	W	24-7
10/20	TEXANS	S	2	10	9	0	0	0	0	0	W	17-16
10/27	BROWNS	S	3	23	12t	1	0	0	0	0	W	23-17
11/03	at Bills	Р	0	0	0	0	1	2	2	0	W	23-13
11/17	at Broncos	S	2	18	16	0	1	1	1	0	L	17-27
11/24	CHARGERS	Р	1	8	8	0	0	0	0	0	L	38-41
12/01	BRONCOS	Р	1	8	8	0	0	0	0	0	L	28-35
12/08	at Redskins	S	0	0	0	0	0	0	0	0	W	45-10
12/15	at Raiders	Р	1	15	15	0	0	0	0	0	W	56-31
12/22	COLTS	Р	0	0	0	0	0	0	0	0	L	7-23
12/29	at Chargers	S	0	0	0	0	0	0	0	0	L	24-27+
2013 T	OTALS	16-8	18	155	26	1	2	3	2	0	11-5	

+ - Overtime

2014 GAME-BY-GAME REGULAR SEASON STATISTICS (CHIEFS)

				RECEIVI	NG			RUSHIN	G			
	OPPONENT	P/S	NO	YDS	LG	TD	ATT	YDS	LG	TD	W/L	SCORE
09/07	TITANS	S	0	0	0	0	1	4	4	0	L	10-26
09/14	at Broncos	S	0	0	0	0	0	0	0	0	L	17-24
09/21	at Dolphins	Р	1	1	1	0	1	4	4	0	W	34-15
09/29	PATRIOTS	Р	0	0	0	0	0	0	0	0	W	41-14
10/05	at 49ers	Р	1	12	12	0	0	0	0	0	L	17-22
10/19	at Chargers	Р	2	12	11t	1	0	0	0	0	W	23-20
10/26	RAMS	Р	1	24	24	0	0	0	0	0	W	34-7
11/02	JETS	S	0	0	0	0	0	0	0	0	W	24-10
11/09	at Bills	S	0	0	0	0	0	0	0	0	W	17-13
11/16	SEAHAWKS	Р	1	13	13	0	0	0	0	0	W	24-20
11/20	at Raiders	Р	1	0	0	0	0	0	0	0	L	20-24
11/30	BRONCOS	Р	0	0	0	0	0	0	0	0	L	16-29
12/07	at Cardinals	Р	2	8	5	0	0	0	0	0	L	14-17
12/14	RAIDERS	S	1	1	1	0	0	0	0	0	W	31-13
12/21	at Steelers	S	0	0	0	0	0	0	0	0	L	12-20
12/28	CHARGERS	Р	0	0	0	0	0	0	0	0	W	19-7
2014 TO	OTALS	16-6	10	71	24	1	2	8	4	0	9-7	

2015 GAME-BY-GAME REGULAR SEASON STATISTICS (CHIEFS)

				RECEIVI	NG			RUSHIN	G			
	OPPONENT	P/S	NO	YDS	LG	TD	ATT	YDS	LG	TD	W/L	SCORE
09/13	at Texans	S	1	0	0	0	0	0	0	0	W	27-20
09/17	BRONCOS	Р	0	0	0	0	0	0	0	0	L	24-31
09/28	at Packers	Р	0	0	0	0	0	0	0	0	L	28-38
10/04	at Bengals	Р	0	0	0	0	0	0	0	0	L	21-36
10/11	BEARS	Р	0	0	0	0	0	0	0	0	L	17-18
10/18	at Vikings	Р	1	13	13	0	1	0	0	0	L	10-16
10/25	STEELERS	Р	0	0	0	0	0	0	0	0	W	23-13
11/01	LIONS	Р	0	0	0	0	0	0	0	0	W	45-10
11/15	at Broncos	Р	0	0	0	0	0	0	0	0	W	29-13
11/22	at Chargers	Р	0	0	0	0	0	0	0	0	W	33-3
11/29	BILLS	Р	0	0	0	0	0	0	0	0	W	30-22
12/06	at Raiders	Р	0	0	0	0	0	0	0	0	W	34-20
12/13	CHARGERS	Р	0	0	0	0	0	0	0	0	W	10-3
12/20	at Ravens	Р	0	0	0	0	0	0	0	0	W	34-14
12/27	BROWNS	Р	0	0	0	0	0	0	0	0	W	17-13
01/03	RAIDERS	S	2	21	18	0	0	0	0	0	W	23-17
2015 TO	OTALS	16-2	4	34	18	0	1	0	0	0	11-5	

			F	RECEIVI	NG			RUSHIN	G			
	OPPONENT	P/S	NO	YDS	LG	TD	ATT	YDS	LG	TD	W/L	SCORE
09/11	CHARGERS	Р	0	0	0	0	0	0	0	0	W	33-27+
09/18	at Texans	Р	0	0	0	0	0	0	0	0	L	12-19
09/25	JETS	Р	1	3	3	0	0	0	0	0	W	24-3
10/02	at Steelers	Р	0	0	0	0	0	0	0	0	L	14-43
10/16	at Raiders	Р	0	0	0	0	0	0	0	0	W	26-10
10/23	SAINTS	S	1	0	0	0	0	0	0	0	W	27-21
10/30	at Colts	Р	0	0	0	0	0	0	0	0	W	30-14
11/06	JAGUARS	Р	1	6	6	0	0	0	0	0	W	19-14
11/13	at Panthers	Р	0	0	0	0	0	0	0	0	W	20-17
11/20	BUCCANEERS	Р	0	0	0	0	0	0	0	0	L	17-19
11/27	at Broncos	Р	0	0	0	0	0	0	0	0	W	30-27+
12/04	at Falcons	Р	0	0	0	0	0	0	0	0	W	29-28
12/08	RAIDERS	S	0	0	0	0	0	0	0	0	W	21-13
12/18	TITANS	Р	0	0	0	0	0	0	0	0	L	17-19
12/25	BRONCOS	Р	0	0	0	0	0	0	0	0	W	33-10
01/01	at Chargers	S	1	2	2	0	0	0	0	0	W	37-27
2016 TO	OTALS	16-3	4	11	6	0	0	0	0	0	12-4	

+ - Overtime

2013 GAME-BY-GAME PLAYOFF STATISTICS (CHIEFS)

				RECEIVI	NG			RUSHIN	G			
	OPPONENT	P/S	NO	YDS	LG	TD	ATT	YDS	LG	TD	W/L	SCORE
01/04	at Colts	S	2	1	5t	1	0	0	0	0	L	44-45
2013 T	OTALS	1-1	2	1	5t	1	0	0	0	0	0-1	

2015 GAME-BY-GAME PLAYOFF STATISTICS (CHIEFS)

				RECEIVI	NG			RUSHIN	G			
	OPPONENT	P/S	NO	YDS	LG	TD	ATT	YDS	LG	TD	W/L	SCORE
01/09	at Texans	Р	1	3	3	0	0	0	0	0	W	30-0
01/16	at Patriots	Р	1	1	1	0	0	0	0	0	L	20-27
2015 TO	OTALS	2-0	2	4	3	0	0	0	0	0	1-1	

				RECEIVI	NG		l	RUSHIN	G			
	OPPONENT	P/S	NO	YDS	LG	TD	ATT	YDS	LG	TD	W/L	SCORE
01/15	STEELERS	Р	1	3	3	0	0	0	0	0	L	16-18
2016 T	OTALS	1-0	1	3	3	0	0	0	0	0	0-1	



ALEX SMITH QUARTERBACK



6-4 • 217 • Born: 05/07/84

La Mesa, Calif. • NFL Exp: Thirteenth Season (5th with Chiefs)

GP/GS (Playoffs) 141/136 (6/6)

T (SF)-13 • Utah

- 13th-year quarterback enters his fifth season in Kansas City after joining the Chiefs in a trade from San Francisco in 2013.
- Has played in 141 games (136 starts), completing 2,536 of 4,108 passes (61.7%) for 27,856 yards with 157 touchdowns and 91 interceptions, good for an 85.3 passer rating. He has added 469 carries for 2,078 yards (4.4 avg.) with 13 rushing touchdowns.
- In six career postseason starts, Smith has completed 132 of 220 passes (60.0%) for 1,481 yards with 12 touchdowns and two interception, good for a 94.5 passer rating. In those contests, he also owns 31 carries for 207 yards (6.7 avg.) with one touchdown.
- Participated in the 2017 Pro Bowl following the 2016 regular season.
- Was voted by teammates as a captain prior to the club's 2017 playoff game versus Pittsburgh.
- Has four consecutive seasons with at least 3,000 passing yards since joining the Chiefs (2013-16).
- In his first four seasons with the club, he had 41 wins, marking the most wins by a Chiefs quarterback in his first four seasons with the club.
- One of two recipients of the club's Derrick Thomas Award following the 2015 season, given to the Chiefs Most Valuable Player.
- Ranks No. 1 in rushing yards by a Chiefs quarterback (regular season) with 2,078 yards.
- Became only the second quarterback in Chiefs history to win his first nine starts in a Kansas City uniform, joining QB Mike Livingston who won his first nine starts from 1969 to 1972. He is the first Kansas City quarterback to win his first nine games in a Chiefs uniform in consecutive weeks in the same season.
- His 312 consecutive passes attempted without an interception throughout the 2015 season ranks second all-time in NFL history behind Tom Brady (358).
- Recorded his first career perfect 158.3 passer rating in a game with a minimum of 20 attempts at Oakland on Dec. 15, 2013. He completed 17 of 20 passes for 287 yards with five touchdowns and no interceptions. Became only the second Chiefs player to record a perfect 158.3 passer rating in a game with a minimum of 20 attempts, joining QB Trent Green, who accomplished the feat on Dec. 14, 2003.
- Set a single-game career-high with five touchdown passes at Oakland on Dec. 15, 2013, tying for the second-highest single-game total in franchise history.
- Completed 19 of 22 passes at Oakland (10/16/16), good for an 86.4 completion percentage, marking the best single-game completion percentage by any quarterback in franchise history, attempting at least 20 passes.
- Set a franchise record for most rushing yards in a single season by a quarterback, racking up a career-high 431 yards on 76 carries (5.7 avg.). He passed QB Tyler Thigpen's mark of 386 yards set during the 2008 season.
- Set single-season career-highs for attempts (508) and then completions (308) in 2013. It was the first time in his

- career that he eclipsed the 500 attempt and the 300 completion marks.
- His 3,486 passing yards in 2015 are a single-season career-high, passing his old mark of 3,313 set in the 2013 season.
- Threw for 23 touchdowns and only seven interceptions in 2013, giving him a +16 TD/INT differential, the best mark of his career. His 23 touchdowns are a single-season high.
- In his first postseason outing as a member of the Chiefs, he threw for playoff-game franchise records in attempts (46), completions (30), yards (378) and touchdowns (four). His 378 yards and four touchdowns pass the marks set by another former San Francisco quarterback who played in Kansas City, Joe Montana.
- During 2012 offseason, spent time working with former MLB pitching coach Tom House on his throwing motion. House is known for his work with NFL quarterbacks, including Carson Palmer, Drew Brees and Tom Brady.
- Led the 49ers to a 13-3 regular season record and a trip to the NFC Championship Game in 2011.
- Owns the NFL record for most consecutive passes attempted without an interception in the postseason with 119.
- Was named the 2011 Comeback Player of the Year by Rick Gosselin of the Dallas Morning News. Also earned the Ed Block Courage Award, USA Today All-Joe Team and was the Samsung Next Level Player of the Week in Week
- Became the sixth quarterback in San Francisco franchise history to pass for more than 10,000 yards in a career, accomplishing that feat during the 2011 season.
- Led the 49ers to six fourth-quarter comebacks in 2011, including four on the road. His four come-from-behind road victories tied the franchise record set by QB Joe Montana in 1989.
- Set a San Francisco franchise record for fewest interceptions in a season with five (min. 400 attempts) in 2011.
- \bullet Named Samsung Next Level Player of the Week vs. Tampa Bay (10/9/11).
- Became the fifth San Francisco quarterback to eventually join the Kansas City Chiefs, following Steve DeBerg (1988), Elvis Grbac (1997), Steve Bono (1994), and most notably, Joe Montana (1993).
- Started all 16 games in 2006, becoming the first quarterback in 49ers history to take every snap over the course of a season.
- Originally entered the NFL as the first overall pick in the 2005 NFL Draft by San Francisco.

Transactions:

Signed with Kansas City (8/31/14) ... Traded to Kansas City from San Francisco (3/12/13) ... Re-signed with San Francisco (3/21/12) ... Signed with San Francisco (7/29/11) ... Originally entered the NFL as the first overall pick in the 2005 NFL Draft by the San Francisco 49ers.

COLLEGE

Played in 26 games (22 starts), boasting a 21-1 record as a starter at Utah ... Completed 389 of 587 passes (66.3%) for 5,208 yards with 47 touchdowns and only eight interceptions in three seasons ... Added 1,072 rushing yards with 15 rushing touchdowns on 286 carries (4.7 avg.) ... Set Utah career records for completion percentage (66.3), passing efficiency (162.7) and yards gained per completion (13.5 avg.) ... In his third and final season at Utah, he became first player in school history to be named a finalist for the Heisman Trophy ... Led the Utes to a 12-0 record as a junior in 2004, completing 214 of 317 passes (67.5%) for 2,952 yards with 32 touchdowns and four interceptions, adding 135 carries for 631 yards (4.7 avg.) with 10 rushing touchdowns ... Named National Player of the Year by The Sporting News and Sports Illustrated ... Was also named CoSIDA Football Academic All-American of the Year ... Was a finalist for the Davey O'Brien Award, given to the nation's top passer ... Added second-team Walter Camp All-American, Mountain West Conference Offensive Player of the Year and unanimous first-team All-Mountain West Conference accolades ... Earned Mountain West Conference Player of the Week honors six times ... Took over the starting quarterback job in the season's third game as a sophomore in 2003 ... Completed 173 of 266 passes (65.0%) for 2,247 yards with 15 touchdowns and three interceptions ... Rushed 149 times for 452 yards (3.0 avg.) and five touchdowns ... Was a second-team All-Mountain West Conference pick and Earned Mountain West Conference Player of the Week honors three times ... Appeared in two games as a true freshman in 2002, completing two of five passes with one interception ... Majored in economics at Utah.

- Attended Helix (Calif.) High School in La Mesa, Calif., earning All-CIF, All-Conference, All-County, team MVP and National Football Foundation and Hall of Fame Scholar-Athlete honors.
- Was named the conference's Offensive Player of the Year twice and served as team captain as a junior and a senior.
- Guided his team to a 25-1 record in his final two seasons.
- Served as class president.
- Established the Alex Smith Foundation, which provides foster teens with the tools and resources needed to transition to successful adulthood. More than 30 kids have been fully-funded completely through college. The four-year scholarship includes tuition, mentoring, counseling and other tools they may need to come out of school debt-free.
- In 2007, Smith committed \$500,000 to the University of Utah's athletic department. The donation was the lead gift for the Alex Smith Strength and Conditioning Facility a \$1.5 million expansion of Utah's varsity athletics weight room.
- Graduated from Utah in three years with a bachelor's degree in economics and scored a 40 on the Wonderlic Test prior to the 2005 NFL Draft.
- Father, Doug, played football at Weber State, where his mother, Pam, also attended. His sister played soccer at Cal State Northridge.
- Uncle, John L. Smith, is the head coach at Fort Lewis College in Durango, Colo. He has also served as head coach at Arkansas (2012), Michigan State (2003-06), Louisville (1998-2002), Utah State (1995-97) and Idaho (1989-94).
- Married; wife, Elizabeth, with two sons and one daughter.

	ALEX	X ZW	ITH	- NFL	REGI	JLAF	? SEAS	ON F	<i>PAS</i> 2	ING	STA	ZITA	TICS	
	TEAM	GP	GS	ATT.	CMP.	PCT.	YDS	AVG.	TD	INT.	LG	SK	LST	RATE
2005	49ers	9	7	165	84	50.9	875	5.3	1	11	47	29	185	40.8
2006	49ers	16	16	442	257	58.1	2,890	6.5	16	16	75	35	202	74.8
2007	49ers	7	7	193	94	48.7	914	4.7	2	4	45	17	121	57.2
2008	49ers	0	0	0	0	0.0	0	0.0	0	0	0	0	0	0.0
2009	49ers	11	10	372	225	60.5	2,350	6.3	18	12	73t	22	134	81.5
2010	49ers	11	10	342	204	59.6	2,370	6.9	14	10	62t	25	140	82.1
2011	49ers	16	16	445	273	61.3	3,144	7.1	17	5	56t	44	263	90.7
2012	49ers	10	9	218	153	70.2	1,737	8.0	13	5	55	24	137	104.1
2013	Chiefs	15	15	508	308	60.6	3,313	6.5	23	7	71t	39	210	89.1
2014	Chiefs	15	15	464	303	65.3	3,265	7.0	18	6	70t	45	229	93.4
2015	Chiefs	16	16	470	307	65.3	3,486	7.4	20	7	80t	45	235	95.4
2016	Chiefs	15	15	489	328	67.1	3,502	7.2	15	8	80t	28	140	91.2
CARE		141	136	4,108	2,536	61.7	27,846	6.8	157	91	80t	353	1,996	85.3

	ALE	<i>ا</i> ک کا	۱ITH ،	- NFL	PLAY	OFF F	PASSI	NG.	STAT	ITZI	CS^{T}		
1													
TEAM	GP	GS	ATT.	CMP.	PCT.	YDS	AVG.	TD	INT.	LG	SK	LST	RATE
2011 49ers	2	2	68	36	52.9	495	7.3	5	0	73t	7	53	101.0
2012 49ers	0	0	0	0	0.0	0	0.0	0	0	0	0	0	0.0
2013 Chiefs	1	1	46	30	65.2	378	8.2	4	0	79t	2	15	119.7
2015 Chiefs	2	2	72	46	63.9	436	6.1	2	1	48	4	20	84.0
2016 Chiefs	1	1	34	20	58.8	172	5.1	1	1	24	1	6	69.7
CAREER	6	6	220	132	60.0	1,481	6.7	12	2	79t	14	94	94.5
TOTALS													

ALEX SM	IITH - NFL REC	TULAR SEAS	ON RUSHIN	IG STATIS	TICS
TEAM	NO.	YDS.	AVG.	LG	TD
2005 49ers	30	103	3.4	19	0
2006 49ers	44	147	3.3	22	2
2007 49ers	13	89	6.8	25	0
2008 49ers	0	0	0.0	0	0
2009 49ers	24	51	2.1	11	0
2010 49ers	18	60	3.3	12	0
2011 49ers	52	179	3.4	14	2
2012 49ers	31	132	4.3	24	0
2013 Chiefs	76	431	5.7	26	1
2014 Chiefs	49	254	5.2	25	1
2015 Chiefs	84	498	5.9	49	2
2016 Chiefs	48	134	2.8	24	5
CAREER TOTALS	469	2,078	4.4	49	13

4	ALEX SMITH - NF	L PLAYOFF F	RUSHING ST	TATISTICS	
TEAM	NO.	YDS.	AVG.	LG	TD
2011 49ers	7	70	10.0	28t	1
2012 49ers	0	0	0.0	0	0
2013 Chiefs	8	57	7.1	16	0
2015 Chiefs	14	71	5.1	15	0
2016 Chiefs	2	9	4.5	5	0
CAREER TOTALS	31	207	6.7	28t	1

SINGLE-GAME HIGHS

50 at Pittsburgh Steelers, Oct 02, 2016 Passer Rating 158.3 at Oakland Raiders, Dec 15, 2013 **Pass Attempts** 48 vs. San Diego Chargers, Sep 11, 2016 157.1 at Arizona Cardinals, Oct 29, 2012 46 vs. Philadelphia Eagles, Sep 24, 2006 156.2 vs. Buffalo Bills, Oct 07, 2012 45 at Cincinnati Bengals, Oct 04, 2015 144.4 vs. New England Patriots, Sep 29, 2014 45 at Pittsburgh Steelers, Dec 21, 2014 143.8 vs. Los Angeles Rams, Nov 11, 2012 ...4 more at 45. Rush Attempts 11 at Philadelphia Eagles, Sep 19, 2013 **Pass Completions** 34 vs. San Diego Chargers, Sep 11, 2016 9 vs. Oakland Raiders, Jan 03, 2016 31 at Cincinnati Bengals, Oct 04, 2015 9 at Houston Texans, Sep 13, 2015 31 at Pittsburgh Steelers, Dec 21, 2014 8 vs. Dallas Cowboys, Sep 15, 2013 30 at Pittsburgh Steelers, Oct 02, 2016 8 at Detroit Lions, Nov 12, 2006 29 vs. Tennessee Titans, Nov 08, 2009 Rushing Yards 78 vs. Detroit Lions, Nov 01, 2015 386 at Cincinnati Bengals, Oct 04, 2015 Yards Passing 61 vs. Oakland Raiders, Jan 03, 2016 363 vs. San Diego Chargers, Sep 11, 2016 57 vs. Dallas Cowboys, Sep 15, 2013 54 vs. Cleveland Browns, Dec 27, 2015 311 at Pittsburgh Steelers, Dec 21, 2014 310 at Seattle Seahawks, Dec 06, 2009 52 at Denver Broncos, Nov 17, 2013 309 vs. Philadelphia Eagles, Oct 10, 2010 Longest Runs 49 vs. Detroit Lions, Nov 01, 2015 **TD Passes** 5 at Oakland Raiders, Dec 15, 2013 29 vs. Cleveland Browns, Dec 27, 2015 3 at Houston Texans, Sep 13, 2015 26 vs. Denver Broncos, Dec 01, 2013 3 vs. New England Patriots, Sep 29, 2014 25 at Denver Broncos, Sep 14, 2014 3 at Miami Dolphins, Sep 21, 2014 25 at Denver Broncos, Nov 17, 2013 ...10 more at 3. ...2 more at 25. **Long Passes** 80t vs. Denver Broncos, Dec 25, 2016 **Rushing TDs** 1 at San Diego Chargers, Jan 01, 2017 80t at Denver Broncos, Nov 15, 2015 1 vs. Denver Broncos, Dec 25, 2016 75 vs. Philadelphia Eagles, Sep 24, 2006 1 vs. Tennessee Titans, Dec 18, 2016 ...10 more at 1. 73t at Los Angeles Rams, Jan 03, 2010 72t vs. Los Angeles Rams, Sep 17, 2006 Completion Percentage 100 vs. Arizona Cardinals, Dec 30, 2012 94.7 at Arizona Cardinals, Oct 29, 2012 87.5 vs. Los Angeles Rams, Nov 11, 2012 86.4 at Oakland Raiders, Oct 16, 2016 86.2 vs. Los Angeles Rams, Oct 26, 2014

SINGLE-GAME HIGHS - POST SEASON

		_	_
Pass Attempts	50 at New England Patriots, Jan 16, 2016	Passer Rating	119.7 at Indianapolis Colts, Jan 04, 2014
	46 at Indianapolis Colts, Jan 04, 2014		103.2 vs. New Orleans Saints, Jan 14, 2012
	42 vs. New Orleans Saints, Jan 14, 2012		98.7 at Houston Texans, Jan 09, 2016
	34 vs. Pittsburgh Steelers, Jan 15, 2017		97.6 vs. New York Giants, Jan 22, 2012
	26 vs. New York Giants, Jan 22, 2012		77.6 at New England Patriots, Jan 16, 2016
Pass Completions	30 at Indianapolis Colts, Jan 04, 2014	Rush Attempts	9 at New England Patriots, Jan 16, 2016
	29 at New England Patriots, Jan 16, 2016		8 at Indianapolis Colts, Jan 04, 2014
	24 vs. New Orleans Saints, Jan 14, 2012		6 vs. New York Giants, Jan 22, 2012
	20 vs. Pittsburgh Steelers, Jan 15, 2017		5 at Houston Texans, Jan 09, 2016
	17 at Houston Texans, Jan 09, 2016		2 vs. Pittsburgh Steelers, Jan 15, 2017
Yards Passing	378 at Indianapolis Colts, Jan 04, 2014	Rushing Yards	57 at Indianapolis Colts, Jan 04, 2014
	299 vs. New Orleans Saints, Jan 14, 2012		44 at New England Patriots, Jan 16, 2016
	246 at New England Patriots, Jan 16, 2016		42 vs. New York Giants, Jan 22, 2012
	196 vs. New York Giants, Jan 22, 2012		28 vs. New Orleans Saints, Jan 14, 2012
	190 at Houston Texans, Jan 09, 2016		27 at Houston Texans, Jan 09, 2016
TD Passes	4 at Indianapolis Colts, Jan 04, 2014	Longest Runs	28t vs. New Orleans Saints, Jan 14, 2012
	3 vs. New Orleans Saints, Jan 14, 2012		17 vs. New York Giants, Jan 22, 2012
	2 vs. New York Giants, Jan 22, 2012		16 at Indianapolis Colts, Jan 04, 2014
	1 vs. Pittsburgh Steelers, Jan 15, 2017		15 at New England Patriots, Jan 16, 2016
	1 at New England Patriots, Jan 16, 2016		13 at Indianapolis Colts, Jan 04, 2014
	1 more at 1.	Rushing TDs	1 vs. New Orleans Saints, Jan 14, 2012
Long Passes	79t at Indianapolis Colts, Jan 04, 2014		
	73t vs. New York Giants, Jan 22, 2012		
	63 at Indianapolis Colts, Jan 04, 2014		
	49t vs. New Orleans Saints, Jan 14, 2012		
	48 at Houston Texans, Jan 09, 2016		
Completion Percentage	77.3 at Houston Texans, Jan 09, 2016		
	65.2 at Indianapolis Colts, Jan 04, 2014		
	58.8 vs. Pittsburgh Steelers, Jan 15, 2017		
	58 at New England Patriots, Jan 16, 2016		

57.1 vs. New Orleans Saints, Jan 14, 2012

							Р	ASSIN	IG					R	USHI	NG		•	
	OPPONENT	P/S	ATT	CMP	YDS	PCT	Y/A	Y/C	TD	INT	LG	SK/YD	RATE	ATT	YDS	LG	TD	W/L	SCORE
09/11	RAMS						11	NACTI\	/E									W	28-25
09/18	at Eagles	Р	1	0	0	0.0	0.0	0.0	0	0	0	0/0	39.6	1	3	3	0	L	3-42
09/25	COWBOYS						11	NACTI\	/E									L	31-34
10/02	at Cardinals	Р	10	6	34	60.0	3.4	5.7	0	0	16	2/15	66.2	0	0	0	0	L	14-31
10/09	COLTS	S	23	9	74	39.1	3.2	8.2	0	4	21	5/30	8.5	2	3	6	0	L	3-28
10/23	at Redskins	S	16	8	92	50.0	5.8	11.5	0	1	43	5/38	41.7	2	4	3	0	L	17-52
10/30															W	15-10			
11/06	GIANTS		INACTIVE														L	6-24	
11/13	at Bears	INACTIVE INACTIVE												L	9-17				
11/20	SEAHAWKS						11	NACTI\	/E									L	25-27
11/27	at Titans						11	NACTI\	/E									L	22-33
12/04	CARDINALS	S	24	16	185	66.7	7.7	11.6	0	3	31	3/16	50.2	4	12	6	0	L	10-17
12/11	at Seahawks	S	22	9	77	40.9	3.5	8.6	0	1	24	4/26	31.8	6	20	6	0	L	3-41
12/18	at Jaguars	S	24	8	123	33.3	5.1	15.4	0	1	47	2/16	33.9	4	30	19	0	L	9-10
12/24	at Rams	S	16	12	131	75.0	8.2	10.9	0	0	22	5/27	98.7	7	21	7	0	W	24-20
01/01	TEXANS	S	29	16	159	55.2	5.5	9.9	1	1	39	3/17	68.0	4	10	5	0	W	20-17+
2005	TOTALS	9-7	165	84	875	50.9	5.3	10.4	1	11	47	29/185	40.8	30	103	19	0	4-12	
+ - Ove	rtime																		

2006 GAME-BY-GAME REGULAR SEASON STATISTICS (49ERS)

						PA	SSIN	G					R	USH	NG			
OPPONENT	P/S	ATT	CMP	YDS	PCT	Y/A	Y/C	TD	INT	LG	SK/YD	RATE	ATT	YDS	LG	TD	W/L	SCORE
09/10 at Cardinals	S	40	23	288	57.5	7.2	12.5	1	0	46	1/2	88.3	0	0	0	0	L	27-34
09/17 RAMS	S	22	11	233	50.0	10.6	21.2	1	0	72t	0/0	103.0	3	-1	1	0	W	20-13
09/24 EAGLES	S	46	27	293	58.7	6.4	10.9	1	0	75	3/24	84.8	6	39	22	0	L	24-38
10/01 at Chiefs	S	25	13	92	52.0	3.7	7.1	0	2	22	4/16	27.4	4	11	11	0	L	0-41
10/08 RAIDERS	S	19	15	165	78.9	8.7	11.0	3	1	33t	0/0	120.5	2	10	10	0	W	34-20
10/15 CHARGERS	S	31	20	214	64.5	6.9	10.7	2	1	25	5/32	92.7	0	0	0	0	L	19-48
10/29 at Bears	S	25	14	135	56.0	5.4	9.6	1	2	25	2/14	51.2	5	23	9	0	L	10-41
11/05 VIKINGS	S	21	13	105	61.9	5.0	8.1	0	1	22	3/14	54.7	3	4	8	0	W	9-3
11/12 at Lions	S	20	14	136	70.0	6.8	9.7	0	0	23	3/19	88.8	8	15	7	0	W	19-13
11/19 SEAHAWKS	S	25	19	163	76.0	6.5	8.6	1	0	23	1/9	105.9	1	1	1t	1	W	20-14
11/26 at Rams	S	25	13	148	52.0	5.9	11.4	1	2	28	0/0	50.1	0	0	0	0	L	17-20
12/03 at Saints	S	28	14	171	50.0	6.1	12.2	1	3	48t	4/26	41.5	0	0	0	0	L	10-34
12/10 PACKERS	S	29	12	201	41.4	6.9	16.8	1	2	52t	1/7	48.2	3	4	5	0	L	19-30
12/14 at Seahawks	S	25	14	162	56.0	6.5	11.6	2	0	54	0/0	102.4	6	33	18t	1	W	24-14
12/24 CARDINALS	S	29	18	190	62.1	6.6	10.6	0	1	44	4/16	66.7	0	0	0	0	L	20-26
12/31 at Broncos	S	32	17	194	53.1	6.1	11.4	1	1	35	4/23	69.0	3	8	5	0	W	26-23+
2006 TOTALS	16-16	442	257	2,890	58.1	6.5	11.2	16	16	75	35/202	74.8	44	147	22	2	7-9	
+ - Overtime																		

2007 GAME-BY-GAME REGULAR SEASON STATISTICS (49ERS)

							P.	ASSII	NG					F	RUSHI	NG			
	OPPONENT	P/S	ATT	CMP	YDS	PCT	Y/A	Y/C	TD	INT	LG	SK/YD	RATE	ATT	YDS	LG	TD	W/L	SCORE
09/10	CARDINALS	S	31	15	126	48.4	4.1	8.4	0	0	22	3/24	59.3	3	36	25	0	W	20-17
09/16	at Rams	S	17	11	126	64.7	7.4	11.5	0	0	34	4/29	86.9	2	-1	0	0	W	17-16
09/23	at Steelers	S	35	17	209	48.6	6.0	12.3	1	1	31	2/11	65.1	3	32	25	0	L	16-37
09/30	SEAHAWKS	S	1	0	0	0.0	0.0	0.0	0	0	0	1/10	39.6	0	0	0	0	L	3-23
10/07	RAVENS						IN	NACTI'	VΕ									L	7-9
10/21	at Giants						IN	NACTI'	VΕ									L	15-33
10/28	SAINTS	S	43	22	190	51.2	4.4	8.6	1	0	20	2/13	70.9	4	16	9	0	L	10-31
11/04	at Falcons	S	38	17	149	44.7	3.9	8.8	0	3	21	2/14	22.8	0	0	0	0	L	16-20
11/12	at Seahawks	S	28	12	114	42.9	4.1	9.5	0	0	45	3/20	54.8	1	6	6	0	L	0-24
11/18	RAMS						IN	NACTI'	VΕ									L	9-13
11/25	at Cardinals						IN	NACTI'	VΕ									W	37-31+
12/02	at Panthers						IN	NACTI'	VΕ									L	14-31
12/09	VIKINGS						IN	NACTI'	VΕ									L	7-27
12/15	BENGALS		RESERVE/INJURED															W	20-13
12/23	BUCCANEERS	ERS RESERVE/INJURED																W	21-19
12/30	at Browns					R	ESEF	RVE/IN	IJUR	ED								L	7-20
2007	TOTALS	7-7	193	94	914	48.7	4.7	9.7	2	4	45	17/121	57.2	13	89	25	0	5-11	

RUSHING

0 7-9

PASSING P/S ATT CMP YDS PCT Y/A Y/C TD INT LG SK/YD RATE ATT YDS LG TD W/L SCORE 09/07 CARDINALS RESERVE/INJURED L 13-23 09/14 at Seahawks RESERVE/INJURED W 33-30+ 09/21 LIONS RESERVE/INJURED W 31-13 RESERVE/INJURED 09/28 at Saints L 17-31 RESERVE/INJURED 10/05 PATRIOTS L 21-30 10/12 EAGLES RESERVE/INJURED 26-40 L 10/19 at Giants RESERVE/INJURED 17-29 RESERVE/INJURED 13-34 10/26 SEAHAWKS L 11/10 at Cardinals RESERVE/INJURED 24-29 1 11/16 RAMS RESERVE/INJURED 35-16 W 11/23 at Cowboys RESERVE/INJURED 22-35 11/30 at Bills RESERVE/INJURED W 10-3 12/07 JETS RESERVE/INJURED W 24-14 12/14 at Dolphins RESERVE/INJURED 9-14 12/21 at Rams RESERVE/INJURED 17-16 27-24 12/28 REDSKINS RESERVE/INJURED W

2009 GAME-BY-GAME REGULAR SEASON STATISTICS (49ERS)

0/0

0.0

0 0.0 0.0 0.0 0 0 0

2008 TOTALS

0-0

							P/	ASSIN	G					R	USHI	NG			
	OPPONENT	P/S	ATT	CMP	YDS	PCT	Y/A	Y/C	TD	INT	LG	SK/YD	RATE	ATT	YDS	LG	TD	W/L	SCORE
09/13	at Cardinals						IN	ACTIV	Έ									W	20-16
09/20	SEAHAWKS						IN	ACTIV	Έ									W	23-10
09/27	at Vikings						IN	ACTIV	Έ									L	24-27
10/04	RAMS						IN	ACTIV	Έ									W	35-0
10/11	FALCONS						IN	ACTIV	Έ									L	10-45
10/25	at Texans	Р	22	15	206	68.2	9.4	13.7	3	1	29t	0/0	118.6	2	16	11	0	L	21-24
11/01	at Colts	S	32	19	198	59.4	6.2	10.4	1	1	27	4/16	74.7	1	10	10	0	L	14-18
11/08	TITANS	S	45	29	286	64.4	6.4	9.9	2	3	40	4/36	69.3	2	11	8	0	L	27-34
11/12	BEARS	S	23	16	118	69.6	5.1	7.4	0	1	20	2/12	63.3	2	2	2	0	W	10-6
11/22	at Packers	S	33	16	227	48.5	6.9	14.2	3	1	38t	3/12	88.8	1	2	2	0	L	24-30
11/29	JAGUARS	S	41	27	232	65.9	5.7	8.6	2	0	30	0/0	96.8	3	8	10	0	W	20-3
12/06	at Seahawks	S	45	27	310	60.0	6.9	11.5	2	0	42	1/7	95.6	1	1	1	0	L	17-20
12/14	CARDINALS	S	35	19	144	54.3	4.1	7.6	2	2	35t	1/6	59.7	4	2	5	0	W	24-9
12/20	at Eagles	S	37	20	177	54.1	4.8	8.9	1	3	22	3/23	42.3	1	1	1	0	L	13-27
12/27	LIONS	S	31	20	230	64.5	7.4	11.5	1	0	50	1/4	97.5	3	-3	-1	0	W	20-6
01/03	at Rams	S	28	17	222	60.7	7.9	13.1	1	0	73t	3/18	97.6	4	1	4	0	W	28-6
2009	TOTALS	11-10	372	225	2.350	60.5	6.3	10.4	18	12	73t	22/134	81.5	24	51	11	0	8-8	

2010 GAME-BY-GAME REGULAR SEASON STATISTICS (49ERS)

							P/	ASSIN	G					R	USH	NG			
	OPPONENT	P/S	ATT	CMP	YDS	PCT	Y/A	Y/C	TD	INT	LG	SK/YD	RATE	ATT	YDS	LG	TD	W/L	SCORE
09/12	at Seahawks	S	45	26	225	57.8	5.0	8.7	0	2	23	2/11	52.5	0	0	0	0	L	6-31
09/20	SAINTS	S	32	23	275	71.9	8.6	12.0	1	2	41	0/0	82.2	4	28	12	0	L	22-25
09/26	at Chiefs	S	42	23	232	54.8	5.5	10.1	1	1	41	5/24	68.8	0	0	0	0	L	10-31
10/03	at Falcons	S	32	21	188	65.6	5.9	9.0	1	2	19	1/7	65.6	1	1	1	0	L	14-16
10/10	EAGLES	S	39	25	309	64.1	7.9	12.4	3	2	36	2/19	92.8	3	16	11	0	L	24-27
10/17	RAIDERS	S	33	16	196	48.5	5.9	12.3	2	0	35	2/5	87.4	4	-2	1	0	W	17-9
10/24	at Panthers	S	19	9	129	47.4	6.8	14.3	1	0	53	1/8	87.4	0	0	0	0	L	20-23
10/31	BRONCOS						IN	ACTIV	E									W	24-16
11/14	RAMS						IN	ACTIV	E									W	23-20+
11/21	BUCCANEERS						IN	ACTIV	E									L	0-21
11/29	at Cardinals						IN	ACTIV	E									W	27-6
12/05	at Packers						IN	ACTIV	E									L	16-34
12/12	SEAHAWKS	S	27	17	255	63.0	9.4	15.0	3	0	62t	2/14	130.9	4	12	9	0	W	40-21
12/16	at Chargers	S	29	19	165	65.5	5.7	8.7	0	1	36	6/34	66.0	1	6	6	0	L	7-34
12/26	at Rams	Р	15	10	120	66.7	8.0	12.0	0	0	33	2/4	91.0	0	0	0	0	L	17-25
01/02	CARDINALS	S	29	15	276	51.7	9.5	18.4	2	0	59t	2/14	107.8	1	-1	-1	0	W	38-7
2010	TOTALS	11-10	342	204	2,370	59.6	6.9	11.6	14	10	62t	25/140	82.1	18	60	12	0	6-10	

						PA	SSIN	G					R	USH	ING			
OPPONENT	P/S	ATT	CMP	YDS	PCT	Y/A	Y/C	TD	INT	LG	SK/YD	RATE	ATT	YDS	LG	TD	W/L	SCORE
09/11 SEAHAWKS	S	20	15	124	75.0	6.2	8.3	0	C	27	0/0	90.4	7	22	11	1	W	33-17
09/18 COWBOYS	S	24	16	179	66.7	7.5	11.2	2	1	. 29t	6/47	99.1	3	21	12	0	L	24-27+
09/25 at Bengals	S	30	20	201	66.7	6.7	10.1	0	C	39	5/25	85.6	0	0	0	0	W	13-8
10/02 at Eagles	S	33	21	291	63.6	8.8	13.9	2	C) 44	3/13	112.1	1	-1	-1	0	W	24-23
10/09 BUCCANEERS	S	19	11	170	57.9	8.9	15.5	3	C	26t	0/0	127.2	0	0	0	0	W	48-3
10/16 at Lions	S	32	17	125	53.1	3.9	7.4	1	1	. 27	2/14	60.0	2	5	3	0	W	25-19
10/30 BROWNS	S	24	15	177	62.5	7.4	11.8	1	C	41	1/3	98.8	4	22	9	0	W	20-10
11/06 at Redskins	S	24	17	200	70.8	8.3	11.8	1	C	30t	2/12	109.7	4	9	8	0	W	19-11
11/13 GIANTS	S	30	19	242	63.3	8.1	12.7	1	1	. 31t	2/14	85.7	6	27	14	0	W	27-20
11/20 CARDINALS	S	38	20	267	52.6	7.0	13.4	2	1	. 38	0/0	81.8	7	17	11	0	W	23-7
11/24 at Ravens	S	24	15	140	62.5	5.8	9.3	0	1	20	9/44	61.1	2	12	8	0	L	6-16
12/04 RAMS	S	23	17	274	73.9	11.9	16.1	2	C) 56t	4/29	142.3	2	10	8	0	W	26-0
12/11 at Cardinals	S	37	18	175	48.6	4.7	9.7	0	C	32	5/32	62.3	1	-3	-3	0	L	19-21
12/19 STEELERS	S	31	18	187	58.1	6.0	10.4	1	C	31	0/0	86.4	3	12	14	0	W	20-3
12/24 at Seahawks	S	26	14	179	53.8	6.9	12.8	0	C	41	2/8	75.6	5	22	12	0	W	19-17
01/01 at Rams	S	30	20	213	66.7	7.1	10.7	1	C) 44	3/22	98.3	5	4	8t	1	W	34-27
2011 TOTALS	16-16	445	273	3,144	61.3	7.1	11.5	17	5	56t	44/263	90.7	52	179	14	2	13-3	
+ - Overtime																		

2012 GAME-BY-GAME REGULAR SEASON STATISTICS (49ERS)

							PA	SSIN	G					R	USH	ING			
	OPPONENT	P/S	ATT	CMP	YDS	PCT	Y/A	Y/C	TD	INT	LG	SK/YD	RATE	ATT	YDS	LG	TD	W/L	SCORE
09/09	at Packers	S	26	20	211	76.9	8.1	10.6	2	0	29	4/20	125.6	5	13	5	0	W	30-22
09/16	LIONS	S	31	20	226	64.5	7.3	11.3	2	0	23t	3/25	107.7	4	7	10	0	W	27-19
09/23	at Vikings	S	35	24	204	68.6	5.8	8.5	1	1	22	3/13	81.1	4	26	10	0	L	13-24
09/30	at Jets	S	21	12	143	57.1	6.8	11.9	0	0	26	2/9	78.1	3	12	9	0	W	34-0
10/07	BILLS	S	24	18	303	75.0	12.6	16.8	3	0	53	0/0	156.2	3	49	24	0	W	45-3
10/14	GIANTS	S	30	19	200	63.3	6.7	10.5	0	3	55	4/31	43.1	2	5	4	0	L	3-26
10/18	SEAHAWKS	S	23	14	140	60.9	6.1	10.0	1	1	18	2/2	74.5	5	11	8	0	W	13-6
10/29	at Cardinals	S	19	18	232	94.7	12.2	12.9	3	0	47t	4/28	157.1	1	6	6	0	W	24-3
11/11	RAMS	S	8	7	72	87.5	9.0	10.3	1	0	19	2/9	143.8	2	5	4	0	L	24-24
11/19	BEARS						INA	ACTIVI	Ε									W	32-7
11/25	at Saints						INA	ACTIVI	Ε									W	31-21
12/02	at Rams						INA	ACTIVI	E									L	13-16+
12/09	DOLPHINS						INA	ACTIVI	E									W	27-13
12/16	at Patriots						INA	ACTIVI	E									W	41-34
12/23	at Seahawks						INA	ACTIVI	E									L	13-42
12/30	CARDINALS	Р	1	1	6	100.0	6.0	6.0	0	0	6	0/0	91.7	2	-2	-1	0	W	27-13
2012	TOTALS	10-9	218	153	1,737	70.2	8.0	11.4	13	5	55	24/137	104.1	31	132	24	0	11-5	

2013 GAME-BY-GAME REGULAR SEASON STATISTICS (CHIEFS)

							PA	SSIN	G					R	USH	ING			
	OPPONENT	P/S	ATT	CMP	YDS	PCT	Y/A	Y/C	TD	INT	LG	SK/YD	RATE	ATT	YDS	LG	TD	W/L	SCORE
09/08	at Jaguars	S	34	21	173	61.8	5.1	8.2	2	0	26	1/2	94.4	4	25	13	0	W	28-2
09/15	COWBOYS	S	36	21	223	58.3	6.2	10.6	2	0	31	4/24	95.0	8	57	17	0	W	17-16
09/19	at Eagles	S	35	22	273	62.9	7.8	12.4	0	0	51	5/25	87.0	11	32	9	0	W	26-16
09/29	GIANTS	S	41	24	288	58.5	7.0	12.0	3	2	34t	1/0	84.2	7	37	11	0	W	31-7
10/06	at Titans	S	39	20	245	51.3	6.3	12.3	0	1	44	2/12	60.3	3	10	6	0	W	26-17
10/13	RAIDERS	S	31	14	128	45.2	4.1	9.1	0	0	24	3/23	56.9	4	29	13	0	W	24-7
10/20	TEXANS	S	34	23	240	67.6	7.1	10.4	0	1	43	2/9	75.6	6	28	23	1	W	17-16
10/27	BROWNS	S	36	24	225	66.7	6.3	9.4	2	0	28t	6/30	102.2	6	40	23	0	W	23-17
11/03	at Bills	S	29	19	124	65.5	4.3	6.5	0	0	20	2/9	74.5	4	7	8	0	W	23-13
11/17	at Broncos	S	45	21	230	46.7	5.1	11.0	2	0	26	3/30	77.1	5	52	25	0	L	17-27
11/24	CHARGERS	S	38	26	294	68.4	7.7	11.3	3	1	36	3/13	106.7	2	-3	-1	0	L	38-41
12/01	BRONCOS	S	42	26	293	61.9	7.0	11.3	2	1	28	0/0	88.7	4	46	26	0	L	28-35
12/08	at Redskins	S	20	14	137	70.0	6.9	9.8	2	0	22t	0/0	122.3	2	7	4	0	W	45-10
12/15	at Raiders	S	20	17	287	85.0	14.4	16.9	5	0	71t	2/12	158.3	4	17	11	0	W	56-31
12/22	COLTS	S	28	16	153	57.1	5.5	9.6	0	1	19	5/21	57.6	6	47	22	0	L	7-23
12/29	at Chargers						IN	ACTIV	E									L	24-27+
2013	TOTALS	15-15	508	308	3,313	60.6	6.5	10.8	23	7	71t	39/210	89.1	76	431	26	1	11-5	

							P#	ASSIN	G					R	RUSH	ING			
	OPPONENT	P/S	ATT	CMP	YDS	PCT	Y/A	Y/C	TD	INT	LG	SK/YD	RATE	ATT	YDS	LG	TD	W/L	SCORE
09/07	TITANS	S	35	19	202	54.3	5.8	10.6	1	3	27	4/24	45.2	6	36	17	0	L	10-26
09/14	at Broncos	S	42	26	255	61.9	6.1	9.8	0	0	24	2/8	79.0	5	42	25	0	L	17-24
09/21	at Dolphins	S	25	19	186	76.0	7.4	9.8	3	0	26	5/18	136.0	2	17	13	0	W	34-15
09/29	PATRIOTS	S	26	20	248	76.9	9.5	12.4	3	0	33	2/12	144.4	4	8	8	0	W	41-14
10/05	at 49ers	S	30	16	158	53.3	5.3	9.9	1	1	18	0/0	65.7	1	6	6	0	L	17-22
10/19	at Chargers	S	28	19	221	67.9	7.9	11.6	1	0	26	3/10	103.4	6	29	9	0	W	23-20
10/26	RAMS	S	29	25	223	86.2	7.7	8.9	0	0	30	2/8	98.7	3	24	15	0	W	34-7
11/02	JETS	S	31	21	199	67.7	6.4	9.5	2	0	34	1/3	106.8	0	0	0	0	W	24-10
11/09	at Bills	S	29	17	177	58.6	6.1	10.4	0	0	27	6/26	76.4	4	25	12	1	W	17-13
11/16	SEAHAWKS	S	16	11	108	68.8	6.8	9.8	0	0	23	0/0	87.5	2	-1	0	0	W	24-20
11/20	at Raiders	S	36	20	234	55.6	6.5	11.7	2	0	30t	2/17	94.0	2	5	3	0	L	20-24
11/30	BRONCOS	S	23	15	153	65.2	6.7	10.2	2	1	20t	6/43	95.0	5	6	5	0	L	16-29
12/07	at Cardinals	S	39	26	293	66.7	7.5	11.3	1	1	41	5/29	86.8	4	26	21	0	L	14-17
12/14	RAIDERS	S	30	18	297	60.0	9.9	16.5	2	0	70t	1/2	115.6	3	17	8	0	W	31-13
12/21	at Steelers	S	45	31	311	68.9	6.9	10.0	0	0	33	6/29	88.3	2	14	11	0	L	12-20
12/28	CHARGERS						IN	IACTIV	Έ									W	19-7
2014	TOTALS	15-15	464	303	3,265	65.3	7.0	10.8	18	6	70t	45/229	93.4	49	254	25	1	9-7	

2015 GAME-BY-GAME REGULAR SEASON STATISTICS (CHIEFS)

							PA	SSIN	G					R	USH	ING			
	OPPONENT	P/S	ATT	CMP	YDS	PCT	Y/A	Y/C	TD	INT	LG	SK/YD	RATE	ATT	YDS	LG	TD	W/L	SCORE
09/13	at Texans	S	33	22	243	66.7	7.4	11.0	3	0	42t	2/10	118.6	9	15	5	0	W	27-20
09/17	BRONCOS	S	25	16	191	64.0	7.6	11.9	0	2	30	4/21	53.9	3	15	11	0	L	24-31
09/28	at Packers	S	40	24	290	60.0	7.3	12.1	1	1	61	7/39	80.2	6	33	19	0	L	28-38
10/04	at Bengals	S	45	31	386	68.9	8.6	12.5	0	0	44	5/38	95.2	5	25	10	0	L	21-36
10/11	BEARS	S	30	16	181	53.3	6.0	11.3	1	0	26	3/11	82.8	3	21	8	0	L	17-18
10/18	at Vikings	S	37	22	282	59.5	7.6	12.8	1	0	42t	2/11	92.4	2	10	7	0	L	10-16
10/25	STEELERS	S	32	21	251	65.6	7.8	12.0	1	0	40	2/12	99.9	3	5	7	0	W	23-13
11/01	LIONS	S	26	18	145	69.2	5.6	8.1	2	0	23	3/15	108.7	5	78	49	1	W	45-10
11/15	at Broncos	S	31	17	204	54.8	6.6	12.0	1	0	80t	2/7	86.0	6	33	17	0	W	29-13
11/22	at Chargers	S	25	20	253	80.0	10.1	12.7	0	0	47	3/21	108.8	7	33	10	0	W	33-3
11/29	BILLS	S	30	19	255	63.3	8.5	13.4	2	0	41t	1/0	112.5	6	35	11	0	W	30-22
12/06	at Raiders	S	22	16	162	72.7	7.4	10.1	2	0	26	4/19	123.7	5	23	19	1	W	34-20
12/13	CHARGERS	S	23	15	191	65.2	8.3	12.7	1	1	44t	2/12	87.4	5	40	18	0	W	10-3
12/20	at Ravens	S	25	21	171	84.0	6.8	8.1	1	0	29	3/7	108.5	4	17	8	0	W	34-14
12/27	BROWNS	S	22	15	125	68.2	5.7	8.3	2	1	19	1/3	93.9	6	54	29	0	W	17-13
01/03	RAIDERS	S	24	14	156	58.3	6.5	11.1	2	2	25t	1/9	70.8	9	61	22	0	W	23-17
2015	TOTALS	16-16	470	307	3,486	65.3	7.4	11.4	20	7	80t	45/235	95.4	84	498	49	2	11-5	

2016 GAME-BY-GAME REGULAR SEASON STATISTICS (CHIEFS)

							PA	SSIN	G					R	USH	ING		,	
	OPPONENT	P/S	ATT	CMP	YDS	PCT	Y/A	Y/C	TD	INT	LG	SK/YD	RATE	ATT	YDS	LG	TD	W/L	SCORE
09/11	CHARGERS	S	48	34	363	70.8	7.6	10.7	2	1	45	3/33	97.8	4	15	7	1	W	33-27+
09/18	at Texans	S	37	20	186	54.1	5.0	9.3	0	0	34	4/14	68.1	2	2	2	0	L	12-19
09/25	JETS	S	33	25	237	75.8	7.2	9.5	1	0	42	2/16	105.2	3	-3	-1	0	W	24-3
10/02	at Steelers	S	50	30	287	60.0	5.7	9.6	2	1	20	4/17	81.0	1	2	2	0	L	14-43
10/16	at Raiders	S	22	19	224	86.4	10.2	11.8	0	0	38	1/1	109.1	3	-1	1	0	W	26-10
10/23	SAINTS	S	24	17	214	70.8	8.9	12.6	2	0	46t	0/0	126.0	4	7	6	0	W	27-21
10/30	at Colts	S	19	9	127	47.4	6.7	14.1	1	0	23	1/0	87.0	2	9	8	0	W	30-14
11/06	JAGUARS						IN	ACTIV	Έ									W	19-14
11/13	at Panthers	S	38	25	178	65.8	4.7	7.1	0	1	27	3/13	65.5	4	13	6	0	W	20-17
11/20	BUCCANEERS	S	31	24	261	77.4	8.4	10.9	1	1	44	0/0	99.0	2	10	11t	1	L	17-19
11/27	at Broncos	S	44	26	220	59.1	5.0	8.5	1	0	21	6/30	79.7	2	2	3	0	W	30-27+
12/04	at Falcons	S	25	21	270	84.0	10.8	12.9	1	0	35	1/4	125.0	3	-3	-1	0	W	29-28
12/08	RAIDERS	S	26	17	264	65.4	10.2	15.5	1	1	39	1/6	95.7	4	3	6	0	W	21-13
12/18	TITANS	S	28	15	163	53.6	5.8	10.9	0	1	44	1/4	56.1	4	11	10t	1	L	17-19
12/25	BRONCOS	S	36	25	244	69.4	6.8	9.8	1	1	80t	0/0	85.9	4	46	24	1	W	33-10
01/01	at Chargers	S	28	21	264	75.0	9.4	12.6	2	1	42	1/2	112.8	6	21	9	1	W	37-27
2016	TOTALS	15-15	489	328	3,502	67.1	7.2	10.7	15	8	80t	28/140	91.2	48	134	24	5	12-4	

+ - Overtime

2011 GAME-BY-GAME PLAYOFF STATISTICS (49ERS)

								ASSIN						-	KUSHI				
	OPPONENT	P/S	ATT	CMP	YDS	PCT	Y/A	Y/C	TD	INT	LG	SK/YD	RATE	ATT	YDS	LG	TD	W/L	SCORE
01/14	SAINTS	S	42	24	299	57.1	7.1	12.5	3	0	49t	4/35	103.2	1	28	28t	1	W	36-32
01/22	GIANTS	S	26	12	196	46.2	7.5	16.3	2	0	73t	3/18	97.6	6	42	17	0	L	17-20+
2011	TOTALS	2-2	68	36	495	52.9	7.3	13.8	5	0	73t	7/53	101.0	7	70	28t	1	1-1	

2012 GAME-BY-GAME PLAYOFF STATISTICS (49ERS)

+ - Overtime

							PA	ISSIN	G					н	KUSHI	ING			
	OPPONENT	P/S	ATT	CMP	YDS	PCT	Y/A	Y/C	ΤD	INT	LG	SK/YD	RATE	ATT	YDS	LG	TD	W/L	SCORE
01/12	PACKERS						IN.	ACTIV	E									W	45-31
01/20	at Falcons						IN.	ACTIV	E									W	28-24
02/03	RAVENS						IN.	ACTIV	E									L	31-34
2012	TOTALS	0-0	0	0	0	0.0	0.0	0.0	0	0	0	0/0	0.0	0	0	0	0	2-1	

2013 GAME-BY-GAME PLAYOFF STATISTICS (CHIEFS)

						P	ASSIN	IG					F	RUSH	ING			
OPPONEN	IT P/S	ATT	CMP	YDS	PCT	Y/A	Y/C	TD	INT	LG	SK/YD	RATE	ATT	YDS	LG	TD	W/L	SCORE
01/04 at Colts	S	46	30	378	65.2	8.2	12.6	4	0	79t	2/15	119.7	8	57	16	0	L	44-45
2013 TOTALS	1-1	46	30	378	65.2	8.2	12.6	4	0	79t	2/15	119.7	8	57	16	0	0-1	

2015 GAME-BY-GAME PLAYOFF STATISTICS (CHIEFS)

							F/	43311	10					r	(USIII	NG			
	OPPONENT	P/S	ATT	CMP	YDS	PCT	Y/A	Y/C	TD	INT	LG	SK/YD	RATE	ATT	YDS	LG	TD	W/L	SCORE
01/09	at Texans	S	22	17	190	77.3	8.6	11.2	1	1	48	3/17	98.7	5	27	11	0	W	30-0
01/16	at Patriots	S	50	29	246	58.0	4.9	8.5	1	0	26	1/3	77.6	9	44	15	0	L	20-27
2015	TOTALS	2-2	72	46	436	63.9	6.1	9.5	2	1	48	4/20	84.0	14	71	15	0	1-1	

							PA	ASSIN	IG					K	USHI	NG			
	OPPONENT	P/S	ATT	CMP	YDS	PCT	Y/A	Y/C	TD	INT	LG	SK/YD	RATE	ATT	YDS	LG	TD	W/L	SCORE
01/15	STEELERS	S	34	20	172	58.8	5.1	8.6	1	1	24	1/6	69.7	2	9	5	0	L	16-18
2016	TOTALS	1-1	34	20	172	58.8	5.1	8.6	1	1	24	1/6	69.7	2	9	5	0	0-1	



TERRANCE SMITH LINEBACKER



6-2 • 235 • Born: 05/03/93

Decatur, Ga. • NFL Exp: Second Season (2nd with Chiefs)

GP/GS (Playoffs) 9/2 (1/0) CFA-16 • Florida State

- Second-year linebacker enters his second NFL season with the Chiefs in 2017.
- Entered the league as an undrafted rookie free agent signed on May 6, 2016.

Transactions:

Signed to the Chiefs active roster (11/2/16) ... Signed to the Chiefs practice squad (9/4/16) ... Released by Kansas City (9/3/16) ... Originally entered the NFL as a college free agent signed by the Chiefs (5/6/16).

COLLEGE

A two-time All-ACC Honorable Mention member at Florida State ... Finished his career with 217 total tackles ... Despite missing four games as a senior in 2015, still finished the season fourth on the team in tackles with 66, added 4.5 tackles for loss ... Ranked third on Florida State's defense with 87 tackles and eighth in the ACC with 8.7 tackles per game ... Recorded 59 tackles as a sophomore in 2013 including 2.5 TFLs ... Named to the All-ACC second team as a junior and the College Football News Sophomore All-America second team in 2013.

PERSONAL

- Lettered in track and football at Southwest DeKalb (Ga.) High School.
- Graduated from Florida State with a degree in social science.

		TE	RF	RA	N	CE	E 5 /	MIT	Н -	NF	L RE	Gl	JLA	R.	SE.	AS	01	۷ ۷	TA	צוד	T	IC	2			
							-	ACKL					ITERC									ST	•		MIS	1
	TEAM	GP	GS	TK	S	Α	TFL	YDS	SK	YDS	QBH	NO	YDS	LG	TD	PD	FF	FR	YDS	TK	S	Α	FF	FR	S	Α
2016	Chiefs	9	2	2	2	0	0	0	0.0	0.0	0	0	0	0	0	0	0	0	0	1	0	1	0	0	0	0
NFL TOTA	\LS	9	2	2	2	0	0	0	0.0	0.0	0	0	0	0	0	0	0	0	0	1	0	1	0	0	0	0

				TE	R	R.	AN	CE .	SM	ITH	- N	FL	PL/	Y)F	F S	TA	\TI	STI	حح						
							-	ACKL					ITERC			_	Ο.					S1			MIS	1
	TEAM	GP	GS	TK	S	A	TFL	YDS	SK	YDS	QBH	NO	YDS	LG	TD	PD	FF	FR	YDS	TK	S	A	FF	FR	S	Α
2016	Chiefs	1	0	2	1	1	0	0	0.0	0.0	0	0	0	0	0	0	0	0	0	0	0	0	0	0	0	0
NFL TOTA	\LS	1	0	2	1	1	0	0	0.0	0.0	0	0	0	0	0	0	0	0	0	0	0	0	0	0	0	0

SINGLE-GAME HIGHS

Defensive Tackles 1 at San Diego Chargers, Jan 01, 2017 Special Team Tackles 1 vs. Jacksonville Jaguars, Nov 06, 2016 1 vs. Denver Broncos, Dec 25, 2016

SINGLE-GAME HIGHS - POST SEASON


Defensive Tackles

2 vs. Pittsburgh Steelers, Jan 15, 2017

				1	ΓΑCΚ	LES			IN	TERC	EPT	ION	IS	0.	FU	МВ		ST	•		MIS	C	
OPPONENT		TK S	Α	SK	YDS	TFL	YDS	QBH	NO	YDS	LG	TD	PD	FF	FR	YDS	TK S	5 A	FF	FR	S	Α	SCORE
09/11 CHARGERS								Р	RAC	TICE S	SQU/	ΔD					'					V	33-27+
09/18 at Texans								Р	RAC	TICE S	SQU/	ΑD										L	12-19
09/25 JETS								Р	RAC	TICE S	SQU/	ΑD										W	24-3
10/02 at Steelers								Р	RAC	TICE S	SQU/	ΑD										L	14-43
10/16 at Raiders								Р	RAC	TICE S	SQU/	ΑD										W	26-10
10/23 SAINTS								Р	RAC	TICE S	SQU/	ΑD										W	27-21
10/30 at Colts								Р	RAC	TICE S	SQU/	٩D										W	30-14
11/06 JAGUARS F	כ	0 0	0	0.0	0.0	0	0	0	0	0	0	0	0	0	0	0	1	0 1	0	0	0	0 W	19-14
11/13 at Panthers F	כ	0 0	0	0.0	0.0	0	0	0	0	0	0	0	0	0	0	0	0	0 0	0	0	0	0 W	20-17
11/20 BUCCANEERS F	כ	0 0	0	0.0	0.0	0	0	0	0	0	0	0	0	0	0	0	0	0 0	0	0	0	0 L	17-19
11/27 at Broncos F	כ	0 0	0	0.0	0.0	0	0	0	0	0	0	0	0	0	0	0	0	0 0	0	0	0	0 W	30-27+
12/04 at Falcons F	כ	0 0	0	0.0	0.0	0	0	0	0	0	0	0	0	0	0	0	0	0 0	0	0	0	0 W	29-28
12/08 RAIDERS F	כ	0 0	0	0.0	0.0	0	0	0	0	0	0	0	0	0	0	0	0	0 0	0	0	0	0 W	21-13
12/18 TITANS F	כ	0 0	0	0.0	0.0	0	0	0	0	0	0	0	0	0	0	0	0	0 0	0	0	0	0 L	17-19
12/25 BRONCOS S	5	1 1	0	0.0	0.0	0	0	0	0	0	0	0	0	0	0	0	0	0 0	0	0	0	0 W	33-10
01/01 at Chargers S	5	1 1	0	0.0	0.0	0	0	0	0	0	0	0	0	0	0	0	0	0 0	0	0	0	0 W	37-27
2016 TOTALS 9-	-2	2 2	0	0.0	0.0	0	0	0	0	0	0	0	0	0	0	0	1 (0 1	0	0	0	0	12-4

+ - Overtime

							TACK	LES			IN	ITERC	EPT	TION	S	0	. FU	МВ			S1	Γ		MI	sc		
	OPPONENT		ΤK	S	A	SK	YDS	TFL	YDS	QBH	NO	YDS	LG	TD	PD	FF	FR	YDS	ΤK	S	Α	FF	FR	S	A	9	SCORE
01/15	STEELERS	Р	2	1	1	0.0	0.0	0	0	0	0	0	0	0	0	0	0	0	0	0	0	0	0	0	0	L	16-18
2016	TOTALS		2	1	1	0.0	0.0	0	0	0	0	0	0	0	0	0	0	0	0	0	0	0	0	0	0		0-1



DANIEL SORENSEN SAFETY



6-2 • 208 • Born: 03/05/90

Colton, Calif. • NFL Exp: Fourth Season (4th with Chiefs)

GP/GS (Playoffs) 41/1 (3/1) CFA-14 • Brigham Young

- Fourth-year safety enters his fourth NFL season with Kansas City in 2017.
- Has played in 41 games (one start), tallying 70 tackles (61 solo), 2.0 sacks (-15.0 yards), five quarterback pressures, eight passes defended, three interceptions, two fumble recoveries and 20 solo special teams tackles.
- Recorded frst career touchdown on a 48-yard interception for return from the Chiefs Week 7 win over the New Orleans Saints (10/23/16).
- Blocked a field goal against Cleveland in Week 16 of the

2015 season.

• Spent six weeks on the club's practice squad in 2014.

Transactions:

Re-Signed by the Chiefs (3/13/17) ... Signed by the Chiefs (4/18/16) ... Signed to Kansas City's active roster (11/1/14) ... Signed to Kansas City's practice squad (9/11/14) ... Waived by Kansas City (9/9/14) ... Signed by Kansas City as an undrafted free agent (5/12/14).

COLLEGE

Four-year letterwinner, played in 51 games, recording 211 tackles (122 solo), 1.0 sack (-9 yards), eight interceptions returned for 81 yards and one touchdown, a school-record 23 passes defensed, two forced fumbles and two fumble recoveries ... Named a team captain and earned first-team Phil Steele All-Independent honors as a senior.

- Prepped at Colton High School in Colton, Calif., where he earned first-team all-conference honors playing both defense and offense.
- Also served as the team's punter at Colton and had 17 punts, averaging 47.78 yards per punt his senior year to earn him first-team all-league.
- Missed the 2009-10 seasons when he served in the Costa Rica San Jose Mission.
- Is an Eagle Scout.
- Majored in business.
- Older brother Brad played QB at Southern Utah and was drafted in the seventh-round by the San Diego Chargers in the 2013 NFL Draft.

	L	DΑ	NI	EL	2	O	REI	VSE	N .	- NF	LR	EG	UL	4R	SE	AS	0	Ν.	STA	\TI	57	IC	2.			
	TACKLES INTERCEPTIONS O. FUMB ST MIS TEAM GP GS TK S A TFL YDS SK YDS QBH NO YDS LG TD PD FF FR YDS TK S A FF FR S															5C										
	TEAM	GP	GS	TK	S	A	TFL	YDS	SK	YDS	QBH	NO	YDS	LG	TD	PD	FF	FR	YDS	ΤK	S	A	FF	FR	S	Α
2014	Chiefs	9	0	0	0	0	0	0	0.0	0.0	0	0	0	0	0	0	0	0	0	7	6	1	0	0	0	0
2015	Chiefs	16	0	16	14	2	1	7	1.0	7.0	2	0	0	0	0	2	0	0	0	7	6	1	0	0	0	0
2016	Chiefs	16	1	54	47	7	4	13	1.0	8.0	3	3	48	48t	1	6	2	2	56	9	8	1	0	1	0	0
NFL TOTA	\LS	41	1	70	61	9	5	20	2.0	15.0	5	3	48	48t	1	8	2	2	56	23	20	3	0	1	0	0

			L	DΑ	Ν	ΙE	<u> L</u> S	OR	ΕN	SEN	/ - /	IFL	PL	4 <i>Y</i>	OF	F	ς <i>Τ</i> ,	47	IST		-					
							Т	ACKL	ES			IN	TERC	EPT	ION	IS	0	. FU	МВ			S1	-		MIS	5C
	TEAM	GP	GS	ΤK	S	A	TFL	YDS	SK	YDS	QBH	NO	YDS	LG	TD	PD	FF	FR	YDS	TK	S	A	FF	FR	S	A
2015	Chiefs	2	0	1	0	1	0	0	0.0	0.0	0	0	0	0	0	0	0	0	0	0	0	0	0	0	0	0
2016	Chiefs	1	1	2	1	1	0	0	0.0	0.0	0	0	0	0	0	0	0	0	0	0	0	0	0	0	0	0
NFL TOTA	ALS	3	1	3	1	2	0	0	0.0	0.0	0	0	0	0	0	0	0	0	0	0	0	0	0	0	0	0

SINGLE-GAME HIGHS

Defensive Tackles 7 at Indianapolis Colts, Oct 30, 2016

6 vs. Oakland Raiders, Dec 08, 2016 6 vs. New Orleans Saints, Oct 23, 2016 5 at Atlanta Falcons, Dec 04, 2016

5 at Oakland Raiders, Oct 16, 2016

...1 more at 5.

Sacks 1 vs. New Orleans Saints, Oct 23, 2016

Pass Defenses

1 at Oakland Raiders, Dec 06, 2015 2 at San Diego Chargers, Jan 01, 2017

2 vs. New York Jets, Sep 25, 2016 1 at Atlanta Falcons, Dec 04, 2016

1 vs. New Orleans Saints, Oct 23, 2016

...2 more at 1.

Forced Fumbles 1 vs. Denver Broncos, Dec 25, 2016

1 at Indianapolis Colts, Oct 30, 2016

Fumble Recoveries 1 vs. Denver Broncos, Dec 25, 2016

1 vs. Tennessee Titans, Dec 18, 2016

Tackles For Loss

Special Team Tackles

Interceptions

1 vs. Denver Broncos, Dec 25, 2016 1 at Indianapolis Colts, Oct 30, 2016 1 vs. New Orleans Saints, Oct 23, 2016

...2 more at 1.

1 at San Diego Chargers, Jan 01, 2017 1 vs. New Orleans Saints, Oct 23, 2016

1 vs. New York Jets, Sep 25, 2016

Interception Return Yards 48 vs. New Orleans Saints, Oct 23, 2016 2 at San Diego Chargers, Jan 01, 2017

2 vs. Oakland Raiders, Dec 08, 2016 2 vs. Buffalo Bills, Nov 29, 2015

...1 more at 2.

SINGLE-GAME HIGHS - POST SEASON

Defensive Tackles 2 vs. Pittsburgh Steelers, Jan 15, 2017 1 at New England Patriots, Jan 16, 2016

2014 GAME-BY-GAME REGULAR SEASON STATISTICS (CHIEFS)

						•	TACK	LES			IN	TERC	EPT	ION	IS	Ο.	. FU	MB			ST	Γ		MI:	sc		
	OPPONENT		ΤK	S	Α	SK	YDS	TFL	YDS	QBH	NO	YDS	LG	TD	PD	FF	FR	YDS	TK	S	Α	FF	FR	S	Α		SCORE
09/07	TITANS	Ρ	0	0	0	0.0	0.0	0	0	0	0	0	0	0	0	0	0	0	1	1	0	0	0	0	0	L	10-26
09/14	at Broncos									F	RAC	TICE S	QU	AD												L	17-24
09/21	at Dolphins									F	PRAC	TICE S	QU	AD												W	34-15
09/29	PATRIOTS									F	PRAC	TICE S	QU	AD												W	41-14
10/05	at 49ers									F	PRAC	TICE S	QU	AD												L	17-22
10/19	at Chargers									F	PRAC	TICE S	QU	AD												W	23-20
10/26	RAMS									F	PRAC	TICE S	QU	AD												W	34-7
11/02	JETS	Ρ	0	0	0	0.0	0.0	0	0	0	0	0	0	0	0	0	0	0	0	0	0	0	0	0	0	W	24-10
11/09	at Bills										11	NACTI	/E													W	17-13
11/16	SEAHAWKS	Ρ	0	0	0	0.0	0.0	0	0	0	0	0	0	0	0	0	0	0	0	0	0	0	0	0	0	W	24-20
11/20	at Raiders	Ρ	0	0	0	0.0	0.0	0	0	0	0	0	0	0	0	0	0	0	0	0	0	0	0	0	0	L	20-24
11/30	BRONCOS	Р	0	0	0	0.0	0.0	0	0	0	0	0	0	0	0	0	0	0	1	1	0	0	0	0	0	L	16-29
12/07	at Cardinals	Ρ	0	0	0	0.0	0.0	0	0	0	0	0	0	0	0	0	0	0	1	1	0	0	0	0	0	L	14-17
12/14	RAIDERS	Ρ	0	0	0	0.0	0.0	0	0	0	0	0	0	0	0	0	0	0	1	1	0	0	0	0	0	W	31-13
12/21	at Steelers	Ρ	0	0	0	0.0	0.0	0	0	0	0	0	0	0	0	0	0	0	1	0	1	0	0	0	0	L	12-20
12/28	CHARGERS	Р	0	0	0	0.0	0.0	0	0	0	0	0	0	0	0	0	0	0	2	2	0	0	0	0	0	W	19-7
2014	TOTALS		0	0	0	0.0	0.0	0	0	0	0	0	0	0	0	0	0	0	7	6	1	0	0	0	0		9-7

2015 GAME-BY-GAME REGULAR SEASON STATISTICS (CHIEFS)

						Т	ACKL	.ES			IN.	TERC	EPT	ION	IS	Ο.	FU	МВ			Sī	Γ		MIS	sc		
	OPPONENT		ΤK	S	A	SK	YDS	TFL	YDS	QBH	NO	YDS	LG	TD	PD	FF	FR	YDS	ΤK	S	A	FF	FR	S	A		SCORE
09/13	at Texans	Р	0	0	0	0.0	0.0	0	0	0	0	0	0	0	0	0	0	0	0	0	0	0	0	0	0	W	27-20
09/17	BRONCOS	Р	0	0	0	0.0	0.0	0	0	0	0	0	0	0	0	0	0	0	0	0	0	0	0	0	0	L	24-31
09/28	at Packers	Ρ	0	0	0	0.0	0.0	0	0	0	0	0	0	0	0	0	0	0	0	0	0	0	0	0	0	L	28-38
10/04	at Bengals	Р	0	0	0	0.0	0.0	0	0	0	0	0	0	0	0	0	0	0	1	1	0	0	0	0	0	L	21-36
10/11	BEARS	Р	0	0	0	0.0	0.0	0	0	0	0	0	0	0	0	0	0	0	0	0	0	0	0	0	0	L	17-18
10/18	at Vikings	Р	0	0	0	0.0	0.0	0	0	0	0	0	0	0	0	0	0	0	0	0	0	0	0	0	0	L	10-16
10/25	STEELERS	Р	0	0	0	0.0	0.0	0	0	0	0	0	0	0	0	0	0	0	1	1	0	0	0	0	0	W	23-13
11/01	LIONS	Ρ	0	0	0	0.0	0.0	0	0	0	0	0	0	0	0	0	0	0	1	1	0	0	0	0	0	W	45-10
11/15	at Broncos	Р	3	3	0	0.0	0.0	0	0	0	0	0	0	0	1	0	0	0	0	0	0	0	0	0	0	W	29-13
11/22	at Chargers	Ρ	0	0	0	0.0	0.0	0	0	0	0	0	0	0	0	0	0	0	0	0	0	0	0	0	0	W	33-3
11/29	BILLS	Ρ	0	0	0	0.0	0.0	0	0	0	0	0	0	0	0	0	0	0	2	1	1	0	0	0	0	W	30-22
12/06	at Raiders	Ρ	4	3	1	1.0	7.0	1	7	1	0	0	0	0	0	0	0	0	1	1	0	0	0	0	0	W	34-20
12/13	CHARGERS	Ρ	3	3	0	0.0	0.0	0	0	0	0	0	0	0	0	0	0	0	0	0	0	0	0	0	0	W	10-3
12/20	at Ravens	Ρ	3	3	0	0.0	0.0	0	0	0	0	0	0	0	1	0	0	0	0	0	0	0	0	0	0	W	34-14
12/27	BROWNS	Ρ	1	1	0	0.0	0.0	0	0	0	0	0	0	0	0	0	0	0	1	1	0	0	0	0	0	W	17-13
01/03	RAIDERS	Ρ	2	1	1	0.0	0.0	0	0	1	0	0	0	0	0	0	0	0	0	0	0	0	0	0	0	W	23-17
2015	TOTALS		16	14	2	1.0	7.0	1	7	2	0	0	0	0	2	0	0	0	7	6	1	0	0	0	0		11-5


					Т	ACKL	.ES			IN	TERC	EPT	ION	S	0.	FU	MB			ST	Γ		MI	sc		
OPPONENT		ΤK	S	A	SK	YDS	TFL	YDS	QBH	NO	YDS	LG	TD	PD	FF	FR	YDS	ΤK	S	Α	FF	FR	S	A		SCORE
09/11 CHARGERS	Р	0	0	0	0.0	0.0	0	0	1	0	0	0	0	0	0	0	0	0	0	0	0	0	0	0	W	33-27+
09/18 at Texans	Р	2	2	0	0.0	0.0	0	0	0	0	0	0	0	0	0	0	0	1	1	0	0	0	0	0	L	12-19
09/25 JETS	Р	2	2	0	0.0	0.0	0	0	0	1	0	0	0	2	0	0	0	0	0	0	0	0	0	0	W	24-3
10/02 at Steelers	Р	5	4	1	0.0	0.0	1	1	0	0	0	0	0	0	0	0	0	0	0	0	0	0	0	0	L	14-43
10/16 at Raiders	Р	5	5	0	0.0	0.0	0	0	0	0	0	0	0	0	0	0	0	1	0	1	0	0	0	0	W	26-10
10/23 SAINTS	Р	6	6	0	1.0	8.0	1	8	1	1	48	48	1	1	0	0	0	0	0	0	0	0	0	0	W	27-21
10/30 at Colts	Р	7	7	0	0.0	0.0	1	2	0	0	0	0	0	0	1	0	0	0	0	0	0	0	0	0	W	30-14
11/06 JAGUARS	Р	4	3	1	0.0	0.0	0	0	0	0	0	0	0	0	0	0	0	1	1	0	0	0	0	0	W	19-14
11/13 at Panthers	Р	1	0	1	0.0	0.0	0	0	1	0	0	0	0	0	0	0	0	0	0	0	0	0	0	0	W	20-17
11/20 BUCCANEERS	Р	2	1	1	0.0	0.0	0	0	0	0	0	0	0	0	0	0	0	0	0	0	0	0	0	0	L	17-19
11/27 at Broncos	Р	1	1	0	0.0	0.0	0	0	0	0	0	0	0	0	0	0	0	1	1	0	0	0	0	0	W	30-27+
12/04 at Falcons	S	5	4	1	0.0	0.0	0	0	0	0	0	0	0	1	0	0	0	0	0	0	0	0	0	0	W	29-28
12/08 RAIDERS	Р	6	4	2	0.0	0.0	0	0	0	0	0	0	0	0	0	0	0	2	2	0	0	0	0	0	W	21-13
12/18 TITANS	Р	1	1	0	0.0	0.0	0	0	0	0	0	0	0	0	0	1	55	1	1	0	0	0	0	0	L	17-19
12/25 BRONCOS	Р	3	3	0	0.0	0.0	1	2	0	0	0	0	0	0	1	1	1	0	0	0	0	1	0	0	W	33-10
01/01 at Chargers	Р	4	4	0	0.0	0.0	0	0	0	1	0	0	0	2	0	0	0	2	2	0	0	0	0	0	W	37-27
2016 TOTALS	16-1	54	47	7	1.0	8.0	4	13	3	3	48	48t	1	6	2	2	56	9	8	1	0	1	0	0		12-4

+ - Overtime

2015 GAME-BY-GAME PLAYOFF STATISTICS (CHIEFS)

							TACK					TERC				_		МВ	ĺ		Sī	Г	•	MI			
	OPPONENT		ΤK	S	A	SK	YDS	TFL	YDS	QBH	NO	YDS	LG	TD	PD	FF	FR	YDS	ΤK	S	A	FF	FR	S	A		SCORE
01/09	at Texans	Р	0	0	0	0.0	0.0	0	0	0	0	0	0	0	0	0	0	0	0	0	0	0	0	0	0	W	30-0
01/16	at Patriots	Р	1	0	1	0.0	0.0	0	0	0	0	0	0	0	0	0	0	0	0	0	0	0	0	0	0	L	20-27
2015	TOTALS		1	0	1	0.0	0.0	0	0	0	0	0	0	0	0	0	0	0	0	0	0	0	0	0	0		1-1

					TACK	LES			IN	TERC	EP	LION	IS	0	. FU	MB			S	Γ		MI:	SC	
OPPONEN'	Т	ΤK	S	A S	K YDS	TFL	YDS	QBH	NO	YDS	LG	TD	PD	FF	FR	YDS	ΤK	S	A	FF	FR	S	Α	SCORE
01/15 STEELERS	S	2	1	1 0.	0.0	0	0	0	0	0	0	0	0	0	0	0	0	0	0	0	0	0	0	L 16-18
2016 TOTALS	1-1	2	1	1 0.	0.0	0	0	0	0	0	0	0	0	0	0	0	0	O	O	0	0	O	0	0-1



C.J. SPILLER RUNNING BACK



5-11 • 200 • Born: 08/05/87

Lake Butler, Fla. • NFL Exp: Eighth Season (1st with Chiefs)

GP/GS (Playoffs) 76/36 (0/0)

FA-17 • Clemson

- Eighth-year running back enters his first season with the Kansas City Chiefs in 2017.
- Has appeared in 89 games (38 starts), rushing for 3,451 yards on 710 carries (4.9 avg.) with 12 touchdowns.
- Was named to the 2013 NFL Pro Bowl roster following the 2012 regular season when he totaled 1,244 rushing yards on 207 attempts (6.0 avg.) and 459 receiving yards on 43 receptions (10.7 avg.).
- Made his NFL debut with the Buffalo Bills on September 12, 2010, against the Miami Dolphins.
- Originally entered the NFL as the ninth overall pick in the first round of the 2010 NFL Draft by the Buffalo Bills.

Transactions:

Signed by Kansas City (9/3/17) ... Released by Kansas City (9/2/17) ... Signed by the Kansas City Chiefs (2/24/17) ... Released by the New York Jets (12/6/16) ... Signed by the New York Jets (11/3/16) ... Released by the Seattle Seahawks (10/26/16) ... Signed by the Seattle Seahawks (9/29/16) ... Released by the New Orleans Saints (9/13/16) ... Signed by the New Orleans Saints (3/13/15) ... Originally entered the NFL as the ninth overall pick in the first round of the 2010 NFL Draft by the Buffalo Bills.

COLLEGE

A standout at Clemson University, Spiller appeared in 52 games where he rushed for 3,457 yards on 606 carries (5.9 avg.) ... Hauled in 123 receptions for 1,420 receiving yards (11.5 avg.) ... Totaled 32 rushing touchdowns and 11 receiving ... Added eight touchdowns as a returner (seven kick, one punt) ... Tallied 2,052 kick return yards on 74 returns (27.7 avg.) and 569 punt return yards (10.7 avg.) ... His 7,588 career all-purpose yards rank third all-time among Division I FBS student-athletes ... Became the first player in conference history with at least 1,000 yards rushing (1,212) and 500 receiving (503) in the same season (2009) ... Tied an all-time NCAA record with eight kickoff return touchdowns ... Posted 21 touchdowns of 50-plus yards ... Gathered several honors following senior season in 2009: College Football Performance Awards Kickoff Returner Trophy recipient, the first award at the position in college football history ... Unanimous All-American selection, becoming the first player in Clemson history to receive that honor ... First team All-ACC choice and was additionally named ACC Player of the Year, becoming the first Tiger since 1987 to accept the honor.

- Born August 5, 1987.
- Native of Lake Butler, Florida.
- Attended Union County High School where he tallied 39 total touchdowns and was a three-time All-State selection following a career comprised of 5,511 career rushing yards on 541 carries.
- Played in the U.S. Army All-American game and was also selected to play in the California-Florida High School All-Star game.
- Also competed and was a State Champion as a track and field athlete at Union County.
- Studied sociology at Clemson.

	<i>C</i> 1	CDILI	LED	NEL DI		אם כו	$\Gamma \Lambda \Gamma$		ATICT	ارح		
	C.J	SPILI	LEK -	NFL RE	GULA	14 71	EAJ (ו ב אוכ	ΑΠΣΤ	/C2		
				RUS	HING				RECE	IVING		
TEAM	GP	GS	NO.	YDS.	AVG.	LG	TD	NO.	YDS	AVG	LG	TD
2010 Bills	14	1	74	283	3.8	20	0	24	157	6.5	41	1
2011 Bills	16	11	107	561	5.2	38	4	39	269	6.9	19	2
2012 Bills	16	9	207	1,244	6.0	62	6	43	459	10.7	66t	2
2013 Bills	15	10	202	933	4.6	77	2	33	185	5.6	27	0
2014 Bills	9	5	78	300	3.8	53	0	19	125	6.6	25	1
2015 Saints	0	0	36	112	3.1	11	0	34	239	7.0	80t	2
2016 Saints	0	0	0	0	0.0	0	0	0	0	0.0	0	0
				Went fron	n Saints t	o Seah	awks.					
2016 Seahawks	2	0	3	9	3.0	13	0	5	43	8.6	24	1
				Went fro	m Seaha	wks to	Jets.					
2016 Jets	4	0	3	9	3.0	4	0	1	7	7.0	7	0
NFL TOTALS	76	36	710	3,451	4.9	77	12	198	1,484	7.5	80t	9

C.J. S	C.J. SPILLER - NFL REGULAR SEASON RETURN STATISTICS												
		KICKOFI	F RETURN	S			Р	UNT RET	URNS				
TEAM	RET.	YDS.	AVG.	LG	TD	NO.	FC	YDS	AVG	LG	TD		
2010 Bills	44	1,014	23.0	95t	1	12	8	175	14.6	34	0		
2011 Bills	6	143	23.8	35	0	13	8	127	9.8	45	0		
2012 Bills	0	0	0.0	0	0	0	0	0	0.0	0	0		
2013 Bills	0	0	0.0	0	0	0	0	0	0.0	0	0		
2014 Bills	10	306	30.6	102t	1	0	0	0	0.0	0	0		
2015 Saints	7	149	21.3	26	0	0	0	0	0.0	0	0		
2016 Saints	0	0	0.0	0	0	0	0	0	0.0	0	0		
			Went fr	om Saints	to Sea	hawks.							
2016 Seahawks	2	46	23.0	24	0	0	0	0	0.0	0	0		
			Went	from Seah	nawks t	o Jets .							
2016 Jets	5	96	19.2	23	0	0	0	0	0.0	0	0		
NFL TOTALS	74	1,754	23.7	102t	2	25	16	302	12.1	45	0		

SINGLE-GAME HIGHS

	SINGLE-G.	AME HIGHS	
Rush Attempts	24 vs. New York Jets, Dec 30, 2012 23 vs. Baltimore Ravens, Sep 29, 2013 22 at Miami Dolphins, Dec 23, 2012 22 vs. Miami Dolphins, Nov 15, 2012 21 vs. Miami Dolphins, Dec 22, 2013	Longest Kickoff Return	102t vs. Miami Dolphins, Sep 14, 2014 95t at New England Patriots, Sep 26, 2010 41 at Green Bay Packers, Sep 19, 2010 37 vs. New England Patriots, Oct 12, 2014 36 at Green Bay Packers, Sep 19, 2010
Rushing Yards	169 at New York Jets, Sep 09, 2012 149 vs. Atlanta Falcons, Dec 01, 2013 138 at Miami Dolphins, Dec 23, 2012	Kickoff Return TDs	1 vs. Miami Dolphins, Sep 14, 2014 1 at New England Patriots, Sep 26, 2010 3 at Cincinnati Bengals, Oct 02, 2011
Longest Runs	123 vs. Kansas City Chiefs, Sep 16, 2012 116 vs. Kansas City Chiefs, Nov 03, 2013 77 vs. Atlanta Falcons, Dec 01, 2013	Tun catches	3 at New York Jets, Jan 02, 2011 2 at Miami Dolphins, Nov 20, 2011 2 vs. Washington Redskins, Oct 30, 20112 more at 2.
	62 at Miami Dolphins, Dec 23, 2012 61 vs. Kansas City Chiefs, Nov 03, 2013 56t at New York Jets, Sep 09, 2012 54t at Cleveland Browns, Oct 03, 2013	Punt Return Yards	60 at Miami Dolphins, Nov 20, 2011 44 at New York Jets, Jan 02, 2011 44 vs. Detroit Lions, Nov 14, 2010
Rushing TDs	2 vs. Kansas City Chiefs, Sep 16, 2012 1 vs. Atlanta Falcons, Dec 01, 2013 1 at Cleveland Browns, Oct 03, 2013 1 vs. Seattle Seahawks, Dec 16, 2012	Longest Punt Return	41 vs. Cleveland Browns, Dec 12, 2010 34 at Miami Dolphins, Dec 19, 2010 45 at Miami Dolphins, Nov 20, 2011 34 at Miami Dolphins, Dec 19, 2010
Receptions	7 more at 1. 9 vs. Miami Dolphins, Dec 18, 2011 6 at Indianapolis Colts, Oct 25, 2015 6 vs. Tennessee Titans, Oct 21, 2012		33 vs. Cleveland Browns, Dec 12, 2010 29 vs. Detroit Lions, Nov 14, 2010 22 at New York Jets, Jan 02, 2011 1 more at 22.
Receiving Yards	5 vs. Dallas Cowboys, Oct 04, 2015 5 at New England Patriots, Dec 29, 2013 3 more at 5. 99 vs. Dallas Cowboys, Oct 04, 2015 76 vs. Miami Dolphins, Dec 18, 2011 72 vs. New York Jets, Dec 30, 2012	Punt Returns	4 at Miami Dolphins, Nov 20, 2011 3 vs. Washington Redskins, Oct 30, 2011 3 vs. Cleveland Browns, Dec 12, 2010 3 vs. Detroit Lions, Nov 14, 2010 2 at New York Giants, Oct 16, 20113 more at 2.
Longest Receptions	63 at Houston Texans, Nov 04, 2012 61 at New England Patriots, Nov 11, 2012 80t vs. Dallas Cowboys, Oct 04, 2015 66t vs. New York Jets, Dec 30, 2012 41 vs. New England Patriots, Dec 26, 2010 32t at Cleveland Browns, Sep 23, 2012	•	1 vs. New England Patriots, Dec 26, 2010 1 vs. New England Patriots, Dec 26, 2010 2 vs. Kansas City Chiefs, Sep 16, 2012 2 vs. Miami Dolphins, Dec 18, 2011 2 at New England Patriots, Sep 26, 2010 1 at New York Jets, Oct 02, 2016
Receiving TDs	30 at New York Jets, Sep 09, 2012 1 at New York Jets, Oct 02, 2016 1 vs. New York Giants, Nov 01, 2015 1 vs. Dallas Cowboys, Oct 04, 2015 6 more at 1.	TD Runs	16 more at 1. 2 vs. Kansas City Chiefs, Sep 16, 2012 1 vs. Atlanta Falcons, Dec 01, 2013 1 at Cleveland Browns, Oct 03, 2013 1 vs. Seattle Seahawks, Dec 16, 2012
All-purpose yards	228 at New England Patriots, Sep 26, 2010 200 vs. Miami Dolphins, Sep 14, 2014 200 at Green Bay Packers, Sep 19, 2010 194 at New York Jets, Sep 09, 2012		7 more at 1.
Kickoff Returns	180 vs. Jacksonville Jaguars, Oct 10, 2010 7 vs. Jacksonville Jaguars, Oct 10, 2010 6 at Green Bay Packers, Sep 19, 2010 5 vs. New England Patriots, Dec 26, 2010 5 vs. New York Jets, Oct 03, 2010		
Kickoff Boturn Varde	5 at New England Patriots, Sep 26, 2010		

Kickoff Return Yards 189 at New England Patriots, Sep 26, 2010

174 at Green Bay Packers, Sep 19, 2010 146 vs. Jacksonville Jaguars, Oct 10, 2010 122 vs. Miami Dolphins, Sep 14, 2014 110 vs. New York Jets, Oct 03, 2010

100-YARD RUSHING GAMES (10)

DATE TEAM	ATT.	YDS.	AVG.	LG	TD
12/24/11 BRONCOS	16	111	6.9	38	1
09/09/12 at Jets	14	169	12.1	56t	1
09/16/12 CHIEFS	15	123	8.2	38	2
11/25/12 at Colts	14	107	7.6	41	0
12/16/12 SEAHAWKS	17	103	6.1	18	1
12/23/12 at	22	138	6.3	62	0
Dolphins					
09/15/13 PANTHERS	16	103	6.4	46	0
11/03/13 CHIEFS	12	116	9.7	61	0
12/01/13 FALCONS	15	149	9.9	77	1
12/29/13 at Patriots	19	105	5.5	24	0

2010 GAME-BY-GAME REGULAR SEASON STATISTICS (BILLS)

				RECEIVI	NG			RUSHIN	G			
	OPPONENT	P/S	NO	YDS	LG	TD	ATT	YDS	LG	TD	W/L	SCORE
09/12	DOLPHINS	S	4	8	9	0	7	6	6	0	L	10-15
09/19	at Packers	Р	4	23	7	0	1	3	3	0	L	7-34
09/26	at Patriots	Р	3	10	5t	1	4	29	19	0	L	30-38
10/03	JETS	Р	1	4	4	0	2	11	6	0	L	14-38
10/10	JAGUARS	Р	1	3	3	0	5	31	19	0	L	26-36
10/24	at Ravens	Р	0	0	0	0	7	33	13	0	L	34-37+
10/31	at Chiefs	Р	4	28	14	0	6	17	6	0	L	10-13+
11/07	BEARS	Р	1	5	5	0	7	20	15	0	L	19-22
11/14	LIONS	Р	0	0	0	0	2	14	16	0	W	14-12
11/21	at Bengals					INAC	TIVE				W	49-31
11/28	STEELERS					INAC	TIVE				L	16-19+
12/05	at Vikings	Р	2	1	4	0	7	35	20	0	L	14-38
12/12	BROWNS	Р	0	0	0	0	8	33	8	0	W	13-6
12/19	at Dolphins	Р	2	21	14	0	9	16	12	0	W	17-14
12/26	PATRIOTS	Р	2	54	41	0	6	30	7	0	L	3-34
01/02	at Jets	Р	0	0	0	0	3	5	2	0	L	7-38
2010 T	OTALS	14-1	24	157	41	1	74	283	20	0	4-12	
+ - Overti	me											

2011 GAME-BY-GAME REGULAR SEASON STATISTICS (BILLS)

		RECEIVING RUSHING										
	OPPONENT	P/S	NO	YDS	LG	TD	ATT	YDS	LG	TD	W/L	SCORE
09/11	at Chiefs	Р	1	5	5	0	5	16	9t	1	W	41-7
09/18	RAIDERS	Р	1	6	6	0	4	63	26	0	W	38-35
09/25	PATRIOTS	S	1	-7	-7	0	1	3	3	0	W	34-31
10/02	at Bengals	S	1	9	9	0	3	12	9	0	L	20-23
10/09	EAGLES	Р	2	3	5	0	2	13	8	0	W	31-24
10/16	at Giants	S	5	39	15	0	0	0	0	0	L	24-27
10/30	REDSKINS	S	2	9	11	0	0	0	0	0	W	23-0
11/06	JETS	Р	0	0	0	0	2	5	3	0	L	11-27
11/13	at Cowboys	Р	0	0	0	0	1	1	1	0	L	7-44
11/20	at Dolphins	S	2	18	18	0	3	2	1	0	L	8-35
11/27	at Jets	S	3	15	13	0	19	55	9	0	L	24-28
12/04	TITANS	S	3	19	12	0	14	83	35t	1	L	17-23
12/11	at Chargers	S	3	10	6	0	12	46	16	0	L	10-37
12/18	DOLPHINS	S	9	76	19	1	12	91	24t	1	L	23-30
12/24	BRONCOS	S	2	27	16	0	16	111	38	1	W	40-14
01/01	at Patriots	S	4	40	15t	1	13	60	12	0	L	21-49
2011 T	OTALS	16-11	39	269	19	2	107	561	38	4	6-10	

				RECEIV	ING			RUSHING	3			
	OPPONENT	P/S	NO	YDS	LG	TD	ATT	YDS	LG	TD	W/L	SCORE
09/09	at Jets	Р	2	25	30	0	14	169	56t	1	L	28-48
09/16	CHIEFS	S	3	47	27	0	15	123	38	2	W	35-17
09/23	at Browns	S	2	42	32t	1	4	16	8	0	W	24-14
09/30	PATRIOTS	Р	2	5	3	0	8	33	14	0	L	28-52
10/07	at 49ers	Р	0	0	0	0	7	24	12	0	L	3-45
10/14	at Cardinals	Р	4	22	11	0	12	88	33	1	W	19-16+
10/21	TITANS	Р	6	32	20	0	12	70	20	0	L	34-35
11/04	at Texans	Р	5	63	28	0	6	39	22	0	L	9-21
11/11	at Patriots	Р	4	61	25	0	9	70	14	0	L	31-37
11/15	DOLPHINS	S	3	39	24	0	22	91	20	0	W	19-14
11/25	at Colts	S	1	-4	-4	0	14	107	41	0	L	13-20
12/02	JAGUARS	S	1	7	7	0	14	77	44t	1	W	34-18
12/09	RAMS	S	1	15	15	0	7	37	13	0	L	12-15
12/16	SEAHAWKS	S	3	-2	6	0	17	103	18	1	L	17-50
12/23	at Dolphins	S	4	35	14	0	22	138	62	0	L	10-24
12/30	JETS	S	2	72	66t	1	24	59	12	0	W	28-9
2012 TO	OTALS	16-9	43	459	66t	2	207	1244	62	6	6-10	

+ - Overtime

2013 GAME-BY-GAME REGULAR SEASON STATISTICS (BILLS)

RECEIVING RUSHING												
	OPPONENT	P/S	NO	YDS	LG	TD	ATT	YDS	LG	TD	W/L	SCORE
09/08	PATRIOTS	S	5	14	7	0	17	41	9	0	L	21-23
09/15	PANTHERS	S	3	14	7	0	16	103	46	0	W	24-23
09/22	at Jets	S	1	1	1	0	10	9	6	0	L	20-27
09/29	RAVENS	S	0	0	0	0	23	77	10	0	W	23-20
10/03	at Browns	Р	0	0	0	0	8	66	54t	1	L	24-37
10/13	BENGALS	Р	2	11	8	0	10	55	19	0	L	24-27+
10/20	at Dolphins	Р	3	-4	1	0	6	11	11	0	W	23-21
10/27	at Saints					INAC	TIVE				L	17-35
11/03	CHIEFS	Р	2	39	27	0	12	116	61	0	L	13-23
11/10	at Steelers	S	3	11	7	0	8	23	7	0	L	10-23
11/17	JETS	Р	2	10	8	0	13	6	3	0	W	37-14
12/01	FALCONS	S	2	8	8	0	15	149	77	1	L	31-34+
12/08	at Buccaneers	S	1	26	26	0	11	22	7	0	L	6-27
12/15	at Jaguars	S	1	1	1	0	13	67	18	0	W	27-20
12/22	DOLPHINS	S	3	26	12	0	21	83	23	0	W	19-0
12/29	at Patriots	S	5	28	16	0	19	105	24	0	L	20-34
2013 TO	OTALS	15-10	33	185	27	0	202	933	77	2	6-10	

+ - Overtime

2014 GAME-BY-GAME REGULAR SEASON STATISTICS (BILLS)

				RECEIVI	NG		l	RUSHIN	G			
	OPPONENT	P/S	NO	YDS	LG	TD	ATT	YDS	LG	TD	W/L	SCORE
09/07	at Bears	S	3	11	7t	1	15	53	13	0	W	23-20+
09/14	DOLPHINS	Р	1	9	9	0	12	69	47	0	W	29-10
09/21	CHARGERS	S	3	37	25	0	10	25	6	0	L	10-22
09/28	at Texans	S	3	24	12	0	15	60	22	0	L	17-23
10/05	at Lions	Р	3	25	15	0	10	8	2	0	W	17-14
10/12	PATRIOTS	S	0	0	0	0	6	19	12	0	L	22-37
10/19	VIKINGS	S	1	3	3	0	1	53	53	0	W	17-16
10/26	at Jets				RE	SERVE	/INJURED				W	43-23
11/09	CHIEFS				RE	SERVE	/INJURED				L	13-17
11/13	at Dolphins				RE	SERVE	/INJURED				L	9-22
11/24	JETS				RE	SERVE	/INJURED				W	38-3
11/30	BROWNS				RE	SERVE	/INJURED				W	26-10
12/07	at Broncos				RE	SERVE	/INJURED				L	17-24
12/14	PACKERS				RE	SERVE	/INJURED				W	21-13
12/21	at Raiders	Р	4	14	5	0	4	-4	4	0	L	24-26
12/28	at Patriots	Р	1	2	2	0	5	17	7	0	W	17-9
2014 TO	OTALS	9-5	19	125	25	1	78	300	53	0	9-7	

+ - Overtime

				RECEIVI	NG			RUSHIN	G			
	OPPONENT	P/S	NO	YDS	LG	TD	ATT	YDS	LG	TD	W/L	SCORE
09/13	at Cardinals					INACT	IVE				L	19-31
09/20	BUCCANEERS					INACT	IVE				L	19-26
09/27	at Panthers					INACT	IVE				L	22-27
10/04	COWBOYS					INACT	IVE				W	26-20+
10/11	at Eagles					INACT	IVE				L	17-39
10/15	FALCONS					INACT	IVE				W	31-21
10/25	at Colts					W	27-21					
11/01	GIANTS				W	52-49						
11/08	TITANS				L	28-34+						
L1/15	at Redskins					INACT	IVE				L	14-47
11/29	at Texans					INACT	IVE				L	6-24
12/06	PANTHERS					INACT	IVE				L	38-41
12/13	at Buccaneers			INACTIVE								24-17
12/21	LIONS		INACTIVE								L	27-35
12/27	JAGUARS					INACT	IVE				W	38-27
01/03	at Falcons				RE	SERVE/	INJURED				W	20-17
2015 TC	TALS	0-0	0	0	0	0	0	0	0	0	7-9	

2016 GAME-BY-GAME REGULAR SEASON STATISTICS (SAINTS/SEAHAWKS/JETS)

				RECEIVI	NG			RUSHIN	G			
	OPPONENT	P/S	NO	YDS	LG	TD	ATT	YDS	LG	TD	W/L	SCORE
09/11	RAIDERS					INAC	ΓIVE				L	34-35
			Went	from S a	ints to	Seah	awks.					
09/18	at Rams				NO	OT ON I	ROSTER				L	3-9
09/25	49ERS				NO	OT ON I	ROSTER				W	37-18
10/02	at Jets	Р	2	5	8t	1	2	12	13	0	W	27-17
10/16	FALCONS	Р	3	38	24	0	1	-3	-3	0	W	26-24
10/23	at Cardinals					INAC	ΓIVE				L	6-6+
			Wei	nt from S	eahav	vks to	lets.					
10/30	at Browns				NO	OT ON I	ROSTER				W	31-28
11/06	at Dolphins	Р	0	0	0	0	0	0	0	0	L	23-27
11/13	RAMS	Р	0	0	0	0	1	4	4	0	L	6-9
11/27	PATRIOTS	Р	0	0	0	0	0	0	0	0	L	17-22
12/05	COLTS	Р	1	7	7	0	2	5	3	0	L	10-41
2016 TC	OTALS	6-0	6	50	24	1	6	18	13	0	4-7	



DE'ANTHONY THOMASWide receiver



5-8 • 176 • Born: 01/05/93

Los Angeles, Calif. • NFL Exp: Fourth Season (4th with Chiefs)

GP/GS (Playoffs) 34/4 (1/0)

D4-14 • Oregon

- Fourth-year wide receiver enters his fourth season with Kansas City in 2017.
- Earned an AFC Special Teams Player of the Week award after he had 156 punt return yards vs. Oakland (12/14), which ranks as the second-highest total in franchise history.
- Named to the PFWA's 2015 All-Rookie Team as punt returner.
- Had 156 punt return yards vs. Oakland (12/14/14),

which ranked as the second-highest single-game total in franshise history and earned him his first AFC Special Teams Player of the Week award.

• Drafted by the Chiefs with the 124th overall pick in the fourth round of the 2014 NFL Draft.

Transactions:

Originally entered the NFL as the Chiefs fourth-round pick (124th overall) in the 2014 NFL Draft.

COLLEGE

Played in 37 games (19 starts) at Oregon, posting 243 carries for 1,961 yards (8.1 avg.) with 26 touchdowns and recorded 113 receptions for 1,296 yards (11.5 avg.) with 15 touchdowns ... Also returned 16 punts for 274 yards (17.1 avg.) with one touchdown and took back 73 kickoffs for 1,885 yards (25.8 avg.) and four touchdowns ... Became first Oregon player in 47 years to score touchdowns rushing, receiving, returning punts and kickoffs in the same season in 2012 ... Set a school record for number of touchdowns by a freshman (18).

- Majored in family and human services.
- Ran the anchor leg on 4x100 meter relay that advanced Oregon to NCAA Championships and posted sixth-fastest time in school history (39.89).
- Attended Crenshaw High School in Los Angeles, Calif., where he played on both sides of the ball.
- Played for the Crenshaw Bears in Snoop Dogg's Pop Warner football league at age 12.
- Nickname is "Black Momba."

DE'	ANTI	HONY	′ THO	MAS -	NFL R	EGU	LAR .	SEAS	TZ NC	ATIST	וכב	
				RUS	SHING				REC	EIVING		
TEAM	GP	GS	NO.	YDS.	AVG.	LG	TD	NO.	YDS	AVG	LG	TD
2014 Chiefs	12	3	14	113	8.1	26	1	23	156	6.8	30	0
2015 Chiefs	10	1	9	34	3.8	13	1	17	140	8.2	36	1
2016 Chiefs	12	0	4	29	7.3	23	0	7	35	5.0	15	0
NFL TOTALS	34	4	27	176	6.5	26	2	47	331	7.0	36	1

	DE'	ANTI	HONY	THON	1AS - N	VFL P	LAY	OFF S	TATIS	TICS		
				RU:	HING				REC	EIVING		
TEAM	GP	GS	NO.	YDS.	AVG.	LG	TD	NO.	YDS	AVG	LG	TD
2015 Chiefs	0	0	0	0	0.0	0	0	0	0	0.0	0	0
2016 Chiefs	1	0	0	0	0.0	0	0	0	0	0.0	0	0
NFL TOTALS	1	0	0	0	0.0	0	0	0	0	0.0	0	0

DE'ANTI	HONY	THOM	45 - NF	EL RE	GULA	AR SEA	NOSI	RETU	RN ST.	ATIST	ICZ			
		KICKOFF	RETURNS	5		PUNT RETURNS								
TEAM	RET.	YDS.	AVG.	LG	TD	NO.	FC	YDS	AVG	LG	TD			
2014 Chiefs	14	428	30.6	78	0	34	0	405	11.9	81t	1			
2015 Chiefs	6	138	23.0	30	0	29	2	227	7.8	37	0			
2016 Chiefs	15	338	22.5	41	0	0	0	0	0.0	0	0			
NFL TOTALS	35	904	25.8	78	0	63	2	632	10.0	81t	1			

DE'.	ANTHO	ONY TH	LAMOH	- NF	L PLA	YOFF	RETU	JRN S	TATIST	TCS	
		KICKOFF	RETURNS	1			Р	UNT RET	URNS		
TEAM	RET.	YDS.	AVG.	LG	TD	NO.	FC	YDS	AVG	LG	TD
2015 Chiefs	0	0	0.0	0	0	0	0	0	0.0	0	0
2016 Chiefs	0	0	0.0	0	0	0	0	0	0.0	0	0
NFL TOTALS	0	0	0.0	0	0	0	0	0	0.0	0	0

SINGLE-GAME HIGHS

Rush Attempts	3 vs. Seattle Seahawks, Nov 16, 2014 2 at Indianapolis Colts, Oct 30, 2016 2 at Cincinnati Bengals, Oct 04, 2015 2 vs. Oakland Raiders, Dec 14, 2014	Kickoff Return Yards	130 at Atlanta Falcons, Dec 04, 2016 89 vs. Denver Broncos, Nov 30, 2014 78 vs. New York Jets, Nov 02, 2014 62 at Arizona Cardinals, Dec 07, 2014
Rushing Yards	1 more at 2. 26 vs. New York Jets, Nov 02, 2014 23 at Atlanta Falcons, Dec 04, 2016 22 vs. Seattle Seahawks, Nov 16, 2014 18 vs. San Diego Chargers, Dec 28, 2014 17 at San Francisco 49ers, Oct 05, 2014	Longest Kickoff Return	61 at San Diego Chargers, Jan 01, 2017 178 vs. New York Jets, Nov 02, 2014 48 at Oakland Raiders, Nov 20, 2014 41 at Denver Broncos, Nov 27, 2016 39 at Arizona Cardinals, Dec 07, 2014 38 at Buffalo Bills, Nov 09, 2014
Longest Runs	26 vs. New York Jets, Nov 02, 2014 23 at Atlanta Falcons, Dec 04, 2016 18 vs. San Diego Chargers, Dec 28, 2014	Fair Catches Punt Return Yards	1 at Denver Broncos, Nov 15, 2015 1 vs. Denver Broncos, Sep 17, 2015 156 vs. Oakland Raiders, Dec 14, 2014
Postino TP-	17t at San Francisco 49ers, Oct 05, 2014 13 vs. Pittsburgh Steelers, Oct 25, 2015		81 at Houston Texans, Sep 13, 2015 69 vs. San Diego Chargers, Dec 28, 2014
Rushing TDs	1 vs. Detroit Lions, Nov 01, 2015 1 at San Francisco 49ers, Oct 05, 2014		47 at San Diego Chargers, Oct 19, 2014 41 vs. Detroit Lions, Nov 01, 2015
Receptions	6 at Pittsburgh Steelers, Dec 21, 2014 4 at Denver Broncos, Nov 15, 2015	Longest Punt Return	81t vs. Oakland Raiders, Dec 14, 2014 41 vs. San Diego Chargers, Dec 28, 2014
	4 vs. Los Angeles Rams, Oct 26, 2014 3 vs. Detroit Lions, Nov 01, 2015		37 vs. Detroit Lions, Nov 01, 2015 28 at San Francisco 49ers, Oct 05, 2014
Receiving Yards	3 vs. San Diego Chargers, Dec 28, 2014 47 at Pittsburgh Steelers, Dec 21, 2014 37 at Denver Broncos, Nov 15, 2015 28 vs. San Diego Chargers, Dec 28, 2014 24 vs. Chicago Bears, Oct 11, 2015	Punt Returns	27 at San Diego Chargers, Oct 19, 2014 8 vs. Oakland Raiders, Dec 14, 2014 6 vs. Detroit Lions, Nov 01, 2015 5 at Green Bay Packers, Sep 28, 2015 5 at Houston Texans, Sep 13, 2015
Longest Receptions	22 vs. Detroit Lions, Nov 01, 2015 36 at Denver Broncos, Nov 15, 2015		4 vs. Denver Broncos, Sep 17, 20152 more at 4.
3.5	30 vs. San Diego Chargers, Dec 28, 2014 23 vs. Detroit Lions, Nov 01, 2015 19t vs. Chicago Bears, Oct 11, 2015 19 at Pittsburgh Steelers, Dec 21, 2014	Punt Return TDs Special Team Tackles Most TDs	1 vs. Oakland Raiders, Dec 14, 2014 1 vs. Tampa Bay Buccaneers, Nov 20, 2016 1 at Indianapolis Colts, Oct 30, 2016 1 vs. Detroit Lions, Nov 01, 2015
Receiving TDs	1 vs. Chicago Bears, Oct 11, 2015	MOSCIES	1 vs. Chicago Bears, Oct 11, 2015
All-purpose yards	175 vs. Oakland Raiders, Dec 14, 2014 153 at Atlanta Falcons, Dec 04, 2016		1 vs. Oakland Raiders, Dec 14, 20141 more at 1.
	144 vs. New York Jets, Nov 02, 2014 115 vs. San Diego Chargers, Dec 28, 2014 109 at San Diego Chargers, Oct 19, 2014	TD Runs	1 vs. Detroit Lions, Nov 01, 2015 1 at San Francisco 49ers, Oct 05, 2014
Kickoff Returns	6 at Atlanta Falcons, Dec 04, 2016 4 vs. Denver Broncos, Nov 30, 2014 2 at San Diego Chargers, Jan 01, 2017 2 vs. Oakland Raiders, Dec 08, 2016		
	2 Tamana Davi Divasana Navi 20 2016		

2 vs. Tampa Bay Buccaneers, Nov 20, 2016

...3 more at 2.

				RECEIVI	NG			RUSHIN	G			
	OPPONENT	P/S	NO	YDS	LG	TD	ATT	YDS	LG	TD	W/L	SCORE
09/07	TITANS					INACT	IVE				L	10-26
09/14	at Broncos					INACT	IVE				L	17-24
09/21	at Dolphins					INACT	IVE				W	34-15
09/29	PATRIOTS					INACT	IVE				W	41-14
10/05	at 49ers	Р	0	0	0	0	1	17	17t	1	L	17-22
10/19	at Chargers	S	2	21	15	0	1	5	5	0	W	23-20
10/26	RAMS	Р	4	14	17	0	0	0	0	0	W	34-7
11/02	JETS	Р	1	5	5	0	1	26	26	0	W	24-10
11/09	at Bills	Р	0	0	0	0	1	3	3	0	W	17-13
11/16	SEAHAWKS	Р	1	10	10	0	3	22	8	0	W	24-20
11/20	at Raiders	S	2	15	10	0	1	9	9	0	L	20-24
11/30	BRONCOS	S	2	5	5	0	0	0	0	0	L	16-29
12/07	at Cardinals	Р	1	6	6	0	2	5	9	0	L	14-17
12/14	RAIDERS	Р	1	5	5	0	2	14	8	0	W	31-13
12/21	at Steelers	Р	6	47	19	0	1	-6	-6	0	L	12-20
12/28	CHARGERS	Р	3	28	30	0	1	18	18	0	W	19-7
2014 TO	OTALS	12-3	23	156	30	0	14	113	26	1	9-7	

2015 GAME-BY-GAME REGULAR SEASON STATISTICS (CHIEFS)

				RECEIV	ING			RUSHIN	G			
	OPPONENT	P/S	NO	YDS	LG	TD	ATT	YDS	LG	TD	W/L	SCORE
09/13	at Texans	Р	1	2	2	0	1	9	9	0	W	27-20
09/17	BRONCOS	Р	2	20	12	0	0	0	0	0	L	24-31
09/28	at Packers	Р	2	12	9	0	1	-7	-7	0	L	28-38
10/04	at Bengals	Р	1	11	11	0	2	-4	4	0	L	21-36
10/11	BEARS	S	2	24	19t	1	1	5	5	0	L	17-18
10/18	at Vikings	Р	0	0	0	0	1	1	1	0	L	10-16
10/25	STEELERS	Р	2	12	7	0	1	13	13	0	W	23-13
11/01	LIONS	Р	3	22	23	0	1	10	10t	1	W	45-10
11/15	at Broncos	Р	4	37	36	0	0	0	0	0	W	29-13
11/22	at Chargers	Р	0	0	0	0	1	7	7	0	W	33-3
11/29	BILLS					INAC	TIVE				W	30-22
12/06	at Raiders					INAC	TIVE				W	34-20
12/13	CHARGERS					INAC [*]	TIVE				W	10-3
12/20	at Ravens					INAC [*]	TIVE				W	34-14
12/27	BROWNS					INAC [*]	TIVE				W	17-13
01/03	RAIDERS			NC	ON-FOC	TBALL	ILLNESS	(NFI)			W	23-17
2015 T	OTALS	10-1	17	140	36	1	9	34	13	1	11-5	

2016 GAME-BY-GAME REGULAR SEASON STATISTICS (CHIEFS)

	RECEIVING OPPONENT P/S NO YDS LG TD							RUSHIN	G			
	OPPONENT	P/S	NO	YDS	LG	TD	ATT	YDS	LG	TD	W/L	SCORE
09/11	CHARGERS					INAC	TIVE				W	33-27+
09/18	at Texans					INAC	TIVE				L	12-19
09/25	JETS					INAC	TIVE				W	24-3
10/02	at Steelers					INAC	TIVE				L	14-43
10/16	at Raiders	Р	2	14	8	0	0	0	0	0	W	26-10
10/23	SAINTS	Р	2	12	15	0	0	0	0	0	W	27-21
10/30	at Colts	Р	0	0	0	0	2	2	3	0	W	30-14
11/06	JAGUARS	Р	0	0	0	0	0	0	0	0	W	19-14
11/13	at Panthers	Р	0	0	0	0	0	0	0	0	W	20-17
11/20	BUCCANEERS	Р	0	0	0	0	0	0	0	0	L	17-19
11/27	at Broncos	Р	1	4	4	0	0	0	0	0	W	30-27+
12/04	at Falcons	Р	0	0	0	0	1	23	23	0	W	29-28
12/08	RAIDERS	Р	1	1	1	0	0	0	0	0	W	21-13
12/18	TITANS	Р	1	4	4	0	1	4	4	0	L	17-19
12/25	BRONCOS	Р	0	0	0	0	0	0	0	0	W	33-10
01/01	at Chargers	Р	0	0	0	0	0	0	0	0	W	37-27
	016 TOTALS 12-0 - Overtime		7	35	15	0	4	29	23	0	12-4	

			RECEIVING					RUSHIN	G			
	OPPONENT	P/S	NO	YDS	LG	TD	ATT	YDS	LG	TD	W/L	SCORE
01/09	at Texans	·		NC	N-FOC		W	30-0				
01/16	at Patriots			NC	N-FOC	TBALL	ILLNESS	(NFI)			L	20-27
2015 TO	OTALS	0	0	0	0	0	0	0	0	1-1		

2016 GAME-BY-GAME PLAYOFF STATISTICS (CHIEFS) RECEIVING RUSHING

			RECEIVING				KUSHING					
	OPPONENT	P/S	NO	YDS	LG	TD	ATT	YDS	LG	TD	W/L	SCORE
01/15	STEELERS	Р	0	0	0	0	0	0	0	0	L	16-18
2016 TO	OTALS	1-0	0	0	0	0	0	0	0	0	0-1	



ROSS TRAVIS TIGHT END



6-7 • 235 • Born: 01/09/93

Chaska, Minn. • NFL Exp: Second Season (2nd with Chiefs)

GP/GS (Playoffs) 6/3 (0/0) CFA-15 • Penn State

• Second-year tight end enters his third season with the Chiefs in 2017.

Signed by Kansas City (1/18/16) ... Signed to Kansas City's practice squad (11/18/15) ... Released by Kansas City (9/14/15) ... Signed to Kansas City's practice squad as a college free agent (9/8/15).

Transactions:

COLLEGE

Played basketball for the Nittany Lions for four seasons under Head Coach Patrick Chambers ... Played in all 32 games as a freshman and earned the team's Scappiest Player Award ... Led Penn State and finished fourth in the Big Ten pulling down 7.4 rpg as a sophomore ... Posted five double-doubles in his second season ... As a Junior, led the team in rebounding 18 times and finished fourth in the Big Ten Conference ... Averaged 5.5 ppg, 6.3 rpg and 0.8 apg as a senior.

- Has an older sister Brittany, who played two years at the University of St. Thomas (Minn.)
- Last played football as a freshman at Chaska High School
- Played on the Minneapolis based AAU 43 Hoops team coached by NBA veteran Chris Carr
- Labeled the top prospect in Minnesota for the class of 2011 basketball players
- Averaged 20 ppg, 12 rpg, and 2 bpg as a high school senior
- Earned 2012-13 Academic All-Big Ten honors

	ROSS TRAVIS - NFL REGULAR SEASON STATISTICS													
	RUSHING RECEIVING													
TEAM	GP	GS	NO.	YDS.	AVG.	LG	TD	NO.	YDS	AVG	LG	TD		
2016 Chiefs	6	3	0	0	0.0	0	0	3	15	5.0	6	0		
NFL TOTALS	6	3	0	0	0.0	0	0	3	15	5.0	6	0		

	ROSS TRAVIS - NFL PLAYOFF STATISTICS													
					REC	EIVING								
TEAM	GP	GS	NO.	YDS.	AVG.	LG	TD	NO.	YDS	AVG	LG	TD		
2016 Chiefs	0	0	0	0	0.0	0	0	0	0	0.0	0	0		
NFL TOTALS	0	0	0	0	0.0	0	0	0	0	0.0	0	0		

RO.	SS TRA	1 <i>VIS</i> - N	IFL RE	GULA	R SE	4 <i>5</i> 0N	RETL	JRN ST	TATIST	705				
		KICKOFF	RETURNS		PUNT RETURNS									
TEAM	RET.	YDS.	AVG.	LG	TD	NO.	FC	YDS	AVG	LG	TD			
2016 Chiefs	0	0	0.0	0	0	0	0	0	0.0	0	0			
NFL TOTALS	0	0	0.0	0	0	0	0	0	0.0	0	0			

	ROSS	S TRAV	'IS - NF	L PLA	YOF	F RETU	JRN S	STATIS	TICS		
		KICKOFF	RETURNS	PUNT RETURNS							
TEAM	RET.	YDS.	AVG.	LG	TD	NO.	FC	YDS	AVG	LG	TD
2016 Chiefs	0	0	0.0	0	0	0	0	0	0.0	0	0
NFL TOTALS	0	0	0.0	0	0	0	0	0	0.0	0	0

SINGLE-GAME HIGHS

2 vs. New York Jets, Sep 25, 2016 Receptions

Longest Receptions 6 vs. New York Jets, Sep 25, 2016

1 at Carolina Panthers, Nov 13, 2016

5 at Carolina Panthers, Nov 13, 2016 4 vs. New York Jets, Sep 25, 2016

Receiving Yards 10 vs. New York Jets, Sep 25, 2016

10 vs. New York Jets, Sep 25, 2016 5 at Carolina Panthers, Nov 13, 2016


5 at Carolina Panthers, Nov 13, 2016 All-purpose yards

2016 GAME-BY-GAME REGULAR SEASON STATISTICS (CHIEFS)

	RECEIVING RUSHING											
	OPPONENT	P/S	NO	YDS	LG	TD	ATT	YDS	LG	TD	W/L	SCORE
09/11	CHARGERS	Р	0	0	0	0	0	0	0	0	W	33-27+
09/18	at Texans	S	0	0	0	0	0	0	0	0	L	12-19
09/25	JETS	S	2	10	6	0	0	0	0	0	W	24-3
10/02	at Steelers	Р	0	0	0	0	0	0	0	0	L	14-43
10/16	at Raiders			INAC	TIVE				W	26-10		
10/23	SAINTS					INAC	TIVE				W	27-21
10/30	at Colts	INACTIVE W 30-14							30-14			
11/06	JAGUARS					INAC	TIVE				W	19-14
11/13	at Panthers	S	1	5	5	0	0	0	0	0	W	20-17
11/20	BUCCANEERS	Р	0	0	0	0	0	0	0	0	L	17-19
11/27	at Broncos					INAC	TIVE				W	30-27+
12/04	at Falcons					INAC	TIVE				W	29-28
12/08	RAIDERS					INAC [*]	TIVE				W	21-13
12/18	TITANS					INAC	TIVE				L	17-19
12/25	BRONCOS		INACTIVE W 33-10							33-10		
01/01	at Chargers					INAC	TIVE				W	37-27
2016 TOTALS		6-3	3	15	6	0	0	0	0	0	12-4	

^{+ -} Overtime

			RECEIVING					RUSHING					
	OPPONENT	P/S	NO	YDS	LG	TD	ATT	YDS	LG	TD	W/L	SCORE	
01/15	STEELERS		INACTIVE							L	16-18		
2016 TOTALS 0-0		0-0	0	0	0	0	0	0	0	0	0-1		



SPENCER WARE RUNNING BACK



5-10 • 229 • Born: 11/23/91

Eunice, La. • NFL Exp: Fifth Season (3rd with Chiefs)

GP/GS (Playoffs) 27/16 (3/1) FA-14 • Louisiana State

• Fourth-year running back joined the Chiefs as a free agent on Dec. 30, 2014.

• Spent the 2013 season with Seattle.

Transactions:

Signed to Kansas City's active roster (10/13/15) ...

Released by Kansas City (10/13/15) ... Added to Kansas City's practice squad (9/8/15) ... Released by Kansas City (9/5/15) ... Signed with Kansas City (12/30/14) ... Released by Seattle (8/30/14) ... Originally entered the NFL as a sixth-round pick (194th overall) of the Seattle Seahawks in the 2013 NFL Draft.

COLLEGE

Played in 36 games with 14 starts ... Finished with 1,249 rushing yards and 404 receiving yards on 39 receptions ... Scored a total of 12 touchdowns (10 rushing, 2 receiving) ... Accounted for touchdowns three ways during his career – rushing (10), receiving (2) and passing (1).

- Attended Princeton High School in Cincinnati, Ohio, where he played quarterback and running back.
- Rushed for 770 yards and 13 TDs as a senior while he passed for more than 1,000 yards for the fourth straight season.
- Named first-team all-league in 2009, as well as the Offensive Player of the Year.
- Had an impressive outing playing running back on the East squad at the U.S. Army All-American Bowl.
- Spent a portion of the 2011 season with the LSU baseball team where he played in 21 games (10 starts), playing in the outfield.
- Majored in sports administration at LSU.

SPENCER WARE - NFL REGULAR SEASON STATISTICS												
RUSHING RECEIVING												
TEAM	GP	GS	NO.	YDS.	AVG.	LG	TD	NO.	YDS	AVG	LG	TD
2013 Seahawks	2	0	3	10	3.3	5	0	0	0	0.0	0	0
2015 Chiefs	11	2	72	403	5.6	52	6	6	5	0.8	5	0
2016 Chiefs	14	14	214	921	4.3	46	3	33	447	13.5	46t	2
NFL TOTALS	27	16	289	1,334	4.6	52	9	39	452	11.6	46t	2

SPENCER WARE - NFL PLAYOFF STATISTICS												
	RECEIVING											
TEAM	GP	GS	NO.	YDS.	AVG.	LG	TD	NO.	YDS	AVG	LG	TD
2015 Chiefs	2	0	16	67	4.2	23	1	0	0	0.0	0	0
2016 Chiefs	1	1	8	35	4.4	11	1	2	1	0.5	4	0
NFL TOTALS	3	1	24	102	4.3	23	2	2	1	0.5	4	0

SPENC	ER WA	ARE - N	IFL REG	GULA	R SE.	ΑΣΟΝ	RET	URN S	TATIS	TICS	
		KICKOFF	RETURNS	5			Р	UNT RET	URNS		
TEAM	RET.	YDS.	AVG.	LG	TD	NO.	FC	YDS	AVG	LG	TD
2013 Seahawks	0	0	0.0	0	0	0	0	0	0.0	0	0
2015 Chiefs	1	14	14.0	14	0	0	0	0	0.0	0	0
2016 Chiefs	0	0	0.0	0	0	0	0	0	0.0	0	0
NFL TOTALS	1	14	14.0	14	0	0	0	0	0.0	0	0

	SPENC	ER WA	ARE - N	IFL PL	AYO	FF RET	<i>TURN</i>	STAT	ISTICS		
		KICKOFF	RETURNS	i			Р	UNT RET	URNS		
TEAM	RET.	YDS.	AVG.	LG	TD	NO.	FC	YDS	AVG	LG	TD
2015 Chiefs	0	0	0.0	0	0	0	0	0	0.0	0	0
2016 Chiefs	0	0	0.0	0	0	0	0	0	0.0	0	0
NFL TOTALS	0	0	0.0	0	0	0	0	0	0.0	0	0

	SINGLE-C	AME HIGHS	
Rush Attempts	24 at Oakland Raiders, Oct 16, 2016 20 vs. Oakland Raiders, Dec 08, 2016 20 vs. New York Jets, Sep 25, 2016 19 vs. Buffalo Bills, Nov 29, 2015 18 vs. Tennessee Titans, Dec 18, 2016	All-purpose yards	199 vs. San Diego Chargers, Sep 11, 2016 163 at Oakland Raiders, Oct 16, 2016 131 vs. New Orleans Saints, Oct 23, 2016 115 vs. Buffalo Bills, Nov 29, 2015 105 at Houston Texans, Sep 18, 2016
Rushing Yards	131 at Oakland Raiders, Oct 16, 2016 114 vs. Buffalo Bills, Nov 29, 2015 96 at San Diego Chargers, Nov 22, 2015 82 at Pittsburgh Steelers, Oct 02, 2016 77 vs. New Orleans Saints, Oct 23, 2016		1 vs. Oakland Raiders, Jan 03, 2016 14 vs. Oakland Raiders, Jan 03, 2016 14 vs. Oakland Raiders, Jan 03, 2016 1 vs. Detroit Lions, Nov 01, 2015 1 vs. Pittsburgh Steelers, Oct 25, 2015
Longest Runs	52 at San Diego Chargers, Nov 22, 2015 46 at Pittsburgh Steelers, Oct 02, 2016 45 at Oakland Raiders, Oct 16, 2016 35 vs. Buffalo Bills, Nov 29, 2015 25 at Houston Texans, Sep 18, 2016	Miscellaneous Tackles Most TDs	1 at Oakland Raiders, Dec 06, 2015 2 at Atlanta Falcons, Dec 04, 2016 2 at San Diego Chargers, Nov 22, 2015 1 vs. New Orleans Saints, Oct 23, 2016 1 at Oakland Raiders, Oct 16, 2016
Rushing TDs	2 at San Diego Chargers, Nov 22, 2015 1 at Atlanta Falcons, Dec 04, 2016 1 at Oakland Raiders, Oct 16, 2016 1 vs. San Diego Chargers, Sep 11, 20164 more at 1.	TD Runs	5 more at 1. 2 at San Diego Chargers, Nov 22, 2015 1 at Atlanta Falcons, Dec 04, 2016 1 at Oakland Raiders, Oct 16, 2016 1 vs. San Diego Chargers, Sep 11, 2016
Receptions	7 vs. San Diego Chargers, Sep 11, 2016 3 vs. Tennessee Titans, Dec 18, 2016 3 at Atlanta Falcons, Dec 04, 2016 3 at Carolina Panthers, Nov 13, 2016 1 more at 3.		4 more at 1.
Receiving Yards	129 vs. San Diego Chargers, Sep 11, 2016 54 vs. New Orleans Saints, Oct 23, 2016 48 at Houston Texans, Sep 18, 2016 32 at Denver Broncos, Nov 27, 2016 32 at Oakland Raiders, Oct 16, 2016		
Longest Reception	s 46t vs. New Orleans Saints, Oct 23, 2016 45 vs. San Diego Chargers, Sep 11, 2016 34 at Houston Texans, Sep 18, 2016 30 at Oakland Raiders, Oct 16, 2016 28 vs. San Diego Chargers, Sep 11, 2016		
Becelules TDe	1 at Atlanta Falsana Dan 04 2016		

Receiving TDs

1 at Atlanta Falcons, Dec 04, 2016 1 vs. New Orleans Saints, Oct 23, 2016

SINGLE-GAME HIGHS - POST SEASON

Rush Attempts 16 at Houston Texans, Jan 09, 2016 Longest Receptions 4 vs. Pittsburgh Steelers, Jan 15, 2017 8 vs. Pittsburgh Steelers, Jan 15, 2017 67 at Houston Texans, Jan 09, 2016 **All-purpose yards** Rushing Yards 67 at Houston Texans, Jan 09, 2016 36 vs. Pittsburgh Steelers, Jan 15, 2017 35 vs. Pittsburgh Steelers, Jan 15, 2017 Miscellaneous Tackles 1 at Houston Texans, Jan 09, 2016 Longest Runs 23 at Houston Texans, Jan 09, 2016 **Most TDs** 1 vs. Pittsburgh Steelers, Jan 15, 2017 12 at Houston Texans, Jan 09, 2016 1 at Houston Texans, Jan 09, 2016 11 vs. Pittsburgh Steelers, Jan 15, 2017 **TD Runs** 1 vs. Pittsburgh Steelers, Jan 15, 2017 8 vs. Pittsburgh Steelers, Jan 15, 2017 1 at Houston Texans, Jan 09, 2016 7 vs. Pittsburgh Steelers, Jan 15, 2017 1 vs. Pittsburgh Steelers, Jan 15, 2017 **Rushing TDs** 1 at Houston Texans, Jan 09, 2016 2 vs. Pittsburgh Steelers, Jan 15, 2017 Receptions

100-YARD RECEIVING GAMES (1)

Receiving Yards 1 vs. Pittsburgh Steelers, Jan 15, 2017

DATE TEAM	NO.	YDS.	AVG.	LG	TD
09/11/16 CHARGERS	7	129	18.4	45	0
	100-YAF	RD RUSHING	GAMES (2)		
DATE TEAM	ATT.	YDS.	AVG.	LG	TD
11/29/15 BILLS	19	114	6.0	35	1
10/16/16 at Raiders	24	131	5.5	45	1

2013 GAME-BY-GAME REGULAR SEASON STATISTICS (SEAHAWKS)

			ı	RECEIVI	G							
	OPPONENT	P/S	NO	YDS	LG	TD	ATT	YDS	LG	TD	W/L	SCORE
09/08	at Panthers	Р	0	0	0	0	0	0	0	0	W	12-7
09/15	49ERS	Р	0	0	0	0	3	10	5	0	W	29-3
09/22	JAGUARS					INAC	ΓΙVΕ				W	45-17
09/29	at Texans					INAC	ΓΙVΕ				W	23-20+
10/06	at Colts					INAC	ΓΙVΕ				L	28-34
10/13	TITANS					INAC	ΓΙVΕ				W	20-13
10/17	at Cardinals					INAC	ΓΙVΕ				W	34-22
10/28	at Rams					W	14-9					
11/03	BUCCANEERS					W	27-24+					
11/10	at Falcons				RES	SERVE/	INJURED				W	33-10
11/17	VIKINGS				RES	SERVE/	INJURED				W	41-20
12/02	SAINTS				RES	SERVE/	INJURED				W	34-7
12/08	at 49ers			RESERVE/INJURED								17-19
12/15	at Giants		RESERVE/INJURED								W	23-0
12/22	CARDINALS				RES	SERVE/	INJURED				L	10-17
12/29	RAMS				RES	SERVE/	INJURED				W	27-9
2013 TOT	ALS	2-0	0 0 0 0 0 3 10 5								13-3	

2015 GAME-BY-GAME REGULAR SEASON STATISTICS (CHIEFS)

			RECEIVING RUSHING									
	OPPONENT	P/S	NO	YDS	LG	TD	ATT	YDS	LG	TD	W/L	SCORE
09/13	at Texans				PR	RACTIC	E SQUAD				W	27-20
09/17	BRONCOS				PR	RACTICE	E SQUAD				L	24-31
09/28	at Packers				PR	RACTICE	E SQUAD				L	28-38
10/04	at Bengals				PR	RACTICE	E SQUAD				L	21-36
10/11	BEARS				PR	RACTICE	E SQUAD				L	17-18
10/18	at Vikings	Р	0	0	0	0	0	0	0	0	L	10-16
10/25	STEELERS	Р	0	0	0	0	2	8	5	0	W	23-13
11/01	LIONS	Р	0	0	0	0	2	12	8	1	W	45-10
11/15	at Broncos	Р	0	0	0	0	2	4	4	0	W	29-13
11/22	at Chargers	Р	1	5	5	0	11	96	52	2	W	33-3
11/29	BILLS	S	3	1	2	0	19	114	35	1	W	30-22
12/06	at Raiders	Р	2	-1	3	0	7	26	10t	1	W	34-20
12/13	CHARGERS	S	0	0	0	0	8	52	20	0	W	10-3
12/20	at Ravens	Р	0	0	0	0	0	0	0	0	W	34-14
12/27	BROWNS	Р	0	0	0	0	5	15	5	0	W	17-13
01/03	RAIDERS	Р	0	0	0	0	16	76	15	1	W	23-17
2015 TO	OTALS	11-2	6	5	5	0	72	403	52	6	11-5	


				RECEIV	ING	RUSHING						
	OPPONENT	P/S	NO	YDS	LG	TD	ATT	YDS	LG	TD	W/L	SCORE
09/11	CHARGERS	S	7	129	45	0	11	70	14	1	W	33-27+
09/18	at Texans	S	2	48	34	0	10	57	25	0	L	12-19
09/25	JETS	S	1	8	8	0	20	75	17	0	W	24-3
10/02	at Steelers	S	1	14	14	0	13	82	46	0	L	14-43
10/16	at Raiders	S	2	32	30	0	24	131	45	1	W	26-10
10/23	SAINTS	S	2	54	46t	1	17	77	12	0	W	27-21
10/30	at Colts	S	2	28	23	0	7	19	7	0	W	30-14
11/06	JAGUARS					INAC	TIVE				W	19-14
11/13	at Panthers	S	3	11	5	0	13	61	12	0	W	20-17
11/20	BUCCANEERS	S	2	16	9	0	17	69	15	0	L	17-19
11/27	at Broncos	S	2	32	18	0	17	64	7	0	W	30-27+
12/04	at Falcons	S	3	23	14	1	14	29	8	1	W	29-28
12/08	RAIDERS	S	1	7	7	0	20	56	8	0	W	21-13
12/18	TITANS	S	3	25	12	0	18	69	9	0	L	17-19
12/25	BRONCOS	S	2	20	20	0	13	62	18	0	W	33-10
01/01	at Chargers					INAC	TIVE				W	37-27
2016 TO	OTALS	14-14	33	447	46t	2	214	921	46	3	12-4	

^{+ -} Overtime

2015 GAME-BY-GAME PLAYOFF STATISTICS (CHIEFS)

				RECEIVI	NG			RUSHIN	G			
	OPPONENT	P/S	NO	YDS	LG	TD	ATT	YDS	LG	TD	W/L	SCORE
01/09	at Texans	Р	0	0	0	0	16	67	23	1	W	30-0
01/16	at Patriots	Р	0	0	0	0	0	0	0	0	L	20-27
2015 TO	OTALS	2-0	0	0	0	0	16	67	23	1	1-1	

				KECEIVI	NG			KUSHIN	G			
	OPPONENT	P/S	NO	YDS	LG	TD	ATT	YDS	LG	TD	W/L	SCORE
01/15	STEELERS	S	2	1	4	0	8	35	11	1	L	16-18
2016 TO	OTALS	1-1	2	1	4	0	8	35	11	1	0-1	



CHARCANDRICK WEST RUNNING BACK



5-10 • 205 • Born: 06/02/91

Springhill, La. • NFL Exp: Fourth Season (4th with Chiefs)

GP/GS (Playoffs) 36/11 (3/2) CFA-14 • Abilene Christian

- Fourth-year running back enters his fourth NFL season with Kansas City in 2017 after being signed by the club as a college free agent on May 12, 2014.
- Recorded 110 rushing yards on 22 carries and recorded one TD against Pittsburgh (10/25/15).

Transactions:

Signed to Kansas City's active roster (11/11/14) ... Signed to the Chiefs practice squad (8/31/14) ... Waived by Kansas City (8/30/14) ... Signed by Kansas City as an undrafted free agent (5/12/14).

COLLEGE

Played in 39 games, recording 2,098 yards on 347 rushes for 28 TDs and 71 catches for 1,007 yards and seven scores ... Also returned 34 kickoffs for 758 yards ... Earned honorable mention All-Lone Star Conference honors as a sophomore.

PERSONAL

- · Prepped at Springhill High School in Springhill, La., where he lettered in football and track and field.
- · Won the Louisiana state title in the 100 m dash.

CH	4RC/	ANDF	RICK V	VEST -	NFL R	EGUI	LAR .	SEAS	TZ NC	ATIST	ICS	
				RU	SHING				REC	EIVING		
TEAM	GP	GS	NO.	YDS.	AVG.	LG	TD	NO.	YDS	AVG	LG	TD
2014 Chiefs	6	0	0	0	0.0	0	0	0	0	0.0	0	0
2015 Chiefs	15	9	160	634	4.0	38t	4	20	214	10.7	80t	1
2016 Chiefs	15	2	88	293	3.3	28	1	28	188	6.7	28	2
NFL TOTALS	36	11	248	927	3.7	38t	5	48	402	8.4	80t	3

	CH	4RCA	NDRI	CK WE	- TZ	IFL P	LAYC	DFF ST	TATIS	TICS		
				RU:	SHING				REC	EIVING		
TEAM	GP	GS	NO.	YDS.	AVG.	LG	TD	NO.	YDS	AVG	LG	TD
2015 Chiefs	2	2	25	87	3.5	17	1	3	24	8.0	9	0
2016 Chiefs	1	0	1	-1	-1.0	-1	0	2	14	7.0	8	0
NFL TOTALS	3	2	26	86	3.3	17	1	5	38	7.6	9	0

CHARCANDRICK WEST - NFL REGULAR SEASON RETURN STATISTICS **KICKOFF RETURNS PUNT RETURNS** TD **TEAM** RET. LG NO. FC LG TD YDS. AVG. **YDS AVG** 2014 Chiefs 0 0 0 0.0 0 0 0 0 0 0.0 0 0 2015 Chiefs 0 0 0.0 0 0 0 0 0 0.0 0 0 2016 Chiefs 0 0 0.0 0 0 0 0 0 0.0 0 NFL 0 0 0.0 0 0 0 0 0 0.0 0 0 **TOTALS**

CH	ARCAN	IDRICK	(WEST	- NF	L PLA	YOFF	RETU	IRN ST	TATIST	ICS	
		KICKOFF	RETURNS	5			Р	UNT RET	URNS		
TEAM	RET.	YDS.	AVG.	LG	TD	NO.	FC	YDS	AVG	LG	TD
2015 Chiefs	0	0	0.0	0	0	0	0	0	0.0	0	0
2016 Chiefs	0	0	0.0	0	0	0	0	0	0.0	0	0
NFL TOTALS	0	0	0.0	0	0	0	0	0	0.0	0	0

SINGLE-GAME HIGHS

24 at Denver Broncos, Nov 15, 2015 **Receiving TDs** 2 at San Diego Chargers, Jan 01, 2017 **Rush Attempts** 22 vs. Pittsburgh Steelers, Oct 25, 2015 1 at Denver Broncos, Nov 15, 2015 20 vs. Detroit Lions, Nov 01, 2015 161 at Denver Broncos, Nov 15, 2015 All-purpose yards 16 at San Diego Chargers, Jan 01, 2017 129 vs. Pittsburgh Steelers, Oct 25, 2015 16 at Baltimore Ravens, Dec 20, 2015 122 vs. Detroit Lions, Nov 01, 2015 **Rushing Yards** 110 vs. Pittsburgh Steelers, Oct 25, 2015 116 at San Diego Chargers, Jan 01, 2017 97 vs. Detroit Lions, Nov 01, 2015 85 at Baltimore Ravens, Dec 20, 2015 76 at Baltimore Ravens. Dec 20, 2015 Special Team Tackles 1 at Green Bay Packers, Sep 28, 2015 69 at Denver Broncos, Nov 15, 2015 1 vs. Denver Broncos, Sep 17, 2015 62 vs. Cleveland Browns. Dec 27, 2015 1 at Houston Texans, Sep 13, 2015 **Longest Runs** 38t at Baltimore Ravens, Dec 20, 2015 ...1 more at 1. 36 vs. Pittsburgh Steelers, Oct 25, 2015 Miscellaneous Tackles 1 vs. Oakland Raiders, Dec 08, 2016 32 vs. Detroit Lions, Nov 01, 2015 Most TDs 2 at San Diego Chargers, Jan 01, 2017 2 at Denver Broncos, Nov 15, 2015 28 at Houston Texans, Sep 18, 2016. 22 vs. Cleveland Browns, Dec 27, 2015 1 vs. Oakland Raiders, Dec 08, 2016 **Rushing TDs** 1 at Baltimore Ravens, Dec 20, 2015 1 vs. Oakland Raiders. Dec 08, 2016 1 at Baltimore Ravens, Dec 20, 2015 ...2 more at 1. 1 vs. Oakland Raiders, Dec 08, 2016 1 at Denver Broncos, Nov 15, 2015 **TD Runs** ...2 more at 1. 1 at Baltimore Ravens, Dec 20, 2015 1 at Denver Broncos, Nov 15, 2015 **Receptions** 6 vs. San Diego Chargers, Sep 11, 2016 5 at San Diego Chargers, Jan 01, 2017 ...2 more at 1. 4 vs. Detroit Lions, Nov 01, 2015 3 vs. Tampa Bay Buccaneers, Nov 20, 2016 3 at Carolina Panthers, Nov 13, 2016 ...3 more at 3. **Receiving Yards** 92 at Denver Broncos, Nov 15, 2015 58 at San Diego Chargers, Jan 01, 2017 48 at San Diego Chargers, Nov 22, 2015 42 vs. Tampa Bay Buccaneers, Nov 20, 2016 35 vs. Jacksonville Jaguars, Nov 06, 2016 Longest Receptions 80t at Denver Broncos, Nov 15, 2015 47 at San Diego Chargers, Nov 22, 2015 28 at San Diego Chargers, Jan 01, 2017 24 vs. Jacksonville Jaguars, Nov 06, 2016

SINGLE-GAME HIGHS - POST SEASON

18 at San Diego Chargers, Jan 01, 2017

Rush Attempts	17 at New England Patriots, Jan 16, 2016	Receiving Yards	15 at New England Patriots, Jan 16, 2016
	8 at Houston Texans, Jan 09, 2016		14 vs. Pittsburgh Steelers, Jan 15, 2017
	1 vs. Pittsburgh Steelers, Jan 15, 2017		9 at Houston Texans, Jan 09, 2016
Rushing Yards	61 at New England Patriots, Jan 16, 2016	Longest Receptions	s 9 at New England Patriots, Jan 16, 2016
	26 at Houston Texans, Jan 09, 2016		9 at Houston Texans, Jan 09, 2016
Longest Runs	17 at New England Patriots, Jan 16, 2016		8 vs. Pittsburgh Steelers, Jan 15, 2017
	11 at New England Patriots, Jan 16, 2016		6 vs. Pittsburgh Steelers, Jan 15, 2017
	6 at New England Patriots, Jan 16, 2016		6 at New England Patriots, Jan 16, 2016
	6 at Houston Texans, Jan 09, 2016	All-purpose yards	76 at New England Patriots, Jan 16, 2016
	6 at Houston Texans, Jan 09, 2016		35 at Houston Texans, Jan 09, 2016
Rushing TDs	1 at New England Patriots, Jan 16, 2016		13 vs. Pittsburgh Steelers, Jan 15, 2017
Receptions	2 vs. Pittsburgh Steelers, Jan 15, 2017	Most TDs	1 at New England Patriots, Jan 16, 2016
	2 at New England Patriots, Jan 16, 2016	TD Runs	1 at New England Patriots, Jan 16, 2016
	1 at Houston Texans, Jan 09, 2016		

100-YARD RUSHING GAMES (1)

DATE TEAM	ATT.	YDS.	AVG.	LG	TD
10/25/15 STEELERS	22	110	5.0	36	1

				RECEIVI	NG		F	RUSHIN	G			
	OPPONENT	P/S	NO	YDS	LG	TD	ATT	YDS	LG	TD	W/L	SCORE
09/07	TITANS				PR	ACTICE	SQUAD				L	10-26
09/14	at Broncos				PR	ACTICE	SQUAD				L	17-24
09/21	at Dolphins				PR	ACTICE	SQUAD				W	34-15
09/29	PATRIOTS				PR	ACTICE	SQUAD				W	41-14
10/05	at 49ers				PR	ACTICE	SQUAD				L	17-22
10/19	at Chargers				PR	ACTICE	SQUAD				W	23-20
10/26	RAMS				PR	ACTICE	SQUAD				W	34-7
11/02	JETS				PR	ACTICE	SQUAD				W	24-10
11/09	at Bills				PR	ACTICE	SQUAD				W	17-13
11/16	SEAHAWKS	Р	0	0	0	0	0	0	0	0	W	24-20
11/20	at Raiders	Р	0	0	0	0	0	0	0	0	L	20-24
11/30	BRONCOS	Р	0	0	0	0	0	0	0	0	L	16-29
12/07	at Cardinals	Р	0	0	0	0	0	0	0	0	L	14-17
12/14	RAIDERS	Р	0	0	0	0	0	0	0	0	W	31-13
12/21	at Steelers					INACT	IVE				L	12-20
12/28	CHARGERS	Р	0	0	0	0	0	0	0	0	W	19-7
2014 TC	OTALS	6-0	0	0	0	0	0	0	0	0	9-7	

2015 GAME-BY-GAME REGULAR SEASON STATISTICS (CHIEFS)

				RECEIV	ING			RUSHIN	IG			
	OPPONENT	P/S	NO	YDS	LG	TD	ATT	YDS	LG	TD	W/L	SCORE
09/13	at Texans	Р	0	0	0	0	0	0	0	0	W	27-20
09/17	BRONCOS	Р	0	0	0	0	0	0	0	0	L	24-31
09/28	at Packers	Р	0	0	0	0	0	0	0	0	L	28-38
10/04	at Bengals	Р	1	4	4	0	5	17	9	0	L	21-36
10/11	BEARS	Р	1	5	5	0	7	31	9	0	L	17-18
10/18	at Vikings	S	1	6	6	0	9	33	9	0	L	10-16
10/25	STEELERS	S	2	19	12	0	22	110	36	1	W	23-13
11/01	LIONS	S	4	25	13	0	20	97	32	1	W	45-10
11/15	at Broncos	S	3	92	80t	1	24	69	15	1	W	29-13
11/22	at Chargers	S	2	48	47	0	11	16	6	0	W	33-3
11/29	BILLS					INAC	TIVE				W	30-22
12/06	at Raiders	S	2	9	7	0	9	35	18	0	W	34-20
12/13	CHARGERS	Р	0	0	0	0	10	54	15	0	W	10-3
12/20	at Ravens	S	2	9	12	0	16	76	38t	1	W	34-14
12/27	BROWNS	S	1	-1	-1	0	14	62	22	0	W	17-13
01/03	RAIDERS	S	1	-2	-2	0	13	34	13	0	W	23-17
2015 T	OTALS	15-9	20	214	80t	1	160	634	38t	4	11-5	

2016 GAME-BY-GAME REGULAR SEASON STATISTICS (CHIEFS)

				RECEIVI	NG			RUSHIN	G			
	OPPONENT	P/S	NO	YDS	LG	TD	ATT	YDS	LG	TD	W/L	SCORE
09/11	CHARGERS	Р	6	24	7	0	3	-1	8	0	W	33-27+
09/18	at Texans	Р	1	2	2	0	6	61	28	0	L	12-19
09/25	JETS	Р	3	8	6	0	3	3	2	0	W	24-3
10/02	at Steelers					INAC	TIVE				L	14-43
10/16	at Raiders	Р	0	0	0	0	3	19	8	0	W	26-10
10/23	SAINTS	Р	1	3	3	0	4	5	2	0	W	27-21
10/30	at Colts	Р	2	8	6	0	14	52	18	0	W	30-14
11/06	JAGUARS	S	3	35	24	0	13	39	14	0	W	19-14
11/13	at Panthers	Р	3	5	5	0	2	5	3	0	W	20-17
11/20	BUCCANEERS	Р	3	42	17	0	0	0	0	0	L	17-19
11/27	at Broncos	Р	0	0	0	0	3	8	4	0	W	30-27+
12/04	at Falcons	Р	0	0	0	0	1	0	0	0	W	29-28
12/08	RAIDERS	Р	0	0	0	0	2	4	3t	1	W	21-13
12/18	TITANS	Р	0	0	0	0	4	5	3	0	L	17-19
12/25	BRONCOS	Р	1	3	3	0	14	35	7	0	W	33-10
01/01	at Chargers	S	5	58	28	2	16	58	14	0	W	37-27
2016 TO	TALS	15-2	28	188	28	2	88	293	28	1	12-4	
+ - Overtim	ne											

				RECEIVI	NG			RUSHIN	G			
	OPPONENT	P/S	NO	YDS	LG	TD	ATT	YDS	LG	TD	W/L	SCORE
01/09	at Texans	S	1	9	9	0	8	26	6	0	W	30-0
01/16	at Patriots	S	2	15	9	0	17	61	17	1	L	20-27
2015 TO	OTALS	2-2	3	24	9	0	25	87	17	1	1-1	

2016 GAME-BY-GAME PLAYOFF STATISTICS (CHIEFS) RECEIVING RUSHING

				KECEIVI	NG			KUSHIN	G			
	OPPONENT	P/S	NO	YDS	LG	TD	ATT	YDS	LG	TD	W/L	SCORE
01/15	STEELERS	Р	2	14	8	0	1	-1	-1	0	L	16-18
2016 TO	TALS	1-0	2	14	8	0	1	-1	-1	0	0-1	



D.J. WHITE CORNERBACK



5-11 • 193 • Born: 09/09/93

Atlanta, Ga. • NFL Exp: Second Season (2nd with Chiefs)

GP/GS (Playoffs) 11/0 (0/0) D6a-16 • Georgia Tech

• Second-year defensive back enters his second NFL season with Kansas City in 2017.

Transactions:

Originally entered as the NFL as the Chiefs sixth round pick (178th overall) in the 2016 NFL Draft.

Interceptions 1 vs. New York Jets, Sep 25, 2016

COLLEGE

Played in all 48 games (34 starts) ... Totaled 162 tackles (133 solo), including 3.5 tackles for loss, seven interceptipons, five forced fumbles and tallied 21 passes defensed ... Voted All-ACC Honorable Mention in 2014.

PERSONAL

- Attended Union Grove High School in McDonough, Ga.
- Ranked No. 29 at cornerback nationally by ESPN.
- Majored in business administration.

			L).J.	. <i>V</i>	VH	IITE	<u> </u>	IFL	. RE	GU	LAI	R SI	ΞA.	SO	N.	57	A 7	727	IC.	2					
								ACKL					ITERC		_	-	_					ST	•		MI	
	TEAM	GP	GS	TK	S	Α	TFL	YDS	SK	YDS	QBH	NO	YDS	LG	TD	PD	FF	FR	YDS	TK	S	A	FF	FR	S	Α
2016	Chiefs	11	0	11	10	1	0	0	0.0	0.0	0	1	0	0	0	3	0	0	0	0	0	0	0	0	0	0
NFL TOTA	\LS	11	0	11	10	1	0	0	0.0	0.0	0	1	0	0	0	3	0	0	0	0	0	0	0	0	0	0

						D.	J. l	VНI	TE	- N	FL F	PLA	YO	FF	57	A	כוז	TIC								
							-	ACKL					ITERC				_		МВ			ST	_		МІ	1
	TEAM	GP	GS	TK	S	Α	TFL	YDS	SK	YDS	QBH	NO	YDS	LG	TD	PD	FF	FR	YDS	ΤK	S	A	FF	FR	S	Α
2016	Chiefs	0	0	0	0	0	0	0	0.0	0.0	0	0	0	0	0	0	0	0	0	0	0	0	0	0	0	0
NFL TOTA	\LS	0	0	0	0	0	0	0	0.0	0.0	0	0	0	0	0	0	0	0	0	0	0	0	0	0	0	0

SINGLE-GAME HIGHS

Defensive Tackles 5 vs. New Orleans Saints, Oct 23, 2016

Pass Defenses

4 at Oakland Raiders, Oct 16, 2016 1 at Pittsburgh Steelers, Oct 02, 2016

1 vs. San Diego Chargers, Sep 11, 2016 1 vs. New Orleans Saints, Oct 23, 2016

1 at Oakland Raiders, Oct 16, 2016

1 vs. New York Jets, Sep 25, 2016

						Т	ACKL	.ES			IN	TERC	EPT	ION	IS	0	. FU	МВ			ST	•		MIS	sc		
	OPPONENT		ΤK	S	A	SK	YDS	TFL	YDS	QBH	NO	YDS	LG	TD	PD	FF	FR	YDS	ΤK	S	A	FF	FR	S	A		SCORE
09/11	CHARGERS	Р	1	1	0	0.0	0.0	0	0	0	0	0	0	0	0	0	0	0	0	0	0	0	0	0	0	W	33-27+
09/18	at Texans	Р	0	0	0	0.0	0.0	0	0	0	0	0	0	0	0	0	0	0	0	0	0	0	0	0	0	L	12-19
09/25	JETS	Р	0	0	0	0.0	0.0	0	0	0	1	0	0	0	1	0	0	0	0	0	0	0	0	0	0	W	24-3
10/02	at Steelers	Р	1	1	0	0.0	0.0	0	0	0	0	0	0	0	0	0	0	0	0	0	0	0	0	0	0	L	14-43
10/16	at Raiders	Р	4	3	1	0.0	0.0	0	0	0	0	0	0	0	1	0	0	0	0	0	0	0	0	0	0	W	26-10
10/23	SAINTS	Ρ	5	5	0	0.0	0.0	0	0	0	0	0	0	0	1	0	0	0	0	0	0	0	0	0	0	W	27-21
10/30	at Colts										IN	ACTIV	Έ													W	30-14
11/06	JAGUARS										IN	ACTIV	Έ													W	19-14
11/13	at Panthers										IN	ACTIV	Έ													W	20-17
11/20	BUCCANEERS	Р	0	0	0	0.0	0.0	0	0	0	0	0	0	0	0	0	0	0	0	0	0	0	0	0	0	L	17-19
11/27	at Broncos	Р	0	0	0	0.0	0.0	0	0	0	0	0	0	0	0	0	0	0	0	0	0	0	0	0	0	W	30-27+
12/04	at Falcons	Р	0	0	0	0.0	0.0	0	0	0	0	0	0	0	0	0	0	0	0	0	0	0	0	0	0	W	29-28
12/08	RAIDERS										IN	ACTIV	Έ													W	21-13
12/18	TITANS	Ρ	0	0	0	0.0	0.0	0	0	0	0	0	0	0	0	0	0	0	0	0	0	0	0	0	0	L	17-19
12/25	BRONCOS	Р	0	0	0	0.0	0.0	0	0	0	0	0	0	0	0	0	0	0	0	0	0	0	0	0	0	W	33-10
01/01	at Chargers										IN	ACTIV	Έ													W	37-27
2016	TOTALS		11	10	1	0.0	0.0	0	0	0	1	0	0	0	3	0	0	0	0	0	0	0	0	0	0		12-4

+ - Overtime

	TACKLES	INTERCEPTIONS		ST	MISC
OPPONENT	TK S A SK YDS TFL YDS QBH	NO YDS LG TD PD	FF FR YDS	TK S A FF FR	S A SCORE
01/15 STEELERS		INACTIVE			L 16-18
2016 TOTALS	0 0 0 0.0 0.0 0 0	0 0 0 0	0 0 0	00000	0 0 0-1



ALBERT WILSON WIDE RECEIVER



5-9 • 200 • Born: 07/12/92

Port St. Lucie, Fla. • NFL Exp: Fourth Season (4th with Chiefs)

GP/GS (Playoffs) 42/19 (3/3) CFA-14 • Georgia State

• Fourth-year wide receiver enters his fourth NFL season with Kansas City in 2017 after being signed by the club as a college free agent on May 12, 2014.

• Has played in 42 games (19 starts) during his time in Kansas City, recording 82 receptions for 990 yards and

four touchdowns.

Transactions:

Signed by Kansas City as an undrafted free agent (5/12/14).

COLLEGE

Played in 42 games, recording 175 catches for 3,190 yards and 23 touchdowns, 47 carries for 376 yards (7.0 avg.) and one touchdown ... Added 41 punt returns for 376 yards (9.2 avg.) and 94 kickoff returns for 2,313 yards (24.6 avg.) and two touchdowns, one a 100-yard return ... School's all-time leading scorer with 26 touchdowns ... Has the longest reception (93 yards), longest run (80), longest kickoff return (100) and longest punt return (62) in school history ... A two-time first-team All-Sun Belt Conference selection and earned an All-American honorable mention by SI.com as a senior.

PERSONAL

- Prepped at Port St. Lucie High School where he totaled 2,631 all purpose yards and 22 touchdowns as a senior.
- Played multiple positions at Port St. Lucie High School and recorded 1,029 passing yards with nine touchdowns, 824 rushing yards with 11 scores, 81 receiving yards, 132 interception return yards and 565 kick/punt return yards.

,	ALBE	RT V	VILSO	N - NF	L REG	ULAF	SEA	NOZI	STATI	צאודצי		
				RU	SHING				REC	EIVING		
TEAM	GP	GS	NO.	YDS.	AVG.	LG	TD	NO.	YDS	AVG	LG	TD
2014 Chiefs	12	2	0	0	0.0	0	0	16	260	16.3	48	0
2015 Chiefs	14	12	5	26	5.2	8	0	35	451	12.9	44t	2
2016 Chiefs	16	5	2	50	25.0	55t	1	31	279	9.0	42	2
NFL TOTALS	42	19	7	76	10.9	55t	1	82	990	12.1	48	4

	,	ALBE	RT W	ILSON	- NFL	PLA'	YOFF	STA7	TSTIC.	2		
				RU	SHING				REC	EIVING		
TEAM	GP	GS	NO.	YDS.	AVG.	LG	TD	NO.	YDS	AVG	LG	TD
2015 Chiefs	2	2	2	11	5.5	9	0	7	66	9.4	19	1
2016 Chiefs	1	1	0	0	0.0	0	0	2	3	1.5	5t	1
NFL TOTALS	3	3	2	11	5.5	9	0	9	69	7.7	19	2

ALBE	RT WI	LSON -	NFL R	EGUL	AR S	ΈΑΣΟ	N RET	TURN .	STATI	STICS	
		KICKOFF	RETURNS	5			Р	UNT RET	JRNS		
TEAM	RET.	YDS.	AVG.	LG	TD	NO.	FC	YDS	AVG	LG	TD
2014 Chiefs	1	21	21.0	21	0	0	0	0	0.0	0	0
2015 Chiefs	0	0	0.0	0	0	0	0	0	0.0	0	0
2016 Chiefs	1	13	13.0	13	0	0	0	0	0.0	0	0
NFL TOTALS	2	34	17.0	21	0	0	0	0	0.0	0	0

	ALBER	T WILS	50N - N	IFL P	LAYO	FF RE	TURN	I STAT	ISTICS	5	
		KICKOFF	RETURNS	3			Р	UNT RET	URNS		
TEAM	RET.	YDS.	AVG.	LG	TD	NO.	FC	YDS	AVG	LG	TD
2015 Chiefs	0	0	0.0	0	0	0	0	0	0.0	0	0
2016 Chiefs	0	0	0.0	0	0	0	0	0	0.0	0	0
NFL TOTALS	0	0	0.0	0	0	0	0	0	0.0	0	0

SINGLE-GAME HIGHS

	5,,,,,,,	,	
Rush Attempts	2 vs. Cleveland Browns, Dec 27, 2015	All-purpose yards	103 at Atlanta Falcons, Dec 04, 2016
	1 at Atlanta Falcons, Dec 04, 2016		87 vs. San Diego Chargers, Dec 13, 2015
	1 vs. Jacksonville Jaguars, Nov 06, 2016		87 at Pittsburgh Steelers, Dec 21, 2014
	1 at Baltimore Ravens, Dec 20, 2015		71 vs. Pittsburgh Steelers, Oct 25, 2015
	2 more at 1.		69 vs. Oakland Raiders, Dec 14, 2014
Rushing Yards	55 at Atlanta Falcons, Dec 04, 2016	Kickoff Returns	1 vs. Tennessee Titans, Dec 18, 2016
	8 at Baltimore Ravens, Dec 20, 2015		1 vs. Denver Broncos, Nov 30, 2014
	8 vs. Buffalo Bills, Nov 29, 2015	Kickoff Return Yards	21 vs. Denver Broncos, Nov 30, 2014
	5 vs. Cleveland Browns, Dec 27, 2015		13 vs. Tennessee Titans, Dec 18, 2016
	5 at Oakland Raiders, Dec 06, 2015	Longest Kickoff Return	121 vs. Denver Broncos, Nov 30, 2014
Longest Runs	55t at Atlanta Falcons, Dec 04, 2016		13 vs. Tennessee Titans, Dec 18, 2016
	8 at Baltimore Ravens, Dec 20, 2015	Special Team Tackles	2 vs. Seattle Seahawks, Nov 16, 2014
	8 vs. Buffalo Bills, Nov 29, 2015		1 vs. Tampa Bay Buccaneers, Nov 20, 2016
	5 at Oakland Raiders, Dec 06, 2015		1 at Minnesota Vikings, Oct 18, 2015
	3 vs. Cleveland Browns, Dec 27, 2015		1 vs. Los Angeles Rams, Oct 26, 2014
Rushing TDs	1 at Atlanta Falcons, Dec 04, 2016	Miscellaneous Tackles	1 at Atlanta Falcons, Dec 04, 2016
Receptions	5 at Pittsburgh Steelers, Oct 02, 2016		1 at Pittsburgh Steelers, Oct 02, 2016
	5 at Pittsburgh Steelers, Dec 21, 2014		1 vs. Oakland Raiders, Jan 03, 2016
	4 at Atlanta Falcons, Dec 04, 2016	Most TDs	1 at Atlanta Falcons, Dec 04, 2016
	4 vs. Tampa Bay Buccaneers, Nov 20, 2016		1 vs. Tampa Bay Buccaneers, Nov 20, 2016
	5 more at 4.		1 vs. Jacksonville Jaguars, Nov 06, 2016
Receiving Yards	87 vs. San Diego Chargers, Dec 13, 2015		2 more at 1.
	87 at Pittsburgh Steelers, Dec 21, 2014	TD Runs	1 at Atlanta Falcons, Dec 04, 2016
	71 vs. Pittsburgh Steelers, Oct 25, 2015		
	69 vs. Oakland Raiders, Dec 14, 2014		
	57 at Minnesota Vikings, Oct 18, 2015		
Longest Reception	s 48 vs. Oakland Raiders, Dec 14, 2014		
	44t vs. San Diego Chargers, Dec 13, 2015		
	42 at San Diego Chargers, Jan 01, 2017		
	42t at Minnesota Vikings, Oct 18, 2015		
	40 vs. Pittsburgh Steelers, Oct 25, 2015		
Receiving TDs	1 vs. Tampa Bay Buccaneers, Nov 20, 2016		
	1 vs. Jacksonville Jaguars, Nov 06, 2016		
	1 vs. Can Diago Chargers, Dec 12, 2015		

SINGLE-GAME HIGHS - POST SEASON

1 vs. San Diego Chargers, Dec 13, 2015

...1 more at 1.

Rush Attempts 2 at Houston Texans, Jan 09, 2016
Rushing Yards 11 at Houston Texans, Jan 09, 2016
Longest Runs 9 at Houston Texans, Jan 09, 2016

2 at Houston Texans, Jan 09, 2016 5 at New England Patriots, Jan 16, 2016

Receptions 5 at New England Patriots, Jan 16, 201 2 vs. Pittsburgh Steelers, Jan 15, 2017

2 at Houston Texans, Jan 09, 2016

Receiving Yards 57 at New England Patriots, Jan 16, 2016 All-purpose yards
9 at Houston Texans, Jan 09, 2016

3 vs. Pittsburgh Steelers, Jan 15, 2017

Longest Receptions 19 at New England Patriots, Jan 16, 2016

12 at New England Patriots, Jan 16, 2016 10t at New England Patriots, Jan 16, 2016 8 at New England Patriots, Jan 16, 2016 8 at New England Patriots, Jan 16, 2016 1 vs. Pittsburgh Steelers, Jan 15, 2017 1 at New England Patriots, Jan 16, 2016 57 at New England Patriots, Jan 16, 2016

20 at Houston Texans, Jan 09, 2016 3 vs. Pittsburgh Steelers, Jan 15, 2017

Special Team Tackles 1 vs. Pittsburgh Steelers, Jan 15, 2017

Most TDs 1 vs. Pittsburgh Steelers, Jan 15, 2017

1 at New England Patriots, Jan 16, 2016

2014 GAME-BY-GAME REGULAR SEASON STATISTICS (CHIEFS)

Receiving TDs

				RECEIVI	NG			RUSHIN	G			
	OPPONENT	P/S	NO	YDS	LG	TD	ATT	YDS	LG	TD	W/L	SCORE
09/07	TITANS	Р	0	0	0	0	0	0	0	0	L	10-26
09/14	at Broncos					INAC	TIVE				L	17-24
09/21	at Dolphins					INAC	TIVE				W	34-15
09/29	PATRIOTS					INAC	TIVE				W	41-14
10/05	at 49ers					INAC	TIVE				L	17-22
10/19	at Chargers	Р	1	11	11	0	0	0	0	0	W	23-20
10/26	RAMS	Р	0	0	0	0	0	0	0	0	W	34-7
11/02	JETS	Р	1	13	13	0	0	0	0	0	W	24-10
11/09	at Bills	Р	0	0	0	0	0	0	0	0	W	17-13
11/16	SEAHAWKS	Р	0	0	0	0	0	0	0	0	W	24-20
11/20	at Raiders	Р	2	27	23	0	0	0	0	0	L	20-24
11/30	BRONCOS	Р	0	0	0	0	0	0	0	0	L	16-29
12/07	at Cardinals	S	4	53	22	0	0	0	0	0	L	14-17
12/14	RAIDERS	Р	3	69	48	0	0	0	0	0	W	31-13
12/21	at Steelers	S	5	87	33	0	0	0	0	0	L	12-20
12/28	CHARGERS	Р	0	0	0	0	0	0	0	0	W	19-7
2014 TO	OTALS	12-2	16	260	48	0	0	0	0	0	9-7	

2015 GAME-BY-GAME REGULAR SEASON STATISTICS (CHIEFS)

				RECEIV	ING			RUSHIN	G			
	OPPONENT	P/S	NO	YDS	LG	TD	ATT	YDS	LG	TD	W/L	SCORE
09/13	at Texans	S	3	25	13	0	0	0	0	0	W	27-20
09/17	BRONCOS	S	0	0	0	0	0	0	0	0	L	24-31
09/28	at Packers	Р	0	0	0	0	0	0	0	0	L	28-38
10/04	at Bengals					INAC	ΓΙVΕ				L	21-36
10/11	BEARS					INAC	ΓΙVΕ				L	17-18
10/18	at Vikings	Р	3	57	42t	1	0	0	0	0	L	10-16
10/25	STEELERS	S	3	71	40	0	0	0	0	0	W	23-13
11/01	LIONS	S	3	12	6	0	0	0	0	0	W	45-10
11/15	at Broncos	S	1	16	16	0	0	0	0	0	W	29-13
11/22	at Chargers	S	4	56	27	0	0	0	0	0	W	33-3
11/29	BILLS	S	3	25	16	0	1	8	8	0	W	30-22
12/06	at Raiders	S	1	17	17	0	1	5	5	0	W	34-20
12/13	CHARGERS	S	4	87	44t	1	0	0	0	0	W	10-3
12/20	at Ravens	S	4	27	11	0	1	8	8	0	W	34-14
12/27	BROWNS	S	3	34	19	0	2	5	3	0	W	17-13
01/03	RAIDERS	S	3	24	14	0	0	0	0	0	W	23-17
2015 TO	OTALS	14-12	35	451	44t	2	5	26	8	0	11-5	

				RECEIV	NG			RUSHIN	G			
	OPPONENT	P/S	NO	YDS	LG	TD	ATT	YDS	LG	TD	W/L	SCORE
09/11	CHARGERS	S	3	1	3	0	0	0	0	0	W	33-27+
09/18	at Texans	Р	2	11	7	0	0	0	0	0	L	12-19
09/25	JETS	Р	0	0	0	0	0	0	0	0	W	24-3
10/02	at Steelers	Р	5	52	17	0	0	0	0	0	L	14-43
10/16	at Raiders	Р	1	26	26	0	0	0	0	0	W	26-10
10/23	SAINTS	Р	1	4	4	0	0	0	0	0	W	27-21
10/30	at Colts	S	0	0	0	0	0	0	0	0	W	30-14
11/06	JAGUARS	Р	3	42	23t	1	1	-5	-5	0	W	19-14
11/13	at Panthers	S	4	25	10	0	0	0	0	0	W	20-17
11/20	BUCCANEERS	S	4	19	7	1	0	0	0	0	L	17-19
11/27	at Broncos	Р	2	6	4	0	0	0	0	0	W	30-27+
12/04	at Falcons	S	4	48	21	0	1	55	55t	1	W	29-28
12/08	RAIDERS	Р	0	0	0	0	0	0	0	0	W	21-13
12/18	TITANS	Р	0	0	0	0	0	0	0	0	L	17-19
12/25	BRONCOS	Р	1	3	3	0	0	0	0	0	W	33-10
01/01	at Chargers	Р	1	42	42	0	0	0	0	0	W	37-27
2016 TO	OTALS	16-5	31	279	42	2	2	50	55t	1	12-4	

^{+ -} Overtime

2015 GAME-BY-GAME PLAYOFF STATISTICS (CHIEFS)

				RECEIVI	NG			RUSHIN	G			
	OPPONENT	P/S	NO	YDS	LG	TD	ATT	YDS	LG	TD	W/L	SCORE
01/09	at Texans	S	2	9	6	0	2	11	9	0	W	30-0
01/16	at Patriots	S	5	57	19	1	0	0	0	0	L	20-27
2015 T	OTALS	2-2	7	66	19	1	2	11	9	0	1-1	

				KECEIVI	NG			KUSHIN	G			
	OPPONENT	P/S	NO	YDS	LG	TD	ATT	YDS	LG	TD	W/L	SCORE
01/15	STEELERS	S	2	3	5t	1	0	0	0	0	L	16-18
2016 TO	OTALS	1-1	2	3	5t	1	0	0	0	0	0-1	



RAMIK WILSON LINERACKER



6-2 • 237 • Born: 08/19/92

Tampa, Fla. • NFL Exp: Third Season (3rd with Chiefs)

GP/GS (Playoffs) 21/13 (2/1)

D4-15 • Georgia

- Third-year linebacker enters his third NFL season with Kansas City in 2017.
- Recovered a fumble in the end zone against the Chicago Bears for his first career touchdown.
- Logged first career interception versus Jacksonville in Week Nine (Sept. 6) of the 2016 regular season, intercepting quarterback Blake Bortels and returning the

interception six yards.

Transactions:

Signed to the Chiefs active roster (10/18/16) ... Released by the Chiefs (10/18/16) ... Signed to the Chiefs practice squad (9/6/16) ... Released by Kansas City (9/4/16) ... Originally entered the NFL as the fourth-round pick (118th overall) in the 2015 NFL Draft.

COLLEGE

Played in 44 games (25 starts), recording 253 tackles (138 solo), including 6.0 sacks (-45 yards) and 19.0 tackles for loss, two forced fumbles, one fumble recovery, four pass breakups and 13 QB pressures.

PERSONAL

- Attended Jefferson High School.
- Three-way starter at Jefferson as an inside linebacker on defense, a tight end on offense and served as the team's punter.
- SuperPrep All-Dixie team.
- Majored in Communication Studies.

		F	RAI	ΜI	Κl	VI	LSC	DN -	· N	FL F	REG	UL	AR	SE	A.	501	V <u>'</u>	ST,	ATI.	57.	IC	2				
								CKLE	-				TERC			-			МВ			ST			MIS	5C
	TEAM	GP	GS	TK	S	A	TFL	YDS	SK	YDS	QBH	NO	YDS	LG	TD	PD	FF	FR	YDS	TK	S	Α	FF	FR	S	Α
2015	Chiefs	10	2	20	13	7	0	0	0.0	0.0	0	0	0	0	0	0	0	1	0	0	0	0	0	0	0	0
2016	Chiefs	11	11	76	61	15	3	6	0.0	0.0	0	1	6	6	0	3	1	2	0	0	0	0	0	0	0	0
NFL TOTA	ALS	21	13	96	74	22	3	6	0.0	0.0	0	1	6	6	0	3	1	3	0	0	0	0	0	0	0	0

				F	ŖΑ	\	1 <i>IK</i>	WIL	عد	DN -	NF	L P	LAY	0	FF	57	A7	כוי	TIC.	5						
							Т	ACKL	ES			IN	ITERC	EPT	TION	IS	Ο.	. FU	MB			ST	_		MIS	5C
	TEAM	GP	GS	ΤK	S	Α	TFL	YDS	SK	YDS	QBH	NO	YDS	LG	TD	PD	FF	FR	YDS	TK	S	A	FF	FR	S	A
2015	Chiefs	1	0	0	0	0	0	0	0.0	0.0	0	0	0	0	0	0	0	0	0	0	0	0	0	0	0	0
2016	Chiefs	1	1	15	8	7	1	3	0.0	0.0	0	0	0	0	0	0	0	0	0	0	0	0	0	0	0	0
NFL TOTA	ALS	2	1	15	8	7	1	3	0.0	0.0	0	0	0	0	0	0	0	0	0	0	0	0	0	0	0	0

SINGLE-GAME HIGHS

Defensive Tackles 13 at San Diego Chargers, Jan 01, 2017

8 vs. Oakland Raiders, Dec 08, 2016 8 at Atlanta Falcons, Dec 04, 2016

8 vs. Tampa Bay Buccaneers, Nov 20, 2016 Interceptions

...3 more at 8.

Tackles For Loss

1 vs. Tampa Bay Buccaneers, Nov 20, 2016 1 vs. Jacksonville Jaguars, Nov 06, 2016

1 at San Diego Chargers, Jan 01, 2017

1 vs. Jacksonville Jaguars, Nov 06, 2016

Interception Return Yards 6 vs. Jacksonville Jaguars, Nov 06, 2016

Pass Defenses 1 at San Diego Chargers, Jan 01, 2017

1 vs. Oakland Raiders, Dec 08, 2016 1 vs. Jacksonville Jaguars, Nov 06, 2016

Forced Fumbles 1 vs. Jacksonville Jaguars, Nov 06, 2016 Fumble Recoveries 1 vs. Tennessee Titans, Dec 18, 2016

1 at Indianapolis Colts, Oct 30, 2016 1 vs. Chicago Bears, Oct 11, 2015

SINGLE-GAME HIGHS - POST SEASON

Defensive Tackles 15 vs. Pittsburgh Steelers, Jan 15, 2017 Tackles For Loss 1 vs. Pittsburgh Steelers, Jan 15, 2017

2015 GAME-BY-GAME REGULAR SEASON STATISTICS (CHIEFS)

		TACKLES TK S A SK YDS TFL YDS								IN	TERC	EPT	101	۱S	0	. FU	МВ			Sī	Г		MI	sc		
OPPONEN	Т	TK	S	A	SK	YDS	TFL	YDS	QBH	NO	YDS	LG	TD	PD	FF	FR	YDS	ΤK	S	Α	FF	FR	S	A		SCORE
09/13 at Texans	Р	0	0	0	0.0	0.0	0	0	0	0	0	0	0	0	0	0	0	0	0	0	0	0	0	0	W	27-20
09/17 BRONCOS	Р	0	0	0	0.0	0.0	0	0	0	0	0	0	0	0	0	0	0	0	0	0	0	0	0	0	L	24-31
09/28 at Packers	Р	0	0	0	0.0	0.0	0	0	0	0	0	0	0	0	0	0	0	0	0	0	0	0	0	0	L	28-38
10/04 at Bengals	i P	8	4	4	0.0	0.0	0	0	0	0	0	0	0	0	0	0	0	0	0	0	0	0	0	0	L	21-36
10/11 BEARS	S	4	2	2	0.0	0.0	0	0	0	0	0	0	0	0	0	1	0	0	0	0	0	0	0	0	L	17-18
10/18 at Vikings	S	8	7	1	0.0	0.0	0	0	0	0	0	0	0	0	0	0	0	0	0	0	0	0	0	0	L	10-16
10/25 STEELERS										IN	ACTI\	/E													W	23-13
11/01 LIONS										IN	ACTI\	/E													W	45-10
11/15 at Broncos	5									IN	ACTI\	/E													W	29-13
11/22 at Charge	`S									IN	ACTI\	/E													W	33-3
11/29 BILLS										IN	ACTI\	/E													W	30-22
12/06 at Raiders										IN	ACTI\	/E													W	34-20
12/13 CHARGER	5 P	0	0	0	0.0	0.0	0	0	0	0	0	0	0	0	0	0	0	0	0	0	0	0	0	0	W	10-3
12/20 at Ravens	Р	0	0	0	0.0	0.0	0	0	0	0	0	0	0	0	0	0	0	0	0	0	0	0	0	0	W	34-14
12/27 BROWNS	Р	0	0	0	0.0	0.0	0	0	0	0	0	0	0	0	0	0	0	0	0	0	0	0	0	0	W	17-13
01/03 RAIDERS	Р	0	0	0	0.0	0.0	0	0	0	0	0	0	0	0	0	0	0	0	0	0	0	0	0	0	W	23-17
2015 TOTALS	10-2	20	13	7	0.0	0.0	0	0	0	0	0	0	0	0	0	1	0	0	0	0	0	0	0	0		11-5

2016 GAME-BY-GAME REGULAR SEASON STATISTICS (CHIEFS)

					T/	ACKL	ES			INT	ΓERC	EPT	ION	IS	Ο.	FU	МВ		:	ST			MIS	C		
OPPONENT		ΤK	S	Α	SK	YDS	TFL	YDS	QBH	NO	YDS	LG	TD	PD	FF	FR	YDS	ΤK	S	A	FF	FR	S	A		SCORE
09/11 CHARGERS									PR	ACTI	CE SC	AU(D												W	33-27+
09/18 at Texans									PR.	ACTI	CE SC	AU(D												L	12-19
09/25 JETS									PR.	ACTI	CE SC	AU(D												W	24-3
10/02 at Steelers									PR	ACTI	CE SC	AU(D												L	14-43
10/16 at Raiders									PR.	ACTI	CE SC	AU(D												W	26-10
10/23 SAINTS	S	8	5	3	0.0	0.0	0	0	0	0	0	0	0	0	0	0	0	0	0	0	0	0	0	0	W	27-21
10/30 at Colts	S	3	2	1	0.0	0.0	0	0	0	0	0	0	0	0	0	1	0	0	0	0	0	0	0	0	W	30-14
11/06 JAGUARS	S	5	5	0	0.0	0.0	1	3	0	1	6	6	0	1	1	0	0	0	0	0	0	0	0	0	W	19-14
11/13 at Panthers	S	5	3	2	0.0	0.0	0	0	0	0	0	0	0	0	0	0	0	0	0	0	0	0	0	0	W	20-17
11/20 BUCCANEERS	S	8	7	1	0.0	0.0	1	1	0	0	0	0	0	0	0	0	0	0	0	0	0	0	0	0	L	17-19
11/27 at Broncos	S	5	2	3	0.0	0.0	0	0	0	0	0	0	0	0	0	0	0	0	0	0	0	0	0	0	W	30-27+
12/04 at Falcons	S	8	8	0	0.0	0.0	0	0	0	0	0	0	0	0	0	0	0	0	0	0	0	0	0	0	W	29-28
12/08 RAIDERS	S	8	6	2	0.0	0.0	0	0	0	0	0	0	0	1	0	0	0	0	0	0	0	0	0	0	W	21-13
12/18 TITANS	S	7	7	0	0.0	0.0	0	0	0	0	0	0	0	0	0	1	0	0	0	0	0	0	0	0	L	17-19
12/25 BRONCOS	S	6	5	1	0.0	0.0	0	0	0	0	0	0	0	0	0	0	0	0	0	0	0	0	0	0	W	33-10
01/01 at Chargers	S	13	11	2	0.0	0.0	1	2	0	0	0	0	0	1	0	0	0	0	0	0	0	0	0	0	W	37-27
2016 TOTALS	11-11	76	61	15	0.0	0.0	3	6	0	1	6	6	0	3	1	2	0	0	0	0	0	0	0	0		12-4
+ - Overtime																										

	TACKLES OPPONENT TK S A SK YDS TFL YDS Q											ITERC			_	_		MB			ST	•		МΙ			
	OPPONENT		ΤK	S	A	SK	YDS	TFL	YDS	QBH	NO	YDS	LG	TD	PD	FF	FR	YDS	ΤK	S	Α	FF	FR	S	Α		SCORE
01/09	at Texans	Р	0	0	0	0.0	0.0	0	0	0	0	0	0	0	0	0	0	0	0	0	0	0	0	0	0	W	30-0
01/16	at Patriots										i I	NACTI	VE													L	20-27
2015	TOTALS		0	0	0	0.0	0.0	0	0	0	0	0	0	0	0	0	0	0	0	0	0	0	0	0	0		1-1

						TACK	LES			IN	TERC	EP1	TION	IS	0	. FU	MB			S٦	Γ		ΜI	sc	
OPPONEN'	Т	TK	S	A	SK	YDS	TFL	YDS	QBH	NO	YDS	LG	TD	PD	FF	FR	YDS	TK	S	Α	FF	FR	S	Α	SCORE
01/15 STEELERS	S	15	8	7	0.0	0.0	1	3	0	0	0	0	0	0	0	0	0	0	0	0	0	0	0	0	L 16-18
2016 TOTALS	1-1	15	8	7	0.0	0.0	1	3	0	0	0	0	0	0	0	0	0	0	0	0	0	0	0	0	0-1



JAMES WINCHESTER LONG SNAPPER



6-3 • 240 • Born: 08/06/89

Washington, Okla. • NFL Exp: Third Season (3rd with Chiefs)

GP/GS (Playoffs) 32/0 (3/0)

FA-15 • Oklahoma

- Third-year long snapper enters his third season with Kansas City in 2017.
- Originially entered the NFL as a free agent with the Philadelphia Eagles in 2013.
- Logged his first career fumble recovery at Denver in Week 12 of the 2016 season coming off a Denver muffed

punt return.

Transactions:

Signed with Kansas City as a free agent (3/12/15) ... Released by the Philadelphia Eagles (8/26/13) ... Originally entered the NFL as a free agent with Philadelphia (8/12/13).

COLLEGE

Played in 26 games in two seasons (2010-11) at Oklahoma after he was a junior walk-on in 2010 ... Recovered three fumbles in 2010, which tied for the NCAA lead in that category.

PERSONAL

- Attended Washington High School in Washington, Okla.
- Father, Mike, was the punter at OU for two seasons (1984-85).
- Majored in human relations at Oklahoma.

JAMES WINCHESTER - NFL REGULAR SEASON STATISTICS

TEAM GP
2015 Chiefs 16
2016 Chiefs 16
NFL 32

TOTALS

JAMES WINCHESTER - NFL PLAYOFF STATISTICS

TEAM GP
2015 Chiefs 2
2016 Chiefs 1
NFL 3
TOTALS

OPPONENT		W/L	SCORE
09/13 at Texans	Р	W	27-20
09/17 BRONCOS	Р	L	24-31
09/28 at Packers	Р	L	28-38
10/04 at Bengals	Р	L	21-36
10/11 BEARS	Р	L	17-18
10/18 at Vikings	Р	L	10-16
10/25 STEELERS	Р	W	23-13
11/01 LIONS	Р	W	45-10
11/15 at Broncos	Р	W	29-13
11/22 at Chargers	Р	W	33-3
11/29 BILLS	Р	W	30-22
12/06 at Raiders	Р	W	34-20
12/13 CHARGERS	Р	W	10-3
12/20 at Ravens	Р	W	34-14
12/27 BROWNS	Р	W	17-13
01/03 RAIDERS	Р	W	23-17
2015 TOTALS	16	11-5	

2016 GAME-BY-GAME REGULAR SEASON STATISTICS (CHIEFS)

OPPONENT	W/L	SCORE
9/11 CHARGERS	W	33-27+
9/18 at Texans	L	12-19
9/25 JETS	W	24-3
.0/02 at Steelers	L	14-43
0/16 at Raiders	W	26-10
0/23 SAINTS	W	27-21
0/30 at Colts	W	30-14
1/06 JAGUARS	W	19-14
1/13 at Panthers	W	20-17
1/20 BUCCANEERS	L	17-19
1/27 at Broncos	W	30-27+
2/04 at Falcons	W	29-28
2/08 RAIDERS	W	21-13
2/18 TITANS	L	17-19
2/25 BRONCOS	W	33-10
1/01 at Chargers	W	37-27
016 TOTALS	12-4	

+ - Overtime

2015 GAME-BY-GAME PLAYOFF STATISTICS (CHIEFS)

OPPONENT	W/L	SCORE
01/09 at Texans P	W	30-0
01/16 at Patriots P	L	20-27
2015 TOTALS 2	1-1	

OPPONENT	W/L	SCORE
01/15 STEELERS P	L	16-18
2016 TOTALS 1	0-1	



BRYAN WITZMANN TACKLE



6-7 • 320 • Born: 06/16/90

Houlton, Wis. • NFL Exp: Fourth Season (2nd with Chiefs)

GP/GS (Playoffs) 11/0 (1/0)

W (DAL)-16 • South Dakota State

- Third-year offensive linemen enters his second season with the Chiefs in 2017.
- Spent time with the Houston Texans, New Orleans Saints and Dallas Cowboys organizations over the 2014-15 seasons.
- Spent 2014 on the Houston Texans injured reserve list.
- Originally entered the NFL as an undrafted free agent with the Houston Texans on May 16, 2014

Transactions:

Claimed off of waivers by the Kansas City Chiefs (9/4/16)

... Released by the Dallas Cowboys (9/3/16) ... Signed by the Dallas Cowboys (6/8/16) ... Released by the New Orleans Saints (5/17/16) ... Signed by the New Orleans Saints (1/5/16) ... Signed to the New Orleans Saints practice squad (12/24/15) ... Released from the New Orleans Saints practice squad (11/5/15) ... Signed to the New Orleans Saints practice squad (9/16/15) ... Released by the Houston Texans (9/1/15) ... Originally entered the NFL as an undrafted free agent with the Houston Texans in 2014.

COLLEGE

Started every game in his four-year career at South Dakota State, logging a school-record record 49 consecutive starts ... Was twice named an FCS All-American ... Four-time member of Missouri Valley Football Conference Honor Roll ... Recipient of MVFC Commissioner's Academic Excellence Award.

PERSONAL

- Born June 16, 1990
- Native of Houlton, Wis.
- Attended Somerset High School
- Received all-state honors as an offensive lineman and was an honorable mention all-state selection on the defensive line in 2008.
- Named Middle Border Conference Most Valuable Player in 2008.
- Also played basketball and baseball.

BRYAN WITZMANN - NFL REGULAR SEASON STATISTICS

TEAM GP GS2016 Chiefs 11 0

NFL 11 0 TOTALS

BRYAN WITZMANN - NFL PLAYOFF STATISTICS

TEAM GPGS

2016 Chiefs 1 0

NFL 1 0

TOTALS

OPPONENT	P/S		W/L	SCORE
09/11 CHARGERS		INACTIVE	W	33-27+
09/18 at Texans	P		L	12-19
09/25 JETS	Р		W	24-3
10/02 at Steelers		INACTIVE	L	14-43
10/16 at Raiders		INACTIVE	W	26-10
10/23 SAINTS		INACTIVE	W	27-21
10/30 at Colts		INACTIVE	W	30-14
11/06 JAGUARS	Р		W	19-14
11/13 at Panthers	Р		W	20-17
11/20 BUCCANEERS	P		L	17-19
11/27 at Broncos	Р		W	30-27+
12/04 at Falcons	Р		W	29-28
12/08 RAIDERS	Р		W	21-13
12/18 TITANS	Р		L	17-19
12/25 BRONCOS	Р		W	33-10
01/01 at Chargers	Р		W	37-27
2016 TOTALS	11-0		12-4	

OPPONENT P/S	W/L	SCORE
01/15 STEELERS P	L	16-18
2016 TOTALS 1-0	0-1	



FRANK ZOMBO LINEBACKER



6-3 • 254 • Born: 03/05/87

Sterling Heights, Mich. • NFL Exp: Eighth Season (5th with Chiefs)

GP/GS (Playoffs) 89/27 (6/2) UFA-13 • Central Michigan

- Eighth-year linebacker enters his fifth season with the Chiefs in 2017.
- Has played in 89 games (27 starts) in seven NFL seasons with the Green Bay Packers (2010-12) and Kansas City Chiefs (2013-16).
- Has played in six postseason contests (two starts), including Super Bowl XLV vs. Pittsburgh.
- Recorded his first-career interception at Oakland (12/15/13).

Transactions:

Signed with Kansas City (3/10/16) ... Signed by Kansas City (3/14/14) ... Declared free agent (3/11/14) ... Signed by Kansas City (4/4/13) ... Declared free agent (3/12/2013) ... Activated from Green Bay's Physically Unable to Perform List (11/3/12) ... Placed on Green Bay's Physically Unable to Perform List with a hamstring injury (8/27/12) ... Signed with Green Bay as a rookie free agent (4/30/10).

COLLEGE

A four-year letterman at Central Michigan, played in 55 games (39 starts) and finished his collegiate career ranked second in school history with 25.5 sacks ... Was a three-time CoSIDA/ESPN The Magazine All-District IV second-team selection and earned Academic All-MAC honors twice.

PERSONAL

- Prepped at Stevenson High School in Sterling Heights, Mich., and was an all-state selection by the *Detroit News* and *Detroit Free Press* as a senior.
- Played both wide receiver and defensive end at Stevenson High School, recording 78 receptions for 1,200 yards and posting 75 tackles as a senior.
- Two-year letterman in basketball.
- Full name: Frank William Zombo III.
- Married, wife, Jessica.

		FI	RA	NK	Z	O/	ИΒ	0 -	NFL	. RE	GU	LA	R S	EΑ	12	D٨	2 ا	TA	4 <i>TI</i> 2	STI	<u>'C'</u>	2				
							T/	CKL	ES			IN.	TERC	EPT	ION	IS	0.	FU	МВ			ST			MIS	5C
	TEAM	GP	GS	TK	S	Α	TFL	YDS	SK	YDS	QBH	NO	YDS	LG	TD	PD	FF	FR	YDS	ΤK	S	Α	FF	FR	S	Α
2010	Packers	13	8	38	28	10	5	0	4.0	34.0	6	0	0	0	0	0	2	0	0	0	0	0	0	0	0	0
2011	Packers	5	1	9	7	2	1	0	1.0	7.0	1	0	0	0	0	0	0	0	0	1	1	0	0	0	0	0
2012	Packers	7	0	6	4	2	0	0	0.0	0.0	0	0	0	0	0	0	0	0	0	2	1	1	0	0	0	0
2013	Chiefs	16	5	23	20	3	0	0	2.0	15.0	5	1	5	5	0	2	1	0	0	4	3	1	0	1	0	0
2014	Chiefs	16	0	1	1	0	0	0	0.0	0.0	0	0	0	0	0	0	0	1	0	7	7	0	0	1	0	0
2015	Chiefs	16	2	10	8	2	2	14	3.0	25.0	5	0	0	0	0	0	1	0	0	9	8	1	0	0	0	0
2016	Chiefs	16	11	39	28	11	3	8	1.0	5.0	4	0	0	0	0	2	1	0	0	2	2	0	0	0	0	0
NFL	TOTALS	89	27	126	96	30	11	22	11.0	86.0	21	1	5	5	0	4	5	1	0	25	22	3	0	2	0	0

				FF	₹/	41	VK .	ZOI	ЛВ	0 -	NFL	PL	LAY	OF	F.	ST	47	75	TIC	2						
							Т	ACKL	ES			IN	TERC	EPT	ION	IS	0	. FU	МВ			ST	•		MIS	sc
	TEAM	GP	GS	TK	S	A	TFL	YDS	SK	YDS	QBH	NO	YDS	LG	TD	PD	FF	FR	YDS	ΤK	S	A	FF	FR	S	Α
2010	Packers	1	1	5	5	0	2	0	1.0	2.0	1	0	0	0	0	0	0	0	0	0	0	0	0	0	0	0
2011	Packers	1	0	1	0	1	0	0	0.0	0.0	0	0	0	0	0	0	0	0	0	0	0	0	0	0	0	0
2012	Packers	0	0	0	0	0	0	0	0.0	0.0	0	0	0	0	0	0	0	0	0	0	0	0	0	0	0	0
2013	Chiefs	1	0	1	1	0	0	0	0.0	0.0	0	0	0	0	0	0	0	0	0	0	0	0	0	0	0	0
2015	Chiefs	2	1	1	1	0	0	0	0.0	0.0	0	0	0	0	0	0	0	0	0	0	0	0	0	0	0	0
2016	Chiefs	1	0	1	0	1	0	0	0.0	0.0	0	0	0	0	0	1	0	0	0	0	0	0	0	0	0	0
NFL	TOTALS	6	2	9	7	2	2	0	1.0	2.0	1	0	0	0	0	1	0	0	0	0	0	0	0	0	0	0

SINGLE-GAME HIGHS

Defensive Tackles 7 at Oakland Raiders, Dec 15, 2013

7 at Atlanta Falcons, Nov 28, 2010 6 vs. San Diego Chargers, Sep 11, 2016 5 vs. New York Jets, Sep 25, 2016 5 at Houston Texans, Sep 18, 2016

...1 more at 5.

Sacks 2 at Oakland Raiders, Dec 06, 2015

1 at Indianapolis Colts, Oct 30, 2016 1 vs. Oakland Raiders, Jan 03, 2016 1 at San Diego Chargers, Dec 29, 2013

...6 more at 1.

Pass Defenses 1 at Atlanta Falcons, Dec 04, 2016

> 1 vs. San Diego Chargers, Sep 11, 2016 1 at Oakland Raiders, Dec 15, 2013

...1 more at 1.

Forced Fumbles 1 vs. New York Jets, Sep 25, 2016

1 vs. Oakland Raiders, Jan 03, 2016 1 at Washington Redskins, Dec 08, 2013

...2 more at 1.

Fumble Recoveries 1 vs. Oakland Raiders, Dec 14, 2014

Tackles For Loss

Interceptions

Special Team Tackles

2 at Oakland Raiders, Dec 06, 2015 1 at Indianapolis Colts, Oct 30, 2016 1 vs. New Orleans Saints, Oct 23, 2016 1 at Pittsburgh Steelers, Oct 02, 2016

...6 more at 1.

1 at Oakland Raiders, Dec 15, 2013 Interception Return Yards 5 at Oakland Raiders, Dec 15, 2013

> 3 at Oakland Raiders, Dec 06, 2015 2 vs. Cleveland Browns, Dec 27, 2015 2 at Miami Dolphins, Sep 21, 2014

1 vs. Tennessee Titans, Dec 18, 2016 1 vs. Jacksonville Jaguars, Nov 06, 2016

...16 more at 1.

Pass Defenses 1 vs. Pittsburgh Steelers, Jan 15, 2017

Tackles For Loss 2 vs. Pittsburgh Steelers, Feb 06, 2011

SINGLE-GAME HIGHS - POST SEASON

Defensive Tackles 5 vs. Pittsburgh Steelers, Feb 06, 2011

1 vs. Pittsburgh Steelers, Jan 15, 2017 1 at New England Patriots, Jan 16, 2016

1 at Indianapolis Colts, Jan 04, 2014

...1 more at 1.

Sacks 1 vs. Pittsburgh Steelers, Feb 06, 2011

2010 GAME-BY-GAME REGULAR SEASON STATISTICS (PACKERS)

					T.	ACKL	ES			IN.	TERC	EP1	LIOI	1S	Ο.	. FU	MB		S	Т		ΜI	sc		
OPPONENT		ΤK	S	Α	SK	YDS	TFL	YDS	QBH	NO	YDS	LG	TD	PD	FF	FR	YDS	TK :	SA	FF	FR	S	Α		SCORE
09/12 at Eagles	Р	1	1	0	1.0	8.0	1	0	1	0	0	0	0	0	0	0	0	0	0 0	0	0	0	0	W	27-20
09/19 BILLS	Р	0	0	0	0.0	0.0	0	0	0	0	0	0	0	0	0	0	0	0	0 0	0	0	0	0	W	34-7
09/27 at Bears	S	2	2	0	1.0	10.0	1	0	1	0	0	0	0	0	0	0	0	0	0 0	0	0	0	0	L	17-20
10/03 LIONS	S	4	2	2	0.0	0.0	0	0	1	0	0	0	0	0	0	0	0	0	0 0	0	0	0	0	W	28-26
10/10 at Redskins	Р	2	2	0	0.0	0.0	0	0	0	0	0	0	0	0	0	0	0	0	0 0	0	0	0	0	L	13-16+
10/17 DOLPHINS	Р	3	2	1	0.0	0.0	0	0	0	0	0	0	0	0	0	0	0	0	0 0	0	0	0	0	L	20-23+
10/24 VIKINGS	Р	2	2	0	0.0	0.0	0	0	0	0	0	0	0	0	0	0	0	0	0 0	0	0	0	0	W	28-24
10/31 at Jets	S	5	4	1	0.0	0.0	0	0	1	0	0	0	0	0	1	0	0	0	0 0	0	0	0	0	W	9-0
11/07 COWBOYS	S	3	3	0	0.0	0.0	1	0	0	0	0	0	0	0	0	0	0	0	0 0	0	0	0	0	W	45-7
11/21 at Vikings	S	4	3	1	0.0	0.0	0	0	0	0	0	0	0	0	0	0	0	0	0 0	0	0	0	0	W	31-3
11/28 at Falcons	S	7	3	4	1.0	11.0	1	0	1	0	0	0	0	0	1	0	0	0	0 0	0	0	0	0	L	17-20
12/05 49ERS	S	3	3	0	1.0	5.0	1	0	1	0	0	0	0	0	0	0	0	0	0 0	0	0	0	0	W	34-16
12/12 at Lions	S	2	1	1	0.0	0.0	0	0	0	0	0	0	0	0	0	0	0	0	0 0	0	0	0	0	L	3-7
12/19 at Patriots										INA	CTIV	E												L	27-31
12/26 GIANTS										INA	CTIV	E												W	45-17
01/02 BEARS										INA	CTIV	E												W	10-3
2010 TOTALS	13-8	38	28	10	4.0	34.0	5	0	6	0	0	0	0	0	2	0	0	0	0 0	0	0	0	0		10-6
+ - Overtime																									

+ - Overtime

					٦	ΓΑСΚ	LES			IN	TERC	EPT	IONS	5	Ο.	FUME	3		ST	•		MIS	C	
	OPPONENT		TK S	A	SK	YDS	TFL	YDS	QBH	NO	YDS	LG	TD F	ď	FF	FR YE	S	TK S	5 A	FF	FR	S	Α	SCORE
09/08	SAINTS									I.	NACTI	VE	·	·			·						W	42-34
09/18	at Panthers									П	NACTI	VE											W	30-23
09/25	at Bears									П	NACTI	VE											W	27-17
10/02	BRONCOS									П	NACTI	VE											W	49-23
10/09	at Falcons									- 1	NACTI	VE											W	25-14
10/16	RAMS	Р	4 3	3 1	0.0	0.0	0	0	0	0	0	0	0	0	0	0	0	0 (0 0	0	0	0	0 W	24-3
10/23	at Vikings									l.	NACTI	VE											W	33-27
11/06	at Chargers	Р	1 1	L 0	0.0	0.0	0	0	0	0	0	0	0	0	0	0	0	0 (0 0	0	0	0	0 W	45-38
11/14	VIKINGS									- 1	NACTI	VE											W	45-7
11/20	BUCCANEERS									П	NACTI	VE											W	35-26
11/24	at Lions									П	NACTI	VE											W	27-15
12/04	at Giants									- 1	NACTI	VE											W	38-35
12/11	RAIDERS	Р	3 3	3 0	1.0	7.0	1	0	1	0	0	0	0	0	0	0	0	1	1 0	0	0	0	0 W	46-16
12/18	at Chiefs	Р	0 (0 (0.0	0.0	0	0	0	0	0	0	0	0	0	0	0	0 (0 0	0	0	0	0 L	14-19
12/25	BEARS									П	NACTI	VE											W	35-21
01/01	LIONS	S	1 (1	0.0	0.0	0	0	0	0	0	0	0	0	0	0	0	0 (0 0	0	0	0	0 W	45-41
2011	TOTALS	5-1	9 7	7 2	1.0	7.0	1	0	1	0	0	0	0	0	0	0	0	1	1 0	0	0	0	0	15-1

2012 GAME-BY-GAME REGULAR SEASON STATISTICS (PACKERS)

						7	ΓΑCΚ	LES			IN	TERC	EPT	ION	S	0.	FU	МВ			ST	•		MIS	sc		
	OPPONENT		ΤK	S	Α	SK	YDS	TFL	YDS	QBH	NO	YDS	LG	TD	PD	FF	FR	YDS	ΤK	S	Α	FF	FR	S	Α		SCORE
09/09	49ERS										AC	TIVE/I	PUP													L	22-30
09/13	BEARS										AC	CTIVE/I	PUP													W	23-10
09/24	at Seahawks										AC	CTIVE/I	PUP													L	12-14
09/30	SAINTS										AC	CTIVE/I	PUP													W	28-27
10/07	at Colts										AC	CTIVE/I	PUP													L	27-30
10/14	at Texans										AC	CTIVE/I	PUP													W	42-24
10/21	at Rams										AC	CTIVE/I	PUP													W	30-20
10/28	JAGUARS										AC	CTIVE/I	PUP													W	24-15
11/04	CARDINALS										- 11	NACTI	VΕ													W	31-17
11/18	at Lions	Р	1	0	1	0.0	0.0	0	0	0	0	0	0	0	0	0	0	0	0	0	0	0	0	0	0	W	24-20
11/25	at Giants	Р	2	2	0	0.0	0.0	0	0	0	0	0	0	0	0	0	0	0	0	0	0	0	0	0	0	L	10-38
12/02	VIKINGS	Р	0	0	0	0.0	0.0	0	0	0	0	0	0	0	0	0	0	0	1	0	1	0	0	0	0	W	23-14
12/09	LIONS	Р	3	2	1	0.0	0.0	0	0	0	0	0	0	0	0	0	0	0	0	0	0	0	0	0	0	W	27-20
12/16	at Bears	Р	0	0	0	0.0	0.0	0	0	0	0	0	0	0	0	0	0	0	0	0	0	0	0	0	0	W	21-13
12/23	TITANS	Р	0	0	0	0.0	0.0	0	0	0	0	0	0	0	0	0	0	0	1	1	0	0	0	0	0	W	55-7
12/30	at Vikings	Р	0	0	0	0.0	0.0	0	0	0	0	0	0	0	0	0	0	0	0	0	0	0	0	0	0	L	34-37
2012	TOTALS		6	4	2	0.0	0.0	0	0	0	0	0	0	0	0	0	0	0	2	1	1	0	0	0	0		11-5

2013 GAME-BY-GAME REGULAR SEASON STATISTICS (CHIEFS)

					T	ACKL	.ES			IN.	TERC	EP1	ΓION	IS	Ο.	. FU	MB		S	Т		МΙ	sc		
OPPONENT		TK	S	Α	SK	YDS	TFL	YDS	QBH	NO	YDS	LG	TD	PD	FF	FR	YDS	TK S	A	FF	FR	S	A		SCORE
09/08 at Jaguars	Р	1	1	0	0.0	0.0	0	0	0	0	0	0	0	0	0	0	0	1 1	L O	0	0	0	0	W	28-2
09/15 COWBOYS	Р	0	0	0	0.0	0.0	0	0	0	0	0	0	0	0	0	0	0	0 0	0 (0	0	0	0	0	W	17-16
09/19 at Eagles	Р	0	0	0	0.0	0.0	0	0	0	0	0	0	0	0	0	0	0	0 0	0 (0	0	0	0	W	26-16
09/29 GIANTS	Р	0	0	0	0.0	0.0	0	0	0	0	0	0	0	0	0	0	0	0 0	0 (0	0	0	0	W	31-7
10/06 at Titans	Р	0	0	0	0.0	0.0	0	0	0	0	0	0	0	0	0	0	0	0 0	0 (0	0	0	0	W	26-17
10/13 RAIDERS	Р	0	0	0	0.0	0.0	0	0	0	0	0	0	0	0	0	0	0	1 1	L O	0	0	0	0	W	24-7
10/20 TEXANS	Р	0	0	0	0.0	0.0	0	0	0	0	0	0	0	0	0	0	0	0 0	0 (0	0	0	0	W	17-16
10/27 BROWNS	Р	0	0	0	0.0	0.0	0	0	0	0	0	0	0	0	0	0	0	0 0	0 (0	1	0	0	W	23-17
11/03 at Bills	Р	0	0	0	0.0	0.0	0	0	0	0	0	0	0	0	0	0	0	0 0	0 (0	0	0	0	W	23-13
11/17 at Broncos	Р	0	0	0	0.0	0.0	0	0	0	0	0	0	0	0	0	0	0	1 1	L O	0	0	0	0	L	17-27
11/24 CHARGERS	Р	2	2	0	0.0	0.0	0	0	1	0	0	0	0	0	0	0	0	0 0	0 (0	0	0	0	L	38-41
12/01 BRONCOS	S	4	3	1	0.0	0.0	0	0	0	0	0	0	0	1	0	0	0	0 0	0 (0	0	0	0	L	28-35
12/08 at Redskins	S	2	1	1	1.0	15.0	0	0	0	0	0	0	0	0	1	0	0	0 0	0 (0	0	0	0	W	45-10
12/15 at Raiders	S	7	7	0	0.0	0.0	0	0	0	1	5	5	0	1	0	0	0	0 0	0 (0	0	0	0	W	56-31
12/22 COLTS	S	4	3	1	0.0	0.0	0	0	1	0	0	0	0	0	0	0	0	0 0	0 (0	0	0	0	L	7-23
12/29 at Chargers	S	3	3	0	1.0	0.0	0	0	3	0	0	0	0	0	0	0	0	1 () 1	. 0	0	0	0	L	24-27+
2013 TOTALS	16-5	23	20	3	2.0	15.0	0	0	5	1	5	5	0	2	1	0	0	4 3	3 1	. 0	1	0	0		11-5
+ - Overtime																									

							TACK	LES			IN	TERC	EPT	ION	IS	0	. FU	MB			ST	Г		MIS	SC		
	OPPONENT		TK	S	Α	SK	YDS	TFL	YDS	QBH	NO	YDS	LG	TD	PD	FF	FR	YDS	ΤK	S	Α	FF	FR	S	Α		SCORE
09/07	TITANS	Ρ	1	. 1	0	0.0	0.0	0	0	0	0	0	0	0	0	0	0	0	0	0	0	0	0	0	0	L	10-26
09/14	at Broncos	Ρ	C	0	0	0.0	0.0	0	0	0	0	0	0	0	0	0	0	0	0	0	0	0	0	0	0	L	17-24
09/21	at Dolphins	Ρ	C	0	0	0.0	0.0	0	0	0	0	0	0	0	0	0	0	0	2	2	0	0	0	0	0	W	34-15
09/29	PATRIOTS	Ρ	C	0	0	0.0	0.0	0	0	0	0	0	0	0	0	0	0	0	0	0	0	0	0	0	0	W	41-14
10/05	at 49ers	Ρ	C	0	0	0.0	0.0	0	0	0	0	0	0	0	0	0	0	0	0	0	0	0	0	0	0	L	17-22
10/19	at Chargers	Ρ	C	0	0	0.0	0.0	0	0	0	0	0	0	0	0	0	0	0	0	0	0	0	0	0	0	W	23-20
10/26	RAMS	Ρ	C	0	0	0.0	0.0	0	0	0	0	0	0	0	0	0	0	0	0	0	0	0	0	0	0	W	34-7
11/02	JETS	Ρ	C	0	0	0.0	0.0	0	0	0	0	0	0	0	0	0	0	0	1	1	0	0	0	0	0	W	24-10
11/09	at Bills	Р	C	0	0	0.0	0.0	0	0	0	0	0	0	0	0	0	0	0	0	0	0	0	0	0	0	W	17-13
11/16	SEAHAWKS	Р	C	0	0	0.0	0.0	0	0	0	0	0	0	0	0	0	0	0	1	1	0	0	0	0	0	W	24-20
11/20	at Raiders	Р	C	0	0	0.0	0.0	0	0	0	0	0	0	0	0	0	0	0	0	0	0	0	1	0	0	L	20-24
11/30	BRONCOS	Р	C	0	0	0.0	0.0	0	0	0	0	0	0	0	0	0	0	0	1	1	0	0	0	0	0	L	16-29
12/07	at Cardinals	Р	C	0	0	0.0	0.0	0	0	0	0	0	0	0	0	0	0	0	0	0	0	0	0	0	0	L	14-17
12/14	RAIDERS	Р	C	0	0	0.0	0.0	0	0	0	0	0	0	0	0	0	1	0	0	0	0	0	0	0	0	W	31-13
12/21	at Steelers	Ρ	C	0	0	0.0	0.0	0	0	0	0	0	0	0	0	0	0	0	1	1	0	0	0	0	0	L	12-20
12/28	CHARGERS	Р	C	0	0	0.0	0.0	0	0	0	0	0	0	0	0	0	0	0	1	1	0	0	0	0	0	W	19-7
2014	TOTALS		1	. 1	0	0.0	0.0	0	0	0	0	0	0	0	0	0	1	0	7	7	0	0	1	0	0		9-7

2015 GAME-BY-GAME REGULAR SEASON STATISTICS (CHIEFS)

							TACK	LES			IN	TERC	EPT	101	1S	0	. FU	MВ			S	Т		MIS	sc		
	OPPONENT		TK	S	A	SK	YDS	TFL	YDS	QBH	NO	YDS	LG	TD	PD	FF	FR	YDS	ΤK	S	A	FF	FR	S	A		SCORE
09/13	at Texans	Р	0	0	0	0.0	0.0	0	0	0	0	0	0	0	0	0	0	0	0	0	0	0	0	0	0	W	27-20
09/17	BRONCOS	Р	0	0	0	0.0	0.0	0	0	0	0	0	0	0	0	0	0	0	0	0	0	0	0	0	0	L	24-31
09/28	at Packers	Р	0	0	0	0.0	0.0	0	0	0	0	0	0	0	0	0	0	0	0	0	0	0	0	0	0	L	28-38
10/04	at Bengals	Р	0	0	0	0.0	0.0	0	0	0	0	0	0	0	0	0	0	0	0	0	0	0	0	0	0	L	21-36
10/11	BEARS	Р	0	0	0	0.0	0.0	0	0	0	0	0	0	0	0	0	0	0	0	0	0	0	0	0	0	L	17-18
10/18	at Vikings	Р	0	0	0	0.0	0.0	0	0	0	0	0	0	0	0	0	0	0	0	0	0	0	0	0	0	L	10-16
10/25	STEELERS	Р	0	0	0	0.0	0.0	0	0	0	0	0	0	0	0	0	0	0	0	0	0	0	0	0	0	W	23-13
11/01	LIONS	Р	0	0	0	0.0	0.0	0	0	0	0	0	0	0	0	0	0	0	1	1	0	0	0	0	0	W	45-10
11/15	at Broncos	Р	0	0	0	0.0	0.0	0	0	0	0	0	0	0	0	0	0	0	1	1	0	0	0	0	0	W	29-13
11/22	at Chargers	Р	0	0	0	0.0	0.0	0	0	0	0	0	0	0	0	0	0	0	0	0	0	0	0	0	0	W	33-3
11/29	BILLS	Р	4	3	1	0.0	0.0	0	0	0	0	0	0	0	0	0	0	0	0	0	0	0	0	0	0	W	30-22
12/06	at Raiders	Р	2	2	0	2.0	14.0	2	14	2	0	0	0	0	0	0	0	0	3	2	1	0	0	0	0	W	34-20
12/13	CHARGERS	Р	0	0	0	0.0	0.0	0	0	0	0	0	0	0	0	0	0	0	0	0	0	0	0	0	0	W	10-3
12/20	at Ravens	Р	0	0	0	0.0	0.0	0	0	1	0	0	0	0	0	0	0	0	1	1	0	0	0	0	0	W	34-14
12/27	BROWNS	S	1	1	0	0.0	0.0	0	0	1	0	0	0	0	0	0	0	0	2	2	0	0	0	0	0	W	17-13
01/03	RAIDERS	S	3	2	1	1.0	11.0	0	0	1	0	0	0	0	0	1	0	0	1	1	0	0	0	0	0	W	23-17
2015	TOTALS	16-2	10	8	2	3.0	25.0	2	14	5	0	0	0	0	0	1	0	0	9	8	1	0	0	0	0		11-5

2016 GAME-BY-GAME REGULAR SEASON STATISTICS (CHIEFS)

					T/	ACKL	ES			IN	TERC	EP1	TION	ıs	0	. FU	JMB			ST	Г		MIS	sc		
OPPONENT		ΤK	S	A	SK	YDS	TFL	YDS	QBH	NO	YDS	LG	TD	PD	FF	FR	YDS	ΤK	S	A	FF	FR	S	A		SCORE
09/11 CHARGERS	S	6	5	1	0.0	0.0	0	0	0	0	0	0	0	1	0	0	0	0	0	0	0	0	0	0	W	33-27+
09/18 at Texans	S	5	4	1	0.0	0.0	0	0	0	0	0	0	0	0	0	0	0	0	0	0	0	0	0	0	L	12-19
09/25 JETS	S	5	3	2	0.0	0.0	0	0	0	0	0	0	0	0	1	0	0	0	0	0	0	0	0	0	W	24-3
10/02 at Steelers	S	4	3	1	0.0	0.0	1	1	0	0	0	0	0	0	0	0	0	0	0	0	0	0	0	0	L	14-43
10/16 at Raiders	S	2	2	0	0.0	0.0	0	0	0	0	0	0	0	0	0	0	0	0	0	0	0	0	0	0	W	26-10
10/23 SAINTS	S	4	2	2	0.0	0.0	1	2	0	0	0	0	0	0	0	0	0	0	0	0	0	0	0	0	W	27-21
10/30 at Colts	S	1	1	0	1.0	5.0	1	5	2	0	0	0	0	0	0	0	0	0	0	0	0	0	0	0	W	30-14
11/06 JAGUARS	S	1	0	1	0.0	0.0	0	0	0	0	0	0	0	0	0	0	0	1	1	0	0	0	0	0	W	19-14
11/13 at Panthers	S	4	1	3	0.0	0.0	0	0	0	0	0	0	0	0	0	0	0	0	0	0	0	0	0	0	W	20-17
11/20 BUCCANEERS	Р	2	2	0	0.0	0.0	0	0	0	0	0	0	0	0	0	0	0	0	0	0	0	0	0	0	L	17-19
11/27 at Broncos	Р	0	0	0	0.0	0.0	0	0	0	0	0	0	0	0	0	0	0	0	0	0	0	0	0	0	W	30-27+
12/04 at Falcons	S	2	2	0	0.0	0.0	0	0	2	0	0	0	0	1	0	0	0	0	0	0	0	0	0	0	W	29-28
12/08 RAIDERS	Р	0	0	0	0.0	0.0	0	0	0	0	0	0	0	0	0	0	0	0	0	0	0	0	0	0	W	21-13
12/18 TITANS	Р	0	0	0	0.0	0.0	0	0	0	0	0	0	0	0	0	0	0	1	1	0	0	0	0	0	L	17-19
12/25 BRONCOS	S	1	1	0	0.0	0.0	0	0	0	0	0	0	0	0	0	0	0	0	0	0	0	0	0	0	W	33-10
01/01 at Chargers	Р	2	2	0	0.0	0.0	0	0	0	0	0	0	0	0	0	0	0	0	0	0	0	0	0	0	W	37-27
2016 TOTALS	16-11	39	28	11	1.0	5.0	3	8	4	0	0	0	0	2	1	0	0	2	2	0	0	0	0	0		12-4

+ - Overtime

2010 GAME-BY-GAME PLAYOFF STATISTICS (PACKERS)

	TACKLES	INTERCEPTIONS	O. FUMB	ST	MISC
OPPONENT	TK S A SK YDS TFL YDS QBH	NO YDS LG TD PD	FF FR YDS	TK S A FF FR	S A SCORE
01/09 at Eagles		INACTIVE			W 21-16
01/15 at Falcons		INACTIVE			W 48-21
01/23 at Bears		INACTIVE			W 21-14
02/06 STEELERS S	5 5 0 1.0 2.0 2 0 1	0 0 0 0	0 0 0	00000	0 0 W 31-25
2010 TOTALS 1-1	5 5 0 1.0 2.0 2 0 1	0 0 0 0	0 0 0	00000	0 0 4-0

2011 GAME-BY-GAME PLAYOFF STATISTICS (PACKERS)

							TACK	LES			IN	ITERC	EPT	ION	S	0	. FU	MB			S1	Γ		MI	sc		
	OPPONE	NT	TK	S	A	SK	YDS	TFL	YDS	QBH	NO	YDS	LG	TD	PD	FF	FR	YDS	ΤK	S	Α	FF	FR	S	Α	SCOR	E
01/15	GIANTS	Р	1	0	1	0.0	0.0	0	0	0	0	0	0	0	0	0	0	0	0	0	0	0	0	0	0	L 20-37	7
2011	TOTALS		1	0	1	0.0	0.0	0	0	0	0	0	0	0	0	0	0	0	0	0	0	0	0	0	0	0-1	

2012 GAME-BY-GAME PLAYOFF STATISTICS (PACKERS)

	TACKLES	INTERCEPTIONS	O. FUMB	ST	MISC	
OPPONEN	T TK S A SK YDS TFL YDS QBH	H NO YDS LG TD PD	FF FR YDS	TK S A FF FR	SA	SCORE
01/05 VIKINGS		INACTIVE			V	V 24-10
01/12 at 49ers		INACTIVE			L	31-45
2012 TOTALS	0 0 0 0.0 0.0 0 0	0 0 0 0 0	0 0 0	00000	0 0	1-1

2013 GAME-BY-GAME PLAYOFF STATISTICS (CHIEFS)

							TACK	LES			IN	ITERC	EPT	ION	S	0	. FU	MB			S1	Γ		МΙ	sc	
	OPPONE	NT	ΤK	S	Α	SK	YDS	TFL	YDS	QBH	NO	YDS	LG	TD	PD	FF	FR	YDS	TK	S	Α	FF	FR	S	A	SCORE
01/04	at Colts	Р	1	1	0	0.0	0.0	0	0	0	0	0	0	0	0	0	0	0	0	0	0	0	0	0	0	L 44-45
2013	TOTALS		1	1	0	0.0	0.0	0	0	0	0	0	0	0	0	0	0	0	0	0	0	0	0	0	0	0-1

2015 GAME-BY-GAME PLAYOFF STATISTICS (CHIEFS)

						TACK					TERC				_		MB			S	Γ		MI			
OPPONEN [*]	Г	TI	K	A	SK	YDS	TFL	YDS	QBH	NO	YDS	LG	TD	PD	FF	FR	YDS	ΤK	S	A	FF	FR	S	A		SCORE
01/09 at Texans	S		0 (0 (0.0	0.0	0	0	0	0	0	0	0	0	0	0	0	0	0	0	0	0	0	0	W	30-0
01/16 at Patriots	Р		1 :	L O	0.0	0.0	0	0	0	0	0	0	0	0	0	0	0	0	0	0	0	0	0	0	L	20-27
2015 TOTALS	2-1		1 1	L O	0.0	0.0	0	0	0	0	0	0	0	0	0	0	0	0	0	0	0	0	0	0		1-1

							TACK					ITERC									Sī			МΙ		
	OPPONENT		ΤK	S	Α	SK	YDS	TFL	YDS	QBH	NO	YDS	LG	TD	PD	FF	FR	YDS	TK	S	Α	FF	FR	S	Α	SCORE
01/15	STEELERS	Ρ																								16-18
2016	TOTALS		1	0	1	0.0	0.0	0	0	0	0	0	0	0	1	0	0	0	0	0	0	0	0	0	0	0-1



CILLES HISTORY

CHIEFS HISTORY



AFL ORIGINS

1958 — Lamar Hunt's efforts to acquire an expansion NFL franchise for his hometown of Dallas were rebuked by the league. However, his desire to secure a professional football franchise was further heightened after watching the historic '58 NFL Championship Game between the Baltimore Colts and the N.Y. Giants, which later became known as "The Greatest Game Ever Playerd."

1959 - After another attempt at landing an NFL expansion franchise for Dallas was spurned, NFL officials suggested that Hunt contact the Wolfner family, owners of the Chicago Cardinals franchise. Violet Bidwell Wolfner, mother of current Cardinals owner William Bidwell, and her husband Walter eventually agreed to sell Hunt 20 percent of the Cardinals franchise. Hunt declined the opportunity. He then conceived the concept of forming a second league. "Why wouldn't a second league work?" Hunt recalled. "There was an American and National League in baseball, why not football?" Hunt contacted several other individuals who had expressed interest in the Cardinals franchise - Bud Adams (Houston), Bob Howsam (Denver), Max Winter and Bill Boyer (Minneapolis) - and gauged their interest in forming a second league. Adams quickly signed on and the young league, albeit still very much in its infancy stages, already had its first rivalry.

With four teams in the ranks including Hunt's Dallas franchise, he sought franchises in New York and Los Angeles. Before ownership in those cities was secured,

Hunt sought the NFL's blessing for his endeavor, hoping that NFL Commissioner Bert Bell would oversee both leagues. "I told myself I didn't want to go into this if it meant some kind of battle," Hunt remembered. "Of course, this was one of the more naive thoughts in the history of pro sports." Although the NFL wanted no part of Hunt's new league, Hunt gave his blessing for Bell to mention it in the course of his testimony before a Congressional committee on July 28th. "At that point, no one

had put up a penny, and I had no commitments from New York or Los Angeles," Hunt continued. "But Bert Bell had announced it. We were in

business."



W i t h i n weeks, Barron Hilton (Los Angeles) and Harry Wismer (New York) agreed to enter the six-team league. On August 14th, the first meeting of the new league was held in Chicago. Charter memberships were issued to

six original cities — Dallas, New York, Houston, Denver, Los Angeles and Minneapolis. The league was officially christened the American Football League on August 22nd. Ralph Wilson (Buffalo) was awarded the league's seventh franchise on October 28th and William Sullivan (Boston) became the league's eighth owner on November 23rd, the date of the inaugural AFL draft, which lasted 33 rounds. All

eight original owners agreed to contribute \$25,000 and to post a performance bond of \$100,000. "Before there was a player, coach or general manager in the league, there was Lamar Hunt," said Sullivan. "Hunt was the cornerstone, the integrity of the league. Without him, there would have been no AFL."

In November, the league nearly disbanded before it even played a single game. Winter announced that he was withdrawing from the league to accept an NFL franchise for Minneapolis. The NFL now envisioned an expansion franchise for Dallas, as well, but Hunt declined that offer. "It (the AFL) was so important to me," Hunt said. "I had a lot of money in it, a lot invested in it. Emotionally, I spent a lot of time, effort and energy on it. I felt an obligation. A guy like Billy Sullivan had everything he had in it. It wouldn't have been the right thing to do."

The AFL forged forward as former World War II hero and two-term South Dakota governor Joe Foss was named commissioner on November 30th. A second, 20-round AFL draft was held on December 2nd. Hunt pursued both legendary University of Oklahoma coach Bud Wilkinson and N.Y. Giants defensive assistant Tom Landry to lead his Texans franchise. Wilkinson opted to stay at Oklahoma, while Landry was destined to coach the NFL's franchise in Dallas. Hunt settled on a relatively unknown assistant coach from the University of Miami (Florida), Hank Stram. "One of the biggest reasons I hired Hank was that he really wanted the job," Hunt explained. "It turned out to be a very lucky selection on my part."

THE FOOLISH CLUB



The American Football League Owners, 1961 – Seated from left: K.S. "Bud" Adams (Houston), Joe Foss (AFL Commissioner). Standing from left: Bill Sullivan (Boston), Cal Kunz (Denver), Ralph Wilson (Buffalo), Lamar Hunt (Dallas), Harry Wismer (New York), Wayne Valley (Oakland), Barron Hilton (San Diego).

1960 — Hunt was elected President of the AFL on January 26th. Minneapolis officially withdrew from the AFL on January 27th. An ownership group from Dallas was awarded an expansion NFL franchise on January 28th to begin play that season in direct competition with the Texans. That same day, AFL owners approved the two-point conversion rule which was utilized for the AFL's 10-year existence, a rule that wouldn't resurface in the NFL for 34 more years. On January 30th, Oakland replaced Minneapolis as the eighth AFL outpost. In another ironic twist, the Chicago Cardinals franchise, which Hunt had attempted to purchase a year earlier, received permission from the NFL to transfer to St. Louis

on March 13th. Perhaps the most important moment in the AFL's formative years came on June 9th when the league signed a five-year television contract with ABC that paid each club \$112,000 during the '60 season.

The Texans set up offices in the Mercantile Securities Building, while Foss headquartered the AFL offices out of Dallas, as well. The Texans shared the Cotton Bowl for three seasons with the NFL's Cowboys. Reserved seats were \$4, general admission \$2 and high school students paid \$.90 that initial season. Don Rossi served as the team's General Manager until November when he was succeeded by Jack Steadman. The Texans conducted their inaugural training camp at the New Mexico Military Institute in Roswell, N.M. The club embarked on a whirlwind preseason barnstorming tour that featured road games in Oakland, Tulsa, Boston, Abilene and Little Rock. An announced crowd of 51,000 at the Cotton Bowl witnessed a 24-3 victory vs. Houston (9/2) as the club concluded a perfect 6-0 preseason record.

The initial regular season victory in team history came by a 34-16 count at Oakland (9/16) thanks to 88 rushing yards, a TD and two FGs from FB Jack Spikes (TCU). In addition to Spikes, the Texans also had a strong home-state identity with QB Cotton Davidson (Baylor), LB Sherrill Headrick (TCU) and RB Abner Haynes (North Texas State). Haynes led the league with 875 rushing yards and nine TDs, as well as combined net yards (2,100) and punt return average (15.4). Haynes' combined net yardage mark remained a franchise record until 2001. Thanks to Haynes, the Texans had a flashy, high-scoring club, which finished the year at 8-6 as three close losses kept the squad from challenging for the division title. The Texans averaged 24,500 for their home games, the highest average attendance in the league.

1961 — Don Klosterman joined the franchise as Director of Player Personnel and a wealth of college talent was infused into the franchise's veins. The Texans and

the NFL's Dallas Cowboys both drafted LB E.J. Holub (Texas Tech), described by many scouts as "the best football player in America." Holub decided to play for the Texans, joining three

future Chiefs Hall of Famers – DT/DE Jerry Mays (SMU), TE Fred Arbanas (Michigan State) and T Jim Tyrer (Ohio State) – as part of the club's draft class. The club moved its training camp to Hunt's alma mater of SMU and started the regular season at 3-1 before hitting a six-game losing skid, the longest such streak of Stram's tenure with the franchise. One of those losses was a 28-21 decision in a

Friday night contest at Boston (11/3) which featured a bizarre ending as a raincoat-clad fan knocked down a potential game-tying TD from Davidson to E Chris Burford on the game's final play. The team rebounded to claim wins in three of its final four contests to finish 6-8, marking the club's second straight finish behind the Chargers in the AFL West standings.

1962 — Stram was named Coach of the Year and RB Curtis McClinton (Kansas) was named the '62 AFL Rookie of the Year. Haynes became the franchise's first 1,000-

yard rusher, concluding the season with 1,049 yards and an AFL-high 13 rushing TDs.

The Texans clinched their initial AFL Western Division Championship in November and finished with an 11-3 regular season record. Dallas won the '62 AFL Championship when K Tommy Brooker connected on a 25-yard field goal during the second overtime of the title game, giving the Texans a 20-17 victory at Houston (12/23). Spanning an elapsed time of 77:54, the game still

LENNY THE COOL

A pivotal moment in franchise history took place on July 2, 1962 when Hank Stram signed free agent QB Len Dawson. Dawson entered the NFL as a first-round draft pick of Pittsburgh in '57, but was waived by Cleveland on June 12th. After spending five uneventful years in the NFL

with the Steelers and Browns, Dawson received his final shot at pro football redemption from Stram. Convinced that Dawson was the man to lead the franchise on the field, the only trade personally orchestrated by Lamar Hunt in team history occurred after the season's first game when the Chiefs sent QB Cotton Davidson to Oakland in exchange for the Raiders first-round pick in '63, a pick that was used to select Hall of Fame DT Buck Buchanan with the first overall selection. As for Dawson, he didn't disappoint in '62, throwing 29 TD passes to earn AFL Player of the Year honors.

stands as the second-longest contest in pro football history as the franchise claimed its first of three AFL titles.

GOIN' TO KANSAS CITY

1963 — Despite the Texans championship season in

'62, the Dallas market simply could not sustain two professional football franchises. Kansas City Mayor H. Roe Bartle learned of Hunt's interest in a new home for the

Texans and extended an invitation for Hunt and Jack Steadman to move the franchise to Mid-America. After the duo visited Kansas City on an incognito basis, an ambitious campaign took shape to deliver on Bartle's guarantee to Hunt of tripling the season-ticket base the Texans had enjoyed in Dallas. Kansas City's mayor, nicknamed "The Chief," also promised to add 3,000 permanent seats to Municipal Stadium, as well as 11,000 temporary bleacher

seats. Along with Bartle, a number of other prominent Kansas Citians stepped forward to aid in the efforts, putting together more than 1,000 workers to sell season tickets. On May 22nd, Hunt announced he was moving the franchise to Kansas City. Hunt and Stram jested at one point about calling the relocated team the Kansas City Texans, but thanks to the insistence of Steadman and a "name-the-team" contest, the Chiefs were officially christened on May 26th, in part to honor the efforts of Bartle. During their inaugural season in Kansas City, the





Stram



Chiefs charged \$7 for box seats and \$6 for reserved seats at Municipal Stadium.

Three highly-touted draft choices began their tenures with the club in '63. Hunt's trade of Davidson landed the number one overall selection in the AFL Draft, which Kansas City used to select

Hall of Fame DT Buck Buchanan (Grambling). Ironically, the Raiders would later draft Hall of Fame G Gene Upshaw in '67 for the express purpose of blocking Buchanan. The Chiefs tabbed G Ed Budde (Michigan State) with their own number one selection, while stealing another future Hall of Fame inductee, LB Bobby Bell (Minnesota) in the seventh round. Buchanan, Budde and Bell all became starters on their way to a combined 526 games with the team. The first appearance of the Chiefs in Municipal Stadium attracted just 5,721 fans for a 17-13 preseason victory vs. Buffalo (8/9). Tragedy struck the club when rookie RB

Stone Johnson (Grambling), who was a sprinter in the '60 Olympics in Rome, suffered a fractured vertebra in his neck in a preseason game vs. Houston (8/30) in Wichita, Kan. He died 10 days later on September 8th and his jersey number 33 was subsequently retired. Kansas City



opened the regular season with a 59-7 victory at Denver (9/7), a contest that remains the highest-scoring effort in team history. On October 1st, the club moved into its new Swope Park practice facility on East 63rd Street, where the team's headquarters remained until the opening of Arrowhead Stadium in '72. The Chiefs managed just one win and two ties in their next nine games before racking up

three consecutive wins to close the year at 5-7-2.

1964 — On January 29th, the AFL and NBC signed a landmark fiveyear, \$36-million television contract beginning with the '65 season. The Chiefs began the year with a 2-1 mark before dropping three consecutive games as several of the team's best players, including LB E.J. Holub, TE Fred Arbanas and S Johnny Robinson, missed numerous games with injuries. Arbanas missed the final two games of the year after undergoing surgery to his left eye, in which he suffered almost total loss of vision. RB Mack Lee Hill (Southern), who signed with the club as a rookie free agent and received a \$300 signing bonus, muscled his way into the starting lineup and

earned a spot in the AFL All-Star Game. The club finished the season with two consecutive wins to close the season at 7-7, finishing second in the AFL West behind San Diego (8-5-1). An average of 18,126 fans attended each home game at Municipal Stadium, prompting talks at the AFL owners' meeting about the future of the franchise in Kansas City.

BIDDING WARS, MERGER TALKS & GLORY DAYS

1965 — The AFL and NFL had been openly competing for talent for years, but that bidding war for players heated up for the Chiefs in '65. Kansas City made RB Gale Sayers (Kansas) their first-round draft pick, but Sayers eventually signed with the Chicago Bears.

The club suffered a devastating blow when RB Mack Lee Hill suffered torn ligaments in his right knee in the next-to-last regular season game of the year at Buffalo (12/12). Following what was expected to be a routine surgery on December 14th at Menorah Hospital in Kansas City, Hill died from what was termed "a sudden and massive embolism." Hunt called Hill's death "the worst shock possible." Beginning the following year, the club annually bestowed the Mack Lee Hill Award on its top rookie or first-year performer in honor of this fallen young star. Just days after Hill's unexpected death, the mourning Chiefs defeated Denver (12/19) to finish the year with a 7-5-2 record.

1966 — The escalation in player salaries paid by the two leagues eventually led to a series of clandestine meetings between Hunt and Tex Schramm of the Cowboys that began in April at Love Field in Dallas. While merger groundwork was being laid, the Chiefs engaged in more subterfuge during the '66 draft. DE Aaron Brown (Minnesota) was highly coveted by many clubs, including the NFL's Steelers. The Steelers couldn't locate Brown on draft day since he was already aboard a flight with Hunt, who carried out the first mid-air signing in team history. Despite being drafted in the 20th round of the AFL Draft, the Chiefs

signed Heisman Trophy RB Mike Garrett (USC) who earned AFL Rookie of the Year honors. Plans for the AFL-NFL merger were officially announced by

NFL Commissioner Pete Rozelle on June 8th. The Chiefs started the season at 3-0, including a 32-10 win at Oakland (9/18) in the first contest played at the Oakland-Alameda County Coliseum. A crowd of 43,885 attended the Chiefs home opener vs. defending AFC Champion Buffalo (10/2), the largest ever to witness a sports event in Kansas City at


the time. The Chiefs dropped a 29-14 decision to the Bills, but after the contest, Stram and Buffalo Head Coach Joe Collier negotiated a trade in the middle of the field. Kansas City got K Mike Mercer for a fifth-round pick, solidifying one of the few weaknesses on the squad.

Dawson led the league in passing, while Taylor became the first 1,000-yard receiver in franchise history, registering 1,297 yards. The Chiefs finished three games in front of Oakland to claim an AFL West title with an 11-2-1 record, setting the stage for the franchise's second trip to the AFL Championship Game.

THE OTIS ACQUISITION

One of the more colorful tales in franchise lore transpired days before the '65 draft. The Cowboys had WR Otis Taylor (Prairie View A&M) sequestered at the Continental

Hotel in Dallas. Chiefs scout Lloyd Wells, who was instrumental in the signing of many key players during the '60s, thought he had Taylor's services secured for the Chiefs when he learned of the Cowboys chicanery. After ascertaining the receiver's location from Taylor's mother, Wells posed as a reporter from Ebony magazine and slipped his phone number to Taylor unbeknownst to a



Cowboys "bodyguard" watching Taylor's hotel door. At 3:00 AM one of the greatest "escapes" in franchise history was consummated as the receiver climbed out a bathroom window and into an awaiting Cadillac. Taylor and Wells boarded a flight for Kansas City later that morning and Taylor, with a shiny new vehicle in his possession, was subsequently drafted by the Chiefs in the fourth round, beginning an illustrious Kansas City career.

1967 — Using a dazzling I-formation offense and a smothering defense, the Chiefs claimed a dominating 31-7 victory in the AFL title game at Buffalo (1/1) on the same

day that future Chiefs star Derrick Vincent Thomas was born in Miami, Fla. That victory propelled Kansas City to the first AFL-NFL World Championship Game, later renamed Super Bowl I. The term "Super Bowl" was coined by Hunt during a committee meeting, inspired by a "Super Ball" owned

by each of his three children. Although not officially adopted until the third such AFL-NFL World Championship Game, the name Super Bowl was seized upon by the media and quickly became a part

of the worldwide sports lexicon. At the Los Angeles Memorial Coliseum, the Chiefs met Vince Lombardi's powerful Green Bay Packers (1/15). The Chiefs played the Packers close for a half, trailing 14-10, but Green Bay took control in the final two quarters, winning the game by a score of 35-10.

The club's special teams got a boost with the addition of K Jan Stenerud (Montana State), who originally enrolled in school on a skiing scholarship, and KR Noland "Super Gnat" Smith (Tennessee State). Interest in the team skyrocketed, forcing an increase in seating capacity at Municipal Stadium from 40,000 to 47,000. In June, Jackson County voters approved a \$43 million bond issue for construction of The Truman Sports Complex. The first contest between AFL and NFL teams in Kansas City resulted in a commanding 66-24 Chiefs victory vs. Chicago at Municipal Stadium (8/23). Injuries again hit the club hard during the regular season as the Chiefs clawed their way to a 9-5 record.



LEGENDARY LINEBACKERS

The Chiefs found a pair of linebacking gems in the second round of the '67 draft in #51 Jim Lynch (Notre Dame) and #63 Willie Lanier (Morgan State). That duo joined #78 Bobby Bell to form one of the most legendary linebacker trios in pro football annals.

Diego (9/14), the club posted a 31-0 shutout at Boston (9/21), but Dawson sustained a knee injury against the Patriots. The once-optimistic picture for the Chiefs went from bad to worse

during preseason play. Kansas City began the regular

season with four consecutive road games for the only

time in team history. After a decisive 27-9 win at San

the following week when backup QB Jacky Lee went down with a broken ankle in a 24-19 loss at

Cincinnati (9/28). That injury left the team's most crucial position in the hands of second-year QB Mike Livingston, who took just five snaps as a rookie in '68. However, Livingston engineered

a five-game winning streak, while getting plenty of help from the club's defense. The team's home opener at Municipal Stadium was played in a daylong deluge referred to as a "frog-strangler" by Chiefs radio broadcaster Bill Grigsby. The Chiefs and Oilers combined for 14 fumbles in a 24-0 Kansas City victory (10/12). Dawson returned to the starting lineup in a 27-3 win vs. San Diego (11/9) and guided the club to three wins in the season's next four games. Broncos coach Lou Saban was infuriated following the Chiefs 31-17 win vs. Denver (11/27). Trailing 24-17 late in the game, Denver attempted an onside kick that was recovered by LB Bobby Bell, who promptly returned that kick for a 53-yard TD. Livingston started the following week vs. Buffalo (12/7) for an again-injured Dawson, who returned for the regular season finale at Oakland (12/13). A 10-6 loss vs. the Raiders gave the Chiefs an 11-3 record, good for second in the division behind Oakland (12-1-1). In an AFC Divisional Playoff Game at the N.Y.

Jets (12/20), Kansas City rode its dominating defense which produced a crucial goal-line stand en route to a 13-6 win over the defending Super Bowl champions to set up a rematch with the Raiders in the final

AFL Championship Game.

Striking for 32 Points in Second Quarter, Kansas City Rolls Up Record Score in Exhibition Before 33,041 Fans in the Municipal Stadium


1968 — A debate raged in Kansas City whether the club's new stadium should be built downtown or at a "remote" location. A location in Eastern Jackson County was chosen as the site and groundbreaking ceremonies took place in July with plans calling for a unique "rolling roof" design. The '68 Chiefs boasted one of the finest defenses ever assembled by the club, allowing a franchise-low 170 points (12.1 ppg). The nucleus of the defensive unit was clearly in its prime, producing six AFL All-Stars, including all three of the squad's linebackers. Offensively, Dawson led the AFL in passing for the fourth time. The Chiefs began the season with a 7-1 record and rattled off five straight victories to close the regular season at 12-2, sharing the AFL West crown with the Raiders and setting up an AFL Western Division Playoff Game. Kansas City lost a 41-6 decision at Oakland (12/22) in the club's first postseason outing since Super Bowl I as the Raiders advanced to the AFL Championship Game against the N.Y. Jets.

1969 — The Chiefs continued the momentum they built during the '68 campaign by posting a perfect 6-0 record 1970 — In the final game in AFL history, the Chiefs became the league's only three-time champions, defeating the Raiders by a 17-7 count at Oakland (1/4). Making the

THREE-TIME AFL CHAMPIONS

With a 17-7 win over the Oakland Raiders in the '69 AFL

Championship Game, Kansas City became the only team in AFL history to claim three league titles. The club also won AFL Championships in '62 and in '66. During the AFL's 10-year existence, the Chiefs compiled a league-best 87-48-5 (.639) regular season record under head coach Hank Stram.



Hunt and Stram

victory even more satisfying for the Chiefs was the fact that the Raiders players had to sheepishly walk out of the stadium with the luggage they had packed for New Orleans and Super Bowl IV. During the days preceding Kansas City's clash with the heavily-favored Vikings, unsubstantiated media reports associating Dawson with a known gambler hounded the Chiefs quarterback. The night before the game, Ed Sabol of NFL Films approached Vikings coach Bud Grant about being miked for the game. Grant declined, but Stram accepted. As both the Chiefs and the cameras rolled, Stram clamored for his team to run "65 toss power trap" and to "keep matriculating the ball down the field." The Chiefs used the game as a crusade for the American Football League and wore "AFL-10" patches which referred to the league's 10-year existence. The Chiefs used three Stenerud FGs and a Garrett TD run to take a 16-0 halftime lead. A dynamic 46-yard TD pass from Dawson to Taylor in the third quarter sealed the victory as Dawson was named the game's Most Valuable Player. Perhaps the grittiest performance of the day came from S Johnny Robinson, who registered two interceptions and a fumble recovery despite playing with three broken ribs. At approximately 5:20 p.m., the final seconds ticked off the clock at Tulane Stadium as the biggest moment in Kansas City sports history came to a peak as the Chiefs were crowned World Champions by claiming a 23-7 victory in Super Bowl IV (1/11). A victory parade ensued upon the club's triumphant return to Kansas City the following day.

Replicating the success of '69 proved a difficult task for Stram and company. RB Mike Garrett, who was the club's all-time leading rusher at the time, was traded to San Diego and replaced in the lineup by RB Ed Podolak. Despite a 44-24 win at Baltimore (9/28) in just the secondever telecast of ABC's Monday Night Football package, the Chiefs owned a 3-3-1 record at the season's midpoint. One of the season's pivotal junctures came in a 17-17 tie vs. Oakland (11/1). The Chiefs were ahead 17-14 when Dawson apparently sealed the win, running for a first down which would have allowed Kansas City to run out the clock. While on the ground, Dawson was speared by Raiders DE Ben Davidson in an infamous incident that cost the Chiefs a victory and further inflamed the already heated Chiefs-Raiders rivalry. WR Otis Taylor retaliated and a benchclearing brawl ensued. Offsetting penalties were called, nullifying Dawson's first down. The Chiefs were forced to punt and Raiders K George Blanda eventually booted a game-tying FG with 0:08 remaining. That tie ultimately cost the Chiefs a tie with Oakland for the division crown as Kansas City finished the year with a 7-5-2 record, while the Raiders went 8-4-2.

1971 — The '71 Chiefs were regarded by many as the finest squad ever assembled by the franchise, including Lamar Hunt. "I always thought that was the peak of our best team, our '71 squad," Hunt recalled. The '71 Chiefs fielded perhaps the most complete squad in franchise history, featuring a team-record 11 Pro Bowl performers. Offensively, WR Otis Taylor led the league with 1,110 receiving yards. The longstanding linebacking trio of Willie Lanier, Bobby Bell and Jim Lynch was the league's best. The offensive line was headlined by G Ed Budde and T Jim Tyrer, while the defensive front featured a pair of Pro Bowlers in DTs Buck Buchanan and Curley Culp. Both K Jan Stenerud and P Jerrel Wilson represented the squad in the Pro Bowl, as well. The '71 squad became the first in team annals to register two Monday Night Football wins. After bolting to a 5-1-1 start, the club went 5-2 during the second half of the season to finish the year at 10-3-1. A

16-14 home victory vs. Oakland (12/12) gave the franchise its initial AFC West title.

The great promise of the '71 campaign ended dramatically in the longest game in NFL history, an AFC Divisional Playoff Game played on Christmas Day. It took 82:40, but a 37-yard FG from Dolphins K Garo Yepremian finally ended the game as Miami claimed a 27-24 double OT win in the final football contest played at Municipal Stadium. Podolak accounted for an incredible 350 combined net yards, a figure that remains an NFL postseason record. The baton of power in the AFC was officially passed to the Dolphins, who went on to appear in three consecutive Super Bowls. It would be the Chiefs last playoff appearance for 15 years, effectively signaling the conclusion of the franchise's original glory days.

FOND FAREWELLS

1972 — The last original member of the '60 Dallas Texans departed on July 12th when S Johnny Robinson announced his retirement at training camp. Meanwhile, QB Len Dawson ended speculation about his retirement by signing a two-year contract. Hunt became the first AFL figure to be inducted into the Pro Football Hall of Fame on July 29th.

ARROWHEAD OPENS

After two different construction strikes and a myriad of other delays, Arrowhead Stadium was officially dedicated on August 12, 1972 when the Chiefs registered a 24-14 victory vs. the St. Louis Cardinals. RB Ed Podolak scored the first TD in the facility. "It was supposed to be finished on July 1st and it wasn't even close," recalled Jack Steadman. In

fact, seats weren't even installed yet in some areas of the stadium, including Hunt's private suite, where guests sat on folding chairs that inaugural year. Regular season ticket prices for the team's first season in Arrowhead were \$8 for box seats and \$7 for reserved seating. Mayor H. Roe Bartle is shown at right trying out the first seat installed in Arrowhead.



The Chiefs lost a 20-10 decision vs. Miami (9/17) on Opening Day at Arrowhead in front of a crowd of 79,829. Municipal Stadium hosted its final pro sporting event as the Royals defeated the Rangers by a 4-0 count (10/4). A standing-room-only crowd of 82,094 fans was in attendance for a 27-14 victory vs. Oakland (11/5), the largest "in-house" attendance total for an NFL contest in Arrowhead's history. After a 5-3 start, a three-game losing streak effectively eliminated the club from playoff contention. An 8-6 record was good enough for only a second-place finish in the AFC West behind Oakland. LB Willie Lanier became the first Chiefs player to receive the prestigious NFL Man of the Year Award.

1973 — The defense kept the club in virtually every game thanks to a nucleus that still included the bulk of the squad's Super Bowl IV starters. QB Mike Livingston started in a 23-13 Opening Day loss vs. Los Angeles (9/16), but Dawson returned to rally the club for three

consecutive wins to get the club off to a 3-1 start for a third straight year. Inconsistency and injuries took their toll down the stretch, though. Dawson made his final start of the year in a 23-14 loss at Buffalo (10/29) and was replaced for the remainder of the year by Livingston, beginning a string of three straight seasons in which both players split time at the position. Livingston led the club to three straight wins, putting the team in first place in mid-November with a 6-3-1 record. A 1-2-1 ledger over the season's final month ended the club's postseason aspirations as the team finished the year in a second-place tie with Denver at 7-5-2. Dawson became the second Chiefs player in as many years to win the NFL Man of the Year Award.



1974 — The AFC-NFC Pro Bowl was held at Arrowhead on January 20th with the AFC claiming a 15-13 win thanks to five FGs from Miami K Garo Yepremian. While the club's sparkling new facility was drawing rave reviews, the Chiefs

roster was beginning to show its age. The result was the team's first losing season in 11 years as the club was unable to string together consecutive victories during the year, a first in Chiefs franchise history. Many of the club's key players were entering the twilight of their careers: Dawson was 39, T Jim Tyrer was 35, LB Bobby Bell, DT Buck Buchanan and G Ed Budde were 34, T Dave Hill was 33 and WR Otis Taylor was 32. One of the year's few bright spots in the 5-9 season was CB Emmitt Thomas, who led the league with a franchise-record 12 INTs. The final game of the '74 campaign marked the final time all six of Kansas City's Pro Football Hall of Fame players from the club's Super Bowl era took the field together with Stram. Including Lamar Hunt and five future Vikings Hall of Famers, an amazing total of 13 Hall of Fame inductees were involved in that '74 game. That 35-15 loss vs. Minnesota (12/14) provided an anti-climatic conclusion to Stram's illustrious coaching career in Kansas City and was also the final game in a Chiefs uniform for eight-time All-Pro LB Bobby Bell. Three days later, the only head coach in franchise history was relieved of his duties on December 27th after compiling a 124-76-10 regular season record with the club.

1975 — San Francisco 49ers defensive coordinator Paul Wiggin was named the second head coach in franchise history on January 23rd. A former Pro Bowl defensive end for the Cleveland Browns, Wiggin inherited the unenviable task of rebuilding a squad whose pool of talent had been largely depleted due to age and a number of ill-fated trades that had left the club devoid of first-round draft choices in '73 and '75. After an 0-3 start to the season, Wiggin directed the Chiefs to three straight wins, beginning with a convincing 42-10 victory vs. Oakland (10/12). The highlight of the season was a 34-31 upset win at Dallas (11/10) on Monday Night Football. But the club could not maintain that success. Owning a 5-5 record heading into the homestretch of the season, injuries to a number of key players crippled the team. The team dropped its final four contests of the year to finish at 5-9 for the second consecutive season. The regular season finale at Oakland (12/21) marked the final games in the Hall of Fame careers of Dawson and Buchanan.

1976 — Buck Buchanan officially hung up his spikes in February, while Dawson announced his retirement on May 1st. Off the field, Jack Steadman was promoted to President and Jim Schaaf was named General Manager

in August. On the field, Kansas City's fortunes didn't improve in the second year of the Wiggin regime. The club dropped three straight home games before suffering a 50-17 setback at Buffalo (10/3), opening the season at 0-4 for the first time in team history. The team registered a 3-1 record during a successful midseason stretch but could not maintain that momentum. After lingering in Dawson's shadow for eight seasons, QB Mike Livingston was firmly entrenched as the team's starter, becoming the first signalcaller to start every regular season game since Dawson in '68. Even though he played well and rallied the squad for wins in two of the season's final three games, the Chiefs still ended the year with their third consecutive 5-9 record. RB Ed Podolak surpassed RB Abner Haynes as the alltime leading ground gainer in team history in the final game of the year vs. Cleveland (12/12). RB MacArthur Lane was another offensive threat, becoming the first player in franchise history to lead the league in receptions (66). One of the club's final ties to its glory days was severed when the dismantling of Municipal Stadium began on April 13th. A portion of the site was later developed into a community garden.

1977 — On the field, the Chiefs suffered their worst season to date, winning just twice and undergoing a midseason coaching change. An 0-5 start doomed the squad with a 44-7 loss at Cleveland (10/30) effectively sealing Wiggin's fate. Despite the club's record Wiggin was still a popular figure in Kansas City, but was nonetheless relieved of his duties on Halloween, marking the first in-season coaching switch in team history. Wiggin concluded his tenure with an 11-24 record. Defensive backs coach Tom Bettis was named interim coach and claimed a 20-10 victory vs. Green Bay (11/6) in the club's initial contest under his direction, but it was the only victory of his brief head coaching tenure. The team endured a six-game losing streak to conclude the season at 2-12. Bettis and the remainder of the coaching staff assembled by Wiggin were released on December 19th, one day after a 21-20 loss at Oakland (12/18) in the regular season finale. Mary Levy, the former head coach of the CFL's Montreal Alouettes, was named the fourth head coach in franchise history on December 20th. The heart and soul of the Chiefs once-vaunted defense departed when roommates Lanier and Lynch, who both joined the club together as second-round draft picks in '67, retired following the '77 campaign. Baltimore later acquired Lanier's rights in a trade, but failed to lure him out of retirement.

THE LEVY ERA

1978 — Levy's systematic restocking of a relatively barren defensive roster began with a '78 draft class that included a pair of future Chiefs Hall of Fame enshrinees in DE Art Still (Kentucky) and LB Gary Spani (Kansas State). Another tie to the club's Super Bowl IV team was cut when RB Ed Podolak, who was the club's all-time leading rusher at the time, retired on June 15th. Perhaps Levy's most unconventional tactic in rebuilding the Chiefs was installing the Wing-T offense. "It was a situation where we took over a team that had the worst defensive record in the history of the National Football League," Levy later explained. "We wanted to keep that defense off the field, so we ran the ball 60 times a game." The '78 Chiefs ran and ran often, posting franchise records with 663 rushing attempts and 2,986 ground yards. Levy's squad ran the ball a staggering 69 times in a 24-23 Opening Day win at Cincinnati (9/3), the most rushing attempts in an NFL contest since '48.

Five different players had 100-yard rushing games during the year, including RB Tony Reed who finished the season with 1,053 yards to become the team's first 1,000-yard back since '67. Despite the squad's Opening Day success, the club lost 10 of its next 11 games, including a pair of OT decisions. However, the team showed signs of improvement with the defense recording a 23-0 shutout vs. San Diego (11/26) as the club concluded its first

16-game schedule with a 4-12


mark.

1979 - Kansas City owned a pair of picks in the first round of the draft, selecting DE Mike Bell (Colorado State) and QB Steve Fuller (Clemson). By the season's third game, Fuller had supplanted QB Mike Livingston as the club's starter. With Fuller at the helm, the Chiefs owned a 4-2 record after six games, but a five-game midseason losing stretch sullied that effort. Despite finishing fifth in the AFC West for a second straight season, Kansas City's 7-9 record was a notable accomplishment considering the fact that the division's other four

clubs all posted winning records for a second consecutive season. The Chiefs lost a 3-0 decision at Tampa Bay (12/16) in one of the most water-logged contests in franchise annals. As both clubs struggled to move the ball under monsoon-like conditions, a late fourth-quarter FG by the Buccaneers averted the NFL's first scoreless tie since '43'

1980 — An infusion of new talent continued at Arrowhead. G Brad Budde (USC), the son of Chiefs Hall of Fame G Ed Budde, was selected as the club's first-round draft choice, making the Buddes the first father-son combination to become first-round draftees of the same team in NFL history. In a then-controversial move on August 26th, the Chiefs released K Jan Stenerud, who at the time was the club's all-time leading scorer. He was replaced by journeyman K Nick Lowery, who had been cut 11 times by eight different teams himself. He finished his career with the club in '93 as the franchise's all-time leading scorer with 1,466 points. After enduring an 0-4 start, the club rebounded to post a four-game victory streak. After Fuller was sidelined with a knee injury late in the season, former Miami 12th-round draft choice QB Bill Kenney entered the lineup. He was so anonymous that when he appeared in that contest, the name on the back of his jersey was inadvertently misspelled "Kenny." Kenney went on to lead the club to a 31-14 victory vs. Denver (12/7) in his initial NFL start. The defense continued to evolve as DE Art Still and S Gary Barbaro became the first Chiefs defensive players to be elected to the Pro Bowl in five seasons. The Chiefs finished the year at 8-8, the club's highest victory tally since '72.

1981 — Kenney supplanted Fuller as the club's starting quarterback and directed the Chiefs to a 6-2 start, including a 37-33 win over the defending Super Bowl champion Steelers at Pittsburgh (9/6) on Opening Day. Second-round draft choice RB Joe Delaney (NW



"GIVE A CHEER FOR KANSAS CITY"
by Marv Levy

Give a cheer for Kansas City, Loud and clear for the Red and Gold, As the Chiefs march on to victory Like our mighty teams of old.

(Refrain)

Rah, Rah, Rah, for Kansas City Rah, Rah, Rah for Red and Gold As the Chiefs march on to victory Like our mighty teams of old

Beat the drum, here they come Warriors, brave and strong. In the stands, loyal fans Cheer our team along Louisiana) electrified the club's offense by rushing for 1,121 yards, a team single-season record at the time. He was named the AFC's Rookie of the Year and became the first running back to represent the franchise in the Pro Bowl. Delaney registered a 193-yard performance in a 23-10 win vs. Houston (11/15), the best single-game total ever amassed by a Kansas City rookie. "I've played against the best – O.J. Simpson,

Gale Sayers, Walter Payton and (Delaney) ranks right up there with them," remarked Oilers Hall of Fame DE Elvin Bethea. "He is great with a capital 'G." Owning an 8-4 record with four games remaining, the Chiefs were poised to make the playoffs for the first time in 10 years before hitting a three-game losing skid. Kenney missed the club's final three contests due to injury. Fuller guided the club to a 10-6 win at Minnesota (12/20) in the final contest played at Metropolitan Stadium as Vikings fans began dismembering the stadium in the second half, taking seats, pieces of the scoreboard and even chunks of sod as souvenirs.

The victory assured the Chiefs of a 9-7 record, the club's first winning mark since '73 as Levy increased the club's victory total for a third consecutive year. Inspired by Washington's "Hail to the Redskins," Levy penned a fight song for the Chiefs, but much like the Wing-T offense, the concept never really caught on.

1982 - RB Joe Delaney underwent surgery in May to repair a detached retina in his eye, a radical procedure at the time. Optimism abounded at Arrowhead thanks to the club's promising 9-7 record from '81, but swelling labor unrest spelled doom for both the Chiefs and Levy in '82. The Chiefs split their first two games of the year before a 57-day strike by the NFL Players Association began at midnight on September 20th. The strike concluded on November 17th after six games were cancelled and one was rescheduled, but the Chiefs would never recover, dropping four straight games after their return to the field. C Jack Rudnay, who had been one of the franchise's most durable and decorated offensive performers over the past decade, announced on December 20th that the '82 campaign would be his last. Despite wins in two of the season's final three games, the Levy era concluded as the club finished the strike-shortened campaign at 3-6.

TRAGEDY, TRIUMPHS AND TRANSITIONS

1983 — Marv Levy was released as the club's head coach on January 4th. Dallas Cowboys QBs coach John Mackovic was named the fifth head coach in Kansas City history on February 2nd. The 39-year-old Mackovic became the youngest individual ever to hold that post for the club. The Chiefs held the seventh overall pick in the quarterback-laden '83 NFL Draft and selected QB Todd Blackledge (Penn State). The five other signal-callers selected in the first round that year included John Elway (1st – Baltimore), Jim Kelly (Buffalo – 14th), Tony Eason (New England – 15th), Ken O'Brien (N.Y. Jets – 24th) and Dan Marino (Miami – 27th). LB Bobby Bell became

the first Chiefs player to be inducted into the Pro Football Hall of Fame on July 30th, providing some solace to the franchise which was still mourning the death of RB Joe

With Kenney and Blackledge both on the roster, QB Steve Fuller was traded to the L.A. Rams on August 19th. Kenney earned a Pro Bowl berth after racking up a franchise-record 4,348 passing yards, while WR

Carlos Carson hauled in 80 passes for 1,351 yards. Despite team's high-flying aerial game. Mackovic had trouble finding a suitable replacement for Delaney on the ground. The highest scoring contest in franchise history took place as the Chiefs and Seahawks combined for 99 points in a wild, 51-48 OT loss at Seattle

(11/27). A meager crowd of 11,377 attended the club's season-ending 48-17 win vs. Denver (12/18), the smallest attendance ever for a Chiefs game at

Arrowhead as the club finished at 6-10.

1985 — The Chiefs got off to a flying start with a 47-27 win at New Orleans (9/8), while Cherry tied an NFL record by registering four interceptions in a 28-7 win vs. Seattle (9/29) as the club boasted a 3-1 record four games into the season. The club was then confronted with a sevengame losing streak that was not snapped until Blackledge was installed as the starter vs. Indianapolis (11/24). The team rebounded to win three of its final five contests of the season with Blackledge under center, further

JOE DELANEY (1958-1983)

Tragedy struck the club on June 29, 1983 when Delaney drowned trying to save the lives of three youngsters in Monroe, Louisiana. An overflow crowd that included the Hunt family, prominent members of the Chiefs administration and head coach John Mackovic

attended a memorial service held in Delaney's high school gymnasium in Haughton, Louisiana on July 4th. Delaney was posthumously awarded the Presidential Citizen's Medal by Ronald Reagan on July 13th.

inflaming a quarterback controversy that continued into the '86 campaign. One of the few remaining bright spots in a disappointing 6-10 season came in the regular season finale vs. San Diego (12/22) when WR Stephone Paige set an NFL record with 309 receiving yards in a 38-34 win, breaking the previous mark of 303 yards set by Jim Benton (Cleveland) in '45. Paige's mark was

1986 - LB Willie Lanier was

subsequently surpassed by a

336-yard effort by WR Willie

Anderson (L.A. Rams) in '89.

enshrined in the Pro Football Hall of Fame on August 2nd. On the field, the pieces started coming together for Mackovic. His offense displayed plenty of scoring punch, while the club's defense and special teams became increasingly effective. With the team sitting at 3-3, Kenney replaced Blackledge for the second half vs. San Diego (10/19), guiding the club to a 42-41 victory. That win was the first of four consecutive triumphs with Kenney at the helm, the club's longest winning streak since '80. Poised with a 7-3 record after 10 games, three straight losses in November put the Chiefs playoff chances in jeopardy. Two December wins gave Kansas City a 9-6 mark, putting the Chiefs tantalizingly close to their first postseason berth in 15 years.

The defining moment of the '86 campaign came in the regular season finale at Pittsburgh (12/21). Despite being outgained in total yardage by a 515-to-171-yard margin, the Chiefs were able to notch a 24-19 victory as all of the team's points came via special teams on a blocked punt return, a FG, a kickoff return and a blocked FG return. With a 10-6 record the Chiefs earned an AFC Wild Card berth, winning a tiebreaker with Seattle. Kenney was injured in the fourth guarter of the Steelers contest. meaning Blackledge would draw the starting assignment for the club's first playoff contest since '71, a 35-15 loss at the N.Y. Jets (12/28). Little did anyone know at the time that it would be the final contest of the Mackovic era.

1987 — One of the most tumultuous weeks in franchise history took place following the club's playoff loss vs. the Jets. Assistant head coach and special teams coach Frank Gansz, who had been an integral figure in the

> club's remarkable '86 campaign, resigned his position on January 7th in order to pursue opportunities as an NFL offensive coordinator. It was announced in an impromptu press conference that Mackovic was relieved of his duties on January 8th. A popular figure among Chiefs players, Gansz was reinstated on January 10th and was named the sixth head coach in franchise history.

1984 — Wayne Rudy, the only head trainer the team had ever known, retired and passed the reins to his assistant Dave Kendall in February. Pro Bowl S Gary Barbaro became the most notable Chiefs player to defect to the rival USFL, signing with the New Jersey Generals on February 2nd after sitting out the entire '83 campaign in a contract dispute. All-America NT Bill Maas (Pitt) and T John Alt (Iowa) were both tabbed in the first round of the draft. Maas was named NFL Defensive Rookie of the Year, while Alt eventually became the cornerstone of the club's offensive line later in the decade. Kansas City's defense registered a team-record 11.0 sacks in a 10-6 win vs. Cleveland (9/30), coming 1.0 sack shy of the NFL single-game record. Kenney

suffered a broken thumb during the preseason and was

sidelined until the season's seventh week. Blackledge

opened the first six contests of the season and had the club at 3-3. Kenney returned to the starting lineup at the N.Y. Jets (10/21), but the club dropped four of its first five contests after his return. However, the team rattled off three consecutive wins to conclude the year at 8-8.



THE INTERCEPTORS

S Gary Barbaro's departure and the trade of Pro Bowl CB Gary Green in '84 began a youth movement that produced the most vaunted secondary in team history. CB Kevin Ross (#31), S Deron Cherry (#20), CB Albert Lewis (#29) and S Lloyd Burruss (#34) accounted for a combined 13 Pro Bowl appearances with the Chiefs.

QB Len Dawson became the third Chiefs player inducted into the Pro Football Hall of Fame on August 8th, while injuries forced the retirement of the club's all-time leading tackler LB Gary Spani. A duo of rookies made a splash in a 20-13 win on Opening Day vs. San Diego (9/13) as RB Paul Palmer returned a kickoff for a TD and RB Christian Okoye dashed for 105 yards. A 24-day NFLPA strike began on September 22nd. The club's contest vs. Minnesota (9/27) was cancelled before replacement games were conducted the next three weeks. Much like Marv Levy five years earlier, Gansz's grip on the club's coaching reins was crippled by the labor unrest.

The Kansas City replacement squad was constructed primarily of players cut in training camp. One of the few bright spots was RB Jitter Fields, who remained on the active roster following the strike. The Chiefs strike squad received an ominous welcome in Los Angeles when in the early morning hours prior to a contest vs. the Raiders (10/4), an earthquake rattled Southern California. The visibly shaken Chiefs lost a 35-17 decision later that day. The low point of the year came the following week at Miami (10/11) in the first regular season game played at what then was known as Joe Robbie Stadium. Chiefs QB Matt Stevens was injured early in the contest, forcing into duty QB Alex Espinoza, a player who had never taken an NFL snap. The result was a 42-0 Dolphins victory, setting the stage for an 0-3 performance by Kansas City's replacement unit, giving the Chiefs a 1-4 record before the club's regular roster returned at San Diego (10/25). Five straight losses followed, giving the Chiefs a team-record nine-game losing skid. For the only time in team history, five different players started games at quarterback for the club. Behind Kenney, Kansas City won two of its last three games to conclude the strike-shortened 4-11 campaign.

1988 — The spring was marked by several notable trades as the club jockeyed to improve on its 4-11 finish in '87. Blackledge was traded to Pittsburgh on March 29th and 12-year veteran QB Steve DeBerg was acquired from Tampa Bay on March 31st. The Chiefs moved up one spot in the first round of the draft to select DE Neil Smith (Nebraska) with the third overall pick. Kenney opened the team's initial two games, but was replaced by DeBerg at halftime at Seattle (9/11). In his initial start as a member of the Chiefs, DeBerg guided the team to a 20-13 win vs. Denver (9/18). However, six losses and a tie ensued as Kenney and DeBerg jostled for the QB job. As the season drew to a close, it became apparent the winds of change were blowing across the organization. President Jack Steadman resigned on December 8th, while General Manager Jim Schaaf was relieved of his duties the same day. Steadman was later named Chairman of the Board. On the field, the Chiefs finished the year at 4-11-1 as questions swirled regarding Gansz's future and who would fill the club's leadership void. Those winds of change became a full-fledged gale one day after the season's conclusion when former Philadelphia Eagles and USFL executive Carl Peterson was named the club's President/General Manager and Chief Operating Officer on December 19th.

A RETURN TO PROMINENCE: CARL PETERSON AND MARTYBALL

1989 — After compiling an 8-22-1 record in two seasons, Gansz was relieved of his duties as head coach on January 5th. Peterson's selection as Gansz's successor was former Cleveland Head Coach Marty Schottenheimer, who was named the seventh head coach in Chiefs history on January 24th. The first draft choice of the Peterson era set the tone

for the next decade as the club selected Hall of Fame LB Derrick Thomas (Alabama) with the fourth overall selection. Thomas paired with Smith to form one of the most feared pass-rushing duos in NFL history, compiling a combined 212.5 sacks during their illustrious Chiefs careers. The Peterson-Schottenheimer era got off to an inauspicious start in a 34-20 loss at Denver (9/10) as DeBerg's first pass attempt was intercepted and returned for a TD. The club won just four times in its next 10 games as former Eagles QB Ron Jaworski and QB Steve Pelluer, who was acquired in a trade from Dallas, each opened three games apiece during that span. DeBerg regained the starting job for the final five weeks of the season, generating four wins that put the Chiefs just out of postseason qualification at 8-7-1. A 34-0 shutout win vs. Houston (11/26) highlighted the club's stretch run. RB Christian Okoye became the first Chiefs player to lead the NFL in rushing with 1,480 yards, while Thomas won consensus NFL Rookie of the Year honors.

1990 — The foundation for the club's formidable offensive line of the '90s gathered two key ingredients when C Tim Grunhard (Notre Dame) and G Dave Szott (Penn State) were acquired in the draft. Construction began on the club's indoor practice facility at the Truman Sports Complex, giving the Chiefs an 80-yard indoor field and weight room facilities upon its completion. DT Buck Buchanan was inducted into the Pro Football Hall of Fame on August 4th. The Chiefs made their initial overseas appearance, losing a 19-3 American Bowl decision vs. the L.A. Rams at Olympic Stadium in Berlin, Germany (8/11). Schottenheimer's club got out of the starting gate quickly, winning three of its first four games. The club then struggled, splitting its next six contests.

Free agent RB Barry Word produced a 200-yard rushing outburst in a 43-24 victory vs. Detroit (10/14), becoming the first player in team history to top the 200yard plateau. Kansas City led the NFL with a franchiserecord 60.0 sacks, including a team-record 20.0 by LB Derrick Thomas. Thomas established an NFL singlegame record with 7.0 sacks in an inspiring Veterans Day performance vs. Seattle (11/11), a game the Seahawks miraculously won, 17-16, on a last-second, 25-yard TD pass to WR Paul Skansi by future Chiefs QB Dave Krieg. That loss brought on the furious stretch run which saw the club record victories in six of its last seven outings. Behind DeBerg's offensive leadership (23 TD passes with just four INTs) Kansas City finished the year with a franchisebest +26 turnover differential. The Chiefs clinched their first postseason berth since '86 with a 24-21 win at San Diego (12/23) and finished the year at 11-5, marking the franchise's best finish since '69.

1991 — The Chiefs suffered a heart-breaking, 17-16 loss at Miami (1/5) in an AFC Wild Card Game as K Nick Lowery's potential game-winning 52-yard FG fell short with 0:56 remaining. On July 27th, K Jan Stenerud became the first pure placekicker to be inducted into the Pro Football Hall of Fame. The Chiefs became members of Wisconsin's "Cheese League," moving their training camp to the University of Wisconsin - River Falls after spending the previous 28 summers at William Jewell College in Liberty, Mo. The club's 14-3 win vs. Atlanta (9/1) on Opening Day initiated the 141-game sellout streak at Arrowhead that carried into the 2008 campaign. The Chiefs were featured on Monday Night Football three times, including a 33-6 victory over the defending AFC Champion Buffalo Bills before a raucous crowd of 76,120 fans at Arrowhead (10/7), marking the club's first home MNF contest in eight years. The club finished the regular season at 10-6,

marking the first time since '68-69 that the franchise had qualified for the playoffs in consecutive seasons. A 27-21 victory at the L.A. Raiders (12/22) in the regular season finale gave the Chiefs the right to host the Silver and Black just six days later in the inaugural postseason game in Arrowhead's history. Thanks to six takeaways, the Chiefs registered their first postseason victory since Super Bowl IV with a 10-6 win in an AFC Wild Card Game vs. the L.A. Raiders (12/28).

1992 — The Chiefs lost a 37-14 decision at Buffalo (1/5) in an AFC Divisional Playoff matchup as the Bills dynamic offense proved to be too much for the Chiefs. A longtime nemesis with Seattle, "Plan B" free agent QB Dave Krieg was signed as the club's starter on March 19th. A melancholy offseason awaited the Chiefs, who mourned the passing of Player Personnel Director Whitey Dovell on May 11th and Hall of Fame DT Buck Buchanan on July 16th. Both Dovell and Buchanan lost courageous battles with cancer. Six-time Pro Bowl S Deron Cherry who originally joined the club as a free agent punter, announced his retirement in July after registering 50 interceptions in 11 seasons with the franchise. The Chiefs retired the jerseys of Buchanan (86), LB Willie Lanier (63) and K Jan Stenerud (3) in a ceremony prior to a preseason contest vs. Buffalo (8/24).

First-round draft pick CB Dale Carter (Tennessee) won the Bert Bell Trophy as the NFL's Rookie of the Year. The very first time Carter touched the ball in an NFL contest, he registered a 46-yard punt return TD in a 24-10 win at San Diego (9/6). RB Christian Okoye surpassed RB Ed Podolak as the all-time leading rusher in team history vs. Seattle (9/13). Injuries eventually made the '92 campaign Okoye's last with the Chiefs after he compiled 4,897 rushing yards with the franchise. The club got off to a 3-1 start, but was faced with a 4-4 record at the season's midpoint. Despite four consecutive victories, the club's postseason hopes still came down to the season's final contest. Owning a 9-6 record and needing one more victory to secure a playoff berth, the Chiefs defense tallied three TDs, while Krieg tossed a pair of scoring passes as Kansas City claimed a 42-20 win vs. Denver (12/27) to finish the season with a 10-6 record.

1993 — The Chiefs made a quick exit from the playoffs as Krieg was sacked 7.0 times in a 17-0 AFC Wild Card loss at San Diego (1/2). The Chiefs spent the off-season installing the "West Coast" offense under the direction of new offensive coordinator Paul Hackett, who at one time served as QBs coach to Joe Montana in San Francisco. On April 20th, the Chiefs traded for Montana, who directed the 49ers to four Super Bowl victories. G Will Shields (Nebraska) was selected with the club's third-round draft choice, rounding out the "law firm" of Grunhard, Szott and Shields which anchored the interior of Chiefs offensive line for most of the decade. On June 9th the club signed another future Canton enshrinee, inking unrestricted free agent RB Marcus Allen, who had spent 11 seasons tormenting the Chiefs as a member of the Raiders. Montana and Allen made their debuts in a 27-3 win at Tampa Bay (9/5), marking Montana's first Opening Day appearance since '90. Shields initiated a franchise-record streak of 223 consecutive starts the following week at Houston (9/12). Thanks to a pair of Monday Night Football wins at Arrowhead, the club owned a 6-2 midseason mark. Before taking the field in a Sunday night contest at Minnesota (12/26), the team learned it had clinched its first AFC West title since '71 thanks to a Raiders loss earlier in the day. The team finished the season with an 11-5 regular season record, marking the club's fourth consecutive year with a double-digit victory tally. LB Derrick Thomas was named the NFL's Man of the Year following the season. Thomas, who founded "The Third and Long Foundation," received the honor in large part due to his efforts in promoting children's literacy.

1994 — Kansas City got its first true taste of "Montana Magic" as the Hall of Fame passer engineered a brilliant comeback in a 27-24 OT win in an AFC Wild Card thriller vs. Pittsburgh (1/8). Next up was a red-hot Oilers squad that had won 11 straight games to conclude the regular season. Heavily-favored Houston opened up a 13-7 lead in the fourth quarter, but once again, Montana had a comeback in mind, guiding the club to a 28-20 victory at Houston (1/16). The Chiefs playoff journey ended in their initial AFC Championship Game appearance at Buffalo (1/23). Montana was knocked out of the contest early in the second half as Buffalo claimed its fourth straight AFC title by a score of 30-13.

While the previous off-season saw the Chiefs stockpile several key free agents, a number of familiar faces departed following the '93 season, most notably CBs Albert Lewis (Raiders) and Kevin Ross (Falcons), as well as K Nick Lowery (Jets). QB Steve Bono was acquired in a trade with San Francisco on May 2nd to serve as Montana's backup. The most dramatic change in Arrowhead's appearance occurred as a grass playing field was also installed, replacing the previous AstroTurf surface. The club made its second American Bowl appearance, meeting Minnesota in Tokyo, Japan (8/7).

The Chiefs home opener was one of the mostballyhooed regular season contests in team history as Montana made his only career appearance vs. San Francisco (9/11). The Chiefs prevailed over the 49ers and Montana's replacement, QB Steve Young, by a 24-17 count before a crowd of 79,907, the secondlargest "in-house" attendance in Arrowhead history. After starting the season 3-0, the Chiefs dropped back-to-back games before snapping an 11-game losing streak at Denver's Mile High Stadium (10/17) in a memorable Monday night contest. Montana orchestrated a masterful comeback, connecting with WR Willie Davis for a five-yard TD with 0:08 remaining to give the Chiefs a 31-28 triumph. A late-season, three-game losing skid put the club's playoff hopes in jeopardy. The Chiefs found themselves at 8-7 faced with a do-or-die regular season finale vs. the L.A. Raiders (12/24) in the final NFL contest played at the L.A. Coliseum for 22 seasons. Allen had his finest game in a Chiefs uniform, rushing 33 times for 132 yards en route to a 19-9 win. At 9-7, Kansas City qualified for the playoffs for a fifth straight season. However, the Chiefs made a rapid departure from the playoffs in Montana's final professional contest at Miami (12/31). Montana and Dolphins QB Dan Marino conducted a masterful first-half duel that ended deadlocked at 17-17, but Miami eventually prevailed by a 27-17 count.

1995 — Montana announced his retirement from football after 16 years in the NFL on April 18th and Bono was promoted to the starting job. Immediately, so-called media experts predicted much gloom and doom for the '95 Chiefs, leading Schottenheimer to quip during training camp that his club had been picked "sixth in a five-team division." Led by Bono, who merited a Pro Bowl berth, Kansas City posted an NFL-best 13-3 record with

unblemished 8-0 marks in the AFC West and at Arrowhead. The Chiefs led the NFL in rushing offense (138.9 ypg), scoring defense (15.1 ppg) and turnover ratio (+12). A 24-3 win at Arizona (10/1) featured a surreal 76-yard TD run on a bootleg by Bono as the Chiefs initiated a seven-game winning streak, the franchise's longest since '69. In a Monday Night Football classic vs. San Diego (10/9), WR Tamarick Vanover returned a punt for an 86-yard TD to provide the

for an 86-yard TD to provide the winning points in a 29-23 victory, the team's third straight home win in overtime. The club's defense began to flex its muscle, beginning with a 21-7 win at Denver (10/22). The contest, played in a Rocky Mountain snowstorm, featured the 100th rushing TD of Marcus Allen's career. The Chiefs won a home game for the third time on a last-second return score that concluded in Arrowhead's west end zone when CB Mark Collins scooped up a fumble for a 20-13

win vs. Houston (11/19). Kansas City clinched a division title with a 29-23 victory at Oakland (12/3) en route to a 13-3 regular season record and a team-record sixth consecutive postseason berth. The Chiefs were represented by seven players in the Pro Bowl, more than any other AFC team.

1996 — The Chiefs dropped an AFC Divisional Playoff Game vs. Indianapolis (1/7) on a blustery afternoon with the temperature at 11 degrees and a wind chill of -9. Three INTs and a trio of missed FGs contributed to the 10-7 loss at Arrowhead. The Chiefs entered the '96 campaign with essentially the same lineup as the club boasted in '95 and were featured on the cover of Sports Illustrated along with Green Bay as preseason Super Bowl favorites. Kansas City made its third American Bowl appearance, this time vs. Dallas in Monterrey, Mexico (8/5). The club started the season with a 4-0 record for the first time in team history, but the season's lofty expectations came crashing down as the squad lost three of its next four games. A threegame winning streak, including a victory over the eventual Super Bowl champion Green Bay Packers, put the club back in postseason contention at 8-3.

That rosy picture quickly crumbled in a 28-14 loss vs. San Diego (11/24) as Bono was relieved in the second half by QB Rich Gannon. Gannon assumed the starting reins for a 28-24 win in a Thanksgiving Day game at Detroit (11/28) as Allen registered his 111th career rushing TD to surpass Walter Payton as the NFL's all-time leader in that department at that time. Needing just one more win to qualify for the playoffs, the Chiefs dropped their next two games as an injury-hampered Gannon was sidelined for good in the second quarter of a 24-19 loss vs. Indianapolis (12/15). Faced with a must-win situation in a frigid regular season finale at Buffalo (12/22), the club's postseason hopes hinged on Bono. Despite a 20-9 loss to the Bills, the Chiefs still had a shot to slip into the playoffs if Atlanta could secure a win at Jacksonville. However, Atlanta K Morten Andersen's 30-yard FG attempt went wide left with 0:04 remaining, preserving a 19-17 win and the AFC's final Wild Card spot for the Jaguars, who won a tiebreaker with Kansas City. The Chiefs finished with a 9-7 record, missing



HALLELUJAH CORNER

The term "Hallelujah Corner" was coined in '95 after Kansas City won three separate contests via return scores culminating in Arrowhead's west end zone. The first of those hallowed victories was a 23-17 OT decision vs. Oakland (9/17) that culminated when CB James Hasty returned an interception for a 64-yard TD, prompting head coach Marty Schottenheimer to plant a celebratory postgame kiss on the cornerback.

the postseason for the first time since

1997 — Kansas City dramatically retooled its roster in '97, beginning with free agent QB Elvis Grbac, who signed with the club on March 17th. In addition to Grbac, the Chiefs lineup featured 11 new starters, including WR Andre Rison, who won team MVP honors after becoming the club's first Pro Bowl receiver in a

decade. On defense, the club's top four picks from the '96 Draft, S Jerome Woods, S Reggie Tongue, DE John Browning and LB Donnie Edwards, all emerged as starters. T John Alt announced his retirement at training camp in River Falls, Wis., on July 21st. All the new faces quickly formed a cohesive unit as the Chiefs posted a 13-3 record, an 8-0 Arrowhead mark and their second AFC West title in three years. The club engineered several dramatic finishes, the first of which came

in a Monday Night Football thriller at Oakland (9/8) when Grbac connected with Rison on an improbable 32-yard TD pass with just 0:03 remaining to cap a 28-27 win. Six days later, Kansas City's defense produced a remarkable goal-line stand to preserve a 22-16 victory at Arrowhead vs. Buffalo (9/14).

After posting a 6-2 record during the season's first half, Kansas City's good fortune appeared to run out vs. Pittsburgh (11/3) when Grbac suffered a broken clavicle. However, Gannon led the team to a 5-1 mark in their next six outings.

K Pete Stoyanovich provided one of the year's most memorable moments, connecting on a line-drive 54-yard FG as time expired to give Kansas City a 24-22 win vs. Denver (11/16). San Francisco entered Arrowhead boasting an 11-game winning streak and departed after suffering a 44-9 defeat (11/30), while the Chiefs vaunted defensive unit pitched a 30-0 shutout vs. Oakland (12/7). The Chiefs led the NFL in scoring defense, allowing a mere 14.5 points per game. The 232 total points permitted by the Chiefs in '97 were the lowest tally ever allowed in a 16-game season in team history. Kansas City also broke a 63-year-old mark owned by the '34 Detroit Lions by not permitting a second-half TD in 10 consecutive games. Grbac returned for the regular season finale vs. New Orleans (12/21) as the squad finished the year with six consecutive victories, a first in team history.

1998 — The two teams with the AFC's top records squared off when Denver (12-4) visited Kansas City (13-3) for an AFC Divisional Playoff Game (1/4). Grbac started the contest for Kansas City and despite holding an edge in total yardage, the Chiefs could not convert on several key scoring opportunities, dropping a 14-10 decision to their division foe. On April 9th, RB Marcus Allen announced his retirement, concluding a brilliant 16-year NFL career. A whirlwind preseason saw the Chiefs play another American Bowl contest, this time vs. Green Bay in Tokyo, Japan (8/1), as well as a preseason game vs. Tampa Bay in Norman, Okla. (8/8).

A '98 campaign which began with much promise had its high hopes dashed as the Chiefs suffered several


major injuries beginning in a seasonopening victory vs. Oakland (9/6) that featured 6.0 sacks from LB Derrick Thomas. Grbac was lost for four games due to a shoulder injury, while All-Pro G Dave Szott's year came to an end with a biceps tear. In total, 11 different starters missed a total of 45 games due to injuries. Gannon led the team to a 4-1 start that included a water-logged, 17-6 Sunday night win vs. Seattle (10/4), a contest that was delayed for 54 minutes due to torrential rains. However, the club would never recover from an ensuing six-game losing streak, the longest of Schottenheimer's tenure. The low point of that stretch came in a penaltymarred 30-7 loss vs. Denver (11/16) on Monday Night Football. The club was hampered by crucial penalties throughout the season, setting dubious NFL records for penalties (158) and penalty yardage (1,304). Despite registering wins in three of the season's final five games, the club finished the year at 7-9, snapping a string of nine consecutive winning seasons.

GUN'S RUN & A FALLEN HERO

1999 — On January 11th, Head Coach Marty Schottenheimer announced his

retirement after 10 seasons. His 101-58-1 (.634) record gave him the best winning percentage of any coach in franchise history, a number that has since been surpassed by Andy Reid. During his tenure, the Chiefs captured three AFC West titles and qualified for the playoffs seven times. Schottenheimer also produced a remarkable 18-3 (.857) record against the Raiders. Gunther Cunningham was appointed the eighth head coach in franchise history on January 22nd. During his four seasons ('95-98) as the Chiefs defensive coordinator, Kansas City's defense allowed a league-low 16.4 points per game. Cunningham produced a 9-7 record, the best mark of any rookie head coach in franchise history and the best mark of any firstyear head coach in '99. The club became the sixth team in NFL history to record 100 regular season wins in a decade with a 16-10 triumph at Denver (12/5). Only Buffalo (103-57) finished the decade with a better record than Kansas City's 102-58 mark. Under Cunningham, Kansas City led the NFL with a +21 turnover ratio and won the NFL's turnover triple crown in the '90s with a remarkable +128 turnover ratio, a league-high 365 takeaways and an NFL-low 237 giveaways. The Chiefs also recorded 11 return TDs on the season, including a franchise-best nine on defense. The Chiefs ran the ball more times (521) than any other team in the league and ranked fourth in the NFL in rushing (130.1 ypg). After a three-game midseason losing streak put the club at 5-5 and on the brink of playoff elimination, the team rallied for a four-game winning string, setting up a make-or-break game in the regular season finale vs. Oakland.

2000 — The Chiefs needed a win vs. Oakland at Arrowhead (1/2) in the regular season finale to seal the AFC West title, while a loss would mean postseason elimination. Kansas City leapt out to a 17-0 lead, but a blocked punt turned the momentum in the game which



DERRICK VINCENT THOMAS (1967-2000)

On January 23, 2000 nine-time Pro Bowl LB Derrick Thomas was seriously injured in a one-vehicle accident just east of the Kansas City International Airport on I-435. Ten other individuals were killed in a separate, 24-vehicle accident that same day just north of KCI on I-29. Thomas was moved to Jackson

Memorial Hospital in his hometown of Miami the following day. Although confined to a wheelchair, Thomas had made substantial progress and was in good spirits when he was visited by Chiefs President Carl Peterson in Miami on February 7th. The next day, Thomas' condition took a shocking turn and at 10:10 AM (ET) on February 8th, he was pronounced dead after suffering cardiac arrest. February 11th was declared "Derrick Thomas Red Friday" in Kansas City and on February 14th nearly 23,000 mourners paid their final respects to their fallen hero at Arrowhead Stadium, where Thomas' body lay in state and a B-2 Stealth bomber from Whiteman Air Force Base flew over at 12:01 PM. On February 15th at Kemper Arena, over 6,000 individuals attended a public memorial service for Thomas. On February 19th, Derrick Vincent Thomas was buried in Miami following a memorial service at the Mt. Calvary Church. On March 4th, Peterson announced at the annual 101 Banquet that at the suggestion of Clark Hunt, the Chiefs Most Valuable Player Award would hence be known as the Derrick Thomas Award. Thomas was honored prior to the club's 2000 season opener vs. Indianapolis (9/3). A member of the Pro Football Hall of Fame's Class of 2009, Thomas also had his #58 officially retired by the Chiefs in 2009.

was eventually won by Oakland 41-38 in OT. That loss provided an ominous start to a year which turned tragic on January 23rd when nine-time Pro Bowl LB Derrick Thomas was seriously injured in an auto accident.

Despite an 0-2 start, Kansas City bounced back to win its next three contests. Despite trailing 22-14 midway through the fourth quarter, Cunningham's squad rallied for a 23-22 victory at Denver (9/24), giving the Chiefs a win in their final visit to Mile High Stadium. The Chiefs faced Seattle (10/2) in a Monday Night Football contest which was simulcast to 4,391 fans in Kauffman Stadium. The 82,893 fans assembled at Arrowhead and Kauffman Stadiums marked the largest on-site attendance figure in team history. The 24-17 win against the Seahawks marked Kansas City's third victory in a row.

The club's early-season success was also highlighted by a 54-34 win over the defending Super Bowl champion St. Louis (10/22), a contest which featured the most points ever scored at Arrowhead. Combined with a 24-19 victory at Seattle (10/29) in a game played at Husky Stadium, the Chiefs record stood at 5-3 at the season's midway point.


However, a stretch of five road games over a six-week span took its toll on the club as the Chiefs dropped five straight contests to fall out of playoff contention, finishing the year at 7-9.

THE VERMEIL YEARS

2001 — After compiling a 16-16 record in two seasons, Cunningham was relieved of his duties on January 5th. Dick Vermeil, who guided St. Louis to a win in Super Bowl XXXIV following the '99 season, was named the ninth head coach in franchise history on January 12th. On April 20th, the club acquired QB Trent Green in a trade with St. Louis and also signed unrestricted free agent RB Priest Holmes.

SEPTEMBER 11TH

On September 11, 2001 Americans watched with horror as terrorist attacks shocked the nation. Commissioner Paul Tagliabue suspended play for the weekend of September 16th. The Chiefs game at Seattle scheduled for that date was postponed until January 6th. The NFL made a patriotic return in Kansas City when the Chiefs hosted the N.Y. Giants (9/23). Tagliabue delivered a pregame address to the Arrowhead crowd, which



greeted the Giants with a rousing ovation. Via a fireman's boot collection that was matched by the Chiefs and the Hunt family, a total donation of \$451,413.88 was raised for relief efforts in New York City, an amount believed to be the largest single-day outpouring of spontaneous support by a group of fans and a pro sports team.

The initial regular season victory of the Vermeil era came in convincing fashion at Washington (9/30) when the Chiefs defeated their former head coach Marty Schottenheimer and the Redskins by a 45-13 margin. Although the club finished its initial campaign under Vermeil at 6-10, the team began to take shape down the stretch, winning three of its final four games. Holmes provided a spark to the offense, becoming just the second player in franchise history to lead the NFL in rushing, amassing 1,555 yards to break Christian Okoye's previous single-season record of 1,480.

2002 — The club initiated a season-long series to commemorate the franchise's 40th Anniversary Season in Kansas City in 2002. On April 15th, the Chiefs Honor Grove of over 40 stately Giant Redwoods was established in the southeast corner of the Truman Sports Complex to epitomize the deep and lasting roots the organization has developed in Mid-America. Hunt's inspiration for the honor grove was a quote from Vikings QB Joe Kapp, who was knocked out of Super Bowl IV. "The Chiefs defensive line was very active and looked like a Redwood Forest," Kapp said after the game. On April 25th, members of the Chiefs coaches, players, staff and cheerleaders visited numerous locations throughout the greater Kansas City community, thanking them for their support of the franchise.

In a season filled with wild comebacks and fantastic finishes, the Chiefs pulled out a remarkable 40-39 Opening Day win at Cleveland (9/8). Starting with that contest, virtually every game was a nail-biter with all but one of the club's eight losses being decided by seven points or less. But despite leading the NFL in scoring for the first time in team history with 467 points and setting a franchise record with 6,000 yards of total offense, the club finished 8-8 to miss the postseason in Vermeil's second season. The team remained in playoff contention until the season's final game thanks to its explosive offense that broke nine team records. The Chiefs also set NFL records by fumbling just seven times and losing just two of those loose balls. Holmes continued the torrid pace he began in 2001, earning NFL Offensive Player of the Year honors from the AP and surpassing his own team record with 1,615 rushing yards. The club's special teams were bolstered by WR Dante Hall, who produced three kick returns for TDs and became the first Chiefs return man to earn a Pro Bowl berth since J.T. Smith following the '80 season.

2003 - Hank Stram and RB Marcus Allen were enshrined in the Pro Football Hall of Fame on August 2nd. "Voice of the Chiefs" Mitch Holthus broadcast his 151st game as the club's play-by-play announcer at Houston (9/21), breaking Kevin Harlan's previous record (150). The Chiefs started the regular season with a 9-0 record for the first time in team history, becoming just the ninth team since the AFL-NFL merger to accomplish that feat. That hot start to the season was sparked by Hall, who tied an NFL single-season record by registering four kick return TDs over that span. Hall also became the first player in league annals to accomplish that feat in four consecutive games. The Chiefs overcame a 17-point fourth-quarter deficit for the first time in team history, pulling out an improbable 40-34 OT win at Green Bay (10/12). Kansas City's winning streak came to an end in a 24-19 loss at Cincinnati (11/16).

The Chiefs clinched their first AFC West title since '97 with a 45-17 win vs. Detroit (12/14) as QB Trent Green became the first player in team history to register a "perfect" 158.3 passer rating in a game. Kansas City concluded its 13-3 regular season with a 31-3 victory vs. Chicago (12/28), marking a perfect 8-0 record at home and the club's 13th consecutive regular season victory at Arrowhead Stadium. In that win, Holmes set a trio of TD records. He finished the season with 27 rushing scores, establishing NFL single-season records for both rushing TDs and total TDs. Holmes (61) also bypassed WR Otis Taylor (60) for the most career TDs scored by a player in Chiefs history. The Chiefs five-game improvement in the win column from the previous season tied as the best mark in franchise history. Kansas City became the first AFC team to lead the NFL in scoring in consecutive seasons since San Diego in '81-82 as the club produced a franchise-best 484 points. The team also led the NFL with a +19 turnover differential. Nine Chiefs players received Pro Bowl recognition, the fourth-highest total in team history, while the club's six offensive Pro Bowlers marked the most in club annals.

2004 — The Chiefs hosted an AFC Divisional Playoff Game vs. Indianapolis (1/11) in which neither team was forced to punt. Sensational performances by Holmes (176 rushing yards, two TDs) and Hall (208 kickoff return yards, 1 TD) weren't enough as the Colts recorded a 38-31 victory. Defensive Coordinator Greg Robinson resigned on January 13th. Vermeil agreed to a two-year contract extension on January 16th. On January 20th, Vermeil hired Gunther Cunningham, who returned to Kansas City as the club's defensive coordinator. On January 30th, G Will Shields was named the Walter Payton NFL Man of the Year.

The Chiefs got into the victory column with a 27-24 win on Monday Night Football at Baltimore (10/4) after an 0-3 start quickly dampened the club's high expectations. Kansas City's offensive line emerged as one of the NFL's finest units, producing a trio of Pro Bowl performers in Shields, T Willie Roaf and G Brian Waters. Thanks to that offensive front, the Chiefs registered an NFL-record eight rushing TDs in a 56-10 win vs. Atlanta (10/24). The following week Kansas City continued its offensive onslaught with a convincing 45-35 victory vs. Indianapolis (10/31), snapping a seven-game losing streak to the

Colts. After surpassing RB Christian Okoye as the all-time leading rusher in franchise history vs. Houston (9/26), Holmes' year came to an abrupt halt when he suffered a season-ending knee injury at Tampa Bay (11/7).

A four-game winning streak in December included a wild 49-38 Monday Night Football road triumph at Tennessee (12/13). That late-season surge was sparked by second-year RB Larry Johnson who accounted for 11 TDs and produced three straight 100yard rushing efforts in the season's final six contests. Offensively, the Chiefs established a league record with 398 first downs. Kansas City also led the NFL in total offense for the first time in franchise history, averaging 418.4 yards per game. That offense was triggered by Green, who set single-season team marks for passing yards (4,591) and 300-yard games (8). The Chiefs were also the first team in NFL history to have three different RBs boast a 150-yard rushing game in the same season - Holmes, Johnson and Derrick Blaylock. Defensively, fourth-round draft choice DE Jared Allen provided a bright spot with 9.0 sacks, the secondhighest total by a rookie in team history.

2005 — TE Tony Gonzalez earned his sixth consecutive Pro Bowl berth and finished the season with a flourish, setting a single-game franchise record with a 14-catch performance in the regular season finale at San Diego (1/2). Gonzalez led the league in receptions (102), the highest total ever amassed by a member of the Chiefs. Despite Gonzalez's record-setting performance, a 24-17 loss to the Chargers brought a disappointing 7-9 campaign to a close.

A daunting early-season 2005 schedule featured a pair of prime-time road contests in the season's first four weeks. Kansas City finished that stretch at 2-2 after claiming a 27-7 home win vs. the N.Y. Jets (9/11) and winning a 23-17 decision at Oakland (9/18). However, the club would suffer a 30-10 loss at Denver (10/26) and was handed a 37-31 loss vs. Philadelphia (10/2) as the Eagles erased an 18-point Chiefs lead.

Hurricane Wilma forced the Chiefs to play their first regular season Friday night game since '64 as a game originally slated for October 23rd was hastily rescheduled. Kansas City actually flew to Miami on the day of the game and defeated the Dolphins by a 30-20 margin. Two weeks later, trailing by three points with only five seconds left and the ball on the one-yard line, Head Coach Dick Vermeil eschewed a potential game-tying FG attempt and went for broke, putting the game in the hands of RB Larry Johnson vs. Oakland (11/6). Johnson burst into the end zone to give the Chiefs a memorable 27-23 win as Kansas City's record stood at 5-3 at the season's midway point.

The Raiders contest marked the initial start of the season for Johnson, who opened the final nine games of the year in place of RB Priest Holmes, who was lost for the year following a head/neck injury at San Diego (10/30). Johnson topped the 100-yard barrier in the season's final nine contests and finished the season with 1,750 rushing yards, a franchise record at the time.

Shields continued his assault on the record book, as well. The club's contest at Buffalo (11/13) marked the 200th consecutive start of Shields' career, making him just the fourth player since the AFL-NFL merger to accomplish such a feat. In addition to pushing his string of consecutive starts to 207 games by season's end, he was also rewarded with his 11th consecutive Pro Bowl berth, extending another franchise record.

A three-game late-season winning streak boosted the club's postseason hopes, beginning with a 45-17 win at

Houston (11/20). Johnson established a franchise record of his own with 211 rushing yards against the Texans en route to earning his initial Pro Bowl berth. Kansas City then registered convincing home victories against a pair of playoff-bound teams with wins vs. New England (11/27) and vs. Denver (12/4), putting the club at 8-4 with four games remaining. However, a pair of road losses put the club's postseason hopes in peril. A 20-7 win in a Christmas Eve quagmire vs. San Diego (12/24) meant the club would need a win in its regular season finale and some help in order to qualify for the AFC playoff field.

A FAREWELL TO THE FOUNDER

2006 — After registering a convincing 37-3 win vs. Cincinnati in the club's first-ever regular season New Year's Day contest, the winds of change blew into Kansas City. Head Coach Dick Vermeil publicly announced his retirement following the win over the Bengals, ending season-long speculation about his future. Kansas City finished the season at 10-6, becoming just the fourth team since '90 to miss the postseason with a double-digit victory total.

Vermeil conducted a final farewell press conference on January 3rd. He concluded his five-year run as Kansas City's head coach with a 44-36 (.550) record, giving him the third-highest victory tally in team history. Under his guidance, the Chiefs established 34 single-season team records and 14 single-game team records, leading the NFL in total offense by averaging 380.9 yards per game from 2001-05.

On January 9th, Herm Edwards was appointed the 10th head coach in franchise history. Edwards returned to Kansas City after serving as both a scout and an assistant coach with the Chiefs during the '90s. He rejoined the Chiefs organization after a five-year stint as head coach of the N.Y. Jets, leading that franchise to five postseason game appearances. He initially left the Chiefs to serve with former Kansas City assistant coach Tony Dungy in Tampa Bay, where that duo helped restore the Buccaneers franchise to NFL prominence.

On January 24th, the Chiefs and Royals both signed 25-year leases with Jackson County officials to keep both clubs at the Truman Sports Complex. On April 4th, Jackson County voters approved a 3/8 cent tax measure that was anticipated to raise \$425 million in improvements to the Sports Complex, including \$212.5 million for Arrowhead while the State of Missouri contributed \$37.5 million. Those renovation plans also included a new practice facility and office complex for the Chiefs, thanks to contributions from the Hunt family.

The Edwards era got off to an inauspicious start on Opening Day vs. Cincinnati (9/10). QB Trent Green suffered a severe head trauma in the third quarter when he scrambled and went into a hook slide. Bengals DE Robert Geathers delivered a blow to the Chiefs signal caller, whose head violently bounced off the turf. Green lay motionless on the field for several minutes before he was taken to a local hospital. The Chiefs would lose the contest by a 23-10 count.

For the first time since 2000, a quarterback other than Green started a contest for Kansas City as backup QB Damon Huard served as field general the following week at Denver (9/17). Kansas City would drop a tough 9-6 OT decision to the Broncos as the club fell to 0-2.

After an early bye week, Kansas City got its intial victory of the Edwards era in convincing fashion with a 41-0 win at Arrowhead vs. San Francisco (10/1). Huard guided the club to a 23-20 comeback win the following week at

Arizona (10/8), but a 45-7 drubbing at Pittsburgh (10/15) left the club's record at 2-3 entering a pivotal two-game homestand.

K Lawrence Tynes drilled a game-winning 53-yard FG to give Kansas City a 30-27 victory vs. San Diego (10/22). That triumph sparked a three-game winning streak to put the club's record at 5-3 at the season's halfway point.

Huard compiled a 5-3 record as a starter in Green's absence, throwing 10 TDs and just one INT over that eight-game span. After several weeks of practice and countless medical tests, Green finally made his return to the lineup in a 17-13 home win vs. Oakland (11/19) in what would be the final game witnessed in person by Founder Lamar Hunt, who was admitted to Presbyterian Hospital in Dallas on November 22nd.

Hunt had long lobbied the NFL for a third game on Thanksgiving and those persistent efforts were rewarded as the fifth-largest paid crowd in Arrowhead history (79,484) packed the stadium for a holiday spectacle. Kansas City won its second contest at Arrowhead in five days as the Chiefs defense turned in a masterful performance in a 19-10 primetime win vs. Denver (11/23), a contest that also marked the initial live game telecast by the NFL Network.

Owning a 7-4 record, Kansas City appeared poised to make a serious run at the postseason, but a three-game losing streak that began with an unlikely 31-28 OT loss at Cleveland (12/3) put those hopes in serious jeopardy. The month of December proved particularly gloomy for the Chiefs as the health of the franchise's patriarch steadily declined.

After originally being diagnosed with prostrate cancer in '98, Hunt quietly and bravely underwent many treatments and surgeries in the ensuing years without complaint. On December 13th, he peacefully passed



REMEMBERING OUR FOUNDER

On December 19, 2006 over 2,500 individuals gathered at the Community of Christ Auditorium in Independence, Missouri to pay their final respects to Chiefs Founder Lamar Hunt. Pastor Paul Brooks presided over a two-hour service that was attended by the entire Chiefs team and administrative staff, as well as countless dignitaries and fans. Three of the Hunt children - Clark (above), Daniel and Sharron Munson shared remembrances of their father, while Lamar Hunt, Jr. paid a special musical tribute to the patriarch of the Chiefs family. Other eulogists included Carl Peterson, Rev. Emanuel Cleaver, Len Dawson, Bobby Bell, Willie Lanier, Trent Green and head coach Herm Edwards. Four former Chiefs head coaches were also in attendance - Dick Vermeil, Gunther Cunningham, Marty Schottenheimer and Paul Wiggin. A moving video tribute celebrating Hunt's vibrant life was also shown during the ceremony.

away in Dallas, surrounded by his family. Memorial services celebrating the life of Hunt were conducted on the SMU campus in Dallas on December 16th and at the Community of Christ Auditorium in Independence, Mo., on December 19th.

A mourning team would return to the field the following Sunday and capture a 20-9 win at Oakland (12/23) to keep the Chiefs playoff hopes afloat entering the regular season finale vs. Jacksonville (12/31). The Chiefs prevailed by a 35-30 count against the Jaguars as RB Larry Johnson established an NFL record with 416 rushing attempts on the season and broke his own franchise single-season record with 1,789 rushing yards. After Cincinnati and Tennessee lost earlier in the day, the Chiefs officially got their ticket to the postseason punched when San Francisco won an unlikely 26-23 OT decision at Denver (12/31).

2007 — The Chiefs made their first postseason appearance on the road since '94 in an AFC Wild Card Game at Indianapolis (1/6). Despite enjoying the support of a throng of Kansas City fans who made the trek to the RCA Dome and a valiant first-half performance from the Chiefs defense, Kansas City lost a 23-8 decision.

An artist's rendering for the club's new office complex and practice facility was unveiled in March, while design work and plans for Arrowhead's rehabilitation continued. On June 2nd, the club announced that it was partnering with HBO Sports and NFL Films to produce Hard Knocks: Training Camp with the Kansas City Chiefs - a five-hour documentary series. On June 6th, QB Trent Green was traded to Miami. Green concluded his successful six-year run with the franchise owning a team-record 87.3 passer rating.

The summer months were highlighted by a pair of groundbreaking ceremonies at the Truman Sports Complex. A private, staff-only groundbreaking session for the Chiefs new office and practice headquarters was conducted by Clark Hunt on July 25th. In addition, the Hunt family, Chiefs officials, Senator Kit Bond, Jackson County Executive Mike Sanders and other county legislators participated in a groundbreaking ceremony for the "New Arrowhead" on August 22nd.

On the field, Kansas City overcame an 0-2 start to register a 4-3 record at the bye week, securing sole possession of first place in the AFC West standings. That early-season turnaround was highlighted by a 30-16 comeback win at San Diego (9/30). WR Dwayne Bowe set a Chiefs single-game rookie record with 164 receiving yards in that contest, including a 51-yard TD catch. Bowe would shatter the franchise's single-season rookie receiving records with 70 catches for 995 yards, figures that led all NFL rookies. Meanwhile, TE Tony Gonzalez became the NFL's all-time TD catch leader among tight ends in a 27-20 win vs. Cincinnati (10/14).

However, Kansas City could not maintain any of that positive momentum after the bye week. The downward spiral began when RB Larry Johnson suffered a season-ending right foot injury in a 33-22 loss vs. Green Bay (11/4). That setback began a nine-game losing streak to conclude the regular season. Second-year QB Brodie Croyle supplanted QB Damon Huard in the second half the following week vs. Denver (11/11).

Croyle enjoyed a solid debut in his initial NFL start in the club's next contest at Indianapolis (11/18). That game would mark the final chapter in the illustrious career of RB Priest Holmes, who announced his retirement on November 21st. The all-time leading rusher in franchise history with 6,070 yards made a remarkable comeback

after missing almost a season-and-a-half of action. He returned to play four games in 2007, including two starts, before eventually hanging up his cleats for good. DE Jared Allen was a defensive bright spot, leading the league with 15.5 sacks.

After suffering a thumb injury at Detroit (12/23), Croyle returned for the season finale at the N.Y. Jets (12/30) as Kansas City suffered a 13-10 OT setback. Gonzalez recorded his 820th career reception in the game, the most catches of any tight end in NFL history. Gonzalez earned his ninth straight Pro Bowl berth and finished the year with 1,172 receiving yards.

2008 — Head Coach Herm Edwards named Chan Gailey his offensive coordinator on January 16th. CB Emmitt Thomas was elected to the Pro Football Hall of Fame on February 2nd and was officially enshrined in Canton on August 3rd.

Kansas City and Minnesota orchestrated a major trade on April 23rd as the Chiefs sent Pro Bowl DE Jared Allen and a sixth-round pick to the Vikings. In exchange, Kansas City received a first-round selection, two third-round picks and a sixth-round selection. Upon the team's return from training camp in August, the club's football operations moved into the organization's new practice facility. The rest of the franchise's administrative staff completed the move from Arrowhead by season's end.

On the field, the Chiefs owned the dubious distinction of becoming just the fourth team since the AFL-NFL merger to start three different quarterbacks in the season's first three weeks in a non-strike season. TE Tony Gonzalez surpassed TE Shannon Sharpe (10,060) for the most receiving yards by a tight end in NFL history at Carolina (10/5).

After QBs Brodie Croyle and Damon Huard both suffered season-ending injuries vs. Tennessee (10/19), the club eventually turned to QB Tyler Thigpen for good for the season's final nine games. The Coastal Carolina product showed flashes of promise and set a then single-season franchise record for QBs with 386 rushing yards. Thigpen outplayed QB Brett Favre, but the Jets signal caller rallied his club as the Chiefs dropped a 28-24 decision at the N.Y. Jets (10/26).

That Jets contest marked the first in a series of excruciating losses. Kansas City squandered a 21-point lead in a 30-27 OT loss vs. Tampa Bay (11/2) and lost a 20-19 decision at San Diego (11/9) as a botched PAT and a failed two-point try doomed the club.

Thigpen's lone victory of the season was a 20-13 win at Oakland (11/30), but the losses continued to mount, including a second one-point setback vs. San Diego (12/14) as the Chargers overcame an 18-point deficit, scoring the game's final 19 points.

On December 15th, President/General Manager and CEO Carl Peterson announced his resignation, effective at the end of the season. The Chiefs dropped a 38-31 decision vs. Miami (12/21). Based on wind chill of -12 at kickoff, it was the second-coldest contest in Arrowhead history. A four-game losing streak to end the season closed out with a 16-6 loss at Cincinnati (12/28) as the Chiefs finished the year at 2-14.

A NEW ERA AT ARROWHEAD

2009 — Peterson officially concluded his 20-year tenure with the franchise on January 6th with a farewell press conference. Under Peterson's tenure, Kansas City amassed a 176-143-1 (.552) regular season record, made

nine playoff appearances, won the AFC West four times and reached the AFC Championship Game in '93.

On January 13th, longtime New England Patriots executive Scott Pioli was named by Chairman of the Board Clark Hunt as the fifth General Manager in franchise history. During his tenure in New England, the Patriots won Super Bowls XXXVI, XXXVIII and XXXIX, claimed the Lamar Hunt Trophy four times as the AFC Champion and won six AFC East titles. During Pioli's tenure from 2000-08, the Patriots compiled an NFL-best 102-42 (.708) regular season record.

On January 23rd, Herm Edwards was relieved of his duties as head coach. He produced a 15-33 regular season record in three seasons guiding the franchise. The late LB Derrick Thomas was elected to the Pro Football Hall of Fame's Class of 2009 on January 31st. Thomas became the 10th member of the Chiefs to be enshrined in Canton. He joined LBs Bobby Bell (Class of '82) and Willie Lanier (Class of '86) as the third linebacker in that esteemed group.

Hunt and Pioli introduced former Arizona Cardinals offensive coordinator Todd Haley as the 11th head coach in franchise history on February 6th. He helped the Cardinals reach Super Bowl XLIII, marking the franchise's first NFL title game since '47. The son of longtime NFL personnel executive Dick Haley, the younger Haley oversaw an Arizona offense that registered a franchise-record 427 points in 2008. The first major move of the Chiefs new leadership team came on February 28th when the club acquired QB Matt Cassel and LB Mike Vrabel in a trade with New England.

The club unveiled its 50th anniversary logo on April 14th as the team began a year-long commemoration of the franchise's 50th season, as well as the 50th anniversary of the creation of the American Football League by Lamar Hunt. On April 23rd, the Chiefs traded 10-time Pro Bowl TE Tony Gonzalez to Atlanta. Gonzalez finished his Chiefs career with the most receptions (916), receiving yards (10,940) and TD catches (76) in franchise history.

On May 8th, Hunt named Denny Thum as the fourth President of the Chiefs. Thum owned the distinction of being one of just three employees in team history to serve the club during the tenure of every head coach in franchise history. On May 21st, Mark Donovan was hired as Executive Vice President/Chief Operating Officer after spending six seasons with the Philadelphia Eagles.

On June 18th, the Chiefs announced the return of training camp to the state of Missouri, beginning in 2010. The Chiefs and Missouri Western State University in St. Joseph, Mo., agreed to the university's plans for a training facility including a climate-controlled, 120-yard indoor field, as well as two 120-yard grass fields. The Chiefs officially ended their 19-year training camp tenure at the University of Wisconsin - River Falls, conducting their final practice at that facility on August 20th.

The Chiefs began the regular season on the road at Baltimore (9/13) with QB Brodie Croyle at the helm after QB Matt Cassel was injured vs. Seattle (8/29). Kansas City tied the game at 24-24 with 5:21 left to play in Head Coach Todd Haley's regular season debut, but couldn't pull out the victory.

For the first time since the '62 AFL Championship Game, the club wore its Dallas Texans uniforms in a contest billed as "The Game That Never Was" vs. Dallas (10/11). Chiefs Founder Lamar Hunt had longed for a head-to-head duel between his AFL squad and the NFL's Cowboys during their three-year co-existence in Dallas, and that contest finally came to fruition. However, the Cowboys would prevail by a 26-20 margin in OT, sending the Chiefs record to 0-5.

Haley recorded his initial NFL win the following week, as Kansas City produced a 14-6 victory at Washington (10/18). It would be one of three road wins for the Chiefs on the season.

On October 23rd, a major section of I-435 near the Truman Sports Complex was designated as "Lamar Hunt Memorial Highway" by the Missouri General Assembly and the Missouri Department of Transportation. In October, the club also mourned the death of longtime assistant coach Darvin Wallis, whose 19-year tenure with the Chiefs ranked as the second-longest stint in franchise history, trailing only Tom Pratt (21 years).

The Chiefs improved in 25 different statistical categories during the season's final eight games, including total points, total offense, passing yards per game, rushing yards per game, third-down percentage and sacks allowed. Kansas City began that eight-game stretch with a 16-10 win at Oakland (11/15) as the Chiefs became the first NFL club to register seven straight road wins against the Raiders. The Chiefs followed that up with a thrilling 27-24 OT victory vs. Pittsburgh (11/22) as Haley exacted some retribution against a Steelers squad that defeated his Arizona Cardinals in Super Bowl XLIII.

RB Jamaal Charles helped spearhead the Chiefs second-half resurgence. Only Tennessee RB Chris Johnson (1,047) rushed for more yards over the final eight games of the year than Charles (968). Charles finished the season with 1,120 yards on 190 carries, becoming the first player in league annals to top the 1,100-yard plateau on less than 200 carries. He also was the youngest player to ever win the Derrick Thomas Award as the club's MVP.

2010 — The Chiefs saved their best performance of the season for the regular season finale at Denver (1/3). Charles racked up a franchise-record 259 rushing yards, while LB Derrick Johnson became just the third linebacker in NFL history to return two INTs for TDs in a single game. Kansas City registered a 44-24 win, marking the club's first-ever win at INVESCO Field and the the most points scored by the Chiefs in Denver since '72.

Despite finishing the year with a 4-12 record, the Chiefs led the NFL in Red Zone scoring percentage (89.5%) and improved in 30 categories compared to 2008. Only three clubs made more dramatic jumps in the comprehensive special teams rankings compiled by the *Dallas Morning News*, as the Chiefs went from 29th to 12th.

Haley began reshaping his coaching staff almost immediately after the season. Charlie Weis was named offensive coordinator on January 8th, while Romeo Crennel was hired as defensive coordinator on January 14th. Haley also added a number of coaches with playing experience, including Hall of Fame CB Emmitt Thomas, who returned to the Chiefs as defensive backs coach on February 1st after registering a franchise-record 58 INTs from '66-78.

Commissioner Roger Goodell introduced four-time Pro Bowl G Brian Waters as the winner of Walter Payton NFL Man of the Year Award prior to the kickoff of Super Bowl XLIV on February 6th. Waters became the fifth member of the Chiefs to win that prestigious accolade. Super Bowl IV MVP QB Len Dawson – winner of the '73 Man of the Year Award – was on hand to present the Lombardi Trophy to the victorious New Orleans Saints.

On February 12th, Ann Roach announced her retirement after 44 seasons with the club. The second-longest tenured employee in Chiefs history, Roach served as an assistant to the first 10 head coaches in franchise annals. Roach and longtime Chiefs broadcaster Bill Grigsby

were both acknowledged at the 40th annual 101 Awards on March 6th. Grigsby announced his retirement after a distinguished 63-year career in broadcasting.

The National Football League announced on April 20th that Monday Night Football would return to Kansas City on September 13th as the Chiefs officially celebrate the grand opening of the New Arrowhead vs. San Diego.

Chairman Clark Hunt led dozens of media members on an exclusive tour of the New Arrowhead on July 23rd, giving a behind the scenes look that the stadium and all its amenities before the first event was open to the public.

In an event reminiscent of Lamar Hunt's founding of the MLS and the Kansas City Wizards, the Wizards hosted English Premier League powerhouse Manchester United in a friendly match on July 25th, marking the first event held inside the New Arrowhead.

Clark Hunt was joined by the entire Hunt family and NFL Commissioner Roger Goodell on July 30th for the unveiling of Founder's Plaza, an engaging outdoor area that serves as a tribute to Chiefs Founder Lamar Hunt and recognizes his contributions to the founding of the American Football League.

That afternoon, Chiefs Training Camp made it's debut on the campus of Missouri Western State University in St. Joseph, marking the first time in 20 years that the Chiefs held their summer practices in the state of Missouri.

Upon returning to the Arrowhead Training Facility, Kansas City held a free night practice on August 25th that was open to the public at Arrowhead Stadium, giving 22,142 Chiefs fans the opportunity to see the newly renovated stadium and watch the team practice before the start of the regular season. In conjunction with the open practice, the Chiefs dedicated the Chiefs Hall of Honor, presented by Time Warner Cable on the Lower Concourse of the stadium.

On September 13th, Kansas City celebrated the grand opening of the New Arrowhead with a 21-14 rain-soaked victory over the AFC West rival San Diego Chargers on ESPN's Monday Night Football. The victory signaled the culmination of the three-year, \$375 million renovation project.

Hunt assumed the title of Chairman and CEO of the Kansas City Chiefs on Tuesday, September 14th.

The Chiefs started the season 3-0 for the first time since 2003 on their way to a 10-6 record and the club's first AFC West title since 2003 and first playoff appearance since following the 2006 season. Kansas City registered a 7-1 record at home, restoring the Arrowhead advantage. The Chiefs went 4-0 against the NFC West, the second straight time they've swept the NFC West (2006). WR Dwayne Bowe tallied 15 TD receptions to pace the league in scoring catches. RB Jamaal Charles gained 1,467 yards on 230 carries, finishing second behind Houston RB Arian Foster for the NFL's individual rushing title. LB Tamba Hali led all AFC defenders and was second in the NFL with 14.5 sacks on the season.

2011 — On January 9th, Kansas City hosted it's first NFL playoff game since 2003 when the Chiefs fell to the Baltimore Ravens in a 30-7 final. Five Chiefs players were selected to the 2011 Pro Bowl in Honolulu, Hawaii: S Eric Berry, WR Dwayne Bowe, QB Matt Cassel, RB Jamaal Charles and G Brian Waters, marking the most Pro Bowl performers for the Chiefs since KC sent six players to the NFL's version of the all-star game in 2006.

Chairman and CEO Clark Hunt named Mark Donovan president of the Kansas City Chiefs on January 20th.

Head Coach Todd Haley made two moves related to his coaching staff, naming Bill Muir offensive coordinator/offensive line coach on February 3rd and hiring Jim Zorn as quarterbacks coach on February 15th. Haley garnered two post-season coaching awards for leading the Chiefs to a 10-6 record in only his second year at the helm, earning the NFL Alumni Coach of the Year award and also the AFC Coach of the Year award from the Committee of 101.

The Chiefs were saddened at the loss of a pair of treasured Kansas City icons in 2011 as longtime trumpeter and TD Pack Band leader Tony DiPardo passed away in February at the age of 98. Only a few weeks later, longtime voice of the Chiefs Bill Grigsby passed away at the age of 89. Thousands of Kansas Citians helped celebrate the lives of these two Chiefs legends at open memorial services.

During the offseason, Arrowhead Stadium returned to prominence as a Midwest entertainment destination as country music star Kenny Chesney played the venue as a stop on his 'Goin' Coastal Tour' along with the Zac Brown Band, Billy Currington and Uncle Kracker. Taylor Swift's 'Speak Now Tour' also made a stop at Arrowhead.

For the second year in a row, the Chiefs held training camp at Missouri Western State University in St. Joseph, Mo. After returning to their Kansas City facility for the home portion of training camp, the Chiefs hosted a free practice for fans at Arrowhead Stadium as part of the team's Back to Football Bash.

After dropping three straight contests to open the season, Kansas City rebounded with four straight victories. That stretch of four straight wins included a 28-24 victory at Indianapolis (10/9) in which the Chiefs tied a club record by overcoming a 17-point defecit and a 28-0 shutout at Oakland (10/23) in which Kansas City recorded six interceptions.

Kansas City appeared in three primetime contests in 2011, including two at Arrowhead Stadium. For the second year in a row, the Chiefs topped AFC West rival San Diego (10/31) at home on ESPN's Monday Night Football, this time, using a 30-yard K Ryan Succop field goal in overtime for the win.

QB Matt Cassel was placed on injured reserve with a hand injury suffered vs. Denver (11/13). Kansas City claimed QB Kyle Orton off waivers from Denver on Nov. 23. Kansas City was one of two teams to have three different starting quarterbacks open an eventual victory in 2011, with Houston being the other team to accomplish that feat.

With a 5-8 record after 13 games, Todd Haley became the second coach in team history to be relieved of his duties during the season. Defensive Coordinator Romeo Crennel assumed the head coaching duties. The Chiefs upset the previously undefeated Green Bay Packers by a 19-14 final at Arrowhead (12/18) in Crennel's first game at the helm.

In the final three contests with Crennel serving as both head coach and defensive coordinator, the Chiefs defense ranked third in the NFL in total yards per game allowed, second in net passing yards per game allowed and second in points per game allowed.

The final game of the 2011 season marked the 227th career game for C Casey Wiegmann and was his 200th career start. Dating back to a contest vs. the N.Y. Giants (9/23/01), Wiegmann had started 175

consecutive games at center and played 11,162 straight offensive snaps, marking the longest streak by any NFL offensive lineman. Dating back to a contest vs. Carolina (11/20/05), RB Thomas Jones had appeared in 102 consecutive games.

2012 — Crennel was named the 12th head coach in franchise history by Chairman and CEO Clark Hunt and General Manager Scott Pioli on Jan. 9, 2012.

Although the team finished with a 7-9 record, the Chiefs were one win shy of repeating as the AFC West Division champions and earning an automatic berth in the playoffs.

Crennel started making changes to his coaching staff in the weeks following the regular season. Tom McMahon was named special teams coach on Jan. 30 while Brian Daboll was named offensive coordinator on Feb. 6. On Feb. 14, Nick Sirianni was promoted to wide receivers coach, while Jack Bicknell was named offensive line coach, Jim Bob Cooter was hired as offensive quality control coach and Derius Swinton was named special teams quality control coach. Crennel rounded out his coaching staff by hiring Steven Smith as assistant offensive line coach on March 9.

Former Chiefs T Willie Roaf was elected to the Pro Football Hall of Fame as part of the class of 2012, announced Saturday, Feb. 4, the day before Super Bowl XLVI in Indianapolis.

On April 14, the Kansas City Chiefs announced that every Chiefs Season Ticket Account Holder would receive one personalized Chiefs Nike jersey as a thank you in celebration of the club's 50 years in Kansas City. On May 15, Chairman and CEO Clark Hunt further outlined multiple plans and initiatives to thank Chiefs fans and the Kansas City community for their support through the years in a special press conference at Union Station in downtown Kansas City.

On June 10, Kansas City welcomed back Kenny Chesney to Arrowhead Stadium as a stop in the 'Brothers of the Sun' tour along with Tim McGraw.

For the third consecutive year, the Chiefs returned to Missouri Western State University in St. Joseph, Mo. for training camp.

The Chiefs went 2-14 in 2012, picking up their first win in a 27-24 overtime battle at New Orleans (9/23) with the help of RB Jamaal Charles, who registered a 91-yard rushing touchdown, the longest rush from scrimmage in team history. On Dec. 2, Kansas City picked up its second victory of the season a day after tragedy struck the organization. The Chiefs rallied to beat the Carolina Panthers 27-21 on the shoulders of 127 rushing yards from Charles and two passing touchdowns from QB Brady Quinn.

Despite having struggled in 2012, the Chiefs had six players elected to the play in the annual Pro Bowl in Hawaii. S Eric Berry, RB Jamaal Charles, LBs Tamba Hali and Derek Johnson all earned their second trip, while P Dustin Colquitt and LB Justin Houston earned their first trip to the Pro Bowl.

On Dec. 31, Romeo Crennel was relieved of his head coaching duties.

REID, DORSEY TEAM UP IN KANSAS CITY

2013 — The Kansas City Chiefs and General Manager Scott Pioli parted ways on Jan. 4, 2013. On Jan. 7 Chiefs Chairman and CEO Clark Hunt introduced Andy Reid as the Chiefs 13th head coach, and one week later on Jan. 14, he named John Dorsey as the team's

sixth general manager in franchise history. Soon after Reid arrived in Kansas City, he started assembling his coaching staff, which consisted of several coaches he brought in from his staff in Philadelphia, including former NFL quarterback Doug Pederson as offensive coordinator. Reid named Bob Sutton defensive coordinator and Dave Toub special teams coordinator, and he hired former NFL head coach Brad Childress as a spread game analyst/special projects coach.

Former Chiefs DT Curley Culp was elected to the Pro Football Hall of Fame as part of the class of 2013, announced Saturday, Feb. 2, the day before Super Bowl XLVII in New Orleans.

On March 13, the Chiefs announced a trade with the San Francisco 49ers to acquire QB Alex Smith. Kansas City used the first overal pick of the 2013 NFL Draft by selecting T Eric Fisher. Fisher played collegiately at Central Michigan.

During the 2013 offseason, the Chiefs unveiled the Chiefs Kingdom Pass, a personalized experience just for Season Ticket Holders to manage their relationship with the Kansas City Chiefs. There is a website, ChiefsKingdomPass.com, that lets Season Ticket Holders manage their accounts, view exclusive video from Emmy award winning 65 Toss Power Trap Productions and earn and redeem points for unique prizes

On May 18, the Chiefs hosted the inaugural Chiefs 5K at Arrowhead Stadium featuring a one-of-a-kind finish on the 50 yard line. Fans were able to feel the rush of excitement as they ran out of the Chiefs tunnel and onto the field for a dramatic finish in front of a cheering section.

On June 15, Kansas City welcomed Kenny Chesney back to Arrowhead Stadium as a stop in the 'No Shoes Nation' tour along with Eric Church.

For the fourth consecutive year, the Chiefs returned to Missouri Western State University in St. Joseph, Mo. for training camp.

Following training camp in St. Joseph, Head Coach Andy Reid's team shot out of the gate at a blistering pace, winning nine consecutive games to start the 2013 campaign. The nine-game winning streak to open the season tied the club's longest win streak and tied the Chiefs 2003 squad who also opened its campaign 9-0 as the most wins to start a season.

The Chiefs defense pitched a shutout in the season opener at Jacksonville (9/8) as the Chiefs won 28-2, setting the tone for what would be a dominant defensive performance throughout the first half of the season.

The team debuted in red-on-red uniforms in the home opener against Dallas (9/15) among other new gameday elements, including pyrotechnics for individual player introductions during pregame.

Reid returned to the city and stadium that he called home for the previous 14 years as the Chiefs traveled to Philadelphia (9/19) and earned a 26-16 victory in primetime on Thursday Night Football.

Kansas City hosted a three-game homestand in the month of October, starting with a game against AFC West foe, the Oakland Raiders. In that game, Chiefs fans established a Guinness World Record for the loudest crowd roar at an outdoor stadium, reaching

SETTING A GUINNESS WORLD RECORD

On Sunday, Oct. 13, 2013, Chiefs fans inside Arrowhead Stadium set a new Guinness World Record



for Loudest Crowd Roar at an Outdoor Sports Stadium. A grassroots initiative led by a group of fans and supported by the Chiefs organization, all Kansas City fans inside Arrowhead rallied around the team as the Chiefs topped AFC West foe Oakland 24-7, recording a peak decibel reading of 137.5 decibels during a fourth-quarter play that saw LB Derrick Johnson sack Oakland QB Terrelle Pryor with just under one minute left in the game. With Guinness Book of World Records adjudicator Philip Robertson monitoring the sound levels on a specially designed decibel meter, Chiefs fans inside Arrowhead broke the old Guinness World Record of 136.6 set by the fans of the Seattle Seahawks at CenturyLink Field on Sept. 15 in Seattle.



137.5 decibels and breaking the old record of 136.6 decibels set by Seattle Seahawks fans. Seahawks fans eventually broke the record again at CenturyLink Field on Dec. 2.

With a win at Buffalo (11/3), the Chiefs entered the bye week unbeaten at 9-0 just one year removed from the team's 2-14 record. The seven-game improvement by the bye marked the best single-season turnaround in franchise history.

After a three-game skid marked by a pair of losses to the eventual Super Bowl contending Denver Broncos and a loss to the San Diego Chargers who advanced to the AFC Divisional playoffs, the Chiefs rebounded with statement victories on the road at Washington and in Oakland as the offense turned up the heat in the second half of the season, posting 101 combined points in back-to-back weeks (45 at Washington, 56 at Oakland).

With a fifth seed guaranteed in the AFC playoffs and no chance for improving playoff seeding, Reid rested a number of starters and key players in the season finale at San Diego to give extra rest heading into the postseason. The team, led by QB Chase Daniel, took the San Diego Chargers to overtime in San Diego, but eventually fell short of a victory after a 36-yard K Nick Novak field goal marked the difference in the extra

2014 — The Chiefs finished the regular season with an 11-5 record, marking the best finish since the club went 13-3 in 2003. It was the first playoff appearance for the team since the 2010 season, and Andy Reid became just the second coach in franchise history to lead the Chiefs to the playoffs in his first season at the helm, joining Herm Edwards who accomplished the feat in 2006.

In the AFC Wild Card Game at Indianapolis (1/4/14), the Chiefs offense picked up where it left off in the second half of the season. With RB Jamaal Charles lost to injury on the game's opening drive, QB Alex Smith put the team on his shoulders, setting a number of franchise postseason records. He finished the game completing 30 of 46 passes for 378 yards with four touchdowns and a 119.7 passer rating. WR Dwayne Bowe hauled in eight passes for 150 yards and a touchdown in the game. In the end, 44 total points was not enough as the Indianapolis Colts overcame a 21-point first-half deficit to win the game 45-44 and advance to the AFC Divisional round at New England.

Following the 11-5 season, the Chiefs sent a total of 10 players to the Pro Bowl in Hawaii, more than any other team in 2013: T Branden Albert, S Eric Berry, RB Jamaal Charles, CB Brandon Flowers, LB Tamba Hali, LB Justin Houston, LB Derrick Johnson, PR Dexter McCluster, DT Dontari Poe and QB Alex Smith.

RB Jamaal Charles and S Eric Berry were named first-team All-Pro by the Associated Press following the season, while DT Dontari Poe, LB Tamba Hali and WR/PR Dexter McCluster were named second-team All-Pro.

Under the direction of Special Teams Coordinator Dave Toub, the team set an NFL record for kickoff return average, posting 29.9 yards per return, leading the league by more than 3.0 yards per return and breaking the old NFL record of 29.4 yards per return set by the 1972 Chicago Bears.

Following their first year leading the club, Reid was named the 2013 AFC Coach of the Year by the 101 Committee and Dorsey was named Executive of the Year by the Pro Football Writers of America.

In late July, the Chiefs returned to St. Joseph, Mo., for their fifth straight year of training camp at Missouri Western State University.

The club opened up the 2014 sesaon 1-2 before hosting New England on Monday Night Football (9/29) to close out the month of September. The team featured its red-on-red uniforms for only the second time in team history. The Chiefs dominated the eventual Super Bowl Champions 41-14 in a game that featured a Guinness World Record for the loudest outdoor stadium, reaching 142.2 decibels and breaking the old record of 137.6 decibels set by Seattle Seahawks fans at Century Link Field in 2013. Three touchdowns in the contest from RB Jamaal Charles garnered him AFC Offensive Player of the Week honors.

SETTING A GUINNESS WORLD RECORD AGAIN

On Monday, Sept. 29, 2014, Kansas City defeated the New England Patriots 41-14, and Chiefs fans set a Guinness World Record for Loudest Crowd Roar at a Sports Stadium (Outdoors). Chiefs fans reached a peak decibel reading of 142.2 as Guinness World Records adjudicator Philip Robertson monitored

the sound levels. The mark was set early in the contest while the club was on defense. The Arrowhead Stadium record passed the old record of 137.5 decibels and broke Seattle's record of 137.6.



Kansas City went into the bye week with a 2-3 record before a victory at San Diego (10/19) in which Charles broke Priest Holmes' franchise career rushing record of 6,070 yards on a 16-yard touchdown run. The win over the Chargers also began a five-game winning streak, culminating with a 24-20 victory at Arrowhead Stadium over the defending Super Bowl Champion Seattle Seahawks to improve to 7-3.

Following the Chiefs week 12 game at Oakland, S Eric Berry was diagnosed with Non-Hodgkin's lymphoma and was placed on the NFI list for the remainder of the season in order to begin his treatments. To support Berry's fight, Chiefs teammates designed *Be Bold, Be Brave, Be Berry* T-shirts for public purchase, with all proceeds going to the Leukemia & Lymphoma Society. In addition, Chiefs players and other players around the league also supported Berry's battle by wearing the T-shirts during pre-game warm-ups.

BE BOLD. BE BRAVE. BE BERRY

Before the Chiefs game at Arizona on Sunday, Dec. 7, 2014, a number of Cardinals players and coaches wore the "Be Bold. Be Brave. Be Berry." T-shirt in support of Chiefs safety Eric Berry, who was put on the non-football illness list after being diagnosed with Non-Hodgkin's lymphoma. Cardinals head coach Bruce Arians (below) also wore the shirt in support of the Chiefs Pro Bowl safety. In addition, Cardinals president Michael Bidwill made a \$10,000 donation to the Eric Berry Foundation, only further showing the fraternity of the NFL and the support the teams have for one another.



Heading into the final game of the regular season against San Diego (12/28), the club still had postseason aspirations. Chiefs starting QB Alex Smith was ruled out prior to the game with a spleen injury, which allowed QB Chase Daniel to start his first game with the club since the season finale in San Diego in 2013. Daniel

completed 16 of 27 passes for 157 yards and led the Chiefs to a 19-7 victory to end the regular season. However, a Baltimore victory over Cleveland eliminated the Chiefs from playing in the postseason for the second consecutive season.

Off the field, the Chiefs made headlines when the NFL announced (11/6) that the club was selected to host a regular-season game overseas for the first time in franchise history. The Chiefs would take on the Detroit Lions in London on Nov. 1, 2015. The Week 8 contest was part of the NFL's International Series played at Wembley Stadium, one of three NFL games taking place in the United Kingdom

in 2015.

Arrowhead Stadium played host to three college football games in 2014. Langston University took on Lincoln University on Sept. 6, while the NAIA Gridiron Challenge doubleheader (10/11) featured MNU (Kan.) vs. Missouri Valley and Baker University vs. Benedictine.

In the second year of the Reid-Dorsey era, the Chiefs finished with a 9-7 record, their second straight winning season. With 11 wins in 2013 and nine wins in 2014, Chiefs Head Coach Andy Reid's 20 total wins gave him the most wins by a coach in his first two seasons in team history, passing Marty Schottenheimer's 19-win total in 1989 and 1990. Reid's .625 (20-12) winning percentage also marks the best by a head coach in team history through his first two seasons.

After the season, a total of four Chiefs were voted and participated in the annual Pro Bowl: RB Jamaal

Charles, LB Tamba Hali, LB Justin Houston and DT Dontari Poe. All four players made return trips to the NFL's All-Star game after participating in 2013.

LB Justin Houston had one of the best single season performances in team history in 2014. Houston recorded 22.0 sacks, which led the league and also fell one sack short of passing Michael Strahan (22.5 sacks) for the most sacks in a single season in NFL history. The total also surpassed former Chiefs great Derrick Thomas' 20 sacks in 1990, a record that stood for more than 20 years. Houston was named to the 2014 AP All-Pro first team after the season.

The Chiefs went 4-0 against the AFC East in 2014, the third time in the last five years that the Chiefs have swept a division in one season (2010 - NFC West, 2013 - NFC East).

2015 — On Jan. 15, the Board of Governors at Missouri Western State University announced they had approved a contract amendment that will keep the summer training camp of the Kansas City Chiefs at the school in St. Joseph for three more years, through 2017.

It was announced on Jan. 31 that former Chiefs G Will Shields would be inducted into the Pro Football Hall of Fame. Shields becomes the 11th longtime member of the Kansas City Chiefs to be enshrined.

On the final day of February, the Committee of 101 hosted the 45th 101 Awards at the Westin Crown Center Hotel in Kansas City. It was announced that former cornerback Gary Green would be the 2015 inductee into the Chiefs Hall of Fame. Green, who earned All-Pro honors three consecutive years with the club (1981-83), is the 45th player to earn the coveted honor. The Committee also recognized Justin Houston as the winner of the Derrick Thomas Award, given to the team's most valuable player, and De'Anthony Thomas as the winner of the Mack Lee Hill Award, granted to the team's top rookie or first-year performer.

The Chiefs began free agency on Mar. 11 when they signed WR Jeremy Maclin. The former Eagles wide receiver spent the first four years of his career with Chiefs Head Coach Andy Reid in Philadelphia. The Chiefs also signed veteran free agents G Paul Fanaika and S Tyvon Branch and acquired G Ben Grubbs in a trade with New Orleans.

Arrowhead Stadium hosted its first non-Chiefs event in 2015 by holding an international friendly soccer match between Mexico and Paraguay on Mar. 31. Arrowhead Events LLC also hosted three concerts in the summer of 2015: the Rolling Stones – June 27; One Direction – July 28; Kenny Chesney – Aug. 1. The American Royal's World Series of Barbecue also moved to Arrowhead Stadium from Oct. 1-4, making it the biggest barbecue in Kansas City history. On Nov. 14, Arrowhead will serve as the site for the Missouri-BYU college football game. It was the first Division I college football game at Arrowhead since Missouri defeated Kansas in the Border Showdown in 2011.

The 2015 Chiefs got off to a hot start, winning all four of its preseason games for the first time since the four-game preseason schedule was installed in 1978 and the first time the club went undefeated in the preseason since 1969, when the team when 6-0 en route to winning Super Bowl IV.

After opening the season with a 27-20 victory in Houston (9/13), which saw rookie CB Marcus Peters record an interception on the very first pass and very first play he saw in his NFL career, the Chiefs and the NFL community received an enormous boost on Thursday Night Football when S Eric Berry made his Arrowhead Stadium return vs. Denver (9/17) for the first time since being diagnosed with Hodgkin's Lymphoma during the previous season. Additionally, Marcus Peters returned a Peyton Manning

interception 55 yards for a touchdown, marking his second interception in as many weeks in his rookie season. However, the contest against the Broncos was the first in a five-game losing streak for the Chiefs - with four of Kansas City's opponents advancing to the postseason.

Kansas City turned its season around against Pittsburgh (10/25) at Arrowhead, with the help of RB Charcandrick West - who was filling in for Jamaal Charles, who was lost for the season with a torn ACL - who rushed for 110 yards and a touchdown on the afternoon. The victory against the Steelers would turn out to be the beginning of a franchise-record 10-game winning streak for the Chiefs.

The Chiefs victory over the Steelers was followed up by a trip across the pond to face the Lions (11/1) at London's Wembley Stadium. Kansas City's 45-10 victory tied an International Series record for most points scored by one team. Following the bye week, Kansas City traveled to Denver (11/15) to face the Broncos, where they would secure the team's first victory in Denver since the final week of the 2011-12 season. Marcus Peters continued his stellar rookie campaign, picking off Broncos QB Peyton Manning's first attempt of the game. The lone bright spot for the Broncos came in the first quarter when Manning broke the NFL's record for career passing yards. Following the stoppage of play, Chiefs defenders intercepted Manning and backup quarterback Brock Osweiler four more times in the game, including an interception by Eric Berry, adding another great note to his already storybook return from Hodgkin's Lymphoma.

Kansas City's defeat of Denver was the third of 10-consecutive wins that would turn the season around after a rocky start. The 10-straight victories also set a franchise record for most victories to end a season, surpassing the previous mark of six, set in 1997. The streak helped the Chiefs finish 11-5 and earn a spot in the playoffs for the second time under Reid.

The Chiefs regular season saw players set numerous team and NFL records. QB Alex Smith threw 312 consecutive pass attempts without an interception, the second-longest streak in NFL history. In a Week Three matchup at Green Bay, LB Derrick Johnson broke Gary Spani's team record for most career tackles. Newcomer Jeremy Maclin set the Chiefs single-season record for most receptions by a wide receiver with 87 and rookie CB Marcus Peters set numerous records, including most interceptions by a rookie, with eight, most passes defensed, with 26; his two interception returns for touchdowns tied a Chiefs rookie record and his 280 INT return yards were the most in franchise history and the ninth-most in NFL history. Additionally, Peters became the 14th rookie in club history to start all 16 games.

2016 — The Chiefs returned to Houston where they faced the Texans (1/9) in the first round of the AFC playoffs. The game got off to a blistering start when Knile Davis ran the opening kickoff back 106 yards for a touchdown. The 106-yard return was the longest in AFC Wild Card postseason history and the second-longest in NFL postseason history. Kansas City's defense forced five Houston turnovers in the game, en route to a 30-0 victory. Not only was it the first postseason victory by the Chiefs since 1994, it was the first shutout in the franchise's postseason history.

Kansas City then traveled to New England (1/16), where it fell to the Patriots 27-20, ending the most successful season in the Reid-Dorsey era in Kansas City.

Following the season, the Chiefs had six players - Eric Berry, Tamba Hali, Justin Houston, Derrick Johnson, Travis Kelce and Marcus Peters - in addition to the entire coaching staff, play in the Pro Bowl. The team also saw two of its defenders take home postseason honors, with Marcus Peters taking home the AP's Defensive Rookie of the Year Award as well as Eric Berry's courageous season and story be acknowledged with the NFL's Comeback Player of the Year award.

On March 5th, the Committee of 101 hosted the 46th 101 Awards at the Westin Crown Center Hotel in Kansas City. It was announced that former fullback Tony Richardson would be the 2016 inductee into the Chiefs Hall of Fame. Richardson, spent 11 years on Kansas City's roster rushed for 1,576 yards and recorded 1,298 receiving yards, including 24 total touchdowns during his tenure. The Committee also recognized S Eric Berry and QB Alex Smith as the first co-winners of the Derrick Thomas Award, given to the team's most valuable player, and CB Marcus Peters as the winner of the Mack Lee Hill Award, granted to the team's top rookie or first-year performer.

In the offseason the Chiefs continued to improve the team by resigning their own players, TE Travis Kelce, T Eric Fisher, RB Spencer Ware and RB Charcandrick West. The Chiefs also signed veteran T Mitchell Schwartz to anchor the right side of the offensive line.

Arrowhead Events LLC also hosted two concerts in the summer of 2016: Guns and Roses – July 29; Kenny Chesney – July 16.

After a 2-2 preseason record, the Chiefs openend their season at home with an overtime victory vs. the San Diego Chargers (9/11). After trailing 21-3 at halftime, the Chiefs stormed back scoring 17 points in the fourth quarter capped by a five yard touchdown run by RB Spencer Ware with 1:11 left on the clock to tie the game at 27. The Chiefs forced overtime, took the ball and on a third and two, QB Alex Smith ran the ball two yards up the middle to win the game 33-27. In week two the Chiefs would fall in Houston (9/18), but rebound in a big way week three vs. the Jets (9/25). The Chiefs intercpeted six passes from QB Ryan Fitzpatrick en route to a 24-3 victory as CB Marcus Peters (2), S Eric Berry, LB Derrick Johnson, S Daniel Sorensen and CB D.J. White tallied picks. After losing to Pittsburgh in week four (9/25), Kansas City went into the bye week 2-2 before winning their next 10 of 12 games. Along the way the Chiefs beat the defending NFC Champion Carolina Panthers (11/13) on a game-winning field goal by K Cairo Santos. Santos' heroics were set up by a forced fumble by CB Marcus Peters after stripping WR Kelvin Benjamin with 29 seconds remaining. In week 12 for the first of two victories, the Chiefs beat the defending Super Bowl Champion Denver Broncos (11/27). K Cairo Santos again connected on an overtime game-winning field goal off the crossbar with five seconds left to win in dramatic fashion.

2017 — The Chiefs began the year and closed the season with a chance to capture their first AFC West division title since 2010 with a win against the San Diego Chargers (1/1). In the third quarter WR Tyreek Hill put the game out of reach by returning a P Drew Kaser punt 95 yards for a touchdown. With the Week 17 win the Chiefs finished with a 12-4 record, going 6-0 vs. divisional opponents and earned a first round bye in the playoffs.

For the second straight year the Chiefs competed in the AFC Divisional round of the playoffs, this time, hosting the Pittsburgh Steelers at Arrowhead Stadium (1/15). The Chiefs and Steelers battled, trading points throughout the game but ultimately the Chiefs fell, 18-16.

Following the season, the Chiefs had seven players - Dustin Colquitt, Eric Berry, Travis Kelce, Tyreek Hill, DJ Alexander, Alex Smith and Marcus Peters - in addition to the entire coaching staff, selected to participate in the Pro Bowl.

On February 26th, the Committee of 101 hosted the 47th 101 Awards at the Westin Crown Center Hotel in Kansas City. It was announced that former wide reciever

Carlos Carson would be the 2017 inductee into the Chiefs Hall of Fame. Carson spent 10 years on Kansas City's roster recording 6,360 receiving yards, 352 career receptions and 33 total touchdowns during his tenure. The Chiefs also recognized S Eric Berry as the winner of the Derrick Thomas Award, given to the team's most valuable player, and WR Tyreek Hill as the winner of the Mack Lee Hill Award, granted to the team's top rookie or first-year performer.

In the offseason the Chiefs continued to improve the team by resigning their own veteran players such as S Eric Berry, S Daniel Sorensen and G Laurent Duvernay-Tardif while adding free agents RB CJ Spiller and DL Bennie Logan.

On June 22, 2017 the Chiefs agreed to part ways with General Manager John Dorsey. On July 10, 2017, Chiefs hired General Manager Brett Veach, becoming the seventh General Manager in franchise history.

CHIEFS LOGO HISTORY





An Inspiration



Texans Helmet



1960

During the team's three-year stint as the American Football League's Dallas Texans from 1960-62, the club's helmet logo featured the state of Texas in white with a gold star situated on the club's home base in Dallas. Founder Lamar Hunt "borrowed" that concept from the '52 Dallas Texans, a totally-unrelated NFL franchise that spent one undistinguished season playing in the Lone Star State before resurfacing as the Baltimore Colts in '53.

Prior to the inaugural AFL season in '60, Hunt's Texans were represented by a whirling, spur-clad, 10-gallon-hat-wearing character that was featured on various promotional items. That logo eventually gave way to a more polished football-toting gunslinger set over the state of Texas, a design created by Bob Taylor, a cartoonist for the now-defunct *Dallas Times-Herald*. Although never part of the club's uniform, Taylor's updated Texans logo adorned everything from the club's stationery to the billboard outside the team's offices.

When the franchise moved to Kansas City in '63, Taylor was commissioned to produce a new logo that remained strikingly similar to his original incarnation. Taylor's new rendition featured a Native American figure running with the same stride and holding the pigskin in the same manner as the gunslinger with the states of Missouri, Kansas, Nebraska, Oklahoma, Iowa and Arkansas serving as his backdrop. This logo was utilized prominently during the '60s and was affixed to the club's Swope Park headquarters on 63rd Street before the club moved to Arrowhead in '72.

A new design for the Chiefs helmet logo was also in order upon the franchise's move to Mid-America. Hunt went back to the drawing board, seeking to give his franchise a logo that would once again provide an easily-recognizable link to its home locale. Hunt's initial sketches, some of which were done on a napkin on a flight from Dallas to Kansas City, began with an interlocking "KC" inside a circle or an oval. That look was eventually refined to feature those intertwined letters inside an arrowhead. The resulting finished product remains one of the most distinctive logos in all of sports and has been proudly utilized by the team for more than 50 years.



1960-62



Circa 1960s



1963-present

CHIEFS UNIFORM HISTORY



1959 — At one of the initial organizational meetings of the American Football League in late '59 — before the teams even had any players or coaches — the AFL owners choose their team colors. Lamar Hunt desires Columbia Blue and Orange for his Dallas Texans franchise. But before Hunt or any other owner can make a selection, Houston's Bud Adams claims Columbia Blue for his Oilers franchise. Hunt reverts to Red and Gold for the Texans, which remains the primary color scheme for the Chiefs to this day.



Lamar Hunt greets Bud Adams - sporting a "Columbia Blue" blazer - prior to the '62 AFL Championship Game. Hunt would lose the battle for "Columbia Blue," but his Texans would beat the Oilers in double OT for the '62 AFL title.


1960-62 — The Texans take the field for the AFL's inaugural season in '60 sporting red helmets with gray facemasks. The helmet features the state of Texas



Texans Helmet

in white with a gold star situated on Dallas. Home jerseys are solid red featuring white numerals, white "TV" numerals on the sleeves and white lettering, all trimmed in gold. Road jerseys are white with red numerals, red "TV" numerals on the sleeves and red lettering, all of which are bordered by thin gold trim. Both jerseys are a cloth design, featuring three-quarter sleeves with stitched "tackle twill"

numerals and letters. The team wears white pants featuring vertical stripes of red, gold and red. Socks are red on top, white on the bottom with alternating stripes at the calf of white, red, gold, red and white. Although minor several changes are made to the stripe width over the years, the primary sock design remains relatively consistent to the present day.



Texans DT Jerry Mays (75) and QB Len Dawson (16) pose along with head coach Hank Stram in '65 sporting the home jerseys the club wore from '60-67. Note the rolled-up sleeves and the barely visible gold trim.

1963-67 — The Texans move to Kansas City in '63. Hunt and Head Coach Hank Stram initially plan on calling the relocated team the "Kansas City Texans." However, General Manager Jack Steadman wisely convinces the duo to change the franchise's nickname to "Chiefs." The club's uniform remains virtually unchanged, with the exception of the helmet logo. The state of Texas is replaced on the headgear by a design originally sketched by Hunt on a napkin. Hunt's inspiration for the interlocking "KC" design was the "SF" inside of an oval on San Francisco's helmets. Kansas City's overlapping initials appear inside a white arrowhead instead of an oval and are surrounded by a thin black outline. The result is one of the most distinctive helmets in all of football.

1968 — The most dramatic changes to the Chiefs uniform come in '68. Head Coach Hank Stram prefers more red in the club's road attire and orders red pants to go with the team's white road jerseys. Stram asserts that the red pants will match the red numerals on the white road jerseys. While Stram's fashion sense is never in question, some in the organization theorize that the superstitious Stram really wants to part ways with the white pants because the club lost Super Bowl I while wearing them. No matter the logic, the white pants are not seen again during the Stram era. The club's new red pants feature alternating vertical stripes of white, red, gold, red and white and are paired with predominantly white socks that feature striping of red, gold and red at the calf. Alterations are also made to the club's jerseys at this time. Sleeves are shortened from three-quarter length to their presentday short-sleeve status. Stripes are also introduced on the bottom of the sleeves, where they still reside. Red jerseys feature white, gold and white stripes on the sleeves, while the club's white jerseys receive red, gold and red stripes.

1969 — Following a victory in the AFL Championship Game, Stram orders new red jerseys to be worn in Super Bowl IV and they are delivered just days before the game. Stram also directs Equipment Manager Bobby Yarborough to have all the helmets repainted before the Super Bowl but relents after players insist on wearing their "battle-scarred" headgear. The "AFL-10" patch worn on the left shoulder of Kansas City's jerseys in Super Bowl IV is the collaborative effort

of AFL President Milt Woodard and longtime AFL fan Angelo Coniglio. During the entire '69 season, all NFL teams wear an "NFL-50" patch which commemorates the NFL's 50th Anniversary season. At the suggestion of Coniglio, Woodard



AFL-10 Patch

counters by designing and implementing a patch of his own to celebrate the 10-year existence of the AFL, which is proudly worn by the Chiefs on behalf of the entire AFL in their 23-7 victory vs. Minnesota (1/11/70).

1970 — Following Super Bowl IV, the team's cloth jerseys dating back to the franchise's days in Dallas give way to a more breathable mesh fabric. Heat-transfer numerals and letters replace sewn-on "tackle twill" characters. The style of the numerals and letters changes slightly. The characters decrease in size, while the gold trim around both the numerals and letters expands to become more visible. Jersey numerals remain this size before eventually returning to larger proportions in the early '80s.

1974 — The club's facemask changes from gray

to white. A change in manufacturers results in a slightly smaller arrowhead logo on the helmet with a thicker black border compared to the design of the '60s.

DT Buck Buchanan displays the club's road uniform of the '70s. Note the white facemask, red pants and heattransfer numerals.

1979-80 — During the Marv Levy era, the club experiments with white jerseys and red pants at home. Several other NFL teams - most notably Dallas - had adopted the practice of wearing white at home. The fact that Lamar Hunt's hometown team had popularlized the practice may have led the Chiefs Founder to depart from the club's



traditional home uniform configuration. However, the trial is short-lived and by '81, the club reverts back to its traditional red jersey, white pants arrangement at Arrowhead.

QB Steve Fuller was part of a Chiefs squad that wore white jerseys at home for a brief stretch during the Marv Levy

1983 — The Chiefs wear a circular patch on their left upper chest bearing a gold eagle and the number 37 in memory of RB Joe Delaney who drowned on June 29th in Monroe, La., after trying to save the lives of three youngsters.



Joe Delaney Patch

1984 — The original eight American Football

League teams all wear circular "Silver Anniversary" patches on the upper left chest of their jerseys commemorating the 25th anniversary of the AFL and their respective franchises. Kansas City's patch features the Chiefs helmet and the AFL logo.



Silver Anniversary Patch

1989 — The arrival of Head Coach Marty Schottenheimer signals the club's most dramatic uniform change in over 20 years. Schottenheimer asks and receives permission from Hunt to revert back to white pants on the road, a "white-on-white" look that had not been utilized by the Chiefs since '67. White belts also return to the club's pants after using red belts at various periods of the '70s and '80s. Kansas City reintroduces the white pants at Denver (9/10/89) and maintains this look on the road through the '99 season.

1991 — A sticker bearing the American Flag adorns the back of all NFL helmets to honor troops fighting in the Gulf War. The NFL Shield becomes a standard part of all NFL uniforms, appearing on the back of helmets, on the "v" of jerseys and on the left hip of pants.

1992 — The club wears a black panel with the white initials "WWD" on the upper left chest of its jersey in memory of Director of Player Personnel



Whitey Dovell, who passed away on May 11th. The team also paints the number "86" on the field at Arrowhead Stadium to honor the memory of Hall of Fame DT Buck Buchanan, who passed away on July 16th.

1994 — Solid fabric jerseys complete with "tackle twill" numerals and letters return, taking the place of mesh jerseys and heat-transfer characters. All NFL teams wear "NFL Diamond Anniversary" patches on their left upper chest in honor




of the league's 75th season. The Chiefs also wear a "35th Anniversary" patch on their right upper chest in celebration of



The patch features the AFL, Texans and Chiefs logos. It marks the first time in team history the club has worn two different patches in the same season. Kansas City also

the franchise's 35th season.

35th Anniversary



RB Marcus Allen (32), DE Neil Smith (90), T John Alt (76). QB Joe Montana (19) and LB Derrick Thomas (58) represented Chiefs in the Pro Bowl the following the '93 season. These '94 jerseys were

the first uniforms in team history to feature a pair of commemorative patches. Note that Smith, Alt and Thomas have made their own "fashion statements" by rolling up their sleeves. Three members of this quintet (Allen, Montana and Thomas) are in the Pro Football Hall of Fame, while Alt and Smith are all enshrined in the Chiefs Hall of Fame.

wears "Throwback" uniforms - replicas of the club's '63 attire - for games at Atlanta (9/18/94) and vs. St. Louis (9/25/94).

1999 — The club wears a "40th Anniversary" patch in honor of the franchise's 40th season. The patch features the AFL and Chiefs logos.



40th Anniversary Patch

2000 — The Chiefs wear a circular sticker bearing the

number "58" on the back of their helmets in memory of LB Derrick Thomas, who passed away



58 Sticker

on February 8th. Ever mindful of Stram's legacy and the franchise's glory days, Head Coach Gunther Cunningham receives Hunt's blessing to revert back to the red pants on the road. The resurrected red pants debut in a 23-22 win

at Denver (9/24/00) and remain part of the club's road attire.

2001 — A sticker bearing the American Flag returns to the back of all NFL helmets following the terrorist attacks of September 11th. The flag

reappears on Chiefs helmets



U.S. Flag Sticker

vs. the N.Y. Giants (9/23/01) and remains there to this day.

2002 — The Chiefs wear a "40th Anniversary in Kansas patch vs. Oakland (10/27/02), commemorating the franchise's 40th season in Mid-America. "The Scout" - Kansas 40th Anniversary in City's most recognizable civic icon - is prominently featured



KC Patch

on the patch along with Kansas City's downtown

skyline. The NFL Equipment Shield replaces the NFL Shield on jerseys and pants.

2004 — The Chiefs wear a "40" decal on their helmets vs. Carolina (9/19/04) in honor of former Arizona Cardinals S Pat Tillman. Tillman left the Cardinals prior to the 2002 season and became a member of the elite Army Ranger unit. He was killed in the line of



Pat Tillman Sticker

duty serving his country in Afghanistan on April 22, 2004.

2005 — The Chiefs wear a circular sticker on their helmets all season bearing the initials "HS" in honor of Hall of Fame Head Coach Hank Stram who passed away on July 4th. Stram compiled a 124-76-10 regular season record as the head coach of the Dallas Texans and



Hank Stram

the Kansas City Chiefs from '60-74. He guided the franchise to four AFL titles, two Super Bowl appearances and a victory in Super Bowl IV. One of the most distinguished gentlemen and unique



Fútbol Americano Sticker

personalities in pro football history, Stram's legacy was remembered all season with the "HS" decal. All NFL teams wear a "Fútbol Americano" decal on their helmets on the weekend of October 2nd to mark the NFL's first regular season game played outside of the United

States. Arizona defeated San Francisco by a 31-14 margin in that contest played at Mexico City's Estadio Azteca.

2006 — The Chiefs wear white jerseys and white pants on Opening Day vs. Cincinnati (9/10) in an effort to make the Bengals wear their dark uniforms on a potentially hot and muggy day. It marks the first time that even Founder Lamar Hunt can recall the club wearing the white-on-white uniform combination at home. The most recent time the club had dressed in such attire was in a road contest at Seattle (12/26/99). It was also the first time that the Chiefs had donned white jerseys at home since '80. While the premise is sound, the weather conditions aren't a factor in the contest with a kickoff temperature of 67

degrees under cloudy skies. After the passing of Hunt on December 13th, the Chiefs utilize a helmet decal for

the remainder of the season bearing the initials "LH" to honor the franchise's Founder.



Lamar Hunt Sticker

Kansas City first wears the helmet decal at San Diego (12/17). The club also reverts to the white jersey/white pants combination for its final two regular season road games and its postseason contest at Indianapolis (1/6/07). The move is in part to honor Hunt, who appreciated the "classic" look of that uniform combination.

2007 — Clark Hunt commissions a patch that the Chiefs wore on their uniforms in 2007 to honor his father's memory. The design of the patch is historically signficant. The patch prominently features the American Football



Lamar Hunt Patch

League logo to serve as a reminder of Hunt's formation of the AFL and the lasting impact the American Football League has made on the game of professional football. True to Hunt's humble spirit, the letters "LH" are subtly displayed on the patch, symbolizing the fact that the Chiefs Founder always put the best interests of the league ahead of his own. The patch is affixed on the left chest of both Kansas City's home and away jerseys, meaning this piece of woven symbolism will always be over the heart of every Chiefs player. Beginning with a game vs. San Diego (12/2/07), the Chiefs



Sean Taylor

and other NFL teams wear a #21 decal on their helmets for the final five games of the season to honor Washington Redskins S Sean Taylor. Taylor, who was coming off a Pro Bowl season in 2006 was killed in his home in Miami on November 26th.

2008 — On January 31st, Clark Hunt announces that the Lamar Hunt patch will become a permanent part of the Chiefs uniform, beginning with the 2008 NFL season. All NFL teams wear a patch to honor

the late Hall of Fame G Gene Upshaw on Kickoff Weekend. The former Executive Director of the NFL Players Association passed away on August 20th. Beginning with the Chiefs contest the following week vs.



Gene Upshaw Sticker

Oakland (9/14), a decal bearing Upshaw's initials is worn on all helmets for the remainder of the season.

2009 — On April 14th, the Chiefs unveil their "50th Anniversary" patch that was worn on the club's jerseys for 13 games in 2009. The patch features a gold 50, as well as a Chiefs logo and an outline of the State of Texas, representing the only two logos



50th Anniversary
Patch

that have ever appeared on the franchise's helmets.

Kansas City wears replicas of the club's '62 Dallas Texans attire for AFL Legacy Games vs. Dallas (10/11), vs. San Diego (10/25) and at Oakland

(11/15). The look is completed with replica Texans helmets that feature gray facemasks and a Texas-shaped decal with a gold star on Dallas. Jerseys for these three AFL Rivalry games feature a special "AFL 50th Anniversary" patch, featuring the original American Football League logo.



AFL 50th Anniversary Patch

2012 — On April 3rd, Nike became the National Football League's exclusive maker of licensed on-field apparel. With the transition to Nike, the club made a few changes to the looks of the traditional Chiefs uniforms. The numbers on the new uniforms moved from the jersey sleeve to the top of the shoulder while the traditionall stripe on the sleeve increased in thickness.

2013 — As a sign of new energy at Arowhead Stadium, Head Coach Andy Reid receives permission from Chairman and CEO Clark Hunt to have the team wear red pants with its home red tops in the 2013 home opener against Dallas (9/15). It marks the first time in franchise history that the team wore the red-on-red uniform combination. For the team's postseason game at Indianapolis (1/4), the Chiefs captains donned "C" patches on their jerseys.

2015 — For the team's final four regular season games, the Chiefs wore white jerseys with white pants and red socks for the first time since 1994. It was the first time the team wore white pants and white jerseys in the regular season since Week 10 in 2012. The Chiefs also brought back the "C" patches for the two postseason games for the first time since the 2013 postseason.



Chiefs S Eric Berry enters the field in the Chiefs all-red home uniforms during player introductions prior to kickoff.

"I love the red-on-red, that was a big deal. It was a surprise. Coach came in with a picture of it and we were so excited when we found out we were wearing all red. I think

that added a little more energy to us coming out and playing." Berry said after the game.

RED-ON-RED UNIFORM HISTORY

Date 9/15/13 9/29/14 11/30/14 9/17/15	Opponent vs. Dallas vs. New England vs. Denver vs. Denver	Resul W, 17- W, 41- L, 29-1 L, 31-2
12/8/16	vs. Oakland	W, 21-

ORIGIN OF THE TERM "SUPER BOWL"



Lamar Hunt left an indelible mark on professional football. While Hunt made many lasting contributions to the game, part of his legacy will be his "accidental" naming of pro football's most important contest, the Super Bowl. As the story has been told and retold over the years, some of the facts have gotten lost along the way. Here are some of the most important elements of the tale in how the Super Bowl got its name...

 After the AFL-NFL merger was announced in June of 1966, Commissioner Pete Rozelle appointed a committee consisting of himself, Lamar Hunt (Kansas City), Tex Schramm (Dallas) and two other owners from each league (AFL & NFL) to firm up the details of the merger agreement.



Pete Rozelle and Lamar Hunt both played pivotal roles in shaping professional football.

- At one of those initial merger meetings, there was a discussion about the date of the game. As the committee discussed the championship game (which ultimately became referenced as the Super Bowl), there was some confusion on whether the parties were discussing the respective AFL and NFL title games or the game between the two leagues. It was then that Hunt first recalled saying, "You know, the last game, the final game . . . the Super Bowl."
- The "inspiration" for Hunt's whimsical suggestion was the high-bouncing "Super Ball" produced by the Wham-O company. Lamar's wife, Norma, had previously purchased one for each of the Hunt children (Lamar, Jr., Clark and Sharron) and the toy had become somewhat of a craze in the Hunt household and many other homes across the country.
- Hunt was later quoted as saying, "Nobody ever said let's make that the name of the game. Far from it, we all agreed it was far too corny to be the name of the new title game."
- In a letter from Hunt to Rozelle on July 25, 1966, Hunt urged the commissioner to "coin a phrase" for the title game between the two leagues. In the letter, Hunt said, "I have kiddingly called it the Super Bowl, which can obviously be improved upon."
- Rozelle agreed with Hunt's suggestion since he had a particular disdain for the term "super." According to longtime NFL executive Don Weiss, Rozelle was a former PR man who had a keen appreciation of grammar. In Rozelle's

- book, "super" was the equivalent of "gee whiz" or "neat." He believed that the term "Super Bowl" had no sophistication whatsoever.
- Rozelle was initially inclined to call the game the "Pro Bowl," but that moniker was already assigned to the NFL's annual all-star contest.
- In the years leading up to the merger, many members of the media had billed a possible championship match-up between the two rival leagues as a "World Series of Football," but Rozelle clearly did not want to have his game associated with baseball.
- After much consternation and debate, Rozelle eventually dubbed the title contest between the two leagues as "The AFL-NFL World Championship Game." However, Hunt's whimsical, off-the-cuff comment had taken root. In the weeks leading up to the game, headline writers had already adapted Hunt's two-word title over the much more verbose official moniker for the game. The TV networks billed the game as "Super Sunday" and even NFL Films tagged their film reels as being designated for the "Super Bowl."
- After the first two "AFL-NFL World Championship Games," the term "Super Bowl" was officially adopted by Commissioner Rozelle and the NFL. The first game to officially be designated as the Super Bowl at the time it was played was Super Bowl III between the AFL's Jets and the NFL's Colts. The first two championship games were retroactively named Super Bowls I & II.



Hank Stram and Vince Lombardi exchange pleasantries prior to Super Bowl I.

Note: Information and accounts from various sources were used in this synopsis, including an article from the Super Bowl XL game program by Michael MacCambridge entitled: "The Start of Something Super."

HEAD COACHING HISTORY



Andy Reid

Hired: January 4, 2013

Chiefs Head Coach: 5th Season NFL Head Coach: 19th Season

Chiefs Reg. Season Record: 43-21 (.672) Chiefs Postseason Record: 1-3 (.250) NFL Reg. Season Record: 173-114-1 (.602) NFL Postseason Record: 11-12 (.478) Total NFL Record: 184-126-1 (.592)




Stram 1960-74 124-76-10 (.614)



Paul Wiggin1975-77
11-24-0 (.314)



Tom Bettis1977
1-6-0 (.143)



Levy 1978-82 31-42-0 (.425)



John Mackovic 1983-86 30-34-0 (.469)



Frank Gansz 1987-88 8-22-1 (.274)



Marty Schottenheimer 1989-98 101-58-1 (.634)



Gunther Cunningham1999-00
16-16-0 (.500)



Dick Vermeil2001-05
44-36-0 (.550)



Herm Edwards 2006-08 15-33-0 (.313)



Todd Haley2009-11
19-26-0 (.422)



Romeo Crennel 2011-2012 4-15-0 (.210)

KANSAS CITY CHIEFS



12-4 • 1st AFC West • Andy Reid

			Preseason (2-2)
8/13	L	34-19	SEATTLE
8/20	L	14-13	at Los Angeles Rams 80,782
8/27	W	34-10	at Chicago 61,681
9/1	W	24-17	GREEN BAY 70,155
		Re	gular Season (12-4)
9/11	W	33-27 OT	SAN DIEGO 73,238
9/18	L	12-19	at Houston
9/25	W	24-3	N.Y. JETS 71,587
10/2	L	14-43	at Pittsburgh 61,278
10/16	W	26-10	at Oakland54,211
10/23	W	27-21	NEW ORLEANS 76,282
10/30	W	30-14	at Indianapolis 65,417
11/6	W	19-14	JACKSONVILLE 73,294
11/13	W	20-17	at Carolina74,181
11/20	L	17-19	TAMPA BAY72,277
11/27	W	30-27	at Denver OT 76,819
12/4	W	29-28	at Atlanta 69,879
12/8	W	21-13	OAKLAND75,191
12/18	L	17-19	TENNESSEE 68,084
12/25	W	33-10	DENVER 76,671
1/1	W	37-27	at San Diego 54,915
4/45			Divisional Playoff Game
1/15	L	16-18	PITTSBURGH 75,678

REGULAR STARTERS

REGUEAR GIARTERO									
	OFFENSE		DEFENSE						
WR	Jeremy Maclin	LE	Jaye Howard						
LT	Eric Fisher	NT	Dontari Poe						
LG	Zach Fulton	RE	Chris Jones						
С	Mitch Morse	LOLB	Dee Ford						
RG	Laurent Duvernay-Tardif	LILB	Derrick Johnson						
RT	Mitchell Schwartz	RILB	Ramik Wilson						
TE	Travis Kelce	ROLB	Frank Zombo						
TE	Demetrius Harris	LCB	Marcus Peters						
WR	Chris Conley	RCB	Steven Nelson						
QB	Alex Smith	SS	Eric Berry						
RB	Spencer Ware	FS	Ron Parker						
K	Cairo Santos	Р	Dustin Colquitt						
	PRO BOWLERS IN BOLD								

	CO	ICA REN	***		TION		E			
West	t Divi	sion			West	Divi	sion			
	W	L	Т	Pct.		W	L	Т	Pct.	
Kansas City	12	4	0	.750	Seattle	10	5	1	.656	
Oakland	12	4	0	.750	Arizona	7	8	1	.469	
Denver	9	7	0	.563	Los Angeles	4	12	0	.250	
San Diego	5	11	0	.313	San Francisco	2	14	0	.125	
North	n Div	ision	1		North	Div	ision			
	W	L	Т	Pct.		W	L	Т	Pct.	
Pittsburgh	11	5	0	.688	Green Bay	10	6	0	.625	
Baltimore	8	8	0	.500	Detroit	9	7	0	.563	
Cincinnati	6	9	1	.406	Minnesota	8	8	0	.500	
Cleveland	1	15	0	.063	Chicago	3	13	0	.188	
East	Divi	sion			East Division					
	W	L	Т	Pct.		W	L	Т	Pct.	
New England	14	2	0	.875	Dallas	13	3	0	.813	
Miami	10	6	0	.625	N.Y. Giants	11	5	0	.688	
Buffalo	7	9	0	.438	Washington	8	7	1	.531	
N.Y. Jets	5	11	0	.313	Philadelphia	7	9	0	.438	
South	h Div	isior	1		South	n Div	ision	1		
Houston	9	7	0	.563	Atlanta	11	5	0	.688	
Tennessee	9	7	0	.563	Tampa Bay	9	7	0	.563	
Indianapolis	8	8	0	.500	New Orleans	7	9	0	.438	
Tennessee	3	13	0	.188	Carolina	6	10	0	.375	
AFC	Chan	npio	nshi	p: New	England 36, Pitts	sburg	gh 17			
NF	C CI	namp	ion	ship: At	llanta 44, Green	Bay ?	Ź1			
Sup	er B	owl l	LI: N	lew Eng	gland 34, Atlanta	28 (0	OT)			

	TEAI	N STATIST	rice		
	IEAI	N STATIST	CHIE	FS	OPP.
TOTAL FIRST DOWNS					342 102
Rushing					209
Penalty			22		31
3rd Down: Made/Att 3rd Down Pct					96/222 43.2
4th Down: Made/Att					10/20
4th Down Pct					50.0
TOTAL NET YARDS Avg. Per Game					5,896 368.5
Total Plays			990		1,063
Avg. Per Play					5.5 1,938
Avg. Per Game					121.1
Total Rushes					437
NET YARDS PASSING Avg. Per Game					3,958 247.4
Sacked/Yards Lost			32/174		28/162
Gross Yards					4,120 598/350
Completion Pct					58.5
Had Intercepted			8		18
PUNTS/AVERAGE NET PUNTING AVG					69/44.6 34.2
PENALTIES/YARDS			109/848		109/797
FUMBLES/BALL LOST					27/15
TOUCHDOWNS					34 10/23
Defensive/Kicking Game			8		1
TIME OF POSSESSION			29:59		30:01
SCORE BY PERIODS	1	2 3	3 4	OT	Total
	8	117 61		12	389
	'6 VIDI	103 44 I AL STATI		3	311
ושאוו	VIDU	PASSING	31103		
0 "	Att.	Cmp. Yds.		Int LG	Rating
Smith	489	328 3,502	67.1 15	8 80t 0 49	91.2
Foles	55 1	36 410 1 2	65.5 3 100.0 1	0 49 0 2t	105.9 118.8
Maclin	<u>i</u>	0 0	0.0 0	0	39.6
CHIEFS TOTAL	546	365 3,914	66.8 19	8 80t	93.2
Opp. Total	598	350 4,120	58.5 23	18 76t	79.8
	No.	SS RECEIVING Yds.	Avg.	LG	TD
Kelce	85	1,125	13.2	80t	4
Hill		593	9.7	49	6
Maclin		536	12.2	44	2
Conley		530 447	12.0 13.5	39 46t	0 2
Wilson			9.0		
TTIIGUII		279		42	2
West		279 188	6.7	42 28	2
West	28 17	188 123	6.7 7.2	28 13	2 1
West	28 17 7	188 123 35	6.7 7.2 5.0	28 13 15	2 1 0
West	28 17	188 123 35 11	6.7 7.2 5.0 2.8	28 13 15 6	2 1 0 0
West Harris Thomas Sherman Davis	28 17 7 4 3	188 123 35	6.7 7.2 5.0	28 13 15	2 1 0
West Harris Thomas Sherman Davis Travis Charles	28 17 7 4 3 3	188 123 35 11 21 15	6.7 7.2 5.0 2.8 7.0 5.0 7.0	28 13 15 6 11	2 1 0 0 0 0
West	28 17 7 4 3 3 2 2	188 123 35 11 21 15 14 -1	6.7 7.2 5.0 2.8 7.0 5.0 7.0 -0.5	28 13 15 6 11 6 16	2 1 0 0 0 0 0
West	28 17 7 4 3 3 2 2	188 123 35 11 21 15 14 -1	6.7 7.2 5.0 2.8 7.0 5.0 7.0 -0.5 3.0	28 13 15 6 11 6 16 0 3	2 1 0 0 0 0 0 0
West	28 17 7 4 3 3 2 2	188 123 35 11 21 15 14 -1	6.7 7.2 5.0 2.8 7.0 5.0 7.0 -0.5	28 13 15 6 11 6 16	2 1 0 0 0 0 0
West Harris. Thomas Sherman Davis Travis. Charles O'Shaughnessy A.Smith E.Fisher. CHIEFS TOTAL.	28 17 7 4 3 3 2 2 1 0	188 123 35 11 21 15 14 -1 3 -5	6.7 7.2 5.0 2.8 7.0 5.0 7.0 -0.5 3.0 0	28 13 15 6 11 6 16 0 3 -5	2 1 0 0 0 0 0 0 0 0
West Harris. Thomas Sherman Davis. Travis. Charles O'Shaughnessy A.Smith E.Frisher	28 17 7 4 3 3 2 2 1 0	188 123 35 11 21 15 14 -1 3 -5	6.7 7.2 5.0 2.8 7.0 5.0 7.0 -0.5 3.0	28 13 15 6 11 6 16 0 3 -5	2 1 0 0 0 0 0 0 0
West Harris. Thomas Sherman Davis. Travis. Charles O'Shaughnessy A.Smith E.Fisher. CHIEFS TOTAL. Opp. Total	28 17 7 4 3 3 2 2 1 0	188 123 35 11 21 15 14 -1 3 -5 3 3,914 4,120 RUSHING	6.7 7.2 5.0 2.8 7.0 5.0 7.0 -0.5 3.0 0	28 13 15 6 11 6 16 0 3 -5	2 1 0 0 0 0 0 0 0 0 0 0 0 0 0 0 0 0 0 0
West Harris. Thomas Sherman Davis Travis. Charles O'Shaughnessy A.Smith E.Fisher. CHIEFS TOTAL. Opp. Total Ware	28 17 7 4 3 3 2 2 1 0 365 350 No. 214	188 123 35 11 21 15 14 -1 3 -5 3,914 4,120 RUSHING Yds. 921	6.7 7.2 5.0 2.8 7.0 5.0 7.0 -0.5 3.0 0	28 13 15 6 11 6 16 0 3 -5 80t 76t	2 1 0 0 0 0 0 0 0 0 0 0 0 7 7 7 7 7 7 7 7
West Harris Thomas Sherman Davis Travis Charles O'Shaughnessy A.Smith E.Fisher CHIEFS TOTAL Opp. Total Ware West	28 17 7 4 3 3 2 2 1 0 365 350 No. 214 88	188 123 35 11 21 15 14 -1 3 -5 3,914 4,120 RUSHING Yds. 921 293	6.7 7.2 5.0 2.8 7.0 5.0 7.0 -0.5 3.0 0 10.7 11.8 Avg. 4.3 3.3	28 13 15 6 11 6 16 0 3 -5 80t 76t LG 46 28	2 1 0 0 0 0 0 0 0 0 0 0 0 0 0 0 7 7 7 7 7
West Harris. Thomas Sherman Davis Travis. Charles O'Shaughnessy A.Smith E.Fisher. CHIEFS TOTAL. Opp. Total Ware	28 17 7 4 3 3 2 2 1 0 365 350 No. 214 88 24	188 123 35 11 21 15 14 -1 3 -5 3,914 4,120 RUSHING Yds. 921	6.7 7.2 5.0 2.8 7.0 5.0 7.0 -0.5 3.0 0	28 13 15 6 11 6 16 0 3 -5 80t 76t	2 1 0 0 0 0 0 0 0 0 0 0 0 7 7 7 7 7 7 7 7
West Harris. Thomas Sherman Davis. Travis. Charles O'Shaughnessy. A.Smith E.Fisher CHIEFS TOTAL. Opp. Total Ware West Hill Smith Wilson	28 17 7 4 3 3 2 2 1 0 365 350 No. 214 88 24 48 2	188 123 35 11 21 15 14 -1 3 -5 3,914 4,120 RUSHING Yds. 921 293 267 134 50	6.7 7.2 5.0 2.8 7.0 5.0 7.0 -0.5 3.0 0 10.7 11.8 Avg. 4.3 3.3 11.1 2.8 25.0	28 13 15 6 11 6 16 0 3 -5 80t 76t LG 46 28 70t 24 55t	2 1 0 0 0 0 0 0 0 0 0 0 0 0 0 7 7 7 7 7 7
West Harris. Thomas Sherman Davis Travis. Charles O'Shaughnessy A.Smith E.Fisher. CHIEFS TOTAL. Opp. Total Ware West Hill Smith Smith Wilson Charles	28 17 7 4 3 3 2 2 1 0 365 350 No. 214 88 24 48 2 12	188 123 35 11 21 15 14 -1 3 -5 3,914 4,120 RUSHING Yds. 921 293 267 134 50 40	6.7 7.2 5.0 2.8 7.0 5.0 7.0 -0.5 3.0 0 10.7 11.8 Avg. 4.3 3.3 11.1 2.8 25.0 3.3	28 13 15 6 11 6 16 0 3 -5 80t 76t LG 46 28 70t 24 55t 17	2 1 0 0 0 0 0 0 0 0 0 0 0 0 7 7 7 7 7 7 7
West Harris. Thomas Sherman Davis Travis. Charles O'Shaughnessy A.Smith E.Fisher CHIEFS TOTAL. Opp. Total Ware West Hill Smith Wilson Charles Thomas	28 17 7 4 3 3 2 2 1 0 365 350 No. 214 88 24 48 2 12 4	188 123 35 11 21 15 14 -1 3 -5 3,914 4,120 RUSHING Yds. 921 293 267 134 50 40 29	6.7 7.2 5.0 2.8 7.0 5.0 7.0 -0.5 3.0 0 10.7 11.8 Avg. 4.3 3.3 11.1 2.8 25.0 3.3 7.3	28 13 15 6 11 6 16 0 3 -5 80t 76t LG 46 28 70t 24 55t 17 23	2 1 0 0 0 0 0 0 0 0 0 0 0 7 23 7 7 7 7 1 3 5 1 1 1 1 1 1 1 1 1 1 1 1 1 1 1 1 1
West Harris. Thomas Sherman Davis Travis. Charles O'Shaughnessy A.Smith E.Fisher. CHIEFS TOTAL. Opp. Total Ware West Hill Smith Smith Wilson Charles	28 17 7 4 3 3 2 2 1 0 365 350 No. 214 88 24 48 2 12 4	188 123 35 11 21 15 14 -1 3 -5 3,914 4,120 RUSHING Yds. 921 293 267 134 50 40	6.7 7.2 5.0 2.8 7.0 5.0 7.0 -0.5 3.0 0 10.7 11.8 Avg. 4.3 3.3 11.1 2.8 25.0 3.3	28 13 15 6 11 6 16 0 3 -5 80t 76t LG 46 28 70t 24 55t 17	2 1 0 0 0 0 0 0 0 0 0 0 0 0 7 7 7 7 7 7 7
West Harris. Thomas Sherman Davis. Travis. Charles O'Shaughnessy. A.Smith E.Fisher CHIEFS TOTAL. Opp. Total Ware West Hill Smith Wilson Charles Thomas Davis. Poe Maclin	28 17 7 4 4 3 3 2 2 1 0 0 365 350 No. 214 48 24 48 2 12 4 13 1 1 1	188 123 35 11 21 15 14 -1 3 -5 3,914 4,120 RUSHING Yds. 921 293 267 134 50 40 29 29 23 1 -1	6.7 7.2 5.0 2.8 7.0 5.0 7.0 -0.5 3.0 0 10.7 11.8 Avg, 4.3 3.3 11.1 2.8 25.0 3.3 7.3 1.8 1.0 -1.0	28 13 15 6 11 6 16 0 3 -5 80t 76t 28 70t 24 55t 17 23 6 1t -1	2 1 0 0 0 0 0 0 0 0 0 0 0 0 0 0 0 0 0 0
West Harris. Thomas Sherman Davis Travis. Charles O'Shaughnessy. A.Smith E.Fisher. CHIEFS TOTAL. Opp. Total Ware West Hill Smith Wilson Charles Thomas Davis Poe Maclin Foles	28 17 7 4 3 3 3 2 2 2 1 0 0 No. 214 88 24 44 48 13 11 11 14	188 123 35 11 21 15 14 -1 3 -5 3,914 4,120 RUSHING Yds. 921 293 267 134 50 40 29 23 1 1 -1	6.7 7.2 5.0 2.8 7.0 5.0 7.0 -0.5 3.0 0 10.7 11.8 Avg. 4.3 3.3 11.1 2.8 25.0 3.3 7.3 1.8 1.0 -1.0	28 13 15 6 11 6 16 0 3 -5 80t 76t 28 70t 24 55t 17 23 6 1t -1 -1	2 1 0 0 0 0 0 0 0 0 0 0 0 0 0 0 0 0 7
West Harris. Thomas Sherman Davis Travis. Charles O'Shaughnessy A.Smith E.Fisher. CHIEFS TOTAL. Opp. Total Ware West Hill Smith Wilson Charles Thomas Davis Poe Maclin Foles Kelce	28 17 7 4 3 3 2 2 1 0 No. 214 488 244 488 2 12 4 13 1 1 1	188 123 35 11 21 15 14 -1 3 -5 3,914 4,120 RUSHING Yds. 921 293 267 134 50 40 29 23 1 1 -1 -4 -5	6.7 7.2 5.0 2.8 7.0 5.0 7.0 -0.5 3.0 0 10.7 11.8 Avg. 4.3 3.3 11.1 2.8 25.0 3.3 7.3 1.8 1.0 -1.0 -1.0 -5.0	28 13 15 6 11 6 16 0 3 -5 80t 76t LG 46 28 70t 24 55t 17 23 6 1t -1 -1 -1 -5	2 1 0 0 0 0 0 0 0 0 0 0 0 0 0 0 0 0 0 0
West Harris. Thomas Sherman Davis Travis. Charles O'Shaughnessy A.Smith E.Fisher CHIEFS TOTAL. Opp. Total Ware West Hill Smith Wilson Charles Thomas Davis Poe Maclin Foles Kelce CHIEFS TOTAL.	28 17 7 4 3 3 3 2 2 1 0 365 350 No. 214 48 24 48 21 13 1 1 1 4 1 4 4 4 4 4 4 4 4 4 4 4 4 4	188 123 35 11 21 15 14 -1 3 -5 3,914 4,120 RUSHING Yds. 921 293 267 134 50 40 29 23 1 -1 -4 -5 1,748	6.7 7.2 5.0 2.8 7.0 5.0 7.0 -0.5 3.0 0 10.7 11.8 Avg. 4.3 3.3 11.1 2.8 25.0 3.3 7.3 1.8 1.0 -1.0 -5.0 4.2	28 13 15 6 11 6 16 0 3 -5 80t 76t LG 46 28 70t 24 55t 17 23 6 1t -1 -5 70t	2 1 0 0 0 0 0 0 0 0 0 0 0 0 0 0 0 0 0 0
West Harris. Thomas Sherman Davis. Travis. Charles O'Shaughnessy. A.Smith E.Fisher CHIEFS TOTAL. Opp. Total Ware West Hill Smith Wilson Charles Thomas Davis. Poe Maclin Foles Kelce CHIEFS TOTAL. Opp. Total	28 17 7 4 3 3 3 2 2 1 0 0 88 24 4 88 2 12 4 13 1 1 1 4 4 2 4 7 7 7 7 7 7 7 7 7 7 7 7 7 7 7 7	188 123 35 11 21 15 14 -1 3 -5 3,914 4,120 RUSHING Yds. 921 293 267 134 50 40 29 23 1 -1 -4 -5 1,748 1,938 AM LEADERS	6.7 7.2 5.0 2.8 7.0 5.0 7.0 -0.5 3.0 0 10.7 11.8 Avg, 4.3 3.3 11.1 2.8 25.0 3.3 7.3 1.8 1.0 -1.0 -1.0 -5.0 4.2 4.4	28 13 15 6 11 6 16 0 3 -5 80t 76t 28 70t 24 55t 17 23 6 1t -1 -1 -5 70t	2 1 0 0 0 0 0 0 0 0 0 0 0 0 0 0 0 0 0 0
West Harris. Thomas Sherman Davis Travis. Charles O'Shaughnessy A.Smith E.Fisher CHIEFS TOTAL Opp. Total Ware West Hill Smith Wilson Charles Thomas Davis Poe Maclin Foles Kelce CHIEFS TOTAL Opp. Total Scoring: Cairo Santos	28 17 7 4 3 3 3 2 2 1 0 365 350 No. 214 48 2 4 13 1 1 1 4 4 1 4 4 2 4 7 4 7 4 7 7 7 7 7 7 7 7 7 7 7 7	188 123 35 11 21 15 14 -1 3 -5 3,914 4,120 RUSHING Yds. 921 293 267 134 50 40 29 23 1 -1 -4 -5 1,748 1,938 AM LEADERS	6.7 7.2 5.0 2.8 7.0 5.0 7.0 -0.5 3.0 0 10.7 11.8 Avg. 4.3 3.3 11.1 2.8 25.0 3.3 7.3 1.8 1.0 -1.0 -5.0 4.2 4.4 129 pts;	28 13 15 6 11 6 16 0 3 -5 80t 76t LG 46 28 70t 24 55t 17 23 6 1t -1 -5 70t 44 36 70t	2 1 0 0 0 0 0 0 0 0 0 0 0 0 0 0 0 0 0 0
West Harris. Thomas Sherman Davis Travis Charles O'Shaughnessy A.Smith E.Fisher CHIEFS TOTAL Opp. Total Ware West Hill Smith Wilson Charles Thomas Davis Poe Maclin Foles Kelce CHIEFS TOTAL Opp. Total	28 17 7 4 3 3 3 2 2 1 0 No. 214 48 88 24 4 13 1 1 1 4 1 1 4 1 7 Co.	188 123 35 11 21 15 14 -1 3 -5 3,914 4,120 RUSHING Yds. 921 293 267 134 50 40 29 23 1 -1 -4 -5 1,748 1,938 AM LEADERS	6.7 7.2 5.0 2.8 7.0 5.0 7.0 -0.5 3.0 0 10.7 11.8 Avg. 4.3 3.3 11.1 2.8 25.0 3.3 7.3 1.8 1.0 -1.0 -5.0 4.2 4.4 129 pts;	28 13 15 6 11 6 16 0 3 -5 80t 76t LG 46 28 70t 24 55t 17 23 6 1t -1 -1 -5 70t 44 36 PATs.	2 1 0 0 0 0 0 0 0 0 0 0 0 0 0 0 0 0 0 0
West Harris. Thomas Sherman Davis Travis Charles O'Shaughnessy A.Smith E.Fisher CHIEFS TOTAL. Opp. Total Ware West Hill Smith Wilson Charles Thomas Davis Poe Maclin Foles Kelce CHIEFS TOTAL. Opp. Total	28 17 7 4 3 3 3 2 2 1 0 No. 214 48 88 24 4 13 1 1 1 4 1 1 4 1 7 Co.	188 123 35 11 21 15 14 -1 3 -5 3,914 4,120 RUSHING Yds. 921 293 267 134 50 40 29 23 1 -1 -4 -5 1,748 1,938 AM LEADERS	6.7 7.2 5.0 2.8 7.0 5.0 7.0 -0.5 3.0 0 10.7 11.8 Avg. 4.3 3.3 11.1 2.8 25.0 3.3 7.3 1.8 1.0 -1.0 -5.0 4.2 4.4 129 pts;	28 13 15 6 11 6 16 0 3 -5 80t 76t LG 46 28 70t 24 55t 17 23 6 1t -1 -1 -5 70t 44 36 PATs.	2 1 0 0 0 0 0 0 0 0 0 0 0 0 0 0 0 0 0 0
West Harris. Thomas Sherman Davis Travis Charles O'Shaughnessy A.Smith E.Fisher CHIEFS TOTAL Opp. Total Ware West Hill Smith Wilson Charles Thomas Davis Poe Maclin Foles Kelce CHIEFS TOTAL Opp. Total	28 17 7 4 3 3 3 2 2 1 0 No. 214 48 88 24 4 13 1 1 1 4 1 1 4 1 7 Co.	188 123 35 11 21 15 14 -1 3 -5 3,914 4,120 RUSHING Yds. 921 293 267 134 50 40 29 23 1 -1 -4 -5 1,748 1,938 AM LEADERS	6.7 7.2 5.0 2.8 7.0 5.0 7.0 -0.5 3.0 0 10.7 11.8 Avg. 4.3 3.3 11.1 2.8 25.0 3.3 7.3 1.8 1.0 -1.0 -5.0 4.2 4.4 129 pts;	28 13 15 6 11 6 16 0 3 -5 80t 76t LG 46 28 70t 24 55t 17 23 6 1t -1 -1 -5 70t 44 36 PATs.	2 1 0 0 0 0 0 0 0 0 0 0 0 0 0 0 0 0 0 0
West Harris Thomas Sherman Davis Travis Charles O'Shaughnessy A Smith E.Fisher CHIEFS TOTAL Opp. Total Ware West Hill Smith Wilson Charles Thomas Davis Poe Maclin Foles Kelce CHIEFS TOTAL Opp. Total	28 17 7 4 3 3 3 2 2 1 0 No. 214 48 88 24 4 13 1 1 1 4 1 1 4 1 7 Co.	188 123 35 11 21 15 14 -1 3 -5 3,914 4,120 RUSHING Yds. 921 293 267 134 50 40 29 23 1 -1 -4 -5 1,748 1,938 AM LEADERS	6.7 7.2 5.0 2.8 7.0 5.0 7.0 -0.5 3.0 0 10.7 11.8 Avg. 4.3 3.3 11.1 2.8 25.0 3.3 7.3 1.8 1.0 -1.0 -5.0 4.2 4.4 129 pts;	28 13 15 6 11 6 16 0 3 -5 80t 76t LG 46 28 70t 24 55t 17 23 6 1t -1 -1 -5 70t 44 36 PATs.	2 1 0 0 0 0 0 0 0 0 0 0 0 0 0 0 0 0 0 0



11-5 • 2nd AFC West • Andy Reid

			Preseason (4-0)
8/15	W	34-19	at Arizona
8/21	W	14-13	SEATTLE71,915
8/28	W	34-10	TENNESSEE 69,813
9/3	W	24-17	at St. Louis 37,616
			Regular Season (11-5)
9/13	W	27-20	at Houston
9/17	L	24-31	DENVER 76,404
9/28	L	28-38	at Green Bay (Mon.) 78,214
10/4	L	21-36	at Cincinnati 57,498
10/11	L	17-18	CHICAGO 75,799
10/18	L	10-16	at Minnesota 52,480
10/25	W	23-13	PITTSBURGH
11/1	W	45-10	DETROIT83,624
11/15	W	29-13	at Denver 76,973
11/22	W	33-3	at San Diego 65,837
11/29	W	30-22	BUFFALO 72,493
12/6	W	34-20	at Oakland55,010
12/13	W	10-3	SAN DIEGO 72,314
12/20	W	34-14	at Baltimore 70,791
12/27	W	17-13	CLEVELAND 69,115
1/3	W	23-17	OAKLAND
		AFC	Wild Card Playoff Game
1/9	W	30-0	at Houston 71,800
		AFC	Divisional Playoff Game
1/16	L	20-27	at New England 66,829

REGULAR STARTERS

	OFFENSE		DEFENSE						
WR	Jeremy Maclin	LE	Jaye Howard						
LT	Eric Fisher	NT	Dontari Poe						
LG	Jeff Allen	RE	Allen Bailey						
С	Mitch Morse	LOLB	Justin Houston						
RG	Laurent Duvernay-Tardif	LILB	Derrick Johnson						
RT	Jah Reid	RILB	Josh Mauga						
TE	Travis Kelce	ROLB	Tamba Hali						
TE	Demetrius Harris	LCB	Marcus Peters						
WR	Albert Wilson	RCB	Sean Smith						
QB	Alex Smith	SS	Ron Parker						
RB	Charcandrick West	FS	Eric Berry						
K	Cairo Santos	Р	Dustin Colquitt						
	PPO ROWI EPS IN ROLD								

		MER NFEI		***		TION			
Wes	t Divi	ision			West	Divi	sion		
	W	L	Т	Pct.		W	L	Т	Pct.
Denver	12	4	0	.750	Arizona	13	3	0	.813
Kansas City	11	5	0	.688	Seattle	10	6	0	.625
Oakland	7	9	0	.438	St. Louis	7	9	0	.438
San Diego	4	12	0	.250	San Francisco	5	11	0	.313
Norti					North				
	W	L	Т	Pct.		W	L	Т	Pct.
Cincinnati	12	4	0	.750	Minnesota	11	5	0	.688
Pittsburgh	10	6	0	.625	Green Bay	10	6	0	.625
Baltimore	5	11	0	.313	Detroit	7	9	0	.438
Cleveland	3	13	0	.188	Chicago	6	10	0	.375
East	Divi				East Division				
	W	L	Т	Pct.		W	L	Т	Pct.
New England		4	0	.750	Washington	9	7	0	.563
N.Y. Jets	10	6	0	.625	Philadelphia	7	9	0	.438
Buffalo	8	8	0	.500	N.Y. Giants	6	10	0	.375
Miami	6	10	0	.375	Dallas	4	12	0	.250
Sout					South				
Houston	9	7	0	.563	Carolina	15	1	0	.938
Indianapolis	8	8		.500	Atlanta	8	8	0	.500
Jacksonville	5	11	0	.313	New Orleans	7	9	0	.438
Tennessee	3	13	0	.188	Tampa Bay	6	10	0	.375
					nver 20, New Eng				
N					Carolina 49, Arizo		5		
1	Sun	er B	owl	50: Dei	nver 24 Carolina	1()			

TFΔI		

TEAM STATISTICS								
TOTAL FIRST DOWNS						FS		<i>OPP.</i> 313
Rushing					. 116			86
Passing								193 34
3rd Down: Made/Att								72/217
3rd Down Pct					38.2			33.2
4th Down: Made/Att 4th Down Pct								13/27 48.1
TOTAL NET YARDS								5,269
Avg. Per Game				3	31.2			329.3
Total Plays								1,037
Avg. Per Play					. 5.5			5.1 1,571
Avg. Per Game				1	27.8			98.2
Total Rushes					436			383
NET YARDS PASSING Avg. Per Game								3,698 231.1
Sacked/Yards Lost								47/290
Gross Yards								3,988
Att./Completions								607/349 57.5
Had Intercepted					7			22
PUNTS/AVERAGE				75	44.4			78/44.7
NET PUNTING AVG PENALTIES/YARDS								39.3 110/941
FUMBLES/BALL LOST								19/7
TOUCHDOWNS								34
Rushing/Passing Defensive/Kicking Game				1	9/20			7/25 2
TIME OF POSSESSION								29:05
								20.00
	1	2	,	3	4 15	(ΣŢ	Total 405
	5	132 70			1 5 37		0 0	405 287
		JAL S	STAT	ISTIC				
		PASS	ING					D. (1)
Cuaith	Att. 470	Cmp.		Pct.		Int	LG 80t	Rating
Smith	470	307	3,488 4	65.3 100.0	20	7 0	6	95.4 79.2
Santos		1	3	100.0	0	0	3	79.2
CHIEFS TOTAL	473		3,493	65.5	20	7	80t	95.4
Opp. Total	607		3,988	57.5	25	22	55t	76.0
		SS RE		-			_	
Maclin	No . 87		Yds. .088	Avg 12.		ı	-G 61	TD
Maclin	72	- 1	,000 875	12.			42t	8 5
Wilson	35		451	12.			44t	2
Charles	21		177	8.			26	1
West	20		214	10.			80t	1
Conley	17		199	11.	7		44	1
Thomas	17		140	8.			36	1
Avant	15		119	7.			20	0
Harris	7		74 07	10.			25	1
O'Shaughnessy	6 6		87 5	14. 0.			30 5	0 0
Sherman	4		34	8.			18	0
Davis	2		24	12.			12	Ö
B. Parker	1		6	6.			6	0
CHIEFS TOTAL Opp. Total			, 493 ,988	11. 11.			80t 55t	20 25
	010	RUSH					001	20
	No.		Yds.	Avg		I	_G	TD
West	160		634	4.			38t	4
A. Smith	84		498	5.			49	2
Ware	72 71		403	5.			52	6 4
Charles	71 28		364 72	5. 2.			34t 10	1
Thomas	9		34	3.			13	1
Wilson	5		26	5.			8	0
Maclin	3		14	4.			18	0
Poe	1		1	1.			1	1
Sherman	1		0	0.			0	0
Daniel CHIEFE TOTAL	2	2	-2	-1			-1	0_
CHIEFS TOTAL			, 044	4. 4.			52 42	19 7
Opp. Total	TE	AM LE		S				
Scoring: Cairo Santos								
INTs: Marcus Peters Tackles: Derrick Johnson .						'	116 (95 solo)
Sacks: Justin Houston Punting: Dustin Colquitt							/.	! - !
		· · · <u>- ·</u> · ·		ç _{;;} ,			[,	5 (54.0)
Punting: Dustin Colquitt	Thom	75-3	,333 y	ds., 44.4	avg		/. In 20	5 (54.0)), 62 LG
Punting: Dustin Colquitt Punt Returns: De'Anthony Kickoff Returns: Knile Dav	Thom	75-3 as	,333 y	ds., 44.4 . 29-22 . 24-603	avg 7 yds yds	., 37 ., 7.8 .25.1	/. In 20 avg. avg	5 (54.0)), 62 LG ., 0 TDs ., 0 TDs

KANSAS CITY CHIEFS



9-7 • 2nd AFC West • Andy Reid

1				Preseason (1-3)
1	8/7	W	41-39	CINCINNATI 70,951
1	8/17	L	16-28	at Carolina70,035
1	8/23	L	12-30	MINNESOTA 73,442
1	8/28	L	14-34	at Green Bay 74,059
1				Regular Season (9-7)
1	9/7	L	10-26	TENNESSEE73,569
1	9/14	L	17-24	at Denver
1	9/21	W	34-15	at Miami70,313
1	9/29	W	41-14	NEW ENGLAND 76,613
1	10/5	L	17-22	at San Francisco 70,799
1	10/19	W	23-20	at San Diego 65,260
1	10/26	W	34-7	ST. LOUIS 75,972
1	11/2	W	24-10	N.Y. JETS 74,127
1	11/9	W	17-13	at Buffalo 68,119
1	11/16	W	24-20	SEATTLE
1	11/20	L	20-24	at Oakland52,865
1	11/30	L	16-29	DENVER 76,894
1	12/7	L	14-17	at Arizona 62,387
1	12/14	W	31-13	OAKLAND72,153
1	12/21	L	12-20	at Pittsburgh 60,865
1	12/28	W	19-7	SAN DIEGO
1				

REGULAR STARTERS

	OFFENSE		DEFENSE
WR	Dwayne Bowe	LE	Jaye Howard
LT	Eric Fisher	NT	Dontari Poe
LG	Mike McGlynn	RE	Allen Bailey
С	Rodney Hudson	LOLB	Justin Houston
RG	Zach Fulton	LILB	Josh Mauga
RT	Ryan Harris	RILB	J-M Johnson
TE	Anthony Fasano	ROLB	Tamba Hali
FB	Anthony Sherman	LCB	Phillip Gaines
TE	Travis Kelce	RCB	Sean Smith
QB	Alex Smith	SS	Ron Parker
RB	Jamaal Charles	FS	Husain Abdullah
K	Cairo Santos	Р	Dustin Colquitt

PRO BOWLERS IN BOLD

A		MER NFEI			***		TION		E
Wes	t Div	ision			West	Divi	sion		
	W	L	Т	Pct.		W	L	Т	Pct.
Denver	12	4	0	.750	Seattle	12	4	0	.750
Kansas City	9	7	0	.563	Arizona†	11	5	0	.688
San Diego	9	7	0	.563	San Francisco	8	8	0	.500
Oakland	3	13	0	.188	St. Louis	6	10	0	.375
Norti	h Div	ision	1		North	Div	ision	1	
	W	L	Τ	Pct.		W	L	Τ	Pct.
Pittsburgh	11	5	0	.688	Green Bay	12	4	0	.750
Cincinnati†	10	5	1	.656	Detroit†	11	5	0	.688
Baltimore†	10	6	0	.625	Minnesota	7	9	0	.438
Cleveland	7	9	0	.438	Chicago	5	11	0	.313
East	Divi	sion			East	Divi	sion		
	W	L	Т	Pct.		W	L	Т	Pct.
New England	12	4	0	.750	Dallas	12	4	0	.750
Buffalo	9	7	0	.563	Philadelphia	10	6	0	.625
Miami	8	8	0	.500	N.Y. Giants	6	10	0	.375
N.Y. Jets	4	12	0	.250	Washington	4	12	0	.250
Sout	h Div	isior	1		South	ı Div	isior	1	
Indianapolis	11	5	0	.688	Carolina	7	8	1	.469
Houston	9	7	0	.563	New Orleans	7	9	0	.438
Jacksonville	3	13	0	.188	Atlanta	6	10	0	.375
Tennessee	2	14	0	.125	Tampa Bay	2	14	0	.125
NFC C	ham	pions	ship	: Seattle	ngland 45, Indiar e 28, Green Bay England 28, Seatl	2Ż (C	OT)		

est • Anay Rei		M ST	ATIS	TICS		
				CHIE	FS	OPP.
TOTAL FIRST DOWNS Rushing						310 108
Passing						184
Penalty				33		18
3rd Down: Made/Att 3rd Down Pct						79/216 36.6
4th Down: Made/Att			 	5/12		8/21
4th Down Pct						38.1
TOTAL NET YARDS Avg. Per Game						5,288 330.5
Total Plays				962		1,024
Avg. Per Play						5.2 2,036
Avg. Per Game						127.3
Total Rushes				420		433
NET YARDS PASSING Avg. Per Game						3,252 203.3
Sacked/Yards Lost			 	49/246		46/253
Gross Yards						3,505 545/318
Completion Pct						58.3
Had Intercepted				6		6
PUNTS/AVERAGE						78/47.4 38.9
PENALTIES/YARDS						107/851
FUMBLES/BALL LOST						17/8
TOUCHDOWNS						26 26
Defensive/Kicking Game				4		0
TIME OF POSSESSION				29:59		30:01
SCORE BY PERIODS	1	2		3 4	OT	Total
	61	107	7		0 0	353
	58 VIDI	103	69 Stat	9 51 ISTICS	U	281
INDI	VID	PASS		01100		
	Att.	•	Yds.	Pct. TD	Int LG	Rating
Smith	464		3,265	65.3 18	6 70t	93.4
Daniel	28 1	16 1	157 6	57.1 0 100.0 0	0 30	73.1 91.7
Colquitt		320		64.9 18	6 70t	92.2
Opp. Total			3,505	58.3 22	6 48	86.4
			CEIVING	3		
17.1	No.		Yds.	Avg.	LG	TD
Kelce			862 754	12.9 12.6	34 37	5 0
Charles			291	7.3	30t	5
Fasano			226	9.0	22	4
Thomas			156	6.8	30	0
Wilson			260	16.3	48	0
Davis			147	9.2	70t	1
Avery			176 152	11.7 11.7	27 41	0
Avant			108	9.0	17	0
Sherman	. 10		71	7.1	24	1
Jenkins	. 9		93	10.3	27	0
McKnight			64	10.7	26	2
Hammond Jr			45	11.3	22	0
Harris			20 .3	6.7 3.0	10 3	0
Supernaw CHIEFS TOTAL		3	,428	10.7	70t	18
Opp. Total			,505	11.0	48	22
		RUSH				
Charles	No. 206		Yds. .033	Avg.	LG 63t	TD 9
Davis		I	,033 463	5.0 3.5	48	6
Smith			254	5.2	25	1
			113	8.1	26	1
Thomas			31	3.9	6t	1
Gray			4 =			^
GrayDaniel	. 4		15	3.8	9	0
Gray Daniel Sherman	. 4		8	4.0	4	0
Gray	. 4 . 2 . 1		8	4.0 3.0	4 3	0
Gray. Daniel Sherman McKnight Jenkins	. 4 . 2 . 1	1	8 3 -2	4.0	4 3 0	0 0 0
Gray	. 4 . 2 . 1 . 2 . 420 . 433	2	8 3 <u>-2</u> , 918	4.0 3.0 -1.0 4.6 4.7	4 3	0
Gray. Daniel Sherman McKnight Jenkins CHIEFS TOTAL. Opp. Total	. 4 . 2 . 1 . 2 . 420 . 433	2 AM LE	8 3 -2 , 918 3,036 ADERS	4.0 3.0 -1.0 4.6 4.7	4 3 0 63t 90t	0 0 0 18 4
Gray. Daniel Sherman McKnight Jenkins CHIEFS TOTAL Opp. Total Scoring: Cairo Santos INTs: Kurt Coleman	. 4 . 2 . 1 . 2 . 420 . 433 . TE	AM LE	8 3 <u>-2</u> , 918 ,036 (ADERS	4.0 3.0 -1.0 4.6 4.7 3 113 pts;	4 3 0 63t 90t 38 PATs, 3	0 0 0 18 4 25 FGs -12 yds.
Gray. Daniel Sherman McKnight Jenkins CHIEFS TOTAL. Opp. Total Scoring: Cairo Santos INTs: Kurt Coleman Tackles: Josh Mauga.	. 4 . 2 . 1 . 420 . 433 TE	2 AM LE	8 3 -2 ,918 ,036 ADERS	4.0 3.0 -1.0 4.6 4.7 3	4 3 0 63t 90t 38 PATs, 3	0 0 0 18 4 25 FGs -12 yds. 82 solo)
Gray. Daniel Sherman McKnight Jenkins CHIEFS TOTAL. Opp. Total Scoring: Cairo Santos INTs: Kurt Coleman Tackles: Josh Mauga.	. 4 . 2 . 1 . 420 . 433 TE	2 AM LE	8 3 -2 ,918 ,036 ADERS	4.0 3.0 -1.0 4.6 4.7 3	4 3 0 63t 90t 38 PATs, 3	0 0 0 18 4 25 FGs -12 yds. 82 solo)
Gray. Daniel Sherman McKnight Jenkins CHIEFS TOTAL. Opp. Total Scoring: Cairo Santos INTs: Kurt Coleman Tackles: Josh Mauga. Sacks: Justin Houston. Punt fig. Dustin Colquitt Punt Returns: De'Anthony	4 2 2 1 2 2 420 433 TE	2 AM LE	8 3 -2 ,918 .036 ADERS	4.0 3.0 -1.0 4.6 4.7 3 113 pts; s., 44.6 avg	4 3 0 63t 90t 38 PATs, 3 103 (i	0 0 0 18 4 25 FGs -12 yds. 82 solo) 0 (99.0) 0, 69 LG g., 1 TD
Gray. Daniel Sherman McKnight Jenkins CHIEFS TOTAL. Opp. Total Scoring: Cairo Santos. INTs: Kurt Coleman Tackles: Josh Mauga. Sacks: Justin Houston. Punting: Dustin Colquitt	4 2 2 1 2 2 420 433 TE	2 AM LE	8 3 -2 ,918 .036 ADERS	4.0 3.0 -1.0 4.6 4.7 3 113 pts; s., 44.6 avg	4 3 0 63t 90t 38 PATs, 3 103 (i	0 0 0 18 4 25 FGs -12 yds. 82 solo) 0 (99.0) 0, 69 LG g., 1 TD

KANSAS CITY CHIEFS



11-5 • 2nd AFC West • Andy Reid

			Preseason (2-2)	
8/9	L	13-17	at New Orleans 72,0	080
8/16	L	13-15	SAN FRANCISCO64,4	
8/24	W	26-20	at Pittsburgh 51,8	52
8/29	W	30-8	GREEN BAY 65,0)53
		Reg	gular Season (11-5)	
9/8	W	28-2	at Jacksonville59,4	16
9/15	W	17-16	DALLAS	52
9/19	W	26-16	at Philadelphia69,1	44
9/29	W	31-7	N.Y. GIANTS 73,3	86
10/6	W	26-17	at Tennessee	43
10/13	W	24-7	OAKLAND	94
10/20	W	17-16	HOUSTON74,1	18
10/27	W	23-17	CLEVELAND74,3	
11/3	W	23-13	at Buffalo 68,1	59
11/17	L	17-27	at Denver (N) 77,0	76
11/24	L	38-41	SAN DIEGO	259
12/1	L	28-35	DENVER	165
12/8	W	45-10	at Washington 56,2	47
12/15	W	56-31	at Oakland	71
12/22	L	7-23	INDIANAPOLIS75,3	96
12/29	L	24-27 OT	at San Diego 66,3	74
		AFC W	/ild Card Playoff Game	
1/4	L	44-45	at Indianapolis 63,5	51

REGULAR STARTERS

	NEOULAN (-//-
	OFFENSE		DEFENSE
WR	Dwayne Bowe	LE	Tyson Jackson
LT	Branden Albert	NT	Dontari Poe
LG	Jeff Allen	RE	Mike DeVito
С	Rodney Hudson	LOLB	Justin Houston
RG	Geoff Schwartz	LILB	Akeem Jordan
RT	Eric Fisher	RILB	Derrick Johnson
TE	Anthony Fasano	ROLB	Tamba Hali
WR	Dexter McCluster	LCB	Brandon Flowers
WR	Donnie Avery	RCB	Sean Smith
QB	Alex Smith	SS	Eric Berry
RB	Jamaal Charles	FS	Kendrick Lewis
K	Ryan Succop	Р	Dustin Colquitt

PRO BOWLERS IN BOLD

		MER NFEI					TION		E
West	Div	ision			West	Divi	ision		
	W	Ī	Т	Pct.		W	ı	Т	Pct.
Denver	13	3	0	.813	Seattle	13	3	0	.813
Kansas City†	11	5	0	.688	San Francisco		4	0	.750
San Diego†	9	7	0	.563	Arizona	10	6	0	.625
Oakland	4	12	0	.250	St. Louis	7	9	0	.438
North	ı Div		•	.200	North	Div	•	•	. 100
l Horu	w	L	т.	Pct.	Horas	W	L	т	Pct.
Cincinnati	11	5	0	.688	Green Bay	8	7	1	.531
Pittsburgh	8	8	0	.500	Chicago	8	8	0	.500
Baltimore	8	8	0	.500	Detroit	7	9	0	.438
Cleveland	4	12	0	.250	Minnesota	5	10	1	.344
East			U	.200	East	-		'	.577
Last	W	J	т	Pct.	Last	W	L	т	Pct.
New England	12	4	0	.750	Philadelphia	10	6	0	.625
N.Y. Jets	8	8	0	.500	Dallas	8	8	0	.500
Miami	8	8	0	.500	N.Y. Giants	7	9	0	.438
Buffalo	6	10	0	375	Washington	3	13	0	.188
South	•		•	.575	South			•	.100
Indianapolis	11	5	0	.688	Carolina	12	4	0	.750
Tennessee	7	9	0	.438	New Orleans†	11	5	0	.688
Jacksonville	4	12	0	.250	Atlanta	4	12	0	.250
Houston	2	14	0	.125		4	12	0	.250
	_		-		Tampa Bay			U	.230
					ver 26, New Engla				
					le 23, San Franci		17		
	upei	DOV	VI A	LVIII: 3	eattle 43, Denver	0			

		VI STATIST	CHIE	FS	OPP.
TOTAL FIRST DOWNS				, 0	303
Rushing					88
Passing Penalty			1/9		189 26
3rd Down: Made/Att					78/229
3rd Down Pct					34.1
4th Down: Made/Att					9/18 50.0
4th Down Pct TOTAL NET YARDS					5,885
Avg. Per Game			337.3		367.8
Total Plays					1,067
Avg. Per Play					5.5 1,923
Avg. Per Game					120.2
Total Rushes					428
NET YARDS PASSING Avg. Per Game					3,962 247.6
Sacked/Yards Lost					47/309
Gross Yards					4,271
Att./Completions					592/334 56.4
Had Intercepted	 		8		21
PUNTS/AVERAGE			89/45.3		87/46.6
NET PUNTING AVG					37.7 112/852
PENALTIES/YARDS FUMBLES/BALL LOST					22/15
TOUCHDOWNS			52		34
Rushing/Passing					34
Defensive/Kicking Game TIME OF POSSESSION					0 29:17
TIME OF TOOOLOGION			50.45		23.11
	1	2 3		OT	Total
CHIEFS TOTAL 12		133 65		0 3	430
OPPONENTS 5		106 91 JAL STATI		3	305
INDI	VIDC	PASSING	31103		
	Att.	Cmp. Yds.	Pct. TD	Int LG	Rating
Smith	508	308 3,313	60.6 23	7 71t	89.1
Daniel	38	25 248	65.8 1	1 48	81.9
CHIEFS TOTAL	546	333 3,561	61.0 24	8 71t	88.6
Opp. Total	592	334 4,271	56.4 25	21 77	78.5
	PAS	SS RECEIVING	ì		
	No.	Yds.	Avg.	LG	TD
Charles	70	693	9.9	71t	7
Bowe	57	673	11.8	34t	5
McCluster	53	511	9.6	43	2
Avery	40	596	14.9	51	2
McGrath	26				
	20	302	11.6	25	2
Fasano	23	200	8.7	25 20	2
Fasano	23 18	200 155	8.7 8.6	25 20 26	2 3 1
Fasano	23 18 13	200 155 125	8.7 8.6 9.6	25 20 26 24	2 3 1 2
Fasano. Sherman Hemingway Davis	23 18 13 11	200 155 125 75	8.7 8.6 9.6 6.8	25 20 26 24 17	2 3 1 2 0
Fasano	23 18 13 11 8	200 155 125 75 130	8.7 8.6 9.6 6.8 16.3	25 20 26 24 17 48	2 3 1 2 0
Fasano. Sherman Hemingway Davis Jenkins Gray.	23 18 13 11 8 7	200 155 125 75 130 46	8.7 8.6 9.6 6.8 16.3 6.6	25 20 26 24 17 48 18	2 3 1 2 0 0
Fasano. Sherman Hemingway Davis Jenkins Gray Brock	23 18 13 11 8 7 3	200 155 125 75 130 46 36	8.7 8.6 9.6 6.8 16.3 6.6 12.0	25 20 26 24 17 48 18 25	2 3 1 2 0 0 0
Fasano. Sherman Hemingway Davis Sherkins Gray Brock Hall	23 18 13 11 8 7 3	200 155 125 75 130 46 36 20	8.7 8.6 9.6 6.8 16.3 6.6 12.0	25 20 26 24 17 48 18 25	2 3 1 2 0 0 0
Fasano. Sherman Hemingway Davis Jenkins Gray Brock Hall Gordon.	23 18 13 11 8 7 3 2	200 155 125 75 130 46 36 20 3	8.7 8.6 9.6 6.8 16.3 6.6 12.0 10.0 3.0	25 20 26 24 17 48 18 25 11 3	2 3 1 2 0 0 0 0
Fasano. Sherman Hemingway Davis Jenkins Gray Brock Hall Gordon. Smith	23 18 13 11 8 7 3 2 1	200 155 125 75 130 46 36 20 3	8.7 8.6 9.6 6.8 16.3 6.6 12.0 10.0 3.0 -4.0	25 20 26 24 17 48 18 25 11 3	2 3 1 2 0 0 0 0 0 0
Fasano. Sherman Hemingway Davis Jenkins Gray Hall Gordon. Smith CHIEFS TOTAL.	23 18 13 11 8 7 3 2 1 1	200 155 125 75 130 46 36 20 3 -4	8.7 8.6 9.6 6.8 16.3 6.6 12.0 10.0 3.0 -4.0	25 20 26 24 17 48 18 25 11 3 -4	2 3 1 2 0 0 0 0 0 0 0
Fasano. Sherman Hemingway Davis Jenkins Gray Brock Hall Gordon. Smith	23 18 13 11 8 7 3 2 1 1	200 155 125 75 130 46 36 20 3 -4 3,561 4,271	8.7 8.6 9.6 6.8 16.3 6.6 12.0 10.0 3.0 -4.0	25 20 26 24 17 48 18 25 11 3	2 3 1 2 0 0 0 0 0 0
Fasano. Sherman Hemingway Davis Jenkins Gray Hall Gordon. Smith CHIEFS TOTAL.	23 18 13 11 8 7 3 2 1 1 1 333 334	200 155 125 75 130 46 36 20 3 -4 3,561 4,271 RUSHING	8.7 8.6 9.6 6.8 16.3 6.6 12.0 10.0 3.0 -4.0	25 20 26 24 17 48 18 25 11 3 -4 71t	2 3 1 2 0 0 0 0 0 0 0 0 0 0 0 0 0 0 0 0 0
Fasano. Sherman Hemingway Davis Jenkins Gray Hall Gordon. Smith CHIEFS TOTAL.	23 18 13 11 8 7 3 2 1 1	200 155 125 75 130 46 36 20 3 -4 3,561 4,271 RUSHING Yds.	8.7 8.6 9.6 6.8 16.3 6.6 12.0 10.0 3.0 -4.0	25 20 26 24 17 48 18 25 11 3 -4	2 3 1 2 0 0 0 0 0 0 0
Fasano. Sherman Hemingway Davis Jenkins Gray Brock Hall Gordon Smith CHIEFS TOTAL Opp. Total	23 18 13 11 8 7 3 2 1 1 333 334	200 155 125 75 130 46 36 20 3 -4 3,561 4,271 RUSHING	8.7 8.6 9.6 6.8 16.3 6.6 12.0 10.0 3.0 -4.0 10.7 12.8 Avg.	25 20 26 24 17 48 18 25 11 3 -4 71t 77	2 3 1 2 0 0 0 0 0 0 0 0 0 0 0 0 0 0 0 7 7
Fasano. Sherman Hemingway Davis Jenkins Gray Brock Hall Gordon. Smith CHIEFS TOTAL. Opp. Total	23 18 13 11 8 7 3 2 1 1 1 333 334 No. 259	200 155 125 75 130 46 36 20 3 -4 3,561 4,271 RUSHING Yds. 1,287	8.7 8.6 9.6 6.8 16.3 6.6 12.0 10.0 3.0 -4.0 10.7 12.8 Avg. 5.0	25 20 26 24 17 48 18 25 11 3 -4 71t 77 LG	2 3 1 2 0 0 0 0 0 0 0 0 0 0 2 4 25
Fasano. Sherman Hemingway Davis Jenkins Gray Brock Hall Gordon. Smith CHIEFS TOTAL. Opp. Total Charles Smith	23 18 13 11 8 7 3 2 1 1 333 334 No. 259 76	200 155 125 75 130 46 36 20 3 4 3,561 4,271 RUSHING Yds. 1,287 431	8.7 8.6 9.6 6.8 16.3 6.6 12.0 10.0 3.0 -4.0 10.7 12.8 Avg. 5.0 5.7	25 20 26 24 17 48 18 25 11 3 -4 77t LG 46 26	2 3 1 2 0 0 0 0 0 0 0 0 0 0 2 24 25 TD
Fasano. Sherman Hemingway Davis Jenkins Gray Brock Hall Gordon. Smith CHIEFS TOTAL. Opp. Total Charles Smith Davis	23 18 13 11 8 7 3 2 1 1 333 334 No. 259 76 70	200 155 125 75 130 46 36 20 3 -4 3,561 4,271 RUSHING Yds. 1,287 431 242	8.7 8.6 9.6 6.8 16.3 6.6 12.0 10.0 3.0 -4.0 10.7 12.8 Avg. 5.0 5.7 3.5	25 20 26 24 17 48 18 25 11 3 -4 71t 77 LG 46 26 20	2 3 1 2 0 0 0 0 0 0 0 0 0 0 2 4 25 TD 12 4
Fasano. Sherman Hemingway Davis Jenkins Gray Brock Hall Gordon. Smith CHIEFS TOTAL. Opp. Total Charles Smith Davis Davis Daniel	23 18 13 11 8 7 3 2 1 1 2 333 334 No. 259 76 70 14	200 155 125 75 130 46 36 20 3 -4 3,561 4,271 RUSHING Yds. 1,287 431 242 52	8.7 8.6 9.6 6.8 16.3 6.6 12.0 10.0 3.0 -4.0 10.7 12.8 Avg. 5.0 5.7 3.5 3.7	25 20 26 24 17 48 18 25 11 3 -4 71t 77 LG 46 26 20 29	2 3 1 2 0 0 0 0 0 0 0 0 0 0 2 4 25 TD
Fasano. Sherman Hemingway Davis Jenkins Gray. Brock Hall Gordon. Smith CHIEFS TOTAL. Opp. Total Charles Smith Davis Daniel Gray.	23 18 13 11 8 7 3 2 1 1 1 333 334 No. 259 76 70 14 9	200 155 125 75 130 46 36 20 3 -4 3,561 4,271 <i>RUSHING</i> Yds. 1,287 431 242 52 24	8.7 8.6 9.6 6.8 16.3 6.6 12.0 10.0 3.0 -4.0 10.7 12.8 Avg. 5.0 5.7 3.5 3.7 2.7	25 20 26 24 17 48 18 25 11 3 -4 71t 77 LG 46 26 20 29 9	2 3 1 2 0 0 0 0 0 0 0 0 0 0 0 2 4 25 TD 12 14 0 0 0 0
Fasano. Sherman Hemingway Davis Jenkins Gray Brock Hall Gordon Smith CHIEFS TOTAL. Opp. Total Charles Smith Davis Daniel Gray Gray Avery Jenkins McCluster	23 18 13 11 8 7 3 2 1 1 1 333 334 No. 259 76 70 14 9 2 2 8	200 155 125 75 130 46 36 20 3 -4 3,561 4,271 RUSHING Yds. 1,287 431 242 52 24 6 6 6 5	8.7 8.6 9.6 6.8 16.3 6.6 12.0 10.0 3.0 -4.0 10.7 12.8 Avg. 5.0 5.7 3.5 3.7 2.7 3.0 3.0 6.6	25 20 26 24 17 48 18 25 11 3 -4 71t 77 LG 46 20 29 9 4 5	2 3 1 2 0 0 0 0 0 0 0 0 0 0 0 0 0 0 0 0 0 0
Fasano. Sherman Hemingway Davis Jenkins Gray. Brock Hall Gordon. Smith CHIEFS TOTAL. Opp. Total Charles Smith Davis Daniel Gray. Avery Jenkins McCluster Sherman	23 18 13 11 8 7 3 2 1 1 1 333 334 No. 259 76 70 14 9 2 2 8 2	200 155 125 75 130 46 36 20 3 4 3,561 4,271 RUSHING Yds. 1,287 431 242 52 24 6 6 6 5 3	8.7 8.6 9.6 6.8 16.3 6.6 12.0 10.0 3.0 -4.0 10.7 12.8 Avg. 5.0 5.7 3.5 3.7 2.7 3.0 0.6 1.5	25 20 26 24 17 48 18 25 11 3 -4 71t 77 LG 46 20 29 9 4 5 5	2 3 1 2 0 0 0 0 0 0 0 0 24 25 TD 12 1 4 0 0 0 0 0 0
Fasano. Sherman Hemingway Davis Jenkins Gray. Brock Hall Gordon. Smith CHIEFS TOTAL. Opp. Total Charles Smith Davis Daniel Gray. Avery. Jenkins McCluster Sherman CHIEFS TOTAL.	23 18 13 11 8 7 3 3 2 1 1 1 3 333 334 No. 2 559 76 70 14 9 2 2 8 8 2 4 4 4 4 4 4 4 4 4 4 4 4 4 4 4	200 155 125 75 130 46 36 20 3 4,271 RUSHING Yds. 1,287 431 242 52 24 6 6 5 3 2,056	8.7 8.6 9.6 6.8 16.3 6.6 12.0 10.0 3.0 -4.0 10.7 12.8 Avg. 5.0 5.7 3.5 3.7 2.7 3.0 0.6 1.5 4.7	25 20 26 24 17 48 18 25 11 3 -4 71t 77 LG 46 26 20 29 9 4 5 5	2 3 1 2 0 0 0 0 0 0 0 0 0 0 0 24 25 TD 12 1 4 0 0 0 0 0 0 0 0 0 0 0 0 0 0 0 0 0 0
Fasano. Sherman Hemingway Davis Jenkins Gray. Brock Hall Gordon. Smith CHIEFS TOTAL. Opp. Total Charles Smith Davis Daniel Gray. Avery Jenkins McCluster Sherman	23 18 13 11 8 7 3 2 1 1 1 333 334 No. 259 76 70 14 9 2 2 2 8 8 2 4 2 4 4 2 4 4 4 4 4 4 4 4 4	200 155 125 75 130 46 36 20 3 -4 3,561 4,271 RUSHING Yds. 1,287 431 242 52 24 6 6 6 5 3 2,056 1,923	8.7 8.6 9.6 6.8 16.3 6.6 12.0 10.0 3.0 -4.0 10.7 12.8 Avg. 5.0 5.7 3.5 3.7 2.7 3.0 0.6 1.5	25 20 26 24 17 48 18 25 11 3 -4 71t 77 LG 46 20 29 9 4 5 5	2 3 1 2 0 0 0 0 0 0 0 0 24 25 TD 12 1 4 0 0 0 0 0 0
Fasano. Sherman Hemingway Davis Jenkins Gray Brock Hall Gordon. Smith CHIEFS TOTAL. Opp. Total Charles Smith Davis Daniel Gray Avery Jenkins McCluster Sherman CHIEFS TOTAL. Opp. Total	23 18 13 11 8 7 3 3 2 1 1 1 333 334 No. 259 76 70 14 9 2 2 8 8 7 4 4 4 4 4 4 4 5 4 5 7 7 8 8 8 7 7 8 8 8 8 8 8 7 8 8 8 8 8	200 155 125 75 130 46 36 20 3 4 3,561 4,271 RUSHING Yds. 1,287 431 242 52 24 6 6 5 5 1,923 AM LEADERS	8.7 8.6 9.6 6.8 16.3 6.6 12.0 10.0 3.0 -4.0 10.7 12.8 Avg. 5.0 5.7 3.5 3.7 2.7 3.0 0.6 6.6 12.0 10.0 10.0 10.0 10.0 10.0 10.0 10.0	25 20 26 24 17 48 18 25 11 3 -4 71t 77 LG 46 20 29 9 4 5 5 5 2	2 3 1 2 0 0 0 0 0 0 0 0 0 0 0 0 0 0 0 0 0 0
Fasano. Sherman Hemingway Davis Jenkins Gray. Brock Hall Gordon. Smith CHIEFS TOTAL. Opp. Total Charles Smith Davis Daniel Gray. Avery. Jenkins McCluster Sherman CHIEFS TOTAL.	23 18 13 11 8 7 3 3 2 1 1 333 334 No. 259 76 70 14 9 2 2 8 2 2 428 428 428 TE	200 155 125 75 130 46 36 20 3 4 3,561 4,271 RUSHING Yds. 1,287 431 242 52 24 6 6 6 5 3 2,056 1,923 AM LEADERS	8.7 8.6 9.6 6.8 16.3 6.6 12.0 10.0 3.0 4.0 10.7 12.8 Avg. 5.0 5.7 3.5 3.7 2.7 3.0 0.6 1.5 4.7 4.5 118 pts;	25 20 26 24 17 48 18 25 11 3 -4 71t 77 LG 46 20 29 9 4 5 5 2 2 46 61 52 PATS,	2 3 1 2 0 0 0 0 0 0 0 0 24 25 TD 12 1 4 0 0 0 0 0 0 0 1 7 1 1 1 1 1 1 1 1 1 1 1
Fasano. Sherman Hemingway Davis Jenkins Gray. Brock Hall Gordon. Smith CHIEFS TOTAL. Opp. Total Charles Smith Davis Daniel Gray. Avery Jenkins McCluster Sherman CHIEFS TOTAL. Opp. Total Scoring: Ryan Succop INTs: Quintin Demps Tackles: Derrick Johnson	23 18 13 11 8 7 3 3 2 1 1 1 333 334 No. 259 76 70 14 9 2 2 8 8 2 4 4 2 4 4 4 4 4 4 4 4 4 4 4 4	200 155 125 75 130 46 36 20 3 4 3,561 4,271 RUSHING Yds. 1,287 431 242 52 24 6 6 6 5 3 2,056 1,923 AM LEADERS	8.7 8.6 9.6 6.8 16.3 6.6 12.0 10.0 3.0 -4.0 10.7 12.8 Avg. 5.0 5.7 3.5 3.7 2.7 3.0 0.6 1.5 4.7 4.5	25 20 26 24 17 48 18 25 11 3 -4 71t 77 LG 46 26 20 29 9 4 5 5 2 46 61 52 PATs, 4	2 3 1 2 0 0 0 0 0 0 0 0 0 0 0 0 0 0 0 0 0 0
Fasano. Sherman Hemingway Davis Jenkins Gray Brock Hall Gordon. Smith CHIEFS TOTAL. Opp. Total Charles Smith Davis Daniel Gray Avery Jenkins McCluster Sherman CHIEFS TOTAL. Opp. Total Scoring: Ryan Succop INTs: Quintin Demps Tackles: Darrick Johnson Sacks: Tamba Hali/Justin	23 18 13 11 8 7 3 2 1 1 1 333 334 No. 259 76 70 14 9 2 2 8 2 442 428 TE	200 155 125 75 130 46 36 20 3 4 3,561 4,271 RUSHING Yds. 1,287 431 242 52 24 6 6 6 5 3 2,056 1,923 AM LEADERS	8.7 8.6 9.6 6.8 16.3 6.6 12.0 10.0 3.0 4.0 10.7 12.8 Avg. 5.0 5.7 3.5 3.7 2.7 3.0 0.6 1.5 4.7 4.5118 pts;	25 20 26 24 17 48 18 25 11 3 -4 71t 77 LG 46 26 20 29 9 4 5 5 2 46 61 52 PATs, 4 (7.8.5)(11). (18.5)(11).	2 3 1 2 0 0 0 0 0 0 0 0 0 0 0 0 0 0 0 0 0 0
Fasano. Sherman Hemingway Davis Jenkins Gray. Brock Hall Gordon. Smith CHIEFS TOTAL. Opp. Total Charles Smith Davis Daniel Gray. Avery. Jenkins McCluster Sherman CHIEFS TOTAL. Opp. Total Scoring: Ryan Succop INTs: Quintin Demps Tackles: Derrick Johnson Sacks: Tamba Hali/Justin Punting: Dustin Colquitt	23 18 13 11 8 7 3 3 2 1 1 1 333 334 No. 259 76 70 14 9 2 2 8 2 428 428 TE.	200 155 125 75 130 46 36 20 3 4 3,561 4,271 RUSHING Yds. 1,287 431 242 52 24 6 6 5 3 2,056 1,923 AM LEADERS 87-4005 yds	8.7 8.6 9.6 6.8 16.3 6.6 12.0 10.0 3.0 -4.0 10.7 12.8 Avg. 5.0 5.7 3.5 3.7 2.7 3.0 3.0 0.6 1.5 4.7 4.5118 pts;	25 20 26 24 17 48 18 25 11 3 -4 71t 77 LG 46 26 20 29 9 4 5 5 5 2 46 61 52 PATs, 4 107 (%	2 3 1 2 0 0 0 0 0 0 0 0 0 0 0 0 0 0 0 0 0 0
Fasano. Sherman Hemingway Davis Jenkins Gray Brock Hall Gordon. Smith CHIEFS TOTAL. Opp. Total Charles Smith Davis Daniel Gray Avery Jenkins McCluster Sherman CHIEFS TOTAL. Opp. Total Scoring: Ryan Succop INTs: Quintin Demps Tackles: Darrick Johnson Sacks: Tamba Hali/Justin	23 18 13 11 8 7 3 2 1 1 333 334 No. 259 76 70 14 9 2 2 8 2 4428 TE	200 155 125 75 130 46 36 20 3 4 3,561 4,271 RUSHING Yds. 1,287 431 242 52 24 6 6 5 3 2,056 1,923 AM LEADERS 87-4005 yds	8.7 8.6 9.6 6.8 16.3 6.6 12.0 10.0 3.0 -4.0 10.7 12.8 Avg. 5.0 5.7 3.5 3.7 2.7 3.0 0.6 1.5 4.7 4.5	25 20 26 24 17 48 18 25 11 3 -4 71t 77 LG 46 20 29 9 4 5 5 2 29 9 4 5 5 20 29 9 4 5 5 20 29 9 4 5 5 20 20 20 20 20 20 20 20 20 20 20 20 20	2 3 1 2 0 0 0 0 0 0 0 0 0 0 0 0 0 0 0 0 0 0

TEAM STATISTICS

KANSAS CITY CHIEFS



2-14 · 4th AFC West · Romeo Crennel

			Preseason (1-3)
8/10	W	27-17	ARIZONA 64,212
8/18	L	31-17	at St. Louis 53,272
8/24	L	44-14	SEATTLE
8/30	L	24-3	at Green Bay 67,999
			gular Season (2-14)
9/9	L	24-40	ATLANTA71,180
9/16	L	17-35	at Buffalo 69,402
9/23	W	27-24 OT	at New Orleans 72,226
9/30	L	37-20	SAN DIEGO 69,979
10/7	L	9-6	BALTIMORE 68,803
10/14	L	38-10	at Tampa Bay 46,500
10/28	L	26-16	OAKLAND
11/1	L	31-13	at San Diego
11/12	L	16-13 OT	at Pittsburgh 57,644
11/18	Ļ	28-6	CINCINNATI 63,336
11/25	L	17-9	DENVER
12/2	W	27-21	CAROLINA 62,860
12/9	Ļ	30-7	at Cleveland 62,422
12/16	L	15-0	at Oakland
12/23	Ļ	20-13	INDIANAPOLIS 62,938
12/30	L	38-3	at Denver

REGULAR STARTERS

	OFFENSE		DEFENSE
WR	Dwayne Bowe	LE	Tyson Jackson
LT	Branden Albert	NT	Dontari Poe
LG	Jeff Allen	RE	Ropati Pitoitua
С	Ryan Lilja	LOLB	Justin Houston
RG	Jon Asamoah	LILB	Jovan Belcher
RT	Eric Winston	RILB	Derrick Johnson
TE	Tony Moeaki	ROLB	Tamba Hali
WR	Dexter McCluster	LCB	Brandon Flowers
QB	Matt Cassel	RCB	Javier Arenas
	Brady Quinn	SS	Eric Berry
TE	Steve Maneri	FS	Kendrick Lewis
RB	Jamaal Charles	P	Dustin Colquitt
K	Ryan Succop		

PRO BOWLERS IN BOLD

A		MER NFEI			***	NA CON	TION		Ε
West	Divi	sion			West	Divi	sion		
	W	L	Т	Pct.		W	L	Т	Pct.
Denver	13	3	0	.813	San Francisco	11	4	1	.719
San Diego	7	9	0	.438	Seattle †	11	5	0	.688
Oakland	4	12	0	.250	St. Louis	7	8	1	.469
Kansas City	2	14	0	.125	Arizona	5	11	0	.313
North	Div	ision	1		North	n Div	ision		
	W	L	Т	Pct.		W	L	Т	Pct.
Baltimore	10	6	0	.625	Green Bay	11	5	0	.688
Cincinnati †	10	6	0	.625	Minnesota †	10	6	0	.625
Pittsburgh	8	8	0	.500	Chicago	10	6	0	.625
Cleveland	5	11	0	.313	Detroit	4	12	0	.250
East	Divi	sion			East	Divi	sion		
	W	L	Τ	Pct.		W	L	Τ	Pct.
New England	12	4	0	.750	Washington	10	6	0	.625
Miami	7	9	0	.438	N.Y. Giants	9	7	0	.563
N.Y. Jets	6	10	0	.375	Dallas	8	8	0	.500
Buffalo	6	10	0	.375	Philadelphia	4	12	0	.250
South	n Div	isior	1		Sout	1 Div	ision	1	
Houston	12	4	0	.750	Atlanta	13	3	0	.813
Indianapolis †	11	5	0	.688	Carolina	7	9	0	.438
Tennessee	6	10	0	.375	New Orleans	7	9	0	.438
Jacksonville	2	14	0	.125	Tampa Bay	7	9	0	.438
AFC	Cha	mpi	ons	hip: Bal	timore 28, New E	Engla	nd 13	3	
					n Francisco 28,				
					nore 34, San Fra				

	TEAL		CTICC			
	IEAI	M STATI		CHIEFS		OPP.
TOTAL FIRST DOWNS						301
Rushing						106 176
Penalty				. 24		19
3rd Down: Made/Att 3rd Down Pct						79/202 39.1
4th Down: Made/Att				7/15		3/4
4th Down Pct						75.0 5704
Avg. Per Game			3	19.3		356.5
Total Plays						973 5.9
NET YARDS RUSHING				2395		2171
Avg. Per Game			1	49.7 500		135.7 482
NET YARDS PASSING				2713		3533
Avg. Per Game						220.8 27/161
Gross Yards				2937		3694
Att./Completions						464/279 60.1
Had Intercepted						7
PUNTS/AVERAGE						74/46.8
PENALTIES/YARDS			92	40.6 /733		39.0 81/670
FUMBLES/BALL LOST			2	6/17		19/6 47
TOUCHDOWNS Rushing/Passing						11/29
Defensive/Kicking Game				. 1/0		7/0
TIME OF POSSESSION				. 20:02		29:58
SCORE BY PERIODS	1	2	3		T	Total
	12 95	54 121	43 6 106 10	6 9 10	3	211 425
		IAL STA			J	720
		PASSING			10	Datina
Cassel	Att. 277	Cmp. Yd 161 179		TD Int 6 12	LG 46	Rating 66.7
Quinn	197	112 114		2 8	57	60.1
Hillis		273 293	0 0.0 37 57.5	0 0 8 20	<u>0</u> 57	39.6 63.8
Opp. Total	464	279 369	94 60.1	29 7	62t	99.9
	PAS No.	SS RECEIV Yds.			_G	TD
Bowe		801	13.6	_	47	3
McCluster		452	8.7		31	1
Charles	35	236 453	6.7 13.7		22 38	1 1
Draughn		158	6.6		30 23	0
Baldwin		325	16.3		57	ĭ
Hillis	. 10	62	6.2		15	0
Copper		79	9.9		17	0
Breaston		74 53	10.6 8.8		24 16	0
Newsome		73	16.6		28	ő
Maneri	. 5	51	10.2		19	0
Boss	. 3	65	21.7		29	1
O'Connell		18 18	6.0 9.0		11 12	0
Gray Eachus	_	19	19.0	-	19	0
CHIEFS TOTAL		2937	10.8		57	8
Opp. Total		3694	13.2	<u> </u>	62t	29
	No.	RUSHING Yds.	Avg	. 1	_G	TD
Charles	285	1509			91t	5
Hillis	. 85	309	3.6		18	1
Draughn		233			25 24	2
Cassel	. 27	145 70	5.4 5.8		21 19	1
Quinn		66	3.5		12	0
Gray	. 7	44	6.3	3	15	0
Eachus		18	3.6		7	0
Copper		2205	1.0		1	0
CHIEFS TOTAL	192	2395 2171	4.8 4.5		91t 47	9 11
Opp. Total	. 402 TE	AM LEADE		, ,	+1	11
Scoring: Ryan Succop			10)1 pts; 17 l	PATs;	28 FGs
INTs: Brandon Flowers Tackles: Derrick Johnson				1	3- 25 (1	∠o yas. 10 solo)
Sacks: Justin Houston				10.	0 (-69	.0 vds.)
Punting: Dustin Colquitt		გე-ეგ				
Punt Returns: Javier Arenas	S		34-297	7 yds., 23.	3 avg.	, 0 TDs
Punt Returns: Javier Arenas Kickoff Returns: Shaun Dra	s aughn		34-297	7 yds., 23. 7 yds., 23.	3 avg. 3 avg.	, 0 TDs , 0 TDs





7-9 • 4th AFC West • Todd Haley (5-8), Romeo Crennel (2-1)**

				Preseason (0-4)
	8/12	L	0-25	TAMPA BAY
	8/19	L	13-31	at Baltimore 70,690
	8/26	L	10-14	ST. LOUIS 67,837
	9/1	L	19-20	at Green Bay 67,555
			Re	gular Season (7-9)
	9/11	L	7-41	BUFFALO 68,755
	9/18	L	3-48	at Detroit 60,040
1	9/25	L	17-20	at San Diego 62,236
1	0/2	W	22-17	MINNESOTA 72,931
	0/9	W	28-24	at Indianapolis 65,088
	0/23	W	28-0	at Oakland57,361
	0/31	W	23-20 OT	SAN DIEGO
	1/6	L	3-31	MIAMI
	1/13	L	10-17	DENVER
	1/21	L	3-34	at New England 68,756
	1/27	L	9-13	PITTSBURGH72,173
	2/4	W	10-3	at Chicago 61,973
	2/11	L	10-37	at N.Y. Jets
	2/18	W	19-14	GREEN BAY
	2/24	L	13-16 OT	OAKLAND
1	/1	W	7-3	at Denver

REGULAR STARTERS

	OFFENSE		DEFENSE
WR	Dwayne Bowe	LE	Tyson Jackson
LT	Branden Albert	NT	Kelly Gregg
LG	Ryan Lilja	RE	Glenn Dorsey
С	Casey Wiegmann	LOLB	Justin Houston
RG	Jon Asamoah		Andy Studebaker
RT	Barry Richardson	LILB	Jovan Belcher
TE	Leonard Pope	RILB	Derrick Johnson
TE WR	Leonard Pope Steve Breaston	RILB ROLB	Derrick Johnson Tamba Hali
WR	Steve Breaston	ROLB	Tamba Hali
WR QB	Steve Breaston Matt Cassel	ROLB LCB	Tamba Hali Brandon Flowers
WR QB FB	Steve Breaston Matt Cassel Le'Ron McClain	ROLB LCB RCB	Tamba Hali Brandon Flowers Brandon Carr

PRO BOWLERS IN BOLD

A		MER NFEI			NATIONAL CONFERENCE				
West	Divi	ision			West Division				
	W	L	Т	Pct.		W	L	Т	Pct.
Denver	8	8	0	.500	San Francisco	13	3	0	.812
San Diego	8	8	0	.500	Arizona	8	8	0	.500
Oakland	8	8	0	.500	Seattle	7	9	0	.438
Kansas City	7	9	0	.438	St. Louis	2	14	0	.125
North		North	Div	ision	1				
	W	L	Т	Pct.		W	L	Τ	Pct.
Baltimore	12	4	0	.750	Green Bay	15	1	0	.938
Pittsburgh †	12	4	0	.750	Detroit †	10	6	0	.625
Cincinnati †	9	7	0	.562	Chicago	8	8	0	.500
Cleveland	4	12	0	.250	Minnesota	3	13	0	.188
East	Divi	sion			East	Divi	sion		
	W	L	Т	Pct.		W	L	Т	Pct.
New England	13	3	0	.812	N.Y. Giants	9	7	0	.562
N.Y. Jets	8	8	0	.500	Philadelphia	8	8	0	.500
Miami	6	10	0	.375	Dallas	8	8	0	.500
Buffalo	6	10	0	.375	Washington	5	11	0	.312
South	ı Div	isior	1		South	ı Div	ision	1	
Houston	10	6	0	.625	New Orleans	13	3	0	.812
Tennessee	9	7	0	.562	Atlanta †	10	6	0	.625
Jacksonville	5	11	0	.312	Carolina	6	10	0	.375
Indianapolis	2	14	0	.125	Tampa Bay	4	12	0	.250
AFC	Cha	mpi	onsi	hip: Ne	w England 23, Ba	altimo	ore 20)	
					Giants 20, San F				
Sup	er B	owl .	XLV	<i>I:</i> N.Y. (Giants 21, New E	nglai	nd 17	'	

TEAM STATISTICS CHIEFS

				CHIEFS		OPP.
TOTAL FIRST DOWNS				277		291
Rushing						96
Passing				163		169
Penalty						26
3rd Down: Made/Att						72/210
3rd Down Pct						34.3
4th Down: Made/Att						7/16
4th Down Pct						43.8
TOTAL NET YARDS						5333
Avg. Per Game						333.3
Total Plays						991
Avg. Per Play						5.4
NET YARDS RUSHING						2112
Avg. Per Game						132.0
Total Rushes						508
NET YARDS PASSING						3221
						201.3
Avg. Per Game						29/186
Sacked/Yards Lost						
Gross Yards						3407
Att./Completions						454/257
Completion Pct						56.6
Had Intercepted						20
PUNTS/AVERAGE						83/47.6
NET PUNTING AVG						83/39.7
PENALTIES/YARDS						108/834
FUMBLES/BALL LOST						18/6
TOUCHDOWNS						38
Rushing/Passing						14/23
Defensive/Kicking Game				2/0		0/1
TIME OF POSSEŠSION .				29:10		30:50
SCORE BY PERIODS	1	2	3	4	ОТ	Total
CHIEFS TOTAL	58	40	43	68	3	212
Opp. Total	59	106	95	75	3	338

INDIVIDUAL STATISTICS PASSING

PASSING										
	Att.	Cmp.	Yds.	Pct.	TD	Int	LG	Rating		
Cassel	269	160	1713	59.5	10	9	52	76.6		
Palko	134	80	796	59.7	2	7	38	59.8		
Orton.	97	59	779	60.8	1	2	49	81.1		
CHIEFS TOTAL	500	299	3288	59.8	13	18	52	73.0		
Opp. Total	454	257	3407	56.6	23	20	67	79.1		
Орр. тогат		SS REC			20	20	01	10.1		
	No.		Yds.		_			TD		
D				Avg			LG			
Bowe	81		1159	14			52	5		
Breaston	61		785	12			43	2		
McCluster	46		328		.1		49	1		
Pope	24		247	10			39	1		
Baldwin	21		254	12			39	1		
McClain	14		82	5	.9		14	1		
Colbert	9		89	9	.9		19	0		
Battle	9		68	7	.6		24	0		
Copper	8		114	14	.3		43	0		
O'Connell	7		52	7	.4		15	0		
Jones	5		43	8	.6		27	0		
Charles	5		9	-	.8		9	1		
Urban	4		35		.8		24	i		
Becht	3		26	-	.7		16	Ö		
Maneri	1		1		.0		1	0		
Cassel	i		-4	-4			-4	0		
CHIEFS TOTAL	299	-	288	11			52	13		
	257		3407	13			67	23		
Opp. Total	201	RUSH		13	٥.		07	23		
	M.			A	_			TD		
D. III	No.		Yds.	Avg			LG	TD		
Battle	149		597		.0		34	2		
McCluster	114		516		.5		32	1		
Jones	153		478	3			26	0		
Cassel	25		99		.0		11	0		
Charles	12		83		.9		24	0		
McClain	15		51	3	.4		12	1		
Breaston	1		25	25	.0		25	0		
Palko	5		15	3	.0		12	0		
Arenas	3		12	4	.0		7	1		
Bowe	1		12	12	.0		12	0		
Urban	1		7	7	.0		7	0		
Horne	1		5		.0		5	Ô		
Orton	6		-4	-0			2	Ő		
Colquitt	1		-3	-3			-3	0		
CHIEFS TOTAL	487	- 1	893		.9		34	5		
Opp. Total	508		2112		.2		35	14		
Орр. потат		AM LE					55	14		
Coorings Duon Cusson	16	AIVI LE/	JUERS		UJ 24	20	DATe.	24 500		

KANSAS CITY CHIEFS



10-6 • 1st AFC West • Todd Haley

				Preseason (1-3)				
	8/13	ı	10-20	at Atlanta 65,726				
	8/21	Ĺ	15-20	at Tampa Bay 41,386				
	8/27	L	17-20	PHILADELPHIA 64,809				
	9/2	W	17-13	GREEN BAY 63,843				
Regular Season (10-6)								
	9/13	W	21-14	SAN DIEGO (Mon) (N) 71,297				
	9/19	W	16-14	at Cleveland 65,377				
	9/26	W	31-10	SAN FRANCISCO 68,188				
	10/10	L	9-19	at Indianapolis 66,869				
	10/17	L	31-35	at Houston				
	10/24	W	42-20	JACKSONVILLE 69,105				
	10/31	W	13-10 OT	BUFFALO 66,625				
	11/7	L	20-23 OT	at Oakland				
	11/14	L	29-49	at Denver				
	11/21	W	31-13	ARIZONA				
	11/28	W	42-24	at Seattle 66,370				
	12/5	W	10-6	DENVER 67,267				
	12/12	L	0-31	at San Diego 66,780				
	12/19	W	27-13	at St. Louis 55,669				
	12/26	W	34-14	TENNESSEE				
	1/2	L	10-31	OAKLAND				
				/ild Card Playoff Game				
	1/9	L	7-30	BALTIMORE 72,190				

REGULAR STARTERS

	OFFENSE		DEFENSE
WR	Dwayne Bowe	LE	Shaun Smith
LT	Branden Albert		Tyson Jackson
LG	Brian Waters	NT	Ron Edwards
С	Casey Wiegmann	RE	Glenn Dorsey
RG	Ryan Lilja	LOLB	Mike Vrabel
RT	Barry Richardson	LILB	Jovan Belcher
TE	Tony Moeaki	RILB	Derrick Johnson
	Leonard Pope	ROLB	Tamba Hali
WR	Chris Chambers	LCB	Brandon Flowers
QB	Matt Cassel	RCB	Brandon Carr
FB	Mike Cox	SS	Eric Berry
RB	Thomas Jones	FS	Kendrick Lewis
	Jamaal Charles	P	Dustin Colquitt
K	Ryan Succop		

PRO BOWLERS IN BOLD

PRO BOWLERS IN BOLD												
A		MER NFEI			NATIONAL CONFERENCE							
West	Divi	sion			West Division							
	W	L	Т	Pct.		W	L	Т	Pct.			
Kansas City	10	6	0	.625	Seattle	7	9	0	.438			
San Diego	9	7	0	.563	St. Louis	7	9	0	.438			
Oakland	8	8	0	.500	San Francisco	6	10	0	.375			
Denver	4	12	0	.250	Arizona	5	11	0	.313			
North		North	Div	ision	1							
	W	L	Т	Pct.		W	L	Т	Pct.			
Pittsburgh	12	4	0	.750	Chicago	11	5	0	.688			
Baltimore †	12	4	0	.750	Green Bay †	10	6	0	.625			
Cleveland	5	11	0	.313	Detroit	6	10	0	.375			
Cincinnati	4	12	0	.250	Minnesota	6	10	0	.375			
East	Divi	sion			East	Divi	sion					
	W	L	Т	Pct.		W	L	Т	Pct.			
New England	14	2	0	.875	Philadelphia	10	6	0	.625			
N.Y. Jets †	11	5	0	.688	N.Y. Giants	10	6	0	.625			
Miami	7	9	0	.438	Dallas	6	10	0	.375			
Buffalo	4	12	0	.250	Washington	6	10	0	.375			
South	n Div	isior	1		South	Div	isior	1				
Indianapolis	10	6	0	.625	Atlanta	13	3	0	.813			
Jacksonville	8	8	0	.500	New Orleans †		5	0	.688			
Houston	6	10	0	.375	Tampa Bay	10	6	0	.625			
Tennessee	6	10	0	.375	Carolina	2	14	0	.125			
					ittsburgh 24, N.Y.							
					Green Bay 21, Chi							
S	uper	Bov	vI X	LV: Gre	en Bay 31, Pittsbi	urgh	25					

TEAM STATISTICS

				CHIEFS		OPP.
TOTAL FIRST DOWNS						293
Rushing				129		88
Passing				167		186
Penalty						19
3rd Down: Made/Att				83/226		84/223
3rd Down Pct				36.7		37.7
4th Down: Made/Att				10/23		7/20
4th Down Pct				43.5		35.0
TOTAL NET YARDS				5595		5283
Avg. Per Game						330.2
Total Plays						1028
Avg. Per Play						5.1
NET YARDS KUSHING						1764
Avg. Per Game						110.3
Total Rushes						408
NET YARDS PASSING				2968		3519
Avg. Per Game						219.9
Sacked/Yards Lost						39/258
Gross Yards						3777
Att./Completions						581/319
Completion Pct						54.9
Had Intercepted						14
PUNTS/AVERAGE						89/45.2
NET PUNTING AVG						89/36.4
PENALTIES/YARDS						111/922
FUMBLES/BALL LOST						23/9
TOUCHDOWNS						38
Rushing/Passing						34
Defensive/Kicking Game						4
TIME OF POSSESSION .				31:04		28:56
				0 1.04		
SCORE BY PERIODS	1	2	3	4	OT	Total
CHIEFS TOTAL	55	137	77	94	3	366
Opp. Total	57	88	72	106	3	326

INDIVIDUAL STATISTICS PASSING Att. Cmn. Yds. Pct. TD Int LG Ratir

	Att.	Cmp.	Yds.	Pct.	TD	Int	LG	Rating	
Cassel	450	262	3116	58.2	27	7	75	93.0	
Croyle	19	8	38	42.1	0	1	16	27.7	
Palko	6	4	35	66.7	0	0	18	81.9	
CHIEFS TOTAL	475	274	3189	57.7	27	8	75	90.1	
Opp. Total	581	319	3777	54.9	23	14	87	78.1	
	PA:	SS REC	EIVING	ì					
	No.		Yds.	Av	g.		LG	TD	
Bowe	72	,	1162	16	.1		75	15	
Moeaki	47		556	11	.8		34	3	
Charles	45		468	10	.4		31	3	
Chambers	22		213	9	.7		26	1	
McCluster	21		209	10	.0		31	1	
Copper	18		157	8	.7		20	0	
Jones	14		122	8	.7		20	0	
Pope	10		76	7	.6		14	2	
Castille	10		43	4	.3		14	0	
Tucker	6		114	19	.0		38	1	
Cox	4		27	6	.8		13	0	
O'Connell	3		31	10	.3		18	0	
Battle	1		9	9	.0		9	0	
Vrabel	1		2	2	.0		2	1	
CHIEFS TOTAL	274	3	3189	11	.6		75	27	
Opp. Total	319	3	3777	11	.8		87	23	
		RUSH	ING						
	No.		Yds.	Av	g.		LG	TD	
Charles	230	1	1467	6	.4		80	5	
Jones	245		896	3	.7		70	6	
Cassel	33		125	3	.8		23	0	
McCluster	18		71	3	.9		20	0	
Battle	20		50	2	.5		7	1	
Arenas	1		5	5	.0		5	0	
Palko	2		5	2	.5		6	0	
Bowe	1		4	4	.0		4	0	
Castille	5		3	0	.6		3	0	
Smith	1		1	1	.0		1	1	
CHIEFS TOTAL	556	2	2627	4	.7		80	13	
Opp. Total	408	1	1764	4	.3		38	11	
	TE	AM LE	ADERS						
Scoring: Ryan Succop				1	02 pt	s; 42	PATs;	20 FGs	
INTs: Eric Berry							4-	102 yds.	
Tackles: Derrick Johnson									
Sacks: Tamba Hali									
Punting: Dustin Colquitt									
Punt Returns: Javier Arenas									
Kickoff Returns: Dexter McC	Cluster			. 26-52	27 yds	s., 20	.3 avg	j., 0 TDs	





4-12 • 4th AFC West • Todd Haley

				Preseason (0-4)
	8/15	L	10-16	HOUSTON64,781
	8/21	L	13-17	at Minnesota 62,782
	8/29	L	10-14	SEATTLE
	9/3	L	9-17	at St. Louis 46,616
			Re	gular Season (4-12)
	9/13	L	24-38	at Baltimore 71,099
	9/20	L	10-13	OAKLAND
	9/27	L	14-34	at Philadelphia69,144
	10/4	L	16-27	N.Y. GIANTS 69,238
	10/11	L	20-26 OT	DALLAS71,214
	10/18	W	14-6	at Washington 79,572
	10/25	L	7-37	SAN DIEGO 69,337
	11/8	L	21-24	at Jacksonville45,546
	11/15	W	16-10	at Oakland40,720
	11/22	W	27-24 OT	PITTSBURGH70,261
	11/29	L	14-43	at San Diego 65,280
	12/6	L	13-44	DENVER 68,912
	12/13	L	10-16	BUFFALO 68,668
	12/20	L	34-41	CLEVELAND53,315
	12/27	L	10-17	at Cincinnati 64,333
	1/3	W	44-24	at Denver
1				

REGULAR STARTERS

	OFFENSE		DEFENSE
WR	Dwayne Bowe	LE	Tyson Jackson
LT	Branden Albert	NT	Ron Edwards
LG	Brian Waters	RE	Glenn Dorsey
С	Rudy Niswanger	LOLB	Mike Vrabel
RG	Mike Goff	LILB	Demorrio Williams
	Wade Smith	RILB	Corey Mays
RT	Ryan O'Callaghan	ROLB	Tamba Hali
TE	Sean Ryan	LCB	Brandon Flowers
	Leonard Pope	RCB	Brandon Carr
WR	Mark Bradley	SS	Mike Brown
	Chris Chambers	FS	Jarrad Page
QB	Matt Cassel		Jon McGraw
FB	Mike Cox	Р	Dustin Colquitt
RB	Jamaal Charles		
	Larry Johnson		

Ryan Succop

* + *		MER NFEI		NATIONAL CONFERENCE						
West	Divi	sion			West Division					
	W	L	Т	Pct.		W	L	Т	Pct.	
San Diego	13	3	0	.813	Arizona	10	6	0	.625	
Denver	8	8	0	.500	San Francisco	8	8	0	.500	
Oakland	5	11	0	.313	Seattle	5	11	0	.313	
Kansas City	4	12	0	.250	St. Louis	1	15	0	.063	
North	Div	ision	1		North	Div	ision	1		
	W	L	Т	Pct.		W	L	Т	Pct.	
Cincinnati	10	6	0	.625	Minnesota	12	4	0	.750	
Baltimore †	9	7	0	.563	Green Bay †	11	5	0	.688	
Pittsburgh	9	7	0	.563	Chicago	7	9	0	.438	
Cleveland	5	11	0	.313	Detroit	2	14	0	.125	
East	Divi	sion			East Division					
	W	L	Т	Pct.		W	L	Т	Pct.	
New England	10	6	0	.625	Dallas	11	5	0	.688	
N.Y. Jets †	9	7	0	.563	Philadelphia †	11	5	0	.688	
Miami	7	9	0	.438	N.Y. Giants	8	8	0	.500	
Buffalo	6	10	0	.375	Washington	4	12	0	.250	
South		South	Div	ision	1					
Indianapolis	14	2	0	.875	New Orleans	13	3	0	.813	
Houston	9	7	0	.563	Atlanta	9	7	0	.563	
Tennessee	8	8	0	.500	Carolina 8		8	0	.500	
Jacksonville	7	9	0	.438	Tampa Bay	3	13	0	.188	

AFC Championship: Indianapolis 30, N.Y. Jets 17
NFC Championship: New Orleans31, Minnesota 28 (OT)
Super Bowl XLIII: New Orleans 31, Indianapolis 17

TEAM STATISTICS CHIEFS

Į					CHIEFS		OPP.
ı	TOTAL FIRST DOWNS				256		318
ı	Rushing						122
ı	Passing				139		178
ı	Penalty				26		18
ı	3rd Down: Made/Att				62/227		85/223
ı	3rd Down Pct				27.3		38.1
ı	4th Down: Made/Att				14/29		6/11
ı	4th Down Pct				48.3		54.5
ı	TOTAL NET YARDS				4851		6211
ı	Avg. Per Game				303.2		388.2
ı	Total Plays						1062
ı	Avg. Per Play						5.8
ı	NET YARDS RUSHING						2504
ı	Avg. Per Game						156.5
ı	Total Rushes						531
ı	NET YARDS PASSING						3707
ı	Avg. Per Game						231.7
ı	Sacked/Yards Lost						22/137
ı	Gross Yards						3844
ı	Att./Completions						509/302
ı	Completion Pct						59.3
ı	Had Intercepted						15
ı	PUNTS/AVERAGE						79/44.1
ı	NET PUNTING AVG						79/39.4
ı	PENALTIES/YARDS						106/821
ı	FUMBLES/BALL LOST						23/13
ı	TOUCHDOWNS						48
ı	Rushing/Passing						18/25
ı	Defensive/Kicking Game						5
I	TIME OF POSSESSION .				27:37		32:23
ı					21.01		
ı	SCORE BY PERIODS	1	2	3	4	OT	Total
ı	CHIEFS TOTAL	29	83	61	118	3	294
١	Opp. Total	93	110	100	115	6	424
1	1						

INDIVIDUAL STATISTICS

		PASSING			
	Att.	Cmp. Yds.	Pct. TD	Int LG	Rating
Cassel	493	271 2924	55.0 16	16 61	69.9
Croyle	40	23 230	57.5 2	0 50	90.6
Bradley	1	1 26	100.0 0	0 26	118.8
Castille	1	o ŏ	0.0	1	0.0
Gutierrez	i	1 3	100.0	0 3	79.2
	536	296 3183	55.2 18	17 61	70.8
CHIEFS TOTAL	509			17 61 15 64t	87.1
Opp. Total		SS RECEIVING		15 041	01.1
					TD
6	No.	Yds.	Avg.	LG	ΤĎ
Bowe	47	589	12.5	41	4
Charles	40	297	7.4	49	1
Chambers	36	608	16.9	61	4
Wade	36	367	10.2	25	2
Bradley	24	320	13.3	50	2
Long.i	20	178	8.9	30	2 2 0
Pope	20	174	8.7	29	ĭ
Ryan	14	135	9.6	43	ż
L. Johnson	12	76	6.3	22	2
Cox	10	70 79	7.9	19	ő
		120	13.3		0
Cottam	9	120		26	
Savage	7	51	7.3	12	0
Engram	5	61	12.2	18	0
Copper	4	68	17.0	50	0
Castille	4	37	9.3	20t	1
Ko. Smith	2 2 2	9 7	4.5	5	0
O'Connell	2	7	3.5	4	0
Battle	2	-3	-1.5	3	0
Lawrence	ī	9	9.0	ğ	Ŏ
Vrabel	i	ĭ	1.0	Ĭt	ĭ
CHIEFS TOTAL	296	3183	10.8	61	18
OHILL O TOTAL					
Onn Total					
Opp. Total	302	3844	12.7	64t	25
Opp. Total	302	3844 RUSHING	12.7	64t	25
Opp. Total	302 No .	RUSHING Yds.	12.7 Avg.	64t LG	25 TD
Opp. Total	302 No. 190	3844 RUSHING Yds . 1120	12.7 Avg. 5.9	64t LG 76t	25 TD 7
Opp. Total	302 No. 190 132	3844 RUSHING Yds. 1120 377	12.7 Avg. 5.9 2.9	64t LG 76t 19	25 TD 7 0
Charles L. Johnson Cassel	302 No. 190 132 50	3844 RUSHING Yds. 1120 377 189	12.7 Avg. 5.9 2.9 3.8	64t LG 76t 19 13	25 TD 7 0 0
Charles L. Johnson Cassel Castille	302 No. 190 132 50 14	3844 RUSHING Yds. 1120 377 189 55	12.7 Avg. 5.9 2.9 3.8 3.9	64t LG 76t 19 13 16	25 TD 7 0 0
Charles L. Johnson Cassel	No. 190 132 50 14 10	3844 RUSHING Yds. 1120 377 189 55 45	12.7 Avg. 5.9 2.9 3.8 3.9 4.5	64t LG 76t 19 13 16 11	25 TD 7 0 0 0
Charles L. Johnson Cassel Castille	No. 190 132 50 14 10 2	3844 RUSHING Yds. 1120 377 189 55 45 42	12.7 Avg. 5.9 2.9 3.8 3.9 4.5 21.0	64t LG 76t 19 13 16 11 26	25 TD 7 0 0 0 0 0
Charles L. Johnson Cassel Castille Savage	No. 190 132 50 14 10 2	3844 RUSHING Yds. 1120 377 189 55 45 42 33	12.7 Avg. 5.9 2.9 3.8 3.9 4.5 21.0 2.2	64t LG 76t 19 13 16 11 26	25 TD 7 0 0 0 0 0 0 0
Charles	No. 190 132 50 14 10 2	3844 RUSHING Yds. 1120 377 189 55 45 42	12.7 Avg. 5.9 2.9 3.8 3.9 4.5 21.0	64t LG 76t 19 13 16 11 26	25 TD 7 0 0 0 0 0
Opp. Total Charles L. Johnson Cassel Castille Savage Lawrence Ko. Smith Battle	No. 190 132 50 14 10 2 15 7	3844 RUSHING Yds. 1120 377 189 55 45 42 33	12.7 Avg. 5.9 2.9 3.8 3.9 4.5 21.0 2.2	64t LG 76t 19 13 16 11 26 12	25 TD 7 0 0 0 0 0
Charles	No. 190 132 50 14 10 2 15 7	3844 RUSHING Yds. 1120 377 189 55 45 42 33 21 20	12.7 Avg. 5.9 2.9 3.8 3.9 4.5 21.0 2.2 3.0 10.0	64t LG 76t 19 13 16 11 26 12 12 22	25 TD 7 0 0 0 0 0 0
Charles	No. 190 132 50 14 10 2 15 7	3844 RUSHING Yds. 1120 377 189 55 45 42 33 21 20 11	12.7 Avg. 5.9 2.9 3.8 3.9 4.5 21.0 2.2 3.0 10.0 3.7	64t LG 76t 19 13 16 11 26 12 12 22	25 TD 7 0 0 0 0 0 0 0
Opp. Total Charles L. Johnson. Cassel Castille Savage Lawrence Ko. Smith Battle Bradley Wade J. Williams	302 No. 190 132 50 14 10 2 15 7 2 3 6	3844 RUSHING Yds. 1120 377 189 55 45 42 33 21 20 11	12.7 Avg. 5.9 2.9 3.8 3.9 4.5 21.0 2.2 3.0 10.0 3.7 1.0	64t LG 76t 19 13 16 11 26 12 12 22	25 TD 7 0 0 0 0 0 0 0 0 0 0 0
Opp. Total Charles L. Johnson. Cassel Castille Savage Lawrence Ko. Smith Battle Bradley Wade J. Williams Cox	302 No. 190 132 50 14 10 2 15 7 2 3 6 3	3844 RUSHING Yds. 1120 377 189 55 45 42 33 21 20 11	12.7 Avg. 5.9 2.9 3.8 3.9 4.5 21.0 2.2 3.0 10.0 3.7 1.0 1.7	64t LG 76t 19 13 16 11 26 12 12 22	25 TD 7 0 0 0 0 0 0 0 0 1
Opp. Total Charles	302 No. 190 132 50 14 10 2 15 7 2 3 6 3 1	3844 RUSHING Yds. 1120 377 189 55 45 42 23 21 20 111 6 5 4	12.7 Avg. 5.9 2.9 3.8 3.9 4.5 21.0 2.2 3.0 10.0 3.7 1.0 1.7 4.0	64t LG 76t 19 13 16 11 26 12 12 22	25 TD 7 0 0 0 0 0 0 0 0 1 0
Opp. Total Charles L. Johnson. Cassel Castille Savage Lawrence Ko. Smith Battle Bradley Wade J. Williams Cox McGraw Thigpen	302 No. 190 132 50 14 10 2 15 7 2 3 6 3 1	3844 RUSHING Yds. 1120 377 189 189 155 45 42 33 21 20 11 6 5 4 2	12.7 Avg. 5.9 2.9 3.8 3.9 4.5 21.0 2.2 3.0 10.0 3.7 1.0 1.7 4.0 2.0	64t LG 76t 19 13 16 11 26 12 22 8 5 2 4 2	25 TD 7 0 0 0 0 0 0 0 0 0 0 0 0 0 0 0 0 0 0
Opp. Total Charles L. Johnson. Cassel Castille Savage Lawrence Ko. Smith Battle Bradley Wade J. Williams Cox McGraw Thigpen Colquitt	302 No. 190 132 50 14 10 2 15 7 2 3 6 3 1 1	3844 RUSHING Yds. 1120 377 189 55 45 42 33 21 11 6 5 4 2 0	12.7 Avg. 5.9 2.9 3.8 3.9 4.5 21.0 2.2 3.0 10.0 3.7 1.0 1.7 4.0 2.0 0.0	64t LG 76t 19 13 16 11 26 12 22 8 5 2 4 2 0	25 TD 7 0 0 0 0 0 0 0 0 0 0 0 0 0 0 0 0 0 0 0
Opp. Total Charles L. Johnson. Cassel Castille Savage Lawrence Ko. Smith Battle Bradley Wade J. Williams Cox McGraw Thigpen Colquitt Long.	302 No. 190 132 50 14 10 2 15 7 2 3 6 3 1 1	3844 RUSHING Yds. 1120 377 189 55 45 42 33 20 11 6 5 4 2 0 -1	12.7 Avg. 5.9 2.9 3.8 3.9 4.5 21.0 2.2 3.0 10.0 3.7 1.0 4.0 0.0 -1.0	64t LG 76t 19 13 16 11 26 12 22 8 5 4 2 0 -1	25 TD 7 0 0 0 0 0 0 0 0 0 0 0 0 0 0 0 0 0 0 0
Opp. Total Charles L. Johnson. Cassel Castille Savage Lawrence Ko. Smith Battle Bradley Wade J. Williams Cox McGraw Thigpen Colquitt Long. CHIEFS TOTAL	302 No. 190 132 50 14 10 2 15 7 2 3 6 3 1 1 1 1	3844 RUSHING Yds. 1120 377 189 55 45 42 33 21 20 11 6 5 4 2 0 -1 1929	12.7 Avg. 5.9 2.9 3.8 3.9 4.5 21.0 2.2 3.0 10.0 3.7 1.7 4.0 0.0 -1.0 4.4	64t LG 76t 19 13 16 11 26 12 12 22 8 5 2 4 2 0 -1 76t	25 TD 7 0 0 0 0 0 0 0 0 0 0 0 0 0 0 0 0 0 0 0
Opp. Total Charles L. Johnson. Cassel Castille Savage Lawrence Ko. Smith Battle Bradley Wade J. Williams Cox McGraw Thigpen Colquitt Long.	302 No. 190 132 50 14 10 2 15 7 7 2 3 6 3 3 1 1 1 1 1 1 1 1 1 1 1 1 1	3844 RUSHING Yds. 1120 377 189 55 45 42 33 21 20 11 6 5 4 2 0 -1 1929 2504	12.7 Avg. 5.9 2.9 3.8 3.9 4.5 21.0 2.2 3.0 10.0 3.7 1.0 4.0 2.0 -1.0 4.4 4.7	64t LG 76t 19 13 16 11 26 12 22 8 5 4 2 0 -1	25 TD 7 0 0 0 0 0 0 0 0 0 0 0 0 0 0 0 0 0 0 0
Opp. Total Charles L. Johnson. Cassel Castille Savage Lawrence Ko. Smith Battle Bradley Wade J. Williams Cox McGraw Thigpen Colquitt Long. CHIEFS TOTAL Opp. Total	302 No. 190 190 132 500 14 10 2 15 7 7 2 3 3 6 3 1 1 1 1 1 1 1 1 1 1 1 1 1 1 1 1	3844 RUSHING Yds. 1120 377 189 55 45 42 33 21 20 11 6 5 4 2 0 -1 1929 2504 AM LEADERS	12.7 Avg. 5.9 2.9 3.8 3.9 4.5 21.0 2.2 3.0 10.0 3.7 1.0 2.0 0.0 4.4 4.7	64t LG 76t 19 13 16 11 26 12 22 8 5 2 4 2 0 -1 76t 78	25 TD 7 0 0 0 0 0 0 0 0 0 0 0 0 0 0 0
Opp. Total Charles L. Johnson. Cassel Castille Savage Lawrence Ko. Smith Battle Bradley Wade J. Williams Cox McGraw Thigpen Colquitt Long. CHIEFS TOTAL. Opp. Total Scoring: Ryan Succop	302 No. 190 190 132 500 14 10 2 15 7 7 2 3 6 3 1 1 1 1 1 1 1 1 1 1 1 1 1 1 1 1 1	3844 RUSHING Yds. 1120 377 189 55 45 42 33 21 20 111 65 4 2 0 -1 1929 2504 AM LEADERS	12.7 Avg. 5.9 2.9 3.8 3.9 4.5 21.0 2.2 3.0 10.0 3.7 1.7 4.0 2.0 0.0 -1.0 -1.0 4.4 4.7	64t LG 76t 19 13 16 11 26 12 22 8 5 2 4 2 0 -1 76t 78	25 TD 7 0 0 0 0 0 0 0 0 0 0 0 0 0
Opp. Total Charles L. Johnson. Cassel Castille Savage Lawrence Ko. Smith Battle Bradley Wade J. Williams Cox McGraw Thigpen Colquitt Long. CHIEFS TOTAL Opp. Total	302 No. 190 190 132 500 14 10 2 15 7 7 2 3 6 3 1 1 1 1 1 1 1 1 1 1 1 1 1 1 1 1 1	3844 RUSHING Yds. 1120 377 189 55 45 42 33 21 20 111 65 4 2 0 -1 1929 2504 AM LEADERS	12.7 Avg. 5.9 2.9 3.8 3.9 4.5 21.0 2.2 3.0 10.0 3.7 1.7 4.0 2.0 0.0 -1.0 -1.0 4.4 4.7	64t LG 76t 19 13 16 11 26 12 12 22 8 5 2 4 2 0 -1 76t 78 s; 29 PATs; 5-	25 TD 7 0 0 0 0 0 0 0 0 0 0 0 0 0 0 0
Opp. Total Charles L. Johnson. Cassel Castille Savage Lawrence Ko. Smith Battle Bradley Wade J. Williams Cox McGraw Thigpen Colquitt Long CHIEFS TOTAL. Opp. Total Scoring: Ryan Succop INTs: Brandon Flowers Tarkles: Demorrio Williams	302 No. 190 190 132 50 14 10 2 15 7 7 2 3 6 3 1 1 1 1 1 1 1 1 1 1 1 1 1	3844 RUSHING Yds. 1120 377 189 189 55 45 42 33 21 116 6 5 4 2 0 -1 1929 2504 AM LEADERS	12.7 Avg. 5.9 2.9 3.8 3.9 4.5 21.0 2.2 3.0 10.0 3.7 1.7 4.0 0.0 -1.0 4.4 4.7 3.1 1.1 1.1 1.1 1.1 1.1 1.1 1.1 1.1 1.1	64t LG 76t 19 13 16 11 26 12 22 8 5 2 4 2 0 -1 76t 78 s; 29 PATs;	25 TD 7 0 0 0 0 0 0 0 0 0 0 1 0 0 0 8 18 25 FGs 38 yds.)
Opp. Total Charles L. Johnson. Cassel Castille Savage Lawrence Ko. Smith Battle Bradley Wade J. Williams Cox McGraw Thigpen Colquitt Long CHIEFS TOTAL. Opp. Total Scoring: Ryan Succop INTs: Brandon Flowers Tarkles: Demorrio Williams	302 No. 190 190 132 50 14 10 2 15 7 7 2 3 6 3 1 1 1 1 1 1 1 1 1 1 1 1 1	3844 RUSHING Yds. 1120 377 189 189 55 45 42 33 21 116 6 5 4 2 0 -1 1929 2504 AM LEADERS	12.7 Avg. 5.9 2.9 3.8 3.9 4.5 21.0 2.2 3.0 10.0 3.7 1.7 4.0 0.0 -1.0 4.4 4.7 3.1 1.1 1.1 1.1 1.1 1.1 1.1 1.1 1.1 1.1	64t LG 76t 19 13 16 11 26 12 22 8 5 2 4 2 0 -1 76t 78 s; 29 PATs;	25 TD 7 0 0 0 0 0 0 0 0 0 0 1 0 0 0 8 18 25 FGs 38 yds.)
Opp. Total Charles L. Johnson. Cassel Castille Savage Lawrence Ko. Smith Battle Bradley Wade J. Williams Cox McGraw Thigpen Colquitt Long CHIEFS TOTAL. Opp. Total Scoring: Ryan Succop INTs: Brandon Flowers Tarkles: Demorrio Williams	302 No. 190 190 132 50 14 10 2 15 7 7 2 3 6 3 1 1 1 1 1 1 1 1 1 1 1 1 1	3844 RUSHING Yds. 1120 377 189 189 55 45 42 33 21 116 6 5 4 2 0 -1 1929 2504 AM LEADERS	12.7 Avg. 5.9 2.9 3.8 3.9 4.5 21.0 2.2 3.0 10.0 3.7 1.7 4.0 0.0 -1.0 4.4 4.7 3.1 1.1 1.1 1.1 1.1 1.1 1.1 1.1 1.1 1.1	64t LG 76t 19 13 16 11 26 12 22 8 5 2 4 2 0 -1 76t 78 s; 29 PATs;	25 TD 7 0 0 0 0 0 0 0 0 0 0 1 0 0 0 8 18 25 FGs 38 yds.)
Opp. Total Charles L. Johnson. Cassel Castille Savage Lawrence Ko. Smith Battle Bradley Wade J. Williams Cox McGraw Thigpen Colquitt Long CHIEFS TOTAL. Opp. Total Scoring: Ryan Succop INTs: Brandon Flowers Tarkles: Demorrio Williams	302 No. 190 190 132 50 14 10 2 15 7 7 2 3 6 3 1 1 1 1 1 1 1 1 1 1 1 1 1	3844 RUSHING Yds. 1120 377 189 189 55 45 42 33 21 116 6 5 4 2 0 -1 1929 2504 AM LEADERS	12.7 Avg. 5.9 2.9 3.8 3.9 4.5 21.0 2.2 3.0 10.0 3.7 1.7 4.0 0.0 -1.0 4.4 4.7 3.1 1.1 1.1 1.1 1.1 1.1 1.1 1.1 1.1 1.1	64t LG 76t 19 13 16 11 26 12 22 8 5 2 4 2 0 -1 76t 78 s; 29 PATs;	25 TD 7 0 0 0 0 0 0 0 0 0 0 1 0 0 0 8 18 25 FGs 38 yds.)
Opp. Total Charles L. Johnson. Cassel Castille Savage Lawrence Ko. Smith Battle Bradley Wade J. Williams Cox McGraw Thigpen Colquitt Long CHIEFS TOTAL. Opp. Total Scoring: Ryan Succop INTs: Brandon Flowers Tarkles: Demorrio Williams	302 No. 190 190 132 50 14 10 2 15 7 7 2 3 6 3 1 1 1 1 1 1 1 1 1 1 1 1 1	3844 RUSHING Yds. 1120 377 189 189 55 45 42 33 21 116 6 5 4 2 0 -1 1929 2504 AM LEADERS	12.7 Avg. 5.9 2.9 3.8 3.9 4.5 21.0 2.2 3.0 10.0 3.7 1.7 4.0 0.0 -1.0 4.4 4.7 3.1 1.1 1.1 1.1 1.1 1.1 1.1 1.1 1.1 1.1	64t LG 76t 19 13 16 11 26 12 22 8 5 2 4 2 0 -1 76t 78 s; 29 PATs;	25 TD 7 0 0 0 0 0 0 0 0 0 1 0 0 0 8 18 25 FGs 38 yds.)
Opp. Total Charles L. Johnson Cassel Castille Savage Lawrence Ko. Smith Battle Bradley Wade J. Williams Cox Thigpen Colquitt Long CHIEFS TOTAL Opp. Total Scoring: Ryan Succop INTs: Brandon Flowers	302 No. 190 190 132 50 14 10 2 15 7 7 2 3 6 3 1 1 1 1 1 1 1 1 1 1 1 1 1	3844 RUSHING Yds. 1120 377 189 189 55 45 42 33 21 116 6 5 4 2 0 -1 1929 2504 AM LEADERS	12.7 Avg. 5.9 2.9 3.8 3.9 4.5 21.0 2.2 3.0 10.0 3.7 1.7 4.0 0.0 -1.0 4.4 4.7 3.1 1.1 1.1 1.1 1.1 1.1 1.1 1.1 1.1 1.1	64t LG 76t 19 13 16 11 26 12 22 8 5 2 4 2 0 -1 76t 78 s; 29 PATs;	25 TD 7 0 0 0 0 0 0 0 0 0 1 0 0 0 8 18 25 FGs 38 yds.)





OPP.

2-14 • 4th AFC West • Herm Edwards

			Preseason (2-2)
8/7	W	24-20	at Chicago 60,751
8/16	L	17-27	ARIZONA
8/23	L	0-24	at Miami 60,189
8/28	W	21-17	ST. LOUIS 65,686
		Re	egular Season (2-14)
9/7	L	10-17	at New England 68,756
9/14	L	8-23	OAKLAND
9/21	L	14-38	at Atlanta 62,434
9/28	W	33-19	DENVER74,623
10/5	L	0-34	at Carolina
10/19	L	10-34	TENNESSEE
10/26	L	24-28	at N.Y. Jets
11/2	L	27-30 OT	TAMPA BAY
11/9	L	19-20	at San Diego 67,510
11/16	L	20-30	NEW ORLEANS74,159
11/23	L	31-54	BUFFALO
11/30	W	20-13	at Oakland 61,379
12/7	L	17-24	at Denver
12/14	L	21-22	SAN DIEGO
12/21	L	31-38	MIAMI73,689
12/28	L	6-16	at Cincinnati 63,984

REGULAR STARTERS

	OFFENSE		DEFENSE
WR	Dwayne Bowe	LE	Turk McBride
LT	Branden Albert		Tamba Hali
LG	Brian Waters	LT	Tank Tyler
С	Rudy Niswanger	RT	Glenn Dorsey
RG	Adrian Jones	RE	Tamba Hali
RT	Damion McIntosh		Turk McBride
TE	Tony Gonzalez	LOLB	Demorrio Williams
WR	Mark Bradley	MLB	Pat Thomas
	Devard Darling	ROLB	Derrick Johnson
QB	Tyler Thigpen	LCB	Brandon Carr
FB	Mike Cox	RCB	Brandon Flowers
RB	Larry Johnson	SS	Bernard Pollard
K	Connor Barth	FS	Jarrad Page
	Nick Novak	Р	Dustin Colquitt

PRO BOWLERS IN BOLD

	AMERICAN CONFERENCE					*		TION FERI		E
-	West	Divi	sion			West	Divi	sion		
-		W	L	Т	Pct.		W	L	Т	Pct.
1	San Diego	8	8	0	.500	Arizona	9	7	0	.563
1	Denver	8	8	0	.500	San Francisco	7	9	0	.438
1	Oakland	5	11	0	.313	Seattle	4	12	0	.250
	Kansas City	2	14	0	.125	St. Louis	2	14	0	.125
	North	Div	ision			North	Div	ision		
-		W	L	Т	Pct.		W	L	Т	Pct.
	Pittsburgh	12	4	0	.750	Minnesota	10	6	0	.625
	Baltimore †	11	5	0	.688	Chicago	9	7	0	.563
	Cincinnati	4	11	1	.281	Green Bay	6	10	0	.375
	Cleveland	4	12	0	.250	Detroit	0	16	0	.000
	East	Divi	sion			East	Divi	sion		
		W	L	Т	Pct.		W	L	Т	Pct.
	Miami	11	5	0	.688	N.Y. Giants	12	4	0	.750
	New England	11	5	0	.688	Philadelphia †	9	6	1	.594
	N.Y. Jets	9	7	0	.563	Dallas	9	7	0	.563
	Buffalo	7	9	0	.438	Washington	8	8	0	.500
-	South	Div	isior	1		South	Div	isior	1	
	Tennessee	13	3	0	.813	Carolina	12	4	0	.750
1	Indianapolis †	12	4	0	.750	Atlanta †	11	5	0	.688
	Houston	8	8	0	.500	Tampa Bay	9	7	0	.563
	Jacksonville	5	11	0	.313	New Orleans	8	8	0	.500
	NF	C Cł	namp	ion	ship: A	'ittsburgh23, Balti rizona 32, Philade ttsburgh 27, Arizo	elphi	a 25		

TEAM STATISTICS CHIEFS

SCORE BY PERIODS CHIEFS TOTAL	1 68	2 102	3 33	4 88	OT 0	Total 291
TIME OF POSSEŠSION .				27:56		32:04
Defensive/Kicking Game				3		3
Rushing/Passing						25/21
TOUCHDOWNS						49
FUMBLES/BALL LOST						30/16
PENALTIES/YARDS						81/588
NET PUNTING AVG						50/37.3
PUNTS/AVERAGE				82/44 2		50/43.9
Had Intercepted						13
Completion Pct						66.7
Att./Completions						522/348
Gross Yards						3810
Sacked/Yards Lost						10/62
Avg. Per Game				195.6		234.3
NET YARDS PASSING				3129		3748
Total Rushes						509
Avg. Per Game						158.9
NET YARDS RUSHING				1810		2543
Avg. Per Play						6.0
Total Plays						1041
Avg. Per Game						393.2
TOTAL NET YARDS						6291
4th Down Pct						42.9
4th Down: Made/Att						6/14
3rd Down Pct						47.4
3rd Down: Made/Att						100/211
Penalty				18		16
Passing						195
Rushing				94		133
TOTAL FIRST DOWNS				273		344
				· · · · · ·		•

CHIEFS TOTAL	68 102 33									
Opp. Total	77 W//DI	141		06 10T16			3	440		
INDI	טעועו	JAL S PASSI		15110	5					
	Att.	Cmp.	Yds.	Pct.	TD	Int	LG	Rating		
Thigpen		230	2608	54.8	18	12	75	76.0		
Huard	. 81	50	477	61.7	2	4	68	65.7		
Croyle		20	151	69.0	0	0	22	81.3		
Gray		7	76	87.5	1	0	26	145.8		
Bradley		1	37 5	100.0	1	0	37t 5	158.3 87.5		
Hagans		1	4	100.0	1	0	4t	122.9		
					_	_				
CHIEFS TOTAL		310 348	3358 3810	57.3 66.7	23 21	16 13	75 70t	77.5 91.1		
**		SS REC	EIVIN	G						
	No.		Yds.	Av			LG	TD		
Gonzalez	96		1058	11			35	10		
Bowe	86 30	1	1022 380	11 12			36 56	7 3		
Bradley	27		272	10			75	3 1		
Darling	17		247	14			68	1		
L. Johnson	12		74	6	.2		20	0		
K. Smith	10		52		.2		8	0		
Cox	8		19	_	.4		5	0		
Franklin	7 7		83 63	11	.9 .0		42 19	0		
Webb	5		46		.0	15		0		
Savage	2		0	0.0		2		Ő		
Thigpen	1		37	37 37.0		37t		1		
Hagans	1		7	7.0				0		
Battle	1		-2		-2.0		-2	0		
CHIEFS TOTAL	310 348		358		10.8 10.9				75 70t	23 21
Opp. Total	340		3810	10	.9		701	21		
	No.	RUSH	ING Yds.	Avg	1.		LG	TD		
L. Johnson	193		874		. 5		65	5		
Thigpen	62		386		.2		32	3		
Charles	67		357		.3		30	0		
K. Smith	35		100		.9		19	1		
Savage	15 1		53 27	27	.5 n		11 27	0		
Huard	4		13		.0		15	0		
Hagans	1				.0			0		
<u>Сох</u>	1		-2	-2	.0		-2	0		
CHIEFS TOTAL	379	1	1810	4	.8		65	9		
Opp. Total	509	2	2543	5	.0		80t	25		
		AM LE								
Scoring: Tony Gonzalez				60 pts:	10 T	Ds (0	rush,	10 rec.)		

Scoring: Iony Gonzalez 60 pts: 10 IDs (0 rush, 10 rec.)
INTs: Jarrad Page
Tackles: Bernard Pollard
Sacks: Tamba Hali
Punting: Dustin Colquitt
Punt Returns: Kevin Robinson
Kickoff Returns: Dantrell Savage
Nickon Neturna. Danitien davage 20-000 jus., 2-10 avg., 0 1D3





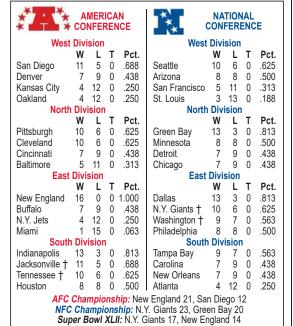
4-12 • 3rd AFC West • Herm Edwards

			Preseason (0-4)
8/11	L	12-16	at Cleveland 70,067
8/16	L	10-11	MIAMI70,217
8/23	L	7-30	NEW ORLEANS72,283
8/30	L	3-10	at St. Louis 64,958
		R	Regular Season (4-12)
9/9	L	3-20	at Houston
9/16	L	10-20	at Chicago62,095
9/23	W	13-10	MINNESOTA78,038
9/30	W	30-16	at San Diego 65,175
10/7	L	7-17	JACKSONVILLE76,917
10/14	W	27-20	CINCINNATI
10/21	W	12-10	at Oakland 62,240
11/4	L	22-33	GREEN BAY78,988
11/11	L	11-27	DENVER77,368
11/18	L	10-13	at Indianapolis57,294
11/25	L	17-20	OAKLAND
12/2	L	10-24	SAN DIEGO74,874
12/9	L	7-41	at Denver
12/16	L	17-26	TENNESSEE
12/23	L	20-25	at Detroit
12/30	L	10-13 OT	at N.Y. Jets

REGULAR STARTERS

	OFFENSE		DEFENSE
WR	Eddie Kennison	LE	Tamba Hali
	Samie Parker	LT	Ron Edwards
LT	Damion McIntosh	RT	Alfonso Boone
LG	Brian Waters	RE	Jared Allen
С	Casey Wiegmann	LOLB	Derrick Johnson
RG	John Welbourn	MLB	Napoleon Harris
RT	Chris Terry	ROLB	Donnie Edwards
TE	Tony Gonzalez	LCB	Ty Law
WR	Dwayne Bowe	RCB	Patrick Surtain
QB	Damon Huard	SS	Bernard Pollard
	Brodie Croyle	FS	Jarrad Page
FB	Kris Wilson	Р	Dustin Colquitt
RB	Larry Johnson		
	Kolby Smith		
K	Dave Rayner		

PRO BOWLERS IN BOLD



TEAM STATISTICS

				CHIEFS	3	OPP.
TOTAL FIRST DOWNS				255	5	278
Rushing				66	3	104
Passing						156
Penalty						18
3rd Down: Made/Att						65/208
3rd Down Pct						31.3
4th Down: Made/Att						2/11
4th Down Pct						18.2
TOTAL NET YARDS						5111
Avg. Per Game						319.4
Total Plays						980
Avg. Per Play						5.2
NET YARDS RUSHING				1248	3	2089
Avg. Per Game						130.6
Total Rushes						481
NET YARDS PASSING						3022
Avg. Per Game						188.9
Sacked/Yards Lost						37/252
Gross Yards						3274
Att./Completions						462/276
Completion Pct						59.7
Had Intercepted						14
PUNTS/AVERAGE						84/44.8
NET PUNTING AVG						84/39.5
PENALTIES/YARDS						95/695
FUMBLES/BALL LOST						21/8
TOUCHDOWNS						33
Rushing/Passing						11/17
Defensive/Kicking Game						5
TIME OF POSSESSION .				29:52	,	30:08
SCORE BY PERIODS	1	2	3	4	OT	Total
CHIEFS TOTAL	26	92	39	69	0	226
Opp. Total	66	98	89	79	3	335
INI	DIVID	UAL ST	ATIST	ICS		

PASSING

Att. Cmp. Yds. Pct. TD Int LG Rating

11 12 6

0

2.6 3.4

2.6

5.0

	Huard	332 224 6 1	206 127 2 0	2257 1227 41 0	62.0 56.7 33.3 0.0	11 6 0 0	13 6 1 0	58 35 22 0	76.8 69.9 18.8 39.6
	CHIEFS TOTAL	563 462	335 276	3525 3274	59.5 59.7	17 17	20 14	58 77t	73.0 81.0
ı		PAS	SS REC	EIVING	3				
ı		No.	-	Yds.	Avg			LG	TD
ı	Gonzalez	99	1	1172	11.			31	5
ı	Bowe	70		995	14.			58	5
ı	L. Johnson	30		186	6.			30t	1
ı	Webb	28		313	11.			32	1
ı	Parker	24		298	12.			24	2
ı	Wilson	24		180	7.			31	
ı	Ko. Smith Kennison	22 13		148 101	6. 7.			17 18	0
ı	Bennett	10		47	4.			9	0
ı	Holmes	5		17	3.			8	0
ı	G. Harris			38	12.			19	0
ı	Grigsby	3 2 2		14	7.			9	Ō
ı	Dunn	2		9	4.	5		8	0
ı	Allen	2		3	1.			2t	2
ı	Battle	1		4	4.	0		4	0
ı	CHIEFS TOTAL	335	3	3525	10.	5		58	17
I	Opp. Total	276	3	3274	11.	9		77t	17
		No.	RUSH	Yds.	Avg			LG	TD
I	L. Johnson	158 112		559 407	3.			54 19	3
ı	KO SMIII	117		ДП/	- 3	n		14	.,

Crovle

0 4.0 2.0 0 Drummond..... CHIEFS TOTAL.... 1248 3.3 54 6 Opp. Total 481 2089 TEAM LEADERS Scoring: Dave Rayner 59 pts: 14 PATs, 15 FGs INTs: Jarrad Page 3-37 yds Tackles: Napoleon Harris 123 (97 solo) Sacke: Jard Miles 155 (1110 yds) Routes Inapoteon Fraints 123 (97 solo) Sacks: Jared Allen 15.5 (-111.0 yds.) Punting: Dustin Colquitt 95-4322 yds., 45.5 avg., 27 in 20, 81 LG Punt Returns: Eddie Drummond 32-222 yds., 6.9 avg., 0 TDs Kickoff Returns: Eddie Drummond 37-785 yds., 21.2 avg., 0 TDs

20 14





9-7 • 2nd AFC West • Herm Edwards

			Preseason (2-2)
8/12	L	14-24	at Houston 70,016
8/17	L	0-17	at N.Y. Giants
8/26	W	16-12	ST. LOUIS74,741
8/31	W	10-9	NEW ORLEANS 70,456
		Re	gular Season (9-7)
9/10	L	10-23	CINCINNATI 77,956
9/17	L	6-9 OT	at Denver
10/1	W	41-0	SAN FRANCISCO 77,609
10/8	W	23-20	at Arizona 63,445
10/15	L	7-45	at Pittsburgh 64,727
10/22	W	30-27	SAN DIEGO
10/29	W	35-28	SEATTLE77,645
11/5	W	31-17	at St. Louis 66,191
11/12	L	10-13	at Miami 73,132
11/19	W	17-13	OAKLAND 78,097
11/23	W	19-10	DENVER (Thur) (Thnks) (N). 79,484
12/3	L	28-31 OT	at Cleveland71,927
12/10	L	10-20	BALTIMORE 77,232
12/17	L	9-20	at San Diego (N) 66,583
12/23	W	20-9	at Oakland (Sat) (N) 61,446
12/31	W	35-30	JACKSONVILLE77,500
		AFC W	ild Card Playoff Game
1/6	L	8-23	at Indianapolis (Sat) 57,215

REGULAR STARTERS

	OFFENSE		DEFENSE
WR	Eddie Kennison	LE	Tamba Hali
LT	Jordan Black	LT	Ron Edwards
LG	Brian Waters	RT	James Reed
С	Casey Wiegmann	RE	Jared Allen
RG	Will Shields	LOLB	Derrick Johnson
RT	John Welbourn	MLB	Kawika Mitchell
TE	Tony Gonzalez	ROLB	Kendrell Bell
WR	Samie Parker	LCB	Ty Law
QB	Trent Green	RCB	Patrick Surtain
	Damon Huard	SS	Sammy Knight
FB	Kris Wilson	FS	Greg Wesley
RB	Larry Johnson	P	Dustin Colquitt
K	Lawrence Tynes		

PRO BOWLERS IN BOLD

* + *	N ICE	C C	NAT ONFI						
West	West Division					West Division			
	W	L T	Pct.		W	L	T Pct.		
San Diego	14	2 0	.875	Seattle	9	7	0 .562		
Kansas City †		7 0	.562	St. Louis	8	8	0 .500		
Denver		7 0	.562	San Francisco	7	9	0 .438		
Oakland	2 1	4 0		Arizona	5	11	0 .312		
North	Divisio	n		North	Divis	ion			
	W	LT	Pct.		W	L	T Pct.		
Baltimore	13	3 0	.812	Chicago	13	3	0 .812		
Cincinnati		8 0	.500	Green Bay	8	8	0 .500		
Pittsburgh		8 0	.500	Minnesota	6	10	0 .375		
Cleveland	4 1:	2 0	.250	Detroit	3	13	0 .188		
East	Divisior	1		East Division					
	W	L T	Pct.		W	L	T Pct.		
New England	12	4 0	.750	Philadelphia	10	6	0 .625		
N.Y. Jets †	10	6 0	.625	Dallas †	9	7	0 .562		
Buffalo	7	9 0	.438	N.Y. Giants †	8	8	0 .500		
Miami	6 1	0 0	.375	Washington .	5	11	0 .312		
South	Divisio	n		South Division					
Indianapolis	12	4 0	.875	New Orleans	10	6	0 .625		
Tennessee		8 0	.500	Carolina	8	8	0 .500		
Jacksonville	8	8 0	.500	Atlanta	7	9	0 .438		
Houston	6 1	0 0	.375	Tampa Bay	4	12	0 .250		
AFC C	hampio	nsh	ip: India	anapolis 38, New E	ngla	nd 3	4		
				nicago 39, New Or					
١	NFC Championship: Cl					-			
"	uper Bo	WI X	LI: Indi	anapolis 29, Chica	go 17	/			

TEAM STATISTICS

			CHIE	FS	OPP.
TOTAL FIRST DOWNS				310	298
Rushing					109
Passing					171
Penalty					18
3rd Down: Made/Att					83/212
3rd Down Pct					39.2
4th Down: Made/Att					8/13
4th Down Pct					61.5
TOTAL NET YARDS					5262
Avg. Per Game					328.9
Total Plays					999
Avg. Per Play					5.3
NET YARDS RUSHING					1928
					120.5
Avg. Per Game					461
					3334
NET YARDS PASSING					
Avg. Per Game					208.4
Sacked/Yards Lost					32/190
Gross Yards					3524
Att./Completions					506/314
Completion Pct					62.1
Had Intercepted					15
PUNTS/AVERAGE					75/40.8
NET PUNTING AVG					75/34.4
PENALTIES/YARDS			76/5	577	85/709
FUMBLES/BALL LOST			25	/14	29/15
TOUCHDOWNS				.37	34
Rushing				.17	14
Passing				.18	18
Defensive/Kicking Game					2
TIME OF POSSESSION					29:54
SCORE BY PERIODS 1	2	3	4	ОТ	Total
CHIEFS TOTAL 71	105	60	95	0	331
OPPONENTS61	113	58	77	6	315
OLI ONLINIO	110	50	1.1	U	010

INDIVIDUAL STATISTICS								
Huard	Att. 244 198 7 1	PASSI Cmp. 148 121 3 0	NG Yds. 1878 1342 1342 0	Pct. 60.7 61.1 42.9 0.0	TD 11 7 0 0	Int 1 9 2 0	LG 78 39 23 0	98.0 74.1 11.9 39.6
CHIEFS TOTAL	450 506	272 314	3243 3524	60.4 62.1	18 18	12 15	78 87t	84.7 82.3
		SS REC						
Gonzalez Kennison Parker L. Johnson Hall Wilson Bennett Dunn Webb Cruz. Gardner Huard D. Brown CHIEFS TOTAL	No. 73 53 41 41 26 15 9 4 3 2 2 2 1 1		Yds. 900 860 561 410 204 132 77 40 23 20 17 -6 5	8 8 10 7 10 8 -3	.3 .2 .7 .0 .8 .8 .6 .0 .7 .0 .5 .0		57 51 43 78 19 19 14 15 11 11 13 -2 5	TD 5 5 1 2 2 3 3 0 0 0 0 0 0 0 0 0 0 0 0 0 0 0 0
Opp. Total	314	3	524	11	.2		87t	18
		RUSH	ING					
L. Johnson. Bennett Green. Brown Cruz. Kennison Hall Huard. Ross Parker Page Colquitt Croyle	No. 416 36 19 10 5 4 3 9 3 3 1 1 3	,	Yds. 789 200 59 24 19 16 11 9 8 7 4 0	5 3 2 3 4 3 1 2 2 4	.3 .6 .1 .4 .8 .0 .7 .0 .7 .3 .0		47 41 10 7 7 9 9 8 4 5 4 0	17 0 0 0 0 0 0 0 0 0

CHIEFS TOTAL 513 2143 Opp. Total 461 1928 TEAM LEADERS

Scoring: Larry Johnson	114 pts: 19 TDs (17 rush, 2 rec.)
INTs: Ty Law	4-11 yds.
Tackles: Kawika Mitchell	118 (88 solo)
Sacks: Tamba Hali	8.0 (-48.0 yds.)
Punting: Dustin Colquitt	71-3145 yds., 44.3 avg., 23 ln 20, 72 LG
Punt Returns: Dante Hall	27-240 yds., 8.9 avg., 1 TDs
Kickoff Returns: Dante Hall	

KANSAS CITY CHIEFS



10-6 • 2nd AFC West • Dick Vermeil

			Preseason (0-4)
8/12	L	16-27	at Minnesota63,621
8/20	L	17-24	ARIZONA76,173
8/27	L	17-23	SEATTLE74,158
9/2	L	23-27	at St. Louis 65,284
			Regular Season (10-6)
9/11	W	27-7	N.Y. JETS78,014
9/18	W	23-17	at Oakland (N) 62,273
9/26	L	10-30	at Denver (Mon) (N) 76,381
10/2	L	31-37	PHILADELPHIA 78,742
10/16	W	28-21	WASHINGTON 78,083
10/21	W	30-20	at Miami (Fri) (N) 68,350
10/30	L	20-28	at San Diego 65,750
11/6	W	27-23	OAKLAND
11/13	L	3-14	at Buffalo
11/20	W	45-17	at Houston (N) 70,481
11/27	W	26-16	NEW ENGLAND 78,025
12/4	W	31-27	DENVER
12/11	L	28-31	at Dallas 63,432
12/17	L	17-27	at N.Y. Giants (Sat)78,625
12/24	W	20-7	SAN DIEGO (Sat) 75,956
1/1	W	37-3	CINCINNATI

REGULAR STARTERS

	OFFENSE		DEFENSE
WR	Eddie Kennison	LE	Eric Hicks
LT	Willie Roaf	LT	John Browning
LG	Brian Waters	RT	Lional Dalton
С	Casey Wiegmann	RE	Jared Allen
RG	Will Shields	LOLB	Derrick Johnson
RT	John Welbourn	MLB	Kawika Mitchell
TE	Tony Gonzalez	ROLB	Kendrell Bell
WR	Samie Parker	LCB	Patrick Surtain
QB	Trent Green	RCB	Eric Warfield
FB	Tony Richardson	SS	Sammy Knight
RB	Priest Holmes	FS	Greg Wesley
	Larry Johnson	Р	Dustin Colquitt
K	Lawrence Tynes		

PRO BOWLERS IN BOLD

AMERICAN CONFERENCE NATIONAL CONFERENCE West Division **West Division W L T Pct.** 13 3 0 .812 **W L T Pct.** 13 3 0 .812 Seattle Denver Kansas City 10 6 0 .625 St. Louis 6 10 0 .375 San Diego 9 7 0 .750 Arizona 5 11 0 .312 Oakland 4 12 0 .250 San Francisco 4 12 0 .250 **North Division North Division** W L T Pct. W L 11 5 9 7 Cincinnati 11 5 0 .688 Chicago 0 .688 Pittsburgh † 11 5 0 .688 Minnesota 9 0 .562 6 10 0 .375 Baltimore Detroit 5 11 0 .312 Green Bay 4 12 East Division 6 10 0 .375 4 12 0 .250 Cleveland **East Division** T Pct. W L T Pct. W L 10 6 0 .875 9 7 0 .562 0 .688 0 .625 0 .562 N.Y. Giants New England 11 5 10 6 9 7 Miami Washington † Buffalo 5 11 0 .312 Dallas 4 12 0 .250 Philadelphia 6 10 0 .375 N.Y. Jets South Division **South Division** Tampa Bay Carolina † 14 2 0 .812 12 4 0 .750 Indianapolis 0 .688 11 5 Jacksonville † 11 5 0 .688 Tennessee 4 12 0 .250 Atlanta 8 8 0 .500 Houston 2 14 0 .125 New Orleans 3 13 0 .188 AFC Championship: Pittsburgh 34, Denver 17 NFC Championship: Seattle 34, Carolina 14 Super Bowl XL: Pittsburgh 21, Seattle 10

TEAM STATISTICS

				CHIEFS	;	OPP.
TOTAL FIRST DOWNS				347	,	292
Rushing/Passing/Penalt	ty			138/182/27	,	84/189/19
3rd Down: Made/Att						78/206
3rd Down Pct				42.7	,	37.9
4th Down: Made/Att				10/16	ì	7/19
4th Down Pct						36.8
TOTAL NET YARDS						5249
Avg. Per Game						328.1
Total Plays						971
Avg. Per Play						5.4
NET YARDS RUSHING						1570
Avg. Per Game						98.1
Total Rushes						383
NET YARDS PASSING						3679
Avg. Per Game						229.9
Sacked/Yards Lost						29/183
Gross Yards						3862
Att./Completions				507/317	,	559/325
Completion Pct						58.1
Had Intercepted						16
PUNTS/AVERAGE						69/45.7
Net Punting Avg						69/40.0
PUNT RETURNS/YARDS						23/179
KICKOFF RETURNS/YAR						83/2053
PENALTIES/YARDS						90/805
FUMBLES/BALL LOST				23/13	}	33/15
TOUCHDOWNS						38
Rushing/Passing						11/25
Defensive/Kicking Gam						1/1
TIME OF POSSESSION.						27:51
SCORE BY PERIODS	1	2	3	4	ОТ	Total
CHIEFS TOTAL	85	136	79	103	0	403
Opp. Total	51	110	76	88	0	325
орр. тош	01	110	10	00	U	020

INDIVIDUAL STATISTICS

PASSING								
	Att.	Cmp.	Yds.	Pct.	TD	Int	LG	Rating
Green	507	317	4014	62.5	17	10	60t	90.1
CHIEFS TOTAL	507	317	4014	62.5	17	10	60t	90.1
Opp. Total	559	325	3862	58.1	25	16	78t	82.3
	PAS	SS REC	EIVIN	G				
	No.		Yds.	Av	g.		LG	TD
Gonzalez	78		905	11	.6		39	2
Kennison	68	•	1102	16	.2		55	5
Parker	36		533	14	.8		49	3
D. Hall	34		436	12	.8		52t	3
L. Johnson	33		343	10			36	1
Holmes	21		197	-	.4		60t	1
Horn	18		187	10			50	0
Richardson	9		68		.6		22	1
Boerigter	8		119	14			38	0
Dunn	5		53	10			24	0
Wilson	3		33	11			16	0
Brown	3		23	7	.7		9	1
Cruz	1		15	15	.0		15	0
CHIEFS TOTAL	317	4	1014	12	.7		60t	17
Opp. Total	325	3	3862	11	.9		78t	25
		RUSH	ING					
	No.		Yds.	Av	g.		LG	TD
L. Johnson	336	1	1750	5	.2		49t	20
Holmes	119		451	3	.8		35t	6
Green	35		82	2	.3		13	0
Kennison	7		43	6	.1		23	0
Brown	7		21	3	.0		7	0
Richardson	6		20	3	.3		8	0
D. Hall	7		11	1	.6		7	0
Wilson	1		6	6	.0		6	0
Collins	2		-2	-1	.0		-1	0
CHIEFS TOTAL	520	- 2	2382	4	.6		49t	26
Opp. Total	383	1	1570	4	.1		65t	11
	TE	AM LE	ADER:	S				

TEAM LEADERS

Scoring: Larry Johnson	126 pts: 21 TDs (20 rush, 1 rec.)
INTs: Greg Wesley	6-106 yds.
Tackles: Kawika Mitchell	
Sacks: Jared Allen	
Punting: Dustin Colquitt 6	35-2564 yds., 39.4 avg., 27 In 20, 62 LG
Punt Returns: Dante Hall	42-276 yds., 6.6 avg., 0 TDs
Kickoff Returns: Dante Hall	65-1560 yds., 24.0 avg., 1 TDs





7-9 • 3rd AFC West • Dick Vermeil

			Preseason (1-3)
8/13	L	24-34	at N.Y. Giants 76,476
8/23	W	24-7	ST. LOUIS (Mon)75,428
8/28	L	19-21	CLEVELAND
9/2	L	20-24	at Dallas 61,157
			Regular Season (7-9)
9/12	L	24-34	at Denver (N)
9/19	L	17-28	CAROLINA 78,136
9/26	L	21-24	HOUSTON
10/4	W	27-24	at Baltimore (Mon) (N) 69,827
10/17	L	16-22	at Jacksonville66,413
10/24	W	56-10	ATLANTA 78,260
10/31	W	45-35	INDIANAPOLIS78,312
11/7	L	31-34	at Tampa Bay 65,495
11/14	L	20-27	at New Orleans 64,900
11/22	L	19-27	NEW ENGLAND (Mon) (N) 78,431
11/28	L	31-34	SAN DIEGO
12/5	W	34-27	at Oakland 51,292
12/13	W	49-38	at Tennessee (Mon) (N) 68,932
12/19	W	45-17	DENVER
12/25	W	31-30	OAKLAND (Sat)
1/2	L	17-24	at San Diego 64,920

REGULAR STARTERS

WR LT LG C RG RT TE WR QB FB RB K	OFFENSE Eddie Kennison Willie Roaf Brian Waters Casey Wiegmann Will Shields John Welbourn Tony Gonzalez Johnnie Morton Trent Green Tony Richardson Priest Holmes Lawrence Tynes	LE LT RT RE LOLB MLB ROLB RCB SS FS	DEFENSE Eric Hicks Ryan Sims Lional Dalton Jared Allen Scott Fujita Monty Beisel Kawika Mitchell Shawn Barber Eric Warfield Dexter McCleon William Bartee Greg Wesley Jerome Woods
r.	Lawrence Tyries	FS P	Steve Cheek

PRO BOWLERS IN BOLD

* + *	AME CONF			NATIONAL CONFERENCE					
West	Divisio	on			West Division				
	W	ï	т	Pct.		W	L	T Pct.	
San Diego	12	4	•	.750	Seattle	9	7	0 .562	
Denver †	10	6	-	.625	St. Louis †	8		0 .500	
Kansas City	7	9	0		Arizona	6	10	0 .375	
Oakland		11	•	.312	San Francisco	2		0 .125	
	Divisi		٠	.012	North Division				
, , , ,	W	L	т	Pct.	Horas	W	L	T Pct.	
Pittsburgh	15	1	0	.938	Green Bay	10	6	0 .625	
Baltimore	9	7	•	.562	Minnesota †	8	8	0 .500	
Cincinnati	8	8	-	.500	Detroit	6	10	0 .375	
Cleveland	-	12	-	.250	Chicago	5	11	0 .312	
	Divisio		٠	.200	East	Divisi		0 .012	
Lust	W	ï.	т	Pct.	Lust	W	L	T Pct.	
New England	14	2	0	.875	Philadelphia	13	_	0 .812	
N.Y. Jets †	10	6	0	.625	N Y Giants	6	10	0 .375	
Buffalo	9	7	•	.562	Dallas	6	10	0 .375	
Miami	•	12	0	.250	Washington	6	10	0 .375	
	Divisi	on	٠	.200	South	-		0 .010	
Indianapolis	12	4	n	.750	Atlanta	11	5	0 .688	
Jacksonville	9	7	0	.562	New Orleans	8	8	0 .500	
Houston	7	9	0	.438	Carolina	7	9	0 .438	
Tennessee		11	•	.312	Tampa Bay	5	11	0 .312	
	•					•			
					v England 41, Pitt hiladelphia 27, Atl				
					England 24, Phila				
Supe	DOWN	ΛΛ.	^!/	. 14CW	Lingiana 24, i illia	ucipii	ia Z	1	

T	EAN	I STA	ATIS	TICS				
					CHIE			OPP.
TOTAL FIRST DOWNS						398		327
Rushing/Passing/Penalty.							9	7/190/40
3rd Down: Made/Att								71/185
3rd Down Pct								38.4
4th Down: Made/Att								5/16
4th Down Pct								31.3
TOTAL NET YARDS								6037
Avg. Per Game								377.3
Total Plays								960
Avg. Per Play								6.3
NET YARDS RUSHING								1834
Avg. Per Game								114.6
Total Rushes								397
NET YARDS PASSING								4203
Avg. Per Game								262.7
Sacked/Yards Lost								41/250
Gross Yards						333		4453
Att./Completions								522/312
Completion Pct								59.8
Had Intercepted								13
PUNTS/AVERAGE								64/42.2
Net Punting Avg								64/35.8
PUNT RETURNS/YARDS								24/301
KICKOFF RETURNS/YARDS								85/1908
PENALTIES/YARDS								117/957
FUMBLES/BALL LOST								23/8
TOUCHDOWNS								53
Rushing/Passing								18/32
Defensive/Kicking Game.						2/2		1/2
TIME OF POSSESSION					32	:14		27:46
	1	2	3	3	4		OT	Total
CHIEFS TOTAL	113	137	9		140		0	483
Opp. Total	81	152	7	3	129		0	435
INDIV	/IDU	IAL S	STAT	IST	ICS			
		PASS	ING					
	Att.	Cmp.	Yds.	Pct.		Int	LG	
Green		369	4591	66.4	27	17	70t	95.2
Collins		1	42	20.0	0	0	42	62.1

PASSING PART TO LET US PARTE											
Green	Att. 556	Cmp. 369	Yds. 4591	Pct. 66.4	TD 27	Int 17	LG 70t	Rating 95.2			
Collins	5	1	42	20.0	0	0	42	62.1			
CHIEFS TOTAL	561	370	4633	66.0	27	17	70t	94.9			
Opp. Total	522	312	4453	59.8	32	13	65	97.5			
PASS RECEIVING No. Yds. Avg. LG TD											
Gonzalez	102		1 us. 1258	12			32	7			
Kennison	62		1086	17			70t	8			
Morton	55		795	14	.5		52	3			
Blaylock	25		246	9	.8		30	1			
Hall	25		230		.2		22	0			
Johnson	22		278	12			40	2			
Holmes	19		187		.8		52	1			
Richardson	19 17		118 120	-	.2 .1		22 17	0			
Dunn	15		178	11			30	3 1			
Parker	9		137	15			48t	1			
CHIEFS TOTAL	370		1633	12	<u></u>		70t	27			
Opp. Total	312		1453	14			65	32			
орр. тош	012	RUSH			.0		00	02			
	No.		Yds.	Av	,		LG	TD			
Holmes	196		892		. 6		33t	14			
Johnson	120		581		.8		46t	9			
Blaylock	118		539	4	.6		24	8			
Green	25		85	3	.4		13	0			
Hall	8		56		.0		17	0			
Richardson	12		56		.7		13	0			
Morton	7		43	-	.1		14	0			
Kennison	2		15 12	12	.5		15 12	0			
Horn	1		5		.0		5	0			
Collins	1		4	-	.0		4	0			
Easy	4		1		.0		4	0			
Cheek	1		Ö		.0		0	Ő			
CHIEFS TOTAL	496	2	2289	4	.6		46t	31			
Opp. Total	397	_	1834		.6		78t	18			
••				_							

TEAM LEADERS

I LAW LLADERS	
Scoring: Lawrence Tynes	
INTs: Greg Wesley	
Eric Warfield	
Tackles: Scott Fujita	
Sacks: Jared Allen	
Punting: Steve Cheek	
Punt Returns: Dante Hall	
Kickoff Returns: Dante Hall 68-1718 vds 25.3 avg 2 TDs	

KANSAS CITY CHIEFS



13-3 • 1st AFC West • Dick Vermeil

				Preseason (3-2)						
ı	8/4	W	9-0	Green Bay (Mon)						
ı				Hall of Fame Game (Canton, OH)						
ı	8/9	L	6-24	SAN FRANCISCO73,830						
ı	8/16	W	26-16	MINNESOTA						
ı	8/23	L	31-42	at Seattle39,833						
ı	8/28	W	22-6	at St. Louis 65,373						
ı	Regular Season (13-3)									
ı	9/7	W	27-14	SAN DIEGO78,048						
ı	9/14	W	41-20	PITTSBURGH78,416						
ı	9/21	W	42-14	at Houston 70,487						
ı	9/28	W	17-10	at Baltimore 69,459						
ı	10/5	W	24-23	DENVER 78,903						
ı	10/12	W	40-34 OT	at Green Bay 70,407						
ı	10/20	W	17-10	at Oakland (Mon) (N) 62,391						
ı	10/26	W	38-5	BUFFALO (N)						
ı	11/9	W	41-20	CLEVELAND						
ı	11/16	L	19-24	at Cincinnati 64,923						
ı	11/23	W	27-24	OAKLAND						
ı	11/30	W	28-24	at San Diego 57,671						
ı	12/7	L	27-45	at Denver						
ı	12/14	W	45-17	DETROIT77,922						
ı	12/20	L	20-45	at Minnesota (Sat) 64,291						
ı	12/28	W	31-3	CHICAGO 78,413						
			AFC L	Divisional Playoff Game						
	1/11	L	31-38	INDIANAPOLIS79,159						

REGULAR STARTERS

	NEGULA	IN OTAINT	LINO
	OFFENSE		DEFENSE
WR	Eddie Kennison	LE	Eric Hicks
LT	Willie Roaf	LT	John Browning
LG	Brian Waters	NT	Ryan Sims
С	Casey Wiegmann	RE	Vonnie Holliday
RG	Will Shields	LOLB	Scott Fujita
RT	John Tait	MLB	Mike Maslowski
TE	Tony Gonzalez		Kawika Mitchell
WR	Johnnie Morton	ROLB	Shawn Barber
QB	Trent Green	LCB	Eric Warfield
FB	Tony Richardson	RCB	Dexter McCleon
RB	Priest Holmes	SS	Greg Wesley
K	Morten Andersen	FS	Jerome Woods
PRO	BOWLERS IN BOLD	P	Jason Baker

**	AMERICAN CONFERENCE					NATIONAL CONFERENCE				
West	Divis	ion			West	Divis	ion			
	W	L	Т	Pct.		W	L	Τ	Pct.	
Kansas City	13	3	0	.800	St. Louis	12	4	0	.750	
Denver †	10	6	0	.625	Seattle †	10	6	0	.625	
Oakland	4	12	0	.250	San Francisco	7	9	0	.438	
San Diego	4	12	0	.250	Arizona	4	12	0	.250	
North	North Division					Divis	ion			
	W	L	Т	Pct.		W	L	Τ	Pct.	
Baltimore	10	6	0	.625	Green Bay	10	6	0	.625	
Cincinnati	8	8	0	.500	Minnesota	9	7	0	.562	
Pittsburgh	6	10	0	.375	Chicago	7	9	0	.438	
Cleveland	5	11	0	.313	Detroit	5	11	0	.313	
East I	Divisi	ion			East I	Divisi	on			
	W	L	Т	Pct.		W	L	Т	Pct.	
New England	14	2	0	.875	Philadelphia	12	4	0	.750	
Miami	10	6	0	.625	Dallas †	10	6	0	.625	
Buffalo	6	10	0	.375	Washington	5	11	0	.313	
N.Y. Jets	6	10	0	.375	N.Y. Giants	4	12	0	.250	
South	Divis	ion			South	Divis	ion			
Indianapolis	12	4	0	.750	Carolina	11	5	0	.688	
Tennessee †	12	4	0	.750	New Orleans	8	8	0	.500	
Jacksonville	5	11	0	.313	Tampa Bay	7	9	0	.438	
Houston	5	11	0	.313	Atlanta	5	11	0	.313	
NFO	AFC Championship: New England 24, Indianapolis 14 NFC Championship: Carolina 14, Philadelphia 3 Super Bowl XXXVIII: New England 32, Carolina 29									

TEAM STATISTICS

				CHIEFS		OPP.
TOTAL FIRST DOWNS				348		322
Rushing/Passing/Penal	ty			120/201/27	12	20/184/18
3rd Down: Made/Att				84/201		78/213
3rd Down Pct				41.8		36.6
4th Down: Made/Att				6/10		10/23
4th Down Pct				60.0		43.5
TOTAL NET YARDS				5910		5707
Avg. Per Game				369.4		356.7
Total Plays				1003		1054
Avg. Per Play				5.9		5.4
NET YARDS RUSHING				1929		2344
Avg. Per Game				120.6		146.5
Total Rushes						453
NET YARDS PASSING				3981		3363
Avg. Per Game				248.8		210.2
Sacked/Yards Lost				21/132		36/251
Gross Yards				4113		3614
Att./Completions				. 536/339		565/332
Completion Pct				63.2		58.8
Had Intercepted				12		25
PUNTS/AVERAGE				. 81/39.0		73/40.7
Net Punting Avg						73/31.4
PUNT RETURNS/YARDS				33/542		38/327
KICKOFF RETURNS/YAF						87/2043
PENALTIES/YARDS						95/781
FUMBLES/BALL LOST						21/12
TOUCHDOWNS				63		39
Rushing/Passing				32/24		18/19
Defensive/Kicking Gam						1/1
TIME OF POSSESSION.				29:23		30:37
SCORE BY PERIODS	1	2	3	4	ОТ	Total
CHIEFS TOTAL	112	153	82	131	6	484
Opp. Total	57	94	85	96	0	332

INDIVIDUAL STATISTICS

	DA COULO									
	A 44	PASS		D-4	TD	14		Detina		
	Att.	Cmp.	Yds.	Pct.	TD	Int	LG	Rating		
Green	523	330	4039	63.1	24	12	67t	92.6		
Collins	12	9	74	75.0	0	0	20	90.3		
Holmes	1	0	0	0.0	0	0	0	39.6		
Hall	0	0	0		0	0				
CHIEFS TOTAL	536	339	4113	63.2	24	12	67t	92.4		
Opp. Total	565	332	3614	58.8	19	25	77t	70.5		
*FF:		SS REC								
	No.		Yds.	-				TD		
Helmon	NO. 74			Avg			LG			
Holmes			690	9.			36	0		
Gonzalez	71		916	12.			67	10		
Kennison	56		853	15.			51t	5		
Morton	50		740	14.			50	4		
Hall	40		423	10.			67t	1		
Blaylock	15		181	12.			63t	1		
Richardson	12		76	6.			14	0		
Boerigter	11		158	14.			30	0		
Dunn	5		35	7.			15	3		
Easy	3		19	6.			8	0		
Baber	1		20	20		20 0				
L. Johnson	1		2	2.	0		2	0		
CHIEFS TOTAL	339		1113	12	1		67t	24		
Opp. Total	332	3	3614	10.	9		77t	19		
		RIISH	ING							
RUSHING										
	No.		Yds.	Avo	1.		LG	TD		
Holmes	No. 320		Yds. 1420	Avo 4			LG 31t	TD 27		
Holmes	320		420	4	4		31t	27		
Blaylock	320 22		1420 112	4. 5.	4		31t 25t	27 0		
Blaylock	320 22 8		112 194	4. 5. 11.	4 1 8		31t 25t 39	27 0 0		
Blaylock	320 22 8 20		112 194 85	4. 5. 11. 4.	4 1 8 3		31t 25t 39 15	27 0 0 1		
Blaylock	320 22 8 20 26		1420 112 194 85 83	4. 5. 11. 4. 3.	4 1 8 3 2		31t 25t 39 15 24	27 0 0 1 1		
Blaylock	320 22 8 20 26 16		1420 112 194 85 83 73	4. 5. 11. 4. 3.	4 1 8 3 2 6		31t 25t 39 15 24 21	27 0 0 1 1		
Blaylock	320 22 8 20 26 16 24		1420 112 194 85 83 73 60	4. 5. 11. 4. 3. 4. 2.	4 1 8 3 2 6 5		31t 25t 39 15 24 21 14t	27 0 0 1 1 0 2		
Blaylock	320 22 8 20 26 16 24 2		1420 112 194 85 83 73 60 9	4. 5. 11. 4. 3. 4. 2.	4 1 8 3 2 6 5 5		31t 25t 39 15 24 21 14t 31	27 0 0 1 1 0 2		
Blaylock	320 22 8 20 26 16 24 2	1	420 112 194 85 83 73 60 9	4. 5. 11. 4. 3. 4. 2. 4.	4 1 8 3 2 6 5 5 9		31t 25t 39 15 24 21 14t 31 7	27 0 0 1 1 0 2 0 0		
Blaylock	320 22 8 20 26 16 24 2 8	1	420 112 194 85 83 73 60 9 -7	4. 5. 11. 4. 3. 4. 2. 4. -0.	4 1 8 3 2 6 5 5 9		31t 25t 39 15 24 21 14t 31 7	27 0 0 1 1 0 2 0 0		
Blaylock	320 22 8 20 26 16 24 2 8 446 453	1	420 112 194 85 83 73 60 9 -7	4. 5. 11. 4. 3. 4. 2. 4. -0.	4 1 8 3 2 6 5 5 9		31t 25t 39 15 24 21 14t 31 7	27 0 0 1 1 0 2 0 0		
Blaylock Morton L. Johnson Green Hall Richardson Kennison Collins. CHIEFS TOTAL Opp. Total	320 22 8 20 26 16 24 2 8 446 453	1 2 AM LE	1420 112 194 85 83 73 60 9 -7 1929 2344	4. 5. 11. 4. 3. 4. 2. 4. -0. 5	4 1 8 3 2 6 5 5 9 3 2		31t 25t 39 15 24 21 14t 31 7 39 65t	27 0 0 1 1 1 0 2 0 0 0		
Blaylock Morton L. Johnson Green Hall Richardson Kennison Collins CHIEFS TOTAL Opp. Total Scoring: Priest Holmes	320 22 8 20 26 16 24 2 8 446 453 TE	1 2 AM LE	420 112 194 85 83 73 60 9 -7 1929 2344 ADER:	4. 5. 11. 4. 3. 4. 2. 40. 4. 5. S 62 pts:	4 1 8 3 2 6 5 5 5 9 3 2 2 7 7	Os (2	31t 25t 39 15 24 21 14t 31 7 39 65t	27 0 0 1 1 1 0 2 0 0 32 18		
Blaylock Morton L. Johnson Green Hall Richardson Kennison Collins CHIEFS TOTAL Opp. Total Scoring: Priest Holmes INTs: Greg Wesley	320 22 8 20 26 16 24 2 8 446 453 TE	1 2 AM LE	420 112 194 85 83 73 60 9 -7 1929 2344 ADER:	4. 5. 11. 4. 3. 4. 2. 40. 4. 5. S 62 pts:	4 1 8 3 2 6 6 5 5 5 9 3 2 2 7 1 1 1	Os (2	31t 25t 39 15 24 21 14t 31 7 39 65t	27 0 0 1 1 1 0 2 0 0 32 18 1, 0 rec.)		
Blaylock Morton L. Johnson Green Hall Richardson Kennison Collins. CHIEFS TOTAL Opp. Total Scoring: Priest Holmes INTs: Greg Wesley Dexter McCleon	320 22 8 20 26 16 24 2 8 446 453 TE	1 2 AM LE.	420 112 194 85 83 73 60 9 -7 1929 2344 ADER:	4, 5, 11, 4, 3, 4, 2, 4, -0, 4, 5, 5, 62 pts:	4 1 8 3 2 6 6 5 5 5 9 3 2 2 7 7 1	Os (2	31t 25t 39 15 24 21 14t 31 7 39 65t 7 rush 6	27 0 0 1 1 1 0 2 0 0 32 18 1, 0 rec.) -63 yds. (-3) yds.		
Blaylock Morton L. Johnson Green Hall Richardson Kennison Collins. CHIEFS TOTAL Opp. Total Scoring: Priest Holmes INTs: Greg Wesley Dexter McCleon Tackles: Scott Fujita	320 22 8 20 26 16 24 2 8 446 453 TE	1 2 AM LE.	420 112 194 85 83 73 60 9 -7 1929 2344 ADER:	4. 5. 11. 4. 3. 4. 2. 40. 4. 5. S 62 pts:	4 1 8 3 2 6 5 5 9 3 2 2 7 TI	Os (2'	31t 25t 39 15 24 21 14t 31 7 39 65t 7 rush 6 6-151 (1	27 0 0 1 1 1 0 2 0 0 0 32 18 1, 0 rec.) -63 yds. (-3) yds. 10 solo)		
Blaylock Morton L. Johnson Green Hall Richardson Kennison Collins CHIEFS TOTAL Opp. Total Scoring: Priest Holmes INTs: Greg Wesley Dexter McCleon Tackles: Scott Fujita Sacks: Vonnie Holliday	320 22 8 20 26 16 24 2 8 445 3 TE	1 2 AM LE .	420 112 194 85 83 73 60 9 -7 1929 2344 ADER:	4. 5. 11. 4. 3. 4. 2. 40. 4. 5. S 62 pts:	4 1 1 8 3 2 6 5 5 5 9 3 2 2 7 7 1 1 1	Os (2 5	31t 25t 39 15 24 21 14t 31 7 39 65t 7 rush 6 6-151 (1.5 (-50.5)	27 0 0 1 1 1 0 2 0 0 0 32 18 18, 0 rec.) -63 yds. (-3) yds. 10 solo) 0.0 yds.)		
Blaylock Morton L. Johnson Green Hall Richardson Kennison Collins. CHIEFS TOTAL Opp. Total Scoring: Priest Holmes INTs: Greg Wesley Dexter McCleon Tackles: Scott Fujita Sacks: Vonnie Holliday Punting: Jason Baker	320 22 8 20 26 16 24 2 8 445 3 TE.	1 2 AM LE.	420 112 194 85 83 73 60 9 -7 1929 2344 ADER:	4. 5. 11. 4. 3. 4. 2. 40. 4. 5. S 62 pts:	4 1 1 8 3 2 6 6 5 5 9 3 2 2 7 7 1 1 1 1 1 1 1 1 1 1 1 1 1 1 1 1	Os (2 5 g., 21	31t 25t 39 15 24 21 14t 31 7 39 65t 7 rush 6- 151 (1 5 (-50)	27 0 0 1 1 1 0 2 0 0 32 18 1, 0 rec.) -63 yds. (-3) yds. 10 solo) 0,0 yds.) 0,0 yds.)		
Blaylock Morton L. Johnson Green Hall Richardson Kennison Collins. CHIEFS TOTAL Opp. Total. Scoring: Priest Holmes INTs: Greg Wesley Dexter McCleon Tackles: Scott Fujita Sacks: Vonnie Holliday Punting: Jason Baker Punt Returns: Danie Hall	320 22 8 20 26 16 24 2 8 446 453 TE	1 2 AM LE.	1420 112 194 85 83 73 60 9 -7 1929 2344 ADER:	4. 5. 11. 4. 3. 4. 40. 4. 5. 5. 5. 62 pts:	4 1 1 8 3 2 6 5 5 5 9 3 2 27 TI 	Os (2	31t 25t 39 15 24 21 14t 31 7 39 65t 7 rush 6- 151 (1 5 (-50)	27 0 0 1 1 0 2 0 0 32 18 18 10, 0 rec.) -63 yds. (-3) yds. 10 solo) 0.0 yds.) 0.0 yds. 0.0, 0, 68 LG		
Blaylock Morton L. Johnson Green Hall Richardson Kennison Collins. CHIEFS TOTAL Opp. Total Scoring: Priest Holmes INTs: Greg Wesley Dexter McCleon Tackles: Scott Fujita Sacks: Vonnie Holliday Punting: Jason Baker	320 22 8 20 26 16 24 2 8 446 453 TE	1 2 AM LE.	1420 112 194 85 83 73 60 9 -7 1929 2344 ADER:	4. 5. 11. 4. 3. 4. 40. 4. 5. 5. 5. 62 pts:	4 1 1 8 3 2 6 5 5 5 9 3 2 27 TI 	Os (2	31t 25t 39 15 24 21 14t 31 7 39 65t 7 rush 6- 151 (1 5 (-50)	27 0 0 1 1 0 2 0 0 32 18 18 10, 0 rec.) -63 yds. (-3) yds. 10 solo) 0.0 yds.) 0.0 yds. 0.0, 0, 68 LG		





8-8 • 4th AFC West • Dick Vermeil

Preseason (3-1)									
8/10	W	17-14 OT	at San Francisco 63,111						
8/17	W	19-9	HOUSTON						
8/24	L	14-17	at Seattle 49,036						
8/30	W	23-16	ST. LOUIS 73,410						
Regular Season (8-8)									
9/8	W	40-39	at Cleveland 72,938						
9/15	L	16-23	JACKSONVILLE 77,934						
9/22	L	38-41 OT	at New England 68,436						
9/29	W	48-30	MIAMI 78,178						
10/6	W	29-25	at N.Y. Jets 78,149						
10/13	L	34-35	at San Diego 58,995						
10/20	L	34-37 OT	DENVER 78,446						
10/27	W	20-10	OAKLAND						
11/10	L	13-17	at San Francisco 67,881						
11/17	W	17-16	BUFFALO 77,951						
11/24	L	32-39	at Seattle 56,250						
12/1	W	49-0	ARIZONA						
12/8	W	49-10	ST. LOUIS 78,601						
12/15	L	24-31	at Denver						
12/22	W	24-22	SAN DIEGO						
12/28	L	0-24	at Oakland (Sat) 62,078						

REGULAR STARTERS

	OFFENSE		DEFENSE
WR	Eddie Kennison	LE	Eric Hicks
LT	Willie Roaf	LT	John Browning
LG	Brian Waters	NT	Derrick Ransom
С	Casey Wiegmann	RE	Duane Clemons
RG	Will Shields	LOLB	Scott Fujita
RT	John Tait	MLB	Marvcus Patton
TE	Tony Gonzalez	ROLB	Mike Maslowski
WR	Johnnie Morton	LCB	Eric Warfield
QB	Trent Green	RCB	William Bartee
FB	Tony Richardson	SS	Greg Wesley
RB	Priest Holmes	FS	Shaunard Harts
K	Morten Andersen	Р	Dan Stryzinski

PRO BOWLERS IN BOLD

** - **	AM CON	ERIO FER			NATIONAL CONFERENCE				
West	Divis	ion			West Division				
11001	w	ı	т	Pct.		W	ı	T Pct.	
Oakland	11	5	0	.688	San Francisco	10	6	0 .625	
Denver	9	7	0	.562	St. Louis	7	9	0 .023	
20	8	8	0	.502	Seattle	7	9	0 .438	
San Diego	8	8	-			, 5	11	0 .430	
Kansas City	•	•	0	.500	Arizona	0		0 .312	
North			_		North				
	W	L	Т	. •••		W	L	T Pct.	•
Pittsburgh	10		1	.656	Green Bay	12	4	0 .750	
Cleveland †	9	7	0	.562	Minnesota	6	10	0 .375	
Baltimore	7	9	0	.438	Chicago	4	12	0 .250	
Cincinnati	2	14	0	.125	Detroit	3	13	0 .188	
East	Divisi	ion			East	Divisi	on		
	W	L	Т	Pct.		W	L	T Pct.	
N.Y. Jets	9	7	0	.562	Philadelphia	12	4	0 .750	
New England	9	7	0	.562	N.Y. Giants †	10	6	0 .625	
Miami	9	7	0	.562	Washington	7	9	0 .438	
Buffalo	8	8	0	.500	Dallas	5	11	0 .312	
South	•	•	·	.000	South	•		0 .012	
Tennessee	11	5	0	.688	Tampa Bay	12	4	0 .750	
	10	6	0	.625	Atlanta †		6	1 .594	
Indianapolis †		-	-			9	7		
Jacksonville	6	10	0	.375	New Orleans	9		0 .562	
Houston	4	12	0	.250	Carolina	,	9	0 .438	
					akland 41, Tenne)				
					npa Bay 27, Phila				
Sup	oer B	owl .	XX.	XVII: Ta	ampa Bay 48, Oak	dand	21		
1									

TEAM STATISTICS

				CHIEFS		OPP.
TOTAL FIRST DOWNS				343		367
Rushing/Passing/Penalt	y			140/179/24	12	20/227/20
3rd Down: Made/Att				77/185		87/205
3rd Down Pct				41.6		42.4
4th Down: Made/Att				6/10		10/17
4th Down Pct				60.0		58.8
TOTAL NET YARDS				6000		6248
Avg. Per Game				375.0		390.5
Total Plays						1081
Avg. Per Play				6.2		5.8
NET YARDS RUSHING						2067
Avg. Per Game						129.2
Total Rushes				462		431
NET YARDS PASSING				3622		4181
Avg. Per Game				226.4		261.3
Sacked/Yards Lost				26/141		34/215
Gross Yards				3763		4396
Att./Completions				477/292		616/403
Completion Pct						65.4
Had Intercepted				13		18
PUNTS/AVERAGE				65/37.3		60/39.1
Net Punting Avg				65/31.2		60/32.0
PUNT RETURNS/YARDS				29/390		27/274
KICKOFF RETURNS/YAR	DS			67/1474		88/1880
PENALTIES/YARDS				75/700		100/827
FUMBLES/BALL LOST				7/2		20/13
TOUCHDOWNS				57		46
Rushing/Passing				26/27		19/27
Defensive/Kicking Game						0/0
TIME OF POSSESSION.				28:57		31:03
SCORE BY PERIODS	1	2	3	4	ОТ	Total
CHIEFS TOTAL	101	122	76	168	0	467
Opp. Total	67	117	79	130	6	399
IND	n/IBI	07	A TIO	TIOO		

SUITE TOTAL	104	400			400		OI.	10(a)	
	101	122	7	-	168		0	467	
Opp. Total	67	117	7	9	130		6	399	
INDI	וחו/	IAI	TAT	ICTI	~				
INDIN	טעוי			1311	CO				
		PASS							
	Att.	Cmp.	Yds.	Pct.	TD	Int	LG	Rating	
Green		287	3690	61.1	26	13	99t	92.6	
Collins		5	73	83.3	1	0	29t	156.9	
Holmes	. 1	0	0	0.0	0	0	0	39.6	
CHIEFS TOTAL	477	292	3763	61.2	27	13	99t	93.5	
Opp. Total		403	4396	65.4	27	18	82t	88.8	
	DAG	S REC	EIV/IN	c					
	No.		Yds.	Avo			LG	TD	
Holmes			672		. 6		64t	3	
Gonzalez			773	12.			42t	7	
Kennison			906	17.			421 64	2	
Morton			397	13.			30	1	
Boerigter			420	21.			99t	8	
							991 75t	3	
Hall			322	16.				ა 1	
Richardson			125		.9		23		
Cloud			48		.0		13	0	
Blaylock			47		.4	21 0 13 1			
Easy			23		.7				
Dunn			16		.0		11	0	
Baber			10	5.			7	1	
Minnis			4	4.	.0		4	0	
CHIEFS TOTAL	292		3763	12.	.9		99t	27	
Opp. Total	403	4	1396	10.	.9		82t	27	
		RUSH	ING						
	No.		Yds.	Avg	٦.		LG	TD	
Holmes	313		615		.2		56	21	
Green	31		225	7.	.3		24	1	
Morton			124	12.	.4		36	0	
Cloud			115	2.	.3		9	2	
Richardson			81	3.	.7		14t	2	
Blaylock			72	4.	.5		16	0	
Kennison			58	8.	.3		31	0	
Hall			54	4.	.9		21	0	
Tait			28	28.			28	Ō	
Collins			7		.0		7	Ō	
Quinn			-1	-1.			-1	Ō	
CHIEFS TOTAL		:	2378	5.	.1		56	26	
Opp. Total			2067		.8		63t	19	
-11					-				
Cassings Driest Holer		AM LE			04 T	Do (0)	1	2 \	
Scoring: Priest Holmes			1	44 PIS:	44 H	US (2	ı tust	i, 3 rec.)	

Scoring: Priest Holmes	144 pts: 24 TDs (21 rush, 3 rec.)
INTs: Greg Wesley	6-170 yds.
Tackles: Mike Maslowski	162 (109 solo)
Sacks: Eric Hicks	9.0 (-69.5 yds.)
Punting: Dan Stryzinski	-2422 yds., 37.8 avg., 15 In 20, 56 LG
Punt Returns: Dante Hall	29-390 yds., 13.4 avg., 2 TDs
Kickoff Returns: Dante Hall	57-1354 vds 23.8 avg 1 TD





6-10 • 4th AFC West • Dick Vermeil

П											
				Preseason (2-2)							
	8/12	W	20-0	WASHINGTON 75,703							
	8/18	W	10-9	CHICAGO 77,618							
	8/23	L	23-28	at Jacksonville 48,623							
	8/31	L	17-21	at St. Louis 65,463							
	Regular Season (6-10)										
	9/9	L	24-27	OAKLAND 78,844							
	9/23	L	3-13	N.Y. GIANTS							
	9/30	W	45-13	at Washington 76,573							
	10/7	L	6-20	at Denver 75,037							
	10/14	L	17-20	PITTSBURGH 78,413							
	10/21	L	16-24	at Arizona							
	10/25	L	28-35	INDIANAPOLIS (Thur) (N) 74,212							
	11/4	W	25-20	at San Diego 58,789							
	11/11	L	7-27	at N.Y. Jets 78,234							
	11/25	W	19-7	SEATTLE							
	11/29	L	10-23	PHILADELPHIA (Thur) (N) 77,087							
	12/9	L	26-28	at Oakland 60,784							
	12/16	W	26-23 OT	DENVER 77,778							
	12/23	W	20-17	SAN DIEGO 76,131							
	12/30	W	30-26	at Jacksonville 59,396							
١	1/6	L	18-21	at Seattle 58,460							
۱											

REGULAR STARTERS

	OFFENSE		DEFENSE
WR	Marvin Minnis	LE	Eric Hicks
LT	John Tait	LT	John Browning
LG	Brian Waters		Eric Downing
С	Casey Wiegmann	NT	Derrick Ransom
RG	Will Shields	RE	Duane Clemons
RT	Marcus Spears	LOLB	Lew Bush
	•	MLB	Marvcus Patton
TE	Tony Gonzalez	ROLB	Donnie Edwards
WR	Derrick Alexander	LCB	Ray Crockett
QB	Trent Green	RCB	Eric Warfield
FB	Tony Richardson	SS	Greg Wesley
RB	Priest Holmes	FS	Jerome Woods
K	Todd Peterson	Р	Dan Stryzinski
	PRO BOWLE	RS IN BOL	.D

×	÷ **	CON	ERI(ION/ ERE		E
	Wester	n Divi	isior	1		Western	Div	ision	ì	
		W	L	Τ	Pct.		W	L	Т	Pct.
0	akland	10	6	0	.625	St. Louis	14	2	0	.875
Se	eattle	9	7	-	.562	San Francisco †	12	4	0	.750
1 -	enver	•	8	0	.500	New Orleans	7	9	0	.438
Ka	ansas City	6	10	0	.375	Atlanta	7	9	0	.438
Sa	an Diego	5	11	0	.312	Carolina	1	15	0	.062
	Centra		sion			Central	Divi	sion		
		W	L		Pct.		W	L	Т	Pct.
	ttsburgh	13	3		.812	Chicago	13	3	0	.812
	altimore †	10	6		.625	Green Bay †	12		-	.750
1 "	eveland	7	9	0	.438	Tampa Bay †	9		-	.562
1	ennessee	7	9	0	.438	Minnesota		11	-	312
1	icksonville	-	10	0	.375	Detroit	•	14	•	.125
Ci	ncinnati	6	10	0	.375	Eastern	_		-	.120
	Easter					Eastern	W			D-4
		W	L	Т	Pct.	DUT LIL	•••	Ĺ	-	Pct.
	ew England	11	5	0	.688	Philadelphia	11	5		.688
	iami †	11	5		.688	Washington	8	8	-	.500
	Y. Jets †	10	6	0	.625	N.Y. Giants	7	9	-	.438
	dianapolis	6	10	0	.375	Arizona	7	9	0	
Bu	uffalo	3	13	0	.188	Dallas	5	11	0	.312
	NFO	C Cha	mpio	ons	hip: St	w England 24, Pitts Louis 29, Philade w England 20, St. L	lphia	24		

							-	
est • Dick Vern	nei	il						
TI	= 4 1	I STA	ATIC	TICS	3			
11	-An	1 317	4113	1103	CHIE	FS		OPP.
TOTAL FIRST DOWNS						324		296
Rushing/Passing/Penalty							111	1/167/18
3rd Down: Made/Att								86/218
3rd Down Pct								39.4
4th Down: Made/Att								5/8
4th Down Pct								62.5 5304
Avg. Per Game								331.5
Total Plays								1003
Avg. Per Play								5.3
NET YARDS RUSHING								2140
Avg. Per Game								133.8
Total Rushes								481
NET YARDS PASSING								3164
Avg. Per Game								197.8 31/239
Gross Yards						363		3403
Att./Completions								491/296
Completion Pct					5	6.8		60.3
Had Intercepted								13
PUNTS/AVERAGE								79/41.0
Net Punting Avg								79/35.6
PUNT RETURNS/YARDS KICKOFF RETURNS/YARDS								31/288 65/1474
PENALTIES/YARDS								87/761
FUMBLES/BALL LOST								23/13
TOUCHDOWNS						34		37
Rushing/Passing						/17		15/19
Defensive/Kicking Game								1/2
TIME OF POSSESSION					29	:07		30:53
SCORE BY PERIODS	1	2	;	3	4		ОТ	Total
	6	92		4	105		3	320
Opp. Total	13	115	10)3	83		0	344
INDIV	וחוי	IAI G	STAT	TOT	100			
INDIV	טעו		IMI	IO I I	CO			
		PAJJI	INIC					
	ATT.		ING Yds.	Pct.	TD	Int	LG	Rating
Green	Att. 523	Cmp. 296	Yds. 3783	Pct. 56.6	TD 17	Int 24	LG 67t	Rating 71.1
Collins	523 4	Cmp. 296	Yds. 3783 40	56.6 75.0	17 0	24	67t 26	71.1 106.3
Collins	523	Cmp. 296	Yds. 3783	56.6	17	24	67t	71.1
Collins Gonzalez CHIEFS TOTAL	523 4 1 528	296 3 1	Yds. 3783 40 40 3863	56.6 75.0 100.0 56.8	17 0 0	24 0 0	67t 26 40 67t	71.1 106.3 118.8 71.7
Collins	523 4 1 528 491	296 3 1 300 296	Yds. 3783 40 40 3863 3403	56.6 75.0 100.0 56.8 60.3	17 0 0	24 0 0	67t 26 40	71.1 106.3 118.8
Collins Gonzalez CHIEFS TOTAL	523 4 1 528 491 PAS	296 3 1 300 296	Yds. 3783 40 40 3863 3403 EIVIN	56.6 75.0 100.0 56.8 60.3	17 0 0 17 19	24 0 0 24 13	67t 26 40 67t 49	71.1 106.3 118.8 71.7 83.1
Collins	523 4 1 528 491 PAS No.	296 3 1 300 296	Yds. 3783 40 40 3863 3403 CEIVIN Yds.	56.6 75.0 100.0 56.8 60.3 G	17 0 0 17 19	24 0 0 24 13	67t 26 40 67t 49	71.1 106.3 118.8 71.7 83.1
Collins. Gonzalez CHIEFS TOTAL Opp. Total Gonzalez	523 4 1 528 491 PAS No. 73	296 3 1 300 296	7ds. 3783 40 40 3863 3403 CEIVIN Yds. 917	56.6 75.0 100.0 56.8 60.3 G	17 0 0 17 19	24 0 0 24 13	67t 26 40 67t 49 LG 36	71.1 106.3 118.8 71.7 83.1 TD 6
Collins. Gonzalez CHIEFS TOTAL Opp. Total Gonzalez Holmes	523 4 1 528 491 PAS No.	296 3 1 300 296	Yds. 3783 40 40 3863 3403 CEIVIN Yds.	56.6 75.0 100.0 56.8 60.3 G	17 0 0 17 19 19 3. .6	24 0 0 24 13	67t 26 40 67t 49	71.1 106.3 118.8 71.7 83.1
Collins. Gonzalez CHIEFS TOTAL Opp. Total Gonzalez	523 4 1 528 491 PAS No. 73 62	296 3 1 300 296	Yds. 3783 40 40 3863 3403 CEIVIN Yds. 917 614	56.6 75.0 100.0 56.8 60.3 G Avy	17 0 0 17 19 3. .6 .9	24 0 0 24 13	67t 26 40 67t 49 LG 36 67t	71.1 106.3 118.8 71.7 83.1 TD 6 2
Collins. Gonzalez CHIEFS TOTAL Opp. Total Gonzalez Holmes Minnis Kennison Richardson	523 4 1 528 491 PAS No. 73 62 33 16 30	296 3 1 300 296	Yds. 3783 40 40 3863 3403 CEIVIN Yds. 917 614 511 322 265	56.6 75.0 100.0 56.8 60.3 G Avg 12 9 15 20 8	17 0 0 17 19 3. .6 .9 .5 .1 .8	24 0 0 24 13	67t 26 40 67t 49 LG 36 67t 56 65 47	71.1 106.3 118.8 71.7 83.1 TD 6 2 1 0 0
Collins. Gonzalez CHIEFS TOTAL Opp. Total Gonzalez Holmes Minnis Kennison Richardson Alexander	523 4 1 528 491 PAS No. 73 62 33 16 30 27	296 3 1 300 296	Yds. 3783 40 40 3863 3403 CEIVIN Yds. 917 614 511 322 265 470	56.6 75.0 100.0 56.8 60.3 G Avg 12 9 15 20 8 17	17 0 0 17 19 3. .6 .9 .5 .1 .8 .4	24 0 0 24 13	67t 26 40 67t 49 LG 36 67t 56 65 47 46	71.1 106.3 118.8 71.7 83.1 TD 6 2 1 0 0 3
Collins. Gonzalez CHIEFS TOTAL Opp. Total Gonzalez Holmes. Minnis. Kennison Richardson Alexander Thomas.	523 4 1 528 491 PAS No. 73 62 33 16 30 27 19	296 3 1 300 296	Yds. 3783 40 40 3863 3403 CEIVIN Yds. 917 614 511 322 265 470 247	56.6 75.0 100.0 56.8 60.3 G Avg 12 9 15 20 8 17 13	17 0 0 17 19 3. .6 .9 .5 .1 .8 .4	24 0 0 24 13	67t 26 40 67t 49 LG 36 67t 56 65 47 46 28	71.1 106.3 118.8 71.7 83.1 TD 6 2 1 0 0 3 1
Collins. Gonzalez CHIEFS TOTAL Opp. Total Gonzalez Holmes Minnis Kennison Richardson Alexander Thomas. Ricks	523 4 1 528 491 PAS No. 73 62 33 16 30 27 19 18	296 3 1 300 296	Yds. 3783 40 40 3863 3403 CEIVIN Yds. 917 614 511 322 265 470 247 252	56.6 75.0 100.0 56.8 60.3 G Avg 12 9 15 20 8 17 13 14	17 0 0 17 19 .6 .6 .9 .5 .1 .8 .4 .0	24 0 0 24 13	67t 26 40 67t 49 LG 36 67t 56 65 47 46 28 40	71.1 106.3 118.8 71.7 83.1 TD 6 2 1 0 0 3 1 1
Collins. Gonzalez CHIEFS TOTAL Opp. Total Gonzalez Holmes Minnis Kennison Richardson Alexander Thomas. Ricks. Parker.	523 4 1 528 491 PAS No. 73 62 33 16 30 27 19 18 15	296 3 1 300 296	Yds. 3783 40 40 3863 3403 CEIVIN Yds. 917 614 511 322 265 470 247 252 199	56.6 75.0 100.0 56.8 60.3 G Avg 12 9 15 20 8 17 13 14	17 0 0 17 19	24 0 0 24 13	67t 26 40 67t 49 LG 36 67t 56 65 47 46 28 40 44	71.1 106.3 118.8 71.7 83.1 TD 6 2 1 0 0 0 3 1 1 1
Collins. Gonzalez CHIEFS TOTAL Opp. Total Gonzalez Holmes Minnis Kennison Richardson Alexander Thomas. Ricks	523 4 1 528 491 PAS No. 73 62 33 16 30 27 19 18	296 3 1 300 296	Yds. 3783 40 40 3863 3403 CEIVIN Yds. 917 614 511 322 265 470 247 252	56.6 75.0 100.0 56.8 60.3 G Avg 12 9 15 20 8 17 13 14 13	17 0 0 17 19	24 0 0 24 13	67t 26 40 67t 49 LG 36 67t 56 65 47 46 28 40	71.1 106.3 118.8 71.7 83.1 TD 6 2 1 0 0 3 1 1
Collins. Gonzalez CHIEFS TOTAL Opp. Total Gonzalez Holmes Minnis Kennison Richardson Alexander Thomas Ricks. Parker. Dunn	523 4 1 528 491 PAS No. 73 62 33 16 30 27 19 18 15 4	296 3 1 300 296	Yds. 3783 40 40 3863 3403 CEIVIN Yds. 917 614 511 322 265 470 247 252 199 54	56.6 75.0 100.0 56.8 60.3 G Avg 12 9 15 20 8 17 13 14 13	17 0 0 17 19 .6 .9 .5 .1 .1 .8 .4 .0 .0 .3 .5 .5	24 0 0 24 13	67t 49 LG 36 67t 56 65 47 46 28 40 44 28	71.1 106.3 118.8 71.7 83.1 TD 6 2 1 0 0 3 3 1 1 2 1
Collins. Gonzalez CHIEFS TOTAL Opp. Total Gonzalez Holmes Minnis Kennison Richardson Alexander Thomas. Ricks Parker. Dunn J. Williams Green	523 4 1 528 491 PAS No. 73 62 33 16 30 27 19 18 15 4 2	296 3 1 300 296 SS REC	Yds. 3783 40 40 3863 3403 CEIVIN Yds. 917 614 511 322 265 470 247 252 199 54 11 1	56.6 75.0 100.0 56.8 60.3 G Avy 12 2 9 15 20 8 17 13 14 13 13 5 1	17 0 0 17 19 3. 6.6 9.5 5. 1.1 8.4 4.0 0.0 3.5 5.5 5.0	24 0 0 24 13	67t 26 40 67t 49 LG 36 67t 46 28 40 44 28 9 1	71.1 106.3 118.8 71.7 83.1 TD 6 2 1 0 0 3 3 1 1 1 2 1 0 0
Collins. Gonzalez CHIEFS TOTAL Opp. Total Gonzalez Holmes Minnis Kennison Richardson Alexander Thomas. Ricks Parker. Dunn J. Williams	523 4 1 528 491 PAS No. 73 622 333 166 300 277 199 188 155 4 2	296 3 1 300 296 SS REC	Yds. 3783 40 40 3863 3403 CEIVIN Yds. 917 614 511 322 265 470 252 199 54 11	56.6 75.0 100.0 56.8 60.3 G Avg 12 9 15 20 8 17 13 14 13	17 0 0 17 19 3. 66 9 9.55 1.1 8.4 4.0 0.0 3.3 5.5 5.0 9	24 0 0 24 13	67t 49 LG 36 67t 56 65 47 46 28 40 44 28 9	71.1 106.3 118.8 71.7 83.1 TD 6 2 1 0 0 3 1 1 1 2 1
Collins. Gonzalez CHIEFS TOTAL Opp. Total Gonzalez Holmes Minnis Kennison Richardson Alexander Thomas. Ricks Parker Dunn J. Williams Green CHIEFS TOTAL	523 4 1 528 491 PAS No. 73 62 33 16 30 27 19 18 15 4 2 1	296 3 1 300 296 SS REC	Yds. 3783 400 40 3863 3403 3403 2EIVIN Yds. 917 614 511 322 265 470 247 252 199 54 11 1 1 8863 34403	56.6 75.0 100.0 100.0 56.8 60.3 60.3 6 Ave 12 9 15 20 8 17 13 13 13 5 1 1 12 12	17 0 0 17 19 3. 66 9 9.55 1.1 8.4 4.0 0.0 3.3 5.5 5.0 9	24 0 0 24 13	67t 26 40 67t 49 LG 36 67t 56 65 47 46 28 40 1 67t 67t 67t	71.1 106.3 118.8 71.7 83.1 TD 6 2 1 0 0 0 3 1 1 2 1 1 0 0

| No. | Holmes | 327 | Richardson | 66 | Green | 35 | Cloud | 7 | Kennison | 2 | Alexander | 2 | Hall | 2 | Gonzalez | 1 | Collins | 2 | Parker | 3 | Stryzinski | 1 | CHIEFS TOTAL | 448 | **LG** 41 19 1555 191 158 54 13 16 0 1 0 0 0 0 0 0 7.7 6.5 16 14 15 10 5.0 9.0 6 9 6 2.0 -10 -10 -10 CHIEFS TOTAL 448 Opp. Total 481 2140 TEAM LEADERS | TEAM LEADERS | Scoring: Todd Peterson | 108 pts: 27 PATs, 27 FGs | | INTs: Eric Warfield | 4-61 yds., 1 TD | | Tackles: Donnie Edwards | 147 (112 solo) | | Sacks: Duane Clemons | 7.0 (-68.5 yds.) | | Punting: Dan Stryzinski | 73-2976 yds., 40.8 avg., 27 In 20, 76 LG | | Punt Returns: Dante Hall | 32-235 yds., 7.3 avg., 0 TDs | | Kickoff Returns: Dante Hall | 43-969 yds., 22.5 avg., 0 TDs |





7-9 • 3rd AFC West • Gunther Cunningham

				Preseason (0-4)					
1	8/5	L	10-14	at Tennessee 68,016					
1	8/13	L	10-33	SAN FRANCISCO 76,682					
1	8/19	L	22-26	JACKSONVILLE 75,120					
1	8/25	L	14-37	at Tampa Bay 64,267					
1	Regular Season (7-9)								
1	9/3	L	14-27	INDIANAPOLIS 78,357					
1	9/10	L	14-17 OT	at Tennessee 68,203					
1	9/17	W	42-10	SAN DIEGO 77,604					
1	9/24	W	23-22	at Denver 74,596					
1	10/2	W	24-17	SEATTLE (Mon) (N) 82,893					
1	10/15	L	17-20	OAKLAND 79,025					
1	10/22	W	54-34	ST. LOUIS 79,142					
1	10/29	W	24-19	at Seattle 62,141					
1	11/5	L	31-49	at Oakland 62,428					
1	11/12	L	7-21	at San Francisco 68,002					
1	11/19	L	17-21	BUFFALO 78,457					
1	11/26	L	16-17	at San Diego 47,228					
1	12/4	L	24-30	at New England (Mon) (N) 60,292					
1	12/10	W	15-14	CAROLINA 77,481					
	12/17	W	20-7	DENVER 78,406					
ı	12/24	L	13-29	at Atlanta 41,017					
1									

REGULAR STARTERS

NEGULAN	,,,,,,,,,	-/\U
OFFENSE		DEFENSE
Sylvester Morris	LE	Eric Hicks
John Tait	LT	Chester McGlockton
Jeff Blackshear	RT	Dan Williams
	RE	Duane Clemons
	LOLB	Lew Bush
,		Mike Maslowski
•	MLB	Marvcus Patton
	ROLB	Donnie Edwards
	LCB	Pat Dennis
,	RCB	James Hasty
	SS	Greg Wesley
,	FS	Jerome Woods
Todd Peterson	Р	Todd Sauerbrun
	OFFENSE Sylvester Morris John Tait Jeff Blackshear Tim Grunhard Will Shields Victor Riley Tony Gonzalez Derrick Alexander Elvis Grbac Tony Richardson Kimble Anders Tony Richardson Pete Stoyanovich	OFFENSE Sylvester Morris John Tait Jeff Blackshear Tim Grunhard RE Will Shields Victor Riley Tony Gonzalez Derrick Alexander Elvis Grbac Tony Richardson Kimble Anders Tony Richardson RCB Tony Richardson SS Pete Stoyanovich LEE LEE LEE LEE LEE LEE LEE LEE LEE LE

PRO BOWLERS IN BOLD

AMERICAN CONFERENCE					NATIONAL CONFERENCE						
Westerr	Western Division						Western Division				
	W	L	T	Pct.		W	L	Т	Pct.		
Oakland	12	4	0	.750	New Orleans	10	6	0	.625		
Denver †	11	5	0	.688	St. Louis †	10	6	0	.625		
Kansas City	7	9	0	.438	Carolina	7	9	0	.438		
Seattle	6	10	0	.375	San Francisco	6	10	0	.375		
San Diego	1	15	0	.063	Atlanta	4	12	0	.250		
Central	Divi	sion			Centra	Divi	sion				
	W	L	Т	Pct.		W	L	Т	Pct.		
Tennessee	13	3	0	.813	Minnesota	11	5	0	.688		
Baltimore †	12	-	0	.750	Tampa Bay †	10	6	0	.625		
Pittsburgh	9	-	0	.563	Detroit	9	7	0	.563		
Jacksonville	7	9	0	.438	Green Bay	9	7	0	.563		
Cincinnati	4	12	0	.250	,	5	11	0	.313		
Cleveland	3		0	.188	Chicago	-		-	.313		
Eastern	Divi	sion			Eastern Division						
	W	L	Т	Pct.		W	L	T	Pct.		
Miami	11	5	0	.688	N.Y. Giants	12	4	0	.750		
Indianapolis †	10	6	0	.625	Philadelphia †	11	5	0	.688		
N.Y. Jets	9	7	0	.563	Washington	8	8	0	.500		
Buffalo	8	8	0	.500	Dallas	5	11	0	.313		
New England	5	11	0	.313	Arizona	3	13	0	.188		
AFC Championship: Baltimore 16, Oakland 3 NFC Championship: N.Y. Giants 41, Minnesota 0 Super Bowl XXXV: Baltimore 34, N.Y. Giants 7											
Su.	per E	OWI	^^	AV. Da	IIIIIII016 34, N.T. G	iaiils	ı				

TEAM STATISTICS

		" OIAI	10110	OUIEE?		0.00
TOTAL FIRST DOLLARS				CHIEFS		OPP.
TOTAL FIRST DOWNS .						330
Rushing/Passing/Penal					1	03/201/26
3rd Down: Made/Att						84/207
3rd Down Pct						40.6
4th Down: Made/Att				4/13		8/11
4th Down Pct				30.8		72.7
TOTAL NET YARDS				5614		5280
Avg. Per Game				350.9		330.0
Total Plays				999		1041
Avg. Per Play				5.6		5.1
NET YARDS RÚSHING .				1465		1809
Avg. Per Game				91.6		113.1
Total Rushes				383		441
NET YARDS PASSING .				4149		3471
Avg. Per Game						216.9
Sacked/Yards Lost						51/266
Gross Yards						3737
Attempts/Completions						549/358
Pct. of Completions						65.2
Had Intercepted						15
PUNTS/AVERAGE						78/43.1
Net Punting Avg						78/36.8
PUNT RETURNS/YARD						43/559
KICKOFF RETURNS/YA						70/1679
PENALTIES/YARDS						108/1020
FUMBLES/BALL LOST						19/14
TOUCHDOWNS						19/14
						13/25
Rushing/Passing						
Defensive/Kicking Gam						4/0
TIME OF POSSESSION				27:36		32:24
SCORE BY PERIODS	1	2	3	4	ОТ	Total
CHIEFS TOTAL	50	99	82	124	0	355
Opp. Total	75	123	64	89	3	354
**						

Орр. 101аі — 1	J	123	C)4	09		3	334		
INDIV	IDI	IAL S	STAT	IST	CS					
INDIVIDUAL STATISTICS PASSING										
	Att.		Yds.	Pct.	TD	Int	LG	Rating		
Grbac	547	326	4169	59.6	28	14	81t	89.9		
Moon.	34 1	15 1	208	44.1 100.0	1	1	41 31	61.9		
Morris			• • •			-		118.8		
CHIEFS TOTAL	582	342	4408	58.8	29	15	81t	88.5		
Opp. Total	549	358	3737	65.2	25	15	47	88.6		
	PAS	SS REC	EIVIN	G						
	No.		Yds.	Αv			LG	TD		
Gonzalez	93		203	12			39	9		
Alexander	78	1	391	17			81t	10		
Richardson	58		468	-	.1		24	3		
Morris	48		678	14			47	3		
Lockett	33		422	12			34t 12	2		
Anders	15 8		76 70		.1 .8		21	2		
Drayton	3		70 41	o 13			27	0		
Dunn	2		26	13			20	0		
Bennett	2		17		.5		13	0		
Cloud	2		16	-	.0		13	0		
CHIEFS TOTAL	342		408	12	9		81t	29		
Opp. Total	358		3737	10			47	25		
		RUSH	ING							
	No.		Yds.	Avg	ą.		LG	TD		
Richardson	147		697	4	.7		33	3		
Anders	76		331		.4		69	2		
Moreau	67		179		.7		22	4		
Grbac	30		110	-	.7		22	1		
Cloud	30		84		.8		15t	1		
Alexander	3		45	15			26	0		
Bennett	27		24		.9		6	1		
Moon	2		2 -7		.0		2 -7	0		
Parker				-7				0		
CHIEFS TOTAL	383		465		.8		69	12		
Opp. Total	441	1	822	4	.1		50	13		
	TEAM LEADERS									

I EAN EEADERO							
Scoring: Todd Peterson 70 pts: 25 PATs, 15 FGs							
INTs: James Hasty 4-53 yds., 0 TDs							
Tackles: Donnie Edwards							
Sacks : Eric Hicks							
Punting: Todd Sauerbrun 82-3656 yds., 44.6 avg., 28 ln 20, 68 LG							
Punt Returns: Kevin Lockett							
Kickoff Returns: Mike Cloud							



9-7 • 2nd AFC West • Gunther Cunningham

				Preseason (2-2)
	8/15	W	22-20	TENNESSEE 75,152
	8/21	L	7-17	TAMPA BAY 76,292
	8/26	L	6-31	at Jacksonville 56,932
	9/3	W	34-27	at San Diego 46,005
			F	Regular Season (9-7)
	9/12	L	17-20	at Chicago 58,381
	9/19	W	26-10	DENVER 78,683
	9/26	W	31-21	DETROIT 78,384
	10/3	L	14-21	at San Diego 58,099
	10/10	W	16-14	NEW ENGLAND 78,636
	10/21	W	35-8	at Baltimore (Thur) (N) 68,771
	10/31	W	34-0	SAN DIEGO 78,473
	11/7	L	17-25	at Indianapolis 56,689
	11/14	L	10-17	at Tampa Bay 64,927
	11/21	L	19-30	SEATTLE 78,714
	11/28	W	37-34	at Oakland 48,632
	12/5	W	16-10	at Denver
	12/12	W	31-28	MINNESOTA (N) 78,932
	12/18	W	35-19	PITTSBURGH (Sat) 78,697
	12/26	L	14-23	at Seattle
	1/2	L	38-41 OT	OAKLAND
١				

REGULAR STARTERS

	OFFENSE		DEFENSE
WR	Andre Rison	LE	Eric Hicks
LT	Glenn Parker	LT	Chester McGlockton
LG	Dave Szott	RT	Tom Barndt
С	Tim Grunhard	RE	Leslie O'Neal
RG	Will Shields		Dan Williams
RT	Victor Riley	LOLB	Derrick Thomas
TE	Tony Gonzalez	MLB	Marvcus Patton
WR	Derrick Alexander	ROLB	Donnie Edwards
		LCB	Cris Dishman
QB	Elvis Grbac	RCB	James Hasty
FB	Tony Richardson	SS	Reggie Tongue
RB	Bam Morris	FS	Jerome Woods
K	Pete Stoyanovich	Р	Daniel Pope

PRO BOWLERS IN BOLD

M. Secondary M.	
* *	AMERICAN
A MARINE M	CONFERENCE

Western Division

	W	L	Т	Pct				
Seattle	9	7	0	.563				
Kansas City	9	7	0	.563				
San Diego	8	8	0	.500				
Oakland	8	8	0	.500				
Denver	6	10	0	.375				
Central Division								

	W	L	Т	Pct				
Jacksonville	14	2	0	.875				
Tennessee †	13	3	0	.813				
Baltimore	8	8	0	.500				
Pittsburgh	6	10	0	.375				
Cincinnati	4	12	0	.250				
Cleveland	2	14	0	.125				
Eastern Division								

W L T Pct. 13 3 0 .813

Indianapolis Buffalo † 11 5 0 .688 Miami † 9 7 0 .563 N.Y. Jets 8 8 0 .500 New England 8 8 0 .500

NATIONAL CONFERENCE

Meatern Division								
	W	L	Т	Pct				
St. Louis	13	3	0	.813				
Carolina	8	8	0	.500				
Atlanta	5	11	0	.313				
San Francisco	4	12	0	.250				
New Orleans	3	13	0	.188				
Central Division								

	W	L	Τ	Pct				
Tampa Bay	11	5	0	.688				
Minnesota †	10	6	0	.625				
Detroit †	8	8	0	.500				
Green Bay	8	8	0	.500				
Chicago	6	10	0	.375				
Fastern Division								

	W	L	Τ	Pct.
Washington	10	6	0	.625
Dallas †	8	8	0	.500
N.Y. Giants	7	9	0	.438
Arizona	6	10	0	.375
Philadelphia	5	11	0	.313

AFC Championship: Tennessee 33, Jacksonville 14 NFC Championship: St. Louis 11, Tampa Bay 6 Super Bowl XXXIV: St. Louis 23, Tennessee 16

TEAM STATISTICS

				CHIEFS		OPP.
TOTAL FIRST DOWNS .				282		281
Rushing/Passing/Penal	ty			108/164/10	8	30/173/28
3rd Down: Made/Att						65/215
3rd Down Pct				39.5		30.2
4th Down: Made/Att				6/11		6/13
4th Down Pct				54.5		46.2
TOTAL NET YARDS						5039
Avg. Per Game						314.9
Total Plays						1033
Avg. Per Play						4.9
NET YARDS RUSHING .						1557
Avg. Per Game						97.3
Total Rushes						415
NET YARDS PASSING .						3482
Avg. Per Game						217.6
Sacked/Yards Lost						40/286
Gross Yards				3409		3768
Attempts/Completions				. 502/295		578/317
Pct. of Completions						54.8
Had Intercepted						25
PUNTS/AVERAGE						98/43.5
Net Punting Avg						98/35.4
PUNT RETURNS/YARD						46/406
KICKOFF RETURNS/YA	RDS			63/1182		78/1544
PENALTIES/YARDS						107/787
FUMBLES/BALL LOST						31/20
TOUCHDOWNS						38
Rushing/Passing				14/22		10/24
Defensive/Kicking Gam						1/3
TIME OF POSSESSION						29:40
SCORE BY PERIODS	1	2	3	4	ОТ	Total
CHIEFS TOTAL	84	105	93	108	0	390
Opp. Total	50	133	74	62	3	322

INDIVIDUAL STATISTICS													
	PASSING												
	Att.	Cmp. Yd		TD	Int	LG	Rating						
Grbac	499	294 33		22	15	86t	81.7						
Moon	3	1 :	20 33.3	0	0	20	57.6						
CHIEFS TOTAL	502	295 34	09 58.8	22	15	86t	81.5						
Opp. Total	578	317 37	68 54.8	24	25	54	70.8						
	PASS RECEIVING												
	No.	Yds				LG	TD						
Gonzalez	76	849	11.			73t	11						
Alexander	54	832	15.			86t	2						
Horn	35	586	16.			76t	6						
Lockett	34	426	12.	-		39t	2						
Richardson	24	141	5.	-		29	0						
Rison	21	218	10.			20	0						
Shehee	18	136	7.	-		17	0						
Johnson	10	98	9.			19	1						
Bennett	10	41	4.		12		0						
Morris	7	37	5.	-	9		0						
Cloud	3	25		8.3		12	0						
Anders	2	14		7.0 6.0		9	0						
Jacoby	1	6	6.	.0		6	0						
CHIEFS TOTAL	295	3409	11.	-		86t	22						
Opp. Total	317	3768	11.	.9		54	24						
		RUSHING											
	No.	Yds				LG	TD						
Bennett	161	627	3.			44	8						
Morris	120	414	3.			24	3						
Richardson	84	387	4.			26	1						
Shehee	65	238	3.			18	1						
Anders	32	181		5.7 46 3.7 14			0						
Cloud	35	128				14	0						
Alexander	2	82	41.	-		82t	1						
Horn	19	15 10	7. 0.			9 8	0						
Grbac	19	0	0.			0	0						
Pope				-									
CHIEFS TOTAL	521 415	2082 1557	4. 3.			82t 45	14 10						
Opp. Total	415	1557	3.	.0		40	10						

TEAM LEADERS Scoring: Pete Stoyanovich 108 pts: 45 PATs, 21 FGs INTs: James Hasty. 7-98 yds., 2 TDs Tackles: Donnie Edwards 143 (105 solo) Sacks: Derrick Thomas 7.0 (-65.0 yds.) Punting: Daniel Pope 101-4218 yds., 41.8 avg., 20 In 20, 64 LG Punt Returns: Tamarick Vanover 51-627 yds., 12.3 avg., 2 TDs Kickoff Returns: Tamarick Vanover 44-886 yds., 20.1 avg., 0 TDs

KANSAS CITY CHIEFS



7-9 • 4th AFC West • Marty Schottenheimer

Preseason (2-3)								
8/1	L	24-27 OT	Green Bay (Tokyo, Japan) 42,018					
8/8	W	17-13	Tampa Bay (Norman, OK) 43,657					
8/15	L	0-34	at Minnesota 60,995					
8/22	W	22-21	JACKSONVILLE 71,079					
8/28	L	6-10	ST. LOUIS 69,501					
		Re	egular Season (7-9)					
9/6	W	28-8	OAKLAND (N) 78,945					
9/13	L	16-21	at Jacksonville 69,821					
9/20	W	23-7	SAN DIEGO 73,730					
9/27	W	24-21	at Philadelphia 66,675					
10/4	W	17-6	SEATTLE (N) 66,418					
10/11	L	10-40	at New England 59,749					
10/26	L	13-20	PITTSBURGH (Mon) (N) 79,431					
11/1	L	17-20	N.Y. JETS 65,104					
11/8	L	12-24	at Seattle 66,251					
11/16	L	7-30	DENVER (Mon) (N) 78,100					
11/22	L	37-38	at San Diego 59,894					
11/29	W	34-24	ARIZONA 69,613					
12/6	L	31-35	at Denver					
12/13	W	20-17	DALLAS 77,697					
12/20	L	7-28	at N.Y. Giants 66,040					
12/26	W	31-24	at Oakland (Sat) 52,679					

REGULAR STARTERS

		• ., .,	
	OFFENSE		DEFENSE
WR	Andre Rison	LE	John Browning
LT	Jeff Criswell	NT	Tom Barndt
LG	Glenn Parker	RE	Chester McGlockton
С	Tim Grunhard	FALC	Derrick Thomas
RG	Will Shields		Leslie O'Neal
RT	Victor Riley	ILB	Wayne Simmons
TE	Tony Gonzalez	MLB	Donnie Edwards
WR	Derrick Alexander	RLB	Anthony Davis
QB	Elvis Grbac	LCB	Dale Carter
	Rich Gannon		Mark McMillian
FB	Kimble Anders	RCB	James Hasty
RB	Donnell Bennett	SS	Reggie Tongue
K	Pete Stoyanovich	FS	Jerome Woods
		Р	Louie Aguiar

PRO BOWLERS IN BOLD

AMERICAN CONFERENCE NATIONAL CONFERENCE Western Division Western Division W L T Pct. W L T Pct. 14 2 0 .875 Denver Atlanta 14 2 0 .875 Oakland 8 8 0 .500 San Francisco † 12 4 0 .750 6 10 0 .375 Seattle 8 8 0 .500 New Orleans Kansas City 7 9 0 .438 Carolina 4 12 0 .250 San Diego 5 11 0 .313 St. Louis 4 12 0 .250 Central Division **Central Division** W L T Pct. W L T Pct. Jacksonville 11 5 0 .688 Minnesota 15 1 0 .938 8 8 0 .500 Green Bay † Tennessee 11 5 0 .688 7 9 0 .438 Tampa Bay 8 8 0 .500 Pittsburgh 6 10 0 .375 5 11 0 .313 Baltimore Detroit 4 12 0 .250 3 13 0 .188 Chicago Cincinnati **Eastern Division Eastern Division** W L T Pct. W L T Pct. N.Y. Jets 12 4 0 .750 Dallas 10 6 0 .625 Buffalo † 10 6 0 .625 Arizona † 9 0 .563 Miami † 10 6 0 .625 N.Y. Giants 8 8 0 .500 New England † 9 7 0 .563 Washington 6 10 0 .375 Indianapolis 3 13 0 .188 Philadelphia 3 13 0 .188 AFC Championship: Denver 23, N.Y. Jets 10

NFC Championship: Atlanta 30, Minnesota 27 Super Bowl XXXIII: Denver 34, Atlanta 19

TEAM STATISTICS

				CHIEFS		OPP.
TOTAL FIRST DOWNS .				289		321
Rushing/Passing/Pena	lty			103/153/33	1	19/146/56
3rd Down: Made/Att						69/204
3rd Down Pct				31.8		33.8
4th Down: Made/Att				13/25		6/12
4th Down Pct				52.0		50.0
TOTAL NET YARDS						4854
Avg. Per Game				300.5		303.4
Total Plays				1012		1010
Avg. Per Play						4.8
NET YARDS RUSHING .						1869
Avg. Per Game						116.8
Total Rushes						491
NET YARDS PASSING .				3260		2985
Avg. Per Game						186.6
Sacked/Yards Lost						40/268
Gross Yards				3472		3253
Attempts/Completions				. 543/305		479/259
Pct. of Completions						54.1
Had Intercepted						13
PUNTS/AVERAGE						77/42.2
Net Punting Avg						77/36.0
PUNT RETURNŠ/YARD						41/513
KICKOFF RETURNS/Y/						69/1374
PENALTIES/YARDS				158/1304		138/1292
FUMBLES/BALL LOST.				35/14		36/20
TOUCHDOWNS				35		44
Rushing/Passing						22/17
Defensive/Kicking Gar						3/2
TIME OF POSSESSION				29:53		30:07
SCORE BY PERIODS	1	2	3	4	ОТ	Total
CHIEFS TOTAL	77	67	105	78	0	327
Opp. Total	101	100	65	97	0	363

INDIVIDUAL STATISTICS

INDIVIDUAL STATISTICS											
PASSING											
	Att.	Cmp.	Yds.	Pct.	TD	Int	LG	Rating			
Gannon	354	206	2305	58.2	10	6	80t	80.1			
Grbac	188	98	1142	52.1	5	12	65	53.1			
Hughes	1	1	25	100.0	0	0	25	118.8			
CHIEFS TOTAL	543	305	3472	56.2	15	18	80t	70.9			
Opp. Total	479	259	3253	54.1	17	13	58	76.0			
	PA	SS REC	EIVING	ì							
	No.		Yds.	Av	g.		LG	TD			
Anders	64		462	7	.2		29	2			
Gonzalez	59		621	10	.5		32	2			
Alexander	54		992	18	.4		65	4			
Rison	40		542	13			80t	5			
Lockett	19		281	14			38	0			
Bennett	16		91	-	5.7		14	1			
Horn	14		198	14.1			57	1			
Popson	13		90	6.9		17		0			
Morris	12 95				.9	29		0			
Shehee	10		73	7.3		14		0			
Richardson	2		13	6.5		15		0			
Hughes	1		10	10.0		10		0			
Shields	1		4	4.0		4		0			
CHIEFS TOTAL	305	3	3472	11			80t	15			
Opp. Total	259 3253		12.6		58		17				
		RUSH									
_	No.		Yds.	Av			LG	TD			
Bennett	148		527		.6		26	5			
Morris	129		481	-	.7		38	8			
Anders	58		230		.0		20	1			
Gannon	44		168	-	.8		21	3			
Shehee	22		57	_	.6		10	0			
Richardson	20		45	_	.3		6	2			
Grbac			-	.9	10		0				
Rison	2		12		.0		11	0			
Vanover	2		1		.5		2	0			
Horn	1		0		.0		0	0			
CHIEFS TOTAL	433		1548		.6		38	19			
Opp. Total	491		1869	3	.8		72t	22			
	TE	∧ <i>M</i> I ⊏	ADED	c							

Scoring: Pete Stoyanovich
INTs: James Hasty
Tackles: Donnie Edwards
Sacks: Derrick Thomas
Punting: Louie Aguiar
Punt Returns: Tamarick Vanover 27-264 yds., 9.8 avg., 0 TDs
Kickoff Returns: Tamarick Vanover 41-956 vds 23.3 avg 0 TDs





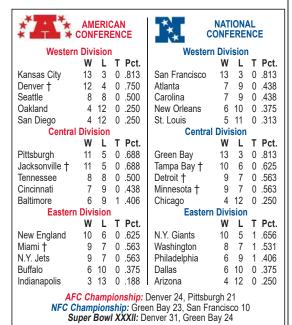
13-3 • 1st AFC West • Marty Schottenheimer

			Preseason (1-3)	
8/2	L	14-28	PITTSBURGH	.72,726
8/9	L	7-26	at New Orleans	. 55,211
8/14	W	30-10	CAROLINA	. 76,972
8/22	L	13-14	at St. Louis	. 63,936
		Reg	gular Season (13-3)	
8/31	L	3-19	at Denver	75,600
9/8	W	28-27	at Oakland (Mon) (N)	61,523
9/14	W	22-16	BUFFALO	78,169
9/21	W	35-14	at Carolina	67,402
9/28	W	20-17 OT	SEATTLE	77,877
10/5	L	14-17	at Miami	71,794
10/16	W	31-3	SAN DIEGO (Thur) (N)	77,196
10/26	W	28-20	at St. Louis	64,864
11/3	W	13-10	PITTSBURGH (Mon) (N)	78,301
11/9	L	10-24	at Jacksonville	70,444
11/16	W	24-22	DENVER	77,963
11/23	W	19-14	at Seattle	66,264
11/30	W	44-9	SAN FRANCISCO	77,535
12/7	W	30-0	OAKLAND	76,379
12/14	W	29-7	at San Diego	
12/21	W	25-13	NEW ORLEANS	66,772
			Divisional Playoff Game	
1/4	L	10-14	DENVER (Sat)	76,965

REGULAR STARTERS

	OFFENSE		DEFENSE
WR	Andre Rison	LT	Vaughn Booker
LT	Jeff Criswell	RT	Joe Phillips
LG	Dave Szott	RE	John Browning
С	Tim Grunhard	LOLB	Derrick Thomas
RG	Will Shields	ILB	Terry Wooden
RT	Glenn Parker		Wayne Simmons
TE	Ted Popson	MLB	Donnie Edwards
WR	Lake Dawson	ROLB	Anthony Davis
QB	Elvis Grbac	LCB	Dale Carter
FB	Kimble Anders	RCB	James Hasty
RB	Greg Hill	SS	Reggie Tongue
K	Pete Stoyanovich	FS	Jerome Woods
		P	Louie Aquiar

PRO BOWLERS IN BOLD



TEAM STATISTICS

				CHIEFS		OPP.
TOTAL FIRST DOWNS .						278
Rushing/Passing/Pena					,	94/158/26
3rd Down: Made/Att						65/206
****						31.6
4th Down: Made/Att						4/13
						30.8
TOTAL NET YARDS						4880
Avg. Per Game						305.0
Total Plays						974
Avg. Per Play						5.0
						1621
Avg. Per Game						101.3
						413
Avg. Per Play						3.9
						3259
						203.7
Sacked/Yards Lost						54/359
Gross Yards						3618
Attempts/Completions						507/271
Pct. of Completions						53.5
Had Intercepted						21
				83/42.0		84/41.3
Net Punting Avg						33.9
PUNT RETURNS/YARDS						39/255
KICKOFF RETURNS/YA						80/1672
PENALTIES/YARDS						113/977
						30/13
						23
Rushing/Passing						8/15
Returns: Off./Def./Kick						0/0
TIME OF POSSESSION				31:16		28:44
SCORE BY PERIODS	1	2	3	4	ОТ	Total
CHIEFS TOTAL	63	149	59	101	3	375
Opp. Total	61	80	47	44	0	232

INDIVIDUAL STATISTICS

PASSING										
	Att.	Cmp.	Yds.	Pct.	TD	Int	LG	Rating		
Grbac	314	179	1943	57.6	11	6	55t	79.1		
Gannon	175	98	1144	56.0	7	4	47	79.8		
Tolliver	1	1	-8	100.0	Ó	ó	-8	79.2		
Allen	2	2	15	100.0	2	Ö	14t	137.5		
	1	1	35	100.0	0	0	35	118.8		
Aguiar										
CHIEFS TOTAL	493	281	3129	57.0	20	10	55t	81.1		
Opp. Total	507	271	3618	53.5	15	21	78	69.0		
		SS REC						TD		
B:	No.		Yds.	Αvg			LG	TD		
Rison	72	1	092	15			45	7		
Anders	59		453	7.			55t	2 2		
Popson	35		320	9.			21	2		
Gonzalez	33		368	11.			30	2		
Dawson	21		273	13.			27	2		
Hill	12		126	10.	.5		39	0		
Allen	11		86	7.	.8		18	0		
Vanover	7		92	13.	.1		42	0		
Hughes	7		65	9.	.3	14t		2		
Bennett	7		5	0.	.7	4		0		
Perriman	6		83	13.	.8	27		0		
Walker	5		60	12.	.0	22		0		
Richardson	3		6	2.	.0	3t		3		
Horn	2		65	32.	.5	47		0		
Lockett	1		35	35.	.0	35		0		
CHIEFS TOTAL	281	3	3129	11.	.1	55t		20		
Opp. Total	271	3	3618	13	4		78	15		
-11		RUSH	ING							
	No.		Yds.	Avo	1.		LG	TD		
Hill	157		550	3			38	0		
Allen	124		505	4			30	11		
Anders	79		397	5.	.0		43	0		
Bennett	94		369	3.	9		14	1		
Grbac	30		168	5	.6		20	1		
Gannon	33		109	3.	.3		13	2		
Vanover	5		50	10	.0		17	0		
Aguiar	2		11	5.			6	Ŏ		
Richardson	2		11	5			6	Ŏ		
Tolliver	2		-1	-0			Õ	Õ		
Rison	1		2	2			2	Ŏ		
CHIEFS TOTAL	529	2	2171	4			43	15		
Opp. Total	413		621	3			45	8		
-LL: 1000		лм I Е		-	-			J		

KANSAS CITY CHIEFS



9-7 • 2nd AFC West • Marty Schottenheimer

			Preseason (3-1)
8/5	W	32-6	Dallas (Mon) (Monterrey, Mex.) 45,128
8/10	W	42-6	NEW ORLEANS 65,710
8/17	L	30-34	ST. LOUIS 72,191
8/22	W	14-10	at Chicago 51,111
			Regular Season (9-7)
9/1	W	20-19	at Houston 27,725
9/8	W	19-3	OAKLAND 79,281
9/15	W	35-17	at Seattle
9/22	W	17-14	DENVER 79,439
9/29	L	19-22	at San Diego 59,384
10/7	L	7-17	PITTSBURGH (Mon) (N) 79,189
10/17	W	34-16	SEATTLE (Thur) (N) 76,057
10/27	L	7-34	at Denver
11/3	W	21-6	at Minnesota 59,552
11/10	W	27-20	GREEN BAY 79,281
11/17	W	14-10	CHICAGO 76,762
11/24	L	14-28	SAN DIEGO 69,472
11/28	W	28-24	at Detroit (Thur) (Thnks) 75,079
12/9	L	7-26	at Oakland (Mon) (N) 57,082
12/15	L	19-24	INDIANAPOLIS 71,136
12/22	L	9-20	at Buffalo 68,671

REGULAR STARTERS

	OFFENSE		DEFENSE
WR	Chris Penn	LE	Neil Smith
LT	John Alt	LT	Joe Phillips
LG	Dave Szott	RT	Dan Saleaumua
С	Tim Grunhard	RE	Vaughn Booker
RG	Will Shields	LOLB	Derrick Thomas
RT	Ricky Siglar	MLB	Tracy Simien
TE	Derrick Walker	ROLB	Anthony Davis
WR	Sean LaChapelle	LCB	Dale Carter
	Tamarick Vanover	RCB	James Hasty
QB	Steve Bono	SS	Brian Washington
FB	Kimble Anders	FS	Mark Collins
RB	Marcus Allen	P	Louie Aguiar
K	Pete Stoyanovich		

PRO BOWLERS IN BOLD

***	AME CONF				NATIONAL CONFERENCE					
Western	1 Divis	ion			Western Division					
	W	L	Т	Pct.		W	L	Т	Pct.	
Denver	13	3	0	.813	Carolina	12	4	0	.750	
Kansas City	9	7	0	.563	San Francisco †	12	4	0	.750	
San Diego	8	8	0	.500	St. Louis	6	10	0	.375	
Oakland	7	9	0	.438	Atlanta	3	13	0	.188	
Seattle	7	9	0	.438	New Orleans	3	13	0	.188	
Central	Divisi	ion			Central	Divi	sion			
	W	L	Т	Pct.		W	L	Т	Pct.	
Pittsburgh	10	6	0	.625	Green Bay	13	-	0	.813	
Jacksonville †	9	7	0	.563	Minnesota †	9	7	0	.563	
Cincinnati	8	8	0	.500	Chicago	7	9	0	.438	
Houston	8	8	0	.500	Tampa Bay	6	10	0	.375	
Baltimore	4 ′	12	0	.250	Detroit	5	11	0	.313	
Easterr	1 Divis	ion			Eastern Division					
	W	L	Т	Pct.		W	L	Т	Pct.	
New England	11	5	0	.688	Dallas	10	6	0	.625	
Buffalo †	10	6	0	.625	Philadelphia †	10	6	0	.625	
Indianapolis †	9	7	0	.563	Washington	9	7	0	.563	
Miami	8	8	0	.500	Arizona	7	9	0	.438	
N.Y. Jets	1 ′	15	0	.063	N.Y. Giants	6	10	0	.375	
AFC Championship: New England 20, Jacksonville 6 NFC Championship: Green Bay 30, Carolina 13 Super Bowl XXXI: Green Bay 35, New England 21										

TEAM STATISTICS

				CHIEFS		OPP.
TOTAL FIRST DOWNS						296
Rushing/Passing/Penalt					8	34/184/28
3rd Down: Made/Att					•	92/218
						42.2
4th Down: Made/Att						3/10
						30.0
TOTAL NET YARDS						5204
Avg. Per Game						325.3
Total Plays						1008
Avg. Per Play				47		5.2
NET YARDS RUSHING .				2009		1666
Avg. Per Game						104.1
Total Rushes						441
Avg. Per Play						3.8
NET YARDS PASSING				2890		3538
Avg. Per Game						221.1
Sacked/Yards Lost						31/193
Gross Yards						3731
Attempts/Completions .						536/289
Completion Pct						53.9
Had Intercepted						17
						71/41.8
Net Punting Avg						36.2
PUNT RETURNS/YARDS						42/492
KICKOFF RETURNS/YAR						64/1300
						103/876
FUMBLES/LOST						23/10
						32
Rushing/Passing						11/19
Defensive/Kicking Com				13/10		1/19
Defensive/Kicking Game TIME OF POSSESSION .	·			30.30		29:21
TIME OF FOSSESSION .						23.21
SCORE BY PERIODS	1	2	3	4	ОТ	Total
CHIEFS TOTAL	61	108	38	90	0	297
Opp. Total	81	76	72	71	Õ	300
- 1.1					-	

INDIVIDUAL STATISTICS

		PASSII	VG						
	Att.	Cmp.	Yds.	Pct.	TD	Int	LG	Rating	
Bono	438	235	2572	53.7	12	13	69	68.0	
Gannon	90	54	491	60.0	6	1	25	92.4	
Allen	1	0	0	0.0	0	0	0	39.6	
Hughes	1	1	30	100.0	0	0	30	118.8	
CHIEFS TOTAL	530	290	3093	54.7	18	14	69	72.3	
Opp. Total	536	289	3731	53.9	19	17	55	74.6	
орр. тош.		SS REC		00.0			•		
	No.		Yds.	Ave	'n		LG	TD	
Anders	60		529		.8		45	2	
Penn	49		628	12			22	5	
LaChapelle	27		422	15			69	2	
Allen	27		270	10			59	0	
Vanover	21		241	11			24	1	
McNair	21		181		.6		29	i	
Johnson	18		189	10			26	i	
Hughes	17		167		.8		26	1	
Cash	14		80		.7		20	Ö	
Walker	9		73		.1		24	1	
Bennett	8		21		.6		10	Ó	
Carter	6		89	14			46t	1	
Dawson	5		83		16.6		25	i	
Hill.	3		60	20			34t	1	
Horn	2		30	15.0		21		Ó	
Richardson	2		18	9.0		17		1	
Bailey	1		12	12		12		Ö	
CHIEFS TOTAL	290		12	10		69		18	
Opp. Total	289		3731				55	19	
Орр. юш	209	RUSHI		12	12.9			19	
	No.		Yds.	A.,,			LG	TD	
Allon	206		830	Avg	. 0		35	9	
Allen	135		645		.0		28	4	
Anders	54		201		.o .7		15t	2	
Bennett	36		166		.6		34	0	
Gannon	12		81		.0 .8		19	0	
	9		32		.0 .6		9	0	
McNair	26		27	-	.0			0	
Bono	4		10		.u .5		17 4		
Richardson	1		8		.o .0		8	0	
Horn	4		6		.u .5		6	0	
Vanover	1		3		.5 .0		3	0	
Carter		_							
CHIEFS TOTAL	488		2009		.1		35	15	
Opp. Total	441	1	666	3	.8		65t	11	
				•					



13-3 • 1st AFC West • Marty Schottenheimer

	Preseason (3-1)											
	8/5	W	37-21	WASHINGTON 70,807								
	8/11	L	17-22	at Arizona 37,622								
	8/19	W	36-10	BUFFALO 76,299								
	8/26	W	17-13	at Minnesota								
	Regular Season (13-3)											
	9/3	W	34-10	at Seattle 54,062								
	9/10	W	20-17 OT	N.Y. GIANTS 77,962								
	9/17	W	23-17 OT	OAKLAND 78,696								
	9/24	L	17-35	at Cleveland 74,280								
	10/1	W	24-3	at Arizona 50,211								
	10/9	W	29-23 OT	SAN DIEGO (Mon) (N) 79,288								
	10/15	W	31-26	NEW ENGLAND 77,992								
	10/22	W	21-7	at Denver 71,044								
	11/5	W	24-3	WASHINGTON 77,821								
	11/12	W	22-7	at San Diego 59,285								
	11/19	W	20-13	HOUSTON (N)								
	11/23	L	12-24	at Dallas (Thur) (Thnks) 64,901								
	12/3	W	29-23	at Oakland 53,930								
	12/11	L	6-13	at Miami (Mon) (N) 70,321								
	12/17	W	20-17	DENVER 75,061								
	12/24	W	26-3	SEATTLE 75,784								
			AFC L	Divisional Playoff Game								
	1/7	L	7-10	INDIANAPOLIS (Sat) 77,594								
1												

REGULAR STARTERS

	OFFENSE		DEFENSE
WR	Lake Dawson	LE	Neil Smith
	Webster Slaughter	LT	Joe Phillips
LT	John Alt	RT	Dan Saleaumua
LG	Dave Szott	RE	Vaughn Booker
С	Tim Grunhard		Darren Mickell
RG	Will Shields	LOLB	George Jamison
RT	Ricky Siglar	MLB	Tracy Simien
	Jeff Criswell	ROLB	Derrick Thomas
TE	Keith Cash	LCB	Dale Carter
	Derrick Walker	RCB	James Hasty
WR	Willie Davis	SS	Brian Washington
QB	Steve Bono	FS	Mark Collins
FB	Kimble Anders	P	Louie Aguiar
RB	Marcus Allen	•	200.07 .galai
K	Lin Elliott		
			_

PRO BOWLERS IN BOLD

5 11 0 .313 4 12 0 .250

* + *	AM CON	ERIO FERI			NATIONAL CONFERENCE				
Western	n Divi	ision	1		Western Division				
	W	L	Т	Pct.		W	L	T Pct.	
Kansas City	13	3	0	.813	San Francisco	11	5	0 .689)
San Diego †	9	7	0	.563	Atlanta †	9	7	0 .563	3
Denver	8	8	0	.500	St. Louis	7	9	0 .438	B
Seattle	8	8	0	.500	Carolina	7	9	0 .438	3
Oakland	8	8	0	.500	New Orleans	7	9	0 .438	3
Central			Central	Divi	sion				
	W	L	Т	Pct.		W	L	T Pct.	
Pittsburgh	11	5	0	.689	Green Bay	11	5	0 .689	ı
Cincinnati	7	9	0	.438	Detroit †	10	6	0 .625	,
Houston	7	9	0	.438	Chicago	9	7	0 .563	,
Cleveland	5	11	0	.313	Minnesota	8	8	0 .500	ı
Jacksonville	4	12	0	.250	Tampa Bay	7	9	0 .438	i
Eastern	Divi	sion			Eastern	Divi	sion		
	W	L	T	Pct.		W	L	T Pct.	
Buffalo	10	6	0	.625	Dallas	12	4	0 .750)
Indianapolis †	9	7	0	.563	Philadelphia †	10	6	0 .615	j
Miami †	9	7	0	.563	Washington	6	10	0 .375	j

AFC Championship: Pittsburgh 20, Indianapolis 16
NFC Championship: Dallas 38, Green Bay 27
Super Bowl XXX: Dallas 27, Pittsburgh 17

6 10 0 .375 N.Y. Giants 3 13 0 .188 Arizona

New England

N.Y. Jets

TEAM STATISTICS

				CHIEFS		OPP.
TOTAL FIRST DOWNS				295		289
Rushing/Passing/Penal						33/178/28
3rd Down: Made/Att						78/229
3rd Down Pct				35.5		34.1
4th Down: Made/Att				15/22		7/18
4th Down Pct				68.2		38.9
TOTAL NET YARDS				5242		4549
Avg. Per Game				327.6		284.3
Total Plays						1047
Avg. Per Play						4.3
NET YARDS RUSHING				2222		1327
Avg. Per Game				138.9		82.9
Total Rushes						404
Avg. Per Play				4.4		3.3
NET YARDS PÁSSING						3222
Avg. Per Game				188.8		201.4
Sacked/Yards Lost						47/347
Gross Yards				317.8		358.9
Attempts/Completions				. 531/300		596/329
Pct. of Completions				56.5		55.2
Had Intercepted				10		16
PUNTS/AVERAGE				91/43.8		102/41.8
Net Punting Avg				36.5		35.1
PUNT RETURNS/YARDS				58/561		42/433
KICKOFF RETURNS/YAF	RDS			55/1306		71/1448
PENALTIES/YARDS				116/851		106/828
FUMBLES/LOST				17/11		35/17
TOUCHDOWNS				42		26
Rushing/Passing				14/21		7/16
Defensive/Kicking Gam						5/0
TIME OF POSSESSION				31:08		28:52
SCORE BY PERIODS	1	2	3	4	ОТ	Total
CHIEFS TOTAL	70	120	56	97	15	358
Opp. Total	68	59	29	85	0	241

INDIVIDUAL STATISTICS PASSING

		ווסטוו	10					
	Att.	Cmp.	Yds.	Pct.	TD	Int	LG	Rating
Bono	520	293	3121	56.3	21	10	60t	79.5
Gannon	11	7	57	63.6	0	0	18	76.7
CHIEFS TOTAL	531	300	3178	56.5	21	10	60t	79.4
Opp. Total	596	329	3569	55.2	16	16	49	70.8
орр. токи		SS REC		00.2			10	10.0
	No.		Yds.	Avg	1		LG	TD
Anders	55		349	6			28	1
Cash	42		419	10			38t	1
Dawson	40		513	12			45t	5
Slaughter	34		514	15			38	4
W. Davis	33		527	16			60t	5
Allen	27		210		.8		20	0
Walker	25		205	8			18t	1
Hughes	14		103	7	.4		16	1
Vanover	11		231	21.	.0		57	2
Thompson	9		37	4.	.1		7	0
Hill.	7		45	6.	.4		13	0
Bennett	1		12	12	.0		12	0
Penn	1		12	12.	.0	12		0
Valerio	1		1	1.0		1t		1
CHIEFS TOTAL	300	3	3178	10.6		60t		21
Opp. Total	29	3	3569	10.	.6		49	16
••		RUSHI	NG					
	No.		Yds.	Avo	1.		LG	TD
Allen	207		890	4.	.3		38	5
Hill	155		667	4.	.3		27	1
Anders	58		398	6.	.9		44	2
Bono	28		113	4.	.0		76t	5
Thompson	28		73	2.	.6		10	0
Vanover	6		31	5.	.2		13	0
Gannon	8		25	3.	.1		12t	1
Richardson	8		18	2.	.3		5	0
Bennett		7 11			.6		11	0
Hughes	1				.0		5	0
Dawson	1	1 -9			.0		-9	0
CHIEFS TOTAL	507		2222	4.			76t	14
Opp. Total	404	1	327	3.	.3		27	7

KANSAS CITY CHIEFS



9-7 • 2nd AFC West • Marty Schottenheimer

Preseason (2-3)												
7/31	W	24-17	HOUSTON	70,732								
8/7	L	9-17	Minnesota (Tokyo, Japan)	49,555								
8/12	W	17-14	at Washington	40,778								
8/22	L	18-21	CHICAGO	75,114								
8/26	L	3-24	at Buffalo	46,166								
Regular Season (9-7)												
9/4	W	30-17	at New Orleans	69,362								
9/11	W	24-17	SAN FRANCISCO	79,907								
9/18	W	30-10	at Atlanta (N)	67,357								
9/25	L	0-16	L.A. RAMS	78,184								
10/9	L	6-20	at San Diego	62,923								
10/17	W	31-28	at Denver (Mon) (N)	75,151								
10/23	W	38-23	SEATTLE	78,847								
10/30	L	10-44	at Buffalo	79,501								
11/6	W	13-3	L.A. RAIDERS (N)	78,709								
11/13	L	13-14	SAN DIEGO	78,997								
11/20	W	20-13	CLEVELAND	69,121								
11/27	L	9-10	at Seattle	54,120								
12/4	L	17-20 OT	DENVER	77,831								
12/12	L	28-45	at Miami (Mon) (N)	71,578								
12/18	W	31-9	HOUSTON	74,474								
12/24	W	19-9	at L.A. Raiders (Sat)	64,130								
		AFC V	Vild Card Playoff Game									
12/31	L	17-27	at Miami (Sat)	67,487								

REGULAR STARTERS

	OFFENSE		DEFENSE
WR	J.J. Birden	LE	Neil Smith
LT	John Alt	LT	Joe Phillips
LG	Dave Szott	RT	Dan Saleaumua
С	Tim Grunhard	RE	Darren Mickell
RG	Will Shields	LOLB	Derrick Thomas
RT	Ricky Siglar	MLB	Tracy Simien
	Derrick Graham	ROLB	George Jamison
TE	Keith Cash	LCB	Mark Collins
	Derrick Walker	RCB	Dale Carter
WR	Willie Davis	SS	David Whitmore
QB	Joe Montana	FS	William White
FB	Kimble Anders	Р	Louie Aguiar
RB	Marcus Allen		3
K	Lin Elliott		

PRO BOWLERS IN BOLD

***		ERIO				NAT			_	
*	CON	FER	EN	CE	C	CONFERENCE				
Western	Div	isior	1		Westeri	n Divi	isior	1		
	W	L	Т	Pct.	-	W	L	Т	Pct.	
San Diego	11	5	0	.699	San Francisco	13	3	0	.813	
Kansas City †	9	7	0	.563	New Orleans	7	9	0	.438	
L.A. Raiders	9	7	0	.563	Atlanta	7	9	0	.438	
Denver	7	9	0	.438	L.A. Rams	4	12	0	.250	
Seattle	6	10	0	.375	Central	Divi	sion			
Central	Divi	sion				W	L	Т	Pct.	
	W	L	Т	Pct.	Minnesota	10	6	0	.625	
Pittsburgh	12	4	0	.750	Green Bay †	9	7	0	.563	
Cleveland †	11	5	0	.688	Detroit †	9	7	0	.563	
Cincinnati	3	13	0	.188	Chicago †	9	7	0	.563	
Houston	2	14	0	.125	Tampa Bay	6	10	0	.375	
Eastern	Divi	sion			Eastern Division					
	W	L	Т	Pct.		W	L	Т	Pct.	
Miami	10	6	0	.625	Dallas	12	4	0	.750	
New England †	10	6	0	.625	N.Y. Giants	9	7	0	.563	
Indianapolis	8	8	0	.500	Arizona	8	8	0	.500	
Buffalo	7	9	0	.438	Philadelphia	7	9	0	.438	
N.Y. Jets	6	10	0	.375	Washington	3	13	0	.188	
AFC	Cha	mnia	าทร	hin S	an Diego 17, Pittsk	ourah	13			
NFC	Cha	mpi	ons	hip: Sa	an Francisco 38, D)allas	28			
					rancisco 49, San					

TEAM STATISTICS

				CHIEFS		OPP.
TOTAL FIRST DOWNS						289
Rushing/Passing/Penalt					(93/164/32
3rd Down: Made/Att						80/212
3rd Down Pct						37.7
4th Down: Made/Att						8/14
4th Down Pct						57.1
TOTAL NET YARDS						5000
Avg. Per Game						312.5
Total Plays						989
Avg. Per Play						5.1
NET YARDS RUSHING .						1734
Avg. Per Game						108.4
Total Rushes						446
Avg. Per Play						3.9
NET YARDS PASSING						3266
Avg. Per Game						204.1
Sacked/Yards Lost						39/234
Gross Yards				4092		3500
Attempts/Completions .				615/366		504/300
Pct. of Completions				59.5		59.5
Had Intercepted				14		12
PUNTS/AVERAGE				85/42.1		85/45.0
Net Punting Avg						38.9
PUNT RETURNS/YARDS				43/316		50/506
KICKOFF RETURNS/YAR						63/1447
PENALTIES/YARDS				127/911		119/925
FUMBLES/LOST				21/12		36/26
TOUCHDOWNS				34		35
Rushing/Passing				12/20		11/23
Defensive/Kicking Game				1/1		1/0
TIME OF POSSESSION .				30:55		29:05
SCORE BY PERIODS	1	2	3	4	ОТ	Total
CHIEFS TOTAL	52	92	79	96	0	319
Opp. Total	40	84	72	99	3	298

INDIVIDUAL STATISTICS PASSING

		I AUUII	10					
	Att.	Cmp.	Yds.	Pct.	TD	Int	LG	Rating
Market								
Montana	493	299	3283	60.6	16	9	57t	83.6
Bono	117	66	796	56.4	4	4	62t	74.6
					-	-		
Blundin	5	1	13	20.0	0	- 1	13	0.0
CHIEFS TOTAL	615	366	4092	59.5	20	14	62t	80.8
Opp. Total	504	300	3500	59.5	23	12	72t	85.9
*FF	DA	SS REC						
	No.		Yds.	Avg	1.		LG	TD
AI								
Anders	67		525	- 1	.8		30	1
W. Davis	51		822	16	1		62t	5
Birden	48		637	13	.3		44	4
Allen	42		349	8	.3		38	0
Dawson	37		537	14	.5		50	2
D. Walker	36		382	10	6		57t	2
Martin	21		307	14	.6		61	1
Cash	19		192	10	1		31	2
Hill	16		92	5	.8		21	0
	7		80	11	1		22	0
Hughes								
Bennett	7		53	7.	.6		15	0
	6		69				20	1
Greene			09	11.	.0			-
Penn	3		24	8	.0		13	0
	2		11		5		6	0
Dickerson				-	-			-
Johnson	2		7	3	.5		5	0
Valerio	2		5	2	.5		4t	2
CHIEFS TOTAL	366	4	1092	11	.2		62t	20
Opp. Total	300	-	3500	11.	7		72t	23
Орр. Юш	500			111	. /		121	20
		RUSHI	NG					
	No.		Yds.	Avg	4		LG	TD
A.II								
Allen	189		709	3	.8		36t	7
Hill	141		574	1	.1		20	1
Anders	62		231	3	.7		19	2
Bennett	46		178	3	.9		17	2
Dawson	3		24	8	.0		13	0
Montana	18		17	Λ	.9		13	0
Dickerson	1		0	0	.0		0	0
	4		-1	-0	2		2	0
Bono								
CHIEFS TOTAL	464	1	1732	3.	.7		36t	12
Opp. Total	446	1	1734	2	9		60	11
Орр. Юаг	440		1734	J	.0		00	- 11
	TE	AM LEA	ADEDO					
Scoring: Lin Elliott				1	05 pt	s: 30	PATs.	25 FGs
INTs: Charles Mincy								
Tackles: Tracy Simien							99 (65 solo)
Sacks: Neil Smith						11	.o (-8	o.u yus.)
Punting: Louie Aguiar		8	5-3582 v	vds 42	2.1 av	/a 1	5 In 20	D. 61 LG
Punt Returns: Danan Hughe				27 4	102	dc 7	1 01/0	0 TDc
Kickoff Returns: Ron Dicker	son .			21-4	1/2 y	as., 2	2.5 av	g., 1 ID
					,	- 1		•



11-5 • 1st AFC West • Marty Schottenheimer

			Preseason (3-1)	
8/7	W	29-21	at Green Bay (Milwaukee, WI)	51,655
8/12	L	7-30	BUFFALO	73,550
8/21	W	27-20	MINNESOTA	73,080
8/27	W	27-20	at New England	46,501
		Re	gular Season (11-5)	
9/5	W	27-3	at Tampa Bay	63,378
9/12	L	0-30	at Houston	59,780
9/20	W	15-7	DENVER (Mon) (N)	78,453
10/3	W	24-9	L.A. RAIDERS	77,395
10/10	W	17-15	CINCINNATI	75,394
10/17	W	17-14	at San Diego	60,729
10/31	L	10-30	at Miami	67,765
11/8	W	23-16	GREEN BAY (Mon) (N)	76,742
11/14	W	31-20	at L.A. Raiders	66,553
11/21	L	17-19	CHICAGO	76,872
11/28	W	23-7	BUFFALO	74,452
12/5	W	31-16	at Seattle	58,551
12/12	L	21-27	at Denver	75,882
12/19	W	28-24	SAN DIEGO	74,778
12/26	L	10-30	at Minnesota (N)	59,236
1/2	W	34-24	SEATTLE	72,136
		AFC	Wild Card Playoff Game	
1/8	W	27-24 OT	PITTSBURGH (Sat)	74,515
			Divisional Playoff Game	
1/16	W	28-20	at Houston	64,011
		AFC	C Championship Game	
1/23	L	13-30	at Buffalo	76,642

REGULAR STARTERS

	OFFENSE		DEFENSE
WR	J.J. Birden	LE	Neil Smith
LT	John Alt	LT	Joe Phillips
LG	Dave Szott	RT RBK	Dan Saleaumua Derrick Thomas
С	Tim Grunhard	LOLB	Tracy Rogers
RG	Will Shields	MLB	Tracy Simien
RT	Ricky Siglar	ROLB	Lonnie Marts
TE	, ,	LCB	Albert Lewis
16	Jonathan Hayes	RCB	Kevin Ross
WR	Willie Davis		Dale Carter
QB	Joe Montana	SS	Doug Terry
FB	Kimble Anders		Martin Bayless
RB	Marcus Allen	FS	David Whitmore Kevin Ross
K	Nick Lowery	Р	Bryan Barker
	PRO BOWLI	•	,

* + *	AM CON	ERIO FER			NATIONAL CONFERENCE				
Westerr	Div	isior	1		Westerr	n Div	isior	1	
	W	L	Т	Pct.		W	L	Т	Pct.
Kansas City	11	5	0	.688	San Francisco	10	6	0	.625
L.A. Raiders †	10	6	0	.625	New Orleans	8	8	0	.500
Denver †	9	7	0	.563	Atlanta	6	10	0	.375
San Diego	8	8	0	.500	L.A. Rams	5	11	0	.313
Seattle	6	10	0	.375	Central	Divi	sion	1	
Central	Divi	sion				W	L	Т	Pct.
	W	L	T	Pct.	Detroit	10	6	0	.625
Houston	12	4	0	.750	Minnesota †	9	7	0	.563
Pittsburgh †	9	7	0	.563	Green Bay †	9	7	0	.563
Cleveland	7	9	0	.438	Chicago	7	9	0	.438
Cincinnati	3	13	0	.188	Tampa Bay	5	11	0	.313
Eastern	Divi	ision			Eastern	Divi	sion	ı	
	W	L	Т	Pct.		W	L	Т	Pct.
Buffalo	12	4	0	.750	Dallas	12	4	0	.750
Miami	9	7	0	.563	N.Y. Giants †	11	5	0	.688
N.Y. Jets	8	8	0	.500	Philadelphia	8	8	0	.500
New England	5	11	0	.313	Phoenix	7	9	0	.438
Indianapolis	4	12	0	.250	Washington	4	12	0	.250

AFC Championship: Buffalo 30, Kansas City 13 NFC Championship: Dallas 38, San Francisco 21 Super Bowl XXVIII: Dallas 30, Buffalo 13

TEAM STATISTICS

				CHIEFS		OPP.
TOTAL FIRST DOWNS				300		300
Rushing/Passing/Penalt	ty			94/180/26	1	03/161/36
3rd Down: Made/Att				82/203		86/210
3rd Down Pct				40.4		41.0
4th Down: Made/Att				4/9		3/13
4th Down Pct				44.4		23.1
TOTAL NET YARDS				4835		4771
Avg. Per Game				302.2		298.2
Total Plays				970		1013
Avg. Per Play						4.7
NET YARDS RUSHING .				1655		1620
Avg. Per Game				103.4		101.3
Total Rushes				445		453
Avg. Per Play						3.6
NET YARDS PASSING						3151
Avg. Per Game						196.9
Sacked/Yards Lost						35/228
Gross Yards						3379
Attempts/Completions .						525/312
Pct. of Completions						59.4
Had Intercepted						21
						68/44.6
Net Punting Avg						37.8
PUNT RETURNS/YARDS						43/352
KICKOFF RETURNS/YAR						49/1007
PENALTIES/YARDS						127/1015
FUMBLES/LOST						30/17
						30
Rushing/Passing						11/18
Defensive/Kicking Gam						1/0
TIME OF POSSESSION .				29:29		30:31
SCORE BY PERIODS	1	2	3	4	ОТ	Total
CHIEFS TOTAL	71	108	82	67	0	328
Opp. Total	51	86	50	104	0	291

INDIVIDUAL STATISTICS PASSING

		PASSII	VG					
	Att.	Cmp.	Yds.	Pct.	TD	Int	LG	Rating
Montana	298	181	2144	60.7	13	7	50t	87.4
Krieg	189	105	1238	55.6	7	3	66t	81.4
Blundin	3	1	2	33.3	0	0	2	42.4
Anders	0	0	0	0.0	0	0	0	-1.0
CHIEFS TOTAL	490	287	3384	58.6	20	10	66t	84.8
Opp. Total	525	312	3379	59.4	18	21	77t	73.2
-11								
		SS REC						
B . :	No.		Yds.	Avç			LG	TD
Davis	52		909	17			66t	7
Birden	51		721	14			50t	2 1
Anders	40 34		326 238		.2		27 18t	1
Allen	24		331	13			101 49	3 1
Hayes	24		242	10			24	4
Barnett	17		182	10			25	1
McNair	10		74		4		24	Ó
F. Jones	9		111	12			19	ő
H. Jones	7		91	13			22	ŏ
Dyal	7		83	11			31	Õ
H. Williams	7		42		.0		14	ŏ
E. Thompson	4		33		.3		13	ŏ
Valerio	1		1		.0		1t	ĭ
CHIEFS TOTAL	287	3	384	11	.8		66t	20
Opp. Total	312		379	10			77t	18
-11								
	NI.	RUSHI		A	_			TD
Allera	No.		Yds.	Αv	<u>].</u>		LG	TD
Allen	206		764 291		.7 .9		39 18	12
** ** *	75 51		278	5	.9 .5		47	0 2
	42		149		.5 .5		19	0
H. Williams	25		64	3	.6		17	0
F. Jones	5		34		.8		13	ő
E. Thompson	11		28		.5		14	ŏ
Krieg	21		24		.1		20	ő
J. Stephens	-6				.0		7	Ŏ
Barnett	ĭ		18 3 2 0		.0			Ŏ
Carter	1		2		.0		3 2 0	Ŏ
Cash	1		0	0	.0		0	0
CHIEFS TOTAL	445	1	655	3	.7		39	14
Opp. Total	453		620		.6		38	• •
11'								
	TEA	AM LEA	DERS	;				

Scoring: Nick Lowery	106 pts: 37 PATs, 23 FGs
	6-61 yds., 0 TDs
Tackles: Tracy Simien	105 (68 solo)
Sacks: Neil Smith	
Punting: Bryan Barker	76-3240 vds., 42.6 avg., 19 ln 20, 59 LG
Punt Returns: Dale Carter	27-247 yds., 9.1 avg., 0 TDs
Kickoff Returns: Danan Hughes	76-3240 yds., 42.6 avg., 19 ln 20, 59 LG 27-247 yds., 9.1 avg., 0 TDs 14-266 yds., 19.0 avg., 0 TDs



10-6 • 2nd AFC West • Marty Schottenheimer

			Preseason (1-3)
8/8	L	13-21	at Green Bay 54,322
8/15	L	0-30	at Minnesota 38,132
8/24	W	35-0	BUFFALO 71,481
8/28	L	10-21	INDIANAPOLIS 65,557
		Re	egular Season (10-6)
9/6	W	24-10	at San Diego 45,024
9/13	W	26-7	SEATTLE 75,125
9/20	L	20-23 OT	at Houston 60,955
9/28	W	27-7	L.A. RAIDERS (Mon) (N) 77,486
10/4	L	19-20	at Denver 75,629
10/11	W	24-17	PHILADELPHIA 76,626
10/18	L	10-17	at Dallas 64,115
10/25	L	3-27	PITTSBURGH (N) 76,175
11/8	W	16-14	SAN DIEGO 72,826
11/15	W	35-16	WASHINGTON 75,238
11/22	W	24-14	at Seattle (N) 49,867
11/29	W	23-7	at N.Y. Jets 57,375
12/6	L	7-28	at L.A. Raiders 45,227
12/13	W	27-20	NEW ENGLAND 52,208
12/19	L	21-35	at N.Y. Giants (Sat) 53,427
12/27	W	42-20	DENVER 76,240
			Wild Card Playoff Game
1/2	L	0-17	at San Diego (Sat) 58,278

REGULAR STARTERS

	//LOOL////	O 17.11.11	
	OFFENSE		DEFENSE
WR	J.J. Birden	LE	Neil Smith
LT	John Alt	NT	Dan Saleaumua
LG	Dave Szott	DT	Joe Phillips
С	Tim Grunhard	RE	Leonard Griffin
RG	Dave Lutz	LOLB	Chris Martin
RT		LILB	Ervin Randle
	Rich Baldinger	MLB	Tracy Simien
TE	Jonathan Hayes	ROLB	Derrick Thomas
WR	Willie Davis	LCB	Kevin Ross
QB	Dave Krieg	RCB	Albert Lewis
TE	Keith Cash		Dale Carter
RB	Barry Word	SS	Martin Bayless
RB	Bill Jones	FS	Charles Mincy
K	Nick Lowery	Р	Bryan Barker
	PRO BOWLE	RS IN BO	LD

NATIONAL CONFERENCE

***	TX.				
Westerr					
	W	L	Т	Pct.	
San Diego	11	5	0	.699	San F
Kansas Čity †	10	6	0	.625	New C
Donvor	0	0	Λ	500	Atlanta

Western	Div 1	isior	1	Western Division					
	W	- 1	Т	Pct.		W	- 1	T Pct.	
San Diego	11	5	0	.699	San Francisco	14	2	0 .875	
Kansas City †	10	6	0	.625	New Orleans †	12	4	0 .750	
		-	-			6	-		
Denver	8	8	0		Atlanta	•	10	0 .375	
L.A. Raiders	7	9	0	.438	L.A. Rams	6	10	0 .375	
Seattle	2	14	0	.125	Central	Divi	sion		
Central	Divi	sion				W	L	T Pct.	
	W	1	т	Pct.	Minnesota	11	5	0 .688	
Dittalala		-	•						
Pittsburgh	11	5	0		Green Bay	9	7	0 .563	
Houston †	10	6	0	.352	Tampa Bay	5	11	0 .313	
Cleveland	7	9	0	.438	Chicago	5	11	0 .313	
Cincinnati	5	11	0	.313	Detroit	5	11	0 .313	
Eastern	Divi	sion			Eastern Division				
	W	ı	Т	Pct.		W	L	T Pct.	
Miami	11	5	Ö	.688	Dallas	13	3	0 .813	
		-							
Buffalo †	11	5	0	.688	Philadelphia †	11	5	0 .688	
Indianapolis	9	7	0	.563	Washington †	9	7	0 .563	
N.Y. Jets	4	12	0	.250	N.Y. Giants	6	10	0 .375	
New England	2		Õ	.125	Phoenix	4	12	0 .250	
	VEC .	Char	nni	ionchi	Puffolo 20 Miam	i 10	_		

AFC Championship: Buffalo 29, Miami 10 NFC Championship: Dallas 30, San Francisco 20 Super Bowl XXVII: Dallas 52, Buffalo 17

TEAM STATISTICS

				CHIEFS		OPP.
TOTAL FIRST DOWNS .				246		256
Rushing/Passing/Penal					(97/145/14
3rd Down: Made/Att				71/207		73/205
3rd Down Pct				34.3		35.6
4th Down: Made/Att				5/14		6/11
4th Down Pct				35.7		54.5
TOTAL NET YARDS				4324		4324
Avg. Per Game				270.3		270.3
Total Plays				907		949
Avg. Per Play						4.6
NET YARDS RÚSHING						1787
Avg. Per Game				95.8		111.7
Total Rushes						441
Avg. Per Play				3.4		4.1
NET YARDS PÁSSING .				2792		2537
Avg. Per Game				174.5		158.6
Sacked/Yards Lost						50/391
Gross Yards				3115		2928
Attempts/Completions				. 413/230		458/253
Pct. of Completions						55.2
Had Intercepted				12		24
PUNTS/AVERAGE				86/42.2		80/43.1
Net Punting Avg				35.4		36.0
PUNT RETUŘNS/YARDS						40/328
KICKOFF RETURNS/YAF	RDS			39/722		64/1203
PENALTIES/YARDS				82/675		124/959
FUMBLES/LOST				28/9		34/15
TOUCHDOWNS				40		34
Rushing/Passing				14/15		12/19
Defensive/Kicking Gam						1/2
TIME OF POSSESSION				29:37		30:23
SCORE BY PERIODS	1	2	3	4	ОТ	Total
CHIEFS TOTAL	53	128	66	101	0	348
Opp. Total	68	57	64	90	3	282

INDIVIDUAL STATISTICS

III	100	PASSII		1011				
	Att.	Cmp.	Yds.	Pct.	TD	Int	LG	Rating
Krieg	413	230	3115	55.7	15	12	77t	79.9
CHIEFS TOTAL	413	230	3115	55.7	15	12	77t	79.9
Opp. Total	458	253	2928	55.2	19	24	62	66.7
	PA	SS REC	EIVING					
	No.		Yds.	Αv			LG	TD
McNair	44		380		.6		36	1
Birden	42		644	15			72t	3
Davis	36		756	21			74t	3
Barnett	24		442	18			77t	4
F. Jones	18		265	14			56	0
Hargain	17		205	12			25	0
Cash	12		113	-	.4		19	2
Word	9		80		.9		22	0
Hayes	9		77		.6		21	2
Anders	5		65	13			28	0
Harry	5		46	-	.2		13	0
Williams	5		24		.8		12	0
B. Jones	2		6		.0		5	0
Dyal	1		7		.0		7	0
Okoye	1		5		.0		5	0
CHIEFS TOTAL	230		3115	13			77t	15
Opp. Total	253	2	2928	11	.6		62	19
		RUSHI						
	No.		Yds.	Αv			LG	TD
Word	163		607	-	.7		44t	4
Okoye	144		448	-	.1		22	6
Williams	78		262	-	.4		11	1
McNair	21		124		.9		30	1
Krieg	37		74		.0		17	2
Harry	1		27	27			27	0
Anders	1		1		.0		1	0
Davis	1		-11	-11			-11	0
CHIEFS TOTAL	446		1532	-	.4		44t	14
Opp. Total	441	1	787	4	.1		40t	12
Occade and NE L. L	TEA	AM LEA	ADERS					00.50

Scoring: Nick Lowery	
INTs: Dale Carter	7-65 yds., 1 TD
Tackles: Tracy Simien	
Sacks: Neil Smith	
Derrick Thomas	
Punting: Bryan Barker	. 75-3245 yds., 43.3 avg., 16 ln 20, 65 LG
Punt Returns: Dale Carter	
Kickoff Returns: Harvey Williams	21-405 vds 19.3 avg 0 TDs





10-6 • 2nd AFC West • Marty Schottenheimer

Preseason (2-2)							
8/3	L	14-24	DALLAS	56,038			
8/10	W	19-10	N.Y. Jets (St. Louis, MO)	52,935			
8/17	W	38-14	DETROIT	57,320			
8/23	L	7-20	at Tampa Bay	33,996			
		Re	gular Season (10-6)				
9/1	W	14-3	ATLANTA	74,246			
9/8	L	10-17	NEW ORLEANS	74,816			
9/16	L	7-17	at Houston (Mon) (N)	61,058			
9/22	W	20-13	SEATTLE	71,789			
9/29	W	14-13	at San Diego	44,907			
10/7	W	33-6	BUFFALO (Mon) (N)	76,120			
10/13	W	42-7	MIAMI	76,021			
10/20	L	16-19	at Denver	75,866			
10/28	W	24-21	L.A. RAIDERS (Mon) (N)	. 77,111			
11/10	W	27-20	at L.A. Rams	52,511			
11/17	L	20-24	DENVER	74,661			
11/24	L	15-20	at Cleveland	63,991			
12/1	W	19-6	at Seattle	57,248			
12/8	W	20-17 OT	SAN DIEGO	73,330			
12/14	L	14-28	at San Francisco (Sat)	62,672			
12/22	W	27-21	at L.A. Raiders	65,144			
		AFC	Wild Card Playoff Game				
12/28	W	10-6	L.A. RAIDERS (Sat)	75,827			
			Divisional Playoff Game				
1/5	L	14-37	at Buffalo	80,182			

REGULAR STARTERS

	OFFENSE		DEFENSE
WR	Robb Thomas	LE	Neil Smith
LT	John Alt	NT	Dan Saleaumua
LG	Dave Szott	RE	Bill Maas
С	Tim Grunhard	LOLB	Chris Martin
RG	Dave Lutz	LILB	Tracy Simien
RT	Rich Baldinger	RILB	Dino Hackett
TE	J	ROLB	Derrick Thomas
	Jonathan Hayes	LCB	Jayice Pearson
WR	Tim Barnett		Albert Lewis
QB	Steve DeBerg	RCB	Kevin Ross
FB	Bill Jones	SS	Kevin Porter
RB	Christian Okoye	FS	Deron Cherry
K	Nick Lowery	Р	Bryan Barker
	PRO BOWLE	ERS IN BO	LD

AMERICAN CONFERENCE NATIONAL CONFERENCE **Western Division Western Division** W L T Pct. 12 4 0 .750 10 6 0 .625 9 7 0 .563 7 9 0 .438 4 12 0 .250 **L** 5 **W** 11 10 **T Pct.** 0 .688 0 .625 W 12 10 9 7 New Orleans Denver Kansas City † L.A. Raiders † Atlanta † 10 6 0 .625 3 13 0 .188 San Francisco 10 L.A. Rams 3 13 Central Division Seattle San Diego W L T Pct. 12 4 0 .750 11 5 0 .688 8 8 0 .500 4 12 0 .250 3 13 0 .188 Division **Central Division** L T Pct. 5 0 .688 9 0 .438 10 0 .375 **W** 11 7 Detroit Chicago † Minnesota Houston Pittsburgh 6 Cleveland Green Bay Tampa Bay 3 13 Eastern Division 3 13 0 .188 Cincinnati **Eastern Division** W L T Pct. 13 3 0 .813 8 8 0 .500 8 8 0 .500 6 10 0 .375 1 15 0 .063 W L T Pct. 14 2 0 .875 11 5 0 .688 10 6 0 .625 8 8 0 .500 4 12 0 .250 Buffalo Washington Dallas † N.Y. Jets † Miami New England Philadelphia N.Y. Giants Phoenix Indianapolis AFC Championship: Buffalo 10, Denver 7 NFC Championship: Washington 41, Detroit 10 Super Bowl XXVI: Washington 37, Buffalo 24

TEAM STATISTICS

				CHIEFS		OPP.
TOTAL FIRST DOWNS				322		275
Rushing/Passing/Penalty	V			127/172/23	8	38/168/19
3rd Down: Made/Att						76/191
3rd Down Pct				44.9		39.8
4th Down: Made/Att				12/20		11/18
4th Down Pct				60.0		61.1
TOTAL NET YARDS				5321		4998
Avg. Per Game				332.6		312.4
Total Plays				1021		927
Avg. Per Play						5.4
NET YARDS RUSHING .						1770
Avg. Per Game				138.6		110.6
Total Rushes				521		417
Avg. Per Play				4.3		4.2
NET YARDS PASSING				3104		3228
Avg. Per Game				194.0		201.8
Sacked/Yards Lost				21/177		39/304
Gross Yards				3281		3532
Attempts/Completions .				. 479/284		471/279
Pct. of Completions				59.3		59.2
Had Intercepted				14		15
PUNTS/AVERAGE				57/40.4		60/42.5
Net Punting Avg				35.0		36.5
PUNT RETURNS/YARDS						27/190
KICKOFF RETURNS/YAR	DS			48/978		57/1171
PENALTIES/YARDS				94/724		110/827
FUMBLES/LOST				22/8		27/18
TOUCHDOWNS				35		27
Rushing/Passing						9/17
Defensive/Kicking Game				2/0		2/0
TIME OF POSSESSION .				31:16		28:44
SCORE BY PERIODS	1	2	3	4	ОТ	Total
CHIEFS TOTAL	44	91	79	105	3	322
Opp. Total	58	85	50	59	0	252

INDIVIDUAL STATISTICS

PASSING								
	Att.	Cmp.	Yds.	Pct.	TD	Int	LG	Rating
DeBerg	434	256	2965	59.0	17	14	63	79.3
Vlasic	44	28	316	63.6	2	0	30	100.2
Williams	1	0	0	0.0	0	0	0	39.6
CHIEFS TOTAL	479	284	3281	59.3	19	14	63	81.1
Opp. Total	471	279	3532	59.2	17	15	71t	81.5
-11	DA	SS REC	EIVING					
	No.		Yds.	Av	7		LG	TD
R. Thomas	43		494	11			39	1
Barnett	41		564	13			63	5
McNair	37		342		.2		36	1
Harry	35		431	12	.3		36	3
Birdén	27		465	17	.2		57t	2
Hayes	19		208	10	.9		23	2
Williams	16		147	9	.2		17	2
B. Jones	14		97		.9		14	1
Holohan	13		113	-	.7		26	2
Paige	9		111	12.3			26	0
Stradford	9		91		10.1		17	0
F. Jones	8		85	10.6			23	0
Saxon	6		55	-	.2		22	0
Okoye	3		34	11			13	0
Anders	2		30	15			17	0
Word			13		.5		8	0
CHIEFS TOTAL	284		281	11			63	19
Opp. Total	279	RUSHII	532	12	./		71t	17
	No.		Yds.	Ave	4		LG	TD
Okoye	225		031		. 6		48	9
Word	160		684		.3		37	4
Williams	97		447		.6		21	i
McNair	10		51		.1		11	0
Saxon	6		13	2	.2		8	0
Stradford	1		7	7	.0		7	0
Vlasic	1		-1	-1	.0		-1	0
<u>DeBerg</u>	21		-15	-0	•		0	0
CHIEFS TOTAL	521		217		.3		48	14
Opp. Total	417	1	770	4	.2		60t	8
	TEA	AM LEA	DERS	3				
Casadaan Mistri Lannan					140	25	DAT-	05 50-

Scoring: Nick Lowery	110 pts: 35 PATs, 25 FGs
INTs: Deron Cherry	4-31 yds., 0 TDs
Tackles: Deron Cherry	116 (59 solo)
Sacks: Derrick Thomas	
Punting: Bryan Barker	
Punt Returns: Troy Stradford	22-150 yds., 6.8 avg., 0 TDs
Kickoff Returns: Harvey Williams	24-524 yds., 21.8 avg., 0 TDs





11-5 • 2nd AFC West • Marty Schottenheimer

П					
			I	Preseason (1-3)	
	8/11	L	3-19	L.A. Rams (Berlin, Germany)	55,429
	8/18	L	0-20	N.Y. JETS	40,448
	8/24	L	21-35	at Detroit	50,293
	8/31	W	27-14	GREEN BAY	42,806
			Reg	ıular Season (11-5)	
	9/9	W	24-21	MINNESOTA	68,363
	9/17	L	23-24	at Denver (Mon) (N)	75,277
	9/23	W	17-3	at Green Bay	58,817
	9/30	W	34-0	CLEVELAND	77,704
	10/7	L	19-23	at Indianapolis	54,950
	10/14	W	43-24	DETROIT	74,312
	10/21	L	7-19	at Seattle	60,358
	11/4	W	9-7	L.A. RAIDERS	70,951
	11/11	L	16-17	SEATTLE	71,285
	11/18	W	27-10	SAN DIEGO	63,717
	11/25	W	27-24	at L.A. Raiders	65,710
	12/2	W	37-7	at New England	26,280
	12/9	W	31-20	DENVER	74,347
	12/16	L	10-27	HOUSTON	61,756
	12/23	W	24-21	at San Diego	45,135
	12/29	W	21-10	at Chicago (Sat)	60,262
			AFC V	Vild Card Playoff Game	
	1/5	L	16-17	at Miami (Sat)	67,276

REGULAR STARTERS

	OFFENSE		DEFENSE
WR	Robb Thomas	LE	Neil Smith
LT	John Alt	NT	Dan Saleaumua
LG	Frank Winters	RE	Bill Maas
_	Dave Szott	LOLB	Chris Martin
С	Mike Webster	LILB	Percy Snow
ВО.	Tim Grunhard	RILB	Dino Hackett
RG RT	Dave Lutz	ROLB	Derrick Thomas
TE	Rich Baldinger Alfredo Roberts	LCB	Albert Lewis
16	Jonathan Hayes	RCB	Kevin Ross
WR	Stephone Paige	SS	Kevin Porter
QB	Steve DeBerg	FS	Jeff Donaldson
FB	Bill Jones		Deron Cherry
RB	Christian Okoye	Р	Bryan Barker
K	Nick Lowery		Kelly Goodburn
	PRO BOWLE	RS IN BO	LD

* + *	AM CON	ERIO FER		C C	NAT ONF			E		
Western	Western	n Div	isior	1						
	W	L	Т	Pct.		W	L	Т	Pct.	
L.A. Raiders	12	4	0	.750	San Francisco	14	2	0	.875	
Kansas City †	11		Õ	.688	New Orleans †	8			.500	
Seattle	9	7	0	.563	L.A. Rams	5			.313	
San Diego	6	10	Õ	.375	Atlanta	5		Õ	.313	
Denver	5		Õ	.313	Central	Divi	sion	-		
Central	Divi	sion				W	L	Т	Pct.	
	W	Ĺ	Т	Pct.	Chicago	11	5	0	.688	
Cincinnati	9	7	0	.563	Tampa Bay	6	10	0	.375	
Houston †	9	7	0	.563	Detroit	6	10	0	.375	
Pittsburgh	9	7	0	.563	Green Bay	6	10	0	.375	
Cleveland	3	13	0	.188	Minnesotá	6	10	0	.375	
Eastern	Divi	sion	1		Eastern Division					
	W	Ĺ	Т	Pct.		W	Ĺ	Т	Pct.	
Buffalo	13	3	0	.813	N.Y. Giants	13	3	0	.813	
Miami †	12	4	0	.750	Philadelphia †	10	6	0	.625	
Indianapolis	7	9	0	.438	Washington †	10	6	0	.625	
N.Y. Jets	6	10	0	.375	Dallas	7	9	0	.438	
New England	1	15	0	.063	Phoenix	5	11	0	.313	
NFC C	AFC Championship: Buffalo 51, L.A. Raiders 3 NFC Championship: N.Y. Giants 15, San Francisco 13 Super Bowl XXV: N.Y. Giants 20, Buffalo 19									

TEAM STATISTICS

				CHIEFS		OPP.
TOTAL FIRST DOWNS .						268
Rushing/Passing/Penal					1	35/164/19
3rd Down: Made/Att						81/204
3rd Down Pct						39.7
4th Down: Made/Att						3/15
						20.0
TOTAL NET YARDS						4881
Avg. Per Game						305.1
Total Plays						945
Avg. Per Play						5.2
NET YARDS RUSHING						1640
Avg. Per Game						102.5
Total Rushes						373
Avg. Per Play						4.4
NET YARDS PASSING .						3241
Avg. Per Game						202.6
Sacked/Yards Lost						60/421
Gross Yards						3662
Attempts/Completions						512/267
Pct. of Completions						52.1
Had Intercepted						20
						72/37.0
Net Punting Avg						32.3
PUNT RETURNS/YARDS	<u></u>			37/254		44/411
KICKOFF RETURNS/YAF						81/1391
PENALTIES/YARDS						122/859
						38/25
						30
Rushing/Passing						12/16
Defensive/Kicking Gam						0/2
TIME OF POSSESSION				31:30		28:30
SCORE BY PERIODS	1	2	3	4	ОТ	Total
CHIEFS TOTAL	86	123	71	89	0	369
Opp. Total	48	66	62	81	0	257

INDIVIDUAL STATISTICS PASSING

		PASSII	NG					
	Att.	Cmp.	Yds.	Pct.	TD	Int	LG	Rating
DeBerg	444	258	3444	58.1	23	4	90t	96.3
Pelluer	5	2	14	40.0	0	1	11	8.3
CHIEFS TOTAL	449	260	3458	57.9	23	5	90t	94.9
Opp. Total	512	267	3662	52.1	16	20	87t	69.5
	PAS	SS REC	EIVING					
	No.		Yds.	Av	g.		LG	TD
Paige	65	1	1021	15	.7		86t	5
R. Thomas	41		545	13	.3		47t	4
Harry	41		519	12	.7		60	2
McNair	40		507	12	.7		65	2
B. Jones	19		137	7	.2		19	5
Birden	15		352	23	.5		90t	3
Roberts	11		119	10	.8		27	0
Hayes	9		83	9	.2		21	1
Mandley	7		97	13	.9		24	0
Word	4		28	7	.0		10	0
Okoye	4		23		.8		8	0
Whitaker	2		17		.5		16	1
F. Jones	1		5		.0		5	0
Saxon	1		5	5	.0		5	0
CHIEFS TOTAL	260	3	3458	13	.3		90t	23
Opp. Total	267	3	3662	13	.7		87t	16
		RUSHI						
	No.		Yds.	Αv			LG	TD
Word	204	1	1015		.0		53t	4
Okoye	245		805		.3		32	7
McNair	14		61		.4		13	0
B. Jones	10		47		.7		14	0
Saxon	3		15		.0		8	0
Pelluer	5		6		.2		5	0
Goodburn	1		5		.0		5	0
F. Jones	1		-1	-1			-1	0
DeBerg	21		-5	-0			6	0
CHIEFS TOTAL	504		1948		.9		53t	11
Opp. Total	373	1	1640	4	.4		42	2

I LAW LLADENS									
Scoring: Nick Lowery									
INTs: Kevin Ross									
Tackles: Dino Hackett									
Sacks: Derrick Thomas									
Punting: Bryan Barker 64-2479 yds., 38.7 avg., 16 ln 20, 56 LG									
Punt Returns: Naz Worthen 25-180 yds., 7.2 avg., 0 TDs									
Kickoff Returns: Todd McNair									





8-7-1 • 2nd AFC West • Marty Schottenheimer

			P	reseason (1-3)	
8/	12 I		13-23	Minnesota (Memphis, TN)	63,528
8/2	20 I	L	7-45	N.Y. GIANTS	,
8/2	27 ١	N	22-17	at Chicago	
9/	1 I	L	13-15 OT	N.Y. JETS	41,105
			Regu	ılar Season (8-7-1)	
9/	10 I	L	20-34	at Denver	
9/	17 \	N	24-19	L.A. RAIDERS	
9/	24 I	L	6-21	at San Diego	
10/	1 I	L	17-21	CINCINNATI	
10/8	8 1	N	20-16	at Seattle	60,715
10/	15 I	_	14-20	at L.A. Raiders	
10/2		N	36-28	DALLAS	
10/2		L	17-23	at Pittsburgh	
11/	•		20-10	SEATTLE	
11/		L	13-16	DENVER	
11/		Γ	10-10 OT	at Cleveland	
11/2			34-0	HOUSTON	
12/3	-		26-21	MIAMI	
12/			21-3	at Green Bay	
12/			13-20	SAN DIEGO	
12/	24	N	27-24	at Miami	43,612

REGULAR STARTERS

	OFFENSE		DEFENSE
WR	Pete Mandley	LE	Neil Smith
LT	John Alt	NT	Bill Maas
LG	Mark Adickes		Dan Saleaumua
С	Mike Webster	RE	Mike Bell
C	WIKE WEDSTEI		Leonard Griffin
RG	Dave Lutz	LOLB	Chris Martin
RT	Irv Eatman	LILB	Walker Lee Ashley
TE	Jonathan Hayes	RILB	Dino Hackett
WR	Stephone Paige	ROLB	Derrick Thomas
QB	Steve DeBerg	LCB	Albert Lewis
QD	· ·	RCB	Kevin Ross
RB	Christian Okoye	SS	Kevin Porter
RB	Herman Heard	FS	Deron Cherry
K	Nick Lowery	Р	Kelly Goodburn

PRO BOWLERS IN BOLD

** + **	N CE	C C	NAT			E			
Westerr		Westeri	1 Div	sion					
	W	L	Т	Pct.		W	L	т	Pct.
Denver	11	5	0	.688	San Francisco	14	2	Ö	.875
Kansas City	8	7	1	.531	L.A. Rams †	11	5	Õ	.688
L.A. Raiders	8	8	0	.500	New Orleans	9	7		.563
Seattle	7	9	Õ	.438	Atlanta	3	13		.188
San Diego	6	10	Õ	.375	Centra			•	. 100
Central	Divi		•	.0.0		W	L	Т	Pct.
	W	ī	т	Pct.	Minnesota	10	6	0	.625
Cleveland	9	6	1	.594	Green Bay	10	6	Õ	.625
Houston †	9	7	Ö	.563	Detroit	7	9	Õ	.438
Pittsburgh †	9	7	Õ	.563	Chicago	6	10		.375
Cincinnati	8	8	Ô	.500	Tampa Bay	5		Õ	.313
Eastern	ı Divi	•	·	.000	Easterr				.010
Euotoii	W	Ĭ	т	Pct.	Luoton	w	ı.	т	Pct.
Buffalo	9	7	0	.563	N.Y. Giants	12	4	Ö	.750
Indianapolis	8	8	0	.500	Philadelphia †	11	5	Õ	.688
Miami	8	8	Õ	.500	Washington	10	6	Õ	.625
New England	5	11	Õ	.313	Phoenix	5	11		.313
N.Y. Jets	4	12	Õ	.250	Dallas	1	15	Õ	.063
			Ů	50				,	.000
AFC Championship: Denver 37, Cleveland 21 NFC Championship: San Francisco 30, L.A. Rams 3 Super Bowl XXIV: San Francisco 55, Denver 10									

TEAM STATISTICS

				CHIEFS		OPP.
TOTAL FIRST DOWNS				304		252
Rushing/Passing/Penalt					(92/140/20
3rd Down: Made/Att				88/208		81/211
3rd Down Pct						38.4
4th Down: Made/Att						8/15
						53.3
TOTAL NET YARDS						4293
Avg. Per Game						268.3
Total Plays						952
Avg. Per Play						4.5
NET YARDS RUSHING .				2227		1766
Avg. Per Game						110.4
Total Rushes						445
Avg. Per Play						4.0
NET YARDS PASSING				3038		2527
Avg. Per Game						157.9
Sacked/Yards Lost				23/182		36/294
Gross Yards						2821
Attempts/Completions						471/236
Pot of Completions				. 433/239 E0 E		50.1
Pct. of Completions						15
Had Intercepted						82/39.1
PUNTS/AVERAGE						32.9
Net Punting Avg				33.8		32.9 40/325
PUNT RETUŘNSÝYARDS				44/331		
KICKOFF RETURNS/YAR						55/1156
PENALTIES/YARDS						102/797
FUMBLES/LOST						32/18
TOUCHDOWNS						32
Rushing/Passing						9/16
Defensive/Kicking Gam	е			2/1		5/2
TIME OF POSSESSION .				32:35		27:25
SCORE BY PERIODS	1	2	3	4	ОТ	Total
CHIEFS TOTAL	67	137	53	61	0	318
Opp. Total	74	83	47	82	0	286
Орр. тотаг	1 +	00	7/	02	U	200

INDIVIDUAL STATISTICS

		PASSII	VG					
	Att.	Cmp.	Yds.	Pct.	TD	Int	LG	Rating
DeBerg	324	196	2529	60.5	11	16	50	75.8
Jaworski	61	36	385	59.0	2	5	32	54.3
Pelluer	47	26	301	55.3	1	0	24	82.0
Elkins	2	1	5	50.0	0	1	5	16.7
Saxon	1	0	0	0.0	0	1	0	0.0
CHIEFS TOTAL	435	259	3220	59.5	14	23	50	71.2
Opp. Total	471	236	2821	50.1	16	15	64t	66.8
			FII //I/O					
		SS REC		A	_			TD
D-i	No.		Yds.	Avç			LG	TD
Paige	44 35		759 476	17			50 44	2 1
Mandley	34		372	13 10			24	1
McNair	33		430	13			25	2
Harry Heard	25		246	9			27	1
Weathers	17		192	11			27	0
Hayes	18		229	12			23	2
Saxon	11		86		.8		18	0
Dressel	9		136	15			49t	1
R. Thomas	8		58		3		12	2
Roberts	8		55	6			25	1
Carson	7		95	13			28	1
Worthen	5		69	13			21	Ö
Okoye	2		12	6			-8	Ŏ
Gamble	2		2		.0		6	Õ
Carruth	1		3	3			3	Ō
	259	2		12	4		50	14
CHIEFS TOTAL	259 236		3220	12			50 64t	14 16
	259 236	2	3 220 2821	12 12			50 64t	14 16
CHIEFS TOTAL	236	RUSHI	8220 2821 NG	12	.0		64t	16
CHIEFS TOTAL	236 No.	RUSHI	8220 2821 NG Yds.	12 Avg	0		64t LG	16 TD
Opp. Total	236 No. 370	RUSHI	2220 2821 NG Yds.	12 Av	0 0		64t LG 59	16 TD 12
CHIEFS TOTAL	236 No. 370 58	RUSHI	8220 8821 NG Yds. 1480 233	12 Avç 4 4	.0 .0 .0		64t LG 59 19	16 TD 12 3
CHIEFS TOTAL	236 No. 370 58 63	RUSHI	8220 2821 NG Yds. 1480 233 216	Avg 4 4 3	.0 .0 .0 .0 .4		64t LG 59 19 28	16 TD 12 3 0
OkoyeSaxonHeard	236 No. 370 58 63 17	RUSHI	8220 2821 NG Yds. 1480 233 216 143	Avg 4 4 3 8	0 0 0 0 4 4		64t LG 59 19 28 27	16 TD 12 3 0 2
CHIEFS TOTAL Opp. Total Okoye. Saxon. Heard Pelluer McNair	236 No. 370 58 63 17 23	RUSHI	8220 2821 NG Yds. 1480 233 216 143 121	Avg 4 4 3 8 5	0 0 0 0 4 4 3		64t LG 59 19 28 27 25	16 TD 12 3 0 2
CHIEFS TOTAL Opp. Total Okoye Saxon Heard Pelluer McNair Gamble	236 No. 370 58 63 17 23 6	RUSHI	8220 8221 NG Yds. 480 233 216 143 121 24	Avg 4 4 3 8 5 4	0 0 0 4 4 3 0		64t LG 59 19 28 27 25 20	16 TD 12 3 0 2 0
OkoyeSaxonHeardPelluerMcNairGambleHarry	236 No. 370 58 63 17 23 6 1	RUSHI	8220 8221 NG Yds. 1480 233 216 143 121 24 9	Avg 4 4 3 8 5 4 9	0 0 0 4 4 3 0		64t LG 59 19 28 27 25 20 9	TD 12 3 0 2 0 1 0
CHIEFS TOTAL Opp. Total Okoye Saxon Heard Pelluer McNair Gamble Harry Jaworski	236 No. 370 58 63 17 23 6 1	RUSHI	8220 8221 NG Yds. 1480 233 216 143 121 24 9 5	Avg 4 4 3 8 5 4 9	0 0 0 0 4 4 4 3 0 0 0 3		64t LG 59 19 28 27 25 20 9 4	TD 12 3 0 2 0 1 0 0
CHIEFS TOTAL Opp. Total Okoye Saxon Heard Pelluer McNair Gamble Harry Jaworski Agee	236 No. 370 58 63 17 23 6 1 4 1	RUSHI	2220 2821 NG Yds. 1480 233 216 143 121 24 9 5	Avg 4 4 3 8 5 4 4 9 1 3 3	0 0 0 0 4 4 3 0 0 3		64t LG 59 19 28 27 25 20 9 4	TD 12 3 0 2 0 1 0 0 0 0
OkoyeSaxonHeardPelluerMcNairGambleHarryJaworskiAgeeMandley	236 No. 370 58 63 17 23 6 1 4 1 2	RUSHI	2220 2821 NG Yds. 1480 233 216 143 121 24 9 5 3 1	Avg 4 4 3 8 5 4 4 9 1 1 3 0	0 0 0 0 4 4 3 0 0 0 3 0 5		64t LG 59 19 28 27 25 20 9 4 3 8	TD 12 3 0 2 0 1 1 0 0 0 0 0 0
Okoye	No. 370 58 63 17 23 6 1 4 1 2 14	RUSHII,	8220 8821 NG Yds. 1480 233 216 143 121 24 9 5 3 1 -8	Avg 4 4 3 8 5 4 9 1 3 0 -0	0 0 0 0 4 4 3 0 0 3 0 0 5 6		64t LG 59 19 28 27 25 20 9 4 3 8 15	16 TD 12 3 0 2 0 1 0 0 0 0 0
CHIEFS TOTAL Opp. Total Okoye Saxon Heard Pelluer McNair Gamble Harry Jaworski Agee Mandley DeBerg CHIEFS TOTAL	236 No. 370 58 63 17 23 6 1 4 1 2 14 559	RUSHII 1	8220 8821 NG Yds. 1480 233 216 143 121 24 9 5 3 1 -8	Avg 4 4 3 8 5 4 9 1 3 0 -0	3. 00 00 44 44 33 00 00 33 00 55 6		64t LG 59 19 28 27 25 20 9 4 3 8 15	TD 12 3 0 2 0 1 1 0 0 0 0 0 0 0 18
Okoye	236 No. 370 58 63 17 23 6 1 4 1 2 14 559 445	RUSHII 1	2220 2821 NG Yds. 4480 233 216 143 121 24 9 5 3 1 -8 2227	Avg 4 4 3 8 5 4 9 1 3 0 -0	3. 00 00 44 44 33 00 00 33 00 55 6		64t LG 59 19 28 27 25 20 9 4 3 8 15	16 TD 12 3 0 2 0 1 0 0 0 0 0
CHIEFS TOTAL Opp. Total Okoye Saxon Heard Pelluer McNair Gamble Harry Jaworski Agee Mandley DeBerg CHIEFS TOTAL Opp. Total	236 No. 370 58 63 17 23 6 1 4 1 2 14 559 445 TEA	RUSHII	2220 2821 NG Yds. 480 233 216 143 121 24 9 5 3 1 -8 2227 766 ADERS	Avg 4 4 3 8 5 4 9 1 3 0 0 -0	J. 00 00 44 44 33 00 00 33 00 55 66 00 00 00		64t LG 59 19 28 27 25 20 9 4 3 8 15 59 63t	16 TD 12 3 0 2 0 1 0 0 0 0 18 9
CHIEFS TOTAL Opp. Total Okoye. Saxon Heard Pelluer McNair Gamble Harry Jaworski Agee Mandley DeBerg CHIEFS TOTAL Opp. Total Scoring: Nick Lowery	236 No. 370 58 63 17 23 6 1 4 1 2 14 559 445 TEA	RUSHII	2220 2821 NG Yds. 1480 233 216 143 121 24 9 5 3 1 -8 2227 1766	Avg 4 4 3 8 5 4 9 1 3 0 0 0	0 3. 0 0 0 4 4 4 3 0 0 0 3 0 0 5 6 0 0	s: 34	64t LG 59 19 28 27 25 20 9 4 3 8 15 59 63t	16 TD 12 3 0 2 0 1 0 0 0 1 8 9
CHIEFS TOTAL Opp. Total Okoye Saxon Heard Pelluer McNair Gamble Harry Jaworski Agee Mandley DeBerg CHIEFS TOTAL Opp. Total Scoring: Nick Lowery INTs: Albert Lewis	236 No. 370 58 63 17 23 6 1 4 1 2 14 559 445 TEA	RUSHII	2220 2821 NG Yds. 1480 233 216 143 121 24 9 5 3 1 -8 2227 7766 ADERS	Avg 4 4 3 8 5 4 9 1 3 0 0 0 0	0 3. 0 0 0 4 4 4 3 0 0 0 3 0 0 5 6 0 0	s: 34	64t LG 59 19 28 27 25 20 9 4 3 8 15 59 63t	16 TD 12 3 0 2 0 1 0 0 0 1 8 9 24 FGs -, 0 TDs
CHIEFS TOTAL Opp. Total Okoye Saxon Heard Pelluer McNair Gamble Harry Jaworski Agee Mandley DeBerg CHIEFS TOTAL Opp. Total Scoring: Nick Lowery INTs: Albert Lewis Kevin Ross	236 No. 370 58 63 17 23 6 1 4 1 2 14 559 445 TEA	RUSHII	2220 2821 NG Yds. 1480 233 216 143 121 24 9 5 3 1 -8 2227 1766	Avy 4 4 4 3 3 8 5 5 4 4 9 9 1 1 3 3 0 0 -0 4 4 4 5 6 6 6 6 6 6 6 6 6 6 6 6 6 6 6 6	0 0 0 0 0 0 0 0 0 0 0 0 0 0	s: 34 4-3 4-4	64t LG 59 19 28 27 25 20 9 4 3 8 15 59 63t PATs, 37 yds 29 yds	16 TD 12 3 0 2 0 11 0 0 0 0 18 9 24 FGs -, 0 TDs -, 0 TDs
CHIEFS TOTAL Opp. Total Okoye. Saxon Heard Pelluer McNair Gamble Harry Jaworski Agee Mandley DeBerg CHIEFS TOTAL Opp. Total Scoring: Nick Lowery INTs: Albert Lewis Kevin Ross Tackles: Deron Cherry.	236 No. 370 58 63 17 23 6 1 1 4 5559 4445 TEA	RUSHII	2220 2821 NG Yds. 480 233 2216 143 121 24 9 5 3 1 -8 2227 1766 ADERS	Avv. 44 43 88 55 44 99 1 3 0 0 -0 44 4	0 3. 0 0 0 4 4 4 3 0 0 0 3 0 0 5 6 0 0 0 0 0 0 0 0 0 0 0 0 0	s: 34 4-2 	64t LG 59 19 28 27 25 20 9 4 3 8 15 59 63t PATs, 87 yds 29 yds 87 (6	16 TD 12 3 0 2 0 1 0 0 0 18 9 24 FGs , 0 TDs , 0 TDs
CHIEFS TOTAL Opp. Total Okoye. Saxon Heard Pelluer McNair Gamble Harry Jaworski Agee Mandley DeBerg CHIEFS TOTAL Opp. Total Scoring: Nick Lowery INTs: Albert Lewis Kevin Ross Tackles: Deron Cherry.	236 No. 370 58 63 17 23 6 1 1 4 5559 4445 TEA	RUSHII	2220 2821 NG Yds. 480 233 2216 143 121 24 9 5 3 1 -8 2227 1766 ADERS	Avv. 44 43 88 55 44 99 1 3 0 0 -0 44 4	0 3. 0 0 0 4 4 4 3 0 0 0 3 0 0 5 6 0 0 0 0 0 0 0 0 0 0 0 0 0	s: 34 4-2 	64t LG 59 19 28 27 25 20 9 4 3 8 15 59 63t PATs, 87 yds 29 yds 87 (6	16 TD 12 3 0 2 0 1 0 0 0 18 9 24 FGs , 0 TDs , 0 TDs
CHIEFS TOTAL Opp. Total Okoye. Saxon. Heard. Pelluer McNair Gamble. Harry. Jaworski Agee. Mandley DeBerg. CHIEFS TOTAL Opp. Total. Scoring: Nick Lowery INTs: Albert Lewis Kevin Ross Tackles: Deron Cherry. Sacks: Deron Chromas. Punting: Kelly Goodburn.	236 No. 370 58 63 17 23 6 14 1 2 14 5559 445 TEA	RUSHII	NG Yds. 480 233 216 143 121 24 9 5 3 1 8 8 2227 766 ADERS	Avg 4 4 4 3 3 8 5 4 4 9 9 1 1 3 3 0 0 0 0 4 4 4 4 5	0 3. 0 0 0 4 4 4 4 3 0 0 0 3 0 0 5 6 0 0 0 0 0 0 0 0 0 0 0 0 0	s: 34 4-3 10 g., 25	64t LG 59 19 28 27 25 20 9 4 3 8 15 59 63t PATs, 7 yds 29 yds 6, 0 (-95 6) 10 20	TD 123 3 0 2 0 11 0 0 0 18 9 24 FGs -, 0 TDs 45 solo) 5.5 yds.) 5, 54 LG
CHIEFS TOTAL Opp. Total Okoye. Saxon Heard Pelluer McNair Gamble Harry Jaworski Agee Mandley DeBerg CHIEFS TOTAL Opp. Total Scoring: Nick Lowery INTs: Albert Lewis Kevin Ross Tackles: Deron Cherry. Sacks: Derrick Thomas Punt Returns: Pete Mandley	236 No. 370 58 63 177 23 6 1 4 1 2 14 5559 445 TEA	2 2 1 1 1 1 1 1 1 1 1 1 1 1 1 1 1 1 1 1	2220 821 NG Yds. 1480 233 216 143 121 24 9 5 3 1 18 2227 766 ADERS	Avg 4 4 4 3 8 5 4 9 9 1 1 3 3 0 0 -0 4 4 4 5 1	0 3. 0 0 0 4 4 4 3 0 0 0 3 0 0 5 6 0 0 0 0 0 0 0 0 0 0 0 0 0	s: 34 4-2 10 g., 25 ds., 7	64t LG 59 19 28 27 25 20 9 4 3 8 15 59 63t PATs, 97 yds 5 In 20 9 avg	16 TD 12 3 0 2 0 1 0 0 0 18 9 24 FGs , 0 TDs 45 solo) 5.5 yds.) 0, 5 d Ds
CHIEFS TOTAL Opp. Total Okoye. Saxon. Heard. Pelluer McNair Gamble. Harry. Jaworski Agee. Mandley DeBerg. CHIEFS TOTAL Opp. Total. Scoring: Nick Lowery INTs: Albert Lewis Kevin Ross Tackles: Deron Cherry. Sacks: Deron Chromas. Punting: Kelly Goodburn.	236 No. 370 58 63 177 23 6 1 4 1 2 14 5559 445 TEA	2 2 1 1 1 1 1 1 1 1 1 1 1 1 1 1 1 1 1 1	2220 821 NG Yds. 1480 233 216 143 121 24 9 5 3 1 18 2227 766 ADERS	Avg 4 4 4 3 8 5 4 9 9 1 1 3 3 0 0 -0 4 4 4 5 1	0 3. 0 0 0 4 4 4 3 0 0 0 3 0 0 5 6 0 0 0 0 0 0 0 0 0 0 0 0 0	s: 34 4-2 10 g., 25 ds., 7	64t LG 59 19 28 27 25 20 9 4 3 8 15 59 63t PATs, 97 yds 5 In 20 9 avg	16 TD 12 3 0 2 0 1 0 0 0 18 9 24 FGs , 0 TDs 45 solo) 5.5 yds.) 0, 5 d Ds



4-11-1 • 5th AFC West • Frank Gansz

		P	reseason (2-1-1)
8/6	W	34-21	CINCINNATI
8/13	W	27-13	at Atlanta 23,369
8/19	Τ	21-21 OT	at Green Bay (Milwaukee, WI) 32,361
8/25	L	21-41	PHOENIX
		Regu	ılar Season (4-11-1)
9/4	L	3-6	CLEVELAND 55,654
9/11	L	10-31	at Seattle 61,512
9/18	W	20-13	DENVER 63,268
9/25	L	23-24	SAN DIEGO 45,498
10/2	Τ	17-17 OT	at N.Y. Jets 66,110
10/9	L	6-7	at Houston
10/16	L	17-27	L.A. RAIDERS 77,078
10/23	L	6-7	DETROIT
10/30	L	10-17	at L.A. Raiders 36,103
11/6	L	11-17	at Denver
11/13	W	31-28	CINCINNATI 34,614
11/20	W	27-24	SEATTLE
11/27	L	10-16	at Pittsburgh 42,057
12/4	W	38-34	N.Y. JETS30,059
12/11	L	12-28	at N.Y. Giants 69,809
12/18	L	13-24	at San Diego 26,339
l			

REGULAR STARTERS

	OFFENSE		DEFENSE						
WR	Carlos Carson	LE	Leonard Griffin						
LT	John Alt		Neil Smith						
LG	Rich Baldinger	NT	Bill Maas						
С	Tom Baugh	RE	Mike Bell						
RG	Mark Adickes	LOLB	Jack Del Rio						
RT	Irv Fatman	LILB	Aaron Pearson						
TE	Alfredo Roberts	RILB	Dino Hackett						
16		ROLB	Tim Cofield						
	Jonathan Hayes	LCB	Albert Lewis						
WR	Stephone Paige	RCB	Kevin Ross						
QB	Steve DeBerg	SS	Lloyd Burruss						
RB	Christian Okoye		Kevin Porter						
RB	Paul Palmer	FS	Deron Cherry						
K	Nick Lowery	Р	Kelly Goodburn						
	PRO BOWLERS IN BOLD								

* + *	AME CONFE			NATIONAL CONFERENCE				
Wester	n Divisi	ion		Western Division				
	W	Ι.	Γ Pct.		W	L	T Pct.	
Seattle			0 .563	San Francisco	10	6	0 .625	
Denver			0 .500	L.A. Rams †	10		0 .625	
L.A. Raiders			0 .438	New Orleans	10		0 .625	
San Diego		-	0 .375	Atlanta	5		0 .313	
Kansas City			1 .281	Central	Divi			
	l Divisi				W	L	T Pct.	
			Γ Pct.	Chicago	12	4	0 .750	
Cincinnati	12	4	0 .750	Minnesota †	11	5	0 .688	
Cleveland †	10	6	0 .625	Tampa Bay	5	11	0 .313	
Houston †			0 .625	Detroit	4	12	0 .250	
Pittsburgh	5 1	11	0 .313	Green Bay	4	12	0 .250	
	n Divisi	ion		Eastern Division				
	W	Ľ.	T Pct.		W	L	T Pct.	
Buffalo	12	4	0 .750	Philadelphia	10	6	0 .625	
Indianapolis	9	7	0.563	N.Y. Giants	10		0 .625	
New England		7	0 .563	Washington	7	9	0 .438	
N.Y. Jets			1 .531	Phoenix	7	9	0 .438	
Miami	6 1	0	0 .375	Dallas	3	13	0 .188	
AFC Championship: Cincinnati 21, Buffalo 10 NFC Championship: San Francisco 28, Chicago 3 Super Bowl XXIII: San Francisco 20, Cincinnati 16								

TEAM STATISTICS

				CHIEFS		OPP.
TOTAL FIRST DOWNS .				289		318
Rushing/Passing/Penal					16	62/136/20
3rd Down: Made/Att						94/209
3rd Down Pct				39.3		45.0
4th Down: Made/Att						6/13
4th Down Pct				66.7		46.2
TOTAL NET YARDS				4844		5026
Avg. Per Game						314.1
Total Plays						1042
Avg. Per Play				4.8		4.8
NET YARDS RÚSHING				1713		2592
Avg. Per Game				107.1		162.0
Total Rushes				448		609
Avg. Per Play				3.8		4.3
NET YARDS PÅSSING .				3131		2434
Avg. Per Game						152.1
Sacked/Yards Lost				43/353		23/157
Gross Yards						2591
Attempts/Completions				. 528/282		410/214
Pct. of Completions				53.4		52.2
Had Intercepted						18
PUNTS/AVERAGE						63/40.2
Net Punting Avg				31.9		34.2
PUNT RETUŘNS/YARDS				32/215		48/473
KICKOFF RETURNS/YAF						57/1380
						106/854
FUMBLES/LOST						30/13
						39
Rushing/Passing				8/16		23/12
Defensive/Kicking Gam	e			0/0		2/2
TIME OF POSSESSION				28:31		31:29
SCORE BY PERIODS	1	2	3	4	ОТ	Total
CHIEFS TOTAL	51	74	47	82	0	254
Opp. Total	77	118	52	73	Õ	320
- PP. 10101		110	02		•	020

INDIVIDUAL STATISTICS

PASSING										
	Att.	Cmp.	Yds.	Pct.	TD	Int	LG	Rating		
DeBerg	414	224	2935	54.1	16	16	80t	73.5		
Kenney	114	58	549	50.9	0	5	25	46.3		
CHIEFS TOTAL	528	282	3484	53.4	16	21	80t	67.6		
Opp. Total	410	214	2591	52.2	12	18	42t	63.4		
	PA	SS REC	EIVING							
	No.		Yds.	Αv	g.		LG	TD		
Paige	61		902	14	.8		49	7		
Palmer	53		611	11	.5		71t	4		
Carson	46		711	15	.5		80t	3		
Harry	26		362	13	.9		38	1		
Hayes	22		233	10	.6		25	1		
Heard	20		198	9	.9		32	0		
Saxon	19		177	9	.3		22	0		
Roberts	10		104	10			20	0		
Taylor	9		105	5 11.7		.7 36		0		
Okoye	8		51 6.4 12		6.4		12	0		
Moriarty	6		40 6.7			12	0			
Colbert	1		-3	-	-3.0		-3	0		
Gamble	1		-7 -7.0 -7		-7	0				
CHIEFS TOTAL	282	3484		12.4			80t	16		
Opp. Total	214	2	2591	12.1		42t		12		
		RUSH	ING							
	No.		Yds.	Αv			LG	TD		
Okoye	105		473		.5		48	3		
Palmer	134		452	-	.4		26t	2		
Heard	106		438		.1		20	0		
Saxon	60		236	-	.9		14	2		
Moriarty	20		62	-	.1		9	0		
DeBerg	18		30		.7		13	1		
Goodburn	1		15	15			15	0		
Kenney	2		4	_	.0		2	0		
Taylor	1		2	_	.0		2	0		
Carson	1		1		.0		1	0		
CHIEFS TOTAL	448		713		.8		48	8		
Opp. Total	609	2	2592	4	.3		36	23		

орр. тош ос	,0	LOOL	1.0	00						
TEAM LEADERS										
Scoring: Nick Lowery			104 pts	: 23 PATs, 27	FGs					
INTs: Deron Cherry				. 7-51 yds., 0	TDs					
Tackles: Deron Cherry				151 (90	solo)					
Sacks: Bill Maas				4.0 (-34.0	yds.)					
Punting: Kelly Goodburn		76-3059 yds.,	40.3 avg	j., 10 In 20, 5	9 LG					
Punt Returns: Kitrick Taylor		2	9-187 yds	s., 6.4 avg., 0	TDs					
Kickoff Returns: Kenny Gamble		15	-291 yds.	, 19.4 avg., 0	TDs					





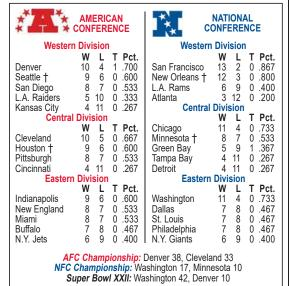
4-11 • 5th AFC West • Frank Gansz

Preseason (4-1)									
8/8	L	7-20	San Francisco 23,826						
			Hall of Fame Game (Canton, OH)						
8/13	W	32-20	at Houston 30,147						
8/22	W	13-10	ATLANTA 39,164						
8/29	W	34-14	BUFFALO 43,887						
9/6	W	13-10 OT	St. Louis (Memphis, TN) 62,353						
		Reg	jular Season (4-11)						
9/13	W	20-13	SAN DIEGO 56,940						
9/20	L	14-43	at Seattle 61,667						
9/27			MINNESOTA(Cancelled/Strike)						
10/4	L	17-35	# at L.A. Raiders 10,708						
10/11	L	0-42	# at Miami 25,867						
10/18	L	17-26	# DENVER 20,296						
10/25	L	21-42	at San Diego 47,972						
11/1	L	28-31	at Chicago 63,498						
11/8	L	16-17	PITTSBURGH 45,249						
11/15	L	9-16	N.Y. JETS 40,718						
11/22	L	3-23	GREEN BAY 34,611						
11/26	W	27-20	at Detroit (Thur) (Thnks) 43,820						
12/6	L	27-30 OT	at Cincinnati 46,489						
12/13	W	16-10	L.A. RAIDERS 63,834						
12/19	L	17-20	at Denver (Sat) 75,053						
12/27	W	41-20	SEATTLE 20,370						
#-REPLACEMENT GAMES									

REGULAR STARTERS

	OFFENSE		DEFENSE								
WR	Carlos Carson	LE	Art Still								
LT	John Alt	NT	Bill Maas								
LG	Rich Baldinger	RT	Pete Koch								
С	Tom Baugh	RE	Mike Bell								
	Rick Donnalley	OLB	Louis Cooper								
RG	Mark Adickes		Aaron Pearson								
RT	Dave Lutz	ILB	Aaron Pearson								
	Irv Fatman	MLB	Dino Hackett								
TE		OLB	Tim Cofield								
TE	Jonathan Hayes		Jack Del Rio								
WR	Stephone Paige	LCB	Albert Lewis								
QB	Bill Kenney	RCB	Kevin Ross								
RB	Christian Okoye	SS	Lloyd Burruss								
RB	Herman Heard	FS	Deron Cherry								
K	Nick Lowery	Р	Kelly Goodburn								
*Does	*Does not include replacement players.										

PRO BOWLERS IN BOLD



TEAM STATISTICS

				CHIEFS		OPP.
TOTAL FIRST DOWNS .						344
Rushing/Passing/Pena	lty			97/141/27	13	39/172/33
3rd Down: Made/Att				77/192		92/206
3rd Down Pct				40.1		44.7
4th Down: Made/Att				4/10		5/15
4th Down Pct				40.0		33.3
TOTAL NET YARDS						5639
Avg. Per Game						375.9
Total Plays						1045
Avg. Per Play						5.4
NET YARDS RUSHING				1799		2333
Avg. Per Game						155.5
Total Rushes						535
Avg. Per Play						4.7
NET YARDS PASSING .						3306
Avg. Per Game						220.4
Sacked/Yards Lost						26/167
Gross Yards						3473
Attempts/Completions						484/279
Pct. of Completions				5/16		57.6
Had Intercepted						11
PUNTS/AVERAGE						56/40.4
						31.7
Net Punting Avg PUNT RETURNS/YARDS				22/2/6		43/442
KICKOFF RETURNS/YA)			70/1/27		55/1263
PENALTIES/YARDS						112/936
						24/17
TOUCHDOWNS						45
Rushing/Passing						16/25
Defensive/Kicking Gan	1e			1/5		3/1
TIME OF POSSESSION				27:10		32:50
SCORE BY PERIODS	1	2	3	4	ОТ	Total
CHIEFS TOTAL	55	88	74	56	0	273
Opp. Total	88	116	93	88	3	388
Орр. тотаг	00	110	90	00	J	300

INDIVIDUAL STATISTICS PASSING

		FAGGI	NG								
	Att.	Cmp.	Yds.	Pct.	TD	Int	LG	Rating			
Kenney	273	154	2107	56.4	15	9	81t	85.8			
Seuer	55	26	340	47.3	0	4	33	36.9			
Blackledge	31	15	154	48.4	1	1	19	60.4			
Palmer	1	0	0	0.0	Ö	Ó	0	39.6			
Others	72	41	384	56.9	1	3	23	42.2			
					17	17					
CHIEFS TOTAL	432	236	2985	54.6			81t	73.1			
Opp. Total	484	279	3473	57.6	25	11	44	87.8			
PASS RECEIVING											
•	No.		Yds.	Αv			LG	TD			
Carson	55		044	19.			81t	7			
Paige	43		707	16.			51	4			
Okoye	24		169	7.			22	3			
Hayes	21		272	13.			33	2			
Heard	14		118	8.			15	0			
Marshall	10		126	12.			19	0			
Moriarity	10		37	3.			8	1			
Coffman	5		42	8.			13t	1			
Palmer	4		27	6.8		10		0			
Arnold	3 26			8.	8.7		10	0			
D. Colbert	3		21	7.	7.0		9	0			
Keel	2		9	4.5		7		0			
Adickes	1		3	3.0		3t		1			
Others	41		384	9.4		23		1			
CHIEFS TOTAL	236	2	985	12.	6	81t		17			
Opp. Total	279	3	473	12.	4	44		25			
		RUSHI	NG								
	No.	,	Yds.	Avo	1.		LG	TD			
Okoye	157		660	4.			43t	3			
Heard	82		466	5.	7		64t	3			
Palmer	24		155	6.	5		35	0			
Moriarty	30		107	3.	6		11	0			
Seurer	9		33	3.			11	Ö			
Blackledge	5		21	4.	2		11	0			
Goodburn	1		16	16			16	Ō			
Clemons	2		7	3.			7	0			
Kenney	12		-2	-0.			6	0			
Carson	1		-7	-7			-7	0			
Others	96		343	3		-7 17		1			
CHIEFS TOTAL	419		799	4.	-		64t	7			
Opp. Total	535		333	4.			48	16			
Орр. 101а1					-		+0	10			
	TE	AM LE	ADERS	3							

00 -4-- 00 DAT- 40 FO-





10-6 • 2nd AFC West • John Mackovic

			Preseason (2-2)
8/9	W	20-0	CINCINNATI
8/16	W	27-26	at St. Louis 30,305
8/23	L	6-13	BUFFALO 39,911
8/30	L	10-13	at New Orleans 47,945
			Regular Season (10-6)
9/7	W	24-14	CINCINNATI
9/14	L	17-23	at Seattle 64,947
9/21	W	27-13	HOUSTON43,699
9/28	W	20-17	at Buffalo 67,555
10/5	L	17-24	L.A. RAIDERS 74,430
10/12	L	7-20	at Cleveland 72,304
10/19	W	42-41	SAN DIEGO55,767
10/26	W	27-20	TAMPA BAY
11/2	W	24-23	at San Diego 44,518
11/9	W	27-7	SEATTLE53,268
11/16	L	17-38	at Denver
11/23	L	14-23	at St. Louis 29,680
11/30	L	14-17	BUFFALO 31,492
12/7	W	37-10	DENVER 47,019
12/14	W	20-17	at L.A. Raiders 68,771
12/21	W	24-19	at Pittsburgh 47,150
		AF	C Wild Card Playoff Game
12/28	L	15-35	at N.Y. Jets 69,307

REGULAR STARTERS

	OFFENSE		DEFENSE
WR	Carlos Carson	LE	Art Still
	Henry Marshall	NT	Bill Maas
LT LG	Irv Eatman Brad Budde	RE	Pete Koch
C	Rick Donnalley	LOLB	Louis Cooper
RG	Mark Adickes	LILB	Dino Hackett
RT	Dave Lutz	RILB	Scott Radecic
TE	Walt Arnold	ROLB	Tim Cofield
WR	Stephone Paige	LCB	Albert Lewis
QB	Todd Blackledge Bill Kenney	RCB	Kevin Ross
RB	Herman Heard	SS	Lloyd Burruss
RB	Mike Pruitt	FS	Deron Cherry
K	Nick Lowery	Р	Lewis Colbert

PRO BOWLERS IN BOLD

AMERICAN CONFERENCE NATIONAL CONFERENCE **Western Division Western Division** W L T Pct. 11 5 0 .688 10 6 0 .625 10 6 0 .625 8 8 0 .500 4 12 0 .250 L T Pct. 5 1 .656 6 0 .625 8 1 .469 9 0 .438 W 10 10 7 7 San Francisco Denver L.A. Rams † Atlanta Kansas City † Seattle New Orleans 7 9 Central Division L.A Raiders San Diego 4 12 Central Division W L **L** 2 7 W **T Pct.** 0 .750 0 .625 0 .325 0 .313 **W** 12 10 L 4 6 0 .875 0 .563 0 .313 0 .250 0 .125 Chicago Minnesota 14 9 5 4 2 Cleveland Cincinnati Detroit 12 14 Pittsburgh Green Bay 6 Tampa Bay 2 14 Eastern Division 5 11 Houston **Eastern Division** W L T Pct. 14 2 0 .875 12 4 0 .750 7 9 0 .438 5 10 1 .344 4 11 1 .281 New England N.Y. Jets † Washington † Buffalo Indianapolis AFC Championship: Denver 23, Cleveland 20 OT NFC Championship: N.Y. Giants 17, Washington 0 Super Bowl XXI: N.Y. Giants 39, Denver 20

TEAM STATISTICS

				CHIEFS		OPP.
TOTAL FIRST DOWNS						310
Rushing/Passing/Penalt	у			83/152/29	11	11/173/26
3rd Down: Made/Att						80/224
3rd Down Pct						35.7
4th Down: Made/Att						7/16
4th Down Pct						43.8
TOTAL NET YARDS						4934
Avg. Per Game						308.4
Total Plays						1098
Avg. Per Play						4.5
NET YARDS RUSHING .						1739
Avg. Per Game						108.7
Total Rushes				432		485
Avg. Per Play						3.6
NET YARDS PÄSSING						3195
Avg. Per Game						199.7
Sacked/Yards Lost						44/360
Gross Yards						3555
Attempts/Completions .						569/303
Pct. of Completions						53.3
Had Intercepted						31
PUNTS/AVERAGE				99/40.7		83/37.0
Net Punting Avg						30.9
PUNT RETURNS/YARDS						52/572
KICKOFF RETURNS/YAR						71/1278
PENALTIES/YARDS						114/965
FUMBLES/LOST						26/18
TOUCHDOWNS				43		38
Rushing/Passing				10/23		13/21
Returns: Off./Def./Kickin						0/3/1
TIME OF POSSESSION .				28:29		31:31
SCORE BY PERIODS	1	2	3	4	ОТ	Total
CHIEFS TOTAL	67	113	83	95	0	358
Opp. Total	49	121	90	66	0	326

INDIVIDUAL STATISTICS

		PASSII	VG					
	Att.	Cmp.	Yds.	Pct.	TD	Int	LG	Rating
Kenney	308	161	1922	52.3	13	11	56	70.8
Blackledge	211	96	1200	45.5	10	6	70t	67.6
Green	1	0	0	0	0	1	0	0.0
Marshall	1	0	0	0	0	0	0	39.6
CHIEFS TOTAL	521	257	3122	49.3	23	18	70t	68.5
Opp. Total	569	303	3555	53.3	21	31	51	62.1
	PA	SS REC	EIVING					
	No.		Yds.	Avg	j.		LG	TD
Paige	52		829	15	.9		51	11
Marshall	46		652	14	.2		31	1
J. Smith	33		230	7.	.0		18	3
Carson	21		497	23	.7		70t	4
Arnold	20		169	8	.5		27	1
Green	19		137	7.	_		17	0
Heard	17		83	4.9		13		0
Coffman	12		75	6.3		10		2
Harry	9		211	23.4		53		1
Hayes	8		69	8.6		16		0
Pruitt	8		56	7.0		13		0
Moriarty	7		51	7.3		19		0
Hancock	4		63	15.8			25	0
Kenney	1		0	0	.0		0	0
CHIEFS TOTAL	257		122	12			70t	23
Opp. Total	303		3555	11.7			51	21
		RUSHI						
	No.		Yds.	Αvg			LG	TD
Pruitt	139		448	-	.2		16	2
Green	90		314	3			27	3
Heard	71		295	4	_		40	2
J. Smith	54		238	4			32	3
Moriarty	35		115	-	.3		11	0
Blackledge	23		60		.6		14	0
Kenney	18		0	0	-		9	0
Paige	2		-2	-1.			12	0
CHIEFS TOTAL	432		468	3			40	10
Opp. Total	485	1	739	3	.6		41t	13

I LAIN LLADERS
Scoring: Nick Lowery
INTs: Deron Cherry 9-150 yds., 0 TDs
Tackles: Dino Hackett
Sacks : Art Still
Punting: Lewis Colbert
Punt Returns: Jeff Smith
Kickoff Returns: Boyce Green





6-10 • 5th AFC West • John Mackovic

Preseason (3-1)												
	8/10	W	35-27	at Cincinnati 41,115								
	8/17	L	13-31	NEW ENGLAND 35,162								
	8/24	W	24-19	at Houston								
	8/31	W	17-13	ST. LOUIS 38,618								
			F	Regular Season (6-10)								
	9/8	W	47-27	at New Orleans 57,760								
	9/12	W	36-20	L.A. RAIDERS (Thur) (N) . 72,686								
	9/22	L	0-31	at Miami								
	9/29	W	28-7	SEATTLE50,485								
	10/6	L	10-19	at L.A. Raiders 55,133								
	10/13	L	20-31	at San Diego 50,067								
	10/20	L	0-16	L.A. RAMS 64,474								
	10/27	L	10-30	DENVER 68,248								
	11/3	L	20-23	at Houston 41,238								
	11/10	L	28-36	PITTSBURGH 46,126								
	11/17	L	3-31	at San Francisco 56,447								
	11/24	W	20-7	INDIANAPOLIS 21,762								
	12/1	L	6-24	at Seattle 52,655								
	12/8	W	38-10	ATLANTA 18,199								
	12/14	L	13-14	at Denver (Sat) 69,209								
	12/22	W	38-34	SAN DIEGO 18,178								
ı												

REGULAR STARTERS

	OFFENSE		DEFENSE
WR	Carlos Carson	LE	Art Still
LT LG	Matt Herkenhoff Brad Budde	NT	Bill Maas
	Scott Auer	RE	Mike Bell
C RG	Bob Rush Bob Olderman	LOLB	Calvin Daniels
RT	Dave Lutz	LILB	Scott Radecic
TE	Walt Arnold	RILB	Gary Spani
WR	Henry Marshall	ROLB	Ken Jolly
QB	Stephone Paige Bill Kenney	LCB	Albert Lewis
	Todd Blackledge	RCB	Kevin Ross
RB	Herman Heard	SS	Lloyd Burruss
RB	Mike Pruitt	FS	Deron Cherry
	Bruce King	гэ	Defoil Cherry
K	Nick Lowery	P	Jim Arnold

PRO BOWLERS IN BOLD

** + **		ERIO FERI		NATIONAL CONFERENCE					
Western	Div	ision			Western	Div	isior	1	
	W	L	Т	Pct.		W	L	T Pct.	
L.A. Raiders	12	4	0	.750	L.A. Rams	11	5	0 .688	
Denver	11	5	0	.688	San Francisco †	10	6	0 .625	
Seattle	8	8	0	.500	New Orleans	5	11	0 .313	
San Diego	8	8	0	.500	Atlanta	4	12	0 .250	
Kansas Čity	6	10	0	.375	Central	Divi	sion		
Central	Divi	sion				W	L	T Pct.	
	W	L	Т	Pct.	Chicago	15	1	0 .938	
Cleveland	8	8	0	.500	Green Bay	8	8	0 .500	
Cincinnati	7	9	0	.438	Minnesota	7	9	0 .438	
Pittsburgh	7	9	0	.438	Detroit	7	9	0 .438	
Houston	5	11	0	.313	Tampa Bay	2		0 .125	
Eastern		sion			Eastern Division				
	W	L	Т	Pct.		W	L	T Pct.	
Miami	12	4	0	.750	Dallas	10	6	0 .625	
N.Y. Jets †	11	5	0	.688	N.Y. Giants †	10	6	0 .625	
New England †	11	5	0	.688	Washington	10	6	0 .625	
Indianapolis	5	11	0	.313	Philadelphia	7	9	0 .438	
Buffalo	2	14	0	.125	St. Louis	5	11	0 .313	
AFC Championship: New England 31, Miami 14 NFC Championship: Chicago 24, L.A. Rams 0 Super Bowl XX: Chicago 46, New England 10									

TEAM STATISTICS

				CHIEFS		OPP.
TOTAL FIRST DOWNS				258		336
Rushing/Passing/Penalt					12	29/184/23
3rd Down: Made/Att						99/239
3rd Down Pct						41.4
4th Down: Made/Att						11/21
						52.4
TOTAL NET YARDS						5658
Avg. Per Game						353.6
Total Plays						1126
Avg. Per Play				5.0		5.0
NET YARDS RUSHING .				1/126		2169
						135.6
Avg. Per Game Total Rushes				12.9		513
						4.2
Avg. Per Play				2204		
NET YARDS PASSING				3391		3489
Avg. Per Game				42/225		218.1
Sacked/Yards Lost						37/263
Gross Yards						3752
Attempts/Completions .						576/332
Pct. of Completions						57.6
Had Intercepted						27
PUNTS/AVERAGE						75/41.2
Net Punting Avg PUNT RETURNS/YARDS				32.3		34.2
PUNT RETURNS/YARDS				43/381		48/530
KICKOFF RETURNS/YAR						69/1626
PENALTIES/YARDS				87/666		85/720
FUMBLES/LOST				22/11		25/14
TOUCHDOWNS				35		41
Rushing/Passing				10/23		18/22
Defensive/Kicking Game				2/0		0/1
TIME OF POSSESSION .				28:06		31:54
SCORE BY PERIODS	1	2	3	4	ОТ	Total
CHIEFS TOTAL	77	111	66	63	0	317
Opp. Total	39	135	65	121	Ŏ	360

INDIVIDUAL STATISTICS

		PASSII	VG					
	Att.	Cmp.	Yds.	Pct.	TD	Int	LG	Rating
Kenney	338	181	2536	53.6	17	9	84t	83.6
Blackledge	172	86	1190	50.0	6	14	70	50.5
Horton	1	0	0	0	0	0	0	39.6
CHIEFS TOTAL	511	267	3726	52.3	23	23	84t	72.3
Opp. Total	576	332	3752	57.6	22	27	56	70.3
		SS REC						
	No.		Yds.	Αv			LG	TD
Carson	47		843	17			37t	4
Paige	43		943	21			84t	10
Heard	31		257		.3		27	2
W. Arnold	28		339	12			38	1
Horton	28		185		.6		22	1
Marshall	25		446	17	-		50	0
Smith	18		157		.7		45t	2
Hancock	15		286	19			48	2
King	7		45	6	.4		8	0
Pruitt	7		43	6	.1		9	0
Scott	5		61	12	.2		21	0
Holston	5		51	10	.2		17	0
Hayes	5		39	7	.8		12	1
Jones	3		31	10	.3		15	0
CHIEFS TOTAL	267	3	726	14	.0		84t	23
Opp. Total	332	3	752	11	.3		56t	22
		RUSHII	NG					
	No.	,	Yds.	Αv			LG	TD
Heard	164		595	3	.6		33	4
Pruitt	105		366		.5		54	2
Horton	48		146	-	.0		19t	3
Smith	30		118		.9		27	0
Blackledge	17		97	5	.7		25	0
King	28		83		.0		9	0
Carson	3		25		.3		13	0
Lacy	6		21		.5		6	0
Jones	12		19		.6		7	0
Paige	1		15	15			15	0
Kenney	14		1	0	.1		5	1
CHIEFS TOTAL	428	1	486	3	.5		54	10
Opp. Total	513	2	169	4	.2		50	18
	TE	MIE	NERS	:				





8-8 • 4th AFC West • John Mackovic

				Preseason (1-3)
1	8/4	L	20-34	NEW ORLEANS 34,230
1	8/10	L	10-14	at St. Louis
1	8/18	W	31-13	CLEVELAND
1	8/24	L	7-36	at New England22,721
1				Regular Season (8-8)
1	9/2	W	37-27	at Pittsburgh 56,709
1	9/9	W	27-22	at Cincinnati 47,111
1	9/16	L	20-22	L.A. RAIDERS 75,111
1	9/23	L	0-21	at Denver 74,263
1	9/30	W	10-6	CLEVELAND 40,785
1	10/7	L	16-17	N.Y. JETS 53,167
1	10/14	W	31-13	SAN DIEGO 67,465
1	10/21	L	7-28	at N.Y. Jets 76,891
1	10/28	W	24-20	TAMPA BAY 41,710
1	11/4	L	0-45	at Seattle 64,915
1	11/11	L	16-17	HOUSTON44,464
1	11/18	L	7-17	at L.A. Raiders48,575
1	11/25	L	27-28	at N.Y. Giants 74,383
1	12/2	W	16-13	DENVER
	12/9	W	34-7	SEATTLE
	12/16	W	42-21	at San Diego 40,211
1	ı			

REGULAR STARTERS

	OFFENSE		DEFENSE
WR	Carlos Carson	LE	Art Still
LT	Matt Herkenhoff	NT	Bill Maas
LG	Brad Budde	RE	Mike Bell
С	Bob Rush	LOLB	Ken McAlister
RG	Tom Condon		
RT	Dave Lutz	LILB	John Zamberlin
	Jim Rourke		Jerry Blanton
TE	Willie Scott	RILB	Gary Spani
WR	Henry Marshall	ROLB	Calvin Daniels
QB	Bill Kenney	LCB	Albert Lewis
	Todd Blackledge	RCB	Kevin Ross
RB	Herman Heard	SS	Lloyd Burruss
	Theotis Brown		,
RB	Billy Jackson	FS	Deron Cherry
K	Nick Lowery	Р	Jim Arnold

PRO BOWLERS IN BOLD

* + *		NAT			E				
Westeri	1 Div	isior	1		Wester	n Div	isior	1	
	W	L	Т	Pct.		W	L	Т	Pct.
Denver	13	3	0	.813	San Francisco	15	1	0	.938
Seattle †	12	4	0	.750	L.A. Rams †	10	6	0	.625
L.A. Raiders †	11	5	0	.688	New Orleans	7	9	0	.438
Kansas City .	8	8	0	.500	Atlanta	4	12	0	.250
San Diego	7	9	0	.438	Centra	l Divi	sion		
Centra	Divi	sion				W	L	Т	Pct.
	W	L	Т	Pct.	Chicago	10	6	0	.625
Pittsburgh	9	7	0	.563	Green Bay	8	8	0	.500
Cincinnati	8	8	0	.500	Tampa Bay	6	10	0	.375
Cleveland	5	11	0	.313	Detroit	4	11	1	.281
Houston	3	13	0	.188	Minnesota	3	13	0	.188
Easterr	n Divi	sion	1		Eastern	n Divi	sion		
	W	L	Т	Pct.		W	L	Τ	Pct.
Miami	14	2	0	.875	Washington	11	5	0	.688
New England	9	7	0	.563	N.Y. Giants †	9	7	0	.563
N.Y. Jets	7	9	0	.438	St. Louis	9	7	0	.563
Indianapolis	4	12	0	.250	Dallas	9	7	0	.563
Buffalo	2	14	0	.125	Philadelphia	6	9	1	.406
							_		

AFC Championship: Miami 45, Pittsburgh 28 NFC Championship: San Francisco 23, Chicago 0 Super Bowl XIX: San Francisco 38, Miami 16

TEAM STATISTICS

				CHIEFS		OPP.
TOTAL FIRST DOWNS				295		335
Rushing/Passing/Penalty	V			88/178/29	12	21/192/22
3rd Down: Made/Att				73/221		89/246
3rd Down Pct						36.2
4th Down: Made/Att				1/6		9/24
						37.5
TOTAL NET YARDS						5625
Avg. Per Game						351.6
Total Plays						1159
						4.9
Avg. Per Play				1527		1982
						123.9
Avg. Per Game Total Rushes				400		523
Avg. Per Play				3./		3.8
NET YARDS PÁSSING						3645
Avg. Per Game				223.0		227.8
Sacked/Yards Lost						50/364
Gross Yards						4009
Attempts/Completions .						586/329
Pct. of Completions						56.1
Had Intercepted						30
PUNTS/AVERAGE						91/40.0
Net Punting Avg				37.5		33.6
Net Punting Avg PUNT RETURNS/YARDS				43/346		60/461
KICKOFF RETURNS/YARI	DS			56/1061		64/1354
PENALTIES/YARDS						108/951
FUMBLES/LOST						18/11
						38
Rushing/Passing						10/19
Defensive/Kicking Game						9/0
TIME OF POSSESSION .	,			27:25		32:25
THILL OF TOOOLOOION.				21.20		02.20
SCORE BY PERIODS	1	2	3	4	ОТ	Total
CHIEFS TOTAL	57	105	61	91	Ö.	314
Opp. Total	37	127	73	87	0	324
Opp. Iotal	01	141	10	01	U	J2 4

INDIVIDUAL STATISTICS

	PASSII	VG					
Att.	Cmp.	Yds.	Pct.	TD	Int	LG	Rating
282	151	2098	53.5	15	10	65t	80.7
294	147	1707	50.0	6	11	46t	59.2
17	7	64	41.2	0	1	19	27.6
593	305	3869	51.4	21	22	65t	68.5
586	329	4009	56.1	19	30	80t	67.3
PA	SS REC	EIVING					
No.			Αv	g.		LG	TD
62						37	4
57	1						4
38		236	6	.2		17	0
30		541	18	.0		65t	4
28		253	9	.0		27	3
25		223	8	.9		17	0
15		101	6	.7		11	1
13		87	6	.7		20	2
11		95	8	.6		15	1
10		217	21	.7		46t	1
8		69	9	.4		16	0
7		44	6	.3		9	1
1		13	13	.0		13	0
305	3	8869	12	.7		65t	21
329	4	1009	12	.2		80t	19
	RUSHI	NG					
No.		Yds.	Av	g.		LG	TD
65		684	4	.1		69t	4
97		337	3	.5		25	4
50		225	4	.5		16	1
46		165	3	.6		24t	2
18		102	5	.7		26	1
3		19	6	.3		9	0
15		12	0	.8		4	0
2		1	0	.5		1	0
1		0	0	.0		0	0
		-2	-2	.0		-2	0
1							
1 9		-8	-0	.9		1	0
			-0 -8			1 -8	0
9	1	-8	-8	.0			-
9		-8 -8	-8 3			-8	0
	282 294 17 593 586 PA8 No. 62 577 38 30 28 25 515 13 111 10 8 7 1 305 329 No. 65 97 57 50 64 64 87 10 10 10 10 10 10 10 10 10 10 10 10 10	RASSII Att. Cmp. 282 294 151 295 158 305 586 329 PASS REC. No. 62 57 38 30 28 25 15 13 11 10 8 7 1 305 8 7 1 305 8 7 1 305 8 7 1 506 65 97 50 46 18 3 15 2 1	PASSING	Att. Cmp. Yds. Pct. 282 151 2098 53.5 294 147 1707 50.0 17 7 64 41.2 593 305 3869 51.4 586 329 4009 56.1 PASS RECEIVING No. Yds. Avg 62 912 14 18 38 236 6 6 30 541 18 18 28 253 9 9 25 223 8 6 15 101 6 6 13 87 6 8 10 217 21 9 7 44 6 13 305 3869 12 329 4009 12 RUSHING Avg No. Yds. Avg 65 684 4 97 </td <td> PASSING</td> <td> PASSING</td> <td> No. Passime</td>	PASSING	PASSING	No. Passime





6-10 • 5th AFC West • John Mackovic

				Preseason (2-2)	
	8/6	W	24-7	at Cincinnati	42,662
	8/13	L	13-17	DETROIT	32,885
	8/20	W	17-16	ST. LOUIS	34,070
	8/27	L	17-20	at Chicago	. 56,311
			Reg	gular Season (6-10)	
	9/4	W	17-13	SEATTLE	42,531
	9/12	L	14-17	SAN DIEGO (Mon) (N)	62,150
	9/18	L	12-27	at Washington	52,610
	9/25	L	6-14	at Miami	50,785
	10/2	W	38-14	ST. LOUIS	58,975
	10/9	L	20-21	at L.A. Raiders	40,492
	10/16	W	38-17	N.Y. GIANTS	55,449
	10/23	W	13-10 OT	at Houston	39,462
	10/30	L	24-27	at Denver	76,640
	11/6	L	20-28	L.A. RAIDERS	75,497
	11/13	W	20-15	CINCINNATI	. 46,711
	11/20	L	21-41	at Dallas	64,102
	11/27	L	48-51 OT	at Seattle	56,793
	12/4	L	9-14	BUFFALO	27,104
I	12/11	L	38-41	at San Diego	35,510
ı	12/18	W	48-17	DENVER	. 11,377
1					

REGULAR STARTERS

	OFFENSE		DEFENSE
WR	Carlos Carson	LE	Art Still
LT LG	Matt Herkenhoff Brad Budde	NT	Dino Mangiero
C	Bob Rush	RE	Mike Bell
RG	Tom Condon	LOLB	Thomas Howard
	Bob Simmons	LILB	Jerry Blanton
RT TE	Dave Lutz Willie Scott	RILB	Gary Spani
WR	Anthony Hancock	ROLB	Calvin Daniels
	Henry Marshall	LCB	Gary Green
QB	Bill Kenney	RCB	Lucious Smith
TE	Ed Beckman	SS	Lloyd Burruss
RB RB	Theotis Brown Billy Jackson	FS	Deron Cherry
K	Nick Lowery	P	Jim Arnold

PRO BOWLERS IN BOLD

AMERICAN CONFERENCE NATIONAL CONFERENCE **Western Division Western Division** W L T Pct. 12 4 0 .750 9 7 0 .563 9 7 0 .563 6 10 0 .375 6 10 0 .375 **W L T Pct.** 10 6 0 .625 9 7 0 .563 L.A. Raiders San Francisco Seattle † L.A. Rams † 8 8 0 .500 7 9 0 .438 Denver † New Orleans San Diego 6 10 Kansas City 6 10 Central Division Atlanta **Central Division** W L T Pct. 9 7 0 .563 8 8 0 .500 8 8 0 .500 8 8 0 .500 2 14 0 .125 T Pct. 0 .625 0 .563 0 .483 W L 10 6 9 7 7 9 Detroit Chicago Green Bay Pittsburgh Cleveland Cincinnati Minnesotá Tampa Bay 2 14 Eastern Division 2 14 0 .125 Houston **Eastern Division** Sion L T Pct. 4 0 .750 8 0 .500 8 0 .500 9 0 .438 9 0 .438 W L T Pct. 14 2 0 .875 12 4 0 .750 8 7 1 .531 5 11 0 .313 3 12 1 .219 W Washington Dallas † St. Louis Philadelphia N.Y. Giants 12 4 8 8 8 8 7 9 7 9 Miami New England Buffalo Baltimore N.Y. Jets AFC Championship: L.A. Raiders 30, Seattle 14 NFC Championship: Washington 24, San Francisco 21 Super Bowl XVIII: L.A. Raiders 38, Washington 9

TEAM STATISTICS

				CHIEFS		OPP.
TOTAL FIRST DOWNS				314		319
Rushing/Passing/Penalt	V			83/208/23	13	36/158/25
3rd Down: Made/Att						83/221
						39.6
4th Down: Made/Att						7/12
						58.3
TOTAL NET YARDS				5595		5386
Avg. Per Game						336.6
Total Plays						1089
Avg. Per Play				5.2		4.9
NET YARDS RUSHING .				1254		2275
Avg Per Game				78.4		142.2
Total Rushes				387		554
Avg. Per Play				3.2		4.1
NET YARDS PÄSSING						3111
Avg. Per Game						194.4
Sacked/Yards Lost						35/250
Gross Yards				4684		3361
Attempts/Completions .						500/261
Pct. of Completions						52.2
Had Intercepted						30
						85/41.2
Net Punting Avg				32.6		33.8
PUNT RETUŘNS/YARDS				40/291		54/559
KICKOFF RETURNS/YAR						75/1528
PENALTIES/YARDS						105/837
						34/21
TOUCHDOWNS				45		44
Rushing/Passing				13/29		19/21
Returns: Off./Def./Kickir	ig Game			0/3/0		1/2/1
TIME OF POSSESSION.				28:35		31:07
SCORE BY PERIODS	1	2	3	4	ОТ	Total
CHIEFS TOTAL	86	96	85	116	3	386
Opp. Total	57	89	88	130	3	367
Opp. Iolai	01	00	00	100	0	001

INDIVIDUAL STATISTICS

		PASSII	NG					
	Att.	Cmp.	Yds.	Pct.	TD	Int	LG	Rating
Kenney	603	346	4348	57.4	24	18	53	80.8
Blackledge	34	20	259	58.8	3	0	43	112.3
J. Thomas	2	1	18	50	1	1	18t	81.3
Carson	1	1	48	100.0	1	0	48	158.3
Brown	1	1	11	100.0	0	Ō	11	112.5
Marshall	0	0	0	0.0	0	0	0	0.0
CHIEFS TOTAL	641	369	4684	57.6	29	19	53	83.2
Opp. Total	500	261	3361	52.2	21	30	58	62.6
Орр. Юш		SS REC		JZ.Z	21	50	50	02.0
	No.		Yds.	Avo			LG	TD
Carson	80		351	16			50t	7
Marshall	50	,	788	15			52	6
	47		418	8	-		53	2
Brown	37		584	o 15			50 50	1
Hancock			243					
B. Jackson	32				.6		29	0
Paige	30		528	17	-		43	6
K. Thomas	30		254	-	.5		25	1
Scott	29		247	8.5			22	6
Beckman	13 130		10.0 4.1		20		0	
J. Thomas	8		33				7	0
J.T. Smith	7		85	12			18	0
Ricks	3		5		.7		7	0
Hadnot	2		18	9			16	0
Kenney	1		0	0	.0		0	0
CHIEFS TOTAL	369		1684	12			53	29
Opp. Total	261		3361	12	.9		58	21
		RUSHI	NG					
	No.		Yds.	Avg].		LG	TD
B. Jackson	152		499	3	.3		19	2
Brown	124		467	3	.8		49t	8
J. Thomas	44		115	2	.6		11	0
Kenney	23		59	2	.6		11	3
K. Thomas	15		55	3	.7		28	0
Ricks	21		28	1	.3		10	0
Carson	2		20	10	.0		18	0
Hadnot	4		10	2	.5		7	0
Scott	1		1	1	.0		1	0
Blackledge	1		0	0	.0		0	0
CHIEFS TOTAL	387	1	254		.2		49t	13
Opp. Total	554		275	4			60	19
-LL:							,,	.5

KANSAS CITY CHIEFS



3-6 • 11th AFC • Marv Levy

Preseason (2-1-1)										
8/13	W	26-20	CINCINNATI 39,815							
8/21	L	3-6	at New Orleans 46,585							
8/28	Τ	17-17 OT	MIAMI 42,290							
9/4	W	10-6	at St. Louis 39,926							
		Re	gular Season (3-6)							
9/12	L	9-14	at Buffalo 79,383							
9/19	W	19-12	SAN DIEGO 60,514							
9/23			ATLANTA Cancelled*							
10/3			at Seattle Cancelled*							
10/10			HOUSTON Cancelled*							
10/17			at San Diego Cancelled*							
10/24			N.Y. Jets Rescheduled (1/2)*							
10/31			SEATTLE Cancelled*							
11/7			at Oakland Cancelled*							
11/14			DENVER Cancelled*							
11/21	L	17-27	at New Orleans 39,341							
11/28	L	14-20	at L.A. Rams 45,793							
12/5	L	14-35	at Pittsburgh 52,090							
12/12	L	16-21	OAKLAND							
12/19	W	37-16	at Denver 74,192							
12/26	L	13-26	SAN FRANCISCO 24,319							
1/2	W	37-13	N.Y. JETS 11,902							
	*Se	ason shortene	d to nine games due to NFLPA strike.							

REGULAR STARTERS

	OFFENSE		DEFENSE
WR	Henry Marshall	LE	Art Still
LT	Matt Herkenhoff	NT	Ken Kremer
LG	Brad Budde	RE	Mike Bell
С	Jack Rudnay		Dave Lindstrom
_	,	LOLB	Thomas Howard
RG	Tom Condon	LILB	Jerry Blanton
RT	Charlie Getty		,
TE	Al Dixon	RILB	Gary Spani
		ROLB	Charles Jackson
WR	Carlos Carson	LCB	Gary Green
QB	Bill Kenney	RCB	Eric Harris
RB	Joe Delaney	SS	Lloyd Burruss
RB	Billy Jackson	FS	Gary Barbaro
K	Nick Lowery	Р	Jeff Gossett

* + *			CAN ENCE	NATIONAL CONFERENCE				
L.A. Raiders Miami Cincinnati Pittsburgh San Diego N.Y. Jets New England Cleveland Buffalo	W 8 7 7 6 6 6 5 4	L 1 2 2 3 3 3 4 5 5	T Pct. 0 .889 0 .778 0 .778 0 .667 0 .667 0 .667 0 .556 0 .444 0 .444	Washington Dallas Green Bay Minnesota Atlanta St. Louis Tampa Bay Detroit New Orleans	W 8 6 5 5 5 5 4 4 4	L 1 3 3 4 4 4 5 5 5	T Pct. 0 .889 0 .667 1 .611 0 .556 0 .556 0 .556 0 .444 0 .444	
Seattle Kansas City	4	5 6	0 .444 0 .333	N.Y. Giants San Francisco	4	5 6	0 .444 0 .333	
Denver Houston Baltimore	2 1 0	7 8 8	0 .222 0 .111 1 .056	Chicago Philadelphia L.A. Rams	3 3 2	6 6 7	0 .333 0 .333 0 .222	

PRO BOWLERS IN BOLD

As the result of a 57-day players' strike, the 1982 NFL regular season schedule was reduced from 16 to nine games. At the conclusion of the regular season, the NFL conducted a 16-team postseason Super Bowl Tournament. Eight teams from each conference were seeded 1-8 based on their records during the season.

AFC Championship: Miami 14, N.Y. Jets 0 NFC Championship: Washington 31, Dallas 17 Super Bowl XVII: Washington 27, Miami 17

TEAM STATISTICS

				CHIEFS		OPP.
TOTAL FIRST DOWNS				163		170
Rushing/Passing/Penalty						69/92/9
3rd Down: Made/Att						65/123
3rd Down Pct						52.8
4th Down: Made/Att						2/4
						50.0
TOTAL NET YARDS						2733
Avg. Per Game						303.7
Total Plays						556
Avg. Per Play				44		4.9
NET YARDS RUSHING .				943		1066
Avg. Per Game						118.4
Total Rushes				269		279
Avg. Per Play						3.8
NET YARDS PASSING				1555		1667
Avg. Per Game						185.2
Sacked/Yards Lost						15/120
Gross Yards						1787
Attempts/Completions .						262/155
Pct. of Completions						59.2
						12
Had Intercepted PUNTS/AVERAGE						38/38.6
						32.1
Net Punting Avg PUNT RETURNS/YARDS				15/120		22/338
VICKOEL DETLIBRICATOR				24/722		42/794
KICKOFF RETURNS/YARI						
PENALTIES/YARDS						59/476
FUMBLES/LOST						23/10
						22
Rushing/Passing				3/10		7/19
Defensive/Kicking Game				3/1		1/2
TIME OF POSSESSION .				30:11		29:49
SCORE BY PERIODS	1	2	3	4	ОТ	Total
CHIEFS TOTAL	33	63	3 16	64	0	10tai
	4 0	55	31	58	0	184
Opp. Total	40	99	٥I	00	U	104

INDIVIDUAL STATISTICS

	PASSING								
	Att.	Cmp.	Yds.	Pct.	TD	Int	LG	Rating	
Kenney	169	95	1192	56.2	7	6	51	77.0	
Fuller	93	49	665	52.7	3	2	51	77.3	
Gagliano	1	1	7	100.0	0	0	7	95.8	
Marshall	1	0	0	0.0	0	0	0	39.6	
CHIEFS TOTAL	264	145	1864	54.9	10	8	51	77.4	
Opp. Total	262	155	1787	59.2	12	12	74t	76.0	
		SS REC							
	No.		Yds.	Αv			LG	TD	
Marshall	40		549	13			44t	3	
Carson	27		494	18	.3		51	2	
Dixon	18		251	13			37	2	
Hadnot	14		96	-	.9		28	0	
Delaney	11		53		.8		13	0	
Smith	10		168	16	-		51	0	
Scott	8		49	-	.1		13	1	
Hancock	7		116	16	-		41t	1	
B. Jackson	5		41	-	.2		13	0	
Rome	2		25	12			16	0	
Gaines	2		17		.5		7	0	
Bledsoe	1		5	5	.0		5	0	
CHIEFS TOTAL	145		864	12			51	10	
Opp. Total	155		787	11	.5		74t	12	
		RUSHI							
	No.		Yds.	Αv			LG	TD	
Delaney	95		380		.0		36	0	
B. Jackson	86		243	_	.8		18	3	
Hadnot	46		172		.7		25	0	
Fuller	10		56	-	.6		12	0	
Kenney	13		40	-	.1		12	0	
Marshall	3		25		.3		16	0	
Bledsoe	10		20	_	.0		5	0	
Thompson	4		7		.8		4	0	
Gaines	1		0		.0		0	0	
Studdard	1		0	0	.0		0	0	
CHIEFS TOTAL	269		943		.5		36	3	
Opp. Total	279	1	066	3	.8		24	7	

Scoring: Nick Lowery	
INTs: Eric Harris	3-66 yds., 1 TD
Gary Barbaro	3-48 yds., 1 TD
Tackles: Art Still	68 (44 solo)
Sacks: Art Still	4.0 (-34.0 yds.)
Punting: Jeff Gossett	33-1366 yds., 41.1 avg., 6 In 20, 56 LG
Punt Returns: Anthony Hancock	12-103 yds., 8.6 avg., 0 TDs
Kickoff Returns: Anthony Hancock	27-609 yds., 22.6 avg., 0 TDs





9-7 • 3rd AFC West • Marv Levy

		1	Preseason (1-3)	
8/7	L	10-16	at Washington	32,488
8/15	W	13-0	CHICAGO	
8/22	L	3-16	ST. LOUIS	42,550
8/28	L	7-31	at Miami	36,896
		Re	gular Season (9-7)	
9/6	W	37-33	at Pittsburgh	53,305
9/13	W	19-10	TAMPA BAY	
9/20	L	31-42	SAN DIEGO	63,866
9/27	W	20-14	at Seattle	
10/4	L	17-33	at New England	55,931
10/11	W	27-0	OAKLAND	
10/18	W	28-14	DENVER	
10/25	W	28-17	at Oakland	
11/1	L	20-22	at San Diego	
11/8	L	13-16 OT	CHICAGO	
11/15	W	23-10	HOUSTON	73,984
11/22	W	40-13	SEATTLE	49,002
11/26	L	10-27	at Detroit (Thur) (Thnks)	
12/6	L	13-16	at Denver	,
12/13	L	7-17	MIAMI	
12/20	W	10-6	at Minnesota	41,110
I				

REGULAR STARTERS

	OFFENSE		DEFENSE
WR	Henry Marshall	LE	Art Still
LT	Matt Herkenhoff	NT	Don Parrish
LG	Brad Budde		Ken Kremer
С	Jack Rudnay	RE	Mike Bell
RG	Tom Condon	LOLB	Thomas Howard
RT	Charlie Getty	LILB	Jerry Blanton
	•	RILB	Gary Spani
TE	Al Dixon	ROLB	Charles Jackson
WR	J.T. Smith	LCB	Gary Green
QB	Bill Kenney	RCB	Eric Harris
RB	Joe Delaney	SS	Lloyd Burruss
RB	James Hadnot	FS	Gary Barbaro
K	Nick Lowerv	Р	Bob Grupp

PRO BOWLERS IN BOLD

* + *	AM CON	ERIO FER				NATI ONFE			E
Western	n Divi	sior	1		Western	n Divi	sior	1	
	W	L	Т	Pct.		W	L	Т	Pct.
San Diego	10	6	0	.625	San Francisco	13	3	0	.813
Denver	10	6	0	.625	Atlanta	7	9	0	.438
Kansas City	9	7		.563	Los Angeles	6	10		.375
Oakland	7	9	0	.438	New Orleans	4	12		.250
Seattle	6	10	0	.375	Centra				_
Central						W	L	Т	Pct.
	W	Ļ	Ţ	Pct.	Tampa Bay	9	7	0	.563
Cincinnati	12	4	0	.750	Detroit	8	8	0	.500
Pittsburgh	8	8	0	.500	Green Bay	8	8	0	.500
Houston	7	9		.438	Minnesota	7	9	0	.438
Cleveland	5	11	0	.313	Chicago_	6	10		.375
Eastern	יועוט ו W	sion		Pct.	Eastern Division W L T Pct.				
Miami	11	4	T 1	.719	Dallas	W 12	L 4	0	Pct. .750
N.Y. Jets †	10	5	1	.656	Philadelphia †	10		0	.625
Buffalo †	10		0		N.Y. Giants †	9	7		.563
Baltimore	2	14	0	.125	Washington	8	8		.500
New England	2	14	0	.125	St. Louis	7	9	0	.438
140W Lingianu	_	17	U	. 120	I Ot. Louis	,	J	U	. 400
NFC	Chai	mpio	ons	hip: Sa	Cincinnati 27, San an Francisco 28, C rancisco 26, Cinci)allas	27		

TEAM STATISTICS

				CHIEFS		OPP.
TOTAL FIRST DOWNS .				315		316
Rushing/Passing/Pena					11	12/177/27
3rd Down: Made/Att				91/217		93/238
3rd Down Pct				41.9		39.1
TOTAL NET YARDS				5273		5373
Avg. Per Game				329.6		335.8
Total Plays				1057		1102
Avg. Per Play				5.0		4.9
NET YARDS RÚSHING				2633		1747
Avg. Per Game				164.6		109.2
Total Rushes				610		507
Avg. Per Play				4.3		3.4
NET YARDS PÁSSING .				2640		3626
Avg. Per Game				165.0		226.6
Sacked/Yards Lost				37/277		27/195
Gross Yards				2917		3821
Attempts/Completions				. 410/224		567/291
Pct. of Completions				54.6		51.3
Had Intercepted				22		26
PUNTS/AVERAGE				70/38.5		80/38.9
Net Punting Avg				33.2		30.8
PUNT RETURNS/YARDS				50/528		46/293
KICKOFF RETURNS/YAF	RDS			52/1043		68/1296
PENALTIES/YARDS				96/920		88/723
FUMBLES/LOST				36/24		42/21
TOUCHDOWNS				38		34
Rushing/Passing				22/12		17/16
Defensive/Kicking Gam						1/0
TIME OF POSSESSION				31:01		28:59
SCORE BY PERIODS	1	2	3	4	ОТ	Total
CHIEFS TOTAL	85	69	85	104	0	343
Opp. Total	82	97	51	57	3	290

INDIVIDUAL STATISTICS PASSING

		FAGGII						
	Att.	Cmp.	Yds.	Pct.	TD	Int	LG	Rating
Kenney	274	147	1983	53.6	9	16	64t	63.8
Fuller	134	77	934	57.5	3	4	53	73.9
Marshall	1	0	0	0.0	0	1	0	0.0
Hadnot	1	0	0	0.0	0	1	0	0.0
CHIEFS TOTAL	410	224	2917	54.6	12	22	64t	64.4
Opp. Total	567	291	3821	51.3	16	26	86t	63.1
	PA:	SS REC	EIVING					
	No.	,	Yds.	Αv] .		LG	TD
J.T. Smith	63		852	13	.5		42	2
Marshall	38 620			16	.3		64t	4
Dixon	29		356	12			48	2
Hadnot	23		215		.3		20	0
Delaney	22		246	11			61	0
Rome	17		203	11			23	1
McKnight	8		77		.6		23	0
Carson	7		179	25			53	1
B. Jackson	6		31		.2		10	1
Scott	5		72	14			26	1
Bledsoe	3		27		.0		17	0
Murphy	2		36	18			22	0
Williams	1 3				.0		3	0
CHIEFS TOTAL	224		917	13			64t	12
Opp. Total	291		821	13	.1		86	16
		RUSHII						
	No.		Yds.	Αv			LG	TD
B 1	004							
Delaney	234	1	121	4			82t	3
Hadnot	140	1	603	4	.3		30	3
Hadnot	140 111	1	603 398	4	.3 .6		30 31	3 10
HadnotB. Jackson	140 111 54	1	603 398 195	4 3 3	.3 .6 .6		30 31 26	3 10 5
Hadnot	140 111 54 19	1	603 398 195 118	4 3 3 6	.3 .6 .6		30 31 26 27	3 10 5 0
Hadnot	140 111 54 19 24	1	603 398 195 118 89	4 3 3 6 3	.3 .6 .6 .2		30 31 26 27 21	3 10 5 0 1
Hadnot B. Jackson McKnight. Fuller. Kenney Marshall	140 111 54 19 24 3	1	603 398 195 118 89 69	4 3 3 6 3 23	.3 .6 .6 .2 .7		30 31 26 27 21 34	3 10 5 0 1
Hadnot B. Jackson McKnight. Fuller. Kenney Marshall Bledsoe.	140 111 54 19 24 3 20	1	603 398 195 118 89 69	4 3 6 3 23 3	.3 .6 .6 .2 .7 .0		30 31 26 27 21 34 13	3 10 5 0 1 0
Hadnot B. Jackson McKnight Fuller Kenney Marshall Bledsoe Williams	140 111 54 19 24 3 20 2	1	603 398 195 118 89 69 65 0	4 3 3 6 3 23 3 0	.3 .6 .6 .2 .7 .0 .3		30 31 26 27 21 34 13 3	3 10 5 0 1 0 0
Hadnot B. Jackson McKnight. Fuller. Kenney Marshall Bledsoe Williams Carson	140 111 54 19 24 3 20 2	1	603 398 195 118 89 69 65 0	4 3 3 6 3 23 3 0 - 1	.3 .6 .6 .2 .7 .0 .3 .0		30 31 26 27 21 34 13 3	3 10 5 0 1 0 0 0
Hadnot B. Jackson McKnight. Fuller. Kenney Marshall Bledsoe Williams Carson Dixon	140 111 54 19 24 3 20 2	1	603 398 195 118 89 69 65 0 -1 -5	4 3 6 3 23 3 0 -1	.3 .6 .6 .2 .7 .0 .3 .0		30 31 26 27 21 34 13 3 -1 -5	3 10 5 0 1 0 0 0
Hadnot B. Jackson McKnight. Fuller. Kenney Marshall Bledsoe Williams Carson Dixon Grupp	140 111 54 19 24 3 20 2 1 1		603 398 195 118 89 69 65 0 -1 -5 -19	4 3 3 6 3 23 3 0 - 1 -5	.3 .6 .6 .2 .7 .0 .3 .0 .0		30 31 26 27 21 34 13 3 -1 -5 -19	3 10 5 0 1 0 0 0 0
Hadnot B. Jackson McKnight. Fuller. Kenney Marshall Bledsoe. Williams Carson Dixon Grupp CHIEFS TOTAL	140 111 54 19 24 3 20 2 1 1 1	2	603 398 195 118 89 69 65 0 -1 -5 -19	4 3 3 6 3 23 3 0 - 1 -5 -19	.3 .6 .6 .2 .7 .0 .3 .0 .0		30 31 26 27 21 34 13 3 -1 -5 -19	3 10 5 0 1 0 0 0 0 0 0
Hadnot B. Jackson McKnight. Fuller. Kenney Marshall Bledsoe Williams Carson Dixon Grupp	140 111 54 19 24 3 20 2 1 1 1 610 507	22	603 398 195 118 89 69 65 0 -1 -5 -19	4 3 3 6 3 23 3 0 -1 -5 -19	.3 .6 .6 .2 .7 .0 .3 .0 .0		30 31 26 27 21 34 13 3 -1 -5 -19	3 10 5 0 1 0 0 0 0
Hadnot B. Jackson McKnight. Fuller. Kenney Marshall Bledsoe Williams Carson Dixon Grupp CHIEFS TOTAL Opp. Total	140 111 54 19 24 3 20 2 1 1 1 610 507	2 1 AM LEA	603 398 195 118 89 69 65 0 -1 -5 -19 6633 747	4 3 3 6 3 23 3 0 -1 -5 -19	3 3 6 6 6 6 2 2 7 7 0 0 3 3 0 0 0 0 0 0 0 0 0 0 0 0 0 0		30 31 26 27 21 34 13 3 -1 -5 -19 82t 30	3 10 5 0 1 0 0 0 0 0 0 0 2 22
Hadnot B. Jackson McKnight. Fuller. Kenney Marshall Bledsoe Williams Carson Dixon Grupp CHIEFS TOTAL Opp. Total Scoring: Nick Lowery	140 111 54 19 24 3 20 2 1 1 1 610 507	2 1 AM LEA	603 398 195 118 89 69 65 0 -1 -5 -19 6633 747	4 3 3 6 3 23 3 0 -1 -5 -19 4 3	3.6 6.6 6.2 7.7 0.0 3.0 0.0 0.0 0.0 0.0	s: 37	30 31 26 27 21 34 13 3 -1 -5 -19 82t 30	3 10 5 0 1 0 0 0 0 0 0 0 2 2 17
Hadnot B. Jackson McKnight. Fuller. Kenney Marshall Bledsoe. Williams Carson Dixon Grupp CHIEFS TOTAL Opp. Total Scoring: Nick Lowery INTs: Eric Harris.	140 1111 54 19 24 3 20 2 1 1 1 610 507	2 1 AM LEA	603 398 195 118 89 69 65 0 -1 -5 -19 6633 747 ADERS	4 3 3 6 3 23 3 0 -1 -5 -19 4 3	3 6 6 6 2 2 7 7 0 0 3 3 0 0 0 0 0 0 0 0 0 0 0 0 0 0	s: 37 . 7-	30 31 26 27 21 34 13 3 -1 -5 -19 82t 30	3 10 5 0 1 0 0 0 0 0 0 0 2 17 26 FGs s., 1 TD
Hadnot B. Jackson McKnight. Fuller. Kenney Marshall Bledsoe Williams Carson Dixon Grupp CHIEFS TOTAL Opp. Total Scoring: Nick Lowery INTs: Eric Harris. Tackles: Gary Spani	140 1111 54 19 24 3 20 2 1 1 1 610 507	2 1 AM LEA	603 398 195 118 89 69 65 0 -1 -5 -19 6633 747 ADERS	4 3 3 6 3 23 3 0 -1 -5 -19 4 3	3 6 6 6 6 2 7 7 0 0 3 3 0 0 0 0 0 0 0 0 5 5 5 5 5 5 5 5	s: 37 . 7-	30 31 26 27 21 34 13 3 -1 -5 -19 82t 30 PATs,	3 10 5 0 0 0 0 0 0 0 0 2 2 17 26 FGs Is., 1 TD 04 solo)
Hadnot B. Jackson McKnight. Fuller. Kenney. Marshall Bledsoe. Williams Carson Dixon Grupp. CHIEFS TOTAL Opp. Total Scoring: Nick Lowery INTs: Eric Harris. Tackles: Gary Spani Sacks: Ken Kremer	140 1111 54 19 24 3 20 2 1 1 1 610 507	2 1 AM LEA	603 398 195 118 89 69 65 0 -1 -5 -19 6633 747	4 3 3 3 6 6 3 3 3 0 0 - 115 519 4 3 3	3 6 6 6 6 2 7 7 0 0 3 3 0 0 0 0 0 0 5 5 5 5 5 5 5 5 5 5	s: 37 . 7-	30 31 26 27 21 34 13 3 -1 -5 -19 82t 30 PATs, 109 yo	3 10 5 0 1 0 0 0 0 0 0 0 0 2 17 26 FGs is., 1 TD 0,4 solo) 7.5 yds.)
Hadnot B. Jackson McKnight. Fuller. Kenney Marshall Bledsoe Williams Carson Dixon Grupp CHIEFS TOTAL Opp. Total Scoring: Nick Lowery INTs: Eric Harris. Tackles: Gary Spani Sacks: Ken Kremer Punting: Bob Grupp	140 111 54 19 24 3 20 2 1 1 1 610 507 TEA	2 1 AM LEA	603 398 195 118 89 65 0 -1 -5 -19 6633 747 ADERS	4 3 3 6 3 3 0 0 -11 -5 -19 4 3 3 1	3.3.6.6.6.6.2.2.7.7.0.0.3.3.0.0.0.0.0.0.0.0.0.0.0.0.0.0	s: 37 . 7-1	30 31 26 27 21 34 13 3 -1 -5 -19 82t 30 PATs, 109 yo 153 (1	3 10 5 0 1 0 0 0 0 0 0 0 0 0 2 17 26 FGs is., 1 TD 04 solo) 7.5 yds.) 0, 57 LG
Hadnot B. Jackson McKnight. Fuller Kenney Marshall Bledsoe Williams Carson Dixon Grupp CHIEFS TOTAL Opp. Total Scoring: Nick Lowery INTs: Eric Harris. Tackles: Gary Spani Sacks: Ken Kremer Punting: Bob Grupp Punt Returns: J.T. Smith	140 111 54 19 24 3 20 2 1 1 1 610 507 TEA	2 1 AM LEA	603 398 195 118 89 69 65 0 -1 -5 -19 6633 747 ADERS	4 3 3 6 3 3 0 0 - 11 -5 -19 4 3 3 1 1 yds., 50-52	3.66.66.22.77.00.3.3.00.00.00.00.00.33.55	s: 37 . 7-1 8 avg., 1	30 31 26 27 21 34 13 3 -1 -5 -19 82t 30 PATs, 109 yo 153 (1	3 10 5 0 1 0 0 0 0 0 0 0 0 0 2 17 26 FGs Is., 1 TD 04 solo) 7.5 yds.) 0, 57 LG
Hadnot B. Jackson McKnight. Fuller. Kenney Marshall Bledsoe Williams Carson Dixon Grupp CHIEFS TOTAL Opp. Total Scoring: Nick Lowery INTs: Eric Harris. Tackles: Gary Spani Sacks: Ken Kremer Punting: Bob Grupp	140 111 54 19 24 3 20 2 1 1 1 610 507 TEA	2 1 AM LEA	603 398 195 118 89 69 65 0 -1 -5 -19 6633 747 ADERS	4 3 3 6 3 3 0 0 - 11 -5 -19 4 3 3 1 1 yds., 50-52	3 .6 .6 .6 .2 .2 .7 .7 .0 .0 .3 .0 .0 .0 .0 .0 .0 .3 .5 .5	s: 37 . 7-1 8 avg., 1	30 31 26 27 21 34 13 3 -1 -5 -19 82t 30 PATs, 109 yo 153 (1	3 10 5 0 1 0 0 0 0 0 0 0 0 0 2 17 26 FGs Is., 1 TD 04 solo) 7.5 yds.) 0, 57 LG

KANSAS CITY CHIEFS



8-8 • 3rd AFC West • Marv Levy

			Preseason (3-1)
8/9	W	42-0	CLEVELAND 38,055
8/18	W	24-10	MINNESOTA 39,879
8/23	W	20-10	at St. Louis 41,687
8/30	L	21-31	San Francisco (Tucson, AZ) 27,000
			Regular Season (8-8)
9/7	L	14-27	OAKLAND 54,269
9/14	L	16-17	SEATTLE 42,403
9/21	L	13-20	at Cleveland 63,614
9/28	L	7-24	SAN DIEGO 45,161
10/5	W	31-17	at Oakland 40,153
10/12	W	21-20	HOUSTON
10/19	W	23-17	at Denver 74,459
10/26	W	20-17	DETROIT 59,391
11/2	L	24-31	BALTIMORE 52,383
11/9	W	31-30	at Seattle 58,976
11/16	L	7-20	at San Diego 50,248
11/23	W	21-13	at St. Louis 42,871
11/30	L	6-20	CINCINNATI 41,594
12/7	W	31-14	DENVER 40,237
12/14	L	16-21	at Pittsburgh 50,013
12/21	W	38-28	at Baltimore 19,641

REGULAR STARTERS

OFFENSE		DEFENSE
Henry Marshall	LE	Art Still
Matt Herkenhoff	NT	Don Parrish
200 0	RE	Dave Lindstrom
Tom Condon	LOLB	Thomas Howard
Charlie Getty	LILB	Frank Manumaleuga
Jim Rourke	RILB	Gary Spani
Mike Williams	ROLB	Whitney Paul
J.T. Smith	LCB	Gary Green
0.0.0.0	RCB	Eric Harris
,	SS	Herb Christopher
Ted McKnight	FS	Gary Barbaro
Nick Lowery	P	Bob Grupp
	Henry Marshall Matt Herkenhoff Bob Simmons Jack Rudnay Tom Condon Charlie Getty Jim Rourke Mike Williams J.T. Smith Steve Fuller Tony Reed James Hadnot Ted McKnight	Henry Marshall Matt Herkenhoff NT Bob Simmons Jack Rudnay Tom Condon Charlie Getty Jim Rourke Mike Williams J.T. Smith Steve Fuller Tony Reed James Hadnot Ted McKnight LE NT NT RE LOLB LILB LILB LILB LCB SROLB J.T. Smith LCB Steve Fuller Tony Reed James Hadnot Ted McKnight

PRO BOWLERS IN BOLD

* AMERICAN CONFERENCE					NATIONAL CONFERENCE					
Western	Divi	ision	ı		Western Division					
	W	L	Т	Pct.		W	L	Т	Pct.	
San Diego	11	5	0	.688	Atlanta	12	4		.750	
Oakland †	11	5	0	.688	Los Angeles †	11	5	0	.688	
Kansas City	8	8	0	.500	San Francisco	6	10		.375	
Denver	8	8		.500	New Orleans	_ 1	15		.063	
Seattle	_ 4	12	0	.250	Central					
Central			_			W	L	Ţ	Pct.	
	W	Ļ	Ţ		Minnesota	9	7	0	.563	
Cleveland	11	5		.688	Detroit	9	7		.563	
Houston †	11	5		.688	Chicago	7	9		.438	
Pittsburgh	9	7		.963	Tampa Bay	5	10		.344	
Cincinnati	_ 6	10	0	.375	Green Bay	_ 5		1	.344	
Eastern					Eastern					
D # 1	W	Ĺ	Ţ		5	W	Ļ	Ţ		
Buffalo	11	5	0	.688	Philadelphia	12	4	0	.750	
New England	10	6	0	.625	Dallas †	12			.750	
Miami	8	8		.500	Washington	6	10		.375	
Baltimore	7	9	0	.438	St. Louis	5	11		.313	
N.Y. Jets	4	12	0	.250	N.Y. Giants	4	12	0	.250	
AFC Championship: Oakland 34, San Diego 27 NFC Championship: Philadelphia 20, Dallas 7 Super Bowl XV: Oakland 27, Philadelphia 10										

TEAM STATISTICS

			CHIEFS		OPP.
			270		328
				1:	36/179/13
					109/231
					47.2
					5315
					332.2
					1096
					4.9
					2206
					137.9
					536
					4.1
					3109
					194.3
					37/284
					3394
					523/278
					53.2
					28
					67/41.6
			33./		31.4
					44/288
					61/1253
					82/617
					26/15
					42
					17/25
1е			5/2		0/0
			0		0
1	2	3	4	ОТ	Total
58	105	75	81	0	319
62	109	80	85	0	336
	RDS	RDS	RDS	1 270 1ty 130/122/18 93/230 40.4 4321 270.1 1009 4.2 1873 117.1 5552 3.4 2448 153.0 57/241 2869 40/1237 59.1 14 85/390 33.7 5 40/581 37 6 40/581 37 15/15 6 24/169 37 15/15 16 5/2 1 2 3 4 58 105 75 81	1ty

INDIVIDUAL STATISTICS

		PASSII	NG					
	Att.	Cmp.	Yds.	Pct.	TD	Int	LG	Rating
Fuller	320	193	2250	60.3	10	12	77	76.1
Kenney	69	37	542	53.6	5	2	75t	91.4
Clements	12	7	77	58.3	0	0	18	77.4
CHIEFS TOTAL	401	237	2869	59.1	15	14	77t	78.9
Opp. Total	523	278	3394	53.2	25	28	62	67.0
	PA	SS REC	EIVING					
	No.		Yds.	Αv			LG	TD
Marshall	47		799	17			75t	6
J.T. Smith	46		655	14	.2		77	2
Reed	44		422	9	.6		34	1
McKnight	38		320	-	.4		26	0
Hadnot	15		97	-	.5		18	0
Gant	9		68		.6		33	0
Samuels	8		110	13			34	2
Dixon	7		115	16			32	1
Belton	5		94	18			55	0
Morgado	5		27	5.4		10		1
Rome	3		58	19	19.3		33	0
Garcia	3		27	9.0		10		1
Williams	2		9	4.5		6		1
CHIEFS TOTAL	237	2	2869	12	.1		77	15
Opp. Total	278	3	394	12	.2		63	25
		RUSHI						
	No.		Yds.	Αv			LG	TD
McKnight	206		693		.4		25	3
Fuller	60		274		.5		38	4
Belton	68		273		.0		14	2
Hadnot	76		244		.2		11	2
Reed	68		180		.6		24	0
Morgado	47		120	_	.6		11	4
Carson	2		41	20	-		37	0
Gant	9		32	-	.6		11	0
Marshall	3		22		.3		9	0
Kenney	8		8		.0		4	0
Clements	2		0		.0		0	0
Grupp	3		-14	-4	.7		-4	0
CHIEFS TOTAL	552	1	873	3	.4		38	15
Opp. Total	536	2	2201	4	.1		57	17
	TE	MI =	NDEDO	•				

| TEAM LEADERS | Scoring: Nick Lowery | 97 pts: 37 PATs, 20 FGs INTs: Gary Barbaro | 10-163 yds., 0 TDs | Tackles: Gary Spani | 149 (96 solo) Sacks: Art Still | 14.5 (-115.0 yds.) Punting: Bob Grupp | 84-3317 yds., 39.5 avg., 23 In 20, 57 LG | Punt Returns: J.T. Smith | 40-581 yds., 14.5 avg., 2 TDs | Kickoff Returns: Carlos Carson | 40-917 yds., 22.9 avg., 0 TDs | 40-917 yds., 2





7-9 • 5th AFC West • Marv Levy

п				
				Preseason (3-1)
	8/4	L	10-14	at Green Bay 53,994
	8/9	W	24-21	PHILADELPHIA 33,578
	8/18	W	20-3	ST. LOUIS 43,214
	8/23	W	25-0	at Minnesota 39,578
				Regular Season (7-9)
	9/2	W	14-0	BALTIMORE 50,442
	9/9	L	24-27	CLEVELAND 42,181
	9/16	L	6-20	at Houston 45,684
	9/23	W	35-7	OAKLAND 67,281
	9/30	W	24-6	at Seattle 61,169
	10/7	W	10-7	at Cincinnati
	10/14	L	10-24	DENVER 74,292
	10/21	L	17-21	N.Y. GIANTS 45,742
	10/28	L	3-20	at Denver 74,908
	11/4	L	14-20	SAN DIEGO 59,353
	11/11	L	3-30	PITTSBURGH 70,132
	11/18	W	24-21	at Oakland53,596
	11/25	L	7-28	at San Diego 50,078
	12/2	W	37-21	SEATTLE 42,160
	12/9	W	10-7	at Baltimore 25,684
	12/16	L	0-3	at Tampa Bay 63,624
1				

REGULAR STARTERS

	OFFENSE		DEFENSE
WR	Henry Marshall	LE	Art Still
LT	Charlie Getty	NT	Don Parrish
LG	Bob Simmons	RE	Sylvester Hicks
С	Jack Rudnay	LOLB	Whitney Paul
RG	Tom Condon	LILB	Frank Manumaleuga
RT	Jim Nicholson	RILB	Gary Spani
TE	Walter White	ROLB	Thomas Howard
		LCB	Gary Green
WR	J.T. Smith	RCB	Tim Collier
QB	Steve Fuller		M.L. Carter
TE	Tony Samuels	SS	Jerry Reese
RB	Tony Reed		Herb Christopher
RB	Ted McKnight	FS	Gary Barbaro
K	Jan Stenerud	Р	Bob Grupp

PRO BOWLERS IN BOLD

NATIONAL CONFERENCE **AMERICAN** CONFERENCE **Western Division** Western Division W L T Pct. 12 4 0 .750 10 6 0 .625 9 7 0 .563 9 7 0 .563 7 9 0 .438 W L T Pct. 9 7 0 .563 8 8 0 .500 6 10 0 .375 2 14 0 .125 San Diego Denver † Los Angeles New Orleans Seattle Atlanta San Francisco 2 14 Central Division Oakland Kansas City **Central Division** W 6 6 9 11 **T Pct.** 0 .750 0 .688 0 .563 10 6 0 .625 10 6 0 .625 7 9 0 .438 5 11 0 .313 2 14 0 .125 W L T Pct. 12 4 0 .750 11 5 0 .688 9 7 0 .563 4 12 0 .250 Tampa Bay Chicago † Minnesota Pittsburgh Houston † Cleveland Green Bay Cincinnati Detroit **Eastern Division Eastern Division** W L T Pct. 10 6 0 .625 9 7 0 .563 8 8 0 .500 7 9 0 .438 5 11 0 .313 W L 11 5 11 5 10 6 6 10 5 11 Pct. 0 .688 0 .688 0 .625 0 .375 0 .313 Miami Dallas New England N.Y. Jets Philadelphia † Washington N.Y. Giants St. Louis Buffalo Baltimore AFC Championship: Pittsburgh 27, Houston 13 NFC Championship: L. A. Rams 9, Tampa Bay 0 Super Bowl XIV: Pittsburgh 31, Los Angeles 19

TEAM STATISTICS

				CHIEFS		OPP.	
TOTAL FIRST DOWNS				241		297	
Rushing/Passing/Penalty				122/91/28	10	2/169/26	
						108/259	
3rd Down Pct				32.3		41.7	
TOTAL NET YARDS				3976		4971	
						310.7	
						1088	
						4.6	
						1847	
						115.4	
						522	
						3.5	
						3124	
						195.3	
Sacked/Yards Lost				42/293		38/280	
						3404	
						528/296	
						56.1	
						23	
PUNTS/AVERAGE				90/43.1		88/38.8	
						30.5	
PUNT RETURNS/YARDS				58/612		49/315	
						51/1017	
						127/1012	
						34/14	
						0,2,0	
						•	
SCORE BY PERIODS	1	2	3	4	OT	Total	
CHIEFS TOTAL	52	53	40	93	0	238	
Opp. Total	64	55	64	79	0	262	
	Rushing/Passing/Penalty 3rd Down: Made/Att. 3rd Down: Made/Att. 3rd Down Pct. TOTAL NET YARDS Avg. Per Game Total Plays Avg. Per Play NET YARDS RUSHING Avg. Per Game Total Rushes Avg. Per Play NET YARDS PASSING Avg. Per Game Sacked/Yards Lost Gross Yards Attempts/Completions Pct. of Completions Had Intercepted PUNTS/AVERAGE Net Punting Avg. PUNT RETURNS/YARD KICKOFF RETURNS/YARD FUNDS/AVERAGE Net Punting Avg. PUNT RETURNS/YARD FUNDS/AVERAGE Net Punting Avg. PUNT RETURNS/YARD FUNDS/AVERAGE Net Punting Avg. PUNT RETURNS/YARD FUNDS/AVERAGE RETURNS/YARD FUNDS/AVERAGE RUSHAMS FUNDS/AVERAGE RUSHAMS/AVERAGE RUSHAMS/AVERAGE RUSHAMS/AVERAGE SCOFT STOTAL SCORE BY PERIODS CHIEFS TOTAL	Rushing/Passing/Penalty 3rd Down: Made/Att. 3rd Down Made/Att. 3rd Down Pct. TOTAL NET YARDS Avg. Per Game Total Plays Avg. Per Play NET YARDS RUSHING Avg. Per Game Total Rushes Avg. Per Play NET YARDS PASSING Avg. Per Game Sacked/Yards Lost Gross Yards Attempts/Completions Pct. of Completions Had Intercepted PUNTS/AVERAGE Net Punting Avg. PUNT RETURNS/YARDS FUNDALES/JARDS FUNDALES/JARDS FUNDALES/JARDS FUNDALES/JARDS FUNDALES/JARDS FUNDALES/JARDS FUNDALES/JARDS Rushing/Passing Returns: Off./Def./Kicking Game* SAFETIES SCORE BY PERIODS 1 CHIEFS TOTAL 52	Rushing/Passing/Penalty 3rd Down: Made/Att. 3rd Down Pct. TOTAL NET YARDS Avg. Per Game Total Plays Avg. Per Game Total Plays Avg. Per Game Total Rushes Avg. Per Game Total Rushes Avg. Per Game Sacked/Yards Lost Gross Yards Attempts/Completions Pct. of Completions Had Intercepted PUNTS/AVERAGE Net Punting Avg. PUNT RETURNS/YARDS KICKOFF RETURNS/YARDS FUMBLES/LOST TOUCHDOWNS Rushing/Passing Returns: Off./Def./Kicking Game* SAFETIES SCORE BY PERIODS 1 2 CHIEFS TOTAL 52 53	Rushing/Passing/Penalty 3rd Down: Made/Att. 3rd Down Made/Att. 3rd Down Pct. TOTAL NET YARDS Avg. Per Game Total Plays Avg. Per Play NET YARDS RUSHING Avg. Per Game Total Rushes Avg. Per Play NET YARDS PASSING Avg. Per Play NET YARDS PASSING Avg. Per Game Sacked/Yards Lost Gross Yards Attempts/Completions Pct. of Completions Had Intercepted PUNTS/AVERAGE Net Punting Avg. PUNT RETURNS/YARDS FUNBLES/LOST TOUCHDOWNS Rushing/Passing Returns: Off/Def./Kicking Game* SAFETIES SCORE BY PERIODS 1 2 3 CHIEFS TOTAL 52 53 40	TOTAL FIRST DOWNS 241 Rushing/Passing/Penalty 122/91/28 3rd Down: Made/Att. 76/235 3rd Down Pct 32.3 TOTAL NET YARDS 3976 Avg. Per Game 248.5 Total Plays 972 Avg. Per Play 4.1 NET YARDS RUSHING 2316 Avg. Per Game 144.8 Total Rushes 569 Avg. Per Game 144.8 Nug. Per Play 4.1 NET YARDS PÁSSING 1660 Avg. Per Game 103.8 Sackedl/Yards Lost 42/293 Gross Yards 1953 Attempts/Completions 361/190 Pct. of Completions 52.6 Had Intercepted 18 PUNTS/AVERAGE 90/43.1 Net Punting Avg. 37.2 PUNT RETURNS/YARDS 58/612 KICKOFF RETURNS/YARDS 51/1006 PENALTIES/YARDS 108/971 FUMBLES/LOST 31/18 TOLCHDOWNS 29 Ru	TOTAL FIRST DOWNS 241 Rushing/Passing/Penalty 1229/1/28 3rd Down: Made/Att. 76/235 3rd Down Pct. 32.3 TOTAL NET YARDS 3976 Avg. Per Game 248.5 Total Plays 972 Avg. Per Play 4.1 NET YARDS RUSHING 2316 Avg. Per Game 144.8 Total Rushes 569 Avg. Per Play 4.1 NET YARDS PASSING 1660 Avg. Per Game 103.8 Sacked/Yards Lost 42/293 Gross Yards 1953 Attempts/Completions 52.6 Had Intercepted 18 PUNTS/AVERAGE 90/43.1 Net Punting Avg. 37.2 PUNT RETURNS/YARDS 58/612 KICKOFF RETURNS/YARDS 51/1006 EVALTIES/YARDS 108/971 FUMBLES/LOST 31/18 TOUCHDOWNS 29 Rushing/Passing 18/7 Returns: Off //Def //Kicking Game* 1/1/2	TOTAL FIRST DOWNS 241 297 Rushing/Passing/Penalty 122/91/28 102/169/26 3rd Down: Made/Att. 76/235 108/259 3rd Down Pot. 32.3 41.7 TOTAL NET YARDS 3976 4971 Avg. Per Game 248.5 310.7 Total Plays 972 1088 Avg. Per Play 4.1 4.6 NET YARDS RUSHING 2316 1847 Avg. Per Game 144.8 115.4 Total Rushes 569 522 Avg. Per Game 144.8 115.4 NET YARDS PASSING 1660 3124 Avg. Per Game 103.8 195.3 Sacked/Yards Lost 42/293 38/280 Gross Yards 1953 3404 Attempts/Completions 52.6 56.1 Had Intercepted 18 23 PUNTS/AVERAGE 90/43.1 88/38. Net Punting Avg. 37.2 30.5 PUNT RETURNS/YARDS 58/612 49/315

INDIVIDUAL STATISTICS

		PASSII	VG					
	Att.	Cmp.	Yds.	Pct.	TD	Int	LG	Rating
Fuller	270	146	1484	54.1	6	14	40	55.8
Livingston	90	44	469	48.9	1	4	38	49.9
Grupp	1	0	0	0.0	0	0	0	39.6
CHIEFS TOTAL	361	190	1953	52.6	7	18	40	54.0
Opp. Total	528	296	3404	56.1	22	23	56	71.4
		SS REC						
	No.		Yds.	Av	_		LG	TD
McKnight	38		226		.0		24	0
Reed	34		352	10			40	0
J.T. Smith	33		444	13			34	3
Marshall	21		332	15			38t	1
Williams	16		129	-	.1		25	2
Gant	15		101		.7		26	0
Samuels	14 5		147 55	10 11			30 22	0
Morgado	5 5		55 87	17			23	1
Gaunty	4		44	11			23	0
White	3		15		.0		12	0
Beckman	2		21	10			12	0
CHIEFS TOTAL	190		953	10	-		40	7
Opp. Total	296		1 955 3404	11			5 6	22
Орр. покаг	230	RUSHI		- 11	.0		50	22
	No.		Yds.	Av	n		LG	TD
McKnight	153		755		.9		84t	8
Reed	113		446		.0		23	1
Fuller	50		264		.3		49	1
Williams	69		261	3	.8		22	1
Morgado	75		231	3	.1		19	4
Gant	56		196	3	.5		16	1
Belton	44		134	3	.0		19	1
Marshall	2		34	17	.0		23	1
Livingston	3		2	0	.7		5	0
Haslip	2		1		.5		1	0
Manumaleuga	1		-3	-3			-3	0
Rome	1		-5	-5	.0		5	0
CHIEFS TOTAL	569		2316		.1		84t	18
Opp. Total	522	1	847	3	.5		41	8
	TE	MIF	NERS	:				

Scoring: Jan Stenerud	64 pts: 23 PATs, 12 FGs
INTs: Gary Barbaro	7-142 yds., 1 TD
Tackles: Gary Spani	
Sacks: Art Still	8.5 (-63.5 yds.)
Punting: Bob Grupp	. 89-3883 yds., 43.6 avg., 23 ln 20, 74 LG
Punt Returns: J.T. Smith	58-612 yds., 10.6 avg., 2 TDs
Kickoff Returns: Horace Belton	22-463 vds., 21.0 avg., 0 TDs



4-12 • 5th AFC West • Marv Levy

			Preseason (2-2)
8/5	W	17-14	at Green Bay 54,453
8/12	W	17-13	MINNESOTA 41,092
8/20	L	7-24	at New England 39,043
8/26	L	7-12	ST. LOUIS 40,884
		Re	gular Season (4-12)
9/3	W	24-23	at Cincinnati
9/10	L	17-20	HOUSTON40,213
9/17	L	10-26	at N.Y. Giants 70,546
9/24	L	17-23 OT	DENVER 60,593
10/1	L	13-28	at Buffalo 47,310
10/8	L	13-30	TAMPA BAY 38,201
10/15	L	6-28	at Oakland 50,759
10/22	W	17-3	CLEVELAND 41,157
10/29	L	24-27	at Pittsburgh 48,185
11/5	L	10-20	OAKLAND 75,418
11/12	L	23-29 OT	
11/19	L	10-13	SEATTLE
11/26	W	23-0	SAN DIEGO 26,248
12/3	W	14-10	BUFFALO
12/10	L	3-24	at Denver
12/17	L	19-23	at Seattle 58,490
l			

REGULAR STARTERS

	OFFENSE		DEFENSE
WR	Henry Marshall	LE	Art Still
LT	Matt Herkenhoff	NT	Don Parrish
LG	Bob Simmons	RE	Sylvester Hicks
С	Jack Rudnay	LOLB	Whitney Paul
RG	Tom Condon	LILB	Dave Rozumek
RT	Charlie Getty	RILB	Gary Spani
TE	Walter White	ROLB	Thomas Howard
QB	Mike Livingston	LCB	Gary Green
LHB	Tony Reed	RCB	Emmitt Thomas
FB	Mark Bailey		Tim Collier
	Arnold Morgado	SS	Tim Gray
RHB	Ted McKnight	FS	Gary Barbaro
K	Jan Stenerud	Р	Zenon Andrusyshyn

PRO BOWLERS IN BOLD

* + *	N CE	NATIONAL CONFERENCE								
Wester	n Divi	sior	1		Western	Divi	isior	1		
	W	L	Т	Pct.		W	L	Т	Pct.	
Denver	10	6	0	.625	Los Angeles	12	4		.750	
Oakland	9	7	0	.563	Atlanta †	9	7	0	.563	
Seattle	9		0	.563	New Orleans	7	9	0	.563	
San Diego		7	0	.563	San Francisco	2		•	.125	
Kansas City	4	12	0	.250	Central					
Centra						W	L	Τ	. •••	
	W	L	Т	Pct.	Minnesota	8	7		.531	
Pittsburgh	14	2	0	.875	Green Bay	8	7		.531	
Houston †	10		0	.625	Detroit	7	9		.438	
Cleveland	8	8	0	.500	Chicago	7	9	-	.438	
Cincinnati	4	12	0	.250	Tampa Bay	_ 5	11		.313	
Easter					Eastern Division					
Nam Faalaad	W	Ļ	Ţ		Dallas	W	Ļ	Ţ	. •••	
New England	11	5	0	.688	Dallas	12			.750	
Miami † N.Y. Jets	11	5 8	0	.688	Philadelphia †	9			.563	
Buffalo	8 5	11	0	.500 .313	Washington St. Louis	6	10		.500 .375	
Baltimore	5	11	0	.313	N.Y. Giants	6	10		.375	
Daillinole	5	11	U	.515	I IV. I. GIAIIIS	0	10	U	.515	
A	C Ch	amp	ior	ship:	Pittsburgh 34, Hou	ston	5			
	NFC Championship: Dallas 28, L.A. Rams 0									
					ttsburgh 35, Dallas					
1	Capar Zamar Mobalgir 60, Ballac 61									

TEAM STATISTICS

I LAW CIATION						
				CHIEFS		OPP.
TOTAL FIRST DOWNS .				287		284
Rushing/Passing/Pena	lty			160/98/29	13	38/122/24
3rd Down: Made/Att				. 102/247		98/225
3rd Down Pct						43.6
TOTAL NET YARDS				4820		4971
Avg. Per Game				301.3		310.7
Total Plays				1054		995
Avg. Per Play				4.6		5.0
NET YARDS RÚSHING				2986		2389
Avg. Per Game				213.3		149.3
Total Rushes				663		601
Avg. Per Play				4.5		4.0
NET YARDS PÄSSING .				1834		2582
Avg. Per Game				114.6		161.4
Sacked/Yards Lost				21/198		29/238
Gross Yards						2820
Attempts/Completions						365/219
Pct. of Completions				55.1		60.0
Had Intercepted				16		21
PUNTS/AVERAGE						76/39.9
Net Punting Avg						30.9
PUNT RETURNS/YARDS						50/538
KICKOFF RETURNS/YAF						54/1087
PENALTIES/YARDS						100/938
FUMBLES/LOST						30/14
TOUCHDOWNS						42
Rushing/Passing						21/17
Defensive/Kicking Gam						2/2
SAFETIES				1		0
SCORE BY PERIODS	1	2	3	4	ОТ	Total
CHIEFS TOTAL	42	70	62	69	0	243
Opp. Total	64	113	47	91	12	327

INDIVIDUAL STATISTICS

PASSING

		FASSII	WG					
	Att.	Cmp.	Yds.	Pct.	TD	Int	LG	Rating
Livingston	290	159	1573	54.8	5	13	44	57.3
Adams	79	44	415	55.7	2	3	26	62.9
White	1	1	44	100.0	0	0	44	118.8
CHIEFS TOTAL	370	204	2032	55.1	7	16	44	59.3
Opp. Total	365	219	2820	60.0	17	21	57t	75.8
	PA	SS REC	EIVING					
	No.		Yds.	Αvg	j.		LG	TD
Reed	48		483	10	.1		44	1
White	42		340	8	.1		24	1
Lane	36		279	7.	.8		44	0
H. Marshall	26		433	16	.7		40	2
McKnight	14		83	-	.9		19	1
Belton	11		88	8	.0		22	0
Dorsey	9		169	18.8		33		2
Morgado	7		47	6.7		15		0
Samuels	6		97	16.2			38	0
Bailey	5		13	2	2.6		15	0
CHIEFS TOTAL	204	2	2032	9	.7		44	7
Opp. Total	219	2	2820	12	.9		57t	17
		RUSHI	NG					
	No.		Yds.	Αvg	J.		LG	TD
Reed	206	1	1053	5	.1		62t	6
McKnight	104		627	6	.0		41t	5
Morgado	160		593	3	.7		18	7
Bailey	83		298	3	.6		17	0
Lane	52		277	5	.3		30	0
Belton	24		79	3	.3		8	0
Livingston	23		49	2	.1		18	1
Adams	9		15	1.	.7		6	0
Andrusyshyn	1		0	0	.0		0	0
Marshall	1		-5	-5	.0		-5	0
CHIEFS TOTAL	663	- 2	2986	4.	.5		62t	19
Opp. Total	601	2	2389	4	.0		55	21

Scoring: Jan Stenerud
INTs: Tim Gray 6-118 yds., 0 TDs
Tackles: Gary Spani
Sacks: Art Still
Punting: Zenon Andrusyshyn 79-3247 yds., 41.1 avg., 18 ln 20, 61 LG
Punt Returns: Eddie Payton
Kickoff Returns: Eddie Payton





2-12 • 5th AFC West • Paul Wiggin (1-6), Tom Bettis (1-6)*

	Preseason (3-3)							
8/6	L	0-17	at Detroit 52,309					
8/13	W	23-21	PITTSBURGH 28,584					
8/18	L	7-13	at Washington 33,263					
8/27	W	27-19	L.A. RAMŠ34,975					
9/5	L	16-24	ATLANTA 22,748					
9/10	W	37-20	ST. LOUIS 35,954					
	Regular Season (2-12)							
9/18	L	17-21	at New England 58,185					
9/25	L	7-23	SAN DIEGO 56,146					
10/3	L	28-37	OAKLAND (Mon) (N) 60,684					
10/9	L	7-23	at Denver 74,878					
10/16	L	6-17	BALTIMORE 63,076					
10/23	W	21-16	at San Diego 33,010					
10/30	L	7-44	at Cleveland 60,631					
11/6	W	20-10	GREEN BAY 62,687					
11/13	L	27-28	at Chicago 49,543					
11/20	L	7-14	DENVER 54,050					
11/27	L	20-34	at Houston 42,934					
12/4	L	7-27	CINCINNATI 38,488					
12/11	L	31-34	SEATTLE22,262					
12/18	L	20-21	at Oakland 50,304					
		*Bettis	replaced Wiggin after seven games					

REGULAR STARTERS

	OFFENSE		DEFENSE
WR	Henry Marshall	LE	Whitney Paul
LT	Matt Herkenhoff	LT	Willie Lee
LG	Bob Simmons	RT	Keith Simons
С	Jack Rudnay	RE	Wilbur Young
RG	Tom Condon		· ·
RT	Jim Nicholson	LLB	Billy Andrews
TE	Walter White	MLB	Willie Lanier
WR	Larry Williams	RLB	Jim Lynch
	Larry Brunson	LCB	Gary Green
QB	Mike Livingston	RCB	Emmitt Thomas
RB	Tony Reed		Tim Collier
	Ed Podolak	00	
RB	Mark Bailey	SS	Tim Gray
	John Brockington	FS	Gary Barbaro
K	Jan Stenerud	Р	Jerrel Wilson

PRO BOWLERS IN BOLD

AMERICAN CONFERENCE					NATIONAL CONFERENCE				
Wester	n Div	isior	1		Western	Western Division			
	W	L	Т	Pct.		W	L	T Pct.	
Denver	12	2	0	.857	Los Angeles	10		0 .714	
Oakland †	11		0	.786	Atlanta	7		0 .500	
San Diego	7	7			San Francisco		9		
Seattle	5	9	0		New Orleans	3		0 .314	
Kansas City		12	0	.143	Centra				
Centra				_		W	L	T Pct.	
	W	Ļ	Ţ		Minnesota	9	5	0 .643	
Pittsburgh	9	5	0	.643	Chicago †	9		0 .643	
Houston	8	6		.571	Detroit	6	8	0 .429	
Cincinnati	8	6		.571	Green Bay	4			
Cleveland	6	.8	0	.429	Tampa Bay	2		0 .143	
Easter				D-4	Eastern Division W L T Pct.				
Baltimore	W 10	L 4	T	Pct. .714	Dallas	12	2	0 .857	
Miami	10		0	.714		9			
New England	9	5		.643	Washington St. Louis	7	7		
N.Y. Jets	3	11	0		Philadelphia	5	9	0 .300	
Buffalo	3	11	0	214	N Y Giants	5	9	0 .357	
Dullaid	3	1.1	U	.214	I IV. I. GIAIIIS	5	9	0 .337	
AFC Championship: Denver 20, Oakland 17 NFC Championship: Dallas 23, Minnesota 6									
Super Bowl XII: Dallas 27, Denver 10									

TEAM STATISTICS

		II OIA	10110			
				CHIEFS		OPP.
TOTAL FIRST DOWNS				228		304
Rushing/Passing/Penal	ty			95/110/23	16	59/113/22
3rd Down: Made/Att						83/202
3rd Down Pct				32.7		41.1
TOTAL NET YARDS				3936		4993
Avg. Per Game				281.1		356.7
Total Plays						992
Avg. Per Play						5.0
NET YARDS RUSHING						2971
Avg. Per Game				131.6		211.8
Total Rushes				456		634
Avg. Per Play				4.0		4.7
NET YARDS PÁSSING				2093		2022
Avg. Per Game				149.5		144.4
Sacked/Yards Lost				48/421		25/222
Gross Yards				2514		2244
Attempts/Completions				. 374/190		333/175
Pct. of Completions				50.8		52.6
Had Intercepted				26		21
PUNTS/AVERAGE				89/39.4		63/41.0
Net Punting Avg				30.8		35.7
PUNT RETURNS/YARDS				36/236		50/702
KICKOFF RETURNS/YAF	RDS			63/1294		44/958
PENALTIES/YARDS				82/706		105/930
FUMBLES/LOST						39/23
TOUCHDOWNS				29		42
Rushing/Passing				13/11		23/15
Defensive/Kicking Gam						3/1
SAFETIES				0		0
SCORE BY PERIODS	1	2	3	4	ОТ	Total
CHIEFS TOTAL	73	50	23	79	0	225
Opp. Total	92	99	79	79	0	349

INDIVIDUAL STATISTICS

		PASSII	VG					
	Att.	Cmp.	Yds.	Pct.	TD	Int	LG	Rating
Livingston	282	143	1823	50.7	9	15	49	59.8
Adams	92	47	691	51.1	2	11	63	43.7
CHIEFS TOTAL	374	190	2514	50.8	11	26	63	52.9
Opp. Total	333	175	2244	52.6	15	21	48	62.8
-11	PAS	SS REC	EIVING					
	No.	,	Yds.	Avg	٦.		LG	TD
White	48		674	14	.0		48t	5
Podolak	32		313	9	.8		23	0
Marshall	20		445	19	.3		49	4
Brunson	20		295	14			63	0
Brockington	19		222	11			48	1
Bailey	17		206	12			47t	1
Reed	12		125	10			20	0
Williams	7		94	13			27	0
Samuels	5		65	13			32	0
Lane	3		40	13			21	0
Morgado	2		21	10.5		12		0
McKnight	1 11			11.0		11		0
Beckman	1 3				.0	3		0
CHIEFS TOTAL	190		2514	13	-	63		11
Opp. Total	175		2244	12	.8		48	15
		RUSHII						
	No.	,	Yds.	Αv			LG	TD
Podolak	133		550	4			41	5
Reed	126		505		.0		59	5
Bailey	66		266		.0		37t	2
Brockington	54		161	-	.0		12	2
Lane	25		79	-	.2		9	1
Livingston	19		78	4			13	1
McKnight	11		74		.7		19	1
Burks	1		51	51			51	0
Williams	2		30	15			17	0
Adams	5		21		.2		8	1
Morgado	3 7		12		.0		9 5	0
Marshall			11		.6 .0			0
Brunson	2		8 -3	-0			11 3	0
White							-	
CHIEFS TOTAL	456		843		.0		59	13
Opp. Total	634	. 2	2971	4	.1		78t	23

Scoring: Jan Stenerud	51 pts: 27 PATs, 8 FGs
INTs: Gary Barbaro	8-165 yds., 1 TD
Tackles: Willie Lanier	132 (88 solo)
Sacks: Wilbur Young	5.5 (-51.5 yds.)
Punting: Jerrel Wilson	88-3510 yds., 39.9 avg., 11 In 20, 59 LG
Punt Returns: Gary Green	14-115 yds., 8.2 avg., 0 TDs
Kickoff Returns: Ted McKnight	





5-9 • 4th AFC West • Paul Wiggin

			Preseason (2-4)
8/2	W	9-3 OT	HOUSTON
8/7	L	10-13	MINNESOTA 32,851
8/15	L	13-21	at San Francisco 36,101
8/21	W	23-20	WASHINGTON 30,014
8/28	L	21-23	DETROIT 27,410
9/3	L	14-31	at St. Louis 42,997
		Re	gular Season (5-9)
9/12	L	16-30	SAN DIEGO53,133
9/20	L	21-24	OAKLAND (Mon) (N) 60,884
9/26	L	17-27	NEW ORLEANS 53,918
10/3	L	17-50	at Buffalo 51,909
10/10	W	33-30	at Washington 53,060
10/17	W	20-17 OT	at Miami 43,325
10/24	L	26-35	DENVER 57,961
10/31	W	28-19	at Tampa Bay 41,779
11/7	L	0-45	PITTSBURGH 71,516
11/14	L	10-21	at Oakland 48,859
11/21	L	24-27	CINCINNATI 56,015
11/28	W	23-20	at San Diego 29,272
12/5	L	16-17	at Denver
12/12	W	39-14	CLEVELAND 34,340
ı			

REGULAR STARTERS

	OFFENSE		DEFENSE
WR	Henry Marshall	LE	Whitney Paul
LT	Matt Herkenhoff	LT	James Wolf
LG	Charlie Getty	RT	Keith Simons
С	Jack Rudnay	RE	Wilbur Young
RG	Tom Condon	LLB	Billy Andrews
RT	Jim Nicholson	MLB	Willie Lanier
TE	Billy Masters	RLB	Jim Lynch
WR	Larry Brunson	LCB	Kerry Reardon
QB	Mike Livingston	RCB	Emmitt Thomas
RB	Woody Green	LS	Tim Gray
	Ed Podolak	RS	Gary Barbaro
	Tommy Reamon	Р	Jerrel Wilson
RB	MacArthur Lane	•	333 1110011
K	Jan Stenerud		

PRO BOWLERS IN BOLD

* + *	AM CON	ERIO FER			NATIONAL CONFERENCE						
Western	Div	isior	1		Western	Western Division					
	W	L	Т	Pct.		W	L	Т	Pct.		
Oakland	13	1	0	.929	Los Angeles	10	3	1	.750		
Denver	9		0	.643	San Francisco	8	6	0	.571		
San Diego	6	8	0	.429	Atlanta	4	10		.286		
Kansas Čity	5	9	0	.357	New Orleans	4		0	.286		
Tampa Bay	0	14	0	.000	Seattle		12		.143		
Central		sion			Central		sion				
	W	L	Т			W	L	Т			
Pittsburgh	10		0	.714	Minnesota	11	2	1	.821		
Cincinnati	10		0		Chicago	7	7		.500		
Cleveland	9		0		Detroit	6	8		.429		
Houston_	5	.9	0	.357	Green Bay	5	.9	0	.357		
Eastern					Eastern Division						
D 10	W	Ľ	Ţ		D "	W	Ľ	Ţ	. •••		
Baltimore	11	3	0	.786	Dallas	11	3	0	.786		
New England †	11		0	.786	Washington †	10	4	0	.714		
Miami	6	8			St. Louis	10			.714		
N.Y. Jets	3	11	0		Philadelphia	4	10		.286		
Buffalo	2	12	0	.143	N.Y. Giants	3	11	0	.214		
ΔF	c ch	amn	ior	shin.	Oakland 24, Pittsb	urah	7				
					innesota 24, L.A. F						
					dand 32, Minnesot						
1				ou	02, 14111110001	~ ' '					

TEAM STATISTICS

				CHIEFS		OPP.
TOTAL FIRST DOWNS				275		309
Rushing/Passing/Penalt					16	31/133/15
3rd Down: Made/Att				79/210		78/184
3rd Down Pct						42.4
TOTAL NET YARDS						5359
Avg. Per Game						382.8
Total Plays						899
Avg. Per Play						6.0
NET YARDS RUSHING .						2861
Avg. Per Game						204.4
Total Rushes						555
Avg. Per Play						5.2
NET YARDS PASSING						2496
Avg. Per Game						178.3
Sacked/Yards Lost				42/374		22/188
Gross Yards						2684
Attempts/Completions .						375/215
Pct. of Completions						57.3
Had Intercepted						23
PUNTS/AVERAGE						63/39.7
Net Punting Avg						30.3
PUNT RETURNS/YARDS				34/429		39/375
KICKOFF RETURNS/YAR						55/1263
PENALTIES/YARDS						88/762
FUMBLES/LOST						35/20
TOUCHDOWNS						51
Rushing/Passing						24/25
Defensive/Kicking Gam						1/1
SAFETIES	•			1		0
O/ 11 L 11 LO						U
SCORE BY PERIODS	1	2	3	4	ОТ	Total
CHIEFS TOTAL	49	95	71	72	3	290
Opp. Total	95	71	83	127	Ō	376

INDIVIDUAL STATISTICS

	PASSING							
	Att.	Cmp.	Yds.	Pct.	TD	Int	LG	Rating
Livingston	338	189	2682	55.9	12	13	57	77.9
Adams	71	36	575	50.7	3	4	49	68.8
Nott	10	4	46	40.0	0	0	23	54.6
Lane	0	0	0	0.0	0	0	0	0.0
CHIEFS TOTAL	419	229	3303	54.6	15	17	57	75.4
Opp. Total	375	215	2684	57.3	25	23	_	76.6
-11	PA	SS REC	EIVING					
	No.		Yds.	Avg	j.		LG	TD
Lane	66		686	10	.4		44	1
White	47		808	17	.2		41	7
Brunson	33		656	19	.9		57	1
Marshall	28		443	15	.8		31t	2
Masters	18		269	14	.9		30	3
Podolak	13		156	12	.0		23	0
Reamon	10		136	13	.6		49t	1
Green	9		100	11.	.1		31	0
McNeil	2		33	16	.5		18	0
Harrison	1		12	12			12	0
Williams	1		9		.0		9	0
Getty	1		-5	-5	.0		0	0
CHIEFS TOTAL	229	3	303	14	.4		57	15
Opp. Total	215	2	2684	12	.5		57	25
		RUSHI						
	No.		Yds.	Αv	J.		LG	TD
Lane	162		542		.3		20	5
Podolak	88		371	-	.2		22t	5
Green	73		322	4			27	1
Reamon	103		314	3			14	4
Marshall	5		101	20			59t	1
Livingston	31		89	2			19	2
Adams	5		46	9	_		21	0
Harrison	16		41	_	.6		7	0
McNeil	8		26		.3		7	0
White	2		15	7.			8	0
Kinney	1		7		.0		7	0
Brunson	3		-1	-0	-		5	0
Stenerud	1		0	0	-		0	0
CHIEFS TOTAL	498		873	3			59t	18
Opp. Total	555	2	2861	5	.2		77t	24
	75							

TEAM LEADERS Scoring: Jan Stenerud 90 pts: 21 PATs, 27 FGs INTs: Kerry Reardon 5-26 yds., 0 TDs Sacks: Lawrence Estes 5.0 (-52.0 yds.) Punting: Jerrel Wilson 65-2729 yds., 42.0 avg., 14 ln 20, 62 LG Punt Returns: Larry Brunson 31-387 yds., 12.5 avg., 0 TDs Kickoff Returns: Lawrence Williams 25-688 yds., 27.6 avg., 0 TDs

KANSAS CITY CHIEFS



5-9 · 3rd AFC West · Paul Wiggin

				Preseason (3-3)
ı	8/9	L	3-10	ST. LOUIS 40,081
ı	8/18	W	26-20	DALLAS
ı	8/23	L	24-27	at Detroit 62,094
ı	8/30	L	6-14	L.A. RAMS
ı	9/6	W	13-3	GREEN BAY 35,543
ı	9/12	W	9-7	at Buffalo 48,691
ı			Re	gular Season (5-9)
ı	9/21	L	33-37	at Denver 51,858
ı	9/28	L	24-30	N.Y. JETS 74,169
ı	10/5	L	3-20	SAN FRANCISCO 58,386
ı	10/12	W	42-10	OAKLAND 60,425
ı	10/19	W	12-10	at San Diego 26,657
ı	10/26	W	26-13	DENVER 70,043
ı	11/2	L	13-17	HOUSTON
ı	11/10	W	34-31	at Dallas (Mon) (N) 63,539
ı	11/16	L	3-28	at Pittsburgh 48,803
ı	11/23	W	24-21 OT	DETROIT
ı	11/30	L	14-28	at Baltimore 42,122
ı	12/7	L	20-28	SAN DIEGO 46,888
١	12/14	L	14-20	at Cleveland44,368
١	12/21	L	20-28	at Oakland 48,604
1				

REGULAR STARTERS

	OFFENSE		DEFENSE
WR	Barry Pearson	LE	John Matuszak
LT	Charlie Getty	LT	Marvin Upshaw
LG	Rocky Rasley	RT	Buck Buchanan
С	Jack Rudnay	RE	Wilbur Young
RG	Tom Condon		Ü
RT	Jim Nicholson	LLB	Bill Peterson
TE	Billy Masters	MLB	Willie Lanier
WR	Larry Brunson	RLB	Jim Lynch
QB	Mike Livingston	LCB	Kerry Reardon
	Len Dawson	RCB	Emmitt Thomas
RB	Woody Green		
RB	MacArthur Lane	LS	Jim Kearney
	Jeff Kinney	RS	Mike Sensibaugh
K	Jan Stenerud	Р	Jerrel Wilson

PRO BOWLERS IN BOLD

** / + **	AM CON	ERIO FER			NATIONAL CONFERENCE					
Wester	n Divi	isior	1		Western Division					
	W	ı	Т	Pct.		W	ı	Т	Pct.	
Oakland	11	3	0	.786	Los Angeles	12	2	0	.857	
Denver	6	8	0	.429	San Francisco	5		0	.357	
Kansas City	5	9			Atlanta	4			.286	
San Diego	2	12	0	.143	New Orleans	2		0	.143	
Centra	_	. —	•	. 143	Central	_		•	. 143	
Centra				D-4	Central				D-4	
D 1	W	Ľ	Ţ			W	Ľ	Ţ		
Pittsburgh	12	2	0	.857	Minnesota	12	2	0	.857	
Cincinnati †	11		0	.786	Detroit	7	7	0	.500	
Houston	10	4	0	.714	Chicago	4	10	0	.286	
Cleveland	3	11	0	.214	Green Bay	4	10	0	.286	
Eastern	ı Divi	sion			Eastern Division					
	W	L	Т	Pct.		W	L	Т	Pct.	
Baltimore	10	4	0	.714	St. Louis	11	3	0	.78	
Miami	10	4	0	.714	Dallas †	10		0	.714	
Buffalo	8	6	Ō	.571	Washington	8	6	Õ	.571	
New England	3			.241	N.Y. Giants	5	9	Õ	.357	
N.Y. Jets	3	11	Õ	.214	Philadelphia	4	10	Õ	.286	
14.1.000	U		0	.217	i i illiadcipilla	7	10	0	.200	
AFC Championship: Pittsburgh16, Oakland 10 NFC Championship: Dallas 37, L.A. Rams 7 Super Bowl X: Pittsburgh 21, Dallas 17										

TEAM STATISTICS

				CHIEFS		OPP.
TOTAL FIRST DOWNS				261		289
Rushing/Passing/Penalt					14	49/121/19
3rd Down: Made/Att						83/190
3rd Down Pct				38.6		43.7
TOTAL NET YARDS				4207		5224
Avg. Per Game				300.5		373.1
Total Plays				933		915
Avg. Per Play						5.7
NET YARDS RUSHING .				1847		2712
Avg. Per Game				131.9		193.7
Total Rushes						562
Avg. Per Play				3.8		4.8
NET YARDS PÁSSING				2360		2512
Avg. Per Game				168.6		179.4
Sacked/Yards Lost						28/179
Gross Yards				2785		2520
Attempts/Completions .				. 395/217		325/186
Pct. of Completions				54.9		57.2
Had Intercepted				16		20
PUNTS/AVERAGE				72/39.3		61/40.6
PUNT RETURNS/YARDS				37/303		36/503
KICKOFF RETURNS/YAR	DS			61/1342		59/1334
PENALTIES/YARDS				82/668		98/929
FUMBLES/LOST				38/18		40/22
TOUCHDOWNS				31		44
Rushing/Passing				14/15		24/18
Returns: Off./Def./Kickir	ig Game*			1/1/0		1/1/0
SAFETIES						2
SCORE BY PERIODS	1	2	3	4	ОТ	Total
CHIEFS TOTAL	64	86	47	82	3	282
Opp. Total	48	93	98	102	0	341

INDIVIDUAL STATISTICS

		PASSII	VG					
	Att.	Cmp.	Yds.	Pct.	TD	Int	LG	Rating
Dawson	140	93	1095	66.4	5	4	51	89.9
Livingston	176	88	1245	50.0	8	6	69	74.1
Adams	77	36	445	46.8	2	4	32	52.2
White	1	0	0	0.0	0	0	0	39.6
Podolak	1	0	0	0.0	0	1	0	0.0
CHIEFS TOTAL	395	217	2785	54.9	15	16	69	72.8
Opp. Total	325	186	2520	57.2	18	20	90	74.6
	PAS	SS REC	EIVING					
	No.		Yds.	Av] .		LG	TD
Podolak	37		332	9	.0		21	2
Pearson	36		608	16	.9		45	3
Lane	25		202	8	.1		32	0
Masters	24		314	13	.1		32	3
White	23		559	24	.3		69t	3
Brunson	23		398	17	.3		36	2
Green	23		215	9	.3		28	1
Kinney	21		148	7	.0		15	0
Dressler	2		7	3	.5		4	1
Craig	1		10	10	.0		10	0
LaGrand	1		-1	-1	.0		0	0
Adams	1		-7	-7	.0		0	0
CHIEFS TOTAL	217	2	785	12	.8		69t	15
Opp. Total	186	2	520	13	.5		90t	18
		RUSHI	NG					
	No.		Yds.	Αv] .		LG	TD
Green	167		611	-	.7		42	5
Podolak	102		351		.4		25	3
Lane	79		311		.9		39	2
Kinney	85		304		.6		20	2
Brunson	2		89	44			65	0
Livingston	13		68		.2		28	1
Adams	8		42		.3		16	0
LaGrand	13		38	_	.9		11	1
Miller	7		20	_	.9		10	0
Dressler	3		16		.3		11	0
Dawson	5		7		.4		9	0
White	4		-10	-2	.5		0	0
CHIEFS TOTAL	488	1	847	3	.8		65	14
Opp. Total	562	2	712	4	.8		50	24

TEAM LEADERS Scoring: Jan Stenerud 96 pts: 30 PATs, 22 FGs INTs: Emmitt Thomas. 6-119 yds., 0 TDs Sacks: Wilbur Young 9.5 (-73.0 yds.) Punting: Jerrel Wilson 54-2233 yds., 41.4 avg., 64 LG Punt Returns: Charlie Thomas 12-112 yds., 9.3 avg., 0 TDs Kickoff Returns: Reggie Craig 10-247 yds., 24.7 avg., 0 TDs





5-9 • 3rd AFC West • Hank Stram

			Preseason (3-3)
8/5	W	20-12	DETROIT
8/12	L	21-35	BUFFALO
8/17	L	16-58	at L.A. Rams 48,828
8/24	W	26-7	SAN FRANCISCO46,548
8/31	L	16-25	at Dallas
9/6	W	21-16	ST. LOUIS 46,067
			Regular Season (5-9)
9/15	W	24-16	N.Y. JETS 77,294
9/22	L	7-27	at Oakland 52,471
9/29	W	17-7	at Houston 28,538
10/6	L	14-17	DENVER 67,298
10/13	L	24-34	PITTSBURGH 65,517
10/20	L	3-9	at Miami 67,779
10/27	W	24-14	at San Diego
11/3	L	27-33	N.Y. GIANTS 61,437
11/10	L	7-14	SAN DIEGO 48,551
11/18	W	42-34	at Denver (Mon) (N) 50,236
11/24	L	6-33	at Cincinnati
12/1	W	17-13	at St. Louis
12/8	Ļ	6-7	OAKLAND 60,577
12/14	L	15-35	MINNESOTA (Sat)35,480

REGULAR STARTERS

	OFFENSE		DEFENSE
WR	Elmo Wright	LE	Marvin Upshaw
LT	Charlie Getty	LT	Tom Keating
LG C	Ed Budde Jack Rudnay	RT	Buck Buchanan
RG	George Daney	RE	Wilbur Young
RT	Jim Nicholson	LLB	Bobby Bell
TE	Morris Stroud	MLB	Willie Lanier
WR	Otis Taylor	RLB	Jim Lynch
QB	Mike Livingston	LCB	Nate Allen
	Len Dawson	RCB	Emmitt Thomas
RB RB	Ed Podolak Woody Green	LS	Jim Kearney
	Wendell Hayes	RS	Mike Sensibaugh
K	Jan Stenerud	Р	Jerrell Wilson

PRO BOWLERS IN BOLD

***	AME CONF			NATIONAL CONFERENCE							
Wester	n Divis	sion			Westerr	n Divi	sior	1			
	W	L	Т	Pct.		W	L	Т	Pct.		
Oakland	12	2	0	.857	Los Angeles	10	4	0	.714		
Denver	7	6	1	.536	San Francisco	6		Õ	.429		
Kansas City	5	9	0	.357	New Orleans	5	9		.357		
San Diego	5	9	0	.357	Atlanta	3	11	0	.214		
Centra	I Divis	ion			Central	Divi	sion				
	W	L	Τ	Pct.		W	L	Τ	Pct.		
Pittsburgh	10	3	1	.750	Minnesota	10			.714		
Cincinnati	7	7	0	.500	Detroit	7	7		.500		
Houston	7	7	0	.500	Green Bay	6	8		.429		
Cleveland	4		0	.286	Chicago 4 10 0 .286						
Easter			_	_	Eastern Division						
	W	L	-	Pct.		W	L	Т	. • • • • • • • • • • • • • • • • • • •		
Miami	11	3		.786	St. Louis	10			.714		
Buffalo †	9	5		.643	Washington †	10			.714		
New England	7	7		.500	Dallas	8	6		.571		
N.Y. Jets		7		.500	Philadelphia	7	7	-	.500		
Baltimore	2	12	0	.143	N.Y. Giants	2	12	0	.143		
NFC	AFC Championship: Pittsburgh 24, Oakland13 NFC Championship: Minnesota 14, L.A. Rams 10 Super Bowl IX: Pittsburgh 16, Minnesota 6										

TEAM STATISTICS

				CHIEFS		OPP.
TOTAL FIRST DOWNS .				224		267
Rushing/Passing/Penal					10	07/141/19
3rd Down: Made/Att						72/200
3rd Down Pct				34.0		36.0
TOTAL NET YARDS				3828		4464
Avg. Per Game				273.4		318.9
Total Plays				901		936
Avg. Per Play						4.8
NET YARDS RÚSHING						1801
Avg. Per Game				122.9		128.6
Avg. Per Rush						3.6
						502
NET YARDS PASSING .				2108		2663
Avg. Per Game				150.6		190.2
Sacked/Yards Lost						26/175
Gross Yards				2421		2838
Attempts/Completions				395/211		408/20
Pct. of Completions				53.4		50.5
Had Intercepted				25		28
PUNTS/AVERAGE				83/41.7		80/40.1
PUNT RETURNS/YARDS						55/634
KICKOFF RETURNS/YAF	RDS			56/1211		54/1370
PENALTIES/YARDS				70/515		83/811
FUMBLES/LOST				29/13		34/16
TOUCHDOWNS				26		40
Rushing/Passing				10/11		16/22
Defensive/Kicking Gam	ie			5/0		1/1
SAFETIES				1		1
SCORE BY PERIODS	1	2	3	4	ОТ	Total
CHIEFS TOTAL	30	73	53	77	0	233
Opp. Total	57	110	34	92	0	293

INDIVIDUAL STATISTICS

	•	PASSII	NG					
	Att.	Cmp.	Yds.	Pct.	TD	Int	LG	Rating
Dawson	235	138	1573	58.7	7	13	84t	66.0
Livingston	141	66	732	46.8	4	10	48	42.5
Carlson	15	7	116	46.7	0	1	34	45.3
Wilson	2	0	0	0.0	0	0	0	39.6
Jaynes	2	0	0	0.0	0	1	0	0.0
CHIEFS TOTAL	395	211	2421	53.4	11	25	84t	55.2
Opp. Total	408	206	2838	50.5	22	28	_	50.0
		SS REC						
	No.		Yds.	Αv			LG	TD
Podolak	43		306		.1		26	1
Pearson	27		387	14			48	1
Green	26		247		.5		69t	1
Taylor	24		375	15			64	2
Brunson	22		374 105	17	.0 .8		84t 16	1
Kinney	18 14		149	10			34	0
Wright	13		209	16			51	1
Stroud	12		141	11			25	2
Ellison	5		64	12			26	0
Hayes	3		23		.7		9	0
Hamilton	2		25		12.5		19	0
Strada	1		16	16			16	Ō
CHIEFS TOTAL	211	- 2	2421	11	.5		84t	11
Opp. Total	206	2	2838	13	.8		71t	22
		RUSHI	NG					
	No.		Yds.	Av			LG	TD
Green	135		509		.8		43	3
Podolak	101		386	-	.8		14	2
Kinney	63		249		.0		21	0
Hayes	57		206		.6		19	2
Miller	40		184		.6		47	0
Ellison	37 11		114 28		.1 .5		11 10	2
DawsonLivingston	9		28		.5 .1		9	0
Wright	3		26		.7		12t	1
Carlson	2		17		.5		11	Ö
Taylor	1		6		.0		6	0
Pearson	1		Ö		.0		Ō	0
Jaynes	1		Ö		.0		Ö	0
Thomas	3		-4	-1	.3		0	0
Brunson	5		-29	-5	.8		4	0
CHIEFS TOTAL	469	1	720	3	.7		47	10
Opp. Total	502	1	801	3	.6		53	16
	TF	AM LEA	ADFRS	3				
Coorings Ion Stonorud	/				75 nt	o. 24	DATo	17 ECo

KANSAS CITY CHIEFS



7-5-2 • 2nd AFC West • Hank Stram

				Preseason (2-4)	
١	8/4	W	12-6	NEW ORLEANS	67,216
ı	8/13	L	16-17	DETROIT	67,624
ı	8/18	L	10-13	MINNESOTA	72,676
ı	8/26	L	16-21	GREEN BAY	75,231
ı	9/1	L	16-27	at Dallas	57,468
ı	9/7	W	16-7	at St. Louis	49,486
ı			F	Regular Season (7-5-2)	
ı	9/16	L	13-23	L.A. RAMS	62,315
ı	9/23	W	10-7	at New England	57,918
ı	9/30	W	16-3	OAKLAND	72,631
ı	10/7	W	16-14	DENVER	71,414
ı	10/14	Τ	10-10	at Green Bay (Milwaukee, WI)	47,265
ı	10/21	L	6-14	at Cincinnati	56,397
ı	10/29	L	14-23	at Buffalo (Mon) (N)	76,071
ı	11/4	W	19-0	at San Diego	52,035
ı	11/12	W	19-7	CHICAGO (Mon)	70,664
ı	11/18	W	38-14	HOUSTON	68,444
ı	11/25	L	10-14	at Denver	51,706
ı	12/2	Τ	20-20	CLEVELAND	70,296
١	12/8	L	7-37	at Oakland (Sat)	53,061
	12/16	W	33-6	SAN DIEGO	43,755
1					

REGULAR STARTERS

	OFFENSE		DEFENSE
WR	Elmo Wright	LE	Marvin Upshaw
LT	Jim Tyrer Ed Budde	LT	Curley Culp
LG C	Jack Rudnay	RT	Buck Buchanan
RG	Mo Moorman	RE	Wilbur Young
RT	Francis Peay	LLB	Bobby Bell
	Dave Hill	MLB	Willie Lanier
TE WR	Morris Stroud Otis Taylor	RLB	Jim Lynch
QB	Mike Livingston	LCB	Nate Allen
	Len Dawson	RCB	Emmitt Thomas
RB	Ed Podolak	LS	Jim Kearney
RB	Wendell Hayes	RS	Mike Sensibaugh
ĸ	Willie Ellison Jan Stenerud	P	Jerrel Wilson
r.	PRO BOWLE	•	000

vvesteri		Western Division								
	W	L	Т	Pct.		W	L	T Pct.		
Oakland	9	4	1	.679	Los Angeles	12	2	0 .857		
Kansas City	7	5	2	.571	Atlanta	9	5	0 .643		
Denver	7	5	2	.571	New Orleans	5	9	0 .357		
San Diego	2	11	1	.179	San Francisco	5	9	0 .357		
Central	Divi	sion			Central	Divi	sion			
	W	L	Т	Pct.		W	L	T Pct.		
Cincinnati	10	4	0	.714	Minnesota	12	2	0 .857		
Pittsburgh †	10	4	0	.714	Detroit	6	7	1 .464		
Cleveland	7	5	2	.571	Green Bay	5	7	2 .429		
Houston	1	13	0	.071	Chicago	3	11	0 .214		
Eastern	Divi	ision			Eastern Division					
	W	L	Т	Pct.		W	L	T Pct.		
Miami	12	2	0	.857	Dallas	10	4	0 .714		
Buffalo	9	5	0	.643	Washington †	10	4	0 .714		
New England	5	9	0	.357	Philadelphia .	5	8	1 .393		
Baltimore	4	10	0	.286	St. Louis	4	9	1 .321		
N.Y. Jets	4	10	0	.286	N.Y. Giants	2	11	1 .179		

NATIONAL CONFERENCE

AFC Championship: Miami 27, Oakland 10 NFC Championship: Minnesota 27, Dallas 10 Super Bowl VIII: Miami 24, Minnesota 7

TEAM STATISTICS

CHIEFS		OPP.
TOTAL FIRST DOWNS		209
Rushing/Passing/Penalty		90/95/24
3rd Down: Made/Att		69/206
3rd Down Pct		33.5
TOTAL NET YARDS		3575
Avg. Per Game		255.4
Total Plays		856
Avg. Per Play 4.1		4.2
NET YARDS RUSHING		1956
Avg. Per Game		139.7
Total Rushes		493
Avg. Per Rush		4.0
NET PASSING OFFENSE		1619
Avg. Per Game		115.6
Sacked/Yards Lost		38/323
Gross Yards		1942
Attempts/Completions		324/157
Pct. of Completions		48.6
Had Intercepted		21
PUNTS/AVERAGE 80/45.5		87/41.4
PUNT RETURNS/YARDS		48/455
KICKOFF RETURNS/YARDS		40/1031
PENALTIES/YARDS 83/797		63/649
FUMBLES/LOST		33/18
TOUCHDOWNS		22
Rushing/Passing		11/11
Defensive/Kicking Game		0/0
SAFETIES		0,0
		v
SCORE BY PERIODS 1 2 3	4	Total
CHIEFS TOTAL 40 57 53	81	231
Opp. Total 30 71 35	56	192

INDIVIDUAL STATISTICS

		PASSI	NG					
	Att.	Cmp.	Yds.	Pct.	TD	Int	LG	Rating
Livingston	145	75	916	51.7	6	7	48	65.2
Dawson	101	66	725	65.3	2	5	48	72.3
Beathard	64	31	389	48.4	2	1	44	71.4
Wilson	1	1	9	100.0	0	0	9	104.2
Podolak	1	0	0	0	0	0	0	39.6
Keyes	1	0	0	0	0	0	0	39.6
CHIEFS TOTAL	313	173	2039	55.2	10	13	48	68.5
Opp. Total	324	157	1942	48.5	11	21	62t	47.7
11	PAS	SS REC	EIVING					
	No.		Yds.	Αv	j.		LG	TD
Podolak	55		445	8	.1		25	0
Taylor	34		536	15	.8		46	4
Hayes	18		134	7	.4		13	0
Wright	16		252	15	.8		44	2
Stroud	12		216	18	.0		48	2
Kinney	11		126	11	.5		25	0
Ellison	9		64	7	.1		17	0
Butler	8		124	15	.5		23	2
West	4		65	16.3		23		0
Hamilton	2		35	17.5			20	0
Smith	2		20	10.0		17		0
Moorman	1		-1	-1	.0		-1	0
Keyes	1		-6		-6		-6	0
CHIEFS TOTAL	173	2	2039	11			48	10
Opp. Total	157		1942	12	.4		62t	11
		RUSHI						
	No.		Yds.	Αv			LG	TD
Podolak	210		721	3	.4		25	3
Ellison	108		411	-	.8		19	2
Hayes	95		352	-	.7		27	2
Kinney	50		128	_	.6		8	1
Livingston	19		94		.9		28	2
Dawson	6		39	-	.5		13	0
Wright	5		29		.8		13	0
Beathard	6		16	_	.7		11	1
Butler	2		10	-	.0		9	0
Taylor	4		-14	-1			-19	0
McVea	4		5		.3		2	0
Keyes	2		1		.5		2	0
CHIEFS TOTAL	511		1793		.5		28	11
Opp. Total	493	1	1956	4	.0		72	11



8-6 • 2nd AFC West • Hank Stram

Droceson (5.0)	
Preseason (5-2)	
7/29 W 23-17 N.Y. Giants	
Hall of Fame Game	(Canton, OH)
8/5 W 24-10 Chicago (Notre Dam	ne, IN) 32,391
8/12 W 24-14 ST. LOUIS	78,190
8/21 L 17-23 BALTIMORE	76,882
8/27 W 19-13 L.A. RAMS	77,764
9/2 W 20-10 DALLAS	79,592
9/9 L 0-20 at Green Bay (Milwa	ukee, WI) 47,281
Regular Season (8-6	6)
9/17 L 10-20 MIAMI	79,829
9/25 W 20-17 at New Orleans (Mor	n) (N) 70,793
10/1 W 45-24 at Denver	51,656
10/8 W 31-7 at Cleveland	83,819
10/15 L 16-23 CINCINNATI	79,068
10/22 L 20-21 PHILADELPHIA	78,389
10/29 W 26-14 at San Diego	54,533
11/5 W 27-14 OAKLAND	82,094
11/12 L 7-16 at Pittsburgh	50,350
11/19 L 17-27 SAN DIEGO	
11/26 L 3-26 at Oakland	
12/3 W 24-21 DENVER	66,725
12/10 W 24-10 BALTIMORE	44,175
12/17 W 17-14 at Atlanta	58,850

REGULAR STARTERS

	OFFENSE		DEFENSE
WR	Dennis Homan	LE	Marvin Upshaw
	Robert West	LT	Curley Culp
LT	Jim Tyrer	RT	Buck Buchanan
LG	Ed Budde	RE	Wilbur Young
С	Jack Rudnay		· ·
RG	Mo Moorman	LLB	Bobby Bell
RT	Dave Hill	MLB	Willie Lanier
TE	Morris Stroud	RLB	Jim Lynch
	Willie Frazier	LCB	Jim Marsalis
WR	Otis Taylor	RCB	Emmitt Thomas
QB	Len Dawson	KCD	Ellillilli Illollias
RB	Ed Podolak	LS	Jim Kearney
RB	Wendell Hayes	RS	Mike Sensibaugh
K	Jan Stenerud	Р	Jerrell Wilson
	PRO BOWLE	RS IN BO	LD

***	AM CON	ERIO FER		NATIONAL CONFERENCE						
Wester	n Divi	isior	1		Western	n Div	ision	1		
	W	L	Т	Pct.		W	L	T Pct.		
Oakland	10	3	1	.750	San Francisco	8	5	1 .607		
Kansas City	8	6	0	.571	Atlanta	7	7	0 .500		
Denver	5	9	0	.357	Los Angeles	6	7	1 .464		
San Diego	4	9	1	.321	New Orleans	2		1 .179		
Centra	I Divi	sion			Central	Divi	sion			
	W	L	Т	Pct.		W	L	T Pct.		
Pittsburgh	11	3	0	.786	Green Bay	10	4	0 .714		
Cleveland †	10	4	0	.714	Detroit	8	5	1 .607		
Cincinnati	8	6	0	.571	Minnesota	7	7	0 .500		
Houston	1	13	0	.071	Chicago	4	9	1 .321		
Eastern	า Divi	sion			Eastern Division					
	W	L	Т	Pct.		W	L	T Pct.		
Miami	14	0	0.	1.000	Washington	11	3	0 .786		
N.Y. Jets	7	7	0	.500	Dallas f	10	4	0 .714		
Baltimore	5		0	.357	N.Y. Giants	8	6	0 .571		
Buffalo	4	9	1	.321	St. Louis	4	9	1 .321		
New England	3	11	0	.214	Philadelphia	2	11	1 .179		
AFC Championship: Miami 21, Pittsburgh 17 NFC Championship: Washington 26, Dallas 3 Super Bowl VII: Miami 14, Washington 7										

TEAM STATISTICS

			CHIEFS		OPP.
TOTAL FIRST DOWNS			245		227
Rushing/Passing/Penalt	у		121/116/11	!	90/116/18
TOTAL NET YARDS			3956		4027
Avg. Per Game			282.6		287.6
Total Plays			894		853
Avg. Per Play			4.4		4.7
NET YARDS RUSHING .			1915		1805
Avg. Per Game			136.8		128.9
Total Rushes			476		453
Avg. Per Play			4.0		4.0
NET YARDS PASSING			2041		2222
Avg. Per Game			145.8		158.7
Sacked/Yards Lost			34/297		32/261
Gross Yards			2335		2483
Attempts/Completions .			384/217		368/186
Pct. of Completions			56.5		50.5
Had Intercepted			20		24
PUNTS/AVERAGE					61/40.4
KICKOFF RETURNS/YAR	DS		46/1057		43/1083
PUNT RETURNS/YARDS			29/126		40/296
PENALTIES/YARDS			69/653		66/643
FUMBLES/LOST			23/12		35/19
TOUCHDOWNS			32		30
Rushing/Passing			6/20		12/17
Returns: Off./Def./Kickin					0/1/0
SAFETIES			0		0
SCORE BY PERIODS	1	2	3	4	Total
CHIEFS TOTAL	20	90	85	92	287
Opp. Total	55	98	37	64	254

INDIVIDUAL STATISTICS

PASSING												
Att. Cmp. Yds. Pct. TD Int LG Rating												
Dawson	305	175	1835	57.4	13	12	44	73.1				
Livingston	78	41	480	52.6	7	8	36	62.0				
Wilson	1	1	20	100.0	0	0	20	118.8				
CHIEFS TOTAL	384	217	2335	56.5	20	20	44	70.2				
Opp. Total	368	186	2483	50.5	17	24	67t	60.6				
PASS RECEIVING												
No. Yds. Avg. LG TD												
Taylor	57		821	14	.4		44	6				
Podolak	46		345	7	.5		27t	2				
Hayes	31		295	9	.5		29t	3				
Adamle	15		76	5	.1		11	0				
Frazier	13		172	13	.2		35	5				
Homan	12		135	11	.3		38	1				
Otis	12		76	6	.3		13	0				
Wright	11		81	7	.4		14	0				
West	9	9 165		18.3		42t		2				
Stroud	4		80	20	.0		44	1				
Kinney	4		45	11	.2		19	0				
Jankowski	2		24	12.0		18		0				
Allen	1		20	20	.0		20	0				
CHIEFS TOTAL	217	2	2335	10	.8		44	20				
Opp. Total	186	2	2483 13.3			67t	17					
		RUSHI	NG									
	No.		Yds.	Αv	j .		LG	TD				
Podolak	171		615	3	.6		30	4				
Hayes	128		536	4	.2		28	0				
Adamle	73		536	4	.2		19	1				
Livingston	14		133		.5		51	0				
Kinney	38		122	3	.2		16	1				
Otis	29		92	3	.2		12	0				
Dawson	15		75		.0		20	0				
Wright	1		24	24	.0		24	0				
Taylor	5		13	_	.6		11	0				
West	2		2	1	.0		10	0				
CHIEFS TOTAL	476	1	915	4	.0		51	6				
Opp. Total	453	1	805	4	.0		45	12				
	TF	MIFA	ADFR!	3								

Scoring: Jan Stenerud	. 95 pts: 32 PATs, 21 FGs
INTs: Mike Sensibaugh	8-65 yds., 0 TDs
Punting: Jerrel Wilson	960 yds., 44.8 avg., 69 LG
Punt Returns: Larry Marshall	3-103 yds., 5.7 avg., 0 TDs
Kickoff Returns: Larry Marshall 23-	651 vds., 28.3 avg., 0 TDs





10-3-1 • 1st AFC West • Hank Stram

ĺ												
١	Preseason (4-1-1)											
ı	8/7	W	10-7	at Baltimore	16,771							
ı	8/14	W	12-10	ATLANTA	37,403							
ı	8/21	W	27-7	at New Orleans	70,459							
ı	8/30	W	21-16	N.Y. JETS	37,650							
ı	9/4	Τ	17-17	ST. LOUIS	36,743							
ı	9/11	L	17-24	at Dallas								
ı			Reg	ular Season (10-3-1)								
ı	9/19	L	14-21	at San Diego	54,061							
ı	9/26	W	20-16	at Houston	46,498							
ı	10/3	W	16-3	at Denver	51,200							
ı	10/10	W	31-10	SAN DIEGO	50,514							
ı	10/18	W	38-16	PITTSBURGH (Mon) (N)	49,533							
ı	10/24	W	27-20	WASHINGTON	51,989							
ı	10/31	Τ	20-20	at Oakland	54,715							
ı	11/7	L	10-13	at N.Y. Jets	62,812							
ı	11/14	W	13-7	CLEVELAND	50,388							
ı	11/21	W	28-10	DENVER	49,945							
ı	11/25	L	21-32	at Detroit (Thur) (Thnks)	54,418							
ı	12/6	W	26-17	at San Francisco (Mon) (N)	45,306							
ı	12/12	W	16-14	OAKLAND	51,215							
ı	12/19	W	22-9	BUFFALO	48,121							
			AFC D	ivisional Playoff Game								
	12/25	L		Miami (Sat)	50,374							
ı												

REGULAR STARTERS

	OFFENSE		DEFENSE
WR	Elmo Wright	LE	Marvin Upshaw
LT	Jim Tyrer	LT	Curley Culp
LG	Ed Budde	RT	Buck Buchanan
С	Jack Rudnay	RE	Aaron Brown
RG	Mo Moorman	LLB	Bobby Bell
RT	Dave Hill	MLB	Willie Lanier
TE	Morris Stroud	RLB	Jim Lynch
WR	Otis Taylor	LCB	Jim Marsalis
QB	Len Dawson	RCB	Emmitt Thomas
RB	Ed Podolak	LS	Jim Kearney
RB	Wendell Hayes	RS	Johnny Robinson
K	Jan Stenerud	Р	Jerrel Wilson

PRO BOWLERS IN BOLD

***	AMEF CONFE			C C	NAT ONFI				
Western	n Divisi	on		Western	n Divi	isior	1		
	W	L T	Pct.		W	L	T Pct.		
Kansas City		3 1	.769	San Francisco	9	5	0 .643		
Oakland			.667	Los Angeles	8	5	1 .615		
San Diego		3 0	.429	Atlanta	7	6	1 .538		
Denver		9 1	.308	New Orleans	4	8	2 .333		
Central		n		Central		sion			
		L T	. •••		W	L	T Pct.		
Cleveland		5 0	.643	Minnesota	11	3	0 .786		
Pittsburgh		3 0		Detroit	7	6	1 .538		
Houston		9 1		Chicago	6	8	0 .429		
Cincinnati	4 10		.286	Green Bay	4	8	2 .333		
Eastern		on		Eastern Division					
	•••	L T	. •••		W	L	T Pct.		
Miami		31		Dallas	11	3	0 .786		
Baltimore †		4 0		Washington †	9	4	1 .692		
New England		3 0	.429	Philadelphia	6	7	1 .462		
N.Y. Jets		3 0	.429	St. Louis	4	•	1 .308		
Buffalo	1 13	3 0	.071	N.Y. Giants	4	10	0 .286		
AFC Championship: Miami 21, Baltimore 0 NFC Championship: Dallas 14, San Francisco 3 Super Bowl VI: Dallas 24, Miami 3									

TEAM STATISTICS

			CHIEF	S	OPP.
TOTAL FIRST DOWNS			24	10	223
Rushing/Passing/Penalty			108/119/	13	73/125/25
TOTAL NET YARDS			419	90	3770
Avg. Per Game			29	.3	269.3
Total Plays			83	36	813
Avg. Per Play			5	.0	4.6
NET YARDS RUSHING			184	13	1337
Avg. Per Game			131	.6	95.5
Total Rushes			46	32	367
Avg. Per Play			4	.0	3.7
NET YARDS PASSING			234	17	2506
Avg. Per Game			167	.6	179.0
Sacked/Yards Lost			35/34	17	28/235
Gross Yards			269	94	2741
Attempts/Completions			337/18	33	406/209
Pct. of Completions			54	.3	51.5
Had Intercepted					27
PUNTS/AVERAGE					67/39.3
PUNT RETURNS/YARDS					38/286
KICKOFF RETURNS/YARI					47/1071
PENALTIES/YARDS					72/752
FUMBLES/LOST			23/	13	16/7
TOUCHDOWNS				32	21
Rushing/Passing			14/	15	9/11
Defensive/Kicking Game					1/0
SAFETIES				0	1
SCORE BY PERIODS	1	2	3	4	Total
CHIEFS TOTAL	61	123	48	70	302
Opp. Total	41	71	22	74	208

INDIVIDUAL STATISTICS

INDIVIDUAL STATISTICS											
PASSING											
D	Att.		ds.	Pct.	TD	Int	LG	Rating			
Dawson	301		504	55.2	15	13	82	81.8			
Livingston	28		130	42.9	0	0	36	57.2			
Huarte	6	2	18	33.3	0	0	26	42.3			
Podolak	2	2	42	100.0	0	0	23	118.8			
CHIEFS TOTAL	337		694	54.3	15	13	82	74.9			
Opp. Total	418		703	50.0	11	27	53	83.8			
PASS RECEIVING											
- .	No.	Yd		Av			LG	TD			
Taylor	57	111	-	19			82	7			
Podolak	36	30			.5		23	0			
Wright	26	52		20			69t	3			
Stroud	22	45		20			54	1			
Hayes	16	16		10			26t	1			
Otis	12		4		.2		26	2			
McVea	5		3	-0			10	0			
Homan	3	4			.0		9	0			
Frazier	2	4		20			23	0			
Holmes	2		6		.0		12	0			
Smith	1		2	12			12	0			
Adamle	1		6		.0		6t	1			
CHIEFS TOTAL	183	269		14			82	15			
Opp. Total	209	270	-	12	.9		53	11			
		RUSHING									
D 111	No.	Yd		Av	_		LG	TD			
Podolak	184	70			.8		25	9			
Hayes	132	54			.1		27	1			
McVea	68	28			.2		19	3			
Otis	49	18	-		.8		11	0			
Adamle	13	4	ა 5	ა 25	.3		3	0			
Taylor	1 12	2	-				25t 8	1			
Dawson	21				.0						
Holmes			5		.7		6	0			
Livingston	5		1		.2		3	0			
Frazier	1		2	-2			-2	0			
Wright	1	-1		-10			-10	0			
CHIEFS TOTAL	487	184	-		.8		27	14			
Opp. Total	367	133	1	3	.7		28	6			
	TEA	AM LEAD	ERS	3							
Caarings Ion Ctonomid				,	110 54	22	DATA	26 500			

Scoring: Jan Stenerud 110 pts: 32 PATs, 26 FGs INTs: Emmitt Thomas. 8-145 yds., 1 TD Punting: Jerrel Wilson. 64-2864 yds., 44.8 avg., 68 LG Punt Returns: Ed Podolak 13-84 yds., 6.5 avg., 0 TDs Kickoff Returns: Kerry Reardon 12-308 yds., 25.7 avg., 0 TDs

KANSAS CITY CHIEFS



7-5-2 • 2nd AFC West • Hank Stram

Preseason (4-3)												
7/31	W	24-3	College All-Stars (Chicago, IL) 69,940									
8/8	W	30-17	at Detroit 55,032									
8/14	L	3-17	BALTIMORE 38,341									
8/22	W	16-13	Cleveland (Memphis, TN) . 31,532									
8/29	L	17-22	at Atlanta 56,990									
9/5	W	13-0	at Dallas 69,055									
9/12	L	24-34	at St. Louis 50,661									
		Reg	gular Season (7-5-2)									
9/20	L	10-27	at Minnesota 47,900									
9/28	W	44-24	at Baltimore (Mon) (N) 53,911									
10/4	L	13-26	at Denver 50,705									
10/11	W	23-10	BOSTON 50,698									
10/18	W	27-19	at Cincinnati 57,265									
10/25	L	16-27	DALLAS 51,158									
11/1	Τ	17-17	OAKLAND 51,334									
11/8	W	24-9	HOUSTON									
11/15	W	31-14	at Pittsburgh 50,081									
11/22	Τ	6-6	ST. LOUIS 50,711									
11/29	W	26-14	SAN DIEGO 50,315									
12/6	W	16-0	DENVER 50,454									
12/12	L	6-20	at Oakland (Sat) 54,596									
12/20	L	13-31	at San Diego 41,379									

REGULAR STARTERS

	OFFENSE		DEFENSE
WR	Frank Pitts	LE	Jerry Mays
LT LG	Jim Tyrer Ed Budde	LT	Curley Culp
C	Jack Rudnay	RT	Buck Buchanan
	E.J. Holub	RE	Aaron Brown
RG	Mo Moorman	LLB	Bobby Bell
RT	Dave Hill	MLB	Willie Lanier
TE	Fred Arbanas Morris Stroud	RLB	Jim Lynch
WR	Otis Taylor	LCB	Jim Marsalis
QB	Len Dawson	RCB	Emmitt Thomas
RB	Mike Garrett Ed Podolak	LS	Jim Kearney
RB	Wendell Hayes	RS	Johnny Robinson
K	Jan Stenerud	Р	Jerrel Wilson

PRO BOWLERS IN BOLD

* + *	AM CON	ERIO FER			NATIONAL CONFERENCE					
Wester	ı Div	isior			Western	n Divi	isior	1		
	W	L	Т	Pct.		W	L	Т	Pct.	
Oakland	8	4 5	2	.667	San Francisco	10	3	1	.769	
Kansas City	7	5	2	.583	Los Angeles	9	4	1	.692	
San Diego	5	6	3	.455	Atlanta	4	8	2	.333	
Denver	5	8	1	.385	New Orleans	2	11	1	.154	
Centra	Divi	sion			Central	Divi	sion			
	W	L	Т	Pct.		W	L	Т	Pct.	
Cincinnati	8	6	0	.571	Minnesota	12	2	0	.857	
Cleveland	7	7	0	.500	Detroit †	10		0	.714	
Pittsburgh	5	9	0	.357	Chicago	6	8	0	.429	
Houston	3	10	1	.231	Green Bay	6	8	0	.429	
Easterr	ı Divi	sion			Eastern	Divi	sion			
	W	L	Т	Pct.		W	L	Т	Pct.	
Baltimore	11	2		.846	Dallas	10	4	0	.714	
Miami †	10	4	0	.714	N.Y. Giants	9	5	0	.643	
N.Y. Jets	4	10	0	.286	St. Louis	8	5	1	.615	
Buffalo	3	10	1	.231	Washington	6	8	0	.429	
Boston	2	12	0	.143	Philadelphia	3	10	1	.231	
AFC Championship: Baltimore 27, Oakland 17 NFC Championship: Dallas 17, San Francisco 10 Super Bowl V: Baltimore 16, Dallas 13										

TEAM STATISTICS

			CHIEFS		OPP.
TOTAL FIRST DOWNS			183		226
Rushing/Passing/Penalty			83/86/14		83/111/32
TOTAL NET YARDS			3577		3667
Avg. Per Game			255.5		261.9
Total Plays			775		861
Avg. Per Play			4.6		4.3
NET YARDS RUSHING			1858		1657
Avg. Per Game			132.7		118.4
Total Rushes			448		418
Avg. Per Play					4.0
NET YARDS PASSING			1719		2010
Avg. Per Game			122.8		143.6
Sacked/Yards Lost			38/319		35/270
Gross Yards			2038		2280
Attempts/Completions			289/154		408/195
Pct. of Completions			53.3		47.8
Had Intercepted					31
PUNTS/AVERAGE					77/41.5
PUNT RETURNS/YARDS			31/371		51/414
KICKOFF RETURNS/YAF	RDS		44/997		
PENALTIES/YARDS			83/888		71/817
FUMBLES/LOST			26/15		22/12
TOUCHDOWNS			26		26
Rushing/Passing			11/13		10/15
Defensive/Kicking Game			2/0		1/0
SAFETIES			0		0
SCORE BY PERIODS	1	2	3	4	Total
CHIEFS TOTAL	53	98	46	75	272
Opp. Total	32	77	51	84	244

INDIVIDUAL STATISTICS

PASSING								
	Att.	Cmp.	Yds.	Pct.	TD	Int	LG	Rating
Dawson	262	141	1876	53.8	13	14	61t	71.3
Livingston	22	11	122	50.0	0	1	31	48.1
Podolak	2	2	40	100.0	0	0	24	118.8
Huarte	2	0	0	0.0	0	1	0	0.0
McVea	1	0	0	0.0	0	0	0	39.6
CHIEFS TOTAL	289	154	2038	53.3	13	16	61	75.5
Opp. Total	408	195	2280	47.8	15	31	89t	45.9
	PAS	SS REC	EIVING					
	No.		Yds.	Αv			LG	TD
Taylor	34		618	18	_		59t	3
Podolak	26		307	11	-		59t	1
Hayes	26		219	8	-		28	0
Holmes	23		173	7	-		31	1
Pitts	11		172	15	-		54	2
Arbanas	8		108	14	-		26	1
Cannon	7		125	17			45	2
Richardson	5		171	34			61t	2
McVea	5		26	5	_		15	0
Garrett	4		4		.0		5	0
Stroud	4		86	24	-		50	1
Porter	1		29	29	.0		29	0
CHIEFS TOTAL	154	_	2038	13	_		61t	13
Opp. Total	195		2280	11.7 89			89t	15
		RUSHI						
	No.		Yds.	Αv	•		LG	TD
Podolak	168		749	4	-		65t	3
Hayes	109		381	3	-		22	5
McVea	61		260	4			34	0
Holmes	63		206	3			22	3
Pitts	5		84	16	-		42	0
Garrett	21		62	3	_		18	0
Dawson	11		46	4	_		21	0
Livingston	3		26	8			16	0
Porter	2		21	10	-		21	0
Taylor	3		13	4			7	0
Cannon	1		10	10	-		10	0
Richardson	1		4	4	-		4	0
CHIEFS TOTAL	448		858	4			65t	11
Opp. Total	418	1	657	4	.0		47t	10

Scoring: Jan Stenerud	116 pts: 26 PAIs, 30 FGs
INTs: Johnny Robinson	10-155 yds., 1 TD
Punting: Jerrel Wilson	76-3415 yds., 44.9 avg., 68 LG
Punt Returns: Ed Podolak	23-311 yds., 13.5 avg., 0 TDs
Kickoff Returns: Robert Holmes	19-535 vds., 28.2 avg., 0 TDs

KANSAS CITY CHIEFS



ODD

CHIEEC

11-3 · 2nd AFL West · Hank Stram

	Preseason (6-0)									
ı	8/2	W	23-17	Oakland (Birmingham, AL) 21,000						
ı	8/9	W	38-13	DETROIT 38,027						
ı	8/16	W	23-7	Cincinnati (Jackson, MS) . 24,513						
ı	8/23	W	42-14	at L.A. Rams 58,306						
ı	8/28	W	31-21	at St. Louis 48,006						
ı	9/6	W	14-10	ATLANTA 37,273						
ı		Regular Season (11-3)								
ı	9/14	W	27-9	at San Diego 47,988						
ı	9/21	W	31-0	at Boston 22,002						
ı	9/28	L	19-24	at Cincinnati 27,812						
ı	10/5	W	26-13	at Denver 50,564						
ı	10/12	W	24-0	HOUSTON 45,805						
ı	10/19	W	17-10	MIAMI 49,809						
ı	10/26	W	42-22	CINCINNATI 50,934						
ı	11/2	W	29-7	at Buffalo 45,844						
ı	11/9	W	27-3	SAN DIEGO 51,104						
ı	11/16	W	34-16	at N.Y. Jets 63,849						
ı	11/23	L	24-27	OAKLAND 51,982						
ı	11/27	W	31-17	DENVER (Thur) (Thnks) 48,773						
ı	12/7	W	22-19	BUFFALO 47,712						
ı	12/13	L	6-10	at Oakland (Sat) 54,443						
ı				L Divisional Playoff Game						
ı	12/20	W	13-6	at N.Y. Jets (Sat) 62,977						
ı				FL Championship Game						
ı	1/4	W	17-7	at Oakland 54,443						
I				Super Bowl IV						
	1/11	W	23-7	Minnesota (New Orleans, LA) 80,562						
1										

REGULAR STARTERS

	OFFENSE		DEFENSE
WR	Frank Pitts	LE	Jerry Mays
LT	Jim Tyrer	LT	Curley Culp
LG	Ed Budde	RT	Buck Buchanan
С	E.J. Holub	RE	Aaron Brown
RG	Mo Moorman	LLB	, ta. 011 21 0 1111
RT	Dave Hill		Bobby Bell
TE	Fred Arbanas	MLB	Willie Lanier
WR	Gloster Richardson	RLB	Jim Lynch
	Otis Taylor	LCB	Jim Marsalis
QB	Len Dawson	RCB	Emmitt Thomas
	Mike Livingston	LS	Jim Kearney
RB	Mike Garrett		,
RB	Robert Holmes	RS	Johnny Robinson
K	Jan Stenerud	P	Jerrell Wilson
	ALL-S	TARS IN BOLL)



FOOTBALL LEA Western Division

	W	L	Т	Pct			
Oakland	12	1	1	.923			
Kansas City †	11	3	0	.786			
San Diego	8	6	0	.571			
Denver	5	8	1	.385			
Cincinnati	4	9	1	.308			
Eastern Division							

Oakland 56, Houston 7 AFL Championship Kansas City 17, Oakland 7 NFL Championship Minnesota 27, Cleveland 7

Super Bowl IV

Kansas City 23, Minnesota 7

NFL

NATIONAL FOOTBALL LEAGUE

Western Conference

Coastal Division	W	L	Т	Pct.			
Los Angeles	11	3	0	.786			
Baltimore	8	5	1	.615			
Atlanta	8	8	0	.500			
San Francisco	4	8	2	.333			
Central Division	W	L	Т	Pct.			
Minnesota	12	2	0	.857			
Detroit	9	4	1	.692			
Green Bay	8	6	0	.571			
Chicago	1	13	0	.071			
Eastern Conference							
Capitol Division	W	L	Т	Pct.			
Dallas	11	2	1	846			

 Dallas
 11
 2
 1
 846

 Washington
 7
 5
 2
 .583

 New Orleans
 5
 9
 0
 .357

 Philadelphia
 4
 9
 1
 .308

 Century Division
 W
 L
 T
 Pct.

 Cleveland
 10
 3
 1
 .769

 N.Y. Giants
 6
 8
 0
 .429

 St. Louis
 4
 9
 1
 .308

 Pittsburgh
 1
 13
 0
 .071

TEAM STATISTICS

			CHIE	FS	OPP.
TOTAL FIRST DOWNS			2	58	181
Rushing/Passing/Penalty .			129/125	5/4	53/111/17
TOTAL NET YARDS			46	07	3163
Avg. Per Game			329	9.1	225.9
Total Plays			8	99	808
Avg. Per Play			5	5.1	3.9
NET YARDS RUSHING			22	20	1091
Avg. Per Game			158	3.6	77.9
Total Rushes			5	22	316
Avg. Per Play			4	1.3	3.5
NET YARDS PASSING			23	87	2072
Avg. Per Game			170).5	148.0
Sacked/Yards Lost			26/2	51	48/419
Gross Yards			26	38	2491
Attempts/Completions			351/1	96	426/200
Pct. of Completions			55	5.8	46.9
Had Intercepted				20	32
PUNTS/AVERAGE			68/44	1.4	94/42.6
PUNT RETURNS/YARDS			33/2	42	43/509
KICKOFF RETURNS/YARDS			41/10	90	59/1431
PENALTIES/YARDS			62/7	57	39/434
FUMBLES/LOST			34/	19	25/15
TOUCHDOWNS				40	19
Rushing/Passing			19/	16	6/10
Defensive/Kicking Game .			2	2/3	3/0
SAFETIES				0	1
SCORE BY PERIODS	1	2	3	4	Total
CHIEFS TOTAL	81	117	50	111	359
Opp. Total	29	45	36	67	177

INDIVIDUAL STATISTICS

PASSING								
	Att.	Cmp.	Yds.	Pct.	TD	Int	LG	Rating
Dawson	166	98	1323	59.0	9	13	55	70.0
Livingston	161	84	1123	52.2	4	6	93t	67.6
Lee	20	12	109	60.0	1	1	31	70.6
McVea	3	1	50	33.0	1	0	50	121.5
Flores	1	1	33	100.0	1	0	33	158.3
CHIEFS TOTAL	351	196	2638	55.8	16	20	93t	71.5
Opp. Total	426	200	2491	46.9	10	32	80	42.0
		SS REC						
	No.		Yds.	Av			LG	TD
Garrett	43		432	10			41	2
Taylor	41		696	17			79	7
Pitts	31		470	15	-		50	2
Holmes	26		266	10	-		33	3
Richardson	23		381		16.6		39	2
Arbanas	16		258	16.1 7.1		44		0
Hayes	9 7		64		10.1		17	0
McVea			71				22	0
CHIEFS TOTAL	196		2638	12.1		93		16
Opp. Total	200		2491	12	12.5		80	10
	No.	RUSHI	NG Yds.	A	_			TD
Garrett	NO. 168		732	Av]. 4		L G 34	
Holmes	150		612	4			3 4 25	6 2
McVea	106		500		. 1 .7		80	7
Hayes	62		208		.1		11	4
Livingston	15		102	-	.8		39	0
Lowe	10		33	-	.3		18	0
Pitts	5		28	-	.6		11	0
Dawson	1		3	-	.0		3	0
Lee	1		3	-	.0		3	0
Arbanas	1		1		.0		1	0
Flores	1		0		.0		0	0
Taylor	2		-2	-1	.0		10	0
CHIEFS TOTAL	522	2	2220	4	.3		80	19
Opp. Total	314		091		.5		50	8
• •								

KANSAS CITY CHIEFS



12-2 • (Tie) 1st AFL West • Hank Stram

Preseason (4-1)									
8/3	W	38-14	at Cincinnati 21,682						
8/10	W	13-10	at Minnesota 46,228						
8/17	W	13-10	ST. LOUIS 47,462						
8/24	W	31-21	OAKLAND 43,769						
8/31	L	16-36	at L.A. Rams 54,323						
		F	Regular Season (12-2)						
9/10	W	26-21	at Houston (Mon) (N) 45,083						
9/15	L	19-20	N.Y. JETS 48,871						
9/22	W	34-2	DENVER 45,821						
9/28	W	48-3	at Miami (Sat) (N) 28,501						
10/5	W	18-7	at Buffalo (Sat) (N) 40,748						
10/13	W	13-3	CINCINNATI 47,096						
10/20	W	24-10	OAKLAND 50,015						
10/27	W	27-20	SAN DIEGO 50,344						
11/3	L	21-38	at Oakland 53,357						
11/10	W	16-9	at Cincinnati 25,537						
11/17	W	31-17	BOSTON 48,271						
11/28	W	24-10	HOUSTON (Thur) (Thnks)48,493						
12/8	W	40-3	at San Diego 51,174						
12/14	W	30-7	at Denver (Sat) 38,463						
		AFL	Divisional Playoff Game						
12/22	L	6-41	at Oakland 54,444						

REGULAR STARTERS

	OFFENSE	DEFENSE					
WR	Frank Pitts	LE	Jerry Mays				
LT	Jim Tyrer	LT	Ed Lothamer				
LG	Ed Budde	RT	Buck Buchanan				
С	E.J. Holub	RE	Aaron Brown				
RG	Mo Moorman	LLB	Bobby Bell				
RT	Dave Hill	MLB	Willie Lanier				
TE	Fred Arbanas	RLB					
WR	Gloster Richardson		Jim Lynch				
	Otis Taylor	LCB	Emmitt Thomas				
QB	Len Dawson	RCB	Willie Mitchell				
RB	Mike Garrett	LS	Jim Kearney				
RB	Robert Holmes	RS	Johnny Robinson				
K	Jan Stenerud	Р	Jerrel Wilson				
ALL-STARS IN BOLD							

Eastern							
	W	L	Т	Pct.			
N.Y. Jets	11	3	0	.786			
Houston	7	7	0	.500			
Miami	5	8	1	.385			
Boston	4	10	0	.286			
Buffalo	1	12	1	.077			
AFL Western Division Playoff							

Oakland41, Kansas City 6 AFL Championship N.Y. Jets 27, Oakland 23 NFL Championship Baltimore 34, Cleveland 0

Baltimore 34, Cleveland 0 **Super Bowl III** N.Y. Jets 16, Baltimore 7

NATIONAL FOOTBALL LEAGUE

Western Conference							
Coastal Division	W	L	Т	Pct.			
Baltimore	13	1	0	.929			
Los Angeles	10	3	1	.769			
San Francisco	7	6	1	.538			
Atlanta	2	12	0	.143			
Central Division	W	L	Т	Pct.			
Minnesota	8	6	0	.571			
Chicago	7	7	0	.500			
Green Bay	6	7	1	.462			
Detroit	4	8	2	.333			
Eastern Conference							
Capitol Division	W	L	Т	Pct.			
Dallas	12	2	0	.857			

Capitol Division	W	L	I Pct.
Dallas	12	2	0 .857
N.Y Giants	7	7	0 .500
Washington	5	9	0 .357
Philadelphia	2	12	0 .143
Century Division	W	L	T Pct.
Cleveland	10	4	0 .714
St. Louis	9	4	1 .692
New Orleans	4	9	1 .308
Pittsburgh	2	11	1 .154

TEAM STATISTICS

			CHIEFS		OPP.
FIRST DOWNS			223		215
Rushing/Passing/Penalty			123/89/11		52/140/23
TOTAL NET YARDS			4503		4089
Avg. Per Game			321.6		292.1
Total Plays			831		900
Avg. Per Play			5.4		4.5
NET YARDS RUSHING			2227		1266
Avg. Per Game			159.1		90.4
Total Rushes			537		365
Avg. Per Play			4.1		3.5
NET YARDS PASSING			2276		2823
Avg. Per Game			162.6		201.6
Sacked/Yards Lost			24/216		45/439
Gross Yards			2492		3562
Attempts/Completions			270/156		461/214
Pct. of Completions			57.8		46.4
Had Intercepted			11		37
PUNTS/AVERAGE			65/45.3		63/41.8
PUNT RETURNS/YARDS .					31/220
KICKOFF RETURNS/YARD	S		38/736		54/1044
PENALTIES/YARDS			66/650		62/555
FUMBLES/LOST			26/16		22/12
TOUCHDOWNS			40		18
Rushing/Passing			16/20		4/14
Defensive/Kicking Game			2/2		0/0
SAFETIES			1		1
SCORE BY PERIODS	1	2	3	4	Total
CHIEFS TOTAL	90	111	74	96	371
Opp. Total	46	57	40	27	170

INDIVIDUAL STATISTICS

INDIVIDUAL STATISTICS								
		PASSI						
	Att.	Cmp.	Yds.	Pct.	TD	Int	LG	Rating
Dawson	224	131	2109	58.5	17	9	92	98.8
Lee	45	25	383	55.6	3	1	61	97.1
Garrett	1	0	0	0.0	0	1	0	0.0
CHIEFS TOTAL	270	156	2492	57.8	20	11	92	96.3
Opp. Total	461	214	3562	46.4	14	37	82	49.6
	PA.	SS REC	EIVING					
	No.		Yds.	Αv	g.		LG	TD
Garrett	33		359	10	.9		43	3
Pitts	30		655	21	.8		90	6
Richardson	22		494	22	.5		92	6
Taylor	20		420	21	.0		67	4
Holmes	19		201	10	.6		43	0
Hayes	12		108		.0		22	1
Arbanas	11		189	17	.2		48	0
McClinton	3		-4	-1	-1.3		5	0
Carolan	2		26	13	13.0		19	0
Coan	2		15	7	.5		12	0
Wilson	1		14	14	.0		14	0
Smith	1		15	15	.0		15	0
CHIEFS TOTAL	156	- 2	2492	16	.0		92	20
Opp. Total	214	3	3562	16	.6		82	14
		RUSHI						
	No.		Yds.	Av	g.		LG	TD
Holmes	174		866	5	.0		76	7
Garrett	164		564	3	.4		37	3
Hayes	85		340	4	.0		25	4
Coan	40		160	4	.0		24	1
Pitts	11		107	-	.7		28	0
McClinton	24		107		.5		19	0
Taylor	5		41	8	.2		30	1
Dawson	28		40	2	.0		22	0
Arbanas	3		14	4	.7		8	0
Livingston	2		2	1	.0		3	0
Wilson	5		1	0	.2		1	0
Smith	2		-2	-1	.0		1	0
Richardson	1		-3	-3	.0		-3	0
Lowe	1		-10	-10	.0		-10	0
CHIEFS TOTAL	537	- 2	2227	4	.1		76	16
Opp. Total	365	•	1266	3	.5		36	4

INTs: Johnny Robinson	6-40 yds., 0 TDs
Punting: Jerrel Wilson	ls., 45.1 avg., 70 LG
Punt Returns: Noland Smith	ds., 15.0 avg., 1 TD
Kickoff Returns: Noland Smith	ls., 23.9 avg., 0 TDs





9-5 • 2nd AFL West • Hank Stram

				Preseason (4-1)
	8/5	W	24-9	at Houston
	8/12	W	30-17	N.Y. Jets (Birmingham, AL) 53,109
	8/19	W	48-0	Oakland (Portland, OR) 13,352
	8/23	W	66-24	CHICAGO
	9/1	L	24-44	at L.A. Rams 73,990
				Regular Season (9-5)
	9/9	W	25-20	at Houston (Sat) (N) 28,003
	9/24	W	24-0	at Miami
	10/1	L	21-23	at Oakland 50,268
	10/8	W	41-0	MIAMI 45,291
	10/15	L	31-45	at San Diego 43,355
	10/22	L	19-24	HOUSTON 46,365
	10/29	W	52-9	DENVER44,002
	11/5	W	42-18	N.Y. JETS 46,642
	11/12	W	33-10	at Boston 23,010
	11/19	L	16-17	SAN DIEGO 46,738
	11/23	L	22-44	OAKLAND (Thur) (Thnks) 44,020
	12/3	W	23-13	BUFFALO 41,948
	12/10	W	21-7	at N.Y. Jets 62,891
	12/17	W	38-24	at Denver 31,660
1				

REGULAR STARTERS

	OFFENSE		DEFENSE
WR	Chris Burford	LE	Jerry Mays
LT	Jim Tyrer	LT	Andy Rice
LG	Ed Budde		Ed Lothamer
С	Jon Gilliam	RT	Buck Buchanan
RG	Curt Merz	RE	Chuck Hurston
RT	Dave Hill	LLB	Bobby Bell
	24.0	MLB	Sherrill Headrick
TE	Fred Arbanas	RLB	E.J. Holub
WR	Gloster Richardson	LCB	Emmitt Thomas
	Otis Taylor	RCB	Willie Mitchell
QB	Len Dawson	LS	Bobby Hunt
RB	Mike Garrett	RS	Johnny Robinson
RB	Curtis McClinton	Р	Jerrel Wilson
K	Jan Stenerud		Wayne Walker

ALL-STARS IN BOLD



Oakland Kanaga City	13 9	1 5	-	.929				
Kansas City San Diego	8	5	-	.615				
Denver	3	11	0	.214				
Eastern Division								
	W	L	Т	Pct.				
Houston	9	4	1	692				

 Houston
 9
 4
 1.692

 N.Y. Jets
 8
 5
 1.615

 Buffalo
 4
 10
 0.286

 Miami
 5
 8
 1.385

 Boston
 3
 10
 1.231

AFL Championship Oakland 40, Houston 7

NFL Championship Green Bay 21, Dallas 17

Super Bowl IIGreen Bay 33, Oakland 14



NATIONAL FOOTBALL LEAGUE

Western C	onte	eren	се	
Coastal Division	W	L	Т	Pct.
Los Angeles	11	1		.917
Baltimore	11	1	2	.917
San Francisco	7	7	0	.500
Atlanta	1	12	1	.077
Central Division	W	L		Pct.
Green Bay	9	4	1	.692
Chicago	7	6		.538
Detroit	5	7		.417
Minnesota	3	8	3	.273
Eastern Co	onfe	rend	се	

Eastern Conference									
Capitol Division	W	L	Т	Pct.					
Dallas	9	5		.643					
Philadelphia	6	7	1	.462					
Washington	5	6	3	.455					
New Orleans	3	11	0	.214					
Century Division	W	L	Т	Pct.					
Cleveland	9	5	0	.643					
N.Y Giants	7	7	0	.500					
St. Louis	6	7	1	.462					
Pittsburgh	4	9	1	308					

TEAM STATISTICS

			CHIEFS	;	OPP.
TOTAL FIRST DOWNS			251		221
Rushing/Passing/Penalty			116/117/18		73/132/16
TOTAL NET YARDS					3944
Avg. Per Game			320.7		281.7
Total Plays					843
Avg. Per Play			5.1		4.7
NET YARDS RUSHING					1408
Avg. Per Game					100.6
Total Rushes			462		343
Avg. Per Play			4.4		4.1
NET YARDS PASSING			2472		2536
Avg. Per Game			176.6		181.1
Sacked/Yards Lost			32/301		38/354
Gross Yards			2773		2536
Attempts/Completions			382/213		462/229
Pct. of Completions			55.8		49.6
Had Intercepted					31
PUNTS/AVERAGE			61/41.3		60/42.3
PUNT RETURNS/YARDS .			33/245		31/331
KICKOFF RETURNS/YARD	S		53/1245		55/1207
PENALTIES/YARDS			68/680		76/747
FUMBLES/LOST			28/8		27/11
TOUCHDOWNS			49		30
Rushing/Passing			18/26		10/13
Defensive/Kicking Game					6/1
SAFETIES					0
SCORE BY PERIODS	1	2	3	4	Total
CHIEFS TOTAL	87	143	83	95	408
Opp. Total	61	91	36	66	254

INDIVIDUAL STATISTICS

ΡΔ	SS	IN	G

		PASSII	NG							
	Att.	Cmp.	Yds.	Pct.	TD	Int	LG	Rating		
Dawson	357	206	2651	57.7	24	17	71	83.5		
Lee	19	6	105	31.6	1	2	29	29.6		
Garrett	4	1	17	25.0	1	0	17	84.4		
Others	2	0	0	0.0	0	0	0	39.6		
CHIEFS TOTAL	382	213	2773	55.8	26	26	71	73.2		
Opp. Total	462	229	2536	49.6	13	31	76	47.7		
	PA	SS REC	EIVING							
	No.		Yds.	Av	g.		LG	TD		
Taylor	59		958	16	.2		71	11		
Garrett	46		261	5	.7		34	1		
McClinton	26		219	8	.4		25	1		
Burford	25		389	15	.6		55	3		
Arbanas	20		295	14	.8		43	5		
G. Thomas	13		99	7	.6		27	2		
Richardson	12		312	26	26.0		56	2		
Coan	5		41	8.2		24		0		
Pitts	4		131	32.8		59		1		
Carolan	2		26	13.0		23		0		
N. Smith	1		42	42.0		42		0		
CHIEFS TOTAL	213	2	2773	13	13.0		71	26		
Opp. Total	229	2	2536	11	.1		76	13		
		RUSHI	NG							
No. Yds.			Yds.	Αv	g.		LG	TD		
Garrett	236	1	1087	4	.6		58	9		
McClinton	97		392	4	.0		34	2		
Coan	63		275		.4		38	4		
G. Thomas	35		133		.8		19	1		
Dawson	20		68	-	.4		24	0		
Taylor	5		29	5	.8		24	1		
Pitts	3		19		.3		15	1		
Wilson	1		10	10			10	0		
N. Smith	1		8		.0	8		0		
Lee	1		-3	-3	.0		-3	0		
CHIEFS TOTAL	462		2018	4	.5		58	18		
Opp. Total	343	1	1408	4	.1		67t	10		
TEAM LEADERS										

Scoring: Jan Stenerud	108 pts: 45 PATs, 21 FGs
INTs: Fletcher Smith	6-150 yds., 0 TDs
Punting: Jerrel Wilson	41-1739 yds., 42.4 avg., 59 LG
Punt Returns: Noland Smith	26-212 yds., 8.2 avg., 0 TDs
Kickoff Returns: Noland Smith	41-1148 vds 28 0 avg 1 TD





11-2-1 • 1st AFL West • Hank Stram

Preseason (4-0) 8/6 W 32-30 at Denver	7 8 0 3
8/12 W 33-0 at Miami	7 8 0 3
8/20 W 31-21 San Diego (Anaheim, CA) 36,03 8/27 W 31-20 HOUSTON 25,27	8 0 3
8/27 W 31-20 HOUSTON	3
Regular Season (11-2-1) 9/11 W 42-20 at Buffalo	3
9/11 W 42-20 at Buffalo	
	6
9/18 W 32-10 at Oakland 50,74	
9/25 W 43-24 at Boston	1
10/2 L 14-29 BUFFALO 43,88	5
10/8 W 37-10 DENVER (Sat) (N) 33,92	9
10/16 L 13-34 OAKLAND	7
10/23 W 56-10 at Denver 26,19	6
10/30 W 48-23 HOUSTON31,67	6
11/6 W 24-14 SAN DIEGO 40,98	6
11/13 W 34-16 MIAMI	3
11/20 T 27-27 BOSTON41,47	5
11/27 W 32-24 at N.Y. Jets 60,31	8
12/11 W 19-18 at Miami	1
12/18 W 27-17 at San Diego 28,34	8
AFL Championship Game	
1/1 W 31-7 at Buffalo 42,08	0
Super Bowl I	
1/15 L 10-35 Green Bay (Los Angeles, CA) 61,9	46

REGULAR STARTERS

	OFFENSE		DEFENSE
WR	Chris Burford	LE	Jerry Mays
LT	Jim Tyrer	LT	Andy Rice
LG	Ed Budde		Ed Lothamer
С	Jon Gilliam	RT	Buck Buchanan
	Wayne Frazier	RE	Chuck Hurston
RG	Curt Merz	LLB	Bobby Bell
RT	Dave Hill	MLB	Sherrill Headrick
TE	Fred Arbanas		
WR	Otis Taylor	RLB	E.J. Holub
QB	Len Dawson	LCB	Fred Williamson
RB	Mike Garrett	RCB	Willie Mitchell
RB	Curtis McClinton	SS	Bobby Hunt
K	Mike Mercer	FS	Johnny Robinson
	Tommy Brooker	Р	Jerrel Wilson
	ALL-STAR	S IN BOLD)

AMERICAN FOOTBALL LEAGUE					NATIONAL FOOTBALL LEAGUE					
Wester	rn Divis	ion	1		Western (Confe	eren	се		
	W	L	Т	Pct.		W	L	Т	Pct.	
Kansas City	11	2	1	.846	Green Bay	12	2	0	.857	
Oakland	8	5	1	.615	Baltimore	9	5	0	.643	
San Diego	7	6	1	.538	Los Angeles	8	6	0	.571	
Denver	4 1	10	0	.286	San Francisco	6	6	2	.500	
Eastern Division				Chicago 5 7 2				.417		
	W	L	Т	Pct.	Detroit	4	9	1	.308	
Buffalo	9	4	1	.692	Minnesota	4	9	1	.308	
Boston	8	4	2	.667	Eastern Conference					
N.Y. Jets	6	6	2	.500		W	L	Т	Pct.	
Houston	3 1	11	0	.214	Dallas	10	3	1	.769	
Miami	3 1	11	0	.214	Cleveland	9	5	0	.643	
AFL Ch	ampion	shi	ip		Philadelphia	9	5	0	.643	
Kansas Cit	ty 31, Bı	uffa	lo i	7	St. Louis	8	5	1	.615	
NFL Ch	ampion	shi	ip		Washington	7	7	0	.500	
Green Bay	/ 34, Da	llas	27	7	Pittsburgh	5	8	1	.385	
Sup	er Bowl	1			Atlanta	3	11	0	.214	
Green Bay 3	5, Kansa	as (City	10	N.Y Giants	1	12	1	.077	

TEAM STATISTICS

			CHIEFS		OPP.
TOTAL FIRST DOWNS			266		222
Rushing/Passing/Penalty				-	75/125/22
TOTAL NET YARDS					3970
Avg. Per Game					283.6
Total No. Plays			846		873
Avg. Per Play					4.6
NET YARDS RUSHING			2274		1356
Avg. Per Game			162.4		96.9
Total Rushes					353
Avg. Per Play			5.2		3.8
NET YARDS PASSING					2614
Avg. Per Game			202.9		186.7
Sacked/Yards Lost			30/283		26/262
Gross Yards			3123		2616
Attempts/Completions			377/199		494/226
Pct. of Completions			52.8		45.8
Had Intercepted			15		33
PUNTS/AVERAGE			62/43.8		69/41.3
PUNT RETURNS/YARDS			31/276		36/359
KICKOFF RETURNS/YARDS			54/114		84/2045
PENALTIES/YARDS			61/680		56/592
FUMBLES/LOST			21/16		21/8
TOUCHDOWNS			55		32
Rushing/Passing			19/31		10/18
Defensive/Kicking Game			3/2		2/2
SAFETIES			0		0
SCORE BY PERIODS	1	2	3	4	Total
CHIEFS TOTAL	158	80	94	116	448
Opp. Total	33	115	50	78	276

INDIVIDUAL STATISTICS PASSING												
	Att.	Cmp.	Yds.	Pct.	TD	Int	LG	Rating				
Dawson	284	159	2527	56.0	26	10	89	101.9				
Beathard	394	90	578	43.3	4	4	77	61.3				
Coan	1	1	18	100.0	1	0	18	158.3				
Garrett	1	0	0	0.0	0	0	0	39.6				
Taylor	1	0	0	0.0	0	1	0	0.0				
CHIEFS TOTAL	377	199	3123	52.8	31	15	89	91.3				
Opp. Total	494	226	2616	45.8	18	33	76	46.3				
PASS RECEIVING												
	No.		Yds.	Av	g.		LG	TD				
Taylor	58	1	297	22	.4		89	8				
Burford	58		758	13			38	8				
Arbanas	22		305	13			36	4				
McClinton	19		285	15			68	5				
Coan	18		131		7.3		20	2				
Garrett	15		175		11.7		36	1				
Carolan		7 154			22.0		45	3				
Pitts	1		11		11.0		11	0				
Wilson						0						
CHIEFS TOTAL	199		3123		14.2		89	31				
Opp. Total	226		2614	11	.5		76	18				
	N.	RUSHI		A	_			TD				
Corrett	No. 147		Yds . 801	Av	g. .5		L G 77	TD				
Garrett	147		540		.5 .9		49	6 4				
Coan	96		521		.9 .4		4 3	7				
Dawson	24		167	-	.0		18	0				
Beathard	20		152		.6		52	1				
G. Thomas	7		53		.6		28	1				
Taylor	2		33	16			19	0				
Wilson	3		7	2	.3		5	0				
CHIEFS TOTAL	439	2	274	5	.2		77	19				
Opp. Total	353	1	356	3	.8		41	10				
	TF	AM LEA	ADFR!	S								
Saaring: Mika Maraar	/		(•	02 nt	a. 22	DATo	20 ECo				

Opp. Total	353	1356	3.8	41	10
	TEAN	I LEADERS			
Scoring: Mike Mercer			93 pts	: 33 PATs, 2	0 FGs
INTs: Johnny Robinson				10-136 yds.	, 1 TD
Bobby Hunt				10-113 yds.,	0 Tds
Punting: Jerrel Wilson		62	2-2715 yds	., 43.8 avg.,	69 LG
Punt Returns: Mike Garrett			. 17-139 y	ds., 8.2 avg.	, 1 TD
Kickoff Returns: Emmitt Tho	mas		29-673 yds	., 23.2 avg.,	0 TDs





7-5-2 • 3rd AFL West • Hank Stram

			Draceson (2, 2)
			Preseason (3-2)
8/7	W	30-24	at Denver 17,077
8/15	L	10-31	SAN DIEGO 13,132
8/22	L	6-23	at Oakland
8/28	W	18-16	Buffalo (Wichita, KS) 8,630
9/4	W	34-7	BOSTON 15,157
			Regular Season (7-5-2)
9/12	L	10-37	at Oakland 18,659
9/18	W	14-10	at N.Y. Jets (Sat) (N) 53,658
9/26	Τ	10-10	at San Diego 28,126
10/3	W	27-17	BOSTON 26,773
10/10	W	31-23	at Denver
10/17	L	7-23	BUFFALO 26,941
10/24	L	36-38	at Houston
10/31	W	14-7	OAKLAND 18,354
11/7	L	10-13	N.Y. JETS 25,523
11/14	W	31-7	SAN DIEGO21,968
11/21	Τ	10-10	at Boston
11/28	W	52-21	HOUSTON
12/12	L	25-34	at Buffalo 40,298
12/19	W	45-35	DENVER

REGULAR STARTERS

	OFFENSE		DEFENSE
WR	Chris Burford	LE	Jerry Mays
LT	Jim Tyrer	LT	Ed Lothamer
LG	Ed Budde	RT	Buck Buchanan
С	Jon Gilliam	RE	Mel Branch
RG	Curt Merz	LLB	Bobby Bell
RT	Dave Hill	MLB	Sherrill Headrick
TE	Fred Arbanas	RLB	E.J. Holub
WR	Frank Jackson	LCB	Fred Williamson
QB	Len Dawson	RCB	Willie Mitchell
RB	Mack Lee Hill	LS	Bobby Hunt
RB	Curtis McClinton	RS	Johnny Robinson
K	Tommy Brooker	P	Jerrel Wilson
	ALL-STAR	S IN BOLE)

AMERICAN FOOTBALL LEAGUE					NATIONAL FOOTBALL LEAGUE				
Weste	rn Div	isior	1		Western (Confe	eren	се	
	W	L	Т	Pct.		W	L	Т	Pct.
San Diego	9	2	3	.818	Green Bay	10	3	1	.769
Oakland	8	5	1	.615	Baltimore	10	3	1	.769
Kansas City	7	5	2	.583	Chicago	9	5	0	.643
Denver	4	10	0	.286	San Francisco	7	6	1	.538
Easter	rn Divi	sion	1		Minnesota	7	7	0	.500
	W	L	Т	Pct.	Detroit	6	7	1	.462
Buffalo	10	3	1	.769	Los Angeles	4	10	0	.286
N.Y. Jets	5	8	1	.385	Eastern Conference				
Boston	4	8	2	.333		W	L	Т	Pct.
Houston	4	10	0	.286	Cleveland	11	3	0	.786
NFL Western	Confer	ence	P	lavoff	Dallas	7	7	0	.500
Green Bay 13					N.Y Giants	7	7	0	.500
AFL Ch	ampio	nsh	ip		Washington	6	8	0	.429
Buffalo 23)	Philadelphia	5	9	0	.357
NFL Ch	ampio	nsh	in		St. Louis	5	9	0	.357
Green Bay				12	Pittsburgh	2	12	0	.143

TEAM STATISTICS

			CHIEFS		OPP.
FIRST DOWNS			228		200
Rushing/Passing/Penalty			101/119/8	(67/112/24
TOTAL NET YARDS			4290		3749
Avg. Per Game			306.4		267.8
Total Plays			833		847
Avg. Per Play					4.4
NET YARDS RUSHING					1366
Avg. Per Game			124.0		97.6
Total Rushes					383
Avg. Per Play			4.2		3.6
NET YARDS PASSING			2554		2457
Avg. Per Game			182.4		175.5
Sacked/Yards Lost			343		299
Gross Yards			2897		2756
Attempts/Completions			409/200		438/203
Pct. of Completions					46.3
Had Intercepted					20
PUNTS/AVERAGE					82/44.3
PUNT RETURNS/YARDS			35/422		29/14.9
KICKOFF RETURNS/YARDS			46/1043		55/1182
PENALTIES/YARDS					60/623
FUMBLES/LOST			33/21		25/13
TOUCHDOWNS			40		34
Rushing/Passing			15/22		14/18
Defensive/Kicking Game					0/2
SAFETIES					0
SCORE BY PERIODS	1	2	3	4	Total
CHIEFS TOTAL	90	81	37	114	322
Opp. Total	33	64	76	112	285

INDIVIDUAL STATISTICS

PASSING

	Att.	Cmp.	Yds.	Pct.	TD	Int	LG	Rating	
Dawson	305	163	2262	53.4	21	14	67	81.3	
Beathard	89	36	632	40.5	1	6	73	41.1	
McClinton	15	0	0	0	0	0	0	39.6	
CHIEFS TOTAL	395	199	2543	50.4	22	20	73	68.3	
Opp. Total	438	203	2457	46.3	18	20	66	58.6	
	PA	SS REC	EIVING						
	No.		Yds.	Av	g.		LG	TD	
Burford	47		575	12	.2		57	6	
McClinton	37		590	15	.9		69	3	
Jackson	28		440	15	.7		73	1	
Taylor	26		446	17	.2		48	5	
Arbanas	24		418	17	.4		67	4	
Hill	21	21 264		12.6		46		1	
Coan	9	9 85		9.4		23		2	
Carolan	6	6 65		10.8		14		0	
Pitts	1 11		11	11.0		11	0		
CHIEFS TOTAL	199 2894		14.5		73		22		
Opp. Total	203 2457		12.1		66		18		
		RUSHI	NG						
	No.		Yds.	Avg.		LG		TD	
McClinton	175		661	3.8		48		6	
Hill	125		627	5	.0		66	2	
Dawson	43		142	3	.3		40	2	
Coan	45		137	3	.0		21	1	
Beathard	25		138	5	.5		26	4	
Taylor	2		17	8	.5		15	0	
Jackson	1		26	26	.0		26	0	
Wilson	2		4	2	.0		3	0	
CHIEFS TOTAL	418	1	752	4	.2		66	15	
Opp. Total	383	1	366	3	.6		48	14	
	TEA	AM LEA	ADERS	1					

 Scoring:
 Tommy Brooker.
 76 pts: 37 PATs, 13 FGs

 INTs:
 Fred Williamson.
 6-89 yds., 0 TDs

 Punting:
 Jerrel Wilson.
 69-3132 yds., 45.4 avg., 64 LG

 Punt Returns:
 Willie Mitchell.
 19-242 yds., 12.7 avg., 1 TD

 Kickoff Returns:
 Bert Coan
 19-479 yds., 25.2 avg., 0 TDs



KANSAS CITY CHIEFS



7-7 • 2nd AFL West • Hank Stram

			Preseason (4-1)
8/9	W	21-14	at Oakland 11,118
8/14	W	24-21	at Buffalo 17,738
8/22	L	14-26	SAN DIEGO 28,653
8/28	W	14-10	Denver (Ft. Worth, TX) 19,500
9/3	W	27-17	at Houston 17,450
			Regular Season (7-7)
9/13	L	17-34	at Buffalo 30,157
9/27	W	21-9	at Oakland 18,163
10/4	W	28-7	HOUSTON 22,727
10/11	L	27-33	at Denver
10/18	L	22-35	BUFFALO 20,904
10/23	L	7-24	at Boston (Fri) (N) 27,400
11/1	W	49-39	DENVER 15,053
11/8	W	42-7	OAKLAND 21,023
11/15	L	14-28	SAN DIEGO19,792
11/22	W	28-19	at Houston 17,782
11/29	L	14-27	at N.Y. Jets 38,135
12/6	L	24-31	BOSTON 13,166
12/13	W	49-6	at San Diego 26,562
12/20	W	24-7	N.Y. JETS 14,316
1			

REGULAR STARTERS

	OFFENSE		DEFENSE
WR	Chris Burford	LE	Bobby Bell
LT	Jim Tyrer	LT	Jerry Mays
LG	Ed Budde	RT	Buck Buchanan
C RG	Jon Gilliam Al Reynolds	RE	Mel Branch
NO	Curt Merz	LLB	E.J. Holub
RT	Dave Hill	MLB	Sherrill Headrick
TE	Fred Arbanas	RLB	Walt Corey
WR	Frank Jackson	LCB	Duane Wood
QB	Len Dawson	RCB	Dave Grayson
RB	Mack Lee Hill		-
	Jack Spikes	SS	Bobby Hunt
RB	Curtis McClinton	FS	Johnny Robinson
K	Tommy Brooker	Р	Jerrel Wilson
	ALL-STARS	S IN BOLD)

	AMERICAN FOOTBALL LEAGUE
We	stern Division

W L T Pct. San Diego 8 5 1 .615 7 7 0 .500 5 7 2 .471 Kansas City Oakland 2 11 1 .154 Denver

Eastern Division W L T Pct. Buffalo 12 2 0 .857 10 3 1 .769 5 8 1 .385 Boston N.Y. Jets Houston 4 10 0 .286

AFL Championship Buffalo 20, San Diego 7

NFL Championship Cleveland 27, Baltimore 0

NFL FOO	NATI TBAL			GUE
Western	Confe	eren	се	
	W	L	Т	Pct
Baltimore	12	2	0	.857
Green Bay	8	5	1	.615
Minnesota	8	5	1	.615
Detroit	7	5	2	.583
Los Angeles	5	7	2	.417
Chicago	5	9	0	.357
San Francisco	4	10	0	.286
Eastern (Confe	ren	се	
	W	L	Т	Pct
Cleveland	10	3	1	.769
St. Louis	9	3	2	.750
Philadelphia	6	8	0	.429
Washington	6	8	0	.429
Dallas	5	8	1	.385
Pittsburgh	5	9	0	.357
N Y Giants	2	10	2	167

TEAM STATISTICS

			CHIEFS		OPP.
TOTAL FIRST DOWNS			244		204
Rushing/Passing/Penalty			88/142/14		76/117/11
TOTAL NET YARDS			4710		3935
Avg. Per Game			336.4		281.1
Total Plays			871		856
Avg. Per Play			5.4		4.6
NET YARDS RUSHING			1839		1315
Avg. Per Game			131.4		93.9
Total Rushes			411		387
Avg. Per Play			4.5		3.4
NET YARDS PASSING			2871		2620
Avg. Per Game			205.1		187.1
Sacked/Yards Lost			44/450		28/279
Gross Yards			3321		2899
Attempts/Completions			412/228		443/218
Pct. of Completions			55.3		49.2
Had Intercepted			21		28
PUNTS/AVERAGE			78/42.6		78/40.7
PUNT RETURNS/YARDS .					32/242
KICKOFF RETURNS/YARD	S		58/1244		62/1449
PENALTIES/YARDS			56/604		47/460
FUMBLES/LOST					30/19
TOUCHDOWNS			49		38
Rushing/Passing			14/32		9/25
Defensive/Kicking Game			3/0		4/0
SAFETIES			0		0
SCORE BY PERIODS	1	2	3	4	Total
CHIEFS TOTAL	60	106	106	94	366
Opp. Total	70	72	84	80	306

INDIVIDUAL STATISTICS

	_	٠.		_
PΑ	S.	SI	N	G

	Att.	Cmp.	Yds.	Pct.	TD	Int	LG	Rating
Dawson	354	199	2879	56.2	30	18	72	89.9
E. Wilson	47	25	392	53.2	1	1	55	79.4
Beathard	9	4	50	44.4	1	2	22	59.7
Haynes	1	0	0	0.0	0	0	0	39.6
Spikes	1	0	0	0.0	0	0	0	39.6
CHIEFS TOTAL	412	228	2871	55.3	32	21	72	82.0
Opp. Total	443	218	2620	49.2	25	28	82	65.3
	PA	SS REC	EIVING					
	No.		Yds.	Av	_		LG	TD
Jackson	62		943	15			72	9
Burford	51		675	13	.2		55	7
Haynes	38		562	14			59	3
Arbanas	34		686	20			68	8
M. Hill	19		144		.6		34	2
McClinton	13		221	17			66	2
Spikes	5		17		.4		6	0
Carolan	3		54	18			25	1
Coan	2		8		.0		4	0
J. Wilson	1		11	11			11	0
CHIEFS TOTAL	228		3321	14			72	32
Opp. Total	218		2620	12	.0		82	25
		RUSHI						
	No.		Yds.	Av	-		LG	TD
Haynes	137		713		.2		80	4
M. Hill	105		567	-	.4		71	4
McClinton	72		252		.5		30	1
Spikes	34		113		.3		13	0
Dawson	39		95	_	.4		18	2
Coan	11		56		.1		37	2
Beathard	4		43	10			41	0
Jackson	2		5		.5		12	0
E. Wilson	6		5		.8		8	1
J. Wilson	1		-10	-10			-10	0
CHIEFS TOTAL	411		1839		.5		80	14
Opp. Total	387		1315	3	.4		50	9
	TE			•				

Scoring: Tommy Brooker	70 pts: 46 PATs, 8 FGs
INTs: Dave Grayson	7-187 yds., 0 TDs
Bobby Hunt	7-133 yds., 1 TD
Punting: Jerrel Wilson	-3326 yds., 42.6 avg., 70 LG
Punt Returns: Willie Mitchell	18-167 yds., 9.3 avg., 0 TDs
Kickoff Returns: Dave Gravson 3	0-679 vds 22 6 avg 0 TDs

KANSAS CITY CHIEFS



5-7-2 • 3rd AFL West • Hank Stram

				Preseason (3-2)
	0/0		44.00	, ,
	8/3	L	14-26	at San Diego 25,862
	8/9	W	17-13	BUFFALO5,721
	8/17	W	35-21	Oakland (Seattle, WA) 13,500
	8/23	W	30-16	DENVER 6,865
	8/30	L	17-23	HOUSTON (Wichita, KS) 11,000
				Regular Season (5-7-2)
	9/7	W	59-7	at Denver (Sat) (N) 21,115
	9/22	Τ	27-27	at Buffalo
	9/29	L	10-24	at San Diego 22,654
	10/6	W	28-7	HOUSTON27,801
	10/13	L	26-35	BUFFALO 25,519
	10/20	L	17-38	SAN DIEGO30,107
	10/27	L	7-28	at Houston 26,331
	11/3	L	7-10	at Oakland 18,919
	11/8	L	7-22	OAKLAND (Fri) (N) 24,897
	11/17	Τ	24-24	at Boston 17,270
	12/1	L	0-17	at N.Y. Jets 18,824
	12/8	W	52-21	DENVER 17,443
	12/14	W	35-3	BOSTON (Sat) 12,598
١	12/22	W	48-0	N.Y. JETS`
1				

REGULAR STARTERS

	OFFENSE		DEFENSE
WR	Chris Burford	LE	Bobby Bell
LT	Jim Tyrer	LT	Buck Buchanan
LG	Marvin Terrell		Paul Rochester
С	Jon Gilliam	RT	Jerry Mays
RG	Al Reynolds	RE	Mel Branch
	Curt Merz	LLB	E.J. Holub
RT	Dave Hill	MLB	Sherrill Headrick
	Charlie Diamond	RLB	Walt Corey
TE	Fred Arbanas	LCB	Duane Wood
WR	Frank Jackson		244.10 11004
QB	Len Dawson	RCB	Dave Grayson
RB	Abner Haynes	LS	Bobby Hunt
RB	Curtis McClinton	RS	Johnny Robinson
K	Tommy Brooker	Р	Jerrel Wilson
	ALL-STAR	S IN BOLD)

AMERICAN FOOTBALL LEAGUE						
Western	Divi	sion				
	W	L	Т	Pct.		
San Diego	11	3	0	.786		
Oakland	10	4	0	.714		
Kansas City	5	7	2	.471		
Denver	2	11	1	.154		
Eastern Division						
	W	L	T	Pct.		
Boston	7	6	1	.583		
Buffalo	7	6	1	.583		
Houston	6	8	0	.429		
N.Y. Jets	5	8	1	.385		

AFL Eastern Division Playoff
Boston 26, Buffalo 8
AFL Championship

San Diego 51, Boston 10 NFL Championship Chicago 14, N.Y. Giants 10



NATIONAL FOOTBALL LEAGUE

Western Conference							
	W	L	Т	Pct.			
Chicago	11	1	2	.917			
Green Bay	11	2	1	.846			
Baltimore	8	6	0	.571			
Detroit	5	8	1	.385			
Minnesota	5	8	1	.385			
Los Angeles	5	9	0	.357			
San Francisco	2	12	0	.143			
Fastern Conference							

Eastern Conference							
	W	L	Т	Pct.			
N.Y Giants	11	3	0	.786			
Cleveland	10	4	0	.714			
St. Louis	9	5	0	.643			
Pittsburgh	7	4	3	.636			
Dallas	4	10	0	.286			
Washington	3	11	0	.214			
Philadelphia	2	10	2	.167			

TEAM STATISTICS

			CHIEFS		OPP.
TOTAL FIRST DOWNS			250		228
Rushing/Passing/Penalty			94/141/15	8	33/130/15
TOTAL NET YARDS					4187
Avg. Per Game					299.1
Total Plays					856
Avg. Per Play					4.9
NET YARDS RUSHING					1558
Avg. Per Game					111.3
Total Rushes			400		397
Avg. Per Play					3.9
NET YARDS PASSING					2629
Avg. Per Game			189.4		187.8
Sacked/Yards Lost			34/332		35/300
Gross Yards			2983		2629
Attempts/Completions			439/231		428/218
Pct. of Completions			52.6		50.9
Had Intercepted					26
PUNTS/AVERAGE					70/40.2
PUNT RETURNS/YARDS .			26/259		32/345
KICKOFF RETURNS/YARD	S		47/1166		55/1322
PENALTIES/YARDS			52/605		47/411
FUMBLES /LOST			27/16		29/19
TOUCHDOWNS			46		33
Rushing/Passing			12/30		12/18
Defensive/Kicking Game					2/1
SAFETIES					2
SCORE BY PERIODS	1	2	3	4	Total
CHIEFS TOTAL	79	72	109	87	347
Opp. Total	29	107	51	76	263

INDIVIDUAL STATISTICS

	C	SI	A	-
РΑ		J.	IV	L:

	Att.	Cmp.	Yds.	Pct.	TD	Int	LG	Rating
Dawson	352	190	2389	54.0	26	19	82	77.6
E. Wilson	82	39	537	47.6	3	2	48	71.4
McClinton	2	1	33	50.0	1	0	33	135.4
Haynes	2	1	24	50.0	0	0	24	93.8
Spikes	1	0	0	0.0	0	1	0	0.0
CHIEFS TOTAL	439	231	2651	52.6	30	22	82	72.9
Opp. Total	428	218	2629	50.9	18	26	89	58.7
	PAS	SS REC	EIVING					
	No.		Yds.	Av	g.		LG	TD
Burford	68		824	12	.1		69	9
Jackson	50		785	15	.7		82	8
Arbanas	34		373	11	.0		40	6
Haynes	33	33 470		14.2			73	2
McClinton	27		301	11	.1		46	3
Spikes	11	11 125		11	11.4		30	1
Coan	2	2 35		17.5		31		0
Brooker	2	2 32		16.0		16		0
J. Wilson	2		21	10	10.5		15	0
D. Johnson	2		17	8	8.5		11	1
CHIEFS TOTAL	231	2	2983	12	.9		82	30
Opp. Total	218	2	2629	12.1		89		18
		RUSHI	NG					
	No.		Yds.	Αv	g.		LG	TD
McClinton	142		568	4	.0		36	3
Haynes	99		352	3	.6		46	4
Dawson	37		272	7	.4		43	2
Spikes	84		257	3	.1		15	2
Coan	17		100	5	.9		51	0
Jackson	3		52	17			25	1
E. Wilson	8		45		.6		21	0
J. Wilson	9		41		.6		12	0
Burford	1		10	10	.0		10	0
CHIEFS TOTAL	400	1	1697	4	.2		51	12
Opp. Total	397	1	1558	3	.9		76t	12

Scoring: Chris Burford	56 pts: 9 TDs, 1 PAT (2 pt)
INTs: Bobby Hunt	6-228 yds., 0 TDs
Punting: Jerrel Wilson	61-2628 yds., 43.1 avg., 72 LG
Punt Returns: Frank Jackson	11-95 yds., 8.6 avg., 0 TDs
Kickoff Returns: Dave Gravson	. 20-564 vds., 28.2 avg., 1 TD

1962

DALLAS TEXANS



11-3 • 1st AFL West • Hank Stram

			Preseason (2-3)	
8/4	W	13-3	Oakland (Lithonia, GA)	8,000
8/11	L	0-17	at San Diego	
8/18	W	22-6	Oakland (Midland, TX)	10,000
8/24	L	24-27 OT	Denver (Ft. Worth, TX)	18,000
8/31	L	31-34	Houston (Miami, FL)	27,530
		Reg	ular Season (11-3)	
9/8	W	42-28	BOSTON (Sat) (N)	32,000
9/23	W	26-16	at Oakland	
9/30	W	41-21	BUFFALO	25,500
10/7	L	28-32	at San Diego	23,092
10/12	W	27-7	at Boston (Fri) (N)	23,874
10/21	W	20-17	N.Y. TITANS	17,814
10/28	W	31-7	at Houston	31,750
11/4	L	6-14	HOUSTON	29,017
11/11	W	52-31	at N.Y. Titans	13,275
11/18	W	24-3	at Denver	23,523
11/25	W	35-7	OAKLAND	
12/2	L	14-23	at Buffalo	35,261
12/9	W	17-10	DENVER	19,137
12/16	W	26-17	SAN DIEGO	18,384
		AFL (Championship Game	
12/23	W	20-17 2 OT	at Houston	37,981

REGULAR STARTERS

	OFFENSE		DEFENSE
WR	Chris Burford	LE	Curt Merz
LT	Jim Tyrer	LT	Paul Rochester
LG	Marvin Terrell	RT	Jerry Mays
С	Jon Gilliam	RE	Mel Branch
RG	Al Reynolds	LLB	E.J. Holub
RT	Charlie Diamond	MLB	Sherrill Headrick
TE	Fred Arbanas	RLB	Walt Corey
WR	Frank Jackson	LCB	Duane Wood
QB	Len Dawson	RCB	Dave Grayson
RB	Abner Haynes	LS	Bobby Hunt
RB	Curtis McClinton	RS	Johnny Robinson
K	Tommy Brooker	Р	Eddie Wilson

ALL-STARS IN BOLD



	VV	_		rci.		
Dallas	11	3	0	.786		
Denver	7	7	0	.500		
San Diego	4	10	0	.286		
Oakland	1	13	0	.071		
Eastern Division						
	W	- 1	т	Dot		

	W	L	T	Pct.
Houston	11	3	0	.786
Boston	9	4	1	.692
Buffalo	7	6	1	.583
N.Y. Titans	5	9	0	.357

AFL Championship Dallas 20, Houston 17 2 OT

NFL ChampionshipGreen Bay 16, N.Y. Giants 7

		2
噩	3	
N	CL	1
Ш	D)

NATIONAL FOOTBALL LEAGUE

FOOTBALL LEAGL Western Conference

	W	L	T	Pct.			
Baltimore	12	2	0	.857			
Green Bay	8	5	1	.615			
Minnesota	8	5	1	.615			
Detroit	7	5	2	.583			
Los Angeles	5	7	2	.417			
Chicago	5	9	0	.357			
San Francisco	4	10	0	.286			
Eastern Conference							

St. Louis	9	3	2 .750
Philadelphia	6	8	0 .429
Washington	6	8	0 .429
Dallas	5	8	1 .385
Pittsburgh	5	9	0 .357
N.Y. Giants	2	10	2 .167

TEAM STATISTICS

			TEXANS	;	OPP.
TOTAL FIRST DOWNS			259		239
Rushing/Passing/Penalty	/		119/125/15		76/143/20
TOTAL NET YARDS			4862		3951
Avg. Per Game			347.3		282.2
Total Plays			840		848
Avg. Per Play			5.8		4.7
NET YARDS RUSHING .			2407		1250
Avg. Per Game			171.9		89.3
Total Rushes			479		351
Avg. Per Play			5.0		3.6
NET YARDS PASSING			2455		2701
Avg. Per Game			175.4		192.9
Sacked/Yards Lost			37/369		27/252
Gross Yards			2824		2953
Attempts/Completions .			322/195		469/239
Pct. of Completions			60.6	i	51.0
Had Intercepted			17		32
PUNTS/AVERAGE			54/36.1		55/41.1
PUNT RETURNS/YARDS			27/236	i	26/219
KICKOFF RETURNS/YARI	OS		37/955		72/1592
PENALTIES/YARDS			66/644		74/650
FUMBLES/LOST			26/14		32/17
TOUCHDOWNS			50		29
Rushing/Passing			21/29		14/13
Defensive/Kicking Game			0/0		1/1
SAFETIES					0
SCORE BY PERIODS	1	2	3	4	Total
TEXANS TOTAL	103	96	61	129	389
Opp. Total	45	72	59	57	233

INDIVIDUAL STATISTICS

PASSING

		PASSII	VG						
	Att.	Cmp.	Yds.	Pct.	TD	Int	LG	Rating	
Dawson	310	189	2759	61.0	29	17	92	98.4	
Wilson	11	6	65	54.5	0	0	22	72.1	
Haynes	1	0	0	0.0	0	0	0	39.6	
TEXANS TOTAL	322	195	2455	60.6	29	17	92	92.3	
Opp. Total	469	239	2701	51.0	13	32	62	49.6	
	PA	SS REC	EIVING						
	No.		Yds.	Αv].		LG	TD	
Burford	45		645	14	.4		49	12	
Haynes	39		573	14	.7		78	6	
Arbanas	29		469	16	.2		47	6	
McClinton	29		333	11	.5		24	0	
Miller	23		277	12			39	0	
Jackson	10		177	17.7		62		1	
Spikes	10		132	13.2		35		1	
Saxton	5		64	12.8		33		0	
Brooker	4		138	34.5		92		3	
Robinson	1		16	16.0		16		0	
TEXANS TOTAL	195	2	2824	14.5		92		29	
Opp. Total	239	2	2701	11	.3		62	13	
		RUSHI	NG						
	No.		Yds.	Αv	•		LG	TD	
Haynes	221	1	049		.8		71	13	
McClinton	111		604		.4		69	2	
Dawson	38		252	-	.6		22	3	
Jackson	47		251	-	.3		35	3	
Spikes	57		232		.1		17	0	
Burford	1		13	13			13	0	
Wilson	1		5				5	0	
Saxton	3		1	0	.3		9	0	
TEXANS TOTAL	479		2407	-	.0		71	21	
Opp. Total	351	1	250	3	.6		49	16	
TEAM I EADEDS									

Scoring: Abner Haynes	114 pts: 19 TDs, 0 PATs
INTs: Bobby Hunt	8-101 yds., 0 TDs
Punting: Eddie Wilson	47-1691 yds., 36.0 avg., 52 LG
Punt Returns: Frank Jackson	11-117 yds., 10.6 avg., 0 TDs
Kickoff Returns: Dave Grayson	18-535 yds., 29.7 avg., 0 TDs



DALLAS TEXANS



6-8 • 2nd AFL West • Hank Stram

				Preseason (4-1)
	8/5	W	39-28	N.Y. Titans (Cobb Stadium, Dallas). 20,500
	8/12	W	31-13	Denver (Midland, TX) 10,000
	8/18	W	35-26	at Buffalo
	8/25	W	29-27	Denver (Ft. Worth, TX) 20,000
	9/3	L	10-31	at San Diego
				Regular Season (6-8)
	9/10	L	10-26	SAN DIEGO 24,500
	9/24	W	42-35	at Oakland 6,700
	10/1	W	26-21	HOUSTON 28,000
	10/8	W	19-12	at Denver
	10/15	L	24-27	at Buffalo 20,678
	10/22	L	7-38	at Houston 23,228
	10/29	L	17-18	BOSTON 20,500
	11/3	L	21-28	at Boston (Fri) (N) 25,063
	11/12	L	20-30	BUFFALO 15,000
	11/19	L	14-24	at San Diego 33,788
	11/26	W	43-11	OAKLAND 14,500
	12/3	L	7-28	at N.Y. Titans 14,117
	12/10	W	49-21	DENVER 8,000
	12/17	W	35-24	N.Y. TITANS 12,500
ı				

REGULAR STARTERS

	OFFENSE		DEFENSE
WR	Chris Burford	LE	Paul Miller
LT	Charlie Diamond	LT	Paul Rochester
LG	Sid Fournet	RT	Ray Collins
С	Jim Barton	RE	Mel Branch
RG	Bill Krisher	LLB	E.J. Holub
RT	Jerry Cornelison	MLB	Sherrill Headrick
TE	,	RLB	Smokey Stover
	Max Boydstrum	RLB	Walt Corey
QB	Cotton Davidson	LCB	Duane Wood
LHB	Abner Haynes	RCB	David Webster
FB	Jack Spikes	LS	Don Flynn
RHB	Johnny Robinson	RS	Jimmy Harris
K	Jack Spikes	Р	Cotton Davidson
	ALL-STAR	S IN BOLL	ס

AMERICAN FOOTBALL LEAGUE								
Wester	n Divi	sior	1					
San Diego Dallas Denver Oakland Easter	6 3 2	12	0 ,429 0 .214 0 .143	Gree Detro Balti Chic San				
	W	L	T Pct.	Los				
Houston Boston		3 4	1 .769 1 .692	Minn				
N.Y. Titans	7	7	0 .500	N.Y				
Buffalo	6	8	0 .429	Phila				
AFL Championship Houston 10, San Diego 3 NFL Championship Green Bay 37, N.Y. Giants 0								

NATIONAL FOOTBALL LEAGUE

Western Conference W L T Pct.

	W	L	-	Pct.	
Green Bay	11	3	0	.786	
Detroit	8	5	1	.615	
Baltimore	8	6	0	.571	
Chicago	8	6	0	.571	
San Francisco	7	6	1	.538	
Los Angeles	4	10	0	.286	
Minnesota	3	11	0	.214	
Eastern 0	Confe	rend	се		
	W	L	T	Pct.	
N.Y Giants	10	3	1	.769	
Dhiladalahia	10	1	Λ	711	

Eastern Conference								
	W	L	Т	Pct.				
N.Y Giants	10	3	1	.769				
Philadelphia	10	4	0	.714				
Cleveland	8	5	1	.615				
St. Louis	7	7	0	.500				
Pittsburgh	6	8	0	.429				
Dallas	4	9	1	.308				
Washington	1	12	1	.077				

TEAM STATISTICS

			TEXANS		OPP.
TOTAL FIRST DOWNS			247		248
Rushing/Passing/Penalty.			. 112/122/13	8	39/139/20
TOTAL NET YARDS					4302
Avg. Per Game			339.9		307.3
Total Plays					884
Avg. Per Play					4.9
NET YARDS RUSHING					1525
Avg. Per Game			155.9		108.9
Total Rushes			439		410
Avg. Per Play			5.0		3.7
NET YARDS PASSING			2576		3077
Avg. Per Game			184.0		219.8
Sacked/Yards Lost			24/239		34/300
Gross Yards			2815		3377
Attempts/Completions			399/177		439/219
Pct. of Completions			44.4		49.9
Had Intercepted					25
PUNTS/AVERAGE					63/41.7
PUNT RETURNS/YARDS			26/219		17/176
KICKOFF RETURNS/YARDS			53/1465		65/1249
PENALTIES/YARDS			89/875		62/619
FUMBLES/LOST			32/18		31/18
TOUCHDOWNS			45		44
Rushing/Passing			23/18		18/21
Defensive/Kicking Game .					2/3
SAFETIES					0
SCORE BY PERIODS	1	2	3	4	Total
TEXANS TOTAL	77	87	87	83	334
Opp. Total	36	127	41	139	343

INDIVIDUAL STATISTICS

	SS	

		PASSII	VG						
	Att.	Cmp.	Yds.	Pct.	TD	Int	LG	Rating	
Davidson	330	151	2445	45.8	17	23	71	59.3	
Duncan	67	25	361	37.3	1	3	47	41.9	
Jackson	2	1	9	50.0	0	1	9	22.9	
TEXANS TOTALS	399	177	2576	44.4	18	27	71	52.7	
Opp. Total	439	219	2777	49.9	20	25	80	61.6	
	PAS	SS REC	EIVING						
	No.		Yds.	Αv].		LG	TD	
Burford	51		850	16	.7		54	5	
Robinson	35		601	17	.2		71	5	
Haynes	34		558	16	.4		69	3	
Dickinson	14		209	14	.9		48	2	
Jackson	13		171	13	.2		52	2	
Boydston	12		167	13	.9		24	1	
Spikes	8	8 136		17.0		46		0	
Romeo	7		89	12.7		20		0	
Pricer	2		21	10.5			11	0	
Barnes	1		13	13.0		13		0	
TEXANS TOTALS	177	2	815	14.6		71		18	
Opp. Total	219	2	2777	12.7		80		20	
		RUSHI	NG						
	No.		Yds.	Αv].		LG	TD	
Haynes	179		841	4	.7		59	9	
Jackson	65		386	5.9			49	3	
Spikes	39		334	8	.6		74	5	
Dickinson	71		263	3	.7		65	3	
Robinson	52		200	3	.9		45	2	
Davidson	21		123	5	.9		40	1	
Duncan	5		42	8	.5		19	0	
Pricer	5		13		.6		5	0	
Gilliam	1		-6	-6	.0		-6	0	
Burford	1		-13	-13	.0		-13	0	
TEXANS TOTALS	439	2	183	4	.9		74	23	
Opp. Total	410	1	525	3	.7		87t	18	
TEAM LEADERS									

Scoring: Jack Spikes	54 pts: 5 TDs, 10 PATs, 4 FGs
INTs: David Webster	5-50 yds., 0 TDs
Punting: Cotton Davidson	61-2479 yds., 40.6 avg., 62 LG
Punt Returns: Abner Haynes	. 19-196 yds., 10.3 avg., 0 TDs
Kickoff Returns: Dave Grayson	. 16-453 yds., 28.3 avg., 0 TDs

DALLAS TEXANS



8-6 • 2nd AFL West • Hank Stram

	Preseason (6-0)									
	7/31	W	20-13	at Oakland 13,000						
	8/6	W	27-10	Houston (Tulsa, OK) 12,000						
	8/14	W	24-14	at Boston						
	8/20	W	38-14	N.Y. Titans (Abilene, TX) 8,000						
	8/27	W	48-0	Denver (Little Rock, AR) 5,500						
	9/2	W	24-3	HOUSTON 51,000						
				Regular Season (8-6)						
	9/10	L	20-21	at L.A. Chargers (Sat) (N) 17,724						
	9/16	W	34-16	at Oakland (Fri) (N) 8,021						
	9/25	W	17-0	L.A. CHARGERS 42,000						
	10/2	L	35-37	N.Y. TITANS 37,500						
	10/9	L	19-20	OAKLAND 21,000						
	10/16	L	10-20	at Houston 19,026						
	10/30	W	17-14	at Denver 13,102						
	11/6	W	45-28	at Buffalo 19,610						
	11/13	W	34-7	DENVER 21,000						
	11/18	L	14-42	at Boston (Fri) (N) 14,721						
	11/24	L	35-41	at N.Y. Titans (Thur)(Thnks) 14,344						
	12/4	W	24-0	HOUSTON 20,000						
	12/11	W	34-0	BOSTON 12,000						
I	12/18	W	24-7	BUFFALO 18,000						
ı										

REGULAR STARTERS

	OFFENSE		DEFENSE
WR	Chris Burford	LE	Paul Miller
LT	Charlie Diamond	LT	Walter (Buffalo) Napier
LG	Sid Fournet	RT	Ray Collins
С	Jim Barton	RE	Mel Branch
RG	Bill Krisher	LLB	Ted Greene
RT	Jerry Cornelison	MLB	Sherrill Headrick
TE	Bob Bryant	RLB	Smokey Stover
	Max Boydstrum		Walt Corey
QB	Cotton Davidson	LCB	Duane Wood
LHB	Abner Haynes	RCB	David Webster
FB	Jack Spikes	LS	Don Flynn
RHB	Johnny Robinson	RS	Jimmy Harris
K	Jack Spikes	P	Cotton Davidson
	ALL-AFL	IN BOLI	D*

*As selected by The Sporting News. No AFL All-Star game was played following the league's initial season in 1960.



AMERICAN

Houston 24, L.A. Chargers 16

NFL Championship Philadelphia 17, Green Bay 13



NATIONAL FOOTBALL LEAGUE

Western Conference

	W	L	Τ	Pct.				
Green Bay	8	4	0	.667				
Detroit	7	5	0	.583				
San Francisco	7	5	0	.583				
Baltimore	6	6	0	.500				
Chicago	5	6	1	.455				
L.A. Rams	4	7	1	.364				
Dallas	0	11	1	.000				
Eastern Conference								

	W	L	T Pct.
Philadelphia	10	2	0 .833
Cleveland	8	3	1 .727
N.Y. Giants	6	4	2 .600
St. Louis	6	5	1 .545
Pittsburgh	5	6	1 .455
Washington	1	9	2 .100

TEAM STATISTICS

			TEXANS		OPP.
TOTAL FIRST DOWNS				_	253
Rushing/Passing/Penalty .			119/136/17	7	6/147/30
TOTAL NET YARDS					3982
Avg. Per Game					284.4
Total Plays					924
Avg. Per Play					4.3
NET YARDS RUSHING			1814		980
Avg. Per Game					70.0
Total Rushes			483		421
Avg. Per Play			3.8		2.3
*NET YARDS PASSING			2634		2644
Avg. Per Game					188.9
Yards Lost Att. to Pass			197		358
Gross Yards			2831		3002
Attempts/Completions			. 435/209		503/261
Pct. of Completions			48.0		51.9
Had Intercepted			19		32
PUNTS/AVERAGE			61/39.3		79/36.9
PUNT RETURNS/YARDS			33/496		27/151
KICKOFF RETURNS/YARDS			41/845		55/1330
PENALTIES/YARDS			80/743		59/569
FUMBLES/LOST			30/18		34/16
TOUCHDOWNS			46		35
Rushing/Passing					14/19
Defensive/Kicking Game .					1/1
SAFETIES					0
SCORE BY PERIODS	1	2	3	4	Total
TEXANS TOTAL	61	106	68	127	362
Opp. Total	69	68	59	57	253
*Reflects vards lost attempting	a to nas	s			

*Reflects yards lost attempting to pass.

INDIVIDUAL STATISTICS

D4	00		_
PA	SS	W	J

	Att.	Cmp.	Yds.	Pct.	TD	Int	LG	Rating
Davidson	379	179	2474	47.2	15	16	74	64.5
Enis	54	30	357	55.6	1	2	39	66.9
Haynes	1	0	0	0.0	0	0	0	39.6
Robinson	1	0	0	0.0	0	1	0	0.0
TEXANS TOTALS	435	209	2831	48.0	16	19	74	63.2
Opp. Total	406	209	2703	51.5	11	27	46	83.8
	PA	SS REC	EIVING					
	No.		Yds.	Av	g.		LG	TD
Haynes	55		576	10	.5		34	3
Burford	46		789	17	.2		57	5
Robinson	41		611	14	.9		74	4
Boydston	29		357	12	.3		25	3
Spikes	11		158	14	14.4		25	0
Johnson	10 174		17	17.4		36	1	
Bernet	4 49		12	12.3		15	0	
Dickinson	3	3 38		12.7		21		0
Davidson	1		-1	-1.0		-1		0
TEXANS TOTALS	209	2	2831	13.5		74		16
Opp. Total	261	3	3002	11	.5		46	19
		RUSHI	NG					
	No.		Yds.	Av	g.		LG	TD
Haynes	156		875	-	.6		67	9
Robinson	98		458		.7		49	4
Spikes	115		457		.0		36	5
Dickinson	35		143		.1		31	1
Johnson	23		43		.9		8	1
*Enis	12		-12	-1			11	3
*Davidson	31		-122	-3			7	1
Others	13		-28	-2			_	0
TEXANS TOTALS	483	1	1814	3	.8		67	24
Opp. Total	421		980	2	.3		33	14
*Vordo last attempting to no	/	ale vare	la\ar		م اما		antin ra	rushina

*Yards lost attempting to pass (sack yards) were counted as negative rushing yards during the AFL's inaugural season.

ı	- 1	
l		Scoring: Jack Spikes
l		INTs: David Webster
l		Punting: Cotton Davidson
l		Punt Returns: Abner Haynes
	Į	Scoring: Jack Spikes. 104 pts: 5 TDs, 35 PATs, 13 FGs INTs: David Webster. 6-156 yds., 2 TDs Punting: Cotton Davidson. 58-2287 yds., 39.4 avg., 62 LG Punt Returns: Abner Haynes. 14-215 yds., 15.4 avg., 0 TDs Kickoff Returns: Abner Haynes. 19-434 yds., 22.8 avg., 0 TDs

ALL-TIME REVIEW

	YEAR-BY-YEAR RESULTS										
Year	Rec.	Head Coach	Divis	sion Finish	Year	Rec.	Head Coach	Divis	sion Finish		
1960	8-6	Hank Stram	2nd	AFL West	1988	4-11-1	l Frank Gansz	5th	AFC West		
1961	6-8	Hank Stram	2nd	AFL West	1989	8-7-1	Marty Schottenheimer	2nd	AFC West		
1962	11-3	Hank Stram	1st	AFL West	1990	11-5	Marty Schottenheimer	2nd	AFC West		
1963	5-7-2	Hank Stram	3rd	AFL West	1991	10-6	Marty Schottenheimer	2nd	AFC West		
1964	7-7	Hank Stram	2nd	AFL West	1992	10-6	Marty Schottenheimer	2nd	AFC West		
1965	7-5-2	Hank Stram	3rd	AFL West	1993	11-5	Marty Schottenheimer	1st	AFC West		
1966	11-2-1	Hank Stram	1st	AFL West	1994	9-7	Marty Schottenheimer	2nd	AFC West		
1967	9-5	Hank Stram	2nd	AFL West	1995	13-3	Marty Schottenheimer	1st	AFC West		
1968	12-2	Hank Stram	1st	AFL West	1996	9-7	Marty Schottenheimer	2nd	AFC West		
1969	11-3	Hank Stram	2nd	AFL West	1997	13-3	Marty Schottenheimer	1st	AFC West		
1970	7-5-2	Hank Stram	2nd	AFC West	1998	7-9	Marty Schottenheimer	4th	AFC West		
1971	10-3-1	1Hank Stram	1st	AFC West	1999	9-7	Gunther Cunningham	2nd	AFC West		
1972	8-6	Hank Stram	2nd	AFC West	2000	7-9	Gunther Cunningham	3rd	AFC West		
1973	7-5-2	Hank Stram	2nd	AFC West	2001	6-10	Dick Vermeil	4th	AFC West		
1974	5-9	Hank Stram	3rd	AFC West	2002	8-8	Dick Vermeil	4th	AFC West		
1975	5-9	Paul Wiggin	3rd	AFC West	2003	13-3	Dick Vermeil	1st	AFC West		
1976	5-9	Paul Wiggin	4th	AFC West	2004	7-9	Dick Vermeil	3rd	AFC West		
1977	2-12	Paul Wiggin (1-6)	5th	AFC West	2005	10-6	Dick Vermeil	2nd	AFC West		
		Tom Bettis (1-6)*			2006	9-7	Herm Edwards	2nd	AFC West		
1978	4-12	Marv Levy	5th	AFC West	2007	4-12	Herm Edwards	3rd	AFC West		
1979	7-9	Marv Levy	5th	AFC West	2008	2-14	Herm Edwards	4th	AFC West		
1980	8-8	Marv Levy	3rd	AFC West	2009	4-12	Todd Haley	4th	AFC West		
1981	9-7	Marv Levy	3rd	AFC West	2010	10-6	Todd Haley	1st	AFC West		
1982	3-6	Marv Levy	4th	AFC West	2011	7-9	Todd Haley (5-8)	4th	AFC West		
1983	6-10	John Mackovic	5th	AFC West			Romeo Crennel (2-1)**			
1984	8-8	John Mackovic	4th	AFC West	2012	2-14	Romeo Crennel	4th	AFC West		
1985	6-10	John Mackovic	5th	AFC West	2013	11-5	Andy Reid	2nd	AFC West		
1986	10-6	John Mackovic	2nd	AFC West	2014	9-7	Andy Reid	2nd	AFC West		
1987	4-11	Frank Gansz	5th	AFC West			Andy Reid	2nd	AFC West		
					2016	12-4	Andy Reid	1st	AFC West		
						•	iced Wiggin after sev	_			
					**Cre	nnel re	eplaced Haley after 1	3 gam	nes in '11.		

L-TI	ME A	TTEND	ANCE		
E			ROAD A	TTENDANCE	
ason	Total	Year		Regular Season	Total
1	222 500	1060	40 E00	110 221	150 001

		TTENDANCE					
		TTENDANCE				TTENDANCE	
Year		Regular Seaso		Year		Regular Season	
1960	51,000	171,500	222,500	1960	49,500	110,321	159,821
1961	20,500	123,000	143,500	1961	78,608	138,111	216,719
1962	(none)	155,409	155,409	1962	92,085	163,727	255,812
1963	12,856	150,567	163,423	1963	50,362	151,391	201,753
1964	28,653	126,881	155,534	1964	65,806	175,302	241,108
1965	28,289	150,449	178,738	1965	39,299	219,668	258,967
1966	25,270	259,071	284,341	1966	90,175	248,153	338,328
1967	33,041	315,006	348,047	1967	176,813	277,459	454,272
1968	91,231	338,911	430,142	1968	122,233	282,863	405,096
1969	75,300	345,519	420,819	1969	151,825	312,502	464,327
1970	38,341	354,481	392,822	1970	333,210	355,837	689,047
1971	111,796	351,705	463,501	1971	161,265	417,131	578,396
1972	312,428	509,291	821,719	1972	98,976	424,802	523,778
1973	282,747	459,519	742,266	1973	106,954	344,453	451,407
1974	167,384	413,714	581,098	1974	88,716	320,672	409,388
1975	148,068	424,265	572,333	1975	110,785	325,951	436,736
1976	120,281	378,011	498,292	1976	79,098	326,374	405,472
1977	121,931	357,393	479,324	1977	85,572	369,485	455,057
1978	81,976	342,863	424,839	1978	93,496	432,554	526,050
1979	76,792	451,583	528,375	1979	93,572	414,784	508,356
1980	77,934	410,486	488,420	1980	68,687	397,275	465,962
1981	83,649	506,634	590,283	1981	69,384	455,301	524,685
1982	82,205	123,042	205,247	1982	86,511	290,799	377,310
1983	66,955	379,794	446,749	1983	98,973	414,394	513,367
1984	67,304	396,051	463,355	1984	52,944	483,068	536,012
1985	73,780	360,158	433,938	1985	77,616	452,300	529,916
1986	69,978	385,335	455,313	1986	78,250	470,670	548,920
1987	83,051	282,018	365,069	1987	116,326	375,074	491,400
1988	68,830	406,249	475,079	1988	55,730	415,291	471,021
1989	77,925	487,056	564,981	1989	119,871	448,002	567,873
1990	83,254	560,193	643,447	1990	105,722	446,789	552,511
1991 1992	113,358	598,094 584,034	711,452	1991	86,391	483,397	569,788
	137,038 146,580	581,924	718,962	1992	92,454	451,620	544,074
1993 1994	145,846	606,222 613,870*	752,802 759,716	1993	98,567	511,814	610,381
1995	147,036	625,936*	772,972	1994 1995	136,499	544,122	680,621
1996	151,499	610,617*	762,116	1995	76,971	511,326	588,297 559,174
1997	149,698	610,192*	759,890	1990	96,239 119,147	462,935 532,485	651,632
1998	140,580	589,038**	729,618	1998	146,670	516,071	662,741
1999	151,444	629,545**	780,989	1999	102,937	495,686	598,623
2000	151,802	631,365	783,167	2000	132,283	483,907	616,190
2001	153,348	617,488	770,836	2000	114,086	503.189	617,275
2002	146,916	625,503	772,419	2001	112,147	540,674	652,821
2003	149,464	627,840	777,304	2003	127.591	536,032	663,623
2004	151,514	623,008	774,522	2004	137,633	527,720	665,353
2005	150,331	623,325	773,656	2005	128,905	557,385	686,290
2006	145,197	623,275	768,472	2006	146,332	544,237	690,569
2007	142,500	614,217	756,717	2007	135.025	529.454	664,479
2008	135,889	592,622	728,511	2008	120,940	549,606	670,546
2009	131,334	540,114	671,448	2009	109,398	509,419	618,817
2010	128,652	541,380	670,032	2010	107,112	528,400	635,512
2011	135,374	576,659	712,033	2011	138,245	530,547	668,792
2012	128,082	548,070	676,152	2012	121,271	491,973	613,244
2013	129,487	602,877	732,364	2013	123,932	515,130	639,062
2014	144,393	599,743	744,136	2014	144,094	527,508	671,602
2015	141,728	602,228^	743,956	2015	99,929	528,579	628,508
2016	139,971	587,624	727,595	2016	142,463	528,590	671,053
TOTALS	6,351,810		32,470,740	TOTALS	6,195,625		0,097,934

HOME PLAYOFF GAMES: 1971 - Miami (50,374); 1991-L.A. Raiders (75,827); 1993-Pittsburgh (74,515); 1995 - Indianapolis (77,594); 1997 - Denver (76,965); 2003 - Indianapolis (79,159); 2010 -Baltimore (72,190) 2016 - Pittsburgh (75,678). TOTAL HOME PLAYOFF ATTENDANCE:

582,302 SUPER BOWL I ATTENDANCE (Jan. 15, 1967): 61.946

SUPER BOWL IV ATTENDANCE (Jan. 11, 1970):

TOTAL 26-GAME PLAYOFF ATTENDANCE: 1,719,749

*Led NFL **Led NFL in paid attendance
Note: Paid attendance became NFL standard in

'98. ^Includes game at London's Wembley Stadium

AWAY PLAYOFF GAMES: 1962 - Houston (37,981);

1966 - Buffalo (42,080); 1968 - Oakland (54,444); 1969 - N.Y. Jets (62,977); Oakland (54,443); 1986 - N.Y. Jets (69,307); 1990 - Miami

(67,276); 1991 - Buffalo (80,182); 1992 - San Diego (58,278);

1993 - Houston (64,011); Buffalo (76,642); 1994 - Miami (67,487); 2006 - Indianapolis

(57,215); 2013 - Indianapolis (63,551); 2015 - Houston (71,800); New England (66.829)

TÒTÁL AWAY PLAYOFF ATTENDANCE: 994,503

ATTENDANCE RECORDS

LARGEST CROWD - REGULAR SEASON

Home – Chiefs vs. Seattle October 2, 2000 – 82,893* Chiefs vs. Oakland November 5, 1972 – 82,094 Road – Chiefs at Cleveland October 8, 1972 – 83,819

LARGEST CROWD - POSTSEASON

LARGEST CROWD - PRESEASON

Chiefs vs. Vikings at New Orleans January 11, 1970 – 80,998 Chiefs vs. Dallas at Arrowhead September 2, 1972 – 79,592

*Arrowhead Stadium Attendance: 78,502; Kauffman Stadium Attendance: 4,391

REGULAF	R SEASON HOME/ROAD F	RECORDS
	HOME RECORD	
Year W L T Pct.	Year W L T Pct.	Year W L T Pct.
1960 5 2 0 .714	1979 3 5 0 .375	1999 6 2 0 .750
1961 4 3 0 .571	1980 3 5 0 .375	2000 5 3 0 .625
1962 6 1 0 .857	1981 5 3 0 .625	2001 3 5 0 .375
1963 4 3 0 .571	1982 2 2 0 .500	2002 6 2 0 .750
1964 4 3 0 .571	1983 5 3 0 .625	2003 8 0 0 1.000
1965 5 2 0 .714	1984 5 3 0 .625	2004 4 4 0 .500
1966 4 2 1 .643	1985 5 3 0 .625	2005 7 1 0 .875
1967 4 3 0 .571	1986 6 2 0 .750	2006 6 2 0 .750
1968 6 1 0 .857	1987 3 4 0 .429 1988 4 4 0 .500	2007 2 6 0 .250 2008 1 7 0 .125
1969 6 1 0 .857 1970 4 1 2 .727		
1970 4 1 2 .727 1971 7 0 0 1.000	1989 5 3 0 .625 1990 6 2 0 .750	2009 1 7 0 .125 2010 7 1 0 .875
1972 3 4 0 .429	1991 6 2 0 .750	2010
1973 5 1 1 .786	1992 7 1 0 .875	2012 1 7 0 .125
1974 1 6 0 .143	1993 7 1 0 .875	2013 5 3 0 .625
1975 3 4 0 .429	1994 5 3 0 .625	2014 6 2 0 .750
1976 1 6 0 .143	1995 8 0 0 1.000	2015* 6 2 0 .750
1977 1 6 0 .143	1996 5 3 0 .625	2016 6 2 0 .750
1978 3 5 0 .375	1997 8 0 0 .000	*Includes International Series Game
'	1998 5 3 0 .625	Includes International Series Game
	ROAD RECORD	
Year W L T Pct.	Year W L T Pct.	Year W L T Pct.
1960 3 4 0 .429	1979 4 4 0 .500	1998 2 6 0 .250
1961 2 5 0 .286	1980 5 3 0 .625	1999 3 5 0 .375
1962 5 2 0 .714	1981 4 4 0 .500	2000 2 6 0 .250
1963 1 4 2 .286	1982 1 4 0 .286	2001 3 5 0 .375
1964 3 4 0 .429	1983 1 7 0 .125	2002 2 6 0 .250
1965 2 3 2 .429	1984 3 5 0 .375	2003 5 3 0 .625
1966 7 0 0 1.000	1985 1 7 0 .125	2004 3 5 0 .375
1967 5 2 0 .714	1986 4 4 0 .500	2005 3 5 0 .375
1968 6 1 0 .857	1987 1 7 0 .125	2006 3 5 0 .375
1969 5 2 0 .714	1988 0 7 1 .063	2007 2 6 0 .250
1970 3 4 0 .429	1989 3 4 1 .438	2008 1 7 0 .125
1971 3 3 1 .500	1990 5 3 0 .625	2009 3 5 0 .375
1972 5 2 0 .714	1991 4 4 0 .500	2010 3 5 0 .375
1973 2 4 1 .357 1974 4 3 0 .571	1992 3 5 0 .375 1993 4 4 0 .500	2011 4 4 0 .500
1974 4 3 0 .571 1975 2 5 0 .286	1993 4 4 0 .500 1994 4 4 0 .500	2012 1 7 0 .125 2013 6 2 0 .750
1976 4 3 0 .571	1995 5 3 0 .625	2013 6 2 0 .730
1977 1 6 0 .143	1996 4 4 0 .500	2015 5 3 0 .625
1978 1 7 0 .125	1997 5 3 0 .625	2016 6 2 0 .750
10.0 1 7 0 .120	.007	
	57-YEAR TOTALS	
l w	L T Pct.	W L T Pct.
Home Games		
Road Games	"	
Regular Season Totals 447		
Regular and Postseason Totals 456		
1		

ATTENDANCE RECORDS

LARGEST CROWD - REGULAR SEASON

Home – Chiefs vs. Seattle October 2, 2000 – 82,893* Chiefs vs. Oakland November 5, 1972 – 82,094 Road – Chiefs at Cleveland October 8, 1972 – 83,819

LARGEST CROWD - POSTSEASON

LARGEST CROWD - PRESEASON

Chiefs vs. Vikings at New Orleans January 11, 1970 – 80,998 Chiefs vs. Dallas at Arrowhead September 2, 1972 – 79,592

*Arrowhead Stadium Attendance: 78,502; Kauffman Stadium Attendance: 4,391

REGULAF	R SEASON HOME/ROAD F	RECORDS
	HOME RECORD	
Year W L T Pct.	Year W L T Pct.	Year W L T Pct.
1960 5 2 0 .714	1979 3 5 0 .375	1999 6 2 0 .750
1961 4 3 0 .571	1980 3 5 0 .375	2000 5 3 0 .625
1962 6 1 0 .857	1981 5 3 0 .625	2001 3 5 0 .375
1963 4 3 0 .571	1982 2 2 0 .500	2002 6 2 0 .750
1964 4 3 0 .571	1983 5 3 0 .625	2003 8 0 0 1.000
1965 5 2 0 .714	1984 5 3 0 .625	2004 4 4 0 .500
1966 4 2 1 .643	1985 5 3 0 .625	2005 7 1 0 .875
1967 4 3 0 .571	1986 6 2 0 .750	2006 6 2 0 .750
1968 6 1 0 .857	1987 3 4 0 .429 1988 4 4 0 .500	2007 2 6 0 .250 2008 1 7 0 .125
1969 6 1 0 .857 1970 4 1 2 .727		
1970 4 1 2 .727 1971 7 0 0 1.000	1989 5 3 0 .625 1990 6 2 0 .750	2009 1 7 0 .125 2010 7 1 0 .875
1972 3 4 0 .429	1991 6 2 0 .750	2010
1973 5 1 1 .786	1992 7 1 0 .875	2012 1 7 0 .125
1974 1 6 0 .143	1993 7 1 0 .875	2013 5 3 0 .625
1975 3 4 0 .429	1994 5 3 0 .625	2014 6 2 0 .750
1976 1 6 0 .143	1995 8 0 0 1.000	2015* 6 2 0 .750
1977 1 6 0 .143	1996 5 3 0 .625	2016 6 2 0 .750
1978 3 5 0 .375	1997 8 0 0 .000	*Includes International Series Game
'	1998 5 3 0 .625	Includes International Series Game
	ROAD RECORD	
Year W L T Pct.	Year W L T Pct.	Year W L T Pct.
1960 3 4 0 .429	1979 4 4 0 .500	1998 2 6 0 .250
1961 2 5 0 .286	1980 5 3 0 .625	1999 3 5 0 .375
1962 5 2 0 .714	1981 4 4 0 .500	2000 2 6 0 .250
1963 1 4 2 .286	1982 1 4 0 .286	2001 3 5 0 .375
1964 3 4 0 .429	1983 1 7 0 .125	2002 2 6 0 .250
1965 2 3 2 .429	1984 3 5 0 .375	2003 5 3 0 .625
1966 7 0 0 1.000	1985 1 7 0 .125	2004 3 5 0 .375
1967 5 2 0 .714	1986 4 4 0 .500	2005 3 5 0 .375
1968 6 1 0 .857	1987 1 7 0 .125	2006 3 5 0 .375
1969 5 2 0 .714	1988 0 7 1 .063	2007 2 6 0 .250
1970 3 4 0 .429	1989 3 4 1 .438	2008 1 7 0 .125
1971 3 3 1 .500	1990 5 3 0 .625	2009 3 5 0 .375
1972 5 2 0 .714	1991 4 4 0 .500	2010 3 5 0 .375
1973 2 4 1 .357 1974 4 3 0 .571	1992 3 5 0 .375 1993 4 4 0 .500	2011 4 4 0 .500
1974 4 3 0 .571 1975 2 5 0 .286	1993 4 4 0 .500 1994 4 4 0 .500	2012 1 7 0 .125 2013 6 2 0 .750
1976 4 3 0 .571	1995 5 3 0 .625	2013 6 2 0 .730
1977 1 6 0 .143	1996 4 4 0 .500	2015 5 3 0 .625
1978 1 7 0 .125	1997 5 3 0 .625	2016 6 2 0 .750
10.0 1 7 0 .120	.007	
	57-YEAR TOTALS	
l w	L T Pct.	W L T Pct.
Home Games		
Road Games 185	"	
Regular Season Totals 447		
Regular and Postseason Totals 456		
1		

	CHIEFS VS. AFC WEST										
Year	Den	Oak/L.A.	S.D.	Sea	Home	Road	Total				
1970	1-1	0-1-1	1-1	_	2-0-1	0-3	2-3-1				
1971	2-0	1-0-1	1-1	_	3-0	1-1-1	4-1-1				
1972	2-0	1-1	1-1	_	2-1	2-1	4-2				
1973	1-1	1-1	2-0	_	3-0	1-2	4-2				
1974	1-1	0-2	1-1	_	0-3	2-1	2-4				
1975	1-1	1-1	1-1	_	1-2	1-2	3-3				
1976	0-2	0-2	1-1	_	0-3	*2-2	*2-5				
1977	0-2	0-2	1-1	0-1	0-4	1-2	1-6				
1978	0-2	0-2	1-1	0-2	1-3	0-4	1-7				
1979	0-2	2-0	0-2	2-0	2-2	2-2	4-4				
1980	2-0	1-1	0-2	1-1	1-3	3-1	4-4				
1981	1-1	2-0	0-2	2-0	3-1	2-2	5-3				
1982	1-0	0-1	1-0	0-0	1-1	1-0	2-1				
1983	1-1	0-2	0-2	1-1	2-2	0-4	2-6				
1984	1-1	0-2	2-0	1-1	3-1	1-3	4-4				
1985	0-2	1-1	1-1	1-1	3-1	0-4	3-5				
1986	1-1	1-1	2-0	1-1	3-1	2-2	5-3				
1987	0-2	1-1	1-1	1-1	3-1	0-4	3-5				
1988	1-1	0-2	0-2	1-1	2-2	0-4	2-6				
1989	0-2	1-1	0-2	2-0	2-2	1-3	3-5				
1990	1-1	2-0	2-0	0-2	3-1	2-2	5-3				
1991	0-2	2-0	2-0	2-0	3-1	3-1	6-2				
1992	1-1	1-1	2-0	2-0	4-0	2-2	6-2				
1993	1-1	2-0	2-0	2-0	4-0	3-1	7-1				
1994	1-1	2-0	0-2	1-1	2-2	2-2	4-4				
1995	2-0	2-0	2-0	2-0	4-0	4-0	8-0				
1996	1-1	1-1	0-2	2-0	3-1	1-3	4-4				
1997	1-1	2-0	2-0	2-0	4-0	3-1	7-1				
1998	0-2	2-0	1-1	1-1	3-1	1-3	4-4				
1999	2-0	1-1	1-1	0-2	2-2	2-2	4-4				
2000	2-0	0-2	1-1	2-0	3-1	2-2	5-3				
2001	1-1	0-2	2-0	1-1	3-1	1-3	4-4				
2002	0-2	1-1	1-1	_	2-1	0-3	2-4				
2003	1-1	2-0	2-0	_	3-0	2-1	5-1				
2004	1-1	2-0	0-2	_	2-1	1-2	3-3				
2005	1-1	2-0	1-1	_	3-0	1-2	4-2				
2006	1-1	2-0	1-1	_	3-0	1-2	4-2				
2007	0-2	1-1	1-1	_	0-3	2-1	2-4				
2008	1-1	1-1	0-2	_	1-2	1-2	2-4				
2009	1-1	1-1	0-2	_	0-3	2-1	2-4 2-4				
2010	1-1 1-1	0-2 1-1	1-1 1-1	_	2-1 1-2	0-3 2-1	2-4 3-3				
1				_							
2012 2013	0-2 0-2	0-2 2-0	0-2 0-2	_	0-3 1-2	0-3 1-2	0-6 2-4				
2013	0-2 0-2	2-0 1-1	2-0	_	1-2 2-1		3-3				
2014	0-2 1-1	2-0	2-0 2-0	_	2-1 2-1	1-2 3-0	5-3 5-1				
2015	2-0	2-0 2-0	2-0 2-0		3-0	3-0 3-0	6-0				
2010	2-0		2-0	· · · · · · · · · · · · · · · · · · ·	3-0	3-0	0-0				

*Includes a win over Tampa Bay, who was an AFC West member in '76.

NOTE: Chart begins in 1970 when AFC West was formed with AFL-NFL merger. Includes only regular season contests.

	CHIEFS VS. NFC	
OVERALL RECORD	HOME RECORD	ROAD RECORD
Year W L T Pct. 1970 0 2 1 .167 1971 2 1 0 .667 1973 1 1 1 .500 1974 1 2 0 .333 1975 2 1 0 .500 1977 1 1 0 .500 1978 0 2 0 .000 1979 0 2 0 .000 1980 2 0 .000 1980 2 0 .000 1981 2 2 0 .500 1982 0 3 0 .000 1981 2 2 0 .500 1983 2 2 0 .500 1984 1 1 0 .500 1985 2 0 .500 1987 1 2 0 .500 1999	Year W L T Pct. 1970 0 1 1 .250 1971 1 0 0 1.000 1972 0 1 0 .000 1973 1 1 0 .500 1974 0 2 0 .000 1975 1 1 0 .500 1976 0 1 0 .000 1977 1 0 0 1.000 1978 0 1 0 .000 1980 1 0 .000 .000 1981 1 1 0 .500 1982 0 1 0 .000 1983 2 0 0 1.000 1984 1 0 0 1.000 1987 0 1 0 .000 1988 1 0 0 1.000 </td <td>Year W L T Pct. 1970 0 1 0 .000 1971 1 1 0 .500 1972 2 0 0 1.500 1973 0 0 1 .500 1974 1 0 0 1.000 1975 1 0 0 1.000 1976 1 0 0 1.000 1978 0 1 0 .000 1978 0 1 0 .000 1979 0 1 0 .000 1980 1 0 0 .000 1981 1 1 0 .500 1982 0 2 0 .000 1983 0 2 0 .000 1984 0 1 0 .500 1988 0 1 0 .500</td>	Year W L T Pct. 1970 0 1 0 .000 1971 1 1 0 .500 1972 2 0 0 1.500 1973 0 0 1 .500 1974 1 0 0 1.000 1975 1 0 0 1.000 1976 1 0 0 1.000 1978 0 1 0 .000 1978 0 1 0 .000 1979 0 1 0 .000 1980 1 0 0 .000 1981 1 1 0 .500 1982 0 2 0 .000 1983 0 2 0 .000 1984 0 1 0 .500 1988 0 1 0 .500

*Includes game in London

CHIEFS ON MONDAY NIGHT FOOTBALL



RECORD: 23-18 (.561)



The second-ever regular season telecast of ABC's Monday Night Football featured the defending World Champion Kansas City Chiefs at Baltimore (9/28/70). While Don McCafferty's Colts eventually go on to defeat the Dallas Cowboys in Super Bowl V, the Chiefs would get a convincing 44-24 win in this primetime showdown. Four of QB Len Dawson's pass attempts on the night went for TDs. The Chiefs forced seven Baltimore turnovers including three interceptions by S Johnny Robinson and two by CB Emmitt Thomas, allowing RB Ed Podolak to grind out the game.

9/28/70 10/18/71 12/6/71 9/25/72 10/29/73 11/12/73 11/18/74 11/10/75 9/20/76 10/3/77 9/12/83 9/17/90 9/16/91 10/28/91 10/28/91 10/28/91 11/8/93 11/8/93 10/17/94	@ Baltimore .W PITTSBURGH .W @ San Francisco .W @ New Orleans .W @ Buffalo .L CHICAGO .W @ Denver .W @ Dallas .W OAKLAND .L SAN DIEGO .L @ Denver .L @ Houston .L BUFFALO .W L.A. RAIDERS .W LA. RAIDERS .W DENVER .W GREEN BAY .W @ Miami .L	38-16 26-17 20-17 14-23 19-7 42-34 34-31 21-24 28-37 14-17 23-24 7-17 15-7 15-7 15-7 23-16 31-28	10/9/95 12/11/95 10/7/96 12/9/96 9/8/97 11/3/97 10/26/98 11/16/98 10/2/00 10/20/03 10/4/04 11/22/04 12/13/04 9/26/05 9/13/10 10/31/11 11/21/11 11/12/12 9/29/14	SAN DIEGO W @ Miami L PITTSBURGH L @ Oakland W @ Oakland W PITTSBURGH W PITTSBURGH L DENVER L SEATTLE W @ New England L @ Oakland W Baltimore W NEW ENGLAND L @ Tennessee W @ Denver L SAN DIEGO W SAN DIEGO W Q New England L Pittsburgh L NEW ENGLAND W Q Green Bay L	29-23 (OT) 6-13 7-17 7-26 28-27 13-10 13-20 7-30 24-17 24-30 17-10 27-24 19-27 49-38 10-30 21-14 23-20 (OT) 3-34 13-16 (OT) 41-14 28-38
--	---	--	---	---	---

CHIEFS VS. THE NFL

ARIZONA CARDINALS Regular Season: 8-3-1 Home: 4-0-1 Postseason: 0-0 Away: 4-3-0 8-3-1 (.708) 1970 11/22 KC Τ 1995 10/1 ARZ W 24-3 2010 11/21 KC W 31-13 ARZ L 14-17 1974 12/1 STL W 17-13 1998 11/29 KC \/\/ 34-24 2014 12/7 1980 11/23 STL W 21-13 2001 10/21 ARZ L 16-24 Total Points: KC 287 - ARZ 170 2002 12/1 1983 10/2 KC W 38-14 KC W 49-0 1986 11/23 STL L 14-23 2006 10/8 ARZ W 23-20 Longest KC winning streak: 3 (1974-83) Longest KC losing streak: 1 (Three)

2-1-0 (.667) Busch Stadium: Municipal Stadium: 0-0-1 (.500) Arrowhead Stadium: 4-0-0 (1.000) Sun Devil Stadium: 1-1-0 (.500) University of Phoenix Stadium: 1-1-0 (.500)

Cardinals home sites: Busch Stadium 1970-87; Sun Devil Stadium - Tempe, AZ 1988-2005; University of Phoenix Stadium 2006-present.

Franchise in St. Louis prior to 1988 and was known as Phoenix Cardinals from 1988-92.

矛			4 FAL(0 (.667			Regula Postse		eason: 6 n: 0-0	-3-0	Home: 3-1-0 Away: 3-2-0
1972 12/ 1985 12/ 1991 9/1 1994 9/1	8 KC KC		17-14 38-10 14-3 30-10			ATL KC ATL KC	L W L L	13-29 56-10 14-38 24-40	2016 12/4 Total Points:	ATL W 29-28 : KC 235 - ATL 182
Longest KC winning streak: 4 (1972-94) Arrowhead Stadium: 3-1-0 (.750) Falcons home sites: Atlanta Fulton County Sta						um 1970)-91;	Atlanta Georgia	a Dome:	Stadium: 1-0-0 (1.000) 2-2-0 (.500)

BALTIMORE RA 4-4-0 (.500)		Regular Se Postseaso		0	Home: Away:	
1999 10/21 BAL W 35-8 2003 9/28 BAL W 17-10 2004 10/4 BAL W 27-24	2006 12/1 2009 9/13 2010 1/9	BAL L	24-38	2012 10/7 2015 12/20 Total Points:		6-9 34-14 BAL 153
a - AFC Wild Card Game						
2004 10/4 BAL W 27-24	2010 1/9		7-30 a		KC 160 -	

Longest KC winning streak: Longest KC losing streak: Arrowhead Stadium: 0-3-0 (.000) M&T Bank Stadium: 4-1-0 (.800) Ravens home sites: Baltimore Memorial Stadium 1996-97; M&T Bank Stadium 1998-present,

known as Stadium at Camden Yards 1998 and PSINet Stadium 1999-02.

100	BUFFALO BILLS 21-25-1 (.457)						Regular Season: 20-23-1 Postseason: 1-2				Home: 13-11-0 Away: 8-14-1		
1960 1961	11/6 12/18 10/15 11/12	BUF DAL BUF DAL	W W L	45-28 24-7 24-27 20-30	1968 1969 1971		BUF BUF KC KC	W W W	18-7 29-7 22-19 22-9	1994 10/30 1996 12/22 1997 9/14 2000 11/19		L L W L	10-44 9-20 22-16 17-21
1962		DAL BUF	W	41-21 14-23	1973 1976	10/29	BUF	L L	14-23 17-50	2002 11/17 2003 10/26	KC	W	17-21 17-16 38-5
1963	9/22 10/13	BUF KC	T L	27-27 26-35	1978	12/3	BUF KC	L W	13-28 14-10	2005 11/13 2008 11/23	KC	L L	3-14 31-54
1964	10/18	BUF KC	L	17-34 22-35	1982 1983	12/4	BUF KC	L	9-14 9-14	2009 12/13 2010 10/31	KC	L W	10-16 13-10 OT
1965	10/17 12/12 9/11	KC BUF BUF	L L W	7-23 25-34 42-20	1986	9/28 11/30 10/7	BUF KC KC	W L W	20-17 14-17 33-6	2011 9/11 2012 9/16 2013 11/3		L L W	7-41 17-35 23-13
1900	10/2 1/1/67	KC BUF	L	14-29 31-7 a	1993	1/5/92 11/28	BUF KC	L W	14-37 b 23-7	2013 11/3 2014 11/9 2015 11/29		W	17-13 30-22
1967	12/3	KC	W	23-13		1/23/94		Ĺ	13-30 c	Total Points:			
a - AFL Championship Game b - AFC Div					C Divisio	ivisional Playoff Game c - AFC Cham			c - AFC Cham	npionship Game			
c	ongest l otton B lunicipa	owl:		g streak:	6 (1966- 2-1-0 (.6 3-4-0 (.4	67)		War Memorial Stadium: 5-4-1 (.5			1963-65) I-1 (.550) I0-0 (.231)		

Bills home sites: War Memorial Stadium 1960-72;

8-6-0 (.571)

Arrowhead Stadium:

Ralph Wilson Stadium - Orchard Park, NY 1973-present, known as Rich Stadium 1973-98; Rogers Centre - Toronto, Canada 2008-present.

CAROLINA PANTHERS 4-2-0 (.667)

Regular Season: 4-2-0 Postseason: 0-0

Home: 2-1-0 Away: 2-1-0

1997 9/21 CAR W 35-14 | 2008 10/5 CAR L 0-34 | 2000 12/10 KC W 15-14 | 2012 12/2 KC W 27-21 | 2004 9/19 KC L 17-28 | 2016 11/13 CAR W 20-17

Total Points: KC 114 - CAR 128

 Longest KC winning streak:
 2 (1997-00) (2012-present)
 Longest KC losing streak:
 2 (2004-08)

 Arrowhead Stadium:
 2-1-0 (.667)
 Bank of America Stadium:
 2-1-0 (.667)

Panthers home sites: Clemson Memorial Stadium - Clemson, SC 1995; Bank of America Stadium 1996-present, known as Ericsson Stadium 1996-03.

	CHICAGO BEARS 5-7-0 (.417)					Regular Season 5-7-0 Postseason: 0-0					Home: 3-3-0 Away: 2-4-0		
1973 11/12 1977 11/13 1981 11/8 1987 11/1	KC W CHI L KC L CHI L	19-7 27-28 13-16 от 28-31	1993	12/29 11/21 11/17 9/12	CHI KC KC CHI	W L W L	21-10 17-19 14-10 17-20	20 20 20	007 011 015	12/28 9/16 12/4 10/11 Points:	KC CHI CHI KC KC 22	W L W L 4 - C	31-3 10-20 10-3 17-18 HI 185
Longest	KC winning	streak:	1 (Five t	imes)			Longes	st KC	losir	ng strea	ık: 3	3 (197	77-87)
Arrowhe	00) ey Field	Soldier Field: Field 1970; Soldier Field 1971-01, 2003-preser					2-4-0	(.333)					
	University of Illinois Memorial Stadium - Champaign, IL 2002.												

CINCINNATI BEN 13-15-0 (.464	rtogalar obacom	13-15-0 Home: 8-7-0 Away: 5-8-0
1968 10/13 KC W 13-3 11/10 CIN W 16-9 1969 9/28 CIN L 19-24 10/26 KC W 42-22 1970 10/18 CIN W 27-19 1972 10/15 KC L 16-23 1973 10/21 CIN L 6-14 1974 11/24 CIN L 6-33 1976 11/21 KC L 24-27 1977 12/4 KC L 7-27	1978 9/3 CIN W 24-23 1979 10/7 CIN W 10-7 1980 11/30 KC L 6-20 1983 11/13 KC W 20-15 1984 9/9 CIN W 27-22 1986 9/7 KC W 24-14 1987 12/6 CIN L 27-30 1988 11/13 KC W 31-28 1989 10/1 KC L 17-21 1993 10/10 KC W 17-15	2003 11/16 CIN L 19-24 2005 1/1/06 KC W 37-3 2006 9/10 KC L 10-23 2007 10/14 KC W 27-20 2008 12/28 CIN L 6-16 2009 12/27 CIN L 10-17 2012 11/18 KC L 6-28 2015 10/4 CIN L 21-36 Total Points: KC 515 - CIN 563
Longest KC winning streak: Municipal Stadium: Arrowhead Stadium: Bengals home sites: Nippert St	2-0-0 (1.000) Nippe 6-7-0 (.462) Cinero Paul E	st KC losing streak: 5 (1972-77) rt Stadium: 1-1-0 (.500) gy Field: 4-3-0 (.571) grown Stadium: 0-4-0 (.000) g, known as Riverfront Stadium 1970-95;

CI		Regular Season: 12-11-2 Postseason: 0-0				Home: 9-3-1 Away: 3-8-1					
1971 11/14 1972 10/8 1973 12/2 1975 12/14 1976 12/12 1977 10/30 1978 10/22 1979 9/9 1980 9/21	KC W CLE W KC T CLE L KC W CLE L KC W KC L CLE L	13-7 31-7 20-20 14-40 39-14 7-44 17-3 24-27 13-20	1984 1986 1988 1989 1990 1991 1994 1995 2002	10/1 9/4 11/1 9/30 11/2 11/2 9/24	12 CLE KC 9 CLE 0 KC 24 CLE 20 KC	W L W L	10-6 7-20 3-6 10-10 OT 34-0 15-20 20-13 17-35 40-39	2003 11/9 2006 12/3 2009 12/20 2010 9/19 2012 12/9 2013 10/27 2015 12/27 Total Points:	CLE CLE KC KC	W L W L W W	41-20 28-31 OT 34-41 16-14 7-30 23-17 17-13 LE 497
Longest KC winning streak: 2 (Three times) Longest KC losing streak: 2 (Three times) Municipal Stadium: 1-0-0 (1.000) Municipal Stadium: 1-6-1 (.143) Arrowhead Stadium: 8-3-1 (.708) Cleveland Browns Stadium: 2-2-0 (.500) Browns home sites: Municipal Stadium 1970-95; Cleveland Browns Stadium 1999-2012; FirstEnergy Stadium 2013-present.											

DALLAS COWBOYS 4-6-0 (.400)

DENVER BRONCOS

Regular Season 4-6-0 Postseason: 0-0 Home: 3-2-0 Away: 1-4-0

1970 10/25 KC 16-27 1992 10/18 DAL L 10-17 2009 10/11 KC L 20-26 OT KC W 17-16 DAL W 1995 11/23 DAL L 2013 9/15 1975 11/10 34-31 12-24 1983 11/20 DAL L 21-41 1998 12/13 KC W 20-17 Total Points: KC 214 - DAL 258 1989 10/22 KC W 36-28 2005 12/11 DAL L 28-31

Longest KC winning streak:1 (Three times)Longest KC losing streak:2 (Twice)Municipal Stadium:0-1-0 (.000)Texas Stadium:1-4-0 (.200)

Arrowhead Stadium: 3-1-0 (.750)

Cowboys home sites: Cotton Bowl 1970; Texas Stadium - Irving, TX 1971-08; AT&T Stadium - Arlington, TX 2009-present, known as Cowboys Stadium 2009-12.

59-55-0 (.518)		-0 Home: 37-20-0 Away: 22-35-0
1960 10/30 DEN W 17-14 11/13 DAL W 34-7	1980 10/19 DEN W 23-17	999 9/19 KC W 26-10 12/5 DEN W 16-10
1961 10/8 DEN W 19-12 12/10 DAL W 49-21	12/7 KC W 31-14 2	000 9/24 DEN W 23-22 12/17 KC W 20-7
1962 11/18 DEN W 24-3	12/6 DEN L 13-16 2	001 10/7 DEN L 6-20
12/9 DAL W 17-10 1963 9/7 DEN W 59-7 a		12/16 KC W 26-23 от 002 10/20 KC L 34-37 от
12/8 KC W 52-21 1964 10/11 DEN L 27-33	12/18 KC W 48-17 1984 9/23 DEN L 0-21 2	12/15 DEN L 24-31 003 10/5 KC W 24-23
11/1 KC W 49-39 1965 10/10 DEN W 31-23	12/2 KC W 16-13 1985 10/27 KC L 10-30 2	12/7 DEN L 27-45 004 9/12 DEN L 24-34
12/19 KC W 45-35	12/14 DEN L 13-14	12/19 KC W 45-17
1966 10/8 KC W 37-10 10/23 DEN W 56-10	12/7 KC W 37-10	005 9/26 DEN L 10-30 12/4 KC W 31-27
1967 10/29 KC W 52-9 12/17 DEN W 38-24	1987 10/18 KC L 17-26 b 2 12/19 DEN L 17-20	006 9/17 DEN L 6-9 от 11/23 KC W 19-10
1968 9/22 KC W 34-2 12/14 DEN W 30-7		007 11/10 KC L 11-27 12/9 DEN L 7-41
1969 10/5 DEN W 26-13	1989 9/10 DEN L 20-34 2	008 9/28 KC W 33-19
11/27 KC W 31-17 1970 10/4 DEN L 13-26	1990 9/17 DEN L 23-24 2	009 12/6 KC L 13-44
12/6 KC W 16-0 1971 10/3 DEN W 16-3		1/3/10 DEN W 44-24 010 11/14 DEN L 29-49
11/21 KC W 28-10 1972 10/1 DEN W 45-24	11/17 KC L 20-24 1992 10/4 DEN L 19-20 2	12/5 KC W 10-6 011 11/13 KC L 10-17
12/3 KC W 24-21 1973 10/7 KC W 16-14	12/27 KC W 42-20	1/1/12 DEN W 7-3 012 11/25 KC L 9-17
11/25 DEN L 10-14	12/12 DEN L 21-27	12/30 DEN L 3-38
1974 10/6 KC L 14-17 11/18 DEN W 42-34	12/4 KC L 17-20 от	013 11/17 DEN L 17-27 12/1 KC L 28-35
1975 9/21 DEN L 33-37 10/26 KC W 26-13	1995 10/22 DEN W 21-7 2 12/17 KC W 20-17	014 9/14 DEN L 17-24 11/30 KC L 16-29
1976 10/24 KC L 26-35 12/5 DEN L 16-17		015 9/17 KC L 24-31 11/15 DEN W 29-13
1977 10/9 DEN L 7-23	1997 8/31 DEN L 3-19 2	016 11/27 DEN W 30-27OT
1978 9/24 KC L 17-23 от		12/25 KC W 33-10 otal Points: KC 2,617 - DEN 2,344
12/10 DEN L 3-24 1979 10/14 KC L 10-24	1998 11/16 KC L 7-30 12/6 DEN L 31-35	

c - AFC Divisional Playoff Game a - University of Denver Stadium b - Replacement Game Longest KC winning streak: 11 (1964-69) Longest KC losing streak: 8 (1976-79) 14 (Last: 2014) KC Season Sweeps: 16 (Last: 2016) **DEN Season Sweeps:** Cotton Bowl: 3-0-0 (1.000) Mile High Stadium: 17-24-0 (.425) Municipal Stadium: University of Denver Stadium: 1-0-0 (1.000) 9-0-0 (1.000) INVESCO Field: Arrowhead Stadium: 25-19-0 (.568) 1-9-0 (.100) Sports Authority Field: 3-3-0 (.500)

Broncos home sites: Mile High Stadium 1960-00, known as Bears Stadium 1960-67; University of Denver Stadium 1962-68; INVESCO Field at Mile High 2001-2010; Sports Authority Field at Mile High 2011-Present.

Vision 1	DETROIT LIONS 8-5-0 (.615)	Regular Season: 8-5-0 Postseason: 0-0	Home: 6-1-0 Away: 2-4-0				
1971 11/25 1975 11/23 1980 10/26 1981 11/26 1987 11/26	KC W 24-21 OT 19 KC W 20-17 19 DET L 10-27 19	88 10/23 KC L 6-7 2007 12/2 90 10/14 KC W 43-24 2011 9/18 96 11/28 DET W 28-24 2015 11/1 99 9/26 KC W 31-21 Total Point 31 12/14 KC W 45-17	DET L 3-48				
Longest KC winning streak: 4 (1990-03) Longest KC losing streak: 2 (2007-11) Arrowhead Stadium: 5-1-0 (.833) Tiger Stadium: 0-1-0 (.000) Wembley Stadium: 1-0-0 (1.000) Pontiac Silverdome: 2-1-0 (.667) Ford Field: 0-2-0 (.000) Lions home sites: Tiger Stadium 1970-74; Pontiac Silverdome - Pontiac, MI 1975-01; Ford Field 2002-present.							



Regular Season: 7-3-1 Postseason: 0-1

Home: 4-2-0 Away: 3-2-1

		•	
1966 1/15/67 LA	L 10-35 a	1990 9/23 GB W	17-3 2011 12/18 KC W 19-14
1973 10/14 MIL	T 10-10 b	1993 11/8 KC W 2	23-16 2015 9/28 GB L 28-38
1977 11/6 KC	W 20-10	1996 11/10 KC W 2	
1987 11/22 KC	L 3-23	2003 10/12 GB W 4	.0-34 от
1989 12/10 GB	W 21-3	2007 11/4 KC I 2	2-33

a - Super Bowl I (Memorial Coliseum - Los Angeles, CA) b - Milwaukee County Stadium (Milwaukee, WI)

 Longest KC winning streak:
 5 (1989-2003)
 Longest KC losing streak:
 1 (Four Times)

 Arrowhead Stadium:
 4-2-0 (.667)
 Lambeau Field:
 3-1-0 (.750)

 Milwaukee County Stadium:
 0-0-1 (.500)

Packers home site: Lambeau Field 1970-present; played home games part-time at Milwaukee County Stadium from 1970-1994.

5	HOUSTON TEX 5-4-0 (.556)		Regular Season: 4-4-0 Postseason: 1-0	Home: 1-1-0 Away: 4-3-0
2003 9/21 2004 9/26 2005 11/20	HOU W 42-14 KC L 21-24 HOU W 45-17	2007 9/9 2010 10/ 2013 10/2 2015 9/13	20 KC W 17-16 T	1/9/16 HOU W 30-0 a 016 9/18 HOU L 12-19 otal Points: KC 228 - HOU 165
Longes	Card Playoff Game of KC winning streak: lead Stadium:	3 (2013-15) 1-1-0 (.500)	Longest KC NRG Stadiun	losing streak: 2 (2007-10) n: 4-3-0 (.571)

INDIANAPOLIS O 9-16-0 (.360	rtogular ot	eason: 9-12-0 n: 0-4	Home: 4-9-0 Away: 5-7-0					
1970 9/28 BAL W 44-24 1972 12/10 KC W 24-10 1975 11/30 BAL L 14-28 1977 10/16 KC L 6-17 1979 9/2 KC W 14-0 12/9 BAL W 10-7 1980 11/2 KC L 24-31 12/21 BAL W 38-28 1985 11/24 KC W 20-7	1990 10/7 IND L 1995 1/7/96 KC L 1996 12/15 KC L 1999 11/7 IND L 2000 9/3 KC L 2001 10/25 KC L 2003 1/11/04 KC L 2004 10/31 KC W 2006 1/6/07 IND L	19-23 2007 11/18 7-10 a 2010 10/10 19-24 2011 10/9 17-25 2012 12/23 14-27 2013 12/22 28-35 1/4/14 31-38 a 2016 10/30 45-35 Total Points:	IND L 10-13 IND L 9-19 IND W 28-24 KC L 13-20 KC L 7-23 IND L 44-45 b IND W 30-14 KC 523 - IND 550					
a - AFC Divisional Playoff Game	b - AFC Wild Card Playof	Game						
Longest KC winning streak: Municipal Stadium: Arrowhead Stadium:	2 (Three times) 1-0-0 (1.000) 3-9-0 (.250)	Longest KC losing streat Baltimore Memorial State RCA Dome: Lucas Oil Stadium:						
Lucas Oil Stadium: 2-2-0 (.500) Colts home sites: Baltimore Memorial Stadium 1970-83; RCA Dome 1984-07, known as Hoosier Dome 1984-93; Lucas Oil Stadium 2008-present. Franchise in Baltimore prior to 1984.								

JAC	5-6-0 (.455)		Regula Postse	eason: 5-6-0 n: 0-0	Home: 3-2-0 Away: 2-4-0				
1997 11/9 1998 9/13 2001 12/30 2002 9/15	JAX L 10-24 JAX L 16-21 JAX W 30-26 KC L 16-23	2004 10/ 2006 12/ 2007 10/ 2009 11/3	/31 KC /7 KC	W	35-30 2013 7-17 2016		KC JAX KC KC 24	W	42-20 28-2 19-14 XX 223
Longest KC winning streak: 3 (2010-present) Arrowhead Stadium: 3-2-0 (.600) Longest KC losing streak: 2 (Jacksonville Municipal Stadium: 1 Everbank Field: 1-0-0 (1.000)							,	,	
Jaguars home site: Everbank Field 1995-present, known as ALLTEL Stadium 1995-06, Jacksonville Municipal Stadium 2007-09.									

MIAMI DOLPHINS 13-16-0 (.448)

Regular Season: 13-13-0 Postseason: 0-3

Home: 6-5-0 Away: 7-11-0

27 с
2/ 6
13
17
30
20
13
38
31
15
72

c - AFC Wild Card Playoff Game a - AFC Divisional Playoff Game b - Replacement Game

Longest KC winning streak: 6 (1966-69) Longest KC losing streak: 5 (1993-97) Municipal Stadium: 3-1-0 (.750) Orange Bowl: 4-4-0 (.500) Arrowhead Stadium: 3-4-0 (.429) Sun Life Stadium: 3-7-0 (.300)

Dolphins home sites: Orange Bowl 1966-86;

Sun Life Stadium 1987-present, known as Joe Robbie Stadium 1987-96, Pro Player Stadium 1997-04, Dolphins Stadium 2005, Dolphin Stadium 2006-08 and Land Shark Stadium 2009.

MINNESOTA VIKINGS 7-5-0 (.583)

Regular Season: 6-5-0 Postseason: 1-0

Home: 5-1-0 Away: 2-4-0

1969 1/11/70 1970 9/20									1 10/2 5 10/18		
1974 12/14 1981 12/20	KC	L	15-35	1999		KC	W	31-28	l Points:		
1990 9/9					,		_				

a - Super Bowl IV (Tulane Stadium - New Orleans, LA)

Longest KC winning streak: 2 (Three times) Longest KC losing streak: Arrowhead Stadium: 4-1-0 (.800) Metropolitan Stadium:

H.H.H. Metrodome: 1-2-0 (.333) TCF Bank Stadium: 0-1-0 (.000)

Vikings home sites: Metropolitan Stadium - Bloomington, MN 1970-81; Mall of America Field at Hubert H. Humphrey Metrodome 1982-2013, known as Hubert H. Humphrey Metrodome 1982-09, TCF Bank Stadium 2014-15.

NEWENGLAND PATRIOTS

Regular Season: 17-13-3

Home: 11-3-1

2 (1970-74)

1-1-0 (.500)

B	17-14-3 (.544)	Postseason: 0-1 Away: 6-11-				
1960 11/18	BOS L 14-42 1966 9	/25 BOS W 43-24	1998 10/11 NE L 10-40			
12/11	DAL W 34-0 1	1/20 KC T 27-27	1999 10/10 KC W 16-14			
1961 10/29	DAL L 17-18 1967 1	1/12 BOS W 33-10	2000 12/4 NE L 24-30			
11/3	BOS L 21-28 1968 1	1/17 KC W 31-17	2002 9/22 NE L 38-41 от			
1962 9/8	DAL W 42-28 1969 9	/21 BOS W 31-0	2004 11/22 KC L 19-27			
10/12	BOS W 27-7 1970 1	0/11 KC W 23-10	2005 11/27 KC W 26-16			
1963 11/17	BOS T 24-24 1973 9	/23 NE W 10-7	2008 9/7 NE L 10-17			
12/14	KC W 35-3 1977 9	/18 NE L 17-21	2011 11/21 NE L 3-34			
1964 10/23	BOS L 7-24 1981 1	0/4 NE L 17-33	2014 9/29 KC W 41-14			
12/6	KC L 24-31 1990 1	2/2 NE W 37-7	2015 1/16/16 NE L 20-27 a			
1965 10/3	KC W 27-17 1992 1	2/13 KC W 27-20	Total Points: KC 816 - NE 694			
11/21	BOS T 10-10 1995 1	0/15 KC W 31-26				

a - AFC Divisional Playoff Game

Longest KC winning streak: 5 (1967-73) Longest KC losing streak: 3 (2000-04) Boston University Field: 1-2-0 (.333) Cotton Bowl: 2-1-0 (.667) Municipal Stadium: 4-1-1 (.750) Fenway Park: 2-1-2 (.600) Arrowhead Stadium: 5-1-0 (.833) B.C. Alumni Stadium: 1-0-0 (1.000) Foxboro Stadium: 2-4-0 (.333) Gillette Stadium: 0-3-0 (.000)

Patriots home sites: Boston University Field 1960-62; Fenway Park 1963-68;

Boston College Alumni Stadium 1969; Harvard Stadium 1970; Foxboro Stadium - Foxboro, MA 1971-01, known as Schaefer Stadium 1971-82 and Sullivan Stadium 1983-89; Gillette Stadium 2002-present.

Franchise known as the Boston Patriots prior to 1971.

NEW ORLEANS SAINTS 6-5-0 (.545)							Regular Season: 6-5-0 Postseason: 0-0					Home: 2-3-0 Away: 4-2-0		
1	9/26 11/21	NO KC NO NO	W L L W	20-17 17-27 17-27 47-27		1991 1994 1997 2004	9/4 12/2		L W W L	10-17 30-17 25-13 20-27	2008 11/16 2012 9/23 2016 10/23 Total Points:	KC NO KC KC 26 0	W	20-30 27-24 OT 27-21 0 247
A	Longest KC winning streak: 2 (1994-97) (2012-present) Longest KC losing streak: 2 (Twice) Arrowhead Stadium: 2-3-0 (.400) Tulane Stadium: 1-0-0 (1.000) Louisiana Superdome: 2-2-0 (.500) Mercedes-Benz Superdome: 1-0-0 (1.000)													
Saints											; Mercedes-Benz : e (San Antonio, Te			2012-present.

Ŋ	NEW YORK GIA 3-10-0 (.231		Regular Se Postseaso		0-0	Home: 3-4-0 Away: 0-6-0			
1974 11/3 1978 9/7 1979 10/2 1983 10/1 1984 11/2	6 KC W 38-17	1988 12/ 1992 12/ 1995 9/1 1998 12/ 2001 9/2	/19 NYG L 0 KC W /20 NYG L	12-28 21-35 20-17 OT 7-28 3-13	2005 12/17 2009 10/4 2013 9/29 Total Points :	NYG L 17-27 KC L 16-27 KC W 31-7 KC 246 - NYG 307			
	st KC winning streak: nead Stadium:	1 (Twice) 3-4-0 (.429)	Longest KC losing streak: 4 (1998-09) Giants Stadium: 0-6-0 (.000)						
Giants home sites: Yankee Stadium 1970-73; Yale Bowl, New Haven, CT 1973-74; Shea Stadium 1975; Giants Stadium - East Rutherford, NJ 1976-2009; MetLife Stadium 2010-Present, known as New Meadowlands Stadium 2010.									

JETS	NEW YORK JI 19-18-1 (.513		Regular : Postseas	Season: 18 on: 1-1	Home: 11-7-0 Away: 8-11-1		
1960 10/2 11/24 1961 12/3 12/17 1962 10/21 11/11 1963 12/1 12/22 1964 11/29 1965 9/18 11/7 1966 11/27	KC L 35-37 NYT L 35-41 NYT L 7-28 KC W 35-24 KC W 20-17 NYT W 52-31 NYJ L 0-17 KC W 48-0 NYJ L 14-27 KC W 24-7 NYJ W 14-10 KC L 10-13 NYJ W 32-24	1967 11/5 12/10 1968 9/15 1969 11/16 12/20 1971 11/7 1974 9/15 1975 9/28 1982 1/2/83 1984 10/7 10/21 1986 12/28 1987 11/15	NYJ V KC L NYJ V NYJ L KC V KC L S KC L KC L NYJ L KC V	V 34-16 V 13-6 a 10-13 V 24-16 24-30 V 37-13 16-17 7-28 15-35 b	1988 10/2 12/4 1992 11/29 1998 11/1 2001 11/11 2002 10/6 2005 9/11 2007 12/30 2008 10/26 2011 12/11 2014 11/2 2016 9/25 Total Points:	NYJ T 17-17 OT KC W 38-34 NYJ W 23-7 KC L 17-20 NYJ L 7-27 NYJ W 29-25 KC W 27-7 NYJ L 10-13 OT NYJ L 24-28 NYJ L 10-37 KC W 24-10 KC W 24-3 KC 847 - NYJ 739	
a - AFL Divisio	onal Playoff Game	b - AFC Wild	Card Play	off Game			
Cotton B Municipa	KC winning streak: lowl: al Stadium: ad Stadium:	3 (Twice) 2-1-0 (.667) 3-2-0 (.600) 6-4-0 (.600)		Longest Polo Gro Shea Sta Giants S MetLife S	idium: tadium:	ak: 4 (1984-87) 1-3-0 (.250) 5-2-0 (.714) 2-5-1 (.313) 0-1-0 (.000)	
	i ites: Polo Grounds 19 etLife Stadium 2010-P	resent, known as	New Mead		lium 2010. Franc	nerford, NJ 1984-2009; hise known	

-	62-52-2 (.543)	<i>,</i>	Postse	aso	n. Z-1		Away:	30-28-1
1960 9/16 10/9	OAK W 34-16 KC L 19-20	11/ 1979 9/2		L W	10-20 35-7	1998 9/6 12/26	KC W OAK W	28-8 31-24
1961 9/24	KC L 19-20 OAK W 42-35	1979 9/2			33-7 24-21	1999 11/28	OAK W	37-34
11/26	KC W 43-11	1980 9/7		Ľ	14-27	1/2/00		38-41 ot
1962 9/23	OAK W 26-16	10,		W	31-17	2000 10/15	KC L	17-20
11/25	KC W 35-7	1981 10		W	27-0	11/5	OAK L	31-49
1963 11/3	OAK L 7-10		25 OAK		28-17	2001 9/9	KC L	24-27
11/8 1964 9/27	KC L 7-22 OAK W 21-9	1982 12		Ļ	16-21	12/9 2002 10/17	OAK L KC W	26-28
1964 9/27	OAK W 21-9 KC W 42-7	1983 10/ 11/		L	20-21 20-28	12/28	OAK L	20-10 0-24
1965 9/12	OAK L 10-37	1984 9/1		Ĺ	20-20	2003 10/20	OAK W	17-10
10/31	KC W 14-7	11/		Ē	7-17	11/23	KC W	27-24
1966 9/18	OAK W 32-10	1985 9/1		W	36-20	2004 12/5	OAK W	34-27
10/16	KC L 13-34	10/		Ļ	10-19	12/25	KC W	31-30
1967 10/1	OAK L 21-23	1986 10		L	17-24	2005 9/18	OAK W	23-17
11/23	KC L 22-44 KC W 24-10	1987 10	′14 LA ′4 LA	W L	20-17 17-35 с	11/6 2006 11/19	KC W KC W	27 - 23 17-13
11/3	OAK L 21-38		13 KC	w	16-10	12/23	OAK W	20-9
12/22	OAK L 6-41 a	1988 10		Ĺ	17-27	2007 10/21	OAK W	12-10
1969 11/23	KC L 24-27		′30 LA	L	10-17	11/25	KC L	17-20
12/13	OAK L 6-10	1989 9/1		W	24-19	2008 9/14	KC L	8-23
1/4/70 1970 11/1	OAK W 17-7 b KC T 17-17	10/	/15 LA /4 KC	L W	14-20 9-7	11/30 2009 9/20	OAK W KC L	20-13 10-13
12/12	OAK L 6-20	1990 11/		W	9-7 27-24	11/15	OAK W	16-13
1971 10/31	OAK T 20-20	1991 10		W	24-21	2010 11/7	OAK L	20-23 OT
12/12	KC W 16-14		22 LA	W	27-21	1/2/11	KC L	10-31
1972 11/5	KC W 27-14		28 KC	W	10-6 d	2011 10/23	OAK W	28-0
11/26	OAK L 3-26	1992 9/2		W	27-7	12/24	KC L	13-16 OT
1973 9/30 12/8	KC W 16-3 OAK L 7-37	12/ 1993 10/		L W	7-28 24-9	2012 10/28 12/26	KC L OAK L	16-26 0-15
1974 9/22	OAK L 7-37	11/		W	31-20	2013 10/13	KC W	24-7
12/8	KC L 6-7	1994 11/		W	13-3	12/15	OAK W	56-31
1975 10/12	KC W 42-10		'24 LA	W	19-9	2014 11/20	OAK L	20-24
12/21	OAK L 20-28	1995 9/1		W	23-17 от	12/14	KC W	31-13
1976 9/20 11/14	KC L 21-24 OAK L 10-21	12/ 1996 9/8		W	29-23 19-3	2015 12/6 1/3/16	OAK W KC W	34-20 23-17
1977 10/3	KC L 28-37	1990 9/0			7-26	2016 10/16	OAK W	26-10
12/18	OAK L 20-21	1997 9/8			28-27	12/8	KC W	21-13
1978 10/15	OAK L 6-28	12	7 KC	W	30-0	Total Points:	KC 2,398 - 0	OAK 2,225

Regular Season: 60-51-2

a - AFL Divisional Playoff Gamed - AFC Wild Card Playoff Game

RAIDERS

b - AFL Championship Game

c - Replacement Game

Home: 32-24-1

 Longest KC winning streak:
 9 (2003-07)

 KC Season Sweeps:
 19 (Last: 2016)

 Cotton Bowl:
 2-1-0 (.667)

 Municipal Stadium:
 4-4-1 (.500)

 Arrowhead Stadium:
 26-19-0 (.578)

OAKLAND RAIDERS

 Longest KC losing streak:
 7 (1975-78)

 OAK Season Sweeps:
 13 (Last: 2010)

 Kezar Stadium:
 1-0-0 (1.000)

 Candlestick Park:
 1-0-0 (1.000)

 Frank Youell:
 2-2-0 (.500)

 L.A. Memorial Coliseum:
 6-7-0 (.462)

 Oakland-Alameda Coliseum:
 20-19-1 (.513)

Raiders home sites: Kezar Stadium - San Francisco, CA 1960;
Candlestick Park - San Francisco, CA 1961; Frank Youell Field - Oakland, CA 1962-65;
Los Angeles Memorial Coliseum 1982-94; Oakland-Alameda Coliseum 1966-81, 1995-present,
known as Network Associates Coliseum 1998-04, McAfee Coliseum 2005-08 and O.co Coliseum 2011-Present.
Franchise in Oakland 1960-81, 1995-present; in Los Angeles 1982-94.

PHILADELPHIA EAGLES 3-4-0 (.429)

Regular Season: 3-4-0 Postseason: 0-0

Home: 1-3-0 Away: 2-1-0

1972 10/22 KC L 20-21 | 2001 11/29 KC L 10-23 | 2013 9/19 PHI W 26-16 1992 10/11 KC W 24-17 | 2005 10/2 KC L 31-37 | Total Points: KC 149 - PHI 169 1998 9/27 PHI W 24-21 | 2009 9/27 PHI L 14-34

 Longest KC winning streak:
 2 (1992-98)
 Longest KC losing streak:
 3 (2001-09)

 Arrowhead Stadium:
 1-3-0 (.250)
 Veterans Stadium:
 1-0-0 (1.000)

 Lincoln Financial Field:
 1-1-0 (.500)

Eagles home sites: Franklin Field 1970; Veterans Stadium 1971-02; Lincoln Financial Field 2003-present.

PITTSBURGH STI 11-22-0 (.33		Regula Postse		eason: 11-2 n: 1-1	22-0	Home: 7-11-0 Away: 4-11-0
1970 11/15 PIT W 31-14 1971 10/18 KC W 38-16 1972 11/12 PIT L 7-16 1974 10/13 KC L 24-34 1975 11/16 PIT L 3-28 1976 11/7 KC L 0-45 1978 10/29 PIT L 24-27 1979 11/11 KC L 3-30 1980 12/14 PIT L 16-21 1981 9/6 PIT W 37-33 1982 12/5 PIT L 14-35 1984 9/2 PIT W 37-27	1985 11/10 1986 12/21 1987 11/8 1988 11/27 1989 10/29 1992 10/25 1993 1/8/9 1996 10/7 1997 11/3 1998 10/26 1999 12/1	PIT KC PIT PIT KC PIT FIT FIT FIT FIT FIT FIT FIT FIT FIT F	L%LLL W L%L%L	28-36 24-19 16-17 10-16 17-23 3-27 27-24 ot a 7-17 13-10 13-20 35-19 17-20	2003 9/14 2006 10/15 2009 11/22 2011 11/27 2012 11/12 2014 12/21 2015 10/25 2016 10/2 1/15/17 Total Points:	KC W 41-20 PIT L 7-45 KC W 27-24OT KC L 9-13 PIT L 13-16 OT PIT L 12-20 KC W 23-13 PIT L 14-43 KC L 16-18 b KC 606 - PIT 786
a - AFC Wild Card Playoff Game b	- AFC Divisional					
Longest KC winning streak: 2 (1970-71) Longest KC losing streak: 7 (1972-80) Municipal Stadium: 1-0-0 (1.000) Three Rivers Stadium: 4-7-0 (.364) Arrowhead Stadium: 6-11-0 (.353) Heinz Field: 0-4-0 (.000)						
Steelers home sites: Three Rivers Stadium 1970-00; Heinz Field 2001-present.						

	LOS		ELES 0 (.636	RAMS)		Regula Postse		eason: 7- n: 0-0	4-0	Home: 3 Away: 4	~ ~
1973 9/16 1982 11/28 1985 10/20 1991 11/10	KC	L L W	13-23 14-20 0-16 27-20	1994 1997 2000 2002	10/26 10/22		L W W	0-16 28-20 54-34 49-10	2010 12/19	STL W 2	1-17 7-13 34-7 196
Longes Arrowh			streak:	6 (1997- 3-3-0 (.5	•	nt)		Anahein	t KC losing streak n Stadium: Jones Dome:	3 (1973- 1-1-0 (.5 3-0-0 (1.	00)
			0	ard Jones	Dome	1995-р	reser	,	n Stadium - Anahei is TransWorld Dom 5.	,	94;

 Longest KC winning streak:
 6 (1990-92) (2014-16)

 KC Season Sweeps:
 17 (Last: 2016)

 Cotton Bowl:
 2-1-0 (.667)

 Municipal Stadium:
 6-3-0 (.667)

 Arrowhead Stadium:
 26-19-0 (.578)

 Longest KC losing streak:
 6 (1979-81)

 SD Season Sweeps:
 16 (Last: 2013)

 L.A. Memorial Coliseum:
 0-1-0 (.000)

 Balboa Stadium:
 2-3-1 (.417)

 Qualcomm Stadium:
 22-28-0 (.440)

 StubHub Center:
 0-0-0 (.000)

Chargers home sites: Los Angeles Memorial Coliseum 1960; Balboa Stadium 1961-66; Qualcomm Stadium 1967-2016, known as San Diego Stadium 1967-79, Jack Murphy Stadium 1980-96. Franchise located in Los Angeles prior to 1961.

SA SA		ANCISCO -7-0 (.417)		Regula Postse		ason: 5. n: 0-0	-7-0	Home: 4-2-0 Away: 1-5-0
1971 12/6 1975 10/5 1982 12/26 1985 11/17 1991 12/14	SF KC KC SF SF	W 26-17 L 3-20 L 13-26 L 3-31 L 14-28	1994 9/1: 1997 11/3 2000 11/- 2002 11/- 2006 10/-	30 KC 12 SF 10 SF	W W L L	24-17 44-9 7-21 13-17 41-0	2010 9/26 2014 10/5 Total Points:	KC W 31-10 SF L 17-22 KC 236 - SF 218
Longest	KC winn	ning streak:	2 (Twice)			Longes	t KC losing stre	ak: 4 (1975-91)

Arrowhead Stadium: 4-2-0 (.667) Candlestick Park: 1-4-0 (.200) Levi's Stadium: 0-1-0 (.000)

49ers home sites: Kezar Stadium 1970; Candlestick Park 1971-2013, known as, 3Com Park at Candlestick Point 1996-04, Monster Park 2005-07; Levi's Stadium 2014-present.

SEATTLE SEAHAWKS Regular Season: 33-18-0 Home: 21-5-0 (2) 33-18-0 (.647) Postseason: 0-0 Away: 12-13-0 31-34 KC 41-20 W 1977 12/11 12/27 W 10/17 KC 34-16 1978 11/19 KC L 10-13 1988 9/11 SEA L 10-31 1997 9/28 KC W 20-17 от 12/17 SEA L 19-23 W 27-24 SEA 19-14 11/20 KC 11/23 W 1979 9/30 SEA W 24-6 1989 10/8 SEA W 20-16 1998 10/4 KC W 17-6 37-21 12/2 KC W 11/5 KC W 20-10 11/8 SEA L 12-24 KC 1990 1980 9/14 16-17 10/21 SEA 7-19 1999 11/21 KC 19-31 11/9 SEA W 31-30 11/11 KC 16-17 12/26 SEA 14-23 1991 9/22 KC W 20-13 1981 9/27 SEA W 20-14 2000 10/2 KC 24-17 W SEA W 19-6 11/22 KC 40-13 12/1 10/29 SEA W 24-19 1992 9/13 19-7 1983 9/4 KC W 17-13 KC W 26-7 2001 11/25 KC W 11/27 SEA L 48-51 ot 11/22 SEA W 24-14 1/6/02 SEA 18-21 1984 11/4 SEA L 0-45 1993 12/5 SEA W 31-16 2002 11/24 SEA 32-39 1/2/94 2006 10/29 12/9 KC W 34-7 KC W 34-24 KC W 35-28 1985 9/29 KC 28-7 1994 10/23 W KC W 38-23 2010 11/28 SEA W 42-24 SEA 6-24 SEA W 24-20 12/1 L 11/27 L 9-10 2014 11/16 KC 1986 9/14 SEA L 17-23 1995 9/3 SEA W 34-10 Total Points: KC 1,209 - SEA 977 11/9 KC W 27-7 12/24 KC W 26-3 1987 9/20 SEA L 14-43 1996 9/15 SEA W 35-17

Longest KC winning streak: 7 (Twice) 14 (Last: 2000) KC Season Sweeps: Arrowhead Stadium: 21-5-0 (.808)

Longest KC losing streak: 3 (Twice) 11 (Last: 1996) SEA Season Sweeps: Kingdome Stadium: 10-11-0 (.476) **Husky Stadium:** 1-1-0 (.500) **Qwest Stadium:** 1-1-0 (.500)

Seahawks home sites: Kingdome 1976-99; Husky Stadium 1994, 2000-01; CenturyLink Field 2002-present, known as Seahawks Stadium 2002-03, Qwest Field 2004-11

TAMPA BAY BUCCANEERS 5-7-0 (.417)

Regular Season: 5-7-0 Postseason: 0-0

Home: 3-3-0 Away: 2-4-0

10-38

17-19

					- 1					27-20 27-3		2 10/14 6 11/20			
1979	12/16	TB	L	0-3		1999	11/14	TB	L	10-17	Tota	l Points:	KC 233	- TE	3 243
1981	9/13	KC	W	19-10		2004	11/7	TB	L	31-34					
1984	10/28	KC	W	24-20		2008	11/2	KC	L	27-30 ot	- '				

Longest KC winning streak: 4 (1981-93) Longest KC losing streak: 5 (1999-Present) Arrowhead Stadium: 3-3-0 (.500) Tampa Stadium: 2-1-0 (.667) Raymond James Stadium: 0-3-0 (.000)

Buccaneers home sites: Houlihan's Stadium 1976-97, known as Tampa Stadium 1976-95; Raymond James Stadium 1998-present.

TENNESSEE TITANS Regular Season: 27-22-0 Home: 17-10-0 T 29-22-0 (.569) Postseason: 2-0 Away: 12-12-0 1960 10/16 HOU L 10-20 1969 10/12 24-0 1991 9/16 HOUL 7-17 24-9 20-16 38-14 17-7 KC 20-23 от 12/4 DAL W 24-0 1970 11/8 W 1992 9/20 HOU L W 26-21 1961 10/1 HOU W 1993 9/12 HOU DAL 1971 9/26 0 - 30HOU 7-38 10/22 1973 11/18 KC HOU W 1/16/94 HOU W 28-20 b 1962 10/28 HOU W 1974 9/29 1994 31-7W KC KC W 12/18 31-9 13-17 11/19 1975 1995 W 20-13 DAL 6-14 11/2 KC 11/4 HOU W 12/23 20-17 2 OT a 1977 11/27 HOU 20-34 1996 9/1 HOU W 20-19 17-20 1963 10/6 28-7 1978 9/10 2000 9/10 TEN 14-17 от W KC KC HOU HOU W 10/27 7-28 1979 9/16 6-20 2004 12/13 TEN 49-38 28-7 1980 10/12 21-20 2007 12/16 17-26 1964 10/4 KC KC KC 11/22 HOU W 28-19 1981 11/15 KC 23-10 2008 10/19 KC 10-34 10/24 L 36-38 W 52-21 W 48-23 1965 HOU 1983 10/23 HOU W 13-10 от 2010 12/26 KC W 34-14 2013 10/6 2014 9/7 KC KC KC L HOU L 1984 11/11 16-17 TEN W 26-17 1966 10/30 1985 11/3 20-23 KC L 10-26 HOU W 25-20 2016 12/18 1967 9/9 1986 9/21 KC W 27-13 KC Т 17-19 10/22 KC HOU L 6-7 Total Points: KC 1,097 - TEN 921 19-24 1988 10/9 1968 9/10 HOU W 26-21 KC KC ۱۸/ 34-0 1989 11/26 11/28 W 24-10 L 10-27 KC 1990 12/16 a - AFL Championship Game (Houston, Texas) b - AFC Divisional Playoff Game (Houston, Texas) Longest KC losing streak:

Longest KC winning streak: 7 (1968-74) Cotton Bowl: 2-1-0 (.667) Jeppesen Stadium: 3-3-0 (.500) Municipal Stadium: 7-1-0 (.875) Rice Stadium: 1-1-0 (.500)

Arrowhead Stadium: 6-7-0 (.462) 8-8-0 (.500) Astrodome: LP Field: 2-1-0 (.667)

Titans home sites: Jeppesen Stadium 1960-64; Rice Stadium 1965-67; Astrodome 1968-96; Liberty Bowl - Memphis, TN 1997; Vanderbilt Stadium - Nashville, TN 1998; LP Field - Nashville, TN 1999-present, known as Adelphia Coliseum 1999-01 and The Coliseum 2002-05. Franchise located in Houston prior to 1997 and known as the Oilers prior to 1999.

WASHINGTON REDSKINS 8-1-0 (.889)

Regular Season: 8-1-0 Home: 4-0-0 Postseason: 0-0 Away: 4-1-0

2013 12/8 WAS W 45-10 1971 10/24 KC W 27-20 1995 11/5 KC W 24-3 WAS W WAS W 45-13 Total Points: KC 263 - WAS 146 1976 10/10 33-30 2001 9/30 KC W 1983 9/18 WAS L 12-27 2005 10/16 28-21 WAS W 1992 11/15 KC W 35-16 2009 10/18 14-6

Longest KC winning streak: 6 (1992-present) Longest KC losing streak: 1 (1983) Municipal Stadium: 1-0-0 (1.000) RFK Stadium: 1-1-0 (.500) Arrowhead Stadium: 3-0-0 (1.000) FedEx Field: 3-0-0 (1.000)

Redskins home sites: RFK Memorial Stadium 1970-96; FedEx Field - Landover, MD 1997-present, known as Jack Kent Cooke Stadium 1997-99.

CHIEFS ALL-TIME POSTSEASON RECORDS BY STADIUM

Overall Postseason Record:	9-17 (.346)	Road Record:	6-10 (.375)
		BUF - War Memorial Stadium:	1-0 (1.000)
Home Record:	2-5 (.286)	BUF - Ralph Wilson Stadium:	0-2 (.000)
Cotton Bowl:	0-0 (.000)	HOU - NRG Stadium:	1-0 (1.000)
Municipal Stadium:	0-1 (.000)	IND - RCA Dome:	0-1 (.000)
Arrowhead Stadium:	2-5 (.286)	IND - Lucas Oil Stadium:	0-1 (.000)
	, ,	MIA - Dolphins Stadium:	0-2 (.000)
Neutral:	1-1 (.500)	NE - Gillette Stadium:	0-1 (.000)
Super Bowl I	, ,	NYJ - Shea Stadium:	1-0 (.000)
(L.A. Memorial Coliseum):	0-1 (.000)	NYJ - Giants Stadium:	0-1 (.000)
Super Bowl IV	,	OAK - McAfee Coliseum:	1-1 (.500)
(Tulane Stadium):	1-0 (1.000)	SD - Qualcomm Stadium:	0-1 (.000)
,	(/	TEN - Jeppesen Stadium:	1-0 (1.000)
		TEN - Astrodome:	1-0 (1.000)



Total: 590-543-15 (.520) Regular Season: 447-409-12 (.522)

		Regular			Overall
	Preseason	Season	Postseason	Total	Win Pct.
Arizona	15-10-1	8-3-1	0-0	23-13-2	.632
Atlanta	4-3-0	6-3-0	0-0	10-6-0	.625
Baltimore	0-1-0	4-3-0	0-1	4-5-0	.444
Buffalo	8-4-0	20-23-1	1-2	29-29-1	.500
Carolina	1-1-0	4-2-0	0-0	5-3-0	.625
Chicago	8-2-0	5-7-0	0-0	13-9-0	.591
Cincinnati	8-0-0	13-15-0	0-0	21-15-0	.583
Cleveland	3-2-0	12-11-2	0-0	15-13-2	.533
Dallas	4-5-0	4-6-0	0-0	8-11-0	.421
Denver	7-1-0	59-54-0	0-1	66-56-0	.541
Detroit	4-6-0	8-5-0	0-0	12-11-0	.522
Green Bay	8-8-1	7-3-1	0-1	15-12-2	.552
Houston	1-2-0	4-4-0	1-0	6-6-0	.500
Indianapolis	1-3-0	9-12-0	0-4	10-19-0	.345
Jacksonville	1-3-0	5-6-0	0-0	6-9-0	.400
LA Chargers	2-5-0	58-54-1	0-1	60-60-1	.500
LA Rams	9-15-0	7-4-0	0-0	16-19-0	.457
Miami	1-3-1	13-13-0	0-3	14-19-1	.426
Minnesota	7-9-0	6-5-0	1-0	14-14-0	.500
New England	3-3-0	17-13-3	0-1	20-17-3	.538
New Orleans	4-6-0	6-5-0	0-0	10-11-0	.476
N.Y. Giants	1-3-0	3-10-0	0-0	4-13-0	.235
N.Y. Jets	5-2-0	18-17-1	1-1	24-20-1	.544
Oakland	7-1-0	60-51-2	2-1	69-53-2	.565
Philadelphia	1-1-0	3-4-0	0-0	4-5-0	.444
Pittsburgh	2-1-0	10-21-0	1-1	13-23-0	.361
San Francisco	2-6-0	5-7-0	0-0	7-13-0	.350
Seattle	1-6-0	33-18-0	0-0	34-24-0	.586
Tampa Bay	1-5-0	5-7-0	0-0	6-12-0	.333
Tennessee	11-3-0	27-22-0	2-0	40-25-0	.615
Washington	4-2-0	8-1-0	0-0	12-3-0	.800

CHIEFS IN OVERTIME

Over the past 57 seasons the Chiefs/Texans have played in three playoff overtime games (2-1 record) and 36 regular season overtime affairs (15-19-2 mark). The NFL instituted a 15:00 overtime period for regular season contests in 1974.

Date		Opponent	Flip Winner	Result	Game-Winning Score Time El	ansad
12/23/62*	@	Houston	Texans#	W 20-17	Brooker, 25-yard FG	17:54
12/25/71+ 11/23/75		MIAMI DETROIT	Chiefs Lions	L 24-27 W 24-21	Yepremian, 37-yard FG Stenerud, 25-yard FG	22:40 6:44
10/17/76	@	Miami	Chiefs	W 20-17	Stenerud, 34-yard FG	14:48
9/24/78	@	DENVER	Broncos	L 17-23 L 23-29	Preston, 1-yard TD run	13:28
11/12/78 11/8/81	w	San Diego CHICAGO	Chiefs Bears	L 23-29 L 13-16	Jefferson, 14-yard pass from Fouts Roveto, 22-yard FG	13:07
10/23/83	@		Chiefs	W 13-10	Lowery, 41-yard FG	7:41
11/27/83 12/6/87	@	Seattle Cincinnati	Seahawks Bengals	L 48-51 L 27-30	Johnson, 42-yard FG Breech, 32-yard FG	1:46 9:44
10/2/88	මමමෙමම	N.Y. Jets	Chiefs	T 17-17		15:00
11/19/89 12/8/91	@	Cleveland SAN DIEGO	Browns Chiefs	T 10-10 W 20-17	Lowery, 18-yard FG	15:00 11:26
9/20/92	@	Houston	Chiefs	L 20-23	Del Greco, 39-yard FG	1:55
1/8/94**	Ŭ	PITTSBURGH	Chiefs	W 27-24	Lowery, 32-yard FG Elam, 34-yard FG	11:03
12/4/94 9/10/95		DENVER N.Y. GIANTS	Broncos Chiefs	L 17-20 W 20-17	Elliott, 23-yard FG Elliott, 23-yard FG	12:12 7:49
9/17/95		OAKLAND	Chiefs	W 23-17	Hasty, 64-yard INT return	4:27
10/9/95 9/28/97		SAN DIEGO SEATTLE	Chargers Seahawks	W 29-23 W 20-17	Vanover, 86-yard punt return Stoyanovich, 41-yard FG	7:27 13:04
1/2/00		OAKLAND	Raiders	L 38-41	Nednev. 33-vard FG	3:13
9/10/00 12/16/01	@	Tennessee DENVER	Titans Broncos	L 14-17 W 26-23	Del Greco, 36-yard FG Peterson, 32-yard FG	3:54 9:04
9/22/02	@	New England	Patriots	L 38-41	Vinatieri, 35-yard FG	4:36
10/20/02	_	DENVEŘ	Broncos	L 34-37	Elam, 25-yard FG	2:57
10/12/03 9/17/06	@	Green Bay Denver Cleveland N.Y. Jets	Chiefs Broncos	W 40-34 L 6-9	Kennison, 51-yard pass from Green Elam, 39-yard FG	n 6:18 5:10
12/3/06	<u>@</u>	Cleveland	Chiefs	L 28-31	Dawson, 33-yard FG	5:38
12/30/07 11/2/08	@	N.Y. Jets Tampa Bay	Jets Buccaneers	L 10-13 L 27-30	Nugent, 43-yard FG Bryant, 34-yard FG	5:13 4:36
10/11/09		DALLAS ´	Chiefs	L 20-26	Austin, 60-yard pass from Romo	6:38
11/22/09 10/31/10		PITTSBURGH BUFFALO	Steelers Bills	W 27-24 W 13-10	Succop, 22-yard FG	6:32 14:55
11/7/10	@	Oakland	Raiders	L 20-23	Succop, 35-yard FG Janikowski, 33-yard FG	2:53
10/31/11	_	SAN DIEGO	Chargers	W 23-20	Succop, 30-yard FG	9:44
12/24/11 9/23/12	ത	OAKLAND New Orleans	Raiders Chiefs	L 13-16 W 27-24	Janikowski, 36-yard FG Succop, 31-yard FG	2:13 8:33
11/12/12	@	Pittsburgh	Chiefs	L 13-16	Suisham, 23-yard FG	0:55
12/29/13 9/11/16	@	San Diego San Diego	Chargers Chargers	L 24-27 W 33-27	Novak, 36-yard FG Smith, 2-yard run	9:30
11/27/16	@	Denver	Broncos	W 30-27	Santos,34-yard FG	14:58

- HOME TEAM IN ALL CAPS
 * 1962 AFL Championship Game
 # Texans captain Abner Haynes elected to "kick to the clock"
 + 1971 AFC Divisional Playoff Game (longest game in NFL history)
 ** 1993 AFC Wild Card Playoff Game

CHIEFS IN OTHER PRIMETIME CONTESTS

RECORD: 30-18 (.625)

THURSDAY: 7-5 (.583) 9/12/85	36-20 34-16 31-3 35-8 28-35 10-23 19-10	12/14/63 BOSTON W 35-3 9/18/65 @ N.Y. Jets W 14-10 10/8/66 DENVER W 37-10 9/9/67 @ Houston W 25-20 9/28/68 @ Miami W 48-3 10/5/68 @ Buffalo W 18-7 12/23/06 @ Oakland W 20-9
11/1/12 @ San Diego L 9/19/13 @ Philadelphia W 11/20/14 @ Oakland L 9/17/15 DENVER L 12/8/16 OAKLAND W	13-31 26-16 20-24 24-31 21-13	SUNDAY: 11-8 (.579) 10/25/92 PITTSBURGH L 3-27 11/22/92 @ Seattle W 24-14 12/26/93 @ Minnesota L 10-30 9/18/94 @ Atlanta W 30-10 11/6/94 L.A. RAIDERS W 13-3
FRIDAY: 3-4 (.429) 9/16/60 @ Oakland W 11/18/60 @ Boston L 11/3/61 @ Boston L 10/12/62 @ Boston W 11/8/63 OAKLAND L 10/23/64 @ Boston L 10/21/05 @ Miami W	34-16 14-42 21-28 27-7 7-22 7-24 30-20	11/19/95 HOUSTON W 20-13 9/6/98 OAKLAND W 28-8 10/4/98 SEATTLE W 17-6 10/26/03 BUFFALO W 38-5 9/12/04 Denver L 24-34 9/18/05 Ø Oakland W 23-17 11/20/05 Ø Houston W 45-17 12/17/06 Ø San Diego L 9-20 11/27/11 PITTSBURGH L 9-13
SATURDAY: 9-1 (.900) 9/10/60 @ L.A. Chargers L 9/8/62 BOSTON W 9/7/63 @ Denver W	20-21 42-28 59-7	11/17/13 @ Denver. L 17-27 11/30/14 DENVER L 16-29 10/2/16 @ Pittsburgh L 43-14 11/27/16 @ Denver. W 30-27 12/25/16 DENVER W 33-10

GOVERNOR'S CUP SERIES



St. Louis Cardinals (1968-87) Overall: 16-7-2 Regular Season: 2-1-1 Preseason: 14-6-1

8/17/68 8/28/69 9/12/70 11/22/70*	@ 5	ST. LOUIS St. Louis ST. LOUIS ST. LOUIS		13-10 31-21 24-30 6-6
9/4/71	,	ST. LOUIS	T	17-17
8/12/72	(ST. LOUIS	W	24-14
9/7/73	@ 3	St. Louis	W	16-7
9/6/74		ST. LOUIS	W	21-16
12/1/74*		St. Louis		17-13
8/9/75		ST. LOUIS	L	3-10
9/3/76	@ 3	St. Louis	L	14-31
9/10/77	- (ST. LOUIS	W	37-20
8/26/78		ST. LOUIS	L	7-12
8/18/79		ST. LOUIS	W	20-3
8/23/80	@ \$	St. Louis	W	20-10
11/23/80*	@ \$	St. Louis	W	21-13
8/22/81	(ST. LOUIS	L	3-16
9/4/82	@ \$	St. Louis	W	10-16
8/20/83		ST. LOUIS		17-16
10/2/83	(ST. LOUIS	W	38-14
8/10/84	@ \$	St. Louis	L	10-14
8/31/85	(ST. LOUIS	W	17-13
8/16/86	@ \$	St. Louis	W	27-26
11/23/86*	@ \$	St. Louis	L	14-23
9/6/87**	,	St. Louis	W	13-10


From the '68 preseason through the 2015 preseason, the Chiefs faced their in-state rivals from St. Louis in 46 "Governor's Cup" contests. From '68-87, Kansas City faced the St. Louis Cardinals every preseason and also met the Cardinals in regular season play four times while that franchise was stationed on Missouri's "Eastern Shore" before it moved to Arizona for the start of the '88 campaign. After the Rams moved to St. Louis in '95, the "Governor's Cup" series was renewed during the '96 preseason. Following the 2015 season, the Rams relocated back to Los Angeles, giving the Chiefs a winning record versus their "Show-Me State" rivals.

St. Louis Rams (1996-2015) Overall: 12-9 Regular Season: 6-0 Preseason: 6-9

8/17/96 8/22/97 10/26/97* 8/28/98 10/22/00* 8/31/01 8/30/02 12/8/02* 8/28/03 8/23/04 9/2/05 8/26/06 11/5/06* 8/30/07 8/28/08 9/3/09 12/19/10* 8/26/11 8/18/12 10/26/14* 9/3/15	ST. LOUIS L @ St. Louis W @ St. Louis W @ St. Louis L ST. LOUIS W @ St. Louis L ST. LOUIS W @ St. Louis W GST. LOUIS W @ St. Louis L ST. LOUIS W @ St. Louis W @ St. Louis L @ St. Louis L @ St. Louis W ST. LOUIS L @ St. Louis L ST. LOUIS L @ St. Louis L ST. LOUIS W @ St. Louis W @ St. Louis W @ St. Louis W	30-34 13-14 28-20 6-10 54-34 17-21 23-16 49-10 22-6 24-7 23-27 16-12 31-17 3-10 21-17 9-17 27-13 10-14 17-31 34-7 24-17
--	--	---

*Denotes regular season game.

THANKSGIVING DAY GAMES



Lamar Hunt's longtime efforts to secure a Thanksgiving Day game at Arrowhead Stadium became a reality when the club defeated Denver 19-10 in Arrowhead's first-ever Thanksgiving contest (11/23/06). The holiday match-up between two longtime AFC West rivals marked the NFL Network's first live regular season game broadcast and drew a paid attendance of 79,484, the fifthlargest crowd in Arrowhead history. Kansas City hosted a trio of Thanksgiving Day games at Municipal Stadium, including a 31-17 victory vs. Denver (11/27/69) that included a 53-yard return of an onside kick for a TD by LB Bobby Bell. On Thanksgiving Day at Detroit (11/28/96), Hall of Fame RB Marcus Allen became the NFL's all-time leader in rushing TDs, registering his 111th ground score on a one-yard run to bypass RB Walter Payton's previous record, a mark that was later bypassed by RB Emmitt Smith.

11/24/60 11/23/67 11/28/68	@ N.Y. TitansL OAKLANDL HOUSTONW	22-44	11/26/87	@ Detroit	27-20
11/27/69	DENVERW	31-17	11/28/96	@ DetroitW	28-24
11/25/71	@ DetroitL	21-32	11/23/06	DENVER (N)W	19-10

^{**}At Memphis, Tennessee.

CHIEFS IN THE AMERICAN BOWL





1990 American Bowl

Rams 19, Chiefs 3 August 11, 1990 • 55,429 Olympic Stadium • Berlin, West Germany

KANSAS CITY.....0 L.A. RAMS..... 7

Kansas City's initial American Bowl expedition featured heavy doses of culture but little offense as the Rams prevailed by a 19-3 margin. RB Barry Word made his first appearance in a Kansas City RB James Saxon (21) and TE uniform, pairing with the league's leading rusher in '89, RB Christian Jonathan Hayes (85) are on hand Okoye to form the quintessential "Martyball" backfield. However, the as the Berlin Wall begins crumbling Chiefs only points would come on a 19-yard FG by K Bjorn Nittmo.



down in Berlin, West Germany.



The Chiefs players and staff receive an indoctrination in the art of sumo wrestling at practice in Tokyo.



1994 American Bowl

Vikings 17, Chiefs 9 August 7, 1994 • 49,555 Tokyo Dome • Tokyo, Japan



Kansas City's first appearance on Japanese soil was a rematch of Super Bowl IV, but Minnesota prevailed in this contest thanks to a pair of interceptions. Chiefs QB Matt Blundin accounted for the club's only TD when he connected with rookie WR Lake Dawson for a 40-yard score. Kansas City then attempted a two-point conversion for the first time since '69 as the NFL finally implemented the old AFL two-point rule in '94.



1996 American Bowl

Chiefs 32, Cowboys 6 August 5, 1996 • 45,128 Estadio Universitario • Monterrey, Mexico

KANSAS CITY.....3 10 DALLAS 3

The Chiefs defense stifles the defending Super Bowl champions, allowing the Cowboys just five first downs. Kansas City's offense piles up 514 yards of total offense, including 173 rushing yards, while Dallas manages 214 total yards on the day as the Chiefs convert the partisan crowd of Cowboys fans into supporters of the his hand at "bull-fighting" while in



DE Neil Smith does his best matador impersonation and tries Monterrey, Mexico.



"Jefes de Kansas City" or Kansas City Chiefs.

WR Masato "The Magnet" Itai (13) and TE Nachi Abe (47) join Chiefs President Carl Peterson in pregame ceremonies at the Tokyo Dome.



1998 American Bowl

Packers 27, Chiefs 24 OT August 2, 1998 • 42,018 Tokyo Dome • Tokyo, Japan



GREEN BAY 0 27 KANSAS CITY 14 24

Green Bay K Ryan Longwell misses a potential game-winning 45-yard FG attempt at the end of regulation, while both Green Bay K Brett Conway and Kansas City K Pete Stoyanovich miss field goals in OT before Longwell makes the 27-yard game winner with 5:03 left in the extra session. Kansas City's roster features Japanese national players TE Nachi Abe and WR Masato "The Magnet" Itai.

HOMES OF THE CHIEFS



ARROWHEAD STADIUM 1972-PRESENT FULLY RENOVATED-2010



Arrowhead Stadium underwent a \$375 million renovation project that was fully completed in 2010. It is part of the Harry S. Truman Sports Complex, which also includes 42,000-seat Kauffman Stadium, home of the Kansas City Royals baseball club. Since its dedication on August 12, 1972, for a preseason game vs. the St. Louis Cardinals, 28,300,745 spectators have passed through Arrowhead's turnstiles. After 23 seasons of artificial turf, Arrowhead sported a grass playing surface for the first time in 1994.

Location: One Arrowhead Drive - Kansas City, Missouri
Preseason Record: 55-46-1 (.544)
Regular Season Record: 202-145-1 (.582)
Postseason Record: 2-5-0 (.286)
All Games: 259-196-2 (.569)

Capacity: 76,416 approx. (Present) Upper Level - 34,356; Club Level - 7,715. Lower Level - 31,587; Suites & Boxes - 2,758.

50,000 seats between end zones.

Luxury Suites: 126 (Includes 22 field boxes)
Renovation Data: Groundbreaking - August 2007
Completion - September 2010

Overall Supervision - Jackson County

Sports Authority Architect - Populous General Contractor - Turner Construction Company

Renovation Costs: \$375,000,000

Original Data: Groundbreaking - July 1968

Completion - August 1972

Overall Supervision - Jackson County

Sports Authority

Architect - Kivett and Myers with Charles, Deaton, Design Associate General Contractor - Sharp, Kidde, Webb

Grass Installation - S.W. Franks (General Contractor) July 1994

Original Costs: Dual Stadium Complex - \$53,000,000 Original Additions Paid by Chiefs - \$9,500,000

(Chiefs paid for 18,000 chair-back seats, computerized scoreboard, concession facilities, team facilities, business suites and office areas.)

Location: 22nd and Brooklyn - Kansas City, MissouriPreseason Record:11-3-1 (.767)Regular Season Record:44-16-3 (.722)Postseason Record:0-1-0 (.000)All Games:55-20-4 (.722)

Capacity: 49,002 (1971 - Final Season)
Construction Data: Opened - 1923

Upper Deck Added - 1954-55


Municipal Stadium served as the Chiefs original home in Kansas City after previously housing two short-lived NFL franchises, the Kansas City Blues (1924) and the Kansas City Cowboys (1925-26). The Chiefs and the Kansas City Athletics baseball club shared the facility until the A's departed for Oakland following the 1967 season. Kansas City went undefeated (7-0) at home during the 1971 regular season,

MUNICIPAL STADIUM 1963-1971



but the final contest (and only playoff game) in Municipal Stadium's history will live in infamy for Chiefs fans, a devastating double overtime 27-24 playoff loss to the Miami Dolphins on Christmas Day of 1971, a contest which remains the NFL's longest game at 82 minutes, 40 seconds.

COTTON BOWL 1960-1962



Location: Texas State Fairgrounds - Dallas, Texas

 Preseason Record:
 1-0-0 (1.000)

 Regular Season Record:
 15-6-0 (.714)

 Postseason Record:
 0-0-0 (.000)

 All Games:
 16-6-0 (.727)

Capacity: 75,504 (1962 - Final Season) Construction Data: Opened - 1932

Upper Deck Added - 1948-49

The Cotton Bowl served as the home of the American Football League's Dallas Texans from 1960-62 before the franchise moved to Kansas City in 1963 and became known as the Chiefs. The Texans shared the stadium with the NFL's expansion Dallas Cowboys. The facility served until 1999 as a home field for SMU, the alma mater of Chiefs Founder Lamar Hunt. The Texans final contest in the Cotton Bowl was a 26-17 win over the San Diego Chargers on December 16, 1962, before a sparse crowd of 18,384 fans. The Texans would win a 20-17 double-overtime thriller the next week at Houston to capture the first of three AFL titles.

THE ARROWHEAD STADIUM STORY

The Kansas City Chiefs and St. Louis Cardinals played the inaugural game at Arrowhead Stadium on Aug. 12, 1972. Since that initial contest, much has changed at the Truman Sports Complex. On April 4, 2006 Jackson County, Mo., taxpayers approved a 3/8 cent sales tax that was expected to raise \$425 million for improvements to the Sports Complex, including \$212.5 million for Arrowhead. The State of Missouri also contributed \$37.5 million. In addition, the Hunt family contributed \$125 million to the project which officially commenced with a groundbreaking ceremony on Aug. 22, 2007. These improvements maintain Arrowhead's longstanding status as one of the nation's top venues for fans to experience the excitement of NFL and collegiate football.

Fans can enjoy numerous new areas including Founder's Plaza, the Ford Fan Zone, the Chiefs Sports Lab, the Chiefs Hall of Honor presented by Spectrum, the Founder's Club, the Scout Investments Club Level and a new team store. Other improvements include an upgraded sound and scoreboard system, a 360-degree video ribbon board, concourses that are doubled in size and an upgraded variety of food and beverage options.

While other venues of a similar vintage have long since been termed obsolete, thanks to the foresight and vision of the leadership of Jackson County, the Hunt family, the Chiefs and the taxpayers who made it a reality, Arrowhead has stood the test of time.

At the time of its dedication in 1972, the legendary founder of the Chicago Bears, George Halas, called Arrowhead "the most revolutionary, futuristic, sports complex I have ever seen." Hal Lebovitz, Sports Editor of the Cleveland Plain Dealer added, "It took courage



CHIEFS TOP HOME CROWDS

(Regular Season and Playoffs)

(-3		- /
Date	Opponent	ATTEND.
October 2, 2000	Seattle	82,893*
November 5, 1972	Oakland	82,094
September 11, 1994	San Francisco	79,907
September 17, 1972	Miami	79,829
November 23, 2006	Denver	79,484
September 22, 1996	Denver	79,439
October 26, 1998	Pittsburgh	79,431
October 9, 1995	San Diego	79,288
September 8, 1996	Oakland	79,281
November 10, 1996	Green Bay	79,281
October 7, 1996	Pittsburgh	79,189
January 11, 2004	Indianapolis	79,159

All at Arrowhead

*Arrowhead attendance: 78,502; Kauffman Stadium attendance: 4,391

to sell the citizens of Kansas City on the twin park plan. But they bought it because they want the best."

In the late 1960s, after design and seating capacity concerns caused plans for a single, multi-purpose domed stadium to be scrapped, Kansas City opted to construct two separate stadiums, one for football and one for baseball. Voters approved the Sports Complex bond issue in 1967, which included plans for a revolutionary concept – the world's first rolling stadium roof (pictured below). Construction cost overruns and project delays caused by a lengthy strike eventually forced the roof concept to be put on hold, but Arrowhead was completed in time for the 1972 season.

In 1984, the Jackson County Sports Authority again investigated the feasibility of a dome - this time made of fabric - but that concept too was shelved as being unnecessary and financially impractical.

A decade later, in 1994, under Arrowhead's continued open-air arrangement, a natural playing surface was installed in the facility for the first time, just one of numerous improvements which were made prior to the current renovation. In 1999, all 33,975 seats in the upper level of the stadium were replaced, while all 35,277 lower level seats and all 10,199 club level seats were replaced for the 2000 season.

Undoubtedly one of the finest facilities in the NFL, Arrowhead and the fans who consistently fill it have helped produce a homefield advantage for the Chiefs. It's been more than 40 years since the first plans were

Original plans for the Truman Sports Complex called for a rolling roof which could cover Arrowhead or its baseball counterpart, Kauffman Stadium - a revolutionary concept at the time.

being devised for Kansas City's two stadium setup, which is now the norm for professional football and baseball venues across the country.

During the 30th Anniversary season of Arrowhead in 2001. Chiefs Founder Lamar Hunt expressed the organization's thanks to Colorado-based architect, the late Charles Deaton, who conceived the two-stadium concept. Hunt praised the governmental bodies who took the initiative, and the workers who built Arrowhead, as well as the support of the Jackson County taxpayers who financed this futuristic venture. Hunt also wished to extend on behalf of the entire Chiefs organization a hearty salute to all who have unquestionably made Arrowhead Stadium - The Home of the ... CHIEFS!

ARROWHEAD'S FOOTBALL TRADITION

Arrowhead Stadium has been a destination for football afficionados since it opened in 1972. In addition to serving as the "Home of the Chiefs," Arrowhead has hosted or is scheduled to host a number different college football contests. The first college game played at the facility was a SWAC contest on October 14, 1972 in which Grambling defeated Mississippi Valley State in front of a crowd of 9,833. The Dr Pepper Big 12 Championship, an annual Missouri vs. Kansas "Border Showdown" and "The Fall Classic" between Division II powers Northwest Missouri State and Pittsburg State have all been past regular events at Arrowhead. The facility also served as the site of the '74 AFC-NFC Pro Bowl.

1974 AFC-NFC PRO BOWL



NFC 0 10 0 3 — 13 AFC 3 3 3 6 — 15




January 20, 1974 • 66,918



In conditions that were described as cold, but humid, coaches Tom Landry of Dallas (NFC) and John Madden of Oakland (AFC) watched their teams combine for 15 fumbles and four interceptions in the 1974 Pro Bowl at Arrowhead Stadium.

K Garo Yepremian of the Dolphins kicked a Pro Bowl-record five field goals, accounting for all 15 of

the AFC's points en route to earning MVP honors. Yepremian's fourth field goal gave the AFC a 12-10 fourth-quarter lead, but RB O.J. Simpson's fumble minutes later would set up a 21-yard field goal for a 13-12 NFC lead with less than two minutes to play. Miami QB Bob Griese answered by driving the AFC into position for the winning score. Yepremian would split the uprights with just 0:21 remaining to give the AFC a 15-13 win.





THE DR PEPPER BIG 12 CHAMPIONSHIP

Since 2000, Arrowhead Stadium has played host to the Dr Pepper Big 12 Football Championship Game five times. Oklahoma has claimed four of the five contests played in Kansas City, including a 62-21 win over Missouri in the most recent affair on 12/6/08.

2000



#1 Oklahoma - 27 #8 Kansas State - 24 December 2, 2000 • 76,665 QB Josh Heupel throws for two TDs as Oklahoma advances to win the national championship game.

2003



#15 Kansas State - 35 #1 Oklahoma - 7 December 6, 2003 • 79,491

Olathe, Kansas native RB Darren Sproles racks up 323 yards from scrimmage as Kansas State claims its first Big XII Championship.

2004



#2 Oklahoma - 42 Colorado - 3December 4, 2004 • 62,130

RB Adrian Peterson scores three rushing TDs as Oklahoma advances to the national championship game vs. USC.

2006



#8 Oklahoma - 21 #19 Nebraska - 7

December 2. 2006 • 80.031

WR Malcolm Kelly (10 catches for 142 yards) catches two TD passes as Sooners advance to the 2007 Fiesta Bowl.

2008



#4 Oklahoma - 62 #19 Missouri - 21 December 6. 2008 • 71.004 Oklahoma becomes the first team to score at least 60 points in five straight games since Tulsa in '19.

COLLEGE FOOTBALL AT ARROWHEAD



THE BORDER SHOWDOWN

Missouri vs. Kansas

The Missouri-Kansas football series is the second-most played rivalry in college football history. This football rivalry originated in Kansas City on October 31, 1891 with a 22-10 Kansas win. Missouri leads the all-time series 57-54-9. A total of 26 contests in this 120-year rivalry have been played in Kansas City, including 19 of the first 20 games. In 2007, the clash once again called Kansas City home as Arrowhead Stadium played host to the storied traditions of MU and KU.

2007 #4 Missouri - 36 #2 Kansas - 28

11/24/07 • 80,537

2008 Kansas - 40

#12 Missouri - 37

11/29/08 • 79,123

Missouri - 41



Kansas - 39

11/28/09 • 70,072

2010 Missouri - 35



Kansas - 7

11/27/10 • 55.788

2011 Missouri - 24 Kansas - 10



11/26/11 • 47.059

THE FALL CLASSIC

Pittsburg State vs. Northwest Missouri State

Tabbed "The Clash of Champions," The Fall Classic at Arrowhead Stadium pairs perennial NCAA Division II powerhouses Pittsburg State and NW Missouri State in a Mid-America Intercollegiate Athletics Association regular season contest. The 2002 contest drew 26,695 fans, an unofficial NCAA Division II single-game attendance record.

Date	Results	Att.	Of Note
10/17/02	NWMS 29 - PSU 7	26,695	Game sets unofficial NCAA Div. II attendance record.
11/15/03	NWMS 20 - PSU 19	20,324	NWMS blocks FG with 0:55 left to preserve win.
11/6/04	PSU 21 - NWMS 17	25,300	Teams enter game as the top two in Div. II rankings.
10/29/05	PSU 56 - NWMS 35	21,044	NWMS later plays in Div. II Championship Game.
11/4/06	NWMS 41 - PSU 14	22,561	NWMS advances to 2nd-straight Div. II Champ. Game.
10/6/07	NWMS 37 - PSU 34 OT	19,103	One-yard TD run in OT gives the Bearcats the win.
11/22/08	NWMS 35 - PSU 10	21,316	Schools meet again in NCAA Division II Playoffs.
9/12/09	NWMS 30 - PSU 10	20,813	NWMS goes on to win NCAA Division II Championship.
11/13/10	NWMS 22 - PSU 16	16,504	NWMS advanced to NCAA Division II Semifinals.
10/1/11	PSU 38 - NWMS 35	15,106	PSU goes on to win NCAA Division II Championship.
10/13/12	NWMS 31 - PSU 21	15,349	NWMS advanced to round two of NCAA Division II tournament.
10/19/13	NWMS 24 - PSU 15	17,369	NWMS goes on to win NCAA Division II Championship.
10/1/16	NWMS 42 - UCM 17	15,349	NWMS goes on to win NCAA Division II Championship, sixth title

KANSAS STATE VS. IOWA STATE

Kansas State University and Iowa State University reached an agreement to play regular season Big 12 Conference contests between the two schools at Arrowhead Stadium in 2009 and 2010. In the initial game of the series at Arrowhead, Kansas State blocked an Iowa State extra point attempt with 0:32 left on the clock to seal the Wildcats 24-23 victory. The 2010 contest resulted in a seven-point Kansas State victory as RB Daniel Thomas registered 34 carries for 189 yards and two TDs.



Kansas State - 24 Iowa State - 23 10/3/09 • 40,851



Kansas State - 27 Iowa State - 20 9/18/10 • 38,468

OTHER COLLEGE FOOTBALL GAMES AT ARROWHEAD

Date	Results	Att.	Of Note
10/14/72	Grambling 27 - Miss. Valley St. 21	9,833	First college football game ever held at Arrowhead.
10/3/98	Nebraska 24 - Oklahoma St. 17	79,555	Western Star Classic is first Div. I game at Arrowhead.
8/26/00	Kansas State 27 - Iowa 7	77,148	K-State wins The Eddie Robinson Football Classic.
8/24/02	Florida State 38 - Iowa State 31	55,132	FSU wins The Eddie Robinson Football Classic.
8/23/03	Kansas State 42 - California 28	50,823	K-State victorious in Black Coaches Assoc. Game.
9/3/05	Missouri 44 - Arkansas State 17	32,906	QB Brad Smith gains 412 yards and four TDs.
10/15/05	Oklahoma 19 - Kansas 3	54,109	Oklahoma defense limits Kansas to 97 total yards.
9/14/13	Lincoln University 47 - Grambling 34	20,176	Lincoln puts up 600 yards of total offense in win.
9/6/14	Langston University 49 - Lincoln 48	8,076	Langston overcomes 42-28 halftime deficit.
10/11/14	MNU (Kan.) 20 - Missouri Valley 17	6,070*	Game One of NAIA Gridiron Challenge.
10/11/14	Baker University 27 - Benedictine 21	6,070*	Game Two of NAIA Gridiron Challenge.
11/14/15	Missouri 20 - BYU 16	42,824	First Div. I game at Arrowhead since 2011

*Indicates attendance for both games of NAIA Gridiron Challenge doubleheader

MAJOR ARROWHEAD EVENTS



NON-FOOTBALL, NON-WIZARDS (PRE-2007) EVENTS (1972-Present)

Concerts/Music Events

1973

Flton John

1974

Black Oak Arkansas

1975

Deep Purple

Black Oak Arkansas

Rolling Stones

Beach Boys & Ozark Mountain

Daredevils

Beach Boys & Doobie Brothers

ZZ Top Jethro Tull

Earth, Wind & Fire

Johnny Cash

Music Sound Funk Festival

Country Festival

1977

Peter Frampton

1978

Summer Rock I

Willie Nelson

Summer Rock 2

1979

Ted Nugent

Super Bowl of Rock & Roll Doobie Brothers Concert

1982

Summer Jam I

Summer Jam II

1984

Michael Jackson

1988

Pink Floyd

Monsters of Rock

Drum Corps International

1989

The Who

Rolling Stones

Drum Corps International

Guns & Roses/Metallica

U2 1993

Paul McCartney

1994

Pink Floyd

1997

U2 1998

George Strait

1999

George Strait

2001

George Strait

NSYNC

KC 150 Celebration

2011

Kenny Chesney Taylor Swift

Kenny Chesney & Tim McGraw

2013

Kenny Chesney

2015

Rolling Stones

One Direction

Kenny Chesney & Jason Aldean

2016

Kenny Chesney

Guns & Roses

2017

U2

Conventions

1996

Promise Keepers

1997

Promise Keepers

Billy Graham Crusade

2015

American Royal World Series of

Barbecue

Soccer

1973

High School Soccer All-Star

Game 1990

MLS All-Stars vs. US National Soccer

MLS All-Stars vs. US National

Soccer

1999

Nike U.S. Women's Cup

2000

Nike "Road to Glory" Women's

Soccer Game

2001

World Cup Qualifying Round -

U.S.A. vs. Costa Rica

2004

Lamar Hunt U.S. Open Cup

Championship Game

U.S. Women's Olympic Soccer

Team vs. Mexico

2009

El Clasico — Club Deportivo

Guadalajara S.A. de C.V.

(Chivas) vs. Club America

2010

Kansas City Wizards vs.

Manchester United

2015

International Friendly — Mexico

vs. Paraguay

High School Sports

1972

High School Bowl

1973

Missouri High School Playoffs

Big Brothers High School Game

Big Brothers High School Game Big Brothers High School Game

Show-Me Bowl

Big Brothers High School Game

Big Brothers High School Game

1984

Missouri High School Playoffs

Big Brothers High School Game

1986 Missouri High School Playoffs

Metro Dream Classic

1993

Mo/Kan All-Star Game

Joplin vs. Ray-Pec H.S. Game

Motor Sports

1980

Tractor Pull

Motocross

1981

Motocross

Super Bowl of Motocross

Mud-A-Thon

1982

Mud-A-Thon

Motocross

1983

Motor Spectacular

Miller Supercross Motocross

1985 Motor Spectacular

1986

Motor Spectacular

1987

Motor Spectacular

1988 Motor Spectacular

1989

Motor Spectacular

1990 Motor Spectacular

1991

Motor Spectacular 1992

Motor Spectacular 1993

Motor Spectacular

Note: Dating back to 1972, Arrowhead has hosted more than 100 non-football or non-Wizards

ALL-TIME ROSTER

Player	Pos.	Jersey(s) Worn	College	GP/GS	Year(s) Played	Year(s) Started
			A		70 1 - 48 er 1	
Abdullah, Husain Abell, Bud Acker, Bill	S LB NT/DE	39 52 64, 74	Washington State Missouri Texas	43/22 40/0* 5/2	2013-15 1966-68 1982, 1987	2014
Acker, Kenneth Adamle, Mike Adams, Tony Adams, Vashone	CB RB QB S	27 1 11 26	SMU Northwestern Utah State Eastern Michigan	9/1 22/4 50/7 0/0	2016 1971-72 1975-78 1998	
Adickes, Mark Adkins, Kevin Agajanian, Ben Agee, Tommie	G C K RB	61 65 3 32	Baylor Oklahoma New Mexico Auburn	53/48 2/0 3/0 9/0	1986-89 1987 1961 1989	1986-89
Aguiar, Louie Albert, Branden Ale, Arnold Alexander, D.J.	P T LB LB	5 76 56 57	Utah State Virginia UCLA Oregon State	16/0 85/83 2/0 32/1	1994-98 2008-13 1994 2015-16	1994-98** 2008-13
Alexander, Derrick Alford, Darnell Allan, Michael Alleman, Andy	WR T TE C/G	82 72 81 62	Michigan Boston College Whitworth (WA) Akron	60/56 4/0 0/0 9/3	1998-01 2000-02 2007 2009	1998-01
Allen, Jared Allen, Jeff Allen, Marcus Allen, Nate Allen, Taje	DE OL RB CB CB	69 71 32 48 26	Idaho State Illinois Southern California Texas Southern Texas	61/55 44/36 77/53 44/24 22/0	2004-07 2012-15 1993-97 1971-74 2001-02	2004-07 2012-15 1993-96 1973-74
Allotey, Victor Alt, John Anders, Kimble Andersen, Jason Andersen, Morten	G T FB G/C K	69 76 38 67 8	Indiana Iowa Houston Brigham Young Michigan State	0/0 179/149 125/94 3/0 30/0	2001-02 1984-96 1991-00 2002 2002-03	1987-96 1993-98, 2000 2002-03**
Anderson, Charlie Anderson, Curtis Anderson, Darren Anderson, Erick	LB DE CB LB	52 90 44 50	Mississippi Central State (Ohio) Toledo Michigan	2/0 6/0 53/5 8/1	2010 1979 1994-97 1992-93	2002 00
Andrews, Billy Andrusyshyn, Zenon Ane, Charlie Arbanas, Fred Arenas, Javier	LB P C TE	53 7 56 84	Southwest Louisiana UCLA Michigan State Michigan State	28/28 16/0 90/3 104/34*	1976-77 1978 1975-80 1961-70	1976-77 1978** 1962-70
Arnold, Jim Arnold, Walt Asamoah, Jon Ashley, Walker Lee	P TE G LB	6 87 73 54	Vanderbilt New Mexico Illinois Penn State	48/0 47/39 59/41 16/15	1983-85 1984-87 2010-13 1989	1983-85** 1985-86 2012-13 1989
Atkins, Larry Auer, Scott Austin, Hise Avant, Jason	G/T CB WR	68 21 81	UCLA Michigan State Prairie View Michigan	46/0 23/6 12/0 21/1	1999-02 1984-85 1975 2014-15	1985
Avery, Ken	LB	53	Southern Mississippi	14/5	1975	2013
			В			
Baber, Billy Babin, Jason Bailey, Allen	TE DE DL	60 45 94 97 39	Texas Virginia Western Michigan Miami Cal State - Long Beach	3/3 29/2 7/4 72/35 27/9	1992 2001-03 2008 2011-16 1977-78	2014-15 1977-78
Bailey, Victor Bair, Brandon Baker, Jason Baker, Jon	WR DL P K	85, 88 90 9 12	Missouri Oregon Iowa Arizona State	2/0 0/0 18/0 2/0	1995-96 2011 2003-04 1999	2003**
Baldinger, Gary Baldinger, Rich Baldwin, Johnny Baldwin, Jonathan Barbaro, Gary	T LB WR S	91 77 57 89 26	Wake Forest Wake Forest Alabama A&M Pittsburgh Nicholls State	23/4 133/103 3/0 26/10 101/101	1986-88 1983-92 2007 2011-12 1976-82	1987-88, 1990-92 2012 1976-82
Barber, Shawn Barker, Bryan Barksdale, Rashad Barndt, Tom	LB P CB DT/G	59 4 35 71	Richmond Santa Clara Albany (NY) Pittsburgh	27/24 60/0 6/0 61/30	2003-05 1990-93 2007 1996-99	2003-04 1990-93** 1998-99
Barnes, Charley Barnes, Lew Barnes, Pat Barnes, T.J. Barnett Tim	E WR QB DL WR	80 17 77	Oregon California Georgia Tech	2/0 1/0 5/0	1961 1989 1997 2016 1991-93	1991
Arbanas, Fred Arenas, Javier Arnold, Javier Arnold, Walt Asamoah, Jon Ashley, Walker Lee Atkins, Larry Auer, Scott Austin, Hise Avant, Jason Avery, Donnie Avery, Ken Baab, Mike Baber, Billy Babin, Jason Bailey, Allen Bailey, Mark Bailey, Victor Bair, Brandon Baker, Json Baker, Json Baldinger, Gary Baldwin, Johnny Baldwin, Johnny Baldwin, Johnny Barker, Bryan Barksdale, Rashad Barndt, Tom Barnes, Charley Barnes, Lew Barnes, Pat	TE CB P TE G LB S/LB C TE D D LB WR D P K DE T LB W S LB P B CB G E W QB	84 21 6 87 73 54 35, 50 68 21 81 17 53 60 45 94 97 39 85, 88 90 9 12 91 77 57 89 26 59 4 35 71 82 80 17	Michigan State Alabama Vanderbilt New Mexico Illinois Penn State UCLA Michigan State Prairie View Michigan Houston Southern Mississippi Texas Virginia Western Michigan Miami Cal State - Long Beach Missouri Oregon Iowa Arizona State Wake Forest Wake Forest Wake Forest Alabama A&M Pittsburgh Nicholls State Richmond Santa Clara Albany (NY) Pittsburgh Northeast Louisiana Oregon California	104/34* 47/12 48/0 47/39 59/41 16/15 46/0 23/6 12/0 21/1 22/17 14/5 3/3 29/2 7/4 72/35 27/9 2/0 0/0 18/0 23/4 133/103 3/0 26/10 101/101 27/24 60/0 6/0 61/30 4/ 2/0 1/0 1/0	1961-70 2010-12 1983-85 1984-87 2010-13 1989 1999-02 1984-85 1975 2014-15 2013-14 1975 1992 2001-03 2008 2011-16 1977-78 1995-96 2011 2003-04 1999 1986-88 1983-92 2007 2011-12 1976-82 2003-05 1990-93 2007 1996-99 1961 1989 1997	2012 1983-85** 1985-86 2012-13 1989 1985 2013 2014-15 1977-78 2003** 1987-88, 1990-92 2012 1976-82 2003-04 1990-93**

Discour	D	Jersey(s)	0-11	00/00	Year(s)	Year(s)
Player	Pos.	Worn	College	GP/GS	Played	Started
Bartee, William Barth, Connor	CB K	24 5	Oklahoma North Carolina	87/31 10/0	2000-06 2008	2002, 2004 2008**
Barton, Jim	C	50	Marshall	14/	1960	1960
Bartrum, Mike	TE	87	Marshall	3/0	1993	
Bates, Jackie	CB	41	Hampton	2/1	2010	
Battle, Jackie	RB	26	Houston	48/4	2007-11	
Battle, Julian Baugh, Tom	CB C	26 58	Tennessee Southern Illinois	26/1 29/16	2003-05 1986-88	1987-88
Bayless, Martin	S	21, 30	Bowling Green	59/28	1992-93, 1995-	
Beathard, Pete	QB	10	Southern California	51/2	1964-67, 1973	
Becht, Anthony	TE	88	West Virginia	9/5	2011	
Beckman, Ed	TE DE/LB	85 52 56 06	Florida State Kansas State	107/12 58/9	1977-84	1983 2004
Beisel, Monty Beisler, Randy	G G	52, 56, 96 64	Indiana	3/2	2001-04, 2009 1975	2004
Belcher, Jovan	LB	59	Maine	59/44	2009-12	2010-12
Bell, Billy	CB	40	Lamar	8/1	1991	
Bell, Bobby	LB	78	Minnesota	168/98*	1963-74	1963-74
Bell, Kendrell Bell, Mike	LB DE	99 99	Georgia Colorado State	43/28 135/97	2005-07	2005-06 91 1981-85, 1987-89
Bellamy, Josh	WR	11	Louisville	3/0	2012	91 1901-05, 1907-09
Belser, Ceasar	DB	24	Arkansas AM&N	56/0	1968-71	
Belser, Jason	S	29	Oklahoma	32/8	2001-02	
Belton, Horace	RB	35	Southeast Louisiana	46/6	1978-81	4000
Bennett, Donnell Bennett, Michael	RB RB	30 26	Miami (Fla.) Wisconsin	86/15 17/0	1994-00 2006-07	1998
Bentley, Scott	K	9	Florida State	2/0	1999	
Bergey, Bruce	TE	84	UCLA	7/0	1971	
Bernet, Ed	E	85	SMU	9/	1960	
Bernhardt, Roger	G	68	Kansas	4/3	1975	0040 0040 40
Berry, Eric Best, Keith	S LB	29 55	Tennessee Kansas State	86/84 6/0	2010-16 1972	2010, 2012-16
Biodrowski, Dennis	G	61	Memphis State	30/	1963-67	
Birden, J.J.	WR	88	Oregon	77/42	1990-94	1992-94
Bishop, Sonny	G	66	Fresno State	14/	1962	
Black, James	DE G/T	67 65	South Carolina State Notre Dame	1/0 48/29	1987 2003-06	2006
Black, Jordan Blackledge, Todd	QB	14	Penn State	40/24	1983-87	1984-86
Blackshear, Jeff	Ğ	60	NE Louisiana	16/15	2000	2000
Blakely, Robert	WR	83	North Dakota State	2/0	1982	
Blanton, Jerry	LB	57	Kentucky	92/49	1979-85	1981-84
Blaylock, Derrick Bledsoe, Curtis	RB RB	23 30	Stephen F. Austin San Diego State	40/5 16/1	2001-04 1981-82	
Blundin, Matt	QB	14	Virginia	2/0	1992-95	
Bober, Chris	G/T	67	Nebraska - Omaha	44/6	2004-07	
Boerigter, Marc	WR	85	Hastings	41/2	2002-05	
Boiman, Rocky Bolden, Juran	LB CB	50 43	Notre Dame Mississippi Delta J.C.	11/9 7/0	2008 1999	
Bograkos, Steve	S	49	Central Michigan	0/0	1976	
Bono, Steve	QB	13	UCLA	36/31	1994-96	1995-96
Booker, Vaughn	DE	99	Cincinnati	56/22	1994-97	1995-97
Bookman, John Boone, Alfonso	DB DT	22 70	Miami (Fla.) Mt. San Antonio JC	14/ 30/19	1960 2007-08	2007
Boss, Kevin	TE	80	Western Oregon	2/2	2012	2012
Bowe, Dwayne	WR	82	Louisiana State	118/112	2007-14	2007-14
Boydston, Max	E	81	Oklahoma	25/	1960-61	1960-61
Brackenridge, Tyron Bradley, Mark	CB WR	34 83	Washington State Oklahoma	14/1 23/14	2007-08 2008-09	2008
Bragg, Michael	CB	38	Texas A&M - Kingsville	4/0	2006-09	2000
Branch, Mel	DE	87	Louisiana State	84/	1960-65	1960-65
Branch, Tyvon	DB	27	Connecticut	16/1	2015	
Brannan, Solomon	DB	38	Morris Brown	0/0	1965-66	
Bray, Tyler Breaston, Steve	QB WR	9 15	Tennessee Michigan	0/0 26/17	2013-16 2011-12	2011
Briggs, Bob	DE	84	Heidelberg	7/1	1974	2011
Brock, Kevin	TE	46	Rutgers	4/0	2013	
Brockington, John	RB	43	Ohio State	10/7	1977	1977
Brooker, Tommy Brooks, Bucky	E/K CB	81 45	Alabama North Carolina	55/ 9/0	1962-66 1997-98	1962-66**
Brown, Aaron	DE	87	Minnesota	78/57*	1966-72	1968-71
Brown, Colin	G	61	Missouri	0/0	2009	
Brown, Dee	RB	22, 38	Syracuse	23/0	2005-06	
Brown, Eric	WR DB	86 30	Tulsa	2/1 29/2	1987	
Brown, Jalil Brown, Larry	T	30 79	Colorado Miami (Fla.)	29/2 5/0	2011-12 1978-79	
Brown, Mike	Ś	30	Nebraska	16/16	2009	2009
Brown, Theotis	RB	27	UCLA	26/16	1983-84	1983-84
Browning, John	DE/DT	93	West Virginia	121/96	1996-06	1997-98, 2000-05
Brunson, Larry Bryant, Bob	WR E	83 89	Colorado Texas	53/43 10/	1974-77 1960	1976-77 1960
Bryant, Trent	СВ	45	Arkansas	28/17	1982-83, 1987	
-					*	

		Jersey(s)			Year(s)	Year(s)
Player	Pos.	Worn	College	GP/GS	Playèd	Started
Buchanan, Buck Budde, Brad	DT G	86 66, 71	Grambling Southern California	182/93* 92/80	1963-75 1980-86	1963-75 1981-86
Budde, Ed	G	71	Michigan State	177/96*	1963-76	1964-74
Burford, Chris	E	88	Stanford	103/	1960-67	1960-67
Burgmeier, Ted Burks, Ray	S LB	48 59	Notre Dame UCLA	8/2 13/0	1978 1977	
Burruss, Lloyd	S	34	Maryland	145/103	1981-91	1981-88
Burton, Antwon	DT	61	Temple	1/0	2008	0000 04
Bush, Lew Butler, Gary	LB TE	51, 56 82	Washington State Rice	37/24 14/3	2000-02 1973	2000-01
Butler, Gerald	WR	86	Nicholls State	0/0	1977	
			С			
Cadrez, Glenn	LB	51, 59	Houston	28/6	2001-02	
Cadwell, John	G	61	Oregon State	4/	1961	
Cancik, Phil	LB	56	Northern Arizona	16/1	1981	
Cannon, Billy Cannon, Mark	TE C	80 70	Louisiana State Texas - Arlington	6/3 11/0	1970 1989	
Carlson, Dean	QB	9	Iowa State	1/0	1972-74	
Carney, John	K	5	Notre Dame	5/0	2007	
Carnahan, Andrew Carolan, Reg	T E	71 80	Arizona State Idaho	0/0 62/1*	2008 1964-68	
Carr, Brandon	CB	39	Grand Valley State	64/64	2008-11	2008-11
Carruth, Paul Ott	RB WR	30 88	Alabama Louisiana State	2/1	1989	1002 00
Carson, Carlos Carter, Dale	CB	34	Tennessee	120/91 104/88	1980-89 1992-98	1982-88 1992-98
Carter, M.L.	СВ	42	Cal State - Fullerton	33/9	1979-81	1979
Carter, Perry	CB DE	22 95	Southern Mississippi Penn State	2/0 7/0	1995	
Case, Frank Cassel, Matt	QB	95 7	Southern California	48/47	1981 2009-12	2009-12
Castille, Tim	RB	46	Alabama	17/4	2009-10	
Cash, Keith	TE DE	89 77	Texas Princeton	59/32 15/0	1992-96 2013-14	1992, 1994-95
Catapano, Mike Caveness, Ronnie	LB	50	Arkansas	7/	1965	
Caver, Quinton	LB	52	Arkansas	29/4	2002-04	
Celestin, Oliver Chambers, Chris	CB WR	35 11, 84	Texas Southern Wisconsin	8/0 22/16	2008 2009-10	2009-10
Charles, Jamaal	RB	25	Texas	103/69	2008-16	2009, 2012-15
Cheek, Steve	Р	5	Humboldt State	12/0	2004	2004**
Cherry, Deron Chilton, Gene	S G/C	20 62	Rutgers Texas	148/124 16/0	1981-91 1989	1983-91
Christopher, Herb	S	41	Morris Brown	50/24	1979-82	1979-80
Clark, Bruce	DE	95	Penn State	11/0	1989	
Clark, Wayne Clavelle, Shannon	QB DT	13 91	U.S. International Colorado	1/0 1/0	1975 1997	
Clements, Tom	QB	2	Notre Dame	1/0	1980	
Clemons, Duane	DE RB	99 46	California	44/43	2000-02 1987	2000-02
Clemons, Michael Cloud, Michael	RB	34	William & Mary Boston College	8/0 56/6	1999-02	
Coan, Bert	RB	23	Kansas	68/2*	1963-68	
Cocroft, Sherman Coffman, Paul	S TE	22 84	San Jose State Kansas State	44/1 27/24	1985-87 1986-87	
Cofield, Tim	LB	54	Elizabeth City State	43/34	1986-88	1986-88
Colbert, Darrell	WR	81	Texas Southern	15/0	1987-88	
Colbert, Keary Colbert, Lewis	WR P	84 5	Southern California Auburn	7/0 18/0	2011 1986-87	1986**
Colclough, Ricardo	CB	23, 30	Tusculum	7/1	2008-09	1000
Cole, Justin	LB	57	San Jose State	0/0	2010	
Coleman, Kurt Collier, Tim	S CB	27 37	Ohio State East Texas State	15/3 52/22	2014 1976-79	1977-79
Collins, Mark	CB/S	25	Cal State - Fullerton	46/43	1994-96	1994-96
Collins, Ray Collins, Todd	DT QB	71 15	Louisiana State	1/	1960-61	1960-61
Colquitt, Dustin	QB P	2	Michigan Tennessee	13/0 190/0	1998-05 2005-16	2005-16**
Colter, Jeff	DB	48	Kansas	1/0	1987	
Commings, Sanders Condon, Tom	S G	26 65	Georgia Boston College	2/0 147/119	2013-14 1974-84	1975-84
Conley, Chris	WR	17	Georgia	32/16	2015-16	2016
Connot, Scott	S	41	South Dakota State	2/0	2004	
Cook, Kenny Cooper, Louis	WR LB	6 55	Gardner-Web Western Carolina	0/0 79/17	2016 1985-90	1986-87
Cooper, Marcus	CB	31	Rutgers	39/11	2013-15	1300-07
Copeland, Danny	S	25	Eastern Kentucky	30/1	1989-90	
Copper, Terrance Corey, Walt	WR LB	10 56	East Carolina Miami (Fla.)	62/7 69/	2009-12 1960-66	1960-64
Cornelison, Jerry	T	74	SMU	70/	1960-65	1960-61
Cottam, Brad	TE	87	Tennessee	24/8	2008-10	2008 00
Cox, Mike Craig, Reggie	FB WR	42 80	Georgia Tech Arkansas	39/17 15/0	2008-10 1975-76	2008-09
				. 5, 0		

-	_	Jersey(s)	0.11	00/00	Year(s)	Year(s)
Player	Pos.	Worn	College	GP/GS	Played	Started
Crawford, Keith Criswell, Jeff	S T	41 69	Howard Payne Graceland (Iowa)	8/0 60/39	1998 1995-98	1995, 1997-98
Crockett, Ray	CB	39	Baylor	29/17	2001-02	2001
Croyle, Brodie	QB	12	Alabama	18/10	2006-10	2007
Cruz, Ronnie Culp, Curley	RB DT	42 61	Northern State Arizona State	19/3 82/69	2005-06 1968-74	1969-73
Curtis, Kevin	WR	17	Utah State	0/0	2010	.000 .0
			D			
			D			
Dacus, Weston	LB	57	Arkansas	8/0	2008-09	0004.05
Dalton, Lional Daney, George	DT G	75 60	Eastern Michigan Texas - El Paso	34/27 97/22	2004-06 1968-74	2004-05 1974
Daniel, Chase	QB	10	Missouri	10/2	2013-15	
Daniels, Calvin	LB	50	North Carolina	57/33	1982-85	1983-85
Daniels, Clemon Daniels, Travis	DB CB	36 34	Prairie View Louisiana State	14/ 56/2	1960 2009-12	
Darche, Jean-Philippe	LS	51	McGill	23/0	2007-08	
Darling, Devard	WR	81	Washington State	16/9	2008-09	2008
Davidson, Cotton	QB/P	19 50	Baylor	28/26	1960-61	1960-61
Davis, Anthony Davis, Dick	LB DE	50 86	Utah Kansas	68/49 12/	1994-98 1962	1996-98
Davis, Knile	RB	34	Arkansas	57/2	2013-16	
Davis, Ricky	S	40	Alabama	13/5	1977	4000.05
Davis, Willie	WR WR	84 80	Central Arkansas Notre Dame	63/58 43/26	1991-95 1994-97	1992-95 1995, '97
Dawson, Lake Dawson, Len	QB	16	Purdue	43/26 183/158	1994-97 1962-75	1995, 97 1962-75
Dawson, Mike	NT	73	Arizona	9/0	1984	
DeBerg, Steve	QB	17	San Jose State	57/52	1988-91	1988-91
DeBernardi, Fred deBruijn, Case	DE P	69 5	Texas - El Paso Idaho State	7/0 1/0	1974 1982	
De La Puente, Brian	Ġ	60	California	0/0	2008	
Delaney, Joe	RB	37	Northwestern Louisiana	23/17	1981-82	1981-82
Del Rio, Jack Demps, Quintin	LB S	50 35	Southern California UTEP	25/17 16/6	1987-88 2013	1987-88
Demps, Quintili Dennis, Pat	CB	41	Louisiana - Monore	16/13	2000-01	2000
Devey, Jordan	G	65	Memphis	2/1	2016	
DeVito, Mike	DE	70	Maine	28/19	2013-15	2013
Diamond, Bill Diamond, Charlie	G T	66 79	Miami (Fla.) Miami (Fla.)	5/ 51/	1963 1960-63	1960-63
Dickerson, Ron	WR	23	Arkansas	15/0	1993-94	.000 00
Dickinson, Bo	FB	32	Southern Mississippi	28/	1960-61	
DiGiacomo, Curt DiMarco, Patrick	G FB	65 49	Arizona South Carolina	12/0 5/4	1988 2012	
DiMidio, Tony	Т	72	West Chester	26/	1966-67	
Dimmick, Tom	С	55	Houston	13/	1960	
Dirden, Johnny	WR	80	Sam Houston State	4/0	1979	1000
Dishman, Cris Dixon, Al	CB TE	26 84	Purdue Iowa State	16/16 39/20	1999 1979-82	1999 1981-82
Dixon, Ernest	LB	56	South Carolina	1/0	1998	1001 02
Dixon, Ronnie	DŢ	90	Cincinnati	4/0	1998	
Dohring, Tom Dombroski, Paul	T S	71 46	Michigan Linfield	3/1 42/13	1992 1980-81	
Dombroski, Paul Donaldson, Jeff	S	46 42	Colorado	42/13 16/9	1980-81	1990
Donnalley, Rick	С	51	North Carolina	22/22	1986-87	1986-87
Dorsey, Glenn	DE/DT	72 90	Lousiana State	66/65 16/0	2008-12	2008-11
Dorsey, Larry Dotson, Alphonse	WR DT	80 79	Tennessee State Grambling	16/0 1/	1978 1965	
Doubiago, Dan	Т	66	Utah	3/0	1987	
Douglas, Dameane	WR	11	California	0/0	2003	0004
Downing, Eric Dozier, Cornelius	DT S	79, 92 26	Syracuse SMU	42/13 2/0	2001-03 1987	2001
Draughn, Shaun	RB	32	North Carolina	17/0	2011-12	
Drayton, Troy	TE	87	Penn State	16/1	2000	
Dressel, Chris	TE	93	Stanford Chica State	7/0	1989	
Dressler, Doug Drougas, Tom	RB T	41 76	Chico State Oregon	8/0 7/1	1975 1974	
Drummond, Eddie	WR	85	Penn State	12/0	2007	
Dumas, Troy	LB	55	Nebraska	14/0	1995-97	
Duncan, Randy	QB TE	15 89	lowa	14/2	1961 2000-07	
Dunn, Jason Duvernay-Tardif, Laurer		76	Eastern Kentucky McGill	119/25 30/27	2014-16	2015-16
Dyal, Mike	TE	87	Texas A&I	9/0	1992-93	
			E			
Eachus, Nate	FB	45	Colgate	11/2	2012	
Easy, Omar	FB	43	Penn State	37/0	2002-04	4000.00
Eatman, Irv	Т	75	UCLA	69/51	1986-90	1986-89

Player Edwards, Donnie Edwards, Ron Ehinger, Parker Elam, Abram Elkins, Mike Elliott, Lin Ellison, Atiyyah Ellison, Willie Elrod, Jimbo Engram, Bobby Enis, Hunter Epps, Jack Espinoza, Alex Estell, Richard Estes, Lawrence Evans, James Evans, Mike	Pos. LB DT OL S QB K DE RB LB WR QB S QB WR DE RB	Jersey(s) Worn 59 95 79 27 10 2 99 24 57 84 14 25 12 84 74 41 94	College UCLA Texas A&M Cincinnati Kent State Wake Forest Texas Tech Missouri Texas Southern Oklahoma Penn State TCU Kansas State lowa State Kansas Alcom A&M Southern (La.) Michigan	GP/GS 117/100 80/61 5/4 12/7 1/0 32/0 0/0 15/9 36/5 5/0 14/0 3/2 1/0 2/0 18/7 2/0 12/1	2006-10 2016 2012 1989-90 1994-95 2010 1973-74 1976-78 2009 1960 1987 1987 1987 1987 1975-76 1987	Year(s) Started 3 1997-01, 2007-08 2006-07, 2009-10 2016 1994-95**
Everett, Eric	СВ	39	Texas Tech	11/0	1991	
			•			
Fada, Rob Fanaika, Paul Farrier, Curt Fasano, Anthony Favors, Greg Feehery, Gerry Fields, Jaime Fields, Jitter Finley, Clint Fisher, Eric Fleming, Jamell Flores, Tom Flowers, Brandon Flynn, Don Foles, Nick Ford, Dee Foschi, John Paul Fournet, Sid Fox, Keyaron Franklin, Jerry Franklin, Will Fraser, Jim Frazier, Cliff Frazier, Cliff Frazier, Wayne Frazier, Wayne Frazier, Willie Freeman, Eddie Frey, Dick Fujita, Scott Fuller, Steve	G G D T E B C B B S T C B B C B B B B E B B B B B B B B B B B	65 74 70 80 54 64 59 46 38 72 30 12 24 18 4 55 84 62 97 59 85 51 61 95 66 83 71 64 64 64 64 64 64 64 64 64 64 64 64 64	Pittsburgh Arizona State Montana State Notre Dame Mississippi State Syracuse Washington Texas Nebraska Central Michigan Oklahoma Pacific Virginia Tech Houston Arizona Auburn Georgia Tech Louisiana State Georgia Tech Arkansas Missouri Wisconsin UCLA Morehead State Auburn Arkansas AM&N Alabama - Birmingham Texas A&M California Clemson	5/0 0/0 27/ 24/22 16/4 6/6 17/2 5/0 4/0 62/59 23/4 5/0 88/87 20/ 3/1 45/19 7/0 28/ 40/4 7/0 13/1 14/ 14/12 3/0 21/ 22/8 20/0 14/ 48/41 52/28	1985 2015 1963-65 2013-14 1998 1988 1988 1993-95 1987 2002-03 2013-16 2014-15 1969 2008-13 1960-61 2014-16 2014-16 2008 1960-61 2004-07 2014 2008 1965 1977 1987 1987 1966-67 1971-72 2002-03 1960 2002-04 1979-82	2013-14 2013-16 2008-13 1960-61 2016 1960-61
Fulton, Zach	ÖL	73	Tennessee	48/34	2014-16	2014, 2016
			G			
Gafford, Thomas Gagliano, Bob Gagner, Larry Gaines, Clark Gaines, Phillip Gaither, Jared Gales, Dion Gamble, Kenny Gammon, Kendall Gannon, Rich Gant, Earl Garcia, Bubba Gardner, Ellis Gardner, Rod Garrett, Mike Gatewood, Curtis Gaunty, Steve Gay, Matt Gehrke, Jack George, Ron Germaine, Joe Getty, Charlie Getz, Lee	LS QB G RB CB T DE/DT RB TE QB RB WR T WR RB LB WR S WR LB G T G	43, 48 11 79 21 23 71 70 48 83 12 23 80 75 85 21 52 83 49 17 55 7 77 71	Houston Utah State Florida Wake Forest Rice Maryland Troy Colgate Pittsburg State Delaware Missouri Texas - El Paso Georgia Tech Clemson Southern California Vanderbilt Northern Colorado Kansas Utah Stanford Ohio State Penn State Rutgers	105/0 2/0 7/1 10/0 27/13 10/0 3/0 19/0 106/0 27/19 20/3 6/0 8/0 14/0 58/29* 6/0 9/0 2/0 2/0 48/0 0/0 119/104 3/0	2008-14 1981-83 1972 1981-82 2014-16 2011 2009 1988-90 2000-06 1995-98 1979-80 1980 1983 2006 1966-70 2008 1979 1994 1968 1998-00 2001 1974-82 1987	1998 1966-70 1974-76, 1978-82

		Jersey(s)			Year(s)	Year(s)
Player	Pos.	Worn	College	GP/GS	Played	Started
Gilberry, Wallace	DE	92	Alabama	53/3	2008-11	1000.07
Gilliam, Jon Goff, Mike	C G	65 79	East Texas State Iowa	76/ 8/7	1961-67 2009	1962-67
Golub, Chris	S	47	Kansas	1/0	1977	4000.00
Gonzalez, Tony Goodburn, Kelly	TE P	88 2	California Emporia State	190/174 48/0	1997-08 1987-90	1998-08 1987-88, 1990**
Gossett, Jeff	Р	7	Eastern Illinois	15/0	1981-82	1982**
Gordon, Amon Gordon, Richard	DL TE	99 81	Stanford Miami	16/2 2/0	2011 2013-14	
Graham, Derrick	Т	74	Appalachian State	51/16	1990-94	1994
Graham, Tom Granderson, Rufus	LB T	56 75	Oregon	0/0	1974	
Granderson, Rulus Gray, Carlton	CB	23	Prairie View UCLA	6/ 20/1	1960 1999-00	
Gray, Cyrus	RB	32	Texas A&M	35/0	2012-14	
Gray, Quinn Gray, Tim	QB S	8 46	Florida A&M Texas A&M	1/0 36/34	2008 1976-78	1976-78
Grayson, Dave	DB	45	Oregon	55/	1961-64	1962-64
Grbac, Elvis Green, Boyce	QB RB	11, 18 40	Michigan Carson Newman	49/47 16/7	1997-00 1986	1997-00
Green, Gary	CB	24	Baylor	100/99	1977-83	1977-83
Green, Trent	QB	10	Indiana	88/88	2001-06	2001-06
Green, Woody Greene, David	RB QB	27 8	Arizona State Georgia	28/24 0/0	1974-76 2007	1974-76
Greene, Ted	LB	54	Tampa	32/	1960-62	
Greene, Tom Greene, Tracy	QB TE	14 87	Holy Cross Grambling	11/0 7/2	1961 1994	
Greenwood, Cory	LB	93	Concordia (Canada)	48/0	2010-12	
Gregg, Kelly Griffin, Kris	DL LB	77 53	Oklahoma	16/14 24/0	2011 2005-06	2011
Griffin, Leonard	DE	98	Indiana (Pa.) Grambling	103/37	1986-93	1988-89, 1992
Griffin, Stephen	RB	39	Tennessee State	1/0	1987	
Grigsby, Boomer Grow, Monty	LB/FB S	46, 51 22	Illinois State Florida	44/1 15/0	2005-07 1994	
Grubbs, Ben	G	66	Auburn	7/7	2015	2015
Grunhard, Tim Grupp, Bob	C P	61 1	Notre Dame Duke	169/164 41/0	1990-00 1979-81	1990-00 1979-81**
Gunter, Michael	RB	38	Tulsa	6/0	1984	1373-01
Gutierrez, Matt	QB	15	Idaho State	1/0	2009	
			Н			
Hackett Dino	I B	56		85/81	1986-92	1986-91
Hackett, Dino Hadley, David	LB CB	56 23	H Appalachian State	85/81 28/0	1986-92 1970-72	1986-91
Hadley, David Hadnot, James	CB RB	23 48	Appalachian State Alcorn Texas Tech	28/0 43/22	1970-72 1980-83	1986-91 1980-81
Hadley, David	СВ	23	Appalachian State Alcorn	28/0	1970-72	
Hadley, David Hadnot, James Hagans, Marques Hagy, John Hakim, Saalim	CB RB WR S DB	23 48 10 22 26	Appalachian State Alcorn Texas Tech Virginia Texas Palomar	28/0 43/22 2/0 0/0 2/0	1970-72 1980-83 2008 1991 2015	1980-81
Hadley, David Hadnot, James Hagans, Marques Hagy, John Hakim, Saalim Hali, Tamba	CB RB WR S DB DE/LB	23 48 10 22 26 91	Appalachian State Alcorn Texas Tech Virginia Texas Palomar Penn State	28/0 43/22 2/0 0/0 2/0 172/157	1970-72 1980-83 2008 1991 2015 2006-16	
Hadley, David Hadnot, James Hagans, Marques Hagy, John Hakim, Saalim Hali, Tamba Hall, Carlos Hall, Chad	CB RB WR S DB DE/LB DE WR	23 48 10 22 26 91 92 14	Appalachian State Alcorn Texas Tech Virginia Texas Palomar Penn State Arkansas Air Force	28/0 43/22 2/0 0/0 2/0 172/157 14/2 9/0	1970-72 1980-83 2008 1991 2015 2006-16 2005 2013	1980-81
Hadley, David Hadnot, James Hagans, Marques Hagy, John Hakim, Saalim Hali, Tamba Hall, Carlos Hall, Chad Hall, Dante	CB RB WR S DB DE/LB DE WR RB/WR	23 48 10 22 26 91 92 14 20, 82	Appalachian State Alcorn Texas Tech Virginia Texas Palomar Penn State Arkansas Air Force Texas A&M	28/0 43/22 2/0 0/0 2/0 172/157 14/2 9/0 97/10	1970-72 1980-83 2008 1991 2015 2006-16 2005 2013 2000-06	1980-81
Hadley, David Hadnot, James Hagans, Marques Hagy, John Hakim, Saalim Hali, Tamba Hall, Carlos Hall, Chad	CB RB WR S DB DE/LB DE WR	23 48 10 22 26 91 92 14	Appalachian State Alcorn Texas Tech Virginia Texas Palomar Penn State Arkansas Air Force	28/0 43/22 2/0 0/0 2/0 172/157 14/2 9/0	1970-72 1980-83 2008 1991 2015 2006-16 2005 2013	1980-81
Hadley, David Hadnot, James Hagans, Marques Hagy, John Hakim, Saalim Hali, Tamba Hall, Carlos Hall, Chad Hall, Dante Hamilton, Andy Hamilton, Rick Hamm, Bob	CB RB WR S DB DE/LB DE WR RB/WR LB DE	23 48 10 22 26 91 92 14 20, 82 80 53 90	Appalachian State Alcorn Texas Tech Virginia Texas Palomar Penn State Arkansas Air Force Texas A&M Louisiana State Central Florida Nevada - Reno	28/0 43/22 2/0 0/0 2/0 172/157 14/2 9/0 97/10 15/2 2/0 14/5	1970-72 1980-83 2008 1991 2015 2006-16 2005 2013 2000-06 1973-74 1994-95 1985	1980-81
Hadley, David Hadnot, James Hagans, Marques Hagy, John Hakim, Saalim Hali, Tamba Hall, Carlos Hall, Chad Hall, Dante Hamilton, Andy Hamilton, Rick	CB RB WR S DB DE/LB DE WR RB/WR WR	23 48 10 22 26 91 92 14 20, 82 80 53 90 85 4	Appalachian State Alcorn Texas Tech Virginia Texas Palomar Penn State Arkansas Air Force Texas A&M Louisiana State Central Florida	28/0 43/22 2/0 0/0 2/0 172/157 14/2 9/0 97/10 15/2 2/0	1970-72 1980-83 2008 1991 2015 2006-16 2005 2013 2000-06 1973-74 1994-95	1980-81 2006-15
Hadley, David Hadnot, James Hagans, Marques Hagy, John Hakim, Saalim Hali, Tamba Hall, Carlos Hall, Chad Hall, Dante Hamilton, Andy Hamilton, Rick Hamm, Bob Hammond Jr., Frankie Hamrick, James Hancock, Anthony	CB RB WR S DB DE/LB DE WR RB/WR LB DE WR LB WR K WR	23 48 10 22 26 91 92 14 20, 82 80 53 90 85 4 82	Appalachian State Alcorn Texas Tech Virginia Texas Palomar Penn State Arkansas Air Force Texas A&M Louisiana State Central Florida Nevada - Reno Florida Rice Tennessee	28/0 43/22 2/0 0/0 2/0 172/157 14/2 9/0 97/10 15/2 2/0 14/5 25/3 3/0 59/9	1970-72 1980-83 2008 1991 2015 2006-16 2005 2013 2000-06 1973-74 1994-95 1985 2014-15 1987 1982-86	1980-81
Hadley, David Hadnot, James Hagans, Marques Hagy, John Hakim, Saalim Hali, Tamba Hall, Carlos Hall, Chad Hall, Dante Hamilton, Andy Hamilton, Rick Hamm, Bob Hammond Jr., Frankie Hamrick, James Hancock, Anthony Hannon, Chris	CB RB WR S DB DE/LB DE WR RB/WR LB DE WR WR WR	23 48 10 22 26 91 92 14 20, 82 80 53 90 85 4 82 81	Appalachian State Alcorn Texas Tech Virginia Texas Palomar Penn State Arkansas Air Force Texas A&M Louisiana State Central Florida Nevada - Reno Florida Rice Tennessee Tennessee	28/0 43/22 2/0 0/0 2/0 172/157 14/2 9/0 97/10 15/2 2/0 14/5 25/3 3/0 59/9 0/0	1970-72 1980-83 2008 1991 2015 2006-16 2005 2013 2000-06 1973-74 1994-95 1985 2014-15 1987 1982-86 2006	1980-81 2006-15
Hadley, David Hadnot, James Hagans, Marques Hagy, John Hakim, Saalim Hali, Tamba Hall, Carlos Hall, Chad Hall, Dante Hamilton, Andy Hamilton, Rick Hamm, Bob Hammond Jr., Frankie Hamrick, James Hancock, Anthony Hannon, Chris Hanoian, Greg Hardison, Dee	CB RB WR S DB DE/LB DE WR RB/WR WR LB DE WR K WR WR FB	23 48 10 22 26 91 92 14 20, 82 80 53 90 85 4 82 81 43 93	Appalachian State Alcorn Texas Tech Virginia Texas Palomar Penn State Arkansas Air Force Texas A&M Louisiana State Central Florida Nevada - Reno Florida Rice Tennessee Syracuse North Carolina	28/0 43/22 2/0 0/0 2/0 172/157 14/2 9/0 97/10 15/2 2/0 14/5 25/3 3/0 59/9 0/0 0/0 7/1	1970-72 1980-83 2008 1991 2015 2006-16 2005 2013 2000-06 1973-74 1994-95 1985 2014-15 1987 1982-86 2006 2006 1988	1980-81 2006-15
Hadley, David Hadnot, James Hagans, Marques Hagy, John Hakim, Saalim Hali, Tamba Hall, Carlos Hall, Chad Hall, Dante Hamilton, Andy Hamilton, Rick Hamm, Bob Hammond Jr., Frankie Hamrick, James Hancock, Anthony Hannon, Chris Hanoian, Greg Hardison, Dee Hargain, Tony	CB RB WR S DB DE/LB DE WR RB/WR WR LB DE WR K WR WR FB NT WR	23 48 10 22 26 91 92 14 20, 82 80 53 90 85 4 82 81 43 93 81	Appalachian State Alcorn Texas Tech Virginia Texas Palomar Penn State Arkansas Air Force Texas A&M Louisiana State Central Florida Nevada - Reno Florida Rice Tennessee Tennessee Syracuse North Carolina Oregon	28/0 43/22 2/0 0/0 2/0 172/157 14/2 9/0 97/10 15/2 2/0 14/5 25/3 3/0 59/9 0/0 0/0 7/1 12/0	1970-72 1980-83 2008 1991 2015 2006-16 2005 2013 2000-06 1973-74 1994-95 1985 2014-15 1987 1982-86 2006 2006 1988 1992	1980-81 2006-15
Hadley, David Hadnot, James Hagans, Marques Hagy, John Hakim, Saalim Hali, Tamba Hall, Carlos Hall, Chad Hall, Dante Hamilton, Andy Hamilton, Rick Hamm, Bob Hammond Jr., Frankie Hamrick, James Hancock, Anthony Hannon, Chris Hanoian, Greg Hardison, Dee	CB RB WR S DB DE/LB DE WR RB/WR WR LB DE WR K WR WR FB	23 48 10 22 26 91 92 14 20, 82 80 53 90 85 4 82 81 43 93	Appalachian State Alcorn Texas Tech Virginia Texas Palomar Penn State Arkansas Air Force Texas A&M Louisiana State Central Florida Nevada - Reno Florida Rice Tennessee Syracuse North Carolina	28/0 43/22 2/0 0/0 2/0 172/157 14/2 9/0 97/10 15/2 2/0 14/5 25/3 3/0 59/9 0/0 0/0 7/1	1970-72 1980-83 2008 1991 2015 2006-16 2005 2013 2000-06 1973-74 1994-95 1985 2014-15 1987 1982-86 2006 2006 1988	1980-81 2006-15
Hadley, David Hadnot, James Hagans, Marques Hagy, John Hakim, Saalim Hali, Tamba Hall, Carlos Hall, Chad Hall, Dante Hamilton, Rick Hamilton, Rick Hammond Jr., Frankie Hamrick, James Hancock, Anthony Hannon, Chris Hanoian, Greg Hardison, Dee Hargain, Tony Harrell, James Harris, Bob Harris, Bob Harris, Corey	CB RB WR S DB DE/LB DE WR RB/WR LB DE WR K WR FB TT WR LB CB	23 48 10 22 26 91 92 14 20, 82 80 53 90 85 4 82 81 43 93 81 57 92 40	Appalachian State Alcorn Texas Tech Virginia Texas Palomar Penn State Arkansas Air Force Texas A&M Louisiana State Central Florida Nevada - Reno Florida Rice Tennessee Tennessee Syracuse North Carolina Oregon Florida Auburn North Alabama	28/0 43/22 2/0 0/0 2/0 172/157 14/2 9/0 97/10 15/2 2/0 14/5 25/3 3/0 59/9 0/0 0/0 7/1 12/0 11/4 3/3 21/0	1970-72 1980-83 2008 1991 2015 2006-16 2005 2013 2000-06 1973-74 1994-95 1985 2014-15 1987 1982-86 2006 1988 1992 1987 1987 2001-03	1980-81 2006-15
Hadley, David Hadnot, James Hagans, Marques Hagy, John Hakim, Saalim Hali, Tamba Hall, Carlos Hall, Chad Hall, Dante Hamilton, Andy Hamilton, Rick Hamrick, James Hancock, Anthony Hannon, Chris Hanoian, Greg Hardison, Dee Hargain, Tony Harrell, James Harris, Bob Harris, Corey Harris, Darryl	CB RB WR S DB DE/LB DE WR RB/WR LB DE WR WR FB NT WR LB LB	23 48 10 22 26 91 92 14 20, 82 80 53 90 85 4 82 81 43 93 81 57 92	Appalachian State Alcorn Texas Tech Virginia Texas Palomar Penn State Arkansas Air Force Texas A&M Louisiana State Central Florida Nevada - Reno Florida Rice Tennessee Tennessee Syracuse North Carolina Oregon Florida Auburn	28/0 43/22 2/0 0/0 2/0 172/157 14/2 9/0 97/10 15/2 2/0 14/5 25/3 3/0 59/9 0/0 0/0 7/1 12/0 11/4 3/3 21/0 1/0	1970-72 1980-83 2008 1991 2015 2006-16 2005 2013 2000-06 1973-74 1994-95 1985 2014-15 1987 1982-86 2006 1988 1992 1987 1987 2001-03 2009	1980-81 2006-15 1983
Hadley, David Hadnot, James Hagans, Marques Hagy, John Hakim, Saalim Hali, Carlos Hall, Chad Hall, Chad Hall, Dante Hamilton, Andy Hamilton, Rick Hammilton, Rick Hamrick, James Hancock, Anthony Hannon, Chris Hanoian, Greg Hardison, Dee Hargain, Tony Harrell, James Harris, Bob Harris, Corey Harris, Darryl Harris, Demetrius Harris, Eric	CB RB WR SB DE/LB DE WR WR LB DE WR WR WR FBT WR LB CB G TE CB	23 48 10 22 26 91 92 14 20, 82 80 53 90 85 4 82 81 43 93 81 57 92 40 66 84	Appalachian State Alcorn Texas Tech Virginia Texas Palomar Penn State Arkansas Air Force Texas A&M Louisiana State Central Florida Nevada - Reno Florida Rice Tennessee Tennessee Tennessee Syracuse North Carolina Oregon Florida Auburn North Alabama Mississippi UW-Milwaukee Memphis State	28/0 43/22 2/0 0/0 2/0 172/157 14/2 9/0 97/10 15/2 2/0 14/5 25/3 3/0 59/9 0/0 0/0 7/1 12/0 11/4 3/3 21/0 1/0 40/23 39/39	1970-72 1980-83 2008 1991 2015 2006-16 2005 2013 2000-06 1973-74 1994-95 1985 2014-15 1987 1982-86 2006 2006 1988 1992 1987 1987 2001-03 2009 2014-16 1980-82	1980-81 2006-15
Hadley, David Hadnot, James Hagans, Marques Hagy, John Hakim, Saalim Hali, Carlos Hall, Chad Hall, Chad Hall, Dante Hamilton, Andy Hamilton, Rick Hamm, Bob Hammond Jr., Frankie Hamrick, James Hancock, Anthony Hannon, Chris Hanoian, Greg Hardison, Dee Hargain, Tony Harrell, James Harris, Bob Harris, Corey Harris, Darryl Harris, Demetrius Harris, Eric Harris, Gilbert	CB RB WR SB DE/LB DE WR RB/WR LB DE WR WR FBT WR LB CG TCB RB	23 48 10 22 26 91 92 14 20, 82 80 53 90 85 4 82 81 43 93 81 57 92 40 66 84 44 30	Appalachian State Alcorn Texas Tech Virginia Texas Palomar Penn State Arkansas Air Force Texas A&M Louisiana State Central Florida Nevada - Reno Florida Rice Tennessee Tennessee Tennessee Syracuse North Carolina Oregon Florida Auburn North Alabama Mississippi UW-Milwaukee Memphis State Arizona	28/0 43/22 2/0 0/0 2/0 172/157 14/2 9/0 97/10 15/2 2/0 14/5 25/3 3/0 59/9 0/0 0/0 7/1 12/0 11/4 3/3 21/0 40/23 39/39 4/0	1970-72 1980-83 2008 1991 2015 2006-16 2005 2013 2000-06 1973-74 1994-95 1985 2014-15 1987 1982-86 2006 2006 1988 1992 1987 1987 2001-03 2009 2014-16 1980-82 2007	1980-81 2006-15 1983 2015-16 1980-82
Hadley, David Hadnot, James Hagans, Marques Hagy, John Hakim, Saalim Hali, Tamba Hall, Carlos Hall, Chad Hall, Dante Hamilton, Rick Hamilton, Rick Hamilton, Rick Hamrick, James Hancock, Anthony Hannon, Chris Hanoian, Greg Hardison, Dee Hargain, Tony Harrell, James Harris, Bob Harris, Corey Harris, Demetrius Harris, Demetrius Harris, Gilbert Harris, Gilbert Harris, Jimmy Harris, Napoleon	CB RB WR S DB DE/LB WR WR BDE WR WR LB DE WR WR WR FB NT WR LB CG TE CB RB DB LB	23 48 10 22 26 91 92 14 20, 82 80 53 90 85 4 82 81 43 93 81 57 92 40 66 84 44 30 44 50	Appalachian State Alcorn Texas Tech Virginia Texas Palomar Penn State Arkansas Air Force Texas A&M Louisiana State Central Florida Nevada - Reno Florida Rice Tennessee Tennessee Syracuse North Carolina Oregon Florida Auburn North Alabama Mississippi UW-Milwaukee Memphis State Arizona Oklahoma Northwestern	28/0 43/22 2/0 0/0 2/0 172/157 14/2 9/0 97/10 15/2 2/0 14/5 25/3 3/0 59/9 0/0 0/0 7/1 12/0 11/4 3/3 21/0 1/0 40/23 39/39 4/0 14/ 16/13	1970-72 1980-83 2008 1991 2015 2006-16 2005 2013 2000-06 1973-74 1994-95 1985 2014-15 1987 1982-86 2006 2006 1988 1992 1987 1987 2001-03 2009 2014-16 1980-82 2007 1960-61 2007-08	1980-81 2006-15 1983
Hadley, David Hadnot, James Hagans, Marques Hagy, John Hakim, Saalim Hali, Tamba Hall, Carlos Hall, Chad Hall, Dante Hamilton, Andy Hamilton, Rick Hamrick, James Hancock, Anthony Hannon, Chris Hanoian, Greg Hardison, Dee Hargain, Tony Harrell, James Harris, Bob Harris, Corey Harris, Darryl Harris, Demetrius Harris, Eric Harris, Gilbert Harris, Jimmy Harris, Napoleon Harris, Nate	CB RB WR S DB DE/LB DE WR RB/WR WR LB DE WR WR WR WR FB TC CB RB DB LB LB	23 48 10 22 26 91 92 14 20, 82 80 53 90 85 4 82 81 43 93 81 57 92 40 66 84 44 30 98	Appalachian State Alcorn Texas Tech Virginia Texas Palomar Penn State Arkansas Air Force Texas A&M Louisiana State Central Florida Nevada - Reno Florida Rice Tennessee Syracuse North Carolina Oregon Florida Auburn North Alabama Mississippi UW-Milwaukee Memphis State Arizona Oklahoma Northwestern Louisville	28/0 43/22 2/0 0/0 2/0 172/157 14/2 9/0 97/10 15/2 2/0 14/5 25/3 3/0 59/9 0/0 0/0 7/1 12/0 11/4 3/3 21/0 1/0 40/23 39/39 4/0 14/ 16/13 15/0	1970-72 1980-83 2008 1991 2015 2006-16 2005 2013 2000-06 1973-74 1994-95 1985 2014-15 1987 1982-86 2006 2006 1988 1992 1987 1987 2001-03 2009 2014-16 1980-82 2007	1980-81 2006-15 1983 2015-16 1980-82 1960-61
Hadley, David Hadnot, James Hagans, Marques Hagy, John Hakim, Saalim Hali, Tamba Hall, Carlos Hall, Chad Hall, Dante Hamilton, Rick Hamilton, Rick Hamilton, Rick Hamrick, James Hancock, Anthony Hannon, Chris Hanoian, Greg Hardison, Dee Hargain, Tony Harrell, James Harris, Bob Harris, Corey Harris, Demetrius Harris, Demetrius Harris, Gilbert Harris, Gilbert Harris, Jimmy Harris, Napoleon	CB RB WR S DB DE/LB WR WR BDE WR WR LB DE WR WR WR FB NT WR LB CG TE CB RB DB LB	23 48 10 22 26 91 92 14 20, 82 80 53 90 85 4 82 81 43 93 81 57 92 40 66 84 44 30 44 50	Appalachian State Alcorn Texas Tech Virginia Texas Palomar Penn State Arkansas Air Force Texas A&M Louisiana State Central Florida Nevada - Reno Florida Rice Tennessee Tennessee Syracuse North Carolina Oregon Florida Auburn North Alabama Mississippi UW-Milwaukee Memphis State Arizona Oklahoma Northwestern	28/0 43/22 2/0 0/0 2/0 172/157 14/2 9/0 97/10 15/2 2/0 14/5 25/3 3/0 59/9 0/0 0/0 7/1 12/0 11/4 3/3 21/0 1/0 40/23 39/39 4/0 14/ 16/13	1970-72 1980-83 2008 1991 2015 2006-16 2005 2013 2000-06 1973-74 1994-95 1985 2014-15 1987 1982-86 2006 2006 1988 1992 1987 1987 2001-03 2009 2014-16 1980-82 2007 1960-61 2007-08	1980-81 2006-15 1983 2015-16 1980-82 1960-61
Hadley, David Hadnot, James Hagans, Marques Hagy, John Hakim, Saalim Hali, Carlos Hall, Chad Hall, Chad Hall, Chad Hall, Chad Hall, Chad Hall, Dante Hamilton, Rick Hamm, Bob Hammond Jr., Frankie Hamrick, James Hancock, Anthony Hannon, Chris Hanoian, Greg Hardison, Dee Hargain, Tony Harrell, James Harris, Bob Harris, Corey Harris, Darryl Harris, Demetrius Harris, Eric Harris, Gilbert Harris, Jimmy Harris, Napoleon Harris, Nate Harris, Nate Harris, Ryan Harris, Ryan Harris, Ryan Harris, Vernon	CB RB WR S DB DE JLB DE WR KR B DE JLB DE WR KR B WR B DE WR KR B B LB C G T CB RB DB LB LC C T CB	23 48 10 22 26 91 92 14 20, 82 80 53 90 85 4 82 81 43 93 81 57 92 40 66 84 44 30 44 50 98 73 68 48	Appalachian State Alcorn Texas Tech Virginia Texas Palomar Penn State Arkansas Air Force Texas A&M Louisiana State Central Florida Nevada - Reno Florida Rice Tennessee Tennessee Tennessee Vorth Carolina Oregon Florida Auburn North Alabama Mississippi UW-Milwaukee Memphis State Arizona Oklahoma Northwestern Louisville Grambling Notre Dame Dartmouth	28/0 43/22 2/0 0/0 2/0 172/157 14/2 9/0 97/10 15/2 2/0 14/5 25/3 3/0 59/9 0/0 0/0 7/1 12/0 11/4 3/3 21/0 40/23 39/39 4/0 14/ 16/13 15/0 3/0 16/15 0/0	1970-72 1980-83 2008 1991 2015 2006-16 2005 2013 2000-06 1973-74 1994-95 1985 2014-15 1987 1982-86 2006 2006 1988 1992 1987 1987 2001-03 2009 2014-16 1980-82 2007 1960-61 2007-08 2007 1989 2014 2016	1980-81 2006-15 1983 2015-16 1980-82 1960-61 2007
Hadley, David Hadnot, James Hagans, Marques Hagy, John Hakim, Saalim Hali, Tamba Hall, Carlos Hall, Chad Hall, Chad Hall, Dante Hamilton, Rick Hamilton, Rick Hamrick, James Hancock, Anthony Hannon, Chris Hanoian, Greg Hardison, Dee Hargain, Tony Harrell, James Harris, Bob Harris, Corey Harris, Demetrius Harris, Eric Harris, Gilbert Harris, Gilbert Harris, Napoleon Harris, Nate Harris, Nyan Harris, Ryan Harris, Vernon Harris, Vernon Harrison, Glynn	CB RB WR S DB DE /LB DE WR K WR WR B DE WR K WR WR B NT WR LB LB C G T CB RB LB C G T CB RB C C RB C RB C RB C RB C RB C RB	23 48 10 22 26 91 92 14 20, 82 80 53 90 85 4 82 81 43 93 81 57 92 40 66 84 44 30 98 73 68 48 22	Appalachian State Alcorn Texas Tech Virginia Texas Palomar Penn State Arkansas Air Force Texas A&M Louisiana State Central Florida Nevada - Reno Florida Rice Tennessee Tennessee Syracuse North Carolina Oregon Florida Auburn North Alabama Mississippi UW-Milwaukee Memphis State Arizona Oklahoma Northwestern Louisville Grambling Notre Dame Dartmouth Georgia	28/0 43/22 2/0 0/0 2/0 172/157 14/2 9/0 97/10 15/2 2/0 14/5 25/3 3/0 59/9 0/0 0/0 7/1 12/0 11/4 3/3 21/0 1/0 40/23 39/39 4/0 14/ 16/13 15/0 3/0 16/15 0/0 8/0	1970-72 1980-83 2008 1991 2015 2006-16 2005 2013 2000-06 1973-74 1994-95 1985 2014-15 1987 1982-86 2006 1988 1992 1987 1987 2001-03 2009 2014-16 1980-82 2007 1960-61 2007 1989 2014 2016 1976	1980-81 2006-15 1983 2015-16 1980-82 1960-61 2007
Hadley, David Hadnot, James Hagans, Marques Hagy, John Hakim, Saalim Hali, Tamba Hall, Carlos Hall, Chad Hall, Dante Hamilton, Andy Hamilton, Rick Hamrick, James Hancock, Anthony Hannon, Chris Hanocok, Anthony Hannon, Creg Hardison, Dee Hargain, Tony Harrell, James Harris, Bob Harris, Corey Harris, Demetrius Harris, Corey Harris, Cilbert Harris, Gilbert Harris, Napoleon Harris, Nate Harris, Nate Harris, Nyan Harris, Vernon Harris, Cmile Harrison, Glynn Harry, Emile Hartman, Tysyn	CB RB W S B B B B B B B B B B B B B B B B B	23 48 10 22 26 91 92 14 20, 82 80 53 90 85 4 82 81 43 93 81 57 92 40 66 84 44 30 44 50 88 88 88 88 88 88 88 88 88 8	Appalachian State Alcorn Texas Tech Virginia Texas Palomar Penn State Arkansas Air Force Texas A&M Louisiana State Central Florida Nevada - Reno Florida Rice Tennessee Syracuse North Carolina Oregon Florida Auburn North Alabama Mississippi UW-Milwaukee Memphis State Arizona Oklahoma Northwestern Louisville Grambling Notre Dame Dartmouth Georgia Stanford Kansas State	28/0 43/22 2/0 0/0 2/0 172/157 14/2 9/0 97/10 15/2 2/0 14/5 25/3 3/0 59/9 0/0 0/0 7/1 12/0 11/4 3/3 21/0 1/0 40/23 39/39 4/0 14/ 16/13 15/0 3/0 16/15 0/0 8/0 79/23 11/2	1970-72 1980-83 2008 1991 2015 2006-16 2005 2013 2000-06 1973-74 1994-95 1985 2014-15 1987 1982-86 2006 2006 1988 1992 1987 1987 2001-03 2009 2014-16 1980-82 2007 1960-61 2007-08 2007 1989 2014 2016 1976 1986-92 2012	1980-81 2006-15 1983 2015-16 1980-82 1960-61 2007 2014
Hadley, David Hadnot, James Hagans, Marques Hagy, John Hakim, Saalim Hali, Tamba Hall, Carlos Hall, Chad Hall, Dante Hamilton, Andy Hamilton, Rick Hamrick, James Hanrock, Anthony Hannon, Chris Hanoian, Greg Hardison, Dee Hargain, Tony Harrell, James Harris, Bob Harris, Corey Harris, Darryl Harris, Demetrius Harris, Gilbert Harris, Jimmy Harris, Napoleon Harris, Nate Harris, Nate Harris, Nate Harris, Nate Harris, Vernon Harrison, Glynn Harry, Emile	CB RBWRSDBBBELBBBBBBBBBBBBBBBBBBBBBBBBBBBBBBBBB	23 48 10 22 26 91 92 14 20, 82 80 53 90 85 4 82 81 43 93 81 57 92 40 66 84 44 30 44 50 98 73 68 68 68 68 68 68 68 68 68 68	Appalachian State Alcorn Texas Tech Virginia Texas Palomar Penn State Arkansas Air Force Texas A&M Louisiana State Central Florida Nevada - Reno Florida Rice Tennessee Tennessee Syracuse North Carolina Oregon Florida Auburn North Alabama Mississippi UW-Milwaukee Memphis State Arizona Oklahoma Northwestern Louisville Grambling Notre Dame Dartmouth Georgia Stanford	28/0 43/22 2/0 0/0 2/0 172/157 14/2 9/0 97/10 15/2 2/0 14/5 25/3 3/0 59/9 0/0 0/0 7/1 12/0 11/4 3/3 21/0 1/0 40/23 39/39 4/0 14/ 16/13 15/0 3/0 16/15 0/0 8/0 79/23	1970-72 1980-83 2008 1991 2015 2006-16 2005 2013 2000-06 1973-74 1994-95 1985 2014-15 1987 1982-86 2006 2006 1988 1992 1987 1987 2001-03 2009 2014-16 1980-82 2007 1960-61 2007-08 2007 1989 2014 2016 1976 1986-92	1980-81 2006-15 1983 2015-16 1980-82 1960-61 2007

Player	Pos.	Jersey(s) Worn	College	GP/GS	Year(s) Played	Year(s) Started
Harvey, Marvin	TE	83	Southern Mississippi	7/0	1981	otal tod
Harvey, Stacy	LB	59	Arizona State	9/0	1989	
Haslip, Wilbert	RB	34	Hawaii	5/0	1979	
Hasty, James	CB	40	Washington State Texas A&I	95/89	1995-00	1995-00
Hawkins, Andy Hayes, Jonathan	LB TE	59 85	lowa	7/3 136/96	1988 1985-93	1987-93
Hayes, Wendell	RB	38	Humboldt State	93/56	1968-74	1970-74
Haynes, Abner	RB	28	North Texas State	84/	1960-64	1960-63
Haynes, Louis	LB	56	North Texas State	11/0	1982-83	
Headrick, Sherrill Heard, Herman	LB RB	69 44	TCU Southern Colorado	108/ 87/51	1960-67 1984-89	1960-67 1984-87, 1989
Helton, Darius	G	62	North Carolina Central	6/0	1977	1904-07, 1909
Hemingway, Junior	WR	88	Michigan	31/3	2012-14	
Henry, Ricky	G	65	Nebraska	0/0	2013	
Herkenhoff, Matt	T LB	60	Minnesota	125/122	1976-85	1976-78, 1980-85
Herron, David Hicks, Eric	DE	52 98	Michigan State Maryland	10/0 128/104	2009 1998-06	1999-05
Hicks, Kerry	DE/DT	94	Brigham Young	2/0	1996-97	1000 00
Hicks, Sylvester	DE	75	Tennessee State	43/37	1978-81	1978-79
Hill, Dave	T	73	Auburn	150/81*	1963-74	1963-73
Hill, Greg Hill, Greg	CB RB	23 27. 29	Oklahoma State Texas A&M	48/3 63/19	1984-88 1994-97	1997
Hill, Jim	DB	12	Sam Houston	3/	1966	1997
Hill, Kenny	S	41	Yale	8/0	1989	
Hill, Mack Lee	RB	36	Southern (La.)	27/	1964-65	1964-65
Hill, Tyreek	WR RB	10 40	West Alabama Arkansas	16/1 13/2	2016 2012	
Hillis, Peyton Hines, Jimmy	E	81	Texas Southern	1/0	1970	
Hobgood-Chittick, Nate	DT	94	North Carolina	13/1	2001-02	
Hochstein, Russ	OL	66	Nebraska	11/1	2012	
Hodge, Alphonso	CB	47	Miami (Oh.)	0/0	2005-06	
Hodges, Eric Holland, Darius	WR DT	89 99	Florida Colorado	1/0 6/0	1987 1998	
Holle, Eric	DE	93	Texas	56/7	1984-87	
Holliday, Vonnie	DE	99	North Carolina	25/19	2003-04	2003
Hollis, David	DB	25	UNLV	2/0	1988	
Holloway, Tony	LB LB	97 57	Nebraska Minnesota	1/1 3/3	1987 1987	
Holmes, Bruce Holmes, Pat	DE	74	Texas Tech	10/1	1973	
Holmes, Priest	RB	31	Texas	65/63	2001-07	2001-05
Holmes, Robert	RB	45	Southern (La.)	48/24	1968-71	1968-69
Holohan, Pete	TE	89	Notre Dame	16/3	1991	
Holston, Mike Holub, E.J.	WR C/LB	84 55	Morgan State Texas Tech	4/0 127/34*	1985 1961-70	1961-70
Homan, Dennis	WR	21	Alabama	15/5	1971-72	1972
Hoppock, Doug	Т	79	Kansas State	3/3	1987	
Horn, Chris	WR	81	Rocky Mountain	28/3	2003-05	
Horn, Joe Horne, Jeremy	WR WR	84 11	Itawamba J.C. Massachusetts	49/2 12/0	1996-99 2010-11	
Horton, Ethan	RB	32	North Carolina	16/0	1985	
Houston, Bobby	LB	57	North Carolina State	5/0	1997	
Houston, Justin	LB	50	Georgia	75/69	2011-16	2011-16
Howard, Jaye Howard, Thomas	DL LB	96 52	Florida Texas Tech	45/28 95/82	2013-16 1977-83	2014-16 1978-83
Howard, Todd	LB	53	Texas A&M	19/0	1987-88	1370-03
Huard, Damon	QB	11	Washington	26/21	2004-08	2006-07
Huarte, John	QB	7	Notre Dame	2/0	1969-71	
Hudock, Mike Hudson, Bob	C LB	54 61	Miami (Fla.) Clemson	4/ 5/	1967 1960	
Hudson, Doug	QB	11	Nicholls State	1/1	1987	
Hudson, Rodney	C/G	61	Florida State	51/35	2011-14	2013-14
Hughes, Danan	WR	83	lowa	85/3	1993-98	
Hull, Bill	DE	85	Wake Forest	14/	1962	
Humphrey, Tom Hunt, Bobby	C DB	52 20	Abilene Christian Auburn	5/0 84/	1974 1962-67	1962-67
Hurston, Chuck	DE	85	Auburn	84/0*	1965-70	1966-67
Husted, Michael	K	7	Virginia	6/0	2002	
Hyde, Glenn	С	52	Pittsburgh	8/1	1987	
	1 -				21 1 1 1 1 1 1 1 1 1 1 1 1 1 1 1 1 1 1	
Ingram, Byron	G C	60 66	Eastern Kentucky	13/5	1987-88	
Ingram, Johnathan	Ü	66	San Diego State	4/0	2004-05	
			J			
Jackson, Billy	RB	43	Alabama	57/31	1981-84	1982-84
Jackson, Charles	LB	51	Washington	86/34	1978-84	1981-82

		Jersey(s)			Year(s)	Year(s)
Player	Pos.	Worn	College	GP/GS	Playèd	Started
Jackson, Charlie Jackson, Curtis	DB WR	40 14, 81	SMU Texas	3/ 0/0	1960 2002-03	
Jackson, Frank	WR/HB	26	SMU	70/	1961-65	1962-65
Jackson, Gerald	S DT	49	Mississippi State	16/3	1979	
Jackson, T.J. Jackson, Tyson	DE	99 94	Auburn Louisiana State	4/0 74/55	2008 2009-13	2009, 2011-13
Jacoby, Mitch	TE	85	Northern Illinois	5/0	1999	, ,
Jakes, Van James, Robert	DB LB	22 59	Kent State Arizona State	22/1 0/0	1983-84 2013	
Jamison, George	LB	57	Cincinnati	32/25	1994-96	1994-95
Jankowski, Bruce	WR	41	Ohio State	9/2	1971-72	
Jaworski, Ron Jaynes, Dave	QB QB	7 12	Youngstown State Kansas	6/3 2/0	1989 1974	
Jenkins, A.J.	WR	15	Illinois	25/3	2013-14	
Jenkins, Jarvis Jenkins, Keyvan	DL RB	94 41	Clemson UNLV	7/0 2/0	2016 1988	
Jenkins, Trezelle	T	74	Michigan	9/1	1995-97	
Jeralds, Luther	DE	89	North Carolina College	9/	1961	
Johnson, Clyde Johnson, Curley	CB HB	23 33	Kansas State Houston	15/0 14/	1997 1960	
Johnson, Darrius	CB	41	Oklahoma	2/0	2003	
Johnson, Derrick	LB	56 95	Texas	167/154	2005-16	2005-08, 2010-13,15-16
Johnson, Dick Johnson, Jack	E DB	85 32	Minnesota Miami (Fla.)	5/ 1/	1963 1961	
Johnson, James-Mich	nael LB	52	Nevadà	32/10	2013-14	2014
Johnson, Jimmie Johnson, Ken	TE DE	45 97	Howard Knoxville	7/1 2/1	1994 1987	
Johnson, Larry	RB	27, 34	Penn State	75/55	2003-09	2005-08
Johnson, Lonnie	TE	83	Florida State	14/2	1999	
Johnson, Melvin Johnson, Nico	S LB	35 57	Kentucky Alabama	7/1 7/1	1998 2013	
Johnson, Reggie	TE	85	Florida State	11/3	1996	
Johnson, Rishaw	G	75 45	California (Pa.)	3/1	2013	
Johnson, Sidney Johnson, Stan	CB NT	45 72	California Tennessee State	13/0 10/0	1988 1978	
Johnson, Stone	RB	33	Grambling	0/0	1963	
Johnson, Tervaris Johnston, Brian	RB DE	38 97	Miami (Fla.) Gardner-Webb	0/0 9/0	2010 2008	
Jolly, Ken	LB	52	Mid-America Nazarene	32/12	1984-85	1985
Jones, Adrian	G	73	Kansas	11/10	2007-08	2008
Jones, Bill Jones, Chris	RB DL	43 95	Southwest Texas State Mississippi State	38/25 16/11	1990-92 2016	1990-92 2016
Jones, Dominique	TE	46	Shepherd	2/0	2013	2010
Jones, Doug	DB LB	32 99	San Fernando Valley Southeast Missouri	18/0 16/0	1973-74	
Jones, Edgar Jones, E.J.	RB	48	Kansas	5/0	2012 1985	
Jones, Fred	LB	96	Florida State	27/2	1987	
Jones, Fred Jones, Fred	WR LB	80 53	Grambling Colorado	41/5 2/0	1990-93 2003-04	
Jones, Hassan	WR	81	Florida State	8/0	1993	
Jones, Reggie	WR	9, 11	Louisiana State	0/0	1997, 2001	
Jones, Rod Jones, Thomas	TE RB	81 20	Washington Virginia	5/1 32/18	1987-88 2010-11	2010-11
Jones, Victor	RB	46	Louisiana State	1/0	1994	
Jones, Willie Jordan, Akeem	T LB	73 55	Grambling James Madison	18/0 16/10	2000-02 2013	2013
Jozwiak, Brian	G	73	West Virginia	28/2	1986-88	2013
Julien, Jarmar	RB	27	San Jose State	2/0	2002	
Junkin, Mike	LB	93	Duke	5/0	1989	
			K		20 1 - Wys. 12	
Kaiser, Jason Kauahi, Kani	CB C	24 65	Culver-Stockton Hawaii	1/0 16/0	1998 1992	
Kearney, Jim	DB	46	Prairie View	115/112*	1967-75	1968-75
Kearney, Tim	LB	50	Northern Michigan	14/0	1975	1071
Keating, Tom Keel, Mark	DT TE	74 80	Michigan Arizona	23/16 7/1	1974-75 1987	1974
Kehl, Bryan	LB	55	Brigham Young	3/0	2012	
Kelce, Travis	TE WR	87 82	Cincinnati Stanford	49/42	2013-16	2014-16
Kellar, Bill Kelley, Ed	DB	82 44	Texas	5/0 14/	1978 1961	
Kelly, Bobby	Т	70	New Mexico State	3/	1967	
Kelly, Colin Kenney, Bill	OL QB	59 9	Oregon State Northern Colorado	0/0 106/77	2013 1979-88	1981-87
Kennison, Eddie	WR	87	Louisana State	91/85	2001-07	2002-07
Kershaw, William	LB	52	Maryland Purdue	2/0	2006-07	
Keyes, Leroy King, Bruce	RB RB	23 46	Purdue Purdue	3/0 20/7	1973 1985-86	1985
King, David	DT	93	Oklahoma	3/0	2015-16	

Player	Pos.	Jersey(s) Worn	College	GP/GS	Year(s) Played	Year(s) Started
Kinney, Jeff	RB	31	Nebraska	50/11	1972-76	1975
Kirchbaum, Kelly	LB	62	Kentucky	1/0	1980	1373
Kirchner, Mark	T/G	64	Baylor	5/1	1983	
Klug, Dave	LB	55	Concordia (Minn.)	26/2	1981-83	
Knapp, Lindsay Knight, Sammy	G/T S	65 29	Notre Dame Southern California	2/0 32/32	1993-94 2005-06	2005-06
Koch, Pete	DE	74	Maryland	38/0	1985-87	1986-87
Koss, Stein	TE	80	Arizona State	2/2	1987	
Kragen, Greg Kratzer, Dan	DT WR	71 27	Utah State Missouri Valley College	16/2 1/0	1994 1973	
Kremer, Ken	NT	91	Ball State	87/23	1979-84	1981-82
Krieg, Dave	QB	17	Milton	28/21	1992-93	1992
Krisher, Bill	G	64	Oklahoma	27/	1960-61	1960-61
Kubik, Brad Kush, Eric	G C	67 64	S.W. Missouri State California (Pa.)	0/0 3/1	1998-99 2013-14	
			L			
LaChapelle, Sean	WR	18	UCLA	12/8	1996	1996
Lacy, Ken	RB	40	Tulsa	20/5	1984-85, 1987	.000
Ladd, Ernie	DT	99	Grambling	24/2*	1967-68	
LaGrand, Morris	RB	45 48	Tampa Obje State	11/0	1975	
Lane, Garcia Lane, MacArthur	CB RB	48 42	Ohio State Utah State	17/1 42/27	1985, 1987 1975-78	1975-76
Lane, Skip	CB/S	26	Mississippi	1/0	1984	
Langford, Reshard	S	48	Vanderbilt	17/2	2009-11	4000 77
Lanier, Willie	LB G	63 67	Morgan State Texas	149/122* 2/	1967-77 1962	1968-77
Larpenter, Carl Lathrop, Kit	DE	67 70	rexas Arizona State	2/ 16/0	1962	
Law, Ty	СВ	24	Michigan	32/32	2006-07	2006-07
Lawrence, Quinten	WR	14	McNeese State	6/1	2009-10	
Lee, Jacky Lee, Willie	QB DT	15 78	Cincinnati Bethune-Cookman	14/2 28/13	1967-69 1976-77	1977
Leffew, Travis	T	60	Louisville	0/0	2007	1077
Leggett, Maurice	CB/S	31	Valdosta State	22/4	2008-10	
Lewis, Albert	CB CB	29 21	Grambling Alcorn State	150/128 1/0	1983-93 1993	1984-93
Lewis, Garry Lewis, Kendrick	S	23	Mississippi	53/50	2010-13	2010-13
Lewis, Tahaun	CB	21	Nebraska	9/0	1992	20.0.0
Liggett, Bob	DT	62	Nebraska	7/1	1970	004040
Lilja, Ryan Lindstrom, Chris	G DE	65 60	Kansas State Boston University	45/45 3/3	2010-12 1987	2010-12
Lindstrom, Dave	DE	71	Boston University	118/28	1978-85	1980, '82
Linkenbach, Jeff	OL	74	Cincinnati	16/3	2014	•
Lingner, Adam	C TE	51, 62	Illinois Middle Tennessee	76/1	1983-86, 1988	
Little, Dave Livingston, Mike	QB	84 10	SMU	10/1 91/74	1984 1968-79	1969, 1973-78
Lloyd, Jeff	NT	74	West Texas State	16/4	1978	1000, 1070 10
Lockett, Kevin	WR	81	Kansas State	54/6	1997-00	
Lohmeyer, John Lokey, Derek	DE DT	87 69	Emporia State Texas	41/15 3/0	1973, 1975-77 2008-09	
Long, Khari	DE	95	Baylor	1/0	2005-09	
Long, Lance	WR	17	Mississippi State	7/1	2009	
Longmire, Sam	DB	15	Purdue	5/0*	1967-68	1005.00
Lothamer, Ed Love, Kyle	DT DT	82 99	Michigan State Mississippi State	88/12* 1/0	1964-69, 1971-72 2013	2 1905-68
Love, Ryle Loveall, Calvin	CB	38	Idaho	4/0	1988	
Lowe, Paul	RB	26	Oregon State	8/0	1968-69	
Lowery, Nick	K	8	Dartmouth	212/0	1980-93	1980-93
Lutz, David Lynch, Jim	G/T LB	72 51	Georgia Tech Notre Dame	139/123 151/137*	1983-92 1967-77	1983-87, 1989-9 1968-77
			М			
Maas, Bill	NT/DE	63	Pittsburgh	116/111	1984-92	1984-91
Mack, Cedric	CB	40	Baylor	1/0	1992	100-7-01
Macklin, David	СВ	34	Penn State	4/0	2008	0045 :-
Maclin, Jeremy	WR DT	19 72	Missouri Ditteburgh	27/27	2015-16	2015-16
Maczuzak, John Maddox, Bob	DE	72 75	Pittsburgh Frostburg State	1/ 14/12	1964 1975-76	
Magee, Alex	DE	71	Purdue	17/1	2009-10	
Malone, Darrell	CB	42	Jacksonville State (Ala.)		1992	4000
Mandley, Pete Maneri, Steve	WR T/TE	89 67, 87	Northern Arizona Temple	18/14 19/9	1989-90 2011-12	1989 2012
Mangiero, Dino	NT	74	Rutgers	19/9 47/12	1980-83	1983
Manuel, Sean	TE	95	New Mexico State	0/0	1998	
		EA	0 1 04-4-	25/20	1070 01	4070 00
Manumaleuga, Frank Manusky, Greg	LB LB	54 51	San Jose State Colgate	35/29 96/6	1979-81 1994-99	1979-80

Player	Pos.	Jersey(s) Worn	College	GP/GS	Year(s) Played	Year(s) Started
March-Lillard, Justin	LB	59	Akron	5/5	2015-16	
Marsalis, Jim	CB	40	Tennessee State	78/62	1969-75	1969-72
Marshall, Henry Marshall, Larry	WR DB	89 22	Missouri Maryland	165/135 23/0	1976-87 1972-73, 1978	1976-86
Martin, Chris	LB	57	Auburn	68/59	1988-92	1989-92
Martin, Dave	LB	58	Notre Dame	2/0	1968	
Martin, Don Martin, Eric	CB WR	47 85	Yale Louisiana State	14/3 10/1	1975 1994	
Martin, Ingle	QB	15	Furman	0/0	2008	
Martin, Josh	LB/DE DT	95 90	Columbia (N.Y.) Missouri	19/1 16/0	2013-14 2000	
Martin, Steve Marts, Lonnie	LB	51	Tulane	47/20	1991-93	1993
Maslowski, Mike	LB	57	Wisconsin - La Crosse	65/31	1999-04	2000, 2002-03
Masters, Billy Matthews, Steve	TE QB	84 15	Louisiana State Memphis State	24/23 0/0	1975-76 1994-96	1975-76
Mattison, Bryan	C	64	lowa	4/0	2012	
Matuszak, John	DT	79	Tampa	22/20	1974-75	1975
Mauga, Josh Maxey, Marcus	LB CB	90 45	Nevada Miami (Fla.)	30/30 1/0	2014-16 2006	2014-15
Mays, Corey	LB	51	Notre Dame	30/13	2009-10	2009
Mays, Jerry	DT/DE	75	SMU	140/42*	1961-70	1962-70
Mays, Joe McAlister, Ken	LB LB	53 94	North Dakota State San Francisco	8/3 19/11	2014 1984-87	1984
McBride, Turk	DE/LB	90	Tennessee	25/10	2007-09	2008
McCabe, Jerry	LB	92	Holy Cross	3/1	1988	
McCann, Jim McCarthy, Kyle	P DB	5 41	Arizona State Notre Dame	3/0 0/0	1975 2012	
McCarty, Mickey	TE	81	TCU	3/0	1969	
McClain, Le'Ron	FB	44	Alabama	16/10	2011	2011
McCleary, Norris	DT CB	71, 75 22	East Carolina Ohio State	13/0 0/0	2000-01 2002	
McClellion, Central McCleon, Dexter	CB	22	Clemson	40/27	2002	2003-04
McClinton, Curtis	RB	32	Kansas	107/1*	1962-69	1962-67
McCluster, Dexter	WR	22	Mississippi	48/22	2010-13	
McCray, Kelcie McDaniels, Pellom	S DE	24 77	Arkansas State Oregon State	16/0 74/14	2014 1993-98	
McDougald, Bradley	S	48	Kansas	1/0	2013	
McElroy, Reggie	T G	70 75	West Texas State	8/1	1993	2014
McGlynn, Mike McGlockton, Chester	DT	75 75	Pittsburgh Clemson	14/13 41/40	2014 1998-00	2014 1998-00
McGovern, Rob	LB	50	Holy Cross	27/0	1989-90	.000 00
McGrath, Sean	TE S	84	Henderson State	16/11	2013	2013
McGraw, Jon McIntosh, Damion	T	47 77	Kansas State Kansas State	65/23 31/31	2007-11 2007-08	2009, 2011 2007-08
McKinney, Odis	S	21	Colorado	5/1	1985	
McKnight, Joe	RB	22 22	Southern California	2/0	2014 1977-81	1079 90
McKnight, Ted McLean, Ron	RB NT	62	Minnesota - Duluth Cal State - Fullerton	65/49 6/0	1988	1978-80
McManus, Danny	QB	14	Florida State	1/0	1988	
McMillan, Erik	S CB	24 29	Missouri Alabama	1/0 32/12	1993 1997-98	1998
McMillian, Mark McNair, Todd	RB	48	Temple	90/8	1989-93, 1996	1990
McNeil, Pat	RB	45	Baylor	13/0	1976-77 [°]	
McRae, Jerrold McVea, Warren	WR	83 6	Tennessee State Houston	4/0 44/5	1978 1969-73	
Medlock, Justin	RB K	7	UCLA	1/0	2007	
Meisner, Greg	DE	69	Pittsburgh	28/0	1989-90	
Menzie, De'Quan Mercer, Mike	DB K	49 15	Alabama Northern Arizona	0/0 10/0	2012 1966	1966**
Merritt, Michael	TE	45	Central Florida	0/0	2008	1900
Merz, Curt	G/DE	64	lowa	92/1*	1962-68	1962-67
Meyers, Jerry Mickell, Darren	DE DE	79 92	Northern Illinois Florida	2/0 45/19	1980 1992-95	1994-95
Millard, Trey	FB	40	Oklahoma	0/0	2016	1994-93
Miller, Bill	E	82	Miami (Fla.)	14/	1962	
Miller, Cleophus Miller, Gabe	RB LB	30 51	Arkansas AM&N Oregon State	20/13 0/0	1974-75 2011	
Miller, Paul	DE	86	Louisiana State	28/	1960-61	1960-61
Milo, Ray	S	27	New Mexico State	1/0	1978	
Mims, David Mincy, Charles	OL S	70 42	Virginia Union Washington	0/0 48/27	2011 1991-94	1992
Minnis, Marvin	WR	81	Florida State	15/11	2001-02	2001
Mitchell, Kawika	LB	50	South Florida	59/50	2003-06	2003-06
Mitchell, Terrance Mitchell, Willie	CB DB	39 22	Oregon Tennessee State	7/2 87/9*	2016 1964-71	1965-68
Moeaki, Tony	TE	81	lowa	30/29	2010-13	2010, 2012
Montagne, Dave	WR	87	Oregon State	3/2	1987	
Montana, Joe Moon, Warren	QB QB	19 1	Notre Dame Washington	25/25 3/1	1993-94 1999-00	1993-94
Moore, Sio	LB	54	Connecticut	1/0	2016	
Moorman, Mo	G	76	Texas A&M	72/69	1968-73	1968-72

Player	Pos.	Jersey(s) Worn	College	GP/GS	Year(s) Played	Year(s) Started
Moreau, Frank	RB	46	Louisville	11/0	2000	2000
Morgado, Arnold	RB	21	Hawaii	52/14	1977-80	1978
Morgan, DaJuan	S	38	North Carolina State	28/2	2008-09	
Moriarty, Larry	RB RB	32 39	Notre Dame Texas Tech	31/8 22/14	1986-88 1998-99	1999
Morris, Bam Morris, Donnie Joe	RB	22	North Texas State	3/0	1974	1999
Morris, Michael	C	68	N.E. Missouri State	5/0	1989	
Morris, Sylvester	WR	84	Jackson State	15/14	2000-03	2000
Morse, Mitch Morton, Johnnie	C WR	61 80	Missouri Southern California	31/31 43/42	2015-16 2002-04	2015-16 2002-04
Moser, Rick	RB	39	Rhode Island	1/0	1981	2002-04
Moses, Dezman	LB	54	Tulane	29/0	2013-16	
Moten, Gary	LB DE	53 91	SMU Mississippi Valley State	1/0 3/2	1987	
Mumphrey, Lloyd Munyer, Daniel	OL	64	Mississippi Valley State Colorado	3/2 1/0	1987 2015	
Murphy, James	WR	80	Utah State	10/0	1981	
Murphy, Montez	DE	72	Baylor	1/0	2006	
Murphy, Nick Murphy, Yo	P WR	4 17	Arizona State Idaho	2/0 0/0	2004 2002	
Murray, Aaron	QB	7	Georgia	0/0	2014-15	
Murray, Eddie	K	2	Tulane	1/0	1992	
Murray, Eric	DB	21	Minnesota	16/0	2016	
			N			
Napier, Walter (Buffalo)	DT	76	Paul Quinn	20/	1960-61	1960
Nash, Kenny	WR	85	San Jose State	1/0	1987	
Ndukwe, Ikechuku	G/T	60	Northwestern	12/3	2009	
Nelson, Mark Nelson, Steven	T CB	70 20	Bowling Green Oregon State	1/0 27/15	1987 2015-16	2016
Nelson, Teddy	CB	49	UNLV	3/3	1987	2010
Newsome, Jamar	WR	84	Central Florida	6/2	2012	
Newson, Tony	LB DT	66, 97	Utah State Florida	4/0	2002	
Newton, Tim Nicholson, Jim	T	96 70	Michigan State	16/0 72/62	1993-94 1974-79	1974-77, 1979
Nicolas, Dadi	LB	52	Virginia Tech	11/0	2016	,,
Niswanger, Rudy	С	64	Louisiana State	56/31	2006-10	2008-09
Nix, Doyle Nott, Mike	DB QB	25 7	SMU Santa Clara	11/ 1/0	1961 1976	
Nottage, Dexter	DT	94	Florida A&M	1/0	1997	
Novak, Nick	K	9	Maryland	6/0	2008	
Nunez-Roches, Rakeem Nunnery, R.B.	DL DT	99 68	Southern Miss. Louisiana State	18/5 6/	2015-16 1960	
5 ,						
			0			
Oates, Brad	Т	72	Brigham Young	1/0	1980-81	
O'Callaghan, Ryan	Т	75	California	25/13	2009-11	2009
O'Connell, Jake	TE	85	Miami (OH)	35/8	2009-12	
Ochi, Victor Odom, Ricky	LB S	54 38	Stony Brook Southern California	0/0 8/0	2016 1978	
Okoye, Christian	RB	35	Azusa Pacific	79/65	1987-92	1987-91
Olderman, Bob	G	64	Virginia	16/14	1985	1985
Olenchalk, John Oliver, Muhammed	C/LB CB	63 26	Stanford Oregon	10/0 2/0	1981-82 1993	
Olsen, Orrin	C/G	52	Brigham Young	14/0	1976	
O'Neal, Andre	LB	52	Marshall	13/0	2000-01	
O'Neal, Leslie	DE	91	Oklahoma State Notre Dame	32/23	1998-99	1998-99
Oriard, Mike Orton, Kyle	C QB	50 8	Purdue	42/1 4/3	1970-73 2011	
O'Shaughnessy, James	TE	80	Illinois State	23/6	2015-16	
Osiecki, Sandy	QB	11	Arizona State	4/0	1984	
Osley, Willie Otis, Jim		17	Illinois	3/0	1974	
Ous, Jiiii	DB PR	47 35				
Owens, Chris	RB	35	Ohio State	23/0	1971-72	
Owens, Chris Owens, Ritchie						
	RB CB	35 20	Ohio State San Jose State	23/0 11/3	1971-72 2014	
Owens, Ritchie	RB CB DE	35 20 97	Ohio State San Jose State Lehigh	23/0 11/3 24/1	1971-72 2014 2001-02	2007.00
Owens, Ritchie Page, Jarrad	RB CB DE	35 20 97	Ohio State San Jose State Lehigh	23/0 11/3 24/1 53/39	1971-72 2014 2001-02 2006-09	2007-08 1985-90
Owens, Ritchie	RB CB DE	35 20 97	Ohio State San Jose State Lehigh	23/0 11/3 24/1	1971-72 2014 2001-02	2007-08 1985-90
Owens, Ritchie Page, Jarrad Paige, Stephone Paine, Jeff Palewicz, Al	RB CB DE S WR LB LB	35 20 97 44 83 95 57	Ohio State San Jose State Lehigh P UCLA Fresno State Texas A&M Miami (Fla.)	23/0 11/3 24/1 53/39 125/81 26/8 36/0	1971-72 2014 2001-02 2006-09 1983-91 1984-85 1973-75	
Owens, Ritchie Page, Jarrad Paige, Stephone Paine, Jeff Palewicz, Al Palko, Tyler	RB CB DE S WR LB LB QB	35 20 97 44 83 95 57 4	Ohio State San Jose State Lehigh P UCLA Fresno State Texas A&M Miami (Fla.) Pittsburgh	23/0 11/3 24/1 53/39 125/81 26/8 36/0 8/4	1971-72 2014 2001-02 2006-09 1983-91 1984-85 1973-75 2010-11	
Owens, Ritchie Page, Jarrad Paige, Stephone Paine, Jeff Palewicz, Al Palko, Tyler Palmer, Gery	RB CB DE S WR LB LB	35 20 97 44 83 95 57	Ohio State San Jose State Lehigh P UCLA Fresno State Texas A&M Miami (Fla.) Pittsburgh Kansas	23/0 11/3 24/1 53/39 125/81 26/8 36/0	1971-72 2014 2001-02 2006-09 1983-91 1984-85 1973-75	
Owens, Ritchie Page, Jarrad Paige, Stephone Paine, Jeff Palewicz, Al Palko, Tyler Palmer, Gery Palmer, Paul Parker, Anthony	RB CB DE S WR LB LB QB G RB CB	35 20 97 44 83 95 57 4 73 26 41	Ohio State San Jose State Lehigh P UCLA Fresno State Texas A&M Miami (Fla.) Pittsburgh Kansas Temple Arizona State	23/0 11/3 24/1 53/39 125/81 26/8 36/0 8/4 2/2 27/12 2/0	1971-72 2014 2001-02 2006-09 1983-91 1984-85 1973-75 2010-11 1975 1987-88 1991	1985-90
Page, Jarrad Paige, Stephone Paine, Jeff Palewicz, Al Palko, Tyler Palmer, Gery Palmer, Paul	RB CB DE S WR LB LB QB G RB	35 20 97 44 83 95 57 4 73 26	Ohio State San Jose State Lehigh P UCLA Fresno State Texas A&M Miami (Fla.) Pittsburgh Kansas Temple	23/0 11/3 24/1 53/39 125/81 26/8 36/0 8/4 2/2 27/12	1971-72 2014 2001-02 2006-09 1983-91 1984-85 1973-75 2010-11 1975 1987-88	1985-90

Player	Pos.	Jersey(s) Worn	College	GP/GS	Year(s) Played	Year(s) Started
Parker, Kerry	СВ	44	Grambling	15/0	1984	
Parker, Larry	WR	80	Southern California	38/4	1999-01	
Parker, Robert Parker, Ron	RB CB/DB	43 38	Brigham Young Newberry	3/2 64/48	1987 2013-16	2014-16
Parker, Samie	WR	18	Oregon	47/31	2004-07	2005-07
Parks, Nate	T	72	Stanford	1/0	1997	
Parrish, Don	NT	61 72	Pittsburgh	71/51	1978-82	1978-81
Parquet, Jeremy Parten, Ty	T DT	91, 97	Southern Mississippi Arizona	0/0 36/6	2005 1997-00	
Patterson, Dimitri	СВ	22	Tuskegee	20/0	2007-08	
Patton, Marvcus	LB	53	UCLA	64/61	1999-02	1999-02
Paul, Whitney Payton, Eddie	DE/LB KR	53 34	Colorado Jackson State	87/71 14/0	1976-81, 1986 1978	1976-80
Pearson, Aaron	LB	96	Mississippi State	43/19	1986-88	1987-88
Pearson, Barry	WR	85	Northwestern	36/19	1974-76	1975
Pearson, Jayice	СВ	24	Washington	90/27	1986-92	1991
Peay, Francis Pelluer, Steve	T QB	75 11	Missouri Washington	19/10 18/3	1973-74 1989-91	1973
Penn, Chris	WR	81	Tulsa	26/16	1994-96	1996
Pennington, Durwood	K	1	Georgia	3/0	1962	
Perez, Joe	WR CB	12	Murray State	0/0	2000	
Perkins, Horace Perriman, Brett	WR	20 85	Colorado Miami (Fla.)	16/0 5/4	1979 1997	
Perry, Ed	TE	48	James Madison	6/0	2005	
Perry, Michael Dean	DT	95	Clemson	1/0	1997	
Person, Mike	OL CB	68 22	Montana State	0/0 31/31	2016 2015-16	2015-16
Peters, Marcus Peterson, Bill	LB	55	Washington San Jose State	14/9	1975	1975
Peterson, Cal	LB	50	UCLA	43/14	1979-81	1070
Peterson, Todd	K	2	Georgia	27/0	2000-01	2000-01**
Petry, Stan	CB DT	45 75	TCU SMU	34/1 91/89	1989-91	1002.07
Phillips, Joe Pickens, Bruce	CB	39	Nebraska	3/0	1992-97 1993	1992-97
Pietrzak, Jim	C	62	Eastern Michigan	2/0	1987	
Pile, Willie	S	35	Virginia Tech	16/5	2004	
Pimentel, Mickey Pippens, Woodie	LB RB	52 41	California Thiel College	0/0 2/0	2007 1987	
Piscitelli, Sabby	S	42	Oregon State	16/2	2011	
Pitoitua, Ropati	DE	75	Washington State	15/10	2012	2012
Pitts, Frank	WR	25	Southern (La.)	74/33*	1965-71	1968-70
Ply, Bobby Podolak, Ed	DB RB	14 14	Baylor Iowa	73/ 104/66	1962-67 1969-77	1970-74, 1976-77
Poe, Dontari	NT	92	Memphis	78/76	2012-16	2012-16
Pollard, Bernard	S	49	Purdue	48/31	2006-08	2007-08
Pope, Daniel	P	13	Alabama	16/0	1999	1999**
Pope, Leonard Popson, Ted	TE TE	45 48	Georgia Portland State	45/24 25/13	2009-11 1997-98	2009, 2011 1997
Porter, Kevin	S	27	Auburn	76/53	1988-92	1988-91
Porter, Lewis	Е	26	Southern (La.)	5/1	1970	
Potter, Steve	LB	58 05	Virginia Mississippi	16/1	1983	
Powe, Jerrell Powers, Clyde	DL S	95 29	Mississippi Oklahoma	11/1 1/0	2011-13 1978	
Prater, Dean	DĒ	79	Oklahoma State	18/1	1982-83	
Price, Maurice	WR	17	Charleston Southern	0/0	2007-08	
Price, Ricky Pricer, Bill	S FB	35 33	Oklahoma State Oklahoma	9/0 6/	2009-10 1961	
Printers, Casey	QB	7	Florida A&M	0/0	2006	
Proby, Bryan	DT	67	Arizona State	3/0	1995	
Prudhomme, Remi	G	65	Louisiana State	28/0	1968-69	1005.00
Pruitt, Mike Pughsley, Jarrod	RB OL	43 60	Purdue Akron	25/23 2/0	1985-86 2015	1985-86
Pupunu, Alfred	TE	85	Weber State	1/0	1997	
. apana, , oa			Tropol Glato	., 0		
			Q			
Quinn, Brady	QB	9	Notre Dame	10/8	2012	2012
Quinn, Jonathan	QB	12	Middle Tennessee State	e 1/0	2002-03	
			R			
Radecic, Scott	LB	97	Penn State	48/31	1984-86	1985-86
Randle, Ervin	LB	55	Baylor	20/6	1991-92	1992
Ranglin, Rich	OL	67	Central Connecticut St.	0/0	2012	
Ransom, Derrick	DT	95	Cincinnati	56/26	1998-02	2001-02
Rasley, Rocky Rayner, Dave	G K	66 6	Oregon State Michigan State	11/8 10/0	1975 2007	1975 2007**
Reamon, Tommy	RB	21	Missouri	11/4	1976	1976
Reardon, Kerry	СВ	15	Iowa	58/26	1971-76	1975-76

		Jersey(s)			Year(s)	Year(s)
Player	Pos.	Worn	College	GP/GS	Playèd	Started
Rebstock, Pete	WR	6	Colorado State	0/0	2002	0000
Reed, James Reed, Tony	DT RB	92 32	Iowa State Colorado	19/15 56/42	2006-07 1977-80	2006 1977-80
Reese, Allen	DT	97	Kansas State	2/0	2003	
Reese, Jerry	S	31	Oklahoma	21/7	1979-80	1979
Reeves, Jacques Reid, Jah	DB OL	35 75	Purdue UCF	2/1 22/11	2012 2015-16	2015
Reyes, Kendall	DL	98	Connecticut	10/0	2016	2013
Reynolds, Al	G	60	Tarkio	98/	1960-67	1962-64
Rice, Andrew	DŢ	58	Texas Southern	18/	1966-67	1966
Richardson, Barry Richardson, Gloster	T WR	67 30	Clemson Jackson State	48/33 51/28*	2008-11 1967-70	2010-11 1967-69
Richardson, Mike	СВ	23, 30	Notre Dame	11/1	2009-10	
Richardson, Tony	FB	49	Auburn	163/96	1995-05	1999-05
Ricketts, Tom Ricks, Lawrence	G RB	64 42	Pittsburgh Michigan	3/0 17/0	1993 1983-84	
Ricks, Mikhael	WR/TE	85	Stephen F. Austin	17/0	2000-01	
Riley, Victor	Т	66	Auburn	55/52	1998-01	1998-00
Rison, Andre	WŖ	89	Michigan State	45/43	1997-99	1997-99
Roaf, Willie Roberts, Alfredo	T TE	77 87	Louisiana Tech Miami (Fla.)	58/58 48/22	2002-05 1988-90	2002-05 1988, 1990
Robinson, Demarcus	WR	14	Florida	16/0	2016	1000, 1000
Robinson, Dunta	CB	21	South Carolina	8/2	2013	
Robinson, Johnny	S/HB WR	42 14	Louisiana State	164/56*	1960-71 2008	1960-71
Robinson, Kevin Robinson, Mark	S	30	Utah State Penn State	8/0 48/7	1984-87	
Roche, Brian	TĒ	85	San Jose State	4/1	1998	
Rochester, Paul	DT	72	Michigan State	48/	1960-63	1961-63
Rogers, Justin Rogers, Steve	LB T	55 77	SMU Brigham Young	1/0 3/0	2009 1987	
Rogers, Steve	LB	52	Fresno State	75/19	1990-96	1993
Rome, Stan	WR	87	Clemson	42/4	1979-82	
Romeo, Tony	E	80	Florida State	14/	1961	
Roquemore, Durwood Rosdahl, Hatch	CB DE	38 76	Texas A&I Penn State	24/3 28/	1982-83 1964-66	
Rose, Donovan	CB	27	Hampton Institute	7/0	1980	
Ross, Derrick	RB	39	Tarleton State	7/0	2006	
Ross, Kevin	CB DE	31 75	Temple	156/144 1/0	1984-93, 1997 1975	1984-93
Ross, Louis Rourke, Jim	G	75 70	South Carolina State Boston College	64/20	1980-84, 1986	1980, 1984
Routt, Stanford	CB	26	Houston	7/7	2012	,
Rozumek, Dave	LB	55	New Hampshire	45/16	1976-79	1978
Rucker, Keith Rucker, Martin	DT TE	96 83	Ohio Wesleyan Missouri	0/0 0/0	1997 2012	
Rudnay, Jack	Ċ	58	Northwestern	178/171	1970-82	1970-82
Rush, Bob	С	53	Memphis State	47/47	1983-85	1983-85
Russell, KeiVarae Ryan, Sean	CB TE	26 89	Notre Dame Boston College	0/0 10/8	2016 2009	
rtyan, ocan	12	03	Doston Conege	10/0	2003	
			S			
Cadaviali Trav	TE	0.7	Caarria	4.4/4	1001	
Sadowski, Troy Saleaumua. Dan	TE DT	87 97	Georgia Arizona State	14/1 125/117	1991 1989-96	1989-96
Sally, Jerome	NT	70	Missouri	3/2	1988	.000 00
Sampson, Kevin	T	79	Syracuse	16/7	2004-06	4070
Samuels, Tony Sams, B.J.	TE KR	86 30	Bethune-Cookman McNeese State	50/19 3/0	1977-80 2008	1979
Sanders, Clarence	LB	50	Cincinnati	16/1	1978	
Sands, Terdell	DE	91	UT - Chattanooga	0/0	2001	
Sankey, Bishop	RB	30	Washington	0/0	2016	0044.40**
Santos, Cairo Sapp, Benny	K CB	5 20	Tulane Northern Iowa	48/0 56/6	2014-16 2004-07	2014-16**
Savage, Dantrell	RB	29	Oklahoma State	13/0	2008-09	
Saxon, James	RB	21, 45	San Jose State	54/6	1988-91	
Sauerbrun, Todd	P HB	5 10	West Virginia Texas	16/0 13/	2000 1962	2000**
Saxton, James Scanlon, Rich	LB	91	Syracuse	31/0	2004-06	
Schwartz, Geoff	G/T	74	Oregon	16/7	2013	2013
Schwartz, Mitchell	T	71	California	16/16	2016	2016
Scott, Todd Scott, Willie	S TE	47 81	Southwestern Louisiana South Carolina	10/0 72/36	1997 1981-85	1983-84
Seals, George	DT	67	Missouri	24/2	1972-73	1000-04
Sellers, Goldie	DB	20	Grambling	28/6	1968-69	
Sensibaugh, Mike	S QB	20 10	Ohio State Kansas	63/55 9/2	1971-75	1972-75
Seurer, Frank Sharpe, Montique	DT DT	61	Kansas Wake Forest	9/2 5/0	1986-87 2003	
Shaw, Dennis	QB	12	San Diego State	1/0	1978	
Sheffield, Cameron	LB	55	Troy	18/1	2010-12	
Shehee, Rashaan	RB	22	Washington	25/5	1998-99	

Player	Pos.	Jersey(s) Worn	College	GP/GS	Year(s) Played	Year(s) Started
Sherman, Anthony	FB	42	Connecticut	64/19	2013-16	2014
Shields, Billy	T	70	Georgia Tech	2/0	1985	1000.00
Shields, Will Shorthose, George	G WR	68 80	Nebraska Missouri	224/223 3/0	1993-06 1985	1993-06
Siavii, Junior	DT	94	Oregon	26/0	2004-05	
Siglar, Ricky	Т	72	San Jose State	68/50	1993-96, 1998	1993-96
Siler, Brandon	LB	52	Florida	16/4	2011-12	1001.00
Simien, Tracy Simmons, Bob	LB G	54 73	TCU Texas	99/84 88/70	1991-97 1977-83	1991-96 1977-80, 1983
Simmons, Wayne	LB	56	Clemson	20/18	1997-98	1997-98
Simoneau, Mark	LB	99	Kansas State	1/0	2010	
Simons, Keith	DT	72	Minnesota	20/12	1976-77	1976-77
Sims, Ryan Sims, Tom	DT NT	90 95	North Carolina Pittsburgh	59/36 26/0	2002-06 1991-92, 1996	2003-04
Sippio, Bobby	WR	83	Western Kentucky	9/0	2007	
Slaughter, Webster	WR	85, 88	San Diego State	16/7	1995	1995
Smith, Alex	QB	11	Utah	61/61	2013-16	2013-16
Smith, Blane Smith, Chris	S RB	27 47	SMU Notre Dame	3/1 4/3	1987 1986-87	
Smith, Dave	WR	70	Indiana (Pa.)	2/1	1973	
Smith, Fletcher	DB	17	Tennessee Á&I	24/	1966-67	
Smith, Franky	T	72	Alabama A&M	4/2	1980	
Smith, Jeff Smith, Jeff	RB C/G	42 65	Nebraska Tennessee	28/1 30/5	1985-86 1996-99	
Smith, J.J.	RB	22	Kansas State	0/0	1995-99	
Smith, J.T.	WR	86	North Texas State	83/48	1978-84	1979-81
Smith, Kenny	DT	90	Alabama	6/0	2009	
Smith, Khreem	DE	72	Oklahoma State	2/0	2007	2007
Smith, Kolby Smith, Lucious	RB CB	21 23	Louisville Cal State - Fullerton	27/9 16/13	2007-09 1983	2007 1983
Smith, Michael	WR	83	Kansas State	2/0	1992	1300
Smith, Neil	DE	90	Nebraska	138/127	1988-96	1988-96
Smith, Noland	WR	1, 46	Tennessee State	32/0*	1967-69	
Smith, Richard Smith, Sean	WR CB	17 21, 27	Arkansas Utah	4/0 45/44	2004 2013-15	2013-15
Smith, Shaun	DT	90	South Carolina	16/10	2010	2010-13
Smith, Sid	Т	70	Southern California	42/1	1970-72	
Smith, Terrance	LB	48	Florida State	9/2	2016	0000
Smith, Wade Snipes, Angelo	G/T LB	74 52	Memphis West Georgia	31/16 17/8	2008-09 1987-89	2009
Snow, Percy	LB	59	Michigan State	30/16	1990-92	1990
Sorensen, Daniel	S	49	BYU	41/1	2014-16	4070.05
Spani, Gary Spann, Gary	LB LB	59 94	Kansas State TCU	124/89 2/1	1978-86 1987	1978-85
Spears, Marcus	T	70	Northwestern (La.) State		1997-03	2001
Spikes, Jack	FB/K	30	TCU	51/	1960-64	1960-61, 1964
Square, Damion Stallings, Tre	DE G	98 61	Alabama Mississippi	0/0 1/0	2014 2006-07	
Stams, Frank	LB	55	Notre Dame	1/0	1995	
Stanzi, Ricky	QB	13	Iowa	0/0	2011	
Stargell, Tony	CB	45 72	Tennessee State Ohio State	8/4 6/0	1996	
Staysniak, Joe Stedman, Troy	G LB	94	Washburn	5/0	1992 1988	
Stein, Bob	LB	66	Minnesota	50/2	1969-72	
Steinfeld, Al	C	69	C.W. Post	7/0	1982	1007 7044
Stenerud, Jan Stensrud, Mike	K NT/DE	3 67	Montana State Iowa State	186/0 13/5	1967-79 1988	1967-79**
Stephens, Hal	DE	92	Eastern Carolina	1/0	1985	
Stephens, John	RB	21	Northwestern (La.) State		1993	
Stephens, Santo	LB	53	Temple	16/0	1993	
Stephenson, Donald Stevens, Matt	T/OL QB	79 1	Oklahoma UCLA	60/21 3/2	2012-15 1987	
Still, Art	DE	67	Kentucky	136/133	1978-87	1978-87
Stills, Gary	LB/DE	55, 56	West Virginia	87/1	1999-05	
Stockemer, Ralph Stone, Jack	RB T	21 70	Baylor Oregon	2/0 14/	1987 1960	
Story, Bill	Ğ	62	Southern Illinois	14/2	1975	
Stover, Smokey	LB	35	Northeast Louisiana	98/	1960-66	1960-61
Stowers, Tommie	RB	48	Missouri	1/0	1994	1006 00**
Stoyanovich, Pete Strada, John	K TE	10 87	Indiana William Jewell	69/0 11/0	1996-00 1974	1996-99**
Stradford, Troy	RB	25	Boston College	10/0	1974	
Stroud, Morris	TE	88	Clark	69/49	1969-74	1970-74
Stryzinski, Dan	P	4	Indiana	32/0	2001-02	2001-02**
Studebaker, Andy Studdard, Les	DE/LB C	96 64	Wheaton Texas	70/8 9/2	2008-12 1982	
Succop, Ryan	K	6	South Carolina	80/0	2009-13	2009-13**
Sullivan, Kent	Р	10	California Lutheran	1/0	1992	
Supernaw, Phillip Surtain, Patrick	TE CB	89 23	Ouachita Baptist Southern Mississippi	2/1 55/49	2014 2005-08	2005-07
Cartain, Father	OD	20	Coddiciti Mississippi	30/-13	2000-00	2000 01

Player Svitek, Will Swanson, Pete Swink, Jim Swoopes, Patrick Szott, Dave	G/T 7 HB 2 NT 6		GP/GS 16/4 0/0 5/ te 4/0 143/135	Year(s) Played 2005-07 1998 1960 1991 1990-00	Year(s) Started
		7	T		
Tait, John	Т 7	76 Brigham Young	75/66	1999-03	2000-03
Talton, Ken Tamm, Ralph Tanney, Alex Tate, Willy Taylor, Herb	G 6 QB TE 8 T 6	Cornell West Chester Monmouth (III.) Oregon TCU	2/0 48/0 0/0 1/0 18/1	1980 1997-99 2012 1998 2007-08	
Taylor, Jay Taylor, Kitrick Taylor, Otis Taylor, Roger	WR 8	27 San Jose State 32 Washington Sta 39 Prairie View 76 Oklahoma State	ate 16/0 130/69*	1993-95 1988 1965-75 1981	1966-74
Taylor, Steve Terrell, Marvin Terry, Chris	S 4 G 6 T 6	Kansas Mississippi Go Georgia	14/13 38/ 18/8	1976 1960-63 2006-07	1962-63 2007
Terry, Doug Thigpen, Tyler Thomas, Bill Thomas, Carlton Thomas, Charlie Thomas, Chris	CB 3 RB 4	32 Kansas 4 Coastal Carolin 13 Boston College 88 Elizabeth City S 19 Tennessee Stat 27 Cal Poly - San Li	14/0 State 4/2 te 7/0	1992-95 2007-09 1974 1987 1975 2001	1993 2008
Thomas, De'Anthony Thomas, Derrick Thomas, Emmitt Thomas, Gene Thomas, Jewerl	LB 5 CB 7 FB 4 RB 3	Oregon Alabama Bishop College Florida A&M San Jose State	34/4 169/158 181/148* 28/ 10/1	2014-16 1989-99 1966-78 1966-67 1983	1989-99 1967-78
Thomas, Ken Thomas, Pat Thomas, Robb Thomas, Todd Thompson, Arland Thompson, Bennie	LB & S & S & S	North Carolina Oregon State North Dakota Baylor Grambling	State 16/9 39/25 15/0 3/3 32/0	1983 2007-08 1989-91 1981 1987 1992-93	2008 1990-91
Thompson, Del Thompson, Ernie Thompson, Leroy Thornbladh, Bob Thorp, Don Thorpe, Craphonso Thorpe, Neiko Threats, Jabbar	RB 4 RB 4 LB 5 DE 7 WR 7 DB 3	Texas - El Paso Indiana Penn State Michigan Illinois Porida State Auburn Michigan State	16/2 16/0 14/0 3/0 0/0 9/0 0/0	1982 1993 1995 1974 1988 2005 2012 2002	
Tolliver, Billy Joe Tongue, Reggle Toribio, Anthony Trahan, John Travis, Ross Traylor, Keith Trosch, Gene Truluck, R-Kal	WR 8 TE 8 DT 9 DE 7 DE 9	Carson-Newma Southern Califo Penn State Central Oklahor Miami (Fla.) SUNY Cortland	ornia 3/3 6/3 ma 31/1 27/0* 20/0	1997 1996-99 2010, 2012-13 1987 2016 1995-96 1967-69 2002-03	1997-99
Tucker, Verran Turley, Kyle Tyler, Tank Tynes, Lawrence Tyrer, Jim	T 7 DT 9 K	California California Can Diego State California Can Diego State California Cal		2010 2006-07 2007-09 2004-06 1961-73	2006 2008 2004-06** 1962-73
		L	J		
Upshaw, Marvin Urban, Jerheme		Trinity Trinity	67/60 6/1	1970-75 2010-11	1971-75
		V	/		
Valerio, Joe Vanover, Tamarick Van Pelt, Alex Vaughn, Jon Vickerson, Kevin Villa, Danny Vitali, Mark	WR 8 QB 7 RB 2 DT 9	Pennsylvania Florida State Pittsburgh Michigan Michigan State Arizona State Purdue	61/4 70/6 0/0 3/0 15/1 59/3 0/0	1991-95 1995-99 1993 1994 2014 1993-96 1977	1996
Vlasic, Mark Vrabel, Mike	QB ´	lowa Ohio State	6/1 30/30	1991-92 2009-10	2009-10

Player	Pos.	Jersey(s) Worn	College	GP/GS	Year(s) Played	Year(s) Started
			W			
Wade, Bobby	WR	80	Arizona	12/6	2009	
Wade, Charlie	WR	84	Tennessee State	5/0	1977	
Waldron, Dustin	Т	68	Portland State	0/0	2013	
Waldrop, Rob	DT	98	Arizona	3/0	1994	
Walden, Erik	LB	52	Middle Tennessee State		2008	
Walker, Bracy	S	40, 27	North Carolina	56/1	1994, 1998-01	1004 1006
Walker, Derrick Walker, James	TE LB	82 54	Michigan Kansas State	58/28 4/2	1994-97 1983	1994, 1996
Walker, John	DT	98	Nebraska - Omaha	3/2	1987	
Walker, Vance	DT	99	Georgia Tech	16/2	2014	
Walker, Wayne	K	68	Northwestern Louisiana	4/0	1967	1967**
Wallace, Steve	T	70, 74	Auburn	10/0	1997	
Walls, Lenny	CB LB	35 97	Boston College Eastern Illinois	16/2 3/0	2006	
Walters, Pierre Walters, Rod	G	76	lowa	52/7	2009 1976, 1978-80	
Walton, Riley	TE	88	Tennessee State	2/0	1987	
Walton, Wayne	G/T	72	Abilene Christian	23/1	1973-74	
Ward, LaShaun	WR	84	California	1/0	2003	
Ware, Spencer	FB/RB	32	LSU	25/16	2015-16	2016
Warfield, Eric	CB	44	Nebraska	115/77	1998-05	2001-05
Warner, Charley Washington, Brian	DB S	25 29. 48	Prairie View Nebraska	19/ 31/31	1963-64 1995-96	1995-96
Washington, Charles	DB	29, 46 46	Cameron	22/1	1990-91	1995-90
Washington, Dewayne	CB	30	North Carolina State	16/1	2005	
Washington, Donald	S/CB	20, 27	Ohio State	32/5	2009-11	
Washington, Thomas	DT	64	Winston-Salem St.	0/0	2000	
Washington, Tim	CB	42	Fresno State	1/0	1982	
Washington, Tavares	G G	65 54	Florida North Texas	2/0 163/149	2008	2001 10
Waters, Brian Watkins, Rokevious	DT	69	South Carolina	4/1	2000-10 2013	2001-10
Watson, Tim	S	26	Howard	9/0	1993-95	
Weatherford, Steve	P	6	Illinois	2/0	2008	
Weathers, Clarence	WR	80	Delaware State	11/0	1989	
Webb, Jeff	WR	80	San Diego State	31/3	2006-08	
Webster, David	DB	21	Prairie View	28/	1960-61	1960-61
Webster, Mike Welbourn, John	C T	53 76	Wisconsin California	25/23 47/39	1989-90 2004-07	1989-90 2004-05, 2007
Werner, Clyde	LB	54	Washington	63/4	1970-74, 1976	2004-03, 2007
Wesley, Greg	S	25	Arkansas - Pine Bluff	118/103	2000-07	2000-06
Wesson, Ricky	CB	25	SMU	14/0	1977	
West, Charcandrick	RB	35	Abilene Christian	36/11	2014-16	2015
West, Lyle	S	30	San Jose State	29/2	2002-03	1070
West, Robert Wetzel, Ron	WR TE	26 87	San Diego State Arizona State	19/5 16/0	1972-73 1983	1972
Whitaker, Danta	TE	82	Mississippi Valley State	16/3	1990	
White, D.J.	CB	24	Georgia Tech	11/0	2016	
White, Ted	QB	7	Howard	0/0	1999	
White, Walter	TE	88	Maryland	63/37	1975-79	1977-78
White, William	S	35	Ohio State	43/21	1994-96	1994
Whitehurst, David Whitmore, David	QB S	15 41	Furman Stephen F. Austin	0/0 18/16	1984 1993-94	1993-94
Wickert, Tom	G	66	Washington State	5/0	1977	1333-34
Wiegmann, Casey	Č	62	lowa	143/143		2001-07, 2010-11
Wilkerson, Jimmy	DE	96	Oklahoma	72/5	2003-07	
Willard, Jerrott	LB	57	California	1/0	1998	
Williams, Brett	T	74	Florida State	5/0	2003-04	
Williams, Chandler Williams, Dan	WR DE	8 92	Florida International Toledo	0/0 42/25	2010 1997, 1999-01	1999-00
Williams, Demorrio	LB	53	Nebraska	60/22	2008-11	2009
Williams, Harvey	RB	22, 44	Louisiana State	35/7	1991-93	
Williams, Jerrol	LB	44	Purdue	6/0	1994	
Williams, Javarris	RB	40	Tennessee State	4/0	2009	
Williams, Jermaine	FB	43	Houston	11/2	2001	
Williams, Kyle Williams, Lawrence	WR WR	19 40	Arizona State Texas Tech	1/0 18/5	2013 1976-77	1977
Williams, Leon	LB	57	Miami (Fla.)	4/0	2012	1911
Williams, Mike	RB/TE	80	New Mexico	33/14	1979-81	1980
Williams, Nick	DL	98	Samford	21/0	2014-16	
Williams, Robert	CB	40	Baylor	0/0	1993	
Williams, Robert	CB	46, 29	North Carolina	17/1	1998-99	
Williams, Sammy Williams, Stephen	T DT	72 70	Oklahoma NW Missouri State	1/0 11/0	1999	
Williams, Tyrone	DE/DT	90,96	Wyoming	11/0 17/0	2006 2000-01	
Williamson, Fred	DB	24	Northwestern	37/	1965-67	1965-66
Willis, Donald	G	60	North Carolina A&T	59/6	2000-04	
Wilson, Albert	WR	12	Georgia State	42/19	2014-16	2015
Wilson, Eddie	QB/P	12	Arizona	42/1	1962-64	1962**

Player Wilson, Jerrel Wilson, Kris Wilson, Mike Wilson, Ramik Witzman, Bryan Winchester, James Winston, Eric Winters, Frank Wolf, James Wood, Duane Woodard, Ray Wooden, Terry Woods, Jerome Word, Barry Word, Mark Worthen, Naz Wright, Elmo Wright, Felix Wyatt, Kevin Wylie, Devon	Pos. PTE/FBGLBTLSTG/CDTDBELBSRDEWRSSCBWR	Jersey(s) Worn 44 84 67 53 70 41 74 65 73 48 70 90 21, 31 23 67 84 17 24 23 19	College Southern Mississippi Pittsburgh Dayton Georgia South Dakota State Oklahoma Miami (Fla.) Western Illinois Prairie View Oklahoma State Texas Syracuse Memphis Virginia Jacksonville State North Carolina State Houston Drake Arkansas Fresno State	GP/GS 203/0 49/23 4/0 21/13 11/0 32/0 16/16 32/6 14/7 65/ 6/0 15/8 128/105 44/17 6/0 19/1 45/38 0/0 3/0 6/1	Year(s) Played 1963-77 2004-07 1975 2015-16 2016 2015-16 2012 1990-91 1976 1960-64 1987 1997 1996-05 1990-92 1999 1989-90 1971-74 1993 1987 2012	Year(s) Started 1963-77** 2006-07 2016 2012 1990 1976 1960-64 1997 1997-01, 2003-04 1992
rryne, Bevon		10	Y	3 / 1	2012	
Yakavonis, Ray Young, Michael Young, Wilbur	NT WR DE	92 85 99	East Stroudsburg State UCLA William Penn	2/0 2/0 94/70	1983 1994 1971-77	1972-77
			Z			
Zamberlin, John Zaruba, Carroll Zombo, Frank	LB DB LB	61 46 51	Pacific Lutheran Nebraska Central Michigan	22/10 7/ 64/18	1983-84 1960 2013-16	1984

^{*}Only includes starts dating back to '68.

Notes: The Chiefs All-Time Roster includes all players who were on the active roster for at least one regular season game or playoff contest. Games Played/Games Started reflects regular season games only. It also includes players who accrued at least one season as a member of a reserve or injury list. The one exception to this criteria is RB Stone Johnson, who had his number 33 retired after suffering a fatal injury in a '63 preseason contest. Jersey numbers refer to those numbers worn only in regular season or postseason play.

^{**}Regular kicker or punter during that period.

ALL-TIME ROSTER BY COLLEGES

Players listed on the Chiefs all-time roster have been produced by 287 different colleges and universities.

Abilene Christian 3	Fresno State5	Morris Brown 2	Stephen F. Austin 3
Air Force1	Frostburg State 1	Mt. San Antonio JC1	SUNY - Cortland 1
Akron	Furman2	Murray State1	Syracuse7
Alabama	Gardner-Webb 1	Nebraska 17	Tampa3
Alabama A&M 2	Georgia13	Nebraska - Omaha2	Tarkio 1
Albany2	Georgia State1	Nevada3	Tarleton State 1
Alcorn State 3	Georgia Tech 8	New Hampshire 1	<u>T</u> CU
Appalachian State2	Graceland (lowa) 1	New Mexico 3	Temple 6
Arizona9	Grambling13	New Mexico State 3	Tennessee
Arizona State 18	Grand Valley State 1	Newberry 1	Tennessee - Chattanooga1
Arkansas	Hampton2	Nicholls State3	Tennessee State 14
Arkansas - Pine Bluff4	Hastings 1	North Alabama1	Texas
Arkansas State1	Hawaii	North Carolina 12	Texas - Arlington 1
Auburn	Heidelberg 1	North Carolina A&T 1	Texas A&M9
			Texas A&M - Commerce . 2
Azusa Pacific 1	Henderson State 1	North Carolina Central 2	
Ball State 1	Holy Cross 3	North Carolina State6	Texas A&M - Kingsville 4
Baylor14	Houston	North Dakota 1	Texas Southern 6
Bethune-Cookman2	Howard	North Dakota State2	Texas State 1
Bishop College1	Howard Payne 1	North Texas 5	Texas Tech9
Boise State1	Humboldt State 2	Northeast Louisiana2	Thiel College 1
Boston College8	Idaho	Northern Arizona 3	Toledo 2
Boston University 2	Idaho State3	Northern Colorado 2	Trinity 2
		Northern Illinois 2	
Bowling Green	Illinois7		<u>Troy</u>
Brigham Young9	Illinois State 2	Northern Iowa1	Truman State 1
Cal Poly San Luis Obispo .1	Indiana 5	Northern Michigan 1	Tulane 4
Cal State Fullerton4	Indiana (Pa.)3	Northern State 1	Tulsa 4
Cal State Long Beach .1	lowa	Northwestern 6	Tusculum
Cal State Northridge1	Iowa State5	Northwestern (La.) State 3	Tuskegee 1
California	Itawamba J.C 1	Northwestern Louisiana1	UAB1
California (Pa.) 2	Jackson State5	Notre Dame 24	U.S. International1
California Lutheran1	Jacksonville State (Ala.)2	NW Missouri St 1	UCLA
Cameron	James Madison 2	Ohio State	UNLV
Carson-Newman 2	Kansas16	Ohio Wesleyan1	USC
Central Arkansas 1	Kansas State 17	Oklahoma19	Utah
Central Connecticut State .1	Kent State2	Oklahoma State8	Utah State 9
Central Florida 4	Kentucky 4	Oregon	UTEP 5
Central Michigan 3	Knoxville1	Oregon State 12	Valdosta State 1
Central Oklahoma1	Lamar 1	Ouachita Baptist1	Vanderbilt3
Central State (Ohio)1	Lehigh1	Pacific1	Virginia Union1
Charleston Couthorn 1			
Charleston Southern1	Linfield	Pacific Lutheran1	Virginia
Chico State	LIU - Post 1	Palomar 1	Virginia Tech3
Cincinnati 9	Louisiana Lafayette2	Paul Quinn1	Wake Forest6
Clark1	Louisiana State	Penn State17	Washburn1
Clemson	Louisiana - Monroe4	Pennsylvania 1	Washington 11
Coastal Carolina 1	Louisiana Tech 1	Pittsburgh14	Washington State8
Colgate3	Louisville 5	Pittsburg State 1	Weber State1
Colorado	Maine	Portland State2	West Alabama 1
Colorado State 2	Marshall 3	Prairie View8	West Chester2
	Maishall		
Colorado State - Pueblo .1	Maryland8	Princeton 1	West Georgia1
Columbia (N.Y.) 1	Massachusetts 1	Purdue	West Texas A&M 2
Concordia`(Canada)1	McGill	Rhode Island 1	West Virginia 5
Concordia (Minn.) 1	McNeese State2	Rice	Western Carolina 1
			Western Illinois1
Connecticut	Memphis7	Richmond	
Cornell	Miami (Fla.) 19	Rocky Mountain 1	Western Kentucky 1
Culver-Stockton 1	Miami (Ohio.) 2	Rutgers5	Western Michigan 1
Dartmouth 1	Michigan16	Samford 1	Western Oregon1
Dayton	Michigan State14	Sam Houston2	Wheaton1
Delaware	Mid-America Nazarene 1	San Diego State7	Whitworth (WA) 1
Delaware State 1	Middle Tennessee State .3	San Francisco 1	William & Mary1
Drake	Milton 1	San Jose State 15	William Jewell 1
Duke2	Minnesota8	Santa Clara2	William Penn1
East Carolina 2	Minnesota - Duluth 1	Shepherd	Winston-Salem State1
East Stroudsburg State1	Mississippi 8	South Carolina 7	Wisconsin4
Eastern Carolina 3	Mississippi Delta J.C1	South Carolina State2	Wisconsin - La Crosse 1
Eastern Illinois 2	Mississippi State7	South Dakota State1	Wisconsin - Milwaukee .1
	Mississippi State /		
Eastern Kentucky 3	Mississippi Valley State 2	South Florida	Wyoming1
Eastern Michigan3	Missouri	Southeast Louisiana1	Yale2
Elizabeth City State2	Missouri State 1	Southeast Missouri1	Youngstown State 1
Emporia State 2	Missouri Valley College 1	Southern5	=
Florida	Monmouth (III.)1	Southern Illinois 2	
Florida A&M 4	Montana State 2	SMU13	
Florida International1	Morehead State 1	Southern Miss 8	
Florida State 14	Morgan State 2	Stanford	
	-		

ALL-TIME NUMERICAL ROSTER



Player	Pos.	Year(s)	Player	Pos.	Year(s)
	#1		Williams, Chandler	WR	2010
Adamle, Mike	RB	1971-72		#9	
Grupp, Bob Moon, Warren	P QB	1979-81 1999-00	Baker, Jason	P	2003-04
Pennington, Durwood	K	1962	Bentley, Scott Bray, Tyler	K QB	1999 2013-16
Smith, Noland	WR	1967-69	Carlson, Dean	QB	1972-74
Stevens, Matt Tynes, Lawrence	QB K	1987 2004-06	Jones, Reggie	WR	1997
Tyrics, Lawrence		2004-00	Kenney, Bill Novak, Nick	QB K	1979-88 2008
OL	#2	1000	Quinn, Brady	QB	2012
Clements, Tom Colquitt, Dustin	QB P	1980 2005-16		#10	
Elliott, Lin	K	1994-95	Beathard, Pete	QB	1964-67, 1973
Goodbum, Kelly	P	1987-90	Copper, Terrance	WR	2009-12
Murray, Eddie Peterson, Todd	K K	1992 2000-01	Daniel, Chase	QB	2013-15
		2000-01	Elkins, Mike Green, Trent	QB QB	1989-90 2001-06
	- Retired	1001	Hagans, Maurice	WR	2008
Agajanian, Ben Stenerud, Jan	К К	1961 1967-79	Hill, Tyreek Livingston, Mike	WR QB	2016 1968-79
	#4		Saxton, James	HB	1962
Barker, Bryan	Р	1990-93	Seurer, Frank Stoyanovich, Pete	QB K	1986-87 1996-00
Foles, Nick	QB	2016	Sullivan, Kent	P	1990-00
Fuller, Steve	QB	1979-82	Van Pelt, Alex	QB	1993
Hamrick, James Murphy, Nick	K P	1987 2004		#11	
Palko, Tyler	QB	2010-11	Adams, Tony	QB	1975-78
Stryzinski, Dan	P	2001-02	Bellamy, Josh	WR	2012
Tanney, Alex Thigpen, Tyler	QB QB	2012 2007-09	Chambers, Chris	WR WR	2009-10
ringpen, ryie.	#5	200. 00	Douglas, Dameane Gagliano, Bob	QB	2003 1981-83
Aguier Leuie	# 5 P	1004.00	Grbac, Elvis	QB	1997-00
Aguiar, Louie Barth, Connor	K	1994-98 2008	Horne, Jeremy	WR	2010-11
Carney, John	K	2007	Huard, Damon Hudson, Doug	QB QB	2004-08 1987
Cheek, Steve	P P	2004	Jones, Reggie	WR	1997, 2001
Colbert, Lewis deBruijn, Case	P	1986-87 1982	Osiecki, Sandy	QB QB	1984 1989-91
McCann, Jim	Р	1975	Pelluer, Steve Smith, Alex	QB QB	2013-16
Santos, Cairo Sauerbrun, Todd	K P	2014-16 2000		#12	
Sauerbrun, Todd	·	2000	Baker, Jon	π I Z K	1999
A 11 II	#6	1000.05	Croyle, Brodie	QB	2006-10
Arnold, Jim Cook, Kenny	P WR	1983-85 2016	Espinoza, Alex	QB	1987
McVea, Warren	RB	1969-73	Flores, Tom Gannon, Rich	QB QB	1969 1995-98
Rayner, Dave	K	2007	Hill, Jim	DB	1966
Rebstock, Pete Succop, Ryan	WR K	2002 2009-13	Jaynes, Dave	QB	1974
Vitali, Mark	QB	1977	Perez, Joe Quinn, Jonathan	WR QB	2000 2002-03
Weatherford, Steve	Р	2008	Shaw, Dennis	QB	1978
	#7		Stanzi, Ricky	QB	2012
Andrusyshyn, Zenon	Р	1978	Thorpe, Craphonso Wilson, Albert	WR WR	2005 2014-16
Cassel, Matt	QB	2009-12	Wilson, Eddie	QB/P	1962-64
Germaine, Joe Gossett, Jeff	QB P	2001 1981-82		#13	
Husted, Michael	K	2002	Bono, Steve	QB	1995-96
Huarte, John	QB	1969-71	Clark, Wayne	QВ	1975
Jaworski, Ron Medlock, Justin	QB K	1989 2007	Pope, Daniel	P	1999
Murray, Aaron	QB	2014-15	Stanzi, Ricky Thomas, De'Anthony	QB RB/WR	2011 2014-16
Nott, Mike	QB	1976	Vlasic, Mark	QB	1991-92
Printers, Casey White, Ted	QB QB	2006 1999		#14	
		1000	Blackledge, Todd	QB	1983-87
Anderson Merten	#8	2002.02	Blundin, Matt	QB	1992-95
Andersen, Morten Gray, Quinn	K QB	2002-03 2008	Enis, Hunter Greene, Tom	QB QB	1960 1961
Greene, David	QB	2007	Hall, Chad	WR	2013
Lowery, Nick	K QB	1980-93 2011	Jackson, Curtis	WR	2002-03
Orton, Kyle Tolliver, Billy Joe	QB QB	1997	Lawrence, Quinten McManus, Danny	WR QB	2009-10 1988
• •			I Momanus, Danny	עט	1300

			1		
Player	Pos.	Year(s)	Player	Pos.	Year(s)
Ply, Bobby	DB	1962-67	Murray, Eric	СВ	2016
Podolak, Ed	RB	1969-77	Reamon, Tommy	RB	1976
Robinson, Demarcus		2016	Robinson, Dunta	CB	2013
Robinson, Kevin	WR	2008	Saxon, James Smith, Kolby	RB RB	1988-91 2007-09
	#15		Smith, Sean	CB	2014-15
Breaston, Steve	WR	2011-12	Stephens, John	RB	1993
Collins, Todd	QB	1998-05	Stockemer, Ralph	RB	1987
Duncan, Randy Gutierrez. Matt	QB QB	1961	Vaughn, Jon	RB DB	1994
Jenkins. A.J.	WR	2009 2013-14	Webster, David Woods, Jerome	S	1960-61 1996-05
Lee, Jacky	QB	1967-69	170040, 00.0		.000
Longmire, Sam	DB	1967-68		#22	
Martin, Ingle Matthews, Steve	QB QB	2008 1994-96	Bookman, John Brown, Dee	DB RB	1960 2005-06
Mercer, Mike	QБ К	1966	Carter, Perry	CB	1995
Reardon, Kerry	СВ	1971-76	Cocroft, Sherman	S	1985-87
Tucker, Verran	WR	2010	Grow, Monty	S	1994
Whitehurst, David	QB	1984	Hagy, John	S RB	1991 1976
#1	6 - Retire	d	Harrison, Glynn Jakes, Van	DB	1983-84
Dawson, Len	QB	1962-75	Marshall, Larry	DB	1972-73, '78
	#17		McClellion, Central	CB	2002
Avery, Donnie	WR	2013-14	McCleon, Dexter McCluster, Dexter	CB WR	2003-05 2010-13
Barnes, Pat	WR QB	2013-14 1997	McKnight, Joe	RB	2010-13
Conley, Chris	ŴŔ	2015-16	McKnight, Ted	RB	1977-81
Curtis, Kevin	WR	2010	Mitchell, Willie	DB	1964-71
DeBerg, Steve Gehrke, Jack	QB WR	1988-91 1968	Morris, Donnie Joe Patterson, Dimitri	RB CB	1974 2007-08
Krieg, Dave	QB	1992-93	Peters, Marcus	CB	2015-16
Long, Lance	WR	2009	Shehee, Rashaan	RB	1998-99
Murphy, Yo	WR	2002	Smith, J.J.	RB	1995-96
Price, Maurice Smith, Fletcher	WR DB	2007-08 1966-67	Williams, Harvey	RB	1991-93
Smith, Richard	WR	2004		#23	
Wright, Elmo	WR	1971-74	Blaylock, Derrick	RB	2001-04
#1	8 - Retire	d	Coan, Bert	RB	1963-68 2008-09
					7008-09
			Colclough, Ricardo	CB WR	
Flynn, Don Grbac, Elvis	DB QB	1960-61 1997-00	Dickerson, Ron Gaines, Phillip	WR CB	1993-94 2014-16
Flynn, Don Grbac, Elvis LaChapelle, Sean	DB QB WR	1960-61 1997-00 1996	Dickerson, Ron Gaines, Phillip Gant, Earl	WR CB RB	1993-94 2014-16 1979-80
Flynn, Don Grbac, Elvis LaChapelle, Sean Parker, Samie	DB QB WR WR	1960-61 1997-00 1996 2004-07	Dickerson, Ron Gaines, Phillip Gant, Earl Gray, Carlton	WR CB RB CB	1993-94 2014-16 1979-80 1999-00
Flynn, Don Grbac, Elvis LaChapelle, Sean	DB QB WR WR CB	1960-61 1997-00 1996	Dickerson, Ron Gaines, Phillip Gant, Earl Gray, Carlton Hadley, David	WR CB RB CB CB	1993-94 2014-16 1979-80 1999-00 1970-72
Flynn, Don Grbac, Elvis LaChapelle, Sean Parker, Samie	DB QB WR WR	1960-61 1997-00 1996 2004-07	Dickerson, Ron Gaines, Phillip Gant, Earl Gray, Carlton	WR CB RB CB	1993-94 2014-16 1979-80 1999-00
Flynn, Don Grbac, Elvis LaChapelle, Sean Parker, Samie Thomas, Emmitt	DB QB WR WR CB #19	1960-61 1997-00 1996 2004-07 1966-78	Dickerson, Ron Gaines, Phillip Gant, Earl Gray, Carlton Hadley, David Hill, Greg Johnson, Clyde Keyes, Leroy	WR CB RB CB CB CB RB	1993-94 2014-16 1979-80 1999-00 1970-72 1984-88 1997 1973
Flynn, Don Grbac, Elvis LaChapelle, Sean Parker, Samie Thomas, Emmitt Davidson, Cotton Maclin, Jeremy	DB QB WR WR CB #19 QB/P WR	1960-61 1997-00 1996 2004-07 1966-78 1960-61 2015-16	Dickerson, Ron Gaines, Phillip Gant, Earl Gray, Carlton Hadley, David Hill, Greg Johnson, Clyde Keyes, Leroy Lewis, Kendrick	WR CB RB CB CB CB RB S	1993-94 2014-16 1979-80 1999-00 1970-72 1984-88 1997 1973 2010-13
Flynn, Don Grbac, Elvis LaChapelle, Sean Parker, Samie Thomas, Emmitt Davidson, Cotton Maclin, Jeremy Montana, Joe	DB QB WR WR CB #19 QB/P WR QB	1960-61 1997-00 1996 2004-07 1966-78 1960-61 2015-16 1993-94	Dickerson, Ron Gaines, Phillip Gant, Earl Gray, Carlton Hadley, David Hill, Greg Johnson, Clyde Keyes, Leroy Lewis, Kendrick Richardson, Mike	WR CB RB CB CB CB CB CCB CCB CCB CCB CCB	1993-94 2014-16 1979-80 1999-00 1970-72 1984-88 1997 1973 2010-13 2009-10
Flynn, Don Grbac, Elvis LaChapelle, Sean Parker, Samie Thomas, Emmitt Davidson, Cotton Maclin, Jeremy	DB QB WR WR CB #19 QB/P WR	1960-61 1997-00 1996 2004-07 1966-78 1960-61 2015-16	Dickerson, Ron Gaines, Phillip Gant, Earl Gray, Carlton Hadley, David Hill, Greg Johnson, Clyde Keyes, Leroy Lewis, Kendrick	WR CB RB CB CB CB RB S	1993-94 2014-16 1979-80 1999-00 1970-72 1984-88 1997 1973 2010-13
Flynn, Don Grbac, Elvis LaChapelle, Sean Parker, Samie Thomas, Emmitt Davidson, Cotton Maclin, Jeremy Montana, Joe Williams, Kyle	DB QB WR WR CB #19 QB/P WR QB WR WR	1960-61 1997-00 1996 2004-07 1966-78 1960-61 2015-16 1993-94 2013	Dickerson, Ron Gaines, Phillip Gant, Earl Gray, Carlton Hadley, David Hill, Greg Johnson, Clyde Keyes, Leroy Lewis, Kendrick Richardson, Mike Smith, Lucious Surtain, Patrick Swink, Jim	WR CB RB CB CB CB CB CB RB CB RB HB	1993-94 2014-16 1979-80 1999-00 1970-72 1984-88 1997 1973 2010-13 2009-10 1983 2005-08
Flynn, Don Grbac, Elvis LaChapelle, Sean Parker, Samie Thomas, Emmitt Davidson, Cotton Maclin, Jeremy Montana, Joe Williams, Kyle Wylie, Devon	DB QB WR WR CB #19 QB/P WR QB WR WR	1960-61 1997-00 1996 2004-07 1966-78 1960-61 2015-16 1993-94 2013 2012	Dickerson, Ron Gaines, Phillip Gant, Earl Gray, Carlton Hadley, David Hill, Greg Johnson, Clyde Keyes, Leroy Lewis, Kendrick Richardson, Mike Smith, Lucious Surtain, Patrick Swink, Jim Word, Barry	WR CB RB CB CB CB CB CB RB CB CB RB RB RB	1993-94 2014-16 1979-80 1999-00 1970-72 1984-88 1997 1973 2010-13 2009-10 1983 2005-08 1960 1990-92
Flynn, Don Grbac, Elvis LaChapelle, Sean Parker, Samie Thomas, Emmitt Davidson, Cotton Maclin, Jeremy Montana, Joe Williams, Kyle	DB QB WR WR CB #19 QB/P WR QB WR WR	1960-61 1997-00 1996 2004-07 1966-78 1960-61 2015-16 1993-94 2013	Dickerson, Ron Gaines, Phillip Gant, Earl Gray, Carlton Hadley, David Hill, Greg Johnson, Clyde Keyes, Leroy Lewis, Kendrick Richardson, Mike Smith, Lucious Surtain, Patrick Swink, Jim	WR CB RB CB CB CB CB RB S CB CB CB CB CB	1993-94 2014-16 1979-80 1999-00 1970-72 1984-88 1997 1973 2010-13 2009-10 1983 2005-08
Flynn, Don Grbac, Elvis LaChapelle, Sean Parker, Samie Thomas, Emmitt Davidson, Cotton Maclin, Jeremy Montana, Joe Williams, Kyle Wylie, Devon Cherry, Deron Draughn, Shaun Hall, Dante	DB QB WR WR CB #19 QB/P WR QB WR WR FB/WR	1960-61 1997-00 1996 2004-07 1966-78 1960-61 2015-16 1993-94 2013 2012	Dickerson, Ron Gaines, Phillip Gant, Earl Gray, Carlton Hadley, David Hill, Greg Johnson, Clyde Keyes, Leroy Lewis, Kendrick Richardson, Mike Smith, Lucious Surtain, Patrick Swink, Jim Word, Barry Wyatt, Kevin	WR CB RB CB	1993-94 2014-16 1979-80 1999-00 1970-72 1984-88 1997 1973 2010-13 2009-10 1983 2005-08 1960 1990-92 1987
Flynn, Don Grbac, Elvis LaChapelle, Sean Parker, Samie Thomas, Emmitt Davidson, Cotton Maclin, Jeremy Montana, Joe Williams, Kyle Wylie, Devon Cherry, Deron Draughn, Shaun Hall, Dante Hunt, Bobby	DB QB WR WR CB #19 QB/P WR QB WR WR RB	1960-61 1997-00 1996 2004-07 1966-78 1960-61 2015-16 1993-94 2013 2012 1981-91 2012 2000-06 1962-67	Dickerson, Ron Gaines, Phillip Gant, Earl Gray, Carlton Hadley, David Hill, Greg Johnson, Clyde Keyes, Leroy Lewis, Kendrick Richardson, Mike Smith, Lucious Surtain, Patrick Swink, Jim Word, Barry Wyatt, Kevin	WR CB RB CB CB CB CB CB CB CB CCB CCB CCB	1993-94 2014-16 1979-80 1999-00 1970-72 1984-88 1997 1973 2010-13 2009-10 1983 2005-08 1960 1990-92 1987
Flynn, Don Grbac, Elvis LaChapelle, Sean Parker, Samie Thomas, Emmitt Davidson, Cotton Maclin, Jeremy Montana, Joe Williams, Kyle Wylie, Devon Cherry, Deron Draughn, Shaun Hall, Dante Hunt, Bobby Jones, Thomas	DB QB WR WR CB #19 QB/P WR QB WR WR BR WR	1960-61 1997-00 1996 2004-07 1966-78 1960-61 2015-16 1993-94 2013 2012 1981-91 2012 2000-06 1962-67 2010-11	Dickerson, Ron Gaines, Phillip Gant, Earl Gray, Carlton Hadley, David Hill, Greg Johnson, Clyde Keyes, Leroy Lewis, Kendrick Richardson, Mike Smith, Lucious Surtain, Patrick Swink, Jim Word, Barry Wyatt, Kevin Bartee, William Belser, Ceaser	WR CB RB CB CB CB CB CB RB S CB	1993-94 2014-16 1979-80 1999-00 1970-72 1984-88 1997 1973 2010-13 2009-10 1983 2005-08 1960 1990-92 1987
Flynn, Don Grbac, Elvis LaChapelle, Sean Parker, Samie Thomas, Emmitt Davidson, Cotton Maclin, Jeremy Montana, Joe Williams, Kyle Wylie, Devon Cherry, Deron Draughn, Shaun Hall, Dante Hunt, Bobby	DB QB WR WR CB #19 QB/P WR QB WR WR RB	1960-61 1997-00 1996 2004-07 1966-78 1960-61 2015-16 1993-94 2013 2012 1981-91 2012 2000-06 1962-67	Dickerson, Ron Gaines, Phillip Gant, Earl Gray, Carlton Hadley, David Hill, Greg Johnson, Clyde Keyes, Leroy Lewis, Kendrick Richardson, Mike Smith, Lucious Surtain, Patrick Swink, Jim Word, Barry Wyatt, Kevin	WR CB RB CB CB CB CB CB CB CB CCB CCB CCB	1993-94 2014-16 1979-80 1999-00 1970-72 1984-88 1997 1973 2010-13 2009-10 1983 2005-08 1960 1990-92 1987
Flynn, Don Grbac, Elvis LaChapelle, Sean Parker, Samie Thomas, Emmitt Davidson, Cotton Maclin, Jeremy Montana, Joe Williams, Kyle Wylie, Devon Cherry, Deron Draughn, Shaun Hall, Dante Hunt, Bobby Jones, Thomas Nelson, Steven Perkins, Horace Owens, Chris	DB QB WR WR CB #19 QB/P WR QB WR WR DB RB/WR CB CB CB	1960-61 1997-00 1996 2004-07 1966-78 1960-61 2015-16 1993-94 2013 2012 2012 2000-06 1962-67 2010-11 2015-16 1979 2014	Dickerson, Ron Gaines, Phillip Gant, Earl Gray, Carlton Hadley, David Hill, Greg Johnson, Clyde Keyes, Leroy Lewis, Kendrick Richardson, Mike Smith, Lucious Surtain, Patrick Swink, Jim Word, Barry Wyatt, Kevin Bartee, William Belser, Ceaser Ellison, Willie Flowers, Brandon Green, Gary	WR CB RB CB	1993-94 2014-16 1979-80 1999-00 1970-72 1984-88 1997 1973 2010-13 2009-10 1983 2005-08 1960 1990-92 1987
Flynn, Don Grbac, Elvis LaChapelle, Sean Parker, Samie Thomas, Emmitt Davidson, Cotton Maclin, Jeremy Montana, Joe Williams, Kyle Wylie, Devon Cherry, Deron Draughn, Shaun Hall, Dante Hunt, Bobby Jones, Thomas Nelson, Steven Perkins, Horace Owens, Chris Sapp, Benny	DB QB WR WR CB #19 QB/P WR QB WR WR B WR CB CB CB CB CB	1960-61 1997-00 1996 2004-07 1966-78 1960-61 2015-16 1993-94 2013 2012 2012 2000-06 1962-67 2010-11 2015-16 1979 2014 2004-07	Dickerson, Ron Gaines, Phillip Gant, Earl Gray, Carlton Hadley, David Hill, Greg Johnson, Clyde Keyes, Leroy Lewis, Kendrick Richardson, Mike Smith, Lucious Surtain, Patrick Swink, Jim Word, Barry Wyatt, Kevin Bartee, William Belser, Ceaser Ellison, Willie Flowers, Brandon Green, Gary Kaiser, Jason	WR CB RB CB CB CB CB CB CB CB CB CCB CCB	1993-94 2014-16 1979-80 1999-00 1970-72 1984-88 1997 1973 2010-13 2009-10 1983 2005-08 1960 1990-92 1987 2000-06 1968-71 1973-74 2008-13 1977-83 1998
Flynn, Don Grbac, Elvis LaChapelle, Sean Parker, Samie Thomas, Emmitt Davidson, Cotton Maclin, Jeremy Montana, Joe Williams, Kyle Wylie, Devon Cherry, Deron Draughn, Shaun Hall, Dante Hunt, Bobby Jones, Thomas Nelson, Steven Perkins, Horace Owens, Chris Sapp, Benny Sellers, Goldie	DB QB WR WR CB #19 QB/P WR QB WR WR BR WR CB	1960-61 1997-00 1996 2004-07 1966-78 1960-61 2015-16 1993-94 2013 2012 2012 2000-06 1962-67 2010-11 2015-16 1979 2014 2004-07 1968-69	Dickerson, Ron Gaines, Phillip Gant, Earl Gray, Carlton Hadley, David Hill, Greg Johnson, Clyde Keyes, Leroy Lewis, Kendrick Richardson, Mike Smith, Lucious Surtain, Patrick Swink, Jim Word, Barry Wyatt, Kevin Bartee, William Belser, Ceaser Ellison, Willie Flowers, Brandon Green, Gary Kaiser, Jason Law, Ty	WR CB RB CB CB CB CB CB CB CB CB CCB CCB	1993-94 2014-16 1979-80 1999-00 1970-72 1984-88 1997 1973 2010-13 2009-10 1983 2005-08 1960 1990-92 1987 2000-06 1968-71 1973-74 2008-13 1977-83 1998 2006-07
Flynn, Don Grbac, Elvis LaChapelle, Sean Parker, Samie Thomas, Emmitt Davidson, Cotton Maclin, Jeremy Montana, Joe Williams, Kyle Wylie, Devon Cherry, Deron Draughn, Shaun Hall, Dante Hunt, Bobby Jones, Thomas Nelson, Steven Perkins, Horace Owens, Chris Sapp, Benny	DB QB WR WR CB #19 QB/P WR QB WR WR B WR CB CB CB CB CB	1960-61 1997-00 1996 2004-07 1966-78 1960-61 2015-16 1993-94 2013 2012 2012 2000-06 1962-67 2010-11 2015-16 1979 2014 2004-07	Dickerson, Ron Gaines, Phillip Gant, Earl Gray, Carlton Hadley, David Hill, Greg Johnson, Clyde Keyes, Leroy Lewis, Kendrick Richardson, Mike Smith, Lucious Surtain, Patrick Swink, Jim Word, Barry Wyatt, Kevin Bartee, William Belser, Ceaser Ellison, Willie Flowers, Brandon Green, Gary Kaiser, Jason	WR CB	1993-94 2014-16 1979-80 1999-00 1970-72 1984-88 1997 1973 2010-13 2009-10 1983 2005-08 1960 1990-92 1987 2000-06 1968-71 1973-74 2008-13 1977-83 1998
Flynn, Don Grbac, Elvis LaChapelle, Sean Parker, Samie Thomas, Emmitt Davidson, Cotton Maclin, Jeremy Montana, Joe Williams, Kyle Wylie, Devon Cherry, Deron Draughn, Shaun Hall, Dante Hunt, Bobby Jones, Thomas Nelson, Steven Perkins, Horace Owens, Chris Sapp, Benny Sellers, Goldie Sensibaugh, Mike	DB QB WR WR CB #19 QB/P WR QB WR WR B WR CB	1960-61 1997-00 1996 2004-07 1966-78 1960-61 2015-16 1993-94 2013 2012 2012 2000-06 1962-67 2010-11 2015-16 1979 2014 2004-07 1968-69 1971-75	Dickerson, Ron Gaines, Phillip Gant, Earl Gray, Carlton Hadley, David Hill, Greg Johnson, Clyde Keyes, Leroy Lewis, Kendrick Richardson, Mike Smith, Lucious Surtain, Patrick Swink, Jim Word, Barry Wyatt, Kevin Bartee, William Belser, Ceaser Ellison, Willie Flowers, Brandon Green, Gary Kaiser, Jason Law, Ty McCray, Kelcie McMillan, Erik Pearson, Jayice	WR CB RB CB	1993-94 2014-16 1979-80 1999-00 1970-72 1984-88 1997 1973 2010-13 2009-10 1983 2005-08 1960 1990-92 1987 2000-06 1968-71 1973-74 2008-13 1977-83 1998 2006-07 2014 1993 1986-92
Flynn, Don Grbac, Elvis LaChapelle, Sean Parker, Samie Thomas, Emmitt Davidson, Cotton Maclin, Jeremy Montana, Joe Williams, Kyle Wylie, Devon Cherry, Deron Draughn, Shaun Hall, Dante Hunt, Bobby Jones, Thomas Nelson, Steven Perkins, Horace Owens, Chris Sapp, Benny Sellers, Goldie Sensibaugh, Mike Washington, Donald	DB QB WR WR CB #19 QB/P WR QB WR WR B WR WR CB	1960-61 1997-00 1996 2004-07 1966-78 1966-78 1960-61 2015-16 1993-94 2013 2012 2012 2000-06 1962-67 2010-11 2015-16 1979 2014 2004-07 1968-69 1971-75 2009-10	Dickerson, Ron Gaines, Phillip Gant, Earl Gray, Carlton Hadley, David Hill, Greg Johnson, Clyde Keyes, Leroy Lewis, Kendrick Richardson, Mike Smith, Lucious Surtain, Patrick Swink, Jim Word, Barry Wyatt, Kevin Bartee, William Belser, Ceaser Ellison, Willie Flowers, Brandon Green, Gary Kaiser, Jason Law, Ty McCray, Kelcie McMillan, Erik Pearson, Jayice Terry, Doug	WR CB RB CB	1993-94 2014-16 1979-80 1999-00 1970-72 1984-88 1997 1973 2010-13 2009-10 1983 2005-08 1960 1990-92 1987 2000-06 1968-71 1973-74 2008-13 1977-83 1998 2006-07 2014 1993 1986-92 1992-95
Flynn, Don Grbac, Elvis LaChapelle, Sean Parker, Samie Thomas, Emmitt Davidson, Cotton Maclin, Jeremy Montana, Joe Williams, Kyle Wylie, Devon Cherry, Deron Draughn, Shaun Hall, Dante Hunt, Bobby Jones, Thomas Nelson, Steven Perkins, Horace Owens, Chris Sapp, Benny Sellers, Goldie Sensibaugh, Mike Washington, Donald	DB QB WR WR CB #19 QB/P WR QB WR WR WR CB SRB RB/WR DB RB CB	1960-61 1997-00 1996 2004-07 1966-78 1966-78 1960-61 2015-16 1993-94 2013 2012 2012 2000-06 1962-67 2010-11 2015-16 1979 2014 2004-07 1968-69 1971-75 2009-10	Dickerson, Ron Gaines, Phillip Gant, Earl Gray, Carlton Hadley, David Hill, Greg Johnson, Clyde Keyes, Leroy Lewis, Kendrick Richardson, Mike Smith, Lucious Surtain, Patrick Swink, Jim Word, Barry Wyatt, Kevin Bartee, William Belser, Ceaser Ellison, Willie Flowers, Brandon Green, Gary Kaiser, Jason Law, Ty McCray, Kelcie McMillan, Erik Pearson, Jayice Terry, Doug White, D.J.	WR CB RB CB	1993-94 2014-16 1979-80 1999-00 1970-72 1984-88 1997 1973 2010-13 2009-10 1983 2005-08 1960 1990-92 1987 2000-06 1968-71 1973-74 2008-13 1977-83 1998 2006-07 2014 1993 1986-92 1992-95 2016
Flynn, Don Grbac, Elvis LaChapelle, Sean Parker, Samie Thomas, Emmitt Davidson, Cotton Maclin, Jeremy Montana, Joe Williams, Kyle Wylie, Devon Cherry, Deron Draughn, Shaun Hall, Dante Hunt, Bobby Jones, Thomas Nelson, Steven Perkins, Horace Owens, Chris Sapp, Benny Sellers, Goldie Sensibaugh, Mike Washington, Donald	DB QB WR WR CB #19 QB/P WR QB WR WR WR E20 S RB RB/WR DB RB CB	1960-61 1997-00 1996 2004-07 1966-78 1960-61 2015-16 1993-94 2013 2012 2000-06 1962-67 2010-11 2015-16 1979 2014 2004-07 1968-69 1971-75 2009-10	Dickerson, Ron Gaines, Phillip Gant, Earl Gray, Carlton Hadley, David Hill, Greg Johnson, Clyde Keyes, Leroy Lewis, Kendrick Richardson, Mike Smith, Lucious Surtain, Patrick Swink, Jim Word, Barry Wyatt, Kevin Bartee, William Belser, Ceaser Ellison, Willie Flowers, Brandon Green, Gary Kaiser, Jason Law, Ty McCray, Kelcie McMillan, Erik Pearson, Jayice Terry, Doug	WR CB RB CB	1993-94 2014-16 1979-80 1999-00 1970-72 1984-88 1997 1973 2010-13 2009-10 1983 2005-08 1960 1990-92 1987 2000-06 1968-71 1973-74 2008-13 1977-83 1998 2006-07 2014 1993 1986-92 1992-95
Flynn, Don Grbac, Elvis LaChapelle, Sean Parker, Samie Thomas, Emmitt Davidson, Cotton Maclin, Jeremy Montana, Joe Williams, Kyle Wylie, Devon Cherry, Deron Draughn, Shaun Hall, Dante Hunt, Bobby Jones, Thomas Nelson, Steven Perkins, Horace Owens, Chris Sapp, Benny Sellers, Goldie Sensibaugh, Mike Washington, Donald Arenas, Javier Austin, Hise Bartee, William Bayless, Martin	DB QB WR WR CB #19 QB/P WR QB WR WR WR #20 S RB RB/WR DB RB CB	1960-61 1997-00 1996 2004-07 1966-78 1960-61 2015-16 1993-94 2013 2012 1981-91 2000-06 1962-67 2010-11 2015-16 1979 2014 2004-07 1968-69 1971-75 2009-10 2010-12 1975 2000-06 1992-93, '95-96	Dickerson, Ron Gaines, Phillip Gant, Earl Gray, Carlton Hadley, David Hill, Greg Johnson, Clyde Keyes, Leroy Lewis, Kendrick Richardson, Mike Smith, Lucious Surtain, Patrick Swink, Jim Word, Barry Wyatt, Kevin Bartee, William Belser, Ceaser Ellison, Willie Flowers, Brandon Green, Gary Kaiser, Jason Law, Ty McCray, Kelcie McMillan, Erik Pearson, Jayice Terry, Doug White, D.J. Williamson, Fred	WR CB RB CB	1993-94 2014-16 1979-80 1999-00 1970-72 1984-88 1997 1973 2010-13 2009-10 1983 2005-08 1960 1990-92 1987 2000-06 1968-71 1973-74 2008-13 1977-83 1998 2006-07 2014 1993 1986-92 1992-95 2016 1965-67
Flynn, Don Grbac, Elvis LaChapelle, Sean Parker, Samie Thomas, Emmitt Davidson, Cotton Maclin, Jeremy Montana, Joe Williams, Kyle Wylie, Devon Cherry, Deron Draughn, Shaun Hall, Dante Hunt, Bobby Jones, Thomas Nelson, Steven Perkins, Horace Owens, Chris Sapp, Benny Sellers, Goldie Sensibaugh, Mike Washington, Donald Arenas, Javier Austin, Hise Bartee, William Bayless, Martin Gaines, Clark	DB QB WR WR CB #19 QB/P WR QB WR WR WR WR EDB RB/WR DB RB CB	1960-61 1997-00 1996 2004-07 1966-78 1966-61 2015-16 1993-94 2013 2012 1981-91 2012 2000-06 1962-67 2010-11 2015-16 1979 2014 2004-07 1968-69 1971-75 2009-10 2010-12 1975 2000-06 1992-93, '95-96 1981-82	Dickerson, Ron Gaines, Phillip Gant, Earl Gray, Carlton Hadley, David Hill, Greg Johnson, Clyde Keyes, Leroy Lewis, Kendrick Richardson, Mike Smith, Lucious Surtain, Patrick Swink, Jim Word, Barry Wyatt, Kevin Bartee, William Belser, Ceaser Ellison, Willie Flowers, Brandon Green, Gary Kaiser, Jason Law, Ty McCray, Kelcie McMillan, Erik Pearson, Jayice Terry, Doug White, D.J. Williamson, Fred Wright, Felix	WR CB RB CB	1993-94 2014-16 1979-80 1999-00 1970-72 1984-88 1997 1973 2010-13 2009-10 1983 2005-08 1960 1990-92 1987 2000-06 1968-71 1973-74 2008-13 1977-83 1998 2006-07 2014 1993 1986-92 1992-95 2016 1965-67 1993
Flynn, Don Grbac, Elvis LaChapelle, Sean Parker, Samie Thomas, Emmitt Davidson, Cotton Maclin, Jeremy Montana, Joe Williams, Kyle Wylie, Devon Cherry, Deron Draughn, Shaun Hall, Dante Hunt, Bobby Jones, Thomas Nelson, Steven Perkins, Horace Owens, Chris Sapp, Benny Sellers, Goldie Sensibaugh, Mike Washington, Donald Arenas, Javier Austin, Hise Bartee, William Bayless, Martin Gaines, Clark Garrett, Mike	DB QB WR WR WR CB #19 QB/P WR QB WR WR WR #20 S RB RB/WR DB RB CB	1960-61 1997-00 1996 2004-07 1966-78 1960-61 2015-16 1993-94 2013 2012 1981-91 2012 2000-06 1962-67 2010-11 2015-16 1979 2014 2004-07 1968-69 1971-75 2009-10 2010-12 1975 2000-06 1992-93, '95-96 1981-82 1966-70	Dickerson, Ron Gaines, Phillip Gant, Earl Gray, Carlton Hadley, David Hill, Greg Johnson, Clyde Keyes, Leroy Lewis, Kendrick Richardson, Mike Smith, Lucious Surtain, Patrick Swink, Jim Word, Barry Wyatt, Kevin Bartee, William Belser, Ceaser Ellison, Willie Flowers, Brandon Green, Gary Kaiser, Jason Law, Ty McCray, Kelcie McMillan, Erik Pearson, Jayice Terry, Doug White, D.J. Williamson, Fred Wright, Felix Charles, Jamaal	WR CB RB CB	1993-94 2014-16 1979-80 1999-00 1970-72 1984-88 1997 1973 2010-13 2009-10 1983 2005-08 1960 1990-92 1987 2000-06 1968-71 1973-74 2008-13 1977-83 1998 2006-07 2014 1993 1986-92 1992-95 2016 1965-67 1993 2008-16
Flynn, Don Grbac, Elvis LaChapelle, Sean Parker, Samie Thomas, Emmitt Davidson, Cotton Maclin, Jeremy Montana, Joe Williams, Kyle Wylie, Devon Cherry, Deron Draughn, Shaun Hall, Dante Hunt, Bobby Jones, Thomas Nelson, Steven Perkins, Horace Owens, Chris Sapp, Benny Sellers, Goldie Sensibaugh, Mike Washington, Donald Arenas, Javier Austin, Hise Bartee, William Bayless, Martin Gaines, Clark	DB QB WR WR WR CB #19 QB/P WR QB WR WR WR #20 S RB RB/WR DB CB	1960-61 1997-00 1996 2004-07 1966-78 1966-78 1960-61 2015-16 1993-94 2013 2012 1981-91 2012 2000-06 1962-67 2010-11 2015-16 1979 2014 2004-07 1968-69 1971-75 2009-10 2010-12 1975 2000-06 1992-93, '95-96 1981-82 1966-70 1971-72 1993	Dickerson, Ron Gaines, Phillip Gant, Earl Gray, Carlton Hadley, David Hill, Greg Johnson, Clyde Keyes, Leroy Lewis, Kendrick Richardson, Mike Smith, Lucious Surtain, Patrick Swink, Jim Word, Barry Wyatt, Kevin Bartee, William Belser, Ceaser Ellison, Willie Flowers, Brandon Green, Gary Kaiser, Jason Law, Ty McCray, Kelcie McMillan, Erik Pearson, Jayice Terry, Doug White, D.J. Williamson, Fred Wright, Felix Charles, Jamaal Collins, Mark Copeland, Danny	WR CB RB CB	1993-94 2014-16 1979-80 1999-00 1970-72 1984-88 1997 1973 2010-13 2009-10 1983 2005-08 1960 1990-92 1987 2000-06 1968-71 1973-74 2008-13 1977-83 1998 2006-07 2014 1993 1986-92 1992-95 2016 1965-67 1993
Flynn, Don Grbac, Elvis LaChapelle, Sean Parker, Samie Thomas, Emmitt Davidson, Cotton Maclin, Jeremy Montana, Joe Williams, Kyle Wylie, Devon Cherry, Deron Draughn, Shaun Hall, Dante Hunt, Bobby Jones, Thomas Nelson, Steven Perkins, Horace Owens, Chris Sapp, Benny Sellers, Goldie Sensibaugh, Mike Washington, Donald Arenas, Javier Austin, Hise Bartee, William Bayless, Martin Gaines, Clark Garrett, Mike Homan, Dennis Lewis, Garry Lewis, Tahuan	DB QB WR WR WR CB #19 QB/P WR QB WR WR #20 S RB RB/WR CB	1960-61 1997-00 1996 2004-07 1966-78 1960-61 2015-16 1993-94 2013 2012 1981-91 2012 2000-06 1962-67 2010-11 2015-16 1979 2014 2004-07 1968-69 1971-75 2009-10 2010-12 1975 2000-06 1992-93, '95-96 1981-82 1966-70 1971-72 1993 1992	Dickerson, Ron Gaines, Phillip Gant, Earl Gray, Carlton Hadley, David Hill, Greg Johnson, Clyde Keyes, Leroy Lewis, Kendrick Richardson, Mike Smith, Lucious Surtain, Patrick Swink, Jim Word, Barry Wyatt, Kevin Bartee, William Belser, Ceaser Ellison, Willie Flowers, Brandon Green, Gary Kaiser, Jason Law, Ty McCray, Kelcie McMillan, Erik Pearson, Jayice Terry, Doug White, D.J. Williamson, Fred Wright, Felix Charles, Jamaal Collins, Mark Copeland, Danny Epps, Jack	WR CB RB CB	1993-94 2014-16 1979-80 1999-00 1970-72 1984-88 1997 1973 2010-13 2009-10 1983 2005-08 1960 1990-92 1987 2000-06 1968-71 1973-74 2008-13 1977-83 1998 2006-07 2014 1993 1986-92 1992-95 2016 1965-67 1993
Flynn, Don Grbac, Elvis LaChapelle, Sean Parker, Samie Thomas, Emmitt Davidson, Cotton Maclin, Jeremy Montana, Joe Williams, Kyle Wylie, Devon Cherry, Deron Draughn, Shaun Hall, Dante Hunt, Bobby Jones, Thomas Nelson, Steven Perkins, Horace Owens, Chris Sapp, Benny Sellers, Goldie Sensibaugh, Mike Washington, Donald Arenas, Javier Austin, Hise Bartee, William Bayless, Martin Gaines, Clark Garrett, Mike Homan, Dennis Lewis, Garry	DB QB WR WR WR CB #19 QB/P WR QB WR WR WR #20 S RB RB/WR DB CB	1960-61 1997-00 1996 2004-07 1966-78 1966-78 1960-61 2015-16 1993-94 2013 2012 1981-91 2012 2000-06 1962-67 2010-11 2015-16 1979 2014 2004-07 1968-69 1971-75 2009-10 2010-12 1975 2000-06 1992-93, '95-96 1981-82 1966-70 1971-72 1993	Dickerson, Ron Gaines, Phillip Gant, Earl Gray, Carlton Hadley, David Hill, Greg Johnson, Clyde Keyes, Leroy Lewis, Kendrick Richardson, Mike Smith, Lucious Surtain, Patrick Swink, Jim Word, Barry Wyatt, Kevin Bartee, William Belser, Ceaser Ellison, Willie Flowers, Brandon Green, Gary Kaiser, Jason Law, Ty McCray, Kelcie McMillan, Erik Pearson, Jayice Terry, Doug White, D.J. Williamson, Fred Wright, Felix Charles, Jamaal Collins, Mark Copeland, Danny	WR CB RB CB	1993-94 2014-16 1979-80 1999-00 1970-72 1984-88 1997 1973 2010-13 2009-10 1983 2005-08 1960 1990-92 1987 2000-06 1968-71 1973-74 2008-13 1977-83 1998 2006-07 2014 1993 1986-92 1992-95 2016 1965-67 1993

Player	Pos.	Year(s)	Player	Pos.	Year(s)
Pitts, Frank	WR	1965-71	Sams, B.J.	KR	2008
Stradford, Troy	RB	1991	Spikes, Jack	RB/K	1960-64
Terry, Doug	S	1992-95	Washington, Deway		2005
Tongue, Reggie Warner, Charley	S DB	1996-99	West, Lyle	S	2002-03
Wesley, Greg	S	1963-64 2000-07		#31	
Wesson, Ricky	СВ	1977	Cooper, Marcus	СВ	2013-15
vvedoon, radity		1011	Hartman, Tysyn	DB	2012
	#26		Holmes, Priest	RB	2001-07
Adams, Vashone	S	1998	Kinney, Jeff	RB	1972-76
Allen, Taje	CB	2001-02	Leggett, Maurice	CB/S	2008-10
Barbaro, Gary	S	1976-82	Reese, Jerry	S	1979-80
Battle, Jackie	RB CB	2007-11 2003-05	Ross, Kevin Thomas, Jewerl	CB RB	1984-93, '97
Battle, Julian Bennett, Michael	RB	2003-03	Woods, Jerome	CB	1983 1996-05
Commings, Sanders	S	2013-14	Woods, octome		1990-09
Dishman, Cris	CB	1999		#3 <i>2</i>	
Dozier, Cornelius	S	1987	Agee, Tommie	RB	1989
Hakim, Saalim	DB	2015	Allen, Marcus	RB	1993-97
Jackson, Frank	WR	1961-65	Dickinson, Bo	RB	1960-61
Lane, Skip	CB/S	1984	Draughn, Shaun	RB	2011
Lowe, Paul Oliver, Muhammed	RB CB	1968-69 1993	Gray, Cyrus Horton, Ethan	RB RB	2012-14 1985
Palmer. Paul	RB	1987-88	Johnson, Jack	DB	1961
Porter, Lewis	E	1970	Jones, Doug	DB	1973-74
Routt, Stanford	CB	2012	McClinton, Curtis	RB	1962-69
Watson, Tim	S	1993-95	Moriarty, Larry	RB	1986-88
West, Robert	WR	1972-73	Reed, Tony	RB	1977-80
	#27		Terry, Doug	S	1992-95
A alcan I Cammath		2040	Ware, Spencer	FB/RB	2015-16
Acker, Kenneth Branch, Tyvon	S S	2016 2015	#3	33 - Retir	ed
Brown, Theotis	RB	1983-84	Johnson, Curley	НВ	1960
Coleman, Kurt	S	2014	Johnson, Stone	RB	1963
Elam, Abram	S	2012	Pricer, Bill	RB	1961
Green, Woody	RB	1974-76		#34	
Hill, Greg	RB	1994-97			
Johnson, Larry	RB	2003-09	Brackenridge, Tyron		2007-08
Julien, Jarmar	RB	2002	Burruss, Lloyd	S	1981-91
Kratzer, Dan	WR S	1973 1978	Carter, Dale Cloud, Michael	CB RB	1992-98 1999-02
Milo, Ray Porter. Kevin	S	1988-92	Daniels, Travis	CB	2009-12
Rose, Donovan	CB	1980	Davis, Knile	RB	2013-12
Smith, Blane	S	1987	Haslip, Wilbert	RB	1979
Smith, Sean	CB	2013	Johnson, Larry	RB	2003-09
Taylor, Jay	CB	1993-95	Macklin, David	CB	2008
Walker, Bracy	S	1994, 1998-01	Payton, Eddie	KR	1978
Washington, Donald	DB	2009-11		#35	
#28	- Retir	ed	Atkins, Larry	S/LB	1999-02
Haynes, Abner	RB	1960-65	Barksdale, Rashad	CB	2007
,, , ,,,,,,,,,,,,,,,,,,,,,,,,,		1000 00	Belton, Horace	RB	1978-81
	#29		Celestin, Oliver	S	2008
Belser, Jason	S	2001-02	Demps, Quintin	S	2013
Berry, Eric	S	2010-16	Johnson, Melvin	_S	1998
Hill, Greg	RB	1993-97	Okoye, Christian	RB	1987-92
Knight, Sammy	S	2005-06	Otis, Jim	RB	1971-72
Lewis, Albert	CB	1983-93	Pile, Willie	S	2004
McMillian, Mark Powers, Clyde	CB S	1997-98 1978	Price, Ricky Reeves, Jacques	S CB	2009-10 2012
Savage, Dantrell	RB	2008-09	Stover, Smokey	LB	1960-66
Washington, Brian	S	1995-96	Thomas, Ken	RB	1983
Williams, Robert	CB	1998-99	Walls, Lenny	CB	2006
			West, Charcandrick	RB	2014-16
	#30		White, William	S	1994-96
	S	1992-93, 1995-96	#2	6 - Retire	
		1994-00			
Bennett, Donnell	RB				1060
Bennett, Donnell Bledsoe, Curtis	RB	1981-82	Daniels, Clemon	DB	1960
Bennett, Donnell Bledsoe, Curtis Brown, Jalil	RB DB	1981-82 2011-12	Daniels, Clemon Hill, Mack Lee	RB	1964-65
Bennett, Donnell Bledsoe, Curtis Brown, Jalil Brown, Mike	RB DB S	1981-82 2011-12 2009		RB	
Bennett, Donnell Bledsoe, Curtis Brown, Jalil Brown, Mike Carruth, Paul Ott	RB DB S RB	1981-82 2011-12 2009 1989	Hill, Mack Lee	кв #37	1964-65
Bayless, Martin Bennett, Donnell Bledsoe, Curtis Brown, Jalil Brown, Mike Carruth, Paul Ott Colclough, Ricardo Fleming, Jamell	RB DB S RB CB	1981-82 2011-12 2009 1989 2008-09	Hill, Mack Lee Collier, Tim	RB # 37 CB	1964-65 1976-79
Bennett, Donnell Bledsoe, Curtis Brown, Jalil Brown, Mike Carruth, Paul Ott Colclough, Ricardo Fleming, Jamell Harris, Gilbert	RB DB S RB	1981-82 2011-12 2009 1989	Hill, Mack Lee	RB # 37 CB RB	1964-65
Bennett, Donnell Bledsoe, Curtis Brown, Jalil Brown, Mike Carruth, Paul Ott Colclough, Ricardo Fleming, Jamell Harris, Gilbert Miller, Cleophus	RB DB S RB CB CB RB RB	1981-82 2011-12 2009 1989 2008-09 2014-15 2007 1974-75	Hill, Mack Lee Collier, Tim Delaney, Joe	#37 CB RB	1964-65 1976-79 1981-82
Bennett, Donnell Bledsoe, Curtis Brown, Jalil Brown, Mike Carruth, Paul Ott Colclough, Ricardo Fleming, Jamell Harris, Gilbert	RB DB S RB CB CB RB	1981-82 2011-12 2009 1989 2008-09 2014-15 2007	Hill, Mack Lee Collier, Tim	RB # 37 CB RB	1964-65 1976-79

Player		_			_	
Finley Clint	Player	Pos.	Year(s)	Player	Pos.	Year(s)
Gunter, Michael RB 1984 1984 1984 1995	, .				#43	
Johnson, Tervaris RB				•		
Loveali, Calvin CB						
Morgan, DaJuan S 2008-09 Hanoian, Greg FB 2006 2006m, Ricky S 1978 Parker, Ron DB 2013-16 Section DB 2013-16 Section DB 2012 Section DB 2014 Section DB 2012 Section DB 2014 Section DB	*					
Parker, Ron' DB 2013-16 Sequemore, Durwood CB 1982-83 Pruit, Mike RB 1985-86 Thorpe, Neiko DB 2012				Hanoian, Greg		
Roquemore, Durwood CB 1982-83 Parker, Robert RB 1987 Thomas, Carlon CB 1987 Thomas, Carlon CB 1987 Thomas, Carlon CB 1987 Thomas, Bill RB 1984 Thomas, Bill Thomas, Bil						
Thompson Bill RB 1974	,					
Abdullah, Husain S 2013-15 Balley, Mark RB 1977-78 Carr, Frandon CB 2008-11 Crockett, Ray CB 2001-02 Everett, Eric CB 1991 Gerr, Frandon CB 2008-11 Crockett, Ray CB 2001-02 Everett, Eric CB 1991 Gerr, Frandon CB 2008-11 Crockett, Ray CB 2001-02 Everett, Eric CB 1991 Gerr, Frandon CB 2008-11 Crockett, Ray CB 2001-02 Everett, Eric CB 1991 Gerr, Frandon CB 2016 Mitchell, Terrance CB 2016 Mitchell, Terrance CB 2016 Moser, Rick RB 1981 CB 1991 CROCK, Rick RB 1981 Frandon, Del RB 1989 Moser, Rick RB 2006 Moser, Rick RB 2006 Moser, Rick RB 2006 Moser, Rick RB 1981 Frandon, Le Ron FB 2011 Moclain, Le Ron FB 2011 Moclain FB 2011 Moclain FB 2011 Moclain FB 2011 Moclain FB 2011 Mo	•			,		
#44 Abdullah, Husain S 2013-15 Bailey, Mark RB 1977-78 Carr, Brandon CB 2008-11 Crockett, Ray CB 2008-11 Crockett, Ray CB 2008-12 Crockett, Ray CB 2008-10 Crockett, Ray C	I norpe, Neiko		2012			
Bailey Mark			2242.45	Williams, Commune		2001
Carn, Frandom CB 2008-11 Harris, Jimmy DB 1980-81 Everett, Eric CB 2001-02 Harris, Jimmy DB 1980-61 Everett, Eric CB 1991 Heard, Herman RB 1984-89 1986 Mitchell, Terrance CB 2016 Mitchell, Terrance CB 1993 Moser, Rick RB 1981 Page, Jarrad S 2006-09 Moser, Rick RB 2006 Thompson, Del RB 1981 Parker, Kerry CB 1984-80 Millams, Jerrol Warfield, Eric CB 1998-05 Millams, Jerrol Williams, Jerrol				Anderson Darren		100/1_07
Everett, Eric CB 1991 Heard, Herman RB 1984-89 1961 Mitchell, Terrance CB 2016 Mitchell, Terrance CB 1993 Moser, Rick RB 1991 Page, Jarrad S 2006-09 Parker, Kerry CB 1998-05 Thompson, Del RB 2005 Marfeld, Eric CB 1998-05 Marfeld, Eric CB 1998-05 Marfeld, Eric CB 1998-05 Marfeld, Eric CB 1998-05 Milliams, Jerrol LB 1994-39 Milliams, Jerrol LB 1994-39 Milliams, Jerrol LB 1994-39 Milliams, Jerrol LB 1994-39 Milliams, Jerrol LB 1994-38 Milliams, Jerrol LB 1994-38 Milliams, Jerrol LB 1994-39 Milliams, Jerrol LB 1994-39 Milliams, Jerrol LB 1994-39 Milliams, Jerrol LB 1992-38 Milliams, Jerrol LB 1992-38 Milliams, Jerrol LB 1992-38 Milliams, Jerrol LB 1994-39 Milliams, Jerrol				•		
Cariffin, Stephen RB						
Michell, Terrance CB 2016 Morris, Bam RB 1999 Moser, Rick RB 1991 Page, Jarrad S 2006-09 Moser, Rick RB 1991 Page, Jarrad S 2006-09 RB 1995 Ross, Derrick RB 2006 Parker, Kerry CB 1994 Parker, Kerry CB 1994 Parker, Kerry CB 1998-05 Ross, Derrick RB 2006 Parker, Kerry CB 1998-05 Morris, Corey CB 2001-03 Morris, Corey CB 2001-03 Morris, Corey CB 2001-03 Masty, James CB 1995-00 Hasty, James CB 1996-01 Hasty,						
Moser, Rick RB 1981 Parker, Kerry CB 1984 1985 Ross, Derrick RB 2006 Thompson, Del RB 1982 Warfield, Eric CB 1993 Walfield, Eric CB 1994 Williams, Jerrol LB 1995 Williams, Jerrol LB 1995 Milliams, Jerrol LB 1995 Milliams, Jerrol LB 1995 Milliams, Jerrol LB 1995 Milliams, Jerrol LB 1997 Milliams, Jerrol LB 1997 Milliams, Lawrence LB 1998 Milliams, Lawrence LB 1994 Milliams, Lawrence WR 1976 Milliams, Probert CB 2000 Williams, Robert CB 2000 Williams, Lawrence WR 1976 Milliams, Lawrence WR 1976 Milliams, Lawrence WR 1976 Milliams, Lawrence WR 1976 Milliams, Probert WR 1978 Milliams, Probert						
Pickeris, Bruce CB				0 /		
Ross, Derrick RB 1982 Williams, Harvey RB 1994 Williams, Jerrol LB 1995 Milliams, Jerrol LB 1995 M	•					
Bell, Billy	*					
Wilson, Jerrel P 1963-77 1961 1962 1963 1974 1975 1976	Thompson, Del	RB	1982			
Bell, Billy		#40		, -		
Green, Boyce RB				Wilcom, Conton	-	1000 11
Harris, Cofey CB 2001-03 Hasty, James CB 1995-00 RS 2012 Jackson, Charlie DT 1960 Lacy, Ken RB 1984-85, 87 Hollis, Peyton Jackson, Charlie DT 1960 Lacy, Ken RB 1984-85, 87 Harris, Jim CB 1984-85, 87 Harris, Jim CB 1986-75 Mack, Cedric CB 1992 Marsalis, Jim CB 1969-75 Mack, Cedric CB 1992 Marsalis, Jim CB 1969-75 Mark, Cedric CB 1992 Millard, Trey FB 2016 Walker, Bracy S 1994, 1998-00 Williams, Javarris RB 2009 Williams, Lawrence WR 1976-77 Williams, Lawrence WR 1976-77 Williams, Robert CB 1993 Petry, Stan CB 1988-91 Stargell, Tony CB 1996 Connot, Scott S 2004 Connot, Scott S 2004 Connot, Scott S 2004 Dressler, Doug RB 1975 Evans, James RB 1988 Dennis, Pat CB 2000-01 Dressler, Doug RB 1975 Jenkins, Keyvan RB 1988 Johnson, Darrius CB 2003 Hill, Kenny S 1998 McCarthy, Kyle DB 2012 Perker, Anthony CB 1991 Verkinson, Darrius CB 2008-19 Parker, Anthony CB 1991 Verkinson, Darrius CB 2008-19 Winchester, James LS 2001-04 Lane, MacArthur RB 1975-87 Malone, Darrell CB 1992 Millams, Shaunard S 2001-04 Lane, MacArthur RB 1975-87 Malone, Darrell CB 1992 Millard, Trey GB 1992 Martin, Don CB 1996-99 Marts, Shaunard S 2001-04 Lane, MacArthur RB 1975-87 Malone, Darrell CB 1992 Millams, Lawrence RB 1983-94 McGarthy, Kyle DB 2012-04 Carter, M.L. CB 1979-81 Malone, Darrell CB 1992 Millard, Trey GB 1992-91 Mill, Menny S 1996 Marts, Shaunard S 2001-04 Lane, MacArthur RB 1975-78 Malone, Darrell CB 1992 Millams, Ashunard S 2001-04 Lane, MacArthur RB 1975-78 Malone, Darrell CB 1992 Millams, Lawrence RB 1983-84 McGarter, M.L. CB 1979-81 MocQarter, M.L. CB 1979-81 MocQarter, M.L. CB 1979-81 MocQarter, M.L. CB 1979-81 MocQarthy, Kyle DB 2012 Mortin, Mortin CB 1980-91 Mortin, Mortin CB 1982-91 Mortin, Mortin CB 1982-18 Mortin, Mortin				Raher Rilly		2001-03
Hillis, Peyton						
Jackson, Charlie DT 1960 Cary, Ken RB 1984-85, 87 Mack, Cedric CB 1992 Marsalis, Jim CB 1968-75 Malker, Bracy S 1994, 1998-00 Milliard, Trey FB 2006 Milliard, Javarris RB 1976-77 Milliams, Lawrence WR 1976-77 Milliams, Lawrence WR 1976-77 Milliams, Lawrence WR 1976-77 Milliams, Robert CB 1993 Makey, Marcus CB 2006 Makey, Marcus CB 2008 Make						
Lacy, Ken RB 1984-85, '87 Holmes, Robert RB 1968-71 Mack, Cedric CB 1992 Johnson, Jimmie TE 1994 Marsalis, Jim CB 1995-75 Johnson, Jimmie TE 1998 Millard, Trey FB 2016 LaGrand, Morris RB 1975 Walker, Bracry S 1994, 1998-00 McNeil, Pat RB 1975 Williams, Lawrence WR 1976-77 McNeil, Pat RB 1976-77 Williams, Lawrence WR 1976-77 McNeil, Pat RB 1976-77 Williams, Lawrence CB 2010 McNeil, Pat RB 1980-91 Bates, Jackie CB 2010 CB 1989-91 Petry, Stan CB 1989-91 Connot, Scott S 1979-82 Stargell, Tony CB 1986-67 Dennis, Pat CB 2004 Thomas, Gene FB 1986-67 Thompson, Doug RB 1997-7 Stargell, Tony C						
Marsails, Jim CB 1969-75 Valker, Bracy Johnson, Sidney CB 1988 Millard, Trey FB 2016 LaGrand, Morris RB 1975 Walker, Bracy RB 2009 Maxey, Marcus CB 2006 McNeil, Pat RB 1976-77 Maxey, Marcus CB 2007 McNeil, Pat RB 1976-77 McNeil, Pat RB 1988-91 Petry, Stan CB 2009-10 Thomas, Gene FB 1986-67 Thompson, Ernie RB 1986-67 Thompson, Ernie RB 1986-67 Thompson, Ernie RB 1987-75						
Millard, Trey	•					
Walker, Bracy S 1994, 1998-00 Maxey, Marcus CB 2006 Williams, Lawrence Williams, Lawrence Williams, Robert WR 1976-77 Merritt, Michael TE 2008 Williams, Robert CB 1993 Petry, Stan CB 1989-91 Eates, Jackie CB 2010 Christopher, Herb CB 2004 Christopher, Herb CB 1979-82 Connot, Scott S 1979-82 Connot, Scott S 1998 1966-67 Talton, Ken RB 1980 Thomas, Gene FB 1980 Thomas, Gene FB 1966-67 Thompson, Ernie RB 1993 Thompson, Ernie RB 1993 Thompson, Ernie RB 1980 Thompson, Ernie RB 1980 Thompson, Ernie RB 1980 Thompson, Ernie RB 1980 Thompson, Ernie RB 1983 Thompson, Ernie RB 1983 Thompson, Ernie RB 1983 Thompson, Ernie RB 1983 Thompson, Ernie RB 1987 Thompson, Ernie						
Williams, Lawrence Williams, Robert WR 1976-77 Merritt, Michael TE 2008 Williams, Robert #41 Betry, Stan CB 1989-91 #41 #41 Betry, Stan CB 1989-91 Bates, Jackie CB 2010 Saxon, James RB 1988-91 Christopher, Herb S 1979-82 Stargell, Tony CB 1996 Connot, Scott S 2004 Thomas, Gene FB 1980 Connot, Scott S 2004 Thomas, Gene FB 1966-67 Crawford, Keith S 1988 1987 Dennis, Pat CB 2000-01 B 1993 Dennis, Pat CB 2000-10 B 1993 Jankowski, Bruce RB 1987 Brock, Kevin TE 2013 Jankowski, Bruce WR 1971-72 Castille, Tim RB 2009-10 Jankowski, Bruce WR 1971-72 Castille, Tim RB 1987 <						
Williams, Robert CB 1993 Petry, Stan CB 1989-91 Pope, Leonard TE 2009-11 Saxon, James RB 1988-91 Pope, Leonard TE 2009-11 Saxon, James RB 1986-97 RB 1996 Talton, Ken RB 1980 Talt						
H41						
Bates, Jackie CB 2010 Stargell, Tony CB 1996 Christopher, Herb S 1979-82 Talton, Ken RB 1980 Connot, Scott S 2004 Thomas, Gene FB 1966-67 Crawford, Keith S 1998 1975 Evans, James RB 1987 Evans, James RB 1987 Evans, James RB 1987 Brock, Kevin TE 2013 Castille, Tim RB 2009-10 Jankowski, Bruce WR 1971-72 Clemons, Michael RB 1987 McCarthy, Kyle DB 2012 Gray, Tim S 1996-99 Jones, Victor RB 1997 Jones, Victor RB 1997-75 Winchester, James LS 2015-16 King, Bruce RB 1985-86 Moreau, Frank RB 1990-91 Cruz, Ronnie RB 2001-04 Lane, MacArthur RB 1975-78 Malone, Darrell CB 1991 Golub, Charles S 1990-91 Carter, M.L. CB 1991 Cruz, Ronnie RB 1992 Carter, M.L. CB 1992 Golub, Chris S 1993-94 Cartelli, Sabby S 2001-04 Lane, MacArthur RB 1975-78 Malone, Darrell CB 1992 Golub, Chris S 1977 Minoy, Charles S 1991-94 Moreau, Frank S 2005-06 Piscitelli, Sabby S 2011 Martin, Don CB 1975 Ricks, Lawrence RB 1983-84 McGraw, Jon S 2007-11 Robinson, Johnny S/HB 1960-71 South, Jeff RB 1985-86 Smith, Jeff RB 1985-86 Smith, Loris WR 1973 Smith, Jeff RB 1985-86 Smith, Chris WR 1973 Smith, Jeff RB 1985-86 Smith, Ch				Pope, Leonard	TE	2009-11
Christopher, Herb S	Bates Jackie		2010			
Connot, Scott S 2004 Thomas, Gene FB 1966-67 Crawford, Keith S 1998 1993 1993 Dennis, Pat CB 2000-01 1993 1994						
Dennis, Pat						
Dressler, Doug RB 1975 Evans, James RB 1987 Brock, Kevin TE 2013 Hill, Kenny S 1989 Castille, Tim RB 2009-10 Jankowski, Bruce WR 1971-72 Clemons, Michael RB 1987 Jenkins, Keyvan RB 1988 Dombroski, Paul S 1980-81 Johnson, Darrius CB 2003 Fields, Jitter RB 1987 McCarthy, Kyle DB 2012 Gray, Tim S 1976-78 Parker, Anthony CB 1991 Grigsby, Boomer FB/LB 2005-07 Pippens, Woodie RB 1987 Jones, Dominique TE 2013 Tongue, Reggie S 1996-99 Jones, Victor RB 1994 Whitmore, David S 1993-94 Kearney, Jim DB 1967-75 Winchester, James LS 2015-16 King, Bruce RB 1905-76 Carter, M.L. CB 1979-81				I nompson, Ernie		1993
Hill, Kenny	Dressler, Doug	RB	1975			
Jankowski, Bruce WR 1971-72 Clemons, Michael RB 1987 Jenkins, Keyvan RB 1988 1988 Dombroski, Paul S 1980-81 Johnson, Darrius CB 2003 Fields, Jitter RB 1987 McCarthy, Kyle DB 2012 Gray, Tim S 1976-78 Parker, Anthony CB 1991 Grigsby, Boomer FB/LB 2005-07 Pippens, Woodie RB 1987 Jones, Dominique TE 2013 Tongue, Reggie S 1996-99 Jones, Victor RB 1994 Whitmore, David S 1993-94 Kearney, Jim DB 1967-75 Winchester, James LS 2015-16 King, Bruce RB 1985-86 Moreau, Frank RB 1985-86 Moreau, Frank RB 2000 Carter, M.L. CB 1979-81 Thompson, Bennie S 1992-93 Cx, Mike FB 2008-10 Walshington, Charles DB <						
Jenkins, Keyvan RB 1988 Dombroski, Paul S 1980-81 Johnson, Darrius CB 2003 Fields, Jitter RB 1987 McCarthy, Kyle DB 2012 Grigsby, Boomer S 1976-78 Parker, Anthony CB 1997 Grigsby, Boomer FB/LB 2005-07 Pippens, Woodie RB 1987 Jones, Dominique TE 2013 Tongue, Reggie S 1996-99 Jones, Victor RB 1994 Whitmore, David S 1993-94 Kearney, Jim DB 1967-75 Winchester, James LS 2015-16 King, Bruce RB 1985-86 Moreau, Frank RB 1985-86 Moreau, Frank RB 2000 Carter, M.L. CB 1979-81 Thompson, Bennie S 1992-93 Cox, Mike FB 2008-10 Washington, Charles DB 1990-91 Cruz, Ronnie RB 2001-04 Washington, Charles DB 1990-91 <td></td> <td></td> <td></td> <td></td> <td></td> <td></td>						
McCarthy, Kyle DB 2012 Gray, Tim S 1976-78 Parker, Anthony CB 1991 Grigsby, Boomer FB/LB 2005-07 Pippens, Woodie RB 1987 Jones, Dominique TE 2013 Tongue, Reggie S 1996-99 Jones, Victor RB 1994 Whitmore, David S 1993-94 Kearney, Jim DB 1967-75 Winchester, James LS 2015-16 Kearney, Jim DB 1967-75 Winchester, James LS 2015-81 Moreau, Frank RB 200 Carter, M.L. CB 1979-81 Thompson, Bennie S 1992-9	, ,					
Parker, Anthony CB 1991 Grigsby, Boomer Jones, Blast Jones, Dominique FB/LB 2005-07 Pippens, Woodie Reggie RB 1987 Jones, Dominique TE 2013 Tongue, Reggie S 1996-99 Jones, Victor RB 1994 Whitmore, David S 1993-94 Kearney, Jim DB 1967-75 Winchester, James LS 2015-16 King, Bruce RB 1985-86 Winchester, James LS 2015-06 King, Bruce RB 1967-69 Carter, M.L. CB 1979-81 Thompson, Bennie S 1992-93 Cruz, Ronnie RB 2005-06 Williams, Robert CB 1998-99 Zaruba, Carroll DB 1960-71						
Tongue, Reggie S 1996-99 Jones, Victor RB 1994 Whitmore, David S 1993-94 Kearney, Jim DB 1967-75 Winchester, James LS 2015-16 King, Bruce RB 1985-86 Moreau, Frank RB 2000 Smith, Noland WR 1967-69 Carter, M.L. CB 1979-81 Thompson, Bennie S 1992-93 Cox, Mike FB 2008-10 Washington, Charles DB 1992-93 Cruz, Ronnie RB 2005-06 Williams, Robert CB 1998-99 Donaldson, Jeff S 1990 Zaruba, Carroll DB 1960-91 Harts, Shaunard S 2001-04 Zaruba, Carroll DB 1960 Lane, MacArthur RB 1975-78 Hodge, Alphonso CB 2005-06 Piscitelli, Sabby S 2011 Martin, Don CB 2005-06 Piscitelli, Sabby S 2011 McGraw, Jon S 2007-11	3.					
Whitmore, David Winchester, James S 1993-94 LS Kearney, Jim DB 1967-75 Winchester, James LS 2015-16 King, Bruce RB 1985-86 Moreau, Frank RB 2000 Smith, Noland WR 1967-69 Smith, Noland WR 1967-69 Thompson, Bennie S 1992-93 Cox, Mike FB 2008-10 Washington, Charles DB 1990-91 Cruz, Ronnie RB 2005-06 Williams, Robert CB 1998-99 Donaldson, Jeff S 1990 Villiams, Robert CB 1998-99 Zaruba, Carroll DB 1960 Harts, Shaunard S 2001-04 Lane, MacArthur RB 1975-78 Malone, Darrell CB 1992 Golub, Chris S 1977 Mincy, Charles S 1991-94 Hodge, Alphonso CB 2005-06 Piscitelli, Sabby S 2011 Martin, Don CB 1975 Robinson,						
Winchester, James LS 2015-16 King, Bruce RB 1985-86 Carter, M.L. CB 1979-81 King, Bruce RB 2000 Cox, Mike FB 2008-10 WR 1967-69 Cruz, Ronnie FB 2008-10 Washington, Charles DB 1990-91 Cruz, Ronnie RB 2005-06 Williams, Robert CB 1998-99 Donaldson, Jeff S 1990 Williams, Robert CB 1998-99 Lane, MacArthur RB 1975-78 Malone, Darrell CB 1992 Golub, Chris S 1977 Mincy, Charles S 1991-94 Hodge, Alphonso CB 2005-06 Piscitelli, Sabby S 2011 Martin, Don CB 1975 Ricks, Lawrence RB 1983-84 McGraw, Jon S 2007-11 Robinson, Johnny S/HB 1960-71 Scott, Todd S 1997 Smith, Jeff RB 1985-86 Smith, Chris	0 , 00					
Carter, M.L. CB 1979-81 Thompson, Bennie S 1992-93 Cox, Mike FB 2008-10 Cruz, Ronnie RB 2005-06 Williams, Robert CB 1998-99 Zaruba, Carroll DB 1960 Harts, Shaunard S 2001-04 Lane, MacArthur RB 1975-78 Malone, Darrell CB 1992 Mincy, Charles S 1991-94 Hodge, Alphonso CB 2005-06 Piscitelli, Sabby S 2011 Martin, Don CB 1975 Ricks, Lawrence RB 1983-84 McGraw, Jon S 2007-11 Robinson, Johnny S/HB 1960-71 Sherman, Anthony FB 2013-16 Scott, Todd S 1997 Smith, Jeff RB 1985-86 Smith, Chris WR 1973						
Carter, M.L. CB 1979-81 Thompson, Bennie S 1992-93 Cox, Mike FB 2008-10 Washington, Charles DB 1990-91 Cruz, Ronnie RB 2005-06 Williams, Robert CB 1998-99 Donaldson, Jeff S 1990 Zaruba, Carroll DB 1960 Harts, Shaunard S 2001-04 Jane, MacArthur RB 1975-78 Jane, Carroll DB 1960 Malone, Darrell CB 1992 Golub, Chris S 1977 Mincy, Charles S 1991-94 Hodge, Alphonso CB 2005-06 Piscitelli, Sabby S 2011 Martin, Don CB 1975 Ricks, Lawrence RB 1983-84 McGraw, Jon S 2007-11 Robinson, Johnny S/HB 1960-71 Osley, Willie DB 1974 Sherman, Anthony FB 2013-16 Scott, Todd S 1997 Smith, Jeff RB 1985-86 S	$\rho^{(2)} = 1 - \frac{1}{2} \rho^{(2)} + \frac{1}{2} \frac{1}{2} \rho^{(2)} = 2 \frac{1}{2} \rho^{(2)}$	#42				
Cox, Mike FB 2008-10 Washington, Charles DB 1990-91 Cruz, Ronnie RB 2005-06 Williams, Robert CB 1998-99 Donaldson, Jeff S 1990 Zaruba, Carroll DB 1998-99 Harts, Shaunard S 2001-04 DB 1960 Lane, MacArthur RB 1975-78 Malone, Darrell CB 1992 Mincy, Charles S 1991-94 Hodge, Alphonso CB 2005-06 Piscitelli, Sabby S 2011 Martin, Don CB 1975 Ricks, Lawrence RB 1983-84 McGraw, Jon S 2007-11 Robinson, Johnny S/HB 1960-71 Osley, Willie DB 1974 Sherman, Anthony FB 2013-16 Scott, Todd S 1997 Smith, Jeff RB 1985-86 Smith, Chris WR 1973	Carter, M.L.		1979-81			
Donaldson, Jeff S 1990 Zaruba, Carroll DB 1960 Harts, Shaunard S 2001-04 #47 Lane, MacArthur RB 1975-78 #47 Malone, Darrell CB 1992 Golub, Chris S 1977 Mincy, Charles S 1991-94 Hodge, Alphonso CB 2005-06 Piscitelli, Sabby S 2011 Martin, Don CB 1975 Ricks, Lawrence RB 1983-84 McGraw, Jon S 2007-11 Robinson, Johnny S/HB 1960-71 Osley, Willie DB 1974 Sherman, Anthony FB 2013-16 Scott, Todd S 1997 Smith, Jeff RB 1985-86 Smith, Chris WR 1973	Cox, Mike	FB		Washington, Charles		
Harts, Shaunard S 2001-04 #47 Lane, MacArthur RB 1975-78 Golub, Chris S 1977 Malone, Darrell CB 1992 Golub, Chris S 1977 Mincy, Charles S 1991-94 Hodge, Alphonso CB 2005-06 Piscitelli, Sabby S 2011 Martin, Don CB 1975 Ricks, Lawrence RB 1983-84 McGraw, Jon S 2007-11 Robinson, Johnny S/HB 1960-71 Osley, Willie DB 1974 Sherman, Anthony FB 2013-16 Scott, Todd S 1997 Smith, Jeff RB 1985-86 Smith, Chris WR 1973						
Malone, Darrell CB 1992 Golub, Chris S 1977 Mincy, Charles S 1991-94 Hodge, Alphonso CB 2005-06 Piscitelli, Sabby S 2011 Martin, Don CB 1975 Ricks, Lawrence RB 1983-84 McGraw, Jon S 2007-11 Robinson, Johnny S/HB 1960-71 Osley, Willie DB 1974 Sherman, Anthony FB 2013-16 Scott, Todd S 1997 Smith, Jeff RB 1985-86 Smith, Chris WR 1973	The state of the s	S				1000
Mincy, Charles S 1991-94 Piscitelli, Sabby Hodge, Alphonso CB 2005-06 Piscitelli, Sabby S 2011 Martin, Don CB 1975 Ricks, Lawrence RB 1983-84 McGraw, Jon S 2007-11 Robinson, Johnny S/HB 1960-71 Osley, Willie DB 1974 Sherman, Anthony FB 2013-16 Scott, Todd S 1997 Smith, Jeff RB 1985-86 Smith, Chris WR 1973				Colub Chris		4077
Piscitelli, Sabby S 2011 Martin, Don CB 1975 Ricks, Lawrence RB 1983-84 McGraw, Jon S 2007-11 Robinson, Johnny S/HB 1960-71 Osley, Willie DB 1974 Sherman, Anthony FB 2013-16 Scott, Todd S 1997 Smith, Jeff RB 1985-86 Smith, Chris WR 1973						
Robinson, Johnny S/HB 1960-71 Osley, Willie DB 1974 Sherman, Anthony FB 2013-16 Scott, Todd S 1997 Smith, Jeff RB 1985-86 Smith, Chris WR 1973		S		0	CB	1975
Sherman, Anthony FB 2013-16 Scott, Todd S 1997 Smith, Jeff RB 1985-86 Smith, Chris WR 1973						
Smith, Jeff RB 1985-86 Smith, Chris WR 1973						
Washington, Tim CB 1982	Smith, Jeff	RB				
	Washington, Tim	СВ	1982			

layer	Pos.	Year(s)	Player	Pos.	Year(s
	#48		Humphrey, Tom	С	1974
len, Nate	СВ	1971-74	Hyde, Glenn	C	1987
urgmeier, Ted	S	1978	Johnson, James-Mic		2013-14
olter, Jeff	DB	1987	Jolly, Ken	LB	1984-8
afford, Thomas	LS	2008-09	Kershaw, William	LB	2006-07
amble, Kenny	RB	1988-90	Nicolas, Dadi	LB	2016
adnot, James	RB	1980-83	Olsen, Orrin	C/G	1976
ones, E.J.	RB	1985	O'Neal, Andre	LB	2000-0
ane, Garcia	CB	1985, 1987	Pimentel, Mickey	LB	200
angford, Reshard	S	2009-11	Rogers, Tracy	LB	1990-96
lcDougald, Bradley	S	2013	Siler, Brandon	LB	2011-12
lcNair. Todd	RB	1989-93, 1996	Snipes, Angelo	LB	1987-89
lenzie, De'Quan	DB	2012	Walden, Erik	LB	2008
				#53	
erry, Ed	TE TE	2005			
opson, Ted		1997-98	Andrews, Billy	LB	1976-77
mith, Terrance	LB	2016	Avery, Ken	LB	1975
towers, Tommie	RB	1994	Griffin, Kris	LB	2005-06
aylor, Steve	S	1976	Hamilton, Rick	DE	1994-9
ashington, Brian	S	1995-96	Howard, Todd	LB	1987-88
ood, Duane	DB	1960-64	Jones, Fred	LB	2003-04
	#49		Mays, Joe	LB	2014
1 2			Moten, Gary	LB	1987
ograkus, Steve	S	1976	Patton, Marvcus	LB	1999-02
iMarco, Patrick	FB	2012	Paul, Whitney	DE/LB	1976-81, 1986
ay, Matt	S	1994	Rush, Bob	C	1983-8
ackson, Gerald	S	1979	Stephens, Santo	LB	1993
elson, Teddy	CB	1987	Webster, Mike	C	1989-90
ollard, Bernard	S	2006-08	Williams, Demorrio	LB	2008-1
ichardson, Tony	FB	1995-05	Wilson, Ramik	LB	2015-16
orensen, Daniel	S	2014-16	Wilcon, Ramin		2010 11
homas, Charlie	RB	1975		#54	
	#50		Ashley, Walker Lee	LB	1989
<u> </u>			Cofield, Tim	LB	1986-88
nderson, Erick	LB	1992-93	Favors, Greg	LB	1998
tkins, Larry	S/LB	1999-02	Greene, Ted	LB	1960-6
arton, Jim	С	1960	Hudock, Mike	С	196
oiman, Rocky	LB	2008	Manumaleuga, Franl	k LB	1979-8
aveness, Ronnie	LB	1965	Moses, Dezman	LB	2013-10
aniels, Calvin	LB	1982-85	Ochi, Victor	LB	2016
avis, Anthony	LB	1994-98	Simien, Tracy	LB	1991-9
el Rio, Jack	LB	1987-88	Walker, James	LB	198
arris, Napoleon	LB	2007-08	Waters, Brian	Ğ	2000-10
ouston, Justin	LB	2011-16	Werner, Clyde	LB	1970-74, 1976
earney, Tim	LB	1975	rremen, enjue		1010 11, 1011
lcGovern, Rob	LB	1989-90		#55	
litchell, Kawika	LB	2003-06	Best, Keith	LB	1972
riad, Mike	С	1970-73	Cooper, Louis	LB	1985-90
eterson, Cal	LB	1979-81	Dimmick, Tom	C	1960
anders, Clarence	LB	1978	Dumas, Troy	LB	1995-97
hornbladh, Bob	LB	1974	Ford, Dee	LB	2014-16
abel, Mike	LB	2009-10	George, Ron	LB	1998-0
, <u>-</u>			Holub, E.J.	C/LB	1961-70
	#51	THE PERSON NAMED IN	·		
ush, Lew	LB	2000-02	Jordan, Akeem	LB	2013
adrez, Glenn	LB	2001-02	Kehl, Bryan	LB	2012
arche, Jean-Philippe		2007-02	Klug, Dave	LB	1981-83
nnalley, Rick	C	1986-87	Peterson, Bill	LB	1975
aser, Jim	LB	1965	Randle, Ervin	LB	1991-92
aser, Jim ujita, Scott	LB	2002-04	Rogers, Justin	LB	2009
ujita, Scott rigsby, Boomer	FB/LB	2002-04	Rozumek, Dave	LB	1976-79
ackson, Charles	LB	2005-07 1978-84	Scanlon, Rich	LB	2004-0
			Sheffield, Cameron	LB	2010-12
ingner, Adam	C	1983-86, 1988	Stams, Frank	LB	1999
nch, Jim	LB	1967-77	Stills, Gary	LB/DE	1999-0
anusky, Greg	LB	1994-99	Thomas, Pat	LB	2007-08
arts, Lonnie	LB	1991-93			
ys, Corey	LB	2009-10		#56	
ller, Gabe	LB	2011	Ale, Arnold	LB	1994
ombo, Frank	LB	2013-16	Ane, Charlie	C	1975-80
			Beisel, Monty	LB/DE	2001-04, 2009
	#52	The Property of the Control of the C	Bush, Lew	LB	2001-04, 2003
pell, Bud	LB	1966-68	Cancik, Phil	LB	198
nderson, Charlie	LB	2010	Cancik, Phil Corey, Walt	LB	1960-66
	LB	2001-04, 2009			
eisei, ivioniv			Dixon, Ernest	LB	1998
eisel, Monty aver, Quinton	I R	2002-04	Ough are Ter		
aver, Quinton	LB I B	2002-04	Graham, Tom	LB	1974
iver, Quinton itewood, Curtis	LB	2008	Hackett, Dino	LB	1986-92
ver, Quinton					

	_		l - .	_	
Player	Pos.	Year(s)	Player	Pos.	Year(s)
Simmons, Wayne	LB LB/DE	1997-98	Alleman, Andy	C/G G/C	2009 1989
Stills, Gary		1999-05	Chilton, Gene Fournet. Sid	G/C G	1960-61
	#57		Helton, Darius	Ğ	1977
Alexander, D.J.	LB	2015-16	Kirchbaum, Kelly	LB	1980
Baldwin, Johnny	LB LB	2007 1979-85	Liggett, Bob Lingner, Adam	DT C	1970 1983-86, 1988
Blanton, Jerry Cole, Justin	LB	2010	McLean, Ron	NT	1988
Dacus, Weston	LB	2008-09	Parker, Glenn	G/T	1997-99
Elrod, Jimbo	LB	1976-78	Pietrzak, Jim	C	1987
Harrell, James	LB	1987	Story, Bill	G C	1975
Holmes, Bruce Houston, Bobby	LB LB	1987 1997	Thomas, Todd Wiegmann, Casey	C	1981 2001-07, 2010-11
Jamison, George	LB	1994-96			
Johnson, Nico	LB	2013		3 - Ret	
Martin, Chris	LB	1988-92	Lanier, Willie	LB	1967-77
Maslowski, Mike Palewicz, Al	LB LB	1999-04 1973-75	Maas, Bill Olenchalk, John	NT/DE C/LB	1984-92 1981-82
Willard, Jerrott	LB	1998	Terrell, Marvin	G	1960-63
Williams, Leon	LB	2012		#64	
#58	8 - Reti	red	Acker, Bill	NT/DE	1982, 1987
Baugh, Tom	С	1986-88	Beisler, Randy	G	1902, 1907
Martin, Dave	LB	1968	Feehery, Gerry	Č	1988
Potter, Steve	LB	1983	Harvey, James	G	1987-88
Rice, Andrew	DT	1966-67	Kirchner, Mark	T/G	1983
Rudnay, Jack Thomas, Derrick	C LB	1970-82 1989-99	Krisher, Bill Kush, Eric	G C	1960-61 2013-14
Thompson, Arland	G	1987	Mattison, Bryan	č	2012
	#59		Merz, Curt	G/DE	1962-68
Dankan Okassus		0000.05	Munyer, Daniel	OL	2015
Barber, Shawn Belcher, Jovan	LB LB	2003-05 2009-12	Oldermann, Bob Niswanger, Rudy	G C	1985 2006-10
Burks, Ray	LB	1977	Ricketts, Tom	Ğ	1993
Cadrez, Glenn	LB	2001-02	Studdard, Les	C	1982
Edwards, Donnie	LB	1996-01, 2007-08	Tamm, Ralph	G	1997-99
Fields, Jaime Franklin, Jerry	LB LB	1993-95 2014	Washington, Thomas		2000
Harvey, Stacy	LB	1989		#65	
Hawkins, Andy	LB	1988	Adkins, Kevin	С	1987
Kelly, Colin	OL	2013	Black, Jordan	G/T	2003-06
March-Lillard, Justin Snow, Percy	LB LB	2015-16 1990-92	Condon, Tom Devey, Jordan	G G	1974-84 2016
Spani, Gary	LB	1978-86	DiGiacomo, Curt	G	1988
- parin, can'y			Fada, Rob	G	1985
B. J. Mill	#60	4000	Gilliam, Jon	С	1961-67
Baab, Mike Daney, George	C G	1992 1968-74	Henry, Ricky	G C	2013 1992
De La Puente, Brian	G	2008	Kauahi, Kani Knapp, Lindsay	G/T	1993-94
Herkenhoff, Matt	Т	1976-85	Lilja, Ryan	G	2010-12
Ingram, Byron	G	1987-88	Prudhomme, Remi	G	1968-69
Leffew, Travis Lindstrom, Chris	T DE	2007 1987	Smith, Jeff	C/G T	1996-99
Ndukwe, Ikechuku	G/T	2009	Taylor, Herb Threats, Jabbar	DĖ	2007-08 2002
Pughsley, Jarrod	OL	2015	Washington, Tavares	G	2008
Reynolds, Al	G	1960-67	Winters, Frank	G/C	1990-91
Terry, Chris Willis, Donald	T G	2006-07 2000-04		#66	
Willis, Dorlaid		2000-04	Bishop, Sonny	G	1962
	#61		Budde, Brad	G	1980-86
Adickes, Mark	G	1986-89	Diamond, Bill	G	1963
Biodrowski, Dennis Brown, Colin	G G	1963-67 2009	Doubiago, Dan Frazier, Wayne	WR C	1978 1966-67
Burton, Antwon	DT	2008	Frey, Dick	DE	1960
Cadwell, John	G	1961	Grubbs, Ben	G	2015
Culp, Curley	DT	1968-74	Harris, Darryl	G	2009
Fazier, Cliff Grunhard, Tim	DT C	1977 1990-00	Hochstein, Russ Ingram, Johnathan	G C	2012 2004-05
Hudson, Bob	LB	1960	Newson, Tony	LB	2004-03
Hudson, Rodney	G/C	2011-14	Rasley, Rocky	G	1975
Morse, Mitch	C	2015-16	Riley, Victor	Ţ	1998-01
Parrish, Don Sharpe, Montique	NT DT	1978-82 2003	Siglar, Ricky Stein, Bob	T LB	1993-96, 1998 1969-72
Stallings, Tre	G	2006-07	Wickert, Tom	G	1909-72
Zamberlin, John	LB	1983-84	,	#67	
	#62		Andorson Jasan		2000
			Andersen, Jason	G/C	2002

	_		l	_	
Player	Pos.	Year(s)	Player	Pos.	Year(s)
Black, James Bober, Chris	DE G/T	1987 2004-07	Svitek, Will Thorp, Don	T DE	2005-07 1988
Kubik, Brad	Ğ	1998-99	тногр, Бон		1900
Larpenter, Carl	G	1962	Alf. I D	#72	0000.00
Proby, Bryan Ranglin, Rich	DT OL	1995 2012	Alford, Darnell DiMidio, Tony	T T	2000-02 1966-67
Richardson, Barry	T	2008-11	Dorsey, Glenn	DE/DT	2008-12
Seals, George	DT	1972-73	Fisher, Eric	T	2013-16
Stensrud, Mike Still, Art	NT/DE DE	1988 1978-87	Johnson, Stan Lutz, David	NT G/T	1978 1983-92
Swoops, Patrick	NT	1991	Maczuzak, John	DT	1964
Wilson, Mike	G	1975	Murphy, Montez	DE	2006
Word, Mark	DE	1999	Oates, Brad Parks, Nate	T T	1980-81 1997
	#68		Parquet, Jeremy	Ť	2005
Auer, Scott	G/T	1984-85	Rochester, Paul	DT	1960-63
Bernhardt, Roger Harris, Ryan	G T	1975 2014	Simons, Keith Smith, Franky	DT T	1976-77 1980
Maneri, Steve	Т	2011	Smith, Khreem	DĖ	2007
Morris, Michael	C	1989	Staysniak, Joe	G	1992
Nunnery, R.B. Person, Mike	DT OL	1960 2016	Villa, Danny Walton, Wayne	G G/T	1993-96 1973-74
Shields, Will	G	1993-06	Williams, Sammy	Ť	1999
Waldron, Dustin	T	2013		#73	
Walker, Wayne	K	1967	Asamoah, Jon	G	2010-13
	#69		Dawson, Mike	NT	1984
Allen, Jared	DE	2004-07	Fulton, Zach	G/OL	2014-16
Allotey, Victor Blackshear, Jeff	G G	2001-02 2000	Harris, Michael Hill, Dave	C/G T	1989 1963-74
Criswell, Jeff	Т	1995-98	Jones, Adrian	G/T	2007-08
DeBernardi, Fred	DE	1974	Jones, Willie	T	2000-02
Headrick, Sherrill Lokey, Derek	LB DT	1960-67 2008-09	Jozwiak, Brian Palmer, Gery	G G	1986-88 1975
Meisner, Greg	DE	1989-90	Sandidge, Tim	DT	2006
Steinfeld, Al	С	1982	Simmons, Bob	G	1977-83
Watkins, Rokevious	OL	2013	Swanson, Pete Valerio, Joe	G/T T	1998 1991-95
D. AIG	#70	2027.00	Wolf, James	DŤ	1976
Boone, Alfonso	DT	2007-08 1989	Wolf, James		
Boone, Alfonso Cannon, Mark DeVito, Mike		2007-08 1989 2013-15	Wolf, James Acker, Bill	DT	
Cannon, Mark DeVito, Mike Farrier, Curt	DT C DE DT	1989 2013-15 1963-65	Wolf, James Acker, Bill Cornelison, Jerry	# 74 NT/DE T	1976 1982,1987 1960-65
Cannon, Mark DeVito, Mike Farrier, Curt Gales, Dion	DT C DE DT DE/DT	1989 2013-15 1963-65 2009	Wolf, James Acker, Bill Cornelison, Jerry Estes, Lawrence	# 74 NT/DE T DE	1976 1982,1987 1960-65 1975-76
Cannon, Mark DeVito, Mike Farrier, Curt Gales, Dion Kelly, Bobby Lathrop, Kit	DT C DE DT	1989 2013-15 1963-65 2009 1967 1986	Wolf, James Acker, Bill Cornelison, Jerry Estes, Lawrence Fanaika, Paul Graham, Derrick	#74 NT/DE T DE OL T	1976 1982,1987 1960-65
Cannon, Mark DeVito, Mike Farrier, Curt Gales, Dion Kelly, Bobby Lathrop, Kit McElroy, Reggie	DT C DE DT DE/DT T DE T	1989 2013-15 1963-65 2009 1967 1986 1993	Wolf, James Acker, Bill Cornelison, Jerry Estes, Lawrence Fanaika, Paul Graham, Derrick Holmes, Pat	#74 NT/DE T DE OL T DE	1976 1982,1987 1960-65 1975-76 2015 1974-82 1973
Cannon, Mark DeVito, Mike Farrier, Curt Gales, Dion Kelly, Bobby Lathrop, Kit McElroy, Reggie Mims, David	DT C DE DT DE/DT T DE T T	1989 2013-15 1963-65 2009 1967 1986 1993 2011	Wolf, James Acker, Bill Cornelison, Jerry Estes, Lawrence Fanaika, Paul Graham, Derrick Holmes, Pat Jenkins, Trezelle	MT/DE T DE OL T DE T T T	1976 1982,1987 1960-65 1975-76 2015 1974-82 1973 1995-97
Cannon, Mark DeVito, Mike Farrier, Curt Gales, Dion Kelly, Bobby Lathrop, Kit McElroy, Reggie Mims, David Nelson, Mark Nicholson, Jim	DT C DE DT DE/DT T DE T T T	1989 2013-15 1963-65 2009 1967 1986 1993 2011 1987	Wolf, James Acker, Bill Cornelison, Jerry Estes, Lawrence Fanaika, Paul Graham, Derrick Holmes, Pat Jenkins, Trezelle Keating, Tom Koch, Pete	MT/DE T DE OL T DE T DE T DE T DE T DE T DE	1976 1982,1987 1960-65 1975-76 2015 1974-82 1973 1995-97 1974-75 1985-87
Cannon, Mark DeVito, Mike Farrier, Curt Gales, Dion Kelly, Bobby Lathrop, Kit McElroy, Reggie Mims, David Nelson, Mark Nicholson, Jim Rourke, Jim	DT C DE DT DE/DT T DE T T T T	1989 2013-15 1963-65 2009 1967 1986 1993 2011 1987 1974-79 1980-84, 1986	Wolf, James Acker, Bill Cornelison, Jerry Estes, Lawrence Fanaika, Paul Graham, Derrick Holmes, Pat Jenkins, Trezelle Keating, Tom Koch, Pete Linkenbach, Jeff	MT/DE T DE OL T DE T DE T DE G	1976 1982,1987 1960-65 1975-76 2015 1974-82 1973 1995-97 1974-75 1985-87 2014
Cannon, Mark DeVito, Mike Farrier, Curt Gales, Dion Kelly, Bobby Lathrop, Kit McElroy, Reggie Mims, David Nelson, Mark Nicholson, Jim	DT C DE DT DE/DT T DE T T T	1989 2013-15 1963-65 2009 1967 1986 1993 2011 1987	Wolf, James Acker, Bill Cornelison, Jerry Estes, Lawrence Fanaika, Paul Graham, Derrick Holmes, Pat Jenkins, Trezelle Keating, Tom Koch, Pete	MT/DE T DE OL T DE T DE T DE T DE T DE T DE	1976 1982,1987 1960-65 1975-76 2015 1974-82 1973 1995-97 1974-75 1985-87
Cannon, Mark DeVito, Mike Farrier, Curt Gales, Dion Kelly, Bobby Lathrop, Kit McElroy, Reggie Mims, David Nelson, Mark Nicholson, Jim Rourke, Jim Sally, Jerome Shields, Billy Smith, Dave	DT C DE DT T T T T T G NT T WR	1989 2013-15 1963-65 2009 1967 1986 1993 2011 1987 1974-79 1980-84, 1986 1988 1985	Wolf, James Acker, Bill Cornelison, Jerry Estes, Lawrence Fanaika, Paul Graham, Derrick Holmes, Pat Jenkins, Trezelle Keating, Tom Koch, Pete Linkenbach, Jeff Lloyd, Jeff Mangiero, Dino Schwartz, Geoff	MT/DE T DE OL T DE T DT DT DT DC G NT NT G/T	1976 1982,1987 1960-65 1975-76 2015 1974-82 1973 1995-97 1974-75 1985-87 2014 1978 1980-83 2013
Cannon, Mark DeVito, Mike Farrier, Curt Gales, Dion Kelly, Bobby Lathrop, Kit McElroy, Reggie Mims, David Nelson, Mark Nicholson, Jim Rourke, Jim Sally, Jerome Shields, Billy Smith, Dave Smith, Sid	DT C DE DT DE/DT T T T T G NT T WR	1989 2013-15 1963-65 2009 1967 1986 1993 2011 1987 1974-79 1980-84, 1986 1988 1985 1973	Wolf, James Acker, Bill Cornelison, Jerry Estes, Lawrence Fanaika, Paul Graham, Derrick Holmes, Pat Jenkins, Trezelle Keating, Tom Koch, Pete Linkenbach, Jeff Lloyd, Jeff Mangiero, Dino Schwartz, Geoff Smith, Wade	MT/DE T DE OL T DE T DT DT DT DE G NT NT G/T G/T	1976 1982,1987 1960-65 1975-76 2015 1974-82 1973 1995-97 1974-75 1985-87 2014 1978 1980-83 2013 2008-09
Cannon, Mark DeVito, Mike Farrier, Curt Gales, Dion Kelly, Bobby Lathrop, Kit McElroy, Reggie Mims, David Nelson, Mark Nicholson, Jim Rourke, Jim Sally, Jerome Shields, Billy Smith, Dave	DT C DE DT T T T T T G NT T WR	1989 2013-15 1963-65 2009 1967 1986 1993 2011 1987 1974-79 1980-84, 1986 1988 1985 1973 1970-72 1997-03	Wolf, James Acker, Bill Cornelison, Jerry Estes, Lawrence Fanaika, Paul Graham, Derrick Holmes, Pat Jenkins, Trezelle Keating, Tom Koch, Pete Linkenbach, Jeff Lloyd, Jeff Mangiero, Dino Schwartz, Geoff	MT/DE T DE OL T DE T DT DT DE G NT NT G/T G/T DE T	1976 1982,1987 1960-65 1975-76 2015 1974-82 1973 1995-97 1974-75 1985-87 2014 1978 1980-83 2013
Cannon, Mark DeVito, Mike Farrier, Curt Gales, Dion Kelly, Bobby Lathrop, Kit McElroy, Reggie Mims, David Nelson, Mark Nicholson, Jim Rourke, Jim Sally, Jerome Shields, Billy Smith, Dave Smith, Sid Spears, Marcus Stone, Jack Wallace, Steve	DT C DE DT DE/DT T DE T T T G NT T WR T T	1989 2013-15 1963-65 2009 1967 1986 1993 2011 1987 1974-79 1980-84, 1986 1988 1985 1973 1970-72 1997-03 1960 1997	Wolf, James Acker, Bill Cornelison, Jerry Estes, Lawrence Fanaika, Paul Graham, Derrick Holmes, Pat Jenkins, Trezelle Keating, Tom Koch, Pete Linkenbach, Jeff Lloyd, Jeff Mangiero, Dino Schwartz, Geoff Smith, Wade Trosch, Gene Turley, Kyle Wallace, Steve	MT/DE T DE OL T DE T DT DE G NT NT G/T G/T DE T	1976 1982,1987 1960-65 1975-76 2015 1974-82 1973 1995-97 1974-75 1985-87 2014 1978 1980-83 2013 2008-09 1967-69 2006-07 1997
Cannon, Mark DeVito, Mike Farrier, Curt Gales, Dion Kelly, Bobby Lathrop, Kit McElroy, Reggie Mims, David Nelson, Mark Nicholson, Jim Rourke, Jim Sally, Jerome Shields, Billy Smith, Dave Smith, Sid Spears, Marcus Stone, Jack Wallace, Steve Williams, Stephen	DT C DE DT T T T T T T G NT T WR T T T T T T T T T T T T T T T T T	1989 2013-15 1963-65 2009 1967 1986 1993 2011 1987 1974-79 1980-84, 1986 1988 1985 1973 1970-72 1997-03 1960 1997 2006	Wolf, James Acker, Bill Cornelison, Jerry Estes, Lawrence Fanaika, Paul Graham, Derrick Holmes, Pat Jenkins, Trezelle Keating, Tom Koch, Pete Linkenbach, Jeff Lloyd, Jeff Mangiero, Dino Schwartz, Geoff Smith, Wade Trosch, Gene Turley, Kyle Wallace, Steve Williams, Brett	MT/DE T DE OL T DE T DE OL T DE G NT NT G/T G/T DE T T T	1976 1982,1987 1960-65 1975-76 2015 1974-82 1973 1995-97 1974-75 1985-87 2014 1978 1980-83 2013 2008-09 1967-69 2006-07 1997 2003-04
Cannon, Mark DeVito, Mike Farrier, Curt Gales, Dion Kelly, Bobby Lathrop, Kit McElroy, Reggie Mims, David Nelson, Mark Nicholson, Jim Rourke, Jim Sally, Jerome Shields, Billy Smith, Dave Smith, Sid Spears, Marcus Stone, Jack Wallace, Steve	DT C DE DT DE/DT T DE T T T G NT T WR T T	1989 2013-15 1963-65 2009 1967 1986 1993 2011 1987 1974-79 1980-84, 1986 1988 1985 1973 1970-72 1997-03 1960 1997	Wolf, James Acker, Bill Cornelison, Jerry Estes, Lawrence Fanaika, Paul Graham, Derrick Holmes, Pat Jenkins, Trezelle Keating, Tom Koch, Pete Linkenbach, Jeff Lloyd, Jeff Mangiero, Dino Schwartz, Geoff Smith, Wade Trosch, Gene Turley, Kyle Wallace, Steve	MT/DE T DE OL T DE T DT DE G NT NT G/T G/T T T T	1976 1982,1987 1960-65 1975-76 2015 1974-82 1973 1995-97 1974-75 1985-87 2014 1978 1980-83 2013 2008-09 1967-69 2006-07 1997
Cannon, Mark DeVito, Mike Farrier, Curt Gales, Dion Kelly, Bobby Lathrop, Kit McElroy, Reggie Mims, David Nelson, Mark Nicholson, Jim Rourke, Jim Sally, Jerome Shields, Billy Smith, Dave Smith, Sid Spears, Marcus Stone, Jack Wallace, Steve Williams, Stephen Witzman, Bryan	DT C DE DT DE/DT T DE T T T G NT T WR T T DT T DE T DE	1989 2013-15 1963-65 2009 1967 1986 1993 2011 1987 1974-79 1980-84, 1986 1985 1973 1970-72 1997-03 1960 1997 2006 2016	Wolf, James Acker, Bill Cornelison, Jerry Estes, Lawrence Fanaika, Paul Graham, Derrick Holmes, Pat Jenkins, Trezelle Keating, Tom Koch, Pete Linkenbach, Jeff Lloyd, Jeff Mangiero, Dino Schwartz, Geoff Smith, Wade Trosch, Gene Turley, Kyle Wallace, Steve Williams, Brett Winston, Eric	#74 NT/DE	1982,1987 1960-65 1975-76 2015 1974-82 1973 1995-97 1974-75 1985-87 2014 1978 1980-83 2013 2008-09 1967-69 2006-07 1997 2003-04 2012
Cannon, Mark DeVito, Mike Farrier, Curt Gales, Dion Kelly, Bobby Lathrop, Kit McElroy, Reggie Mims, David Nelson, Mark Nicholson, Jim Rourke, Jim Sally, Jerome Shields, Billy Smith, Dave Smith, Sid Spears, Marcus Stone, Jack Wallace, Steve Williams, Stephen Witzman, Bryan	DT C DE DT DE/DT T T T T G NT T WR T T T DT T DE	1989 2013-15 1963-65 2009 1967 1986 1993 2011 1987 1974-79 1980-84, 1986 1985 1973 1970-72 1997-03 1960 1997 2006 2016	Wolf, James Acker, Bill Cornelison, Jerry Estes, Lawrence Fanaika, Paul Graham, Derrick Holmes, Pat Jenkins, Trezelle Keating, Tom Koch, Pete Linkenbach, Jeff Lloyd, Jeff Mangiero, Dino Schwartz, Geoff Smith, Wade Trosch, Gene Turley, Kyle Wallace, Steve Williams, Brett	#74 NT/DE T DE OL T DE T DT DE G NT NT G/T G/T DE T T T T T T	1976 1982,1987 1960-65 1975-76 2015 1974-82 1973 1995-97 1974-75 1985-87 2014 1978 1980-83 2013 2008-09 1967-69 2006-07 1997 2003-04
Cannon, Mark DeVito, Mike Farrier, Curt Gales, Dion Kelly, Bobby Lathrop, Kit McElroy, Reggie Mims, David Nelson, Mark Nicholson, Jim Sally, Jerome Shields, Billy Smith, Dave Smith, Sid Spears, Marcus Stone, Jack Wallace, Steve Williams, Stephen Witzman, Bryan Woodard, Ray Allen, Jeff Barndt, Tom	DT C DE DT DE/DT T T T T T T WR T T T T DT T DE	1989 2013-15 1963-65 2009 1967 1986 1993 2011 1987 1974-79 1980-84, 1986 1988 1985 1973 1970-72 1997-03 1960 1997 2006 2016 1987	Wolf, James Acker, Bill Cornelison, Jerry Estes, Lawrence Fanaika, Paul Graham, Derrick Holmes, Pat Jenkins, Trezelle Keating, Tom Koch, Pete Linkenbach, Jeff Lloyd, Jeff Mangiero, Dino Schwartz, Geoff Smith, Wade Trosch, Gene Turley, Kyle Wallace, Steve Williams, Brett Winston, Eric Dalton, Lional Eatman, Irv Gardner, Ellis	#74 NT/DE	1982,1987 1960-65 1975-76 2015 1974-82 1973 1995-97 1974-75 1985-87 2014 1978 1980-83 2013 2008-09 1967-69 2006-07 1997 2003-04 2012
Cannon, Mark DeVito, Mike Farrier, Curt Gales, Dion Kelly, Bobby Lathrop, Kit McElroy, Reggie Mims, David Nelson, Mark Nicholson, Jim Rourke, Jim Sally, Jerome Shields, Billy Smith, Dave Smith, Sid Spears, Marcus Stone, Jack Wallace, Steve Williams, Stephen Witzman, Bryan Woodard, Ray Allen, Jeff Barndt, Tom Budde, Brad	DT C DE DT DE/DT T T T T T T WR T T T T DT T DE	1989 2013-15 1963-65 2009 1967 1986 1993 2011 1987 1974-79 1980-84, 1986 1985 1973 1970-72 1997-03 1960 1997 2006 2016 1987	Wolf, James Acker, Bill Cornelison, Jerry Estes, Lawrence Fanaika, Paul Graham, Derrick Holmes, Pat Jenkins, Trezelle Keating, Tom Koch, Pete Linkenbach, Jeff Lloyd, Jeff Mangiero, Dino Schwartz, Geoff Smith, Wade Trosch, Gene Turley, Kyle Wallace, Steve Williams, Brett Winston, Eric Dalton, Lional Eatman, Irv Gardner, Ellis Granderson, Rufus	#74 NT/DE	1982,1987 1960-65 1975-76 2015 1974-82 1973 1995-97 1974-75 1985-87 2014 1978 1980-83 2013 2008-09 1967-69 2006-07 1997 2003-04 2012
Cannon, Mark DeVito, Mike Farrier, Curt Gales, Dion Kelly, Bobby Lathrop, Kit McElroy, Reggie Mims, David Nelson, Mark Nicholson, Jim Rourke, Jim Sally, Jerome Shields, Billy Smith, Dave Smith, Sid Spears, Marcus Stone, Jack Wallace, Steve Williams, Stephen Witzman, Bryan Woodard, Ray Allen, Jeff Barndt, Tom Budde, Brad Budde, Ed Carnahan, Andrew	DT C DE DT DE/DT T T T T T T WR T T T T DT T DE #71 G/OL DT/G G G	1989 2013-15 1963-65 2009 1967 1986 1993 2011 1987 1974-79 1980-84, 1986 1985 1973 1970-72 1997-03 1960 1997 2006 2016 1987 2012-15 1996-99 1980-86 1963-76 2008	Wolf, James Acker, Bill Cornelison, Jerry Estes, Lawrence Fanaika, Paul Graham, Derrick Holmes, Pat Jenkins, Trezelle Keating, Tom Koch, Pete Linkenbach, Jeff Lloyd, Jeff Mangiero, Dino Schwartz, Geoff Smith, Wade Trosch, Gene Turley, Kyle Wallace, Steve Williams, Brett Winston, Eric Dalton, Lional Eatman, Irv Gardner, Ellis Granderson, Rufus Hicks, Sylvester Johnson, Rishaw	#74 NT/DE	1982,1987 1960-65 1975-76 2015 1974-82 1973 1995-97 1974-75 1985-87 2014 1978 1980-83 2013 2008-09 1967-69 2006-07 1997 2003-04 2012
Cannon, Mark DeVito, Mike Farrier, Curt Gales, Dion Kelly, Bobby Lathrop, Kit McElroy, Reggie Mims, David Nelson, Mark Nicholson, Jim Rourke, Jim Sally, Jerome Shields, Billy Smith, Dave Smith, Sid Spears, Marcus Stone, Jack Wallace, Steve Williams, Stephen Witzman, Bryan Woodard, Ray Allen, Jeff Barndt, Tom Budde, Brad Budde, Ed Carnahan, Andrew Collins, Ray	DT C DE DT DE/DT T T T T T T WR T T T T DT T DE #71 G/OL DT/G G G T	1989 2013-15 1963-65 2009 1967 1986 1993 2011 1987 1974-79 1980-84, 1986 1988 1985 1973 1970-72 1997-03 1960 1997 2006 2016 1987 2012-15 1996-99 1980-86 1963-76 2008 1960-61	Wolf, James Acker, Bill Cornelison, Jerry Estes, Lawrence Fanaika, Paul Graham, Derrick Holmes, Pat Jenkins, Trezelle Keating, Tom Koch, Pete Linkenbach, Jeff Lloyd, Jeff Mangiero, Dino Schwartz, Geoff Smith, Wade Trosch, Gene Turley, Kyle Wallace, Steve Williams, Brett Winston, Eric Dalton, Lional Eatman, Irv Gardner, Ellis Granderson, Rufus Hicks, Sylvester Johnson, Rishaw Jones, Willie	#74 NT/DE T DE OL T DE OL T DE T DT DE G/T OF T T T T T T	1976 1982,1987 1960-65 1975-76 2015 1974-82 1973 1995-97 1974-75 1985-87 2014 1978 1980-83 2013 2008-09 1967-69 2006-07 1997 2003-04 2012 2004-06 1986-90 1983 1960 1971-81 2013 2000-02
Cannon, Mark DeVito, Mike Farrier, Curt Gales, Dion Kelly, Bobby Lathrop, Kit McElroy, Reggie Mims, David Nelson, Mark Nicholson, Jim Rourke, Jim Sally, Jerome Shields, Billy Smith, Dave Smith, Sid Spears, Marcus Stone, Jack Wallace, Steve Williams, Stephen Witzman, Bryan Woodard, Ray Allen, Jeff Barndt, Tom Budde, Ed Carnahan, Andrew Collins, Ray Dohring, Tom	DT C DE DT DE/DT T T T T T T WR T T T T DT T DE #71 G/OL DT/G G G	1989 2013-15 1963-65 2009 1967 1986 1993 2011 1987 1974-79 1980-84, 1986 1988 1985 1973 1970-72 1997-03 1960 1997 2006 2016 1987 2012-15 1996-99 1980-86 1963-76 2008 1960-61 1992	Acker, Bill Cornelison, Jerry Estes, Lawrence Fanaika, Paul Graham, Derrick Holmes, Pat Jenkins, Trezelle Keating, Tom Koch, Pete Linkenbach, Jeff Lloyd, Jeff Mangiero, Dino Schwartz, Geoff Smith, Wade Trosch, Gene Turley, Kyle Wallace, Steve Williams, Brett Winston, Eric Dalton, Lional Eatman, Irv Gardner, Ellis Granderson, Rufus Hicks, Sylvester Johnson, Rishaw Jones, Willie Maddox, Bob	#74 NT/DE	1982,1987 1960-65 1975-76 2015 1974-82 1973 1995-97 1974-75 1985-87 2014 1978 1980-83 2013 2008-09 1967-69 2006-07 1997 2003-04 2012 2004-06 1986-90 1983 1960 1971-81 2013 2000-02 1975-76
Cannon, Mark DeVito, Mike Farrier, Curt Gales, Dion Kelly, Bobby Lathrop, Kit McElroy, Reggie Mims, David Nelson, Mark Nicholson, Jim Rourke, Jim Sally, Jerome Shields, Billy Smith, Dave Smith, Sid Spears, Marcus Stone, Jack Wallace, Steve Williams, Stephen Witzman, Bryan Woodard, Ray Allen, Jeff Barndt, Tom Budde, Ed Carnahan, Andrew Collins, Ray Dohring, Tom Freeman, Eddie Gaither, Jared	DT C DE DT DE/DT T T T T T T WR T T T DT T DE #71 G/OL DT/G G T DT/G T DT/G T DT/G T DT/G	1989 2013-15 1963-65 2009 1967 1986 1993 2011 1987 1974-79 1980-84, 1986 1985 1973 1970-72 1997-03 1960 1997 2006 2016 1987 2012-15 1996-99 1980-86 1963-76 2008 1960-61 1992 2002-03 2011	Wolf, James Acker, Bill Cornelison, Jerry Estes, Lawrence Fanaika, Paul Graham, Derrick Holmes, Pat Jenkins, Trezelle Keating, Tom Koch, Pete Linkenbach, Jeff Lloyd, Jeff Mangiero, Dino Schwartz, Geoff Smith, Wade Trosch, Gene Turley, Kyle Wallace, Steve Williams, Brett Winston, Eric Dalton, Lional Eatman, Irv Gardner, Ellis Granderson, Rufus Hicks, Sylvester Johnson, Rishaw Jones, Willie Maddox, Bob Mays, Jerry McCleary, Norris	MT/DE T DE OL T DE OL T DE OL T DE OL T DE T DT DE G NT NT G/T G/T DE T T T T T DE DT DE T T T T DE DT DE T T T DE DT DE T T T DE DT/DE DT	1982,1987 1960-65 1975-76 2015 1974-82 1973 1995-97 1974-75 1985-87 2014 1978 1980-83 2013 2008-09 1967-69 2006-07 1997 2003-04 2012
Cannon, Mark DeVito, Mike Farrier, Curt Gales, Dion Kelly, Bobby Lathrop, Kit McElroy, Reggie Mims, David Nelson, Mark Nicholson, Jim Rourke, Jim Sally, Jerome Shields, Billy Smith, Dave Smith, Sid Spears, Marcus Stone, Jack Wallace, Steve Williams, Stephen Witzman, Bryan Woodard, Ray Allen, Jeff Barndt, Tom Budde, Brad Budde, Ed Carnahan, Andrew Collins, Ray Dohring, Tom Freeman, Eddie Gaither, Jared Getz, Lee	DT C DE DT DE/DT T T T T T T T T DT T DE #71 G/OL DT/G G T DT DE T G	1989 2013-15 1963-65 2009 1967 1986 1993 2011 1987 1974-79 1980-84, 1986 1985 1973 1970-72 1997-03 1960 1997 2006 2016 1987 2012-15 1996-99 1980-86 1963-76 2008 1960-61 1992 2002-03 2011 1987	Wolf, James Acker, Bill Cornelison, Jerry Estes, Lawrence Fanaika, Paul Graham, Derrick Holmes, Pat Jenkins, Trezelle Keating, Tom Koch, Pete Linkenbach, Jeff Lloyd, Jeff Mangiero, Dino Schwartz, Geoff Smith, Wade Trosch, Gene Turley, Kyle Wallace, Steve Williams, Brett Winston, Eric Dalton, Lional Eatman, Irv Gardner, Ellis Granderson, Rufus Hicks, Sylvester Johnson, Rishaw Jones, Willie Maddox, Bob Mays, Jerry McCleary, Norris McGlockton, Cheste	MT/DE T DE OL T DE OL T DE OL T DE G NT NT G/T DE T T T T T DE T T T T DE DT/DE DT DE DT/DE DT DE DT/DE	1982,1987 1960-65 1975-76 2015 1974-82 1973 1995-97 1974-75 1985-87 2014 1978 1980-83 2013 2008-09 1967-69 2006-07 1997 2003-04 2012 2004-06 1986-90 1983 1960 1971-81 2013 2000-02 1975-76 1961-70 2000-01 1998-00
Cannon, Mark DeVito, Mike Farrier, Curt Gales, Dion Kelly, Bobby Lathrop, Kit McElroy, Reggie Mims, David Nelson, Mark Nicholson, Jim Rourke, Jim Sally, Jerome Shields, Billy Smith, Dave Smith, Sid Spears, Marcus Stone, Jack Wallace, Steve Williams, Stephen Witzman, Bryan Woodard, Ray Allen, Jeff Barndt, Tom Budde, Brad Budde, Ed Carnahan, Andrew Collins, Ray Dohring, Tom Freeman, Eddie Gaither, Jared Getz, Lee Kragen, Greg	DT C DE DT DE/DT T T T T T T T T DT T DE #71 G/OL DT/G G G T DT T DE T G DT T DE	1989 2013-15 1963-65 2009 1967 1986 1993 2011 1987 1974-79 1980-84, 1986 1985 1973 1970-72 1997-03 1960 1997 2006 2016 1987 2012-15 1996-99 1980-86 1963-76 2008 1960-61 1992 2002-03 2011 1987	Wolf, James Acker, Bill Cornelison, Jerry Estes, Lawrence Fanaika, Paul Graham, Derrick Holmes, Pat Jenkins, Trezelle Keating, Tom Koch, Pete Linkenbach, Jeff Lloyd, Jeff Mangiero, Dino Schwartz, Geoff Smith, Wade Trosch, Gene Turley, Kyle Wallace, Steve Williams, Brett Winston, Eric Dalton, Lional Eatman, Irv Gardner, Ellis Granderson, Rufus Hicks, Sylvester Johnson, Rishaw Jones, Willie Maddox, Bob Mays, Jerry McCleary, Norris McGlockton, Cheste McGlynn, Mike	MT/DE T DE OL T DE T DE OL T DE T DT DE G NT NT G/T DE T T T T T T DE T T T T DE T T T T T	1982,1987 1960-65 1975-76 2015 1974-82 1973 1995-97 1974-75 1985-87 2014 1978 1980-83 2013 2008-09 1967-69 2006-07 1997 2003-04 2012 2004-06 1986-90 1983 1960 1971-81 2013 2000-02 1975-76 1961-70 2000-01 1998-00 2014
Cannon, Mark DeVito, Mike Farrier, Curt Gales, Dion Kelly, Bobby Lathrop, Kit McElroy, Reggie Mims, David Nelson, Mark Nicholson, Jim Rourke, Jim Sally, Jerome Shields, Billy Smith, Dave Smith, Sid Spears, Marcus Stone, Jack Wallace, Steve Williams, Stephen Witzman, Bryan Woodard, Ray Allen, Jeff Barndt, Tom Budde, Brad Budde, Ed Carnahan, Andrew Collins, Ray Dohring, Tom Freeman, Eddie Gaither, Jared Getz, Lee Kragen, Greg Lindstrom, Dave Magee, Alex	DT C DE DT DE/DT T T T T T T T T T T T DT T D	1989 2013-15 1963-65 2009 1967 1986 1993 2011 1987 1974-79 1980-84, 1986 1985 1973 1970-72 1997-03 1960 1997 2006 2016 1987 2012-15 1996-99 1980-86 1963-76 2008 1960-61 1992 2002-03 2011 1987	Wolf, James Acker, Bill Cornelison, Jerry Estes, Lawrence Fanaika, Paul Graham, Derrick Holmes, Pat Jenkins, Trezelle Keating, Tom Koch, Pete Linkenbach, Jeff Lloyd, Jeff Mangiero, Dino Schwartz, Geoff Smith, Wade Trosch, Gene Turley, Kyle Wallace, Steve Williams, Brett Winston, Eric Dalton, Lional Eatman, Irv Gardner, Ellis Granderson, Rufus Hicks, Sylvester Johnson, Rishaw Jones, Willie Maddox, Bob Mays, Jerry McCleary, Norris McGlockton, Cheste	TT #74 NT/DE T DE OL T DE T DT DE G NT NT G/T G/T T T T T DE T T T DE T T T T T DE T T T T T T T T T T T T T	1982,1987 1960-65 1975-76 2015 1974-82 1977 1974-75 1985-87 2014 1978 1980-83 2013 2008-09 1967-69 2006-07 1997 2003-04 2012 2004-06 1986-90 1983 1960 1971-81 2013 2000-02 1975-76 1961-70 2000-01 1998-00 2014 2009-11 1973-74
Cannon, Mark DeVito, Mike Farrier, Curt Gales, Dion Kelly, Bobby Lathrop, Kit McElroy, Reggie Mims, David Nelson, Mark Nicholson, Jim Rourke, Jim Sally, Jerome Shields, Billy Smith, Dave Smith, Sid Spears, Marcus Stone, Jack Wallace, Steve Williams, Stephen Witzman, Bryan Woodard, Ray Allen, Jeff Barndt, Tom Budde, Brad Budde, Ed Carnahan, Andrew Collins, Ray Dohring, Tom Freeman, Eddie Gaither, Jared Getz, Lee Kragen, Greg Lindstrom, Dave	DT C DE DT DE/DT T T T T T T T T T T DT T DE #71 G/OL DT/G G T DT T DE T DT T DE	1989 2013-15 1963-65 2009 1967 1986 1993 2011 1987 1974-79 1980-84, 1986 1988 1985 1973 1970-72 1997-03 1960 1997 2006 2016 1987 2012-15 1996-99 1980-86 1963-76 2008 1960-61 1992 2002-03 2011 1987 1994 1978-85	Acker, Bill Cornelison, Jerry Estes, Lawrence Fanaika, Paul Graham, Derrick Holmes, Pat Jenkins, Trezelle Keating, Tom Koch, Pete Linkenbach, Jeff Lloyd, Jeff Mangiero, Dino Schwartz, Geoff Smith, Wade Trosch, Gene Turley, Kyle Wallace, Steve Williams, Brett Winston, Eric Dalton, Lional Eatman, Irv Gardner, Ellis Granderson, Rufus Hicks, Sylvester Johnson, Rishaw Jones, Willie Maddox, Bob Mays, Jerry McCleary, Norris McGlockton, Cheste McGlorklon, Cheste McGlynn, Mike O'Callaghan, Ryan	TT #74 NT/DE T DE OL T DE OL T DT DE G NT NT G/T G/T T T T T T DE T T DE T T T T T T T T T T T T T	1982,1987 1960-65 1975-76 2015 1974-82 1973 1995-97 1974-75 1985-87 2014 1978 1980-83 2013 2008-09 1967-69 2006-07 1997 2003-04 2012 2004-06 1986-90 1983 1960 1971-81 2013 2000-02 1975-76 1961-70 2000-01 1998-00 2014 2009-11

Player	Pos.	Year(s)	Player	Pos.	Year(s)
Reid, Jah	OL	2015-16	Avant, Jason	WR	2014-15
Ross, Louis	DE	1975	Boydston, Max	E	1960-61
Taylor, Herb	T	2007-08	Brooker, Tommy	E/K	1962-66
	#76		Colbert, Darrell Darling, Devard	WR WR	1987-88 2008-09
Albert, Branden	T	2008-13	Gordon, Richard	TE	2000-09
Alt, John	Ť	1984-96	Hannon, Chris	WR	2006
Drougas, Tom	Т	1974	Hargain, Tony	WR	1992
Duvernay-Tardif, Lau		2014-16	Hines, Jimmy	E	1970
Moorman, Mo Napier, Walter (Buffal	G lo) DT	1968-72 1960-61	Horn, Chris Jackson, Curtis	WR WR	2003-05 2002-03
Rosdahl, Hatch	DE DE	1964-65	Jones, Hasson	WR	1993
Tait, John	T	1999-03	Jones, Rod	TE	1987-88
Taylor, Roger	Ţ	1981	Lockett, Kevin	WR	1997-00
Walters, Rod	G T	1976, 1978-80	McCarty, Mickey	TE	1969
Welbourn, John	·	2004-07	Minnis, Marvin Moeaki, Tony	WR TE	2001-02 2010-13
	#77		Penn, Chris	WR	1994-96
Baldinger, Rich	T	1983-92	Scott, Willie	TE	1972-73
Barnes, T.J.	DL	2016	Thomas, Robb	WR	1989-91
Catapano, Mike	DE T	2013-14 1974-82	Upshaw, Marvin	DE	1970-75
Getty, Charlie Gregg, Kelly	DĽ	2011		#8 <i>2</i>	
McDaniels, Pellom	DE	1993-98	Alexander, Derrick	WR	1998-01
McIntosh, Damion	Т	2007-08	Barnes, Charley	E	1961
Roaf, Willie	Ţ	2002-05	Barnett, Tim	WR	1991-93
Rogers, Steve	T T	1987 1961-73	Bowe, Dwayne	WR TE	2007-14 1973
Tyrer, Jim			Butler, Gary Hall, Dante	RB/WR	2000-06
#78	8 - Retire	ed	Hancock, Anthony	WR	1982-86
Bell, Bobby	LB	1963-74	Keelar, Bill	WR	1978
Lee, Willie	DT	1976-77	Lothamer, Ed	DŢ	1964-69, 1971-72
	#79		Miller, Bill Parker, Brian	E TE	1962 2015
Brown, Larry	T	1978-79	Rucker, Martin	ΤΈ	2013
Diamond, Charlie	Ť	1960-63	Taylor, Kitrick	WR	1988
Dotson, Alphonse	DT	1965	Walker, Derrick	TE	1994-97
Downing, Eric	DT	2001-03	Whitaker, Danta	TE	1990
Ehinger, Parker	OL	2016		400	
Gagner Larry	G	1072		#83	
Gagner, Larry Goff, Mike	G G	1972 2009	Blakely, Robert	#83 WR	1982
Gagner, Larry Goff, Mike Hoppock, Doug	G G T	1972 2009 1987	Blakely, Robert Bradley, Mark	#83 WR WR	1982 2008-09
Goff, Mike Hoppock, Doug Matusak, John	G T DT	2009 1987 1974-75	Bradley, Mark Brunson, Larry	WR WR WR	2008-09 1974-77
Goff, Mike Hoppock, Doug Matusak, John Meyers, Jerry	G T DT DE	2009 1987 1974-75 1980	Bradley, Mark Brunson, Larry Frazier, Willie	WR WR WR TE	2008-09 1974-77 1971-72
Goff, Mike Hoppock, Doug Matusak, John Meyers, Jerry Prater, Dean	G T DT DE DE	2009 1987 1974-75 1980 1982-83	Bradley, Mark Brunson, Larry Frazier, Willie Gammon, Kendall	WR WR WR TE TE	2008-09 1974-77 1971-72 2000-06
Goff, Mike Hoppock, Doug Matusak, John Meyers, Jerry Prater, Dean Sampson, Kevin	G T DT DE	2009 1987 1974-75 1980 1982-83 2004-06	Bradley, Mark Brunson, Larry Frazier, Willie Gammon, Kendall Gaunty, Steve	WR WR WR TE	2008-09 1974-77 1971-72
Goff, Mike Hoppock, Doug Matusak, John Meyers, Jerry Prater, Dean	G T DT DE DE T	2009 1987 1974-75 1980 1982-83	Bradley, Mark Brunson, Larry Frazier, Willie Gammon, Kendall	WR WR WR TE TE WR	2008-09 1974-77 1971-72 2000-06 1979 1981 1993-98
Goff, Mike Hoppock, Doug Matusak, John Meyers, Jerry Prater, Dean Sampson, Kevin Stephenson, Donald	G T DT DE DE T T/OL G	2009 1987 1974-75 1980 1982-83 2004-06 2012-15	Bradley, Mark Brunson, Larry Frazier, Willie Gammon, Kendall Gaunty, Steve Harvey, Marvin Hughes, Danan Johnson, Lonnie	WR WR WR TE TE WR TE WR TE	2008-09 1974-77 1971-72 2000-06 1979 1981 1993-98 1999
Goff, Mike Hoppock, Doug Matusak, John Meyers, Jerry Prater, Dean Sampson, Kevin Stephenson, Donald Szott, Dave	G T DT DE DE T T/OL G	2009 1987 1974-75 1980 1982-83 2004-06 2012-15 1990-00	Bradley, Mark Brunson, Larry Frazier, Willie Gammon, Kendall Gaunty, Steve Harvey, Marvin Hughes, Danan Johnson, Lonnie McRae, Jerrold	WR WR WR TE TE WR TE WR TE WR	2008-09 1974-77 1971-72 2000-06 1979 1981 1993-98 1999 1978
Goff, Mike Hoppock, Doug Matusak, John Meyers, Jerry Prater, Dean Sampson, Kevin Stephenson, Donald Szott, Dave Barnes, Lew	G T DT DE DE T T/OL G	2009 1987 1974-75 1980 1982-83 2004-06 2012-15 1990-00	Bradley, Mark Brunson, Larry Frazier, Willie Gammon, Kendall Gaunty, Steve Harvey, Marvin Hughes, Danan Johnson, Lonnie McRae, Jerrold Paige, Stephone	WR WR WR TE TE WR TE WR WR	2008-09 1974-77 1971-72 2000-06 1979 1981 1993-98 1999 1978 1983-91
Goff, Mike Hoppock, Doug Matusak, John Meyers, Jerry Prater, Dean Sampson, Kevin Stephenson, Donald Szott, Dave Barnes, Lew Boss, Kevin	G T DT DE DE T T/OL G	2009 1987 1974-75 1980 1982-83 2004-06 2012-15 1990-00	Bradley, Mark Brunson, Larry Frazier, Willie Gammon, Kendall Gaunty, Steve Harvey, Marvin Hughes, Danan Johnson, Lonnie McRae, Jerrold Paige, Stephone Rucker, Martin	WR WR WR TE TE WR TE WR TE WR	2008-09 1974-77 1971-72 2000-06 1979 1981 1993-98 1999 1978
Goff, Mike Hoppock, Doug Matusak, John Meyers, Jerry Prater, Dean Sampson, Kevin Stephenson, Donald Szott, Dave Barnes, Lew Boss, Kevin Cannon, Billy Carolan, Reg	G T DT DE DE T T/OL G #80 WR TE TE E	2009 1987 1974-75 1980 1982-83 2004-06 2012-15 1990-00	Bradley, Mark Brunson, Larry Frazier, Willie Gammon, Kendall Gaunty, Steve Harvey, Marvin Hughes, Danan Johnson, Lonnie McRae, Jerrold Paige, Stephone	WR WR WR TE TE WR TE WR TE WR TE WR WR WR WR	2008-09 1974-77 1971-72 2000-06 1979 1981 1993-98 1999 1978 1983-91 2012 2007 1992
Goff, Mike Hoppock, Doug Matusak, John Meyers, Jerry Prater, Dean Sampson, Kevin Stephenson, Donald Szott, Dave Barnes, Lew Boss, Kevin Cannon, Billy Carolan, Reg Craig, Reggie	G T DT DE DE T T/OL G #80 WR TE TE TE E WR	2009 1987 1974-75 1980 1982-83 2004-06 2012-15 1990-00 1989 2012 1970 1964-68 1975-76	Bradley, Mark Brunson, Larry Frazier, Willie Gammon, Kendall Gaunty, Steve Harvey, Marvin Hughes, Danan Johnson, Lonnie McRae, Jerrold Paige, Stephone Rucker, Martin Sippio, Bobby Smith, Michael Trahan, John	WR WR WR TE TE WR TE WR TE WR TE WR WR WR WR	2008-09 1974-77 1971-72 2000-06 1979 1981 1993-98 1999 1978 1983-91 2012 2007 1992
Goff, Mike Hoppock, Doug Matusak, John Meyers, Jerry Prater, Dean Sampson, Kevin Stephenson, Donald Szott, Dave Barnes, Lew Boss, Kevin Cannon, Billy Carolan, Reg Craig, Reggie Dawson, Lake	G T DT DE DE T T/OL G #80 WR TE TE E WR	2009 1987 1974-75 1980 1982-83 2004-06 2012-15 1990-00 1989 2012 1970 1964-68 1975-76 1994-97	Bradley, Mark Brunson, Larry Frazier, Willie Gammon, Kendall Gaunty, Steve Harvey, Marvin Hughes, Danan Johnson, Lonnie McRae, Jerrold Paige, Stephone Rucker, Martin Sippio, Bobby Smith, Michael	WR WR WR TE TE WR TE WR TE WR TE WR WR WR WR	2008-09 1974-77 1971-72 2000-06 1979 1981 1993-98 1999 1978 1983-91 2012 2007 1992
Goff, Mike Hoppock, Doug Matusak, John Meyers, Jerry Prater, Dean Sampson, Kevin Stephenson, Donald Szott, Dave Barnes, Lew Boss, Kevin Cannon, Billy Carolan, Reg Craig, Reggie Dawson, Lake Dirden, Johnny	G T DT DE DE T T/OL G #80 WR TE TE E WR WR	2009 1987 1974-75 1980 1982-83 2004-06 2012-15 1990-00 1989 2012 1970 1964-68 1975-76 1994-97 1979	Bradley, Mark Brunson, Larry Frazier, Willie Gammon, Kendall Gaunty, Steve Harvey, Marvin Hughes, Danan Johnson, Lonnie McRae, Jerrold Paige, Stephone Rucker, Martin Sippio, Bobby Smith, Michael Trahan, John	WR WR WR TE TE WR TE WR TE WR TE WR WR WR WR	2008-09 1974-77 1971-72 2000-06 1979 1981 1993-98 1999 1978 1983-91 2012 2007 1992
Goff, Mike Hoppock, Doug Matusak, John Meyers, Jerry Prater, Dean Sampson, Kevin Stephenson, Donald Szott, Dave Barnes, Lew Boss, Kevin Cannon, Billy Carolan, Reg Craig, Reggie Dawson, Lake Dirden, Johnny Dorsey, Larry	G T DT DE DE T T/OL G #80 WR TE TE E WR	2009 1987 1974-75 1980 1982-83 2004-06 2012-15 1990-00 1989 2012 1970 1964-68 1975-76 1994-97	Bradley, Mark Brunson, Larry Frazier, Willie Gammon, Kendall Gaunty, Steve Harvey, Marvin Hughes, Danan Johnson, Lonnie McRae, Jerrold Paige, Stephone Rucker, Martin Sippio, Bobby Smith, Michael Trahan, John	WR WR WR TE TE WR TE WR TE WR WR WR WR WR	2008-09 1974-77 1971-72 2000-06 1979 1981 1993-98 1999 1978 1983-91 2012 2007 1992
Goff, Mike Hoppock, Doug Matusak, John Meyers, Jerry Prater, Dean Sampson, Kevin Stephenson, Donald Szott, Dave Barnes, Lew Boss, Kevin Cannon, Billy Carolan, Reg Craig, Reggie Dawson, Lake Dirden, Johnny	G T DT DE DE T T/OL G WR TE TE E WR WR WR WR WR WR WR WR WR	2009 1987 1974-75 1980 1982-83 2004-06 2012-15 1990-00 1989 2012 1970 1964-68 1975-76 1994-97 1979 1978	Bradley, Mark Brunson, Larry Frazier, Willie Gammon, Kendall Gaunty, Steve Harvey, Marvin Hughes, Danan Johnson, Lonnie McRae, Jerrold Paige, Stephone Rucker, Martin Sippio, Bobby Smith, Michael Trahan, John Urban, Jerheme	WR WR WR TE WR TE WR TE WR WR WR WR WR WR	2008-09 1974-77 1971-72 2000-06 1979 1981 1993-98 1999 1978 1983-91 2012 2007 1992 1987 2010-11
Goff, Mike Hoppock, Doug Matusak, John Meyers, Jerry Prater, Dean Sampson, Kevin Stephenson, Donald Szott, Dave Barnes, Lew Boss, Kevin Cannon, Billy Carolan, Reg Craig, Reggie Dawson, Lake Dirden, Johnny Dorsey, Larry Fasano, Anthony Garcia, Bubba Hamilton, Andy	G T DT DE DE T T/OL G #80 WR TE E WR	2009 1987 1974-75 1980 1982-83 2004-06 2012-15 1990-00 1989 2012 1970 1964-68 1975-76 1994-97 1979 1978 2013-14 1980 1973-74	Bradley, Mark Brunson, Larry Frazier, Willie Gammon, Kendall Gaunty, Steve Harvey, Marvin Hughes, Danan Johnson, Lonnie McRae, Jerrold Paige, Stephone Rucker, Martin Sippio, Bobby Smith, Michael Trahan, John Urban, Jerheme Arbanas, Fred Bergey, Bruce Briggs, Bob	WR WR WR TE WR TE WR TE WR WR WR TE WR TE WR TE DE	2008-09 1974-77 1971-72 2000-06 1979 1981 1993-98 1999 1978 1983-91 2012 2007 1992 1987 2010-11
Goff, Mike Hoppock, Doug Matusak, John Meyers, Jerry Prater, Dean Sampson, Kevin Stephenson, Donald Szott, Dave Barnes, Lew Boss, Kevin Cannon, Billy Carolan, Reg Craig, Reggie Dawson, Lake Dirden, Johnny Dorsey, Larry Fasano, Anthony Garcia, Bubba Hamilton, Andy Jones, Fred	G T DT DE DE T T/OL G WR TE E WR	2009 1987 1974-75 1980 1982-83 2004-06 2012-15 1990-00 1989 2012 1970 1964-68 1975-76 1994-97 1979 1978 2013-14 1980 1973-74 1990-93	Bradley, Mark Brunson, Larry Frazier, Willie Gammon, Kendall Gaunty, Steve Harvey, Marvin Hughes, Danan Johnson, Lonnie McRae, Jerrold Paige, Stephone Rucker, Martin Sippio, Bobby Smith, Michael Trahan, John Urban, Jerheme Arbanas, Fred Bergey, Bruce Briggs, Bob Chambers, Chris	WR WR WR TE WR TE WR TE WR TE WR WR TE WR WR WR WR WR	2008-09 1974-77 1971-72 2000-06 1979 1981 1993-98 1999 1978 1983-91 2012 2007 1992 1987 2010-11
Goff, Mike Hoppock, Doug Matusak, John Meyers, Jerry Prater, Dean Sampson, Kevin Stephenson, Donald Szott, Dave Barnes, Lew Boss, Kevin Cannon, Billy Carolan, Reg Craig, Reggie Dawson, Lake Dirden, Johnny Dorsey, Larry Fasano, Anthony Garcia, Bubba Hamilton, Andy Jones, Fred Keel, Mark	G T DT DE DE T T/OL G WR TE E WR WR WR WR WR WR TE WR WR TE WR WR TE	2009 1987 1974-75 1980 1982-83 2004-06 2012-15 1990-00 1989 2012 1970 1964-68 1975-76 1994-97 1978 2013-14 1980 1973-74 1990-93 1987	Bradley, Mark Brunson, Larry Frazier, Willie Gammon, Kendall Gaunty, Steve Harvey, Marvin Hughes, Danan Johnson, Lonnie McRae, Jerrold Paige, Stephone Rucker, Martin Sippio, Bobby Smith, Michael Trahan, John Urban, Jerheme Arbanas, Fred Bergey, Bruce Briggs, Bob Chambers, Chris Coffman, Paul	WR WR WR TE WR TE WR TE WR WR WR WR WR WR WR TE UR WR TE TE DE WR TE	2008-09 1974-77 1971-72 2000-06 1979 1981 1993-98 1999 1978 1983-91 2012 2007 1992 1987 2010-11
Goff, Mike Hoppock, Doug Matusak, John Meyers, Jerry Prater, Dean Sampson, Kevin Stephenson, Donald Szott, Dave Barnes, Lew Boss, Kevin Cannon, Billy Carolan, Reg Craig, Reggie Dawson, Lake Dirden, Johnny Dorsey, Larry Fasano, Anthony Garcia, Bubba Hamilton, Andy Jones, Fred Keel, Mark Koss, Stein	G T DT DE DE T T/OL G WR TE E WR	2009 1987 1974-75 1980 1982-83 2004-06 2012-15 1990-00 1989 2012 1970 1964-68 1975-76 1994-97 1979 1978 2013-14 1980 1973-74 1990-93	Bradley, Mark Brunson, Larry Frazier, Willie Gammon, Kendall Gaunty, Steve Harvey, Marvin Hughes, Danan Johnson, Lonnie McRae, Jerrold Paige, Stephone Rucker, Martin Sippio, Bobby Smith, Michael Trahan, John Urban, Jerheme Arbanas, Fred Bergey, Bruce Briggs, Bob Chambers, Chris Coffman, Paul Colbert, Keary	WR WR WR TE WR TE WR TE WR TE WR WR TE WR WR WR WR WR	2008-09 1974-77 1971-72 2000-06 1979 1981 1993-98 1999 1978 1983-91 2012 2007 1992 1987 2010-11
Goff, Mike Hoppock, Doug Matusak, John Meyers, Jerry Prater, Dean Sampson, Kevin Stephenson, Donald Szott, Dave Barnes, Lew Boss, Kevin Cannon, Billy Carolan, Reg Craig, Reggie Dawson, Lake Dirden, Johnny Dorsey, Larry Fasano, Anthony Garcia, Bubba Hamilton, Andy Jones, Fred Keel, Mark	G T DT DE DE T T/OL G #80 WR TE E WR WR WR WR TE WR	2009 1987 1974-75 1980 1982-83 2004-06 2012-15 1990-00 1989 2012 1970 1964-68 1975-76 1994-97 1978 2013-14 1980 1973-74 1990-93 1987 2002-04 1981	Bradley, Mark Brunson, Larry Frazier, Willie Gammon, Kendall Gaunty, Steve Harvey, Marvin Hughes, Danan Johnson, Lonnie McRae, Jerrold Paige, Stephone Rucker, Martin Sippio, Bobby Smith, Michael Trahan, John Urban, Jerheme Arbanas, Fred Bergey, Bruce Briggs, Bob Chambers, Chris Coffman, Paul Colbert, Keary Davis, Willie Dixon, Al	WR WR WR TE WR TE WR TE WR WR WR WR WR WR WR WR TE DE WR TE WR TE TE DE WR TE WR TE	2008-09 1974-77 1971-72 2000-06 1979 1981 1993-98 1999 1978 1983-91 2012 2007 1992 1987 2010-11
Goff, Mike Hoppock, Doug Matusak, John Meyers, Jerry Prater, Dean Sampson, Kevin Stephenson, Donald Szott, Dave Barnes, Lew Boss, Kevin Cannon, Billy Carolan, Reg Craig, Reggie Dawson, Lake Dirden, Johnny Dorsey, Larry Fasano, Anthony Garcia, Bubba Hamilton, Andy Jones, Fred Keel, Mark Koss, Stein Morton, Johnnie Murphy, James O'Shaughnessy, Jam	G T DT DE DE T T/OL G #80 WR TE E WR TE TE WR WR WR WR TE WR WR WR WR TE WR	2009 1987 1974-75 1980 1982-83 2004-06 2012-15 1990-00 1989 2012 1970 1964-68 1975-76 1994-97 1978 2013-14 1980 1973-74 1990-93 1987 1987 2002-04 1981 2015-16	Bradley, Mark Brunson, Larry Frazier, Willie Gammon, Kendall Gaunty, Steve Harvey, Marvin Hughes, Danan Johnson, Lonnie McRae, Jerrold Paige, Stephone Rucker, Martin Sippio, Bobby Smith, Michael Trahan, John Urban, Jerheme Arbanas, Fred Bergey, Bruce Briggs, Bob Chambers, Chris Coffman, Paul Colbert, Keary Davis, Willie Dixon, Al Engram, Bobby	WR WR WR TE WR TE WR TE WR	2008-09 1974-77 1971-72 2000-06 1979 1981 1993-98 1999 1978 1983-91 2012 2007 1992 1987 2010-11
Goff, Mike Hoppock, Doug Matusak, John Meyers, Jerry Prater, Dean Sampson, Kevin Stephenson, Donald Szott, Dave Barnes, Lew Boss, Kevin Cannon, Billy Carolan, Reg Craig, Reggie Dawson, Lake Dirden, Johnny Dorsey, Larry Fasano, Anthony Garcia, Bubba Hamilton, Andy Jones, Fred Keel, Mark Koss, Stein Morton, Johnnie Murphy, James O'Shaughnessy, Jam Parker, Larry	G T DT DE DE T T/OL G #80 WR TE E WR WR WR WR TE TE WR WR WR TE WR WR WR TE WR WR	2009 1987 1974-75 1980 1982-83 2004-06 2012-15 1990-00 1989 2012 1970 1964-68 1975-76 1994-97 1978 2013-14 1980 1973-74 1990-93 1987 1987 2002-04 1981 2015-16 1999-01	Bradley, Mark Brunson, Larry Frazier, Willie Gammon, Kendall Gaunty, Steve Harvey, Marvin Hughes, Danan Johnson, Lonnie McRae, Jerrold Paige, Stephone Rucker, Martin Sippio, Bobby Smith, Michael Trahan, John Urban, Jerheme Arbanas, Fred Bergey, Bruce Briggs, Bob Chambers, Chris Coffman, Paul Colbert, Keary Davis, Willie Dixon, Al Engram, Bobby Estell, Richard	WR WR WR WR TE WTE WTE WR	2008-09 1974-77 1971-72 2000-06 1979 1981 1993-98 1999 1978 1983-91 2012 2007 1992 1987 2010-11
Goff, Mike Hoppock, Doug Matusak, John Meyers, Jerry Prater, Dean Sampson, Kevin Stephenson, Donald Szott, Dave Barnes, Lew Boss, Kevin Cannon, Billy Carolan, Reg Craig, Reggie Dawson, Lake Dirden, Johnny Dorsey, Larry Fasano, Anthony Garcia, Bubba Hamilton, Andy Jones, Fred Keel, Mark Koss, Stein Morton, Johnnie Murphy, James O'Shaughnessy, Jam Parker, Larry Romeo, Tony	G T DT DE DE T T/OL G #80 WR TE E WR WR WR WR TE WR WR WR WR TE TE WR WR WR TE	2009 1987 1974-75 1980 1982-83 2004-06 2012-15 1990-00 1989 2012 1970 1964-68 1975-76 1994-97 1978 2013-14 1980 1973-74 1990-93 1987 1987 2002-04 1981 2015-16 1999-01	Bradley, Mark Brunson, Larry Frazier, Willie Gammon, Kendall Gaunty, Steve Harvey, Marvin Hughes, Danan Johnson, Lonnie McRae, Jerrold Paige, Stephone Rucker, Martin Sippio, Bobby Smith, Michael Trahan, John Urban, Jerheme Arbanas, Fred Bergey, Bruce Briggs, Bob Chambers, Chris Coffman, Paul Colbert, Keary Davis, Willie Dixon, Al Engram, Bobby Estell, Richard Foschi, John Paul	WR WR WR WR TEE WTE WTE WR	2008-09 1974-77 1971-72 2000-06 1979 1981 1993-98 1999 1978 1983-91 2012 2007 1992 1987 2010-11
Goff, Mike Hoppock, Doug Matusak, John Meyers, Jerry Prater, Dean Sampson, Kevin Stephenson, Donald Szott, Dave Barnes, Lew Boss, Kevin Cannon, Billy Carolan, Reg Craig, Reggie Dawson, Lake Dirden, Johnny Dorsey, Larry Fasano, Anthony Garcia, Bubba Hamilton, Andy Jones, Fred Keel, Mark Koss, Stein Morton, Johnnie Murphy, James O'Shaughnessy, Jam Parker, Larry Romeo, Tony Shorthose, George	G T DT DE DE T T/OL G #80 WR TE E WR WR WR WR TE TE WR WR WR TE WR WR WR TE WR WR	2009 1987 1974-75 1980 1982-83 2004-06 2012-15 1990-00 1989 2012 1970 1964-68 1975-76 1994-97 1978 2013-14 1980 1973-74 1990-93 1987 1987 2002-04 1981 2015-16 1999-01	Bradley, Mark Brunson, Larry Frazier, Willie Gammon, Kendall Gaunty, Steve Harvey, Marvin Hughes, Danan Johnson, Lonnie McRae, Jerrold Paige, Stephone Rucker, Martin Sippio, Bobby Smith, Michael Trahan, John Urban, Jerheme Arbanas, Fred Bergey, Bruce Briggs, Bob Chambers, Chris Coffman, Paul Colbert, Keary Davis, Willie Dixon, Al Engram, Bobby Estell, Richard	WR WR WR WR TE WTE WTE WR	2008-09 1974-77 1971-72 2000-06 1979 1981 1993-98 1999 1978 1983-91 2012 2007 1992 1987 2010-11
Goff, Mike Hoppock, Doug Matusak, John Meyers, Jerry Prater, Dean Sampson, Kevin Stephenson, Donald Szott, Dave Barnes, Lew Boss, Kevin Cannon, Billy Carolan, Reg Craig, Reggie Dawson, Lake Dirden, Johnny Dorsey, Larry Fasano, Anthony Garcia, Bubba Hamilton, Andy Jones, Fred Keel, Mark Koss, Stein Morton, Johnnie Murphy, James O'Shaughnessy, Jam Parker, Larry Romeo, Tony Shorthose, George Tate, Willy Wade, Bobby	G T DT DE DE T T/OL G #80 WR TE E WR WR WR TE WR WR WR WR TE WR	2009 1987 1974-75 1980 1982-83 2004-06 2012-15 1990-00 1989 2012 1970 1964-68 1975-76 1994-97 1978 2013-14 1980 1973-74 1990-93 1987 2002-04 1981 2015-16 1999-01 1961 1985 1998 2009	Bradley, Mark Brunson, Larry Frazier, Willie Gammon, Kendall Gaunty, Steve Harvey, Marvin Hughes, Danan Johnson, Lonnie McRae, Jerrold Paige, Stephone Rucker, Martin Sippio, Bobby Smith, Michael Trahan, John Urban, Jerheme Arbanas, Fred Bergey, Bruce Briggs, Bob Chambers, Chris Coffman, Paul Colbert, Keary Davis, Willie Dixon, Al Engram, Bobby Estell, Richard Foschi, John Paul Harris, Demetrius Holston, Mike Horn, Joe	WR WR WR WR TER WER WR TER WR TER WR TER WR	2008-09 1974-77 1971-72 2000-06 1979 1981 1993-98 1999 1978 1983-91 20112 2007 1992 1987 2010-11 2011 2011 2012 2009 1987 2011 1991-95 1979-82 2009 1987 2009 1987 2008 2014-16 1985 1986-99
Goff, Mike Hoppock, Doug Matusak, John Meyers, Jerry Prater, Dean Sampson, Kevin Stephenson, Donald Szott, Dave Barnes, Lew Boss, Kevin Cannon, Billy Carolan, Reg Craig, Reggie Dawson, Lake Dirden, Johnny Dorsey, Larry Fasano, Anthony Garcia, Bubba Hamilton, Andy Jones, Fred Keel, Mark Koss, Stein Morton, Johnnie Murphy, James O'Shaughnessy, Jam Parker, Larry Romeo, Tony Shorthose, George Tate, Willy Wade, Bobby Weathers, Clarence	G T DT DE DE T T/OL G #80 WR TE E WR WR WR TE WR WR WR TE WR WR WR TE WR WR WR TE WR	2009 1987 1974-75 1980 1982-83 2004-06 2012-15 1990-00 1989 2012 1970 1964-68 1975-76 1994-97 1978 2013-14 1980 1973-74 1990-93 1987 2002-04 1981 2015-16 1999-01 1961 1998 2009 1989	Bradley, Mark Brunson, Larry Frazier, Willie Gammon, Kendall Gaunty, Steve Harvey, Marvin Hughes, Danan Johnson, Lonnie McRae, Jerrold Paige, Stephone Rucker, Martin Sippio, Bobby Smith, Michael Trahan, John Urban, Jerheme Arbanas, Fred Bergey, Bruce Briggs, Bob Chambers, Chris Coffman, Paul Colbert, Keary Davis, Willie Dixon, Al Engram, Bobby Estell, Richard Foschi, John Paul Harris, Demetrius Holston, Mike Horn, Joe Little, Dave	WR WR WR WR TER WR	2008-09 1974-77 1971-72 2000-06 1979 1981 1993-98 1999 1978 1983-91 2012 2007 1992 1987 2010-11
Goff, Mike Hoppock, Doug Matusak, John Meyers, Jerry Prater, Dean Sampson, Kevin Stephenson, Donald Szott, Dave Barnes, Lew Boss, Kevin Cannon, Billy Carolan, Reg Craig, Reggie Dawson, Lake Dirden, Johnny Dorsey, Larry Fasano, Anthony Garcia, Bubba Hamilton, Andy Jones, Fred Keel, Mark Koss, Stein Morton, Johnnie Murphy, James O'Shaughnessy, Jam Parker, Larry Romeo, Tony Shorthose, George Tate, Willy Wade, Bobby Weathers, Clarence Webb, Jeff	G T DT DE DE T T/OLG #80 WR TE E WR WR WR TE TWR WR WR WR WR TE WR	2009 1987 1974-75 1980 1982-83 2004-06 2012-15 1990-00 1989 2012 1970 1964-68 1975-76 1994-97 1978 2013-14 1980 1973-74 1990-93 1987 2002-04 1981 2015-16 1999-01 1961 1995 1998 2009 1989 2006-08	Bradley, Mark Brunson, Larry Frazier, Willie Gammon, Kendall Gaunty, Steve Harvey, Marvin Hughes, Danan Johnson, Lonnie McRae, Jerrold Paige, Stephone Rucker, Martin Sippio, Bobby Smith, Michael Trahan, John Urban, Jerheme Arbanas, Fred Bergey, Bruce Briggs, Bob Chambers, Chris Coffman, Paul Colbert, Keary Davis, Willie Dixon, Al Engram, Bobby Estell, Richard Foschi, John Paul Harris, Demetrius Holston, Mike Horn, Joe Little, Dave Masters, Billy	WR WR WR WR TE WFE WFE WR WR WR WR WFE WR WR WFE WR	2008-09 1974-77 1971-72 2000-06 1979 1981 1993-98 1999 1978 1983-91 2012 2007 1992 1987 2010-11
Goff, Mike Hoppock, Doug Matusak, John Meyers, Jerry Prater, Dean Sampson, Kevin Stephenson, Donald Szott, Dave Barnes, Lew Boss, Kevin Cannon, Billy Carolan, Reg Craig, Reggie Dawson, Lake Dirden, Johnny Dorsey, Larry Fasano, Anthony Garcia, Bubba Hamilton, Andy Jones, Fred Keel, Mark Koss, Stein Morton, Johnnie Murphy, James O'Shaughnessy, Jam Parker, Larry Romeo, Tony Shorthose, George Tate, Willy Wade, Bobby Weathers, Clarence	G T DT DE DE T T/OL G #80 WR TE E WR WR WR TE WR WR WR TE WR WR WR TE WR WR WR TE WR WR WR E WR WR E WR WR RB/TE	2009 1987 1974-75 1980 1982-83 2004-06 2012-15 1990-00 1989 2012 1970 1964-68 1975-76 1994-97 1978 2013-14 1980 1973-74 1990-93 1987 2002-04 1981 2015-16 1999-01 1961 1998 2009 1989	Bradley, Mark Brunson, Larry Frazier, Willie Gammon, Kendall Gaunty, Steve Harvey, Marvin Hughes, Danan Johnson, Lonnie McRae, Jerrold Paige, Stephone Rucker, Martin Sippio, Bobby Smith, Michael Trahan, John Urban, Jerheme Arbanas, Fred Bergey, Bruce Briggs, Bob Chambers, Chris Coffman, Paul Colbert, Keary Davis, Willie Dixon, Al Engram, Bobby Estell, Richard Foschi, John Paul Harris, Demetrius Holston, Mike Horn, Joe Little, Dave Masters, Billy McGrath, Sean	WR WR WR ETE WTE WR WR WR WE WR WR WR WR WR WR WR WR WR WR WR WR WR	2008-09 1974-77 1971-72 2000-06 1979 1981 1993-98 1999 1978 1983-91 2012 2007 1992 1987 2010-11 1961-70 1971 1974 2009-10 1986-87 2011 1991-95 1979-82 2009 1987 2008 2014-16 1985 1996-99 1988 1975-76 2013
Goff, Mike Hoppock, Doug Matusak, John Meyers, Jerry Prater, Dean Sampson, Kevin Stephenson, Donald Szott, Dave Barnes, Lew Boss, Kevin Cannon, Billy Carolan, Reg Craig, Reggie Dawson, Lake Dirden, Johnny Dorsey, Larry Fasano, Anthony Garcia, Bubba Hamilton, Andy Jones, Fred Keel, Mark Koss, Stein Morton, Johnnie Murphy, James O'Shaughnessy, Jam Parker, Larry Romeo, Tony Shorthose, George Tate, Willy Wade, Bobby Weathers, Clarence Webb, Jeff	G T DT DE DE T T/OLG #80 WR TE E WR WR WR TE TWR WR WR WR WR TE WR	2009 1987 1974-75 1980 1982-83 2004-06 2012-15 1990-00 1989 2012 1970 1964-68 1975-76 1994-97 1978 2013-14 1980 1973-74 1990-93 1987 2002-04 1981 2015-16 1999-01 1961 1995 1998 2009 1989 2006-08	Bradley, Mark Brunson, Larry Frazier, Willie Gammon, Kendall Gaunty, Steve Harvey, Marvin Hughes, Danan Johnson, Lonnie McRae, Jerrold Paige, Stephone Rucker, Martin Sippio, Bobby Smith, Michael Trahan, John Urban, Jerheme Arbanas, Fred Bergey, Bruce Briggs, Bob Chambers, Chris Coffman, Paul Colbert, Keary Davis, Willie Dixon, Al Engram, Bobby Estell, Richard Foschi, John Paul Harris, Demetrius Holston, Mike Horn, Joe Little, Dave Masters, Billy	WR WR WR WR TE WFE WFE WR WR WR WR WFE WR WR WFE WR	2008-09 1974-77 1971-72 2000-06 1979 1981 1993-98 1999 1978 1983-91 2012 2007 1992 1987 2010-11
Goff, Mike Hoppock, Doug Matusak, John Meyers, Jerry Prater, Dean Sampson, Kevin Stephenson, Donald Szott, Dave Barnes, Lew Boss, Kevin Cannon, Billy Carolan, Reg Craig, Reggie Dawson, Lake Dirden, Johnny Dorsey, Larry Fasano, Anthony Garcia, Bubba Hamilton, Andy Jones, Fred Keel, Mark Koss, Stein Morton, Johnnie Murphy, James O'Shaughnessy, Jam Parker, Larry Romeo, Tony Shorthose, George Tate, Willy Wade, Bobby Weathers, Clarence Webb, Jeff	G T DT DE DE T T/OL G #80 WR TE E WR WR WR TE WR WR WR TE WR WR WR TE WR WR WR TE WR WR WR E WR WR E WR WR RB/TE	2009 1987 1974-75 1980 1982-83 2004-06 2012-15 1990-00 1989 2012 1970 1964-68 1975-76 1994-97 1978 2013-14 1980 1973-74 1990-93 1987 2002-04 1981 2015-16 1999-01 1961 1995 1998 2009 1989 2006-08	Bradley, Mark Brunson, Larry Frazier, Willie Gammon, Kendall Gaunty, Steve Harvey, Marvin Hughes, Danan Johnson, Lonnie McRae, Jerrold Paige, Stephone Rucker, Martin Sippio, Bobby Smith, Michael Trahan, John Urban, Jerheme Arbanas, Fred Bergey, Bruce Briggs, Bob Chambers, Chris Coffman, Paul Colbert, Keary Davis, Willie Dixon, Al Engram, Bobby Estell, Richard Foschi, John Paul Harris, Demetrius Holston, Mike Horn, Joe Little, Dave Masters, Billy McGrath, Sean Morris, Sylvester	WR WR WR ETE WTE WR WR WR WR WR WR WR WR WR WR WR WR WR	2008-09 1974-77 1971-72 2000-06 1979 1981 1993-98 1999 1978 1983-91 2012 2007 1992 1987 2010-11 1961-70 1971 1974 2009-10 1986-87 2011 1991-95 1979-82 2009 1987 2008 2014-16 1985 1996-99 1984 1975-76 2013 2000-03

Player Ward, LaShaun Wilson, Kris Worthen, Naz Bailey, Victor Beckman, Ed Bernet, Ed Boerigter, Marc Drummond, Eddie Franklin, Will Gardner, Rod Hayes, Jonathon	Pos. WR TE/FB WR #85 WR TE E WR WR WR WR TE	Year(s) 2003 2004-07 1989-90 1995-96 1977-84 1960 2002-05 2007 2008 2006 1985-93	Bryant, Bob Cash, Keith Dunn, Jason Gordon, Richard Hodges, Eric Holohan, Pete Jeralds, Luther Mandley, Pete Marshall, Henry Rison, Andre Ryan, Sean Supernaw, Phillip Taylor, Otis	E TE TE WR TE DE WR WR TE TE	1960 1992-96 2000-07 2013-14 1987 1991 1961 1989-90 1976-87 1997-99 2009 2014 1965-75
Hammond Jr., Fran Hull, Bill Hurston, Chuck Jacoby, Mitch Johnson, Dick Johnson, Reggie Martin, Eric Nash, Kenny O'Connell, Jake Pearson, Barry Perriman, Brett Pupunu, Alfred Ricks, Mikhael Roche, Brian Slaughter, Webster Young, Michael	kie WR DE DE TE E WR WR TE WR WR TE WR WR TE WR/TE WR/TE WR WR	2014-15 1962 1965-70 1999 1963 1996 1994 1987 2009-12 1974-76 1997 1997 2000-01 1998 1995 1994	Anderson, Curtis Bair, Brandon Dixon, Ronnie Hamm, Bob Martin, Steve Mauga, Josh McBride, Turk Sims, Ryan Smith, Kenny Smith, Neil Smith, Shaun Williams, Tyrone Wooden, Terry	#90 DE DL DT DE LB LB/DE DT DT DE DT DE DT DE DT DE DT DE/DT LB	1979 2011 1998 1985 2000 2014-16 2007-09 2002-06 2009 1988-96 2010, 2012 2001 1997
Brown, Eric Buchanan, Buck Butler, Gerald Davis, Dick Harry, Emile Miller, Paul Samuels, Tony Smith, J.T.	WR DT WR DE WR DE WR DE TE WR	1987 1963-75 1977 1962 1986-92 1960-61 1977-80 1978-84	Baldinger, Gary Clavelle, Shannon Hali, Tamba Kremer, Ken Mumphrey, Lloyd O'Neal, Leslie Parten, Ty Sands, Terdell Scanlon, Rich Truluck, R-Kal	DE DT DE/LB NT DE DE DT DT LB	1986-88 1997 2006-16 1979-84 1987 1998-99 1997-98 2001 2004-06 2002-03
Arnold, Walt Bartrum, Mike Branch, Mel Brown, Aaron Cottam, Brad Drayton, Troy Dyal, Mike Greene, Tracy Kelce, Travis Kennison, Eddie Lohmeyer, John Maneri, Steve Montagne, Dave Roberts, Alfredo Rome, Stan Sadowski, Troy Strada, John Thomas, Chris Vanover, Tamarick Wetzel, Ron	#87 TE TE E DE TE TE TE TE TE WR DE TE WR TE WR TE WR TE WR TE WR TE	1984-87 1993 1960-65 1966-72 2008-10 2000 1992-93 1994 2013-16 2001-07 1973, 1975-77 2012 1987 1988-90 1979-82 1991 1974 2001 1995-99 1983	Downing, Eric Gilberry, Wallace Hall, Carlos Harris, Bob McCabe, Jerry Mickell, Darren Poe, Dontari Reed, James Stephens, Hal Williams, Dan Yakavonis, Ray Browning, John Dressel, Chris Greenwood, Cory Hardison, Dee Holle, Eric Junkin, Mike King, David Tyler, Tank	#92 DT DE DE LB LB DT DT DT DT DT DT DE DE NT DE NT #93 DE/DT TE LB NT DE LB DT	2001-03 2008-11 2005 1987 1988 1992-95 2012-16 2006-07 1985 1997, 1999-01 1983 1996-06 1989 2010-12 1988 1984-87 1989 2015-16 2007-09
Bailey, Victor Becht, Anthony Birden, J.J. Burford, Chris Carson, Carlos Gonzalez, Tony Hemingway, Junior Slaughter, Webster Stroud, Morris Travis, Ross Walton, Riley White, Walter	WR TE WR E WR TE WR WR TE TE TE TE TE WR	1995-96 2011 1990-94 1960-67 1980-89 1997-08 2012-14 1995 1969-74 2016 1987 1975-79	Babin, Jason Barrington, Sam Evans, Mike Hicks, Kerry Hobgood-Chittick, N Jackson, Tyson Jenkins, Jarvis McAlister, Ken Nottage, Dexter Siavii, Junior Spann, Gary Stedman, Troy Traylor, Keith Vickerson, Kevin	#94 DE LB DE DE/DT Nate DT DE DL LB DT LB DT LB DT DT DT DT DT	2008 2016 1992 1996-97 2001-02 2009-13 2016 1984-87 1997 2004-05 1988 1988 1995-96 2014

	#0 <i>E</i>	
Case, Frank Clark, Bruce Edwards, Ron Fazier, Randy Jones, Chris Long, Khari Manuel, Sean Martin, Josh Paine, Jeff Perry, Michael Dean Powe, Jerrell Ransom, Derrick Sims, Tom	#95 DE DE DE DT LB DL DE TE LB/DE LB/DE DT DL DT NT	1981 1989 2006-10 1987 2016 2005 1998 2013-14 1984-85 1997 2011-12 1998-02
	#96	
Howard, Jaye Jones, Fred Newton, Tim Pearson, Aaron Rucker, Keith Studebaker, Andy Wilkerson, Jimmy	LB/DE DT/DL LB DT LB DT LB/DE DE DE/DT	2001-04, 2009 2013-16 1987 1993-94 1986-88 1997 2008-12 2003-07 2000
	#97	
Bailey, Allen Fox, Keyaron Holloway, Tony Johnson, Ken Johnston, Brian Newson, Tony Owens, Ritchie Parten, Ty Radecic, Scott Reese, Allen Saleaumua, Dan Walters, Pierre	DL LB DE DE LB DT LB DT LB	2011-16 2004-07 1987 1987 2008 2002 2001-02 1997-00 1984-86 2003 1989-96 2009
	#98	
Griffin, Leonard Harris, Nate Hicks, Eric Square, Damion Toribio, Anthony Reyes, Kendall Waldrop, Rob Walker, John Williams, Nick	DE LB DE DE DT DL DT DT DT	1986-93 2007 1998-06 2014 2010, 2012-13 2016 1994 1987 2014-16
Bell, Kendrell	# 99 LB	2005-07
Bell, Mike Booker, Vaughn Clemons, Duane Ellison, Atiyyah Gordon, Amon Holland, Darius Holliday, Vonnie Jackson, T.J. Jones, Edgar Ladd, Ernie Love, Kyle Nunez-Roches, Rakee Powe, Jerrell Simoneau, Mark Walker, Vance Young, Wilbur	DE DE DE DL DT DE DT LB DT DT	1979-85, 1987-91 1994-97 2000-02 2010 2011 1998 2003-04 2008 2012 1967-68 2013 2015-16 2013 2010 2014 1971-77

35, 50 85, 88 24, 21, 30, 9 52, 56, 71 51, 59 11, 84 23, 30 79, 32 243, 48 146, 51 27, 29 14, 81 27, 29 14, 81 27, 82 21, 75 66, 97 95, 90 23, 34 46, 51 27, 29 21, 75 66, 72 85, 88 1, 46 21, 23 25, 56, 75 26, 72 30 31 31 31 31 31 31 31 31 31 31	Brown, Dee Budde, Brad Bush, Lew Cadrez, Glenn Chambers, Chris Colclough, Ricardo Downing, Eric Draughn, Shaun Gafford, Thomas Grbac, Elvis Grigsby, Boomer Hall, Dante Fill, Greg Jackson, Curtis Johnson, Larry Jones, Reggie Jones, Willie Linger, Adam McCleary, Norris Newson, Tony Parten, Ty Powe, Jerrell Richardson, Mike Saxon, James Scanlon, Rich Siglar, Ricky Slaughter, Webste Smith, Noland Smith, Sean Stanzi, Ricky Stills, Gary Taylor, Herb Terry, Doug Tongue, Reggie Walker, Bracy Wallace, Steve Washington, Donald White, Walter Wilkerson, Jimmy Williams, Harvey Williams, Robert	DTBS BBWRBRT CTBDTBBBBWRBBRTSSSTSFBBWRBBRTSSSTS	1999-01 1995-96 2000-06 1992-93, 1995-96 2001-04, 2009 2005-06 1980-86 2000-01 2001-02 2009-10 2008-09 2001-03 2011-12 2008-13 1997-00 2005-07 2000-06 1994-97 2002-03 2003-09 1997, 2001 2000-02 1993-86, 1988 2000-01 2002 1997-00 2011-13 2009-10 1988-91 2004-06 1993-96, 1998 1995 1967-69 2013-14 2011-12 2000-05 2007-08 1992-95 1996-99 1994, 1998-00 1995-96 2009-11 1975-79 2003-07 1991-93 1998-99 2000-01
	EYS WORN BY JU		
	₋en Dawson	QB	1962-75
	hnor Hounes	RB	1960-64
	Abner Haynes		
MOS	ST FREQUENTLY Worn by 24 different pl	ISSUE	

PLAYERS WHO WORE MORE THAN ONE JERSEY Acker, Bill NT/DE 198

ALL-TIME ASSISTANT COACHES



			
Coach	Position Years	Coach	Position Years
Abernethy, Rick	Strength and Conditioning 1979-82	l	Tight Ends/Offensive Asst 1995-98
	Def. Coordinator/LBs 1992-94	Figh Joff	
Adolph, Dave		Fish, Jeff	Asst. Strength and Cond 1999-00
Andrew Diskin	Asst. Head Coach/LBs 1999	Franklin, Chet	Offensive Coordinator 1975-76
Anderson, Richie	Wide Receivers	Frazier, Mike	Statistical Analysis Coord 2013-17
Arians, Bruce	Running Backs 1989-92	Gailey, Chan	Offensive Coordiantor 2008
Ball, Russ	Asst. Strength and Cond 1989-96	Galbraith, Marty	Offensive Line
	Adm. Asst. to the H.C 1997-98	Gansz, Frank	Special Teams and TEs 1981-82
Beake, John	Offensive Backfield 1968-74		Asst. Head Coach/Spec. Teams . 1986
Beckman, Ed	Special Teams 1987-88	Gansz Jr., Frank	Special Teams 2001-05
Bettis, Tom	Defensive Backs 1966-76, '88	Ghilotti, Bob	Offensive Ends 1962-63
,	Def. Coordinator/DBs 1977	Gibbs, Alex	Offensive Line 1993-94
Bicknell, Bob	Asst. Offensive Line 2007	Gibbs, David	Defensive Backs 2006-08
Bioitifoli, Bob	Offensive Line 2008	Gibbs, Gary	Linebackers 2009-17
		Giunta, Peter	Defensive Backs 2001-05
Diaknell look	Tight Ends		
Bicknell, Jack	Offensive Line	Graber, Doug	DBs/Def. Quality Control 1983-84
Bieniemy, Eric	Running Backs 2013-16		Defensive Backs 1985-86
Blackmon, Don	Linebackers 2006-07	Hackett, Paul	Off. Coordinator/QBs 1993-94
Bleymaier, Joe	Off. Quality Control 2016-17		Off. Coordinator 1995-97
Bradden, Terry	Defensive Assistant 2017	Hairston, Carl	Defensive Line 1995-96, 2001-05
Bradford, Ronnie	Defensive Assistant 2009	Harris, Al	Defensive Asst./Secondary 2013-17
Brasher, Tommy	Defensive Line 2013-15	Hatley, Mark	Def. Quality Control/LBs 1987
	Special Projects 2016-17	Heck, Andy	Offensive Line 2013-17
Brazil, Dave	Defensive Assistant 1984-86	Helm, J. D.	Offensive Backs1982
Brazii, Bavo	Defensive Backs	1101111, 0. D.	Off. Asst./Quality Control 1983-84
Dragage Tour	Linebackers		Offensive Asst
Bresnahan, Tom	Offensive Line		Off. Quality Control/TEs 1987
	Offensive Ends 1964-73	l <u></u>	Tight Ends
Bunting, John	Defensive Assistant 1993-94	Hewgley, C.T.	Linemen/Strength and Cond1983-88
	Linebackers 1995-96	Hoffman, Steve	Special Teams2009-11
Carson, Bud	Def. Coordinator/DBs 1983	Hostler, Jim	Off. Asst./Quality Control2000
Carthon, Maurice	Asst. Head Coach 2009-12	Hughes, Ed	Defensive Backs 1960-62
Catlin, Tom	Defensive Backs 1960-65	Humenuik, Rod	OL/Running Game 1983-84
Childress, Brad	Spread Game/Special Projects 2013-15	Hurd, Jeff	Strength and Conditioning 1998-06
Ormaroso, Braa	Co-Offensive Coordinator 2016	James, Lionel	Running Backs 1998
	Asst. Head Coach	Joiner, Charlie	Wide Receivers 2001-07
Chung Fugana			
Chung, Eugene	Assistant Offensive Line 2013-15	Kafka, Mike	Off. Quality Control
Christiansen, Jack	Offensive Asst	Karmelowicz, Bob	Defensive Line 1997-05
Cignetti, Jr., Frank	Off. Asst./Quality Control1999	Kazadi, Kaz	Strength and Cond. Asst 2006
Clark, Mike	Strength and Cond 2010-12	Ketchum, Mike	Off. Asst./Quality Control2006
Clements, Tom	Quarterbacks 2000		Defensive Asst 2007
Cooter, Jim Bob	Offensive Quality Control 2012		Defensive Asst./Asst. LBs 2008
Corey, Walt	Linebackers 1971-74	Krumrie, Tim	Defensive Line 2006-09
3 *	Defensive Line1978-80, 83-85	Lavan, Ál	Running Backs 1999-00
	Defensive Backs 1981-82	Lawrence, Don	Special Teams
	Def. Coordinator/LBs1986	Lamonoo, Bon	Running Backs 1981-82
Costello, Vince	Def. Coordinator 1975-76		Defensive Line
		Louis Cros	
Cottrell, Ted	Linebackers	Lewis, Greg	Wide Receievers
Cowher, Bill	Def. Coordinator/LBs 1989-91	Long, Billy	Asst. Strength and Cond 2001-06
Crennel, Romeo	Defensive Coordinator	Lowe, Woodrow	Def. Asst./Asst. Special Teams 1995-97
Crittenden, Travis	Asst. Strength & Cond 2013-17		Linebackers
Culley, David	Asst. H.C./Wide Receivers . 2013-16	Mann, Richard	Wide Receivers 1999-00
Cunningham, Gunther	Def. Coordinator 1995-96, '98	Matsko, John	Offensive Line 2006-07
	Def. Coordinator/LBs1997, '08	Matthaei, Corey	Off. Quality Control 2013-14
	Def. Coordinator 2004-07		Assistant Quarterbacks 2013-17
Curl, Dick	Asst. to the H.C./Offense 2006	Matthews, Billie	Running Backs 1987-88
Juli, 2.5.	Asst. to the H.C./QBs 2007-08	Mauck, Carl	Offensive Line 1986-88
Daboll, Brian	Offensive Coordinator 2012	McCarthy, Mike	Off. Asst./Quality Control 1993-94
,		WicCartify, Wike	
D'Alessandris, Joe	Asst. Offensive Line 2008-09	MaCullau Data	Quarterbacks 1995-98
Dalton, Kay	Receivers	McCulley, Pete	Quarterbacks 1983-86
	Quarterbacks/Receivers 1980-82	McMahon, Tom	Special Teams 2012
Daniel, Dan	Inside Linebackers 1983	Melvin, Tom	Tight Ends 2013-17
	Def. Coord./Inside LBs 1984-85	Mills, Chuck	Assistant Coach1966
Dean, Vernon	Assistant Defensive Backs 2003-05	Modkins, Curtis	Running Backs 2008
DeLeone, Mark	Def. Quality Control 2013-14	Mudd, Howard	Offensive Line 1989-92
•	Assistant Linebackers 2014-17	Muir, Bill	Offensive Line 2009-10
Dungy, Tony	Defensive Backs 1989-91	. ,	Offensive Coordinator/OL 2011
Eatman, Irv	Asst. Offensive Line 2001-05	Nagy, Matt	Quarterbacks 2013-15
Edwards, Herm	Defensive Backs 1993-94	ragy, matt	Co-Offensive Coordinator . 2016-17
Embree, Jon		O'Boyle, Tommy	Assistant Coach 1966-74
	Tight Ends		
Erkenbeck, Jim	Offense/Tight Ends 1989-91	O'Dea, Kevin	Asst. Special Teams 2013

O'Shea, Chad	Asst. Special Teams 2004-05		Asst. H.C./Receivers 1992-98
Olivo, Brock	Asst. Special Teams 2014-16		Asst. H.C./Off. Coordinator 2001-05
Ortmayer, Steve	Special Teams 1975-77	Saunders, Bob	Offensive Assistant 2004-05
Pagac, Fred	Linebackers 2004-05	Saxon, James	Running Backs 2001-07
Pagna, Tom	Offensive Backfield 1978-79	Schnelker, Bob	Offensive Asst./Receivers 1975
Parker, Roberto	Asst. Strength and Cond 1997-98	Commonton, Bob	Receivers
Parmalee, Bernie	Tight Ends 2010-12		Off. Coordinator
		Cahattanhaimar Drian	
Patullo, Kevin	Offensive Quality Control 2007-08	Schottenheimer, Brian	Off. Asst./Quality Control 1998
Pederson, Doug	Offensive Coordinator 2013-15	Schottenheimer, Kurt	Special Teams
Peete, Willie	Offensive Backs 1983-86		Special Teams/Tight Ends 1993-94
Pendergast, Clancy	Defensive Coordinator 2009		Defensive Backs 1995-98
Pendry, Joe	Off. Coordinator 1989-92		Def. Coordinator 1999-00
Perles, Pat	Defensive Quality Control 2009	Sefcik, George	Off. Coordinator1988
	Assistant Offensive Line 2010-11	Shaw, Willie	Asst. Head Coach/DBs 2000
Pleasant, Anthony	Defensive Line 2010-12	Shea, Terry	Quarterbacks 2001-03, 2005-06
Pratt, Tom	Defensive Line 1963-77, '89-94	Shell, Art	Offensive Line 1995-96
	Asst. Defensive Line 2000	Sirianni, Nick	Offensive Quality Control 2009-11
Price, Eric	Wide Receivers 2008		Wide Receivers 2012
Priefer, Mike	Special Teams 2006-08	Smith, Cedric	Strength and Conditioning 2007-09
Raye, Jimmy	Offense/Tight Ends 1992	Smith, Otis	Def. Quality Control 2010-12
,,	Running Backs 1993-97	Smith, Homer	Off. Coordinator/QBs1987
	Off. Coordinator 1998-00	Smith, Mike	Ass. Defensive Line 2016-17
Redding, Dave	Strength and Conditioning 1989-97	Solari, Mike	Offensive Line 1997-05
Reid, Andy	Head Coach 2013-17	Colaii, Wilko	Offensive Coordinator 2006-07
and the second s	Def. Quality Control 2013-14	Spencer, Joe	Offensive Line
Reid, Britt		Stock, Mike	-
	Assistant Defensive Line 2015	,	Special Teams
December 1.	Defensive Line	Sutton, Bob	Defensive Coordinator 2013-17
Reynolds, Ryan	Asst. Strength & Conditioning 2016-17	Swinton, Derius	Special Teams QC
Roach, Dick	Defensive Backs 1978-80	Thomas, Emmitt	Defensive Backs 2010-17
Robinson, Greg	Def. Coordinator 2001-03	Toub, Dave	Special Teams Coordinator 2013-17
Ross, Bobby	Special Teams 1978-79	Vechiarella, Jim	Outside LBs/Sp. Teams 1983-85
	Offensive Backs 1980-81	Verduzco, Jason	Off. Asst./Quality Control 2001-03
Rossley, Tom	Quarterbacks 1999		Quarterbacks 2004
Rowen, Keith	Tight Ends 1999-04		Tight Ends 2005
Roy, Alvin	Strength and Conditioning 1968-72	Vitt, Joe	Linebackers 2000-03
Rubin, Barry	Strength and Conditioning. 2013-17	Wainwright, Nate	Mgr. of Football Admin 2006-07
Rust, Rod	Def. Coordinator/LBs 1978-81		Mgr. of FB Admin/Player Dev 2008
	Def. Coordinator	Waller, Ron	Research and Development 1982
Salazar, Brent	Asst. Strength & Cond 2007-15	Wallis, Darvin	Def. Asst./Quality Control 1989-07
Saunders, Al	Wide Receivers 1989-91	Walsh, Bill	Offensive Line 1960-74
,		Ward, Dedric	Wide Receivers 2009
		Weis, Charlie	Offensive Coordinator 2010
		White, Mike	Director of Football Adm 2001-05
		Williamson, Richard	Receivers
		Wilson, Eddie	Receivers
		Wilson, Rod	Asst. Special Teams 2017
		Wood, Richard	Receivers
		Woodhouse, Devin	Asst. Strength & Conditioning 2016-17
		,	Defensive Line
		Young, John Paul	Def. Coordinator/LBs1987
		Timmer Adam	
		Zimmer, Adam	Def. Assistant/Asst. LBs 2010-12
		Zook, Ron	Defensive Backs
		Zorn, Jim	Quarterbacks

ALL-TIME PRACTICE SQUAD



	1989	
Avery, Steve	RB	Northern Michigan
Chandler, Darren	WR	Georgia Southern
Chapman, Ted	DT	Maryland
Harris, Michael	C/G	Grambling
Harvey, Stacy	LB	Arizona State
Knapton, Jeff	DE	Wyoming
Jones, Bill	RB	S.W. Texas State
Mayes, Michael	CB	Louisiana State
McNair, Todd	RB	Temple
Molander, Scooter	QB	Colorado State
Oliver, Robert	WR	Western Michigan
Samuel, Peda	CB	Kansas
VanDruten, Richard	Т	Abilene Christian
Ware, Reggie	RB	Auburn
Whitaker, Danta	TE N	lississippi Valley St.

	1990	
Birden, J.J.	WR	Oregon
Davis, Willie	WR	Central Arkansas
Sims, Tom	DT	Pittsburgh
Simien, Tracy	LB	TCU

	1991	
Davis, Willie	WR	Central Arkansas
Hudson, Craig	TE	Wisconsin
Malone, Darrell	CB	Jacksonville State
Miller, Scott	DE	Rutgers
Morris, Robert	DE	Valdosta State
Olive, Bobby	WR	Ohio State
Parker, Anthony	CB	Arizona State
Perez, Mike	QB	San Jose State
Snyder, Brent	QB	Utah State
Weatherspoon, Ste	ephonLB	Texas Tech

	1992	
Dohring, Tom	Т	Michigan
Earle, John	C/G	Western Illinois
Goetz, Ron	LB	Minnesota
Jackson, Byron	WR	San Jose State
Lewis, Tahaun	CB	Nebraska
Malone, Darrell	CB	Jacksonville State
Marrow, Vince	TE	Toledo
McDaniels, Pellom	DE	Oregon State
Smith, Michael	WR	Kansas State
Stephens, Santo	LB	Temple

	1993	
Bartrum, Mike	TE	Marshall
DeGraffenreid, Allei	n WR	Ohio State
Gay, Matt	WR/S	Kansas
Hughes, Danan	WR	lowa
Jones, Jeff	WR	California
Knapp, Lindsay	Т	Notre Dame
Lewis, Lance	RB	Nebraska
McWright, Robert	CB	Texas Christian
Montgomery, Fred	WR	New Mexico State
Ridgley, Troy	DT	Notre Dame
Shufelt, Pete	LB	Texas-El Paso
Turner, Darius	RB	Washington
Watson, Tim	S	Howard

A car make a larger	199.	
Anderson, Dunstan	DE	Tulsa
Carter, Perry	СВ	Southern Mississippi
Daigle, Anthony	RB	Fresno State
DeGraffenreid, Allen	WR	Ohio State
Gay, Matt	WR/S	Kansas
Martin, Emerson	G	Hampton
Reece, John	CB	Nebraska
Woolfork, Ronnie	LB	Colorado
Wright-Fair, Shaumb	e' RB	Washington State

	199	5
Abrams, Anthony	DT	Clark (Ga.)
Barndt, Tom	C/G	Pittsburgh
Carter, Perry	CB	Southern Mississippi
Davis, Don	LB	Kansas
Florine, Ron	Т	Central Missouri State
Lewis, Scotty	DE	Baylor
Parks, Odell	LB	Navarro J.C.
Tagoai, Mu	G	Arizona
Tate, Willy	TE	Oregon
Williams, Robert	TE	Valdosta State

	1996	
Barnard, David	DT	Florida
Brew, Dorian	CB	Kansas
Coleman, Herb	DE/DT	Trinity International
Davis, Terence	WR	McNeese State
Dritlein, Michael	WR	Washburn
Hicks, Kerry	DE/DT	Colorado
Khayat, Bill	TE	Duke
Morris, Luther	TE	Northwestern
Robinson, Adrian	CB	Baylor
Senters, Michael	CB/WR	Northwestern
Smith, Eric	WR	LSU
Stamps, Harry	T/G	Oklahoma
Watkins, Michael	WR	N.E. Louisiana

	1997	
Byrd, Isaac	WR	Kansas
Capers, Byron	CB	Florida State
Cotton, Kotto	WR	Arkansas
Haynes, Jesse	RB	N.W. Missouri State
Rodgers, Anthony	WR	Cal-State Northridge
Smith, Mark	LB	Arkansas
Swanson, Pete	Т	Stanford
Washington, Vann	S	West Virginia

	1998	
Ashman, Duane	DE	Virginia
Fontenot, Chris	TE	McNeese State
Haynes, Jesse	RB	N.W. Missouri State
Jones, Reggie	WR	LSU
Kaiser, Jason	CB	Culver-Stockton
Kubik, Brad	G	S.W. Missouri State
Pollack, Fred	G	Nebraska
Rosenstiel, Bob	TE	Eastern Illinois
Willard, Jerrott	LB	California
Williams, K.D.	LB	Henderson State

	4000		Cruz, Ronnie	RB	Northern State
	1999		Golliday, Aaron	TE	Nebraska
Bailey, Troy	DE	Oregon	Horn, Chris	WR	Rocky Mountain
Garrett, Grant	С	Arkansas	Ingram, Johnathan	С	San Diego State
Jackson, Ray	CB	Washington State	Johnson, Aaron	C/G	Ball State
Kaiser, Jason	S	Culver-Stockton	McIntyre, Jeris	WR	Auburn
King, Eric	G	Richmond	Miller, Matt	G	Louisiana College
Kirby, Charles	FB	Virginia	Scanlon, Rich	LB	Syracuse
McWashington, Shaw	/nWR	Washington State	Sharpe, Montique	DT	Wake Forest
Shay, Brian	RB	Emporia State	Smith, McKenzie	RB	Washington State
White, Ted	QB	Howard	Smith, Richard	WR	Arkansas
Williams, Lemanzer	DE	Minnesota	Stuber, Tim	G	Colorado State
			Stuber, Tilli	G	Colorado State
	2000			2005	
Blick, John	Т	Penn State	Connot, Scott	S	South Dakota State
Bruce, Arland	WR	Minnesota	Gado, Samkon	RB	Liberty
Gall, Chris	FB	Indiana	Golliday, Aaron	TE	Nebraska
Gholston, Kendrick	DE	Louisville	Heyer, Peter	G	No College
Hall, Ricky	WR	Virginia Tech	Hodge, Alphonso	СВ	Miami (Ohio)
Jones, Willie	Т	Grambling	Ingram, Johnathan	C	San Diego State
Kitchings, Desmond	WR	Furman	Long, Khari	DE	Baylor
McCleary, Norris	DT	East Carolina	_		•
McCullough, Andy	WR	Tennessee	McIntyre, Jeris	WR	Auburn
McMullen, Kirk	TE	Pittsburgh	Smith, McKenzi	RB	Washington State
Rawlings, Josh	T	Minnesota	Thorpe, Craphonso	WR	Florida State
Scarlett, Noel	DT	Langston	Ville, Zach	DE	Missouri
Tisdale, Casey	LB	New Mexico		0000	
, - ,			B 400	2006	
	2001		Bragg, Michael Hannon, Chris	CB WR	Texas A&M - Kingsville Tennessee
Allotey, Victor	G	Indiana	Hanoian, Greg	FB	Syracuse
Baber, Billy	TE	Virginia	Ingram, Johnathan	C	San Diego State
Cason, Aveion	RB	Illinois State	_	TE	Buffalo
Harts, Shaunard	S	Boise State	Johnson, Adam	LB	
Hawkins, Ahmad	СВ	Virginia	Kershaw, William Lougheed, Pete	Т	Maryland Purdue
•			i Louaneea. Pele		Purque
Klemic, Dave	WR	Northeastern			
Klemic, Dave Lavne, George	WR FB	Northeastern Texas Christian	Mitchell, Clint	DE	Florida
Layne, George	FB	Texas Christian	Mitchell, Clint Morgan, Donovan	DE WR	Florida Louisiana - Lafayette
-			Mitchell, Clint Morgan, Donovan Murphy, Montez	DE WR DE	Florida Louisiana - Lafayette Baylor
Layne, George	FB WR	Texas Christian Iowa State	Mitchell, Clint Morgan, Donovan Murphy, Montez Norton, Zach	DE WR DE CB	Florida Louisiana - Lafayette Baylor Cincinnati
Layne, George Moses, J.J.	FB WR 2002	Texas Christian Iowa State	Mitchell, Clint Morgan, Donovan Murphy, Montez Norton, Zach Phinisee, Justin	DE WR DE CB CB	Florida Louisiana - Lafayette Baylor Cincinnati Oregon
Layne, George Moses, J.J. Bingham, T.J.	FB WR 2002 DE	Texas Christian Iowa State Ouachita Baptist	Mitchell, Clint Morgan, Donovan Murphy, Montez Norton, Zach Phinisee, Justin Printers, Casey	DE WR DE CB CB QB	Florida Louisiana - Lafayette Baylor Cincinnati Oregon Florida A&M
Layne, George Moses, J.J.	FB WR 2002	Texas Christian Iowa State Ouachita Baptist Missouri	Mitchell, Clint Morgan, Donovan Murphy, Montez Norton, Zach Phinisee, Justin Printers, Casey Williams, Stephen	DE WR DE CB CB QB DT	Florida Louisiana - Lafayette Baylor Cincinnati Oregon Florida A&M NW Missouri State
Layne, George Moses, J.J. Bingham, T.J. Blakley, Dwayne Capel, John	FB WR 2002 DE TE WR	Texas Christian Iowa State Ouachita Baptist Missouri Florida	Mitchell, Clint Morgan, Donovan Murphy, Montez Norton, Zach Phinisee, Justin Printers, Casey	DE WR DE CB CB QB	Florida Louisiana - Lafayette Baylor Cincinnati Oregon Florida A&M
Layne, George Moses, J.J. Bingham, T.J. Blakley, Dwayne	FB WR 2002 DE TE	Texas Christian Iowa State Ouachita Baptist Missouri Florida Nebraska	Mitchell, Clint Morgan, Donovan Murphy, Montez Norton, Zach Phinisee, Justin Printers, Casey Williams, Stephen	DE WR DE CB CB QB DT	Florida Louisiana - Lafayette Baylor Cincinnati Oregon Florida A&M NW Missouri State
Layne, George Moses, J.J. Bingham, T.J. Blakley, Dwayne Capel, John	FB WR 2002 DE TE WR	Texas Christian Iowa State Ouachita Baptist Missouri Florida	Mitchell, Clint Morgan, Donovan Murphy, Montez Norton, Zach Phinisee, Justin Printers, Casey Williams, Stephen	DE WR DE CB CB QB DT	Florida Louisiana - Lafayette Baylor Cincinnati Oregon Florida A&M NW Missouri State Virginia Tech
Layne, George Moses, J.J. Bingham, T.J. Blakley, Dwayne Capel, John Finley, Clint	FB WR 2002 DE TE WR S	Texas Christian Iowa State Ouachita Baptist Missouri Florida Nebraska	Mitchell, Clint Morgan, Donovan Murphy, Montez Norton, Zach Phinisee, Justin Printers, Casey Williams, Stephen Willis, Keith	DE WR DE CB CB QB DT TE	Florida Louisiana - Lafayette Baylor Cincinnati Oregon Florida A&M NW Missouri State Virginia Tech
Layne, George Moses, J.J. Bingham, T.J. Blakley, Dwayne Capel, John Finley, Clint Julien, Jamar	FB WR 2002 DE TE WR S RB	Texas Christian Iowa State Ouachita Baptist Missouri Florida Nebraska San Jose State	Mitchell, Clint Morgan, Donovan Murphy, Montez Norton, Zach Phinisee, Justin Printers, Casey Williams, Stephen Willis, Keith Adkisson, Jason	DE WR DE CB CB QB DT TE	Florida Louisiana - Lafayette Baylor Cincinnati Oregon Florida A&M NW Missouri State Virginia Tech South Carolina
Layne, George Moses, J.J. Bingham, T.J. Blakley, Dwayne Capel, John Finley, Clint Julien, Jamar Landry, Michael	FB WR 2002 DE TE WR S RB DE	Texas Christian Iowa State Ouachita Baptist Missouri Florida Nebraska San Jose State Southern	Mitchell, Clint Morgan, Donovan Murphy, Montez Norton, Zach Phinisee, Justin Printers, Casey Williams, Stephen Willis, Keith Adkisson, Jason Akah, Emmanuel	DE WR DE CB CB QB DT TE	Florida Louisiana - Lafayette Baylor Cincinnati Oregon Florida A&M NW Missouri State Virginia Tech South Carolina Winston-Salem State
Layne, George Moses, J.J. Bingham, T.J. Blakley, Dwayne Capel, John Finley, Clint Julien, Jamar Landry, Michael Newson, Tony	FB WR 2002 DE TE WR S RB DE LB	Texas Christian Iowa State Ouachita Baptist Missouri Florida Nebraska San Jose State Southern Utah State	Mitchell, Clint Morgan, Donovan Murphy, Montez Norton, Zach Phinisee, Justin Printers, Casey Williams, Stephen Willis, Keith Adkisson, Jason Akah, Emmanuel Alcorn, Zac	DE WR DE CB CB QB DT TE 2007 TE G TE	Florida Louisiana - Lafayette Baylor Cincinnati Oregon Florida A&M NW Missouri State Virginia Tech South Carolina Winston-Salem State Black Hills (SD)
Layne, George Moses, J.J. Bingham, T.J. Blakley, Dwayne Capel, John Finley, Clint Julien, Jamar Landry, Michael Newson, Tony Rogers, Kirk	FB WR 2002 DE TE WR S RB DE LB WR	Ouachita Baptist Missouri Florida Nebraska San Jose State Southern Utah State Hardin-Simmons	Mitchell, Clint Morgan, Donovan Murphy, Montez Norton, Zach Phinisee, Justin Printers, Casey Williams, Stephen Willis, Keith Adkisson, Jason Akah, Emmanuel Alcorn, Zac Allan, Michael	DE WR DE CB CB QB DT TE CO07	Florida Louisiana - Lafayette Baylor Cincinnati Oregon Florida A&M NW Missouri State Virginia Tech South Carolina Winston-Salem State Black Hills (SD) Whitworth (WA)
Layne, George Moses, J.J. Bingham, T.J. Blakley, Dwayne Capel, John Finley, Clint Julien, Jamar Landry, Michael Newson, Tony Rogers, Kirk Truluck, R-Kal	FB WR 2002 DE TE WR S RB DE LB WR DE	Ouachita Baptist Missouri Florida Nebraska San Jose State Southern Utah State Hardin-Simmons SUNY Cortland	Mitchell, Clint Morgan, Donovan Murphy, Montez Norton, Zach Phinisee, Justin Printers, Casey Williams, Stephen Willis, Keith Adkisson, Jason Akah, Emmanuel Alcorn, Zac Allan, Michael Battle, Jackie	DE WR DE CB CB QB DT TE Z007 TE G TE TE RB	Florida Louisiana - Lafayette Baylor Cincinnati Oregon Florida A&M NW Missouri State Virginia Tech South Carolina Winston-Salem State Black Hills (SD) Whitworth (WA) Houston
Layne, George Moses, J.J. Bingham, T.J. Blakley, Dwayne Capel, John Finley, Clint Julien, Jamar Landry, Michael Newson, Tony Rogers, Kirk Truluck, R-Kal	FB WR 2002 DE TE WR S RB DE LB WR DE	Ouachita Baptist Missouri Florida Nebraska San Jose State Southern Utah State Hardin-Simmons SUNY Cortland Oregon State	Mitchell, Clint Morgan, Donovan Murphy, Montez Norton, Zach Phinisee, Justin Printers, Casey Williams, Stephen Willis, Keith Adkisson, Jason Akah, Emmanuel Alcorn, Zac Allan, Michael Battle, Jackie Buchanon, William	DE WR DE CB CB QB DT TE CO07	Florida Louisiana - Lafayette Baylor Cincinnati Oregon Florida A&M NW Missouri State Virginia Tech South Carolina Winston-Salem State Black Hills (SD) Whitworth (WA) Houston Southern California
Layne, George Moses, J.J. Bingham, T.J. Blakley, Dwayne Capel, John Finley, Clint Julien, Jamar Landry, Michael Newson, Tony Rogers, Kirk Truluck, R-Kal White, Mitch	FB WR 2002 DE TE WR S RB DE LB WR DE T	Texas Christian Iowa State Ouachita Baptist Missouri Florida Nebraska San Jose State Southern Utah State Hardin-Simmons SUNY Cortland Oregon State	Mitchell, Clint Morgan, Donovan Murphy, Montez Norton, Zach Phinisee, Justin Printers, Casey Williams, Stephen Willis, Keith Adkisson, Jason Akah, Emmanuel Alcorn, Zac Allan, Michael Battle, Jackie Buchanon, William Capizzi, Jason	DE WR DE CB CB QB DT TE G TE TE RB WR T	Florida Louisiana - Lafayette Baylor Cincinnati Oregon Florida A&M NW Missouri State Virginia Tech South Carolina Winston-Salem State Black Hills (SD) Whitworth (WA) Houston Southern California Indiana (PA)
Layne, George Moses, J.J. Bingham, T.J. Blakley, Dwayne Capel, John Finley, Clint Julien, Jamar Landry, Michael Newson, Tony Rogers, Kirk Truluck, R-Kal White, Mitch Alford, Darnell	FB WR 2002 DE TE WR S RB DE LB WR DE T 2003 T	Texas Christian Iowa State Ouachita Baptist Missouri Florida Nebraska San Jose State Southern Utah State Hardin-Simmons SUNY Cortland Oregon State	Mitchell, Clint Morgan, Donovan Murphy, Montez Norton, Zach Phinisee, Justin Printers, Casey Williams, Stephen Willis, Keith Adkisson, Jason Akah, Emmanuel Alcorn, Zac Allan, Michael Battle, Jackie Buchanon, William Capizzi, Jason Greene, David	DE WR DE CB CB QB DT TE G TE RB WR T QB	Florida Louisiana - Lafayette Baylor Cincinnati Oregon Florida A&M NW Missouri State Virginia Tech South Carolina Winston-Salem State Black Hills (SD) Whitworth (WA) Houston Southern California Indiana (PA) Georgia
Layne, George Moses, J.J. Bingham, T.J. Blakley, Dwayne Capel, John Finley, Clint Julien, Jamar Landry, Michael Newson, Tony Rogers, Kirk Truluck, R-Kal White, Mitch Alford, Darnell Finley, Clint	FB WR 2002 DE TE WR S RB DE LB WR DE T 2003 T S	Ouachita Baptist Missouri Florida Nebraska San Jose State Southern Utah State Hardin-Simmons SUNY Cortland Oregon State Boston College Nebraska	Mitchell, Clint Morgan, Donovan Murphy, Montez Norton, Zach Phinisee, Justin Printers, Casey Williams, Stephen Willis, Keith Adkisson, Jason Akah, Emmanuel Alcorn, Zac Allan, Michael Battle, Jackie Buchanon, William Capizzi, Jason Greene, David Harriott, Claude	DE WR DE CB CB QB DT TE G TE RB WR T QB DE	Florida Louisiana - Lafayette Baylor Cincinnati Oregon Florida A&M NW Missouri State Virginia Tech South Carolina Winston-Salem State Black Hills (SD) Whitworth (WA) Houston Southern California Indiana (PA) Georgia Pittsburgh
Layne, George Moses, J.J. Bingham, T.J. Blakley, Dwayne Capel, John Finley, Clint Julien, Jamar Landry, Michael Newson, Tony Rogers, Kirk Truluck, R-Kal White, Mitch Alford, Darnell Finley, Clint Ford, Willie	FB WR 2002 DE TE WR S RB DE LB WR DE T 2003 T S CB	Ouachita Baptist Missouri Florida Nebraska San Jose State Southern Utah State Hardin-Simmons SUNY Cortland Oregon State Boston College Nebraska Syracuse	Mitchell, Clint Morgan, Donovan Murphy, Montez Norton, Zach Phinisee, Justin Printers, Casey Williams, Stephen Willis, Keith Adkisson, Jason Akah, Emmanuel Alcorn, Zac Allan, Michael Battle, Jackie Buchanon, William Capizzi, Jason Greene, David Harriott, Claude Harris, Erick	DE WR DE CB CB QB DT TE G TE RB WR T QB DE S	Florida Louisiana - Lafayette Baylor Cincinnati Oregon Florida A&M NW Missouri State Virginia Tech South Carolina Winston-Salem State Black Hills (SD) Whitworth (WA) Houston Southern California Indiana (PA) Georgia Pittsburgh Liberty
Layne, George Moses, J.J. Bingham, T.J. Blakley, Dwayne Capel, John Finley, Clint Julien, Jamar Landry, Michael Newson, Tony Rogers, Kirk Truluck, R-Kal White, Mitch Alford, Darnell Finley, Clint Ford, Willie Hall, Joe	PB WR 2002 DE TE WR S RB DE LB WR DE T 2003 T S CB FB	Ouachita Baptist Missouri Florida Nebraska San Jose State Southern Utah State Hardin-Simmons SUNY Cortland Oregon State Boston College Nebraska Syracuse Kansas State	Mitchell, Clint Morgan, Donovan Murphy, Montez Norton, Zach Phinisee, Justin Printers, Casey Williams, Stephen Willis, Keith Adkisson, Jason Akah, Emmanuel Alcorn, Zac Allan, Michael Battle, Jackie Buchanon, William Capizzi, Jason Greene, David Harriott, Claude Harris, Erick Harris, Gilbert	DE WR DE CB CB DT TE G TE RB WR T QB DE S RB	Florida Louisiana - Lafayette Baylor Cincinnati Oregon Florida A&M NW Missouri State Virginia Tech South Carolina Winston-Salem State Black Hills (SD) Whitworth (WA) Houston Southern California Indiana (PA) Georgia Pittsburgh Liberty Arizona
Layne, George Moses, J.J. Bingham, T.J. Blakley, Dwayne Capel, John Finley, Clint Julien, Jamar Landry, Michael Newson, Tony Rogers, Kirk Truluck, R-Kal White, Mitch Alford, Darnell Finley, Clint Ford, Willie Hall, Joe Horn, Chris	PB WR 2002 DE TE WR S RB DE LB WR DE T 2003 T S CB FB WR	Ouachita Baptist Missouri Florida Nebraska San Jose State Southern Utah State Hardin-Simmons SUNY Cortland Oregon State Boston College Nebraska Syracuse Kansas State Rocky Mountain	Mitchell, Clint Morgan, Donovan Murphy, Montez Norton, Zach Phinisee, Justin Printers, Casey Williams, Stephen Willis, Keith Adkisson, Jason Akah, Emmanuel Alcorn, Zac Allan, Michael Battle, Jackie Buchanon, William Capizzi, Jason Greene, David Harriott, Claude Harris, Erick Harris, Gilbert Jackson, T.J.	DE WR DE CB CB DT TE G TE RB WR T QB DE S RB DT	Florida Louisiana - Lafayette Baylor Cincinnati Oregon Florida A&M NW Missouri State Virginia Tech South Carolina Winston-Salem State Black Hills (SD) Whitworth (WA) Houston Southern California Indiana (PA) Georgia Pittsburgh Liberty Arizona Auburn
Layne, George Moses, J.J. Bingham, T.J. Blakley, Dwayne Capel, John Finley, Clint Julien, Jamar Landry, Michael Newson, Tony Rogers, Kirk Truluck, R-Kal White, Mitch Alford, Darnell Finley, Clint Ford, Willie Hall, Joe Horn, Chris Landry, Michael	FB WR 2002 DE TE WR S RB DE LB WR DE T 2003 T S CB FB WR DE DE	Ouachita Baptist Missouri Florida Nebraska San Jose State Southern Utah State Hardin-Simmons SUNY Cortland Oregon State Boston College Nebraska Syracuse Kansas State Rocky Mountain Southern	Mitchell, Clint Morgan, Donovan Murphy, Montez Norton, Zach Phinisee, Justin Printers, Casey Williams, Stephen Willis, Keith Adkisson, Jason Akah, Emmanuel Alcorn, Zac Allan, Michael Battle, Jackie Buchanon, William Capizzi, Jason Greene, David Harriott, Claude Harris, Erick Harris, Gilbert Jackson, T.J. Little, Brent	DE WR DE CB CB DT TE G TE RB WR T QB DE S RB DT WR	Florida Louisiana - Lafayette Baylor Cincinnati Oregon Florida A&M NW Missouri State Virginia Tech South Carolina Winston-Salem State Black Hills (SD) Whitworth (WA) Houston Southern California Indiana (PA) Georgia Pittsburgh Liberty Arizona Auburn Southern Illinois
Layne, George Moses, J.J. Bingham, T.J. Blakley, Dwayne Capel, John Finley, Clint Julien, Jamar Landry, Michael Newson, Tony Rogers, Kirk Truluck, R-Kal White, Mitch Alford, Darnell Finley, Clint Ford, Willie Hall, Joe Horn, Chris Landry, Michael Pile, Willie	PB WR 2002 DE TE WR S RB DE LB WR DE T CB FB WR DE S	Ouachita Baptist Missouri Florida Nebraska San Jose State Southern Utah State Hardin-Simmons SUNY Cortland Oregon State Boston College Nebraska Syracuse Kansas State Rocky Mountain Southern Virginia Tech	Mitchell, Clint Morgan, Donovan Murphy, Montez Norton, Zach Phinisee, Justin Printers, Casey Williams, Stephen Willis, Keith Adkisson, Jason Akah, Emmanuel Alcorn, Zac Allan, Michael Battle, Jackie Buchanon, William Capizzi, Jason Greene, David Harriott, Claude Harris, Erick Harris, Gilbert Jackson, T.J. Little, Brent Lobdell, Joe	DE WR DE CB CB DT TE G TE RB WR T QB DE S RB DT WR T	Florida Louisiana - Lafayette Baylor Cincinnati Oregon Florida A&M NW Missouri State Virginia Tech South Carolina Winston-Salem State Black Hills (SD) Whitworth (WA) Houston Southern California Indiana (PA) Georgia Pittsburgh Liberty Arizona Auburn Southern Illinois Northern Iowa
Layne, George Moses, J.J. Bingham, T.J. Blakley, Dwayne Capel, John Finley, Clint Julien, Jamar Landry, Michael Newson, Tony Rogers, Kirk Truluck, R-Kal White, Mitch Alford, Darnell Finley, Clint Ford, Willie Hall, Joe Horn, Chris Landry, Michael Pile, Willie Reese, Allen	PB WR 2002 DE TE WR S RB DE LB WR DE T 2003 T S CB FB WR DE S DT	Ouachita Baptist Missouri Florida Nebraska San Jose State Southern Utah State Hardin-Simmons SUNY Cortland Oregon State Syracuse Kansas State Rocky Mountain Southern Virginia Tech Kansas State	Mitchell, Clint Morgan, Donovan Murphy, Montez Norton, Zach Phinisee, Justin Printers, Casey Williams, Stephen Willis, Keith Adkisson, Jason Akah, Emmanuel Alcorn, Zac Allan, Michael Battle, Jackie Buchanon, William Capizzi, Jason Greene, David Harriott, Claude Harris, Erick Harris, Gilbert Jackson, T.J. Little, Brent Lobdell, Joe McMahan, Kevin	DE WR DE CB CB CB DT TE G TE RB WR T QB DE S RB DT WR T WR	Florida Louisiana - Lafayette Baylor Cincinnati Oregon Florida A&M NW Missouri State Virginia Tech South Carolina Winston-Salem State Black Hills (SD) Whitworth (WA) Houston Southern California Indiana (PA) Georgia Pittsburgh Liberty Arizona Auburn Southern Illinois Northern Iowa Maine
Layne, George Moses, J.J. Bingham, T.J. Blakley, Dwayne Capel, John Finley, Clint Julien, Jamar Landry, Michael Newson, Tony Rogers, Kirk Truluck, R-Kal White, Mitch Alford, Darnell Finley, Clint Ford, Willie Hall, Joe Horn, Chris Landry, Michael Pile, Willie	PB WR 2002 DE TE WR S RB DE LB WR DE T CB FB WR DE S	Ouachita Baptist Missouri Florida Nebraska San Jose State Southern Utah State Hardin-Simmons SUNY Cortland Oregon State Boston College Nebraska Syracuse Kansas State Rocky Mountain Southern Virginia Tech	Mitchell, Clint Morgan, Donovan Murphy, Montez Norton, Zach Phinisee, Justin Printers, Casey Williams, Stephen Willis, Keith Adkisson, Jason Akah, Emmanuel Alcorn, Zac Allan, Michael Battle, Jackie Buchanon, William Capizzi, Jason Greene, David Harriott, Claude Harris, Erick Harris, Gilbert Jackson, T.J. Little, Brent Lobdell, Joe McMahan, Kevin Minter, DeMario	DE WR DE CB CB QB DT TE G TE RB WR T QB DE S RB DT WR T WR CB	Florida Louisiana - Lafayette Baylor Cincinnati Oregon Florida A&M NW Missouri State Virginia Tech South Carolina Winston-Salem State Black Hills (SD) Whitworth (WA) Houston Southern California Indiana (PA) Georgia Pittsburgh Liberty Arizona Auburn Southern Illinois Northern Iowa Maine Georgia
Layne, George Moses, J.J. Bingham, T.J. Blakley, Dwayne Capel, John Finley, Clint Julien, Jamar Landry, Michael Newson, Tony Rogers, Kirk Truluck, R-Kal White, Mitch Alford, Darnell Finley, Clint Ford, Willie Hall, Joe Horn, Chris Landry, Michael Pile, Willie Reese, Allen	PB WR 2002 DE TE WR S RB DE LB WR DE T 2003 T S CB FB WR DE S DT WR	Ouachita Baptist Missouri Florida Nebraska San Jose State Southern Utah State Hardin-Simmons SUNY Cortland Oregon State Syracuse Kansas State Rocky Mountain Southern Virginia Tech Kansas State California	Mitchell, Clint Morgan, Donovan Murphy, Montez Norton, Zach Phinisee, Justin Printers, Casey Williams, Stephen Willis, Keith Adkisson, Jason Akah, Emmanuel Alcorn, Zac Allan, Michael Battle, Jackie Buchanon, William Capizzi, Jason Greene, David Harriott, Claude Harris, Erick Harris, Gilbert Jackson, T.J. Little, Brent Lobdell, Joe McMahan, Kevin	DE WR DE CB CB CB DT TE G TE RB WR T QB DE S RB DT WR T WR	Florida Louisiana - Lafayette Baylor Cincinnati Oregon Florida A&M NW Missouri State Virginia Tech South Carolina Winston-Salem State Black Hills (SD) Whitworth (WA) Houston Southern California Indiana (PA) Georgia Pittsburgh Liberty Arizona Auburn Southern Illinois Northern Iowa Maine
Layne, George Moses, J.J. Bingham, T.J. Blakley, Dwayne Capel, John Finley, Clint Julien, Jamar Landry, Michael Newson, Tony Rogers, Kirk Truluck, R-Kal White, Mitch Alford, Darnell Finley, Clint Ford, Willie Hall, Joe Horn, Chris Landry, Michael Pile, Willie Reese, Allen Ward, LaShaun	## Company of the content of the con	Ouachita Baptist Missouri Florida Nebraska San Jose State Southern Utah State Hardin-Simmons SUNY Cortland Oregon State Syracuse Kansas State Rocky Mountain Southern Virginia Tech Kansas State California	Mitchell, Clint Morgan, Donovan Murphy, Montez Norton, Zach Phinisee, Justin Printers, Casey Williams, Stephen Willis, Keith Adkisson, Jason Akah, Emmanuel Alcorn, Zac Allan, Michael Battle, Jackie Buchanon, William Capizzi, Jason Greene, David Harriott, Claude Harris, Erick Harris, Gilbert Jackson, T.J. Little, Brent Lobdell, Joe McMahan, Kevin Minter, DeMario Otis, Jeff	DE WR DE CB CB QB DT TE G TE RB WR T QB DE S RB DT WR T WR CB QB	Florida Louisiana - Lafayette Baylor Cincinnati Oregon Florida A&M NW Missouri State Virginia Tech South Carolina Winston-Salem State Black Hills (SD) Whitworth (WA) Houston Southern California Indiana (PA) Georgia Pittsburgh Liberty Arizona Auburn Southern Illinois Northern Iowa Maine Georgia Columbia
Layne, George Moses, J.J. Bingham, T.J. Blakley, Dwayne Capel, John Finley, Clint Julien, Jamar Landry, Michael Newson, Tony Rogers, Kirk Truluck, R-Kal White, Mitch Alford, Darnell Finley, Clint Ford, Willie Hall, Joe Horn, Chris Landry, Michael Pile, Willie Reese, Allen Ward, LaShaun Booth, John	## Company of the content of the con	Ouachita Baptist Missouri Florida Nebraska San Jose State Southern Utah State Hardin-Simmons SUNY Cortland Oregon State Syracuse Kansas State Rocky Mountain Southern Virginia Tech Kansas State California	Mitchell, Clint Morgan, Donovan Murphy, Montez Norton, Zach Phinisee, Justin Printers, Casey Williams, Stephen Willis, Keith Adkisson, Jason Akah, Emmanuel Alcorn, Zac Allan, Michael Battle, Jackie Buchanon, William Capizzi, Jason Greene, David Harriott, Claude Harris, Erick Harris, Gilbert Jackson, T.J. Little, Brent Lobdell, Joe McMahan, Kevin Minter, DeMario Otis, Jeff Pimentel, Mickey	DE WR DE CB CB QB DT TE G TE RB WR T QB DE S RB DT WR CB QB LB	Florida Louisiana - Lafayette Baylor Cincinnati Oregon Florida A&M NW Missouri State Virginia Tech South Carolina Winston-Salem State Black Hills (SD) Whitworth (WA) Houston Southern California Indiana (PA) Georgia Pittsburgh Liberty Arizona Auburn Southern Illinois Northern Iowa Maine Georgia Columbia California
Layne, George Moses, J.J. Bingham, T.J. Blakley, Dwayne Capel, John Finley, Clint Julien, Jamar Landry, Michael Newson, Tony Rogers, Kirk Truluck, R-Kal White, Mitch Alford, Darnell Finley, Clint Ford, Willie Hall, Joe Horn, Chris Landry, Michael Pile, Willie Reese, Allen Ward, LaShaun Booth, John Cheek, Steve	2002 DE TE WR S RB DE LB WR DE T S CB FB WR DE S DT WR WR P P	Ouachita Baptist Missouri Florida Nebraska San Jose State Southern Utah State Hardin-Simmons SUNY Cortland Oregon State Syracuse Kansas State Rocky Mountain Southern Virginia Tech Kansas State California Mid-America Nazarene Humboldt State	Mitchell, Clint Morgan, Donovan Murphy, Montez Norton, Zach Phinisee, Justin Printers, Casey Williams, Stephen Willis, Keith Adkisson, Jason Akah, Emmanuel Alcorn, Zac Allan, Michael Battle, Jackie Buchanon, William Capizzi, Jason Greene, David Harriott, Claude Harris, Erick Harris, Gilbert Jackson, T.J. Little, Brent Lobdell, Joe McMahan, Kevin Minter, DeMario Otis, Jeff Pimentel, Mickey Pruneda, Ramiro	DE WR DE CB CB DT TE G TE RB WR T QB DE S RB DT WR CB QB LB T	Florida Louisiana - Lafayette Baylor Cincinnati Oregon Florida A&M NW Missouri State Virginia Tech South Carolina Winston-Salem State Black Hills (SD) Whitworth (WA) Houston Southern California Indiana (PA) Georgia Pittsburgh Liberty Arizona Auburn Southern Illinois Northern Iowa Maine Georgia Columbia California Monterrey Tech
Layne, George Moses, J.J. Bingham, T.J. Blakley, Dwayne Capel, John Finley, Clint Julien, Jamar Landry, Michael Newson, Tony Rogers, Kirk Truluck, R-Kal White, Mitch Alford, Darnell Finley, Clint Ford, Willie Hall, Joe Horn, Chris Landry, Michael Pile, Willie Reese, Allen Ward, LaShaun Booth, John	## Company of the content of the con	Ouachita Baptist Missouri Florida Nebraska San Jose State Southern Utah State Hardin-Simmons SUNY Cortland Oregon State Syracuse Kansas State Rocky Mountain Southern Virginia Tech Kansas State California	Mitchell, Clint Morgan, Donovan Murphy, Montez Norton, Zach Phinisee, Justin Printers, Casey Williams, Stephen Willis, Keith Adkisson, Jason Akah, Emmanuel Alcorn, Zac Allan, Michael Battle, Jackie Buchanon, William Capizzi, Jason Greene, David Harriott, Claude Harris, Erick Harris, Gilbert Jackson, T.J. Little, Brent Lobdell, Joe McMahan, Kevin Minter, DeMario Otis, Jeff Pimentel, Mickey Pruneda, Ramiro Sippio, Bobby	DE WR DE CB CB DT TE G TE RB WR T QB DE S RB DT WR CB QB LB T WR	Florida Louisiana - Lafayette Baylor Cincinnati Oregon Florida A&M NW Missouri State Virginia Tech South Carolina Winston-Salem State Black Hills (SD) Whitworth (WA) Houston Southern California Indiana (PA) Georgia Pittsburgh Liberty Arizona Auburn Southern Illinois Northern Iowa Maine Georgia Columbia California Monterrey Tech Western Kentucky

Otalliana Tua	_	841111			
Stallings, Tre Timmons, Tyrone	G WR	Mississippi Mississippi Valley St.		201	1
Trannon, Matt	WR	Michigan State	Bannon, Shane	FB	Yale
,			Bruggeman, Rob	OL	lowa
	2008	3	Campbell, Caleb	LB	Army
Bain, Travarous	СВ	Hampton	Cole, Justin	LB	San Jose State
Battle, Jackie	RB	Houston	Draughn, Shaun	RB G	North Carolina
Burton, Antwon	DT	Temple	Harris, Darryl Horne, Jeremy	WR	Mississippi Massachusetts
Cuff, Omar	RB	Delaware	Lawrence, Quinten	DB	McNeese State
Dacus, Weston	LB	Arkansas	Lewis, Butch	OL	Southern California
Davis, A.J.	CB	North Carolina State	Markshausen, Zeke	WR	Northwestern
Davis, Dowayne	S	Syracuse	Mims, David	OL	Virginia Union
De La Puente, Briar		California	Nelson, Kyle	TE	New Mexico State
Durde, Aden	LB	None	Newsome, Jamar	WR	Central Florida
Grant, Michael	CB	Arkansas	Patterson, Lucas	OL	Texas A&M
Hagans, Marques	WR	Virginia	Toribio, Anthony	DT	Carson-Newman
Harrison, Edwin	G WR	Colorado Alcorn State			
Hughes, Nate Jackson, T.J.	DT	Alcom State Auburn		2012	2
Lokey, Derek	DT	Texas	Bellamy, Josh	WR	Louisville
Martin, Ingle	QB	Furman	Cosby, DeMarco	TE	Central Missouri
Mayle, Scott	WR	Ohio	DiMarco, Patrick	FB	South Carolina
McGhee, Jermaine	DE	Prairie View A&M	Gumbs, Jose	S	Monmouth
McMahan, Kevin	WR	Maine	Hemingway, Junior	WR	Michigan
Oakley, Anthony	G	Western Kentucky	Long, Jerome	DL	San Diego State
Parker, Jason	DE	Arizona	Mims, David	DL	Virginia Union
Price, Maurice	WR	Charleston Southern	Newsome, Jamar	WR	Central Florida
Rucker, Micah	WR	Eastern Illinois	Patterson, Lucas	OL	Texas A&M
Savage, Dantrell	RB	Oklahoma State	Sturdivant, Quan	LB	North Carolina
Shotwell, Kyle	LB	Cal-Poly	Ranglin, Rich	K	Central Connecticut St. SMU
Washington, Tavare	s G	Florida	Szymanski, Matt Thorpe, Neiko	DB	
			Waldron, Dustin	OL	Portland State
	2009	9	Walaron, Basan	OL	i ordana otate
Bates, Jackie	СВ	Hampton		201	3
Crabtree, Tom	TE	Miami (OH)	Bovd. Jheranie		
Crabtree, Tom Favorite, Marlon	TE DT	Miami (OH) Louisiana State	Boyd, Jheranie Bronson, Malcolm	201 : WR S	
Crabtree, Tom Favorite, Marlon Gales, Dion	TE DT DE/DT	Miami (OH) Louisiana State Troy State	,	WR	North Carolina
Crabtree, Tom Favorite, Marlon Gales, Dion Greenwood, Bobby	TE DT DE/DT DE/T	Miami (OH) Louisiana State Troy State Alabama	Bronson, Malcolm	WR S	North Carolina McNeese State
Crabtree, Tom Favorite, Marlon Gales, Dion Greenwood, Bobby Harris, Darryl	TE DT)E/DT DE/T G	Miami (OH) Louisiana State Troy State Alabama Mississippi	Bronson, Malcolm Burden, Chandler	WR S G	North Carolina McNeese State Kentucky
Crabtree, Tom Favorite, Marlon Gales, Dion Greenwood, Bobby Harris, Darryl Lawrence, Quinten	TE DT DE/DT DE/T G WR	Miami (OH) Louisiana State Troy State Alabama Mississippi McNeese State	Bronson, Malcolm Burden, Chandler Byrne, Jake Draheim, Tommie Drakeford, Darin	WR S G TE OL LB	North Carolina McNeese State Kentucky Wisconsin
Crabtree, Tom Favorite, Marlon Gales, Dion Greenwood, Bobby Harris, Darryl Lawrence, Quinten Lokey, Derek	TE DT)E/DT DE/T G	Miami (OH) Louisiana State Troy State Alabama Mississippi McNeese State Texas	Bronson, Malcolm Burden, Chandler Byrne, Jake Draheim, Tommie Drakeford, Darin Hammond Jr., Frankie	WR S G TE OL LB WR	North Carolina McNeese State Kentucky Wisconsin San Diego State Maryland Florida
Crabtree, Tom Favorite, Marlon Gales, Dion Greenwood, Bobby Harris, Darryl Lawrence, Quinten	TE DT DE/DT DE/T G WR DT	Miami (OH) Louisiana State Troy State Alabama Mississippi McNeese State	Bronson, Malcolm Burden, Chandler Byrne, Jake Draheim, Tommie Drakeford, Darin Hammond Jr., Frankie Harris, Demetrius	WR S G TE OL LB WR TE	North Carolina McNeese State Kentucky Wisconsin San Diego State Maryland Florida UW-Milwaukee
Crabtree, Tom Favorite, Marlon Gales, Dion Greenwood, Bobby Harris, Darryl Lawrence, Quinten Lokey, Derek Long, Lance	TE DT DE/DT DE/T G WR DT WR	Miami (OH) Louisiana State Troy State Alabama Mississippi McNeese State Texas Mississippi State	Bronson, Malcolm Burden, Chandler Byrne, Jake Draheim, Tommie Drakeford, Darin Hammond Jr., Frankie Harris, Demetrius Jackson, Jerrell	WR S G TE OL LB WR TE WR	North Carolina McNeese State Kentucky Wisconsin San Diego State Maryland Florida UW-Milwaukee Missouri
Crabtree, Tom Favorite, Marlon Gales, Dion Greenwood, Bobby Harris, Darryl Lawrence, Quinten Lokey, Derek Long, Lance Moore, Kestahn	TE DT DE/DT DE/T G WR DT WR RB	Miami (OH) Louisiana State Troy State Alabama Mississippi McNeese State Texas Mississippi State Florida	Bronson, Malcolm Burden, Chandler Byrne, Jake Draheim, Tommie Drakeford, Darin Hammond Jr., Frankie Harris, Demetrius Jackson, Jerrell Johnson, Rishaw	WR S G TE OL LB WR TE WR G	North Carolina McNeese State Kentucky Wisconsin San Diego State Maryland Florida UW-Milwaukee Missouri California (Pa.)
Crabtree, Tom Favorite, Marlon Gales, Dion Greenwood, Bobby Harris, Darryl Lawrence, Quinten Lokey, Derek Long, Lance Moore, Kestahn Patrick, Chris Payne, Logan Porter, Jermail	TE DT DE/DT DE/T G WR DT WR RB T WR T	Miami (OH) Louisiana State Troy State Alabama Mississippi McNeese State Texas Mississippi State Florida Nebraska Minnesota Kent State	Bronson, Malcolm Burden, Chandler Byrne, Jake Draheim, Tommie Drakeford, Darin Hammond Jr., Frankie Harris, Demetrius Jackson, Jerrell Johnson, Rishaw Jones, Dominique	WR S G TE OL LB WR TE WR G TE	North Carolina McNeese State Kentucky Wisconsin San Diego State Maryland Florida UW-Milwaukee Missouri California (Pa.) Shepherd
Crabtree, Tom Favorite, Marlon Gales, Dion Greenwood, Bobby Harris, Darryl Lawrence, Quinten Lokey, Derek Long, Lance Moore, Kestahn Patrick, Chris Payne, Logan Porter, Jermail Price, Ricky	TE DT DE/DT DE/T G WR DT WR RB T WR T S	Miami (OH) Louisiana State Troy State Alabama Mississippi McNeese State Texas Mississippi State Florida Nebraska Minnesota Kent State Oklahoma State	Bronson, Malcolm Burden, Chandler Byrne, Jake Draheim, Tommie Drakeford, Darin Hammond Jr., Frankie Harris, Demetrius Jackson, Jerrell Johnson, Rishaw Jones, Dominique Kearney, Vernon	WR S G TE OL LB WR TE WR G TE CB	North Carolina McNeese State Kentucky Wisconsin San Diego State Maryland Florida UW-Milwaukee Missouri California (Pa.) Shepherd Lane
Crabtree, Tom Favorite, Marlon Gales, Dion Greenwood, Bobby Harris, Darryl Lawrence, Quinten Lokey, Derek Long, Lance Moore, Kestahn Patrick, Chris Payne, Logan Porter, Jermail Price, Ricky Richardson, Barry	TE DT DE/DT DE/DT G WR DT WR RB T WR T S T	Miami (OH) Louisiana State Troy State Alabama Mississippi McNeese State Texas Mississippi State Florida Nebraska Minnesota Kent State Oklahoma State	Bronson, Malcolm Burden, Chandler Byrne, Jake Draheim, Tommie Drakeford, Darin Hammond Jr., Frankie Harris, Demetrius Jackson, Jerrell Johnson, Rishaw Jones, Dominique Kearney, Vernon Kettani, Eric	WR S G TE OL LB WR TE CB FB	North Carolina McNeese State Kentucky Wisconsin San Diego State Maryland Florida UW-Milwaukee Missouri California (Pa.) Shepherd Lane Navy
Crabtree, Tom Favorite, Marlon Gales, Dion Greenwood, Bobby Harris, Darryl Lawrence, Quinten Lokey, Derek Long, Lance Moore, Kestahn Patrick, Chris Payne, Logan Porter, Jermail Price, Ricky Richardson, Barry Williams, Chandler	TE DT DE/DT DE/DT G WR DT WR RB T WR T S T WR	Miami (OH) Louisiana State Troy State Alabama Mississippi McNeese State Texas Mississippi State Florida Nebraska Minnesota Kent State Oklahoma State Clemson Florida International	Bronson, Malcolm Burden, Chandler Byrne, Jake Draheim, Tommie Drakeford, Darin Hammond Jr., Frankie Harris, Demetrius Jackson, Jerrell Johnson, Rishaw Jones, Dominique Kearney, Vernon Kettani, Eric Martin, Josh	WR S G TE OL LB WR TE WR G TE CB FB B/DE	North Carolina McNeese State Kentucky Wisconsin San Diego State Maryland Florida UW-Milwaukee Missouri California (Pa.) Shepherd Lane Navy Columbia (N.Y.)
Crabtree, Tom Favorite, Marlon Gales, Dion Greenwood, Bobby Harris, Darryl Lawrence, Quinten Lokey, Derek Long, Lance Moore, Kestahn Patrick, Chris Payne, Logan Porter, Jermail Price, Ricky Richardson, Barry Williams, Chandler Williams, Javarris	TE DT DE/DT G WR DT WR RB T WR T S T WR RB	Miami (OH) Louisiana State Troy State Alabama Mississippi McNeese State Texas Mississippi State Florida Nebraska Minnesota Kent State Oklahoma State Clemson Florida International Tennessee State	Bronson, Malcolm Burden, Chandler Byrne, Jake Draheim, Tommie Drakeford, Darin Hammond Jr., Frankie Harris, Demetrius Jackson, Jerrell Johnson, Rishaw Jones, Dominique Kearney, Vernon Kettani, Eric Martin, Josh McDougald, Bradley	WR S G TE OL LB WR TE WR G TE CB FB FB B/DE S	North Carolina McNeese State Kentucky Wisconsin San Diego State Maryland Florida UW-Milwaukee Missouri California (Pa.) Shepherd Lane Navy Columbia (N.Y.) Kansas
Crabtree, Tom Favorite, Marlon Gales, Dion Greenwood, Bobby Harris, Darryl Lawrence, Quinten Lokey, Derek Long, Lance Moore, Kestahn Patrick, Chris Payne, Logan Porter, Jermail Price, Ricky Richardson, Barry Williams, Chandler	TE DT DE/DT DE/DT G WR DT WR RB T WR T S T WR	Miami (OH) Louisiana State Troy State Alabama Mississippi McNeese State Texas Mississippi State Florida Nebraska Minnesota Kent State Oklahoma State Clemson Florida International	Bronson, Malcolm Burden, Chandler Byrne, Jake Draheim, Tommie Drakeford, Darin Hammond Jr., Frankie Harris, Demetrius Jackson, Jerrell Johnson, Rishaw Jones, Dominique Kearney, Vernon Kettani, Eric Martin, Josh McDougald, Bradley Miller, Jordan	WR S G TE OL LB WR TE WR G TE CB FB FB B/DE S	North Carolina McNeese State Kentucky Wisconsin San Diego State Maryland Florida UW-Milwaukee Missouri California (Pa.) Shepherd Lane Navy Columbia (N.Y.) Kansas
Crabtree, Tom Favorite, Marlon Gales, Dion Greenwood, Bobby Harris, Darryl Lawrence, Quinten Lokey, Derek Long, Lance Moore, Kestahn Patrick, Chris Payne, Logan Porter, Jermail Price, Ricky Richardson, Barry Williams, Chandler Williams, Javarris	TE DT DE/DT G G WR DT WR RB T WR RB T WR RB WR RB WR RB WR	Miami (OH) Louisiana State Troy State Alabama Mississippi McNeese State Texas Mississippi State Florida Nebraska Minnesota Kent State Oklahoma State Clemson Florida International Tennessee State Fresno State	Bronson, Malcolm Burden, Chandler Byrne, Jake Draheim, Tommie Drakeford, Darin Hammond Jr., Frankie Harris, Demetrius Jackson, Jerrell Johnson, Rishaw Jones, Dominique Kearney, Vernon Kettani, Eric Martin, Josh McDougald, Bradley	WR S G TE OL LB WR TE WR G TE CB FB FB B/DE S	North Carolina McNeese State Kentucky Wisconsin San Diego State Maryland Florida UW-Milwaukee Missouri California (Pa.) Shepherd Lane Navy Columbia (N.Y.) Kansas Southern University Kansas
Crabtree, Tom Favorite, Marlon Gales, Dion Greenwood, Bobby Harris, Darryl Lawrence, Quinten Lokey, Derek Long, Lance Moore, Kestahn Patrick, Chris Payne, Logan Porter, Jermail Price, Ricky Richardson, Barry Williams, Chandler Williams, Javarris Wright, Rodney	TE DT DE/DT G WR OT WR RB T WR RB WR 2010	Miami (OH) Louisiana State Troy State Alabama Mississippi McNeese State Texas Mississippi State Florida Nebraska Minnesota Kent State Oklahoma State Clemson Florida International Tennessee State Fresno State	Bronson, Malcolm Burden, Chandler Byrne, Jake Draheim, Tommie Drakeford, Darin Hammond Jr., Frankie Harris, Demetrius Jackson, Jerrell Johnson, Rishaw Jones, Dominique Kearney, Vernon Kettani, Eric Martin, Josh McDougald, Bradley Miller, Jordan Opurum, Toben	WR S G TE OL LB WR TE WR G TE CB FB FB B/DE S TR	North Carolina McNeese State Kentucky Wisconsin San Diego State Maryland Florida UW-Milwaukee Missouri California (Pa.) Shepherd Lane Navy Columbia (N.Y.) Kansas Southern University Kansas
Crabtree, Tom Favorite, Marlon Gales, Dion Greenwood, Bobby Harris, Darryl Lawrence, Quinten Lokey, Derek Long, Lance Moore, Kestahn Patrick, Chris Payne, Logan Porter, Jermail Price, Ricky Richardson, Barry Williams, Chandler Williams, Javarris Wright, Rodney	TE DT DE/DT G G WR DT WR RB T WR RB WR 2010	Miami (OH) Louisiana State Troy State Alabama Mississippi McNeese State Texas Mississippi State Florida Nebraska Minnesota Kent State Oklahoma State Clemson Florida International Tennessee State Fresno State Univ. of San Diego	Bronson, Malcolm Burden, Chandler Byrne, Jake Draheim, Tommie Drakeford, Darin Hammond Jr., Frankie Harris, Demetrius Jackson, Jerrell Johnson, Rishaw Jones, Dominique Kearney, Vernon Kettani, Eric Martin, Josh McDougald, Bradley Miller, Jordan Opurum, Toben Reynolds, Matt	WR S G TE OL LB WR TE CB FB DT RB T	North Carolina McNeese State Kentucky Wisconsin San Diego State Maryland Florida UW-Milwaukee Missouri California (Pa.) Shepherd Lane Navy Columbia (N.Y.) Kansas Southern University Kansas BYU
Crabtree, Tom Favorite, Marlon Gales, Dion Greenwood, Bobby Harris, Darryl Lawrence, Quinten Lokey, Derek Long, Lance Moore, Kestahn Patrick, Chris Payne, Logan Porter, Jermail Price, Ricky Richardson, Barry Williams, Chandler Williams, Javarris Wright, Rodney Bakhtiari, Eric Cole, Justin	TE DT DE/DT DE/DT G WR DT WR RB T WR RB WR RB WR LB LB LB	Miami (OH) Louisiana State Troy State Alabama Mississippi McNeese State Texas Mississippi State Florida Nebraska Minnesota Kent State Oklahoma State Clemson Florida International Tennessee State Fresno State Univ. of San Diego San Jose State	Bronson, Malcolm Burden, Chandler Byrne, Jake Draheim, Tommie Drakeford, Darin Hammond Jr., Frankie Harris, Demetrius Jackson, Jerrell Johnson, Rishaw Jones, Dominique Kearney, Vernon Kettani, Eric Martin, Josh McDougald, Bradley Miller, Jordan Opurum, Toben Reynolds, Matt Ross, Rashad Watkins, Rokevious Williams, Fred	WR S G TE OL LB WR TE WR G TE CB FB DT RB T WR OL WR	North Carolina McNeese State Kentucky Wisconsin San Diego State Maryland Florida UW-Milwaukee Missouri California (Pa.) Shepherd Lane Navy Columbia (N.Y.) Kansas Southern University Kansas BYU Arizona State South Carolina St. Cloud State
Crabtree, Tom Favorite, Marlon Gales, Dion Greenwood, Bobby Harris, Darryl Lawrence, Quinten Lokey, Derek Long, Lance Moore, Kestahn Patrick, Chris Payne, Logan Porter, Jermail Price, Ricky Richardson, Barry Williams, Chandler Williams, Javarris Wright, Rodney Bakhtiari, Eric Cole, Justin Gales, Dion	TE DT DE/DT DE/DT G WR DT WR RB T WR RB WR LB LB LB DE	Miami (OH) Louisiana State Troy State Alabama Mississippi McNeese State Texas Mississippi State Florida Nebraska Minnesota Kent State Oklahoma State Clemson Florida International Tennessee State Fresno State Univ. of San Diego San Jose State Troy State	Bronson, Malcolm Burden, Chandler Byrne, Jake Draheim, Tommie Drakeford, Darin Hammond Jr., Frankie Harris, Demetrius Jackson, Jerrell Johnson, Rishaw Jones, Dominique Kearney, Vernon Kettani, Eric Martin, Josh McDougald, Bradley Miller, Jordan Opurum, Toben Reynolds, Matt Ross, Rashad Watkins, Rokevious Williams, Fred	WR S G TE OL LB WR TE WR G TE CB FB DT RB T WR OL	North Carolina McNeese State Kentucky Wisconsin San Diego State Maryland Florida UW-Milwaukee Missouri California (Pa.) Shepherd Lane Navy Columbia (N.Y.) Kansas Southern University Kansas BYU Arizona State South Carolina
Crabtree, Tom Favorite, Marlon Gales, Dion Greenwood, Bobby Harris, Darryl Lawrence, Quinten Lokey, Derek Long, Lance Moore, Kestahn Patrick, Chris Payne, Logan Porter, Jermail Price, Ricky Richardson, Barry Williams, Chandler Williams, Javarris Wright, Rodney Bakhtiari, Eric Cole, Justin Gales, Dion Greenwood, Bobby	TE DT DE/DT DE/T G WR DT WR RB T WR RB WR LB B LB DE/T	Miami (OH) Louisiana State Troy State Alabama Mississippi McNeese State Texas Mississippi State Florida Nebraska Minnesota Kent State Oklahoma State Clemson Florida International Tennessee State Fresno State Univ. of San Diego San Jose State Troy State Alabama	Bronson, Malcolm Burden, Chandler Byrne, Jake Draheim, Tommie Drakeford, Darin Hammond Jr., Frankie Harris, Demetrius Jackson, Jerrell Johnson, Rishaw Jones, Dominique Kearney, Vernon Kettani, Eric Martin, Josh McDougald, Bradley Miller, Jordan Opurum, Toben Reynolds, Matt Ross, Rashad Watkins, Rokevious Williams, Fred	WR S G TE OL LB WR TE WR G FB B DT RB T WR OL WR LB/DE	North Carolina McNeese State Kentucky Wisconsin San Diego State Maryland Florida UW-Milwaukee Missouri California (Pa.) Shepherd Lane Navy Columbia (N.Y.) Kansas Southern University Kansas BYU Arizona State South Carolina St. Cloud State West Alabama
Crabtree, Tom Favorite, Marlon Gales, Dion Greenwood, Bobby Harris, Darryl Lawrence, Quinten Lokey, Derek Long, Lance Moore, Kestahn Patrick, Chris Payne, Logan Porter, Jermail Price, Ricky Richardson, Barry Williams, Chandler Williams, Javarris Wright, Rodney Bakhtiari, Eric Cole, Justin Gales, Dion Greenwood, Bobby Harris, Darryl	TE DT DE/DT DE/T G WR DT WR RB T WR RB WR LB B LB DE/T G	Miami (OH) Louisiana State Troy State Alabama Mississippi McNeese State Texas Mississippi State Florida Nebraska Minnesota Kent State Oklahoma State Clemson Florida International Tennessee State Fresno State Univ. of San Diego San Jose State Troy State Alabama Mississippi	Bronson, Malcolm Burden, Chandler Byrne, Jake Draheim, Tommie Drakeford, Darin Hammond Jr., Frankie Harris, Demetrius Jackson, Jerrell Johnson, Rishaw Jones, Dominique Kearney, Vernon Kettani, Eric Martin, Josh McDougald, Bradley Miller, Jordan Opurum, Toben Reynolds, Matt Ross, Rashad Watkins, Rokevious Williams, Fred Wilson, Ridge	WR S G TE OL LB WR TE WR G TE CB FB DT RB OL WR LB/DE	North Carolina McNeese State Kentucky Wisconsin San Diego State Maryland Florida UW-Milwaukee Missouri California (Pa.) Shepherd Lane Navy Columbia (N.Y.) Kansas Southern University Kansas BYU Arizona State South Carolina St. Cloud State West Alabama
Crabtree, Tom Favorite, Marlon Gales, Dion Greenwood, Bobby Harris, Darryl Lawrence, Quinten Lokey, Derek Long, Lance Moore, Kestahn Patrick, Chris Payne, Logan Porter, Jermail Price, Ricky Richardson, Barry Williams, Chandler Williams, Javarris Wright, Rodney Bakhtiari, Eric Cole, Justin Gales, Dion Greenwood, Bobby Harris, Darryl Horne, Jeremy	TE DT DE/DT DE/DT G WR DT WR RB T WR RB WR LB LB LB DE/T G WR	Miami (OH) Louisiana State Troy State Alabama Mississippi McNeese State Texas Mississippi State Florida Nebraska Minnesota Kent State Oklahoma State Clemson Florida International Tennessee State Fresno State Fresno State Troy State Alabama Mississippi Massachusetts	Bronson, Malcolm Burden, Chandler Byrne, Jake Draheim, Tommie Drakeford, Darin Hammond Jr., Frankie Harris, Demetrius Jackson, Jerrell Johnson, Rishaw Jones, Dominique Kearney, Vernon Kettani, Eric Martin, Josh McDougald, Bradley Miller, Jordan Opurum, Toben Reynolds, Matt Ross, Rashad Watkins, Rokevious Williams, Fred Wilson, Ridge Barden, Brandon	WR S G TE OL LB WR TE WR G TE CB FB DT RB T WR OL WR LB/DE	North Carolina McNeese State Kentucky Wisconsin San Diego State Maryland Florida UW-Milwaukee Missouri California (Pa.) Shepherd Lane Navy Columbia (N.Y.) Kansas Southern University Kansas BYU Arizona State South Carolina St. Cloud State West Alabama
Crabtree, Tom Favorite, Marlon Gales, Dion Greenwood, Bobby Harris, Darryl Lawrence, Quinten Lokey, Derek Long, Lance Moore, Kestahn Patrick, Chris Payne, Logan Porter, Jermail Price, Ricky Richardson, Barry Williams, Chandler Williams, Javarris Wright, Rodney Bakhtiari, Eric Cole, Justin Gales, Dion Greenwood, Bobby Harris, Darryl Horne, Jeremy Johnson, Micah	TE DT DE/DT DE/DT G WR DT WR RB T WR RB WR LB	Miami (OH) Louisiana State Troy State Alabama Mississippi McNeese State Texas Mississippi State Florida Nebraska Minnesota Kent State Oklahoma State Clemson Florida International Tennessee State Fresno State Fresno State Troy State Alabama Mississippi Massachusetts Kentucky	Bronson, Malcolm Burden, Chandler Byrne, Jake Draheim, Tommie Drakeford, Darin Hammond Jr., Frankie Harris, Demetrius Jackson, Jerrell Johnson, Rishaw Jones, Dominique Kearney, Vernon Kettani, Eric Martin, Josh McDougald, Bradley Miller, Jordan Opurum, Toben Reynolds, Matt Ross, Rashad Watkins, Rokevious Williams, Fred Wilson, Ridge Barden, Brandon Binns, Armon	WR S G TE OL LB WR TE WR G TE CB FB DT RB T WR OL WR LB/DE TE WR	North Carolina McNeese State Kentucky Wisconsin San Diego State Maryland Florida UW-Milwaukee Missouri California (Pa.) Shepherd Lane Navy Columbia (N.Y.) Kansas Southern University Kansas BYU Arizona State South Carolina St. Cloud State West Alabama
Crabtree, Tom Favorite, Marlon Gales, Dion Greenwood, Bobby Harris, Darryl Lawrence, Quinten Lokey, Derek Long, Lance Moore, Kestahn Patrick, Chris Payne, Logan Porter, Jermail Price, Ricky Richardson, Barry Williams, Chandler Williams, Javarris Wright, Rodney Bakhtiari, Eric Cole, Justin Gales, Dion Greenwood, Bobby Harris, Darryl Horne, Jeremy Johnson, Micah Lawrence, Quinten	TE DT DE/DT DE/DT G WR T WR RB T WR RB WR LB LB LB WR LB WR	Miami (OH) Louisiana State Troy State Alabama Mississippi McNeese State Texas Mississippi State Florida Nebraska Minnesota Kent State Oklahoma State Clemson Florida International Tennessee State Fresno State Fresno State Troy State Alabama Mississippi Massachusetts Kentucky McNeese State	Bronson, Malcolm Burden, Chandler Byrne, Jake Draheim, Tommie Drakeford, Darin Hammond Jr., Frankie Harris, Demetrius Jackson, Jerrell Johnson, Rishaw Jones, Dominique Kearney, Vernon Kettani, Eric Martin, Josh McDougald, Bradley Miller, Jordan Opurum, Toben Reynolds, Matt Ross, Rashad Watkins, Rokevious Williams, Fred Wilson, Ridge Barden, Brandon Binns, Armon Campbell, Jordan	WR S G TE OL LB WR TE WR G TE CB FB DT RB T WR OL WR LB/DE WR B/DE TE WR FB	North Carolina McNeese State Kentucky Wisconsin San Diego State Maryland Florida UW-Milwaukee Missouri California (Pa.) Shepherd Lane Navy Columbia (N.Y.) Kansas Southern University Kansas BYU Arizona State South Carolina St. Cloud State West Alabama
Crabtree, Tom Favorite, Marlon Gales, Dion Greenwood, Bobby Harris, Darryl Lawrence, Quinten Lokey, Derek Long, Lance Moore, Kestahn Patrick, Chris Payne, Logan Porter, Jermail Price, Ricky Richardson, Barry Williams, Chandler Williams, Javarris Wright, Rodney Bakhtiari, Eric Cole, Justin Gales, Dion Greenwood, Bobby Harris, Darryl Horne, Jeremy Johnson, Micah Lawrence, Quinten Palko, Tyler	TE DT DE/DT DE/DT G WR DT WR RB T WR RB WR LB	Miami (OH) Louisiana State Troy State Alabama Mississippi McNeese State Texas Mississippi State Florida Nebraska Minnesota Kent State Oklahoma State Clemson Florida International Tennessee State Fresno State Fresno State Troy State Alabama Mississippi Massachusetts Kentucky	Bronson, Malcolm Burden, Chandler Byrne, Jake Draheim, Tommie Drakeford, Darin Hammond Jr., Frankie Harris, Demetrius Jackson, Jerrell Johnson, Rishaw Jones, Dominique Kearney, Vernon Kettani, Eric Martin, Josh McDougald, Bradley Miller, Jordan Opurum, Toben Reynolds, Matt Ross, Rashad Watkins, Rokevious Williams, Fred Wilson, Ridge Barden, Brandon Binns, Armon Campbell, Jordan Davis, Ja'Gared	WR S G TE OL LB WR TE WR G TE CB FB DT RB T WR OL WR B/DE WR B/DE WR FB LB	North Carolina McNeese State Kentucky Wisconsin San Diego State Maryland Florida UW-Milwaukee Missouri California (Pa.) Shepherd Lane Navy Columbia (N.Y.) Kansas Southern University Kansas BYU Arizona State South Carolina St. Cloud State West Alabama 4 Vanderbilt Cincinnati Southern California Southern California Southern California Southern Methodist
Crabtree, Tom Favorite, Marlon Gales, Dion Greenwood, Bobby Harris, Darryl Lawrence, Quinten Lokey, Derek Long, Lance Moore, Kestahn Patrick, Chris Payne, Logan Porter, Jermail Price, Ricky Richardson, Barry Williams, Chandler Williams, Javarris Wright, Rodney Bakhtiari, Eric Cole, Justin Gales, Dion Greenwood, Bobby Harris, Darryl Horne, Jeremy Johnson, Micah Lawrence, Quinten	TE DT DE/DT DE/DT G WR T WR RB T WR RB WR RB WR LB LB LB WR LB WR QB	Miami (OH) Louisiana State Troy State Alabama Mississippi McNeese State Texas Mississippi State Florida Nebraska Minnesota Kent State Oklahoma State Clemson Florida International Tennessee State Fresno State Fresno State Troy State Alabama Mississippi Massachusetts Kentucky McNeese State Pittsburgh	Bronson, Malcolm Burden, Chandler Byrne, Jake Draheim, Tommie Drakeford, Darin Hammond Jr., Frankie Harris, Demetrius Jackson, Jerrell Johnson, Rishaw Jones, Dominique Kearney, Vernon Kettani, Eric Martin, Josh McDougald, Bradley Miller, Jordan Opurum, Toben Reynolds, Matt Ross, Rashad Watkins, Rokevious Williams, Fred Wilson, Ridge Barden, Brandon Binns, Armon Campbell, Jordan Davis, Ja'Gared Dickson, JoJo	WR S G TEOL B WR TE WR G TE CB FB B T WR OL WR B DE WR B LB LB LB	North Carolina McNeese State Kentucky Wisconsin San Diego State Maryland Florida UW-Milwaukee Missouri California (Pa.) Shepherd Lane Navy Columbia (N.Y.) Kansas Southern University Kansas BYU Arizona State South Carolina St. Cloud State West Alabama 4 Vanderbilt Cincinnati Southern California Southern California Southern California Southern Methodist Idaho
Crabtree, Tom Favorite, Marlon Gales, Dion Greenwood, Bobby Harris, Darryl Lawrence, Quinten Lokey, Derek Long, Lance Moore, Kestahn Patrick, Chris Payne, Logan Porter, Jermail Price, Ricky Richardson, Barry Williams, Chandler Williams, Javarris Wright, Rodney Bakhtiari, Eric Cole, Justin Gales, Dion Greenwood, Bobby Harris, Darryl Horne, Jeremy Johnson, Micah Lawrence, Quinten Palko, Tyler Price, Ricky	TE DT DE/DT DE/DT G WR T S T WR RB WR LB LB DE/T G WR LB WR QB S	Miami (OH) Louisiana State Troy State Alabama Mississippi McNeese State Texas Mississippi State Florida Nebraska Minnesota Kent State Oklahoma State Clemson Florida International Tennessee State Fresno State Troy State Alabama Mississippi Massachusetts Kentucky McNeese State Pittsburgh Oklahoma State	Bronson, Malcolm Burden, Chandler Byrne, Jake Draheim, Tommie Drakeford, Darin Hammond Jr., Frankie Harris, Demetrius Jackson, Jerrell Johnson, Rishaw Jones, Dominique Kearney, Vernon Kettani, Eric Martin, Josh McDougald, Bradley Miller, Jordan Opurum, Toben Reynolds, Matt Ross, Rashad Watkins, Rokevious Williams, Fred Wilson, Ridge Barden, Brandon Binns, Armon Campbell, Jordan Davis, Ja'Gared Dickson, JoJo Drakeford, Darin	WR S G TE OL LB WR TE WR G TE CB FB DT RB T WR OL WR B/DE WR B/DE WR FB LB	North Carolina McNeese State Kentucky Wisconsin San Diego State Maryland Florida UW-Milwaukee Missouri California (Pa.) Shepherd Lane Navy Columbia (N.Y.) Kansas Southern University Kansas BYU Arizona State South Carolina St. Cloud State West Alabama 4 Vanderbilt Cincinnati Southern California Southern California Southern California Southern Methodist Idaho Maryland
Crabtree, Tom Favorite, Marlon Gales, Dion Greenwood, Bobby Harris, Darryl Lawrence, Quinten Lokey, Derek Long, Lance Moore, Kestahn Patrick, Chris Payne, Logan Porter, Jermail Price, Ricky Richardson, Barry Williams, Chandler Williams, Javarris Wright, Rodney Bakhtiari, Eric Cole, Justin Gales, Dion Greenwood, Bobby Harris, Darryl Horne, Jeremy Johnson, Micah Lawrence, Quinten Palko, Tyler Price, Ricky Slate, Cody	TE DT DE/DT DE/DT G WR T WR RB T WR RB WR LB LB LB WR QB S TE	Miami (OH) Louisiana State Troy State Alabama Mississippi McNeese State Texas Mississippi State Florida Nebraska Minnesota Kent State Oklahoma State Clemson Florida International Tennessee State Fresno State Troy State Alabama Mississippi Massachusetts Kentucky McNeese State Pittsburgh Oklahoma State Marshall	Bronson, Malcolm Burden, Chandler Byrne, Jake Draheim, Tommie Drakeford, Darin Hammond Jr., Frankie Harris, Demetrius Jackson, Jerrell Johnson, Rishaw Jones, Dominique Kearney, Vernon Kettani, Eric Martin, Josh McDougald, Bradley Miller, Jordan Opurum, Toben Reynolds, Matt Ross, Rashad Watkins, Rokevious Williams, Fred Wilson, Ridge Barden, Brandon Binns, Armon Campbell, Jordan Davis, Ja'Gared Dickson, JoJo	WR S G TEOL B WR TE WR G TE CB FB B T WR OL WR B DE WR B LB LB LB LB	North Carolina McNeese State Kentucky Wisconsin San Diego State Maryland Florida UW-Milwaukee Missouri California (Pa.) Shepherd Lane Navy Columbia (N.Y.) Kansas Southern University Kansas BYU Arizona State South Carolina St. Cloud State West Alabama 4 Vanderbilt Cincinnati Southern California Southern California Southern California Southern Methodist Idaho Maryland

Franklin, Jerry	LB	Arkansas
Gottschalk, Ben	С	Southern Methodist
Henry, Ricky	G	Nebraska
Hughlett, Charley	LS	Central Florida
Johnson, Nico	LB	Alabama
Jones, Justin	TE	East Carolina
Lemon, Orie	LB	Oklahoma State
Louks, Corbin	WR	Nevada
Olatoye, Deji	DB	North Carolina A&T
Pughsley, Jarrod	G	Akron
Schiltz, Adam	TE	Emporia State
Schwenke, Kona	DE	Notre Dame
Sorensen, Daniel	S	Brigham Young
Steeples, Robert	CB	Memphis
Surgent, Darryl	WR	Louisiana-Lafayette
West, Charcandrick	RB	Abilene Christian
Williams, Fred	WR	St. Cloud State
Worthy, Jerel	DT	Michigan State

	2015	
Adams, Tyrell	LB	West Georgia
Brown, Da'Ron	WR	Northern Illinois
Cook, Kenny	WR	Gardner-Webb
DiManche, Jayson	LB	Southern Illinois
Fangupo, Hebron	DT	Brigham Young
Fragel, Reid	OL	Ohio State
Gibson, Laurence	Τ	Virginia Tech
Hammond Jr., Frankie	WR	Florida
Harris, Jeremy	CB	New Mexico State
Irving, David	DE	Iowa State
Keyes, Josh	LB	Boston College
Lemon, Orie	LB	Oklahoma State
Liedtke, Michael	OL	Illinois State
Munyer, Daniel	OL	Colorado
Pughsley, Jarrod	OL	Akron
Reaves, Darrin	RB	Alabama-Birmingham
Staten, Jimmy	DL	Middle Tennessee State
Travis, Ross	TE	Penn State
Ware, Spencer	RB	Louisiana State
Williams, Fred	WR	St. Cloud State


Bold Denotes Players Who Eventually Made the Chiefs All-Time Roster.

Note: Starting in '89, the NFL allowed teams to establish a five-man practice squad the day following the league's final roster cutdown. Practice squads were expanded to eight players in 2004 and ten players in 2014.

	2016	;
Adams, Tyrell, LB	LB	West Georgia
Barnes, Deion	LB	Penn State
Barnes, T.J.	DL	Georgia Tech
Brooks, Zac	RB	Clemson
Cheek, Joseph	OL	Texas A&M
Devey, Jordan	G	Memphis
Hall, Jimmy	S	Northwestern
Hammond Jr., Frankie	WR	Florida
Johnson, Cory	DT	Kentucky
Jones, Seantavius	WR	Valdosta State
King, David	DL	Oklahoma
Mitchell, Terrance	CB	Oregon
Munyer, Daniel	OL	Colorado
Nunez-Roches, Rakeem	DL	Southern Miss.
Okine, Earl	LB	Florida
Patmon, Tyler	CB	Oklahoma State
Pugshley, Jarrod	OL	Akron
Randolph, Shak	DB	SMU
Reaves, Darrin	RB	UAB
Richardson, Bobby	DE	Indiana
Smith, Terrance	LB	FSU
Stave, Joel	QB	Clemson
Sterup, Zach	OL	Nebraska
Vereen, Brock	DB	Minnesota
Wilson, Julian	DB	Oklahoma
Wilson, Ramik	LB	Georgia

ALL-TIME STARTING QUARTERBACKS






Joe Montana1993-94
17-8 (.680)



Steve Bono 1994-96 21-10 (.677)



Alex Smith 2013-15 30-16(.652)



Len Dawson1962-75
94-56-8 (.620)

YEAR-BY-YEAR RESULTS

Year	Quarterback Record
1960	Cotton Davidson8-6
1961	Cotton Davidson5-7
	Randy Duncan 1-1
1962	-
1963	
1000	5-7-1
	Eddie Wilson
	0-0-1
1064	Len Dawson 7-7
	Len Dawson
1905	
	6-4-2
4000	Pete Beathard 1-1
1966	Len Dawson
11-2-	
	Len Dawson 9-5
1968	Len Dawson 11-2
	Jacky Lee 1-0
1969	
	Jacky Lee 0-1
	Mike Livingston 6-0
1970	Len Dawson
	6-5-2
	Mike Livingston 1-0
1971	Len Dawson
	9-3-1
	Mike Livingston 1-0
1972	
	Mike Livingston 1-1
1973	Len Dawson
	3-2-1
	Mike Livingston
	4-3-1
1974	Len Dawson 3-5
	Mike Livingston 2-4
1975	
	Len Dawson 1-4
	Tony Adams 0-2
1976	
1977	Mike Livingston 1-10
	Tony Adams 1-2
1978	Mike Livingston 4-10
	Tony Adams 0-2
1979	Mike Livingston 1-3
	Steve Fuller 6-6
1980	Steve Fuller 6-7
	Bill Kenney 2-1
1981	Bill Kenney 8-5
	Steve Fuller 1-2
1982	Bill Kenney 3-3
	Steve Fuller 0-3
1983	Bill Kenney 6-10
	Bill Kenney 4-4
	Todd Blackledge4-4
1985	
	Todd Blackledge3-3
1986	Todd Blackledge5-3
	Bill Kenney 5-3

1987 Bill Kenney 3-5 Todd Blackledge1-1 Frank Seurer 0-2 Matt Stevens* 0-2 Doug Hudson* 0-1 1988 Steve DeBerg 4-6-1 Bill Kenney 0-5 1989 Steve DeBerg 6-4 Ron Jaworski 1-2
Frank Seurer 0-2 Matt Stevens* 0-2 Doug Hudson* 0-1 1988 Steve DeBerg 4-6-1 Bill Kenney 0-5 1989 Steve DeBerg 6-4
Frank Seurer 0-2 Matt Stevens* 0-2 Doug Hudson* 0-1 1988 Steve DeBerg 4-6-1 Bill Kenney 0-5 1989 Steve DeBerg 6-4
Matt Stevens* 0-2 Doug Hudson* 0-1 1988 Steve DeBerg 4-6-1 Bill Kenney 0-5 1989 Steve DeBerg 6-4
Doug Hudson* 0-1 1988 Steve DeBerg 4-6-1 Bill Kenney 0-5 1989 Steve DeBerg 6-4
1988 Steve DeBerg 4-6-1 Bill Kenney 0-5 1989 Steve DeBerg 6-4
4-6-1 Bill Kenney 0-5 1989 Steve DeBerg 6-4
Bill Kenney 0-5 1989 Steve DeBerg 6-4
1989 Steve DeBerg 6-4
Steve Pelluer
1-1-1
1990 Steve DeBerg 11-5
1991 Steve DeBerg 10-5
Mark Vlasic 0-1
1992 Dave Krieg 10-6
1993 Joe Montana 8-3
Dave Krieg 3-2
1994 Joe Montana 9-5
Steve Bono 0-2
1995 Steve Bono 13-3
1996 Steve Bono 8-5
Rich Gannon 1-2
1997 Elvis Grbac 8-2
Rich Gannon 5-1
1998 Elvis Grbac 2-4
Rich Gannon 5-5
1999 Elvis Grbac 9-7
2000 Elvis Grbac 7-8
Warren Moon 0-1
2001 Trent Green 6-10
2002 Trent Green 8-8
2003 Trent Green 13-3
2004 Trent Green 7-9
2005 Trent Green 10-6
2006 Trent Green 4-4
Damon Huard 5-3
2007 Damon Huard 4-6
Brodie Croyle 0-6
2008 Brodie Croyle 0-2
Damon Huard 1-2
Tyler Thigpen 1-10
2009 Matt Cassel 4-11
Brodie Croyle 0-1
2010 Matt Cassel 10-5
Brodie Croyle 0-1
2011 Matt Cassel 4-5
Tyler Palko 1-3
Kyle Orton 2-1
2012 Matt Cassel 1-7
Brady Quinn 1-7
2013 Alex Smith 11-4
Chase Daniel 0-1
2014 Alex Smith 8-7
Chase Daniel 1-0
2015 Alex Smith 11-5
2016 Alex Smith 11-4
Nick Foles 1-0
*Denotes replacement
player




Dave Krieg 1992-93 13-8 (.619)



Steve DeBerg1988-91
31-20-1 (.606)



Rich Gannon1995-98
11-8 (.579)



Elvis Grbac 1997-00 26-21 (.553)

ALL-TIME CHIEFS STARTING QB RECORDS



REGULAR SEASON WINNING PERCENTAGE

	REGULAR SEASON WINNING PERCENTAGE						
	D/ AVED	YEAR(S)	550055	WIN			
	PLAYER	STARTED	RECORD	PCT.			
1.	Joe Montana	1993-94	17-8	.680			
2.	Steve Bono	1994-96	21-10	.677			
3.	Alex Smith	2013-16	41-20	.672			
4.	Kyle Orton	2011	2-1	.667			
5.	Len Dawson	1962-75	94-56-8	.620			
6.	Dave Krieg	1992-93	13-8	.619			
7.	Steve DeBerg	1988-91	31-20-1	.606			
8.	Rich Gannon	1996-98	11-8	.579			
9.	Elvis Grbac	1997-00	26-21	.553			
10.		2001-06	48-40	.545			
11.		1984-86	13-11	.542			
12.	Pete Beathard	1965	1-1	.500			
	Cotton Davidson	1960-61	13-13	.500			
	Chase Daniel	2013-14	1-1	.500			
	Randy Duncan	1961	1-1	.500			
	Jacky Lee	1968-69	1-1	.500			
	Steve Pelluer	1989	1-1-1	.500			
10	Eddie Wilson	1963	0-0-1	.500			
19.		2006-08	10-11 19-28	.476			
20. 21.		2009-12	34-43	.404 .442			
21.		1981-87					
22. 23.		1979-80	13-18	.419 .412			
23. 24.		1969, 1973-78	30-43-1	.333			
24. 25.		1989 2011	1-2 1-3	.333 .250			
26. 26.	Tyler Palko Tony Adams	1975, 1977-78	1-3 1-6	.230			
27.	Brady Quinn	2012	1-7	.143			
28.	Tyler Thigpen	2008	1-7	.091			
20. 29.	Doug Hudson*	1987	0-1	.000			
29.	Warren Moon	2000	0-1	.000			
	Mark Vlasic	1991	0-1	.000			
	Frank Seurer	1987	0-1	.000			
	Matt Stevens*	1987	0-2	.000			
	Brodie Croyle	2007-10	0-10	.000			
*□	enotes replacement player.	2007-10	0-10	.000			
D	еногез теріасентені ріаует.						

REGULAR SEASON WINNING PERCENTAGE AT ARROWHEAD

	YEARS			WIN
PLAYER	STARTED	STARTS	RECORD	PCT.
 Joe Montana 	1993-94	12	10-2	.833
Dave Krieg	1992-93	11	9-2	.818
Steve Bono	1994-96	16	13-3	.813
Rich Gannon	1996-98	9	7-2	.778
Steve DeBerg	1988-91	27	20-7	.741
*Minimum of five star	ts.			

MOST REGULAR SEASON GAMES STARTED

	YEARS			WIN
PLAYER	STARTED	STARTS	RECORD	PCT.
 Len Dawson 	1962-75	158	94-56-8	.620
Trent Green	2001-06	88	48-40	.545
Bill Kenney	1981-87	77	34-43	.442
Mike Livingston	1969, 1973-78	75	31-43-1	.413
Steve DeBerg	1988-91	52	31-20-1	.596

PLAYOFF RESULTS

		PLAYOFF			WIN
	PLAYER	SEASONS	STARTS	RECORD	PCT.
1.	Len Dawson	1962, 1966, 1968-69, 1	971 8	5-3	.625
2.	Joe Montana	1993-94	4	2-2	.500
	Alex Smith	2013-16	4	1-3	.250
3.	Steve DeBerg	1990-91	3	1-2	.333
4.	Trent Green	2003, 2006	2	0-2	.000
5.	Todd Blackledge	1986	1	0-1	.000
	Dave Krieg	1992	1	0-1	.000
	Steve Bono	1995	1	0-1	.000
	Elvis Grbac	1997	1	0-1	.000
	Matt Cassel	2010	1	0-1	.000

GAME-BY-GAME STARTING QUARTERBACKS



			1960 (8	-6)		11/8	L	7-22	OAK	Dawson	Flores
9/10 9/16 9/25 10/2 10/9 10/16 10/30	W 34 W 17 L 35 L 19	-21 -16 -10 -37 -20 -20	Opp. @ LAC @ OAK LAC NYT OAK @ HOU @ DEN	Chiefs QB Davidson Davidson Davidson Davidson Davidson Davidson Davidson Davidson	Opp. QB Kemp Flores Kemp Dorrow Flores Blanda Tripucka	11/17 12/1 12/8 12/14 12/22 Dawson Wilson	W	24-24 0-17 52-21 35-3 48-0 <i>Home</i> 4-3 0-0	@ BOS @ NYJ DEN BOS NYJ Road 1-4-1 0-0-1	Wilson Dawson Dawson Dawson Dawson Meutral 0-0 0-0	Parilli Wood Slaughter Parilli Hall Overall 5-7-1 0-0-1
11/6	W 45		@ BUF	Davidson	Green				1964 (7	-7)	
11/13 11/18 11/24 12/4 12/11 12/18	L 35 W 24 W 34 W 24	-42 -41 -0 -0 -7	DEN @ BOS @ NYT HOU BOS BUF Road 3-4	Davidson Davidson Davidson Davidson Davidson Davidson Davidson Neutral 0-0	Tripucka Songin Dorrow Lee Songin Lucas <i>Overall</i> 8-6	9/13 9/27 10/4 10/11 10/18 10/23 11/1	L W L L L	21-9 28-7 27-33 22-35 7-24 49-39	Opp. @ BUF @ OAK HOU @ DEN BUF @ BOS DEN	Chiefs QB Dawson Dawson Dawson Dawson Dawson Dawson Dawson Dawson	Opp. QB Kemp Flores Blanda Lee Kemp Parilli Slaughter
			1961 (11	1-3)		11/8 11/15		42-7 14-28	OAK SD	Dawson	Davidson
9/10 9/24 10/1 10/8 10/15 10/22 10/29	W 42 W 26 W 19 L 24 L 7-3	-26 -35 -21 -12 -27	Opp. SD OAK HOU DEN BUF HOU BOS	Chiefs QB Davidson Duncan Davidson Davidson Davidson Davidson Davidson Duncan	Opp. QB Kemp Flores Blanda Tripucka Reynolds Lee Parilli		L L W	28-19 14-27 24-31 49-6 24-7 <i>Home</i> 4-3	@ HOU @ NYJ BOS @ SD NYJ Road 3-4	Dawson Dawson Dawson Dawson Dawson Neutral 0-0	Hadl Trull Wood Parilli Rote Liske Overall 7-7
11/3	L 21	-28	@ BOS	Davidson	Songin			1	1965 (7-	5-2)	
11/12 11/19 11/26 12/3 12/10 12/17	L 14 W 43 L 7-2 W 49 W 35 H 0	28 -21 -24 ome 2	BUF @ SD OAK @ NYT DEN NYT Road 1-5	Davidson Davidson Davidson Davidson Davidson Davidson Davidson Neutral 0-0	Raab Kemp Flores Dorrow Tripucka Dorrow Overall 5-7	9/12 9/18 9/26 10/3 10/10 10/17	L W T W L L	31-23 7-23 36-38	Opp. @ OAK @ NYJ @ SD BOS @ DEN BUF @ HOU	Chiefs QB Dawson Dawson Dawson Dawson Beathard Dawson Beathard	Flores Taliaferro Hadl Parilli Slaughter Kemp Trull
Duncar	ո 0-		1-0	0-0	1-1	10/31 11/7	W	14-7 10-13	OAK NYJ	Dawson Dawson	Wood Taliaferro
9/8 9/23 9/30 10/7 10/12 10/21 10/28	W 27	-28 -16 -21 -32 -7 -17	1962 (11 Opp. BOS @ OAK BUF @ SD @ BOS NYT @ HOU	Chiefs QB Dawson Dawson Dawson Dawson Dawson Dawson Dawson Dawson	Opp. QB Parilli Davidson Dorrow Wood Parilli Green Blanda	11/14 11/21 11/28 12/12	W T W L W	31-7 10-10 52-21 25-34 45-35 <i>Home</i> 5-2 0-0	SD @ BOS HOU @ BUF DEN Road 1-2-2 1-1	Dawson Dawson Dawson Dawson Dawson Neutral 0-0 0-0	Hadl Parilli Blanda Kemp McCormick Overall 6-4-2 1-1
11/4	L 6-	14	HOU	Dawson	Blanda		_		966 (11-	•	
AFL C	W 17 W 26 hampic W 20 Ho	-3 -7 -23 -10 -17 onshi -17**	@ NYT @ DEN OAK @ BUF DEN SD F Game @ HOU Road 5-2 (1-0)	Dawson Dawson Dawson Dawson Dawson Dawson Dawson Meutral 0-0	Green Tripucka Davidson Kemp Tripucka Hadl Blanda <i>Overall</i> 11-3 (1-0)	9/11 9/18 9/25 10/2 10/8 10/16 10/23 10/30 11/6	W W L W L W	42-20 32-10 43-24 14-29 37-10 13-34 56-10 48-23 24-14	Opp. @ BUF @ OAK @ BOS BUF DEN OAK @ DEN HOU SD	Chiefs QB Dawson Dawson Dawson Dawson Dawson Dawson Dawson Dawson Dawson	Opp. QB Kemp Davidson Parilli Kemp McCormick Flores Choboian Blanda Hadl
			1963 (5-	7-2)		11/13	W	34-16	MIA	Dawson	Wilson
Date 9/7 9/22 9/29	Resu W 59 T 27 L 10	I t -7	Opp. @ DEN @ BUF @ SD	Chiefs QB Dawson Dawson Dawson	<i>Opp. QB</i> Tripucka Kemp Rote		W W	27-27 32-24 19-18 27-17	BOS @ NYJ @ MIA @ SD	Dawson Dawson Dawson Dawson	Parilli Namath Wood Hadl
10/6 10/13	W 28		HOU BUF	Dawson Dawson	Blanda Kemp	1/1	W	31-7	i p Game @ BUF	Dawson	Kemp
10/20 10/27 11/3		-38 28	SD @ HOU @ OAK	Dawson Dawson Dawson	Rote Blanda Flores	Super 1/15 Dawson	L	10-35 Home 4-2-1	GB Road 7-0 (1-0)	Dawson Neutral 0-0 (0-1)	Starr Overall 11-2-1 (1-1)

	1967 (9-5)			W 27-1	\sim	Dawson	Carter
Date Result 9/9 W 25-20 9/24 W 24-0 10/1 L 21-23 10/8 W 41-0 10/15 L 31-45 10/22 L 19-24 10/29 W 52-9 11/5 W 42-18	Opp. Chiefs @ HOU Dawso @ MIA Dawso @ OAK Dawso MIA Dawso @ SD Dawso DEN Dawso NYJ Dawso @ BOS Dawso SD Dawso OAK Dawso	n Lee n Griese n Lamonica n Norton n Hadl n Beathard n Tensi n Namath n Parilli n Hadl	11/1 11/8 11/15 11/22 11/29 12/6	Hom 3-1-2	7 OAK HOU 4 @ PIT STL 4 SD DEN @ OAK 1 @ SD 1e Road 2 3-4 0-0	Dawson	Morton Lamonica Johnson Hanratty Hart Hadl Pastrana Lamonica Hadl Overall 6-5-2 1-0
12/3 W 23-13	BUF Dawso				1971 (10	•	
12/17 W 38-24 Home	@ NYJ Dawso @ DEN Dawso Road Neutra 5-2 0-0	n Tensi	9/19 9/26 10/3	Result L 14-2 W 20-1 W 16-3 W 31-1	6 @ HOU @ DEN	Chiefs QB Dawson Dawson Dawson Dawson	Opp. QB Hadl Johnson Horn Hadl
1	968 (12-2)			W 38-1		Dawson	Bradshaw
9/15 L 19-20 9/22 W 34-2 9/28 W 48-3 10/5 W 18-7 10/13 W 13-3 10/20 W 24-10 10/27 W 27-20	Opp. Chiefs @ HOU Dawso NYJ Dawso DEN Dawso @ MIA Dawso CIN Dawso OAK Dawso @ OAK Dawso @ OAK Dawso	n Beathard n Namath n LeClair n Griese n Darragh n Stofa n Lamonica n Hadl	10/31 11/7 11/14 11/21 11/25 12/6 12/12	W 27-2 T 20-2 L 10-1 W 13-7 W 28-1 L 21-3 W 26-1 W 16-1 W 22-9	0 @ OAK 3 @ NYJ CLE 0 DEN 2 @ DET 7 @ SF	Dawson Dawson Dawson Dawson Dawson Dawson Dawson Dawson Divingston	Kilmer Lamonica Davis Phipps Ramsey Landry Brodie Lamocina Shaw
	@ CIN Lee	Wyche	12/25			Dawson	Griese
	BOS Dawso HOU Dawso SD Dawso	n Beathard n Hadl	Dawson Livingsto	,		Neutral 0-0 0-0	Overall 9-3-1 (0-1) 1-0
12/14 W 30-7 AFL Divisional Play	@ DEN Dawso yoff Game	n Briscoe			1972 (8	-6)	
	@ OAK Dawso			Result L 10-2	Opp. 0 MIA	Chiefs QB Dawson	Opp. QB Griese
Dawson 6-1	6-1 (0-1) 0-0	12-2 (0-1)	9/25	W 20-1	7 @ NO	Dawson	Manning
	1-0 0-0	1-0		W 45-24 W 31-7	_	Dawson Livingston	Ramsey Phipps
Date Result 9/14 W 27-9 9/21 W 31-0 9/28 L 19-24 10/5 W 26-13 10/12 W 24-0 10/19 W 17-10 10/26 W 42-22 11/2 W 29-7 11/9 W 27-3	Opp. Chiefs Opp. Chiefs SD Dawso CIN Lee DEN Livings HOU Livings MIA Livings CIN Livings MIA Livings OIN Livings OIN Livings Dawso OAK Dawso DEN Dawso	n Hadl n Taliaferro Cook ston Tensi ston Beathard ston Griese ston Wyche ston Briscoe n Domres n Namath n Lamonica	10/15 10/22 10/29 11/5 11/12 11/19 11/26 12/3	L 16-2: L 20-2 W 26-1: W 27-1: L 7-16 L 17-2: L 3-26 W 24-2 W 24-1: W 17-1: Hom 3-3	3 CIN 1 PHI 4 @ SD 4 OAK @ PIT 7 SD @ OAK 1 DEN 0 BAL 4 @ ATL 10 Road 4-2 1-0	Livingston Dawson Daod Dawson Daod Daod Daod Daod Daod Daod Daod Daod	Anderson Liske Hadl Lamonica Bradshaw Hadl Lamonica Johnson Domres Berry Overall 7-5
12/7 W 22-19	BUF Livings	' '	Dato	Result	1973 (7-	•	Onn OR
AFL Divisional Play		n Lamonica	9/16	L 13-2		Chiefs QB Livingston	Opp. QB Hadl
12/20 W 13-6 AFL Championship	@ NYJ Dawso	n Namath		W 10-7 W 16-3	_	Dawson Dawson	Plunkett Lamonica
1/4 W 17-7	@ OAK Dawso	n Lamonica	10/7	W 16-1	4 DEN	Dawson	Johnson
Dawson 2-1 Lee 0-0	MIN Dawso Road Neutra 3-1 (2-0) 0-0 (1- 0-1 0-0 2-0 0-0	l Overall	10/21 10/29 11/4 11/12 11/18	T 10-10 L 6-14 L 14-20 W 19-0 W 19-7 W 38-14	@ CIN 3 @ BUF @ SD CHI 4 HOU	Dawson Dawson Livingston Livingston Livingston	Hunter Anderson Ferguson Fouts Douglass Dickey
1	970 (7-5-2)		12/2	L 10-1- T 20-2	0 CLE	Livingston Livingston	Johnson Pitts
9/28 W 44-24	Opp. Chiefs @ MIN Dawso @ BAL Dawso @ DEN Dawso BOS Livings	n Cuozzo n Unitas n Liske		2-0	SD ne Road 1-2-1	Livingston Livingston Neutral 0-0 0-0	Stabler Fouts Overall 3-2-1 4-3-1

		1974 (5	. 0)		12/4	L		CIN	Livingston	Anderson
Date 9/15 9/22 9/29 10/6	Result W 24-16 L 7-27 W 17-7 L 14-17	Opp. NYJ @ OAK @ HOU DEN	Chiefs QB Dawson Dawson Livingston	Opp. QB Namath Stabler Dickey Johnson	12/11 12/18 Livings Adams	L L ton	31-34 20-21 Home 1-6 0-0	SEA @ OAK Road 0-4 1-2	Livingston Adams Neutral 0-0 0-0	Zorn Rae <i>Overall</i> 1-10 1-2
10/0	L 14-17 L 24-34	PIT	Livingston Livingston	Gilliam				1978 (4	-12)	
10/20 10/27 11/3 11/10 11/18 11/24 12/1 12/8 12/14 Dawson Livings	Home 1-3	@ MIA @ SD NYG SD @ DEN @ CIN @ STL OAK MIN Road 2-2 2-1	Livingston Livingston Livingston Dawson Dawson Dawson Dawson Dawson Dawson Dawson Meutral 0-0	Griese Fouts Morton Fouts Johnson Anderson Hart Lawrence Tarkenton Overall 3-5 2-4	9/3 9/10 9/17 9/24 10/1 10/8 10/15 10/22 10/29 11/5 11/12	W L L L L L L	24-23 17-20 10-26 17-23* 13-28 13-30 6-28 17-3 24-27 10-20 23-29*	Opp. @ CIN HOU @ NYG DEN @ BUF TB @ OAK CLE @ PIT OAK @ SD	Chiefs QB Livingston Livingston Livingston Livingston Adams Adams Livingston Livingston Livingston Livingston Livingston Livingston	Opp. QB Reaves Pastorini Pisarcik Morton Ferguson Williams Stabler Sipe Bradshaw Stabler Fouts
	ed vol gen ood oo	1975 (5	5-9)		11/19 11/26	L W	10-13 23-0	SEA SD	Livingston Livingston	Zorn Harris
9/21 9/28 10/5 10/12 10/19 10/26	Result L 33-37 L 24-30 L 3-20 W 42-10 W 12-10 W 26-13	Opp. @ DEN NYJ SF OAK @ SD DEN	Chiefs QB Livingston Dawson Dawson Livingston Livingston Livingston	Opp. QB Johnson Namath Snead Stabler Fouts Johnson	12/3 12/10 12/17 Livings Adams	L	14-10 3-24 19-23 <i>Home</i> 3-4 0-1	BUF @ DEN @ SEA Road 1-6 0-1	Livingston Livingston Livingston Neutral 0-0 0-0	Ferguson Morton Zorn Overall 4-10 0-2
11/2	L 13-17	HOU	Livingston	Pastorini				1979 (7	'-9)	
11/10 11/16 11/23 11/30 12/7 12/14 12/21 Livingsi Dawsoi Adams		@ DAL @ PIT DET @ BAL SD @ CLE @ OAK Road 2-2 0-1	Livingston Livingston Dawson Dawson Adams Adams Neutral 0-0 0-0 0-0	Staubach Bradshaw Reed Jones Fouts Phipps Stabler Overall 4-3 1-4 0-2	9/2 9/9 9/16 9/23 9/30 10/7 10/14 10/21 10/28 11/4	W L L W	14-0 24-27 6-20 35-7 24-6 10-7 10-24 17-21 3-20 14-20	Opp. BAL CLE @ HOU OAK @ SEA @ CIN DEN NYG @ DEN SD	Chiefs QB Livingston Livingston Fuller Fuller Fuller Fuller Fuller Livingston Livingston Fuller	Opp. QB Jones Sipe Nielsen Stabler Zorn Anderson Morton Simms Morton Fouts
radino		1976 (5		0 2	11/11	L	3-30	PIT	Fuller	Bradshaw
9/12 9/20 9/26 10/3 10/10 10/17 10/24	Result L 16-30 L 21-24 L 17-27 L 17-50 W 33-30 W 20-17* L 26-35	Opp. SD OAK NO @ BUF @ WAS @ MIA DEN	Chiefs QB Livingston Livingston Livingston Livingston Livingston Livingston Livingston	Opp. QB Fouts Stabler Scott Ferguson Theismann Griese Ramsey	11/18 11/25 12/2 12/9 12/16 Livings Fuller	L W W L	24-21 7-28 37-21 10-7 0-3 <i>Home</i> 1-2 2-3	0-1 4-3	Fuller Fuller Fuller Fuller Fuller Neutral 0-0	Stabler Fouts Zorn Landry Williams Overall 1-3 6-6
10/31 11/7	W 28-19 L 0-45	@ TB PIT	Livingston Livingston	Spurrier Bradshaw	Date	D.	esult	1980 (8 Opp.	-8) Chiefs QB	Onn OR
11/14 11/21 11/28 12/5 12/12	L 10-21 L 24-27 W 23-20 L 16-17 W 39-14 Home ton 1-6	@ OAK CIN @ SD @ DEN CLE Road 4-3	Livingston Livingston Livingston Livingston Livingston Neutral 0-0	Stabler Anderson Fouts Penrose Sipe Overall 5-9	9/7 9/14 9/21 9/28 10/5 10/12 10/19	L L L W W	14-27 16-17 13-20 7-24 31-17 21-20 23-17 20-17	OAK SEA @ CLE SD @ OAK HOU @ DEN DET	Fuller	Opp. QB Pastorini Zorn Sipe Fouts Pastorini Stabler Morton Danielson
Dato	Result	1977 (2-	·12) Chiefs QB	Opp. QB	11/2 11/9	L		BAL @ SEA	Fuller Fuller	Jones Zorn
9/18 9/25 10/3 10/9 10/16 10/23 10/30 11/6 11/13 11/20 11/27	L 17-21 L 7-23 L 28-37 L 7-23 L 6-17 W 21-16 L 7-44 W 20-10 L 27-28 L 7-14	Opp. @ NE SD OAK @ DEN BAL @ SD @ CLE GB @ CHI DEN @ HOU	Livingston Livingston Livingston Livingston Livingston Adams Adams Livingston Livingston Livingston Livingston Livingston Livingston Livingston	Grogan Harris Stabler Morton Jones Harris Sipe Dickey Avellini Morton Pastorini	11/9 11/16 11/23 11/30 12/7 12/14 12/21 Fuller Kenney	L W L W L	7-20 21-13 6-20 31-14 16-21 38-28 <i>Home</i> 2-5 1-0	@ SD @ STL CIN DEN @ PIT @ BAL Road 4-2 1-1	Fuller Fuller Fuller Kenney Kenney Kenney Venney Neutral 0-0	Fouts Hart Anderson Morton Bradshaw Jones Overall 6-7 2-1

			1981 (9	-7)		12/9		34-7	SEA	Kenney	Krieg
Date 9/6		sult	Орр.	Chiefs QB	Opp. QB	12/16		42-21 Home	@ SD Road	Kenney Neutral	Luther Overall 4-4
9/13		37-33 19-10	@ PIT TB	Kenney Kenney	Bradshaw Williams	Kenney Blackled		3-0 2-3	1-4 2-1	0-0 0-0	4-4 4-4
9/20 9/27	L W	31-42 20-14	SD @ SEA	Kenney Kenney	Fouts Zorn				1985 (6-	10)	
10/4	L	17-33	@ NE	Kenney	Cavanaugh	Date		sult	Орр.	Chiefs QB	Орр. QB
10/11 10/18		27-0 28-14	OAK DEN	Kenney Kenney	Plunkett Morton	9/8 9/12		47-27 36-20	@ NO RAI	Kenney Kenney	Wilson Plunkett
10/25	W	28-17	@ OAK	Kenney	Wilson	9/22	L	0-31	@ MIA	Kenney	Marino
11/1 11/8	L	20-22 13-16*	@ SD CHI	Kenney Kenney	Fouts Evans	9/29 10/6	W L	28-7 10-19	SEA @ RAI	Kenney Kenney	Krieg Wilson
11/15		23-10	HOU	Kenney	Reaves	10/13	L	20-31	@ SD	Kenney	Herrmann
11/22 11/26	VV L	40-13 10-27	SEA @ DET	Kenney Kenney	Zorn Hipple	10/20 10/27	L L	0-16 10-30	RAMS DEN	Blackledge Kenney	Brock Elway
12/6	L L	13-6 7-17	@ DEN	Fuller	Morton	11/3	L L	20-23	@ HOU PIT	Kenney	Moon
12/13 12/20			MIA @ MIN	Fuller Fuller	Woodley Kramer	11/10	L	28-36 3-31	@ SF	Kenney Kenney	Woodley Montana
Kenney	,	Home 5-2	Road 3-3	Neutral 0-0	Overall 8-5	11/24 12/1	W L	20-7 6-24	IND @ SEA	Blackledge Blackledge	Kofler Kried
Fuller		0-1	1-1	0-0	1-2	12/8	W	38-10	ATL	Blackledge	Archer
			1982 (3	-6)		12/14 12/22	L W	13-14 38-34	@ DEN SD	Blackledge Blackledge	
Date		sult	Орр.	Chiefs QB	Opp. QB			Home	Road	Neutral	Overall
9/12 9/19		9-14 19-12	@ BUF SD	Kenney Kenney	Ferguson Fouts	Kenney Blackled		2-2 3-1	1-5 0-2	0-0 0-0	3-7 3-3
11/21 11/28	L L	17-27 14-20	@ NO @ LAR	Kenney Fuller	Stabler Jones				1986 (10	0-6)	
12/5	L	14-35	@ PIT	Fuller	Bradshaw	Date		sult	Орр.	Chiefs QB	
12/12 12/19	L W	16-21 37-16	OAK @ DEN	Fuller Kenney	Plunkett DeBerg	9/7 9/14	W L	24-14 17-23	CIN @ SEA	Blackledge Blackledge	
12/26 1/2	L	13-26 37-13	SF NYJ	Kenney	Montana	9/21		27-13	HOU	Blackledge	Moon
1/2	VV		Road	Kenney Neutral	Todd Overall	9/28 10/5	L	20-17 17-24	@ BUF RAI	Blackledge Blackledge	•
Kenney Fuller	′	2-1 0-1	1-2 0-2	0-0 0-0	3-3 0-3	10/12 10/19	L W	7-20 42-41	@ CLE SD	Blackledge Blackledge	
i dilci		0-1	0-2	0-0		10/10		74-71	OD	Diackicage	i outs
			1983 (6-	10)		10/26	W	27-20	TB	Kenney	Young
Date	Re	sult	1983 (6- Opp.	10) Chiefs QB	Opp. QB	10/26 11/2 11/9	W W	27-20 24-23 27-7	TB @ SD SEA	Kenney	Young Flick Gilbert
9/4	W	sult 17-13	Opp. SEA	Chiefs QB Kenney	Opp. QB Zorn	11/2 11/9 11/16	W W W L	24-23 27-7 17-38	@ SD SEA @ DEN	Kenney Kenney Kenney	Flick Gilbert Elway
		sult	Орр.	Chiefs QB		11/2 11/9	W W W	24-23 27-7	@ SD SEA	Kenney Kenney	Flick Gilbert
9/4 9/12 9/18 9/25	W L L L	17-13 14-17 12-27 6-14	Opp. SEA SD @ WAS @ MIA	Chiefs QB Kenney Kenney Kenney Kenney	Zorn Fouts Theismann Woodley	11/2 11/9 11/16 11/23 11/30 12/7	W W W L L	24-23 27-7 17-38 14-23 14-17 37-10	@ SD SEA @ DEN @ STL BUF DEN	Kenney Kenney Kenney Kenney Kenney Blackledge	Flick Gilbert Elway Lomax Kelly Elway
9/4 9/12 9/18 9/25 10/2 10/9	W L L W L	17-13 14-17 12-27 6-14 38-14 20-21	Opp. SEA SD @ WAS @ MIA STL @ RAI	Chiefs QB Kenney Kenney Kenney Kenney Kenney Kenney	Zorn Fouts Theismann Woodley Hart Plunkett	11/2 11/9 11/16 11/23 11/30 12/7 12/14 12/21	W W L L W W	24-23 27-7 17-38 14-23 14-17 37-10 20-17 24-19	@ SD SEA @ DEN @ STL BUF DEN @ RAI @ PIT	Kenney Kenney Kenney Kenney Kenney Blackledge Kenney Kenney	Flick Gilbert Elway Lomax Kelly
9/4 9/12 9/18 9/25 10/2 10/9 10/16	W L L W L W	17-13 14-17 12-27 6-14 38-14 20-21 38-17	Opp. SEA SD @ WAS @ MIA STL @ RAI NYG	Chiefs QB Kenney Kenney Kenney Kenney Kenney Kenney Kenney Kenney	Zorn Fouts Theismann Woodley Hart Plunkett Brunner	11/2 11/9 11/16 11/23 11/30 12/7 12/14 12/21 AFC W	W W L L W W	24-23 27-7 17-38 14-23 14-17 37-10 20-17 24-19 Card Pla	@ SD SEA @ DEN @ STL BUF DEN @ RAI @ PIT	Kenney Kenney Kenney Kenney Kenney Blackledge Kenney Kenney	Flick Gilbert Elway Lomax Kelly Elway Plunkett Malone
9/4 9/12 9/18 9/25 10/2 10/9 10/16 10/23 10/30	W L L W L W W L	17-13 14-17 12-27 6-14 38-14 20-21 38-17 13-10* 24-27	Opp. SEA SD @WAS @MIA STL @RAI NYG @HOU @DEN	Chiefs QB Kenney	Zorn Fouts Theismann Woodley Hart Plunkett Brunner Nielsen DeBerg	11/2 11/9 11/16 11/23 11/30 12/7 12/14 12/21 AFC W 12/28	W W L L W W W	24-23 27-7 17-38 14-23 14-17 37-10 20-17 24-19 Card Pla 15-35 Home	@ SD SEA @ DEN @ STL BUF DEN @ RAI @ PIT ayoff Game @ NYJ Road	Kenney Kenney Kenney Kenney Kenney Blackledge Kenney Kenney Blackledge Neutral	Flick Gilbert Elway Lomax Kelly Elway Plunkett Malone Ryan Overall
9/4 9/12 9/18 9/25 10/2 10/9 10/16 10/23	W L L W L W L L	17-13 14-17 12-27 6-14 38-14 20-21 38-17 13-10* 24-27 20-28	Opp. SEA SD @ WAS @ MIA STL @ RAI NYG @ HOU	Chiefs QB Kenney Kenney Kenney Kenney Kenney Kenney Kenney Kenney Kenney	Zorn Fouts Theismann Woodley Hart Plunkett Brunner Nielsen	11/2 11/9 11/16 11/23 11/30 12/7 12/14 12/21 AFC W	W W W L L W W W W ild	24-23 27-7 17-38 14-23 14-17 37-10 20-17 24-19 Card Pla 15-35 Home	@ SD SEA @ DEN @ STL BUF DEN @ RAI @ PIT ayoff Game	Kenney Kenney Kenney Kenney Kenney Blackledge Kenney Kenney Blackledge	Flick Gilbert Elway Lomax Kelly Elway Plunkett Malone Ryan
9/4 9/12 9/18 9/25 10/2 10/9 10/16 10/23 10/30 11/6 11/13 11/20	W L L W L W L L W	sult 17-13 14-17 12-27 6-14 38-14 20-21 38-17 13-10* 24-27 20-28 20-15 21-41	Opp. SEA SD @WAS @MIA STL @RAI NYG @HOU @DEN RAI CIN @DAL	Chiefs QB Kenney	Zorn Fouts Theismann Woodley Hart Plunkett Brunner Nielsen DeBerg Wilson Anderson White	11/2 11/9 11/16 11/23 11/30 12/7 12/14 12/21 AFC W 12/28	W W W L L W W W W ild	24-23 27-7 17-38 14-23 14-17 37-10 20-17 24-19 Card Pla 15-35 Home 4-1	@ SD SEA @ DEN @ STL BUF DEN @ RAI @ PIT ayoff Game @ NYJ Road 1-2 (0-1) 3-2	Kenney Kenney Kenney Kenney Kenney Blackledge Kenney Blackledge Neutral 0-0 0-0	Flick Gilbert Elway Lomax Kelly Elway Plunkett Malone Ryan Overall 5-3 (0-1)
9/4 9/12 9/18 9/25 10/2 10/9 10/16 10/23 10/30 11/6 11/13 11/20 11/27 12/4	W L L W L L W L L L L	sult 17-13 14-17 12-27 6-14 38-14 20-21 38-17 13-10* 24-27 20-28 20-15 21-41 48-51* 9-14	Opp. SEA SD @WAS @MIA STL @RAI NYG @HOU @DEN RAI CIN @DAL @SEA BUF	Chiefs QB Kenney	Zorn Fouts Theismann Woodley Hart Plunkett Brunner Nielsen DeBerg Wilson Anderson White Krieg Ferguson	11/2 11/9 11/16 11/23 11/30 12/7 12/14 12/21 AFC W 12/28 Blackled Kenney	W W L L W W W iid L	24-23 27-7 17-38 14-23 14-17 37-10 20-17 24-19 Card Pla 15-35 Home 4-1 2-1	@ SD SEA @ DEN @ STL BUF DEN @ RAI @ PIT ayoff Game @ NYJ Road 1-2 (0-1) 3-2 1987 (4- Opp.	Kenney Kenney Kenney Kenney Blackledge Kenney Kenney Blackledge Neutral 0-0 0-0 11) Chiefs QB	Flick Gilbert Elway Lomax Kelly Elway Plunkett Malone Ryan Overall 5-3 (0-1) 5-3
9/4 9/12 9/18 9/25 10/2 10/9 10/16 10/23 10/30 11/6 11/13 11/20 11/27 12/4 12/11	W L L W W L L W L L L L	sult 17-13 14-17 12-27 6-14 38-14 20-21 38-17 13-10* 24-27 20-28 20-15 21-41 48-51* 9-14 38-41	Opp. SEA SD @WAS @MIA STL @RAI NYG @HOU @DEN RAI CIN @DAL @SEA BUF @SD	Chiefs QB Kenney	Zorn Fouts Theismann Woodley Hart Plunkett Brunner Nielsen DeBerg Wilson Anderson White Krieg Ferguson Fouts	11/2 11/9 11/16 11/23 11/30 12/7 12/14 12/21 AFC W 12/28 Blackled Kenney	W W W L L W W W W ild C	24-23 27-7 17-38 14-23 14-17 37-10 20-17 24-19 Card Pla 15-35 Home 4-1 2-1 sult 20-13	@ SD SEA @ DEN @ STL BUF DEN @ RAI @ PIT ayoff Game @ NYJ Road 1-2 (0-1) 3-2 1987 (4- Opp. SD	Kenney Kenney Kenney Kenney Kenney Blackledge Kenney Kenney Kenney Ke	Flick Gilbert Elway Lomax Kelly Elway Plunkett Malone Ryan Overall 5-3 (0-1) 5-3 Opp. QB Fouts
9/4 9/12 9/18 9/25 10/2 10/9 10/16 10/23 10/30 11/6 11/13 11/20 11/27 12/4 12/11	W L L W L W L L L L W	sult 17-13 14-17 12-27 6-14 38-14 20-21 38-17 13-10* 24-27 20-28 20-15 21-41 48-51* 9-14 38-41 48-17 Home	Opp. SEA SD @WAS @MIA STL @RAI NYG @HOU @DEN RAI CIN @DAL @SEA BUF @SD DEN Road	Chiefs QB Kenney	Zorn Fouts Theismann Woodley Hart Plunkett Brunner Nielsen DeBerg Wilson Anderson White Krieg Ferguson Fouts Elway Overall	11/2 11/9 11/16 11/23 11/30 12/7 12/14 12/21 AFC W 12/28 Blackled Kenney Date 9/13 9/20 10/4	W W L L W W W idd L L l l l l l l l l l l l l l l l l l	24-23 27-7 17-38 14-23 14-17 37-10 20-17 24-19 Card Pla 15-35 Home 4-1 2-1 sult 20-13 14-43 17-35#	@ SD SEA @ DEN @ STL BUF DEN @ RAI @ PIT ayoff Game @ NYJ Road 1-2 (0-1) 3-2 1987 (4- Opp. SD @ SEA @ RAI	Kenney Kenney Kenney Kenney Kenney Blackledge Kenney Kenney Blackledge Neutral 0-0 0-0 11) Chiefs QB Blackledge Blackledge Blackledge Stevens	Flick Gilbert Elway Lomax Kelly Elway Plunkett Malone Ryan Overall 5-3 (0-1) 5-3 Opp. QB Fouts Krieg Evans
9/4 9/12 9/18 9/25 10/2 10/9 10/16 10/23 10/30 11/6 11/13 11/20 11/27 12/4 12/11	W L L W L W L L L L W	sult 17-13 14-17 12-27 6-14 38-14 20-21 38-17 13-10* 24-27 20-28 20-15 21-41 48-51* 9-14 38-41 48-17	Opp. SEA SD @WAS @MIA STL @RAI NYG @HOU @DEN RAI CIN @DAL @SEA BUF @SD DEN Road 1-7	Chiefs QB Kenney	Zorn Fouts Theismann Woodley Hart Plunkett Brunner Nielsen DeBerg Wilson Anderson White Krieg Ferguson Fouts Elway	11/2 11/9 11/16 11/23 11/30 12/7 12/14 12/21 AFC W 12/28 Blackled Kenney Date 9/13 9/20 10/4 10/11	W W L L L W W W ild	24-23 27-7 17-38 14-23 14-17 37-10 20-17 24-19 Card Pli 15-35 Home 4-1 2-1 sult 20-13 14-43 17-35# 0-42# 17-26#	@ SD SEA @ DEN @ STL BUF DEN @ RAI @ PIT ayoff Game @ NYJ Road 1-2 (0-1) 3-2 1987 (4- Opp. SD @ SEA @ RAI @ MIA DEN	Kenney Kenney Kenney Kenney Kenney Blackledge Kenney Kenney Blackledge Neutral 0-0 0-0 11) Chiefs QB Blackledge Blackledge	Flick Gilbert Elway Lomax Kelly Elway Plunkett Malone Ryan Overall 5-3 (0-1) 5-3 Opp. QB Fouts Krieg
9/4 9/12 9/18 9/25 10/2 10/9 10/16 10/23 10/30 11/6 11/13 11/20 11/27 12/4 12/11 12/18 Kenney	W L L W L W L L L L W	sult 17-13 14-17 12-27 6-14 38-14 20-21 38-17 13-10* 24-27 20-28 20-15 21-41 48-51* 9-14 38-41 48-17 Home 5-3	Opp. SEA SD @ WAS @ MIA STL @ RAI NYG @ HOU @ DEN RAI CIN @ DAL @ SEA BUF @ SD DEN Road 1-7 1984 (8	Chiefs QB Kenney	Zorn Fouts Theismann Woodley Hart Plunkett Brunner Nielsen DeBerg Wilson Anderson White Krieg Ferguson Fouts Elway Overall 6-10	11/2 11/9 11/16 11/23 11/30 12/7 12/14 12/21 AFC W 12/28 Blackled Kenney Date 9/13 9/20 10/4 10/11 10/18 10/25	W W W L L W W W iid C	24-23 27-7 17-38 14-23 14-17 37-10 20-17 24-19 Card Pla 15-35 Home 4-1 2-1 sult 20-13 14-43 17-35# 0-42# 17-26# 21-42	@ SD	Kenney Kenney Kenney Kenney Kenney Blackledge Kenney Kenney Blackledge Neutral 0-0 0-0 11) Chiefs QB Blackledge Blackledge Stevens Stevens Hudson Kenney	Flick Gilbert Elway Lomax Kelly Elway Plunkett Malone Ryan Overall 5-3 (0-1) 5-3 Opp. QB Fouts Krieg Evans Mackey Karcher Fouts
9/4 9/12 9/18 9/25 10/2 10/9 10/16 10/30 11/6 11/13 11/20 11/27 12/4 12/11 12/18 Kenney	W L L L W L L L L W Re W	sult 17-13 14-17 12-27 6-14 38-14 20-21 38-17 13-10* 24-27 20-28 20-15 21-41 48-51* 9-14 38-41 48-17 Home 5-3	Opp. SEA SD @WAS @MIA STL @RAI NYG @HOU @DEN RAI CIN @DAL @SEA BUF @SD DEN Road 1-7 1984 (8 Opp.	Kenney Ke	Zorn Fouts Theismann Woodley Hart Plunkett Brunner Nielsen DeBerg Wilson Anderson White Krieg Ferguson Fouts Elway Overall 6-10 Opp. QB Woodley	11/2 11/9 11/16 11/23 11/30 12/7 12/14 12/21 AFC W 12/28 Blackled Kenney Date 9/13 9/20 10/4 10/11 10/18 10/25 11/1	W W W L L L W W W III L L L L L L L L L	24-23 27-7 17-38 14-23 14-17 37-10 20-17 24-19 Card Pli 15-35 Home 4-1 2-1 sult 20-13 14-43 17-26# 21-42 28-31 16-17	@ SD SEA @ DEN @ STL BUF DEN @ RAI @ PIT ayoff Game @ NYJ Road 1-2 (0-1) 3-2 1987 (4-0pp. SD @ SEA @ RAI @ MIA DEN @ SD @ CHI PIT	Kenney Kenney Kenney Kenney Kenney Kenney Blackledge Kenney Senney Blackledge Neutral 0-0 0-0 11) Chiefs QB Blackledge Blackledge Blackledge Stevens Hudson Kenney Kenney Kenney	Flick Gilbert Elway Lomax Kelly Elway Plunkett Malone Ryan Overall 5-3 (0-1) 5-3 Opp. QB Fouts Krieg Evans Mackey Karcher Fouts McMahon Malone
9/4 9/12 9/18 9/25 10/2 10/9 10/16 10/30 11/6 11/13 11/20 11/27 12/4 12/11 12/18 Kenney	W L L W L L L L W W W W W W W W W W W W	sult 17-13 14-17 12-27 6-14 38-14 20-21 38-17 13-10* 24-27 20-28 20-15 21-41 48-51* 9-14 38-41 48-17 Home 5-3	Opp. SEA SD @ WAS @ MIA STL @ RAI NYG @ HOU @ DEN RAI CIN @ DAL @ SEA BUF @ SD DEN Road 1-7 1984 (8 Opp.	Kenney	Zorn Fouts Theismann Woodley Hart Plunkett Brunner Nielsen DeBerg Wilson Anderson White Krieg Ferguson Fouts Elway Overall 6-10 Opp. QB Woodley Anderson	11/2 11/9 11/16 11/23 11/30 12/7 12/14 12/21 AFC W 12/28 Blackled Kenney Date 9/13 9/20 10/4 10/11 10/18 10/25 11/1	W W L L L W W W W ild L L L L L L L L L L L	24-23 27-7 17-38 14-23 14-17 37-10 20-17 20-17 15-35 Home 4-1 20-13 14-43 17-35# 0-42# 17-26# 21-42 28-31	@ SD	Kenney Kenney Kenney Kenney Kenney Blackledge Kenney Kenney Blackledge Neutral 0-0 0-0 11) Chiefs QB Blackledge Blackledge Blackledge Stevens Hudson Kenney Kenney	Flick Gilbert Elway Lomax Kelly Elway Plunkett Malone Ryan Overall 5-3 (0-1) 5-3 Opp. QB Fouts Krieg Evans Mackey Karcher Fouts McMahon
9/4 9/12 9/18 9/25 10/2 10/9 10/16 10/23 11/30 11/6 11/13 11/27 12/4 12/11 12/18 Kenney Date 9/2 9/9 9/16 9/23	W L L L W L L L L L W W L L L L L W W L L L L L W W L L L L L W W L L L L W W L L L L W W L L L L W W L L L L W W L L L L W W L L L L W W L L L L W W L L L L W W L L L L W W L L L W W L L W W L L W W L L W W L L W W L L W W L L W W L L W W W L L W W W L L W W W L L W W W L L W W W L L W W W L L W W W L L W W W L L W W W L L W W W L L W W W L L W W W L L W W W L L W W W L L W W W W L L W W W W L L W W W W L L W	sult 17-13 14-17 12-27 6-14 38-14 20-21 38-17 13-10* 24-27 20-28 20-15 21-41 48-51* 9-14 38-41 48-17 Home 5-3 sult 37-27 27-22 20-22 0-21	Opp. SEA SD @WAS @MIA STL @RAI NYG @HOU @DEN RAI CIN @DAL @SEA BUF @SD DEN Road 1-7 1984 (8 Opp. @PIT @CIN RAI @DEN	Kenney Kenley Kenney Ke	Zorn Fouts Theismann Woodley Hart Plunkett Brunner Nielsen DeBerg Wilson Anderson White Krieg Ferguson Fouts Elway Overall 6-10 Opp. QB Woodley Anderson Plunkett Elway	11/2 11/9 11/16 11/23 11/30 12/7 12/14 12/21 AFC W 12/28 Blackled Kenney Date 9/13 9/20 10/4 10/11 10/25 11/1 11/8 11/15 11/22 11/26	W W U L L W W W W ild L L L L L L L L L L L L W	24-23 27-7 17-38 14-23 14-17 37-10 20-17 24-19 Card Pli 15-35 Home 4-1 2-1 20-13 14-43 17-35# 0-42# 17-26# 21-42 21-28 21-3 21-3 21-3 21-3 21-3 21-3 21-3 21-3	@ SD SEA @ DEN @ STL BUF DEN @ RAI @ PIT ayoff Game @ NYJ SD @ SEA @ RAI @ MIA DEN @ SD @ CHI PIT NYJ GB @ DET	Kenney Kenney Kenney Kenney Kenney Blackledge Kenney Kenney Blackledge Neutral 0-0 0-0 11) Chiefs QB Blackledge Blackledge Blackledge Stevens Stevens Hudson Kenney Kenney Kenney Kenney Kenney Seurer Seurer Kenney	Flick Gilbert Elway Lomax Kelly Elway Plunkett Malone Ryan Overall 5-3 (0-1) 5-3 Opp. QB Fouts Krieg Evans Mackey Karcher Fouts McMahon Malone O'Brien Majkowski Long
9/4 9/12 9/18 9/25 10/2 10/9 10/16 10/23 10/30 11/6 11/13 11/27 12/4 12/11 12/18 Kenney Date 9/2 9/9 9/16 9/23 9/30 10/7	W L L W L L W L L L L W Rew W L L W L	sult 17-13 14-17 12-27 6-14 38-14 20-21 38-17 13-10* 24-27 20-28 20-15 21-41 48-51* 9-14 38-41 48-17 Home 5-3 sult 37-27 27-22 20-21 10-6 16-17	Opp. SEA SD @WAS @MIA STL @RAI NYG @HOU @DEN RAI CIN @DAL @SEA BUF @SD DEN Road 1-7 1984 (8 Opp. @PIT @CIN @CIN RAI CIN Opp. @PIT CLE NYJ	Kenney Kenley Kenney Ke	Zorn Fouts Theismann Woodley Hart Plunkett Brunner Nielsen DeBerg Wilson Anderson White Krieg Ferguson Fouts Elway Overall 6-10 Opp. QB Woodley Anderson Plunkett Elway McDonald Ryan	11/2 11/9 11/16 11/23 11/30 12/7 12/14 12/21 AFC W 12/28 Blackled Kenney Date 9/13 9/20 10/4 10/11 10/25 11/1 11/8 11/15 11/22 11/26 12/6 12/13	W W U L L W W W W IId U Ge W L L L L L L L L L L L L L W L W L W	24-23 27-7 17-38 14-23 14-17 37-10 20-17 24-19 Card Pli 15-35 Home 4-1 2-1 Sult 20-13 14-43 17-35# 0-42# 17-26# 21-42 28-31 16-17 9-16 3-23 27-20 27-30* 16-10	@ SD SEA @ DEN @ STL BUF DEN @ RAI @ PIT ayoff Game @ NYJ Road 1-2 (0-1) 3-2 1987 (4- Opp. SD @ SEA @ RAI @ MIA DEN @ SD @ CHI PIT NYJ GB @ DET @ CIN RAI	Kenney Kenney Kenney Kenney Kenney Kenney Blackledge Kenney Kenney Blackledge Neutral 0-0 0-0 11) Chiefs QB Blackledge Blackledge Blackledge Stevens Stevens Hudson Kenney	Flick Gilbert Elway Lomax Kelly Elway Plunkett Malone Ryan Overall 5-3 (0-1) 5-3 Opp. QB Fouts Krieg Evans Mackey Karcher Fouts McMahon Malone O'Brien Majkowski Long Esiason Wilson
9/4 9/12 9/18 9/25 10/2 10/9 10/16 10/23 10/30 11/6 11/13 11/27 12/4 12/11 12/18 Kenney Date 9/2 9/9 9/16 9/23 9/30 10/7 10/14	W L L L W L L L L W Re W W L L W L W L W L W L W L W L W L W	sult 17-13 14-17 12-27 6-14 38-14 20-21 38-17 13-10* 24-27 20-28 20-15 21-41 48-51* 9-14 38-41 48-17 Home 5-3 sult 37-27 27-22 20-22 0-21 10-6 16-17 31-13	Opp. SEA SD @WAS @MIA STL @RAI NYG @HOU @DEN RAI CIN @DAL @SEA BUF @SD DEN Road 1-7 1984 (8 Opp. @PIT @CIN @CIN RAI CIN @PIT @CIN RAI CIN ROBEN CLE NYJ SD	Chiefs QB Kenney Kenley Kenney	Zorn Fouts Theismann Woodley Hart Plunkett Brunner Nielsen DeBerg Wilson Anderson White Krieg Ferguson Fouts Elway Overall 6-10 Opp. QB Woodley Anderson Plunkett Elway McDonald Ryan Fouts	11/2 11/9 11/16 11/23 11/30 12/7 12/14 12/21 AFC W 12/28 Blackled Kenney Date 9/13 9/20 10/4 10/11 10/18 10/25 11/1 11/8 11/15 11/12 11/26 12/6 12/13 12/19	W W U L L W W W III I L L L L L L L L L L L L	24-23 27-7 17-38 14-23 14-17 37-10 20-17 24-19 Card Pli 15-35 Home 4-1 2-1 20-13 14-43 17-35# 0-42# 17-26# 21-42 28-31 16-17 9-16 3-23 27-20 27-30* 16-10 17-20	@ SD SEA @ DEN @ STL BUF DEN @ RAI @ PIT ayoff Game @ NYJ Road 1-2 (0-1) 3-2 1987 (4- Opp. SD @ SEA @ RAI @ MIA DEN @ SD @ CHI PIT NYJ GB @ DET @ CIN RAI @ DEN	Kenney Kenney Kenney Kenney Kenney Kenney Blackledge Kenney Kenney Blackledge Neutral 0-0 0-0 11) Chiefs QB Blackledge Blackledge Blackledge Stevens Hudson Kenney	Flick Gilbert Elway Lomax Kelly Elway Plunkett Malone Ryan Overall 5-3 (0-1) 5-3 Opp. QB Fouts Krieg Evans Mackey Karcher Fouts McMahon Malone O'Brien Majkowski Long Esiason Wilson Elway
9/4 9/12 9/18 9/25 10/2 10/9 10/16 10/23 10/30 11/6 11/13 11/20 11/27 12/4 12/11 12/18 Kenney Date 9/2 9/9 9/16 9/23 9/30 10/7 10/14 10/21 10/28	W L L W L W L L L L W Rew W L L W L W L W L W L W L W L W L W L	sult 17-13 14-17 12-27 6-14 38-14 20-21 38-17 13-10* 24-27 20-28 20-15 21-41 48-51* 9-14 38-41 48-17 Home 5-3 sult 37-27 27-22 0-21 10-6 16-17 31-13 7-28 24-20	Opp. SEA SD @WAS @MIA STL @RAI NYG @HOU @DEN RAI CIN @DAL @SEA BUF @SD DEN Road 1-7 1984 (8 Opp. @PIT @CIN RAI @DEN RAI @DEN ROAD UNIT RAI @DEN ROAD UNIT RAI @DEN ROAD UNIT RAI @DEN RAI BUT TB	Chiefs QB Kenney Blackledge	Zorn Fouts Theismann Woodley Hart Plunkett Brunner Nielsen DeBerg Wilson Anderson White Krieg Ferguson Fouts Elway Overall 6-10 Opp. QB Woodley Anderson Plunkett Elway McDonald Ryan Fouts Ryan DeBerg	11/2 11/9 11/16 11/23 11/30 12/7 12/14 12/21 AFC W 12/28 Blackled Kenney Date 9/13 9/20 10/4 10/11 10/18 11/25 11/1 11/8 11/15 11/22 11/26 12/6 12/13 12/19 12/27	W W U L L U W W W W III I I I I I I I I I I I I I	24-23 27-7 17-38 14-23 14-17 37-10 20-17 24-19 Card Pla 15-35 Home 4-1 2-1 20-13 14-43 17-26# 21-42 28-31 16-17 9-16 3-23 27-20 27-30* 16-10 17-20 41-20 Home	@ SD SEA @ DEN @ STL BUF DEN @ RAI @ PIT ayoff Game @ NYJ Road 1-2 (0-1) 3-2 1987 (4- Opp. SD @ SEA @ MIA DEN @ SD @ CHI PIT NYJ GB @ CHI PIT @ CIN RAI @ DEN SEA Road Road	Kenney Kenney Kenney Kenney Kenney Kenney Blackledge Kenney Kenney Blackledge Neutral 0-0 0-0 11) Chiefs QB Blackledge Blackledge Stevens Hudson Kenney	Flick Gilbert Elway Lomax Kelly Elway Plunkett Malone Ryan Overall 5-3 (0-1) 5-3 Opp. QB Fouts Krieg Evans Mackey Karcher Fouts McMahon Malone O'Brien Majkowski Long Esiason Wilson Elway Krieg Overall
9/4 9/12 9/18 9/25 10/2 10/9 10/16 10/23 10/30 11/6 11/13 11/27 12/4 12/11 12/18 Kenney Date 9/2 9/9 9/16 9/23 9/30 10/7 10/14 10/21	W L L W L W L L L L W Rew W L L W L W L W L W L W L W L W L W L	sult 17-13 14-17 12-27 6-14 38-14 20-21 38-17 13-10* 24-27 20-28 20-15 21-41 48-51* 9-14 38-41 48-17 Home 5-3 sult 37-27 27-22 20-21 10-6 16-17 31-13 7-28	Opp. SEA SD @WAS @MIA STL @RAI NYG @HOU @DEN RAI CIN @DEN BUF @SD DEN Road 1-7 1984 (8 Opp. @PIT @CIN RAI @DEN RAI @PIT @CIN RAI @DEN CLE NYJ SD @NYJ	Chiefs QB Kenney Belackledge Blackledge	Zorn Fouts Theismann Woodley Hart Plunkett Brunner Nielsen DeBerg Wilson Anderson White Krieg Ferguson Fouts Elway Overall 6-10 Opp. QB Woodley Anderson Plunkett Elway McDonald Ryan Fouts Ryan	11/2 11/9 11/16 11/23 11/30 12/7 12/14 12/21 AFC W 12/28 Blackled Kenney Date 9/13 9/20 10/4 10/11 10/18 10/25 11/1 11/8 11/15 11/12 11/26 12/6 12/13 12/19	W W L L L W W W W III L L L L L L L L L	24-23 27-7 17-38 14-23 14-17 37-10 20-17 20-17 24-19 Card Pli 15-35 Home 4-1 2-1 20-13 14-43 17-35# 0-42# 17-26# 21-42 28-31 16-17 9-16 3-23 27-20 27-30* 16-10 41-20 Home 2-1	@ SD SEA @ DEN @ STL BUF DEN @ RAI @ PIT ayoff Game @ NYJ Road 1-2 (0-1) 3-2 1987 (4- Opp. SD @ SEA @ MIA DEN @ SD @ CHI PIT NYJ @ CHI PIT NYJ @ CEN RAI @ DEN SEA @ DEN SEA	Kenney Kenney Kenney Kenney Kenney Kenney Blackledge Kenney Kenney Blackledge Neutral 0-0 0-0 11) Chiefs QB Blackledge Blackledge Blackledge Stevens Hudson Kenney	Flick Gilbert Elway Lomax Kelly Elway Plunkett Malone Ryan Overall 5-3 (0-1) 5-3 Opp. QB Fouts Krieg Evans Mackey Karcher Fouts McMahon Malone O'Brien Majkowski Long Esiason Wilson Elway Krieg
9/4 9/12 9/18 9/25 10/2 10/9 10/16 10/23 10/30 11/6 11/13 11/20 11/27 12/4 12/11 12/18 Kenney Date 9/2 9/9 9/16 9/23 9/30 10/7 10/14 10/21 10/28 11/4 11/11 11/18	WLLL WL WLLLLL W Rew WLL WL WL WLL L	sult 17-13 14-17 12-27 6-14 38-14 20-21 38-17 13-10* 24-27 20-28 20-15 21-41 48-51* 9-14 38-41 48-17 Home 5-3 sult 37-27 27-22 20-22 0-21 10-6 16-17 31-13 7-28 24-20 0-45	Opp. SEA SD @ WAS @ MIA STL @ RAI NYG @ HOU @ DEN RAI CIN @ DAL @ SEA BUF @ SD DEN Road 1-7 1984 (8 Opp. @ PIT @ CIN RAI @ DEN CLE NYJ SD @ NYJ TB @ SEA	Chiefs QB Kenney Kenley Kenney	Zorn Fouts Theismann Woodley Hart Plunkett Brunner Nielsen DeBerg Wilson Anderson White Krieg Ferguson Fouts Elway Overall 6-10 Opp. QB Woodley Anderson Plunkett Elway McDonald Ryan Fouts Ryan DeBerg Krieg Krieg	11/2 11/9 11/16 11/23 11/30 12/7 12/14 12/21 AFC W 12/28 Blackled Kenney Date 9/13 9/20 10/4 10/11 10/18 10/25 11/1 11/8 11/15 11/26 12/6 12/13 12/19 12/27 Kenney	W W L L L W W W W I I L L L L L L L L L	24-23 27-7 17-38 14-23 14-17 37-10 20-17 20-17 24-19 Card Pli 15-35 Home 4-1 2-1 20-13 14-43 17-35# 0-42# 17-26# 21-42 28-31 16-17 9-16 3-23 27-20 27-30* 16-10 41-20 Home 2-1	@ SD SEA @ DEN @ STL BUF DEN @ RAI @ PIT ayoff Game @ NYJ Road 1-2 (0-1) 3-2 1987 (4- Opp. SD @ SEA @ RAI @ MIA DEN @ SD @ CHI PIT NYJ GB @ DET @ CIN SEA Road 1-4	Kenney Kenney Kenney Kenney Kenney Kenney Blackledge Kenney Kenney Blackledge Neutral 0-0 0-0 11) Chiefs QB Blackledge Blackledge Blackledge Blackledge Stevens Hudson Kenney	Flick Gilbert Elway Lomax Kelly Elway Plunkett Malone Ryan Overall 5-3 (0-1) 5-3 Opp. QB Fouts Krieg Evans Mackey Karcher Fouts McMahon Malone O'Brien Majkowski Long Esiason Wilson Elway Krieg Overall 3-5

	1	1988 (4-1	l1-1)		9/22		20-12 14-13	SEA @ SD	DeBerg DeBerg	Kemp Friesz
Date 9/4 9/11 9/18 9/25 10/2 10/9 10/16 10/23 10/30 11/6 11/13 11/20 11/27 12/4 12/11 12/18 DeBerg	L 6-7 L 10-17 L 11-17 W 31-28 W 27-24 L 10-16 W 38-34 L 12-28 L 13-24 Home g 4-2	Opp. CLE @ SEA DEN SD NYJ @ HOU RAI DET @ CIN SEA @ PIT NYG @ SD Road 0-4-1	Chiefs QB Kenney Kenney DeBerg DeBerg DeBerg DeBerg Kenney Kenney Kenney DeBerg	Opp. QB Kosar Krieg Elway Laufenberg O'Brien Carlson Schroeder Hilger Beuerlein Elway Esiason Krieg Brister Ryan Simms Malone Overall 4-6-1	10/7 10/13 10/20 10/28 11/10 11/17 11/24 12/1 12/8 12/14 12/22 AFC W	W W L W W L W W I W W I W W I W W I W W I W W I W W I W W I W W I W W I W W I W W I W W I W	33-6 42-7 16-19 24-21 27-20 20-24 15-20 19-6 20-17* 14-28 27-21 Card Pla 10-6 ional Pla 14-37 Home 6-2 (1-0	BUF MIA @ DEN RAI @ RAMS DEN @ CLE @ SEA @ SF @ RAI ayoff Game RAI ayoff Game @ BUF Road	DeBerg DeBerg DeBerg DeBerg DeBerg DeBerg DeBerg DeBerg DeBerg Vlasic DeBerg DeBerg DeBerg Vlasic DeBerg DeBerg OeBerg DeBerg OeBerg OeBerg OeBerg OeBerg	Kelly Marino Elway Schroeder Everett Elway Kosar Krieg Friesz Bono Marinovich Marinovich Kelly Overall 10-5 (1-1) 0-1
Kenney		0-3 1989 (8-	0-0	0-5	Date	Re	sult	Орр.	Chiefs QB	Opp. QB
9/10 9/17 9/24 10/1 10/8 10/15 10/22 10/29 11/5 11/12 11/19 11/26 12/3 12/10 12/17 12/24 DeBerg Jawors Pelluer	Result L 20-34 W 24-19 L 6-21 L 17-21 W 20-16 L 14-20 W 36-28 L 17-23 W 20-10 L 13-16 T 10-10* W 34-0 W 26-21 W 21-3 L 13-20 W 27-24 Home g 4-1 ski 0-1	Opp. @ DEN RAI @ SD CIN @ SEA @ RAI DAL @ PIT SEA DEN @ CLE HOU MIA @ GB SD @ MIA Road 2-3 1-1 0-0-1	Chiefs QB DeBerg DeBerg DeBerg Jaworski Jaworski Jaworski DeBerg DeBerg Pelluer Pelluer Pelluer DeBerg	Opp. QB Elway Schroeder McMahon Schonert Krieg Schroeder Walsh Brister Krieg Elway Kosar Moon Marino Majkowski Tolliver Marino Overall 6-4 1-2 1-1-1	AFC W 1/2 Krieg	W L W L W W L W L W iild	27-7 19-20 24-17 10-17 3-27 16-14 35-16 24-14 23-7 7-28 27-20 21-35 42-20 Card Pla 0-17 Home 7-1	3-5 (0-1) 1993 (11	Krieg Neutral 0-0 -5)	Gagliano Stouffer Moon Marinovich Elway Cunningham Aikman O'Donnell Humphries Rypien Stouffer O'Brien Schroeder Zolak Hostetler Elway Humphries Overall 10-6 (0-1)
		1990 (11	1-5)		Date		sult	Opp.	Chiefs QB	Opp. QB
12/29	W 17-3 W 34-0 L 19-23 W 43-24 L 7-19 W 9-7 L 16-17 W 27-10 W 27-24 W 37-7 W 31-20 L 10-27 W 24-21 W 21-10 Cirst Round L 16-17 Home	Opp. MIN @ DEN @ GB CLE @ IND DET @ SEA RAI SEA RAI SEN HOU @ CHI	Chiefs QB DeBerg	Opp. QB Wilson Elway Majkowski Kosar Trudeau Gagliano Krieg Schroeder Krieg Tolliver Schroeder Hodson Elway Moon Tolliver Tomczak Marino Overall 11-5 (0-1) Opp. QB Miller Hebert Moon	9/20 10/3 10/10 10/17 10/31 11/8 11/14 11/21 11/28 12/5 12/12 12/19 12/26 1/2 AFC W 1/8 AFC D i 1/16 AFC C	L W W W L W L W L W iild W ivis W han L	27-24* ional Pla 28-20 ipionsh	@ TB @ HOU DEN RAI CIN @ SD @ MIA GB @ RAI CHI BUF @ SEA @ DEN SD @ MIN SEA ayoff Game @ HOU ip Game @ BUF Road D) 3-3 (1-1	Montana Montana Montana Montana	DeBerg Moon Elway Evans Klinger Friesz Mitchell Farve Hostetler Harbaugh Kelly Mirer Elway Humphries McMahon Mirer O'Donnell Moon Kelly Overall 8-3 (2-1) 3-2

		1994 (9	-7)		9/14 9/21		22-16 35-14	BUF @ CAR	Grbac Grbac	Collins Collins
Date	Result	Орр.	Chiefs QB	Opp. QB	9/28		20-17*	SEA	Grbac	Moon
9/4	W 30-17		Montana	Everett	10/5		14-17	@ MIA	Grbac	Marino
9/11	W 24-1		Montana	Young	10/16	w :		SD	Grbac	Humphries
9/18	W 30-10		Montana	George	10/26		28-20	@ STL	Grbac	Banks
9/25	L 0-16	RAMS		Chandler	11/3		13-10	PIT	Grbac	Stewart
10/9	L 6-20	@ SD	Montana	Humphries	11/9		10-24	@ JAX	Gannon	Brunell
10/3	W 31-28		Montana	Elway	11/16		24-22	DEN	Gannon	Elway
10/17	W 38-2		Montana	Mirer	11/23		19-14	@ SEA	Gannon	Moon
10/23	L 10-4		Montana		11/23	W		SF	Gannon	Young
11/6	W 13-3	RAI		Kelly	12/7	W 3		OAK		0
			Montana	Hostetler	12/14				Gannon	George
11/13			Montana	Humphries	I	W 2		@ SD	Gannon	Whelihan
11/20	W 20-13		Montana	Rypien	12/21			NO	Grbac	Hobert
11/27	L 9-10	@ SEA	Montana	Mirer				ayoff Gam		-
12/4	L 17-20		Bono	Elway	1/4		10-14	DEN	Grbac	Elway
12/12	L 28-4	_	Bono	Marino	Cubaa		Home	Road	Neutral	Overall
12/18	W 31-9	HOU	Montana	Tolliver	Grbac		5-0 (0- ⁻	,	0-0	8-2 (0-1)
12/4	W 19-9	@ RAI	Montana	Hostetler	Gannon	1,	3-0	2-1	0-0	5-1
		Playoff Gam		NA - viv				1998 (7	'-9)	
12/31		\sim	Montana	Marino		_				
	Hom		Neutral	Overall	Date	Res		Opp.	Chiefs QB	- 1-1-
Montan		4-3 (0-1)	0-0	9-5 (0-1)	9/6		28-8	OAK	Grbac	George
Bono	0-1	0-1	0-0	0-2	9/13		16-21	@ JAX	Gannon	Brunell
		1995 (1	3-3)		9/20	W 2		SD	Gannon	Leaf
		•			9/27		24-21	@ PHI	Gannon	Peete
Date	Result	Орр.	Chiefs QB		10/4		17-6	SEA	Gannon	Moon
9/3	W 34-10		Bono	Mirer	10/11		10-40	@ NE	Grbac	Bledsoe
9/10	W 20-1		Bono	Brown	10/26		13-20	PIT	Grbac	Stewart
9/17	W 23-1		Bono	Hostetler	11/1		17-20	NYJ	Grbac	Testaverde
9/24	L 17-3	_	Bono	Testaverde	11/8		12-24	@ SEA	Grbac	Moon
10/1	W 24-3	@ ARZ	Bono	Krieg	11/16	L	7-30	DEN	Gannon	Brister
10/9	W 29-23		Bono	Humphries	11/22		37-38	@ SD	Gannon	Whelihan
10/15	W 31-26	NE NE	Bono	Bledsoe	11/29	W :	34-24	ARZ	Gannon	Plummer
10/22	W 21-7	@ DEN	Bono	Elway	12/6	L :	31-35	@ DEN	Gannon	Elway
11/5	W 24-3	WAS	Bono	Frerotte	12/13	W	20-17	DAL	Gannon	Aikman
11/12	W 22-7	@ SD	Bono	Humphries	12/20	L	7-28	@ NYG	Gannon	Graham
11/19	W 20-13	B HOU	Bono	Chandler	12/26	W :	31-24	@ OAK	Grbac	Wilson
11/23	L 12-24	l @ DAL	Bono	Aikman			Home	Road	Neutral	Overall
12/3	W 29-23		Bono	Evans	Grbac		1-2	1-2	0-0	2-4
12/11			_	Marino	Gannon		4-1	1-4	0-0	5-5
	L 6-13	(a) IVIIA	Bono	Maillio	Garinon	1 4	T- I	1-4	0-0	0-0
12/17	L 6-13 W 20-1	@ MIA 7 DEN	Bono Bono	Elway	Garirion	1 4	T- I			3 -3
12/17 12/24	W 20-17				Garmon	1 4		1999 (9		3-3
12/24	W 20-17 W 26-3	7 DEN	Bono Bono	Elway	Date	Res				
12/24	W 20-17 W 26-3	DEN SEA	Bono Bono	Elway		Res		1999 (9 Opp.	-7)	
12/24 AFC D i	W 20-11 W 26-3 ivisional	DEN SEA Playoff Gam IND	Bono Bono e	Elway Friesz	Date	Res	ult	1999 (9	-7) Chiefs QB	Opp. QB
12/24 AFC D i 1/7	W 20-17 W 26-3 ivisional L 7-10 Hom	DEN SEA Playoff Gam IND e Road	Bono Bono e Bono	Elway Friesz Harbaugh Overall	Date 9/12 9/19	Res L	sult 17-20	1999 (9 Opp. @ CHI	Chiefs QB Grbac	Opp. QB Matthews Griese
12/24 AFC D i 1/7	W 20-17 W 26-3 ivisional L 7-10	DEN SEA Playoff Gam IND e Road 0-1) 5-3	Bono Bono e Bono <i>Neutral</i> 0-0	Elway Friesz Harbaugh	Date 9/12 9/19 9/26	Res L W 2	sult 17-20 26-10 31-21	1999 (9 Opp. @ CHI DEN DET	Chiefs QB Grbac Grbac	Opp. QB Matthews Griese Batch
12/24 AFC D i 1/7	W 20-17 W 26-3 ivisional L 7-10 Hom	DEN SEA Playoff Gam IND e Road	Bono Bono e Bono <i>Neutral</i> 0-0	Elway Friesz Harbaugh Overall	Date 9/12 9/19	Res L W 2 W 3	sult 17-20 26-10 31-21 14-21	1999 (9 Opp. @ CHI DEN	Chiefs QB Grbac Grbac Grbac Grbac	Opp. QB Matthews Griese
12/24 AFC Di 1/7 Bono	W 20-17 W 26-3 ivisional L 7-10 Hom 8-0 (DEN SEA Playoff Gam IND e Road D-1) 5-3	Bono Bono e Bono Neutral 0-0	Elway Friesz Harbaugh Overall 13-3 (0-1)	Date 9/12 9/19 9/26 10/3 10/10	Res L W : L	sult 17-20 26-10 31-21 14-21 16-14	1999 (9 Opp. @ CHI DEN DET @ SD NE	Chiefs QB Grbac Grbac Grbac Grbac Grbac Grbac Grbac Grbac	Opp. QB Matthews Griese Batch Harbaugh Bledsoe
12/24 AFC Di 1/7 Bono Date	W 20-11 W 26-3 ivisional L 7-10 Hom 8-0 (DEN SEA Playoff Gam IND e Road 0-1) 5-3 1996 (9 Opp.	Bono Bono e Bono Neutral 0-0 -7) Chiefs QB	Elway Friesz Harbaugh Overall 13-3 (0-1) Opp. QB	9/12 9/19 9/26 10/3 10/10 10/21	Res L W 3 L W 3	sult 17-20 26-10 31-21 14-21 16-14 35-8	1999 (9 Opp. @ CHI DEN DET @ SD NE @ BAL	Chiefs QB Grbac Grbac Grbac Grbac Grbac Grbac Grbac Grbac Grbac	Opp. QB Matthews Griese Batch Harbaugh Bledsoe Case
12/24 AFC D i 1/7 Bono Date 9/1	W 20-1: W 26-3 ivisional L 7-10 Hom 8-0 (Result W 20-1:	DEN SEA Playoff Gam IND e Road 0-1) 5-3 1996 (9 Opp. 0 @ HOU	Bono Bono Pe Bono Neutral 0-0 2-7) Chiefs QB Bono	Elway Friesz Harbaugh Overall 13-3 (0-1) Opp. QB Chandler	9/12 9/19 9/26 10/3 10/10 10/21 10/31	Res L W 3 L W 3 W 3	sult 17-20 26-10 31-21 14-21 16-14 35-8 34-0	Opp. @ CHI DEN DET @ SD NE @ BAL SD	Chiefs QB Grbac	Opp. QB Matthews Griese Batch Harbaugh Bledsoe Case Kramer
12/24 AFC D i 1/7 Bono Date 9/1 9/8	W 20-1: W 26-3 ivisional L 7-10 Hom 8-0 (Result W 20-1: W 19-3	DEN SEA Playoff Gam IND IND Playoff Gam IND	Bono Bono Pe Bono Neutral 0-0 Chiefs QB Bono Bono	Elway Friesz Harbaugh Overall 13-3 (0-1) Opp. QB Chandler Hobert	9/12 9/19 9/26 10/3 10/10 10/21 10/31 11/7	Res L W 3 L W 3 L W 3 L	sult 17-20 26-10 31-21 14-21 16-14 35-8 34-0 17-25	Opp. @ CHI DEN DET @ SD NE @ BAL SD @ IND	Chiefs QB Grbac	Opp. QB Matthews Griese Batch Harbaugh Bledsoe Case Kramer Manning
12/24 AFC Di 1/7 Bono Date 9/1 9/8 9/15	W 20-11 W 26-3 ivisional L 7-10 Hom 8-0 (Result W 20-19 W 19-3 W 35-11	DEN SEA Playoff Gam IND	Bono Bono Bono Neutral 0-0 Chiefs QB Bono Bono Bono Bono	Elway Friesz Harbaugh Overall 13-3 (0-1) Opp. QB Chandler Hobert Mirer	9/12 9/19 9/26 10/3 10/10 10/21 10/31 11/7 11/14	Res L W 3 L W 3 W 3 L W 4 L	sult 17-20 26-10 31-21 14-21 16-14 35-8 34-0 17-25 10-17	1999 (9 Opp. @ CHI DEN DET @ SD NE @ BAL SD @ IND @ TB	Chiefs QB Grbac	Opp. QB Matthews Griese Batch Harbaugh Bledsoe Case Kramer Manning Dilfer
12/24 AFC Di 1/7 Bono Date 9/1 9/8 9/15 9/22	W 20-11 W 26-3 ivisional L 7-10 Hom 8-0 (I Result W 20-19 W 19-3 W 35-11 W 17-14	DEN SEA Playoff Gam IND	Bono Bono Bono Neutral 0-0 Chiefs QB Bono Bono Bono Bono Bono	Elway Friesz Harbaugh <i>Overall</i> 13-3 (0-1) <i>Opp. QB</i> Chandler Hobert Mirer Elway	9/12 9/19 9/26 10/3 10/10 10/21 10/31 11/7 11/14	Res L W 3 L W 3 W 3 L W 4 L L	sult 17-20 26-10 31-21 14-21 16-14 35-8 34-0 17-25 10-17 19-30	1999 (9 Opp. @ CHI DEN DET @ SD NE @ BAL SD @ IND @ TB SEA	Chiefs QB Grbac	Opp. QB Matthews Griese Batch Harbaugh Bledsoe Case Kramer Manning Dilfer Kitna
12/24 AFC Di 1/7 Bono Date 9/1 9/8 9/15 9/22 9/29	W 20-11 W 26-3 ivisional L 7-10 Hom 8-0 (I Result W 20-15 W 19-3 W 35-11 W 17-14 L 19-22	DEN SEA Playoff Gam IND e Road ()-1) 5-3 1996 (9 Opp. OAK 7 @ SEA DEN 2 @ SD	Bono Bono Bono Neutral 0-0 -7) Chiefs QB Bono Bono Bono Bono Bono Bono	Elway Friesz Harbaugh <i>Overall</i> 13-3 (0-1) <i>Opp. QB</i> Chandler Hobert Mirer Elway Humphries	Date 9/12 9/19 9/26 10/3 10/10 10/21 10/31 11/7 11/14 11/21	Res L W 3 L W 3 L W 3 L L L	sult 17-20 26-10 31-21 14-21 16-14 35-8 34-0 17-25 10-17 19-30 37-34	1999 (9 Opp. @ CHI DEN DET @ SD NE @ BAL SD @ IND @ TB SEA @ OAK	Chiefs QB Grbac	Opp. QB Matthews Griese Batch Harbaugh Bledsoe Case Kramer Manning Dilfer Kitna Gannon
12/24 AFC Di 1/7 Bono Date 9/1 9/8 9/15 9/22 9/29 10/7	W 20-11 W 26-3 ivisional L 7-10 Hom 8-0 (I Result W 20-19 W 19-3 W 35-1 W 17-14 L 19-22 L 7-17	DEN SEA Playoff Gam IND e Road ()-1) 5-3 1996 (9 Opp. OAK 7 @ SEA DEN 2 @ SD PIT	Bono Bono Neutral 0-0 -7) Chiefs QB Bono Bono Bono Bono Bono Bono Bono Bo	Elway Friesz Harbaugh <i>Overall</i> 13-3 (0-1) <i>Opp. QB</i> Chandler Hobert Mirer Elway Humphries Tomczak	9/12 9/19 9/26 10/3 10/10 10/21 10/31 11/7 11/14 11/21 11/28 12/5	Res L W : L W : L L L L	sult 17-20 26-10 31-21 14-21 16-14 35-8 34-0 17-25 10-17 19-30 37-34 16-10	1999 (9 Opp. @ CHI DEN DET @ SD NE @ BAL SD @ IND @ TB SEA @ OAK @ DEN	Chiefs QB Grbac	Opp. QB Matthews Griese Batch Harbaugh Bledsoe Case Kramer Manning Dilfer Kitna Gannon Griese
12/24 AFC Di 1/7 Bono Date 9/1 9/8 9/15 9/22 9/29 10/7 10/17	W 20-11 W 26-3 ivisional L 7-10 Hom 8-0 (I Result W 20-19 W 19-3 W 35-11 W 17-14 L 19-22 L 7-17 W 34-10	DEN SEA Playoff Gam IND Pe Road (9-1) 5-3 Pp (9-1) Pp (9-	Bono Bono Neutral 0-0 -7) Chiefs QB Bono Bono Bono Bono Bono Bono Bono Bo	Elway Friesz Harbaugh <i>Overall</i> 13-3 (0-1) <i>Opp. QB</i> Chandler Hobert Mirer Elway Humphries Tomczak Friesz	Date 9/12 9/19 9/26 10/3 10/10 10/21 10/31 11/7 11/14 11/21 11/28 12/5 12/12	Res L W S L W S L U W S C U W S C W S C W S C W S C S C S C S C S C	sult 17-20 26-10 31-21 14-21 16-14 35-8 34-0 17-25 10-17 19-30 37-34 16-10 31-28	1999 (9 Opp. @ CHI DEN DET @ SD NE @ BAL SD @ IND @ TB SEA @ OAK @ DEN MIN	Chiefs QB Grbac	Opp. QB Matthews Griese Batch Harbaugh Bledsoe Case Kramer Manning Dilfer Kitna Gannon Griese George
12/24 AFC Di 1/7 Bono Date 9/1 9/8 9/15 9/22 9/29 10/7 10/17 10/27	W 20-11 W 26-3 ivisional L 7-10 Hom 8-0 (I W 20-19 W 19-3 W 35-11 W 17-14 L 19-22 L 7-17 W 34-16 L 7-34	DEN SEA Playoff Gam IND Pe Road (9-1) 5-3 Pp (9-1) OAK PEN DEN DEN DEN DEN DEN DEN DEN DEN DEN D	Bono Bono Bono Bono Bono Bono Bono Bono	Elway Friesz Harbaugh <i>Overall</i> 13-3 (0-1) <i>Opp. QB</i> Chandler Hobert Mirer Elway Humphries Tomczak Friesz Elway	Date 9/12 9/19 9/26 10/3 10/10 10/21 10/31 11/7 11/14 11/28 12/5 12/12	Res L W 2 W 3 L W 3 W 4 L L L W 4 W 4 W 4 W 4 W 4 W 4 W 4 W 4 W 4 W 4	sult 17-20 26-10 31-21 14-21 16-14 35-8 34-0 17-25 10-17 19-30 37-34 16-10 31-28 35-19	1999 (9 Opp. @ CHI DEN DET @ SD NE @ BAL SD @ IND @ TB SEA @ OAK @ DEN MIN PIT	Chiefs QB Grbac	Opp. QB Matthews Griese Batch Harbaugh Bledsoe Case Kramer Manning Dilfer Kitna Gannon Griese George Tomczak
12/24 AFC Di 1/7 Bono Date 9/1 9/8 9/15 9/22 9/29 10/7 10/17 10/27 11/3	W 20-11 W 26-3 ivisional L 7-10 Hom 8-0 (I W 20-19 W 19-3 W 35-11 W 17-14 L 19-2: L 7-17 W 34-16 L 7-34 W 21-6	DEN SEA Playoff Gam IND e Road D-1) 5-3	Bono Bono Neutral 0-0 Chiefs QB Bono Bono Bono Bono Bono Bono Bono Bo	Elway Friesz Harbaugh Overall 13-3 (0-1) Opp. QB Chandler Hobert Mirer Elway Humphries Tomczak Friesz Elway Johnson	Date 9/12 9/19 9/26 10/3 10/10 10/21 10/31 11/7 11/14 11/28 12/5 12/12 12/18 12/26	Res L W 2 W 3 L W 3 L L L W 4 W 3 L L W 4 W 3 L W 5 L W 5 L W 5 L W 5 L W 5 L W 5 W 5 W 5 W 5 W 5 W 5 W 5 W 5 W 5 W 5	sult 17-20 26-10 31-21 14-21 16-14 35-8 34-0 17-25 10-17 19-30 37-34 16-10 31-28 35-19 14-23	1999 (9 Opp. @ CHI DEN DET @ SD NE @ BAL SD @ IND @ TB SEA @ OAK @ DEN MIN PIT @ SEA	Chiefs QB Grbac	Opp. QB Matthews Griese Batch Harbaugh Bledsoe Case Kramer Manning Dilfer Kitna Gannon Griese George Tomczak Kitna
12/24 AFC Di 1/7 Bono Date 9/1 9/8 9/15 9/22 9/29 10/7 10/17 10/27 11/3 11/10	W 20-11 W 26-3 ivisional L 7-10 Hom 8-0 (I W 20-19 W 19-3 W 35-11 W 17-14 L 19-22 L 7-17 W 34-16 L 7-34 W 21-6 W 27-20	DEN SEA Playoff Gam IND e Road (9 Opp. 9 (9 Opp. 9	Bono Bono Neutral 0-0 Chiefs QB Bono Bono Bono Bono Bono Bono Bono B	Elway Friesz Harbaugh Overall 13-3 (0-1) Opp. QB Chandler Hobert Mirer Elway Humphries Tomczak Friesz Elway Johnson Favre	Date 9/12 9/19 9/26 10/3 10/10 10/21 10/31 11/7 11/14 11/28 12/5 12/12	Res L W 3 S L W S S L W S S L W S S L W S S L W S L W S L W S L W S L W S L L L C S L L C S L C C C C C C C C C	sult 17-20 26-10 31-21 14-21 16-14 35-8 34-0 17-25 10-17 19-30 37-34 16-10 31-28 35-19 14-23 38-41*	1999 (9 Opp. @ CHI DEN DET @ SD NE @ BAL SD @ IND @ TB SEA @ OAK MIN PIT @ SEA OAK	Chiefs QB Grbac	Opp. QB Matthews Griese Batch Harbaugh Bledsoe Case Kramer Manning Dilfer Kitna Gannon Griese George Tomczak Kitna Gannon
12/24 AFC Di 1/7 Bono Date 9/1 9/8 9/15 9/22 9/29 10/7 10/17 10/27 11/3 11/10 11/17	W 20-11 W 26-3 ivisional L 7-10 Hom 8-0 (I W 20-19 W 19-3 W 35-11 W 17-14 L 19-22 L 7-17 W 34-16 L 7-34 W 21-6 W 27-20 W 14-10	DEN SEA Playoff Gam IND E Road ()-1) 5-3	Bono Bono Bono Neutral 0-0 Chiefs QB Bono Bono Bono Bono Bono Bono Bono Bo	Elway Friesz Harbaugh Overall 13-3 (0-1) Opp. QB Chandler Hobert Mirer Elway Humphries Tomczak Friesz Elway Johnson Favre Krieg	Date 9/12 9/19 9/26 10/3 10/10 10/21 10/31 11/7 11/14 11/21 11/28 12/5 12/12 12/18 12/26 1/2	Res L W 2 W 3 L W 3 W 4 L L W 4 W 4 W 4 W 4 W 4 W 4 W 4 W 4 W 4 W 4	sult 17-20 26-10 31-21 14-21 16-14 35-8 34-0 17-25 10-17 19-30 37-34 16-10 31-28 35-19 14-23 38-41*	1999 (9 Opp. @ CHI DEN DET @ SD NE @ BAL SD @ IND @ TB SEA @ OAK MIN PIT @ SEA OAK Road	Chiefs QB Grbac	Opp. QB Matthews Griese Batch Harbaugh Bledsoe Case Kramer Manning Dilfer Kitna Gannon Griese George Tomczak Kitna Gannon Overall
12/24 AFC Di 1/7 Bono Date 9/1 9/8 9/15 9/22 9/29 10/7 10/17 10/27 11/3 11/10 11/17 11/24	W 20-11 W 26-3 ivisional L 7-10 Hom 8-0 (0 Result W 20-19 W 19-3 W 35-11 W 17-14 L 19-21 L 7-17 W 34-10 L 7-34 W 21-6 W 27-2(W 14-10 L 14-28	DEN SEA Playoff Gam IND e Road ()-1) 5-3 1996 (9 Opp. 6) @ HOU OAK (7 @ SEA DEN (2 @ SD PIT (6) SEA (2 @ DEN (2	Bono Bono Bono Bono Bono Bono Bono Bono	Elway Friesz Harbaugh Overall 13-3 (0-1) Opp. QB Chandler Hobert Mirer Elway Humphries Tomczak Friesz Elway Johnson Favre Krieg Humphries	Date 9/12 9/19 9/26 10/3 10/10 10/21 10/31 11/7 11/14 11/28 12/5 12/12 12/18 12/26	Res L W 2 W 3 L W 3 W 4 L L W 4 W 4 W 4 W 4 W 4 W 4 W 4 W 4 W 4 W 4	sult 17-20 26-10 31-21 14-21 16-14 35-8 34-0 17-25 10-17 19-30 37-34 16-10 31-28 35-19 14-23 38-41*	1999 (9 Opp. @ CHI DEN DET @ SD NE @ BAL SD @ IND @ TB SEA @ OAK MIN PIT @ SEA OAK	Chiefs QB Grbac	Opp. QB Matthews Griese Batch Harbaugh Bledsoe Case Kramer Manning Dilfer Kitna Gannon Griese George Tomczak Kitna Gannon
12/24 AFC Di 1/7 Bono Date 9/1 9/8 9/15 9/22 9/29 10/7 10/17 10/27 11/3 11/10 11/17 11/24 11/28	W 20-11 W 26-3 ivisional L 7-10 Hom 8-0 (0 Result W 20-19 W 19-3 W 35-11 W 17-14 L 19-22 L 7-17 W 34-10 L 7-34 W 21-6 W 27-20 W 14-10 L 14-28 W 28-24	DEN SEA Playoff Gam IND PROPERTY OF A POINT	Bono Bono Bono Bono Bono Bono Bono Bono	Elway Friesz Harbaugh <i>Overall</i> 13-3 (0-1) <i>Opp. QB</i> Chandler Hobert Mirer Elway Humphries Tomczak Friesz Elway Johnson Favre Krieg Humphries Mitchell	Date 9/12 9/19 9/26 10/3 10/10 10/21 10/31 11/7 11/14 11/21 11/28 12/5 12/12 12/18 12/26 1/2	Res L W 2 W 3 L W 3 W 4 L L W 4 W 4 W 4 W 4 W 4 W 4 W 4 W 4 W 4 W 4	sult 17-20 26-10 31-21 14-21 16-14 35-8 34-0 17-25 10-17 19-30 37-34 16-10 31-28 35-19 14-23 38-41*	1999 (9 Opp. @ CHI DEN DET @ SD NE @ BAL SD @ IND @ TB SEA @ OAK @ DEN MIN PIT @ SEA OAK Road 3-5	Chiefs QB Grbac	Opp. QB Matthews Griese Batch Harbaugh Bledsoe Case Kramer Manning Dilfer Kitna Gannon Griese George Tomczak Kitna Gannon Overall
12/24 AFC Di 1/7 Bono Date 9/1 9/8 9/15 9/22 9/29 10/7 10/17 10/27 11/3 11/10 11/17 11/24 11/28 12/9	W 20-11 W 26-3 ivisional L 7-10 Hom 8-0 (0 Result W 20-19 W 19-3 W 35-11 W 17-14 L 19-22 L 7-17 W 34-10 L 7-34 W 21-6 W 27-20 W 14-11 L 14-28 W 28-24 L 7-26	DEN SEA Playoff Gam IND PROPERTY OF SEA PLAYOFF (9 OPP. PIT SEA PLAYOFF (9 DEN PIT SEA PLAYOFF (9 DEN PIT SEA PLAYOFF (9 DEN PLAYOFF (9 DET PLAYOFF (9 DET PLAYOFF (9 DET PLAYOFF (9 DET PLAYOFF (9 DEN PLAYOFF (9 DET P	Bono Bono Bono Bono Bono Bono Bono Bono	Elway Friesz Harbaugh Overall 13-3 (0-1) Opp. QB Chandler Hobert Mirer Elway Humphries Tomczak Friesz Elway Johnson Favre Krieg Humphries Mitchell Hostetler	9/12 9/19 9/26 10/3 10/10 10/21 10/31 11/7 11/14 11/21 11/28 12/5 12/12 12/18 12/26 1/2 Grbac	Res L W 2 W 3 L W 4 W 3 L L L W 4 W 3 L L L L L L L L L L L L L L L L L L L	sult 17-20 26-10 31-21 14-21 16-14 35-8 34-0 17-25 10-17 19-30 37-34 16-10 31-28 35-19 14-23 14-23 14-24 Home 6-2	1999 (9 Opp. @ CHI DEN DET @ SD NE @ BAL SD @ IND @ TB SEA @ OAK @ DEN MIN PIT @ SEA OAK Road 3-5	Chiefs QB Grbac	Opp. QB Matthews Griese Batch Harbaugh Bledsoe Case Kramer Manning Dilfer Kitna Gannon Griese George Tomczak Kitna Gannon Overall 9-7
12/24 AFC Di 1/7 Bono Date 9/1 9/8 9/15 9/22 9/29 10/7 10/17 10/27 11/3 11/10 11/17 11/24 11/28 12/9 12/15	W 20-11 W 26-3 ivisional L 7-10 Hom 8-0 (I Result W 20-19 W 19-3 W 35-11 W 17-14 L 19-22 L 7-17 W 34-10 L 7-34 W 21-6 W 27-20 W 14-11 L 14-21 W 28-24 L 7-26 L 19-24	DEN SEA Playoff Gam IND PROPERTY OF SEA PLAYOFF (9 OPP. PIT SEA PLAYOFF (9 DEN PIT SEA PLAYOFF (9 DEN PIT SEA PLAYOFF (9 DEN P	Bono Bono Bono Bono Bono Bono Bono Bono	Elway Friesz Harbaugh Overall 13-3 (0-1) Opp. QB Chandler Hobert Mirer Elway Humphries Tomczak Friesz Elway Johnson Favre Krieg Humphries Mitchell Hostetler Harbaugh	Date 9/12 9/19 9/26 10/3 10/10 10/21 10/31 11/7 11/14 11/21 11/28 12/5 12/12 12/18 12/26 1/2 Grbac Date	Res	sult 17-20 26-10 31-21 14-21 16-14 35-8 34-0 17-25 10-17 19-30 37-34 16-10 31-28 35-19 14-23 14-23 14-23 86-2	1999 (9 Opp. @ CHI DEN DET @ SD NE @ BAL SD @ IND @ TB SEA @ OAK @ DEN MIN PIT @ SEA OAK Road 3-5 2000 (7	Chiefs QB Grbac	Opp. QB Matthews Griese Batch Harbaugh Bledsoe Case Kramer Manning Dilfer Kitna Gannon Griese George Tomczak Kitna Gannon Overall 9-7
12/24 AFC Di 1/7 Bono Date 9/1 9/8 9/15 9/22 9/29 10/7 10/17 10/27 11/3 11/10 11/17 11/24 11/28 12/9	W 20-11 W 26-3 ivisional L 7-10 Hom 8-0 (I Result W 20-15 W 19-3 W 35-11 W 17-14 L 19-22 L 7-17 W 34-16 L 7-34 W 21-6 W 27-20 W 14-10 L 14-22 W 14-12 L 7-26 L 7-26 L 9-20	DEN SEA Playoff Gam IND PROPERTY OF PLAYOFF CAME IND PROPERTY OF PLAYOFF CAME IND PLAYOFF C	Bono Bono Bono Bono Bono Bono Bono Bono	Elway Friesz Harbaugh Overall 13-3 (0-1) Opp. QB Chandler Hobert Mirer Elway Humphries Tomczak Friesz Elway Johnson Favre Krieg Humphries Mitchell Hostetler Harbaugh Kelly	Date 9/12 9/19 9/26 10/3 10/10 10/21 10/31 11/7 11/14 11/21 11/28 12/5 12/12 12/18 12/26 1/2 Grbac Date 9/3	Res	sult 17-20 26-10 31-21 14-21 16-14 35-8 34-0 17-25 10-17 19-30 37-34 16-10 31-28 35-19 14-23 ************************************	1999 (9 Opp. @ CHI DEN DET @ SD NE @ BAL SD @ IND @ TB SEA @ OAK @ DEN MIN PIT @ SEA OAK Road 3-5 2000 (7	Chiefs QB Grbac	Opp. QB Matthews Griese Batch Harbaugh Bledsoe Case Kramer Manning Dilfer Kitna Gannon Griese George Tomczak Kitna Gannon Overall 9-7 Opp. QB Manning
12/24 AFC Di 1/7 Bono Date 9/1 9/8 9/15 9/22 9/29 10/7 10/17 10/17 11/13 11/10 11/17 11/24 12/9 12/15 12/22	W 20-11 W 26-3 ivisional L 7-10 Hom 8-0 ((Result W 20-19 W 19-3 W 35-11 W 17-14 L 19-22 L 7-17 W 34-14 L 7-34 W 21-6 W 27-20 W 14-10 L 14-22 W 14-12 L 14-24 L 7-26 L 19-24 L 9-20 Hom	DEN SEA Playoff Gam IND e Road ()-1) 5-3 1996 (9 Opp. 2) @ HOU OAK 7 @ SEA @ DEN 2 @ SD PIT 6) SEA @ MIN GB SD CHI S SD SEA @ DET @ OAK 1 IND @ BUF e Road	Bono Bono Bono Bono Bono Bono Bono Bono	Elway Friesz Harbaugh Overall 13-3 (0-1) Opp. QB Chandler Hobert Mirer Elway Humphries Tomczak Friesz Elway Johnson Favre Krieg Humphries Mitchell Hostetler Harbaugh Kelly Overall	Date 9/12 9/19 9/26 10/3 10/10 10/21 10/31 11/7 11/14 11/21 11/28 12/5 12/12 12/18 12/26 1/2 Grbac Date 9/3 9/10	Res L W W U L L L W W W C L L L L L L L L L L L L L	sult 17-20 26-10 31-21 14-21 16-14 35-8 35-8 17-25 10-17 19-30 37-34 16-10 31-28 35-19 14-23 38-41* Home 6-2	1999 (9 Opp. @ CHI DEN DET @ SD NE @ BAL SD @ IND @ TB SEA @ OAK @ DEN MIN PIT @ SEA OAK Road 3-5 2000 (7	Chiefs QB Grbac	Opp. QB Matthews Griese Batch Harbaugh Bledsoe Case Kramer Manning Dilfer Kitna Gannon Griese George Tomczak Kitna Gannon Overall 9-7 Opp. QB Manning McNair
12/24 AFC Di 1/7 Bono Date 9/1 9/8 9/15 9/22 9/29 10/7 10/17 10/27 11/3 11/10 11/17 11/24 11/28 12/9 12/15 12/22 Bono	W 20-11 W 26-3 ivisional L 7-10 Hom 8-0 ((Result W 20-19 W 19-3 W 35-1 W 17-14 L 19-22 L 7-17 W 34-16 W 27-26 W 14-10 L 14-26 W 28-26 L 7-26 L 19-20 Hom 5-2	DEN SEA Playoff Gam IND e Road ()-1) 5-3 1996 (9 Opp. OAK DEN @ SEA @ DEN @ MIN GB CHI & SD H @ DET @ OAK WIND & BUF e Road 3-3	Bono Bono Bono Periode Bono Bono Bono Bono Bono Bono Bono Bon	Elway Friesz Harbaugh Overall 13-3 (0-1) Opp. QB Chandler Hobert Mirer Elway Humphries Tomczak Friesz Elway Johnson Favre Krieg Humphries Mitchell Hostetler Harbaugh Kelly Overall 8-5	Date 9/12 9/19 9/26 10/3 10/10 10/21 10/31 11/7 11/14 11/21 11/28 12/5 12/12 12/18 12/26 1/2 Grbac Date 9/3 9/10 9/17	Res L W W W W C L L L W W W C C C C C C C C	sult 17-20 26-10 31-21 14-21 16-14 35-8 17-25 10-17 19-30 37-34 16-10 31-28 35-19 14-23 38-41* Home 6-2	1999 (9 Opp. @ CHI DEN DET @ SD NE @ BAL SD @ IND @ TB SEA @ OAK @ DEN MIN PIT @ SEA OAK Road 3-5 2000 (7	Chiefs QB Grbac	Opp. QB Matthews Griese Batch Harbaugh Bledsoe Case Kramer Manning Dilfer Kitna Gannon Griese George Tomczak Kitna Gannon Overall 9-7 Opp. QB Manning McNair Moreno
12/24 AFC Di 1/7 Bono Date 9/1 9/8 9/15 9/22 9/29 10/7 10/17 10/17 11/13 11/10 11/17 11/24 12/9 12/15 12/22	W 20-11 W 26-3 ivisional L 7-10 Hom 8-0 ((Result W 20-19 W 19-3 W 35-1 W 17-14 L 19-22 L 7-17 W 34-16 W 27-26 W 14-10 L 14-26 W 28-26 L 7-26 L 19-20 Hom 5-2	DEN SEA Playoff Gam IND e Road ()-1) 5-3 1996 (9 Opp. 2) @ HOU OAK 7 @ SEA @ DEN 2 @ SD PIT 6) SEA @ MIN GB SD CHI S SD SEA @ DET @ OAK 1 IND @ BUF e Road	Bono Bono Bono Bono Bono Bono Bono Bono	Elway Friesz Harbaugh Overall 13-3 (0-1) Opp. QB Chandler Hobert Mirer Elway Humphries Tomczak Friesz Elway Johnson Favre Krieg Humphries Mitchell Hostetler Harbaugh Kelly Overall	Date 9/12 9/19 9/26 10/3 10/10 10/21 10/31 11/7 11/14 11/21 11/28 12/5 12/12 12/18 12/26 1/2 Grbac Date 9/3 9/10 9/17 9/24	Res L W W W W S L L L W W W S C L U W W S C C C C C C C C C C C C C C C C C	sult 17-20 26-10 31-21 14-21 16-14 35-8 17-25 10-17 19-30 37-34 16-10 31-28 35-19 14-23 38-41* Home 6-2 Result 14-27 14-17* 42-10 23-22	1999 (9 Opp. @ CHI DEN DET @ SD NE @ BAL SD @ IND @ TB SEA @ OAK @ DEN MIN PIT @ SEA OAK Road 3-5 2000 (7 Opp. IND @ TEN SD @ DEN	Chiefs QB Grbac	Opp. QB Matthews Griese Batch Harbaugh Bledsoe Case Kramer Manning Dilfer Kitna Gannon Griese George Tomczak Kitna Gannon Overall 9-7 Opp. QB Manning McNair Moreno Frerotte
12/24 AFC Di 1/7 Bono Date 9/1 9/8 9/15 9/22 9/29 10/7 10/17 10/27 11/3 11/10 11/17 11/24 11/28 12/9 12/15 12/22 Bono	W 20-11 W 26-3 ivisional L 7-10 Hom 8-0 ((Result W 20-19 W 19-3 W 35-1 W 17-14 L 19-22 L 7-17 W 34-16 W 27-26 W 14-10 L 14-26 W 28-26 L 7-26 L 19-20 Hom 5-2	DEN SEA Playoff Gam IND e Road ()-1) 5-3	Bono Bono Bono Bono Bono Bono Bono Bono	Elway Friesz Harbaugh Overall 13-3 (0-1) Opp. QB Chandler Hobert Mirer Elway Humphries Tomczak Friesz Elway Johnson Favre Krieg Humphries Mitchell Hostetler Harbaugh Kelly Overall 8-5	Date 9/12 9/19 9/26 10/3 10/10 10/21 10/31 11/7 11/14 11/21 11/28 12/5 12/12 12/18 12/26 1/2 Grbac Date 9/3 9/10 9/17	Res L W W W W S L L L W W W S C L U W W S C C C C C C C C C C C C C C C C C	sult 17-20 26-10 31-21 14-21 16-14 35-8 17-25 10-17 19-30 37-34 16-10 31-28 35-19 14-23 38-41* Home 6-2	1999 (9 Opp. @ CHI DEN DET @ SD NE @ BAL SD @ IND @ TB SEA @ OAK @ DEN MIN PIT @ SEA OAK Road 3-5 2000 (7	Chiefs QB Grbac	Opp. QB Matthews Griese Batch Harbaugh Bledsoe Case Kramer Manning Dilfer Kitna Gannon Griese George Tomczak Kitna Gannon Overall 9-7 Opp. QB Manning McNair Moreno
12/24 AFC Di 1/7 Bono Date 9/1 9/8 9/15 9/22 9/29 10/7 10/17 10/27 11/3 11/10 11/17 11/24 11/28 12/9 12/15 12/22 Bono	W 20-11 W 26-3 ivisional L 7-10 Hom 8-0 (Result W 20-19 W 19-3 W 35-11 W 17-14 L 19-22 L 7-17 W 34-10 L 7-34 W 21-6 W 27-2(W 14-10 L 14-22 U 28-24 L 7-26 L 19-24 L 9-20 Hom 5-2	DEN SEA Playoff Gam IND e Road ()-1) 5-3 1996 (9 Opp. OAK DEN @ SEA @ DEN @ MIN GB CHI & SD H @ DET @ OAK WIND & BUF e Road 3-3	Bono Bono Bono Bono Bono Bono Bono Bono	Elway Friesz Harbaugh Overall 13-3 (0-1) Opp. QB Chandler Hobert Mirer Elway Humphries Tomczak Friesz Elway Johnson Favre Krieg Humphries Mitchell Hostetler Harbaugh Kelly Overall 8-5	Date 9/12 9/19 9/26 10/3 10/10 10/21 10/31 11/7 11/14 11/21 11/28 12/5 12/12 12/18 12/26 1/2 Grbac Date 9/3 9/10 9/17 9/24 10/2	Res L W W W S L L L W W W S C L U W S C C C C C C C C C C C C C C C C C C	sult 17-20 26-10 31-21 14-21 16-14 35-8 17-25 10-17 19-30 37-34 16-10 31-28 35-19 14-23 38-41* Home 6-2 Result 14-27 14-17* 42-10 23-22	1999 (9 Opp. @ CHI DEN DET SD NE BAL SD WIND TB SEA OAK Road 3-5 2000 (7 Opp. IND TEN SD WEN SEA OAK OAK OAK OAK OAK OAK OAK OAK OAK	Chiefs QB Grbac	Opp. QB Matthews Griese Batch Harbaugh Bledsoe Case Kramer Manning Dilfer Kitna Gannon Griese George Tomczak Kitna Gannon Overall 9-7 Opp. QB Manning McNair Moreno Frerotte
12/24 AFC Di 1/7 Bono Date 9/1 9/8 9/15 9/22 9/29 10/7 10/17 10/27 11/3 11/10 11/17 11/24 11/28 12/9 12/15 12/22 Bono	W 20-11 W 26-3 ivisional L 7-10 Hom 8-0 ((Result W 20-19 W 19-3 W 35-1 W 17-14 L 19-22 L 7-17 W 34-16 W 27-26 W 14-10 L 14-26 W 28-26 L 7-26 L 19-20 Hom 5-2	DEN SEA Playoff Gam IND e Road ()-1) 5-3	Bono Bono Bono Bono Bono Bono Bono Bono	Elway Friesz Harbaugh Overall 13-3 (0-1) Opp. QB Chandler Hobert Mirer Elway Humphries Tomczak Friesz Elway Johnson Favre Krieg Humphries Mitchell Hostetler Harbaugh Kelly Overall 8-5 1-2	Date 9/12 9/19 9/26 10/3 10/10 10/21 10/31 11/7 11/14 11/21 11/28 12/5 12/12 12/18 12/26 1/2 Grbac Date 9/3 9/10 9/17 9/24 10/2 10/15	Res	sult 17-20 26-10 31-21 14-21 16-14 35-8 17-25 10-17 19-30 37-34 16-10 31-28 35-19 14-23 38-41* Home 6-2 Result 14-27 14-17* 42-10 23-22 24-17	1999 (9 Opp. @ CHI DEN DET @ SD NE @ BAL SD @ IND @ TB SEA @ OAK @ DEN MIN PIT @ SEA OAK Road 3-5 2000 (7 Opp. IND @ TEN SD @ DEN SEA	Chiefs QB Grbac	Opp. QB Matthews Griese Batch Harbaugh Bledsoe Case Kramer Manning Dilfer Kitna Gannon Griese George Tomczak Kitna Gannon Overall 9-7 Opp. QB Manning McNair Moreno Frerotte Kitna
12/24 AFC Di 1/7 Bono Date 9/1 9/8 9/15 9/22 9/29 10/7 10/17 11/27 11/3 11/10 11/17 11/24 11/28 12/9 12/15 12/22 Bono Gannor	W 20-11 W 26-3 ivisional L 7-10 Hom 8-0 (Result W 20-19 W 19-3 W 35-11 W 17-14 L 19-22 L 7-17 W 34-10 L 7-34 W 21-6 W 27-2(W 14-10 L 14-22 U 28-24 L 7-26 L 19-24 L 9-20 Hom 5-2	DEN SEA Playoff Gam IND e Road ()-1) 5-3 1996 (9 Opp. 6) @ HOU OAK (7 @ SEA @ DEN (9 D	Bono Bono Bono Neutral 0-0 Chiefs QB Bono Bono Bono Bono Bono Bono Bono B	Elway Friesz Harbaugh Overall 13-3 (0-1) Opp. QB Chandler Hobert Mirer Elway Humphries Tomczak Friesz Elway Johnson Favre Krieg Humphries Mitchell Hostetler Harbaugh Kelly Overall 8-5 1-2	Date 9/12 9/19 9/26 10/3 10/10 10/21 10/31 11/7 11/14 11/21 11/28 12/5 12/12 12/18 12/26 1/2 Grbac Date 9/3 9/10 9/17 9/24 10/2 10/15	Res	sult 17-20 26-10 31-21 14-21 16-14 35-8 34-0 17-25 10-17 19-30 37-34 16-10 31-28 35-19 14-23 38-41* Home 6-2 Result 14-27* 42-10 23-22 24-17 17-20	1999 (9 Opp. @ CHI DEN DET SD NE BAL SD WIND TB SEA OAK Road 3-5 2000 (7 Opp. IND TEN SD WEN SEA OAK OAK OAK OAK OAK OAK OAK OAK OAK	Chiefs QB Grbac	Opp. QB Matthews Griese Batch Harbaugh Bledsoe Case Kramer Manning Dilfer Kitna Gannon Griese George Tomczak Kitna Gannon Overall 9-7 Opp. QB Manning McNair Moreno Frerotte Kitna Gannon

11/12	L 7-21	@ SF	Grbac	Garcia				0004 /7		
	L 17-21	BUF	Grbac	Johnson				2004 (7		
11/26	L 16-17	@ SD	Moon	Leaf	Date	Res	sult	Орр.	Chiefs QB	Opp. QB
12/4	L 24-30	@ NE	Grbac	Bledsoe	9/12	L	24-34	@ DEN	Green	Plummer
12/10	W 15-14	CAR	Grbac	Beuerlein	9/19	L	17-28	CAR	Green	Delhomm
12/17	W 20-7	DEN	Grbac	Frerotte	9/26	L	21-24	HOU	Green	Carr
12/24	L 13-29	@ ATL	Grbac	Chandler	10/4	W	27-24	@ BAL	Green	Boller
	Home	_	Neutral	Overall	10/17	L	16-22	@ JAX	Green	Leftwich
Grbac	5-3	2-5	0-0	7-8	10/24		56-10	ATL	Green	Vick
Moon	0-0	0-1	0-0	0-1	10/31		45-35	IND	Green	Manning
WIOOII	0-0	0-1	0-0	0-1	11/7		31-34	@ TB	Green	Griese
		2001 (6-	-10)		I					
Data	Decult	•	•	Onn OB	11/14		20-27	@ NO	Green	Brooks
Date	Result	Opp.	Chiefs QB	Opp. QB	11/22		19-27	NE	Green	Brady
9/9	L 24-27	OAK	Green	Gannon	11/28		31-34	SD	Green	Brees
9/23	L 3-13	NYG	Green	Collins	12/5		34-27	@ OAK	Green	Collins
9/30	W 45-13	@ WAS	Green	Banks	12/13		49-38	@ TEN	Green	Volek
10/7	L 6-20	@ DEN	Green	Griese	12/19		45-17	DEN	Green	Plummer
10/14	L 17-20	PIT	Green	Stewart	12/25	W	31-30	OAK	Green	Collins
10/21	L 16-24	@ ARZ	Green	Plummer	1/2	L	17-24	@ SD	Green	Flutie
10/25	L 28-35	IND	Green	Manning			Home	Road	Neutral	Overall
11/4	W 25-20	@ SD	Green	Flutie	Green		4-4	3-5	0-0	7-9
11/11	L 7-27	@ NYJ	Green	Testaverde					2 2	
11/25	W 19-7	SEA	Green	Hasselbeck				2005 (10	J-6)	
11/29	L 10-23	PHI	Green	McNabb	Date	Re	sult	Орр.	Chiefs QB	Opp. QB
12/9	L 26-28	@ OAK	Green	Gannon	9/11		27-7	NYJ	Green	Penningto
12/16	W 26-23*	_	Green	Frerotte	9/18		23-17	@ OAK	Green	Collins
12/10	W 20-23 W 20-17	SD			9/16			\sim		
			Green	Flutie	I		10-30	@ DEN	Green	Plummer
12/30	W 30-26	@ JAX	Green	Brunell	10/2		31-37	PHI	Green	McNabb
1/6	L 18-21	@ SEA	Green	Dilfer	10/16		28-21	WAS	Green	Brunell
_	Home	Road	Neutral	Overall	10/21		30-20	@ MIA	Green	Frerotte
Green	3-5	3-5	0-0	6-10	10/30		20-28	@ SD	Green	Brees
		2002 /	0)		11/6	W	27-23	OAK	Green	Collins
	-1.1	2002 (8)-o <i>)</i>		11/13	L	3-14	@ BUF	Green	Holcomb
Date	Result	Орр.	Chiefs QB	Opp. QB	11/20	W	45-17	@ HOU	Green	Carr
9/8	W 40-39	@ CLE	Green	Holcomb	11/27	W	26-16	NE	Green	Brady
9/15	L 16-23	JAX	Green	Brunell	12/4		31-27	DEN	Green	Plummer
9/22	L 38-41*		Green	Brady	12/11		28-31	@ DAL	Green	Bledsoe
9/29	W 48-30	MIA	Green	Fiedler	12/17		17-27	@ NYG	Green	Manning
10/6	W 29-25	@ NYJ	Green	Pennington	12/24		20-7	SD	Green	Brees
10/0	L 34-35	@ SD	Green	Brees	1/1		37-3	CIN	Green	Palmer
10/13					1/1					
	L 34-37*	DEN	Green	Griese			Home 7-1		Neutral	Overall
10/27	W 20 10	OMV	Croon		Croon					
10/27	W 20-10	OAK	Green	Gannon	Green		7-1	3-5	0-0	10-6
11/10	L 13-17	@ SF	Green	Garcia	Green		7-1			10-6
11/10 11/17	L 13-17 W 17-16	@ SF BUF	Green Green	Garcia Bledsoe				2006 (9	-7)	
11/10 11/17 11/24	L 13-17 W 17-16 L 32-39	@ SF BUF @ SEA	Green Green Green	Garcia Bledsoe Hasselbeck	Date		Result	2006 (9 Opp.	-7) Chiefs QB	Opp. QB
11/10 11/17 11/24 12/1	L 13-17 W 17-16 L 32-39 W 49-0	@ SF BUF @ SEA ARZ	Green Green Green Green	Garcia Bledsoe Hasselbeck Plummer	Date 9/3	L	Result 10-23	2006 (9 Opp. CIN	-7) Chiefs QB Green	<i>Opp. QB</i> Palmer
11/10 11/17 11/24 12/1 12/8	L 13-17 W 17-16 L 32-39 W 49-0 W 49-10	@ SF BUF @ SEA ARZ STL	Green Green Green	Garcia Bledsoe Hasselbeck	Date 9/3 9/17	L L	Result 10-23 6-9*	2006 (9 Opp. CIN @ DEN	-7) Chiefs QB	Opp. QB
11/10 11/17 11/24 12/1 12/8 12/15	L 13-17 W 17-16 L 32-39 W 49-0 W 49-10 L 24-31	@ SF BUF @ SEA ARZ STL @ DEN	Green Green Green Green Green Green	Garcia Bledsoe Hasselbeck Plummer Martin Griese	Date 9/3 9/17 10/1	L L W	Result 10-23 6-9* 41-0	2006 (9 Opp. CIN @ DEN SF	-7) Chiefs QB Green Huard Huard	Opp. QB Palmer Plummer Smith
11/10 11/17 11/24 12/1 12/8 12/15	L 13-17 W 17-16 L 32-39 W 49-0 W 49-10	@ SF BUF @ SEA ARZ STL @ DEN SD	Green Green Green Green Green	Garcia Bledsoe Hasselbeck Plummer Martin	Date 9/3 9/17	L L W	Result 10-23 6-9*	2006 (9 Opp. CIN @ DEN SF @ ARZ	-7) Chiefs QB Green Huard	Opp. QB Palmer Plummer Smith Leinart
11/10 11/17 11/24 12/1 12/8 12/15 12/22	L 13-17 W 17-16 L 32-39 W 49-0 W 49-10 L 24-31	@ SF BUF @ SEA ARZ STL @ DEN	Green Green Green Green Green Green	Garcia Bledsoe Hasselbeck Plummer Martin Griese	Date 9/3 9/17 10/1 10/8	L L W	Result 10-23 6-9* 41-0	2006 (9 Opp. CIN @ DEN SF	-7) Chiefs QB Green Huard Huard	Opp. QB Palmer Plummer Smith Leinart
11/10 11/17 11/24 12/1 12/8 12/15 12/22	L 13-17 W 17-16 L 32-39 W 49-0 W 49-10 L 24-31 W 24-22	@ SF BUF @ SEA ARZ STL @ DEN SD @ OAK	Green Green Green Green Green Green Green	Garcia Bledsoe Hasselbeck Plummer Martin Griese Brees	Date 9/3 9/17 10/1 10/8 10/15	L L W	Result 10-23 6-9* 41-0 23-20	2006 (9 Opp. CIN @ DEN SF @ ARZ	-7) Chiefs QB Green Huard Huard Huard	Opp. QB Palmer Plummer Smith Leinart
11/10 11/17 11/24 12/1 12/8 12/15 12/22 12/28	L 13-17 W 17-16 L 32-39 W 49-0 W 49-10 L 24-31 W 24-22 L 0-24	@ SF BUF @ SEA ARZ STL @ DEN SD @ OAK	Green Green Green Green Green Green Green	Garcia Bledsoe Hasselbeck Plummer Martin Griese Brees Gannon	Date 9/3 9/17 10/1 10/8 10/15	L W W L	Result 10-23 6-9* 41-0 23-20 7-45	2006 (9 Opp. CIN @ DEN SF @ ARZ @ PIT	-7) Chiefs QB Green Huard Huard Huard Huard Huard	Opp. QB Palmer Plummer Smith Leinart Roethlisbe
11/10 11/17 11/24 12/1 12/8 12/15 12/22 12/28	L 13-17 W 17-16 L 32-39 W 49-0 W 49-10 L 24-31 W 24-22 L 0-24 Home	@ SF BUF @ SEA ARZ STL @ DEN SD @ OAK Road 2-6	Green Green Green Green Green Green Green Meutral 0-0	Garcia Bledsoe Hasselbeck Plummer Martin Griese Brees Gannon Overall	Date 9/3 9/17 10/1 10/8 10/15 10/22	L W W L W	Result 10-23 6-9* 41-0 23-20 7-45 30-27 35-28	2006 (9 Opp. CIN @ DEN SF @ ARZ @ PIT SD SEA	-7) Chiefs QB Green Huard Huard Huard Huard Huard Huard Huard	Opp. QB Palmer Plummer Smith Leinart Roethlisbe Rivers Wallace
11/10 11/17 11/24 12/1 12/8 12/15 12/22 12/28	L 13-17 W 17-16 L 32-39 W 49-0 W 49-10 L 24-31 W 24-22 L 0-24 Home	@ SF BUF @ SEA ARZ STL @ DEN SD @ OAK Road	Green Green Green Green Green Green Green Meutral 0-0	Garcia Bledsoe Hasselbeck Plummer Martin Griese Brees Gannon Overall	Date 9/3 9/17 10/1 10/8 10/15 10/22 10/29	L W W L W	Result 10-23 6-9* 41-0 23-20 7-45 30-27 35-28 31-17	2006 (9 Opp. CIN @ DEN SF @ ARZ @ PIT SD	Chiefs QB Green Huard	Opp. QB Palmer Plummer Smith Leinart Roethlisbe Rivers Wallace Bulger
11/10 11/17 11/24 12/1 12/8 12/15 12/22 12/28 Green	L 13-17 W 17-16 L 32-39 W 49-0 W 49-10 L 24-31 W 24-22 L 0-24 Home 6-2	@ SF BUF @ SEA ARZ STL @ DEN SD @ OAK Road 2-6	Green Green Green Green Green Green Green Meutral 0-0	Garcia Bledsoe Hasselbeck Plummer Martin Griese Brees Gannon Overall 8-8	9/3 9/17 10/1 10/8 10/15 10/22 10/29 11/5 11/12	L W W L W W L	Result 10-23 6-9* 41-0 23-20 7-45 30-27 35-28 31-17 10-13	2006 (9 Opp. CIN @ DEN SF @ ARZ @ PIT SD SEA @ STL @ MIA	Chiefs QB Green Huard	Opp. QB Palmer Plummer Smith Leinart Roethlisbe Rivers Wallace Bulger Harrington
11/10 11/17 11/24 12/1 12/8 12/15 12/22 12/28 Green	L 13-17 W 17-16 L 32-39 W 49-0 W 49-10 L 24-31 W 24-22 L 0-24 Home 6-2	@ SF BUF @ SEA ARZ STL @ DEN SD @ OAK Road 2-6 2003 (11)	Green Green Green Green Green Green Green Meutral 0-0 3-3) Chiefs QB	Garcia Bledsoe Hasselbeck Plummer Martin Griese Brees Gannon Overall 8-8 Opp. QB	9/3 9/17 10/1 10/8 10/15 10/22 10/29 11/5 11/12 11/19	L W W L W W	Result 10-23 6-9* 41-0 23-20 7-45 30-27 35-28 31-17 10-13 17-13	2006 (9 Opp. CIN @ DEN SF @ ARZ @ PIT SD SEA @ STL @ MIA OAK	Chiefs QB Green Huard Green	Opp. QB Palmer Plummer Smith Leinart Roethlisbe Rivers Wallace Bulger Harrington Brooks
11/10 11/17 11/24 12/1 12/8 12/15 12/22 12/28 Green Date 9/7	L 13-17 W 17-16 L 32-39 W 49-0 W 49-10 L 24-31 W 24-22 L 0-24 Home 6-2	@ SF BUF @ SEA ARZ STL @ DEN SD @ OAK Road 2-6 2003 (11)	Green Green Green Green Green Green Green Green Meutral 0-0 3-3) Chiefs QB Green	Garcia Bledsoe Hasselbeck Plummer Martin Griese Brees Gannon Overall 8-8 Opp. QB Brees	9/3 9/17 10/1 10/8 10/15 10/22 10/29 11/5 11/12 11/19	L W W L W W L W	Result 10-23 6-9* 41-0 23-20 7-45 30-27 35-28 31-17 10-13 17-13 19-10	2006 (9 Opp. CIN @ DEN SF @ ARZ @ PIT SD SEA @ STL @ MIA OAK DEN	Chiefs QB Green Huard Huard Huard Huard Huard Huard Huard Huard Huard Green Green	Opp. QB Palmer Plummer Smith Leinart Roethlisbe Rivers Wallace Bulger Harringtor Brooks Plummer
11/10 11/17 11/24 12/1 12/8 12/15 12/22 12/28 Green Date 9/7 9/14	L 13-17 W 17-16 L 32-39 W 49-0 W 49-10 L 24-31 W 24-22 L 0-24 Home 6-2 Result W 27-14 W 41-20	@ SF BUF @ SEA ARZ STL @ DEN SD @ OAK Road 2-6 2003 (11) E Opp. SD PIT	Green Meutral 0-0 3-3) Chiefs QB Green Green	Garcia Bledsoe Hasselbeck Plummer Martin Griese Brees Gannon Overall 8-8 Opp. QB Brees Maddox	9/3 9/17 10/1 10/8 10/15 10/22 11/5 11/12 11/19 11/23 12/3	L W W L W W L W	Result 10-23 6-9* 41-0 23-20 7-45 30-27 35-28 31-17 10-13 17-13 19-10 28-31*	2006 (9 Opp. CIN @ DEN SF @ ARZ @ PIT SD SEA @ STL @ MIA OAK DEN @ CLE	Chiefs QB Green Huard Huard Huard Huard Huard Huard Huard Huard Huard Green Green Green	Opp. QB Palmer Plummer Smith Leinart Roethlisbe Rivers Wallace Bulger Harringtor Brooks Plummer Frye
11/10 11/17 11/24 12/1 12/8 12/15 12/22 12/28 Green Date 9/7 9/14 9/21	L 13-17 W 17-16 L 32-39 W 49-0 W 49-10 L 24-31 W 24-22 L 0-24 Home 6-2 Result W 27-14 W 41-20 W 42-14	@ SF BUF @ SEA ARZ STL @ DEN SD @ OAK Road 2-6 2003 (1) FORD PIT @ HOU	Green Meutral 0-0 3-3) Chiefs QB Green Green Green	Garcia Bledsoe Hasselbeck Plummer Martin Griese Brees Gannon Overall 8-8 Opp. QB Brees Maddox Carr	9/3 9/17 10/1 10/8 10/15 10/22 10/29 11/5 11/12 11/19 11/23 12/3 12/10	L W W L W W L W	Result 10-23 6-9* 41-0 23-20 7-45 30-27 35-28 31-17 10-13 17-13 19-10 28-31* 10-20	2006 (9 Opp. CIN @ DEN SF @ ARZ @ PIT SD SEA @ STL @ MIA OAK DEN @ CLE BAL	Chiefs QB Green Huard Huard Huard Huard Huard Huard Huard Green Green Green Green	Opp. QB Palmer Plummer Smith Leinart Roethlisbe Rivers Wallace Bulger Harringtor Brooks Plummer Frye McNair
11/10 11/17 11/24 12/1 12/8 12/15 12/22 12/28 Green Date 9/7 9/14 9/21 9/28	L 13-17 W 17-16 L 32-39 W 49-0 W 49-10 L 24-31 W 24-22 L 0-24 Home 6-2 Result W 27-14 W 41-20 W 42-14 W 17-10	@ SF BUF @ SEA ARZ STL @ DEN SD @ OAK Road 2-6 2003 (1) FORD PIT @ HOU @ BAL	Green Green Green Green Green Green Green Green Green Autral 0-0 3-3) Chiefs QB Green Green Green Green Green Green Green Green Green	Garcia Bledsoe Hasselbeck Plummer Martin Griese Brees Gannon Overall 8-8 Opp. QB Brees Maddox Carr Boller	9/3 9/17 10/1 10/8 10/15 10/22 10/29 11/5 11/12 11/19 11/23 12/3 12/10 12/17	L W W L W W L L L L	Result 10-23 6-9* 41-0 23-20 7-45 30-27 35-28 31-17 10-13 17-13 19-10 28-31* 10-20 9-20	2006 (9 Opp. CIN @ DEN SF @ ARZ @ PIT SD SEA @ STL @ MIA OAK DEN @ CLE BAL @ SD	Chiefs QB Green Huard Huard Huard Huard Huard Huard Huard Green Green Green Green Green	Opp. QB Palmer Plummer Smith Leinart Roethlisbe Rivers Wallace Bulger Harringtor Brooks Plummer Frye McNair Rivers
11/10 11/17 11/24 12/1 12/8 12/15 12/22 12/28 Green Date 9/7 9/14 9/21 9/28 10/5	L 13-17 W 17-16 L 32-39 W 49-0 W 49-10 L 24-31 W 24-22 L 0-24 Home 6-2 Result W 27-14 W 41-20 W 42-14 W 17-10 W 24-23	@ SF BUF @ SEA ARZ STL @ DEN SD @ OAK Road 2-6	Green Green Green Green Green Green Green Green Green Autral 0-0 3-3) Chiefs QB Green	Garcia Bledsoe Hasselbeck Plummer Martin Griese Brees Gannon Overall 8-8 Opp. QB Brees Maddox Carr Boller Plummer	9/3 9/17 10/1 10/8 10/15 10/22 10/29 11/5 11/12 11/19 11/23 12/3 12/10 12/17 12/23	L W W L W W L L W	Result 10-23 6-9* 41-0 23-20 7-45 30-27 35-28 31-17 10-13 17-13 19-10 28-31* 10-20 9-20 20-9	2006 (9 Opp. CIN @ DEN SF @ ARZ @ PIT SD SEA @ STL @ MIA OAK DEN @ CLE BAL @ SD @ OAK	Chiefs QB Green Huard Huard Huard Huard Huard Huard Huard Green Green Green Green Green Green Green	Opp. QB Palmer Plummer Smith Leinart Roethlisbe Rivers Wallace Bulger Harringtor Brooks Plummer Frye McNair Rivers Walter
11/10 11/17 11/24 12/1 12/8 12/15 12/22 12/28 Green Date 9/7 9/14 9/21 9/28 10/5 10/12	L 13-17 W 17-16 L 32-39 W 49-0 W 49-10 L 24-31 W 24-22 L 0-24 Home 6-2 Result W 27-14 W 41-20 W 42-14 W 17-10 W 24-23 W 40-34*	@ SF BUF @ SEA ARZ STL @ DEN SD @ OAK Road 2-6 2003 (1)	Green Green Green Green Green Green Green Green Aveutral 0-0 3-3) Chiefs QB Green	Garcia Bledsoe Hasselbeck Plummer Martin Griese Brees Gannon Overall 8-8 Opp. QB Brees Maddox Carr Boller Plummer Favre	Date 9/3 9/17 10/1 10/8 10/15 10/22 10/29 11/5 11/12 11/19 11/23 12/3 12/10 12/17 12/23 12/31	L W W L W W L L L W	Result 10-23 6-9* 41-0 23-20 7-45 30-27 35-28 31-17 10-13 17-13 19-10 28-31* 10-20 9-20 20-9 35-30	2006 (9 Opp. CIN @ DEN SF @ ARZ @ PIT SD SEA @ STL @ MIA OAK DEN @ CLE BAL @ SD @ OAK JAX	Chiefs QB Green Huard Huard Huard Huard Huard Huard Green	Opp. QB Palmer Plummer Smith Leinart Roethlisbe Rivers Wallace Bulger Harringtor Brooks Plummer Frye McNair Rivers
11/10 11/17 11/24 12/1 12/8 12/15 12/22 12/28 Green Date 9/7 9/14 9/21 9/28 10/5 10/12 10/20	L 13-17 W 17-16 L 32-39 W 49-0 W 49-10 L 24-31 W 24-22 L 0-24 Home 6-2 Result W 27-14 W 41-20 W 42-14 W 17-10 W 24-23 W 40-34* W 17-10	@ SF BUF @ SEA ARZ STL @ DEN SD @ OAK Road 2-6 Opp. SD HOU @ BAL DEN @ GB @ OAK	Green Green Green Green Green Green Green Green Aveutral 0-0 3-3) Chiefs QB Green	Garcia Bledsoe Hasselbeck Plummer Martin Griese Brees Gannon Overall 8-8 Opp. QB Brees Maddox Carr Boller Plummer Favre Gannon	Date 9/3 9/17 10/1 10/8 10/15 10/22 10/29 11/5 11/12 11/19 11/23 12/3 12/10 12/17 12/23 12/31 AFC W	L W W W W L U W W	Result 10-23 6-9* 41-0 23-20 7-45 30-27 35-28 31-17 10-13 17-13 19-10 28-31* 10-20 9-20 20-9 35-30 Card Pla	2006 (9 Opp. CIN @ DEN SF @ ARZ @ PIT SD SEA @ STL @ MIA OAK DEN @ CLE BAL @ SD @ OAK JAX ayoff Gam	Chiefs QB Green Huard Huard Huard Huard Huard Huard Green Green Green Green Green Green Green Green Green	Opp. QB Palmer Plummer Smith Leinart Roethlisbe Rivers Wallace Bulger Harringtor Brooks Plummer Frye McNair Rivers Walter Garrard
11/10 11/17 11/24 12/1 12/8 12/15 12/22 12/28 Green Date 9/7 9/14 9/28 10/5 10/12 10/20 10/26	L 13-17 W 17-16 L 32-39 W 49-0 W 49-10 L 24-31 W 24-22 L 0-24 Home 6-2 Resul W 27-14 W 41-20 W 42-14 W 17-10 W 24-23 W 40-34* W 17-10 W 38-5	@ SF BUF @ SEA ARZ STL @ DEN SD @ OAK Road 2-6 2003 (13) FORD PIT @ HOU @ BAL DEN @ GB @ OAK BUF	Green Green Green Green Green Green Green Green Aveutral 0-0 3-3) Chiefs QB Green	Garcia Bledsoe Hasselbeck Plummer Martin Griese Brees Gannon Overall 8-8 Opp. QB Brees Maddox Carr Boller Plummer Favre Gannon Bledsoe	Date 9/3 9/17 10/1 10/8 10/15 10/22 10/29 11/5 11/12 11/19 11/23 12/3 12/10 12/17 12/23 12/31	L W W W W L U W W U L L	Result 10-23 6-9* 41-0 23-20 7-45 30-27 35-28 31-17 10-13 17-13 19-10 28-31* 10-20 9-20 9-20 20-9 35-30 Card Pla	2006 (9 Opp. CIN @ DEN SF @ ARZ @ PIT SD SEA @ STL @ MIA OAK DEN @ CLE BAL @ SD @ OAK JAX ayoff Gam @ IND	Chiefs QB Green Huard Huard Huard Huard Huard Huard Huard Green	Opp. QB Palmer Plummer Smith Leinart Roethlisbe Rivers Wallace Bulger Harringtor Brooks Plummer Frye McNair Rivers Walter Garrard Manning
11/10 11/17 11/24 12/1 12/8 12/15 12/22 12/28 Green Date 9/7 9/14 9/21 9/28 10/5 10/12 10/20	L 13-17 W 17-16 L 32-39 W 49-0 W 49-10 L 24-31 W 24-22 L 0-24 Home 6-2 Result W 27-14 W 41-20 W 42-14 W 17-10 W 24-23 W 40-34* W 17-10	@ SF BUF @ SEA ARZ STL @ DEN SD @ OAK Road 2-6 Opp. SD HOU @ BAL DEN @ GB @ OAK	Green Green Green Green Green Green Green Green Aveutral 0-0 3-3) Chiefs QB Green	Garcia Bledsoe Hasselbeck Plummer Martin Griese Brees Gannon Overall 8-8 Opp. QB Brees Maddox Carr Boller Plummer Favre Gannon	Date 9/3 9/17 10/1 10/8 10/15 10/22 10/29 11/5 11/12 11/19 11/23 12/3 12/10 12/17 12/23 12/31 AFC W	L W W W W L L L W W	Result 10-23 6-9* 41-0 23-20 7-45 30-27 35-28 31-17 10-13 17-13 19-10 28-31* 10-20 9-20 9-20 35-30 Card Pla 8-23 Home	2006 (9 Opp. CIN @ DEN SF @ ARZ @ PIT SD SEA @ STL @ MIA OAK DEN @ CLE BAL @ SD @ OAK JAX ayoff Gam @ IND	Chiefs QB Green Huard Huard Huard Huard Huard Huard Green Green Green Green Green Green Green Green Green	Opp. QB Palmer Plummer Smith Leinart Roethlisbe Rivers Wallace Bulger Harringtor Brooks Plummer Frye McNair Rivers Walter Garrard
11/10 11/17 11/24 12/1 12/8 12/15 12/22 12/28 Green Date 9/7 9/14 9/28 10/5 10/12 10/20 10/26	L 13-17 W 17-16 L 32-39 W 49-0 W 49-10 L 24-31 W 24-22 L 0-24 Home 6-2 Resul W 27-14 W 41-20 W 42-14 W 17-10 W 24-23 W 40-34* W 17-10 W 38-5	© SF BUF © SEA ARZ STL © DEN SD OAK Road 2-6 2003 (13 E Opp. SD PIT © HOU © BAL DEN © GB © OAK BUF	Green Green Green Green Green Green Green Green Aveutral 0-0 3-3) Chiefs QB Green	Garcia Bledsoe Hasselbeck Plummer Martin Griese Brees Gannon Overall 8-8 Opp. QB Brees Maddox Carr Boller Plummer Favre Gannon Bledsoe	Date 9/3 9/17 10/1 10/8 10/15 10/22 10/29 11/5 11/12 11/19 11/23 12/3 12/10 12/17 12/23 12/31 AFC W	L W W W W L L L W W	Result 10-23 6-9* 41-0 23-20 7-45 30-27 35-28 31-17 10-13 17-13 19-10 28-31* 10-20 9-20 9-20 20-9 35-30 Card Pla	2006 (9 Opp. CIN @ DEN SF @ ARZ @ PIT SD SEA @ STL @ MIA OAK DEN @ CLE BAL @ SD @ OAK JAX ayoff Gam @ IND	Chiefs QB Green Huard Huard Huard Huard Huard Huard Huard Green	Opp. QB Palmer Plummer Smith Leinart Roethlisbe Rivers Wallace Bulger Harrington Brooks Plummer Frye McNair Rivers Walter Garrard Manning
11/10 11/17 11/24 12/1 12/8 12/15 12/22 12/28 Green Date 9/7 9/14 9/21 9/28 10/5 10/12 10/20 10/26 11/9 11/16	L 13-17 W 17-16 L 32-39 W 49-0 W 49-10 L 24-31 W 24-22 L 0-24 Home 6-2 Result W 27-14 W 41-20 W 42-14 W 17-10 W 24-23 W 40-34* W 17-10 W 38-5 W 41-20	@ SF BUF @ SEA ARZ STL @ DEN SD @ OAK Road 2-6 2003 (11) E Opp. SD PIT @ HOU @ BAL DEN @ GB @ GB BUF CLE	Green Green Green Green Green Green Green Meutral 0-0 3-3) Chiefs QB Green	Garcia Bledsoe Hasselbeck Plummer Martin Griese Brees Gannon Overall 8-8 Opp. QB Brees Maddox Carr Boller Plummer Favre Gannon Bledsoe Holcomb	Date 9/3 9/17 10/1 10/8 10/15 10/22 10/29 11/5 11/12 11/19 11/23 12/3 12/10 12/17 12/23 12/31 AFC W 1/6	L W W W W L L W W W	Result 10-23 6-9* 41-0 23-20 7-45 30-27 35-28 31-17 10-13 17-13 19-10 28-31* 10-20 9-20 9-20 35-30 Card Pla 8-23 Home	2006 (9 Opp. CIN @ DEN SF @ ARZ @ PIT SD SEA @ STL @ MIA OAK DEN @ CLE BAL @ SD @ OAK JAX ayoff Gam @ IND Road	Chiefs QB Green Huard Huard Huard Huard Huard Huard Huard Green	Opp. QB Palmer Plummer Smith Leinart Roethlisbe Rivers Wallace Bulger Harrington Brooks Plummer Frye McNair Rivers Walter Garrard Manning Overall
11/10 11/17 11/24 12/1 12/8 12/15 12/22 12/28 Green Date 9/7 9/14 9/21 9/28 10/5 10/12 10/20 10/26 11/9 11/16 11/23	L 13-17 W 17-16 L 32-39 W 49-0 W 49-10 L 24-31 W 24-22 L 0-24 Home 6-2 Result W 27-14 W 41-20 W 42-14 W 17-10 W 24-23 W 40-34* W 17-10 W 38-5 W 41-20 L 19-24 W 27-24	@ SF BUF @ SEA ARZ STL @ DEN SD @ OAK Road 2-6 2003 (11 E Opp. SD PIT @ HOU @ BAL DEN @ GB @ OAK BUF CLE @ CIN OAK	Green Green Green Green Green Green Green Meutral 0-0 3-3) Chiefs QB Green	Garcia Bledsoe Hasselbeck Plummer Martin Griese Brees Gannon Overall 8-8 Opp. QB Brees Maddox Carr Boller Plummer Favre Gannon Bledsoe Holcomb Kitna	Date 9/3 9/17 10/1 10/8 10/15 10/22 10/29 11/5 11/12 11/19 11/23 12/3 12/10 12/17 12/23 12/31 AFC W 1/6 Green	L W W W W L L W W W	Result 10-23 6-9* 41-0 23-20 7-45 30-27 35-28 31-17 10-13 17-13 19-10 28-31* 10-20 9-20 20-9 35-30 Card Pli 8-23 Home 3-2 3-0	Opp. CIN @ DEN SF @ ARZ @ PIT SD SEA @ STL @ MIA OAK DEN @ CLE BAL @ SD @ OAK JAX ayoff Gam @ IND Road 1-2 (0-1) 2-3	Chiefs QB Green Huard Huard Huard Huard Huard Huard Huard Huard Green	Opp. QB Palmer Plummer Smith Leinart Roethlisbe Rivers Wallace Bulger Harrington Brooks Plummer Frye McNair Rivers Walter Garrard Manning Overall 4-4 (0-1)
11/10 11/17 11/24 12/1 12/8 12/15 12/22 12/28 Green Date 9/7 9/14 9/21 9/28 10/5 10/12 10/20 10/26 11/9 11/16 11/23 11/30	L 13-17 W 17-16 L 32-39 W 49-0 W 49-10 L 24-31 W 24-22 L 0-24 Home 6-2 Result W 27-14 W 41-20 W 42-14 W 17-10 W 24-23 W 40-34* W 17-10 W 38-5 W 41-20 L 19-24 W 27-24 W 28-24	@ SF BUF @ SEA ARZ STL @ DEN SD @ OAK Road 2-6 2003 (11	Green Green Green Green Green Green Green Meutral 0-0 3-3) Chiefs QB Green	Garcia Bledsoe Hasselbeck Plummer Martin Griese Brees Gannon Overall 8-8 Opp. QB Brees Maddox Carr Boller Plummer Favre Gannon Bledsoe Holcomb Kitna Mirer Brees	Date 9/3 9/17 10/1 10/8 10/15 10/22 10/29 11/5 11/12 11/19 11/23 12/3 12/10 12/17 12/23 12/31 AFC W 1/6 Green	L W W W W L L W W W	Result 10-23 6-9* 41-0 23-20 7-45 30-27 35-28 31-17 10-13 17-13 19-10 28-31* 10-20 9-20 20-9 35-30 Card Pli 8-23 Home 3-2 3-0	Opp. CIN @ DEN SF @ ARZ @ PIT SD SEA @ STL @ MIA OAK DEN @ CLE BAL @ SD @ OAK JAX ayoff Gam @ IND Road 1-2 (0-1)	Chiefs QB Green Huard Huard Huard Huard Huard Huard Huard Huard Green	Opp. QB Palmer Plummer Smith Leinart Roethlisbe Rivers Wallace Bulger Harrington Brooks Plummer Frye McNair Rivers Walter Garrard Manning Overall 4-4 (0-1)
11/10 11/17 11/24 12/1 12/8 12/15 12/22 12/28 Green Date 9/7 9/14 9/21 9/28 10/5 10/12 10/20 10/26 11/9 11/16 11/23 11/30 12/7	L 13-17 W 17-16 L 32-39 W 49-0 W 49-10 L 24-31 W 24-22 L 0-24 Home 6-2 Result W 27-14 W 41-20 W 42-14 W 17-10 W 24-23 W 40-34* W 17-10 W 38-5 W 41-20 L 19-24 W 27-24 W 28-24 L 27-45	@ SF BUF @ SEA ARZ STL @ DEN SD @ OAK Road 2-6 2003 (11	Green Green Green Green Green Green Green Meutral 0-0 3-3) Chiefs QB Green	Garcia Bledsoe Hasselbeck Plummer Martin Griese Brees Gannon Overall 8-8 Opp. QB Brees Maddox Carr Boller Plummer Favre Gannon Bledsoe Holcomb Kitna Mirer Brees Plummer	Date 9/3 9/17 10/1 10/8 10/15 10/22 10/29 11/5 11/12 11/19 11/23 12/3 12/10 12/17 12/23 12/31 AFC W 1/6 Green Huard	L W W L W W L L L U	Result 10-23 6-9* 41-0 23-20 7-45 30-27 35-28 31-17 10-13 17-13 19-10 28-31* 10-20 9-20 20-9 35-30 Card Pla 8-23 Home 3-2 3-0	2006 (9 Opp. CIN @ DEN SF @ ARZ @ PIT SD SEA @ STL @ MIA OAK DEN @ CLE BAL @ SD @ OAK JAX ayoff Gam @ IND Road 1-2 (0-1) 2-3	Chiefs QB Green Huard Huard Huard Huard Huard Huard Huard Huard Green	Opp. QB Palmer Plummer Smith Leinart Roethlisbe Rivers Wallace Bulger Harringtor Brooks Plummer Frye McNair Rivers Walter Garrard Manning Overall 4-4 (0-1) 5-3
11/10 11/17 11/24 12/1 12/8 12/15 12/22 12/28 Green Date 9/7 9/14 9/21 9/28 10/5 10/12 10/20 10/26 11/9 11/16 11/23 11/30 12/7 12/14	L 13-17 W 17-16 L 32-39 W 49-0 W 49-10 L 24-31 W 24-22 L 0-24 Home 6-2 Result W 27-14 W 41-20 W 42-14 W 17-10 W 24-23 W 40-34* W 17-10 W 38-5 W 41-20 L 19-24 W 27-24 W 28-24 L 27-45 W 45-17	@ SF BUF @ SEA ARZ STL @ DEN SD @ OAK Road 2-6 2003 (11	Green Green Green Green Green Green Green Meutral 0-0 3-3) Chiefs QB Green	Garcia Bledsoe Hasselbeck Plummer Martin Griese Brees Gannon Overall 8-8 Opp. QB Brees Maddox Carr Boller Plummer Favre Gannon Bledsoe Holcomb Kitna Mirer Brees Plummer Harrington	Date 9/3 9/17 10/1 10/8 10/15 10/22 10/29 11/5 11/12 11/19 11/23 12/3 12/10 12/17 12/23 12/31 AFC W 1/6 Green Huard	L W W W W L L L W	Result 10-23 6-9* 41-0 23-20 7-45 30-27 35-28 31-17 10-13 17-13 19-10 28-31* 10-20 9-20 20-9 35-30 Card Pla 8-23 Home 3-2 3-0 Result	2006 (9 Opp. CIN @ DEN SF @ ARZ @ PIT SD SEA @ STL @ MIA OAK DEN @ CLE BAL @ SD @ OAK JAX ayoff Gam @ IND Road 1-2 (0-1) 2-3 2007 (4- Opp.	-7) Chiefs QB Green Huard Huard Huard Huard Huard Huard Huard Huard Green	Opp. QB Palmer Plummer Smith Leinart Roethlisbe Rivers Wallace Bulger Harringtor Brooks Plummer Frye McNair Rivers Walter Garrard Manning Overall 4-4 (0-1) 5-3 Opp. QB
11/10 11/17 11/24 12/1 12/8 12/15 12/22 12/28 Green Date 9/7 9/14 9/21 9/28 10/5 10/12 10/20 10/26 11/9 11/16 11/23 11/30 12/7 12/14 12/20	L 13-17 W 17-16 L 32-39 W 49-0 W 49-10 L 24-31 W 24-22 L 0-24 Home 6-2 Result W 27-14 W 41-20 W 42-14 W 17-10 W 24-23 W 40-34* W 17-10 W 38-5 W 41-20 L 19-24 W 27-24 W 28-24 L 27-45 W 45-17 L 20-45	@ SF BUF @ SEA ARZ STL @ DEN SD OAK Road 2-6 2003 (1: E Opp. SD PIT @ BAL DEN GB OAK BUF CLE @ OAK SD OAK BUF CLE @ DEN DET @ MIN	Green Green Green Green Green Green Green Green Green Meutral 0-0 3-3) Chiefs QB Green	Garcia Bledsoe Hasselbeck Plummer Martin Griese Brees Gannon Overall 8-8 Opp. QB Brees Maddox Carr Boller Plummer Favre Gannon Bledsoe Holcomb Kitna Mirer Brees Plummer Harrington Culpepper	Date 9/3 9/17 10/1 10/8 10/15 10/22 10/29 11/5 11/12 11/19 11/23 12/3 12/10 12/17 12/23 12/31 AFC W 1/6 Green Huard Date 9/9	L W W W W L L L W W IIId C	Result 10-23 6-9* 41-0 23-20 7-45 30-27 35-28 31-17 10-13 17-13 19-10 28-31* 10-20 9-20 20-9 35-30 Card Pla 8-23 Home 3-2 3-0 Result 3-20	2006 (9 Opp. CIN @ DEN SF @ ARZ @ PIT SD SEA @ STL @ MIA OAK DEN @ CLE BAL @ SD @ OAK JAX ayoff Gam @ IND Road 1-2 (0-1) 2-3 2007 (4- Opp. @ HOU	Chiefs QB Green Huard Huard Huard Huard Huard Huard Huard Huard Huard Green	Opp. QB Palmer Plummer Smith Leinart Roethlisbe Rivers Wallace Bulger Harringtor Brooks Plummer Frye McNair Rivers Walter Garrard Manning Overall 4-4 (0-1) 5-3 Opp. QB Schaub
11/10 11/17 11/24 12/1 12/8 12/15 12/22 12/28 Green Date 9/7 9/14 9/21 9/28 10/5 10/12 10/20 11/9 11/16 11/23 11/30 12/7 12/14 12/20 12/28	L 13-17 W 17-16 L 32-39 W 49-0 W 49-10 L 24-31 W 24-22 L 0-24 Home 6-2 Result W 27-14 W 41-20 W 42-14 W 17-10 W 24-23 W 40-34* W 17-10 W 38-5 W 41-20 L 19-24 W 28-24 L 27-45 W 45-17 L 20-45 W 31-3	@ SF BUF BUF SEA ARZ STL @ DEN SD OAK Road 2-6 2003 (1) PIT @ BAL DEN GB BUF CLE @ OAK BUF CLE @ OAK BUF CLE @ DEN DET @ MIN CHI	Green Green Green Green Green Green Green Green Meutral 0-0 3-3) Chiefs QB Green	Garcia Bledsoe Hasselbeck Plummer Martin Griese Brees Gannon Overall 8-8 Opp. QB Brees Maddox Carr Boller Plummer Favre Gannon Bledsoe Holcomb Kitna Mirer Brees Plummer Harrington	9/3 9/17 10/1 10/8 10/15 10/22 10/29 11/5 11/12 11/19 11/23 12/3 12/10 12/17 12/23 12/31 AFC W 1/6 Green Huard	L L W W W L L L W W W I I L L	Result 10-23 6-9* 41-0 23-20 7-45 30-27 35-28 31-17 10-13 17-13 19-10 28-31* 10-20 9-20 20-9 35-30 Card Pla 8-23 Home 3-2 3-0 Result 3-20 10-20	2006 (9 Opp. CIN @ DEN SF @ ARZ @ PIT SD SEA @ STL @ MIA OAK DEN @ CLE BAL @ SD @ OAK JAX ayoff Gam @ IND Road 1-2-(0-1) 2-3 2007 (4- Opp. @ HOU @ CHI	Chiefs QB Green Huard Huard Huard Huard Huard Huard Huard Huard Huard Green Heutral 0-0 0-0 12) Chiefs QB Huard Huard	Opp. QB Palmer Plummer Smith Leinart Roethlisbe Rivers Wallace Bulger Harringtor Brooks Plummer Frye McNair Rivers Walter Garrard Manning Overall 4-4 (0-1) 5-3 Opp. QB Schaub Grossmar
11/10 11/17 11/24 12/1 12/2 12/28 12/15 12/22 12/28 Green Date 9/7 9/14 9/21 10/20 10/26 11/9 11/16 11/23 11/30 12/7 12/14 12/20 12/28 AFC Di	L 13-17 W 17-16 L 32-39 W 49-0 W 49-10 L 24-31 W 24-22 L 0-24 Home 6-2 Result W 27-14 W 41-20 W 42-14 W 17-10 W 24-23 W 40-34* W 17-10 W 38-5 W 41-20 L 19-24 W 27-24 W 27-24 W 27-45 W 45-17 L 20-45 W 31-3 ivisional P	© SF BUF © SEA ARZ STL © DEN SD COAK Road 2-6 2003 (1) EN SD PIT OUD © BEN CLE © DET © MIN CHILD OUD OUD OUD OUD OUD OUD OUD OUD OUD OU	Green Green Green Green Green Green Green Green Meutral 0-0 3-3) Chiefs QB Green	Garcia Bledsoe Hasselbeck Plummer Martin Griese Brees Gannon Overall 8-8 Opp. QB Brees Maddox Carr Boller Plummer Favre Gannon Bledsoe Holcomb Kitna Mirer Brees Plummer Harrington Culpepper Grossman	Date 9/3 9/17 10/1 10/8 10/15 10/22 10/29 11/5 11/12 11/19 11/23 12/3 12/10 12/17 12/23 12/31 AFC W 1/6 Green Huard Date 9/9 9/16 9/23	L L W W L W W L L W W W IiId C	Result 10-23 6-9* 41-0 23-20 7-45 30-27 35-28 31-17 10-13 17-13 19-10 28-31* 10-20 9-20 20-9 35-30 Card Plate 8-23 Home 3-2 3-0 Result 3-20 10-20 13-10	Opp. CIN @ DEN SF @ ARZ @ PIT SD SEA @ STL @ MIA OAK DEN @ CLE BAL @ SD @ OAK JAX ayoff Gam @ IND Road 1-2 (0-1) 2-3 2007 (4- Opp. @ HOU @ CHI MIN	Chiefs QB Green Huard Huard Huard Huard Huard Huard Huard Huard Huard Green Heutral 0-0 0-0 12) Chiefs QB Huard Huard Huard Huard	Opp. QB Palmer Plummer Smith Leinart Roethlisbee Rivers Wallace Bulger Harrington Brooks Plummer Frye McNair Rivers Walter Garrard Manning Overall 4-4 (0-1) 5-3 Opp. QB Schaub Grossmar Holcomb
11/10 11/17 11/24 12/1 12/2 12/28 12/15 12/22 12/28 Green Date 9/7 9/14 9/21 10/20 10/26 11/9 11/16 11/23 11/30 12/7 12/14 12/20 12/28 AFC Di	L 13-17 W 17-16 L 32-39 W 49-0 W 49-10 L 24-31 W 24-22 L 0-24 Home 6-2 Result W 27-14 W 41-20 W 42-14 W 17-10 W 24-23 W 40-34* W 17-10 W 38-5 W 41-20 L 19-24 W 27-24 W 28-24 L 27-45 W 31-3 ivisional P L 31-38	@ SF BUF @ SEA ARZ STL @ DEN SD GOAK Road 2-6 2003 (1: Opp. SD PIT @ BAL DEN GB BUF CLE GOAK BUF CLE @ DET @ DET @ MIN CHI Ayoff Gamind	Green Green Green Green Green Green Green Meutral 0-0 3-3) Chiefs QB Green	Garcia Bledsoe Hasselbeck Plummer Martin Griese Brees Gannon Overall 8-8 Opp. QB Brees Maddox Carr Boller Plummer Favre Gannon Bledsoe Holcomb Kitna Mirer Brees Plummer Harrington Culpepper Grossman Manning	Date 9/3 9/17 10/1 10/8 10/15 10/22 10/29 11/5 11/12 11/19 11/23 12/3 12/10 12/17 12/23 12/31 AFC W 1/6 Green Huard Date 9/9 9/16 9/23 9/30	L L W W L W W L L L W W W IIII L L W W	Result 10-23 6-9* 41-0 23-20 7-45 30-27 35-28 31-17 10-13 17-13 19-10 28-31* 10-20 9-20 20-9 35-30 Card Pla 8-23 Home 3-2 3-0 Result 3-20 10-20 13-10 30-16	Opp. CIN @ DEN SF @ ARZ @ PIT SD SEA @ STL @ MIA OAK DEN @ CLE BAL @ SD @ OAK JAX ayoff Gam @ IND Road 1-2 (0-1) 2-3 2007 (4- @ HOU @ CHI MIN @ SD	Chiefs QB Green Huard Huard Huard Huard Huard Huard Huard Huard Huard Green Huard Green Green Green Green Green Green Green Green Huard Huard Huard Huard Huard Huard Huard Huard	Opp. QB Palmer Plummer Smith Leinart Roethlisbe Rivers Wallace Bulger Harringtor Brooks Plummer Frye McNair Rivers Walter Garrard Manning Overall 4-4 (0-1) 5-3 Opp. QB Schaub Grossmar Holcomb Rivers
11/10 11/17 11/24 12/1 12/2 12/28 12/15 12/22 12/28 Green Date 9/7 9/14 9/21 10/20 10/26 11/9 11/16 11/23 11/30 12/7 12/14 12/20 12/28 AFC Di	L 13-17 W 17-16 L 32-39 W 49-0 W 49-10 L 24-31 W 24-22 L 0-24 Home 6-2 Result W 27-14 W 41-20 W 42-14 W 17-10 W 24-23 W 40-34* W 17-10 W 38-5 W 41-20 L 19-24 W 27-24 W 27-24 W 27-45 W 45-17 L 20-45 W 31-3 ivisional P	© SF BUF © SEA ARZ STL © DEN SD © OAK Road 2-6 2003 (1) EN SD PIT HOU © BALN CLE © CIN CAN BUF CLE © DET © MIN CHI PROAD Road	Green Green Green Green Green Green Green Green Meutral 0-0 3-3) Chiefs QB Green	Garcia Bledsoe Hasselbeck Plummer Martin Griese Brees Gannon Overall 8-8 Opp. QB Brees Maddox Carr Boller Plummer Favre Gannon Bledsoe Holcomb Kitna Mirer Brees Plummer Harrington Culpepper Grossman	Date 9/3 9/17 10/1 10/8 10/15 10/22 10/29 11/5 11/12 11/19 11/23 12/3 12/10 12/17 12/23 12/31 AFC W 1/6 Green Huard Date 9/9 9/16 9/23	L L W W L W W L L L W W L L L W W L L L W W L L L W W L L L W W L L L W W L L L W W L L W W L L W W L L W W L W W L L W W L W W L L W W W L W W W L W W W L W W W L W W W L W W W L W	Result 10-23 6-9* 41-0 23-20 7-45 30-27 35-28 31-17 10-13 17-13 19-10 28-31* 10-20 9-20 20-9 35-30 Card Pli 8-23 Home 3-2 3-0 Result 3-20 10-20 13-10 30-16 7-17	Opp. CIN @ DEN SF @ ARZ @ PIT SD SEA @ STL @ MIA OAK DEN @ CLE BAL @ SD @ OAK JAX ayoff Gam @ IND Road 1-2 (0-1) 2-3 2007 (4- Opp. @ HOU @ CHI MIN	Chiefs QB Green Huard Huard Huard Huard Huard Huard Huard Huard Huard Green Heutral 0-0 0-0 12) Chiefs QB Huard Huard Huard Huard	Opp. QB Palmer Plummer Smith Leinart Roethlisbe Rivers Wallace Bulger Harringtor Brooks Plummer Frye McNair Rivers Walter Garrard Manning Overall 4-4 (0-1) 5-3 Opp. QB Schaub Grossmar Holcomb

10/21 W 12-10 @ OAK Huard Culpepper	1/2 L 10-31 OAK Cassel Campbell
11/4 L 22-33 GB Huard Favre 11/11 L 11-27 DEN Huard Cutler	AFC Wild Card Playoff Game 1/9 L 7-30 BAL Cassel Flacco
11/18 L 10-13 @ IND Croyle Manning	Home Road Neutral Overall
11/25 L 17-20 OAK Croyle Culpepper 12/2 L 10-24 SD Huard Rivers	Cassel 7-1 (0-1) 3-4 0-0 10-5 (0-1) Croyle 0-0 0-1 0-0 0-1
12/9 L 7-41 @ DEN Croyle Cutler	2011 (7-9)
12/16 L 17-26 TEN Croyle Young 12/23 L 20-25 @ DET Croyle Kitna	Date Result Opp. Chiefs QB Opp. QB
12/30 L 10-13* @ NYJ Croyle Clemens	9/11 L 7-41 BUF Cassel Fitzpatrick
Home Road Neutral Overall Huard 2-4 2-2 0-0 4-6	9/18 L 3-48 @ DET Cassel Stafford 9/25 L 17-20 @ SD Cassel Rivers
Croyle 0-2 0-4 0-0 0-6	10/2 W 22-17 MIN Cassel McNabb
2008 (2-14)	10/9 W 28-24 @ IND Cassel Painter 10/23 W 28-0 @ OAK Cassel Boller
Date Result Opp. Chiefs QB Opp. QB	10/31 W 23-20* SD Cassel Rivers
9/7 L 10-17 @ NE Croyle Brady 9/14 L 8-23 OAK Huard Russell	11/6 L 3-31 MIA Cassel Moore 11/13 L 10-17 DEN Cassel Tebow
9/21 L 14-38 @ ATL Thigpen Ryan	11/21 L 3-34 @ NE Palko Brady
9/28 W 33-19 DEN Huard Cutler 10/5 L 0-34 @ CAR Huard Delhomme	11/27 L 9-13 PIT Palko Roethlisberger 12/4 W 10-3 @ CHI Palko Hanie
10/19 L 10-34 TEN Croyle Collins	12/11 L 10-37 @NYJ Palko Sanchez
10/26 L 24-28 @ NYJ Thigpen Favre 11/2 L 27-30* TB Thigpen Garcia	12/18 W 19-14 GB Orton Rodgers 12/24 L 13-16* OAK Orton Palmer
11/9 L 19-20 @ SD Thigpen Rivers	1/1 W 7-3 @ DEN Orton Tebow
11/16 L 20-30 NO Thigpen Brees 11/23 L 31-54 BUF Thigpen Edwards	Home Road Neutral Overall Cassel 2-3 2-2 0-0 4-5
11/30 W 20-13 @ OAK Thigpen Russell	Palko 0-1 1-2 0-0 1-3
12/7 L 17-24 @ DEN Thigpen Cutler 12/14 L 21-22 SD Thigpen Rivers	Orton 1-1 1-0 0-0 2-1
12/14 L 21-22 SD Thigpen Rivers 12/21 L 31-38 MIA Thigpen Pennington	2012 (2-14)
12/28 L 6-16 @ CIN Thigpen Fitzpatrick Home Road Neutral Overall	Date Result Opp. Chiefs QB Opp. QB 9/9 L 24-40 ATL Cassel Ryan
Home Road Neutral Overall Croyle 0-1 0-1 0-0 0-2	9/9 L 24-40 ATL Cassel Ryan 9/16 L 17-35 @ BUF Cassel Fitzpatrick
Huard 1-1 0-1 0-0 1-2	9/23 W 27-24* @ NO Cassel Brees 9/30 L 20-37 SD Cassel Rivers
Thigpen 0-5 1-5 0-0 1-10	9/30 L 20-37 SD Cassel Rivers 10/7 L 6-9 BAL Cassel Flacco
Date Result Opp. Chiefs QB Opp. QB	10/14 L 10-38 @ TB Quinn Freeman 10/28 L 16-26 OAK Quinn Palmer
9/13 L 24-38 @ BAL Croyle Flacco	11/1 L 13-31 @ SD Cassel Rivers
9/20 L 10-13 OAK Cassel Russell	11/12 L 13-16* @ PIT Cassel Roethlisberger
9/20 L 10-13 OAK Cassel Russell 9/27 L 14-34 @ PHI Cassel Kolb 10/4 L 16-27 NYG Cassel Manning 10/11 L 20-26* DAL Cassel Romo	11/12 L 13-16* @ PIT Cassel Roethlisberger 11/18 L 6-28 CIN Cassel Dalton 11/25 L 9-17 DEN Quinn Manning 12/2 W 27-21 CAR Quinn Newton
9/20 L 10-13 OAK Cassel Russell 9/27 L 14-34 @ PHI Cassel Kolb 10/4 L 16-27 NYG Cassel Manning	11/12 L 13-16* @ PIT Cassel Roethlisberger 11/18 L 6-28 CIN Cassel Dalton 11/25 L 9-17 DEN Quinn Manning 12/2 W 27-21 CAR Quinn Newton 12/9 L 7-30 @ CLE Quinn Weeden
9/20 L 10-13 OAK Cassel Russell 9/27 L 14-34 @ PHI Cassel Kolb 10/4 L 16-27 NYG Cassel Manning 10/11 L 20-26* DAL Cassel Romo 10/18 W 14-6 @ WAS Cassel Campbell 10/25 L 7-37 SD Cassel Rivers 11/8 L 21-24 @ JAX Cassel Garrard	11/12 L 13-16* @ PIT Cassel Roethlisberger 11/18 L 6-28 CIN Cassel Dalton 11/25 L 9-17 DEN Quinn Manning 12/2 W 27-21 CAR Quinn Newton 12/9 L 7-30 @ CLE Quinn Weeden 12/16 L 0-15 @ OAK Quinn Palmer 12/23 L 13-20 IND Quinn Luck
9/20 L 10-13 OAK Cassel Russell 9/27 L 14-34 @ PHI Cassel Kolb 10/4 L 16-27 NYG Cassel Manning 10/11 L 20-26* DAL Cassel Romo 10/18 W 14-6 @ WAS Cassel Campbell 10/25 L 7-37 SD Cassel Rivers 11/8 L 21-24 @ JAX Cassel Garrard 11/15 W 16-10 @ OAK Cassel Russell	11/12 L 13-16* @ PIT Cassel Roethlisberger 11/18 L 6-28 CIN Cassel Dalton 11/25 L 9-17 DEN Quinn Manning 12/2 W 27-21 CAR Quinn Newton 12/9 L 7-30 @ CLE Quinn Weeden 12/16 L 0-15 @ OAK Quinn Palmer
9/20 L 10-13 OAK Cassel Russell 9/27 L 14-34 @ PHI Cassel Kolb 10/4 L 16-27 NYG Cassel Manning 10/11 L 20-26* DAL Cassel Romo 10/18 W 14-6 @ WAS Cassel Campbell 10/25 L 7-37 SD Cassel Rivers 11/8 L 21-24 @ JAX Cassel Garrard 11/15 W 16-10 @ OAK Cassel Russell 11/22 W 27-24* PIT Cassel Roethlisberger 11/29 L 14-43 @ SD Cassel Rivers	11/12 L 13-16* @ PIT Cassel Roethlisberger 11/18 L 6-28 CIN Cassel Dalton 11/25 L 9-17 DEN Quinn Manning 12/2 W 27-21 CAR Quinn Newton 12/9 L 7-30 @ CLE Quinn Weeden 12/16 L 0-15 @ OAK Quinn Palmer 12/23 L 13-20 IND Quinn Luck 12/30 L 3-38 @ DEN Quinn Manning Home Road Neutral Overall Cassel 0-4 1-3 0-0 1-7
9/20 L 10-13 OAK Cassel Russell 9/27 L 14-34 @ PHI Cassel Kolb 10/4 L 16-27 NYG Cassel Manning 10/11 L 20-26* DAL Cassel Romo 10/18 W 14-6 @ WAS Cassel Campbell 10/25 L 7-37 SD Cassel Rivers 11/8 L 21-24 @ JAX Cassel Garrard 11/15 W 16-10 @ OAK Cassel Russell 11/22 W 27-24* PIT Cassel Roethlisberger 11/29 L 14-43 @ SD Cassel Rivers 12/6 L 13-44 DEN Cassel Orton 12/13 L 10-16 BUF Cassel Fitzpatrick	11/12 L 13-16* @ PIT Cassel Roethlisberger 11/18 L 6-28 CIN Cassel Dalton 11/25 L 9-17 DEN Quinn Manning 12/2 W 27-21 CAR Quinn Newton 12/9 L 7-30 @ CLE Quinn Weeden 12/16 L 0-15 @ OAK Quinn Palmer 12/23 L 13-20 IND Quinn Luck 12/30 L 3-38 @ DEN Quinn Manning Home Road Neutral Overall Cassel 0-4 1-3 0-0 1-7 Quinn 1-3 0-4 0-0 1-7
9/20 L 10-13 OAK Cassel Russell 9/27 L 14-34 @ PHI Cassel Kolb 10/4 L 16-27 NYG Cassel Manning 10/11 L 20-26* DAL Cassel Romo 10/18 W 14-6 @ WAS Cassel Campbell 10/25 L 7-37 SD Cassel Rivers 11/8 L 21-24 @ JAX Cassel Garrard 11/15 W 16-10 @ OAK Cassel Russell 11/22 W 27-24* PIT Cassel Roethlisberger 11/29 L 14-43 @ SD Cassel Rivers 12/6 L 13-44 DEN Cassel Orton 12/13 L 10-16 BUF Cassel Fitzpatrick 12/20 L 34-41 CLE Cassel Quinn	11/12 L 13-16* @ PIT Cassel Roethlisberger 11/18 L 6-28 CIN Cassel Dalton 11/25 L 9-17 DEN Quinn Manning 12/2 W 27-21 CAR Quinn Newton 12/9 L 7-30 @ CLE Quinn Weeden 12/16 L 0-15 @ OAK Quinn Palmer 12/23 L 13-20 IND Quinn Luck 12/30 L 3-38 @ DEN Quinn Manning Home Road Neutral Overall Cassel 0-4 1-3 0-0 1-7 Quinn 1-3 0-4 0-0 1-7
9/20 L 10-13 OAK Cassel Russell 9/27 L 14-34 @ PHI Cassel Kolb 10/4 L 16-27 NYG Cassel Manning 10/11 L 20-26* DAL Cassel Romo 10/18 W 14-6 @ WAS Cassel Campbell 10/25 L 7-37 SD Cassel Rivers 11/8 L 21-24 @ JAX Cassel Garrard 11/15 W 16-10 @ OAK Cassel Russell 11/22 W 27-24* PIT Cassel Roethlisberger 11/29 L 14-43 @ SD Cassel Rivers 12/6 L 13-44 DEN Cassel Orton 12/13 L 10-16 BUF Cassel Fitzpatrick	11/12 L 13-16* @ PIT Cassel Roethlisberger 11/18 L 6-28 CIN Cassel Dalton 11/25 L 9-17 DEN Quinn Manning 12/2 W 27-21 CAR Quinn Newton 12/9 L 7-30 @ CLE Quinn Weeden 12/16 L 0-15 @ OAK Quinn Palmer 12/23 L 13-20 IND Quinn Luck 12/30 L 3-38 @ DEN Quinn Manning Home Road Neutral Overall Cassel 0-4 1-3 0-0 1-7 Quinn 1-3 0-4 0-0 1-7 2013 (11-5) Date Result Opp. Chiefs QB Opp. QB
9/20 L 10-13 OAK Cassel Russell 9/27 L 14-34 @ PHI Cassel Kolb 10/4 L 16-27 NYG Cassel Manning 10/11 L 20-26* DAL Cassel Romo 10/18 W 14-6 @ WAS Cassel Campbell 10/25 L 7-37 SD Cassel Rivers 11/8 L 21-24 @ JAX Cassel Garrard 11/15 W 16-10 @ OAK Cassel Russell 11/22 W 27-24* PIT Cassel Roethlisberger 11/29 L 14-43 @ SD Cassel Rivers 12/6 L 13-44 DEN Cassel Rivers 12/13 L 10-16 BUF Cassel Fitzpatrick 12/20 L 34-41 CLE Cassel Quinn 12/27 L 10-17 @ CIN Cassel Palmer 1/3 W 44-24 @ DEN Cassel Orton Home Road Neutral Overall	11/12 L 13-16* @ PIT Cassel Roethlisberger 11/18 L 6-28 CIN Cassel Dalton 11/25 L 9-17 DEN Quinn Manning 12/2 W 27-21 CAR Quinn Newton 12/9 L 7-30 @ CLE Quinn Weeden 12/16 L 0-15 @ OAK Quinn Palmer 12/23 L 13-20 IND Quinn Luck 12/30 L 3-38 @ DEN Quinn Manning Home Road Neutral Overall Cassel 0-4 1-3 0-0 1-7 Quinn 1-3 0-4 0-0 1-7 2013 (11-5) Date Result Opp. Chiefs QB Opp. QB 9/8 W 28-2 @ JAX Smith Gabbert 9/15 W 17-16 DAL Smith Romo
9/20 L 10-13 OAK Cassel Russell 9/27 L 14-34 @ PHI Cassel Kolb 10/4 L 16-27 NYG Cassel Manning 10/11 L 20-26* DAL Cassel Romo 10/18 W 14-6 @ WAS Cassel Campbell 10/25 L 7-37 SD Cassel Rivers 11/8 L 21-24 @ JAX Cassel Garrard 11/15 W 16-10 @ OAK Cassel Russell 11/22 W 27-24* PIT Cassel Roethlisberger 11/29 L 14-43 @ SD Cassel Rivers 12/6 L 13-44 DEN Cassel Rivers 12/13 L 10-16 BUF Cassel Fitzpatrick 12/20 L 34-41 CLE Cassel Quinn 12/27 L 10-17 @ CIN Cassel Palmer 1/3 W 44-24 @ DEN Cassel Orton	11/12 L 13-16* @ PIT Cassel Roethlisberger 11/18 L 6-28 CIN Cassel Dalton 11/25 L 9-17 DEN Quinn Manning 12/2 W 27-21 CAR Quinn Newton 12/9 L 7-30 @ CLE Quinn Weeden 12/16 L 0-15 @ OAK Quinn Palmer 12/23 L 13-20 IND Quinn Luck 12/30 L 3-38 @ DEN Quinn Manning Home Road Neutral Overall Cassel 0-4 1-3 0-0 1-7 Quinn 1-3 0-4 0-0 1-7 2013 (11-5) Date Result Opp. Chiefs QB Opp. QB 9/8 W 28-2 @ JAX Smith Gabbert
9/20 L 10-13 OAK Cassel Russell 9/27 L 14-34 @ PHI Cassel Kolb 10/4 L 16-27 NYG Cassel Manning 10/11 L 20-26* DAL Cassel Romo 10/18 W 14-6 @ WAS Cassel Campbell 10/25 L 7-37 SD Cassel Rivers 11/8 L 21-24 @ JAX Cassel Garrard 11/15 W 16-10 @ OAK Cassel Russell 11/22 W 27-24* PIT Cassel Roethlisberger 11/29 L 14-43 @ SD Cassel Rivers 12/6 L 13-44 DEN Cassel Rivers 12/6 L 13-44 DEN Cassel Orton 12/13 L 10-16 BUF Cassel Fitzpatrick 12/20 L 34-41 CLE Cassel Quinn 12/27 L 10-17 @ CIN Cassel Palmer 1/3 W 44-24 @ DEN Cassel Orton Home Road Neutral Overall Cassel 1-7 3-4 0-0 4-11	11/12 L 13-16* @ PIT Cassel Roethlisberger 11/18 L 6-28 CIN Cassel Dalton 11/25 L 9-17 DEN Quinn Manning 12/2 W 27-21 CAR Quinn Newton 12/9 L 7-30 @ CLE Quinn Weeden 12/16 L 0-15 @ OAK Quinn Palmer 12/23 L 13-20 IND Quinn Luck 12/30 L 3-38 @ DEN Quinn Manning Home Road Neutral Overall Cassel 0-4 1-3 0-0 1-7 Quinn 1-3 0-4 0-0 1-7 2013 (11-5) Date Result Opp. Chiefs QB Opp. QB 9/8 W 28-2 @ JAX Smith Gabbert 9/15 W 17-16 DA
9/20 L 10-13 OAK Cassel Russell 9/27 L 14-34 @ PHI Cassel Kolb 10/4 L 16-27 NYG Cassel Manning 10/11 L 20-26* DAL Cassel Romo 10/18 W 14-6 @ WAS Cassel Campbell 10/25 L 7-37 SD Cassel Rivers 11/8 L 21-24 @ JAX Cassel Garrard 11/15 W 16-10 @ OAK Cassel Russell 11/22 W 27-24* PIT Cassel Roethlisberger 11/29 L 14-43 @ SD Cassel Rivers 12/6 L 13-44 DEN Cassel Rivers 12/13 L 10-16 BUF Cassel Fitzpatrick 12/20 L 34-41 CLE Cassel Quinn 12/27 L 10-17 @ CIN Cassel Palmer 1/3 W 44-24 @ DEN Cassel Orton Home Road Neutral Overall Cassel 1-7 3-4 0-0 4-11 Croyle 0-0 0-1 0-0 0-1	11/12 L 13-16* @ PIT Cassel Roethlisberger 11/18 L 6-28 CIN Cassel Dalton 11/25 L 9-17 DEN Quinn Manning 12/2 W 27-21 CAR Quinn Newton 12/9 L 7-30 @ CLE Quinn Weeden 12/16 L 0-15 @ OAK Quinn Palmer 12/23 L 13-20 IND Quinn Luck 12/30 L 3-38 @ DEN Quinn Manning Home Road Neutral Overall Cassel 0-4 1-3 0-0 1-7 Quinn 1-3 0-4 0-0 1-7 2013 (11-5) Date Result Opp. Chiefs QB Opp. QB 9/8 W 28-2 @ JAX Smith Gabbert 9/15 W 17-16
9/20 L 10-13 OAK Cassel Russell 9/27 L 14-34 @ PHI Cassel Kolb 10/4 L 16-27 NYG Cassel Manning 10/11 L 20-26* DAL Cassel Romo 10/18 W 14-6 @ WAS Cassel Campbell 10/25 L 7-37 SD Cassel Rivers 11/8 L 21-24 @ JAX Cassel Garrard 11/15 W 16-10 @ OAK Cassel Russell 11/22 W 27-24* PIT Cassel Roethlisberger 11/29 L 14-43 @ SD Cassel Rivers 12/6 L 13-44 DEN Cassel Rivers 12/6 L 13-44 DEN Cassel Fitzpatrick 12/20 L 34-41 CLE Cassel Quinn 12/27 L 10-17 @ CIN Cassel Palmer 1/3 W 44-24 @ DEN Cassel Orton Home Road Neutral Overall Cassel 1-7 3-4 0-0 4-11 Croyle 0-0 0-1 0-0 0-1 2010 (10-6) Date Result Opp. Chiefs QB Opp. QB 9/13 W 21-14 SD Cassel Rivers	11/12
9/20 L 10-13 OAK Cassel Russell 9/27 L 14-34 @ PHI Cassel Kolb 10/4 L 16-27 NYG Cassel Manning 10/11 L 20-26* DAL Cassel Romo 10/18 W 14-6 @ WAS Cassel Campbell 10/25 L 7-37 SD Cassel Rivers 11/8 L 21-24 @ JAX Cassel Garrard 11/15 W 16-10 @ OAK Cassel Russell 11/22 W 27-24* PIT Cassel Roethlisberger 11/29 L 14-43 @ SD Cassel Rivers 12/6 L 13-44 DEN Cassel Orton 12/13 L 10-16 BUF Cassel Fitzpatrick 12/20 L 34-41 CLE Cassel Quinn 12/27 L 10-17 @ CIN Cassel Palmer 1/3 W 44-24 @ DEN Cassel Orton Home Road Neutral Overall Cassel 1-7 3-4 0-0 4-11 Croyle 0-0 0-1 0-0 0-1 2010 (10-6) Date Result Opp. Chiefs QB Opp. QB	11/12
9/20 L 10-13 OAK Cassel Russell 9/27 L 14-34 @ PHI Cassel Kolb 10/4 L 16-27 NYG Cassel Manning 10/11 L 20-26* DAL Cassel Romo 10/18 W 14-6 @ WAS Cassel Campbell 10/25 L 7-37 SD Cassel Rivers 11/8 L 21-24 @ JAX Cassel Garrard 11/15 W 16-10 @ OAK Cassel Russell 11/22 W 27-24* PIT Cassel Roethlisberger 11/29 L 14-43 @ SD Cassel Rivers 12/6 L 13-44 DEN Cassel Orton 12/13 L 10-16 BUF Cassel Fitzpatrick 12/20 L 34-41 CLE Cassel Quinn 12/27 L 10-17 @ CIN Cassel Palmer 1/3 W 44-24 @ DEN Cassel Orton Home Road Neutral Overall Cassel 1-7 3-4 0-0 4-11 Croyle 0-0 0-1 0-0 0-1 2010 (10-6) Date Result Opp. Chiefs QB Opp. QB 9/13 W 21-14 SD Cassel Wallace 9/26 W 31-10 SF Cassel Smith 10/10 L 9-19 @ IND Cassel Manning	11/12 L 13-16* @ PIT Cassel Roethlisberger 11/18 L 6-28 CIN Cassel Dalton 11/18 L 6-28 CIN Cassel Dalton 11/125 L 9-17 DEN Quinn Manning 12/2 W 27-21 CAR Quinn Newton 12/9 L 7-30 @ CLE Quinn Weeden 12/16 L 0-15 @ OAK Quinn Palmer 12/23 L 13-20 IND Quinn Luck 12/30 L 3-38 @ DEN Quinn Luck 12/30 L 3-38 @ DEN Quinn Manning Home Road Neutral Overall Cassel 0-4 1-3 0-0 1-7 Quinn 1-3 0-4 0-0 1-7 Date Result Opp. Chiefs QB Opp. QB <tr< td=""></tr<>
9/20 L 10-13 OAK Cassel Russell 9/27 L 14-34 @ PHI Cassel Kolb 10/4 L 16-27 NYG Cassel Manning 10/11 L 20-26* DAL Cassel Romo 10/18 W 14-6 @ WAS Cassel Campbell 10/25 L 7-37 SD Cassel Rivers 11/8 L 21-24 @ JAX Cassel Garrard 11/15 W 16-10 @ OAK Cassel Russell 11/22 W 27-24* PIT Cassel Roethlisberger 11/29 L 14-43 @ SD Cassel Rivers 12/6 L 13-44 DEN Cassel Orton 12/13 L 10-16 BUF Cassel Fitzpatrick 12/20 L 34-41 CLE Cassel Quinn 12/27 L 10-17 @ CIN Cassel Palmer 1/3 W 44-24 @ DEN Cassel Orton Home Road Neutral Overall Cassel 1-7 3-4 0-0 4-11 Croyle 0-0 0-1 0-0 0-1 2010 (10-6) Date Result Opp. Chiefs QB Opp. QB 9/13 W 21-14 SD Cassel Rivers 9/19 W 16-14 @ CLE Cassel Wallace 9/26 W 31-10 SF Cassel Smith	11/12
9/20 L 10-13 OAK Cassel Russell 9/27 L 14-34 @ PHI Cassel Kolb 10/4 L 16-27 NYG Cassel Manning 10/11 L 20-26* DAL Cassel Romo 10/18 W 14-6 @ WAS Cassel Campbell 10/25 L 7-37 SD Cassel Rivers 11/8 L 21-24 @ JAX Cassel Garrard 11/15 W 16-10 @ OAK Cassel Russell 11/22 W 27-24* PIT Cassel Roethlisberger 11/29 L 14-43 @ SD Cassel Rivers 12/6 L 13-44 DEN Cassel Rivers 12/6 L 13-44 DEN Cassel Orton 12/13 L 10-16 BUF Cassel Fitzpatrick 12/20 L 34-41 CLE Cassel Quinn 12/27 L 10-17 @ CIN Cassel Palmer 1/3 W 44-24 @ DEN Cassel Orton Home Road Neutral Overall Cassel 1-7 3-4 0-0 4-11 Croyle 0-0 0-1 0-0 0-1 2010 (10-6) Date Result Opp. Chiefs QB Opp. QB 9/13 W 21-14 @ CLE Cassel Wallace 9/26 W 31-10 SF Cassel Smith 10/10 L 9-19 @ IND Cassel Schaub 10/24 W 42-20 JAX Cassel Garrard 10/31 W 13-10* BUF Cassel Fitzpatrick	11/12 L 13-16* @ PIT Cassel Roethlisberger 11/18 L 6-28 CIN Cassel Dalton 11/25 L 9-17 DEN Quinn Manning 12/2 W 27-21 CAR Quinn Newton 12/9 L 7-30 @ CLE Quinn Weeden 12/16 L 0-15 @ OAK Quinn Palmer 12/23 L 13-20 IND Quinn Luck 12/30 L 3-38 @ DEN Quinn Manning Home Road Neutral Overall Overall Cassel 0-4 1-3 0-0 1-7 Quinn 1-3 0-4 0-0 1-7 Quinn 1-3
9/20 L 10-13 OAK Cassel Russell 9/27 L 14-34 @ PHI Cassel Kolb 10/4 L 16-27 NYG Cassel Manning 10/11 L 20-26* DAL Cassel Romo 10/18 W 14-6 @ WAS Cassel Campbell 10/25 L 7-37 SD Cassel Rivers 11/8 L 21-24 @ JAX Cassel Garrard 11/15 W 16-10 @ OAK Cassel Russell 11/122 W 27-24* PIT Cassel Roethlisberger 11/29 L 14-43 @ SD Cassel Rivers 12/6 L 13-44 DEN Cassel Orton 12/13 L 10-16 BUF Cassel Fitzpatrick 12/20 L 34-41 CLE Cassel Quinn 12/27 L 10-17 @ CIN Cassel Palmer 1/3 W 44-24 @ DEN Cassel Orton Home Road Neutral Overall Cassel 1-7 3-4 0-0 4-11 Croyle 0-0 0-1 0-0 0-1 2010 (10-6) Date Result Opp. Chiefs QB Opp. QB 9/13 W 21-14 SD Cassel Smith 10/10 L 9-19 @ IND Cassel Schaub 10/24 W 42-20 JAX Cassel Garrard 10/31 W 13-10* BUF Cassel Fitzpatrick 11/7 L 20-23* @ OAK Cassel Campbell	11/12 L 13-16* @ PIT Cassel Roethlisberger 11/18 L 6-28 CIN Cassel Dalton 11/25 L 9-17 DEN Quinn Manning 12/2 W 27-21 CAR Quinn Newton 12/9 L 7-30 @ CLE Quinn Weeden 12/16 L 0-15 @ OAK Quinn Palmer 12/23 L 13-20 IND Quinn Luck 12/30 L 3-38 @ DEN Quinn Manning Home Road Neutral Overall Cassel 0-4 1-3 0-0 1-7 Quinn 1-3 0-4 0-0 1-7 Quinn 1-3 0-4 0-0 1-7 Quinn 1-3 0-4 0-0 1-7 Quinn 1-4 1-7 1-7 Quinn 1-7 1-7 Quinn </td
9/20 L 10-13 OAK Cassel Russell 9/27 L 14-34 @ PHI Cassel Kolb 10/4 L 16-27 NYG Cassel Manning 10/11 L 20-26* DAL Cassel Romo 10/18 W 14-6 @ WAS Cassel Campbell 10/25 L 7-37 SD Cassel Rivers 11/8 L 21-24 @ JAX Cassel Garrard 11/15 W 16-10 @ OAK Cassel Russell 11/22 W 27-24* PIT Cassel Rivers 11/29 L 14-43 @ SD Cassel Rivers 12/6 L 13-44 DEN Cassel Orton 12/13 L 10-16 BUF Cassel Fitzpatrick 12/20 L 34-41 CLE Cassel Quinn 12/27 L 10-17 @ CIN Cassel Palmer 1/3 W 44-24 @ DEN Cassel Orton Home Road Neutral Overall Cassel 1-7 3-4 0-0 4-11 Croyle 0-0 0-1 0-0 0-1 2010 (10-6) Date Result Opp. Chiefs QB Opp. QB 9/13 W 21-14 SD Cassel Smith 10/10 L 9-19 @ IND Cassel Smith 10/10 L 9-19 @ IND Cassel Schaub 10/24 W 42-20 JAX Cassel Garrard 10/31 W 13-10* BUF Cassel Fitzpatrick 11/7 L 20-23* @ OAK Cassel Campbell 11/14 L 29-49 @ DEN Cassel Orton 11/21 W 31-13 ARI Cassel Anderson	11/12
9/20 L 10-13 OAK Cassel Russell 9/27 L 14-34 @ PHI Cassel Kolb 10/4 L 16-27 NYG Cassel Manning 10/11 L 20-26* DAL Cassel Romo 10/18 W 14-6 @ WAS Cassel Campbell 10/25 L 7-37 SD Cassel Rivers 11/8 L 21-24 @ JAX Cassel Garrard 11/15 W 16-10 @ OAK Cassel Russell 11/22 W 27-24* PIT Cassel Rivers 11/29 L 14-43 @ SD Cassel Rivers 12/6 L 13-44 DEN Cassel Orton 12/13 L 10-16 BUF Cassel Fitzpatrick 12/20 L 34-41 CLE Cassel Quinn 12/27 L 10-17 @ CIN Cassel Palmer 1/3 W 44-24 @ DEN Cassel Orton Home Road Neutral Overall Cassel 1-7 3-4 0-0 4-11 Croyle 0-0 0-1 0-0 0-1 2010 (10-6) Date Result Opp. Chiefs QB Opp. QB 9/13 W 21-14 SD Cassel Smith 10/10 L 9-19 @ IND Cassel Smith 10/10 L 9-19 @ IND Cassel Schaub 10/24 W 42-20 JAX Cassel Garrard 10/31 W 13-10* BUF Cassel Fitzpatrick 11/7 L 20-23* @ OAK Cassel Campbell 11/14 L 29-49 @ DEN Cassel Orton 11/21 W 31-13 ARI Cassel Anderson 11/28 W 42-24 @ SEA Cassel Hasselbeck	11/12
9/20 L 10-13 OAK Cassel Russell 9/27 L 14-34 @ PHI Cassel Kolb 10/4 L 16-27 NYG Cassel Manning 10/11 L 20-26* DAL Cassel Romo 10/18 W 14-6 @ WAS Cassel Campbell 10/25 L 7-37 SD Cassel Rivers 11/8 L 21-24 @ JAX Cassel Russell 11/15 W 16-10 @ OAK Cassel Russell 11/15 W 27-24* PIT Cassel Roethlisberger 11/29 L 14-43 @ SD Cassel Rivers 12/6 L 13-44 DEN Cassel Orton 12/13 L 10-16 BUF Cassel Fitzpatrick 12/20 L 34-41 CLE Cassel Quinn 12/27 L 10-17 @ CIN Cassel Palmer 1/3 W 44-24 @ DEN Cassel Orton Home Road Neutral Overall Cassel 1-7 3-4 0-0 4-11 Croyle 0-0 0-1 0-0 0-1 2010 (10-6) Date Result Opp. Chiefs QB Opp. QB 9/13 W 21-14 SD Cassel Wallace 9/26 W 31-10 SF Cassel Smith 10/10 L 9-19 @ IND Cassel Schaub 10/17 L 31-35 @ HOU Cassel Schaub 10/24 W 42-20 JAX Cassel Garrard 10/31 W 13-10* BUF Cassel Fitzpatrick 11/7 L 20-23* @ OAK Cassel Campbell 11/14 L 29-49 @ DEN Cassel Orton 11/21 W 31-13 ARI Cassel Anderson 11/28 W 42-24 @ SEA Cassel Hasselbeck 12/5 W 10-6 DEN Cassel Orton 11/21 L 0-31 @ SD Croyle Rivers	11/12
9/20 L 10-13 OAK Cassel Russell 9/27 L 14-34 @ PHI Cassel Kolb 10/4 L 16-27 NYG Cassel Manning 10/11 L 20-26* DAL Cassel Romo 10/18 W 14-6 @ WAS Cassel Campbell 10/25 L 7-37 SD Cassel Rivers 11/8 L 21-24 @ JAX Cassel Garrard 11/15 W 16-10 @ OAK Cassel Russell 11/22 W 27-24* PIT Cassel Roethlisberger 11/29 L 14-43 @ SD Cassel Rivers 12/6 L 13-44 DEN Cassel Orton 12/13 L 10-16 BUF Cassel Fitzpatrick 12/20 L 34-41 CLE Cassel Quinn 12/27 L 10-17 @ CIN Cassel Palmer 1/3 W 44-24 @ DEN Cassel Orton Home Road Neutral Overall Cassel 1-7 3-4 0-0 4-11 Croyle 0-0 0-1 0-0 0-1 2010 (10-6) Date Result Opp. Chiefs QB Opp. QB 9/13 W 21-14 SD Cassel Wallace 9/26 W 31-10 SF Cassel Smith 10/10 L 9-19 @ IND Cassel Schaub 10/17 L 31-35 @ HOU Cassel Schaub 10/24 W 42-20 JAX Cassel Garrard 10/31 W 13-10* BUF Cassel Fitzpatrick 11/7 L 20-23* @ OAK Cassel Campbell 11/21 W 31-13 ARI Cassel Anderson 11/28 W 42-24 @ SEA Cassel Hasselbeck 12/5 W 10-6 DEN Cassel Orton	11/12

			2014 (9)-7)	
Date		Result	Орр.	Chiefs QB	Opp. QB
9/7	L	10-26	TEN	Smith	Locker
9/14	L	17-24	@ DEN	Smith	Manning
9/21		34-15	@ MIA	Smith	Tannehill
9/29		41-14	NE	Smith	Brady
10/5	L	17-22	@ SF	Smith	Kaepernick
10/19		23-20	@ SD	Smith	Rivers
10/26		34-7	STL	Smith	Davis
11/2		24-10	NYJ	Smith	Vick
11/9		17-13 24-20	@ BUF	Smith	Orton Wilson
11/16 11/20	L	20-24	SEA @ OAK	Smith Smith	Carr
11/20	L	16-29	DEN	Smith	Manning
12/7	Ĺ	14-17	@ ARI	Smith	Stanton
12/14		31-13	OAK	Smith	Carr
12/21	L	12-20	@ PIT	Smith	Roethlisberge
12/28		19-7	SD	Daniel	Rivers
12/20	٧ ٧	Home	Road	Neutral	Overall
Smith		5-2	3-5	0-0	8-7
Daniel		1-0	0-0	0-0	1-0
			2015 (11	1-5)	
Date		Result	Орр.	Chiefs QB	- 1.1.
9/13	W	27-20	HOU	Smith	Hoyer
9/17	L	24-31	DEN	Smith	Manning
9/28	L	28-38	@ GB	Smith	Rodgers
10/4	L	21-36	@ CIN	Smith	Dalton
10/11	L	17-18	CHI	Smith	Cutler
10/18	L	10-16	@ MIN	Smith	Bridgewater
10/25		23-13	PIT	Smith	Jones
11/1		45-10	DET	Smith	Stafford
11/15		29-13	@ DEN	Smith	Manning
11/22		33-3	@ SD	Smith	Rivers
11/29		30-22	BUF	Smith	Taylor
12/6		34-20	@ OAK	Smith	Carr
12/13		10-3	SD	Smith	Rivers
12/20 12/27		34-14 17-13	@ BAL CLE	Smith Smith	Clausen Manziel
1/3/16		23-17	OAK	Smith	Carr
			ayoff Gam		Odii
1/9		30-0	@ HOU	Smith	Hoyer
1/16	ivisi L		ayoff Gam		Produ
1/10	_	20-27 Home	@ NE Road	Smith Neutral	Brady Overall
Smith		6-2	5-3 (1-		11-5 (1-1)
	- u- !!		2016	(12-4)	
Date		Result	Орр.	Chiefs QB	Орр. QB
9/11	W		SD	Smith	Rivers
9/18	L	12-19	@ HOU	Smith	Osweiler
9/25		24-3	NYJ	Smith	Fitzpatrick
10/2	L	14-43	@ PIT	Smith	Roethlisberge
10/16		26-10	@ OAK	Smith	Carr
10/23		27-21	NO	Smith	Brees
10/30		30-14	IND	Smith	Luck
11/6	W		JAX	Foles	Bortles
11/13		20-17	@ CAR	Smith	Newton
11/20	L	19-17	TB	Smith	Winston
11/27		30-27	@ DEN	Smith	Siemian
12/4		29-28	@ ATL	Smith	Ryan
12/8		21-13	OAK	Smith	Carr
12/18	L	17-19	TEN	Smith	Mariota
12/25	W	33-10	DEN	Smith	Siemian
1/1/17 AFC D i		37-27 ional Pla	SD ayoff Gam	Smith	Rivers
1/15/17		18-16	PIT	e Smith	Roethlisberge
., 10/1/	_	Home	Road	Neutral	Overall
Smith		5-2	6-2	0-0	11-4 (0-1)
					(* 1)
,,,	D -			EY	. a utima a
#,	нер	nacemer	nt Games	* O1	vertime

Replacement Games (Postseason Record)

* Overtime ** Double Overtime

ALL-TIME DRAFTS



Boldface Indicates an Eventual Regular Starter

-	"	-	

1	QB	Parick Mahomes II	10	Texas Tech
2	DL	Tanoh Kpassagnon	59	Villanova
3	RB	Kareem Hunt	86	Toledo
4	WR	Jehu Chesson	139	Michigan
5	LB	Ukeme Eligwe	183	Georgia Southern
6	DB	Leon McQuay III	218	USC
_	1 1 2	C 1 1 1 1071	1	111/1 (1.1.1.1.1.1.1.1.1.1.1.1.1.1.1.1.1.1.1

Traded its first-round pick (27th overall), a third-round pick (91st overall) and a 2018 first-round pick to Buffalo in exchange for a first-round pick (Mahomes). Traded its third-round compensatory selection (104th overall), its fourth-round pick (86th overall) and its final pick in the seventh-round (245th overall) for a third-round pick (Hunt). Obtained the 183rd pick (Eligwe) from New England in TE James O'Shaugnessy trade. Traded two fifth-round picks (170 and 180 overall) for a fourth-round pick (Chesson).

2016

1		To San Francisco in f	irst-roı	und trade.
2	DL	Chris Jones	37	Mississippi State
3	CB	KeiVarae Russell	74	Notre Dame
4a	OL	Parker Ehinger	105	Cincinnati
4b	DB	Eric Murray	106	Minnesota
4c	WR	Demarcus Robinson	126	Florida
5a	QB	Kevin Hogan	162	Stanford
5b	RB	Tyreek Hill	165	West Alabama
6a	DB	D.J. White	178	Georgia Tech
6b	LB	Dadi Nicolas	203	Virginia Tech
		st-round pick (28th ove		
		for a second-round p		
		ger) and a sixth-round		
		und pick (249th overa		
		third-round pick (Russ		
١.	,	om Tampa Bay in exch	ange	for a second-round
pick	(59th c	overall).		

2015

1 2	CB C	Marcus Peters Mitch Morse	18 49	Washington Missouri
3a	WR	Chris Conley	76	Georgia
3b	CB	Steven Nelson	98	Oregon State
4	LB	Ramik Wilson	118	Georgia
5a	LB	D.J. Alexander	172	Oregon State
5b	TE	James O'Shaughnessy	173	Illinois State
6	DL	Rakeem Nunez-Roches	217	Southern Mississippi
7	WR	Da'Ron Brown	233	Northern Illinois
Sen	t origin	al third-round (80th	overall)	pick and sixth-
rour	nd (193i	rd overall) pick to Mi	innesota	in exchange for
Min	nesota's	third round pick (Co	nley). P	icks 3b (Nelson),
		er), 5b (O'Shaughnesensatory selections for		

2014

1	LB	Dee Ford		23		Au	burn
3	CB	Phillip Gain	es	87			Rice
4	RB/	WR De'Anthony	Thomas	124		Or	egon
5	QB	Aaron Murra	ay	163		Ge	orgia
6a	G	Zach Fulto	n	193	Ter	nne	ssee
6b	Т	Laurent Duv	ernay-Tardi	if200		M	cGill
Sen	t a	second-round	selection	(56th	overall)	to	San

Sent a second-round selection (56th overall) to San Francisco in the 2013 QB Alex Smith trade. Obtained Dallas' sixth-round selection (Fulton) in the 2013 LB Edgar Jones trade. Sent seventh-round pick (238th overall) to Dallas as part of the 2013 Jones trade.

2013

Т	Eric Fisher	1 Central Michigan

3a 3b	TE RB	Travis Kelce Knile Davis	63 96	Cincinnati Arkansas
4	LB	Nico Johnson	99	Alabama
5	DB	Sanders Commings	134	Georgia
6a	OL	Eric Kush	170	California (Pa.)
6b	FB	Braden Wilson	204	Kansas State
7	LB	Mike Catapano	207	Princeton
Fra and	ncisco	econd-round selection in the 2013 QB Alex Sm ilson) were compensato es.	ith trade	e. Picks 3b (Davis)

	2012							
1	DT	Dontari Poe	11	Memphis				
2	OL	Jeff Allen	44	Illinois				
3	OL	Donald Stephenson	74	Oklahoma				
4	WR	Devon Wylie	107	Fresno State				
5	DB	De'Quan Menzie	146	Alabama				
6	RB	Cyrus Gray	182	Texas A&M				
7a	DT	Jerome Long	218	San Diego State				
7b	WR	Junior Hemingway	238	Michigan				
Obt	ained a	seventh-round selection	on (Hem	ningway) from New				
Eng	gland in	the 2010 S Jarrad Pag	ge trade					

2011

1 2 3a 3b	WR OL LB DL	Jonathan Baldwin Rodney Hudson Justin Houston Allen Bailey	26 55 70 86	Pittsburgh Florida State Georgia Miami
4	CB	Jalil Brown	118	Colorado
5a	QB	Ricky Stanzi	135	lowa
5b	LB	Gabé Miller	140	Oregon State
6	DL	Jerrell Powe	199	Mississippi
7	FB	Shane Bannon	223	Yale

Sent original first-round pick (21st overall) to Cleveland in exchange for Cleveland's first-round pick (Baldwin) and Cleveland's third-round pick (Houston). The first-round pick became the 26th overall when Baltimore passed on its selection. Obtained a fifth-round selection (Stanzi) from Tampa Bay in the 2010 DE Alex Magee trade. Obtained Detroit's fifth-round pick (Miller) via NFL ruling in favor of the Chiefs. Pick 6 (Powe) was a compensatory selection for 2010 free agent losses.

2010

		2010		
Tennessee	5	Eric Berry	S	1
Mississippi	36	Dexter McCluster	WR	2a
Alabama	50	Javier Arenas	CB	2b
Ilinois	68	Jon Asamoah	G/C	3a
lowa	93	Tony Moeaki	TE	3b
	ound trade.	To Houston in third-		4
Mississippi	136	Kendrick Lewis	DB	5a
Troy	142	Cameron Sheffield	LB	5b
nan and í	G Andy Aller	To Miami in 2009 C/		6
		G/T Ikechuku Nduke		

To Miami in 2009 seventh-round trade.

Obtained a second-round selection (Arenas) from Atlanta in the 2009 TE Tony Gonzalez trade. Obtained Houston's third-round selection (Moeaki) in exchange for the Chiefs fourth (102nd overall) and fifth-round (144th overall) selections. Obtained a fifth-round selection (Sheffield) from Miami in the 2009 QB Tyler Thigpen trade. Obtained Carolina's fifth-round selection (144th overall) in the 2009 DT Tank Tyler trade. Sent a sixth-round selection (173rd overall) to Miami in the 2009 trade for C/G Andy Alleman and G/T Ikechuku Ndukwe. Sent a seventh-round selection (212th overall) to Miami in exchange for Miami's seventh-round pick (O'Connell) in 2009.

2009

1	DE	Tyson Jackson	3	Louisiana State
2		To New England in	2009	
		QB Matt Cassel/LB	Mike Vra	abel trade.
3	DE	Alex Magee	67	Purdue

S/CB	Donald Washington	102	Ohio State	
Τ	Colin Brown	139	Missouri	
WR	Quinten Lawrence	175	McNeese State	
RB	Javarris Williams	212	Tennessee State	
TE	Jake O'Connell	237	Miami (OH)	
K	Ryan Succop	256	South Carolina	
in the 2009 QB Matt Cassel/LB Mike Vrabel trade. Obtained				
the Chiefs seventh-round pick in 2010. Miami obtained that				
selection in a trade with Carolina. Pick 7c (Succop) was a				
compensatory selection for 2008 free agent losses.				
	T WR RB TE K t a seco ne 2009 mi's sev Chiefs section in	T Colin Brown WR Quinten Lawrence RB Javarris Williams TE Jake O'Connell K Ryan Succop ta second-round selection (34 the 2009 QB Matt Cassel/LB M mi's seventh-round selection (Chiefs seventh-round pick in the section in a trade with Carolina	T Colin Brown 139 WR Quinten Lawrence 175 RB Javarris Williams 212 TE Jake O'Connell 237 K Ryan Succop 256 t a second-round selection (34th over the 2009 QB Matt Cassel/LB Mike Vrall mi's seventh-round selection (O'Conn Chiefs seventh-round pick in 2010. Nection in a trade with Carolina. Pick 5	

	2008						
1a	DT	Glenn Dorsey	5	Louisiana State			
1b	T	Branden Albert	15	Virginia			
2	CB	Brandon Flowers	35	Virginia Tech			
3a	RB	Jamaal Charles	73	Texas			
3b	TE	Brad Cottam	76	Tennessee			
3c	S	DaJuan Morgan	82	North Carolina St.			
4	WR	Will Franklin	105	Missouri			
5	СВ	Brandon Carr	140	Grand Valley St.			
6a	T	Barry Richardson	170	Clemson			
6b	WR		182	Utah St.			
7a	DE	Brian Johnston	210	Gradner-Webb			
7b	TE .	Michael Merritt	239	Central Florida			
		Minnesota's first-round					
		round selections (Charle					
		ection (Robinson) in the					
		kth-round selection (187					
		DE Jared Allen trade,					
		07 RB Michael Bennett					
		d selection (Albert) and					
(Co	ttam)	in exchange for first-	round	pick (17th overall)			
	obtained in 2008 DT Jared Allen trade, original third-round						
		overall) and a fifth-rour					
		ned from Miami in the 20					
		the N.Y. Giants seventh-		selection (Merritt) in			
the	2007	K Lawrence Tynes trade) .				

	2007				
1	WR	Dwayne Bowe	23		
2	DE	Turk McBride	54	Tennessee	
3a	DT	Tank Tyler	82 N	North Carolina St.	
3b		To St. Louis in 200	7 WR Da	nte Hall trade.	
4		To New Orleans in 2	006 RB M	ichael Bennett trade.	
5a	RB	Kolby Smith	148	Louisville	
5b	K	Justin Medlock	160	UCLA	
6	Т	Herb Taylor	196	TCU	
7	TE	Michael Allan	231	Whitworth	
		St. Louis' third-round			
rou	nd se	lection (Smith) in the	2007 WF	R Dante Hall trade	
in e	in exchange for Hall and the Chiefs third-round pick (84th				
ove	rall).	Sent a fourth-round p	ick (123r	d overall) to New	
Orle	eans i	n the 2006 RB Michael	Bennett	trade.	

	2006					
1	DE	Tamba Hali	20	Penn State		
2	S	Bernard Pollard	54	Purdue		
3	QB	Brodie Croyle	85	Alabama		
4		To N.Y. Jets in com	pensation	for Herm Edwards.		
5	CB	Marcus Maxey	154	Miami (Fla.)		
6a	G	Tre Stallings	186	Mississippi		
6b	WR	Jeff Webb	190	San Diego State		
7	S	Jarrad Page	228	UCLA		
	Sent fourth-round pick (117th overall) to the N.Y. Jets in					
compensation for head coach Herm Edwards. Obtained						
Dal	Dallas' sixth-round pick (Stallings) in the 2005 LB Scott					
Fuji	ta trac	le.				

		2005		
1	LB	Derrick Johnson	15	Texas
2		To Miami in 2005 CE	Patrick	Surtain trade.
3a		To Philadelphia in 20	04 T Joh	n Welbourn trade.
3b	Р	Dustin Colquitt	99	Tennessee
4	WR	Craphonso Thorpe	116	Florida State
5a	LB	Boomer Grigsby	138	Illinois State
5b		To Tennessee in 200	5 DE Ca	rlos Hall trade.

exc a fif pick	hange fo th-round c (77th c	Alphonso Hodge Will Svitek Khari Long James Kilian Jeremy Parquet B Patrick Surtain and or the Chiefs second- is election (162nd ove overall) to Philadelph 3b (Colquitt) was a	round pick erall). Sent ia in 2004	(46th overall) and original third-round T John Welbourn
a fi Obt pick Sub Pat	fth-round ained a (Long) osequent rick Surt	Tennessee in 2005 Df d selection (Hodge) fifth-round pick (162) from Green Bay in 2 tly sent that fifth-rour ain trade. Obtained a Bay in 2003 CB Dero	in 2004 t nd overall) 2004 DE R nd pick to seventh-ro	trade with Detroit. and a sixth-round -Kal Truluck trade. Miami in 2005 CB und pick (Parquet)

		200	4			
1		To Detroit in first-ro	und trade.			
2a	DT	Junior Siavii	36	Oregon		
2b	TE	Kris Wilson	61	Pittsburgh		
3	LB	Keyaron Fox	93	Georgia Tech		
4a	WR	Samie Parker	105	Oregon		
4b	DE	Jared Allen	126	Idaho State		
5		To Philadelphia in 2	004 T John	Welbourn trade.		
6	WR	Jeris McIntyre	195	Auburn		
7	Т	Kevin Sampson	231	Syracuse		
		Detroit's second-roun				
pick	(Park	er) and a fifth-round p	oick in 200	5 in exchange for		
	the Chiefs first-round pick (30th overall). Sent fifth-round pick					
(16	2nd ov	erall) and a third-round	d pick in 20	05 to Philadelphia		
in 2	004 T	John Welbourn trade.				

	2003					
1	RB	Larry Johnson	27	Penn State		
2	LB	Kawika Mitchell	47	South Florida		
3a		To New Orleans in :	2002 T W	illie Roaf trade.		
3b	CB	Julian Battle	92	Tennessee		
4	Т	Brett Williams	113	Florida State		
5	Т	Jordan Black	153	Notre Dame		
6	DE		189	Oklahoma		
7a	DT	Montique Sharpe	230	Wake Forest		
7b	S	Willie Pile	252	Virginia Tech		
		Pittsburgh's first-rou				
		ck (Battle) and sixth-				
		uently traded to the I				
	the Chiefs first-round pick (16th overall). Sent original					
		d pick (78th overall) t				
		af trade. Sent fifth-rou				
		d pick (200th overall) t				
		ork's fifth-round pick (
		n). Sent original sixth				
		in 2002 first-round tr				
con	npensa	atory selection for 2002	tree age	nt losses.		

	2002					
1	DT		6			
2	DT	Eddie Freeman	43	Ala Birmingham		
3a		To Dallas in first-rou	nd trade	е.		
3b		To St. Louis in comp	ensatio	n for Dick Vermeil.		
4	FB	Omar Easy	107	Penn State		
5	LB	Scott Fujita	143	California		
6		To St. Louis in 2001	QB Joe	e Germaine trade.		
7	LB	Maurice Rodriguez	221	Fresno State		
Obt	ained Da	allas' first-round pick	(Sims)	in exchange for the		
Chi	efs first-	round pick (8th over	all), thi	rd-round pick (75th		
ove	rall) and	I a sixth-round pick i	n 2003	3. Obtained a third-		
	round pick (84th overall) from Washington in compensation					
for Marty Schottenheimer, subsequently sent to St. Louis in						
con	npensatio	on for Dick Vermeil. S	ent sixt	h-round pick (183rd		
ove	rall) to S	t. Louis in 2001 QB J	oe Ger	maine trade.		

		200	1	
1		To St. Louis in 200	1 QB Trent	Green trade.
2		To St. Louis in compensation for Dick Vermeil.		
3a	DT	Eric Downing	75	Syracuse
3b	WR	Marvin Minnis	77	Florida State

4a LB Monty Beisel 107 Kansas State 4b FΒ George Layne 108 TCU Virginia Stephen F. Austin Miami (Ohio) 5a 5b ΤE Billy Baber 141 RB Derrick Blaylock 150 6 Alex Sulfsted 176 G 7a **S Shaunard Harts** 212 Boise State 7b DT Terdell Sands 243 UT - Chattanooga Obtained QB Trent Green and St. Louis' fifth-round pick (Blaylock) in exchange for the Chiefs first-round pick (12th overall). Sent second-round pick (42nd overall) to St. Louis in compensation for head coach Dick Vermeil. Obtained third-round pick (Minnis) from Washington in compensation for Marty Schottenheimer. Obtained a fourth-round pick (12th prop) from Schottenheimer. Obtained a fourth-round pick (Layne) from Jacksonville in 2000 G Brenden Stai trade. Pick 7b (Sands) was a compensatory pick for 2000 free agent losses.

	2000						
1	WR	Sylvester Morris	21	Jackson State			
2	CB	William Bartee	54	Oklahoma			
3	S	Greg Wesley	85	Ark Pine Bluff			
4	RB	Frank Moreau	115	Louisville			
5a	RB/KR	Dante Hall	153	Texas A&M			
5b	CB	Pat Dennis	162	Louisiana - Monroe			
6a	T	Darnell Alford	188	Boston College			
6b		To St. Louis in '99 T	E Mitch	i Jacoby trade.			
7	WR/KR	Desmond Kitchings	208	Furman			
Pick	5b (Dei	nnis) was a compensa	atory pi	ck for '99 free agent			
loss	ses. Obta	ained Miami's sixth-ro	ound p	ick (Alford) in a '99			
		original sixth-round					
	Louis in '99 TE Mitch Jacoby trade. Obtained New Orleans'						
		nd draft choice (Kitch					
		Zook, while New Orlea		,			
orig	inal seve	enth-round pick (228tl	h overa	ıll).			

	1999					
1	Т	John Tait	14	BYU		
2	RB	Mike Cloud	54	Boston College		
3a	LB	Gary Stills	75	West Virginia		
3b	S/LB	Larry Atkins	84	UCLA		
4	WR	Larry Parker	108	USC		
5	To Ćhicago in '98 RB Bam Morris trade.					
6	6 To Tampa Bay in '98 S Melvin Johnson trade.					
7	G	Eric King	220	Richmond		
Obtained Miami's second-round pick (Cloud), a third-round						
pick	(Atkin	s) and a 2000 si	xth-round pic	ck for the Chiefs		
sec	ond-rou	nd pick (43rd over	all).			

1998					
1	Т	Victor Riley	27	Auburn	
2		To Oakland in co	mpensatio	n for restricted	
		free agent DT Che	ster McGl	ockton.	
3	RB	Rashaan Shehee	88	Washington	
4	LB	Greg Favors	120	Mississippi State	
5a	CB	Robert Williams	128	North Carolina	
5b		To Green Bay in '9	7 LB Way	ne Simmons trade.	
6	DT	Derrick Ransom	181	Cincinnati	
7a	CB	Eric Warfield	216	Nebraska	
7b	FB	Ernest Blackwell	224	Missouri	
Obt	tained	Chicago's fifth-round	pick (Wi	Iliams) in '97 WR	
Chris Penn trade. Sent original fifth-round pick (150th					
overall) to Green Bay in '97 LB Wayne Simmons trade.					
Pic	k 7b	(Blackwell) was a con	npensator	y pick for '97 free	
age	ent los	ses.			

	1997					
1	TE	Tony Gonzalez	13	California		
2	WR	Kevin Lockett	47	Kansas State		
3		To Houston in fire	st-round trade.			
4	QB	Pat Barnes	110	California		
5a	To Miami in '96 K Pete Stoyanovich trade.					
5b	RB	June Henley	163	Kansas		
6a		To Houston in fire	st-round trade.			
6b	WR	Isaac Byrd	195	Kansas		
7a		To Pittsburgh in '	97 DT Brentsor	n Buckner trade.		
7b	T	Nate Parks	214	Stanford		
Obtained Houston's first-round pick (Gonzalez) and fourth-						
		Barnes) in exchar				
(18t	h overal	ll), third-round (81:	st overall), four	th-round (116th		

overall) and sixth-round picks (181st overall). Pick 5b (June Henley) and pick 6b (Byrd) were compensatory picks for '96 free agent losses.

	1996					
1 2	S S	Jerome Woods Reggie Tongue	28 58	Memphis Oregon State		
3a	DT	John Browning	68	West Virginia		
3b		To Detroit in '94 S	William Wh	ite trade.		
4	LB	Donnie Edwards	98	UCLA		
5	WR	Joe Horn	135	Itawamba J.C.		
6a	WR	Dietrich Jells	176	Pittsburgh		
6b	_	To Philadelphia in				
7a	C	Ben Lynch	211	California		
7b	C	Jeff Smith	241	Tennessee		
7c		Darrell Williams	245	Tennessee St.		
		lew England's thir				
		or the Chiefs '95				
		th-round pick (Edwa				
		Chiefs two '96 fourt				
		overall). Obtained Ar				
		efs two '96 fifth-rou				
	(162nd overall). Originally obtained Green Bay's fifth-round					
pick (161st overall) in '95 G/T Lindsay Knapp trade. Obtained Carolina's sixth-round pick (Jells) in exchange for the Chiefs						
		nd pick. Obtained Pi				
		5 TE Tracy Greene				
a cc	mpensa	tory pick for '95 free	agent loss	es.		

	1995					
1	Т	Trezelle Jenkins	31	Michigan		
2		To Philadelphia in '		,		
3a	WR	Tamarick Vanover		Florida State		
3b	LB	Troy Dumas	97	Nebraska		
4a		To San Francisco i	n '94 QB S	teve Bono trade.		
4b	QB	Steve Stenstrom	134	Stanford		
5a	DT	Mike Pelton	155	Auburn		
5b	LB	Jerrott Willard	164	California		
6a	DT	Bryan Proby	202	Arizona State		
6b	DT/G	Tom Barndt	207	Pittsburgh		
7		To Tampa Bay in '9	3 CB Darre	n Anderson trade.		
Obt	ained Ja	acksonville's first-rour				
pick	(Duma	s), fourth-round pick	(Stenstrom)	and a '96 fourth-		
		or the Chiefs original				
		ound pick obtained				
		r Bailey trade was				
	England for its highest third-round selection in '96. Pick 5b (Willard), 6a (Proby), and 6b (Barndt) were compensatory					
		free agent losses.				
		nville in first-round tra				
Car	olina for	its highest sixth-round	a bick in .86	•		

1994				
1 2 3a	RB RB WR	Greg Hill Donnell Bennett Lake Dawson	25 58 92	Texas A&M Miami (Fla.) Notre Dame
3b	WR	Chris Penn	96	Tulsa
4	S	Bracy Walker	127	North Carolina
5a	CB	James Burton	151	Fresno State
5b	DT	Rob Waldrop	156	Arizona
6	RB	Anthony Daigle	185	Fresno State
7a	QB	Steve Matthews	199	Memphis State
7b	TE	Tracy Greene	219	Grambling
Obtained San Francisco's third-round pick (Penn) in '93 QB Joe Montana trade. Obtained Minnesota's fifth-round pick (Burton) in '93 RB Barry Word trade. Obtained L.A. Rams seventh-round pick (Matthews) in '93 LB Chris Martin trade.				
		400	_	

		199	93	
1		To San Francisco		
2		Used in '92 supple Darren Mickell fro		to select DE
3	G	Will Shields	74	Nebraska
4	LB	Jaime Fields	103	Washington
5	G/T	Lindsay Knapp	130	Notre Dame
6	RB	Darius Turner	159	Washington
7	WR	Danan Hughes	186	lowa
8		To Phoenix in '93	CB Jay Taylo	or trade.

Obtained QB Joe Montana, S David Whitmore and San Francisco's '94 third-round pick in exchange for the Chiefs first-round pick (18th overall).

1992					
1	СВ	Dale Carter	20	Tennessee	
2	QB	Matt Blundin	40	Virginia	
3		To Dallas in second-	-round tr	ade.	
4	DT	Mike Evans	101	Michigan	
5		To Tampa Bay in '91	LB Erv	in Randle trade.	
6	WR	Tony Smith	159	Notre Dame	
7	LB	Erick Anderson	186	Michigan	
8	G/C	Jim Jennings	213	San Diego State	
9	С	Jay Leeuwenburg	244	Colorado	
10	G	Jerry Ostroski	271	Tulsa	
11	DE	Doug Rigby	298	Wyoming	
12	DB	Corey Williams	325	Oklahoma State	
Obtained Dallas' second-round pick (Blundin) in exchange					
for	the Ch	iefs second-round (47	th overa	all) and third-round	
pick	ks (74th	n overall).		•	

	1991					
1	RB	Harvey Williams	21	Louisiana State		
2	Τ	Joe Valerio	50	Pennsylvania		
3	WR	Tim Barnett	77	Jackson State		
4		To Dallas in '89 QE	3 Steve P	elluer trade.		
5	S	Charles Mincy	133	Washington		
6	CB	Darrell Malone	162	Jacksonville State		
7	CB	Bernard Ellison	189	Nevada		
8	Т	Tom Dohring	218	Michigan		
9	P/K	Robbie Keen	244	California		
10	DB	Eric Ramsey	273	Auburn		
11	WR	Bobby Olive	300	Ohio State		
12	G/T	Ron Shipley	329	New Mexico		

	1990					
1	LB	Percy Snow	13	Michigan State		
2	С	Tim Grunhard	40	Notre Dame		
3		To Dallas in '89 QB	Steve P	elluer trade.		
4	WR	Fred Jones	96	Grambling		
5a	T	Derrick Graham	124 A	Appalachian State		
5b	DT	Ken Hackemack	127	Texas		
6	DT	Tom Sims	152	Pittsburgh		
7	G	Dave Szott	180	Penn State		
8		To Buffalo in '88 DE	Art Still	trade.		
9	RB	Michael Owens	235	Syracuse		
10	LB	Craig Hudson	263	Wisconsin		
11	RB	Ernest Thompson	291	Georgia Southern		
12	WR	Tony Jeffery	318	San Jose State		
Obt	Obtained Buffalo's fifth-round pick (Hackemack) in '88 DE					
Art	Still tra	ade	`	,		
	4000					

	1989						
1	LB	Derrick Thomas	4	Alabama			
2	QB	Mike Elkins	32	Wake Forest			
3	WR	Naz Worthen	60	North Carolina St.			
4	CB	Stan Petry	88	TCU			
5		To Cleveland in '89	LB Mike	Junkin trade.			
6	WR	Robb Thomas	143	Oregon State			
7	LB	Ron Sancho	171	Louisiana State			
8a	RB	Bryan Tobey	199	Grambling			
8b	RB	Todd McNair	220	Temple			
9	S	Jack Phillips	227	Alcorn State			
10	LB	Rob McGovern	255	Holy Cross			
11	CB	Marcus Turner	283	UCLA			
12	RB	Bill Jones	311	SW Texas State			
Obtained Buffalo's eighth-round pick (McNair) in '88 DE Art							
Still	trade.	•					

	1988					
1	DE	Neil Smith	2	Nebraska		
2		To Detroit in first-rou	nd trade).		
3	DB	Kevin Porter	59	Auburn		
4a		To Tampa Bay in '88	QB Ste	ve DeBerg trade.		
4b	WR	J.R. Ambrose	96	Mississippi		
5		To New Orleans in '8	37 LB Ja	ck Del Rio trade.		
6	RB	James Saxon	139	San Jose State		
7	LB	Troy Stedman	171	Washburn		
8	TE	Alfredo Roberts	197	Miami (Fla.)		
9	WR	Azizuddin Abdur-Ra'oo	of 224	Maryland		

10	RB	Kenny Gamble	251	Colgate		
11	QB	Danny McManus	282	Florida State		
12		To Buffalo in '87 C	B Charles I	Romes trade.		
Obta	ained De	etroit's first-round p	oick (Smith)	in exchange for		
the	Chiefs f	irst-round pick (3rd	d overall) a	nd second-round		
pick	pick (29th overall). Obtained QB Steve DeBerg from Tampa					
Bay	Bay in exchange for S Mark Robinson and the Chiefs fourth-					
rour	nd pick (8	86th overall). Obtair	ned Pittsbu	gh's fourth-round		
sele	ction (Ar	mbrose) in '88 QB 1	Todd Blackl	edge trade.		

	1987				
1	RB	Paul Palmer	19	Temple	
2	RB	Christian Okoye	35	Azusa Pacific	
3	LB	Todd Howard	73	Texas A&M	
4		To Houston in seco	nd-round	trade.	
5a	WR/KR	Kitrick Taylor	128	Washington State	
6		To Houston in '86 F	RB Larry N		
7	QB	Doug Hudson	186	Nicholls State	
8a		To Miami in fifth-rou	und trade.		
8b	RB/KR	Michael Clemons	218	William & Mary	
9	DE		244	Catawba	
10	RB	James Evans	271	Southern	
11	WR/KR	Craig Richardson	298	Eastern Wash.	
12	LB	Bruce Holmes	325	Minnesota	
		ouston's second-rour			
		fs second-round (46			
(105th overall) picks. Obtained Miami's fifth-round pick (Taylor)					
		for the Chiefs fifth			
		(212th overall) pick			
eigh	nth-round	l pick (Clemons) in '8	36 TE Will	ie Scott trade.	

		19	86		
1	Т	Brian Jozwiak	7	West Virginia	
2	LB	Dino Hackett		Appalachian State	
3	DE	Leonard Griffin		Grambling	
	С	Tom Baugh	87	Southern Illinois	
4b	WR	Chas Fox	90	Furman	
5		To San Diego in '	83 C Bob	Rush trade.	
6a	RB	Kent Hagood	141	South Carolina	
6b		To Washington in	'86 C Rid	ck Donnalley trade.	
7		To Cleveland in '8	36 RB Bo	yce Green trade.	
8a	Р	Lewis Colbert	196	Auburn	
8b		To Buffalo in eigh	th-round	transaction.	
9	NT/DE	Gary Baldinger	229	Wake Forest	
10	NT	Isaac Readon	257	Hampton Institute	
11	LB			Mississippi State	
12	12 To Buffalo in eigth-round transaction.				
Obt	ained H			(Baugh). Obtained	
). Obtained Buffalo's	
				ge for eighth-round	

(202nd overall) and 12th-round picks (313th overall).

		198	5			
1	RB	Ethan Horton	15	North Carolina		
2	TE	Jonathan Hayes		lowa		
3	_	To San Diego in '83				
4	G	Bob Olderman	99	Virginia		
5a	RB	Bruce King	126	Purdue		
5b	0.0	To Houston in '85 D				
6a	СВ	John Bostic				
6b		To Houston in '85 D	E Rop F	lamm trade.		
7a	D.E.	To Dallas.	400	1.14		
7b	DE	Vincent Thomson	180			
7c	G	Dave Heffernan	183	\ /		
7d	WD	To Washington for s				
8		Ira Hillary	210	USC		
9	_	Mike Armentrout	237			
10	RB C	Jeff Smith Chris Jackson	267	Nebraska		
12	-		321	Colorado State		
	-	Harper LeBel				
to	Houston	A. Rams fifth-round n) in '83 QB Stev	pick (Si	r trade. Obtained		
		a's sixth-round pick (
	trade. Obtained N.Y. Jets seventh-round pick (subsequently traded to Dallas) in '85 LB Charles Jackson trade. Obtained					
		o's seventh-round pi				
		omas trade. Obtained				
		quently traded to Wa				
	ber trad		or in igitori	J III OF LD THOINGS		
Dui	DO: II GG	J.				

	1	984 USFL SUPF	LEME	NTAL
1	T	Mark Adickes (L.A. Express)	5	Baylor
2	СВ	Lupe Sanchez (Arizona Wranglers)	34	UCLA
3	СВ	Garcia Lane (Philadelphia Stars)	61	Ohio State

	1984					
1a 1b	NT T	Bill Maas John Alt	5 21	Pittsburgh Iowa		
2	ĹВ	Scott Radecic	34	Penn State		
3	RB	Herman Heard	61	So. Colorado		
4	S	Mark Robinson	90	Penn State		
5a	DE	Eric Holle	117	Texas		
5b	LB	Jeff Paine	134	Texas A&M		
6	WR	Rufus Stevens	146	Grambling		
7	CB	Kevin Ross	173	Temple		
8	S	Randy Clark	202	Florida		
9a	G/T	Scott Auer	229	Michigan State		
9b	TE	Dave Hestera	240	Colorado		
10	LB	Al Wenglikowski	258	Pittsburgh		
11	RB	Bobby Johnson	285	San Jose State		
12	LB	Mark Lang	314	Texas		
01.			1 (4 1 ()	1.000		

Obtained the L.A. Rams first-round (Alt) and fifth-round picks (Paine) in '84 CB Gary Green trade. Obtained Green Bay's ninth-round pick (Hestera) in '83 T Charlie Getty trade.

1983						
1	QB	Todd Blackledge	7	Penn State		
2	T	David Lutz	34	Georgia Tech		
3	CB	Albert Lewis	61	Grambling		
4	TE	Ron Wetzel	92	Arizona State		
5	Р	Jim Arnold	119	Vanderbilt		
6	Τ	Ellis Gardner	146	Georgia Tech		
7a	RB	Ken Thomas	173	San Jose State		
7b	RB	Daryl Posey	179	Mississippi Coll.		
8	Т	Irv Eatman	204	UCLA		
9	С	Adam Lingner	231	Illinois		
10	NT	Mark Shumate	257	Wisconsin		
11	DE	Dwayne Jackson	284	South Carolina St.		
12	OT	Kenny Jones	315	Tennessee		
		CB Lucious Smith, RE				
Rams fifth-round pick in '85 in exchange for QB Steve Fuller						
		Eric Harris. Obtained No				
pick	(Pos	ev) in '82 LB Whitney P	aul trac	le.		

	1982						
1	WR	Anthony Hancock	11	Tennessee			
2	LB	Calvin Daniels	46	North Carolina			
3		To St. Louis in first-rou	und tra	de.			
4a	LB	Louis Haynes	100	North Texas State			
4b	LB	Stuart Anderson	104	Virginia			
5	RB	Del Thompson	130	Texas - El Paso			
6	S	Durwood Roquemore	157	Texas A&I			
7	NT	Greg Smith	184	Kansas			
8	WR	Case deBrujin	214	Idaho State			
9	T	Lyndie Byford	241	Oklahoma			
10	WR	Larry Brodsky	268	Miami (Fla.)			
11	CB	Bob Carter	297	Arizona			
12	S	Mike Miller	324	SW Texas State			
Obt	Obtained St. Louis' first-round pick (Hancock) in exchange						
	for the Chiefs first-round (16th overall) and third-round						
	picks (73rd overall). Obtained Denver's fourth-round pick						
(An	derson)	in '81 RB Tony Reed t	rade.				

1981					
1	TE	Willie Scott	14	South Carolina	
2	RB	Joe Delaney	41	NW Louisiana	
3a	TE	Marvin Harvey	70	So. Mississippi	
3b	Τ	Roger Taylor	75	Oklahoma State	
3c	DB	Lloyd Burruss	78	Maryland	
4	WR	Ron Washington	97	Arizona State	
5	T/C	Todd Thomas	124	North Dakota	
6	NT	Dock Luckie	153	Florida	
7	RB	Billy Jackson	180	Alabama	
8	WR	David Dorn	206	Rutgers	
9	DB	Tony Vereen	237	SE Louisiana	

10	G	Les Studdard	262	Texas		
11	DE	Frank Case	289	Penn State		
12	QB	Bob Gagliano	319	Utah State		
Obtained Denver's third-round pick (Taylor) in '81 RB Tony						
Reed trade. Obtained L.A. Rams third-round pick (Burruss)						
in '80 TE Walter White trade.						

	1980					
1	G	Brad Budde	11	USC		
2		To Houston in '79 (
3	RB	James Hadnot	66	Texas Tech		
4	LB	Dave Klug	94	Concordia		
5a	WR	Carlos Carson	114	Louisiana State		
5b	DE	Dan Pensick	115	Nebraska		
5c		To Detroit in '80 C	Larry Tea	arry trade.		
6a	WR	Bubba Garcia	147	Texas-El Paso		
6b	RB	Larry Heater	164	Arizona		
7		To L.A. Rams in '80	TE Walt	er White trade.		
8	LB	Sam Stepney	203			
9a		To Detroit in '80 C	Larry Tea	arry trade.		
9b	WR	Tom Donovan	230	Penn State		
10	Τ	Rob Martinovich	261	Notre Dame		
11	NT	Dale Markham	287	North Dakota		
12	LB	Mike Brewington	314	East Carolina		
Obt	ained I	Baltimore's fifth-round				
for	RB M	ark Bailey. Obtained	St. Lou	uis' fifth-round pick		
	(Pensick). Obtained L.A. Rams sixth-round pick (Heater) and					
		nd pick in '81 in excha				
		round pick (176th ove				
			,.			

	1979				
1a	DE	Mike Bell	2	Colorado State	
1b	QB	Steve Fuller	23	Clemson	
2		To Houston in first-ro			
		To L.A. Rams in '79 h			
4	LB	Frank Manumaleuga		San Jose State	
5	RB	Earl Grant	112	Missouri	
6	WR	Robert Gaines	140	Washington	
7	DE	Ken Kremer	167	Ball State	
8a	RB	Mike Williams	195	New Mexico	
8b	G	Robert Brewer	218	Temple	
9a	ŢΕ	James Folston	222	Cameron State	
9b	Т	Joe Robinson	229	Ohio State	
	LB	Michael DuPree	251	Florida	
10b	_	Gerald Jackson	260	Mississippi State	
	WR	Larry Willis	268	Alcorn State	
11	WR	Stan Rome	277	Clemson	
12	RB	Michael Forrest	305	Arkansas	
		ouston's first-round pic			
the	the Chiefs second-round (31st overall) and an '80 second-				
		. Obtained St. Louis' e			
		mbo Elrod trade. Obta			
		(Robinson) in '78 D			
Obt	ained W	ashington's 10th-round	d pick (Jackson).	

	1978				
1	DE	Art Still	2	Kentucky	
2	DT/DE	Sylvester Hicks	29	Tennessee	
3	LB	Gary Spani	58	Kansas State	
4a	LB	Danny Johnson	85	Tennessee State	
4b	QB	Pete Woods	104	Missouri	
5a	WR	Jerrold McRae	112	Tennessee State	
5b	DT	Dwight Carey	118	Texas - Arlington	
5c	WR/KR	Robert Woods	134	Grambling	
6		To Chicago in fourth	n-round t	rade.	
7a	DB	Ricky Odom	168	USC	
7b	WR	Bill Kellar	184	Stanford	
8	RB	John Henry White	195	Louisiana Tech	
9	Τ	Larry Brown	224	Miami (Fla.)	
10	DE/DT	Earl Bryant	251	Jackson State	
11	S	Ray Milo	280	New Mexico State	
12	С	Willie Brock	307	Colorado	
Obt	ained (Chicago's fourth-ro	und picl	k (P. Woods) in	
exc	hange f	or the Chiefs fifth-	round (1	31st overall) and	
sixt	sixth-round picks (139th overall). Obtained Philadelphia's				
fifth	-round p	ick (Carey) in '77 DT	Cliff Fraz	zier trade. Obtained	
Balt	timore's t	fifth-round pick (R. W	oods) in	78 LB Willie Lanier	
		ned Washington's se			

1977						
1	СВ	Gary Green	10	Baylor		
2	RB	Tony Reed	37	Colorado		
3	LB	Thomas Howard	67	Texas Tech		
4a	RB	Mark Bailey	92	Cal St. Long Beach		
4b	TE	Tony Samuels	94	Bethune-Cookman		
4c	G	Darlus Helton	95	N. Carolina Central		
4d	DB	Eric Harris	104	Memphis St.		
5		To Pittsburgh in '76	RB Tom	ımy Reamon trade.		
6a	DE	Rick Burleson	150	Texas		
6b	RB	Andre Herrera	167	Southern Illinois		
7	S	Chris Golub	177	Kansas		
8a	LB	Ron Olsonoski	204	Saint Thomas		
8b	WR	Waddell Smith	215	Kansas		
9a	DE	Derrick Glanton	226	Bishop		
9b	T	Dave Green	234	New Mexico		
10	QB	Mark Vitali	261	Purdue		
11	WR	Maurice Mitchell	288	Northern Michigan		
12	LB .	Raymond Burks	318	UCLA		
		Philadelphia's fourth-r				
		und pick in '77 DT C				
		fourth-round pick (I				
VVII	gnt tra	de. Obtained Washi	ngton s	Tourtn-round pick		
(на	rris) in	'74 T Jim Tyrer trade.	. Obtain	ed Unicago's sixtn-		
		(Herrera) in '77 R				
Opt	ained \	Nashington's eighth-ro	una pic	K (SMITN) IN 76 DE		
		szak trade. Obtained		s ninun-round pick		
(Gla	aritori) I	n '75 DB Doug Jones	uaue.			

	1976				
1	G	Rod Walters	14	Iowa	
2	DT	Cliff Frazier	41	UCLA	
3a	DT	Keith Simons	63	Minnesota	
3b		To Green Bay in '75			
3c	S	Gary Barbaro	74	Nicholls State	
3d	WR	Henry Marshall	79	Missouri	
4		To Cincinnati in '75			
5a	DT	Willie Lee		Bethune-Cookman	
5b	LB	Jimbo Elrod	144	Oklahoma	
6a	CB	Steve Taylor	166	Kansas	
6b	LB	Bob Gregolunas	167	Northern Illinois	
6c	T	Calvin Harper	172	Illinois State	
7	RB	Rod Wellington	196	lowa	
8 9	С СВ	Orrin Olsen Tim Collier	222 249	BYU East Texas State	
10	DE		249	Colorado	
11	TE	Whitney Paul Bob Squires	304	Hastings	
12	WR	Harold Porter	331	SW Louisiana	
13	QB	Joe Bruner	361	NE Louisiana	
14	T	Rick Thurman	388	Texas	
15	ĹВ	Dave Rozumek	415	New Hampshire	
16	DB/P	Dennis Anderson	445	Arizona	
17	RB	Pat McNeil	472	Baylor	
		San Francisco's third-			
		ser in '75 CB Nate A			
Bay	s third	-round pick (Barbaro) in '74	QB Dean Carlson	
		ined Houston's third-			
		Matuszak trade. Obta			
pick	(Elrod)	, sixth-round pick (Ta	ylor) and	d a '77 fourth-round	
		WR Elmo Wright tra			
		pick (Harper) in '74 T			

1		To Houston in '74 D	E John M	atuszak trade.
2	TE	Elmore Stephens	34	Kentucky
3	DT	Cornelius Walker	59	Rice
4		To Denver in '74 LB	Tom Gra	ham trade.
5		To Los Angeles in '7	4 T Jim N	licholson trade.
6a	RB	Morris LaGrand	137	Tampa
6b	DE	Dave Wasick	139	San Jose State
7		To Houston in '74 R	B Bill Tho	mas trade.
8a		To Pittsburgh in '74	WR Barry	/ Pearson trade.
8b	Τ	Wayne Hoffman	189	Oklahoma
9		To Cleveland in '74	DE Bob E	Briggs trade.
10		To Denver in '74 T T	om Droug	gas trade.
11	G	Dale Hegland	268	Minnesota
12	RB	James Rackley	293	Florida A&M

13	LB	John Snider	318	Stanford		
14	G	Gene Moshler	346	Vanderbilt		
15		To Pittsburgh in '74	4 DT Tom Ke	ating trade.		
16	DE	Mark Petersen	396	Illinois		
17	S	Mike Bulino	424	Pittsburgh		
Obta	ained D	E John Matuszak	in exchange	for DT Curley		
Culp	and the	e Chiefs first-round	pick (sixth ov	erall). Obtained		
		co's sixth-round pic				
	West trade. Obtained Washington's eighth-round (Hoffman),					
'76 sixth-round and '77 fourth-round picks in '74 T Jim Tyrer						
trade. Obtained T Tom Drougas and LB Tom Graham in						
excl	nange fo	r the Chiefs 10th-ro	ound pick (24	0th overall).		

	1974				
1	RB	Woody Green	16	Arizona State	
2	T	Charlie Getty	41	Penn State	
3	QB	Dave Jaynes	66	Kansas	
4	Т	Matt Herkenhoff	94	Minnesota	
5		To N.Y. Giants in '73	3 G/T W	ayne Walton trade.	
6a	RB	Jay Washington	131	Clemson	
6b		To Washington.			
7	DE	LeRoy Hegge	172 5	S. Dakota (Springfield)	
8		To N.Y. Jets in '73 [DE Gerry	Philbin trade.	
9	RB	J.J. Jennings	222	Rutgers	
10	G	Tom Condon	250	Boston College	
11	RB	Bob Thornbladh	275	Michigan	
12	WR	Carl Brown	300	West Texas State	
13	LB	Norm Romagnoli	328	Kentucky State	
14	G	Frank Pomarico	353	Notre Dame	
15	LB	Lem Burnham	378	U.S. International	
16	G	Barry Beers	405	William & Mary	
17	KR	Dave Langner	431	Auburn	
Obt	ained N	New Orleans ["] sixth-rou	nd pick	(Washington).	

1 2a	TE	To Chicago in '72 Gary Butler	27	Rice	
2b 3a			3 WR Eldr	idge Dickey trade.	
3b	T/G	Paul Krause	72	Central Michigan	
4a	DE	John Lohmeyer			
4b				ete Beathard trade.	
5	DE	Fred Grambau	120	Michigan	
6	DB	Doug Jones		San Fernando Valley St.	
7	С	Donn Smith	173	Purdue	
8	LB	Al Palewicz	197		
9	G	Bill Story	223		
10	CB	Willie Osley	251	Illinois	
11		Choice nullified.			
12	DT	Tom Ramsey	301		
13	CB	Paul Mettallo	329		
14	WR	Albert White	354		
15		To Buffalo for prev			
	LB	Wilbur Grooms	407	Tampa	
17		Clayton Korver	431	SMU	
	Obtained Houston's second-round pick (Butler). Obtained RB				
	Willie Ellison and CB Bob Stein in exchange for the Chiefs				
				l's third-round pick	
				otained Minnesota's	
four	th-round	pick (Lohmeyer) ir	1 '73 K Mil	re Eisheid trade.	

1	RB	Jeff Kinney To New England f	23 or previous	Nebraska considerations.
3	WD.	To Houston in '71	TE Willie F	razier trade.
4a 4b	WR	Andy Hamilton To New Orleans in		Louisiana State tion of Charles
		Williams.		
5	DE/LB	Milton Davis	127	Texas - Arlingtor
6	DE	John Kahler	153	Long Beach State
7	QB	Dean Carlson	179	Iowa State
8	G	Scott Mahoney	205	Colorado
9	DT	Dave Taylor	231	Weber State
10	Τ	Richard Ruppert	257	Hawai
11	Τ	Elbert Walker	283	Wisconsin
12	DT	Mike Williams	309	Oregon
13	DB	Tyler Hellams	335	South Carolina
14	I B	Dave Chaney	360	San Jose State

15	DB	Larry Marshall	387	Md-Eastern Shore		
16	DE	Bob Johnson	413	Hanover		
17	LB	Ted Washington	439	Miss. Valley St.		
Obtained Cleveland's fourth-round pick (Hamilton) and a '73						
third-round pick in '72 WR Frank Pitts trade.						

	1971					
1	WR	Elmo Wright	16	Houston		
2a	DT	Wilbur Young	39	William Penn		
2b	DE	Scott Lewis	42	Grambling		
3		To Cleveland in '70				
4	TE	David Robinson	94	Jacksonville State		
5	RB	Mike Adamle	120	Northwestern		
6	СВ	Kerry Reardon	146	lowa		
7		To New Orleans in				
8a	S	Mike Sensibaugh	191	Ohio State		
8b	S	Rick Telander	198	Northwestern		
9	Τ	Alvin Hawes	224	Minnesota		
10	WR	Bruce Jankowski	250	Ohio State		
11	CB	Nate Allen	276	Texas Southern		
12	RB	Tony Esposito	302	Pittsburgh		
13	QB	Chuck Hixson	328	SMU		
14	DE	Bruce Bergey	354	UCLA		
15	CB/S	Mike Montgomery	380	SW Texas State		
16	G	Darrell Jansonius	406	Iowa State		
17	DB	+Travis Hill	432	Prairie View A&M		
		an Diego's second-ro				
	e Garre nsibaug	ett trade. Obtained l h).	Denver's	eighth-round pick		

1970				
1	Т	Sid Smith	26	USC
2	LB	Clyde Werner	52	Washington
3a	DE	Billy Bob Barnett	61	Texas A&M
3b	CB	David Hadley	78	Alcorn A&M
4		To Cincinnati in '69 F	RB Wa	rren McVea trade.
5	С	Mike Oriard	130	Notre Dame
6	DT/DE	Robert Hews	156	Princeton
7	WR	Clyde Glosson	182	Texas - El Paso
8a	CB	Fred Barry	193	Boston University
8b		To Denver in '69 T V	Valt Ba	rnes trade.
9	T	Charley Evans	234	Texas Tech
10	G	Bob Stankovich	259	
11	RB	Bill O'Neal	285	- 0
12	G	Rodney Fedorchak	312	Pittsburgh
13	DE	Troy Patridge	338	Texas - Arlington
14	RB	Glen Dumont	364	Amer. International
15	DB	Bob Liggett	390	
16	LB	Randy Ross	416	Kansas State
17	S	Rayford Jenkins	442	Alcorn A&M
		an Francisco's third-r		
		Smith trade. Obtain		nver's eighth-round
pick	(Barry)	in '69 T Walt Barnes	trade.	

	1969					
1 2 3	CB RB TE	Jim Marsalis Ed Podolak Morris Stroud	23 48 76	Tennessee State Iowa Clark (Ga.)		
3 4a	16	To Denver in '68 DT				
4b	С	Jack Rudnay	101	Northwestern		
5	LB	Bob Stein	126	Minnesota		
6	RB	John Pleasant	155	Alabama State		
7	WR	Tom Nettles	179	San Diego State		
8a	Τ	Clanton King	204	Purdue		
8b	DB	Maurice LeBlanc	206	Louisiana State		
9	G	Dan Klepper	231	Nebraska - Omaha		
10	DT	John Sponheimer	257	Cornell		
11	DE	Skip Wupper	282	C.W. Post		
12	LB	John Lavin	309	Notre Dame		
13	G	Rick Piland	335	Virginia Tech		
14	CB	Al Bream	360	lowa		
15	T	Leland Winston	388	Rice		
16	CB	Uriel Johnson	413	Prairie View		
17	CB	Ralph Jenkins	438	Tuskegee		
Obt	ained Bo	oston's fourth-round pi	ck (sul	bsequently traded to		
Der	iver). Ob	tained Oakland's eigh	nth-rou	nd pick (LeBlanc).		

1a	G	Maurice (Mo) Moorn			
1b 2	G QB	George Daney Mike Livingston	22 48	Texas-El Paso SMU	
3		To Denver in '68 RE	3 Wende		
4a	TE	Mickey McCarty	90	TCU	
4b		To Denver in '68 RE	3 Wende	ell Hayes trade.	
5		To Buffalo in '68 G I	Remi Pr	udhomme trade.	
6		To Cincinnati in '68	NFL Ex	pansion Draft.	
7	DB	Sam Grezaffi	184	Louisiana State	
8	С	Lindon Endsley			
9	LB	Wayne (Mac) McClu			
10	WR	Jack Gehrke	265	Utah	
11	DE	Tom Nosewicz	294	Tulane	
12	DB	Bobby Johns	320	Alabama	
13	WR	Jim Kavanagh	346	Boston College	
14	RB	Robert Holmes	375		
15	C	Bill Chambless	401	\ /	
16	T	Pat Talburt		SW Missouri State	
17	RB .	Wesley Williams	456	Texas Southern	
		Houston's first-round			
		T Ernie Ladd in excha			
	Obtained RB Wendell Hayes and DB Goldie Sellers in exchange for the Chiefs third and fourth-round picks.				
Obl	anied E	Buffalo's fourth-round բ	JICK (IVIC	Carty).	
-					

	1967				
1	DT	Gene Trosch	24	Miami	
2a	LB	Jim Lynch	47	Notre Dame	
2b	LB	Willie Lanier	50	Morgan State	
3	TE	Billy Masters	77	Louisiana State	
4	G	Ron Zwernemann	104	East Texas State	
5		To Buffalo for previo			
6	KR	Noland Smith	156	Tennessee State	
7	С	Richard Erickson	183	Wisconsin - Stout	
8	Τ	Thomas Altmeier	209	Luther	
9	DT	Ed Pope	235	Jackson State	
10		To Houston in '66 C			
11	G	William Braswell	286	Auburn	
12a	-	Richard Kolowski	303	Lake Forest	
. —	WR	Kent Lashley	313	Oklahoma	
13	RB	Linwood Simmons	339	Edward Waters	
14	DT	John Bishop	365	Delta State	
15	FB	Denny Capponi	391	Xavier	
16	HB	Charlie Noggle	417	North Carolina St.	
17	WR.	David Lattin	443	Texas Western	
		oston's second-round n-round pick (Kolowsk		nch). Obtained San	
DIE	JU 3 1211	1-10ulla pick (Kolowsi	ΛI <i>)</i> .		

	1966				
1	DE	Aaron Brown	Minnesota		
2	Τ	Francis Peay	Missouri		
3	T	Walt Barnes	Nebraska		
4	HB	Elijah Gipson	Bethune - Cookman		
5	G	Doug Van Horn	Ohio State		
6	С	John Osmond	Tulsa		
7	K	Charles Gogolak	Princeton		
8	DB	Fletcher Smith	Tennessee State		
9	E/DB	Dick Smith	Northwestern		
10	DB	Fred Dawston	South Carolina St.		
11	DB	Willie Ray Smith	Kansas		
12	DB	Bill Bonds	McMurry		
13	E/K	Wayne Walker	NW Louisiana		
14	FB	Charles Harraway	San Jose State		
15	G	Bruce Van Dyke	Missouri		
16	FB	Tom Barington	Ohio State		
17	FB	Walt Garrison	Oklahoma State		
18	DB	Hal Seymour	Florida		
19	E	Bob Dunlevy	West Virginia		
20	RB	Mike Garrett	USC		

	1966 REDSHIRTS				
1	E/DB	George Youngblood	Cal St. Los Angeles		
2	Τ	Robert Pickens	Nebraska		
3	Κ	Jan Stenerud	Montana State		
4	HB	Dan Berry	California		
5	LB	Lynn Senkbell	Nebraska		
6	DB	Dick Reding	NW Louisiana		
7	Τ	Bill Ogle	Stanford		
8	DB	Mel Myricks	Washburr		
q	DT	Perry Parks	Cal St. Los Angeles		

) 	K T	Elmer Collett Denis Moore	USC	12th-round pick (Adams) in '63 T Gerry DeLucca trade. Obtained Houston's 13th-round pick (Hudson). Obtained
		1000		Denver's 20th-round pick (Hohn).

1965				
1	RB	Gale Sayers	5	Kansas
2a	G	Jack Chapple	13	Stanford
2b	LB	Ron Caveness	16	Arkansas
3	FB	Mike Curtis	21	Duke
4a	WR	Otis Taylor	29	Prairie View A&M
4b	WR	Frank Pitts	32	Southern
5	HB	Smith Reed	37	Alcorn State
6	DB	Mickey Sutton	45	Auburn
7a	WR	Gloster Richardson	49	Jackson St.
7b	DB/K	Lou Bobich	53	Michigan State
8	QB/K	Danny Thomas	61	SMU
9	С	Joe Cerne	69	Northwestern
10	DB	Bob Howard	77	Stanford
11	Τ	Al Piriano	85	Wisconsin
12	LB	Mike Cox	93	Iowa State
13	DB/E	Robert Bonds	101	San Jose State
14	DB	Fred Dotson	109	Wiley
15	G	Dave Powless	117	Illinois
16	Т	Stan Irvine	125	Colorado
17	LB	Don Croftcheck	133	Indiana
18	ŢΕ	Jerry Smith	141	Arizona State
19	С	Mike Alford	149	Auburn
20	HB	Bill Symons	157	Colorado
		uffalo's second-round		
		ourth-round pick (P		btained Houston's
sev	enth-rou	ınd pick (Richardson)	١.	

Seventin-round pick (Michardson).						
	1965 REDSHIRTS					
1 2 3 4 5 6 7 8 9 10 11 12	DT DT HB T E G HB DB HB E E	Alphonse Dotson Frank Cornish Henry Carr Steve Cox John Thomas John Wilbur Bill Moore Roosevelt Ellerbe Bruce McLenna Chuck Drulis Bill Scott Lonnie Price	:	Grambling Grambling Arizona State South Carolina Southern California Stanford Mississippi State lowa State Hillsdale Duke NE Oklahoma SW Louisiana		
		1964				
1 2 3 4	<i>QB</i> E T T	Pete Beathard Billy Martin Ken Kortas Ed Lothamer	2 10 18 26	USC Georgia Tech Louisville Michigan State		
5 6a 6b 7 8	DB RB E WR T	To Buffalo. Duke Carlisle Joe Don Looney John Simon Hal Bedsole Tony DiMidio	42 44 50 58 66	Texas Oklahoma Notre Dame USC West Chester State		
10a 10b 11 12a	E LB	Clay Stephens To San Diego. Tommy Crutcher	73 82	Notre Dame Texas Christian		
12b 13a 13b	E	To Buffalo. Jake Adams Orville Hudson Jay Wilkinson	93 <i>98</i> 102	Virginia Tech East Texas St. Duke		

106

114

122 130

138

146

153

154

162 170

178

186

25 T *Jerry McClurg 194 Colorado 26 HB *Phil Zera 202 St. Joseph's (IN) Obtained Buffalo's sixth-round pick (Carlisle). Obtained Denver's 10th-round pick (Stephens). Obtained Boston's

Notre Dame

Notre Dame

Arkansas

Nebraska East Texas State Colorado State

Missouri

Austin

Texas

Nebraska - Omaha Washington

Navy

*Jim Snowden

*Roger Staubach Jack Peterson

*Paul Costa

*Jerry Knoll

*Jerry Lamb *Sandy Sands

*Bob Hohn *Bob Burrows *Dick Evers

*Bud Abell

*Robert Young

14 HB
15 FB
16 QB
17 T
18 T
19 E
20a E
20b HB
21 T
22 T
23 E
24 T
25 T
26 HB

	1963					
1a	DT	Buck Buchanan	1	Grambling		
1b	G	Ed Budde	8	Michigan State		
2	T	Walter Rock	16	Maryland		
3	T	Don Brumm	24	Purdue		
4	Ģ	Daryl Sanders	32	Ohio State		
5 6	E	John Campbell To Buffalo.	40	Minnesota		
7	LB	Bobby Bell	56	Minnesota		
8	HB	John Sklopan	64	Southern Miss.		
9	E	Jan Barrett	72	Fresno State		
10	T	Curt Farrier	80	Montana State		
11a	RB	Lindy Infante	81	Florida		
11b	P/FB	Jerrel Wilson	88	Southern Miss.		
12		To New York.				
13	G	Dennis Ward	104	Oklahoma		
14a		Stone Johnson	105	Grambling		
14b		*Jim (Preacher) Pilot	112	New Mexico State		
15 16	<i>HB</i> E	*Joe Auer	120	Georgia Tech		
17	_	*Mel Profit	128 136	UCLA Arkansas		
18	QB T	Billy Moore Bill Freeman	144	Southern Miss.		
19	,	To Denver.	144	Journall Iviiss.		
20	T	*Lowell Vaught	160	SW Louisiana		
21	T	*Ernie Boghetti	168	Pittsburgh		
22	Τ	*John Maczuzak	176	Pittsburgh		
23	HB	Bob Yaksick	184	Rutgers		
24	Τ	Dave Hill	192	Auburn		
25	LB	*John Hughes	200	SMU		
26	С	*Tumley Todd	208	Virginia		
27	E	*Billy Clay	216	Arkansas		
28	E	*Gordon Scarborough		East Texas State		
29	HB	*John Sisk	232	Miami (FL)		
		akland's first-round pio ridson trade. Obtaine				
		nfante). Infante was				
		exchange for RB Roni				
pick	- Buffal	o). G Dennis Ward wa	is sub	sequently traded to		
		otained Oakland's 14th				
		1962				
1	HB	Ronnie Bull	3	Baylor		

pick - Buffalo). G Dennis Ward was subsequently traded to				
Hou	ston. Ob	otained Oakland's 14th	-roun	d pick (Johnson).
	LID	1962		Davidan
1	HB	Ronnie Bull	3	Baylor
2	E QB	Bill Miller Eddie Wilson	11 19	Miami (Fla.) Arizona
3 4a	<i>QΒ</i>	Charles Hinton	27	N. Carolina Central
4a 4b	Ċ	Irv Goode	28	Kentucky
5	T	Bobby Plummer	35	TCU
6	T	Al Hinton	43	lowa
7		To San Diego.		
8	T	Larry Bowie	59	Purdue
9	Τ	Marshall Shirk	67	UCLA
10	HB	James Saxton	75	Texas
11a	QB	Bobby Hunt	81	Auburn
11b	Τ	Guy Reese	83	SMU
12	HB	Bobby Lee Thompson	91	Arizona
13	_	To Buffalo.	407	
14	G	*Bookie Bolin	107	Mississippi
15 16	E E	*Dave Graham	115	Virginia
17	E/K	Pettis Norman	123 131	Johnson C. Smith Alabama
18	E/A T	Tommy Brooker Joe Carollo	139	Notre Dame
19	HB	Lee Welch	147	Mississippi State
20	G	Mike Samcheski	155	Lehigh
21	Ť	*Kent Martin	163	Wake Forest
22	T	Jim Bernhardt	171	Linfield (Ore.)
23	T	Russ Foret	179	Georgia Tech
24	QB	Pat Trammell	187	Ălabama
25	Е	John Burrell	195	Rice
26	QB	*Walt Rappold	203	Duke
27	HB	*Scott Tyler	211	Miami (Ohio)
28	T	*Jim Thrush	219	Xavier
29	HB	*Ed Ryan	227	Michigan State
30	HB T	*Don Goodman	235	Florida
31 32	ı НВ	*Eueristo Nino *Joel Arrington	243 251	East Texas State Duke
52	טוו	Joel Allington	201	Duke

33	HB	*Jack Wilson	259	Duke
34	С	*Rodger Shoals	267	Maryland
Obt	ainec	l Buffalo's fourth-round	d pick (Hinton). Obtained E Bill
Hull (fifth-round pick - Boston) in a post-draft trade. Obtained				
QB	Bobb	by Ply (fifth-round pick	c - N.Y. Titan:	s) in a post-draft
		otained Oakland's 11th		

	Tech TCU State Duke			
3 T Jim Tyrer Ohio	State Duke			
3 I Jim Tyrer Onio	Duke			
4 F Olavela Maanaan				
4 E Claudé Mooman 5 DT Jerry Mays				
	Olvio			
6 To Los Angeles. 7 TE Fred Arbanas Michigan	Stato			
· · · · · · · · · · · · · · · · · · ·	Miami			
	burgh			
	issippi			
11 HB Marvin Tibbetts Georgia				
12 HB Paul Hynes Louisiana				
13 HB Glynn Gregory	SMU			
, , , ,	ansas			
15a T Ed Nutting Georgia	a Tech			
15b G Roy Lee Rambo Texas Chi				
16 E Aaron Thomas Oregon	State			
	ansas			
	homa			
19 HB Frank Jackson	SMU			
	Baylor			
21 QB *Dick Thornton Northwe				
	burgh			
23 T *Lou Zivkovich New Mexico				
	eorgia			
· , , ,				
26 HB Danny House Dav 27 QB Bob Schloredt Washi	vidson			
	chigan			
29 RB *Lonnie Caddell	Rice			
30 E Cedric Price Kansas				
Obtained Boston's 15th-round pick (Nutting).				

(First Selections)	
Jack Atcheson	Western Illinois
George Boone	Kentucky
Chris Burford	Stanford
Earl Ray Butler	North Carolina
Gail Cogdill	Washington State
	Jack Atcheson George Boone Chris Burford Earl Ray Butler

НВ	James Crotty	Notre Dame
Ţ	Gary Ferguson	SMU
C	Tom Glynn	Boston College
Ţ	Gene Gossage	Northwestern
T	Jim Heineke	Wisconsin
T/G	William Jerry	South Carolina
T	John Kapele	Brigham Young
RB	Louis Kelley	New Mexico State
T/G	Gilmer Lewis	Oklahoma
T/G	John Malmberg	_ Knox College
C	Arvie Martin	Texas Christian
QB	Don Meredith	SMU
HB	Tom Moore	Vanderbilt
E	Ola Murchison	Pacific
C	Bob Nelson	Wisconsin
E	Jim Norton	Idaho
QB	Warren Rabb	Louisiana State
HB	Howard Ringwood	Brigham Young
HB	Johnny Robinson	Louisiana State
FB	John Saunders	South Carolina
FB	Glenn Shaw	Kentucky
HB	Gordon Speer	Rice
G	Jack Stone	Oregon
G	Marvin Terrell	Mississippi
G	Emery Turner	Purdue
E	Joe Vader	Kansas State
HB	Carroll Zaruba	Nebraska
T/0	(Second Sele	
T/G	Grady Alderman	Detroit
T/G	Herman Alexander	Findlay (Ohio)
HB	Taz Anderson	Georgia Tech
T/G	Jim Beaver	Florida
T/G	*Bill Beck	Gustavus Adolphus
T/G	*Doug Pat Brown	Fresno State
HB	Gary Campbell	Whittier (Calif.)
QB	Vernon Cole	North Texas State
T/G	Toby Deese	Georgia Tech
T/G	Carl Dumbaid	West Virginia
C	Charles Elizey	Southern Mississippi
HB	Tom Gates	San Bernardino (Calif.)
HB	Austin Gonsoulin	Baylor
HB	Clark Holden	Southern California
T/G	DeWitt Hoopes	Northwestern
T/G	Don Leebern	Georgia
C	Bill Thompson	Georgia
E	Billy Tranum	Arkansas
Ē	Jim Vickers	Georgia
E	Larry Ward	Lamar Tech
HB	Paul Winslow	North Carolina Central

KEY

Italics Indicates Signed by Chiefs
* Indicates Future Choice + Pick Voided by League
Bold Indicates An Eventual Regular Starter

CHIEFS ALL-TIME FIRST-ROUND DRAFT PICKS

Year	Pos.	Player	Pick #	Year	Pos.	Player	Pick #	Year	Pos.	Player	Pick #
2016	Trad	ed to San Francisco	28	1996	S	Jerome Woods	28	1977	CB	Gary Green	10
2015	CB	Marcus Peters	18	1995	Τ	Trezelle Jenkins	31	1976	G	Rod Walters	14
2014	LB	Dee Ford	23	1994	RB	Greg Hill	25	1975	Trade	ed to Houston.	6
2013	Τ	Eric Fisher	1	1993	Trade	ed to San Francisc	o. 18	1974	RB	Woody Green	16
2012	DT	Dontari Poe	11	1992	CB	Dale Carter	20	1973	Trade	ed to Chicago.	17
2011	WR	Jonathan Baldwin		1991	RB	Harvey Williams	21	1972	RB	Jeff Kinney	23
2010	S	Eric Berry	5	1990	LB	Percy Snow	13	1971	WR	Elmo Wright	16
2009	DE	Tyson Jackson	3	1989	LB	Derrick Thomas	4	1970	Τ	Sid Smith	26
2008	DT	Glenn Dorsey	5	1988	DE	Neil Smith	2	1969	CB	Jim Marsalis	23
	Τ	Branden Albert	15	1987	RB	Paul Palmer	19	1968	G	Mo Moorman	19
2007	WR	Dwayne Bowe	23	1986	Τ	Brian Jozwiak	8		G	George Daney	22 24
2006	DE	Tamba Hali	20	1985	RB	Ethan Horton	15	1967	DT	Gene Trosch	24
2005	LB	Derrick Johnson	15	1984	NT	Bill Maas	5	1966	DE	Aaron Brown	
2004	Trad	ed to Detroit.	30		Τ	John Alt	21	1965	RB	Gale Sayers*	
2003	RB	Larry Johnson	27	1983	QB	Todd Blackledge	7	1964	QB	Pete Beathard	2
2002	DT	Ryan Sims	6	1982	WR	Anthony Hancock	11	1963	DT	Buck Buchanan	1
2001	Trad	ed to St. Louis.	12	1981	TE	Willie Scott	14		G	Ed Budde	8
2000	WR	Sylvester Morris	21	1980	G	Brad Budde	11	1962	HB	Ronnie Bull*	3
1999	Τ	John Tait	14	1979	DE	Mike Bell	2	1961	LB	E.J. Holub	
1998	Τ	Victor Riley	27		QB	Steve Fuller	23	1960	QB	Don Meredith*	
1997	TE	Tony Gonzalez	13	1978	DE	Art Still	2	* Si	gned	with NFL	

PLAYOFF HISTORY



PLAYOFF CAPSULE

NEL Observious bins	4 (4000)
NFL Championships	1 (1969)
AFL Championships 3 (1962)	, 1966, 1969)
AFL/AFC West Championships 10 (1962, 1966, 1968, 1971,1993, 1995, 1997, 2	2003, 2010,2016)
Total Playoff Games	26
All-Time Playoff Record	9-17
Years in Playoffs	20
Most Consecutive Playoff Appearances	.6 (1990-95)

GAME-BY-GAME PLAYOFF RESULTS

DATE	OPPONENT	GAME	RESULT
12/23/62	Houston	1962 AFL Championship	W, 20-17 (OT)
1/1/67	Buffalo	1966 AFL Championship	W, 31-7
1/15/67	Green Bay	Super Bowl I	L, 10-35
12/22/68	Oakland	1968 AFL Divisional	L, 6-41
12/20/69	N.Y. Jets	1969 AFL Divisional	W, 13-6
1/4/70	Oakland	1969 AFL Championship	W, 17-7
1/11/70	Minnesota	Super Bowl IV	W, 23-7
12/25/71	Miami	1971 AFC Divisional	L, 24-27 (2 OT)
12/28/86	N.Y. Jets	1986 AFC Wild Card	L, 15-35
1/5/91	Miami	1990 AFC Wild Card	L, 16-17
12/28/91	L.A. Raiders	1991 AFC Wild Card	W, 10-6
1/5/92	Buffalo	1991 AFC Divisional	L, 14-37
1/2/93	San Diego	1992 AFC Wild Card	L, 0-17
1/8/94	Pittsburgh	1993 AFC Wild Card	W, 27-24 (OT)
1/16/94	Houston	1993 AFC Divisional	W, 28-20
1/23/94	Buffalo	1993 AFC Championship	L, 13-30
12/31/94	Miami	1994 AFC Wild Card	L, 17-27
1/7/96	Indianapolis	1995 AFC Divisional	L, 7-10
1/4/98	Denver	1997 AFC Divisional	L, 10-14
1/11/04	Indianapolis	2003 AFC Divisional	L, 31-38
1/6/07	Indianapolis	2006 AFC Wild Card	L, 8-23
1/9/11	Baltimore	2010 AFC Wild Card	L, 7-30
1/4/14	Indianapolis	2013 AFC Wild Card	L, 44-45
1/9/16	Houston	2015 AFC Wild Card	W, 30-0
1/16/16	New England	2015 AFC Divisional	L, 20-27
1/15/17	Pittsburgh	2016 AFC Divisional	L, 16-18

^{*}The Chiefs franchise was located in Dallas and known as the Texans from 1960-62.

RECORD vs. ALL PLAYOFF OPPONENTS

TEAM	RECORD	LAST MEETING	RESULT
Baltimore	0-1	2010 AFC Wild Card	L, 7-30
Buffalo	1-2	1993 AFC Championship	L, 13-30
Denver	0-1	1997 AFC Divisional	L, 10-14
Green Bay	0-1	Super Bowl I	L, 10-35
Houston/Tennesee	2-0	1993 AFC Divisional	W, 28-20
Houston Texans	1-0	2015 AFC Wild Card	W, 30-0
Indianapolis	0-4	2013 AFC Wild Card	L,44-45
Miami	0-3	1994 AFC Wild Card	L, 17-27
Minnesota	1-0	Super Bowl IV	W, 23-7
New England	0-1	2015 AFC Divisional	L, 20-27
N.Y. Jets	1-1	1986 AFC Wild Card	L, 15-35
*Oakland	2-1	1991 AFC Wild Card	W, 10-6
Pittsburgh	1-1	2016 AFC Divisional	L, 16-18
San Diego	0-1	1992 AFC Wild Card	L, 0-17
*Franchise located in L	os Angeles fron	n 1982-94.	

PLAYOFF GAME SUMMARIES



1962 AFL CHAMPIONSHIP GAME

Texans 20, Oilers 17 (2 OT)





DALLAS	3	14	0	0	0	3 —	20
HOUSTON	0	0	7	10	0	0 —	17

A contest that moved the infant American Football League into the national consciousness proved to be the first of three AFL titles for Hank Stram's charges as the Dallas Texans claimed a 20-17 double-overtime victory over the Houston Oilers. The game still ranks as the second-longest pro contest ever played, coming in at a lengthy 77:54, but is best remembered for RB Abner Haynes' choice to "kick to the clock" at the beginning of the initial overtime session.

Following second-place finishes in each of the league's first two seasons, the Texans ran away with the AFL West title in '62. Dallas (11-3) was then matched in this title bout with Houston (11-3), which had won the first two AFL titles in '60 and '61 over the Chargers.

The Texans grabbed the game's first break when LB E.J. Holub picked off QB/K George Blanda at the goal line and returned the ball 43 yards, sparking a drive that resulted in a 16-yard FG by K Tommy Brooker. Blanda would miss a 47-yard kick on the Oilers next possession and Haynes scored on a 28-yard pass from QB Len Dawson. An INT by CB Dave Grayson would set up Haynes' second TD of the half, this time on a two-yard run to give the Texans a 17-0 halftime advantage.

But the momentum quickly shifted to the Oilers in the second half. George Blanda – then a "young" 35 years old – passed 15 yards to TE Willard Dewveall for a touchdown and kicked a 31-yard field goal before RB Charley Tolar burst over from the one to tie the game at 17-17 in the fourth quarter. Houston had a shot to win the game late in regulation, but LB Sherrill Headrick blocked a 42-yard Blanda field goal to leave the score deadlocked.

The two teams then went into the first sudden death overtime in AFL annals. The Texans won the toss and Stram elected to kick off, maintaining his defense could hold the Oilers long enough for Dawson to get the ball in good field position. Herein came the famous "kick-to-the-clock" episode in which Texans captain Haynes inadvertently elected for his team to kick into the wind instead of having it as the consolation for not receiving the football.

Neither club mounted a serious challenge in the early stages of overtime, but as the fifth quarter was drawing to a close, DE Bill Hull intercepted a Blanda pass and returned it to midfield. Dawson passed to RB Jack Spikes for 10 yards. Spikes – the game's Most Valuable Player – then ran for 19 yards and the Texans were in field goal range.

At the 2:54 mark of the sixth quarter, Brooker kicked a 25-yard field goal to give the Texans a 20-17 victory and the American Football League championship. The game lasted 77 minutes and 54 seconds and would be the longest in pro football history until the Chiefs and Dolphins played over 82 minutes nearly a decade later in '71.

— Brooker, 16-yard FG.
 Haynes, 28-yard pass from
Dawson (Brooker kick).
 Haynes, 2-yard run (Brooker kick).
 Dewveall, 15-yard pass from Blanda
(Blanda kick).
— Blanda, 31-yard FG.
— Tolar, 1-yard run (Blanda kick).
— Brooker, 25-yard FG.

Team Statistics	Oilers	Texans
First Downs	21	19
Total Net Yards	359	237
Rushes/Net Yards	. 30/98	54/199
Net Passing	261	38
Pass Attempts/Completions		14/9
Had Intercepted	5	0
Sacked/Yards Lost		6/50
Punts/Average	3/39.3	8/31.2
Penalties/Yards	6/50	6/42
Fumbles/Lost	0/0	2/1

RUSHING

TEXANS	 Spikes 11-77; McClinton 24-70;
	Haynes 14-26, TD; Dawson 5-26
OILERS	— Tolar 15-78, TD; Cannon 11-37;
	Smith 2-3.

RECEIVING

TEXANS	— Haynes 3-45, TD; Spikes 2-24;
	Arbanas 2-21; McClinton 1-4;
	Rishon 1-(-6)

OILERS — Dewveall 6-59, TD; Cannon 6-54; McLeod 5-70; Hennigan 3-37; Tolar 1-8; Smith 1-6; Jamison 1-(-9). PASSING

TEXANS — Dawson 9-14-88, 1 TD, 0 INTs. **OILERS** — Blanda 23-46-261, 1 TD, 5 INTs.

INTERCEPTIONS
TEXANS — Robinson 2-50; Holub 1-43;

Grayson 1-20; Hull 1-23.

OILERS — None.

FIELD GOALS
TEXANS — Brooker (16) 33WL (25).


OILERS — Blanda 47WL (31).



RB Abner Haynes opts to "kick to the clock" in a double-OT thriller at Houston.

1962 AFL CHAMPIONS





Front Row: Bobby Yarborough - Equipment Manager, James Saxton, Eddie Wilson, Bobby Ply, Len Dawson, Bobby Hunt, Frank Jackson, Abner Haynes, Wayne Rudy - Trainer.

Second Row: Head Coach Hank Stram, Jack Spikes, Curtis McClinton, Smokey Stover, Johnny Robinson, Dave Grayson, Duane Wood, E.J. Holub, Walt Corey.

Third Row: Al Reynolds, Marvin Terrell, Curt Merz, Jon Gilliam, Sonny Bishop, Carl Larpenter, Sherrill Headrick, Ed Hughes - Assistant Coach.

Fourth Row: Lamar Hunt - Founder, Tom Catlin - Assistant Coach, Bob Ghilotti - Assistant Coach, Paul Rochester, Jerry Cornelison, Jerry Mays, Jim Tyrer, Charlie Diamond, Don Klosterman - Talent Scout, Bill Walsh - Assistant Coach.

Fifth Row: Jack Steadman - General Manager, Tommy Brooker, Bill Miller, Fred Arbanas, Bill Hull, Dick Davis, Mel Branch, Chris Burford.

1966 AFL CHAMPIONS





Front Row: Pete Beathard, Bobby Ply, Wendell Tucker, Len Dawson, Fletcher Smith, Emmitt Thomas, Bobby Hunt, Mike Garrett, Willie Mitchell, Bert Coan.

Second Row: Bobby Yarborough - Equipment Manager, Dr. Albert Miller, Fred Williamson, Frank Pitts, Jerry Lamb, Gloster Richardson, Curtis McClinton, Head Coach Hank Stram, Smokey Stover, Solomon Brannon, David Bonds, Johnny Robinson, Jerrel Wilson, Chuck Mills - Assistant Coach.

Third Row: Gene Thomas, Sandy Stephens, Elijah Gipson, Kit Colvin, Bud Abell, E.J. Holub, Walt Corey, Andrew Rice, Al Reynolds, Dennis Biodrowski, Ron Calegari, Wayne Rudy - Trainer.

Fourth Row: Bob Watcher - Ticket/Stadium Manager, Bill Walsh - Assistant Coach, Curt Merz, Jon Gilliam, Wayne Frazier, Wayne Walker, Sherrill Headrick, Curt Farrier, Ed Budde, Tony DiMidio, Dave Hill, Jerry Mays, Tom Bettis - Assistant Coach, Tom Pratt - Assistant Coach.

Fifth Row: Jack Steadman - General Manager, Hatch Roshdahl, Jim Tyrer, Bobby Bell, Reg Carolan, Tommy Brooker, Ed Lothamer, Fred Arbanas, Chuck Hurston, Buck Buchanan, Aaron Brown, Chris Burford, Otis Taylor, Darrel "Pete" Brewster - Assistant Coach.

1966 AFL CHAMPIONSHIP GAME

Chiefs 31, Bills 7





KANSAS CITY	7	10	0	14	_	31
BUFFALO	7	0	0	0	_	7

With a berth in Super Bowl I as the prize, the Chiefs visited ancient War Memorial Stadium for a New Year's Day clash with the defending AFL champion Buffalo Bills. Kansas City's defense had stifled opponents all season long and didn't disappoint in this contest, forcing four turnovers, while limiting Buffalo to just nine first downs and 40 rushing yards as the Chiefs rolled to a 31-7 victory and their second AFI title

The game, played in frigid, sub-freezing temperatures, produced its first break on the opening kickoff when P Jerrel Wilson recovered a fumble by DE Dudley Meredith on the Buffalo 31-yard line. Three plays later, QB Len Dawson found TE Fred Arbanas for a 29-yard touchdown, giving Kansas City an early 7-0 lead.

After the two teams exchanged punts, Buffalo tied the game in the opening period when All-Star QB Jack Kemp hit WR Elbert Dubenion on a 69-yard pass play to tie the score at 7-7. Few thought it would be the Bills last score of the day, but Kansas City would eventually outscore Buffalo 24-0 in the final three quarters.

While the Chiefs defense clamped down on the Bills, Dawson led the Kansas City offense to 10 second-quarter points. A 28-yard punt return by RB Mike Garrett set the Chiefs up at the Buffalo 45-yard line and six plays later the KC signal-caller found WR Otis Taylor for a 29-yard touchdown pass.

The game's decisive play then came just before halftime. Kemp had marched the Bills to the Chiefs eight-yard line, but was picked off at the goal line by S Johnny Robinson, who raced 72 yards with the interception before being brought down at the Buffalo 28-yard line. K Mike Mercer then hit a 32-yard FG with 0:03 left in the half to give the Chiefs a 17-7 lead heading into the locker room.

The third quarter proved to be a defensive tussle as the two teams each exchanged a pair of punts. Kansas City would get to the Buffalo 42-vard line late in the period, but a 49-yard kick by Mercer fell short leaving the score at 17-7 with 15 minutes remaining.

Kansas City then broke the game wide open as Garrett applied the coup de grace for the Chiefs, scoring on runs of one and 18 yards to make the count 31-7. A 47-yard Dawson pass to E Chris Burford set up Garrett's first TD which came on fourth-and-goal. Buffalo fumbled on its next offensive snap and S Bobby Hunt fell on the loose ball at the Bills 21. Three plays later Garrett started left and then reversed his field to get into the end zone for a second time.

Kemp couldn't move the Bills on their next possession and was picked off by CB Emmitt Thomas on Buffalo's final drive of the day as Kansas City won its second AFL title in four years and awaited the Green Bay Packers in Super Bowl I.

CHIEFS	 Arbanas, 29-yard pass from
	Dawson (Mercer kick).
BILLS	 Dubenion, 69-yard pass from
	Kemp (Lusteg kick).
CHIEFS	 Taylor, 29-vard pass from Dawso

(Mercer kick). Mercer, 32-yard FG. **CHIEFS**

CHIEFS - Garrett, 1-vard run (Mercer kick). **CHIEFS** Garrett, 18-yard run (Mercer kick).

Team Statistics Bill	s	Chiefs
First Downs	9	14
Total Net Yards 25	5	277
Rushes/Net Yards 13/4	0	33/113
Net Passing 21	5	164
Pass Attempts/Completions 27/1	2	24/16
Had Intercepted	2	0
Times Sacked/Yards Lost 4/3	8	7/63
Punts/Average 8/39.	3	6/42.3
Penalties/Yards 3/2	:3	4/40
Fumbles/Lost	2	1/0

RUSHING

CHIEFS	— Garrell 13-39, 2 1DS,
	McClinton 11-38; Dawson, 5-28;
	Coan 2-6; G. Thomas 2-2.
BILLS	 Carlton 9-31; Burnett 3-6; Kemp 1-3
	RECEIVING

Taylor 5-78, TD; Burford 4-76; **CHIEFS** Garrett 4-16; Arbanas 2-44, TD; McClinton 1-13.

BILLS Burnett 6-127; Dubenion 2-79, TD; Bass 2-26; Crockett 1-16; Carlton 1-5. PASSING

CHIEFS — Dawson 16-24-227, 2 TDs, 0 INTs. - Kemp 12-27-253, 1 TD, 2 INTs. **BILLS**


INTERCEPTIONS

CHIEFS

- Robinson 1-72; E. Thomas 1-26. **BILLS**

FIELD GOALS CHIEFS — Mercer (32) 49S.

BILLS — None.



RB Mike Garrett's two TDs helped propel Kansas City to an AFL title and a berth in Super Bowl I.

SUPER BOWL I



Packers 35, Chiefs 10



January 15, 1967 • Los Angeles Memorial Coliseum • 63,036

KANSAS CITY..... 0 10 10 GREEN BAY 7 35

Representing themselves and the American Football League in the first championship match with the National Football League, the Chiefs played well for one half before bowing to the supremacy of the Green Bay Packers. Vince Lombardi's Packers - one of the great pro football teams of all time - won Super Bowl I by a 35-10 score. The Packers held a slim 14-10 advantage at the half before the game turned on one play in the third quarter.

Green Bay opened the scoring on its second possession when the game's Most Valuable Player, QB Bart Starr, passed 37 yards to TE Max McGee, who made a remarkable one-handed catch for a touchdown. McGee, who had caught just four passes during the regular season, became an unlikely hero for the Packers after starter Boyd Dowler was injured on the game's opening series. McGee finished the game with seven catches for 138 yards and two TDs.

Behind QB Len Dawson, the Chiefs marched into Green Bay territory on their next drive, but K Mike Mercer misfired on a 40-yard FG to leave the score 7-0 after one quarter. However, Kansas City would tie the game on its next possession after a 31-yard completion to WR Otis Taylor set up a seven-yard scoring pass to RB Curtis McClinton.

Green Bay would go right back on top when RB Jim Taylor scored from 14 yards out on the Packers vaunted sweep. Kansas City's next drive featured a 27-yard completion to E Chris Burford and culminated with a 31-yard Mercer FG as the Chiefs narrowed Green Bay's lead to a 14-10 margin.

The Chiefs momentum carried over to the third quarter as Kansas City moved to a first down on its initial possession. But then the game's key play - one that doomed the underdog Chiefs - unfolded when S Willie Wood intercepted a Dawson pass intended for TE Fred Arbanas at midfield. Wood returned it all the way to the Chiefs five-yard line, where RB Elijah Pitts ran for the first of his two touchdowns as Green Bay would establish a 21-10 lead.

The Packers defense forced Kansas City to punt on its next two possessions, setting up another Starrto-McGee touchdown pass. That duo would connect on completions of 11 and 16 yards on a 10-play, 56-yard drive before McGee hauled in a 13-yard score to up the Packer advantage to 28-10.

Kansas City dodged a scoring threat when CB Willie Mitchell picked off a Starr pass at the Chiefs 11-yard line in the fourth quarter, but it would be Green Bay's only miscue of the day. The Packers defense would stifle the AFL Champions for the remainder of the game as the Chiefs crossed midfield just once in the fourth quarter.

A 37-yard pass to McGee would set up the Packers final score, a one-yard Pitts TD run. That score put the finishing touch on a 35-10 victory as Green Bay claimed the first of two straight Super Bowl titles, while Kansas City would have to wait until Super Bowl IV for redemption on football's biggest stage.

PACKERS	 McGee, 37-yard pass from Starr
	(Chandler kick).

CHIEFS McClinton, 7-yard pass from Dawson (Mercer kick).

Taylor, 14-yard run (Chandler kick). **PACKERS**

Mercer, 31-yard FG. **CHIEFS**

PACKERS -Pitts, 5-yard run (Chandler kick). **PACKERS** McGee, 13-yard pass from Starr (Chandler kick).

PACKERS — Pitts, 1-yard run (Chandler kick).

Team Statistics Pa	ackers	Chiefs
First Downs	21	17
Total Net Yards	358	239
Rushes/Net Yards	33/130	19/72
Net Passing	228	167
Pass Attempts/Completions		32/17
Had Intercepted	1	1
Sacked/Yards Lost		6/61
Punts/Average	4/43.3	7/45.3
Penalties/Yards	. 4/40	4/26
Fumbles/Lost	1/0	1/0

RUSHING

CHIEFS Dawson 3-24; Garrett 6-17; McClinton 6-16; Beathard 1-14;

Coan 3-1.

PACKERS -Taylor 16-53, TD; Pitts 11-45, 2 TDs;

Anderson 4-30; Grabowski 2-2.

RECEIVING

CHIEFS Burford 4-67; Taylor 4-57;

Garrett 3-28; McClinton 2-34, TD; Arbanas 2-30; Carolan 1-7;

Coan 1-5.

PACKERS -McGee 7-138, 2 TDs; Dale 4-59;

Fleming 2-22; Pitts 2-32.

PASSING

CHIEFS Dawson 16-27-211, 1 TD, 1 INT;

Beathard 1-5-17, 0 TDs, 0 INTs.

PACKERS -Starr 16-23-250, 2 TDs, 1 INT; Bratkowski 0-1-0, 0 TDs, 0 INTs.


INTERCEPTIONS

CHIEFS — Mitchell 1-0.

PACKERS — Wood 1-50.

FIELD GOALS CHIEFS — Mercer 40WR (31).

PACKERS — None.



DT Buck Buchanan levels a hit on QB Bart Starr, who earned MVP honors in Super Bowl I.

RAIDERS

1968 AFL DIVISIONAL PLAYOFF GAME

Raiders 41, Chiefs 6



December 22, 1968 • Oakland-Alameda County Coliseum • 54,444

KANSAS CITY	0	6	0	0	_	6
OAKLAND 2	1	7	0	13	_	41

Oakland jumped out to an early 21-0 lead and picked off QB Len Dawson four times, posting a convincing 41-6 victory in the initial postseason meeting between the Chiefs and Raiders. The two teams had both finished 12-2 and split a pair of regular season contests, setting up this playoff meeting for the right to advance to the AFL Championship Game.

RAIDERS
— Biletnikoff, 24-yard pass from Lamonica (Blanda kick).
— Wells, 23-yard pass from Lamonica (Blanda kick).
— Biletnikoff, 24-yard pass from Lamonica (Blanda kick).
— Biletnikoff, 24-yard pass from Lamonica (Blanda kick).
— Stenourd, 0-yard FG.

The Chiefs defense had allowed a franchise-record 170 points during the regular season, but QB Daryle Lamonica and WR Fred Biletnikoff made play after play against Kansas City. Lamonica finished the day with 345 passing yards and five TD passes, the highest postseason totals ever amassed against Kansas City. Biletnikoff also had a record-setting day, registering 180 receiving yards and three scores, the best individual receiving day produced versus the Chiefs in the playoffs.

The Lamonica-Biletnikoff connection clicked early and often, accounting for three plays and 60 yards on Oakland's opening possession, including a 24-yard TD pass to put the Raiders ahead 7-0.

With the Chiefs backed up at their own two-yard line, P Jerrel Wilson's punt would go off the side of his foot, giving the Raiders the ball at the Kansas City 25-yard line. Three plays later, a 23-yard scoring grab by WR Warren Wells made the score 14-0. The two teams would exchange punts before Lamonica lofted a 44-yard aerial to Biletnikoff to make the score 21-0 at the end of the first quarter.

Kansas City's offense showed some life to open the second quarter. Dawson hit WR Otis Taylor for a 55-yard gain to put the Chiefs in scoring position, but KC could not crack the end zone on three tries from inside the five-yard line as the club would settle for a 10-yard K Jan Stenerud FG to make the count 21-3.

Two possessions later, the Chiefs got excellent field position at the Oakland 38. A 31-yard pass to WR Ron Pitts moved KC to the seven-yard line, but again the offense couldn't cross the goal line, resulting in an eight-yard Stenerud FG. The Raiders responded with a 54-yard Lamonica-to-Biletnikoff TD to close the first half, giving Oakland a commanding 28-6 lead.

The Chiefs defense forced a punt on Oakland's first drive of the second half and then held the Raiders out of the end zone on fourth-and-goal from the one on their next possession to keep the contest within reach. But Kansas City's offense couldn't put points on the board despite getting deep into Oakland territory twice as a missed 37-yard FG and an interception haulted those drives

The Raiders slammed the door shut in the fourth quarter as Wells caught his second TD of the day and K George Blanda tacked on a pair of FGs to up the Oakland lead to 41-6. Dawson was unable to rally the Chiefs as each of the club's final three possessions ended with interceptions and Oakland advanced to its second straight AFL Championship Game.

	znemmen, z r yana paee nem
	Lamonica (Blanda kick).
RAIDERS	 Wells, 23-yard pass from
	Lamonica (Blanda kick).
RAIDERS	 Biletnikoff, 44-yard pass from
	Lamonica (Blanda kick).
CHIEFS	 Stenerud, 10-yard FG.
CHIEFS	 Stenerud, 8-yard FG.
RAIDERS	 Biletnikoff, 54-yard pass from
	Lamonica (Blanda kick).
RAIDERS	 Wells, 35-yard pass from
	Lamonica (Blanda kick).
RAIDERS	— Blanda, 41-yard FG.
RAIDERS	— Blanda, 40-yard FG.
	•

Team Statistics	Raiders	Chiefs
First Downs	22	13
Total Net Yards	454	312
Rushes/Net Yards	. 30/118	24/70
Net Passing	336	242
Pass Attempts/Completions		36/17
Had Intercepted	0	4
Sacked/Yards Lost		1/11
Punts/Average	. 5/45.4	6/50.3
Penalties/Yards	1/5	4/49
Fumbles/Lost	1/0	2/0

RUSHING

— Holmes 13-46; Hayes 3-10;
Dawson 2-9; Garrett 6-5.
- Smith 13-74; Banaszak 3-19
Dixon 10-13; Hagberg 4-12.

RECEIVING
CHIEFS — Pitts 5-56; Taylor 4-117;

Garrett 4-31; Richardson 3-57; Holmes 1-(-8).

RAIDERS — Biletnikoff 7-180, 3 TDs; Smith 5-25; Wells 4-93, 2 TD; Cannon 2-15; Dixon 1-7. PASSING

CHIEFS — Dawson 17-36-253, 0 TDs, 4 INTs.
 RAIDERS — Lamonica 19-39-345, 5 TDs, 0 INTs.

INTERCEPTIONS

CHIEFS — None.

RAIDERS — Wilson 1-14; Hopkins 1-7;

Conners 1-5; Brown 1-0.

FIELD GOALS


CHIEFS — Stenerud (10) (8) 39S. **RAIDERS** — Blanda (41) (40).



LB Willie Lanier (63), DT Buck Buchanan (86) and LB Jim Lynch (51) corral RB Roger Hagberg.

1969 AFL DIVISIONAL PLAYOFF GAME

Chiefs 13, Jets 6





KANSAS CITY..... 0 3 - 13 3 **NEW YORK 3** 0 3 6

Kansas City had throttled the Jets in the regular season, but getting a playoff victory against the reigning World Champions would prove much more difficult. The Chiefs defense would rise up for a monumental goal line stand, while the offense would get into the end zone when it mattered most as Kansas City claimed a 13-6 victory.

New York was led by QB Joe Namath, but throwing the ball accurately in the swirling winds of Shea Stadium would prove difficult for the charismatic MVP of Super Bowl III. The Jets passer connected on just 14 of 40 attempts for 164 yards and was picked off three times.

New York got on the board first with a 27-yard K Jim Turner field goal to go up 3-0. QB Len Dawson then started KC's next drive with a 13-yard pass to WR Otis Taylor, a 12-yard connection to TE Fred Arbanas and a 17-yard screen to RB Wendell Hayes. After missing a 47-yard FG on KC's first drive, this time K Jan Stenerud connected on a 23-yard FG to knot the

Neither club could muster much offense for the remainder of the first half. Stenerud would misfire on a 44-yard kick on KC's only other legitimate scoring shot, leaving the score deadlocked at intermission.

Kansas City's defense would turn up the pressure in the third quarter. CB Emmitt Thomas would register the Chiefs first INT of the day, setting up a 47-yard FG attempt that sailed wide left in the blustery conditions. New York's next possession would be terminated by the first of two interceptions on the day by CB Jim Marsalis. After the Jets were penalized for running into P Jerrel Wilson, a 27-yard pass to Arbanas put KC in New York territory. A 25-yard Stenerud FG then gave the Chiefs a slim, 6-3 advantage.

Namath responded by moving the Jets into scoring position early in the fourth quarter. A pass interference call in the end zone would give the home squad firstand-goal at the one, setting the stage for the biggest goal-line stand in Chiefs history.

RB Matt Snell gained half a yard off right tackle on first down before S Johnny Robinson arrived on the scene, while RB Bill Mathis was stuffed for no gain by LB Willie Lanier on second down. Namath attempted a bootleg on third down, but was hit by LB Jim Lynch and threw the ball away, forcing the Jets to settle for a seven-yard Turner field goal to tie the contest at 6-6.

Dawson and the Chiefs would immediately strike back. A 61-yard bomb to Taylor would set up the game's only TD. WR Gloster Richardson made the biggest grab of his career, hauling in a 19-yard scoring strike from Dawson on the next play. Marsalis would then record his second INT of Namath on the Jets final possession to ensure a tightly-contested 13-6 playoff win, sending Kansas City to the AFL's final title game at Oakland.

- J. Turner, 28-yard FG. **CHIEFS** - Stenerud, 23-yard FG. **CHIEFS** - Stenerud, 25-yard FG. **JETS** — J. Turner, 7-yard FG. **CHIEFS**

- Richardson, 19-yard pass from Dawson (Stenerud kick).

Team Statistics	Jets	Chiefs
First Downs	19	14
Total Net Yards	. 235	276
Rushes/Net Yards	22/87	30/99
Net Passing	. 148	177
Pass Attempts/Completions	40/14	27/12
Had Intercepted	3	0
Sacked/Yards Lost	2/16	2/24
Punts/Average	5/37.2	6/33.5
Penalties/Yards	3/15	5/63
Fumbles/Lost	1/1	0/0

RUSHING

CHIEFS	 — Garrett 18-67; Hayes 10-32;
	Holmes 1-0; McVea 1-0.
JETS	— Snell 12-61; Boozer 3-14;
	Mathis 6-11: Namath 1-1.

RECEIVING

CHIEFS	— Hayes 5-46; Taylor 2-74;						
	Arbanas 2-39; Holmes 1-29;						
	Richardson 1-19, TD; Pitts 1-(-6).						
JETS	— Sauer 5-61; Lammons 3-37;						
	D. Turner 2 25, Maymard 1 10,						

B. Turner 2-25; Maynard 1-18; Boozer 1-10; Snell 1-9; Mathis 1-4. **PASSING**

CHIFFS — Dawson 12-27-201, 1 TD, 0 INTs. **JETS** — Namath 14-40-164, 0 TDs, 3 INTs. INTERCEPTIONS

Marsalis 2-42: Thomas 1-0.


FIELD GOALS

JETS — None.

CHIEFS

 Stenerud 47S (23) 44WR 47WL (25). **CHIEFS**

JETS - J. Turner (28) (7).



LB Willie Lanier (63) and S Johnny Robinson (42) spearhead a pivotal goal-line stand.



AFC CHAMPIONSHIP GAME RESULTS



0540011	D.4.T.E.	DECLUT	OUTE
SEASON	DATE	RESULT	SITE
1960	1-1-61	Houston 24, L.A. Chargers 16	Houston
1961	12-24-61	Houston 10, San Diego 3	San Diego
1962	12-23-62	Dallas 20, Houston 17**	Houston
1963	1-5-64	San Diego 51, Boston 10	San Diego
1964	12-26-64	Buffalo 20, San Diego 7	Buffalo
1965	12-26-65	Buffalo 23, San Diego 0	San Diego
1966	1-1-67	Kansas City 31, Buffalo 7	Buffalo
1967	12-31-67	Oakland 40, Houston 7	Oakland
1968	12-29-68	N.Y. Jets 27, Oakland 23	New York
1969	1-4-70	Kansas City 17, Oakland 7	Oakland
1970	1-3-71	Baltimore 27, Oakland 17	Baltimore
1971	1-2-72	Miami 21, Baltimore 0	Miami
1972	12-31-72	Miami 21, Pittsburgh 17	Pittsburgh
1973	12-30-73	Miami 27, Oakland 10	Miami
1974	12-29-74	Pittsburgh 24, Oakland 13	Oakland
1975	1-4-76	Pittsburgh 16, Oakland 10	Pittsburgh
1976	12-26-76	Oakland 24, Pittsburgh 7	Oaklanď
1977	1-1-78	Denver 20, Oakland 17	Denver
1978	1-7-79	Pittsburgh 34, Houston 5	Pittsburgh
1979	1-6-80	Pittsburgh 27, Houston 13	Pittsburgh
1980	1-11-81	Oakland 34, San Diego 27	San Diego
1981	1-10-82	Cincinnati 27, San Diego 7	Cincinnati
1982	1-23-83	Miami 14, N.Ý. Jets 0	Miami
1983	1-8-84	L.A. Raiders 30, Seattle 14	Los Angeles
1984	1-6-85	Miami 45, Pittsburgh 28	Miami
1985	1-12-86	New England 31, Miami 14	Miami
1986	1-11-87	Denver 23, Cleveland 20*	Cleveland
1987	1-17-88	Denver 38, Cleveland 33	Denver
1988	1-8-89	Cincinnati 21, Buffalo 10	Cincinnati
1989	1-14-90	Denver 37, Cleveland 21	Denver
1990	1-20-91	Buffalo 51, L.A. Raiders 3	Buffalo
1991	1-12-92	Buffalo 10, Denver 7	Buffalo
1992	1-17-93	Buffalo 29, Miami 10	Miami
1993	1-23-94	Buffalo 30, Kansas City 13	Buffalo
1994	1-15-95	San Diego 17, Pittsburgh 13	Pittsburgh
1995	1-14-96	Pittsburgh 20, Indianapolis 16	Pittsburgh
1996	1-12-97	New England 20, Jacksonville 6	New England
1997	1-11-98	Denver 24, Pittsburgh 21	Pittsburgh
1998	1-17-99	Denver 23, N.Y. Jets 10	Denver
1999	1-23-00	Tennessee 33, Jacksonville 14	Jacksonville
2000	1-14-01	Baltimore 16, Oakland 3	Oakland
2001	1-27-02	New England 24, Pittsburgh 17	Pittsburgh
2002	1-19-03	Oakland 41, Tennessee 24	Oakland
2003	1-18-04	New England 24, Indianapolis 14	New England
2004	1-23-05	New England 41, Pittsburgh 27	Pittsburgh
2005	1-22-06	Pittsburgh 34, Denver 17	Denver
2006	1-21-07	Indianapolis 38, New England 34	Indianapolis
2007	1-20-08	New England 21, San Diego 12	New England
2008	1-18-09	Pittsburgh 23, Baltimore 14	Pittsburgh
2009 2010	1-24-10 1-23-11	Indianapolis 30, N.Y. Jets 17 Pittsburgh 24, N.Y. Jets 19	Indianapolis Pittsburgh
2010	1-23-11	New England 23, Baltimore 20	New England
2011	1-22-12	Baltimore 28, New England 13	New England
2012	1-19-14	Denver 26, New England 16	Denver
2013	1-18-15	New England 45, Indianapolis 7	New England
2015	1/24/16	Denver 20, New England 18	Denver
2016	1/22/17	New England 36, Pittsburgh 17	New England
* Overtime			

* Overtime

** Double Overtime Note: Includes AFL Championship Games, 1960-69



NFC CHAMPIONSHIP GAME RESULTS



			0.75
SEASON	DATE	RESULT	SITE
1960	12-26-60	Philadelphia 17, Green Bay 13	Philadelphia
1961	12-31-61	Green Bay 37, New York 0	Green Bay
1962	12-30-62	Green Bay 16, New York 7	New York
1963	12-29-63	Chicago 14, New York 10	Chicago
1964	12-27-64	Cleveland 27, Baltimore 0	Cleveland
1965	1-2-66	Green Bay 23, Cleveland 12	Green Bay
1966	1-1-67	Green Bay 34, Dallas 27	Dallas
1967	12-31-67	Green Bay 21, Dallas 17	Green Bay
1968 1969	12-29-68	Baltimore 34, Cleveland 0	Cleveland Minnesota
1970	1-4-70 1-3-71	Minnesota 27, Cleveland 7 Dallas 17, San Francisco 10	San Francisco
1970	1-2-72	Dallas 14, San Francisco 10	Dallas
1972	12-31-72	Washington 26, Dallas 3	Washington
1973	12-30-73	Minnesota 27, Dallas 10	Dallas
1974	12-29-74	Minnesota 14, Los Angeles 10	Minnesota
1975	1-4-76	Dallas 37, Los Angeles 7	Los Angeles
1976	12-26-76	Minnesota 24, Los Angeles 13	Minnesota
1977	1-1-78	Dallas 23, Minnesota 6	Dallas
1978	1-7-79	Dallas 28, Los Angeles 0	Los Angeles
1979	1-6-80	Los Angeles 9, Tampa Bay 0	Tampa Bay
1980	1-11-81	Philadelphia 20, Dallas 7	Philadelphia
1981	1-10-82	San Francisco 28, Dallas 27	San Francisco
1982	1-22-83	Washington 31, Dallas 17	Washington
1983	1-8-84	Washington 24, San Francisco 21	Washington
1984	1-6-85	San Francisco 23, Chicago 0	San Francisco
1985	1-12-86	Chicago 24, L.A. Rams 0	Chicago
1986	1-11-87	N.Y. Giants 17, Washington 0	East Rutherford
1987	1-17-88	Washington 17, Minnesota 10	Washington
1988	1-8-89	San Francisco 28, Chicago 3	Chicago
1989	1-14-90	San Francisco 30, L.A. Rams 3	San Francisco
1990	1-20-91	N.Y. Giants 15, San Francisco 13	San Francisco
1991	1-12-92	Washington 41, Detroit 10	Washington
1992 1993	1-17-93 1-23-94	Dallas 30, San Francisco 20 Dallas 38, San Francisco 21	San Francisco Dallas
1994	1-5-95	San Francisco 38, Dallas 28	San Francisco
1995	1-14-96	Dallas 38, Green Bay 27	Dallas
1996	1-12-97	Green Bay 30, Carolina 13	Green Bay
1997	1-11-98	Green Bay 23, San Francisco 10	San Francisco
1998	1-17-99	Atlanta 30, Minnesota 27*	Minnesota
1999	1-23-00	St. Louis 11, Tampa Bay 6	St. Louis
2000	1-14-01	N.Y. Giants 41, Minnesota 0	East Rutherford
2001	1-27-02	St. Louis 29, Philadelphia 24	St. Louis
2002	1-19-03	Tampa Bay 27, Philadelphia 10	Philadelphia
2003	1-18-04	Carolina 14, Philadelphia 3	Philadelphia
2004	1-23-05	Philadelphia 27, Atlanta 10	Philadelphia
2005	1-22-06	Seattle 34, Carolina 14	Seattle
2006	1-21-07	Chicago 39, New Orleans 14	Chicago
2007	1-20-08	N.Y. Giants 23, Green Bay 20*	Green Bay
2008	1-18-09	Arizona 32, Philadelphia 25	Arizona
2009	1-24-10	New Orleans 31, Minnesota 28*	New Orleans
2010	1-23-11 1-22-12	Green Bay 21, Chicago 14	Chicago
2011 2012	1-22-12	N.Y. Giants 20, San Francisco 17 San Francisco 28, Atlanta 24	San Francisco Atlanta
2012	1-19-14	Seattle 23, San Francisco 17	Seattle
2013	1-18-15	Seattle 28, Green Bay 22*	Seattle
2015	1-24-16	Carolina 49, Arizona 15	Carolina
2016	1-22-17	Atlanta 44, Green Bay 21	Atlanta
* Overtime	,		
	les NEL Chamr	nionshin Games 1960-69	

Note: Includes NFL Championship Games, 1960-69



SUPER BOWL RESULTS



•			<u> </u>
SUPER BOWL	DATE	RESULT	SITE
T I	1-15-67	Green Bay 35, Kansas City 10	Los Angeles
II	1-14-68	Green Bay 33, Oakland 14	Miami
III	1-12-69	N.Y. Jets 16, Baltimore 7	Miami
IV	1-11-70	Kansas City 23, Minnesota 7	New Orleans
V	1-17-71	Baltimore 16, Dallas 13	Miami
۷I	1-16-72	Dallas 24, Miami 3	New Orleans
VII	1-14-73	Miami 14, Washington 7	Los Angeles
VIII	1-13-74	Miami 24, Minnesota 7	Houston
IX	1-12-75	Pittsburgh 16, Minnesota 6	New Orleans
X	1-18-76	Pittsburgh 21, Dallas 17	Miami
ΧI	1-9-77	Oakland 32, Minnesota 14	Pasadena
XII	1-15-78	Dallas 27, Denver 10	New Orleans
XIII	1-21-79	Pittsburgh 35, Dallas 31	Miami
XIV	1-20-80	Pittsburgh 31, Los Angeles 19	Pasadena
XV	1-25-81	Oakland 27, Philadelphia 10	New Orleans
XVI	1-24-82	San Francisco 26, Cincinnati 21	Pontiac
XVII	1-24-62		Pasadena
XVIII	1-22-84	Washington 27, Miami 17	
XIX		L.A. Raiders 38, Washington 9	Tampa Stanford
	1-20-85	San Francisco 38, Miami 16	
XX	1-26-86	Chicago 46, New England 10	New Orleans
XXI XXII	1-25-87	N.Y. Giants 39, Denver 20	Pasadena San Dioga
	1-31-88	Washington 42, Denver 10	San Diego
XXIII	1-22-89	San Francisco 20, Cincinnati 16	Miami
XXIV	1-28-90	San Francisco 55, Denver 10	New Orleans
XXV	1-27-91	N.Y. Giants 20, Buffalo 19	Tampa
XXVI	1-26-92	Washington 37, Buffalo 24	Minneapolis
XXVII	1-31-93	Dallas 52, Buffalo 17	Pasadena
XXVIII	1-30-94	Dallas 30, Buffalo 13	Atlanta
XXIX	1-29-95	San Francisco 49, San Diego 26	Miami -
XXX	1-28-96	Dallas 27, Pittsburgh 17	Tempe
XXXI	1-26-97	Green Bay 35, New England 21	New Orleans
XXXII	1-25-98	Denver 31, Green Bay 24	San Diego
XXXIII	1-31-99	Denver 34, Atlanta 19	Miami
XXXIV	1-30-00	St. Louis 23, Tennessee 16	Atlanta
XXXV	1-28-01	Baltimore 34, N.Y. Giants 7	Tampa
XXXVI	2-3-02	New England 20, St. Louis 17	New Orleans
XXXVII	1-26-03	Tampa Bay 48, Oakland 21	San Diego
XXXVIII	2-1-04	New England 32, Carolina 29	Houston
XXXIX	2-6-05	New England 24, Philadelphia 21	Jacksonville
XL	2-5-06	Pittsburgh 21, Seattle 10	Detroit
XLI	2-4-07	Indianapolis 29, Chicago 17	Miami
XLII	2-3-08	N.Y. Giants 17, New England 14	Glendale
XLIII	2-1-09	Pittsburgh 27, Arizona 23	Tampa
XLIV	2-7-10	New Orleans 31, Indianapolis 17	South Florida
XLV	2-6-11	Green Bay 31, Pittsburgh 25	North Texas
XLVI	2-5-12	N.Y. Giants 21, New England 17	Indianapolis
XLVII	2-3-13	Baltimore 34, San Francisco 31	New Orleans
XLVIII	2-2-14	Seattle 43, Denver 8	New Jersey
XLIX	2-1-15	New England 28, Seattle 24	Glendale
50	2-7-16	Denver 24, Carolina 10	Santa Clara
LI	2-5-17	New England 34, Atlanta 28	Houston
	-		



FUTURE SUPER BOWL SITES



SUPER BOWL SITE
LII Minneapolis, Minn.
LIII Atlanta, Ga.

STADIUMU.S. Bank Stadium
Mercedes-Benz Stadium

DATEFebruary 4, 2018
February 3, 2019



HONORS

CHIEFS IN THE PRO FOOTBALL HALL OF FAME



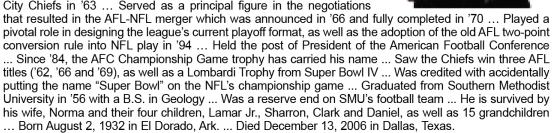
Lamar Hunt

Founder • 1960 - 2006

Southern Methodist Foolish Club (1959)

Chiefs Hall of Fame (1970) Pro Football Hall of Fame (1972)

Founded the American Football League in '59 and served as the league's first President ... Was the first AFL figure to be inducted into the Pro Football Hall of Fame on July 29, 1972 ... Described as the "architect, designer and builder of an impossible dream" by his Hall of Fame presenter, William Sullivan ... His Dallas Texans took the field as one of the AFL's charter franchises in '60 and became the Kansas City Chiefs in '63 ... Served as a principal figure in the negotiations



Lamar Hunt 11-Time Hall of Famer

Year	Hall of Fame	Location	Year	Hall of Fame	Location
1970	Chiefs	Kansas City, MO	1997	Texas Business	Houston, TX
1972	Pro Football	Canton, OH	2004	KC Business	Kansas City, MO
1982	U.S. Soccer	Oneonta, NY	2005	FC Dallas Walk of Fame	Frisco, TX
1984	Texas Sports	Waco, TX	2008	Famous Missourians	Jefferson City, MO
1993	International Tennis	Newport, RI	2008	SMU Athletics	Dallas, TX
1995	Missouri Sports	Springfield, MO			

THE LAMAR HUNT TROPHY

The winning team in the American Football Conference receives the Lamar Hunt Trophy, named in honor of Pro Football Hall of Fame inductee Lamar Hunt, the founder of the American Football League and the Kansas City Chiefs. First presented following the 1984 season, the 2010 season marked the debut of its redesign by Tiffany & Co. The new trophy reflects the sterling silver material of the Vince Lombardi Trophy, awarded each year to the Super Bowl champions. The Lamar Hunt Trophy is designed to depict the journey of the playoffs leading into the Super Bowl. The trophy's shape is based on the football shape used on the Vince Lombardi Trophy. It features an etched conference logo and the NFL Shield.



3	HOLLETOME	HUNT'S PRO FOOTBALL RECORD										HOLLETINE			
					REG	ULA	R SE	ASO	N				POSTS	SEAS	ON
	Year	W	L	Т	Year	W	L	Т	Year	W	L	Т	Year	W	L
	1960	8	6	0	1976	5	9	0	1992	10	6	0	1962	1	0
	1961	6	8	0	1977	2	12	0	1993	11	5	0	1966	1	1
	1962	11	3	0	1978	4	12	0	1994	9	7	0	1968	0	1
	1963	5	7	2	1979	7	9	0	1995	13	3	0	1969	3	0
	1964	7	7	0	1980	8	8	0	1996	9	7	0	1971	0	1
	1965	7	5	2	1981	9	7	0	1997	13	3	0	1986	0	1
	1966	11	2	1	1982	3	6	0	1998	7	9	0	1990	0	1
	1967	9	5	0	1983	6	10	0	1999	9	7	0	1991	1	1
	1968	12	2	0	1984	8	8	0	2000	7	9	0	1992	0	1
	1969	11	3	0	1985	6	10	0	2001	6	10	0	1993	2	1
	1970	7	5	2	1986	10	6	0	2002	8	8	0	1994	0	1
	1971	10	3	1	1987	4	11	0	2003	13	3	0	1995	0	1
	1972	8	6	0	1988	4	11	1	2004	7	9	0	1997	0	1
	1973	7	5	2	1989	8	7	1	2005	10	6	0	2003	0	1
	1974	5	9	0	1990	11	5	0	2006	9	7	0	2006	0	1
	1975	5	9	0	1991	10	6	0	Totals	375	321	12	Totals	8	13

Bobby Bell Linebacker • 1963-74

Minnesota Draft (No. 7 - 1963)

Chiefs Hall of Fame (1980) Pro Football Hall of Fame (1983)

Considered by many as the greatest outside linebacker to ever play the game ... Became the first Chiefs player to be enshrined in the Pro Football Hall of Fame when he was presented by Hank Stram on July 30, 1983 ... Was just the fifth American Football League performer to be immortalized in Canton ... Superb athlete began his pro career as a defensive end because the Chiefs needed help at that position when he joined the club as a seventh-round draft choice in '63 ... Was moved to

linebacker in '65, where he earned a spot in the AFL All-Star game or the Pro Bowl each of the next nine years



... Was named to the AFL's All-Time Team by the Pro Football Hall of Fame ... Starred on two AFL Championship teams, playing in Super Bowls I and IV ... Did not miss a contest during his 12-year career, playing in 168 consecutive games ... Intercepted 26 passes and recovered 15 fumbles ... Scored nine career TDs, including a 53-yard kickoff return ... His eight defensive touchdowns are the most of any player in franchise annals ... Versatile performer handled deep snapping on punts and kicks for the Chiefs ... Began his collegiate career as a quarterback at Minnesota ... Switched to defensive tackle as a sophomore and earned All-America honors at that position as both a junior and senior ... Received the Outland Trophy as college football's outstanding lineman in '62 ... Played on the College All-Star team that defeated the Green Bay Packers in '63 ... Is enshrined in the College Football (1991) and Missouri Sports Halls of Fame (1995) ... Was an all-state QB at Cleveland High School in Shelby, N.C. ... Resides in Kansas City and is currently retired after previously doing marketing for Factory Motor Parts ... Born June 17, 1940 in Shelby, N.C.



BELL'S PRO STATISTICS

GD THE		INTERCEPTIONS						
	Games	No.	Yds.	Avg.	LG	TD	Recoveries	
Chiefs Totals	168	26	479	18.4	61	6	15	
Postseason	7	0	0	0.0		0	0	

Additional Stats: Had one kickoff return for a 53-yard TD vs. Denver (11/27/69).

BELL'S PRO SCORES (9)

Date	Opponent	How Scored	Re	sult
10/18/64	Buffalo	20-yard fumble return	L	Kansas City 22, Buffalo 35
10/3/65	Boston	38-yard INT return	W	Kansas City 27, Boston 17
10/16/66	Oakland	7-yard fumble return	L	Kansas City 13, Oakland 34
9/9/67	@ Houston	32-yard INT return	W	Kansas City 25, Houston 20
11/27/69	Denver	53-yard kickoff return	W	Kansas City 31, Denver 17
11/8/70	Houston	45-yard INT return	W	Kansas City 24, Houston 9
12/19/71	Buffalo	26-yard INT return	W	Kansas City 22, Buffalo 9
12/3/72	Denver	61-yard INT return	W	Kansas City 24, Denver 21
10/6/74	Denver	28-yard INT return	L	Kansas City 14, Denver 17

REGULAR SEASON SINGLE GAME CAREER HIGHS

Interceptions: 2 at San Diego (12/8/68)

Long INT Return: 61 vs. Denver (12/3/72)

INT Return Yards: 61 vs. Denver (12/3/72)


Fumble Recoveries: 2 at N.Y. Titans (11/16/69)

Willie Lanier Linebacker • 1967-77

Morgan State Draft (No. 2b - 1967) Chiefs Hall of Fame (1985)
Pro Football Hall of Fame (1986)

A ferocious tackler who served as the intelligent and disciplined quarterback of the Chiefs vaunted defense, manning the club's middle linebacker post for 11 glorious seasons ... Presented by Lamar Hunt at the Pro Football Hall of Fame enshrinement ceremonies on August 2, 1986 ... Named to the NFL's 75th Anniversary Team in '94 ... Had the speed and agility to grab 27 career interceptions, good for the ninth-best

total in franchise annals ... His 18 fumble recoveries rank second in club history ... A second-round draft choice



in '67, he missed just five games during his pro career, which spanned 149 contests ... Played in two AFL All-Star games and six AFC-NFC Pro Bowls ... Named the Outstanding Defensive Player in the '72 Pro Bowl ... Helped the Chiefs to their only World Championship, a Super Bowl IV victory over Minnesota ... Became a starter four games into his rookie season ... Became the first Chiefs player to be named the NFL Man of the Year in '72 ... Is a member of both the Missouri Sports Hall of Fame (1999) and the College Football Hall of Fame (2000) ... Was a two-time Small College All-America pick at Morgan State, graduating with a B.S. in Administration ... Named MVP of the '66 Tangerine Bowl ... Attended Maggie L. Walker High School in Richmond, Va. ... Lives in Richmond, and serves as President of Lanier Group, an acquisition company ... Was formerly Chairman and CEO of Syncreon US, a supply chain management corporation ... Was nicknamed "Honey Bear" because he looked and acted friendly, but was ravenous on the field ... Born August 21, 1945 in Clover, Va.



NFL 75TH ANNIVERSARY TEAM

Linebackers

 Dick Butkus
 1965-73

 Jack Ham
 1971-82

 Ted Hendricks
 1969-83

 Jack Lambert
 1974-84

Willie Lanier 1967-77
Ray Nitschke 1958-72
Lawrence Taylor 1981-93





LANIER'S PRO STATISTICS

WINNIN
HALL" FAME
-

			FUMBLE				
	Games	No.	Yds.	Avg.	LG	TD	Recoveries
Chiefs Totals	149	27	440	16.3	75	2	18
Postseason	5	2	26	13.0	17	0	0

Additional Stats: Had one kickoff return for one yard at San Diego (10/15/67).

LANIER'S PRO SCORES (3)

Date	Opponent	How Scored	Re	sult
12/8/68	@ San Diego	75-yard INT Return	W	Kansas City 40, San Diego 3
9/30/73	Oakland	17-yard INT Return	W	Kansas City 16, Oakland 3
11/18/74	@ Denver	Safety, tackled Otis Armstrong	W	Kansas City 42, Denver 34

REGULAR SEASON SINGLE GAME CAREER HIGHS

Interceptions: 2 vs. Denver (12/6/70)

Fumble Recoveries: 2 vs. Cincinnati (10/15/72)

INT Return Yards: 75 at San Diego (12/8/68)

vs. San Diego (12/16/73)

Long INT Return: 75 at San Diego (12/8/68)


Len Dawson Quarterback • 1962-75

Purdue Free Agent (1962)

Chiefs Hall of Fame (1979) Pro Football Hall of Fame (1987)

Heart and soul of the Texans/Chiefs franchise during his illustrious career ... Presented by Hank Stram during Canton enshrinement ceremonies on August 8, 1987 ... During his tenure as the team's field general, he helped make the Chiefs one of pro football's premier teams and wound up among the elite passers in the game's history ... Under his guidance, the Chiefs were perennial contenders and won AFL Championships in '62, '66 and '69 ... Was MVP of Super Bowl

IV when he directed Kansas City to a 23-7 win over the heavily-favored Minnesota Vikings ... Won the AFL passing title four times and still holds Chiefs career marks for pass attempts (3,696), completions (2,115), passing yards (28,507) and touchdowns (237) ... Started his pro career as a first-round draft pick of Pittsburgh



Pro Totals

Postseason

in '57, then landed with Cleveland before being cut by the Browns on June 12, 1962 ... Was signed by the Texans as a free agent on July 2, 1962 ... Named to six AFL All-Star teams and one Pro Bowl squad ('71) ... Named AFL Player of the Year in '62 ... Started 158 regular season games for Kansas City, by far the most of any signal-caller in franchise history ... Led the AFL in passing four different seasons ('62, '64, '66 and '68) ... Paced the AFL in completion percentage eight times, including a string of six straight seasons from '64-69, the longest streak in NFL history ... Named the '73 NFL Man of the Year as pro football's outstanding playercitizen ... Retired on May 1, 1976 ... Was enshrined in the Missouri Sports Hall of Fame in '94 ... Led the Big Ten in passing and total offense for three seasons at Purdue ... Does color commentary on the Chiefs Radio Network and is a sports analyst at KMBC-TV in Kansas City ... Nicknamed "Lenny the Cool" ... Born June 20, 1935 in Alliance, Ohio.

DAWSON'S PRO STATISTICS PASSING

						Comp.	Yds.		TD		INT		
Year	Team	G-S	Att.	Comp	. Yds.	Pct.	Att.	TD	Pct.	INT	Pct.	LG	Rating
1957	Pittsburgh	3-1	4	2	25	50.0	6.3	0	0.0	0	0.0	15	69.8
1958	Pittsburgh	4-0	6	1	11	16.7	1.8	0	0.0	2	33.3	11	0.0
1959	Pittsburgh	12-0	7	3	60	42.9	8.6	1	14.3	0	0.0	32	113.1
1960	Cleveland	2-1	13	8	23	61.5	1.8	0	0.0	0	0.0	23	65.9
1961	Cleveland	7-1	15	7	85	46.7	5.7	1	6.7	3	20.0	17	47.2
1962	Dallas (AFL)	14-14	310	189	2,759	61.0	8.9	29	9.4	17	5.5	92	98.3
1963	Kansas City	14-13	352	190	2,389	54.0	6.8	26	7.4	19	5.4	82	77.5
1964	Kansas City	14-14	354	199	2,879	56.2	8.1	30	8.5	18	5.1	72	89.9
1965	Kansas City	14-12	305	163	2,262	53.4	7.4	21	6.9	14	4.6	67	81.3
1966	Kansas City	14-14	284	159	2,527	56.0	8.9	26	9.2	10	3.5	89	101.7
1967	Kansas City	14-14	357	206	2,651	57.7	7.4	24	6.7	17	4.8	71	83.7
1968	Kansas City	13-13	224	131	2,109	58.5	9.4	17	7.6	9	4.0	92	98.6
1969	Kansas City	9-7	166	98	1,323	59.0	8.0	9	5.4	13	7.8	55	69.9
1970	Kansas City	14-13	262	141	1,876	53.8	7.2	13	5.0	14	5.3	61	71.0
1971	Kansas City	14-13	301	167	2,504	55.5	8.3	15	5.0	13	4.3	82	81.6
1972	Kansas City	14-12	305	175	1,835	57.4	6.0	13	4.3	12	3.9	44	72.8
1973	Kansas City	8-6	101	66	725	65.3	7.2	2	2.0	5	5.0	48	72.4
1974	Kansas City	14-8	235	138	1,573	58.7	6.7	7	3.0	13	5.5	84	65.8
1975	Kansas City	12-5	140	93	1,095	66.4	7.8	5	3.6	4	2.9	51	90.0
Chief	s Totals	182-158	3,696	2,115	28,507	57.2	7.7	237	6.4	178	4.8	92	92.8

Regular Season Additional Stats: Had 294 carries for 1,293 yards (4.4 avg.) with nine TDs. Postseason Additional Stats: Had 22 carries for 103 yards (4.7 avg.) with a long of 20 yards.

107

210-161 3,741 2,136

188

8-8

28,711

1,497

7.7

8.0

239

6.4 183

57.1

56.9

92

63

4.9

4.3

82.6

77.1

Buck Buchanan


Defensive Tackle • 1963-7/5

Grambling Draft (No. 1 - 1963)

Chiefs Hall of Fame (1981) Pro Football Hall of Fame (1990)

Became the third member of the Chiefs feared defense of the '60s and '70s to enter the Pro Football Hall of Fame when he was presented by Hank Stram on August 4, 1990 ... The first overall selection in the '63 AFL Draft, the pick utilized to select Buchanan was acquired in the only trade ever personally orchestrated by Lamar Hunt as the Texans sent QB Cotton Davidson to Oakland ...

The Raiders later drafted Hall of Fame G Gene Upshaw in '67 with the expressed purpose of blocking Buchanan, who became the prototype for future pro defensive linemen ... Combined perfect size (6-7, 270) with outstanding strength and deceptive speed (10.2 in the 100) ... Worked briefly as a defensive end during his rookie campaign before becoming a fixture at right defensive tackle ... Helped Kansas City win two AFL crowns and their only Super Bowl following the '69 season ... Had an eight-year stretch where he either went to the AFL All-Star game or the AFC-NFC Pro Bowl ... Was a unanimous All-AFL pick from '66-69 ... His teammates named him Chiefs MVP in '65 and '67 ... In '67 alone he batted down 16 passes at or behind the line of scrimmage ... Played in 182 career regular season games, including a stretch of 166 in a row ... Eddie Robinson, the legendary coach at Grambling where Buchanan was an NAIA All-America choice in '62, called him "the finest lineman I've ever seen." ... Played both offensive and defensive tackle at Grambling ... Enshrined in the College Football Hall of



Fame in '96 ... Owned All-Pro Construction Company and All-Pro Advertising in Kansas City ... Was captain of both the football and basketball squads at Parker High School in Birmingham, Ala. ... Given name was "Junious," but was known as "Buck" ... Born September 10, 1940 in Gainesville, Ala. and died July 16, 1992 in Kansas City. Survived by his wife, Georgia, who lives in Kansas City.

BUCK BUCHANAN • 1940-1992

"The first time I met him, I was impressed with his awesome size, speed and agility, but underneath it all, you came away impressed with a tremendous person, a great competitor and a terrific leader. He loved what he represented, his family and the Chiefs."

- Hank Stram • July 1992



BUCHANAN'S PRO STATISTICS

			FUMBLE				
	Games	No.	Yds.	Avg.	LG	TD	Recoveries
Chiefs Totals	182	3	37	12.3	17	0	3
Postseason	7	0	0	0.0		0	0

Additional Stats: Had one kickoff return for no yards vs. N.Y. Jets (11/5/67).

BUCHANAN'S PRO SCORE (1)

Date Opponent **How Scored** Result 12/8/68 @ San Diego Safety, tackled Jon Brittenum W Kansas City 40, San Diego 3

REGULAR SEASON SINGLE GAME CAREER HIGHS

Interceptions: 1, three times, last Long INT Return: 17 vs. Oakland (9/30/73)

> vs. Oakland (9/30/73) Fumble Recoveries: 1, three times, last

INT Return Yards: 17 vs. Oakland (9/30/73) at San Diego (10/27/74)

Jan Stenerud

Kicker • 1967-79

Montana State

Chiefs Hall of Fame (1992) Draft (Redshirt No. 3 - 1966) Pro Football Hall of Fame (1991)

The first and only pure placekicker to be inducted into the Hall of Fame through 2015 ... Hank Stram presented Stenerud at enshrinement ceremonies in Canton on July 27, 1991 ... Stenerud's number 3 has been retired by the club ... Regarded by many as the best placekicker in pro football history ... Named to the NFL's 75th Anniversary Team in '94 and the Super Bowl Silver Anniversary Team in '90 ... Played 19 NFL seasons

with Kansas City ('67-79), Green Bay ('80-83) and Minnesota ('84-85) ... At the time of his retirement he led the NFL in most career field goals and was second in scoring in the NFL behind the fabled George Blanda ... Ranks 13th on the league's all-time scoring list with 1,699 points and is 13th in career field goals made with 373 ... Played in 186



regular season games with Kansas City, the fourth-highest tally in team history ... Still owns or shares five Chiefs records, including field goals attempted in a career (436) and season (44), as well as consecutive games scoring field goals (16) ... Hit three field goals with a long of 48 yards in Super Bowl IV victory over the Vikings ... Played in 263 pro games and never missed one because of injury or illness ... Played in six Pro Bowls, including two AFL All-Star games ... Named the Outstanding Offensive Player in the '72 Pro Bowl ... Was selected by the Chiefs in the third round of the '65 AFL "Redshirt" Draft ... Attended Montana State University on a skiing scholarship ... Was an outstanding ski jumper in his native Norway ... Was also inducted into the Green Bay Packers Hall of Fame (1991) and the Missouri Sports Hall of Fame (1996) ... Served as director of business development for HNTB Architecture, Inc., a Kansas City architectural firm, from 1989-2011 ... Born November 26, 1942 in Fetsund, Norway.



STENERUD'S PRO STATISTICS

SCORING

Year	Team	G-S	FGM	FGA	Pct.	LG	PATs	Points
1967	Kansas City	14-0	21	36	.583	54	45-45	108
1968	Kansas City	14-0	30	40	.750	52	39-40	129
1969	Kansas City	14-0	27	35	.771	54	38-38	119
1970	Kansas City	14-0	30	42	.714	55	26-26	116
1971	Kansas City	14-0	26	44	.591	54	32-32	110
1972	Kansas City	14-0	21	36	.583	50	32-32	95
1973	Kansas City	14-0	24	38	.632	47	21-23	93
1974	Kansas City	14-0	17	24	.708	50	24-26	75
1975	Kansas City	14-0	22	32	.688	51	30-31	96
1976	Kansas City	14-0	21	38	.553	52	27-33	90
1977	Kansas City	14-0	8	18	.444	37	27-28	51
1978	Kansas City	16-0	20	30	.667	46	25-26	85
1979	Kansas City	16-0	12	23	.522	46	28-29	64
1980	Green Bay	4-0	3	5	.600	40	3-3	12
1981	Green Bay	16-0	22	23	.917	53	35-36	101
1982	Green Bay	9-0	13	18	.722	48	25-27	64
1983	Green Bay	16-0	21	26	.808	48	52-52	115
1984	Minnesota	16-0	20	23	.870	54	30-31	90
1985	Minnesota	16-0	15	26	.577	49	41-43	86
Chiefs T	otals	186-0	279	436	.640	55	394-409	1,231
Packers	Totals	45-0	59	73	.808	53	115-118	292
Vikings	Totals	32-0	35	49	.714	54	71-74	176
Pro Tota	ıls	263-0	373	558	.668	55	580-601	1,699



Hank Stram

Head Coach • 1960-74

Purdue Free Agent (1960)

Chiefs Hall of Fame (1987) Pro Football Hall of Fame (2003)

Guided the Texans/Chiefs on-field fortunes during the most glorious period in franchise history ... Entered the Hall of Fame on August 3, 2003 with QB Len Dawson serving as his presenter ... Commanded the club from '60-74, posting a regular season record of 124-76-10 (.614) ... Also compiled a 5-3 postseason mark ... Garnered a reputation as one of the game's most imaginative offensive minds ... Was credited with devising the moving pocket, the two-tight end offense and the

stack defense ... Directed the franchise to three AFL titles and two Super Bowl appearances, including a 23-7



win vs. Minnesota in Super Bowl IV following the '69 season ... Put together a string of nine consecutive winning seasons from '65-73, compiling an 82-36 record over that span ... Was honored as either the AFL or AFC Coach of the Year four times: '62, '66, '68 and '70 ... Is enshrined in the Pro Football Hall of Fame along with six of his Chiefs players - LB Bobby Bell ('83), LB Willie Lanier ('86), QB Len Dawson ('87), DT Buck Buchanan ('90), K Jan Stenerud ('91) and CB Emmitt Thomas (2008) ... Served two seasons as the Saints head coach from '76-77, giving him a career NFL regular season record of 131-97-10 ... Enshrined in the Missouri Sports Hall of Fame in '96 ... Was an assistant coach at the University of Miami before being named the Texans head coach ... Also served as a college assistant at Purdue, SMU and Notre Dame ... Won seven letters as an athlete at Purdue, three in football and four in baseball ... Known as "The Mentor" ... Born January 3, 1923 in Chicago, III. and died on July 4, 2005 in Covington, La.

STRAM'S PRO COACHING RECORD



Division

Year 1960 1961 1962 1963 1964 1965 1966 1967 1968 1969 1970 1971	Team Dallas (AFL) Dallas (AFL) Dallas (AFL) Kansas City	W 8 6 11 5 7 7 11 9 12 11 7	L 6 8 3 7 7 5 2 5 2 3 5 3 6 5 9 10	T 0 0 0 2 0 2 1 0 0 0 2 1	Pct. .571 .429 .786 .429 .500 .571 .821 .643 .857 .786 .571 .750	Finish 2nd 2nd 1st 3rd 2nd 3rd 1st 2nd 2nd 2nd 2nd 2nd 2nd 2nd 2nd 1st		
1972 1973	Kansas City Kansas City	8 7	5	0 2 0 0	.571 .571	2nd 3rd 3rd		
1974 1976 1977	Kansas City New Orleans New Orleans	5 4 3	10 11	0	.357 .286 .273	3rd 3rd 4th		
	Chiefs Totals Saints Totals Pro Totals	124 7 131	76 21 97	10 0 10	.614 .250 .571			
	POSTSEASON							


Year	Team	W	L	Т	Pct.	Result			
1962	Dallas (AFL)	1	0	0	1.000	AFL Champions			
1966	Kansas City	1	1	0	.500	Lost in Super Bowl I			
1968	Kansas City	0	1	0	.000	Lost in AFL Divisonal Playoffs			
1969	Kansas City	3	0	0	1.000	Super Bowl IV Champions			
1971	Kansas City	0	1	0	.000	Lost in AFC Divisional Playoffs			
	Pro Totals	5	2	0	625	****			

Emmitt Thomas Cornerback • 1966-78

Bishop College Free Agent (1966) Chiefs Hall of Fame (1986)
Pro Football Hall of Fame (2008)

The fourth member of the Chiefs vaunted defense of the '60-70s to be enshrined into the Pro Football Hall of Fame ... Patrolled the Kansas City secondary for 13 seasons and was one of the finest cornerbacks of his era ... Owns the Chiefs all-time interception record with 58, which places him 12th on the NFL's all-time list ... His 58 picks are also the fourth-highest NFL total by a pure cornerback ... Also holds the Kansas

City club record with 938 interception return yards ... Returned five interceptions for touchdowns ... Led the NFL in interceptions in '74 with a team-record 12, just two shy of the league's single-season mark ... Led the AFL with nine picks in '69 ... Paced the Chiefs in interceptions in five seasons ... Registered 23.8



percent of his 63 career INTs (regular and postseason) against members of the Pro Football Hall of Fame ... Selected to four Pro Bowls ('71, 72, '74 and '75 seasons) and one AFL All-Star Game ('68 season) ... Named first-team AP All-Pro in '74 and was a second-team selection in '75 ... Played in 181 career regular season games, the eighth-highest total in club annals, as well as seven postseason contests ... Has the most postseason interceptions in Kansas City history with five, including two in the '69 AFL Championship Game and one in the Chiefs Super Bowl IV triumph over the Minnesota Vikings ... Won American Football League championships with Kansas City in '66 and '69 and was a member of the Chiefs Super Bowl I and Super Bowl IV squads ... Made the Chiefs as an undrafted free agent from Bishop College in Dallas ... Born June 3, 1943 in Angleton, Texas ... Has spent 30 seasons in the NFL coaching ranks with seven different teams ... Rejoined the Chiefs as defensive backs coach in 2010 ... Named to the Texas Black Sports Hall of Fame in 2016.



THOMAS' PRO STATISTICS



			INTE	FUMBLE			
	Games	No.	Yds.	Avg.	LG	TD	Recoveries
Chiefs Totals	181	58	938	16.2	73	5	7
Postseason	7	5	101	20.2	62	0	0

Additional Stats: Had 11 punt returns for 64 yards (5.8 avg.) and 29 kickoff returns for 673 yards (23.2 avg.).

THOMAS' PRO SCORES (5)

Date		Opponent	How Scored	Res	sult
11/12/67	@	Boston	57-yard INT Return	W	Kansas City 23, Boston 10
11/27/69		Denver	45-yard INT Return	W	Kansas City 31, Denver 17
10/18/71		Pittsburgh	32-yard INT Return	W	Kansas City 38, Pittsburgh 17
9/15/74		N.Y. Jets	38-yard INT Return	W	Kansas City 24, N.Y. Jets 16
12/4/74		Minnesota	73-yard INT Return	L	Kansas City 15, Minnesota 35

REGULAR SEASON SINGLE GAME CAREER HIGHS

Interceptions: 2, eight times, last

at Denver (11/18/74)

INT Return Yards: 73 vs. Minnesota (12/4/74)

Long INT Return: 73 vs. Minnesota (12/4/74) **Fumble Recoveries:** 2 at Dallas (11/10/75)


Derrick Thomas Linebacker • 1989-99



Chiefs Hall of Fame (2001) Pro Football Hall of Fame (2009)

Pass rusher extraordinaire became the third Chiefs linebacker to be inducted into the Pro Football Hall of Fame ... Served as the heart and soul of the Chiefs franchise for 11 glorious seasons ('89-99) ... Was not only a bona fide star in terms of his contributions on the field, but also illuminated countless lives through his charitable efforts ... Received the '93 NFL Man of the Year Award, the '95 Byron "Whizzer" White Award

and was named former President George H. W. Bush's "832nd Point of Light" ... On the field, was one of the most dominant defensive players of his day thanks to his patented sack-and-strip maneuver ... Established Chiefs career records for sacks (126.5), safeties (3), fumble recoveries (19) and forced fumbles (45) ... His 126.5 sacks were the fourth-highest total ever by a linebacker at the time of his death and still rank 16th



overall in NFL history ... Produced a club-record 20.0 sacks in '90, including an NFL-record 7.0 sacks vs. Seattle (11/11/90) ... A member of the Hall of Fame's All-Decade Team of the '90s, no player could top his 116.5 sacks during that decade ... The lone player in Chiefs history to see action in three different decades with his final contest coming vs. Oakland (1/2/00) ... Saw duty in 169 games (157 starts) and owns a share of another franchise mark with 10 career playoff appearances ... Won the Mack Lee Hill Award as a rookie in '89 ... Produced nine consecutive Pro Bowl berths following the '89-97 seasons, the second-highest total recorded by a player in Chiefs history ... Was the initial two-time winner ('91, '94) of the club's MVP trophy which now bears his name ... Known simply as "D.T." ... Was born January 1, 1967 in Miami, Florida, the same day the Chiefs won the '66 AFL Championship to advance to Super Bowl I. Died on February 8, 2000 in Miami, Fla., following a serious auto accident on January 23, 2000 in Kansas City, Mo.

INTERCEPTIONS



THOMAS' PRO STATISTICS



			TACKLES			SA	SACKS INTERCER			:P110	TIONS			QB
Year	Team	G-S	Solos	Asst.	Total	No.	Yds.	No.	Yds	LG	PDs	s FF	FR	Press.
1989	Kansas City	16-16	56	19	75	10.0	95.5	0	0		4	3	1	55
1990	Kansas City	15-15	47	16	63	20.0	150.0	0	0		5	6	2	35
1991	Kansas City	16-15	60	19	79	13.5	112.0	0	0		2	4	4	42
1992	Kansas City	16-16	54	13	67	14.5	113.0	0	0		2	8	3	27
1993	Kansas City	16-15	32	11	43	8.0	50.0	0	0		0	4	1	47
1994	Kansas City	16-15	67	19	86	11.0	71.0	0	0		5	6	3	45
1995	Kansas City	15-15	59	12	71	8.0	57.5	0	0		4	2	1	54
1996	Kansas City	16-15	49	9	58	13.0	99.0	0	0		4	3	1	47
1997	Kansas City	12-10	34	21	55	9.5	56.5	0	0	4 	2	3	0	34
1998	Kansas City	15-10	40	12	54	12.0	79.0	0	0		1	3	2	26
1999	Kansas City	16-16	56	21	77	7.0	65.0	1	20	20	5	3	1	32
	NFL Totals	169-158	558	170	728	126.5	948.5	1	20	20	34	45	19	444
	Postseason	10-10	36	1	37	7.5	55.0	0	0		2	3	0	4

Additional Stats: Had four career touchdowns - a 23-yard fumble return at L.A. Rams (11/10/91), a fumble recovery in the end zone vs. Denver (12/27/92), an 86-yard fumble return at Seattle (12/5/93) and a 44-yard fumble return at Oakland (12/26/98). Had three safeties - vs. San Francisco (9/11/94), at San Diego (12/14/97) and vs. Oakland (9/6/98). Blocked a field goal vs. Pittsburgh (10/7/96).


Curley Culp Defensive Tackle • 1968-74

Arizona State Trade (1968)

Chiefs Hall of Fame (2008) Pro Football Hall of Fame (2013)

The fifth member of the Chiefs defense of the 1960s-70s to be enshrined into the Pro Football Hall of Fame ... Becomes the seventh player and ninth member of the team's Super Bowl IV victory in 1970 to enter Canton ... An anchor of the Chiefs defensive line for seven

seasons ... Heralded as one



of the quickest defensive linemen in the league ... Became a prototype for today's 3-4 nose tackle ... Starting defensive tackle on Kansas City's Super Bowl IV squad ... A member of the Chiefs 25-Year All-Time Team ... Played in AFL All-Star Game following the 1969 campaign and the Pro Bowl after the 1971 campaign ... Named AP Defensive Player of the Week for outstanding games in both 1969 and 1973 ... Claimed the unofficial sack crown for the Chiefs with 9.0 QB takedowns in 1973 ... Owned five fumble recoveries while in a Kansas City uniform ... Appeared in 82 games for the Chiefs after joining the club in a trade with Denver ... Originally entered pro football as a second-round pick of the Broncos in 1968 ... Was traded to Houston in 1974 and played eight more seasons with Houston (1974-80) and Detroit (1980-81), earning four Pro Bowl berths during his tenure with the Oilers ... Earned All-America honors from The Sporting News and Time as a collegiate player at Arizona State ... Was the NCAA heavyweight wrestling champion in 1967 and was named to the 1968 U.S. Olympic wrestling team ... Born March 10, 1946 in Yuma, Ariz.



CULP'S PRO STATISTICS

CIIMBIE




	Games	Recoveries	Interception
Chiefs Totals	82	5	0
Pro Totals	179	13	1
	***	• •	E l

ENSHRINEMENT REMARKS

"You know, this is an occasion that's long been in my dreams and now lives in reality. I cannot express how glorious a feeling this is for me and my family who have long hoped with me that this day would come. So to be enshrined into the Pro Football Hall of Fame gives me joy and inspiration that would last the rest of my life ... It is an honor for me to be placed among all of these great Hall of Famers, and an honor to wear the great red and white of the Kansas City Chiefs and the blue and white of the Houston Oilers, I am now honored and humbled to wear Hall of Fame gold."


- Curley Culp • August 3, 2013



Will Shields Guard • 1993-06

Nebraska Draft (No. 7 - 1993) Chiefs Hall of Fame (2012)
Pro Football Hall of Fame (2015)

An anchor of the Chiefs offensive line for 14 seasons, he was known as one of the most reliable, durable and dependable offensive linemen in league history ... Appeared in a franchise-record 224 games with 223 starts to rank first in club history ... His 14 years of service rank second in team annals ... Elected



to 12 consecutive Pro Bowls, earning his first trip to the NFL's annual all-star game following the 1995 season ... His 12 career Pro Bowls played stand tied for the most appearances in the history of the AFC-NFC Pro Bowl ... Named the Walter Payton NFL Man of the Year in 2003 for not only his accomplishments on the field but also his extensive work off the field through his "Will to Succeed Foundation" ... Honored as the team's Mack Lee Hill Award winner in 1993 as the club's top rookie or first-year player ... Helped pave the way for five individual 1,000-yard rushers during his tenure with the Chiefs ... Helped the Chiefs lead the league in rushing offense in 1995 with 2,222 yards ... Blocked for RB Larry Johnson as he compiled 1,750 rushing yards in 2005 and 1,789 rushing yards in 2006, the two-highest single-season totals in team history ... RB Priest Holmes produced 1,615 rushing yards in 2002, the third-best seasonal mark in club annals, with Shields leading the way ... Helped anchor an offensive line that served as the foundation for one of the most potent offensive stretches in Chiefs history ... In 2004, Kansas City set an NFL single-season record with 398 first downs and led the league in total offense for the first time in franchise history, averaging a club-record 418.4 yards per game ... Originally entered

the NFL as the Chiefs third-round pick (7th overall) in the 1993 NFL Draft ... Was a three-time All-Big Eight choice at Nebraska and was honored with the Outland Trophy as a senior in 1992 as the nation's best interior lineman ... Was inducted into the College Football Hall of Fame in 2011 ... Born September 15, 1971 in Fort Riley, Kan.

SHIELD'S PRO STATISTICS Regular **Postseason** Regular Postseason Year **GP** GS GP GS GP GS GS Year **GP** 1993 16 15 3 3 2000 16 16 1994 16 16 1 1 2001 16 16 16 16 16 16 1995 1 2002 1996 16 16 2003 16 16 1997 16 16 1 2004 16 16 1998 16 16 2005 16 16 1999 16 16 2006 16 16 224 **Totals** 223 8 8

	111		NFL LEADERS	
HOME	ENHE	REGULAR SEA	SON STARTING STREAKS THR	OUGH 2016
	Games	Player	Teams	Streak
1.	297	Brett Favre	Green Bay, N.Y. Jets, Minnesota	Sept. 27, 1992-Dec. 5, 2010
2.	270	Jim Marshall	Minnesota	Sept. 17, 1961-Dec. 16, 1979
3.	240	Mick Tingelhoff	Minnesota	Sept. 16, 1962-Dec. 17, 1978
4.	229	Bruce Matthews	Houston (Tennessee)	Nov. 29, 1987-Jan. 6, 2002
5.	223	Will Shields	Kansas City	Sept. 12, 1993-Dec. 31, 2006



OTHER PRO FOOTBALL HALL OF FAMERS



Mike Webster, Center, 1989-90 Enshrined Pro Football Hall of Fame 1997



53



Concluded his storied 17-year NFL career with two seasons in Kansas City ('89-90), but will be remembered by most for his 15 seasons ('74-88) with the Pittsburgh Steelers ... Regarded by many as the greatest center to ever play the game ... Noted for not only his strength, toughness and durability, but also his character ... A fifth-round draft pick of the Pittsburgh Steelers out of the University of Wisconsin in '74, went on to become one of the most dominating and durable offensive linemen of his era ... Played in 245 career games (207 starts), tying the NFL record for most contests ever played by a center ... Only seven other offensive linemen in league history have seen action in more games ... A member of Pittsburgh's teams which claimed wins in Super Bowls IX, X, XIII and

XIV ... A nine-time Pro Bowler and six-time All-Pro selection ... Named to both the NFL's 75th Anniversary Team and the NFL's Silver Anniversary Super Bowl squad ... Born in Tomahawk, Wis. on March 18, 1952 and died in Pittsburgh, Pennsylvania on September 24, 2002.

19



Joe Montana, **Quarterback**, **1993-94** Enshrined Pro Football Hall of Fame 2000

Perhaps the finest quarterback ever to step under center in pro football history ... Concluded his masterful 16-year NFL tenure with two playoff seasons in Kansas City ('93-94) ... Spent 14 seasons ('79-92) in San Francisco and guided the 49ers to wins in Super Bowls XVI, XIX, XXIII and XXIV, earning game MVP honors three times (XVI, XIX and XXIV) ... The NFL's Most Valuable Player in '89 ... Earned eight Pro Bowl bids and led the league in passing in both '87 and '89 ... The king of the late-game heroics, exhibited his "Montana Magic" with 31 career fourth-quarter comebacks ... In '93, guided the Chiefs to their first AFC West title since '71 with an 11-5 mark ... Led Kansas City on a remarkable playoff run in '93 which concluded in Kansas City's first-ever trip to



the AFC Championship Game ... Also took the Chiefs to the playoffs in '94, throwing for 314 yards in his final NFL game, a 27-17 postseason loss at Miami ... Played in 192 regular season NFL games with 164 starts and started 23 career playoff games ... Retired April 18, 1995, and at that time ranked fourth in NFL history in passing yards (40,551), attempts (5,391) and TD passes (273) ... Named to NFL's 75th Anniversary All-Time Team ... Born in New Eagle, Pa. on June 11, 1956.

Note: 2000 Pro Football Hall of Fame enshrinee Ronnie Lott never played in a regular season game for Kansas City, but retired as a member of the Chiefs in the '95 preseason.

Marv Levy, Head Coach, 1978-82 Enshrined Pro Football Hall of Fame 2001





Just the 11th modern-era head coach to be elected to the Pro Football Hall of Fame ... The only coach in NFL history to guide his squad to four consecutive Super Bowls ... Spent 16^{1}_{12} seasons as NFL head coach, compiling a 143-112 regular season record with the Chiefs and Bills ... Produced a 31-42 record with Kansas City from '78-82 ... Joined the Chiefs after serving a five-year stint as the head coach of the CFL's Montreal Alouttes ... After inheriting a team that was coming off a 2-12 season in '77, he installed a Wing-T offense with the Chiefs in '78 ... The club made steady improvement under his guidance, posting records of 4-12 in '78, 7-9 in '79 and 8-8 in '80 ... In '81, the Chiefs finished 9-7, marking the team's first winning campaign since '73 ... His final year in Kansas City was a strike-shortened 3-6 campaign in '82 ... A veteran of three

professional leagues, served one year as head coach of the USFL's Chicago Blitz in '84 ... Took over the Buffalo Bills midway through the '86 season and produced a franchise-best 112-70 regular season record and an 11-8 postseason mark over the '86-97 campaigns ... Under his guidance, the Bills won six AFC East titles, claimed AFC Championships and represented the AFC in Super Bowls XXV, XXVI, XXVII and XXVIII ... Born in Chicago, III. on August 3, 1925.





Regarded as one of the finest all-purpose performers in NFL history, playing the game with unparalleled class and professionalism ... Was presented in Canton on August 3, 2003 by his father, Harold "Red" Allen ... Signed with the Chiefs as an unrestricted free agent on June 9, 1993 ... Helped lead Kansas City to a 55-25 record and three AFC West titles in five seasons with the Chiefs ... Played in 222 regular season contests, the most of any running back in NFL history before retiring on April 9, 1998 ... Owns 145 career TDs, putting him at sixth all-time in NFL history. ... Ranks third in league annals with 123 rushing TDs, including 44 in a Chiefs uniform ... Is eighth in NFL history with 3,022 rushing attempts and 12th with 12,243 rushing yards ... His 17,654 scrimmage yards are the seventh-highest career tally in the league books ... Led the league with

1,759 rushing yards and 2,314 yards from scrimmage in '85 ... Enjoyed six Pro Bowl seasons, including one with the Chiefs in '93 ... Was named the MVP of Super Bowl XVIII after compiling 191 rushing yards ... Won Kansas City's MVP Award in both '93 and '95 ... Also threw six TD passes during his career ... Was the first player in NFL history to record 10,000 yards rushing and 5,000 yards receiving ... Claimed the Heisman Trophy as a senior at Southern California in '81 ... Entered the NFL with the Raiders as the 10th overall selection in the '82 NFL Draft ... Enshrined in both the College Football and Missouri Sports Halls of Fame in 2001 ... Has served as an analyst and feature reporter for both CBS and The NFL Network ... Was an All-America quarterback and defensive back at San Diego's Lincoln High School ... Nicknamed "Cutty" for his innate ability to make opponents miss ... Born March 26, 1960 in San Diego, Calif.



Warren Moon, Quarterback, 1999-00 Enshrined Pro Football Hall of Fame 2006

Finished his 23-year career in the CFL and NFL as the most prolific passer in pro football history ... Competed in four decades of pro competition after beginning his career with the Edmonton Eskimos in '78, leading that club to an unprecedented five consecutive Grey Cup titles from '78-82 ... Made his NFL debut with Houston in '84 and went on to spend 17 seasons in the NFL ranks, seeing duty with Houston ('84-93), Minnesota ('94-96), Seattle ('97-98) and Kansas City ('99-00) ... Registered nine Pro Bowl berths during his illustrious career ... Earned All-Pro honors with the Oilers in '90, leading the league in completions (362), attempts (584), passing yards (4,689) and TDs (33) ... Including his regular and postseason totals in both the CFL and NFL, saw duty in an incredible 324 meaningful professional games, starting 263 of those contests, producing



5,754 completions, 9,880 attempts, 73,561 yards, 464 TDs and 331 INTs ... Those 73,561 career passing yards in both leagues translate into an astounding 42.0 miles ... In 208 games (203 starts) of regular season NFL competition, completed 3,988 of 6,823 passes for 49,325 yards with 291 TDs ... Also made 10 career NFL postseason starts ... Threw for 527 yards in a 27-10 Houston win at Kansas City (12/16/90), the second-highest single-game passing performance in NFL history ... Concluded his storied career with a two-year stint in Kansas City ... Became the oldest QB to ever start for the Chiefs when he opened a contest at San Diego (11/26/00) ... Was named the NFL's Man of the Year in '89 ... Born in Los Angeles, Calif. on November 18, 1956.

Willie Roaf, Tackle, 2002-05
Enshrined Pro Football Hall of Fame 2012



77



Heralded as one of the most consistent offensive linemen in NFL history, Roaf was elected to 11 Pro Bowls during his illustrious 13-year NFL career ... His 11 Pro Bowls tied him with Cincinnati T Anthony Munoz (1998) and Baltimore T Jonathan Ogden for the most Pro Bowl berths ever by an offensive tackle ... Spent four seasons with Kansas City (2002-05) and earned Pro Bowl invitations following each of those campaigns, the highest total by any offensive tackle in Chiefs history ... Received first-team AP All-Pro honors four times during his career, including the 2003-04 campaigns with the Chiefs ... One of the most dominant players at his position during his era, Roaf was named to the All-Decade Team of the 1990s and the 2000s by the Pro Football Hall of Fame ... Blocked for a 1,000-yard rusher during three of his four seasons with the Chiefs ... RB

Larry Johnson compiled 1,750 rushing yards in 2005, the second-highest single-season total in team history. RB Priest Holmes, the franchise's all-time leading rusher, produced 1,615 rushing yards in 2002, the third-best seasonal mark in club annals ... QB Trent Green did not miss a single start with Roaf protecting his blind side, as the quarterback earned Pro Bowl honors in both 2003 and 2005 ... Helped anchor an offensive line that served as the foundation for one of the most potent offensive stretches in Chiefs history ... In 2004, Kansas City set an NFL single-season record with 398 first downs and led the league in total offense for the first time in franchise history, averaging a club-record 418.4 yards per game ... Started 189 regular season games and three postseason games during his NFL career ... Entered the NFL as a first-round draft pick (eighth overall) in 1993 out of Louisiana Tech ... Joined the Chiefs in a trade with New Orleans in 2002 ... Born in Pine Bluff, Ark.

Morten Andersen, Placekicker, 2002-03 Enshrined Pro Football Hall of Fame 2017







Recognized as one of the most prolific scorers in league history ... Nicknamed the "Great Dane" he was the first pure place-kicker to be inducted into the Pro Football Hall of Fame since former Kansas City great Jan Stenerud in 1991 and only the second to earn enshrinement ... Only player in history to make the NFL's all-decade team for the 1980's and 1990's ... Elected to seven Pro Bowls throughout his 25-year NFL career ... Among the most notable league records he set were most career points (2,544), most fields goals made (565) and games played (382) ... In addition, his 40 field goals of 50 yards or longer were the most in NFL history at the time of his retirement ... Spent two seasons with the Kansas City Chiefs (2002-03) after signing as a free agent where he made 38 of 46 field goal attempts and scored 223 points ... 82.6 percent clip as a Chief was a better success rate than what he posted for any other NFL team ... First game

as a Chief in 2002 he hit a 30-yard field goal to get the 40-39 victory over the Cleveland Browns ... In 2003, he kicked a 31-yard field goal with one second remaining at Green Bay to send the game to overtime, where the Chiefs would beat the Packers with a touchdown ... Made a 35-yard kick with four seconds left later that same season to give the Chiefs a 27-24 win over the Oakland Raiders ... Currently ties for fourth place in franchise history for most consecutive games scoring field goals with 11 in 2002 ... Also, he sits tied in fifth place with most consecutive fields goals made with 15 in 2002 ... Selected by the New Orleans Saints in the 4th round (86th overall) of the 1981 NFL Draft.



Bill Polian, Scout & Front Office Executive, 1978-82 Enshrined Pro Football Hall of Fame 2015

Spent 32 seasons in the NFL during which time he earned the reputation of rebuilding franchises into dominant playoff teams ... Most noted for turning fortunes of three different teams that included a combined five Super Bowl appearances by the Buffalo Bills and Indianapolis Colts ... First administrator named NFL's Executive of the Year by the Sporting News six times ... Served under fellow Hall of Famer and former Chiefs Head Coach Marv Levy during his time in Kansas City ... Left Kansas City to take over as General Manager of the Buffalo Bills in 1984 ... Led the Bills to four straight AFC Eastern Division titles from 1988 to 1991 including back-to-back 13-3 records in 1990 and 1991... Bills earned three striaght Super Bowl berths after winning the AFC Championship in 1990-92 ... Drafted former Indianapolis Colts



quarterback Peyton Manning during his time as General Manager of the Colts ... Guided Colts to eight division titles, two Super Bowl appearances including a win in Super Bowl XLI ... Worked in the NFL office in 1993 and 1994 as the league's Vice President of Football Development ... Born December 8, 1942 in Bronx, New York.

CHIEFS HALL OF FAME



In tribute to those who have made outstanding contributions to the success of the Kansas City Chiefs Football Club, the team established a Hall of Fame. New inductees are selected based on exemplary play, as well as other criteria consistent with the high standards associated with the Chiefs. The award is announced annually at the "101 Banquet," with the honoree being recognized each year at Alumni Weekend. Eleven members of the Chiefs Hall of Fame are also enshrinees in the Professional Football Hall of Fame in Canton, Ohio.

Lamar Hunt, Founder, 1960-2006

Inducted 1970

For bio, see first page of Honors section.



36

Mack Lee Hill, Running Back, 1964-65

Inducted 1971


Played running back for the Chiefs for two memorable seasons ('64-65) ... Died tragically while undergoing surgery after suffering a knee injury in the next-to-last game of the '65 season at Buffalo (12/12/65) ... Made the Chiefs roster in '64 as a rookie free agent out of Southern University and wound up as the team's second-leading rusher that season with 567 yards and four touchdowns on 105 carries ... Played in the AFL All-Star game after his rookie campaign ... Gained 627 yards, second-most on the team, in his second pro season ... Saw duty in just 27 career games ... Nicknamed "The Truck" ... His number 36 is retired ... Each year since '66, the Chiefs have annually presented the Mack Lee Hill Award to the team's top rookie or first-year performer ... Born on August 17, 1940 in Quincy, Fla. and died on December 14, 1965 in Kansas City, Mo.



			HILL'S	CHIE	EFS ST	ATISTIC	S			
		F	Rushin	9			Red	eiving		
Games	No.	Yds.	Avg.	LG	TD	No.	Yds.	Avg.	LG	TD
27	230	1,203	5.2	71	6	40	408	10.2	46	3

Jerry Mays, Defensive Tackle/Defensive End, 1961-70

75



Inducted 1972


Was a force on the Chiefs vaunted defensive line for 10 years ... Named to the All-Time AFL Team by the Pro Football Hall of Fame ... Was selected to play in the AFL All-Star game six times, following the '62 and '64-68 seasons ... Also made an appearance in the AFC-NFC Pro Bowl after the '70 campaign ... Played in 140 games with the Chiefs after joining the club as a fifth-round pick of the Dallas Texans in the '61 AFL Draft ... Was a starter at left defensive end on the Chiefs Super Bowl IV championship team ... Broke into pro football as a defensive tackle during his rookie campaign before switching to defensive end later that year ... Was a college standout at SMU ... Born November 24, 1939 in Dallas, Texas and died on July 17, 1994 in Lake Lewisville, Texas.

84

Fred Arbanas, Tight End, 1961-70

Inducted 1973

Was considered one of pro football's finest tight ends during his 10 seasons with the Texans/Chiefs ... Named to the All-Time AFL Team by the Pro Football Hall of Fame ... Was a five-time AFL All-Star, earning a spot on that squad following the '62-65 and '67 seasons ... Earned All-AFL honors on six occasions ... Was known for his tenacious blocking and courage ... Lost the sight in one eye in an accident in December of '64, but came back strong to earn All-AFL accolades the following season ... Member of Kansas City's Super Bowl IV title team ... Played in 118 games, catching 198 passes for 3,101 yards and 34 TDs ... Was a seventh-round pick of the Texans after a stellar college career at Michigan State ... Inducted into the Missouri Sports Hall of Fame in '97... Born on January 14, 1939 in Detroit, Mich.



		- 4	NRBAN	AS' CI	HIEFS S	STATIST	ICS			
		I	Receivi	ng			F	Rushing	3	
Games	No.	Yds.	Avg.	LG	TD	No.	Yds.	Avg.	LG	TD
118	198	3,101	15.7	67	34	4	15	3.8	8	0





Excelled as both a halfback ('60-61) and safety ('62-71) ... Named to the AFL's All-Time Team by the Pro Football Hall of Fame as a safety ... Was the third-leading interceptor in AFL history with 43 ... His 57 career interceptions rank second in team history ... Led the AFL in picks with 10 in '66 and topped the NFL in '70 with 10 ... The Texans/Chiefs recorded a remarkable 35-1-1 record in games when he had an interception ... Was a six-time All-AFL selection ('63-68) and played in the AFC-NFC Pro Bowl following the '70 season ... Played in 164 career games ... As a halfback during the franchise's first two seasons, he rushed for 658 yards and six TDs on 150 carries and caught 77 passes for 1,228 yards and nine scores ... Was a first-round pick of the Texans in '60 ... Was also a first-round pick of the NFL's Detroit Lions ... Was a member of the Chiefs Super

Bowl IV championship team and LSU's '59 National Championship squad ... Also enshrined in the Missouri Sports Hall of Fame ... Born September 9, 1938 in Delhi, La.


							ROB	INSC	N'S	CHIEFS	STAT	ristic	s						
			Rus	hing			Rece	eiving		F	unt F	Return	s		Inte	ceptic	ns		
G	i I	No.	Yds.	Avg.	TD	No.	Yds.	Avg.	TD	No.	Yds.	Avg.	TD	No.	Yds.	Avg.	LG	TD	FR
16	4	150	658	4.4	6	77	1,228	15.9	9	3	29	9.7	0	57	741	13.0	57	1	6

88

Chris Burford, End, 1960-67

Inducted 1975


Led the Texans/Chiefs in pass receptions in four of his eight seasons: '61-63 and '65 ... Was an AFL All-Star in '61 and a first-team All-AFL pick in '62 ... Played in 103 regular season contests ... Ranks fourth in franchise history in pass receptions (391) and sixth in receiving yards (5,505) ... His 55 career TD grabs are the third-most in club annals ... Caught a team-record 12 TD passes during the '62 season ... Member of AFL championship squads in '62 and '66 ... Tied with WR Otis Taylor with a team-high 58 catches during the club's Super Bowl I season in '66 ... Joined Texans as a first-round pick in '60 ... As a senior at Stanford in '59, he set an NCAA record with 61 catches ... Was enshrined in the College Football Hall of Fame in '95 ... Born January 31, 1938 in Oakland, Calif.



		В	URFOR	D'S C	HIEFS	STATIST	rics			
		R	eceivin	g			R	ushing		
Games	No.	Yds.	Avg.	LG	TD	No.	Yds.	Avg.	LG	TD
103	391	5,505	14.1	69	55	3	10	3.3	13	0

E.J. Holub, Center/Linebacker, 1961-70

55



Inducted 1976


One of the most fiery competitors in franchise history ... Distinguished himself as both a linebacker ('61-67) and center ('68-70) ... Named to five AFL All-Star affairs as a linebacker, following the '61-62 and '64-66 seasons ... Given name was Emil Joe, but was known simply as E.J. or as the Chiefs "Holler Guy" ... Was the starting center on Kansas City's Super Bowl IV title team ... Played in 127 games after joining the Chiefs as a first-round draft pick of the Texans in '61 ... Made nine career interceptions ... Is one of the best players to ever come out of Texas Tech, where his career earned him a place in the College Football Hall of Fame in '86 ... Born January 5, 1938 in Schulenburg, Texas.

77

Jim Tyrer, Tackle, 1961-73

Inducted 1977

Considered by many to be the finest offensive tackle of his era ... Was selected to the AFL All-Star team or AFC-NFC Pro Bowl nine times ... Named to the All-Time AFL Team by the Pro Football Hall of Fame ... Was a starter in each of his 13 pro seasons, playing in 180 games ... His string of 180 straight games played is the third-longest streak in club history ... Named AFL Offensive Lineman of the Year in '69 ... Served on all three of the franchise's AFL Championship squads and was the starter at left tackle for the Chiefs in Super Bowl IV ... Also played one season with the Washington Redskins in '74 ... Was a college All-America choice at Ohio State and was chosen by the Texans in the third round of the '61 AFL Draft ... Born February 25, 1939 in Newark, Ohio and died on September 15, 1980 in Kansas City, Mo.





Spent five very productive seasons with the Chiefs before finishing his NFL career with the San Diego Chargers ('70-73) ... Is the seventh-leading rusher in Chiefs history, churning out 3,246 yards and 24 touchdowns on 736 carries ... Also caught 141 passes for 1,231 yards and seven scores ... Led team in rushing three times, including the '67 season when he gained 1,087 yards ... Was an All-AFL choice in '66-67 ... Scored a five-yard TD against the Minnesota Vikings in Super Bowl IV victory running "65 toss power trap" ... Winner of the '65 Heisman Trophy ... Inducted into the College Football Hall of Fame in '85 ... Started Southern Cal's long legacy of talented tailbacks ... Was selected by Kansas City in the 20th round of the '66 AFL Draft ... Born April 12, 1944 in Los Angeles, Calif.

					GAF	RRETT'S	CHIEF	S STAT	ISTIC	s					
		F	Rushin	g			R	eceiving	9			Pun	t Retur	ns	
Games	No.	Yds.	Avg.	LG	TD	No.	Yds.	Avg.	LG	TD	No.	Yds.	Avg.	LG	TD
58	736	3,246	4.4	77	24	141	1,231	8.7	43	7	34	223	6.6	79	1

16

Len Dawson, Quarterback, 1962-75

Inducted 1979

For bio, see fourth page of Honors section.

Bobby Bell, Linebacker, 1963-74

78

Inducted 1980

For bio, see second page of Honors section.

86

Buck Buchanan, Defensive Tackle, 1963-75

Inducted 1981

For bio, see fifth page of Honors section.

Otis Taylor, Wide Receiver, 1965-75

89



Inducted 1982

Was one of the best and most exciting wide receivers of his era ... Played in one AFL All-Star game after the '66 season and two AFC-NFC Pro Bowls, following the '71-72 campaigns ... Played in 130 regular season games ... His 7,306 receiving yards, 57 TD receptions and 19 100-yard games all rank second in team history, while his 410 career receptions rank third ... Twice topped the 1,000-yard receiving mark in a season, getting 1,297 in '66 and 1,110 in '71 ... Led Chiefs in pass receptions on five occasions ('66-67 and '70-72) ... Hauled in a dazzling 46-yard TD pass in Super Bowl IV labeled as "the signature play in team history" by Lamar Hunt ... Had his college number 17 retired by Prairie View A&M ... Was a fourth-round pick of the Chiefs in the '65 AFL Draft ... Spent several years as a scout for the Chiefs following his playing career ... Became a member of the Missouri Sports Hall of Fame in '94 ... Born August 11, 1942 in Houston, Texas.

		1	TAYLOR	r's Ch	IIEFS S	TATIST	cs			
		R	eceivin	g			R	Rushing	1	
Games	No.	Yds.	Avg.	LG	TD	No.	Yds.	Avg.	LG	TD
130	410	7,306	17.8	89	57	30	161	5.4	30	3

71

Ed Budde, Guard, 1963-76

Inducted 1984

Was the finest offensive guard to play in the AFL ... Was named to the AFL's All-Time Team by the Pro Football Hall of Fame ... Was named to play in the AFL All-Star game or AFC-NFC Pro Bowl nine times, following the '63 and '65-72 seasons ... Was a starter during each of the Chiefs two Super Bowl appearances ... His 14 seasons with the Chiefs are tied for the second-most in team history ... Saw action in 177 career regular season games ... Was a first-team All-AFL pick in '66 and '69 ... His son, Brad, played for the Chiefs from '80-86 ... Selected by Kansas City in the first round of the '63 AFL Draft ... Was a college standout at Michigan State ... Was inducted into the Missouri Sports Hall of Fame in '98 ... Born November 2, 1940 in Highland Park, Mich.



For bio, see third page of Honors section.

18

Emmitt Thomas, Cornerback, 1966-78

Inducted 1986

For bio, see eighth page of Honors section.

Hank Stram, Head Coach, 1960-74

Inducted 1987

For bio, see seventh page of Honors section.



44

Jerrel Wilson, Punter, 1963-77

Inducted 1988


Considered one of the top punters to ever play the game ... Was named to the All-Time AFL team by the Pro Football Hall of Fame ... Played more seasons (15) than any player in team history, while his 203 games played rank third in club annals ... Owns franchise records for most punts in a career (1,018), as well as records for gross average in a season (45.5) and game (56.4) ... His 43.4-yard career average ranks second in club annals ... Owns the NFL record for most seasons leading the league in punting average, doing so four times ('65, '68, '72-73) ... Owns the Super Bowl record for career punting average (46.5) ... Known as both "Thunderfoot" and "Duck" ... Had four career punts over 70 yards ... Named to three AFC-NFC Pro Bowl squads ... Was a center at Southern Mississippi ... Played some running back early in his pro career ... Spent one season with the New England Patriots in '78 ... Drafted by Kansas City in the 11th round of the '63 AFL Draft ... Born October 4, 1941 in New Orleans, La. and died on April 9, 2005 in Bronson, Texas.



			WII	LSON'	S CHIE	FS STATISTI	cs				
			Puni	ting					Rushin	g	
Games	No.	Yds.	Avg.	LG	Blk	Net Avg.	No.	Yds.	Avg.	LG	TD
203	1,018	44,218	43.4	72	12	35.4	21	53	2.5	12	0

Ed Podolak, Running Back, 1969-77

14



Inducted 1989

Is one of the toughest, most hard-nosed players to ever don a Chiefs uniform ... Played in 104 regular season games (66 starts) ... Is the Chiefs fourth all-time leading rusher with 4,451 yards on 1,157 carries and ranks sixth with 34 TDs ... Was also an excellent pass receiver and return man ... Caught 288 passes for 2,456 yards and six scores while averaging 8.6 yards per punt return and 20.5 yards per kickoff return ... His 8,343 career combined net yards are the fifthmost in club history ... Had one of the finest all-around performances in pro football history on Christmas Day '71, when he had an NFL single-game postseason record 350 total yards in a double OT playoff loss to Miami; had 85 rushing yards, 110 receiving yards and 155 yards on returns ... Led Kansas City in rushing five times, while pacing the squad in receiving and punt

returns three times apiece ... Selected by the Chiefs in the second round of the '69 draft ... Played QB and RB at the University of Iowa and does color commentary for the Hawkeye Radio Network ... Born September 1, 1947 in Atlantic, Iowa.


						F	PODO	LAK'	S CH	HEFS	STAT	ISTIC	s							
		Rusi	hing				Rec	eivin	g		K	(icko	ff Ret	urns	;		Pun	t Retu	ırns	
G-S	No.	Yds.	Avg.	LG	TD	No.	Yds.	Avg.	LG	TD	No.	Yds.	Avg.	LG	TD	No.	Yds.	Avg.	LG	TD
104-66	1,157	4,451	3.8	65	34	288	2,456	8.5	59	6	34	697	20.5	38	0	86	739	8.6	60	0

Teamed with Pro Football Hall of Famers Willie Lanier and Bobby Bell to form one of the finest linebacker trios the game has ever seen ... The trio played together for eight memorable seasons ('67-74) ... Played in 151 games, including a string of 148 in a row ... Manned the right linebacker spot, where he recorded 17 interceptions ... Also produced 14 fumble recoveries, tying for the fifth-highest total in franchise history ... Had four seasons where he recorded three interceptions and two campaigns with three fumble recoveries ... Helped Chiefs to a huge victory over the Minnesota Vikings in Super Bowl IV, making four tackles ... Played in AFL All-Star game following the '68 season ... Was the co-captain of Notre Dame's '66 National Championship team and won the Maxwell Award as the nation's outstanding defensive player ... Enshrined in the College Football Hall of Fame in '92 ... Was a second-round pick of Kansas City in '67 ... Born August 28, 1945 in Lima, Ohio.



Abner Haynes, Running Back, 1960-64

28



Inducted 1991

Exciting running back and return specialist who still owns or shares four franchise records, including most points in a game (30), most touchdowns in a game (five) and most rushing touchdowns in a game (four), while tying for third in team history with 8,447 career combined net yards ... Is the fifth-leading rusher in team history (3,814) ... Played in 70 regular season games ... Led club in rushing four times: '60-62 and '64 ... Selected as the AFL's first Player of the Year in '60 when he led the league with 875 rushing yards ... Became the franchise's initial 1,000-yard rusher, getting 1,049 during the '62 AFL title season ... Named All-AFL from '60-62 ... In '65 he was traded to the Denver Broncos, where he spent two seasons ... Also played with the N.Y. Jets and Miami Dolphins ... Originally a first-round pick of the Oakland Raiders in '60 ... Was a college standout at North Texas ... Born September 19, 1937 in Denton, Texas.

						HAYI	NES'	CHIE	FS ST	ATISTIC	cs						
		Rushin	g			Rec	eiving	9		K	ickoff	Returi	าร	P	unt F	Return	s
G	No.	Yds. Av	g. LG	TD	No.	Yds.	Avg.	LG	TD	No.	Yds.	Avg.	TD	No.	Yds.	Avg.	TD
65	793	3,810 4.	8 80	39	199	2,739	13.8	78	17	52	1,326	25.5	1	55	598	10.9	0

3

Jan Stenerud, Kicker, 1967-79

Inducted 1992

For bio, see page 366.

Sherrill Headrick, Linebacker, 1960-67

69



Inducted 1993

Hard-nosed, all-giving linebacker whose teammates called him "Psycho" for his rambunctious nature and style of play ... Named to four All-AFL All-Star squads ('61-62, '65-66) ... Played in 108 regular season contests and named All-Pro five times as one of the league's best middle linebackers ... Played one season at offensive guard, center and linebacker in Canada ('59) before joining the Texans for the initial AFL season in '60 ... Left TCU after three seasons ... Signed with the Texans as a free agent ... Had 14 interceptions during his eight-year Texans/ Chiefs career, returning three for touchdowns ... Played in '62 and '66 AFL title game wins and Super Bowl I ... Was selected by the Cincinnati Bengals in the '68 AFL Expansion Draft and played with that club for one season ... Born March 13, 1937 in Waco, Texas ... Died September


10, 2008 in Fort Worth, Texas.

Jack Rudnay, Center, 1969-82


58

Inducted 1994

Was regarded as one of the NFL's finest centers during the '70s ... Determined, gutty, tough and humorous are probably the four best words that describe him ... Was the AFC's starting center in the Pro Bowl four straight times, following the '73-76 seasons ... Played in 178 games with the Chiefs, the fourth-most ever by a Kansas City offensive lineman, while his 171 starts are the third-most ever by a Chiefs player ... Put together an incredible string of 144 straight games played, beginning with the '70 season and lasting through the entire decade ... A fourth-round draft choice in '69, he missed the Chiefs Super Bowl IV season as a result of a back injury suffered in the College All-Star Game following his senior year at Northwestern ... Played both center and defensive tackle at Northwestern ... Born November 20, 1947 in Cleveland, Ohio.







Is the eighth-leading rusher in franchise history ... Was one of the early stars of the AFL ... Had 762 rushing attempts for 3,124 yards and 18 touchdowns ... Also caught 154 passes for 1,945 yards and 14 scores ... Played in 107 regular season games ... Made three AFL All-Star games following the '62 and '66-67 seasons and was named the Outstanding Player of the '62 game ... Was a member of both Chiefs Super Bowl teams and all three AFL title clubs ... Was named the AFL Rookie of the Year in '62, when he rushed for 604 yards and caught 29 passes for 333 yards ... Was the first AFL player to score a TD in a Super Bowl, catching a seven-yard pass in the second quarter of Super Bowl I ... Was a backup tight end on the Super Bowl IV championship squad ... Selected as a future choice by the Texans in the 14th round of the '61 AFL Draft ... Rushed for 1,377

yards as a college halfback at the University of Kansas ... Has been inducted into both the Missouri and Kansas Sports Halls of Fame ... Nicknamed "The Count" ... Born June 25, 1939 in Muskogee, Okla.

		Мс	CLINT	ON'S	CHIEFS	STATIS	TICS			
		R	ushing				R	eceivin	g	
Games	No.	Yds.	Avg.	LG	TD	No.	Yds.	Avg.	LG	TD
107	762	3,124	4.1	69	18	154	1,945	12.6	69	14

50

Deron Cherry, Safety, 1981-91

Inducted 1996


Is one of the most celebrated and popular players in franchise history ... Was the finest free safety in the AFC throughout the '80s, grabbing six straight Pro Bowl berths following the '83-88 seasons, including five as a starter in the game ... Was selected to the Chiefs 25-Year Anniversary Team in '87 ... Entered the pro ranks as a rookie free agent punter, making him one of the most successful free agents in NFL history ... Owner of six 100-tackle seasons ... In 148 career games (124 starts), had 927 tackles, 50 interceptions, 15 fumble recoveries and three touchdowns ... Ranks third on the team's all-time interception list ... Led Chiefs in tackles four times and in interceptions on six occasions ... Won AFC interception title in '86 with nine pickoffs ... Was a strong safety and punter at Rutgers and was a high school quarterback ... Inducted into the Missouri Sports Hall of Fame in 2002 ... Is one of nine partners of the NFL's Jacksonville Jaguars ... Born September 12, 1959 in Palmyra, N.J.



			CHER	RRY'S	CHIE	FS STATI	STICS				
		In	itercept	ions			Tackles		Sa	cks	
G-S	No.	Yds.	Avg.	LG	TD	Solos	Asst.	Total	No.	Yds.	FR
148-124	50	688	13.8	67	1	597	360	927	3.5	24.0	14

Dave Hill, Tackle, 1963-74

73



Inducted 1997

Exceptional offensive tackle manned the right side of the Chiefs line for 12 superb seasons ... Was a member of two AFL championship teams ('66 and '69) and both Chiefs squads that went to the Super Bowl ... Was the starting right tackle in Kansas City's Super Bowl IV victory over the Minnesota Vikings ... Played in 150 regular season games and did not miss a contest for nine straight seasons ('64-72) ... Was considered one of the game's best pass protectors during his career ... Selected by Kansas City in the 24th round of the '63 AFL Draft ... Was an outstanding collegiate tackle at Auburn University ... Born February 1, 1941 in Lanett, Ala.

CHIEFS HONOR GROVE



A grove of over 40 stately Giant Redwoods was planted in the Southeast corner of the Truman Sports Complex on April 15, 2002 in conjunction with the Chiefs 40th Anniversary Season in Kansas City. The selection of the tree species by Founder Lamar Hunt originated from a statement made by Vikings QB Joe Kapp following Super Bowl IV: "The Chiefs defensive line was very active and looked like a Redwood Forest." The "Chiefs Honor Grove" features permanent markers honoring the team's Hall of Fame players, whose names

adorn the lockers of the Chiefs Hall of Honor presented by Time Warner Cable. During the Chiefs Alumni Weekend each year, an additional tree is planted in honor of the most recent Chiefs Hall of Fame inductee.

67

Inducted 1998

Was a force against the run as well as an unstoppable pass rusher ... Was a four-time Pro Bowl selection, following the '80-82 and '84 seasons ... Named the Chiefs Most Valuable Player twice ('80 and '84) ... Started all 136 appearances he made in a Kansas City uniform ... Is third on the Chiefs all-time sack list with 73.0 ... Is second in team history with 992 tackles and also had 11 fumble recoveries ... Led team in sacks on six occasions and topped the team's tackle chart three times ... Recorded a Pro Bowl-record 85-yard fumble return TD in the '85 game ... Had two seasons ('80 and '84) with 14.5 sacks ... Was the second overall player taken in the '78 NFL Draft (Houston RB Earl Campbell was the first) ... Was traded to Buffalo in '88 where he played two years ... Inducted into the Missouri Sports Hall of Fame in 2005 ... Was the Southeastern Conference Player of the Year as a senior at the University of Kentucky ... Born December 5, 1955 in Camden, N.J.



	ST	ILL'S C	HIEFS ST	TATISTIC	s	
		Tackles	S	Sad	cks	
G-S	Solos	Asst.	Total	No.	Yds	FR
136-136	699	293	992	73.0	517.0	11

Lloyd Burruss, Safety, 1981-91

34



Inducted 1999

The first Chiefs player to ever be the Mack Lee Hill Award winner ('81), the team's MVP ('85) and a member of the Chiefs Hall of Fame ... Was one of the premier strong safeties in the NFL throughout the '80s ... Played in 145 regular season games (103 starts) ... During that decade, he averaged 63 tackles per season, while recording 20 interceptions and scoring five touchdowns ... Gained league-wide recognition in '86 with his only Pro Bowl berth ... Was Kansas City's starting strong safety from '81-88 ... Returned four of his 22 interceptions for a touchdown ... Only Bobby Bell (six), Emmitt Thomas (five) and Jim Kearney (five) have returned more interceptions for scores in Kansas City history ... Owns team record for interception return yardage (121) in a game ... Is co-holder of NFL and team records for interceptions returned for a touchdown in a game with two

(KC's Jim Kearney, Derrick Johnson and 23 others share the league mark) ... Extremely productive player produced 628 tackles, 22 interceptions, seven fumble recoveries and 3.5 sacks ... Was a four-year starter at the University of Maryland ... Born October 31, 1957 in Charlottesville, Va.

BURRUSS' CHIEFS STATISTICS											
	Interceptions							Tackles			
G-S	No.	Yds.	Avg.	LG	TD	Solos	Asst.	Total	No.	Yds.	FR
145-103	22	509	23.1	83	4	429	199	628	3.5	21.0	7

35

Christian Okoye, Running Back, 1987-92

Inducted 2000

Unquestionably the most powerful runner ever to wear the Red and Gold ... Nicknamed "The Nigerian Nightmare" ... Doled out plenty of punishment during his six seasons with Kansas City ... His 1,246 rushing attempts rank third in franchise annals, while his 4,897 rushing yards rank as the third-highest total in Chiefs history ... Still holds the second-highest marks in club annals for rushing attempts in a season (370 in '89) and attempts in a game (38) ... Is third in team history with 14 career 100-yard games ... Racked up those numbers in just 79 games (65 starts) ... Became just the second Chief ever to lead the league in rushing, gaining an NFL-best 1,480 yards in '89 ... His 40 career rushing TDs rank fourth in Kansas City history ... Just the second Chiefs player ever to earn the club's Mack Lee Hill Award ('87), team MVP honors ('89) and be enshrined



in the Chiefs Hall of Fame ... Was a Pro Bowl pick following the '89 and '91 seasons ... Originally came to the United States in '82 to compete in track and field at Azusa Pacific ... Joined the Azusa football squad in '84 and after just three seasons of organized football was a second-round draft choice of Kansas City in '87 ... Enshrined in the Missouri Sports Hall of Fame in 2003 ... The name Okoye in Nigerian means "Blessed on Sundays" ... Born August 16, 1961 in Enugu, Nigeria.

		(OKOYE	'S CH	IEFS S	TATISTI	CS					
		Rushing					Receiving					
G-S	No.	Yds.	Avg.	LG	TD	No.	Yds.	Avg.	LG	TD		
79-65	1,246	4,897	3.9	59	40	42	294	7.0	22	0		

For bio, see ninth page of Honors section.

76

John Alt, Tackle, 1984-96

Inducted 2002

Monumental Minnesotan anchored Kansas City's offensive line for 13 seasons from his left tackle post ... The stoic standard-bearer by which all future Kansas City left tackles will be judged ... Played a prodigious part in the resurgence of the Chiefs franchise in the '90s ... Will Shields (224) and Jim Tyrer (180) are the only offensive linemen in team history to play in more games than Alt (179) ... Started 149 of those games and owns a share of a franchise record by making 10 career playoff appearances, including the '93 AFC Championship Game ... Earned back-to-back Pro Bowl trips following the '92 and '93 seasons ... An All-Pro pick in '90-91 ... A prolific pass protector, also helped Kansas City perennially produce some of the best rushing numbers in the '90s ... The Chiefs led the NFL in rushing for the first time in team history in '95 and produced five top 10 finishes during his tenure ... Former collegiate tight end claims to have "eaten his way" out of that



position before moving to tackle at the University of Iowa ... Was a first-round draft choice in '84, the third offensive lineman selected overall ... Born May 30, 1962 in Stuttgart, Germany.

Gary Spani, Linebacker, 1978-86





Inducted 2003

The second all-time leading tackler in Chiefs history with 999 career stops ... Played his inside linebacker post with tenacity and toughness for nine stellar seasons ... Led the club in tackles for four straight years ('78-81) and posted five 100-tackle campaigns ... His single-season record of 157 tackles in '79 stood until 2002 ... Played in 124 regular season contests (108 starts), averaging an impressive 8.1 tackles per game ... Accumulated 9.5 sacks, nine fumble recoveries and scored two TDs ... Was voted the Miller/NFL "Man of the Year" in '83 and O'Grady's "Crunchman of the Year" in '84 ... Helped guide the club to its first playoff berth in 15 years in '86 ... Joined the Chiefs as a third-round draft choice in '78 ... Was the first-ever consensus All-America performer at Kansas State ... Was enshrined in the College Football Hall of Fame in 2003 ... Inducted into

the Kansas Sports Hall of Fame in 2004 and the Missouri Sports Hall of Fame in 2006 ... Has served as a member of the Chiefs front office since '89 and currently serves as the club's Director of Special Events ... Born January 9, 1956 in Satanta, Kansas and attended high school in Manhattan, Kan., making him the only native-born Kansan in the Chiefs Hall of Fame.

SPANI'S CHIEFS STATISTICS											
		Tackles	;	Sa	cks		Inte	rception	าร		
G-S	Solos	Asst.	Total	No.	Yds	No.	Yds.	Avg.	LG	TDs	FR
124-108	669	330	999	9.5	76.5	2	71	35.5	47	1	9

37

Joe Delaney, Running Back, 1981-82

Inducted 2004

Electrifying runner whose promising career was tragically cut short after just two NFL seasons ... Unassuming and humble off the field, was simply amazing once he stepped between the stripes ... Burst onto the NFL scene as the AFC Rookie of the Year in '81 when he earned a trip to the Pro Bowl and was named Chiefs MVP after establishing a then-franchise record with 1,121 rushing yards ... Helped propel the '81 Chiefs to a 9-7 record, the club's first winning season since '73 ... After coming off the bench to record 101 rushing yards in his initial NFL action at New England (10/4/81), ran for 106 yards and registered 104 receiving yards in his initial pro start vs. Oakland (10/11/81) ... His 193-yard outing vs. Houston (11/15/81) remains the seventh-highest single-game rushing output in franchise history ... In just 23 career games, amassed 329 carries for 1,501 yards with three TDs, as well as 33 receptions for 299 yards ... Joined the Chiefs as a second-round



draft choice out of Northwestern Louisiana where was a part of the school's NCAA Division I champion 4x100 meter relay team ... Born October 30, 1958 in Henderson, Texas ... Drowned on June 29, 1983 attempting to save the lives of three youngsters in Monroe, La. and was buried on July 4, 1983 in Haughton, La. ... Posthumously awarded the Presidential Citizen's Medal by Ronald Reagan on July 13, 1983 ... Received the NCAA Award of Valor in '84 and was enshrined in the College Football Hall of Fame in '97.

	DELANEY'S CHIEFS STATISTICS														
		Rus	shing				R	eceivir	ıg			Kicko	off Ret	urns	
G-S	No.	Yds.	Avg.	LG	TD	No.	Yds.	Avg.	LG	TD	No.	Yds.	Avg.	LG	TD
23-17	329	1,501	4.6	82t	3	33	299	9.1	61	0	1	11	11.0	11	0





The only individual other than Lamar Hunt who was involved with the Texans/Chiefs franchise every year from '60 until the time of Hunt's passing ... Joins Hunt as the only individual other than a player or coach to be inducted in the Chiefs Hall of Fame ... "Jack's contributions to the American Football League, Arrowhead Stadium and the Chiefs franchise have helped positively define the sport in Mid-America," Hunt remarked ... Served in the club's top management position for 29 years as both General Manager from November of '60 to '76 and President from '77 to '88 ... Was instrumental in the franchise's move from Dallas to Kansas City in '63 ... His lobbying efforts for a dual-stadium concept eventually evolved into the Truman Sports Complex, a lasting reminder of his foresight and a project whose design, development and construction he oversaw ... The Chiefs captured three AFL


titles as he and head coach Hank Stram guided the franchise's fortunes with the club's finest hour coming with a victory in Super Bowl IV ... Noted for his many charitable and philanthropic efforts, was honored as the "Kansas Citian of the Year" in '88 by the Chamber of Commerce of Greater Kansas City ... Recognized as an innovative and successful businessman, held the post of Chairman of the Board for the franchise from '89-04 and served as Vice Chairman of the Board from 2005-07... Died July 5, 2015 in Kansas City, Mo.

90

Neil Smith, Defensive End 1988-96

Inducted 2006

Was one of the bedrocks upon which the Chiefs defensive dominance of the '90s was built ... Paired with LB Derrick Thomas to forge one of the most feared pass rushing duos in NFL history ... Served as a foundation for a franchise-record string of six straight postseason appearances from '90-95, making nine playoff starts over that span ... Possessed an imposing seven-foot wingspan that helped wreck havoc on opponents and allowed him to make a myriad of momentum-changing plays ... Accumulated 86.5 sacks and 29 forced fumbles in Kansas City – totals that both rank second in Chiefs history behind only Thomas – in addition to blocking five FGs ... Will forever be intrinsically linked with his "little buddy" Thomas, but his individual accomplishments clearly stand on their own merit ... Registered double-digit sacks for four straight seasons from '92-95, leading the team or tying




for the team lead with Thomas each of those years ... Voted team MVP following the '92 campaign when he had 14.5 sacks and followed up that performance with a career-high 15.0 sacks in '93 ... Played in 138 regular season games for Kansas City, accumulating 546 tackles (403 solo), three INTs with one TD, 13 fumble recoveries with one TD and 22 passes defensed ... Departed Kansas City following the '96 campaign and won a pair of Super Bowl rings with Denver, but it was in Kansas City where his legacy as one of the NFL's most dominant defensive performers of the '90s was clearly solidified ... The Chiefs traded up with Detroit to select Smith with the second overall pick in the '88 NFL Draft ... Was an All-America performer at the University of Nebraska ... Born April 10, 1966 in New Orleans, La.

SMITH'S CHIEFS STATISTICS											
		Tackles		Fum	bles	Sac	cks	IN	Ts	Passes	QB
G-S	Solos	Asst.	Total	Rec.	For.	No.	Yds	No.	Yds.	Defensed	Pressures
138-127	403	143	546	13	29	86.5	642.5	3	66	22	346

Albert Lewis, Cornerback, 1983-93





Inducted 2007

Vaunted cover man was a lynchpin for the league's most decorated secondary unit for over a decade ... Picked off 20 passes during his first four professional campaigns before opponents finally decided it wasn't a good idea to test him ... Four-time Pro Bowl cornerback concluded his Chiefs tenure with 38 career interceptions, the fifth-highest total in franchise history ... In addition to his exemplary coverage skills, possessed tremendous speed off the edge and owned an uncanny ability to stretch out his body on special teams ... Utilized those rare traits to become the most adept kick blocker in franchise history, swatting down a team-record 10 punts, four of which were returned by the Chiefs for a TD ... Named Kansas City's MVP following the '86 season when he accounted for 69 tackles (61 solo), four INTs, two fumble recoveries, a sack and a blocked punt ... Also earned a spot on

the Chiefs 25-Year All-Time Team in '87 ... Helped lead the club to five playoff berths and was a member of the '93 squad that reached the AFC Championship Game ... Saw duty in 150 games (128 starts) for the Red and Gold, accumulating 555 tackles (450 solo), 38 INTs, 11 fumble recoveries and 4.5 sacks ... Spent the final five years of his professional career with Oakland, but it was in a Chiefs uniform where he built his reputation as one of the most respected cornerbacks of his era ... Joined the club as a third-round selection in the '83 NFL Draft out of Grambling ... Born October 6, 1960 in Mansfield, La.

			LEV	vis' c	HIEFS	STATIST	rics				
		In	tercept	tions						Blocked	
G-S	No.	Yds.	Avg.	LG	TD	Solos	Asst.	Total	Sacks	FR	Punts
150-128	38	329	8.7	34	0	450	105	555	4.5	11	10

For bio, see 10th page of Honors section.

Nick Lowery, Kicker, 1980-93





Inducted 2009

The all-time leading scorer in franchise history, accumulated 1,466 career points in 14 seasons with the Red and Gold ... Clutch kicker also holds Chiefs career records for made field goals (329), PATs made (479) and PATs attempted (483) Three-time Pro Bowl performer was one of the most accurate long-distance kickers in league history, connecting on a team-record 20 FGs from 50 yards or longer during his illustrious career ... Owns the three longest FGs in Chiefs annals, including a pair of 58-yard efforts ... Registered a team-record 14 game-winning FGs during his tenure in Kansas City, seven of which came from 40 yards or more ... Enjoyed a Pro Bowl campaign in '90 as the Chiefs made the playoffs, setting a franchise single-season record with 34 made FGs and scoring 139 points, the highest tally ever for a Kansas City kicker ...

Only P Jerrel Wilson (15) played more seasons and only G Will Shields (224) played in more games in a Chiefs uniform ... Was a member of five Chiefs playoff squads ... Based on his 17-year NFL career totals with New England ('78), Kansas City ('80-93) and the N.Y. Jets ('94-96), ranks eighth in NFL history in made FGs (383) and is 10th in points (1,711) ... Converted 80.2% of his FGs (329 of 410) and 99.3% of his PATs (479 of 483) with Kansas City ... Before landing with the Chiefs as a free agent in '80, had been cut 11 times by eight clubs over a two-year span ... The lone Chiefs player to ever hail from Dartmouth, was involved in efforts that assisted three different U.S. Presidents (Reagan, H.W. Bush and Clinton) ... Was the winner of the '93 Byron "Whitzzer" White Award ... Born May 27, 1956 in Munich, Germany.


LOWERY'S CHIEFS STATISTICS											
	F	ield Goa	ls				50-yard	Game-Winning			
G-S	Made	Att.	Pct.	LG	PATs	Points	FGs	FGs			
212-0	329	410	80.2	58	479-483	1,466	20	14			



Marty Schottenheimer, Head Coach, 1989-98

Inducted 2010

Owning the best winning percentage of any head coach in Chiefs history, became the 40th inductee into the Chiefs Hall of Fame ... Joins Pro Football Hall of Fame enshrinee Hank Stram as only the second coach to be enshrined in this prestigious group ... Compiled a 101-58-1 regular season record at the helm of the Chiefs, giving him a .634 winning percentage ... Won 101 regular season games during his tenure, the highest total during any 10-year span in the franchise's storied 50-year history ... Buffalo (111) was the only AFC club to win more games in the '90s than Kansas City (109) ... Guided Kansas City to seven playoff appearances and coached in 10 postseason contests, the highest totals of any Chiefs head coach. ... Led the club to the playoffs seven times in the '90s, making Kansas City one of just three clubs to achieve that feat ... Captured AFC West titles in '93,



'95 and '97 in addition to leading Kansas City to its first-ever appearance in the AFC Championship Game following the '93 campaign ... Coached his Chiefs teams to a 62-18 (.775) regular season home record at Arrowhead, marking the thrid-best home record in the NFL over that 10-year span ... Registered 30 seasons as a coach in the NFL ranks, including 21 seasons as a head coach with Cleveland ('84-88), Kansas City ('89-98), Washington (2001) and San Diego (2002-06) ... Concluded his NFL head coaching tenure with a 200-126-1 (.613) regular season record and 13 playoff appearances ... Only four coaches in NFL history posted more regular season wins and all are enshrined in the Pro Football Hall of Fame – Don Shula (328), George Halas (318), Tom Landry (250) and Curly Lambeau (226) ... One of only five coaches to lead three different clubs to the playoffs in NFL history ... Was a seventh-round selection of Buffalo in the '65 AFL Draft ... Spent six season in the AFL with Buffalo ('65-68) and Boston ('69-70) ... Born September 23, 1943 in Canonsburg, Pa.





Part of a Chiefs secondary that was feared by opposing teams, Kevin Ross patrolled Kansas City's defensive backfield for 10-straight seasons and returned to the Chiefs after a three-year hiatus to finish his career with Kansas City ... Two-time Pro Bowler was an unhearalded seventh-round draft pick in '84 but became a top performer in the league ... Finished his Chiefs career with 156 games played (144 starts) ... Tallied 30 INTs for 551 yards (18.4 avg.), returning two picks for touchdowns ... Produced 826 tackles (620 solo), 4.0 sacks, 30 INTs for 551 yards with two touchdowns, 12 fumble recoveries, 12 forced fumbles, a blocked punt and a blocked field goal ... Earned the nickname "Rock" for his hard-hitting style of play and the punishing blows that he delivered to opponents ... Lined up at primarily cornerback in his first 10 campaigns with Kansas

City but moved to safety for his final season in '97 ... Ross started eight postseason contests with the Chiefs, accumulating 44 tackles (37 solo) and a forced fumble ... Earned his first trip to the Pro Bowl following the '89 season after tying for fifth on the team with 75 tackles (57 solo), 13 passes defensed, one forced fumble and intercepting a team-high four passes ... Was selected to his second straight Pro Bowl in '90 after pacing the Chiefs with five INTs and 14 passes defensed ... Before returning to Kansas City '97, spent time in Atlanta ('94-95) and San Diego ('96) ... Originally entered the NFL as a seventh-round selection (173rd overall) of Kansas City in the '84 draft ... Born January 16, 1962 in Camden, N.J.

ROSS' CHIEFS STATISTICS											
		Interceptions					Tackles				
G-S	No.	Yds.	Avg.	LG	TD	Solos	Asst.	Total	Sacks	FR	FF
156-144	30	551	18.4	99t	2	620	206	826	4.0	12	12

68

Will Shields, Guard, 1993-06

Inducted 2012

For bio, see 11th page of Honors section.

Gary Barbaro, Safety, 1976-82





Inducted 2013

Ball-hawking safety roamed the Chiefs defensive backfield for seven seasons ... Was one of the most prolific interceptors of the football in the National Football League during his career, recording more interceptions and interception return yards than any other player during that seven-year span ... Set a franchise record by starting all 101 games he played in to begin his career ... Selected to three consecutive Pro Bowls, earning his first trip following the 1980 season ... Honored as the club's Mack Lee Hill Award winner after his rookie season in 1976 and was named the first-ever winner of the team's most valuable player award (now known as the Derrick Thomas Award) for his play in the 1979 season ... Recorded 39 career interceptions for 771 yards (19.8 avg.) ... Returned

three of his 39 interceptions for touchdowns, including one for a 102-yard touchdown return vs. Seattle (12/11/77), which still stands as the longest interception return in Chiefs history and ranks him with the fifth-most interception return yards in a single game in franchise history ... His 39 interceptions stand as the fourth-highest total in club history behind Chiefs Pro Football Hall of Fame great Emmitt Thomas (58) and Chiefs Hall of Fame honorees Johnny Robinson (57) and Deron Cherry (50) ... Recorded 10 interceptions in 1980, tying a club record for most interceptions in a single season ... His 771 interception return yards ranks the second-most in team history behind Thomas' 938 yards ... Originally entered the NFL as the Chiefs third-round pick (74th overall) in the 1976 NFL Draft ... Was a two-time all-Gulf South Conference first-team defensive back at Nicholls State, intercepting nine passes in two seasons at Nicholls State ... Born February 11, 1954 in Kenner, La.

				gr®ig,
"				
	OFFENSE		DEFENSE	CO
WR	Otis Taylor1965-75	DE	Art Still	1978-87
WR	Carlos Carson 1980-89	DE	Neil Smith	1988-96
TE	Fred Arbanas 1962-70	DT	Buck Buchanan	1963-75
T	Jim Tyrer1961-73	DT	Jerry Mays	1961-70
T	John Alt1984-96	LB	Willie Lanier	1967-77
G	Ed Budde1963-76	LB	Bobby Bell	1963-74
G	Will Shields1993-03	LB	Derrick Thomas	1989-99
С	Jack Rudnay1970-82	CB	Emmitt Thomas	1966-78
QB	Len Dawson 1962-75	CB	Albert Lewis	1983-93
FB	Christian Okoye1987-92	S	Deron Cherry	1981-91
RB	Ed Podolak1969-77	S	Johnny Robinson	1960-71
	(As selected by Lamar Hunt	and Lai	mar Hunt, Jr. in 1999.)	


Three-time Pro Bowl running back enjoyed a stellar five-year run with Kansas City from 2001-05 before a head and neck injury sustained after a blow to the helmet significantly sidelined him for a majority of his final two seasons in Kansas City ... A sensational, electrifying and productive player, he is one of the most prolific running backs in franchise history ... Started 63 of 65 games he appeared in while donning a KC uniform and either set or still holds numerous club rushing records ... Earned three consecutive Pro Bowl appearances from 2001-03 after joining the team as an unrestricted free agent ... Ranks fourth in team history with 500 total points, the best mark of any non-kicker ... Owns the top two single-season scoring marks in club history with 162 points in 2003 and 144 points in 2002 ... Owns the club record for most career touchdowns with 83 (76)



rushing, seven receiving) and owns the top two single-season marks for touchdowns with 27 in 2003 and 24 in 2002 ... In 2002, set a club record scoring touchdowns in 11 consecutive games ... Led the NFL in rushing in 2001 with 1,555 yards, becoming one of just three Chiefs players to ever lead the league in rushing yards ... Owns 1,321 career rushing attempts, the second-best mark in franchise history ... Is the all-time franchise leader with 6,070 rushing yards and is one of just three players in team history with more than 5,500 career rushing yards ... Recorded three seasons with 1,000 or more rushing yards, the second-most in franchise history ... Recorded 24 games of 100 or more rushing yards to rank second in team history, and had nine such games in 2002, the third-best single-season mark in club annals ... Owns 190 rushes of 10 or more yards to rank first in team history, recording 53 in 2002 and 52 in 2001, the top two marks by a Chiefs running back in a single season ... Owns the top two marks for most 10-plus rushes in a game with 10 in 2001 and nine in 2002 ... Owns the franchise's third-best career rushing average of players with at least 400 attempts, averaging 4.60 yards per carry ... His 76 rushing touchdowns are 20 more than the next closest player in franchise history while he owns three of the top five marks for rushing touchdowns in a single season (27 in 2003, 21 in 2002 and 14 in 2004) ... Is tied for fist in team history with two separate games of four rushing toucdhowns ... Registered 11 consecutive games with a rushing touchdown in 2002 and eight straight games with a rushing touchdown in 2004 ... Totaled 251 career receptions, the third-best mark by a Chiefs running back and owns the top two single-season marks for receptions by a running back with 74 in 2003 and 70 in 2002 ... Owns 2,377 career receiving yards to rank fourth in team history and has three of the top five single-season marks for receiving yards by a running back ... His five career games of 100 or more receiving yards by a running back ties Abner Haynes for the team record ... Is the franchise's all-time leader in attempts from scrimmage with 1,572 (1,321 rushing, 251 receiving) and is second in club annals with 8,447 scrimmage yards (6,070 rushing, 2,377 receiving) ... He holds the team single-season record for yards from scrimmage with 2,287 in 2002 and is one of just two players in franchise history to record 300 or more yards from scrimmage in a single game (307 at Seattle on Nov. 24, 2002) ... Originally entered the NFL as an undrafted free agent out of Houston with the Baltimore Ravens in 1997 ... Joined the Chiefs as an unrestricted free agent from Baltimore in 2001 ... Born October 7, 1973 in Fort Smith, Ark.

Gary Green Cornerback, 1977-83






Inducted 2015

Spent seven productive seasons with the Chiefs before being traded to the Los Angeles Rams ... Represented the Chiefs in three Pro Bowls ... Appeared in 100 games (99 starts) in Kansas City ... Recorded 24 interceptions returned for 330 yards, including one for 42 yards and a touchdown ... Tallied 10 fumble recoveries ... Also contributed significantly to special teams and owns nine career blocked kicks (2 blocked punts, 3 blocked field goals and 4 blocked extrapoints) ... Completed the trifecta in 1980 when he blocked a punt, a field goal and an extra point in the same season ... Garnered the club's MVP award in 1982 and was also named an All-Pro cornerback three consecutive years (1981-83) ... Earned the Mack Lee Hill Award his rookie season ... Originally entered the NFL as the Chiefs first-round pick (10th overall) in the

1977 NFL Draft ... A standout collegiate player for Baylor University (1973-77) ... Earned consensus All-America honors and was inducted into Baylor's Hall of Fame in 1989 ... Enshrined into the San Antonio Sports Hall of Fame in 1999 and the San Antonio Independent School District Hall of Fame in 2015 ... Born October 22, 1955 in San Antonio, Texas.

	GRE	EN'S	CHIEFS	STATIS	TICS	
		Int	ercepti	ons		
G-S	No.	Yds.	Avg.	LG	TD	FR
100-99	24	330	13.8	57	1	10

Lead-blocker for some of the best offensive years in Chiefs history, the three-time Pro Bowler Richardson spent 11 seasons in Kansas City's backfield, blocking for two of the best running backs in franchise history ... He played in 163 games (95 starts) ... Rushed for 1,576 yards and hauled in 1,298 receiving yards ... Totaled 24 touchdowns during his time in Kansas City ... Helped pave the way for four individual 1,000-yard rushing seasons ... Added to a rushing offense that led the league in yards (2,222) in 1995 ... With Richardson as his lead blocker, Chiefs RB Larry Johnson ran for 1,750 yards in 2005, the second-highest single-season total in franchise history ... Additionally, Richardson blocked for RB Priest Holmes, who ended his career as the franchise's all-time leading rusher ... The 2004 Chiefs set the NFL single-season record with 398 first downs



as well as leading the league in total offense for the first time in club history, averaging 418.4 yards per game ... Came to the Chiefs in 1995 after one season on the Cowboys practice squad ... He played collegiately at Auburn, where he was the second true freshman to ever start his first career game for the Tigers under Pat Dye ... Ran for 715 yards and nine touchdowns while also blocking for two-time All-SEC running back James Bostic ... Richardson grew up in Germany and did not play football until attending high school in Alabama ... Received his Bachelor of Education degree in 2000 and his MBA in 2004 from Webster University ... Chiefs Ed Block Courage Award winner in 2001 ... Team's NFL Man of the Year nominee in 2002 ... Inducted into the Missouri Sports Hall of Fame in 2013 ... Born December 17, 1971 in Frankfurt, West Germany.

Carlos Carson Wide Receiver, 1980-89

88

Inducted 2017

Carson spent 10 years on Kansas City's roster (1980-89) playing under Pro Football Hall of Fame Head Coach Marv Levy (1980-82) as well as head coaches John Mackovic (1983-86), Frank Gansz (1987-88) and Chiefs Hall of Fame Coach Marty Shottenheimer (1989) ... While with the Chiefs, he saw action in 120 games (91 starts) ... He recorded 6,360 receiving yards (fifth most in team history), 352 career receptions and 33 total touchdowns ... Carson had his best season in 1983, where he started all 16 games and recorded career-highs in receiving yards (1,351), receptions (80) and touchdowns (7) ... His 1,351 receiving yards fell just shy of Philadelphia WR Mike Quick (1,409) for most receiving yards that season in the NFL ... His 352 career receptions rank sixth all-time in Chiefs history among wide receivers and eighth among all positions ... Carson

was drafted by the Kansas City Chiefs in the fifth round (114th overall) of the 1980 NFL Draft after three successful seasons at Louisiana State University (1977-79) ... In his first-career start against Rice he connected with QB Steve Ensminger for the second-longest pass in school history at 82 yards ... He went on to record five receiving touchdowns that game, setting a school record that stands to this day ... He ranks tied for first in most total touchdowns in a game alongside RB Kevin Faulk (1997) and RB Leonard Fournette (2015) ... As a Tiger, he recorded 89 receptions, 1,728 receiving yards and 15 touchdowns, while earning a degree in physical education.

MACK LEE HILL & DERRICK THOMAS AWARDS

Each year since 1966, Chiefs players have selected a recipient for the Mack Lee Hill Award. It is a tribute to the late Mack Lee Hill, an outstanding running back who played for the Chiefs in 1964 and 1965. He was described as a man who played as much with his heart as he did with his driving legs in the early days of the American Football League.

In memory and tribute to Hill, the award is presented annually to the Chiefs rookie or first-year player who, as the inscription on the trophy reads -"Presented by his teammates in the spirit of the late Mack Lee Hill." In selecting the recipient, the Chiefs veterans look for a first-year player who has displayed the spirit and attitude of Mack Lee Hill.




MACK LEE HILL AWARD

1966 1967 1968 1969 1970 1971 1972 1973 1974 1975 1976 1977 1988 1984 1985 1986 1987 1988 1988 1989 1990	K Jan Stenerud RB Robert Holmes CB Jim Marsalis C Jack Rudnay WR Elmo Wright WR Larry Marshall TE Gary Butler RB Woody Green TE Walter White S Gary Barbaro CB Gary Green NT Don Parrish P Bob Grupp CB Eric Harris S Lloyd Burruss C Les Studdard T David Lutz CB Kevin Ross RB Jeff Smith LB Dino Hackett RB Christian Okoye	1992 1993 1994 1995 1996 1997 1998 2000 2001 2002 2003 2004 2005 2006 2007 2008 2009 2010 2011 2012 2013 2014 2015 2016	WR Lake Dawson WR Tamarick Vanover S Reggie Tongue TE Tony Gonzalez T Victor Riley LB Mike Maslowski S Greg Wesley DT Eric Downing LB Scott Fujita LB Kawika Mitchell DE Jimmy Wilkerson DE Jared Allen LB Derrick Johnson DE Tamba Hali WR Dwayne Bowe CB Maurice Leggett K Ryan Succop S Eric Berry LB Justin Houston DT Dontari Poe

For the past 38 years the Chiefs have upheld a tradition of selecting the club's Most Valuable Player. Named in honor of the late Derrick Thomas, this Chiefs custom is especially meaningful for its recipients not only because of the man that it is named in honor of, but also because it is selected by a vote of their peers. Thomas was the heart and soul of the Kansas City defense from 1989-99.

One of the most popular figures in Chiefs history, Thomas was posthumously enshrined in the Pro Football Hall of Fame in 2009. A member of the Hall of Fame's NFL All-Decade Team of the 1990s, Thomas was the cornerstone around whom the Chiefs franchise was rebuilt.



DERRICK THOMAS AWARD

NFL MAN OF THE YEAR AWARD





Willie Lanier (1972) – Following his selection as the '72 Man of the Year, five \$4,000 college scholarships were presented in Lanier's name ... Was actively involved in a campaign to prevent drug abuse and attended the President's Drug Abuse Council in Washington, D.C. in '71 ... "Drugs are one of the worst things that could happen to a potential genius or a mind of someone who could offer a lot to society," Lanier said in '72 ... Played a prominent role with the American Cancer Society in Kansas



City and was Chairman of a \$100,000 capital campaign for the Boys & Girls Clubs of Greater Kansas City ... Has awarded over \$550,000 in scholarships to Morgan State University and public school students in Richmond, Virginia dating back to '86.



Len Dawson (1973) – Selected by a vote of NFL fans as the '73 Man of the Year ... Said Dawson at the time, "If we have the opportunity, we can't turn our backs on people. We can do two things with children – help them or hinder them. I want to help." ... Was actively involved in numerous charitable endeavors, including the March of Dimes and the Missouri Driving Safety Program ... Served as the '72 Missouri Chairman for the "I Quit" anti-smoking campaign sponsored by the American Cancer Society ... Was also a longtime chairman of the Chiefs Huddle Club which sponsored various youth activities ... Every year since '77 he has awarded the "Len Dawson Scholarship" to a Kansas City area high school senior.

Derrick Thomas (1993) – Through his "Third and Long Foundation" helped promote children's literacy in Kansas City ... Started an inner-city reading program and read to children at local libraries each Saturday prior to home games ... Was designated by President George H.W. Bush as the "832nd point of light" ... Also selected as the winner of the Byron "Whizzer" White Humanitarian Award in '95 by the NFL Players Association ... Thomas' father Air Force Captain Robert Thomas was shot down on a B-52 mission in Vietnam, leading Thomas to become an avid supporter of veterans and military personnel ... He was the recipient of the Veterans of Foreign Wars Hall of Fame Award in '99.





Will Shields (2003) – Formed the "Will to Succeed Foundation" with his wife Senia in '93. To date, the foundation has benefited more than 100,000 individuals ... Primary foundation benefactors include children's agencies, centers for abused and neglected women and children ... The foundation also promotes literacy and creativity initiatives ... Was the inaugural winner of *Pro Football Weekly*'s Arthur S. Arkush Humanitarian Award in '99 and was named the 2001 NFL Good Guy of the Year by *The Sporting News* ... The Shields are also members of the Mid-America Education Hall of Fame and were the first NFL couple recognized for their charitable efforts by The Citizenship Through Sports Alliance.

Brian Waters (2009) – Four-time Pro Bowler became Kansas City's fifth NFL Man of the Year honoree after forming the "Brian Waters 54 Foundation" in 2004 ... Since its inception, tens of thousands of children and families in the Greater Kansas City area as well as the state of Texas have been positively impacted ... To date, his foundation has awarded 82 college scholarships to low-income students ... His back-to-school program provides backpacks full of school supplies, as well as haircuts, uniforms, shoes, immunizations and dental care, benefitting thousands of children ... The 54 Foundation partners with more than 20 different agencies annually.



AFC-NFC PRO BOWL SELECTIONS

(January 24, 1971) Bobby Bell, LB
Bobby Bell, LB
Buck Buchanan, DT
Ed Budde, G
Curley Culp, DT Willie Lanier, MLB
Willie Lanier, WLB
Jim Marsalis, CB
Jerry Mays, DE Johnny Robinson, S
Johnny Robinson, 5
Jan Stenerud, K
Jim Tyrer, T Jerrel Wilson, P
1971
(January 23, 1972)
Bobby Bell, LB
Buck Buchanan, DT
Ed Budde, G
Curley Culp, DT
Len Dawson, QB
Willie Lanier, MLB**
Jan Stenerud, K*
Otis Taylor, WR
Emmitt Thomas, CB
Jim Tyrer, T
Jerrel Wilson, P
1972
(January 21, 1973)
Bobby Bell, LB
Ed Budde, G
Willie Lanier, MLB
Otis Taylor, WR
Emmitt Thomas, CB
Jerrel Wilson, P
1973
(January 20, 1974) Willie Lanier, MLB
Willie Lanier, WLB
Jack Rudnay, C 1974
1974 (January 20, 4075)
(January 20, 1975)
Willie Lanier, MLB
Jack Rudnay, C
Emmitt Thomas, CB
1975
(January 26, 1976)
Willie Lanier, MLB Jack Rudnay, C
Jack Rudilay, C
Jan Stenerud, K
Emmitt Thomas, CB
Emmitt Thomas, CB 1976
Emmitt Thomas, CB 1976 (January 17, 1977)
Emmitt Thomas, CB 1976 (January 17, 1977) Jack Rudnay, C
Emmitt Thomas, CB 1976 (January 17, 1977) Jack Rudnay, C 1979
Emmitt Thomas, CB 1976 (January 17, 1977) Jack Rudnay, C 1979 (January 27, 1980)
Emmitt Thomas, CB 1976 (January 17, 1977) Jack Rudnay, C 1979 (January 27, 1980) Bob Grupp, P
Emmitt Thomas, CB 1976 (January 17, 1977) Jack Rudnay, C 1979 (January 27, 1980) Bob Grupp, P 1980
Emmitt Thomas, CB 1976 (January 17, 1977) Jack Rudnay, C 1979 (January 27, 1980) Bob Grupp, P 1980
Emmitt Thomas, CB
Emmitt Thomas, CB 1976 (January 17, 1977) Jack Rudnay, C 1979 (January 27, 1980) Bob Grupp, P 1980 (February 1, 1981) Gary Barbaro, S J.T. Smith, KR
Emmitt Thomas, CB 1976 (January 17, 1977) Jack Rudnay, C 1979 (January 27, 1980) Bob Grupp, P 1980 (February 1, 1981) Gary Barbaro, S J.T. Smith, KR Art Still, DE
Emmitt Thomas, CB 1976 (January 17, 1977) Jack Rudnay, C 1979 (January 27, 1980) Bob Grupp, P 1980 (February 1, 1981) Gary Barbaro, S J.T. Smith, KR Art Still, DE 1981
Emmitt Thomas, CB 1976 (January 17, 1977) Jack Rudnay, C 1979 (January 27, 1980) Bob Grupp, P 1980 (February 1, 1981) Gary Barbaro, S J.T. Smith, KR Art Still, DE 1981
Emmitt Thomas, CB 1976 (January 17, 1977) Jack Rudnay, C 1979 (January 27, 1980) Bob Grupp, P 1980 (February 1, 1981) Gary Barbaro, S J.T. Smith, KR Art Still, DE 1981 (January 31, 1982) Gary Barbaro, S
Emmitt Thomas, CB 1976 (January 17, 1977) Jack Rudnay, C 1979 (January 27, 1980) Bob Grupp, P 1980 (February 1, 1981) Gary Barbaro, S J.T. Smith, KR Art Still, DE 1981 (January 31, 1982) Gary Barbaro, S Joe Delaney, RB
Emmitt Thomas, CB 1976 (January 17, 1977) Jack Rudnay, C 1979 (January 27, 1980) Bob Grupp, P 1980 (February 1, 1981) Gary Barbaro, S J.T. Smith, KR Art Still, DE 1981 (January 31, 1982) Gary Barbaro, S Joe Delaney, RB
Emmitt Thomas, CB 1976 (January 17, 1977) Jack Rudnay, C 1979 (January 27, 1980) Bob Grupp, P 1980 (February 1, 1981) Gary Barbaro, S J.T. Smith, KR Art Still, DE 1981 (January 31, 1982) Gary Barbaro, S Joe Delaney, RB Gary Green, CB Nick Lowery, K
Emmitt Thomas, CB 1976 (January 17, 1977) Jack Rudnay, C 1979 (January 27, 1980) Bob Grupp, P 1980 (February 1, 1981) Gary Barbaro, S J.T. Smith, KR Art Still, DE 1981 (January 31, 1982) Gary Barbaro, S Joe Delaney, RB Gary Green, CB Nick Lowery, K Art Still, DE
Emmitt Thomas, CB 1976 (January 17, 1977) Jack Rudnay, C 1979 (January 27, 1980) Bob Grupp, P 1980 (February 1, 1981) Gary Barbaro, S J.T. Smith, KR Art Still, DE 1981 (January 31, 1982) Gary Barbaro, S Joe Delaney, RB Gary Green, CB Nick Lowery, K Art Still, DE
Emmitt Thomas, CB 1976 (January 17, 1977) Jack Rudnay, C 1979 (January 27, 1980) Bob Grupp, P 1980 (February 1, 1981) Gary Barbaro, S J.T. Smith, KR Art Still, DE 1981 (January 31, 1982) Gary Barbaro, S Joe Delaney, RB Gary Green, CB Nick Lowery, K Art Still, DE
Emmitt Thomas, CB 1976 (January 17, 1977) Jack Rudnay, C 1979 (January 27, 1980) Bob Grupp, P 1980 (February 1, 1981) Gary Barbaro, S J.T. Smith, KR Art Still, DE 1981 (January 31, 1982) Gary Barbaro, S Joe Delaney, RB Gary Green, CB Nick Lowery, K Art Still, DE 1982 (February 6, 1983) Gary Barbaro, S
Emmitt Thomas, CB 1976 (January 17, 1977) Jack Rudnay, C 1979 (January 27, 1980) Bob Grupp, P 1980 (February 1, 1981) Gary Barbaro, S J.T. Smith, KR Art Still, DE 1981 (January 31, 1982) Gary Barbaro, S Joe Delaney, RB Gary Green, CB Nick Lowery, K Art Still, DE 1982 (February 6, 1983) Gary Barbaro, S Art Still, DE
Emmitt Thomas, CB 1976 (January 17, 1977) Jack Rudnay, C 1979 (January 27, 1980) Bob Grupp, P 1980 (February 1, 1981) Gary Barbaro, S J.T. Smith, KR Art Still, DE 1981 (January 31, 1982) Gary Barbaro, S Joe Delaney, RB Gary Green, CB Nick Lowery, K Art Still, DE 1982 (February 6, 1983) Gary Barbaro, S Art Still, DE Gary Green, CB
Emmitt Thomas, CB 1976 (January 17, 1977) Jack Rudnay, C 1979 (January 27, 1980) Bob Grupp, P 1980 (February 1, 1981) Gary Barbaro, S J.T. Smith, KR Art Still, DE 1981 (January 31, 1982) Gary Barbaro, S Joe Delaney, RB Gary Green, CB Nick Lowery, K Art Still, DE 1982 (February 6, 1983) Gary Barbaro, S Art Still, DE Gary Green, CB
Emmitt Thomas, CB 1976 (January 17, 1977) Jack Rudnay, C 1979 (January 27, 1980) Bob Grupp, P 1980 (February 1, 1981) Gary Barbaro, S J.T. Smith, KR Art Still, DE 1981 (January 31, 1982) Gary Barbaro, S Joe Delaney, RB Gary Green, CB Nick Lowery, K Art Still, DE 1982 (February 6, 1983) Gary Barbaro, S Art Still, DE Gary Green, CB

1970

KEY

BOLD Denotes Starter Outstanding Off. Player Outstanding Def. Player

Carlos Carson, WR Deron Cherry, S Gary Green, CB Bill Kenney, QB 1984 (January 27, 1985) Deron Cherry, S Art Still, DE 1985 (February 2, 1986) Deron Cherry, S 1986 (February 1, 1987) Lloyd Burruss, S Deron Cherry, S Bill Maas, DT 1987 (February 7, 1988) Carlos Carson, WR Deron Cherry, S Albert Lewis, CB Bill Maas, DT 1988 (January 29, 1989) Deron Cherry, S Dino Hackett, LB Albert Lewis, CB 1989 (February 4, 1990) Albert Lewis, CB Christian Okoye, RB Kevin Ross, CB Derrick Thomas, LB 1990 (February 3, 1991) Albert Lewis, CB Nick Lowery, K Kevin Ross, CB Derrick Thomas, LB 1991 (February 2, 1992) Christian Okoye, RB Neil Smith, DÉ Derrick Thomas, LB 1992 (February 7, 1993) John Alt, T Nick Lowery, K Neil Smith, DE Derrick Thomas, LB 1993 (February 6, 1994) Marcus Allen, RB John Alt, T Joe Montana, QB Neil Smith, DE Derrick Thomas, LB 1994 (February 5, 1995) Dale Carter, CB Neil Smith, DE Derrick Thomas, LB 1995 (February 4, 1996) Kimble Anders, FB Steve Bono, QB Dale Carter, CB Dan Saleaumua, DT Will Shields, G Neil Smith. DE Derrick Thomas, LB

1996 (February 2, 1997)

Kimble Anders, FB Dale Carter, CB Will Shields, G

Derrick Thomas, LB Dwayne Bowe, WR 1997 Matt Cassel, QB (February 1, 1998) Jamaal Charles, RB Kimble Anders, FB Brian Waters, G Dale Carter, CB James Hasty, CB Andre Rison, WR Will Shields, G Derrick Thomas, LB 1998 (February 7, 1999) Will Shields, G 1999 (February 6, 2000) Tony Gonzalez, TE Tim Grunhard, C James Hasty, CB Will Shields, G 2000 (February 4, 2001) Tony Gonzalez, TE Elvis Grbac, QB Will Shields, G 2001 (February 9, 2002) Tony Gonzalez, TE Priest Holmes, RB Will Shields, G 2002 (February 2, 2003) Tony Gonzalez, TE Dante Hall, KR Priest Holmes, RB Willie Roaf, T Will Shields, G 2003 (February 8, 2004) Tony Gonzalez, TE Trent Green, QB Dante Hall, KR Priest Holmes, RB Tony Richardson, FB Willie Roaf, T Will Shields, G Gary Stills, ST Jerome Woods, S 2004 (February 13, 2005)

Kendall Gammon, LS Tony Gonzalez, TE Tony Richardson, FB Willie Roaf, T Will Shields, G Brian Waters, G 2005

(February 12, 2006) Tony Gonzalez, TE Trent Green, QB Larry Johnson, RB Willie Roaf, T Will Shields, G Brian Waters, G 2006 (February 10, 2007)

Tony Gonzalez, TE Larry Johnson, RB Will Shields, G Brian Waters, G 2007

(February 10, 2008) Jared Allen, DE Tony Gonzalez, TE 2008

(February 8, 2009) Tony Gonzalez, TE Brian Waters, G 2010

(January 30, 2011) Eric Berry, S

2011 (January 29, 2012) Tamba Hali, LB Derrick Johnson, LB 2012 (January 27, 2013) Eric Berry, S Jamaal Charles, RB Dustin Colquitt. P Tamba Hali, LB Justin Houston, LB Derrick Johnson, LB 2013 (January 26, 2014) Branden Albert, T Eric Berry, S Jamaal Charles, RB Brandon Flowers, CB Tamba Hali, LB Justin Houston, LB Derrick Johnson, LB** Dexter McCluster, KR Dontari Poe, DT Alex Smith, QB 2014 (January 25, 2015) Tamba Hali, LB Jamaal Charles, RB Justin Houston, LB Dontari Poe, DT 2015 (January 31, 2016) Eric Berry, S Tamba Hali, LB Justin Houston, LB Derrick Johnson, LB Travis Kelce, TE Marcus Peters, CB 2016 (January 29, 2017) Marcus Peters, CB Eric Berry, S Tyreek Hill, WR Travis Kelce, TE D.J. Alexander, LB Alex Smith, QB Dustin Colquitt, P

All-Time Pro Bowl Locations

1970-Present Stadium/City Year 1970-71 L.A. Coliseum Los Angeles, CA Texas Stadium
Irving, TX

Arrowhead Stadium
Kansas City, MO
Orange Bowl
Miami, FL 1972 1973 1974 1975 Louisiana Superdome New Orleans, LA 1976 The Kingdome Seattle, WA 1977 Tampa Stadium Tampa, FL L.A. Coliseum 1978 Los Angeles, CA Aloha Stadium 1979-08 Honolulu, HI Sun Life Stadium 2009 Miami Gardens, FL Aloha Stadium 2010-13 Honolulu, HI 2014 University of Phoenix Stadium Glendale, AZ 2015 Aloha Stadium Honolulu, HI 2016 Camping World Stadium

Orlando, FL

ALL-TIME HONORS



Walter Payton NFL Man of the Year

1972 Willie Lanier1973 Len Dawson1993 Derrick Thomas2003 Will Shields

2009 Brian Waters

Executive of the Year

2010 Scott Pioli (PFW/PFWA)2013 John Dorsey (PFW/PFWA)

Coach of the Year

1968 AFL Hank Stram (UPI, PFW)
1997 NFL Marty Schottenheimer (USA)
2016 NFL Andy Reid (Sporting News)

NFL Alumni Order of the Leather Helmet

1981 Lamar Hunt2004 Dick Vermeil

Maxwell Club Earl "Greasy" Neale Award

2003 NFL Dick Vermeil

AFL Player of the Year

1960 Abner Haynes (UPI, TSN)1962 Len Dawson (TSN)

AFL Comeback Player of the Year

1964 Abner Haynes (AP)

Offensive Player of the Year

1971 NFL Otis Taylor (PFW) 2002 NFL Priest Holmes (AP, SI)

Rookie of the Year

1962 AFL Curtis McClinton (UPI, TSN)
1981 AFC Joe Delaney (UPI)
1992 NFL Dale Carter (FW)
AFC Dale Carter (UPI)

Defensive Rookie of the Year

1969 AFL Jim Marsalis (PFW)
1984 NFL Bill Maas (AP)
1989 NFL Derrick Thomas (AP, PFW)
1992 NFL Dale Carter (AP, PFW)
2015 NFL Marcus Peters (AP, PFW)

The Sporting News Sportsman of the Year

2003 Dick Vermeil

NFL 75th Anniversary Team

LB Willie Lanier K Jan Stenerud

Super Bowl Silver Anniversary Team

K Jan Stenerud

PFW Golden Toe Award

1979 Bob Grupp1990 Nick Lowery1997 Pete Stoyanovich

101 AFC Offensive Player of the Year

1989 Christian Okoye

101 AFL/AFC Coach of the Year

Hank Stram 1969 AFL 1995 **AFC** Marty Schottenheimer 1997 **AFC** Marty Schottenheimer 2010 **AFC** Todd Haley Andy Reid 2013 **AFC AFC** Andy Reid 2015

101 AFL/AFC Defensive Player of the Year

1969 Bobby Bell1971 Willie Lanier1986 Deron Cherry1991 Derrick Thomas

PFW Humanitarian of the Year

1999 Will Shields2003 Tony Richardson

Comeback Player of the Year

1990 Barry Word (PFW)1993 Marcus Allen (PFW)2015 Eric Berry (PFW, AP)

Phil Simms All-Iron Team (1999-04)

2000 TE Tony Gonzalez
2001 RB Priest Holmes
2002 DE Eric Hicks
RB Priest Holmes
2003 WR Dante Hall

All-Madden Team (1984-01)

CB Kevin Ross 1992 Neil Smith DE 1993 QB Joe Montana LB **Derrick Thomas** 1994 QB Joe Montana LB **Derrick Thomas** 1995 Dan Saleaumua DT 1997 WR Andre Rison G Dave Szott LB **Derrick Thomas** 1998 С Tim Grunhard

James Hasty

CB

PRO FOOTBALL HALL OF FAME ALL-DECADE TEAMS

1960s

TE	Fred Arbanas
LB	Bobby Bell
DT	Buck Buchanan
G	Ed Budde
RB	Clem Daniels
QB	Len Dawson
CB	Dave Grayson
RB	Abner Haynes
RB	Paul Lowe
DE	Jerry Mays
S	Johnny Robinson
Τ	Jim Tyrer
Р	Jerrell Wilson

1970s

LB	Bobby Bell	
Р	Jerrel Wilson	

1980s

S	Deron Cherry
С	Mike Webster

1990s

DE	Neil Smith
LB	Derrick Thomas

2000s

TE	Tony Gonzalez
KR	Dante Hall
CB	Ty Law
Τ	Willie Roaf
G	Will Shields

All-Rookie Teams

	A11-110	JUNIE TEATTIS
1974	Τ	Charlie Getty (FW)
1977	CB	Gary Green (FW)
1984	CB	Kevin Ross (FW)
1986	OLB	Tim Cofield (FW)
	ILB	Dino Hackett (UPI)
	T	Brian Jozwiak (FW, UPI)
1987	RB	Christian Okoye (FW)
1989	LB	Derrick Thomas (FW, UPI)
1990	Ρ	Bryan Barker (UPI)
	С	Tim Grunhard (FW, UPI)
	ILB	Percy Snow (FW, UPI)
	G	Dave Szott (FW, UPI)
1992	CB/PR	Dale Carter (FW)
1993	G	Will Shields (FW)
1995	PR/KR	Tamarick Vanover (FW)
1997	TE	Tony Gonzalez (PFW, FW)
2000	CB	Pat Dennis (PFW)
	WR	Sylvester Morris (PFW, FN)
	S	Greg Wesley (PFW, FN, FD)
2002	LB	Scott Fujita (PFW)
2004	DE	Jared Allen (PFW)
2006	DE	Tamba Hali (PFW)
	S/ST	Bernard Pollard (PFW)
2007	WR	Dwayne Bowe (PFW)
2008	CB	Brandon Flowers (PFW)
2009	DE	Tyson Jackson (PFW)
	K	Ryan Succop (PFW)
2010	S	Eric Berry (PFW/PFWA/
		Sporting News)
2015	С	Mitch Morse (PFWA)
	CB	Marcus Peters (PFWA)
2016	DL	Chris Jones (PFWA)
	WD	Time ald LIII (DE\A/A)

Tyreek Hill (PFWA)

WR

AFC PLAYER OF THE MONTH HONOREES (1990-16) OFFENSE

Year	Play	/er	Month
1990	QB	Steve DeBerg	September
1991	RB	Christian Okoye	October
	RB	Barry Word	December
2002	RB	Priest Holmes	October
2004	RB	Priest Holmes	October
2005	RB	Larry Johnson	November
	RB	Larry Johnson	December/ January
2010	QB	Matt Cassel	November

DEFENSE

Year	Play	/er	Month
1990	LB	Derrick Thomas	November
1991	DE	Neil Smith	September
1995	CB	James Hasty	September
	DE	Neil Smith	October
1997	S	Jerome Woods	November
	LB	Derrick Thomas	December
2007	DE	Jared Allen	October
2013	LB	Justin Houston	September

SPECIAL TEAMS

Year	Play	er	Month
1997	K	Pete Stoyanovich	December
1995	WR	Tamarick Vanover	October
	WR	Tamarick Vanover	December
2003	WR	Dante Hall	September
2013	WR	Dexter McCluster	December
2016	K	Cairo Santos	November
	WR	Tyreek Hill	December

Players By Times Honored (Player of the Month Awards)

2	Priest Holmes	James Hasty
	Larry Johnson	Justin Houston
	Neil Smith	Dexter McCluster
	Derrick Thomas	Chritian Okoye
	Tamarick Vanover	Pete Stoyanovich
1	Jared Allen	Jerome Woods
	Matt Cassel	Barry Word
	Steve DeBerg	Cairo Santos
	Dante Hall	Tyreek Hill

DEFENSIVE ROOKIE OF THE MONTH

Year	Player		Month
2010	S	Eric Berry	December/January
2015	CB	Marcus Peters	December

ΔΕ	C PI AVE	R OF THE WEEK H	ONOREES	I	S	Mark Collins	2
A.	OILAIL	(1984-16)	ONORLLO	1997	S	Jerome Woods	5
		OFFENSE		1007	LB	Anthony Davis	10
Year	Player	OTTENOL	Week #	1998	LB	Derrick Thomas	1
1984	WR	Henry Marshall	15	1999	CB	James Hasty	7
1985	WR	Stephone Paige	16	1000	CB	Cris Dishman	12
1988	QB	Steve DeBerg	3		LB	Donnie Edwards	15
1989	RB	Christian Okoye	5	2002	LB	Mike Maslowski	8
1991	QB	Steve DeBerg	9	2005	DE	Jared Allen	6
	WR	J.J. Birden	17	2008	LB	Derrick Johnson	4
1992	QB	Dave Krieg	6	2009	S	Mike Brown	10
1993	QB	Joe Montana	1		LB	Derrick Johnson	17
	QB	Joe Montana	7	2010	LB	Tamba Hali	3
	QB	Joe Montana	13		LB	Derrick Johnson	15
	QB	Joe Montana	Div. Playoffs	2011	CB	Brandon Flowers	7
1994	QB	Joe Montana	2 ′		LB	Derrick Johnson	8
	QB	Joe Montana	7	2013	LB	Justin Houston	1
	RB	Marcus Allen	17		LB	Justin Houston	3
1995	QB	Steve Bono	1		LB	Tamba Hali	6
1996	RB	Marcus Allen	3		LB	Tamba Hali	14
1997	QB	Elvis Grbac	2	2015	S	Tyvon Branch	13
2000	QB	Elvis Grbac	3		CB	Marcus Peters	15
2001	RB	Priest Holmes	3	2016	CB	Marcus Peters	3
	RB	Priest Holmes	13		S	Eric Berry	10
2002	QB	Trent Green	4		S	Eric Berry	13
	RB	Priest Holmes	5				
2003	QB	Trent Green	6			SPECIAL TEAMS	
2004	RB	Priest Holmes	4	Year	Player		Week #
	G	Brian Waters	7	1995	WR	Tamarick Vanover	1
	RB	Derrick Blaylock	10		WR	Tamarick Vanover	8
2005	RB	Larry Johnson	11		WR P	Tamarick Vanover Louie Aguiar	17 5
	RB	Larry Johnson	16	1997	WR	Tamarick Vanover	3
	RB	Larry Johnson	17	1007	WR	Tamarick Vanover	12
2006	QB	Damon Huard	5		K	Pete Stoyanovich	16
	RB	Larry Johnson	8		WR	Tamarick Vanover	17
2010	WR	Dwayne Bowe	16	1998	K	Pete Stoyanovich	3
2012	RB	Jamaal Charles	3	2002	WR	Dante Hall	14
	QB	Brady Quinn	13	2003	K WR	Michael Husted	16 2
2013	RB	Jamaal Charles	15	2003	WR	Dante Hall Dante Hall	3
2014	RB	Jamaal Charles	4		WR	Dante Hall	4
2016	WR	Tyreek Hill	12		WR	Dante Hall	5
				2004	WR	Dante Hall	15
V	Diaman	DEFENSE	\A/a a la #		WR	Dante Hall	16
Year	Player	Miles Dell	Week #	2005	K	Lawrence Tynes	7
1984	DE LB	Mike Bell	2 2	2006	K S	Lawrence Tynes Bernard Pollard	5 17
1985	S	Gary Spani	4	2007	K	Dave Rayner	4
1986	DE	Deron Cherry Art Still	3	2008	CB	Maurice Leggett	13
1900	SS	Lloyd Burruss	7	2009	RB	Jamaal Charles	11
	DE	Art Still	14	2010	WR	Dexter McCluster	1
	FS	Deron Cherry	15	2011	K	Ryan Succop	4
1988	CB	Albert Lewis	11	2012	K	Ryan Succop	15
1989	LB	Derrick Thomas	2	2013	PR K	Dexter McCluster Ryan Succop	4 8
1000	DE	Leonard Griffin	12	2014	FB	Anthony Sherman	10
1990	CB	Kevin Ross	3	2011	RB/WR	•	15
1000	DE	Bill Maas	6	2015	P	Dustin Colquitt	11
	CB	Albert Lewis	9		LB	D.J. Alexander	17
	LB	Derrick Thomas	10	2016	WR	Tyreek Hill	14
1991	CB	Albert Lewis	1		WR	Tyreek Hill	17
	LB	Derrick Thomas	6				
	LB	Derrick Thomas	11	PE	PSI/DIET	PEPSI ROOKIE OF T	HE WEEK
	LB	Tracy Simien	14			(2004-16)	
	S		ld Card Playoffs	Year	Player	_	Week #
1992	LB	Derrick Thomas	10	2007	WR	Dwayne Bowe	3
1993	DE	Neil Smith	5		WR	Dwayne Bowe	4
	DT	Dan Saleaumua	10	2010	WR	Dexter McCluster	1
1994	LB	Derrick Thomas	2		TE	Tony Moeaki	3
	DE	Neil Smith	16	1			
1995	S	Brian Washington	14				
1996	LB	Derrick Thomas	2				

Players By Times Honored (Player of the Week Awards)

(Player of the	Week Awards)
Derrick Thomas	Mark Collins
Dante Hall	Anthony Davis
Joe Montana	Cris Dishman
Tamarick Vanover	Donnie Edwards
Derrick Johnson	Brandon Flowers
Priest Holmes	James Hasty
Larry Johnson	Damon Huard
Jamaal Charles	Michael Husted
Deron Cherry	Dave Krieg
Tamba Hali	Maurice Leggett
Albert Lewis	Bill Maas
Ryan Succop	Henry Marshall
Marcus Allen	Mike Maslowski
Steve DeBerg	Christian Okoye
	Stephone Paige
	Bernard Pollard
	Brady Quinn
	Dave Rayner
	Kevin Ross
	Dan Saleaumua
	Tracy Simien
_	Gary Spani
	Marcus Peters
	Brian Waters
	Brian Washington
Mike Bell	Jerome Woods
J.J. Birden	Anthony Sherman
	Derrick Thomas Dante Hall Joe Montana Tamarick Vanover Derrick Johnson Priest Holmes Larry Johnson Jamaal Charles Deron Cherry Tamba Hali Albert Lewis Ryan Succop Tyreek Hill Marcus Allen Steve DeBerg Elvis Grbac Trent Green Justin Houston Dexter McCluster Neil Smith Art Still Pete Stoyanovich Lawrence Tynes Eric Berry Louie Aguiar Jared Allen

Derrick Blaylock

Steve Bono

Mike Brown Lloyd Burruss

Dwayne Bowe

FEDEX NFL PLAYER OF THE WEEK

Year	Player	Week #
2009	Jamaal Charles (Ground)	17
2010	Jamaal Charles (Ground)	8
	Matt Cassel (Air)	12
2012	Jamaal Charles (Ground)	3
	Jamaal Charles (Ground)	16
2013	Jamaal Charles (Ground)	5

FEDEX NFL PLAYER OF THE YEAR (2004-16)

riayei	Ground/Air
Jamaal Charles	Ground
	Player Jamaal Charles

USA TODAY ALL-JOE TEAM

The USA Today All-Joe Team takes its name from former Chiefs DT Joe Phillips who played 14 seasons for Kansas City, San Diego, St. Louis and Minnesota before retiring following the 1999 season. According to USA Today's Larry Weisman, the All-Joe Team is represented by "hard-working, overlooked, underappreciated


players	who do t	the dirty work simply b	oecause t	hat's their	lot in life."
1992	С	Tim Grunhard		S	Greg Wesley
	DT	Joe Phillips		С	Casey Wiegmann
1994	TE	Derrick Walker	2004	DE	Jared Allen
1995	G	Will Shields		LS	Kendall Gammon
1996	G	Dave Szott		С	Casey Wiegmann
1997	С	Tim Grunhard	2005	С	Casey Wiegmann
	WR	Danan Hughes	2006	DE	Jared Allen
	G	Dave Szott		QB	Damon Huard
C	Off. Coor.	Paul Hackett		С	Casey Wiegmann
2000	DE	Eric Hicks	2007	С	Casey Wiegmann
	LB	Mike Maslowski	2008	WR	Dwayne Bowe
2001	FB	Tony Richardson		CB	Brandon Carr
	Р	Dan Stryzinski	2009	LB	Tamba Hali
2002	K	Morten Andersen	2010	LB	Derrick Johnson
	LB	Marvcus Patton		G	Ryan Lilja
	С	Casey Wiegmann	2011	CB	Brandon Flowers
2003	ST	Gary Stills	2012	Τ	Eric Winston

De'Anthony Thomas

Dustin Colquitt

Tyvon Branch Marcus Peters

D.J. Alexander



ED BLOCK COURAGE AWARD

Dating back to 1983, the Ed Block Courage Award has annually honored one player from every NFL team who exemplifies commitment to the principles of sportsmanship and courage. Named in honor of longtime Colts athletic trainer Ed Block, recipients of the award are selected by a vote of their teammates.

1984	G/T	Dave Lutz	1995	Т	John Alt	2006	СВ	Benny Sapp
1985	CB	Kevin Ross	1996	G	Dave Szott	2007	WR	Eddie Kennison
1986	S	Mark Robinson	1997	WR	Lake Dawson	2008	QB	Damon Huard
1987	LB	Dino Hackett	1998	G/T	Glenn Parker	2009	QB	Brodie Croyle
1988	S	Lloyd Burruss	1999	С	Tim Grunhard	2010	Р	Dustin Colquitt
1989	RB	Christian Okoye	2000	DE	Eric Hicks	2011	S	Jon McGraw
1990	S	Deron Cherry	2001	FB	Tony Richardson	2012	RB	Jamaal Charles
1991	CB	Jayice Pearson	2002	DT	John Browning	2013	С	Rodney Hudson
1992	Т	Rich Baldinger	2003	S	Jerome Woods	2014	TE	Travis Kelce
1993	CB	Albert Lewis	2004	RB	Priest Holmes	2015	S	Eric Berry
1994	DE	Neil Smith	2005	G	Will Shields	2016	LB	Justin Houston

ALL-LEAGUE, ALL-CONFERENCE HONORS

	Γ	~	
7	~1	1	\
1	_	C	
	ユ	_	

ALL-LEAG	UE, A	LL-C			ПОП
YEAR PLAYER	POS.	AP	ALL-AFL UPI	TSN	
1960 – John Bookman	DB	AF	1st	1314	
Mel Branch	DE	1st	1st	1st	
Abner Haynes	RB	1st	1st	1st	
Jerry Cornelison	Τ		2nd		
Sherrill Headrick	MLB	1st	2nd	1st	
Bill Krisher	G	1st	2nd	1st	
Paul Miller	DE	1st		2nd	
David Webster 1961 – Abner Haynes	DB RB	 1st	 1st	2nd 1st	
Jerry Cornelison	T		2nd	1st	
Sherrill Headrick	MLB	1st	1st	1st	
E.J. Holub	OLB		2nd	2nd	
Bill Krisher	G		2nd		
David Webster	DB	1st		1st	
1962 - Fred Arbanas	TE	2nd	2nd		
Mel Branch Chris Burford	DE E	2nd 1st	2nd 1st	1st 1st	
Len Dawson	QB	1st	1st	1st	
Abner Haynes	RB	1st	1st	1st	
Sherrill Headrick	MLB	1st	1st	1st	
E.J. Holub	OLB	1st	1st	1st	
Bobby Hunt	DB	1st	1st		
Jerry Mays	DT	2nd	2nd	1st	
Curtis McClinton	RB		2nd		
Jim Tyrer	Т	AP	UPI	1st TSN	NEA
1963 - Fred Arbanas	TE	1st	1st	1st	NEA
Mel Branch	DE	2nd	2nd		
Dave Grayson	DB			1st	
Jerry Mays	DT	2nd	2nd		
Johnny Robinson	S		2nd		
Jim Tyrer	T	2nd	2nd	1st	1st
1964 – Fred Arbanas	TE	1st	1st	1st	1st
Bobby Bell Buck Buchanan	OLB DT	2nd 2nd	1st 2nd		2nd 2nd
Len Dawson	QB	2nd 2nd	2nd 2nd		2nd 2nd
Dave Grayson	DB	1st	2nd	1st	2nd
Abner Haynes	RB	2nd			
Sherrill Headrick	MLB	2nd			
E.J. Holub	OLB				2nd
Bobby Hunt	DB	2nd		 1 - t	 On d
Jerry Mays Jim Tyrer	DT T	2nd 2nd	 2nd	1st 1st	2nd 2nd
1965 – Fred Arbanas	TE	2nd 2nd	211d		2nd 2nd
Bobby Bell	OLB	1st	1st	1st	1st
Buck Buchanan	DT	2nd	2nd		2nd
Len Dawson	NEA				2nd
Mack Lee Hill	RB		2nd		
E.J. Holub	OLB	4-4	2nd	4-4	4-4
Jerry Mays Curtis McClinton	DE RB	1st 2nd	2nd 	1st 	1st
Johnny Robinson	S	1st	2nd	1st	2nd
Jim Tyrer	T	1st	1st	1st	1st
Fred Williamson	СВ		1st		
			ALL-AFL		
		AP	UPI	TSN	NEA
1966 - Fred Arbanas	TE	1st	1st	1st	1st
Bobby Bell	OLB DT	1st	1st	1st	1st
Buck Buchanan Ed Budde	G	1st 1st	1st 	1st 2nd	2nd 2nd
Len Dawson	QB	1st	1st	1st	1st
Sherrill Headrick	MLB	2nd			2nd
E.J. Holub	OLB	2nd	2nd	1st	
Bobby Hunt	DB	2nd		2nd	2nd
Jerry Mays	DE	1st	1st	1st	1st
Johnny Robinson	S WR	1st	1st	1st	1st
Otis Taylor Jim Tyrer	VVR T	1st 1st	1st 1st	2nd 1st	1st 1st
Jerrel Wilson	P			2nd	

				ALL-	PRO				ALL-AFL			
	PLAYER		POS.	AP	U	PI	TSN		NEA			
1967 -	- Fred Arbanas		TE	2nd	2r				1st			
	Bobby Bell		OLB DT	1st		st	1st		2nd			
	Buck Buchanan Ed Budde		G	1st 2nd		st -	1st		1st 2nd			
	Mike Garrett		RB	1st		st	1st		1st			
	Jerry Mays		DE	2nd		-	1st					
	Johnny Robinson		S	1st	1:	st	2nd		1st			
	Jan Stenerud		K		-	-	2nd					
	Otis Taylor		WR			-	2nd					
	Jim Tyrer		Т	1st FW	2r	nd	1st AP	LIDI	2nd	DEM	AUT A	
1968 -	- Bobby Bell	OLB		FVV	PFW		1st	UPI 1st	TSN 1st	PFW	NEA 1st	
1300 -	Buck Buchanan	DT		2nd			1st	1st	2nd		1st	
	Ed Budde	G					2nd	2nd	2nd		2nd	
	Len Dawson	QB					2nd	2nd				
	Robert Holmes	RB					2nd	2nd	2nd		2nd	
	Willie Lanier	MLB					1st		2nd		1st	
	Jim Lynch	OLB					2nd	2nd	 1 - t		2nd	
	Jerry Mays Johnny Robinson	DE S			 1st		2nd 1st	2nd 1st	1st 1st	 1st	2nd 1st	
	Jan Stenerud	K		2nd					1st			
	Jim Tyrer	T					1st	1st	2nd	1st	1st	
	Jerrel Wilson	P		2nd					1st	1st		
1969 -	- Bobby Bell	OLB		1st	1st		1st	1st	1st	1st	1st	
	Buck Buchanan	DT			1st		1st	1st	1st	1st	2nd	
	Ed Budde	G		2nd			1st	2nd	1st	1st	1st	
	Aaron Brown	DE							2nd			
	Dave Hill E.J. Holub	G C					 2nd		2nd 			
	Willie Lanier	MLB						2nd	2nd	1st	2nd	
	Jim Lynch	LB					2nd	2nd			2nd	
	Jerry Mays	DE					2nd		2nd			
	Mo Moorman	G					2nd		2nd			
	Johnny Robinson	S					1st	1st	1st	1st	1st	
	Jan Stenerud	K		2nd					1st			
	Emmitt Thomas	CB T		 1st	 1 o t		 1ot	 1 o t	2nd	 1 o t	 1 ot	
	Jim Tyrer	'		ALL-	1st PRO		1st	1st	1st ALL-AFC	1st	1st	
			AP	FW	PFW	NEA		AP	UPI	TSN	PFW	
1970 -	- Bobby Bell	OLB	1st	1st	1st	1st		1st	1st	1st	1st	
	Aaron Brown	DE						1st				
				ALL-I					ALL-AF			
	D 1 D 1	БТ	AP	FW	PFW	NEA		AP	UPI	TSN	PFW	
	Buck Buchanan Ed Budde	DT G						1st	2nd			
	Jim Tyrer								1 c+	1 c+		
	Ullil Tyl Ci	Т	1et	1et	1et	1et		 1et	1st 1st	1st 1st	 1et	
	Willie Lanier	T MLB	1st 	1st 2nd	1st 	1st 2nd		1st	1st	1st	1st	
	Willie Lanier Jim Marsalis	T MLB CB		1st 2nd 2nd		1st 2nd 						
	Jim Marsalis Jerry Mays	MLB CB DT		2nd		2nd		1st 1st	1st 1st 1st 2nd	1st 1st	1st 1st	
	Jim Marsalis Jerry Mays Ed Podolak	MLB CB DT RB	1st 	2nd 2nd 	1st 	2nd 		1st 1st 1st 	1st 1st 1st 2nd 2nd	1st 1st 1st 	1st 1st 1st 	
	Jim Marsalis Jerry Mays Ed Podolak Johnny Robinson	MLB CB DT RB S	1st 1st	2nd 2nd 1st	1st 1st	2nd 1st		1st 1st 1st 1st	1st 1st 1st 2nd 2nd 1st	1st 1st 1st 1st	1st 1st 1st 1st	
	Jim Marsalis Jerry Mays Ed Podolak Johnny Robinson Jan Stenerud	MLB CB DT RB S K	1st 1st 1st	2nd 2nd 1st 1st	1st 1st	2nd 1st 		1st 1st 1st 1st 1st	1st 1st 1st 2nd 2nd 1st	1st 1st 1st 1st 1st	1st 1st 1st 1st	
1971 -	Jim Marsalis Jerry Mays Ed Podolak Johnny Robinson Jan Stenerud Emmitt Thomas	MLB CB DT RB S K CB	1st 1st 1st	2nd 2nd 1st 1st 	1st 1st 	2nd 1st 		1st 1st 1st 1st 1st	1st 1st 1st 2nd 2nd 1st 2nd	1st 1st 1st 1st 1st	1st 1st 1st 1st 	
1971 -	Jim Marsalis Jerry Mays Ed Podolak Johnny Robinson Jan Stenerud Emmitt Thomas - Bobby Bell	MLB CB DT RB S K CB	1st 1st 1st	2nd 2nd 1st 1st	1st 1st	2nd 1st 		1st 1st 1st 1st 1st 1st	1st 1st 1st 2nd 2nd 1st 2nd 1st	1st 1st 1st 1st 1st	1st 1st 1st 1st	
1971 -	Jim Marsalis Jerry Mays Ed Podolak Johnny Robinson Jan Stenerud Emmitt Thomas	MLB CB DT RB S K CB	1st 1st 1st 	2nd 2nd 1st 1st 2nd	1st 1st 1st	2nd 1st 2nd		1st 1st 1st 1st 1st	1st 1st 1st 2nd 2nd 1st 2nd	1st 1st 1st 1st 1st 1st	1st 1st 1st 1st 1st	
1971 -	Jim Marsalis Jerry Mays Ed Podolak Johnny Robinson Jan Stenerud Emmitt Thomas Bobby Bell Aaron Brown Buck Buchanan Ed Budde	MLB CB DT RB S K CB OLB DE DT G	1st 1st 1st 	2nd 2nd 1st 1st 2nd	1st 1st 1st	2nd 1st 2nd		1st 1st 1st 1st 1st 1st	1st 1st 1st 2nd 2nd 1st 2nd 1st 2nd	1st 1st 1st 1st 1st 1st	1st 1st 1st 1st 1st	
1971 -	Jim Marsalis Jerry Mays Ed Podolak Johnny Robinson Jan Stenerud Emmitt Thomas Bobby Bell Aaron Brown Buck Buchanan Ed Budde Curley Culp	MLB CB DT RB S K CB OLB DE DT G DT	1st 1st 1st 	2nd 2nd 1st 1st 2nd 2nd	1st 1st 1st 	2nd 1st 2nd 2nd		1st 1st 1st 1st 1st 1st 	1st 1st 1st 2nd 2nd 1st 2nd 1st 2nd 2nd 2nd 2nd	1st 1st 1st 1st 1st 1st 	1st 1st 1st 1st 1st 	
1971 -	Jim Marsalis Jerry Mays Ed Podolak Johnny Robinson Jan Stenerud Emmitt Thomas Bobby Bell Aaron Brown Buck Buchanan Ed Budde Curley Culp Len Dawson	MLB CB DT RB S K CB OLB DE DT G DT QB	1st 1st 1st 	2nd 2nd 1st 1st 2nd 2nd	1st 1st 1st 1st 	2nd 1st 2nd 2nd		1st 1st 1st 1st 1st 1st 1st 	1st 1st 1st 2nd 2nd 1st 2nd 1st 2nd 2nd 2nd 2nd 2nd	1st 1st 1st 	1st 1st 1st 1st 1st 	
1971 -	Jim Marsalis Jerry Mays Ed Podolak Johnny Robinson Jan Stenerud Emmitt Thomas Bobby Bell Aaron Brown Buck Buchanan Ed Budde Curley Culp Len Dawson Willie Lanier	MLB CB DT RB S K CB OLB DE DT G DT QB LB	1st 1st 1st 1st	2nd 2nd 1st 1st 2nd 2nd 1st	1st 1st 1st 1st	2nd 1st 2nd 2nd 1st		1st 1st 1st 1st 1st 1st 1st	1st 1st 1st 2nd 2nd 1st 2nd 1st 2nd 2nd 2nd 2nd 2nd 1st	1st 1st 1st 	1st 1st 1st 1st 1st 1st 1st	
1971 -	Jim Marsalis Jerry Mays Ed Podolak Johnny Robinson Jan Stenerud Emmitt Thomas Bobby Bell Aaron Brown Buck Buchanan Ed Budde Curley Culp Len Dawson Willie Lanier Jim Marsalis	MLB CB DT RB S K CB OLB DE DT G DT QB LB CB	1st 1st 1st 1st	2nd 2nd 1st 1st 2nd 2nd 1st	1st 1st 1st 1st 	2nd 1st 2nd 2nd 1st 1st		1st 1st 1st 1st 1st 1st 1st 1st	1st 1st 1st 2nd 2nd 1st 2nd 1st 2nd 2nd 2nd 2nd 1st	1st 1st 1st 	1st	
1971 -	Jim Marsalis Jerry Mays Ed Podolak Johnny Robinson Jan Stenerud Emmitt Thomas Bobby Bell Aaron Brown Buck Buchanan Ed Budde Curley Culp Len Dawson Willie Lanier	MLB CB DT RB S K CB OLB DE DT G DT QB LB	1st 1st 1st 1st	2nd 2nd 1st 1st 2nd 2nd 1st	1st 1st 1st 1st	2nd 1st 2nd 2nd 1st		1st 1st 1st 1st 1st 1st 1st	1st 1st 1st 2nd 2nd 1st 2nd 1st 2nd 2nd 2nd 2nd 2nd 1st	1st 1st 1st 	1st 1st 1st 1st 1st 1st 1st	
1971 -	Jim Marsalis Jerry Mays Ed Podolak Johnny Robinson Jan Stenerud Emmitt Thomas Bobby Bell Aaron Brown Buck Buchanan Ed Budde Curley Culp Len Dawson Willie Lanier Jim Marsalis Johnny Robinson	MLB CB DT RB S K CB OLB DE DT G DT QB LB CB S	1st 1st 1st 1st	2nd 2nd 1st 1st 2nd 2nd 1st	1st 1st 1st 1st 	2nd 1st 2nd 2nd 1st 1st		1st 1st 1st 1st 1st 1st 1st 1st	1st 1st 1st 2nd 2nd 1st 2nd 1st 2nd 2nd 2nd 2nd 1st	1st 1st 1st 	1st 1st 1st 1st 1st 1st 1st 1st	
1971 -	Jim Marsalis Jerry Mays Ed Podolak Johnny Robinson Jan Stenerud Emmitt Thomas Bobby Bell Aaron Brown Buck Buchanan Ed Budde Curley Culp Len Dawson Willie Lanier Jim Marsalis Johnny Robinson Jan Stenerud Otis Taylor Emmitt Thomas	MLB CB DT RB S K CB OLB DE DT G DT QB LB CB S K WR CB	1st 1st 1st 1st	2nd 2nd 1st 1st 2nd 2nd 1st 1st 1st 1st 1st 1st 2nd	1st 1st 1st 1st 1st 1st	2nd 1st 2nd 2nd 1st 1st 1st		1st 1st 1st 	1st 1st 1st 2nd 2nd 1st 2nd 1st 2nd 2nd 1st 2nd 1st 2nd 1st 2nd 1st 2nd 1st	1st 1st 1st 	1st 1st 1st 1st 1st 1st 1st 1st 1st	
1971 -	Jim Marsalis Jerry Mays Ed Podolak Johnny Robinson Jan Stenerud Emmitt Thomas Bobby Bell Aaron Brown Buck Buchanan Ed Budde Curley Culp Len Dawson Willie Lanier Jim Marsalis Johnny Robinson Jan Stenerud Otis Taylor Emmitt Thomas Jim Tyrer	MLB CB DT RB S K CB OLB DE DT G DT QB LB CB S K WR CB T	1st 1st 1st 1st 1st 	2nd 2nd 1st 1st 2nd 2nd 1st 1st 2nd 2nd 2nd 1st 1st 1st 1st 1st 2nd 2nd	1st 1st 1st 1st 1st 1st 1st 1st 1st	2nd 1st 2nd 2nd 1st 1st 2nd		1st	1st 1st 1st 2nd 2nd 1st 2nd 1st 2nd 2nd 1st 2nd 1st 2nd 2nd 2nd 1st 1st 2nd 1st	1st 1st 1st 	1st	
1971 -	Jim Marsalis Jerry Mays Ed Podolak Johnny Robinson Jan Stenerud Emmitt Thomas Bobby Bell Aaron Brown Buck Buchanan Ed Budde Curley Culp Len Dawson Willie Lanier Jim Marsalis Johnny Robinson Jan Stenerud Otis Taylor Emmitt Thomas	MLB CB DT RB S K CB OLB DE DT G DT QB LB CB S K WR CB	1st 1st 1st 1st 1st	2nd 2nd 1st 1st 2nd 2nd 1st 1st 1st 1st 1st 1st 2nd	1st 1st 1st 1st 1st 1st 1st 1st	2nd 1st 2nd 2nd 1st 1st 1st 1st		1st 1st 1st 1st 1st 1st 1st 1st	1st 1st 1st 2nd 2nd 1st 2nd 1st 2nd 2nd 1st 2nd 1st 2nd 1st 2nd 1st 1st 1st 2nd	1st 1st 1st 	1st	

			ALL-	PRO				ALL-AFC		
YEAR PLAYER	POS.	AP	FW	PFW	NEA		AP	UPI	TSN	PFW
1972 – Bobby Bell Willie Lanier	LB LB			 1st	 2nd			 1st	1st 1st	 1st
Otis Taylor	WR		1st					1st		
Emmitt Thomas	СВ							2nd		
Jerrel Wilson	P		1st		2nd				1st	1st
1973 - Willie Lanier	MLB	1st	2nd		1st		1st	1st	1st	1st
Jack Rudnay	С				2nd		1st	2nd		
Jerrel Wilson	Р		2nd		2nd					
1974 – Willie Lanier	MLB C	2nd	2nd 		1st		1st 1st	1st	1st	1st
Jack Rudnay Emmitt Thomas	CB	 1st	1st		2nd 2nd		1st	2nd 1st	 1st	 1st
Jan Stenerud	K				1st					
Jerrel Wilson	P				2nd			2nd		
1975 – Willie Lanier	MLB		2nd		1st			2nd		
Jack Rudnay	С				2nd					
Jan Stenerud	K	2nd	2nd		2nd		1st	1st	1st	1st
Emmitt Thomas	СВ	2nd			1st			1st		1st
Jerrel Wilson	P				2nd					
1976 – Jan Stenerud 1977 – None	K				2nd		1st			
1977 - None		AP	FW	PFW	NEA	SI		UPI	TSN	PFW
1978 – None		7				0.		. .		
1979 – Bob Grupp	Р		1st	1st	1st	1st		1st	1st	1st
Jack Rudnay	С				2nd					
Art Still	DE							2nd		
1980 - Gary Barbaro	S	2nd		2nd					1st	1st
J.T. Smith	PR	1st	 1 - t	 1 - t	1st	1st	 1 - t		 1 - t	1st
Art Still	DE	2nd AP	1st <i>FW</i>	1st NEA	1st TSN	1st PFW	1st S I		1st UPI	1st PFW
1981- Gary Barbaro	S	AF	1st	1st	1314		31		2nd	1st
Joe Delaney	RB								1st	1st
Gary Green	СВ			2nd					1st	1st
Eric Harris	СВ								2nd	
Nick Lowery	K	2nd		1st					1st	1st
J.T. Smith	PR									1st
1982 – Gary Barbaro	S			1st					1st	*
Gary Green	CB								2nd	*
Art Still Nick Lowery	DE K								2nd 2nd	*
1983 – Carlos Carson	WR								1st	
Deron Cherry	S	2nd					1st		1st	1st
Gary Green	СВ		1st	1st					1st	
1984 - Jim Arnold	Р	2nd								
Deron Cherry	S	1st		2nd					1st	
		4.5		LL-PRO		DEM	٥.			-AFC
Gary Green	СВ	AP	FW 	NEA 2nd	TSN	PFW	SI		UPI	PFW
Art Still	DE	2nd		∠nu 					2nd	
1985 - Deron Cherry	S	2nd		2nd		**			1st	**
Nick Lowery	K	1st		1st		**			2nd	**
1986 - Lloyd Burruss	S								1st	
Deron Cherry	S	1st		2nd	1st		1st		1st	1st
Albert Lewis	СВ			2nd					2nd	
Nick Lowery	K	 Ol				4 - 4			2nd	 4 - 1
Bill Maas Art Still	DT DE	2nd 				1st 			 1st	1st
1987 – Carlos Carson	WR								2nd	
Deron Cherry	S								2nd	
Albert Lewis	СВ						1st		2nd	
Bill Maas	DT			2nd		1st			1st	1st
Paul Palmer	KR									1st
4000 11 15		AP	FW	NEA	TSN	PFW	SI	USA	UPI	PFW
1988 – Lloyd Burruss	S	 1 o t	 1 o t	 2nd	 1 ot	 1 o t			2nd	 1ot
Deron Cherry	S	1st 	1st 	2nd 	1st 	1st 			1st	1st
Dino Hackett Albert Lewis	ILB CB								2nd 1st	 1st
Nick Lowery	K			1st			1st		2nd	
,										

			A	LL-PRO)				ALL	-AFC
YEAR PLAYER	POS.	AP	FW	NEA	TSN	PFW	SI	USA	UPI	PFW
1989 - Deron Cherry	S								2nd	
Albert Lewis	СВ	1st	1st	1st	1st	1st	1st		1st	1st
Christian Okoye	RB	1st	1st	1st	1st	1st	4-4		1st	1st
Dan Saleaumua Derrick Thomas	DT OLB						1st 1st		 1st	 1st
Kevin Ross	S							2nd		131
1990 – John Alt	T	2nd			1st		1st		1st	
Albert Lewis	CB	1st	1st	1st	1st		1st	1st	1st	1st
Nick Lowery	K	1st	1st	1st	1st	1st			1st	1st
Kevin Ross	S	2nd							2nd	
Dan Saleaumua	DT			2nd		1st	1st			1st
Derrick Thomas 1991 – John Alt	OLB T	1st 	1st 	1st 	1st 	1st 	 1st	1st 	1st 1st	1st
Derrick Thomas	LB	1st		2nd	1st	1st			1st	1st
Christian Okoye	RB			2nd						1st
1992 - Derrick Thomas	LB			1st	1st				1st	1st
Neil Smith	DE			2nd						
Nick Lowery	K						1st	1st		
1993 – Marcus Allen	RB								1st	1st
Neil Smith Derrick Thomas	DE	1st	1st	1st 		1st			1st	1st
Demck Inomas	LB	2nd AP	FW	TSN	PFW	SI	USA		1st UPI	PFW
1994 – Dale Carter	СВ	~					UUA		2nd	
Neil Smith	DE								2nd	
Derrick Thomas	LB	2nd							1st	
1995 – Louie Aguiar	Р	2nd							2nd	
Dale Carter	CB	2nd					1st		1st	1st
Dan Saleaumua	DT					1st				1st
Will Shields Neil Smith	G DE	 2nd					1st 		 1st	 1st
Dave Szott	G	211U							2nd	
Derrick Thomas	LB								2nd	
Tamarick Vanover							1st			
	POS.	AP	PFW	TSN	SI	USA			UPI	PFW
1996 – Dale Carter	СВ	AP 2nd	PFW	TSN 1st	SI 	USA			1st	PFW 1st
Mark Collins	CB CB	2nd 		1st 					1st 2nd	1st
Mark Collins Will Shields	CB CB G	2nd 		1st 					1st 2nd 2nd	1st 1st
Mark Collins Will Shields Derrick Thomas	CB CB G LB	2nd 2nd		1st 		 1st			1st 2nd 2nd 1st	1st 1st 1st
Mark Collins Will Shields	CB CB G LB	2nd 2nd 		1st 		 1st			1st 2nd 2nd 1st	1st 1st 1st 1st
Mark Collins Will Shields Derrick Thomas	CB CB G LB	2nd 2nd		1st 		 1st			1st 2nd 2nd 1st	1st 1st 1st
Mark Collins Will Shields Derrick Thomas Tamarick Vanover	CB CB G LB KR	2nd 2nd AP	 PFW	1st TSN	 SI	1st USA			1st 2nd 2nd 1st 	1st 1st 1st 1st
Mark Collins Will Shields Derrick Thomas Tamarick Vanover	CB CB G LB KR CB CB	2nd 2nd AP	 PFW	1st TSN	 SI	1st USA			1st 2nd 2nd 1st PF 1	1st 1st 1st 1st FW
Mark Collins Will Shields Derrick Thomas Tamarick Vanover 1997 - Dale Carter James Hasty Pete Stoyanovich Dave Szott	CB CB G LB KR CB CB K	2nd 2nd AP 1st		1st TSN		1st USA 1st			1st 2nd 2nd 1st PF 1:	1st 1st 1st 1st FW st st
Mark Collins Will Shields Derrick Thomas Tamarick Vanover 1997 - Dale Carter James Hasty Pete Stoyanovich Dave Szott Tamarick Vanover	CB CB G LB KR CB CB CB	2nd 2nd AP 	 PFW 1st	1st		1st USA 1st			1st 2nd 2nd 1st PF 1:	1st 1st 1st 1st
Mark Collins Will Shields Derrick Thomas Tamarick Vanover 1997 - Dale Carter James Hasty Pete Stoyanovich Dave Szott Tamarick Vanover 1998 - None	CB CB G LB KR CB CB K G KR	2nd 2nd 2nd AP 1st	1st 1st	1st	SI	1st USA 1st 1st			1st 2nd 2nd 1st PF 1:	1st 1st 1st 1st St st st st
Mark Collins Will Shields Derrick Thomas Tamarick Vanover 1997 - Dale Carter James Hasty Pete Stoyanovich Dave Szott Tamarick Vanover 1998 - None 1999 - Tony Gonzalez	CB CB G LB KR CB CB K G KR	2nd 2nd AP 1st		1st TSN		1st USA 1st 1st 1st 1st 1st			1st 2nd 2nd 1st 	1st 1st 1st 1st FW st st
Mark Collins Will Shields Derrick Thomas Tamarick Vanover 1997 - Dale Carter James Hasty Pete Stoyanovich Dave Szott Tamarick Vanover 1998 - None 1999 - Tony Gonzalez James Hasty	CB CB G LB KR CB CB K G KR	2nd 2nd AP 1st 1st		1st TSN 1st		1st USA 1st 1st			1st 2nd 2nd 1st 	1st 1st 1st 1st 1st st 1st st sst sst sst
Mark Collins Will Shields Derrick Thomas Tamarick Vanover 1997 - Dale Carter James Hasty Pete Stoyanovich Dave Szott Tamarick Vanover 1998 - None 1999 - Tony Gonzalez	CB CB G LB KR CB CB K G KR	2nd 2nd AP 1st 1st		1st TSN 1st		1st 1st 1st 1st 1st 1st 1st 1st 1st			1st 2nd 2nd 1st 	1st 1st 1st 1st 5FW sst sst sst sst
Mark Collins Will Shields Derrick Thomas Tamarick Vanover 1997 - Dale Carter James Hasty Pete Stoyanovich Dave Szott Tamarick Vanover 1998 - None 1999 - Tony Gonzalez James Hasty Tony Richardson Will Shields	CB CB G LB KR CB CB K G KR	2nd 2nd AP 1st 1st	1st 1st	1st	SI	1st	FD	CPFW	1st 2nd 2nd 1st 	1st
Mark Collins Will Shields Derrick Thomas Tamarick Vanover 1997 - Dale Carter James Hasty Pete Stoyanovich Dave Szott Tamarick Vanover 1998 - None 1999 - Tony Gonzalez James Hasty Tony Richardson Will Shields 2000 - Tony Gonzalez	CB CB G LB KR CB CB K G KR TE CB FB G TE	2nd 2nd AP 1st 1st 1st	1st 1st 1st 1st 1st	1st	Si	1st	1st	1st	1st 2nd 2nd 1st 	1st 1st 1st 1st 1st st st st st st st st PFW 1st
Mark Collins Will Shields Derrick Thomas Tamarick Vanover 1997 - Dale Carter James Hasty Pete Stoyanovich Dave Szott Tamarick Vanover 1998 - None 1999 - Tony Gonzalez James Hasty Tony Richardson Will Shields 2000 - Tony Gonzalez Eric Hicks	CB CB CB KR CB CB KR CB CB K G KR TE CB FB G TE DE	2nd 2nd 2nd 1st 1st 1st 1st 1st	1st 1st 1st 1st 1st	1st TSN 1st 1st TSN 1st	Si	1st	1st 2nd	1st 	1st 2nd 2nd 1st 	1st
Mark Collins Will Shields Derrick Thomas Tamarick Vanover 1997 - Dale Carter James Hasty Pete Stoyanovich Dave Szott Tamarick Vanover 1998 - None 1999 - Tony Gonzalez James Hasty Tony Richardson Will Shields 2000 - Tony Gonzalez Eric Hicks Mike Maslowski	CB CB CB KR CB CB KR CB CB K G KR TE CB FB G TE DE ST	2nd 2nd 2nd 1st 1st 1st 1st 1st	1st 1st 1st 1st 1st	1st	Si	1st	1st 2nd 	1st	1st 2nd 2nd 1st 	1st
Mark Collins Will Shields Derrick Thomas Tamarick Vanover 1997 - Dale Carter James Hasty Pete Stoyanovich Dave Szott Tamarick Vanover 1998 - None 1999 - Tony Gonzalez James Hasty Tony Richardson Will Shields 2000 - Tony Gonzalez Eric Hicks	CB CB CB KR CB CB KR CB CB K G KR TE CB FB G TE DE	2nd 2nd 2nd 1st 1st 1st 1st	1st 1st 1st 1st	1st TSN 1st 1st TSN 1st		1st 1st 1st 1st 1st 1st USA 1st USA 1st	1st 2nd 	1st 	1st 2nd 2nd 1st 	1st
Mark Collins Will Shields Derrick Thomas Tamarick Vanover 1997 - Dale Carter James Hasty Pete Stoyanovich Dave Szott Tamarick Vanover 1998 - None 1999 - Tony Gonzalez James Hasty Tony Richardson Will Shields 2000 - Tony Gonzalez Eric Hicks Mike Maslowski Tony Richardson	CB CB CB CB KR CB CB KR CB CB KR TE CB FB G TE DE ST FB	2nd 2nd AP 1st 1st AP 1st AP		1st	1st 5I	1st	1st 2nd 	1st 	1st 2nd 2nd 1st 	1st
Mark Collins Will Shields Derrick Thomas Tamarick Vanover 1997 - Dale Carter James Hasty Pete Stoyanovich Dave Szott Tamarick Vanover 1998 - None 1999 - Tony Gonzalez James Hasty Tony Richardson Will Shields 2000 - Tony Gonzalez Eric Hicks Mike Maslowski	CB CB CB KR CB CB KR CB CB K G KR TE CB FB G TE DE ST	2nd 2nd 2nd 1st 1st 1st 1st	1st 1st 1st 1st	1st TSN 1st 1st TSN 1st		1st 1st 1st 1st 1st 1st USA 1st USA 1st	1st 2nd CPF	1st 	1st 2nd 2nd 1st 	1st
Mark Collins Will Shields Derrick Thomas Tamarick Vanover 1997 - Dale Carter James Hasty Pete Stoyanovich Dave Szott Tamarick Vanover 1998 - None 1999 - Tony Gonzalez James Hasty Tony Richardson Will Shields 2000 - Tony Gonzalez Eric Hicks Mike Maslowski Tony Richardson	CB CB CB CB KR CB CB KR CB CB KR TE CB FB G TE DE ST FB TE	2nd 2nd 2nd 1st 1st 1st AP 1st 1st 1st AP 1st 1st	PFW 1st PFW 1st 1st 1st PFW 1st	1st TSN 1st 1st TSN 1st TSN 1st	1st	1st	1st 2nd CPF 1st 2nd	1st W	1st 2nd 2nd 1st PF 1: 1: 1: 1: 1: 1: 1: 1: 1: 1: 1: 1: 1:	1st
Mark Collins Will Shields Derrick Thomas Tamarick Vanover 1997 - Dale Carter James Hasty Pete Stoyanovich Dave Szott Tamarick Vanover 1998 - None 1999 - Tony Gonzalez James Hasty Tony Richardson Will Shields 2000 - Tony Gonzalez Eric Hicks Mike Maslowski Tony Richardson Vill Shields 2001 - Tony Gonzalez Priest Holmes Will Shields	CB CB CB CB CB KR CB CB KR TE CB FB G TE DE ST FB TE RB G	2nd 2nd 2nd 1st 1st 1st 1st AP 1st AP 1st AP	PFW 1st 1st 1st 1st PFW 1st PFW 1st PFW	1st	1st 1st 1st 1st 1st 1st 5si 1st 5s	1st 1st 1st 1st 1st 1st 2st 1st 2st 1st 2nd FD	1st 2nd CPF 1st 2nd CPF	1st W	1st 2nd 2nd 1st PF 1: 1: 1: 1: 1: 1: 1: 1: 1: 1: 1: 1: 1:	1st
Mark Collins Will Shields Derrick Thomas Tamarick Vanover 1997 - Dale Carter James Hasty Pete Stoyanovich Dave Szott Tamarick Vanover 1998 - None 1999 - Tony Gonzalez James Hasty Tony Richardson Will Shields 2000 - Tony Gonzalez Eric Hicks Mike Maslowski Tony Richardson Vill Shields 2001 - Tony Gonzalez Priest Holmes Will Shields	CB CB CB CB KR CB CB KR CB CB KR TE CB FB G TE CB TE C	2nd 2nd 2nd 1st 1st 1st AP 1st AP 1st 1st AP 2nd	1st 1st 1st 1st 1st PFW 1st PFW 1st 1st	1st	1st	1st 1st 1st 1st 1st 1st 1st 2st 1st 2nd FD 2nd	1st 2nd CPF 1st 2nd CPF	1st W	1st 2nd 2nd 1st PF 1: 1: 1: 1: 1: 1: 1: 1: 1: 1: 1: 1: 1:	1st
Mark Collins Will Shields Derrick Thomas Tamarick Vanover 1997 - Dale Carter James Hasty Pete Stoyanovich Dave Szott Tamarick Vanover 1998 - None 1999 - Tony Gonzalez James Hasty Tony Richardson Will Shields 2000 - Tony Gonzalez Eric Hicks Mike Maslowski Tony Richardson Vill Shields 2001 - Tony Gonzalez Priest Holmes Will Shields 2002 - Tony Gonzalez Dante Hall	CB CB CB CB CB KR CB CB KR TE CB FB G TE CB TE RB G TE RB G TE RB	2nd 2nd 2nd 1st 1st 1st AP 1st AP 1st 1st AP 2nd 2nd	PFW 1st PFW 1st PFW 1st PFW 1st PFW 1st PFW 1st	1st TSN 1st 1st TSN 1st TSN 1st TSN 1st	1st	1st 1st 1st 1st 1st 2st 1st 1st 2st 2nd FD 2nd 2nd 2nd	1st 2nd 1st 2nd CPF 1st	1st W	1st 2nd 2nd 1st PF 1: 1: 1: 1: 1: 1: 1: 1: 1: 1: 1: 1: 1:	1st
Mark Collins Will Shields Derrick Thomas Tamarick Vanover 1997 - Dale Carter James Hasty Pete Stoyanovich Dave Szott Tamarick Vanover 1998 - None 1999 - Tony Gonzalez James Hasty Tony Richardson Will Shields 2000 - Tony Gonzalez Eric Hicks Mike Maslowski Tony Richardson 2001 - Tony Gonzalez Priest Holmes Will Shields 2002 - Tony Gonzalez Dante Hall Priest Holmes	CB CB CB CB CB KR CB CB KR TE CB FB G TE CB TE RB C TE RB RB	2nd 2nd 2nd 1st 1st 1st AP 1st AP 1st 1st AP 1st 1st AP 1st	1st 1st 1st PFW 1st PFW 1st 1st 1st	1st TSN 1st TSN 1st 1	1st	1st 1st 1st 1st 1st 2st 1st 1st 2nd FD 2nd 2nd 1st	1st 2nd 1st 2nd CPF 1st 1st	1st W	1st 2nd 2nd 1st PF 1: 1: 1: 1: 1: 1: 1: 1: 1: 1: 1: 1: 1:	1st
Mark Collins Will Shields Derrick Thomas Tamarick Vanover 1997 - Dale Carter James Hasty Pete Stoyanovich Dave Szott Tamarick Vanover 1998 - None 1999 - Tony Gonzalez James Hasty Tony Richardson Will Shields 2000 - Tony Gonzalez Eric Hicks Mike Maslowski Tony Richardson 2001 - Tony Gonzalez Priest Holmes Will Shields 2002 - Tony Gonzalez Dante Hall Priest Holmes Tony Richardson	CB CB CB CB CB KR CB CB KR TE CB FB G TE CB TE RB G TE RB G TE RB	2nd 2nd 2nd 1st 1st 1st AP 1st AP 1st 1st AP 1st 1st AP 1st AP 1st AP 1st AP 1st AP 1st	PFW 1st PFW 1st PFW 1st PFW 1st PFW 1st PFW 1st	1st TSN 1st 1st TSN 1st TSN 1st TSN 1st	1st	1st 1st 1st 1st 1st 2nd FD 2nd 2nd 1st 2nd 2nd 2nd 1st 2nd	1st 2nd CPF 1st 2nd CPF 1st 1st	1st W	1st 2nd 2nd 1st PF 1: 1: 1: 1: 1: 1: 1: 1: 1: 1: 1: 1: 1:	1st
Mark Collins Will Shields Derrick Thomas Tamarick Vanover 1997 - Dale Carter James Hasty Pete Stoyanovich Dave Szott Tamarick Vanover 1998 - None 1999 - Tony Gonzalez James Hasty Tony Richardson Will Shields 2000 - Tony Gonzalez Eric Hicks Mike Maslowski Tony Richardson 2001 - Tony Gonzalez Priest Holmes Will Shields 2002 - Tony Gonzalez Dante Hall Priest Holmes	CB CB CB CB CB KR CB CB KR TE CB FB G TE CB TE RB G TE RR RB FB	2nd 2nd 2nd 1st 1st 1st AP 1st AP 1st 1st AP 1st 1st AP 1st		1st TSN 1st TSN 1st 1s	1st	1st 1st 1st 1st 1st 2st 1st 1st 2nd FD 2nd 2nd 1st	1st 2nd 1st 2nd CPF 1st 1st	1st W	1st 2nd 2nd 1st PF 1: 1: 1: 1: 1: 1: 1: 1: 1: 1: 1: 1: 1:	1st
Mark Collins Will Shields Derrick Thomas Tamarick Vanover 1997 - Dale Carter James Hasty Pete Stoyanovich Dave Szott Tamarick Vanover 1998 - None 1999 - Tony Gonzalez James Hasty Tony Richardson Will Shields 2000 - Tony Gonzalez Eric Hicks Mike Maslowski Tony Richardson 2001 - Tony Gonzalez Priest Holmes Will Shields 2002 - Tony Gonzalez Dante Hall Priest Holmes Tony Richardson Willie Roaf	CB CB CB CB KR CB CB KR TEB G TE TEB G TE KR RB FB T G	2nd 2nd 2nd 1st 1st 1st AP 1st AP 1st 1st 2nd 2nd 1st 2nd		1st TSN 1st 1st 1st 1st 1st 1st 1st	1st	1st 1st 1st 1st 1st 2nd FD 2nd 2nd 1st 2nd	1st 2nd 1st 2nd CPF 1st 1st 1st	1st W	1st 2nd 2nd 1st PF 1: 1: 1: 1: 1: 1: 1: 1: 1: 1: 1: 1: 1:	1st

2003 - Tony Gonzalez TE					AP	PFW	TSN	SI	FD		PFW
Priest Holmes	2	2003 –	Tony Gonzalez	TE	1st	1st	1st	1st	1st		1st
Tony Richardson FB			Dante Hall	PR/KR	1st	1st	1st	1st	1st/2nd		1st
Willie Roaf T			Priest Holmes	RB	1st	1st	1st		1st		1st
Will Shields			Tony Richardson	FB					2nd		
AP			Willie Roaf	T	1st	1st			2nd		1st
2004 - Tony Gonzalez TE			Will Shields	G	1st	1st	1st		1st		1st
Toný Richardson FB					AP	PFW	TSN	SI	FD	CPFW PFW	
Willie Roaf	- 2	2004 –		TE	2nd				1st	1st	
Will Shields G									1st		
Brian Waters G						1st					
2005 - Larry Johnson								1st			1st
Willie Roaf T									2nd	2nd	
Will Shields G	- 2	2005 –									
Brian Waters G											
2006 - Tony Gonzalez											1st
Larry Johnson RB											
Will Shields G 2nd	- 2	2006 –									
2007 - Jared Allen DE											
Tony Gonzalez TE											
2008	- 2	2007 –									
2009 - None 2010 - Dwayne Bowe											
2010 - Dwayne Bowe				TE	1st	1st					
Jamaal Charles RB											
2011 - Tamba Hali Derrick Johnson LB 1st	- 2	2010 –									
Derrick Johnson											
2012 - Jamaal Charles RB 2nd	- 2	2011 –									
2013 - Eric Berry											
Jamaal Charles RB											
Tamba Hali	- 4	2013 –									
Dexter McCluster DT 2nd 1st 1st 1st 1st Pranciscolor DT 2nd											
Dontari Poe DT 2nd 1st Branden Albert T 1st Quintin Demps KR 1st 1st Justin Houston LB 1st 1st 2014 - Justin Houston LB 1st 1st 1st 1st 2015 - Eric Berry S 1st 1st 1st 2016 - Travis Kelce TE 1st 1st 1st 1st 2016 - Travis Kelce TE 1st 1st 1st 1st 2016 - Travis Kelce TE 1st 1st 1st 1st 2016 - Travis Kelce TE 1st 1st 1st 1st 2016 - Travis Kelce TE 1st 1											
Branden Albert T											
Quintin Demps											
Justin Houston											
2014 – Justin Houston Anthony Sherman De'Anthony Thomas LB FB 1st 2nd 1st 2015 – Eric Berry Justin Houston Marcus Peters S CB 1st 2nd 1st 2nd <td></td>											
Anthony Sherman De'Anthony Thomas RBWR 1st 2015 - Eric Berry S 1st 1st 1st 1st Marcus Peters CB 2nd		2044									
De'Anthony Thomas RBWR 1st 2015 — Eric Berry S 1st 1st 1st 1st Marcus Peters CB 2nd 2 2016 — Travis Kelce TE 1st	4	2014 –									
2015 - Eric Berry Justin Houston LB 1st Ist Marcus Peters CB 2nd											
Justin Houston LB 1st Marcus Peters CB 2nd Travis Kelce TE 1st 1st 1st Tyreek Hill WR/PR 1st 1st 1st Marcus Peters CB 1st 1st 1st Eric Berry S 1st 1st 1st Mitchell S. T 2nd		2045									181
Marcus Peters CB 2nd 2016 Travis Kelce TE 1st 1st 1st Tyreek Hill WR/PR 1st 1st 1st Marcus Peters CB 1st 1st 1st Eric Berry S 1st 1st 1st Mitchell S. T 2nd	- 4	2015 –									
2016 Travis Kelce TE 1st 1st 1st Tyreek Hill WR/PR 1st 1st 1st Marcus Peters CB 1st 1st Eric Berry S 1st 1st Mitchell S. T 2nd											
Tyreek Hill WR/PR 1st 1st Marcus Peters CB 1st 1st Eric Berry S 1st 1st Mitchell S. T 2nd		2040									
Marcus Peters CB 1st 1st Eric Berry S 1st 1st 1st Mitchell S. T 2nd	- 2	2016									
Eric Berry S 1st 1st Mitchell S. T 2nd											
Mitchell Ś. T 2nd											
			,								
		Dofor							anlantad	by the following:	(AD) Acces

Reference: First or second-team All-Pro or All-Conference honors as selected by the following: (AP) Associated Press, (UPI) United Press International, (NEA) Newspaper Enterprise Assoc., (TSN) The Sporting News, (PFW) Pro Football Weekly, (PFWA) Pro Football Writers of America, (USA) USA Today - Gordon Forbes, (SI) Sports Illustrated - Paul Zimmerman, (FD) Football Digest, (FN) Football News, (CPFW) College and Pro Football Newsweekly.

Notes: The Sporting News All-AFL Team was selected by the players in 1960, '62-66 and by the coaches in '61. Pro Football Weekly's selections have been made by the Pro Football Writers of America since '96. *No team named due to '82 NFLPA Strike. **No team named in '85.

CHIEFS IN THE MISSOURI SPORTS HALL OF FAME

					- Constant
Year	Individual	Chiefs Years			
1994	Lamar Hunt	1960-05	SHIM		
	Len Dawson	1962-75			
	Otis Taylor	1965-75			
	Bill Grigsby	1963-05		1 1	
1995	Bobby Bell	1963-74			英
1996	Hank Stram	1960-74			
	Jan Stenerud	1967-79			
1997	Fred Arbanas	1962-70	1000	The second secon	
1998	Ed Budde	1963-76	-		
1999	Willie Lanier	1967-77		Real Property of the Party of t	CONTRACT OF STREET
	Johnny Robinson	1960-71	2010	Marty Schottenheimer	1989-98
2001	Marcus Allen	1993-97	2010	Priest Holmes	2001-07
	Dick Vermeil	2001-05	2011	Emmitt Thomas	1966-78, 2010-12
2002	Deron Cherry	1981-91	2012	Tony Richardson	1995-05
2003	Christian Okoye	1987-92	2013	Ed Podolak	1969-77
2004	Carl Peterson	1989-07	2014	Jack Rudnay	1969-82
	Art Still	1978-87	2015	Nick Lowery	1980-93
2006	Gary Spani	1978-86	2013	Eddie Kennison	2001-07
2007	Curtis McClinton	1962-69	2016	Tim Grunhard	1990-00
2008	Neil Smith	1988-96	2016	Bill Kenney	1979-88
2009	Will Shields	1993-06	2017	Dill Kerirley	1979-00

RETIRED JERSEYS

STENERUD

3

JAN STENERUD • KICKER • 1967-79

The first pure placekicker inducted in the Pro Football Hall of Fame, K Jan Stenerud played 19 NFL seasons, including 13 with Kansas City.





LEN DAWSON • QUARTERBACK • 1962-75

The standard-bearer for Chiefs signal callers, QB Len Dawson is the franchise's all-time leading passer. He led the club to three AFL titles and a Super Bowl IV ring.



18

EMMITT THOMAS • CORNERBACK • 1966-78

The Chiefs career leader with 58 interceptions, CB Emmitt Thomas played in 181 games over his Hall of Fame career with Kansas City.





ABNER HAYNES • RUNNING BACK • 1960-64

One of the offensive stars during the Texans/Chiefs first five years, RB Abner Haynes led the club in rushing four times.



33

STONE JOHNSON • RUNNING BACK • 1963

A sprinter in the '60 Olympics in Rome and a QB at Grambling, RB Stone Johnson's athletic career came to a tragic end during his rookie season of '63. Johnson suffered a fractured vertebra in his neck in a preseason game against the Houston Oilers in Wichita, Kansas and died just 10 days later on Sept. 8, 1963.





MACK LEE HILL • RUNNING BACK • 1964-65

An AFL All-Star as a rookie in '64, RB Mack Lee Hill rushed for 1,203 yards in just 27 games with the Chiefs. Hill tragically died on the operating table after suffering a knee injury late in the '65 season.



THOMAS 58

DERRICK THOMAS • LINEBACKER • 1989-99

The most prolific pass rusher in Chiefs history, LB Derrick Thomas was the heart and soul of the club's dominating defense throughout the '90s and owns the NFL's single-game sack record (7.0 vs. Seattle - 11/11/90).





WILLIE LANIER • LINEBACKER • 1967-77

A Pro Football Hall of Famer, LB Willie Lanier played 11 seasons for the Chiefs and was named to the NFL's 75th Anniversary All-Time Team.





BOBBY BELL • LINEBACKER • 1963-74

Perhaps the greatest outside linebacker to ever play the game, LB Bobby Bell was the first Chiefs player to enter the Pro Football Hall of Fame in '83.





BUCK BUCHANAN • DEFENSIVE TACKLE • 1967-77

A pivotal member of the great Chiefs defense of the '60s and '70s, DT Buck Buchanan was enshrined in the Pro Football Hall of Fame.



AFL ALL-STAR SELECTIONS

1960

No All-Star game was played following the AFL's first season in '60.

1961

(January 7, 1962)

Mel Branch, DE Chris Burford, WR Cotton Davidson, QB† Jon Gilliam, C Abner Haynes, RB Sherrill Headrick, LB E.J. Holub, LB Bill Krisher, G Paul Rochester, DT David Webster, DB

1962

(January 13, 1963)

Fred Arbanas, TE Mel Branch. DE Jerry Cornelison, T Len Dawson, QB Dave Grayson, DB Abner Haynes, RB

Sherrill Headrick, LB E.J. Holub, LB Jerry Mays, DE Curtis McClinton, RB** Marvin Terrell, G Jim Tyrer, T

1963

(January 19, 1964)

Fred Arbanas, TE Mel Branch, DE Ed Budde, G Walter Corey, LB Dave Grayson, DB Johnny Robinson, S Jim Tyrer, T Duane Wood, DB

1964

(January 16, 1965)

Fred Arbanas, TE Bobby Bell, LB Tommy Brooker, K Buck Buchanan, DT Len Dawson, QB Dave Grayson, DB



Four-time AFL All-Star LB Sherrill Headrick alongside Hank Stram and Jack Steadman.

OFFENSE

Abner Haynes, RB Mack Lee Hill, RB E.J. Holub, LB Bobby Hunt, DB Jerry Mays, DE Johnny Robinson, S Jim Tyrer, T

1965

(January 15, 1966)

Fred Arbanas, TE Bobby Bell, LB Buck Buchanan, DT Ed Budde, G Sherrill Headrick, LB E.J. Holub, LB Frank Jackson, WR Jerry Mays, DE Johnny Robinson, S Jim Tyrer, T

1966

(January 21, 1967)

Bobby Bell, LB Buck Buchanan, DT Ed Budde, G Len Dawson, QB Mike Garrett, RB Sherrill Headrick, LB E.J. Holub, LB Jerry Mays, DE Curtis McClinton, RB Johnny Robinson, S Otis Taylor, WR Jim Tyrer, T

1967

(January 21, 1968)

Fred Arbanas, TE Bobby Bell, LB Buck Buchanan, DT Ed Budde, G Len Dawson, QB Mike Garrett, RB Jerry Mays, DE Curtis McClinton, RB Johnny Robinson, S

1968

(January 19, 1969)

Bobby Bell, LB Buck Buchanan, DT Ed Budde, G Len Dawson, QB* Willie Lanier, LB Jim Lynch, LB Jerry Mays, DE Johnny Robinson, S Jan Stenerud, K Emmitt Thomas, CB Jim Tyrer, T

1969

(January 17, 1970)

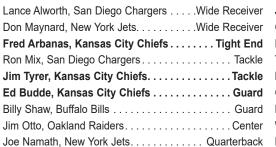
Bobby Bell, LB Buck Buchanan, DT Ed Budde, G Curley Culp, DT Len Dawson, QB Robert Holmes, RB Willie Lanier, LB Mike Livingston, QB Jim Marsalis, CB Jan Stenerud, K Jim Tyrer, T

KEY

- † Player of the Game
- ** Outstanding Offensive Player



ALL-TIME AFL TEAM, 1960-69



(Chosen by AFL Members of the Hall of Fame Selection Committee)

Clem Daniels, Oakland Raiders..... Running Back Paul Lowe, San Diego Chargers Running Back

DEFENSE

DEFENSE
Jerry Mays, Kansas City Chiefs End
Gerry Philbin, New York Jets End
Houston Antwine, Boston Patriots Tackle
Tom Sestak, Buffalo Bills Tackle
Bobby Bell, Kansas City Chiefs Linebacker
George Webster, Houston Oilers Linebacker
Nick Buoniconti, Boston Patriots M-Linebacker
Willie Brown, Oakland Raiders Cornerback
Dave Grayson, Oakland Raiders Cornerback
Johnny Robinson, Kansas City Chiefs Safety
George Saimes, Buffalo Bills Safety
SPECIALISTS

George Blanda, Oakland Raiders	. Kicker
Jerrel Wilson, Kansas City Chiefs	.Punter



RECORDS

Chiefs Individual Records



Service	
Most Seasons, Active Playe	rs
15 Jerrel Wilson	1963-77
14 Len Dawson	1962-75
14 Ed Budde	1963-76
14 Nick Lowery	1980-93
14 Will Shields	1993-06
13 Jim Tyrer	1961-73
13 Buck Buchanan	1963-75
13 Emmitt Thomas	1966-78
13 Jan Stenerud	1967-79
13 Jack Rudnay	1970-82
13 John Alt	1984-96
12 Johnny Robinson	1960-71
12 Dave Hill	1963-74
12 Bobby Bell	1963-74
12 Mike Livingston	1968-79
12 Henry Marshall	1976-87
12 Tony Gonzalez	1997-08
12 Dustin Colquitt	2005-16
12 Derrick Johnson	2005-16
Most Games Played, Career	(All 175+)
224 Will Shields	1993-06
212 Nick Lowery	1980-93
203 Jerrel Wilson	1963-77
190 Tony Gonzalez	1997-08
190 Dustin Colquitt	2005-16
186 Jan Stenerud	1967-79
183 Len Dawson	1962-75
183 Buck Buchanan	1963-75
181 Emmitt Thomas	1966-78
180 Jim Tyrer	1961-73
179 John Alt	1984-96
178 Jack Rudnay	1970-82
177 Ed Budde	1963-76

Most Games Started, Career (Since 1968)

223 Will Shields	1993-06
174 Tony Gonzalez	1997-08
171 Jack Rudnay	1970-82
164 Tim Grunhard	1990-00
*158 Len Dawson (*Since 1962)	1962-75
157 Derrick Thomas	1989-99
157 Tamba Hali	2006-16

Most Starts, Rookie, Season

	,,	
16	Sylvester Hicks	1978
16	Art Still	1978
16	Dave Lutz	1983
16	Kevin Ross	1984
16	Dino Hackett	1986
16	Derrick Thomas	1989
16	Greg Wesley	2000
16	Derrick Johnson	2005
16	Tamba Hali	2006
16	Brandon Carr	2008
16	Glenn Dorsey	2008
16	Eric Berry	2010
16	Dontari Poe	2012
16	Marcus Peters	2015

Most Consecutive Games Played, Career

224 Will Shields	Sept. 5, 1993 - Dec. 31, 2006
186 Jan Stenerud	Sept. 9, 1967 - Dec. 16, 1979
180 Jim Tyrer	Sept. 10, 1961 - Dec. 2, 1973
168 Bobby Bell	Sept. 7, 1963 - Dec. 14, 1974
166 Buck Buchanan	Sept. 7, 1963 - Dec. 1, 1974

Most Consecutive Games Started (Since 1968)

223 Will Shields	Sept. 12, 1993 - Dec. 31, 2006
144 Emmitt Thomas	Sept. 28, 1968 - Oct. 15, 1978
134 Jim Lynch	Sept. 9, 1968 - Nov. 6, 1977
120 Tim Grunhard	Sept. 5, 1993 - Oct. 29, 2000
120 Tony Gonzalez	Sept. 19, 1999 - Nov. 12, 2006

Most Consecutive Games Started To Begin Career

101 Gary Barbaro	1976-82
64 Brandon Carr	2008-11
51 Art Still	1978-81
41 Tamba Hali	2006-08
37 Greg Wesley	2000-02

Most Games Started, Quarterback, Career

158	Len Dawson	1962-75
88	Trent Green	2001-06
77	Bill Kenney	1979-88
75	Mike Livingston	1968-79
61	Alex Smith	2013-16
52	Steve DeBerg	1988-91

Most Consecutive Games Started, Quarterback

81	Trent Green	Sept. 9, 2001 - Sept. 10, 2006
44	Len Dawson	Oct. 31, 1965 - Nov. 3, 1968
35	Steve DeBerg	Nov. 26, 1989 - Dec. 8, 1991
28	Steve Bono	Sept. 3, 1995 - Nov. 24, 1996
28	Elvis Grbac	Dec. 26, 1998 - Nov. 19, 2000
28	Len Dawson	Sept. 8, 1962 - Nov. 8, 1963

$\label{eq:most_consecutive} \mbox{Most Consecutive Seasons Starting Every Game,} \\ \mbox{QB}$

5 Trent Green	2001-05
2 Len Dawson	1966-67

coringک

Most Points, Career (All 4)	UU+)	
1,466 Nick Lowery	1980-93	
1,231 Jan Stenerud	1967-79	
517 Ryan Succop	2009-13	
500 Priest Holmes	2001-07	
462 Tony Gonzalez	1997-08	
442 Pete Stovanovich	1996-00	

Most Seasons, 100 or More Points

11 Nick Lowery	1981, '83-86, '88-93	
5 Jan Stenerud	1967-71	
4 Ryan Succop	2009-10, '12-13	
3 Pete Stoyanovich	1997-99	
3 Lawrence Tynes	2004-06	
3 Cairo Santos	2014-16	
2 Lin Elliott	1994-95	
2 Morten Andersen	2002-03	
2 Priest Holmes	2002-03	
2 Larry Johnson	2005-06	
1 lack Spikes	1960	

1 Abner Havnes 1962		4 Abnor Haynos vs. Poston	Sont 9 1062
1 Abner Haynes 1962 1 Todd Peterson 2001		4 Abner Haynes vs. Boston 4 Frank Jackson at San Diego	Sept. 8, 1962 Dec. 13, 1964
1 Todd Peterson 2001		4 Bert Coan at Denver	Oct. 23, 1966
Most Points, Season (All 125+)		4 Priest Holmes at Cleveland	Sept. 8, 2002
162 Priest Holmes	2003	4 Priest Holmes vs. Atlanta	Oct. 24, 2004
144 Priest Holmes	2002	4 Derrick Blaylock vs. Atlanta	Oct. 24, 2004
139 Nick Lowery	1990	4 Larry Johnson vs. Seattle	Oct. 29, 2006
129 Jan Stenerud	1968	3 36 times;	,
129 Cairo Santos	2015	Last, Tyreek Hill at Denver	Nov. 27, 2016
129 Cairo Santos	2016	Most Consecutive Games Scor	ing Touchdowns
126 Larry Johnson	2005	11 Priest Holmes	2002
125 Lawrence Tynes	2005	9 Larry Johnson	2006
		8 Priest Holmes	2003-04
Most Points, Non-Kickers, Rooki	•	8 Larry Johnson	2004-05
72 Abner Haynes	1960	7 Marcus Allen	1993
72 Tyreek Hill	2016	7 Priest Holmes	2004-05
66 Billy Jackson	1981	7 Larry Johnson	2005
54 Johnny Robinson	1960	7 Dwayne Bowe	2010
54 Mike Garrett 42 Robert Holmes	1966 1968	7 Jamaal Charles	2013
42 Robert Holliles	1900	Most Dainte Affan TD Attompt	-d C
Most Points, Kickers, Rookie, Se	ason	Most Points After TD Attempt 483 Nick Lowery	1980-93
113 Cairo Santos	2014	409 Jan Stenerud	1967-79
108 Jan Stenerud	1967	164 Pete Stoyanovich	1996-00
104 Jack Spikes	1960	160 Ryan Succop	2009-13
104 Ryan Succop	2009	149 Tommy Brooker	1962-66
87 Tommy Brooker	1962	213 Tommy Brooker	1302 00
		Most Points After TD Attempt	ed, Season
Most Points, Game		60 Lawrence Tynes	2004
30 Abner Haynes vs. Oakland	Nov. 26, 1961	59 Morten Andersen	2003
30 Jamaal Charles at Oakland	Dec. 15, 2013	52 Ryan Succop	2013
24 Frank Jackson vs. Denver	Dec. 10, 1961	51 Morten Andersen	2002
24 Abner Haynes vs. Boston	Sept. 8, 1962	46 Tommy Brooker	1964
24 Frank Jackson at San Diego	Dec. 13, 1964		
24 Bert Coan at Denver	Oct. 23, 1966	Most Points After TD Attempt	-
24 Priest Holmes at Cleveland	Sept. 8, 2002	8 Tommy Brooker at Denver	Sept. 7, 1963
24 Priest Holmes vs. Atlanta	Oct. 24, 2004	8 Mike Mercer at Denver	Oct. 23, 1966
24 Derrick Blaylock vs. Atlanta	Oct. 24, 2004	8 Lawrence Tynes vs. Atlanta	Oct. 24, 2004
24 Larry Johnson vs. Seattle	Oct. 29, 2006	8 Ryan Succop at Oakland	Dec. 15, 2013
Most Touchdowns, Career		Most Points After TD Made, Ca	roor
83 Priest Holmes (76 rush, 7 rec.)	2001-07	479 Nick Lowery	1980-93
76 Tony Gonzalez (0 rush, 76 rec.)	1997-08	394 Jan Stenerud	1967-79
64 Jamaal Charles (43 rush, 20 rec.		163 Pete Stoyanovich	1996-00
61 Larry Johnson (55 rush, 6 rec.)	2003-09	160 Ryan Succop	2009-13
60 Otis Taylor (3 rush, 57 rec.)	1965-75	149 Tommy Brooker	1962-66
58 Abner Haynes (39 rush, 17 rec.,		,	2002 00
fum.)		Most Points After TD Made, So	eason
		58 Morten Andersen	2003
Most Touchdowns, Season		58 Lawrence Tynes	2004
27 Priest Holmes (27 rush, 0 rec.)	2003	52 Ryan Succop	2013
24 Priest Holmes (21 rush, 3 rec.)	2002	51 Morten Andersen	2002
21 Larry Johnson (20 rush, 1 rec)	2005	46 Tommy Brooker	1964
19 Abner Haynes (13 rush, 6 rec.)	1962		
19 Larry Johnson (17 rush, 2 rec.)	2006	Most Points After TD Made, G	
19 Jamaal Charles (12 rush, 7 rec.)	2013	8 Tommy Brooker at Denver	Sept. 7, 1963
Most Touchdowns, Rookie, Seas	on	8 Mike Mercer at Denver	Oct. 23, 1966
12 Abner Haynes (9 rush, 3 rec.)	1960	8 Lawrence Tynes vs. Atlanta	Oct. 24, 2004
12 Tyreek Hill (3 rush, 6 rec., 2 PR,		8 Ryan Succop at Oakland	Dec. 15, 2013
11 Billy Jackson (10 rush, 1 rec.)	1981	7 Cotton Davidson vs. Denver 7 T. Brooker at N.Y. Titans	Dec.10, 1961 Nov. 11, 1962
8 Johnny Robinson (4 rush, 4 rec.)	1960	7 Jack Spikes vs. Denver	Dec. 8, 1963
8 Mike Garrett (6 rush, 1 rec., 1 PF		7 Tommy Brooker vs. Houston	Nov. 28, 1965
7 Robert Holmes (7 rush, 0 rec.)	1968	7 Morten Andersen vs. Arizona	Dec. 1, 2002
		7 Morten Andersen vs. St. Louis	Dec. 1, 2002 Dec. 8, 2002
Most Touchdowns, Game		7 Lawrence Tynes at Tennessee	Dec. 13, 2004
5 Abner Haynes vs. Oakland	Nov. 26, 1961		
5 Jamaal Charles at Oakland	Dec. 15, 2013	Most Consecutive Points After	r TD
4 Frank Jackson vs. Denver	Dec. 10, 1961	197 Nick Lowery	1983-89

160 Ryan Succop	2009-13	4 Mike Mercer at N.Y. Jets	Nov. 27, 1966
155 Jan Stenerud	1968-73	4 Lin Elliott vs. Seattle	Dec. 24, 1995
149 Tommy Brooker	1962-66	4 Jan Stenerud	10 times
lighest Point After Percentag	e, Career (100 PATs)	4 Nick Lowery	8 times
100.00 Ryan Succop (160-160)	2009-13	4 Pete Stoyanovich	2 times
100.00 Tommy Brooker (149-149) 1962-66	4 Todd Peterson vs. Denver	Dec. 16, 2001
99.39 Pete Stoyanovich (163-16	1996-00	4 Lawrence Tynes	2 times
99.17 Nick Lowery (479-483)	1980-93	Last; vs. Denver	Nov. 23, 2006
99.09 Morten Andersen (109-11	·	4 Nick Novak vs. Denver	Sept. 28, 2008
97.16 Lawrence Tynes (137-141		4 Ryan Succop	4 times
Most Field Goals Attempted, C		Last; at Tennessee	Oct. 6, 2013
436 Jan Stenerud	1967-79	4 Cairo Santos	5 times
410 Nick Lowery	1980-93	Last; at Carolina	Nov. 13, 2016
147 Ryan Succop	2009-13		
115 Pete Stoyanovich	1996-00	Most Consecutive Games Scori	_
102 Cairo Santos	2014-16	16 Jan Stenerud	1969-70
Most Field Goals Attempted, S	Season	15 Lawrence Tynes	2004-05
44 Jan Stenerud	1971	12 Pete Stoyanovich	1997-98
44 Jan Stenerud 42 Jan Stenerud	1971	11 Jan Stenerud	1968-69
40 Jan Stenerud	1968	11 Jan Stenerud 11 Nick Lowery	1971-72 1985-86
io jan steneraa	1300	11 Mick Lowery 11 Morten Andersen	2002
Most Field Goals Attempted, O	Same	Most Consecutive Field Goals N	= * * =
7 Cairo Santos at Cincinnati	October 4, 2015	22 Pete Stoyanovich	1997-98
7 Jan Stenerud vs. Buffalo	Dec. 19, 1971	22 Ryan Succop	2011
6 Tommy Brooker vs. San Diego	Dec. 16, 1962	21 Nick Lowery	1990
6 Jan Stenerud	6 times	21 Nick Lowery	1991
Last; at Washington	Oct. 10, 1976	16 Jan Stenerud	1969
6 Todd Peterson vs. Denver	Dec. 16, 2001	15 Nick Lowery	1992-93
6 Ryan Succop at New Orleans	Sept. 23, 2012	15 Morten Anderson	2002
Most Seasons Leading League	, Field Goals Made	15 Ryan Succop	2009-10
	7, '70, '75	Longest Field Goal	
Most Field Goals Made, Caree		58 Nick Lowery at Washington	Sept. 18, 1983
329 Nick Lowery	1980-93	58 Nick Lowery vs. L.A. Raiders	Sept. 12, 1985
279 Jan Stenerud	1967-79	57 Nick Lowery vs. Seattle	Sept. 14, 1980
119 Ryan Succop 93 Pete Stoyanovich	2009-13 1996-00	55 Jan Stenerud at Denver	Oct. 4, 1970
86 Cairo Santos	2014-16	54 Jan Stenerud at Houston	Sept. 9, 1967
do Cano Santos	2014-10	54 Jan Stenerud at Denver	Oct. 5, 1969
Most Field Goals Made, Seaso	n	54 Jan Stenerud at San Francisco	Dec. 6, 1971
34 Nick Lowery	1990	54 Nick Lowery vs. L.A. Raiders	Nov. 6, 1983
31 Cairo Santos	2016	54 Nick Lowery at Detroit54 Pete Stoyanovich vs. Denver	Nov. 26, 1987
30 Jan Stenerud	1968, '70		Nov. 16, 1997
Cairo Santos	2015	54 Ryan Succop vs. Minnesota 54 Cairo Santos at Houston	Oct. 2, 2011 Sept. 18, 2016
28 Ryan Succop	2012	J+ Cano Jantos at Mouston	3ept. 10, 2010
27 Jan Stenerud	1969	Highest Field Goal Percentage	. Career (100
27 Nick Lowery	1988	Attempts)	,
27 Pete Stoyanovich	1998	84.3 Cairo Santos (86-102)	2014-16
27 Todd Peterson	2001	81.0 Ryan Succop (119-147)	2009-13
27 Lawrence Tynes	2005	80.9 Pete Stoyanovich (93-115)	1996-00
		80.2 Nick Lowery (329-410)	1980-93
Most Field Goals Made, Rookie		64.0 Jan Stenerud (279-436)	1967-79
25 Ryan Succop	2009		
25 Cairo Santos	2014	Highest Field Goal Percentage,	Season
21 Jan Stenerud	1967	96.3 Pete Stoyanovich (26-27)	1997
13 Jack Spikes		91.9 Nick Lowery (34-37)	1990
	1960		
	1960 1962	91.6 Nick Lowery (22-24)	1992
12 Tommy Brooker		88.9 Nick Lowery (24-27)	1992 1985
12 Tommy Brooker Most Field Goals Made, Game	1962	88.9 Nick Lowery (24-27) 88.6 Cairo Santos (31-35)	1992 1985 2016
12 Tommy Brooker Most Field Goals Made, Game 7 Cairo Santos at Cincinnati	1962 Oct. 5, 2015	88.9 Nick Lowery (24-27)	1992 1985
12 Tommy Brooker Most Field Goals Made, Game 7 Cairo Santos at Cincinnati 6 Ryan Succop at New Orleans	1962 Oct. 5, 2015 Sept. 23, 2012	88.9 Nick Lowery (24-27) 88.6 Cairo Santos (31-35) 86.2 Ryan Succop (25-29	1992 1985 2016 2009
12 Tommy Brooker Most Field Goals Made, Game 7 Cairo Santos at Cincinnati 6 Ryan Succop at New Orleans 5 Jan Stenerud	1962 Oct. 5, 2015 Sept. 23, 2012 3 times	88.9 Nick Lowery (24-27) 88.6 Cairo Santos (31-35) 86.2 Ryan Succop (25-29 Highest Field Goal Percentage,	1992 1985 2016 2009
Most Field Goals Made, Game Cairo Santos at Cincinnati Ryan Succop at New Orleans Jan Stenerud Last; vs. Buffalo	1962 Oct. 5, 2015 Sept. 23, 2012 3 times Dec. 19, 1971	88.9 Nick Lowery (24-27) 88.6 Cairo Santos (31-35) 86.2 Ryan Succop (25-29 Highest Field Goal Percentage, Arrowhead	1992 1985 2016 2009
Most Field Goals Made, Game Cairo Santos at Cincinnati Ryan Succop at New Orleans Jan Stenerud Last; vs. Buffalo Nick Lowery	Oct. 5, 2015 Sept. 23, 2012 3 times Dec. 19, 1971 4 times	88.9 Nick Lowery (24-27) 88.6 Cairo Santos (31-35) 86.2 Ryan Succop (25-29 Highest Field Goal Percentage, Arrowhead 88.1 Pete Stoyanovich (52-59)	1992 1985 2016 2009 , Career At
Most Field Goals Made, Game 7 Cairo Santos at Cincinnati 6 Ryan Succop at New Orleans 5 Jan Stenerud Last; vs. Buffalo 5 Nick Lowery Last; vs. Denver	Oct. 5, 2015 Sept. 23, 2012 3 times Dec. 19, 1971 4 times Sept. 20, 1993	88.9 Nick Lowery (24-27) 88.6 Cairo Santos (31-35) 86.2 Ryan Succop (25-29 Highest Field Goal Percentage, Arrowhead 88.1 Pete Stoyanovich (52-59) 85.6 Nick Lowery (179-209)	1992 1985 2016 2009 • Career At 1996-00 1980-93
12 Tommy Brooker Most Field Goals Made, Game 7 Cairo Santos at Cincinnati 6 Ryan Succop at New Orleans 5 Jan Stenerud Last; vs. Buffalo 5 Nick Lowery Last; vs. Denver 5 Ryan Succop vs. Minnesota	Oct. 5, 2015 Sept. 23, 2012 3 times Dec. 19, 1971 4 times Sept. 20, 1993 Oct. 2, 2011	88.9 Nick Lowery (24-27) 88.6 Cairo Santos (31-35) 86.2 Ryan Succop (25-29) Highest Field Goal Percentage, Arrowhead 88.1 Pete Stoyanovich (52-59) 85.6 Nick Lowery (179-209) 82.4 Ryan Succop (61-74)	1992 1985 2016 2009 • Career At 1996-00 1980-93 2009-13
Most Field Goals Made, Game 7 Cairo Santos at Cincinnati 6 Ryan Succop at New Orleans 5 Jan Stenerud Last; vs. Buffalo 5 Nick Lowery Last; vs. Denver	Oct. 5, 2015 Sept. 23, 2012 3 times Dec. 19, 1971 4 times Sept. 20, 1993	88.9 Nick Lowery (24-27) 88.6 Cairo Santos (31-35) 86.2 Ryan Succop (25-29 Highest Field Goal Percentage, Arrowhead 88.1 Pete Stoyanovich (52-59) 85.6 Nick Lowery (179-209)	1992 1985 2016 2009 • Career At 1996-00 1980-93

77.3 Lawrence Tynes (34-44)

4 Tommy Brooker vs. San Diego

Dec. 16, 1962

2004-06

Attempts Less Than 40 Yards, Season (15 Attempts)

,,,,,,,,,,,,,,,,,,,,,,,,,,,,,,,,,,,,,,,	
23-26 Cairo Santos	2016
21-21 Nick Lowery	1991
20-20 Pete Stoyanovich	1998
16-20 Ryan Succop	2012
17-18 Cairo Santos	2014
17-18 Cairo Santos	2015
17-17 Ryan Succop	2009
16-16 Morten Andersen	2002
15-16 Ryan Succop	2013
14-15 Ryan Succop	2011

Most Field Goals, No Misses, Game

7 Cairo Santos at Cincinnati	Oct. 4, 2015
6 Ryan Succop at New Orleans	Sept. 23, 2012
5 Jan Stenerud at Buffalo	Nov. 2, 1969
5 Jan Stenerud vs. Buffalo	Dec. 7, 1969
5 Nick Lowery vs. L.A. Raiders	Sept. 12, 1985
5 Nick Lowery at Chicago	Dec. 29, 1990
5 Nick Lowery vs. Denver	Sept. 20, 1993
5 Ryan Succop vs. Minnesota	Oct. 2, 2011

Most Field Goals, 50 or More Yards, Career

20 Nick Lowery	1980-93	
12 Jan Stenerud	1967-79	
9 Ryan Succop	2009-13	
7 Cairo Santos	2014-16	
6 Lawrence Tynes	2004-06	
5 Pete Stovanovich	1996-99	

Most Field Goals, 50 or More Yards, Season

4 Nick Lowery	1980	
4 Cairo Santos	2015	
3 Nick Lowery	1985, '88	
3 Ryan Succop	2011	
2 Pete Stoyanovich	1997, '98	
2 Lawrence Tynes	2004, 2005, 2006	
2 Ryan Succop	2009, '12	
2 Cairo Santos	2016	

Most Field Goals, 50 or More Yards, Game

2	Nick Lowery vs. Seattle	Sept. 14, 1980
2	Nick Lowery at New Orleans	Sept. 8, 1985
2	Nick Lowery at Detroit	Nov. 26, 1987
2	Lawrence Tynes at Miami	Oct. 21, 2005
2	Ryan Succop vs. Minnesota	Oct. 2, 2011
2	Cairo Santos at Cincinnati	Oct. 4, 2015

Most Defensive Touchdowns, Career

8 Bobby Bell (6 INTs, 2 FRs)	1963-74
5 Emmitt Thomas (5 INTs)	1966-78
5 Jim Kearney (5 INTs)	1967-75
5 Eric Berry (5 INTs)	2010-16
4 Lloyd Burruss (4 INTs)	1981-91
4 Derrick Thomas (4 FRs)	1989-99
4 James Hasty (3 INTs, 1 FR)	1995-99
4 Derrick Johnson (4 INTs)	2005-16

Most Defensive Touchdowns, Season

4 Jim Kearney (4 INTs)	1972
3 David Webster (2 INTs, 1 FR)	1960
3 Lloyd Burruss (3 INTs)	1986
3 Charles Mincy (2 INTs, 1 FR)	1992
3 Mark McMillian (3 INTs)	1997

Most Defensive Touchdowns, Game

2 Jim Kearney at Denver	Oct. 1, 1972
2 Lloyd Burruss vs. San Diego	Oct. 19, 1986
2 Cris Dishman at Oakland	Nov. 28, 1999
2 Derrick Johnson at Denver	lan 3 2010

Most Special Teams Touchdowns, Career

11 Dante Hall (5 PRs, 6 KORs)	2000-06	
8 Tamarick Vanover (4 PRs, 4 KORs)	1995-99	
4 J.T. Smith (4 PRs)	1978-84	
3 Dexter McCluster (3 PRs)	2010-13	
3 Tyreek Hill (2 PRs, 1 KOR)	2016	
2 Five players tied		

Most Special Teams Touchdowns, Season

4 Dante Hall (2 PRs, 2 KRs)	2003
3 Tamarick Vanover (2 KRs, 1 PR)	1995
3 Dante Hall (2 PRs, 1 KR)	2002
3 Tyreek Hill (2 PRs, 1 KR)	2016
2 J.T. Smith (2 PRs)	1979
2 J.T. Smith (2 PRs)	1980
2 Paul Palmer (2 KRs)	1987
2 Dale Carter (2 PRs)	1992
2 Dante Hall (2 KRs)	2004
2 Dexter McCluster (2 PRs)	2013

Most Safeties, Career

3 Derrick Thomas	1989-98
2 Bill Maas	1984-92
2 Dan Saleaumua	1989-96
2 Joe Phillips	1992-97
1 Buck Buchanan	1963-75
1 Willie Lanier	1967-77
1 John Lohmeyer	1973, '75-77
1 Ed Beckman	1977-84
1 Dino Hackett	1986-92
1 Albert Lewis	1983-93
1 Rob McGovern	1989-90
1 Bernard Pollard	2006-08
1 Tamba Hali	2006-16
1 Justin Houston	2011-16
1 D.J. Alexander	2015-16

Most Safeties, Season

1 Buck Buchanan	1968
1 Willie Lanier	1974
1 John Lohmeyer	1976
1 Ed Beckman	1978
1 Dino Hackett	1988
1 Albert Lewis	1988
1 Bill Maas	1988, '90
1 Rob McGovern	1989
1 Dan Saleaumua	1991, '96
1 Derrick Thomas	1994, '97, '98
1 Joe Phillips	1997
1 Bernard Pollard	2007
1 Tamba Hali	2009
1 Justin Houston	2012
1 D.J. Alexander	2015

Most Two-Point Conversions, Career

3 Tony Gonzalez	1997-08
3 Travis Kelce	2013-16
2 Bo Dickinson	1960-61
2 Curtis McClinton	1962-69
2 Jerrel Wilson	1963-77
2 Reg Carolan	1964-68
2 Trent Green	2001-06
2 Eddie Kennison	2001-07

Most Two-Point Conversions, Season

2 Bo Dickinson	1961
2 Travis Kelce	2015

Most Two-Point Conversion Passes, Career

8 Len Dawson 19	62-75
4 Trent Green 20	01-06
4 Alex Smith 20	13-16
2 Randy Duncan 19	61
2 Elvis Grbac 19	97-00

Rushing

Most Seasons Leading League in Rushing

1 Abner Haynes	1960	
1 Christian Okoye	1989	
1 Priest Holmes	2001	

Most Rushing Attempts, Career

1,375 Larry Johnson	2003-09	
1,332 Jamaal Charles	2008-16	
1,321 Priest Holmes	2001-07	
1,246 Christian Okoye	1987-92	
1.157 Ed Podolak	1969-77	

Most Rushing Attempts, Season

*416 Larry Johnson	2006	
370 Christian Okoye	1989	
336 Larry Johnson	2005	
327 Priest Holmes	2001	
320 Priest Holmes	2003	
*NFL RECORD		

Most Rushing Attempts, Consecutive Seasons

752 Larry Johnson (336, 416)	2005-06
640 Priest Holmes (327, 313)	2001-02
633 Priest Holmes (313, 320)	2002-03
615 Christian Okoye (370, 245)	1989-90
574 Larry Johnson (416, 158)	2006-07

Most Rushing Attempts, Rookie, Season

	· - / /
234 Joe Delaney	1981
174 Robert Holmes	1968
157 Christian Okoye	1987
156 Abner Haynes	1960
147 Mike Garrett	1966

Most Rushing Attempts, Game

39 I	Larry Johnson vs. Seattle	Oct. 29, 2006
38 (Christian Okoye at Green Bay	Dec. 10, 1989
37 (Christian Okoye vs. Seattle	Nov. 5, 1989
36 I	Larry Johnson at Houston	Nov. 20, 2005
35 I	Barry Word vs. L. A. Baiders	Dec 22 1991

Most Rushing Yards, Career

7,260 Jamaal Charles	2008-16
6,070 Priest Holmes	2001-07
6,015 Larry Johnson	2003-09
4,897 Christian Okoye	1987-92
4,451 Ed Podolak	1969-77

Most Rushing Yards, Season (All 1,000+)

1,789 Larry Johnson	2006	
1,750 Larry Johnson	2005	
1,615 Priest Holmes	2002	
1,555 Priest Holmes	2001	
1,509 Jamaal Charles	2012	
1,480 Christian Okoye	1989	

1,467 Jamaal Charles	2010	
1,420 Priest Holmes	2003	
1,287 Jamaal Charles	2013	
1,121 Joe Delaney	1981	
1,120 Jamaal Charles	2009	
1,087 Mike Garrett	1967	
1,053 Tony Reed	1978	
1,049 Abner Haynes	1962	
1,031 Christian Okoye	1991	
1.015 Barry Word	1990	

Most Rushing Yards, Consecutive Seasons

3,539 Larry Johnson (1,750, 1,789)	2005-06
3,170 Priest Holmes (1,555, 1,615)	2001-02
3,035 Priest Holmes (1,615, 1,420)	2002-03
2,796 Jamaal Charles (1,509, 1,287)	2012-13
2,348 Larry Johnson (1,789, 559)	2006-07

Most Rushing Yards, Rookie, Season

1,121 Joe Delaney	1981
875 Abner Haynes	1960
866 Robert Holmes	1968
801 Mike Garrett	1966
660 Christian Okoye	1987
604 Curtis McClinton	1962

Most Rushing Yards, Game (All 200+)

259 Jamaal Charles at Denver	Jan. 3, 2010
233 Jamaal Charles at New Orleans	Sept. 23, 2012
226 Jamaal Charles vs. Indianapolis	Dec. 23, 2012
211 Larry Johnson at Houston	Nov. 20, 2005
201 Larry Johnson vs. Cincinnati	Jan. 1, 2006
200 Barry Word at Detroit	Oct. 14, 1990

Most Rushing Yards, Rookie, Game (All 150+)

193	Joe Delaney vs. Houston	Nov. 15, 1981
161	Mike Garrett at San Diego	Dec. 18, 1966
158	Robert Holmes at Cincinnati	Nov. 10, 1968
157	Abner Haynes at N.Y. Titans	Nov. 24, 1960
150	Kolby Smith vs. Oakland	Nov. 25, 2007

Most Rushing Yards, Consecutive Games (All 300+)

		9			
361	(102,	259)	J. Charles	Dec. 27, 2009 - Jan. 3, 2010	
343	(132,	211)	Larry Johnson	Nov. 13-20, 2005	
332	(131,	201)	L. Johnson Dec	. 24, 2005 - Jan. 1, 2006	
330	(211,	119)	Larry Johnson	Nov. 20-27, 2005	
327	(155,	172)	Larry Johnson	Oct. 29 - Nov. 5, 2006	
321	(233,	88)	Jamaal Charles	Sept. 23-30, 2012	
319	(121,	198)	Larry Johnson	Sept. 21-28, 2008	
311	(154,	157)	Larry Johnson	Nov. 19-23, 2006	
310	(197,	113)	Priest Holmes	Nov. 24 - Dec. 1, 2002	
310	(143,	167)	Larry Johnson	Dec. 11-17, 2005	
301	(104,	197)	Priest Holmes	Nov. 17-24, 2002	

Most Rushing Yards vs. One Opponent, Season

315 (56, 259)	Jamaal Charles vs. Denver	2009
289 (154, 135)	Larry Johnson vs. Oakland	2006
283 (126, 157)	Larry Johnson vs. Denver	2006
282 (156, 126)	Christian Okoye vs. Seattle	1989
274 (113, 161)	Priest Holmes vs. Denver	2002

Most Games, 100 or More Rushing Yards, Career

	,
30 Larry Johnson	2003-09
24 Priest Holmes	2001-07
23 Jamaal Charles	2008-16
14 Christian Okoye	1987-92
13 Abner Haynes	1960-65

Most Games, 100 or More Rushing Yards, Season

11	Larry Johnson	2006
10	Larry Johnson	2005
9	Priest Holmes	2002
8	Christian Okoye	1989
7	Priest Holmes	2001
7	Jamaal Charles	2012

Most Consecutive Games, 100 or More Rushing Yards

9 Larry Johnson	Nov. 6, 2005 - Jan. 1, 2006
5 Priest Holmes	Nov. 17 - Dec. 15, 2002
4 Larry Johnson	Nov. 19 - Dec. 10, 2006
4 Jamaal Charles	Dec. 13, 2009 - Jan. 3 2010
3 Joe Delaney	Oct. 4 - Oct. 18, 1981
3 Christian Okoye	Sept. 24 - Oct. 8, 1989
3 Christian Okoye	Oct. 22 - Nov. 5, 1989
3 Larry Johnson	Dec. 5 - Dec. 19, 2004
3 Larry Johnson	Oct. 22 - Nov. 5, 2006
3 Jamaal Charles	Nov. 25 - Dec. 9, 2012

Longest Run From Scrimmage

91	(TD)	Jamaal Charles	Sept. 23, 2012
86	(TD)	Jamaal Charles	Dec. 23, 2012
84	(TD)	Ted McKnight at Seattle	Sept. 30, 1979
82	(TD)	Joe Delaney vs. Denver	Oct. 18, 1981
82	(TD)	Derrick Alexander vs. Pittsburgh	Dec. 12, 1999
80	(TD)	Abner Haynes at N.Y. Jets	Nov. 29, 1964
80	(TD)	Warren McVea vs. Cincinnati	Oct. 26, 1969
	80	Jamaal Charles at St. Louis	Dec. 19, 2010
80	(TD)	Jamaal Charles at Cleveland	Dec. 9, 2012

Most Rushing Yards, QB, Career

1,317 Alex Smith	2013-16	
1,253 Len Dawson	1962-75	
712 Steve Fuller	1979-82	
692 Trent Green	2001-06	
682 Mike Livingston	1968-79	

Most Rushing Yards, QB, Season

498 Alex Smith	2015	
431 Alex Smith	2013	
386 Tyler Thigpen	2008	
274 Steve Fuller	1980	
272 Len Dawson	1963	
264 Steve Fuller	1979	

Most 10+ Yard Rushes, Career

196 Jamaal Charles	2008-16
190 Priest Holmes	2001-07
137 Larry Johnson	2003-09
71 Marcus Allen	1993-97
63 Kimble Anders	1991-00

Most 10+ Yard Rushes, Season

53 Priest Holmes	2002	
52 Priest Holmes	2001	
49 Larry Johnson	2006	
47 Larry Johnson	2005	
45 Jamaal Charles	2010	

Most 10+ Yard Rushes, Game

10 Priest Holmes at Oakland	Dec. 9, 2001
9 Priest Holmes at Seattle	Nov. 24, 2002
7 Larry Johnson at N.Y. Giants	Dec. 17, 2005
7 Jamaal Charles vs. Buffalo	Oct. 31, 2010

Highest Rushing Average, Career (400 attempts)

5.45 18	amaal Charles	(1.332-7.260)	2	008-16

4.80 Abner Haynes (794-3,814)	1960-64
4.60 Priest Holmes (1,321-6,070)	2001-07
4.57 Kimble Anders (495-2,261)	1991-00
4.44 Ted McKnight (528-2,344)	1977-81

Highest Rushing Average, Season (100 attempts)

6.38 Jamaal Charles (230-1,467)	2010
6.03 Ted McKnight (104-627)	1978
5.89 Jamaal Charles (190-1,120)	2009
5.61 Abner Haynes (156-875)	1960
5.49 Mack Lee Hill (105-576)	1964

Highest Rushing Average, Game (10 attempts)

14.27 A. Haynes at N.Y. Titans (11-157)	Nov. 24, 1960
12.25 T. McKnight at Seattle (12-147)	Sept. 30, 1979
11.58 E. Podolak vs. Denver (12-139)	Dec. 6, 1970
11.45 J. Charles at St. Louis (11-126)	Dec. 19, 2010
11.29 A. Haynes vs. Oakland (14-158)	Nov. 26, 1961

Most Rushing Touchdowns, Career

76 Priest Holmes	2001-07
55 Larry Johnson	2003-09
44 Marcus Allen	1993-97
43 Jamaal Charles	2008-16
40 Christian Okoye	1987-92
39 Abner Havnes	1960-65

Most Rushing Touchdowns, QB, Career

9 Len Dawson	1962-75			
Alex Smith	2013-16			
7 Mike Livingston	1968-79			
6 Pete Beathard	1964-73			
Rich Gannon	1995-98			
Most Rushing Touchdowns, Season				
27 Priest Holmes	2003			
21 Priest Holmes	2002			
20 Larry Johnson	2005			
17 Larry Johnson	2006			
14 Priest Holmes	2004			

Most Rushing Touchdowns, Consecutive Seasons

48 Priest Holmes (21, 27)	2002-03	
41 Priest Holmes (27, 14)	2003-04	
37 Larry Johnson (20, 17)	2005-06	
29 Priest Holmes (8, 21)	2001-02	
29 Larry Johnson (9, 20)	2004-05	

Most Rushing Touchdowns, Rookie, Season

10 Billy Jackson	1981	
9 Abner Haynes	1960	
7 Robert Holmes	1968	
6 Mike Garrett	1966	
5 Jack Spikes	1960	
5 Tony Reed	1977	

Most Rushing Touchdowns, Game

4 Abner Haynes vs. Oakland	Nov. 26, 1961
4 Priest Holmes at Cleveland	Sept. 8, 2002
4 Priest Holmes vs. Atlanta	Oct. 24, 2004
4 Derrick Blaylock vs. Atlanta	Oct. 24, 2004
3 Jack Spikes vs. Houston	Oct. 1, 1961
3 Abner Haynes vs. Boston	Sept. 8, 1962
3 Bert Coan at Denver	Oct. 23, 1966
3 Ed Podolak at Detroit	Nov. 25, 1971
3 Ed Podolak vs. Cleveland	Dec. 12, 1976
3 Billy Jackson at Oakland	Oct. 25, 1981
3 Marcus Allen at Seattle	Dec. 5, 1993
3 Donnell Bennett at Philadelphia	Sept. 27, 1998
3 Bam Morris at San Diego	Nov. 22, 1998

3 Priest Holmes vs. Denver	Oct. 20, 2002
3 Priest Holmes vs. Pittsburgh	Sept. 14, 2003
3 Priest Holmes vs. Buffalo	Oct. 26, 2003
3 Priest Holmes vs. Detroit	Dec. 14, 2003
3 Priest Holmes at Minnesota	Dec. 20, 2003
3 Priest Holmes at Denver	Sept. 12, 2004
3 Priest Holmes vs. Indianapolis	Oct. 31, 2004
3 Larry Johnson at Dallas	Dec. 11, 2005
3 Larry Johnson vs. Cincinnati	Jan. 1, 2006
3 Larry Johnson vs. Seattle	Oct. 29, 2006
3 Larry Johnson vs. Jacksonville	Dec. 31, 2006
3 Jamaal Charles at Green Bay	Sept. 28, 2015

Most Rushing Touchdowns, Consecutive Games

	,			
7 Pri	est Holmes	Oct. 24-31, 2004		
6 Pri	est Holmes	Dec. 14-20, 2003		
5 Pri	est Holmes	5 times		
		Last; Dec. 20-28, 2003		
5 La	rry Johnson	3 times		
		Last; Oct. 22-29, 2006		

Most Consecutive Games With Rushing Touchdown

11 Priest Holmes	Sept. 22 - Dec. 8, 2002
8 Priest Holmes	Nov. 23, 2003 - Sept. 19, 2004
8 Larry Johnson	Nov. 28, 2004 - Sept. 18, 2005
7 Larry Johnson	Nov. 20, 2005 - Jan. 1, 2006
7 Larry Johnson	Oct. 15 - Nov. 23, 2006

Most Rushing Touchdowns, QB, Season

1995	
2016	
1965	
1980	
	2016 1965

3 Five Players Tied

Passing

Most Seasons Leading League in Passing

4 Len Dawson 1962, 1964, 1966, 1968

Highest Passer Rating Career (1,000 attempts)

92.2	Alex Smith	2013	3-16	
87.3	Trent Green	2001	L-06	
83.2	Len Dawson	1962	2-75	
81.8	Steve DeBerg	1988	3-91	
80.6	Elvis Grbac	1997	7-00	

Highest Passer Rating, Season (200 attempts)

101.9 Le	en Dawson	1966	
98.8 Le	en Dawson	1968	
98.4 Le	en Dawson	1962	
98.0 D	amon Huard	2006	
96.3 St	teve DeBerg	1990	

Highest Passer Rating, Rookie, Season

112.3	Todd Blackledge	<u> </u>	1983	
66.9	Hunter Enis		1960	
55.8	Steve Fuller		1979	

Highest Passer Rating, Game (20 attempts)

158.3 Trent Green vs. Detroit	Dec. 14, 2003
158.3 Alex Smith at Oakland	Dec. 15, 2013
156.6 Steve Bono at Seattle	Sept. 3, 1995
154.3 Trent Green at Washington	Sept. 30, 2001
147.6 Bill Kenney at San Diego	Dec. 16, 1984
146.0 Joe Montana at Tampa Bay	Sept. 5, 1993

Most 100.0+ Passer Rating Games, Career

30 Len Dawson	1962-75
27 Trent Green	2001-06

20	Alex Smith	2013-16
19	Steve DeBerg	1988-91
14	Bill Kenney	1980-88

Most Passes Attempted, Career

3,696	Len Dawson	1962-75
2,777	Trent Green	2001-06
2,430	Bill Kenney	1979-88
1,931	Alex Smith	2013-16
1,751	Mike Livingston	1968-79
1.616	Steve DeBerg	1988-91

Most Passes Attempted, Season (All 500+)

603 Bill Kenney	1983
556 Trent Green	2004
547 Elvis Grbac	2000
523 Trent Green	2001
523 Trent Green	2003
520 Steve Bono	1995
508 Alex Smith	2013
507 Trent Green	2005

Most Passes Attempted, Consecutive Seasons

1,079	Trent Green (523, 556)	2003-04
1,063	Trent Green (556, 507)	2004-05
1,046	Elvis Grbac (499, 547)	1999-00
993	Trent Green (523, 470)	2001-02
993	Trent Green (470, 523)	2002-03

Most Passes Attempted, Rookie, Season

270 Steve Fuller	1979
54 Hunter Enis	1960
34 Todd Blackledge	1983

Most Passes Attempted, Game (All 50+)

	•
55 Joe Montana at San Diego	Oct. 9, 1994
55 Steve Bono at Miami	Dec. 12, 1994
54 Joe Montana at Denver	Oct. 17, 1994
54 Steve Bono at San Diego	Sept. 29, 1996
53 Elvis Grbac at Oakland	Nov. 5, 2000
53 Trent Green at San Diego	Jan. 2, 2005
53 Matt Cassel at Denver	Nov. 14, 2010
52 Bill Kenney at Denver	Oct. 30, 1983
50 Bill Kenney vs. Buffalo	Nov. 30, 1986
50 Steve DeBerg at Cleveland	Nov. 24, 1991
50 Rich Gannon at Jacksonville	Nov. 9, 1997
50 Alex Smith at Pittsburgh	Oct. 2, 2016

Most Passes Completed, Career

2,115 Len Dawson	1962-75
1,720 Trent Green	2001-06
1,330 Bill Kenney	1979-88
1,246 Alex Smith	2013-16
934 Steve DeBerg	1988-91
912 Mike Livingston	1968-79

Most Passes Completed, Season (All 300+)

2004	
1983	
2003	
2016	
2000	
2005	
2013	
2015	
2014	
	1983 2003 2016 2000 2005 2013 2015

Most Passes Completed, Consecutive Seasons (All 600+)

699 Trent Green (330, 369)	2003-04
686 Trent Green (369, 317)	2004-05
635 Alex Smith (307, 328)	2015-16
620 Elvis Grbac (294, 326)	1999-00
617 Trent Green (287, 330)	2002-03
611 Alex Smith (308, 303)	2013-14
610 Alex Smith (303, 307)	2014-15

Most Passes Completed, Rookie, Season

146 Steve Fuller	1979	
30 Hunter Enis	1960	
20 Todd Blackledge	1983	

Most Passes Completed, Game (All 30+)

	riost i asses completed, came	(7411 50 1)
	39 Elvis Grbac at Oakland	Nov. 5, 2000
	37 Joe Montana at San Diego	Oct. 9, 1994
	34 Joe Montana at Denver	Oct. 17, 1994
	34 Trent Green at Denver	Dec. 7, 2003
	34 Alex Smith vs. San Diego	Sept. 11, 2016
	33 Steve Bono at Miami	Dec. 12, 1994
	33 Trent Green at San Diego	Jan. 2, 2005
	33 Matt Cassel at Denver	Nov. 14, 2010
	32 Trent Green at Tampa Bay	Nov. 7, 2004
	32 Trent Green vs. Oakland	Dec. 25, 2004
	31 Bill Kenney at San Diego	Dec. 11, 1983
	31 Elvis Grbac vs. Carolina	Dec. 10, 2000
	31 Trent Green at San Diego	Oct. 30, 2005
	31 Alex Smith at Pittsburgh	Dec. 21, 2014
	31 Alex Smith at Cincinnati	Oct. 4, 2015
	30 Steve DeBerg vs. Cleveland	Nov. 24, 1991
	30 Elvis Grbac vs. Seattle	Nov. 21, 1999
	30 Alex Smith at Pittsburgh	Oct. 2, 2016

Most Consecutive Passes Completed

15 Len Dawson at Houston	Sept. 9, 1967
15 Bill Kenney vs. San Diego (13)	Sept. 12, 1983
at Washington (2)	Sept. 18, 1983
15 Alex Smith at Oakland	Oct. 16, 2016
15 Alex Smith at Atlanta	Dec. 4, 2016
14 Trent Green vs. Indianapolis	Oct. 31, 2004

Most Seasons Leading League

*8 Len Dawson	1962, '64-69, '75
*NFL RECORD	

Most Consecutive Seasons Leading League

*6 Len Dawson	1964-69
*NEL DECORD	

Highest Completion Percentage, Career (1,000 attempts)

64.53 Alex Smith (1,931-1,246)	2013-16
61.94 Trent Green (1,777-1,720)	2001-06
57.97 Steve DeBerg (1,616-934)	1988-91
57.94 Elvis Grbac (1,548-897)	1997-00
57.35 Matt Cassel (1,489-854)	2009-12

Highest Completion Percentage, Season (100 attempts)

67.08 Alex Smith (489-328)	2016
66.43 Len Dawson (140-93)	1975
66.37 Trent Green (556-369)	2004
65.32 Alex Smith (470-307)	2015
65.30 Alex Smith (464-303)	2014
63.09 Trent Green (523-330)	2003
62.52 Trent Green (507-317)	2005
62.05 Damon Huard (206-332)	2007

Highest Completion Percentage, Rookie, Season

58.82 Todd Blackledge (34-20)	1983
55.56 Hunter Enis (54-30)	1960
54.07 Steve Fuller (270-146)	1979

Highest Completion Percentage, Game (20 attempts)

86.36 A. Smith at Oakland (22-19)	Oct. 16, 2016
86.21 A. Smith vs. St. Louis (29-25)	Oct. 26, 2014
85.00 A. Smith at Oakland (20-17)	Dec. 15, 2013
84.00 A. Smith at Baltimore (25-21)	Dec. 20, 2015
84.00 A. Smith at Atlanta (25-21)	Dec. 4, 2016

Most Passing Yards, Career (All 10,000+)

28,507 Len Dawson	1962-75
21,459 Trent Green	2001-06
17,277 Bill Kenney	1979-88
13,566 Alex Smith	2013-16
11,873 Steve DeBerg	1988-91
11,295 Mike Livingston	1968-79
10,642 Elvis Grbac	1997-00

Most Passing Yards, Season (All 4,000+)

4,591 Trent Green	2004
4,348 Bill Kenney	1983
4,169 Elvis Grbac	2000
4,039 Trent Green	2003
4,014 Trent Green	2005

Most Passing Yards, Consecutive Seasons

8,630 Trent Green (4,039, 4,591)	2003-04
8,605 Trent Green (4,591, 4,014)	2004-05
7,729 Trent Green (3,690, 4,039)	2002-03
7,558 Elvis Grbac (3,389, 4,169)	1999-00
7,473 Trent Green (3,783, 3,690)	2001-02

Most Passing Yards, Rookie, Season

1,484 Steve Fuller	1979
357 Hunter Enis	1960
259 Todd Bleckledge	1983

Most Passing Yards, Game (All 400+)

504 Elvis Grbac at Oak	land	Nov. 5, 2000
469 Matt Cassel at Den	ver	Nov. 14, 2010
435 Len Dawson vs. De	enver	Nov. 1, 1964
411 Bill Kenney at San	Diego	Dec. 11, 1983
400 Trent Green at Gre	en Bav	Oct. 12, 2003

Most Games, 300 Yards Passing, Career

24 Trent Green	2001-06
15 Bill Kenney	1979-88
9 Len Dawson	1962-75
7 Elvis Grbac	1997-00
5 Steve DeBerg	1988-91

Most Games, 300 Yards Passing, Season

8 Trent Green	2004
7 Bill Kenney	1983
5 Elvis Grbac	2000
5 Trent Green	2003

Most Consecutive Games, 300 Yards Passing, Season

4 Bill Kenney	1983
4 Trent Green	2004
3 Elvis Grbac	2000
2 Joe Montana	1994
2 Steve Bono	1994
2 Trent Green	2001
2 Trent Green	2002

2 Trent Green 2003

Long	Dacc	Comp	lation	(AII	TDc)
Lona	Pa55	Comb	ietion	LAII	1051

		g i ass completion (All 125)		
	*99	Trent Green vs. San Diego	Dec.	22, 2002
		(to Marc Boerigter)		
	93	Mike Livingston vs. Miami	Oct.	19, 1969
		(to Otis Taylor for 79 yards,lateral to for 14 yards)	Rob	ert Holmes
	92	Len Dawson at Denver	Nov.	18, 1962
		(to Tommy Brooker)		
	92	Len Dawson at Oakland	Nov.	3, 1968
		(to Gloster Richardson)		
	90	Len Dawson vs. Houston	Nov.	17, 1968
		(to Frank Pitts)		
	90	Steve DeBerg vs. San Diego	Nov.	18, 1990
		(to J.J. Birden)		
		*NFL RECORD		

Most 20+ Yard Passes, Career

274 Trent Green	2001-06	
163 Alex Smith	2013-16	
133 Elvis Grbac	1997-00	
122 Matt Cassel	2009-12	
73 Steve DeBerg	1990-91	
68 Joe Montana	1993-94	

Most 20+ Yard Passes, Season

59 Trent Green	2004
55 Elvis Grbac	2000
54 Trent Green	2003
51 Trent Green	2001
51 Trent Green	2005

Most 20+ Yard Passes, Game

9 Matt Cassel at Denver	Nov. 14, 2010
7 Dave Krieg at L.A. Raiders	Dec. 6, 1992
7 Rich Gannon at San Diego	Nov. 22, 1998
7 Elvis Grbac at Oakland	Nov. 5, 2000
7 Trent Green at Arizona	Oct. 21, 2001
7 Trent Green vs. Indianapolis	Oct. 31, 2004
6 12 times; Last M. Cassel vs. CLE	Dec.20, 2009

Most Seasons Leading League

3 Len Dawson 1962, '66, '69

Highest Passing Average, Career (1,000 attempts)

7.73 Trent Green (2,777-21,459)	2001-06
7.71 Len Dawson (3,696-28,507)	1962-75
7.35 Steve DeBerg (1,616-11,873)	1988-91
7.11 Bill Kenney (2,430-17,277)	1979-88
7.03 Alex Smith (1,931-13,566)	2013-16
6.88 Elvis Grbac (1,548-10,643)	1997-00

Highest Passing Average, Season (Qualifiers)

	_	.	• •	-	
9.42 Len	Dawson (224-	2,109)	1968		
8.90 Len	Dawson (310-	2,759)	1962		
8.90 Len	Dawson (284-	2,527)	1966		

Highest Passing Average, Game (20 attempts)

15.76 S. DeBerg at New England (21-331)	Dec. 2, 1990
14.35 A. Smith at Oakland (20-287)	Dec. 15, 2013
13.90 T. Green vs. Denver (21-292)	Dec. 16, 2001
12.82 L. Dawson vs. Denver (22-282)	Dec. 19, 1965

Most Seasons Leading League

*4 Len Dawson	1962, '63, '65, '66
*NFL RECORD	

Most Touchdown Passes, Career

237	Len Dawson	1962-75
118	Trent Green	2001-06
105	Bill Kenney	1979-88
76	Alex Smith	2013-16
67	Steve DeBerg	1988-91

Most Touchdown Passes, Season

30 Len Dawson	1964
29 Len Dawson	1962
28 Elvis Grbac	2000
27 Trent Green	2004
27 Matt Cassel	2010
26 Len Dawson	1963, '66
26 Trent Green	2002

Most Touchdown Passes, Consecutive Seasons

56 Len Dawson (26, 30)	1963-64
55 Len Dawson (29, 26)	1962-63
51 Len Dawson (30, 21)	1964-65
51 Trent Green (24, 27)	2003-04
50 Elvis Grbac (22, 28)	1999-00
50 Len Dawson (26, 24)	1966-67
50 Trent Green (26, 24)	2002-03

Most Touchdown Passes, Rookie, Season

6 Steve Fuller	1979
3 Todd Blackledge	1983
1 Hunter Enis	1960

Most Touchdown Passes, Game

6 Len Dawson vs. Denver	Nov. 1, 1964
5 Len Dawson	2 times
Last; vs. Miami	Oct. 8, 1967
5 Elvis Grbac vs. San Diego	Sept. 17, 2000
5 Trent Green vs. Miami	Sept. 29, 2002
5 Alex Smith at Oakland	Dec. 15, 2013
4 Len Dawson	6 times
Last; at Baltimore	Sept. 28, 1970
4 Bill Kenney	4 times
Last; at Chicago	Nov. 1, 1987
4 Trent Green at Cleveland	Dec. 3, 2006
4 Matt Cassel	2 times
Last; at Indianapolis	Oct. 9, 2011

Most Consecutive Games, Touchdown Passes

15 Elvis Grbac	Nov. 28, 1999 - Nov. 12, 2000
14 Len Dawson	Oct. 3, 1965 - Oct. 8, 1966
12 Len Dawson	Sept. 8, 1962 - Dec. 2, 1962
12 Trent Green	Nov. 28, 2001 - Oct. 20, 2002

Most Consecutive Passes, None Intercepted

312	Alex Smith	2015
233	Steve DeBerg	1990
202	Rich Gannon	1997-98
162	Matt Cassel	2010
161	Tyler Thigpen	2008
159	Trent Green	2005

Most Passes Had Intercepted, Career

178 Len Dawson	1962-75
86 Bill Kenney	1979-88
85 Trent Green	2001-06
83 Mike Livingston	1968-79
50 Steve DeBerg	1988-91

Most Attempts. No Interceptions. Game (All 40+)

	,
53 Matt Cassel at Denver	Nov. 14, 2010
47 Trent Green at Denver	Dec. 7, 2003
45 Alex Smith at Cincinnati	Oct. 4, 2015

45 Bill Kenney at L.A. Raiders	Oct. 9, 1983	49.0 Steve Fuller	1980
45 Steve DeBerg at Denver	Sept. 17, 1990	48.0 Dave Krieg	1992
45 Trent Green at Green Bay	Oct. 12, 2003	45.0 Alex Smith	2014
45 Alex Smith at Denver	Nov. 17, 2013	45.0 Alex Smith	2015
45 Alex Smith at Pittsburgh	Dec. 21, 2014	42.0 Matt Cassel	2009
44 Alex Smith at Denver	Nov. 27, 2016	41.0 Bill Kenney	1983
		39.0 Trent Green	2001
43 Bill Kenney at Houston	Oct. 23, 1983		
43 Rich Gannon at Denver	Dec. 6, 1998	39.0 Alex Smith	2013
43 Trent Green at Denver	Dec. 15, 2002	Times Sacked, Game	
43 Trent Green at San Diego	Oct. 30, 2005	10.0 Steve Fuller vs. Baltimore	Nov. 2, 1980
43 Matt Cassel vs. Buffalo	Dec. 13, 2009	8.0 Steve Fuller at Pittsburgh	Dec. 5, 1982
42 Trent Green vs. Cleveland	Nov. 9, 2003	Dass Dassining	
42 Trent Green at Cincinnati	Nov. 16, 2003	Pass Receiving	
42 Alex Smith at Denver	Sept. 14, 2014	Most Seasons Leading League	2
41 Todd Blackledge vs. Houston	Nov. 11, 1984	1 MacArthur Lane (66 recs.)	1976
41 Steve Bono vs. San Diego	Oct. 9, 1995	1 Tony Gonzalez (102 recs.)	2004
41 Rich Gannon vs. Dallas	Dec. 13, 1998	1 rony conzulez (102 rees.)	2001
41 Tyler Thigpen at San Diego	Nov. 9, 2008	Most Pass Receptions, Career	i
	Oct. 15, 1995	916 Tony Gonzalez	1997-08
40 Steve Bono vs. New England	·	532 Dwayne Bowe	2007-14
40 Elvis Grbac vs. San Diego	Oct. 16, 1997		
40 Elvis Grbac vs. Oakland	Oct. 15, 2000	416 Henry Marshall	1976-87
Most Passes Had Intercepted,		410 Otis Taylor	1965-75
24 Trent Green	2001	391 Chris Burford	1960-67
23 Cotton Davidson	1961		
19 Len Dawson	1963	Most Seasons, 50 or More Pas	•
19 Bill Kenney	1983	11 Tony Gonzalez 19	98-08
17 Len Dawson	1962, '67	6 Dwayne Bowe 20	07-08, 2010-13
17 Trent Green	2004	5 Kimble Anders 19	94-98
Most Passes Had Intercepted,		5 Eddie Kennison 20	002-06
14 Steve Fuller	1979	4 Chris Burford 19	961, '63-64, '66
2 Hunter Enis	1960		966-67, '71-72
	2006		983-84, '87
2 Brodie Croyle			986, '88, '90
1 Tyler Thigpen	2007		
0 Todd Blackledge	1983		998-00
Most Interceptions, Game			001-03
6 Todd Blackledge vs. L.A. Rams	Oct. 20, 1985	3 Travis Kelce 20)14-16
5 Cotton Davidson at Houston	Oct. 16, 1960		
5 Len Dawson vs. Oakland	Nov. 23, 1969	Most Pass Receptions, Season	
5 Mike Livingston vs. Pittsburgh	Oct. 13, 1974	102 Tony Gonzalez	2004
5 Bill Kenney vs. San Diego	Sept. 20, 1981	99 Tony Gonzalez	2007
5 Steve DeBerg at San Diego	Sept. 24, 1989	96 Tony Gonzalez	2008
Lowest Percentage, Passes Ha	d Intercepted,	93 Tony Gonzalez	2000
Career (1,000 att)	•	87 Jeremy Maclin	2015
1.45 Alex Smith (1,931-28)	2013-16	86 Dwayne Bowe	2008
2.96 Matt Cassel (1,489-44)	2009-12	85 Travis Kelce	2016
3.04 Elvis Grbac (1,548-47)	1997-00	81 Dwayne Bowe	2011
3.09 Steve DeBerg (1,616-50)	1988-91	80 Carlos Carson	1983
3.54 Bill Kenney (2,430-85)	1979-88		
Lowest Percentage, Passes Ha		Most Pass Receptions, Consec	utive Seasons
Season (200 att)	a intercepted,	195 Tony Gonzalez (99, 96)	2007-08
0.41 Damon Huard (244-1)	2006	180 Tony Gonzalez (102, 78)	2004-05
		173 Tony Gonzalez (71, 102)	2003-04
0.90 Steve DeBerg (444-4)	1990	-	
1.29 Alex Smith (464-6)	2014	172 Tony Gonzalez (73, 99)	2006-07
1.38 Alex Smith (508-7)	2013	169 Tony Gonzalez (76, 93)	1999-00
1.49 Alex Smith (470-7)	2015		(AU 50 ·)
1.56 Matt Cassel (450-7)	2010	Most Pass Receptions, Game	
1.64 Alex Smith (489-8)	2016	14 Tony Gonzalez at San Diego	Jan. 2, 2005
1.69 Rich Gannon (354-6)	1998	13 Dwayne Bowe at Denver	Nov. 14, 2010
1.83 Joe Montana (493-9)	1994	13 Dwayne Bowe at Seattle	Nov. 28, 2010
Times Sacked		12 Ed Podolak vs. Denver	Oct. 7, 1973
195.0 Bill Kenney	1979-88	11 Chris Burford at Buffalo	Sept. 22, 1963
173.0 Trent Green	2001-06	11 Emile Harry at Cleveland	Nov. 24, 1991
157.0 Alex Smith	2013-16	11 Kimble Anders vs. N.Y. Giants	Sept. 10, 1995
133.0 Mike Livingston	1968-79	11 Tony Gonzalez at New Englan	•
120.0 Steve Fuller	1979-82	11 Dante Hall at Denver	Dec. 7, 2003
109.0 Matt Cassel	2009-12	11 Tony Gonzalez vs. Oakland	Dec. 25, 2004
90.0 Len Dawson		11 Jeremy Maclin at Cincinnati	
50.0 Len Dawson			
Times Sacked, Season	1962-75	11 Travis Kelce vs. Denver	Oct. 4, 2015 Dec. 25, 2016

10 CL ' D C L L D L	0 10 1000
10 Chris Burford at Boston	Oct. 12, 1962
10 Chris Buford vs. Buffalo	Oct. 13, 1963
10 Frank Jackson at N.Y. Jets	Nov. 29, 1964
10 Chris Burford at Boston	Sept. 25, 1966
10 Otis Taylor vs. Cincinnati	Oct. 15, 1972
10 Ed Podolak at Houston	Sept. 29, 1974
10 Stephone Paige at Denver	Sept. 17, 1990
10 J.J. Birden at Miami	Dec. 12, 1994
10 Kimble Anders vs. Denver	Nov. 16, 1998
10 Tony Gonzalez at Denver	Sept. 24, 2000
10 Tony Gonzalez vs. Carolina	Dec. 10, 2000
10 Tony Gonzalez vs. Cincinnati	Sept. 10, 2006
10 Tony Gonzalez vs. Green Bay	Nov. 4, 2007
10 Tony Gonzalez vs. San Diego	Dec. 2, 2007
10 Tony Gonzalez at Detroit	Dec. 23, 2007
10 Tony Gonzalez at San Diego	Nov. 9, 2008
10 Tony Gonzalez vs. Buffalo	Nov. 23, 2008
10 Dwayne Bowe at Cincinnati	Dec. 28, 2008
10 Tyreek Hill at Carolina	Nov. 13, 2016

Most Pass Receptions, Half

11 T. Gonzalez (2nd) at San Diego	Jan. 2, 2005
10 E. Harry (2nd) at Cleveland	Nov. 24, 1991
9 C. Burford (2nd) vs. Buffalo	Oct. 13, 1963
9 K. Anders (2nd) vs. N.Y. Giants	Sept. 10, 1995
9 T. Gonzalez (1st) vs. Oakland	Dec. 25, 2004

Most Consecutive Games, Pass Receptions

131 Tony Gonzalez	Dec. 4, 2000 - Dec. 28, 2008
83 Stephone Paige	Nov. 17, 1985 - Sept. 29, 1991
55 Eddie Kennison	Dec. 9, 2001 - Oct. 2, 2005
48 Priest Holmes	Sept. 9, 2001 - Sept. 19, 2004
48 Travis Kelce	Sept. 7, 2014 - Present

Most Receptions, Running Back, Career

	•
369 Kimble Anders	1991-00
288 Ed Podolak	1969-77
285 Jamaal Charles	2008-16
251 Priest Holmes	2001-07
197 Abner Haynes	1960-64

Most Receptions, Running Back, Season

	3	
74 Priest Holmes	2003	
70 Priest Holmes	2002	
70 Jamaal Charles	2013	
67 Kimble Anders	1994	
66 MacArthur Lane	1976	

Most Receptions, Tight End, Career

916 Tony Gonzalez	1997-08
224 Travis Kelce	2013-16
198 Fred Arbanas	1962-70
163 Walter White	1975-79
135 Jonathan Hayes	1985-93
111 Keith Cash	1992-96

Most Pass Receptions, Tight End, Season

102 Tony Gonzalez	2004
99 Tony Gonzalez	2007
96 Tony Gonzalez	2008
93 Tony Gonzalez	2000
85 Travis Kelce	2016

Most Pass Receptions, Rookie, Season

70 Dwayne Bowe	2007	
61 Tyreek Hill	2016	
55 Abner Haynes (RB)	1960	
48 Sylvester Morris	2000	
47 Tony Moeaki (TE)	2010	

Most Receiving Yards, Career (All 6,000+)

10,940 Tony Gonzalez	1997-08
7,306 Otis Taylor	1965-75
7,155 Dwayne Bowe	2007-14
6,454 Henry Marshall	1976-87
6,360 Carlos Carson	1980-89
6,341 Stephone Paige	1983-91

Most Seasons, 1,000 or More Receiving Yards

4 Tony Gonzalez	2000, 2004, 2007-08
3 Carlos Carson	1983-84, '87
3 Dwayne Bowe	2008, 2010-11
2 Otis Taylor	1966, '71
2 Eddie Kennison	2004-05
1 Stephone Paige	1990
1 Andre Rison	1997
1 Derrick Alexander	2000
1 Jeremy Maclin	2015
1 Travis Kelce	2016

Most Receiving Yards, Season (All 1,000+)

Prost Necciving raids, Season (An	±,000 i j
1,391 Derrick Alexander	2000
1,351 Carlos Carson	1983
1,297 Otis Taylor	1966
1,258 Tony Gonzalez	2004
1,203 Tony Gonzalez	2000
1,172 Tony Gonzalez	2007
1,162 Dwayne Bowe	2010
1,159 Dwayne Bowe	2011
1,125 Travis Kelce	2016
1,110 Otis Taylor	1971
1,102 Eddie Kennison	2005
1,092 Andre Rison	1997
1,086 Eddie Kennison	2004
1,078 Carlos Carson	1984
1,058 Tony Gonzalez	2008
1,044 Carlos Carson	1987
1,034 Jeremy Maclin	2015
1,022 Dwayne Bowe	2008
1,021 Stephone Paige	1990

Most Receiving Yards, Consecutive Seasons

2,429	Carlos Carson (1,351, 1,078)	1983-84
2,321	Dwayne Bowe (1,162, 1,159)	2010-11
2,255	Otis Taylor (1,297, 958)	1966-67
2,230	Tony Gonzalez (1,172, 1,058)	2007-08
2,223	Derrick Alexander (832, 1,391)	1999-00
2,188	Eddie Kennison (1,086, 1,102)	2004-05

Most Receiving Yards, Game

309	Stephone Paige vs. San Diego	Dec. 22, 1985
	(8 Receptions)	
213	Curtis McClinton vs. Denver	Dec. 19, 1965
	(5 Receptions)	
210	Larry Brunson vs. San Diego	Nov. 10, 1974
	(9 Receptions)	
206	Stephone Paige at Denver	Sept. 17, 1990
	(10 Receptions)	
197	Carlos Carson at San Diego	Oct. 25, 1987
	(9 Receptions)	

Most Games, 100 or More Receiving Yards, Career

26 Tony Gonzalez	1997-08
19 Otis Taylor	1965-75
18 Carlos Carson	1980-88
17 Eddie Kennison	2001-07
15 Dwayne Bowe	2007-14

Most Games, 100 or More Receiving Yards, Season		
6 Otis Taylor	1966	
6 Carlos Carson	1983	
6 Derrick Alexander	2000	
6 Tony Gonzalez	2000	
6 Tony Gonzalez	2004	
6 Travis Kelce	2016	
5 Eddie Kennison	2004	
5 Eddie Kennison	2005	
5 Tony Gonzalez	2007	
5 Dwayne Bowe	2010	

Most Consecutive Games, 100 or More Receiving Yards, Season

rarus, season		
4 Tony Gonzalez	2000	
4 Travis Kelce	2016	
3 Frank Jackson	1964	
3 Otis Taylor	1966	
3 Willie Davis	1992	
3 Dwavne Bowe	2010	

Longest Pass Receptions (All TDs)

*99	Marc Boerigter vs. San Diego	
	(from Trent Green)	Dec. 22, 2002
92	Tommy Brooker at Denver	
	(from Len Dawson)	Nov. 18, 1962
92	Gloster Richardson at Oakland	
	(from Len Dawson)	Nov. 3, 1968
90	Frank Pitts vs. Boston	
	(from Len Dawson)	Nov. 17, 1968
90	J.J. Birden vs. San Diego	
	(from Steve DeBerg)	Nov. 18, 1990
89	Otis Taylor vs. Miami	
	(from Len Dawson)	Nov. 13, 1966
86	Stephone Paige vs. New England	
	(from Steve DeBerg)	Dec. 2, 1990
86	Derrick Alexander at Chicago	
	(from Elvis Grbac)	Sept. 12, 1999
	*NFL RECORD	

Most Receiving Yards, Running Back, Career

2,829 Kimble Anders	1991-00	
2,739 Abner Haynes	1960-65	
2,457 Jamaal Charles	2008-16	
2,456 Ed Podolak	1969-77	
2,377 Priest Holmes	2001-07	

Most Receiving Yards, Running Back, Season

693 Jamaal Charles	2013	
690 Priest Holmes	2003	
672 Priest Holmes	2002	
614 Priest Holmes	2001	
590 Curtis McClinton	1965	

Most Receiving Yards, Running Back, Game

213 Curtis McClinton vs. Denver	Dec. 19, 1965
195 Jamaal Charles at Oakland	Dec. 15, 2013
149 Abner Haynes vs. San Diego	Oct. 20, 1963
130 Johnny Robinson vs. Buffalo	Dec. 18, 1960
129 Spencer Ware vs. San Diego	Sept. 11, 2016
127 Abner Haynes at N.Y. Titans	Dec. 3, 1961

Most Games, 100 or More Receiving Yards, RB, Career

5 Abner Haynes 1960-65	
5 Priest Holmes 2001-07	
3 Johnny Robinson 1960-71	
3 Paul Palmer 1987-88	
2 Curtis McClinton 1962-69	

2 Larry Johnson	2003-09
2 Jamaal Charles	2008-16

Most Games, 100 or More Receiving Yards, RB, Season

3 Paul Palmer	1988	
2 Johnny Robinson	1960	
2 Abner Haynes	1964	
2 Priest Holmes	2001	

Most Receiving Yards, Tight End, Career (All 1,000+)

_,	,	
10,940	Tony Gonzalez	1997-08
3,101	Fred Arbanas	1962-70
2,862	Travis Kelce	2013-16
2,396	Walter White	1975-79
1,541	Jonathan Hayes	1985-93
1,046	Keith Cash	1992-96
1,009	Tony Moeaki	2010-12
	3,101 2,862 2,396 1,541 1,046	10,940 Tony Gonzalez 3,101 Fred Arbanas 2,862 Travis Kelce 2,396 Walter White 1,541 Jonathan Hayes 1,046 Keith Cash 1,009 Tony Moeaki

Most Receiving Yards, Tight End, Season

1,258 Tony Gonzalez	2004
1,203 Tony Gonzalez	2000
1,172 Tony Gonzalez	2007
1,125 Travis Kelce	2016
1,058 Tony Gonzalez	2008

Most Receiving Yards, Tight End, Game

160 Travis Kelce vs. Denver	Dec. 25, 2016
147 Tony Gonzalez at New England	Dec. 4, 2000
144 Tony Gonzalez at San Diego	Jan. 2, 2005
140 Tony Gonzalez vs. Miami	Sept. 29, 2002
140 Tony Gonzalez vs. San Diego	Dec. 2, 2007
140 Travis Kelce at Atlanta	Dec. 4, 2016

Most Receiving Yards, Rookie, Season

995 Dwayne Bowe	2007	
789 Chris Burford	1960	
678 Sylvester Morris	2000	
611 Johnny Robinson (RB)	1960	
593 Tyreek Hill	2016	
576 Abner Havnes (RB)	1960	

Highest Receiving Average, Career (200 receptions)

18.12	Carlos Carson (351-6,360)	1980-89
17.82	Otis Taylor (410-7,306)	1965-75
17.30	Derrick Alexander (213-3,685)	1998-01
16.82	Stephone Paige (377-6,341)	1983-91
16.29	Eddie Kennison (321-5.230)	2001-07

Highest Receiving Average, Season (24 receptions)

22.36 Otis Taylor (58-1,297)	1966
21.93 Stephone Paige (43-943)	1985
21.83 Frank Pitts (30-655)	1968

Highest Receiving Average, Game (3 receptions)

42.60 C. McClinton vs. Denver (5-213)	Dec. 19, 1965
40.00 J. Robinson vs. N.Y. Titans (3-120)	Oct. 2, 1960
39.67 Otis Taylor at Denver (3-119)	Dec. 14, 1968

Most Receiving Touchdowns, Career

76 Tony Gonzalez	1997-08
57 Otis Taylor	1965-75
55 Chris Burford	1960-67
49 Stephone Paige	1983-91
44 Dwayne Bowe	2007-14

Most Receiving Touchdowns, Season

15	Dwayne Bowe	2010
12	Chris Burford	1962
11	Otis Taylor	1967
11	Stephone Paige	1986
11	Tony Gonzalez	1999
10	Stephone Paige	1985
10	Derrick Alexander	2000

2003

2008

Most Receiving Touchdowns, Consecutive Seasons

10 Tony Gonzalez

10 Tony Gonzalez

		•
21	Chris Burford (12, 9)	1962-63
21	Stephone Paige (10, 11)	1985-86
20	Tony Gonzalez (11, 9)	1999-00
20	Dwayne Bowe (15, 5)	2010-11
19	Otis Taylor (8, 11)	1966-67
19	Dwayne Bowe (4, 15)	2009-10

Most Receiving Touchdowns, Rookie, Season

6 Fred Arbanas	1962	
6 Stephone Paige	1983	
6 Tyreek Hill	2016	
5 Chris Burford	1960	
5 Otis Taylor	1965	
5 Bill Jones	1990	
5 Tim Barnett	1991	
5 Dwayne Bowe	2007	

Most Receiving Touchdowns, Game

	,	•••	
4 Fr	ank Jackson at San Diego	Dec. 13, 1964	
4 Ja	maal Charles at Oakland	Dec. 15, 2013	
3 Ch	hris Burford at Oakland	Sept. 23, 1962	
3 Cł	hris Burford at Boston	Sept. 25, 1966	
3 01	tis Taylor at Denver	Dec. 17, 1967	
3 01	tis Taylor at N.Y. Jets	Nov. 16, 1969	
3 Sy	ylvester Morris vs. San Diego	Sept. 17, 2000	
3 To	ony Gonzalez vs. Miami	Sept. 29, 2002	
3 D	wayne Bowe at Seattle	Nov. 28, 2010	

Most Consecutive Games, Touchdown Receptions

7	Dwayne Bowe	Oct. 17, 2010 - Nov. 28, 2010
5	Chris Burford	Sept. 8, 1962 - Oct. 12, 1962
5	Otis Taylor	Oct. 23, 1966 - Nov. 20, 1966
4	Curtis McClinton	Sept. 11, 1966 - Oct. 2, 1966
4	Willie Frazier	Sept. 17, 1972 - Oct. 8, 1972
4	Otis Taylor	Sept. 25, 1972 - Oct. 15, 1972
4	Tony Gonzalez	Sept. 24, 2000 - Oct. 22, 2000
4	Tony Gonzalez	Dec. 7, 2008 - Dec. 28, 2008

Highest TD Catch Percentage, Season (20 recs.)

40.0	Marc Boerigter (20 recs., 8 TDs)		2002	
33.3	Chris Burford (45 recs., 12 TDs)		1962	
27.3	Gloster Richardson (22 recs., 6 TDs	;)	1968	
25.0	Fred Arbanas (20 recs., 5 TDs)		1967	
23.5	Fred Arbanas (34 recs., 8 TDs)		1964	

Most 20+ Yard Receptions, Career

130 Tony Gonzalez	1997-08
101 Dwayne Bowe	2007-14
81 Eddie Kennison	2001-07
64 Derrick Alexander	1998-01
53 Willie Davis	1991-95

Most 20+ Yard Receptions, Season

24 Derrick Alexander	2000	
20 Derrick Alexander	1998	
19 Tony Gonzalez	2004	
19 Dwayne Bowe	2010	
19 Dwayne Bowe	2011	

18 Eddie Kennison 2004

Most 20+ Yard Receptions, Game

5 Derrick Alexander at San Diego	Nov. 22, 1998
4 Derrick Alexander vs. St. Louis	Oct. 22, 2000
4 Eddie Kennison vs. Jacksonville	Dec. 31, 2006
4 Dwayne Bowe at Denver	Nov. 14, 2010
3 36 times; Last, Travis Kelce at Atlanta	Dec. 4, 2016

Total Yards From Scrimmage

Most Attempts From Scrimmage, Career

1,617	Jamaal Charles (1,332 rush, 285 rec.)	2008-16
1,572	Priest Holmes (1,321 rush, 251 rec.)	2001-07
1,526	Larry Johnson (1,375 rush, 151 rec.)	2003-09
1,445	Ed Podolak (1,157 rush, 288 rec.)	1969-77
1,288	Christian Okoye (1,246 rush, 42 rec.)	1987-92
1,073	Marcus Allen (932 rush, 141 rec.)	1993-97

Most Attempts From Scrimmage, Season

457 Larry Johnson (416 rush, 41 rec.)	2006
394 Priest Holmes (320 rush, 74 rec.)	2003
389 Priest Holmes (327 rush, 62 rec.)	2001
383 Priest Holmes (313 rush, 70 rec.)	2002
372 Christian Okoye (370 rush, 2 rec.)	1989

Most Attempts From Scrimmage, Game

41 (39 rush, 2 rec.)	L. Johnson vs. Seattle	Oct. 29, 2006
39 (33 rush, 6 rec.)	J. Charles at New Orleans	Sept. 23, 2012
38 (38 rush, 0 rec.)	C. Okoye at Green Bay	Dec. 10, 1989
38 (33 rush, 5 rec.)	L. Johnson vs. JAX	Dec. 31, 2006
37 (37 rush, 0 rec.)	C. Okoye vs. Seattle	Nov. 5, 1989
37 (36 rush, 1 rec.)	L. Johnson at Houston	Nov. 20, 2005

Most Yards From Scrimmage, Career

10,954 Tony Gonzalez (14 rush, 10,940 rec.)	1997-08
9,717 Jamaal Charles (7,260 rush, 2,457 rec.)	2008-16
8,447 Priest Holmes (6,070 rush, 2,377 rec.)	2001-07
7,467 Otis Taylor (161 rush, 7,306 rec.)	1965-75
7.384 Larry Johnson (6.015 rush, 1.369 rec.)	2003-09

Most Yards From Scrimmage, Season

2,287 Priest Holmes (1,615 rush, 672 rec.)	2002
2,199 Larry Johnson (1,789 rush, 410 rec.)	2006
2,169 Priest Holmes (1,555 rush, 614 rec.)	2001
2,110 Priest Holmes (1,420 rush, 690 rec.)	2003
2,093 Larry Johnson (1,750 rush, 343 rec.)	2005

Most Yards From Scrimmage, Game

rec.)

y-,	
309 Stephone Paige vs. San Diego (0 rush, 309 rec.)	Dec. 22, 1985
307 Priest Holmes at Seattle (197 rush, 110 rec.)	Nov. 24, 2002
288 Jamaal Charles at New Orleans (233 rush, 55 rec.)	Sept. 23, 2012
277 Priest Holmes at Oakland (168 rush, 109 rec.)	Dec. 9, 2001
262 Jamaal Charles at Denver (259 rush, 3	Jan. 3, 2009

raius rei Toucii Avelage, ND, Caleel	(330 touches)
6.60 Abner Haynes (993-6,553)	1960-64

6.57 Jamaal Charles (1,668-10,963)	2008-16
5.89 Kimble Anders (864-5,890)	1991-00
5.53 Curtis McClinton (916-5,069)	1962-69
5.48 Tony Reed (651-3,566)	1977-80

Yards Per Touch Average, RB, Season (200 touches)

7.0 Jamaal Charles (275-1,935)	2010
6.9 Abner Haynes (211-1,451)	1960
6.6 Abner Haynes (213-1,399)	1961
6.2 Abner Haynes (260-1,622)	1962
6.2 Jamaal Charles (230-1,417)	2009

Combined Yardage

1,668 Jamaal Charles 2008-16	

1,572 Priest Holmes	2001-07
1,569 Ed Podolak	1969-77
1,526 Larry Johnson	2003-09
1,289 Christian Okoye	1987-92
1,114 Abner Haynes	1960-65

Most Combined Attempts, Season (All 300+)

457 Larry Johnson	2006	
394 Priest Holmes	2003	
389 Priest Holmes	2001	
383 Priest Holmes	2002	
372 Christian Okoye	1989	
329 Jamaal Charles	2013	
320 Jamaal Charles	2012	

Most Combined Attempts, Game

41 Larry Johnson vs. Seattle	Oct. 29, 2006
39 Jamaal Charles at New Orleans	Sept. 23, 2012
38 Christian Okoye at Green Bay	Dec. 10, 1989
38 Larry Johnson vs. Jacksonville	Dec. 31, 2006
37 Christian Okoye vs. Seattle	Nov. 5, 1989
37 L. Johnson at Houston	Nov. 20, 2005
36 Abner Haynes at Denver	Oct. 30, 1960
36 Derrick Blaylock at New Orleans	Nov. 14, 2004
36 L. Johnson vs. New England	Nov. 27, 2005
36 L. Johnson vs. San Diego	Dec. 24, 2005

Most Combined Yards, Career (All 7,500+)

12,356	Dante Hall	2000-06
10,963	Tony Gonzalez	1997-08
10,963	Jamaal Charles	2008-16
8,447	Abner Haynes	1960-65
8,447	Priest Holmes	2001-07
8,343	Ed Podolak	1969-77
7,677	Carlos Carson	1980-89

Most Combined Yards, Season

2,446 Dante Hall	2003
2,342 Jamaal Charles	2009
2,287 Priest Holmes	2002
2,236 Dante Hall	2004
2,283 Dante Hall	2005

Most Combined Yards, Game

309 Stephone Paige vs. San Diego	Dec. 22, 1985
307 Priest Holmes at Seattle	Nov. 24, 2002
296 Dante Hall at Denver	Dec. 7, 2003
290 Noland Smith at San Diego	Oct. 15, 1967
288 Jamaal Charles at New Orleans	Sept. 23, 2012

Punting

Most	Seasons	Leading	League
------	---------	---------	--------

*4 Jerrel Wilson	1965, '68, '72-73	
*NFL RECORD		
1 Bob Grupp	1979	
1 Jim Arnold	1984	

Most Punts, Career

1,018 Jerrel Wilson	1963-77
966 Dustin Colquitt	2005-16
421 Louie Aguiar	1994-98
284 Jim Arnold	1983-85
272 Bryan Barker	1990-93

Most Punts, Season

101	Daniel Pope	1999
99	Lewis Colbert	1986
98	Jim Arnold	1984
96	Dustin Colquitt	2009
95	Dustin Colquitt	2007

Most Punts, Game

11 Bob Grupp vs. Baltimore	Sept. 2, 1979
11 Jim Arnold at San Francisco	Nov. 17, 1985
11 Kelly Goodburn vs. Cleveland	Nov. 19, 1989
11 Louie Aguiar vs. San Diego	Nov. 13, 1994
11 Dustin Colquitt at Chicago	Dec. 4, 2011
10 Jerrel Wilson at N.Y. Jets	Sept. 18, 1965
10 Jerrel Wilson vs. Denver	Oct. 6, 1974
10 Kelly Goodburn at N.Y. Jets	Oct. 2, 1988
10 Todd Sauerbrun at San Diego	Nov. 26, 2000
10 Dustin Colquitt at N.Y. Jets	Dec. 30, 2007
10 Dustin Colquitt at Jacksonville	Sept. 8, 2013

Longest Punt (All 70+)

81	Dustin Colquitt vs. San Diego	Dec. 2, 2007
76	Dan Stryzinski vs. Oakland	Sept. 9, 2001
74	Bob Grupp vs. San Diego	Nov. 4, 1979
73	Dustin Colquitt vs. Oakland	Sept. 14, 2008
72	Jerrel Wilson at San Diego	Sept. 29, 1963
72	Dustin Colquitt at Oakland	Dec. 23, 2006
72	Dustin Colquitt at St. Louis	Dec. 19, 2010
71	Dustin Colquitt at Oakland	Dec. 16, 2012
70	Jerrel Wilson at Denver	Oct. 11, 1964
70	Jerrel Wilson vs. Buffalo	Oct. 18, 1964
70	Jerrel Wilson vs. Houston	Nov. 28, 1968
70	Dustin Colquitt at Jacksonville	Nov. 8, 2009

Most Punting Yards, Career

44,218 Jerrel Wilson	1963-77
43,310 Dustin Colquitt	2005-16
17,930 Louie Aguiar	1994-98
11,934 Jim Arnold	1983-85
11,267 Bryan Barker	1990-93

Most Punting Yards, Season

4,397 Jim Arnold	1984
4,361 Dustin Colquitt	2009
4,322 Dustin Colquitt	2007
4,218 Daniel Pope	1999
4.084 Dustin Colquitt	2011

Highest Punting Average, Career (200 punts)

44.83	Dustin Colquitt (966-43,310)	2005-16
43.44	Jerrel Wilson (1,018-44,218)	1963-77
42.59	Louie Aguiar (421-17,930)	1994-98
42.02	Jim Arnold (284-11,934)	1983-85

		37 Dustin Colquitt 35 Dustin Colquitt
		35 Dustin Colquitt
	2015	Punt Returns
	1973	Most Punt Returns, Career
	2007	220 J.T. Smith
		188 Dante Hall
	-	181 Tamarick Vanover
Diego	Oct. 31, 2011	105 Javier Arenas
(5-282)	Oct 11 1970	86 Ed Podolak
		Most Punt Returns, Season
	Oct. 3, 1965	58 J.T. Smith
		58 Dexter McCluster
ge, Caree	r (200 Punts)	51 Tamarick Vanover
2005	5-16	51 Tamarick Vanover
1994	1-98	50 J.T. Smith
		•
		Most Punt Returns, Game
1990	J-93	8 Ed Podolak vs. San Diego
ne Seasa	n (50 Punts)	8 De'Anthony Thomas vs. Oak
_		7 J.T. Smith vs. Baltimore
		7 J.T. Smith vs. N.Y. Giants 7 Tamarick Vanover vs. Detroi
		7 Tamarick Vanover at Denver
20	16	7 Eddie Drummond at Oakland
20	14	7 Dexter McCluster at Jackson
		7 Dexter McCluster at Washing
		Most Seasons Leading Leag
		2 J.T. Smith
		Most Punt Return Yards, Ca
	Эсри 21, 2014	2,322 J.T. Smith 1.930 Tamarick Vanover
one Block	ced	1,882 Dante Hall
1994	-98	1,029 Javier Arenas
		959 Dexter McCluster
1983	-85	Most Punt Return Yards, Se
		686 Dexter McCluster
	77	640 Tamarick Vanover
		612 J.T. Smith
	-	592 Tyreek Hill 581 J.T. Smith
		301 J.1. 3111til
1990-	93	Most Punt Return Yards, Ga
1999		177 Dexter McCluster at Wash
		156 De'Anthony Thomas vs. O
		141 J.T. Smith vs. Oakland
		130 Tamarick Vanover vs. Nev
		128 Dante Hall vs. Arizona
1999		
		Longest Punt Return (All TD
Oct. 2	7, 1985	95 Tyreek Hill at San Diego 94 Dexter McCluster vs. San D
		93 Dante Hall vs. Denver
Career		90 Dante Hall vs. Arizona
2005	-16	89 Dexter McCluster vs. N.Y. G
		Most Seasons Leading Leag
1983-85		1 Abner Haynes
		1 Abrici Hayrics
1987		1 Noland Smith
		-
	87) 05) 84) 71) 0) 22) Game (4 p Diego 1 (5-282) 1 (5-278) 1 (4-129) 1 (4-129) 1 (96, Seaso 20 20 20 20 20 20 20 20 20 1994 1963 1983 1983 1983 1990 1974 1985 1999 Oct. 2 Career 2005 1999 Oct. 2 Career 2005 1999	2013 84) 2011 71) 2015) 1973 22) 2007 Game (4 punts) Diego Oct. 31, 2011 0 (5-282) Oct. 11, 1970 0 (5-278) Oct. 1, 1995 0 (4-129) Oct. 3, 1965 1994-98 1963-77 1979-81 1990-93 1996, Game (4 Punts) ver Sept. 15, 2015 napolis Oct. 10, 2010 and Dec. 16, 2012 Diego Sept. 30, 2012 ni Sept. 21, 2014 Ione Blocked 1994-98 2013-16 1994-98 2013-16 1968-71 1983-85 1990-93 1999 Oct. 27, 1985 Career 2005-16 1979-81 1983-85 1990-93 1999 Oct. 27, 1985

2012

2009

2016

45 Dustin Colquitt41 Dustin Colquitt

38 Dustin Colquitt

8 De'Anthony Thomas vs. Oakland 7 J.T. Smith vs. Baltimore 7 J.T. Smith vs. N.Y. Giants 7 Tamarick Vanover vs. Detroit 7 Tamarick Vanover at Denver 7 Eddie Drummond at Oakland 7 Dexter McCluster at Jacksonville 7 Dexter McCluster at Washington 7 Dexter McCluster at Washington 7 Dexter McCluster at Washington 8 Dec. 8, 2013 8 Dester McCluster at Washington 9 Dec. 8, 2013 8 Dester McCluster at Washington 9 Dec. 8, 2013 9 Dexter McCluster at Washington 9 Dec. 8, 2013 8 Dester McCluster at Washington 9 Dec. 8, 2013 9 Dester McCluster 9 Dec. 8, 2013 9 Dec. 8, 2013 9 Dec. 8, 2013 9 Dec. 14, 2014 9 Dec. 14, 2014 9 Dec. 14, 2014 9 Dec. 14, 2014 9 Dec. 17, 2002 9 Dester McCluster Sept. 13, 2010 9 Dec. 17, 2002 1 Dester McCluster Sept. 13, 2010 9 Dente Hall vs. Arizona 1 Dec. 1, 2002 1 Dester McCluster vs. San Diego 9 Dente Hall vs. Arizona 1 Dec. 1, 2002 1 Dester McCluster vs. N.Y. Giants 1 Dec. 1, 2002 1 Dester McCluster vs. N.Y. Giants 1 Dec. 1, 2002 1 Dester McCluster vs. N.Y. Giants 1 Dec. 1, 2002 2 Dester McCluster vs. N.Y. Giants 2 Dec. 1, 2002 2 Dester McCluster vs. N.Y. Giants 3 Dec. 1, 2002 4 Dester McCluster vs. N.Y. Giants 4 Dec. 1, 2002 5 Dester McCluster vs. N.Y. Giants 5 Dec. 1, 2002 5 Dester McCluster vs. N.Y. Giants 5 Dec. 1, 2002 5 Dester McCluster vs. N.Y. Giants 5 Dec. 1, 2002 5 Dester McCluster vs. N.Y. G	50 J.11 Sillien	1301
8 Ed Podolak vs. San Diego Nov. 10, 1974 8 De'Anthony Thomas vs. Oakland Dec. 14, 2014 7 J.T. Smith vs. Baltimore Sept. 2, 1979 7 J.T. Smith vs. N.Y. Giants Oct. 21, 1979 7 Tamarick Vanover vs. Detroit Sept. 26, 1999 7 Tamarick Vanover at Denver Dec. 5, 1999 7 Eddie Drummond at Oakland Oct. 21, 2007 7 Dexter McCluster at Jacksonville Sept. 8, 2013 7 Dexter McCluster at Washington Dec. 8, 2013 Most Seasons Leading League 2 J.T. Smith 1979-80 Most Punt Return Yards, Career 2,322 J.T. Smith 1979-84 1,930 Tamarick Vanover 1995-99 1,882 Dante Hall 2000-06 1,029 Javier Arenas 2010-12 959 Dexter McCluster 2010-13 Most Punt Return Yards, Season 686 Dexter McCluster 2010-13 Most Punt Return Yards, Game 177 Dexter McCluster 1999 612 J.T. Smith 1979 592 Tyreek Hill 2016 581 J.T. Smith 1980 Most Punt Return Yards, Game 177 Dexter McCluster at Washington Dec. 8, 2013 156 De'Anthony Thomas vs. Oakland Dec. 14, 2014 141 J.T. Smith vs. Oakland Sept. 23, 1979 130 Tamarick Vanover vs. New Orleans Dec. 14, 2014 141 J.T. Smith vs. Oakland Sept. 23, 1979 128 Dante Hall vs. Arizona Dec. 1, 2002 Longest Punt Return (All TDs) 95 Tyreek Hill at San Diego Sept. 13, 2010 94 Dexter McCluster vs. San Diego Sept. 13, 2010 95 Dante Hall vs. Arizona Dec. 1, 2002 Longest Punt Return (All TDs) 95 Tyreek Hill at San Diego Sept. 13, 2010 96 Dexter McCluster vs. San Diego Sept. 13, 2010 97 Dante Hall vs. Arizona Dec. 1, 2002 Longest Punt Return (All TDs) 98 Dexter McCluster vs. N.Y. Giants Sept. 29, 2013 Most Seasons Leading League 1 Abner Haynes 1960 1 Noland Smith 1968 1 Ed Podolak 1970 1 J.T. Smith 1980 1 Dante Hall 2003	Most Bunt Poturns Como	
8 De'Anthony Thomas vs. Oakland 7 J.T. Smith vs. Baltimore 7 J.T. Smith vs. N.Y. Giants 7 J.T. Smith vs. N.Y. Giants 7 Tamarick Vanover vs. Detroit 7 Tamarick Vanover at Denver PEddie Drummond at Oakland Oct. 21, 2007 7 Dexter McCluster at Jacksonville 7 Dexter McCluster at Jacksonville Poec. 8, 2013 Poece McCluster at Washington Oec. 8, 2013 Most Seasons Leading League 2 J.T. Smith 1979-80 Most Punt Return Yards, Career 2,322 J.T. Smith 1979-84 1,930 Tamarick Vanover 1,995-99 1,882 Dante Hall 1,029 Javier Arenas 2010-12 959 Dexter McCluster 2010-13 Most Punt Return Yards, Season 686 Dexter McCluster 640 Tamarick Vanover 1999 612 J.T. Smith 1979 592 Tyreek Hill 581 J.T. Smith 1980 Most Punt Return Yards, Game 177 Dexter McCluster at Washington 156 De'Anthony Thomas vs. Oakland 156 De'Anthony Thomas vs. Oakland 141 J.T. Smith vs. Oakland Sept. 23, 1979 128 Dante Hall vs. Arizona Dec. 14, 2014 149 Dec. 14, 2014 159 Tyreek Hill at San Diego 94 Dexter McCluster vs. New Orleans 128 Dante Hall vs. Arizona Dec. 1, 2002 Longest Punt Return (All TDs) 95 Tyreek Hill at San Diego 90 Dante Hall vs. Arizona Dec. 1, 2002 Longest Punt Return (All TDs) 95 Tyreek Hill at San Diego 90 Dante Hall vs. Arizona Dec. 1, 2002 Longest Punt Return (All TDs) 95 Tyreek Hill at San Diego 90 Dante Hall vs. Arizona Dec. 1, 2002 Longest Punt Return (All TDs) 95 Tyreek Hill at San Diego 90 Dante Hall vs. Arizona Dec. 1, 2002 Longest Punt Return (All TDs) 95 Tyreek Hill at San Diego 90 Dante Hall vs. Arizona Dec. 1, 2002 Longest Punt Return (All TDs) 95 Tyreek Hill at San Diego 90 Dante Hall vs. Arizona Dec. 1, 2002 Longest Punt Return (All TDs) 95 Tyreek Hill at San Diego 90 Dante Hall vs. Arizona Dec. 1, 2002 Longest Punt Return (All TDs) 91 Dante Hall vs. Arizona Dec. 1, 2002 Longest Punt Return (All TDs) 92 Dante Hall vs. Arizona Dec. 1, 2002 Longest Punt Return (All TDs) 93 Dante Hall vs. Arizona Dec. 1, 2002 Longest Punt Return (All TDs) 95 Tyreek Hill at San Diego Dec. 1, 2002 Longest Punt Return (All TDs) 96 Dante Hall		Nov 10 1074
7 J.T. Smith vs. Baltimore 7 J.T. Smith vs. N.Y. Giants 7 J.T. Smith vs. N.Y. Giants 7 Tamarick Vanover vs. Detroit 7 Eddie Drummond at Oakland 7 Dexter McCluster at Jacksonville 7 Dexter McCluster at Jacksonville 7 Dexter McCluster at Washington 8 Dec. 8, 2013 8 Dester McCluster at Washington 9 Dec. 8, 2013 9 Dexter McCluster at Washington Most Seasons Leading League 2 J.T. Smith 1979-80 Most Punt Return Yards, Career 2,322 J.T. Smith 1979-84 1,930 Tamarick Vanover 1995-99 1,882 Dante Hall 1,029 Javier Arenas 2010-12 959 Dexter McCluster 2013 Most Punt Return Yards, Season 866 Dexter McCluster 2013 640 Tamarick Vanover 1999 612 J.T. Smith 1979 592 Tyreek Hill 581 J.T. Smith 1980 Most Punt Return Yards, Game 177 Dexter McCluster at Washington 156 De'Anthony Thomas vs. Oakland 141 J.T. Smith vs. Oakland 156 De'Anthony Thomas vs. Oakland 141 J.T. Smith vs. Oakland 150 De'Anthony Thomas vs. New Orleans 150 De'Anthony Thomas vs. New Orleans 150 De'Anthony Thomas vs. Oakland 151 Dec. 14, 2014 152 Dante Hall vs. Arizona Dec. 14, 2012 Longest Punt Return (All TDs) 95 Tyreek Hill at San Diego 91 Dante Hall vs. Arizona Dec. 1, 2002 Longest Punt Return (All TDs) 95 Tyreek Hill at San Diego 90 Dante Hall vs. Arizona Dec. 1, 2002 Longest Punt Return (All TDs) 95 Tyreek Hill at San Diego 97 Dante Hall vs. Arizona Dec. 1, 2002 Longest Punt Return (All TDs) 96 Tyreek Hill at San Diego 97 Dante Hall vs. Arizona Dec. 1, 2002 Longest Punt Return (All TDs) 97 Tyreek Hill at San Diego 98 Dexter McCluster vs. N.Y. Giants Sept. 29, 2013 Most Seasons Leading League 1 Abner Haynes 1960 1 Noland Smith 1968 1 Ed Podolak 1 J.T. Smith 1980 1 Dante Hall 1 Dante Hall 2003	-	
7 J.T. Smith vs. N.Y. Giants 7 Tamarick Vanover vs. Detroit 7 Tamarick Vanover at Denver 7 Tamarick Vanover at Denver 7 Eddie Drummond at Oakland 7 Dexter McCluster at Jacksonville 7 Dexter McCluster at Jacksonville 9 Dec. 8, 2013 Poester McCluster at Washington Most Seasons Leading League 2 J.T. Smith 1979-80 Most Punt Return Yards, Career 2,322 J.T. Smith 1979-84 1,930 Tamarick Vanover 1,995-99 1,882 Dante Hall 2000-06 1,029 Javier Arenas 2010-12 959 Dexter McCluster 2010-13 Most Punt Return Yards, Season 686 Dexter McCluster 640 Tamarick Vanover 1999 612 J.T. Smith 1979 592 Tyreek Hill 2016 581 J.T. Smith 1980 Most Punt Return Yards, Game 177 Dexter McCluster at Washington 156 De'Anthony Thomas vs. Oakland 156 De'Anthony Thomas vs. Oakland 156 De'Anthony Thomas vs. Oakland 157 Dexter McCluster at Washington 158 Derick J.T. Smith 1980 Longest Punt Return (All TDs) 95 Tyreek Hill at San Diego 94 Dexter McCluster vs. New Orleans 95 Dec. 21, 1997 128 Dante Hall vs. Arizona Dec. 1, 2002 Longest Punt Return (All TDs) 95 Tyreek Hill at San Diego 90 Dante Hall vs. Denver 90 Dante Hall vs. Denver 91 Dec. 1, 2002 Most Seasons Leading League 1 Abner Haynes 1 1960 1 Noland Smith 1 1968 1 Ed Podolak 1 1, Smith 1 1980 1 Dante Hall 2003		
7 Tamarick Vanover vs. Detroit 7 Tamarick Vanover at Denver 7 Tamarick Vanover at Denver 7 Eddie Drummond at Oakland 7 Dexter McCluster at Jacksonville 7 Dexter McCluster at Jacksonville 7 Dexter McCluster at Washington 7 Dexter McCluster at Washington 8 Dec. 8, 2013 Most Seasons Leading League 2 J.T. Smith 1979-80 Most Punt Return Yards, Career 2,322 J.T. Smith 1,930 Tamarick Vanover 1,995-99 1,882 Dante Hall 1,029 Javier Arenas 2010-12 959 Dexter McCluster 2010-13 Most Punt Return Yards, Season 686 Dexter McCluster 2013 400 Tamarick Vanover 1999 612 J.T. Smith 1979 592 Tyreek Hill 2016 581 J.T. Smith 1980 Most Punt Return Yards, Game 177 Dexter McCluster at Washington 156 De'Anthony Thomas vs. Oakland 141 J.T. Smith vs. Oakland 156 De'Anthony Thomas vs. New Orleans 157 Dexert McCluster at Washington 158 De'Anthony Thomas vs. New Orleans 159 Dex. 21, 1997 128 Dante Hall vs. Arizona Dec. 1, 2002 Longest Punt Return (All TDs) 95 Tyreek Hill at San Diego 90 Dante Hall vs. Denver 90 Dante Hall vs. Denver 90 Dante Hall vs. Arizona Dec. 1, 2002 Most Seasons Leading League 1 Abner Haynes 1960 1 Noland Smith 1968 1 Ed Podolak 1 J.T. Smith 1980 1 Dante Hall 1 Dante Hall 2003	-	•
7 Tamarick Vanover at Denver 7 Eddie Drummond at Oakland 7 Dexter McCluster at Jacksonville 7 Dexter McCluster at Jacksonville 7 Dexter McCluster at Washington 7 Dexter McCluster at Washington 8 Dec. 8, 2013 Most Seasons Leading League 2 J.T. Smith 1979-80 Most Punt Return Yards, Career 2,322 J.T. Smith 1,930 Tamarick Vanover 1,935-99 1,882 Dante Hall 1,029 Javier Arenas 2010-12 959 Dexter McCluster 2010-13 Most Punt Return Yards, Season 686 Dexter McCluster 2013 640 Tamarick Vanover 1999 612 J.T. Smith 1979 592 Tyreek Hill 581 J.T. Smith 1980 Most Punt Return Yards, Game 177 Dexter McCluster at Washington 156 De'Anthony Thomas vs. Oakland 141 J.T. Smith vs. Oakland 152 Dereck Hall vs. Arizona Dec. 14, 2014 130 Tamarick Vanover vs. New Orleans 128 Dante Hall vs. Arizona Dec. 11, 2002 Longest Punt Return (All TDs) 95 Tyreek Hill at San Diego 94 Dexter McCluster vs. San Diego 95 Dante Hall vs. Arizona Dec. 1, 2002 Longest Punt Return (All TDs) 95 Tyreek Hill at San Diego 90 Dante Hall vs. Arizona Dec. 1, 2002 Most Seasons Leading League 1 Abner Haynes 1960 1 Noland Smith 1980 1 Dante Hall 1 Dante Hall 2003		
7 Eddie Drummond at Oakland 7 Dexter McCluster at Jacksonville 7 Dexter McCluster at Jacksonville 7 Dexter McCluster at Washington Most Seasons Leading League 2 J.T. Smith 1979-80 Most Punt Return Yards, Career 2,322 J.T. Smith 1995-99 1,882 Dante Hall 2000-06 1,029 Javier Arenas 2010-12 959 Dexter McCluster 2013 Most Punt Return Yards, Season 686 Dexter McCluster 2013 640 Tamarick Vanover 1999 612 J.T. Smith 1979 592 Tyreek Hill 2016 581 J.T. Smith 1980 Most Punt Return Yards, Game 177 Dexter McCluster at Washington 156 De'Anthony Thomas vs. Oakland 171 Dexter McCluster at Washington 172 Dexter McCluster at Washington 173 Tamarick Vanover vs. New Orleans 174 Dexter McCluster at Washington 175 Dexter McCluster at Washington 176 De'Anthony Thomas vs. Oakland 177 Dexter McCluster at Washington 178 Denter McCluster at Washington 179 Dexter McCluster at Washington 170 Texter McCluster at Washington 171 Dexter McCluster at Washington 172 Dec. 1, 2014 173 Dante Hall vs. Arizona 174 Dec. 1, 2002		
7 Dexter McCluster at Jacksonville 7 Dexter McCluster at Washington 7 Dexter McCluster at Washington 7 Dexter McCluster at Washington 8 Dec. 8, 2013 8 Dec. 10, 200-66 8 Dec. 10, 200-66 8 Dec. 10, 2010-13 8 Dec. 14, 2014 9 Dec. 14, 2014		
Most Seasons Leading League 2 J.T. Smith 1979-80 Most Punt Return Yards, Career 2,322 J.T. Smith 1979-84 1,930 Tamarick Vanover 1995-99 1,882 Dante Hall 2000-06 1,029 Javier Arenas 2010-12 959 Dexter McCluster 2013 Most Punt Return Yards, Season 86 Dexter McCluster 2013 640 Tamarick Vanover 1999 612 J.T. Smith 1979 592 Tyreek Hill 2016 581 J.T. Smith 1980 Most Punt Return Yards, Game Punt Return Yards, Game 177 Dexter McCluster at Washington Dec. 8, 2013 156 De'Anthony Thomas vs. Oakland Dec. 8, 2013 156 De'Anthony Thomas vs. Oakland Dec. 14, 2014 141 J.T. Smith vs. Oakland Sept. 23, 1979 128 Dante Hall vs. Arizona Dec. 21, 1997 128 Dante Hall vs. Arizona Dec. 1, 2002 Longest Punt Return (All TDs) Sept. 13, 2010 95 Tyreek Hill at San Diego Jan. 1, 2017 94 Dexter McCluster vs. San Diego Sept. 13, 2010 93 Dante Hall vs. Arizona Dec.		
Most Seasons Leading League 2 J.T. Smith 1979-80 Most Punt Return Yards, Career 2,322 J.T. Smith 1979-84 1,930 Tamarick Vanover 1995-99 1,882 Dante Hall 2000-06 1,029 Javier Arenas 2010-12 959 Dexter McCluster 2013 686 Dexter McCluster 2013 640 Tamarick Vanover 1999 612 J.T. Smith 1979 592 Tyreek Hill 2016 581 J.T. Smith 1980 Most Punt Return Yards, Game 177 Dexter McCluster at Washington Dec. 8, 2013 156 De'Anthony Thomas vs. Oakland Dec. 14, 2014 41 J.T. Smith vs. Oakland Dec. 21, 1997 128 Dante Hall vs. Arizona Dec. 21, 1997 128 Dante Hall vs. Arizona Dec. 21, 2002 Longest Punt Return (All TDs) 95 Tyreek Hill at San Diego Jan. 1, 2017 94 Dexter McCluster vs. San Diego Sept. 13, 2010 93 Dante Hall vs. Arizona Dec. 1, 2002 89 Dexter McCluster vs. N.Y. Giants Sept. 29, 2013 <tr< td=""><td></td><td></td></tr<>		
Most Punt Return Yards, Career 2,322 J.T. Smith 1979-84 1,930 Tamarick Vanover 1995-99 1,882 Dante Hall 2000-06 1,029 Javier Arenas 2010-12 959 Dexter McCluster 2010-13 Most Punt Return Yards, Season 686 Dexter McCluster 2013 640 Tamarick Vanover 1999 612 J.T. Smith 1979 592 Tyreek Hill 2016 581 J.T. Smith 1980 Most Punt Return Yards, Game 177 Dexter McCluster at Washington Dec. 8, 2013 156 De'Anthony Thomas vs. Oakland Dec. 14, 2014 141 J.T. Smith vs. Oakland Sept. 23, 1979 130 Tamarick Vanover vs. New Orleans Dec. 21, 1997 128 Dante Hall vs. Arizona Dec. 1, 2002 Longest Punt Return (All TDs) 95 Tyreek Hill at San Diego Jan. 1, 2017 94 Dexter McCluster vs. San Diego Sept. 13, 2010 93 Dante Hall vs. Denver Oct. 5, 2003 90 Dante Hall vs. Arizona Dec. 1, 2002 Most Seasons Leading League 1 Abner Haynes 1960 1 Noland Smith 1968 1 Ed Podolak 1970 1 J.T. Smith 1980 1 Dante Hall 2003	, beater mediater at washington	Dec. 0, 2013
Most Punt Return Yards, Career 2,322 J.T. Smith 1979-84 1,930 Tamarick Vanover 1995-99 1,882 Dante Hall 2000-06 1,029 Javier Arenas 2010-12 959 Dexter McCluster 2010-13 Most Punt Return Yards, Season 686 Dexter McCluster 2013 640 Tamarick Vanover 1999 612 J.T. Smith 1979 592 Tyreek Hill 2016 581 J.T. Smith 1980 Most Punt Return Yards, Game 177 Dexter McCluster at Washington Dec. 8, 2013 156 De'Anthony Thomas vs. Oakland Dec. 14, 2014 141 J.T. Smith vs. Oakland Dec. 14, 2014 141 J.T. Smith vs. Oakland Dec. 21, 1997 128 Dante Hall vs. Arizona Dec. 21, 1997 128 Dante Hell vs. Arizona Dec. 1, 2002 Longest Punt Return (All TDs) 95 Tyreek Hill at San Diego Sept. 13, 2010 93 Dante Hall vs. Arizona Dec. 1, 2002 89 Dexter McCluster vs. N.Y. Giants Sept. 29, 2013 Most Seasons Leading League		
2,322 J.T. Smith 1979-84 1,930 Tamarick Vanover 1995-99 1,882 Dante Hall 2000-06 1,029 Javier Arenas 2010-12 959 Dexter McCluster 2010-13 Most Punt Return Yards, Season 686 Dexter McCluster 2013 640 Tamarick Vanover 1999 612 J.T. Smith 1979 592 Tyreek Hill 2016 581 J.T. Smith 1980 Most Punt Return Yards, Game 177 Dexter McCluster at Washington Dec. 8, 2013 156 De'Anthony Thomas vs. Oakland Dec. 14, 2014 141 J.T. Smith Sept. 23, 1979 130 Tamarick Vanover vs. New Orleans Dec. 21, 1997 128 Dante Hall vs. Arizona Dec. 1, 2002 Longest Punt Return (All TDs) 95 Tyreek Hill at San Diego Jan. 1, 2017 94 Dexter McCluster vs. San Diego Sept. 13, 2010 93 Dante Hall vs. Denver Oct. 5, 2003 90 Dante Hall vs. Arizona Dec. 1, 2002 89 Dexter McCluster vs. N.Y. Giants Sept. 29, 2013 Most Seasons Leading League 1 Abner Haynes 1960 1 Noland Smith 1968 1 Ed Podolak 1970 1 J.T. Smith 1980 1 Dante Hall 2003	2 J.T. Smith	79-80
1,930 Tamarick Vanover 1,882 Dante Hall 2000-06 1,029 Javier Arenas 2010-12 959 Dexter McCluster 2010-13 Most Punt Return Yards, Season 686 Dexter McCluster 2013 640 Tamarick Vanover 1999 612 J.T. Smith 1979 592 Tyreek Hill 2016 581 J.T. Smith 1980 Most Punt Return Yards, Game 177 Dexter McCluster at Washington 156 De'Anthony Thomas vs. Oakland 156 De'Anthony Thomas vs. Oakland 171 Dexter McCluster at Washington 172 Dexter McCluster at Washington 173 Tamarick Vanover vs. New Orleans 174 Dexter McCluster at Washington 175 Dec. 14, 2014 177 Dexter McCluster at Washington 178 Dec. 14, 2014 179 Dec. 17, 2017 180 Dante Hall vs. Arizona 180 Dec. 17, 2002 Longest Punt Return (All TDs) 181 Dante Hall vs. Arizona 182 Dec. 1, 2017 183 Dante Hall vs. Denver 184 Dexter McCluster vs. San Diego 185 Dexter McCluster vs. N.Y. Giants 186 Dec. 1, 2002 187 Dexter McCluster vs. N.Y. Giants 186 Dec. 1, 2002 187 Dexter McCluster vs. N.Y. Giants 186 Dec. 1, 2002 187 Dexter McCluster vs. N.Y. Giants 186 Dec. 1, 2003 186 Dexter McCluster vs. N.Y. Giants 186 Dec. 1, 2003 187 Dec. 1, 2003 187 Dec. 1, 2003 187 Dec. 1, 2003 188 Dexter McCluster vs. N.Y. Giants 186 Dec. 1, 2003 189 Dexter McCluster vs. N.Y. Giants 1960 1 Noland Smith 1968 1 Ed Podolak 1 Dante Hall 2003	Most Punt Return Yards, Caree	r
1,882 Dante Hall 2000-06 1,029 Javier Arenas 2010-12 959 Dexter McCluster 2010-13 Most Punt Return Yards, Season 686 Dexter McCluster 2013 640 Tamarick Vanover 1999 612 J.T. Smith 1979 592 Tyreek Hill 2016 581 J.T. Smith 1980 Most Punt Return Yards, Game 177 Dexter McCluster at Washington Dec. 8, 2013 156 De'Anthony Thomas vs. Oakland Dec. 14, 2014 141 J.T. Smith Sept. 23, 1979 130 Tamarick Vanover vs. New Orleans Dec. 21, 1997 128 Dante Hall vs. Arizona Dec. 1, 2002 Longest Punt Return (All TDs) 95 Tyreek Hill at San Diego Jan. 1, 2017 94 Dexter McCluster vs. San Diego Sept. 13, 2010 93 Dante Hall vs. Arizona Dec. 1, 2002 89 Dexter McCluster vs. N.Y. Giants Sept. 29, 2013 Most Seasons Leading League 1 Abner Haynes 1960 1 Noland Smith 1968 1 Ed Podolak 1970 1 J.T. Smith 1980 1 Dante Hall 2003	2,322 J.T. Smith	1979-84
1,029 Javier Arenas 2010-12 959 Dexter McCluster 2010-13 Most Punt Return Yards, Season 686 Dexter McCluster 2013 640 Tamarick Vanover 1999 612 J.T. Smith 1979 592 Tyreek Hill 2016 581 J.T. Smith 1980 Most Punt Return Yards, Game 177 Dexter McCluster at Washington Dec. 8, 2013 156 De'Anthony Thomas vs. Oakland Dec. 14, 2014 141 J.T. Smith vs. Oakland Sept. 23, 1979 130 Tamarick Vanover vs. New Orleans Dec. 21, 1997 128 Dante Hall vs. Arizona Dec. 1, 2002 Longest Punt Return (All TDs) Sept. 13, 2010 95 Tyreek Hill at San Diego Jan. 1, 2017 94 Dexter McCluster vs. San Diego Sept. 13, 2010 93 Dante Hall vs. Arizona Dec. 1, 2002 89 Dexter McCluster vs. N.Y. Giants Sept. 29, 2013 Most Seasons Leading League 1 Abner Haynes 1960 1 Noland Smith 1968 1 Ed Podolak 1970 1 J.T. Smith 1980 1 Dante Hall 2003		1995-99
Most Punt Return Yards, Season 686 Dexter McCluster 2013 640 Tamarick Vanover 1999 612 J.T. Smith 1979 592 Tyreek Hill 2016 581 J.T. Smith 1980 Most Punt Return Yards, Game Dec. 8, 2013 176 De'Anthony Thomas vs. Oakland Dec. 14, 2014 141 J.T. Smith vs. Oakland Sept. 23, 1979 130 Tamarick Vanover vs. New Orleans Dec. 21, 1997 128 Dante Hall vs. Arizona Dec. 1, 2002 Longest Punt Return (All TDs) Jan. 1, 2017 94 Dexter McCluster vs. San Diego Sept. 13, 2010 93 Dante Hall vs. Denver Oct. 5, 2003 90 Dante Hall vs. Arizona Dec. 1, 2002 Most Seasons Leading League Abner Haynes 1960 1 Noland Smith 1968 1 Ed Podolak 1970 1 J.T. Smith 1980 1 Dante Hall 2003	1,882 Dante Hall	2000-06
Most Punt Return Yards, Season 686 Dexter McCluster 2013 640 Tamarick Vanover 1999 612 J.T. Smith 1979 592 Tyreek Hill 2016 581 J.T. Smith 1980 Most Punt Return Yards, Game 177 Dexter McCluster at Washington Dec. 8, 2013 156 De'Anthony Thomas vs. Oakland Dec. 14, 2014 141 J.T. Smith vs. Oakland Sept. 23, 1979 130 Tamarick Vanover vs. New Orleans Dec. 21, 1997 128 Dante Hall vs. Arizona Dec. 1, 2002 Longest Punt Return (All TDs) 95 Tyreek Hill at San Diego Jan. 1, 2017 94 Dexter McCluster vs. San Diego Sept. 13, 2010 93 Dante Hall vs. Denver Oct. 5, 2003 90 Dante Hall vs. Arizona Dec. 1, 2002 89 Dexter McCluster vs. N.Y. Giants Sept. 29, 2013 Most Seasons Leading League 1 Abner Haynes 1960 1 Noland Smith 1968 1 Ed Podolak 1970 1 J.T. Smith 1980 1 Dante Hall 2003	1,029 Javier Arenas	2010-12
686 Dexter McCluster 2013 640 Tamarick Vanover 1999 612 J.T. Smith 1979 592 Tyreek Hill 2016 581 J.T. Smith 1980 Most Punt Return Yards, Game 177 Dexter McCluster at Washington Dec. 8, 2013 156 De'Anthony Thomas vs. Oakland Dec. 14, 2014 141 J.T. Smith vs. Oakland Sept. 23, 1979 130 Tamarick Vanover vs. New Orleans Dec. 21, 1997 128 Dante Hall vs. Arizona Dec. 1, 2002 Longest Punt Return (All TDs) 95 Tyreek Hill at San Diego Jan. 1, 2017 94 Dexter McCluster vs. San Diego Sept. 13, 2010 93 Dante Hall vs. Denver Oct. 5, 2003 90 Dante Hall vs. Arizona Dec. 1, 2002 89 Dexter McCluster vs. N.Y. Giants Sept. 29, 2013 Most Seasons Leading League 1 Abner Haynes 1960 1 Noland Smith 1968 1 Ed Podolak 1970 1 J.T. Smith 1980 1 Dante Hall 2003	959 Dexter McCluster	2010-13
686 Dexter McCluster 2013 640 Tamarick Vanover 1999 612 J.T. Smith 1979 592 Tyreek Hill 2016 581 J.T. Smith 1980 Most Punt Return Yards, Game 177 Dexter McCluster at Washington Dec. 8, 2013 156 De'Anthony Thomas vs. Oakland Dec. 14, 2014 141 J.T. Smith vs. Oakland Sept. 23, 1979 130 Tamarick Vanover vs. New Orleans Dec. 21, 1997 128 Dante Hall vs. Arizona Dec. 1, 2002 Longest Punt Return (All TDs) 95 Tyreek Hill at San Diego Jan. 1, 2017 94 Dexter McCluster vs. San Diego Sept. 13, 2010 93 Dante Hall vs. Denver Oct. 5, 2003 90 Dante Hall vs. Arizona Dec. 1, 2002 89 Dexter McCluster vs. N.Y. Giants Sept. 29, 2013 Most Seasons Leading League 1 Abner Haynes 1960 1 Noland Smith 1968 1 Ed Podolak 1970 1 J.T. Smith 1980 1 Dante Hall 2003	Most Bunt Boturn Vards Soass	\n
640 Tamarick Vanover 1999 612 J.T. Smith 1979 592 Tyreek Hill 2016 581 J.T. Smith 1980 Most Punt Return Yards, Game 177 Dexter McCluster at Washington Dec. 8, 2013 156 De'Anthony Thomas vs. Oakland Dec. 14, 2014 141 J.T. Smith vs. Oakland Sept. 23, 1979 130 Tamarick Vanover vs. New Orleans Dec. 21, 1997 128 Dante Hall vs. Arizona Dec. 1, 2002 Longest Punt Return (All TDs) 95 Tyreek Hill at San Diego Jan. 1, 2017 94 Dexter McCluster vs. San Diego Sept. 13, 2010 93 Dante Hall vs. Denver Oct. 5, 2003 90 Dante Hall vs. Arizona Dec. 1, 2002 89 Dexter McCluster vs. N.Y. Giants Sept. 29, 2013 Most Seasons Leading League 1 Abner Haynes 1960 1 Noland Smith 1968 1 Ed Podolak 1970 1 J.T. Smith 1980		
612 J.T. Smith 1979 592 Tyreek Hill 2016 581 J.T. Smith 1980 Most Punt Return Yards, Game 177 Dexter McCluster at Washington Dec. 8, 2013 156 De'Anthony Thomas vs. Oakland Dec. 14, 2014 141 J.T. Smith vs. Oakland Sept. 23, 1979 130 Tamarick Vanover vs. New Orleans Dec. 21, 1997 128 Dante Hall vs. Arizona Dec. 1, 2002 Longest Punt Return (All TDs) 95 Tyreek Hill at San Diego Jan. 1, 2017 94 Dexter McCluster vs. San Diego Sept. 13, 2010 93 Dante Hall vs. Denver Oct. 5, 2003 90 Dante Hall vs. Arizona Dec. 1, 2002 89 Dexter McCluster vs. N.Y. Giants Sept. 29, 2013 Most Seasons Leading League 1 Abner Haynes 1960 1 Noland Smith 1968 1 Ed Podolak 1970 1 J.T. Smith 1980 1 Dante Hall 2003		
592 Tyreek Hill 2016 581 J.T. Smith 1980 Most Punt Return Yards, Game 177 Dexter McCluster at Washington Dec. 8, 2013 156 De'Anthony Thomas vs. Oakland Dec. 14, 2014 141 J.T. Smith vs. Oakland Sept. 23, 1979 130 Tamarick Vanover vs. New Orleans Dec. 21, 1997 128 Dante Hall vs. Arizona Dec. 1, 2002 Longest Punt Return (All TDs) 95 Tyreek Hill at San Diego Jan. 1, 2017 94 Dexter McCluster vs. San Diego Sept. 13, 2010 93 Dante Hall vs. Denver Oct. 5, 2003 90 Dante Hall vs. Arizona Dec. 1, 2002 89 Dexter McCluster vs. N.Y. Giants Sept. 29, 2013 Most Seasons Leading League 1 Abner Haynes 1960 1 Noland Smith 1968 1 Ed Podolak 1970 1 J.T. Smith 1980 1 Dante Hall 2003		
Most Punt Return Yards, Game 177 Dexter McCluster at Washington Dec. 8, 2013 156 De'Anthony Thomas vs. Oakland Dec. 14, 2014 141 J.T. Smith vs. Oakland Sept. 23, 1979 130 Tamarick Vanover vs. New Orleans Dec. 21, 1997 128 Dante Hall vs. Arizona Dec. 1, 2002 Longest Punt Return (All TDs) Jan. 1, 2017 95 Tyreek Hill at San Diego Jan. 1, 2017 94 Dexter McCluster vs. San Diego Sept. 13, 2010 93 Dante Hall vs. Denver Oct. 5, 2003 90 Dante Hall vs. Arizona Dec. 1, 2002 89 Dexter McCluster vs. N.Y. Giants Sept. 29, 2013 Most Seasons Leading League 1 1 Abner Haynes 1960 1 Noland Smith 1968 1 Ed Podolak 1970 1 J.T. Smith 1980 1 Dante Hall 2003	-	
Most Punt Return Yards, Game 177 Dexter McCluster at Washington 156 De'Anthony Thomas vs. Oakland 156 De'Anthony Thomas vs. Oakland 156 De'Anthony Thomas vs. Oakland 157 Dec. 14, 2014 157 Dec. 14, 2014 158 Dante Hall vs. Arizona 158 Dante Hall vs. Arizona 159 Tyreek Hill at San Diego 159 Dexter McCluster vs. San Diego 150 Dante Hall vs. Arizona 150 Dec. 1, 2002 150 Dexter McCluster vs. San Diego 150 Dante Hall vs. Arizona 150 Dec. 1, 2002 150 Dexter McCluster vs. N.Y. Giants 160 Dexter McCluster vs. N.Y. Giants 170 Dexter M		
141 J.T. Smith vs. Oakland Sept. 23, 1979 130 Tamarick Vanover vs. New Orleans 128 Dante Hall vs. Arizona Dec. 1, 2002 Longest Punt Return (All TDs) 95 Tyreek Hill at San Diego 94 Dexter McCluster vs. San Diego 95 Dante Hall vs. Denver 96 Dante Hall vs. Arizona 97 Dec. 1, 2002 Most Seasons Leading League 1 Abner Haynes 1 Noland Smith 1968 1 Ed Podolak 1 Dante Hall 2003	177 Dexter McCluster at Washingt	ton Dec. 8, 2013
130 Tamarick Vanover vs. New Orleans 128 Dante Hall vs. Arizona Dec. 21, 1997 Dec. 1, 2002 Longest Punt Return (All TDs) 95 Tyreek Hill at San Diego 94 Dexter McCluster vs. San Diego 93 Dante Hall vs. Denver 90 Dante Hall vs. Arizona 90 Dexter McCluster vs. N.Y. Giants Dec. 1, 2002 Rost Seasons Leading League 1 Abner Haynes 1 Noland Smith 1968 1 Ed Podolak 1 J.T. Smith 1 Dante Hall 2003		
Longest Punt Return (All TDs) 95 Tyreek Hill at San Diego Jan. 1, 2017 94 Dexter McCluster vs. San Diego Sept. 13, 2010 93 Dante Hall vs. Denver Oct. 5, 2003 90 Dante Hall vs. Arizona Dec. 1, 2002 89 Dexter McCluster vs. N.Y. Giants Sept. 29, 2013 Most Seasons Leading League 1 Abner Haynes 1960 1 Noland Smith 1968 1 Ed Podolak 1970 1 J.T. Smith 1980 1 Dante Hall 2003	-	·
Longest Punt Return (All TDs) 95 Tyreek Hill at San Diego Jan. 1, 2017 94 Dexter McCluster vs. San Diego Sept. 13, 2010 93 Dante Hall vs. Denver Oct. 5, 2003 90 Dante Hall vs. Arizona Dec. 1, 2002 89 Dexter McCluster vs. N.Y. Giants Sept. 29, 2013 Most Seasons Leading League 1 Abner Haynes 1960 1 Noland Smith 1968 1 Ed Podolak 1970 1 J.T. Smith 1980 1 Dante Hall 2003		·
95 Tyreek Hill at San Diego Jan. 1, 2017 94 Dexter McCluster vs. San Diego Sept. 13, 2010 93 Dante Hall vs. Denver Oct. 5, 2003 90 Dante Hall vs. Arizona Dec. 1, 2002 89 Dexter McCluster vs. N.Y. Giants Sept. 29, 2013 Most Seasons Leading League 1 Abner Haynes 1960 1 Noland Smith 1968 1 Ed Podolak 1970 1 J.T. Smith 1980 1 Dante Hall 2003	128 Dante Hall Vs. Arizona	Dec. 1, 2002
94 Dexter McCluster vs. San Diego Sept. 13, 2010 93 Dante Hall vs. Denver Oct. 5, 2003 90 Dante Hall vs. Arizona Dec. 1, 2002 89 Dexter McCluster vs. N.Y. Giants Sept. 29, 2013 Most Seasons Leading League 1 Abner Haynes 1960 1 Noland Smith 1968 1 Ed Podolak 1970 1 J.T. Smith 1980 1 Dante Hall 2003		
93 Dante Hall vs. Denver Oct. 5, 2003 90 Dante Hall vs. Arizona Dec. 1, 2002 89 Dexter McCluster vs. N.Y. Giants Sept. 29, 2013 Most Seasons Leading League 1 Abner Haynes 1960 1 Noland Smith 1968 1 Ed Podolak 1970 1 J.T. Smith 1980 1 Dante Hall 2003	95 Tyreek Hill at San Diego	•
90 Dante Hall vs. Arizona Dec. 1, 2002 89 Dexter McCluster vs. N.Y. Giants Sept. 29, 2013 Most Seasons Leading League 1 Abner Haynes 1960 1 Noland Smith 1968 1 Ed Podolak 1970 1 J.T. Smith 1980 1 Dante Hall 2003		·
89 Dexter McCluster vs. N.Y. Giants Sept. 29, 2013 Most Seasons Leading League 1 Abner Haynes 1960 1 Noland Smith 1968 1 Ed Podolak 1970 1 J.T. Smith 1980 1 Dante Hall 2003	93 Dante Hall vs. Denver	Oct. 5, 2003
Most Seasons Leading League 1 Abner Haynes 1960 1 Noland Smith 1968 1 Ed Podolak 1970 1 J.T. Smith 1980 1 Dante Hall 2003		
1 Abner Haynes 1960 1 Noland Smith 1968 1 Ed Podolak 1970 1 J.T. Smith 1980 1 Dante Hall 2003	89 Dexter McCluster vs. N.Y. Giant	ts Sept. 29, 2013
1 Abner Haynes 1960 1 Noland Smith 1968 1 Ed Podolak 1970 1 J.T. Smith 1980 1 Dante Hall 2003	Most Seasons Leading League	
1 Noland Smith 1968 1 Ed Podolak 1970 1 J.T. Smith 1980 1 Dante Hall 2003		1960
1 Ed Podolak 1970 1 J.T. Smith 1980 1 Dante Hall 2003	-	1968
1 J.T. Smith 1980 1 Dante Hall 2003		
1 Dante Hall 2003		

2015 2013

1979-84 2000-06 1995-99 2010-12 1969-77

12.14 Dexter McCluster (79-959)	2010-13
11.11 Noland Smith (53-589)	1967-69
10.87 Abner Haynes (54-587)	1960-64
10.66 Tamarick Vanover (181-1,930)	1995-99
10.60 J.T. Smith (216-2,289)	1978-84

Highest Punt Return Average, Season (12 returns)

16.28	Dante Hall (29-472)	2003	
15.54	Dexter McCluster (13-202)	2010	
15.36	Abner Haynes (14-215)	1960	
15.18	Tyreek Hill (39-592)	2016	
15.00	Noland Smith (18-270)	1968	

Highest Punt Return Average, Game (3 returns)

35.00 D. Hall vs. Denver (3-105)	Oct. 5, 2003
33.33 D. McCluster vs. San Diego (3-100)	Sept. 13, 2010
28.67 M. Garrett at Buffalo (3-86)	Sept. 11, 1966
28.67 N. Smith vs. N.Y. Jets (3-86)	Sept. 15, 1968
28.25 D. McCluster vs. N.Y. Giants (4-113)	Sept. 29, 2013

Most Punt Return Touchdowns, Career

5 Dante Hall	2000-06
4 J.T. Smith	1979-84
4 Tamarick Vanover	1995-99

Most Punt Return Touchdowns, Season

1979
1980
1992
1999
2002
2003
2013
2016

Most Punt Return Touchdowns, Game

1 27 times

Last; Tyreek Hill at San Diego Jan. 1, 2017

Kickoff Returns

2000-06
1995-99
1961-64
2013-16
1967-69

Most Kickoff Returns, Season

68 Dante Hall	2004	
65 Dante Hall	2005	
57 Dante Hall	2002	
57 Dante Hall	2003	
53 Dante Hall	2006	

Most Kickoff Returns, Game

9 Noland Smith vs. Oakland	Nov. 23, 1967
9 Paul Palmer at Seattle	Sept. 20, 1987

Most Kickoff Return Yards, Career

8,644 Dante Hall	2000-06
5,099 Tamarick Vanover	1995-99
2,231 Dave Grayson	1961-64
1,942 Knile Davis	2013-16
1,822 Noland Smith	1967-69
1,326 Abner Haynes	1960-64

Most Kickoff Return Yards, Season

1,718	Dante Hall	2004
1,560	Dante Hall	2005
1,478	Dante Hall	2003
1,354	Dante Hall	2002
1,308	Tamarick Vanover	1997

Most Kickoff Return Yards, Game (All 200+)

251	Jon Vaughn at Miami	Dec. 12, 1994
244	Noland Smith at San Diego	Oct. 15, 1967
234	Dante Hall vs. Philadelphia	Oct. 2, 2005
233	Dante Hall vs. San Diego	Nov. 28, 2004
221	Paul Palmer at Seattle	Sept. 20, 1987
206	Noland Smith vs. Oakland	Nov 23 1967

Longest Kickoff Return (All TDs)

108 Knile Davis vs. Denver	Dec. 1, 2013
106 Noland Smith at Denver	Dec. 17, 1967
100 Dante Hall vs. Pittsburgh	Sept. 14, 2003
99 Dave Grayson at Denver	Sept. 7, 1963
99 Tamarick Vanover at Seattle	Sept. 3, 1995
99 Knile Davis vs. St. Louis	Oct. 26, 2014
97 Boyce Green at Pittsburgh	Dec. 21, 1986
97 Tamarick Vanover at Denver	Oct. 27, 1996
97 Dante Hall at Baltimore	Sept. 28, 2003
97 Dante Hall vs. Denver	Dec. 19, 2004
97 Jamaal Charles vs. Pittsburgh	Nov. 22, 2009

Most Seasons Leading League

1 Dave Grayson	1961
Highest Kickoff Return Averag	e, Career (50
returns)	
26.97 Knile Davis (72-1,942)	2013-16
26.79 Noland Smith (68-1,822)	1967-69
26.56 Dave Grayson (84-2,231)	1961-64
25.17 Abner Haynes (52-1,309)	1960-64
24.43 Jamaal Charles (51-1,246)	2008-16
24.05 Tamarick Vanover (212-5,0	99) 1995-99

Highest Kickoff Return Average, Season (15 returns)

30.06	Quintin Demps (33-992)	2013
28.31	Dave Grayson (16-453)	1961
28.30	Larry Marshall (23-651)	1972
29 71	Dave Grayson (18-535)	1962

Highest Kickoff Return Average, Game (3 returns)

48.67	Dante Hall vs. Pittsburgh (3-146)	Sept. 14, 2003
44.67	Dante Hall vs. St. Louis (3-134)	Dec. 8, 2002
44.33	Paul Palmer vs. Seattle (3-133)	Dec. 27, 1987
40.67	Noland Smith at San Diego (6-244)	Oct. 15, 1967
40.33	L. Williams vs. Cincinnati (3-121)	Nov. 21, 1976
40.33	Dante Hall at Baltimore (3-121)	Sept. 28, 2003

Most Kickoff Return Touchdowns, Career

6 Dante Hall	2000-06
4 Tamarick Vanover	1995-99
2 Paul Palmer	1987-88
2 Knile Davis	2013-16

Most Kickoff Return Touchdowns, Season

2 Paul Palmer	1987	
2 Tamarick Vanover	1995	
2 Dante Hall	2003	
2 Dante Hall	2004	

Most Kickoff Return Touchdowns, Game

1 2	3 tin	165	

Last; Tyreek Hill at Denver Nov. 27, 2016

Fumbles

Most Opponents Fumbles Forced, Career

Most oppolichts i unib	ics i diccu, career
45 Derrick Thomas	1989-99
32 Tamba Hali	2006-16
29 Neil Smith	1988-96
22 Derrick Johnson	2005-16
13 Kevin Ross	1984-93, '97
13 Jared Allen	2004-07

Most Opponents Fumbles Forced, Season

8 Derrick Thomas	1992
7 Jared Allen	2005
6 Derrick Thomas	1990
6 Derrick Thomas	1994
6 Tamba Hali	2006

Most Fumbles Forced, Rookie, Season

6 Tamba Hali	2006
4 Kevin Ross	1984
4 Tim Cofield	1986

Interceptions

Most Seasons, Leading League

2 Johnny Robinson	1966, '70
2 Emmitt Thomas	1969, '74

Most Interceptions By, Career

58 Emmitt Thomas	1966-78	
57 Johnny Robinson	1960-71	
50 Deron Cherry	1981-91	
39 Gary Barbaro	1976-82	
38 Albert Lewis	1983-93	

Most Interceptions By, Season

12 Emmitt Thomas	1974
10 Johnny Robinson	1966
10 Bobby Hunt	1966
10 Johnny Robinson	1970
10 Gary Barbaro	1980
9 Emmitt Thomas	1969
9 Deron Cherry	1986

Most Interceptions By, Rookie, Season

8	Marcus Peters	2015
8	Bobby Hunt	1962
7	Dale Carter	1992
6	Kevin Ross	1984
4	Bobby Ply	1962
4	Emmitt Thomas	1967
4	Lloyd Burruss	1981
4	Albert Lewis	1983
4	Eric Berry	2010
_		

3 12 players

Most Interceptions By, Game

*4 Bobby Ply vs. San Diego	Dec. 16, 1962			
4 Bobby Hunt vs. Houston	Oct. 4, 1964			
4 Deron Cherry vs. Seattle	Sept. 29, 1985			
3 Bobby Ply vs. Denver	Dec. 9, 1962			
3 Johnny Robinson at Baltimore	Sept. 28, 1970			
3 Albert Lewis vs. Atlanta	Dec. 8, 1985			
3 Lloyd Burruss vs. San Diego	Oct. 19, 1986			
3 Albert Lewis vs. Atlanta	Sept. 1, 1991			
3 Greg Wesley vs. Miami	Sept. 29, 2002			
3 Greg Wesley vs. New England	Nov. 27, 2005			
*NFL RECORD				

Most Consecutive Games, Passes Intercepted By

6 Eric Harris 1980

Most Interception Return Yards, Career

938 Emmitt Thomas (58 INTs)	1966-78
771 Gary Barbaro (39 INTs)	1975-82
741 Johnny Robinson (57 INTs)	1960-71
688 Deron Cherry (50 INTs)	1981-91
674 Bobby Hunt (37 INTs)	1962-67

Most Interception Return Yards, Season

280 Marcus Peters (8 INTs)	2015	
274 Mark McMillian (8 INTs)	1997	
228 Bobby Hunt (6 INTs)	1963	
214 Emmitt Thomas (12 INTs)	1974	
193 Lloyd Burruss (5 INTs)	1986	
175 Derrick Johnson (3 INTs)	2009	

Most Interception Return Yards Gained, Game

121	Lloyd Burruss vs. San Diego (3 INTs)	Oct. 19, 1986
118	Brandon Flowers at N.Y. Jets (2 INTs)	Oct. 26, 2008
108	Bobby Ply vs. San Diego (4 INTs)	Dec. 16, 1962
105	Derrick Johnson vs. Denver (2 INTs)	Jan. 3, 2010
102	Gary Barbaro vs. Seattle (1 INT)	Dec. 11, 1977

Longest Interception Return

102 Gary Barbaro vs. Seattle	Dec. 11, 1977
100 Tim Collier at Oakland	Dec. 18, 1977
100 Sean Smith at Buffalo	Nov. 3, 2013
99 Dave Grayson vs. N.Y. Titans	Dec. 17, 1961
99 Kevin Ross at San Diego	Sept. 6, 1992

Most Interception Return Touchdowns, Career

Plost interception neturn rou	chaowiis, career
6 Bobby Bell	1963-74
5 Emmitt Thomas	1966-78
5 Jim Kearney	1967-75
5 Eric Berry	2010-16
4 Lloyd Burruss	1981-91
4 Derrick Johnson	2005-16

Most Interception Return Touchdowns, Season

*4	Jim Kearney	1972
3	Lloyd Burruss	1986
3	Mark McMillian	1997
2	Sherrill Headrick	1961
2	Emmitt Thomas	1974
2	Charles Mincy	1992
2	Jerome Woods	1993
2	Derrick Johnson	2009
2	Eric Berry	2013
2	Marcus Peters	2015
2	Eric Berry	2016
	*NFL RECORD	

Most Interception Return Touchdowns, Game

*2 Jim Kearney at Denver	Oct. 1, 1972
2 Lloyd Burruss vs. San Diego	Oct. 19, 1986
2 Derrick Johnson at Denver	Jan. 3, 2010
*NFL RECORD	

Sacks

Most Sacks, Career (All 50.0+)

Most Sacks, Career (All Solo+)			
	126.5	Derrick Thomas	1989-99
	89.5	Tamba Hali	2006-16
	85.5	Neil Smith	1988-96
	73.0	Art Still	1978-87
	60.0	Justin Houston	2011-16
	51.0	Mike Bell	1979-85, '87-91

Most Sacks, Season

rost sacks, scason	
22.0 Justin Houston	2014
20.0 Derrick Thomas	1990
15.5 Jared Allen	2007
15.0 Neil Smith	1993
14.5 Art Still	1980
14.5 Art Still	1984
14.5 Neil Smith	1992
14.5 Derrick Thomas	1992
14.5 Tamba Hali	2010

Most Sacks, Consecutive Seasons

33.5	Derrick Thomas (20.0, 13.5)	1990-91
33.0	Justin Houston (11.0, 22.0)	2013-14
30.0	Derrick Thomas (10.0, 20.0)	1989-90
29.5	Neil Smith (14.5, 15.0)	1992-93
29.5	Justin Houston (22.0, 7.5)	2014-15
28.0	Derrick Thomas (13.5, 14.5)	1991-92
26.5	Neil Smith (15.0, 11.5)	1993-94
26.5	Tamba Hali (14.5, 12.0)	2010-11

Most Sacks, Rookie, Season

10.0 Derrick Thomas	1989	
9.0 Jared Allen	2004	
8.0 Tamba Hali	2006	
6.5 Art Still	1978	
5.5 Sylvester Hicks	1978	
5.5 Mike Bell	1979	
5.5 Justin Houston	2011	

Most Sacks, Game

Plost Sacks, Game	
*7.0 Derrick Thomas vs. Seattle	Nov. 11, 1990
6.0 Derrick Thomas vs. Oakland	Sept. 6, 1998
4.5 Justin Houston at Philadelphia	Sept. 19, 2013
4.0 Wilbur Young at San Diego	Oct. 19, 1975
4.0 Art Still at Oakland	Oct. 5, 1980
4.0 Derrick Thomas vs. Buffalo	Oct. 7, 1991
4.0 Derrick Thomas vs. San Diego	Nov. 8, 1992
4.0 Neil Smith vs. L.A. Raiders	Oct. 3, 1993
4.0 Justin Houston vs. San Diego	Dec. 28, 2014
*NFL RECORD	

Most Sack Yards, Career

699.0 Derrick Thomas	1989-99
591.5 Tamba Hali	2006-16
506.5 Neil Smith	1988-96
341.5 Justin Houston	2011-16
293.0 Eric Hicks	1998-06

Most Sack Yards, Season

127.0 Neil Smith	1993	
114.5 Neil Smith	1992	
113.0 Derrick Thomas	1992	
111.0 Jared Allen	2007	
109.0 Derrick Thomas	1996	

Most Sack Yards, Game

36.0 Derrick Thomas vs. San Diego	Nov. 8, 1992
36.0 Derrick Thomas vs. Oakland	Sept. 6, 1998
35.0 Neil Smith vs. Los Angeles	Oct. 3, 1993
34.0 Vonnie Holliday vs. San Diego	Sept. 7, 2003
33.0 Darren Mickell vs. Denver	Dec. 17, 1995

Tackles

Most Tackles, Career

1,191	Derrick J	Johnson	2005-16	
999	Gary Spa	ani	1978-86	

992 Art Still	1978-87
927 Deron Cherry	1981-91
876 Donnie Edwards	1996-01, 2007-08
827 Kevin Ross	1984-93, '97

Most Tackles, Season

179 Derrick Johnson	2011
162 Mike Maslowski	2002
157 Gary Spani	1979
153 Gary Spani	1981
151 Deron Cherry	1988
151 Donnie Edwards	1998, 2000
151 Scott Fujita	2003

Most Tackles, Rookie, Season

144	Gary Spani	1978
140	Dino Hackett	1986
126	Eric Berry	2010
120	Art Still	1978
101	Greg Wesley	2000

Most Tackles, Consecutive Seasons

326 Derrick Johnson (147, 179)	2010-11
306 Gary Spani (157, 149)	1979-80
304 Derrick Johnson (179, 125)	2011-12
302 Gary Spani (149, 153)	1980-81
301 Gary Spani (144, 157)	1978-79

Special Team Tackles

Most Special Teams Tackles, Career

148	Gary Stills	1999-05
147	Greg Manusky	1994-99
97	Danan Hughes	1993-98
96	Tony Richardson	1995-05
94	Louis Cooper	1985-90

Most Special Teams Tackles, Season

34	Gary Stills	2002
29	Gary Stills	2003
29	Rich Scanlon	2005
28	Ken Jolly	1984
27	Albert Lewis	1983
27	Todd McNair	1990
27	Bennie Thompson	1992
27	Greg Manusky	1999

Most Special Teams Tackles, Consecutive Seasons

63	Gary Stills	2002-03
54	Gary Stills	2003-04
52	Gary Stills	2001-02
51	Greg Manusky	1996-97
50	Greg Manusky	1998-99
50	Gary Stills	2004-05

Blocked Kicks

Most Opponents Punts Blocked, Career			
10 Albert Lewis	1983-93		
3 Bernard Pollard	2006-08		
2 Ed Beckman	1977-84		
2 Gary Green	1977-83		
2 Sherrill Headrick	1960-67		
2 Bernard Pollard	2006		
1 D.I. Alexander	2015		

Most Opponents Punts Blocked, Season

4 Albert Lewis	1990
----------------	------

3 Albert Lewis	1986
2 Sherrill Headrick	1963
2 Bernard Pollard	2006

Most Opponents Punts Blocked, Game

2 Sherrill Headrick vs. Denver Dec. 8, 1963

Longest Return of Blocked Field Goal

78 (TD) Lloyd Burruss at Pittsburgh Dec. 21, 1986 65 (TD) Kevin Ross at Cincinnati Dec. 6, 1987

The following individual records relate solely to service with the Chiefs. They include National Football League regular-season statistics only – with the exception of those single-game records marked by "*" or "**".

Team Records



Games Won

Most Consecutive Games Won

- 11 2015-16
- 9 2003, 2013
- 7 1968-69, 1969, 1995, 1997-98
- 6 1968, 1997
- 5 1961-62, 1966-67, 1971, 1984-85, 2014, 2016

Most Consecutive Games Won, Single Season

- 10 2015
- 9 2003, 2013
- 7 1969, 1995
- 6 1968, 1997
- 5 1968, 1971, 2014, 2016

Most Consecutive Games Won, Start of Season

- 9 2003, 2013
- 4 1996
- 3 1962, 1966, 1994, 1995, 2010

Most Consecutive Games Won, End of Season

- 10 2015
- 6 1997
- 5 1968
- 3 1960, 1963, 1966, 1967, 1971, 1972, 1984, 1986

Most Consecutive Home Games Won

- 13 2002-03
- 11 1994-96, 1997-98
- 10 1968-69, 2015-16
- 9 1970-71

Most Consecutive Road Games Won

- 9 1966-67
- 6 1967-68, 2016
- 5 1968-69, 1971-72

Games Lost

Most Consecutive Games Lost

- 12 2007-08
- 9 1987, 2008-09
- 8 1975-76, 2012
- 7 1985, 2008

Most Consecutive Games Lost, Start of Season

- 5 1977, 2009
- 4 1976, 1980
- 3 1975, 2004, 2008, 2011

Most Consecutive Games Lost, End of Season

- 9 2007
- 6 1977
- 4 1975, 2008, 2012

Most Consecutive Home Games Lost

- 10 2008-09
- 8 1974-75
- 7 1975-76, 2011-12
- 6 1977-78, 2007-08

Most Consecutive Road Games Lost

- 9 2007-08
- 8 1978-79, 1985-86
- 6 1988, 2008-09, 2012

Scoring

Most Points, Season (All 400+)

- 484 2003
- 483 2004
- 467 2002
- 448 1966
- 430 2013
- 408 1967
- 405 2015
- 403 2005

Highest Scoring Average, Season

32.0 (448 in 14 games)	1966
30.3 (484 in 16 games)	2003
30.2 (483 in 16 games)	2004
29.2 (467 in 16 games)	2002
29.1 (408 in 14 games)	1967

Most Points, Consecutive Seasons

967	(484, 483)	2003-04
951	(467, 484)	2002-03
886	(483, 403)	2004-05
856	(448, 408)	1966-67
794	(405, 389)	2015-16

Fewest Points, Season

176	1022	(9 games)
T / O	1902	(9 dames)

- 211 2012
- 212 2011
- 225 1977
- 226 2007

Lowest Scoring Average, Season

	J - J - ,		
13.2 (211	in 16 games)	2012	
13.3 (212	? in 16 games)	2011	
14.1 (226	in 16 games)	2007	
14.9 (238	3 in 16 games)	1979	
15.2 (243	3 in 16 games)	1978	
15.9 (254	l in 16 games)	1988	

Largest Scoring Differential, Season

201 (371 - 170)	1968
182 (359 - 177)	1969
176 (448 - 276)	1966
156 (369 - 233)	1962
154 (408 - 254)	1967

Most 40-Point Games, Season

- 5 2003
- 4 1966, 2002, 2004
- 3 1961, 1962, 1963, 1964, 1967
- 2 1965, 1968, 1983, 2000, 2010, 2013

Most 30-Point Games, Season

- 8 1966, 2002, 2004
- 7 1999, 2003
- 6 1960, 1967, 2010

Most Points Scored, Game

59	at Denver	Sept. 7, 1963
56	at Denver	Oct. 23, 1966
56	vs. Atlanta	Oct. 24, 2004
56	at Oakland	Dec. 15, 2013
54	vs. St. Louis	Oct. 22, 2000
52	4 times; Last vs. Denver	Oct. 29, 1967

Largest Margin of Victory, Game

52 Kansas City (59) at Denver (7)	Sept. 7, 1963
49 Kansas City (49) vs. Arizona (0)	Dec. 1, 2002
48 Kansas City (48) vs. N.Y. Jets (0)	Dec. 22, 1963
46 Kansas City (56) vs. Denver (10)	Oct. 16, 1966
46 Kansas City (56) vs. Atlanta (10)	Oct. 24, 2004

Most Points, Both Teams, Game

99 KC (48) at Seattle (51)	Nov. 27, 1983 (OT)
88 KC (49) vs. Denver (39)	Nov. 1, 1964
88 KC (54) vs. St. Louis (34)	Oct. 22, 2000

Fewest Points, Both Teams, Game

3 KC (0) at Tampa Bay (3)	Dec. 16, 1979
9 KC (3) vs. Cleveland (6)	Sept. 4, 1988
10 KC (7) at Denver (3)	Jan. 1, 2012
12 KC (6) vs. St. Louis (6)	Nov. 22, 1970
12 KC (3) at Miami (9)	Oct. 20. 1974

Most Points Shutout Victory, Game

49 vs. Arizona	Dec. 1, 2002	
48 vs. N.Y. Jets	Dec. 22, 1963	
41 vs. Miami	Oct. 8, 1967	
41 vs. San Francisco	Oct. 1, 2006	
34 vs. Boston	Dec. 11, 1960	
34 vs. Houston	Nov. 26, 1989	
34 vs. Cleveland	Sept. 30, 1990	
34 vs. San Diego	Oct. 31, 1999	

Fewest Points, Shutout Victory, Game

14 vs. Baltimore	Sept. 2, 1979
16 vs. Denver	Dec. 6, 1970
17 vs. L.A. Chargers	Sept. 25, 1960

Largest Fourth-Quarter Comebacks

Opponent	Deficit	Final	Date
17 at Green Bay	14-31	40-34 (OT)	Oct. 12, 2003
17 vs. San Diego	10-27	33-27 (OT)	Sept. 11, 2016
14 at N.Y. Jets	3-17	17-17 (OT)	Oct. 2, 1988
14 vs. N.Y. Giants	3-17	20-17 (OT)	Sept. 10, 1995
14 at Oakland	20-34	37-34	Nov. 28, 1999
14 at Carolina	3-17	20-17	Nov. 13, 2016

Largest Second-Half Comebacks

Opponent	Deficit	Final	Date
21 vs. San Diego	3-24	33-27 (OT)	Sept. 11, 2016
18 at New Orleans	6-24	27-24 (OT)	Sept. 23, 2012
17 at Buffalo	10-27	27-27	Sept. 22, 1963
17 at Oakland	0-17	28-17	Oct. 25, 1981
17 at Green Bay	14-31	40-34 (OT)	Oct. 12, 2003
16 at San Diego	0-16	24-23	Nov. 2, 1986
14 at N.Y. Jets	3-17	17-17 (OT)	Oct. 2, 1988
14 vs. San Diego	0-14	20-17 (OT)	Dec. 8, 1991
14 vs. N.Y. Giants	3-17	20-17 (OT)	Sept. 10, 1995
14 at Oakland	13-27	28-27	Sept. 8, 1997
14 at Oakland	20-34	37-34	Nov. 28, 1999
14 at Carolina	3-17	20-17	Nov. 13, 2016

Most Consecutive Games Scoring

179	1963-76			
139	1994-02			
91	1987-92			
84	2003-08			
66	2012-16			

Most Points, Two Consecutive Games

104 (56, 48)	Oct. 23, 1966 - Oct. 30, 1966
101 (45, 56)	Dec. 8, 2013 - Dec. 15, 2013

Most First-Half Points, Game

42 vs. Denver	Oct. 29, 1967
38 at Miami	Sept. 28, 1968
38 at Washington	Dec. 8, 2013
35 vs. Arizona	Dec. 1, 2002
35 vs. St. Louis	Dec. 8, 2002
35 vs. Atlanta	Oct. 24, 2004
35 at Oakland	Dec. 15, 2013

Most First-Quarter Points, Season

158 1966 124 2013 113 2004 112 2003 103 1962				
113 2004 112 2003	158	1966		
112 2003	124	2013		
	113	2004		
103 1962	112	2003		
	103	1962		

Most First-Quarter Points, Game

24 at Miami	Sept. 28, 1968
21 12 times, last vs. Denver	Dec. 25, 2016

Most Second-Quarter Points, Season

153	2003			
149	1997			
143	1967			
137	1989, 2004, 2010)		
136	2005			

Most Second-Quarter Points, Game

28 vs. Denver	Oct. 29, 1967	
28 vs. Pittsburgh	Oct. 18, 1971	
28 vs. Denver	Dec. 7, 1980	
28 vs. San Diego	Dec. 22, 1985	
28 at Washington	Sept. 30, 2001	
24 vs. Houston	Oct. 30, 1966	
24 vs. Indianapolis	Oct. 31, 2004	

Most Second-Half Points, Game

35 at Denver	Oct. 23, 1966
35 at Denver	Dec. 1, 1972
35 at Tennessee	Dec. 13, 2004
34 at Denver	Jan. 3, 2010
31 at Denver	Sept. 7, 1963
30 vs. Cleveland	Dec. 14, 1975

Most Third-Quarter Points, Season

109	1963
106	1964
105	1998
94	1966
93	1999, 2004

Most Third-Quarter Points, Game

22 vs. New York Jets	Nov. 5, 1967
22 vs. Buffalo	Oct. 18, 1969
22 vs. Oakland	Nov. 26, 1961
21 at Buffalo	Nov. 6, 1960
21 at Denver	Sept. 7. 1963

21 at Denver	Oct. 1, 1972
21 vs. Oakland	Oct. 3, 1977

Most Fourth-Quarter Points, Season

03	e i oai eii	Quarter	. 0	Jeason	
168	2002				
140	2004				
131	2003				
129	1962				
127	1960				

Most Fourth-Quarter Points, Game

23 at Buffalo	Nov. 2, 1969
23 at Cleveland	Sept. 8, 2002
22 at N.Y. Titans	Nov. 24, 1960
20 at Green Bay	Oct. 12, 2003

Most Touchdowns, Season

		•		
63	2003			
62	2004			
57	2002			
55	1966			
52	2013			

Most Touchdowns, Consecutive Seasons

125 (63, 62)	2003-04
120 (57, 63)	2002-03
108 (62, 46)	2004-05
104 (55, 49)	1966-67
96 (50, 46)	1962-63

Fewest Touchdowns, Season

17	1982 (9 games)
18	2012
20	2011
23	1973
24	1988, 2007

Most Touchdowns, Game

8 at Denver	Sept. 7, 1963
8 at Denver	Oct. 23, 1966
8 vs. Atlanta	Oct. 24, 2004
8 at Oakland	Dec. 15, 2013
7 12 times; Last at Tennessee	Dec. 13, 2004

Most Touchdowns, Both Teams, Game

riost routilaouris, both realis,	Guille
13 Kansas City (7) at Seattle (6)	Nov. 27, 1983 (OT)
13 Kansas City (8) at Oakland (5)	Dec. 15, 2013
12 Kansas City (7) vs. Denver (5)	Nov. 1, 1964
12 Kansas City (7) vs. St. Louis (5)	Oct. 22, 2000
12 Kansas City (7) at Tennesse (5)	Dec. 13, 2004

Most Consecutive Games Scoring Touchdowns

	st consecutive dumes scoring routingowns
96	1963-70
64	1997-01
52	1960-63
35	1994-96
33	1976-78

Most Offensive Touchdowns, Season

1.10	or Offerialve Touchdowns, Season
58	2004
56	2003
53	2002
50	1962, 1966
46	1964

Fewest Offensive Touchdowns, Season

13	1982 (9 games)
17	2012
18	2011

1973.	

23	20	

24 1970, 1977, 1987, 1988

25 1979

Most Return Touchdowns, Season

11 1992, 1999, 2013

8 2016

7 1995, 1997, 2003

Most Defensive Touchdowns, Season

	•
9	1999
8	1992
6	2013, 2015
5	1972, 1974, 1977
4	1960, 1967, 1981, 1986, 1995, 1997, 2016

Fewest Defensive Touchdowns, Season

			_					
0	1962,	1976,	1978,	1988,	2006,	2012		
1	1961,	1975,	1976,	1989,	1998,	2001,	2002,	2007

Most Defensive Touchdowns, Game

3 vs. Denver	Dec. 27, 1992
2 15 times, last at Baltimore	Dec. 20, 2015

Most Interception Return TDs, Season

		_							
6	1992								
5	1972,	1974,	1999,	2013					
4	1960,	1986,	1997,	2015,	2016	6			

Most Fumble Return TDs, Season

4	1999
3	1997, 1980, 1981
2	1989, 1991, 1992, 1993, 1995, 2013

Most Special Teams Touchdowns, Season

5	1986, 1987,	2013		
4	1995, 2003,	2016		
3	1969, 1992,	2002, 2009		

Most Special Teams Touchdowns, Game

3 at Pittsburgh	Dec. 21, 1986
2 vs. Cleveland	Sept. 30, 1990
2 vs. St. Louis	Dec. 8, 2002
2 at Washington	Dec. 8, 2013

Most Points After Touchdown, Season

МО	st Points After Touchdown, Season
58	2003, 2004
54	2002
52	2013
48	1966
47	1962

Fewest Points After Touchdown, Season

17	1982 (9 games), 2012
20	2011
21	1973, 2007
23	1988

Most Points After Touchdown, Game

	ics Aicci Touciic	aonii, Gaine	
8 at Denve	er	Sept. 8, 1963	
8 at Denve	er	Oct. 23, 1966	
8 vs. Atlar	ita	Oct. 24, 2004	
8 at Oakla	nd	Dec. 15, 2013	

Most Two-Point Attempts. Season

M	ost Two-Point Attempts, Season
6	2001
5	1997
4	1961, 1994, 2008, 2015

Most Two-Point Conversions, Season

3 1961, 1965, 1994, 20012 1966, 1967, 1997, 2015, 2016

1 10 times, Last; 2009

Most Two-Point Attempts, Game

2 vs. Buffalo	Oct. 18, 1964
2 at Houston	Oct. 24, 1965
2 at St. Louis	Oct. 26, 1997
2 at Denver	Nov. 14, 2010
2 at Greeb Bay	Sept. 28, 2015
2 at Oakland	Nov. 20, 2015

Most Two-Point Conversions, Game

2 at Houston	Oct. 24, 1965
2 at St. Louis	Oct. 26, 1997

Most Field Goals Attempted, Season

44 1971 42 1970 40 1968

Fewest Field Goals Attempted, Season

17 1964 18 1977 20 2003 22 1979, 2008

Most Field Goals Attempted, Game

7 vs. Buffalo	Dec. 19, 1971
7 vs. Cincinnati	Oct. 4, 2015
6 8 times; Last at New Orleans	Sept. 23, 2012

Most Field Goals Attempted, Both Teams, Game

10 Kansas City (7) vs. Buffalo (3)	Dec. 19, 1971
10 Kansas City (5) at San Diego (5)	Oct. 29, 1972
10 Kansas City (6) vs. Denver (4)	Dec. 16, 2001
10 Kansas City (5) vs. Denver (5)	Sept. 28, 2008

Most Field Goals Made, Season

34	1990
31	2016
30	1968, 1970, 2015
28	2012
27	1969, 1988, 1997, 1998, 2001, 2005

Fewest Field Goals Made, Season

7	1961					
8	1963,	1964				
12	1979					

Most Field Goals Made, Game

7 at Cincinnati	Oct. 4, 2015
6 at New Orleans	Sept. 23, 2012
5 at Buffalo	Nov. 2, 1969
5 vs. Buffalo	Dec. 7, 1969
5 vs. Buffalo	Dec. 19, 1971
5 vs. L.A. Raiders	Sept. 12, 1985
5 vs. Cincinnati	Nov. 13, 1988
5 at Chicago	Dec. 29, 1990
5 vs. Denver	Sept. 20, 1993
5 vs. Minnesota	Oct. 2, 2011

Most Field Goals Made, Both Teams, Game

*9 Kansas City (4) at San Diego (5)	Sept. 29, 1996
*NFL RECORD	
8 Kansas City (5) vs. Buffalo (3)	Dec. 19, 1971

8 Kansas City (4) vs. Denver (4)	Sept. 28, 2008
7 Kansas City (5) vs. Buffalo (2)	Dec. 7, 1969
7 Kansas City (4) vs. Denver (3)	Dec. 16, 2001
7 Kansas City (3) at Indianapolis (4)	Oct. 10, 2010
7 Kansas City (6) at New Orleans (1)	Sept. 23, 2012
7 Kansas City (7) at Cincinnati (0)	Oct 4 2015

Most Consecutive Games Scoring Field Goals

18	2001-02
16	1970
15	2005
11	1968-69, 1971-72, 1985-86
10	1980-81, 2013

Most Safeties, Season

3 1988, 1997

Most Safeties, Game

1 21 times; Last at Denver Nov. 27, 2016

First Downs

Most First Downs, Season

MOST FIRST DOWNS, Season					
*398	2004				
348	2003				
347	2005				
343	2002				
324	2001				

*NFL RECORD

Fewest First Downs, Season

163	1982 (9 games)
183	1970
208	1973

Most First Downs, Game (All 30+)

36	vs. Atlanta	Oct. 24, 2004
33	vs. Indianapolis	Oct. 31, 2004
32	at Houston	Oct. 24, 1965
32	at Seattle	Nov. 24, 2002
32	vs. Oakland	Dec. 25, 2004
31	at Oakland	Nov. 5, 2000
30	vs. Cleveland	Nov. 9, 2003
30	at L.A. Raiders	Dec. 22, 1991
30	vs. Seattle	Oct. 29, 2006
30	at Denver	Nov. 14, 2010

Fewest First Downs, Game

4 at Tampa Bay	Dec. 16, 1979
5 at San Diego	Dec. 12, 2010
7 at Boston	Oct. 23, 1964
7 at Oakland	Dec. 12, 1970
7 at Denver	Dec. 9, 2007
7 at Oakland	Dec. 16, 2012
8 12 times; Last at Denver	Dec. 30, 2012

Most First Downs, Both Teams, Game

64	KC (32) at Seattle (32)	Nov. 24, 2002
62	KC (31) at Oakland (31)	Nov. 5, 2000
59	KC (26) at Seattle (33)	Nov. 27, 1983 (OT)
58	KC (24) at Denver (34)	Nov. 18, 1974

Fewest First Downs, Both Teams, Games

15 Kansas City (7) vs. Denver (8)	Dec. 6, 1970
18 Kansas City (7) at Boston (11)	Oct. 23, 1964

Most Rushing First Downs, Season

160 1978, 1981

140 2002

138	2004, 2005
130	1980
129	1969, 1997, 2010

Fewest Rushing First Downs, Season

	·
66	2007
71	1982 (9 games)
79	1985
83	1970, 1983, 1986
84	2000

Most Rushing First Downs, Game

21 vs. Atlanta	Oct. 24, 2004
20 vs. Houston	Oct. 1, 1961
18 vs. Oakland	Oct. 20, 1968
18 vs. Seattle	Nov. 22, 1981
18 at Detroit	Nov. 28, 1996
16 8 times; Last vs. Buffalo	Oct. 7, 1991

Fewest Rushing First Downs, Game

*0 at Cincinnati	Nov. 24, 1974
0 vs. Pittsburgh	Nov. 10, 1985
0 at L.A. Raiders	Dec. 6, 1992
0 at Denver	Oct. 27, 1996
0 at Arizona	Oct. 8, 2006
0 vs. Jacksonville	Oct. 7, 2007
0 at Oakland	Dec. 16, 2012
1 11 times; Last at Baltimore	Sept. 13, 2009
*NFL RECORD	

Most Passing First Downs, Season

228	2004
211	1994
208	1983
207	2000
201	2003

Fewest Passing First Downs, Season

79	1982 (9 games)
86	1970
89	1968
91	1979
93	1973

Most Passing First Downs, Game (All 20+)

) 	
26 vs. Oakland	Dec. 25, 2004	
24 at Denver	Nov. 14, 2010	
23 at Oakland	Nov. 5, 2000	
21 at Dallas	Nov. 20, 1983	
21 at Denver	Oct. 17, 1994	
21 at Denver	Dec. 7, 2003	
20 vs. Indianapolis	Oct. 31, 2004	

Fewest Passing First Downs, Game

1 vs. Oakland	Oct. 20, 1968
1 vs. Houston	Sept. 10, 1978
1 at Tampa Bay	Dec. 16, 1979
2 5 times; Last at Denver	Dec. 30, 2012

Most Penalty First Downs, Season				
34	2013			
33	1996, 1998			
32	2004, 2015			
30	2000			
29	1966, 1978, 1984, 1986			

Fewest Penalty First Downs, Season

4 1969	
8 1965	

9	1973
10	1999
11	1968, 1972

Most Penalty First Downs, Game

9 vs. L.A. Raiders	Oct. 3, 1993
7 vs. L.A. Raiders	Sept. 17, 1989
7 vs. Seattle	Oct. 17, 1996
6 at Tennessee	Dec. 13, 2004
6 at Oakland	Nov. 7, 2010
5 8 times; Last vs. Denver	Nov. 17, 2013

Fewest Penalty First Downs, Game

0	Many	times:	Last.	at Atlanta	Dec. 4, 2016	

Net Yards Passing and Rushing

Most Net Yards, Season

6,695	2004
6,192	2005
6,000	2002
5,910	2003
5,692	1994

Most Net Yards, Consecutive Seasons

12,887 (6,695, 6,192)	2004-05
12,605 (5,910, 6,695)	2003-04
11,910 (6,000, 5,910)	2002-03
11,673 (5,673, 6,000)	2001-02
11,335 (6,192, 5,143)	2005-06

Fewest Net Yards, Season

	t itet raras, season
2,498	1982 (9 games)
3,536	1973
3,577	1970
3,828	1974
3,936	1977

Most Net Yards, Game (All 500+)

614 at Denv	er	Oct. 23, 1966
590 vs. India	anapolis	Oct. 31, 2004
566 vs. Detr	oit	Oct. 14, 1990
552 at Seatt	:le	Nov. 24, 2002
551 vs. Buff	alo	Sept. 30, 1962
546 at Wash	nington	Sept. 30, 2001
542 at Hous	ton	Oct. 24, 1965
540 vs. Atla	nta	Oct. 24, 2004
537 at San [Diego	Dec. 11, 1983
537 vs. Cinc	innati	Jan. 1, 2006
524 at Denv	er	Jan. 3, 2010
521 vs. Detr	oit	Dec. 14, 2003
520 vs. Den	ver	Nov. 1, 1964
513 at Oakla	and	Nov. 5, 2000
512 vs. Seat	tle	Dec. 27, 1987
510 vs. Hou	ston	Nov. 28, 1965
510 at New	Orleans	Sept. 23, 2012
508 at Cinci	nnati	Sept. 28, 1969
507 vs. India	anapolis	Dec. 23, 2012
506 vs. San	Diego	Oct. 14, 1984
504 at New	Orleans	Sept. 8, 1985
504 at N.Y. J	ets	Oct. 6, 2002
503 at Seatt	:le	Nov. 28, 2010
502 at Buffa	lo	Oct. 3, 1976
500 at Oakla	and	Dec. 5, 2004

Fewest Net Yards, Game

62 vs.	Oaklan	nd	Nov. 8.	1963

67	at San Diego	Dec. 12, 2010
80	at Tampa Bay	Dec. 16, 1979
104	at Buffalo	Oct. 29, 1973
106	at Oakland	Dec. 8, 1973

Most Net Yards, Both Teams, Game

1,095	KC (590) vs. Indianapolis (505)	Oct. 31, 2004
1,086	KC (552) at Seattle (534)	Nov. 24, 2002
1,036	KC (524) at Denver (512)	Jan. 3, 2010
1,013	KC (537) at San Diego (476)	Dec. 11, 1983
986	KC (513) at Oakland (473)	Nov. 5, 2000

Fewest Net Yards, Both Teams, Game

323 KC (178) at N.Y. Jets (145)	Nov. 7, 1971
335 KC (244) vs. Houston (91)	Oct. 12, 1969
338 KC (62) vs. Oakland (276)	Nov. 8, 1963

Most Games, 400 or More Net Yards, Season

9	2004
7	2005, 2010
6	1994, 2000, 2002
5	1969, 2001, 2003
4	1960, 1961, 1962, 1976, 1983, 1997, 2016
3	1964, 1965, 1966, 1967, 1974, 1981, 1989,1990, 1991, 2009, 2011, 2012

Most Consecutive Games, 400 or More Net Yards

5	2004
4	1976, 2005
3	1974, 2000, 2010

Most Games, 300 or More Net Yards

15	2004
14	2005
13	2002
12	1989, 1995, 1999, 2003, 2010, 2013, 2015
11	1966, 1983, 1991, 1996, 2016
10	1964, 1968, 1981, 1984, 1993, 1994, 2000, 2001, 2014

Most Consecutive Games, 300 or More Net Yards

	st consecutive cumes, see or riore net rands
16	2004-05
13	2001-02
11	2005
10	1966-67, 1989, 2003
8	2010
7	1981, 1991

Most Plays, Season

ויוטסניו	riays,	Jeason			
1,098	1994				
1,089	2004				
1,074	1983				
1,063	2010				
1,059	1995				
1 059	2005				

Fewest Plays, Season

	573	1982 (9 games)	
	775	1970	
	831	1968	
	833	1965	
	836	1971	

Most Plays, Game

92	at New Orleans	Sept. 23, 2012
91	at Cincinnati	Sept. 3, 1978
86	vs. N.Y. Giants	Nov. 3, 1974
86	vs. Seattle	Sept. 28, 1997
85	at Jacksonville	Nov. 9, 1997

84 vs. Denver	Oct. 24, 1976
84 at San Diego	Nov. 12, 1978

Fewest Plays, Game

38 at Oakland	Dec. 12, 1970
38 at Tampa Bay	Dec. 16, 1979
41 at San Diego	Oct. 7, 1962
41 at San Diego	Dec. 12, 2010
42 at Oakland	Dec. 8, 1973
44 at Detroit	Nov. 25, 1971
44 at New England	Oct. 11, 1998
44 at Baltimore	Sept. 13, 2009

Rushing

Mos	t Rushing A	ttempts,	Season	
663	1978			
610	1981			
569	1979			
559	1989			
556	2010			
552	1980			

Most Rushing Attempts, Consecutive Seasons

1,232	(663,	569)	1978-79	
1,162	(552,	610)	1980-81	
1,121	(569,	552)	1979-80	
1,089	(456,	663)	1977-78	
1,063	(559,	504)	1989-90	

Fewest Rushing Attempts, Season

269	1982 (9 games)	
379	2008	
383	2000, 2007	
387	1983	
400	1963	

Most Rushing Attempts, Game

69 at Cincinnati	Sept. 3, 1978
60 vs. Oakland	Oct. 20, 1968
57 vs. Seattle	Nov. 5, 1989

Fewest Rushing Attempts, Game

3	
9 at Oakland	Nov. 5, 2000
10 vs. Jacksonville	Oct. 7, 2007
10 at Oakland	Dec. 16, 2012
11 at New England	Oct. 11, 1998
12 at Oakland	Dec. 8, 1973
12 at Denver	Oct. 27, 1996
13 vs. Buffalo	Nov. 23, 2008
14 at San Diego	Sept. 29, 1963
14 vs. Pittsburgh	Nov. 10, 1985
14 at L.A. Raiders	Dec. 6, 1992
14 at Jacksonville	Nov. 8, 2009

Most Rushing Attempts, Both Teams, Game

102 KC (52) at San Diego (50)	Nov. 12, 1978 (OT)
100 KC (41) vs. Denver (59)	Sept. 24, 1978

Fewest Rushing Attempts, Both Teams, Game

37 KC (21)	vs. Houston (16)	Dec. 16	, 1990
40 KC (17)	at Buffalo (23)	Dec. 12	. 1965

Most Games, 40 or More Rushing Attempts, Season

9	1978		
8	1973, 1981		
7	1968		
6	1962, 1969, 1989		
5	1976, 1979, 1980, 199	7, 2010	

Most Games, 30 or More Rushing Attempts, Season

14	1978	
13	1981	
12	1971, 1975, 1980	
11	1969, 1989, 1990, 2005, 2006	
10	1968, 1972, 1973, 1974, 1979, 1995, 1999, 2010	

Most Consecutive Games, 40 or More Rushing Attempts

4	1968,	1978	
3	1962	1973	1996

Most Consecutive Games, 30 or More Rushing

ALL	empts
15	1980-81
8	1975, 1977-78
7	1972, 1978, 1978-79
6	1970, 1980, 1989, 1999

Most Rushing Yards, Season

		_					
2,986	1978						
2,633	1981						
2,627	2010						
2,407	1962						
2,395	2012						

Most Rushing Yards, Home, Season

1,488	1981					
1,468	1962					
1,463	2010					
1,436	1978					
1,390	1961					

Most Rushing Yards Per Game, Season

213.3 (2,986 in 16 games)	1978	
171.9 (2,407 in 14 games)	1962	
164.6 (2,633 in 16 games)	1981	
164.2 (2,627 in 16 games)	2010	
162.4 (2,274 in 14 games)	1966	

Most Rushing Yards Per Game, Home, Season

		9		-,	
209.7	(1,468	in 7 games	5)	1962	
198.6	(1,390	in 7 games	s)	1961	
186.0	(1,488	in 8 games	5)	1981	
182.9	(1,463	in 8 games	5)	2010	
179.5	(1,436	in 8 games	s)	1978	

Most Rushing Yards, Consecutive Seasons

5,302 (2,986, 2,316)	1978-79	
4,829 (1,843, 2,986)	1977-78	
4,671 (2,289, 2,382)	2004-05	
4,590 (2,183, 2,407)	1961-62	

Fewest Rushing Yards, Season

rewest Rushing Tarus, Season							
943	1982 (9 games)						
1,248	2007						
1,254	1983						
1,465	2000						
1,468	1986						

Fewest Rushing Yards Per Game, Season

78.0 (1,248 in 16 games)	2007
78.4 (1,254 in 16 games)	1983
91.6 (1,465 in 16 games)	2000
91.8 (1,468 in 16 games)	1986
92.9 (1,486 in 16 games)	1985

Most Rushing Yards, Game (All 300+)

398	vs. Houston	Oct. 1, 1961
380	at Denver	Oct. 23, 1966
352	vs. Indianapolis	Dec. 23, 2012
320	vs. Buffalo	Sept. 30, 1962
317	at Denver	Jan. 3, 2010
313	vs. Cincinnati	Oct. 26, 1969
310	vs. Detroit	Oct. 14, 1990
302	at Houston	Oct. 24, 1965

Fewest Rushing Yards, Game

· circsi masimig raras, came					
0 vs. Denver	Dec. 19, 1965				
10 vs. Jacksonville	Oct. 7, 2007				
10 at Oakland	Dec. 16, 2012				
14 at New England	Oct. 11, 1998				
16 at Denver	Dec. 9, 2007				
17 at Boston	Nov. 18, 1960				
17 at L.A. Raiders	Dec. 6, 1992				

Most Games, 200 or More Rushing Yards

8	1978					
6	2010					
5	1962					
4	1968, 1979, 1981,	2002				
3	1961, 1967, 1991,	2001,	2004,	2012		
2	1960, 1963, 1965,	1966,	1969,	1970,	1975,	
2	1989, 1996, 1997.	2005.	2006			

Most Rushing Yards, Both Teams, Game

519 Kansas City (168) vs. Cleveland (351)	Dec. 20, 2009
502 Texans (398) vs. Houston (104)	Oct. 1, 1961
502 Texans (284) vs. Oakland (218)	Nov. 26, 1961
479 Kansas City (251) vs. Detroit (228)	Nov. 23, 1975

Fewest Rushing Yards, Both Teams, Game

75	KC (20) at Houston	(55)	Sept. 29, 1974
105	KC (27) vs. Boston	(78)	Nov. 17, 1968
111	Dallas Texans (108) at SD (3)	Nov. 19, 1961
111	KC (48) at San Dieg	ю (63)	Oct. 13, 1985

Most 10+ Yard Rushes, Season (Since 1990)

73	2002	
72	2010	
67	2005	
64	2012	
63	2001	

Most 10+ Yard Rushes, Game (Since 1990)

Mos	t 10+ Yard Rushes, Game (Since 1	990)
11	at Oakland	Dec. 9, 2001
	(10 Holmes, 1 Cloud)	
10	at Seattle	Nov. 24, 2002
	(9 Holmes, 1 Morton)	
10	vs. Buffalo	Oct. 31, 2010
	(7 Charles, 3 Jones)	
9	vs. Detroit	Oct. 14, 1990
	(5 Word, 3 Okoye, 1 McNair)	
9	vs. Denver	Dec. 17, 2000
	(5 Richardson, 2 Grbac, 1 Alexander, 1 Moreau)	
9	vs. Atlanta	Oct. 24, 2004
	(6 Holmes, 3 Blaylock, 1 Hall)	
9	vs. Indianapolis	Oct. 31, 2004
	(6 Holmes, 2 Morton, 1 Johnson)	
9	vs. Indianapolis	Dec. 23, 2012
	(4 Charles, 4 Hillis, 1 McCluster)	

Highest Rushing Average, Season

5.18 1966

5.15 2002

5.03	1962			
4.97	1961			
4.79	2012			

Lowest Rushing Average, Season

3.24	1983			
3.26	2007			
3.39	1980			
3.40	1986			
3.43	1992			

Most Rushing Touchdowns, Season

32 2003 31 2004
31 2004
26 2002, 2005
24 1960
23 1961

Most Rushing Touchdowns, Consecutive Seasons

*63 (32, 31)	2003-04	
58 (26, 32)	2002-03	
57 (31, 26)	2004-05	
47 (24, 23)	1960-61	
44 (23, 21)	1961-62	
	*NFL RECORD	

Fewest Rushing Touchdowns, Season

3	3 1982 (9 games)	
5	5 2011	
6	5 1972, 2007	
7	7 1987	
8	3 1988, 2009	

Most Rushing Touchdowns, Game

*8 vs. Atlanta	Oct. 24, 2004
5 at Denver	Oct. 23, 1966
4 14 times; Last vs. Detroit	Nov. 1, 2015

* NFL RECORD

Most Rushing Touchdowns, Both Teams, Game

	- · · · · · ·
8 Kansas City (8) vs. Atlanta (0)	Oct. 24, 2004
7 Texans (4) vs. Boston (3)	Sept. 8, 1962
7 Kansas City (4) at Denver (3)	Oct. 10, 1965

Passing

-	
High	est Passer Rating, Season
97.1	1962
96.4	1968
95.4	2015
94.9	1990, 2004
93 5	2002

Lowest Passer Rating, Season

		٠,	
52.7	1961		
52.9	1977		
54.0	1979		
55.2	1974		
59.3	1978		

Most Passes Attempted, Season

14103	rasses Attempted, Season
641	1983
615	1994
593	1984
582	2000
563	2007

Most Passes Attempted, Consecutive Seasons

1,234 (641, 593)	1983-84

1,146 (615, 531)	1994-95
1,110 (582, 528)	2000-01
1,105 (490, 615)	1993-94
1,104 (593, 511)	1984-85
1,104 (563, 541)	2007-08

Fewest Passes Attempted, Season

		•	
264	1982 (9 games)		
270	1968		
289	1970		
313	1973		
322	1962		

Most Passes Attempted, Game

59 at Dallas	Nov. 20, 1983
55 at San Diego	Oct. 9, 1994
55 at Miami	Dec. 12, 1994
54 at Denver	Nov. 16, 1986
54 at Denver	Oct. 17, 1994
54 at San Diego	Sept. 29, 1996
54 vs. San Diego	Nov. 24, 1996

Fewest Passes Attempted, Game

3 vs. Oakland	Oct. 20, 1968
6 at Oakland	Dec. 13, 1969
10 vs. Denver	Sept. 24, 1978

Most Passes Attempted, Both Teams, Game

100 KC (46) vs. Tampa Bay (54)	Oct. 28, 1964
95 KC (54) at San Diego (41)	Sept. 29, 1996
90 KC (59) at Dallas (31)	Nov. 20, 1983
90 KC (41) at San Diego (49)	Dec. 11, 1983

Fewest Passes Attempted, Both Teams, Game

26 KC (6) at Oakland (20)	Dec. 13, 1969
26 KC (13) at Tampa Bay (13)	Dec. 16, 1979
27 KC (14) vs. Houston (13)	Sept. 10. 1978

Most Passes Completed, Season

370	2004				
369	1983				
366	1994				
365	2016				
342	2000				

Most Passes Completed, Consecutive Seasons

709 (339, 370)	2003-04
687 (370, 317)	2004-05
675 (310, 365)	2015-16
674 (369, 305)	1983-84
666 (366, 300)	1994-95
654 (310, 344)	2015-16
653 (287, 366)	1993-94

Fewest Passes Completed, Season

145	1982 (9 games)
154	1970
156	1968

Most Passes Completed, Game

most rasses completed, dame		
3	9 at Oakland	Nov. 5, 2000
3	7 at San Diego	Oct. 9, 1994
3	4 at Denver	Oct. 17, 1994
3	4 at Denver	Dec. 7, 2003
3	4 vs. San Diego	Sept. 11, 2016
3	3 at Dallas	Nov. 20, 1983
3	3 at Miami	Dec. 12, 1994
3	3 at San Diego	Jan. 2, 2005
3	3 at Detroit	Dec. 23, 2007

Fewest Passes Completed, Game

2 vs. Oakland	Oct. 20, 1968
2 at Oakland	Dec. 13, 1969
5 7 times: Last at Seattle	Dec. 17, 1978

Most Passes Completed, Both Teams, Game

62 Kansas City (31) at San Diego (31)	Dec. 11, 1983
59 Kansas City (34) vs. San Diego (25)	Sept. 11, 2016
57 Kansas City (31) at San Diego (26)	Oct. 30, 2005
56 Kansas City (33) at Denver (23)	Nov. 14, 2010
55 Kansas City (23) vs. San Diego (32)	Oct. 14, 1984
55 Kansas City (26) vs. Tampa Bay (29)	Oct. 28, 1984

Fewest Passes Completed, Both Teams, Game

11 Kansas City (10) vs. San Diego (1)	Sept. 20, 1998
12 Kansas City (7) at Tampa Bay (5)	Dec. 16, 1979
13 Kansas City (2) at Oakland (11)	Dec. 13, 1969
13 Kansas City (8) vs. Boston (5)	Oct. 11, 1970

Most 20+ Yard Completions, Season (Since 1990)

60	2004
59	2000
55	2003
53	2001
51	2005

Most 20+ Yard Completions, Game (Since 1990)

9 vs. St. Louis	Oct. 22, 2000
(6 Grbac, 2 Moon, 1 Morris)	
9 at Denver (9 Cassel)	Nov. 14, 2010
7 at L.A. Raiders (7 Krieg)	Dec. 6, 1992
7 at San Diego (7 Gannon)	Nov. 22, 1998
7 at Oakland (7 Grbac)	Nov. 5, 2000
7 at Arizona (7 Green)	Oct. 21, 2001
7 vs. Indianapolis (7 Green)	Oct. 31, 2004

Most Passing Yards, Season

		,		
4,406	2004			
4,341	1983			
4,149	2000			
3,981	2003			
3,960	1994			

Most Passing Yards, Consecutive Seasons

8,553 (4,684, 3,869)	1983-84	
8,387 (3,981, 4,406)	2003-04	
8,271 (4,408, 3,863)	2000-01	
8,216 (4,406, 3,810)	2004-05	
7,817 (3,409, 4,408)	1999-00	

Fewest Passing Yards, Season

1,555	1982 (9 games)
1,660	1979
1,719	1970

Most Gross Passing Yards, Game (All 400+)

	Came (Am Too)
504 at Oakland	Nov. 5, 2000
469 at Denver	Nov. 14, 2010
435 vs. Denver	Nov. 1, 1964
432 at Dallas	Nov. 20, 1983
412 vs. Denver	Dec. 19, 1965
411 at San Diego	Dec. 11, 1983
400 at Green Bay	Oct. 12, 2003

Most Net Passing Yards, Game

474 at Oakland	Nov. 5, 2000
433 at Denver	Nov 14 2010

406 at San Diego	Dec. 11, 1983
400 at Green Bay	Oct. 12, 2003
395 at New Orleans	Sept. 8, 1985

Fewest Gross Passing Yards, Game

16	vs. Oakland	Oct. 20, 1968
39	vs. Houston	Nov. 15, 1981
42	at Seattle	Sept. 30, 1979
44	at Denver	Oct. 8, 1961
46	at Tampa Bay	Dec. 16, 1979

Fewest Net Passing Yards, Game

-22 vs. Oakland	Nov. 8, 1963
15 at Seattle	Sept. 30, 1979
16 vs. Oakland	Oct. 20, 1968
18 at Denver	Oct. 4, 1970
19 at San Diego	Dec. 12, 2010

Most Net Passing Yards, Both Teams, Game

859	Kansas C	ity (387)	vs. IND (472)	Oct. 31, 2004
782	Kansas C	ity (406)	at San Diego (376)	Dec. 11, 1983
732	Kansas C	ity (433)	at Denver (299)	Nov. 14, 2010
716	Kansas C	ity (474)	at Oakland (242)	Nov. 5, 2000
698	Kansas C	ity (229)	at Oakland (469)	Nov. 3, 1968

Fewest Passing Yards, Both Teams, Game

67 Kansas City (22) at Tampa Bay (45)	Dec. 16, 1979
81 Kansas City (34) vs. Houston (47)	Sept. 10, 1978

Most Individual 100-Yard Receiving Games, Season

14	2000, 2004
11	1964
8	1966, 1983
7	1987, 2003, 2006, 2007, 2016
6	1961, 1968, 1988, 2002, 2005, 2008

Most Consecutive Individual 100-Yard Receiving Games, Season

7	2000
6	2004
4	1964, 2016
3	1966, 1984, 1992, 1994, 2005, 2007, 2010
2	1961, 1962, 1963, 1965, 1968, 1969, 1980, 1982,
	1983, 1985, 1987, 1988, 1989, 1998, 1999, 2001,
	2006, 2007, 2008, 2011

Most Times Sacked, Season

57	1980	
55	2007	
53	1975	

Fewest Times Sacked, Season

19	1994
21	1978, 1991, 1995, 2003
22	1990

Most Times Sacked, Game

10 vs. Baltimore	Nov. 2, 1980
9 vs. San Diego	Dec. 2, 2007
8 at Pittsburgh	Dec. 5, 1982
8 vs. L.A. Raiders	Dec. 12, 1982

Most Times Sacked, Both Teams, Game

	•	
13 Kansas City (2)	vs. Cleveland (11)) Sept. 30, 1984
13 Kansas City (6)	vs. Houston (7)	Sept 21 1986

Most Consecutive Games Without Allowing A Sack

3 1988, 2000

Most Consecutive Seasons Leading League, Completion Percentage

*4 1966-69 *NFL RECORD

Highest Completion Percentage, Season

66.85	546-365	2016
65.95	561-370	2004
65.54	473-310	2015
63.25	536-339	2003
62.52	507-317	2005
61.22	470-287	2002
60.99	546-333	2013

Lowest Completion Percentage, Season

44.36	(399-177)	1961	
48.05	(435-209)	1960	
48.90	(409-200)	1965	
49.33	(521-257)	1986	
50.38	(395-199)	1965	

Most Passing Touchdowns, Season

			,		
2	1964				
1	1966				
0	1963				
9	1983, 2000				
	1 0	2 1964 1 1966 0 1963	2 1964 1 1966	1 1966 0 1963	2 1964 11 1966 10 1963

Fewest Passing Touchdowns, Season

7	1978, 1979
8	2012
0	1973, 1982 (9 games)
1	1974, 1977
L3	1981, 2011
	8 .0 .1

Most Passing Touchdowns, Game

6 vs. Denver	Nov. 1, 1964
5 7 times; Last at Oakland	Dec. 15, 2013

Most Passing Touchdowns, Both Teams, Game

9 Kansas City (4) at Denver (5)	Nov. 14, 2010
8 Kansas City (6) vs. Denver (2)	Nov. 1, 1964
8 Kansas City (4) at San Diego (4)	Dec. 11, 1983
8 Kansas City (3) vs. IND (5)	Oct. 31, 2004

Most Passes Had Intercepted, Season

Most rasses mad intercepted, Season		
27	1961	
26	1977	
25	1974	

Fewest Passes Had Intercepted, Season

rewest Passes nad intercepted, Season		
5	1990	
6	2014	
7	2015	
8	1982 (9 games), 2010, 2016	
9	2013	
10	1993, 1994, 1997, 2005	

Most Passes Had Intercepted, Game

7 vs. Pittsburgh	Oct. 13, 1974	
6 at Seattle	Nov. 4, 1984	
6 vs. L.A. Raiders	Oct. 20, 1985	

Most Passes Had Intercepted, Both Teams, Game

9 Kansas City (3	3) vs. Miami (6)	Nov. 13, 1966
8 8 times		

Last; Kansas City (2) at Oakland (6) Oct. 23, 2011

Most Seasons Leading League (Average Distance)

*6 1968, 1971-73, 1979, 1984

*NFL RECORD

Most Consecutive Seasons Leading League

3 1971-73

Most Punts. Season

1.103	t i unts, scason
104	1999
99	1986
98	1984

Fewest Punts, Season

38	1982 (9 games)
54	1962
55	2004
57	1991

Most Punts, Game

11 at N.Y. Jets	Sept. 18, 1965
11 vs. Baltimore	Sept. 2, 1979
11 at San Francisco	Nov. 17, 1985
11 at Cleveland	Nov. 19, 1989
11 vs. San Diego	Nov. 13, 1994
11 at Chicago	Dec. 4, 2011
10 vs. Denver	Oct. 6, 1974
10 at Oakland	Oct. 5, 1980
10 at N.Y. Jets	Oct. 2, 1988
10 at San Diego	Nov. 26, 2000
10 at N.Y. Jets	Dec. 30, 2007
10 at Jacksonville	Sept. 8, 2013

Fewest Punts, Game

0 at L.A. Raiders	Dec. 22, 1991
0 vs. Carolina	Dec. 10, 2000

Highest Punting Average Distance, Season

_	_	J		
46.83	(83-3,88)	7)	2012	
45.89	(89-4,08	4)	2011	
45.53	(80-3,64)	2)	1973	
45.33	(89-4,03	4)	2013	
45.26	(65-2.94)	2)	1968	

Lowest Punting Average Distance, Season

36.06 (54-1,947)	1962
37.83 (64-2,422)	2002
38.53 (70-2.697)	1981

Most Punts Had Blocked, Season

2 1974, 1975, 1985, 1999

Most Punts Had Blocked, Game

2 vs. Denver Oct. 27, 1985

Punt Returns

Most Seasons Leading League (Average Return)

6 1960, 1968, 1970, 1979-80, 2003

Most Punt Returns, Season (All 50+)

59	2013
58	1979, 1995, 1999
52	2010

Fewest Punt Returns, Season

15	1982 (9 games)
24	2004
26	1961, 1963, 2008

Most Punt Returns, Game

9	at Oakland	Nov. 15, 2009
8	vs. San Diego	Nov. 10, 1974
8	at St. Louis	Dec. 19, 2010
7	vs. Oakland	Sept. 23, 1979
7	vs. N.Y. Giants	Oct. 21, 1979
7	vs. Detroit	Sept. 26, 1999
7	at Denver	Dec. 5, 1999
7	at Oakland	Oct. 21, 2007
7	at Jacksonville	Sept. 8, 2013
7	at Washington	Dec. 8, 2013

Most Punt Returns, Both Teams, Game

15 Kansas City (6) vs. Baltimore (9) Sept. 2, 1979

Most Punt Return Yards, Season (All 600+)

695	2013
640	1999
612	1979

Fewest Punt Return Yards, Season

126	1972	
129	1982 (9 games)	
150	1971	

Most Punt Return Yards, Game

177 at Washington	Dec. 8, 2013
160 vs. San Diego	Sept. 13, 2010
141 vs. Oakland	Sept. 23, 1979
139 at Denver	Dec. 5, 1999
131 vs. Boston	Dec. 11, 1960

Highest Punt Return Average, Season

16.42 (33-542)	2003
15.03 (33-496)	1960
14.80 (40-592)	2016
14.53 (40-581)	1980
14.52 (31-450)	1968

Lowest Punt Return Average, Season

4.34 (29-126)	1972	
4.69 (32-150)	1971	
6.50 (26-169)	2008	
6.53 (32-209)	2009	

Most Punt Return Touchdowns, Season

2	1968,	1979,	1980,	1992,	1999,	2002,	2003,	2013,
	2016							

1 1960, 1965, 1966, 1987, 1995, 1997, 2006, 2010

Most Punt Return Touchdowns, Game

1 27 times; Last at San Diego Jan. 1, 2017

Most Punt Return Touchdowns, Both Teams, Game

*2 Kansas City (1) at Buffalo (1) Sept. 11, 1966 *NFL RECORD

Kickoff Returns

Most Kickoff Returns, Season

	st kickeri itetariis, scasori
80	2008
77	2009
75	2004
70	1987, 2000
68	2005

Fewest Kickoff Returns, Season

31 1973

34 1982 (9 games)

35	2015
37	1962
38	1968, 1998
39	1992

Most Kickoff Returns, Game

	,	
11 vs. Buffalo	Nov. 23, 2008	
10 vs. Oakland	Nov. 2, 1967	
10 vs. Seattle	Sept. 20, 1987	
9 vs. Pittsburgh	Nov. 10, 1985	

Most Kickoff Return Yards, Season

	Rickon netam rands, season
1,820	2004
1,716	2008
1,666	2009
1,591	2005
1,577	2003

Fewest Kickoff Return Yards, Season

722	1992					
723	1982	(9 ga	mes)			
725	1973					
736	1968					
784	1990					

Most Kickoff Return Yards, Game

251 at Miami	Dec. 12, 1994
245 at San Diego	Oct. 15, 1967
236 vs. Pittsburgh	Nov. 10, 1985

Highest Kickoff Return Average, Season

k	*29.91	(44-1,316)	2013
	27.64	(53-1,465)	1961
	26.59	(41-1,090)	1969
	25.81	(37-955)	1962
		*NFL RECORD	

Lowest Kickoff Return Average, Season

	, c. a.g.c, c. a.g.c
16.52 (56-925)	1988
17.04 (46-784)	1990
17.20 (54-929)	1983

Most Kickoff Return Touchdowns, Season

2 1987, 1995, 2003, 2004, 2013
1 1961, 1963, 1967, 1969, 1986, 1994, 1996, 1997, 2002, 2005, 2009, 2014, 2016

Most Kickoff Return Touchdowns, Game

1 23 times; Last at Denver Nov. 27, 2016

Fumbles

Most Fumbles, Season

42 1980

Fewest Fumbles, Season

*7	2002
13	1982 (9 games), 2003
15	2010
16	2015
17	1995, 1996, 2011
18	2016
19	2001
	*NEL DECORD

*NFL RECORD

Most Fumbles, Game

*10 vs. Houston	Oct. 12, 1969
	*NFL RECORD

Most Fumbles, Both Teams, Game

*14 Kansas City (10) vs. Houston (4) Oct. 12, 1969 *NFL RECORD

Most Fumbles Lost, Season

24 1981, 198721 1965, 1977

Fewest Fumbles Lost, Season

*2 2002 4 1982 (9 games) 6 2003, 2010 8 1967, 1991, 2008, 2015 9 1992, 1999, 2001, 2016 *NFL RECORD

Most Fumbles Lost, Game

6 vs. Houston Oct. 12, 1969

Most Turnovers, Season

47 1977 46 1981 41 1965, 1987, 1989 40 1964

Fewest Turnovers, Season

*12	1982 (9 games)
14	2010
15	2002, 2015
17	2014, 2016
18	2003, 2013
19	1990
	*NFL RECORD

Most Turnovers, Game

9 vs. Buffalo	Oct. 17, 1965
9 vs. Pittsburgh	Oct. 13, 1974
8 vs. San Diego	Sept. 20, 1981

Most Turnovers, Both Teams, Game

16 Kansas City (7) vs. Houston (9) Oct. 12, 1969

Penalties

Fewest Penalties, Season

43 1982 (9 games) 52 1963 56 1964 61 1966

Most Penalties. Season

1.1036 1	Cilaiti	C3, 5CC	.50			
*158	1998					
127	1994					
126	1999					
122	1993,	1996				
			*NFL R	ECORD		

Fewest Penalties, Game

*0 vs. Buffalo	Oct. 2, 1966
0 vs. Oakland	Dec. 8, 1974

* - Playoff Game ** - Super Bowl

1 24 times; Last at San Diego Dec. 29, 2013 *NFL RECORD

Most Penalties, Game

17 at Seattle	Nov. 8, 1998	
15 vs. San Diego	Sept. 20, 1998	
14 at Atlanta	Sept. 18, 1994	
14 at Denver	Oct. 17. 1994	

Fewest Penalties, Both Teams, Game

1 Kansas City (0) vs. Buffalo (1) Oct. 2, 1966

Most Penalties, Both Teams, Game

30 Kansas City (17) at Seattle (13)	Nov. 8, 1998
27 Kansas City (12) at Oakland (15)	Nov. 7, 2010
26 Kansas City (7) vs. San Diego (19)	Oct. 16, 1997
26 Kansas City (11) vs. Oakland (15)	Dec. 24, 2011
25 Kansas City (11) vs. Denver (14)	Sept. 20, 1993
24 Kansas City (13) at L.A. Raiders (11)	Oct. 9, 1983
24 Kansas City (12) vs. L.A. Raiders (12)	Sept. 16, 1984
24 Kansas City (10) vs. L.A. Raiders (14)	Dec. 13, 1987
24 Kansas City (14) at Atlanta (10)	Sept. 18, 1994
24 Kansas City (14) at Denver (10)	Oct. 17, 1994
24 Kansas City (15) vs. San Diego (9)	Sept. 20, 1998
24 Kansas City (10) at Oakland (14)	Oct. 23, 2011
24 Kansas City (9) at Denver (15)	Nov. 27, 2016

Fewest Yards Penalized, Season

	est raids renamed, season
371	1982 (9 games)
515	1974
577	2006
602	2001
604	1964

Most Yards Penalized, Season

*1,304 1998

*NFL Record

Fewest Yards Penalized, Game

0 vs. Buffalo	Oct. 2, 1966
0 vs. Oakland	Dec. 8, 1974
1 vs. San Diego	Dec. 22, 2002
3 vs. Buffalo	Sept. 11, 2011
5 11 times; Last at San Diego	Dec. 29, 2013

Most Yards Penalized, Game

154 vs. Oakland	Nov. 1, 1970
152 at Seattle	Nov. 8, 1998
141 at San Diego	Oct. 25, 1987

Fewest Yards Penalized, Both Teams, Game

10 Kansas City (10) vs. Bos	ton (0) N	ov. 17, 1968
10 Kansas City (0) vs. Oakla	and (10) D	ec. 8, 1974
10 Kansas City (5) at Denve	er (5) D	ec. 7, 2008

Most Yards Penalized, Both Teams, Game

259 KC (141) at San Diego (118)	Oct. 25, 1987
258 KC (126) vs. L.A. Raiders (132)	Sept. 16, 1984

Team Defensive Records



Scoring

Fewest Points Allowed, Season

	est i omits Amorreu, ocuson
170	1968
177	1969
184	1982 (9 games)
192	1973
208	1971

Lowest Scoring Average, Season

12.1 (170 in 14 games)	1968
12.6 (177 in 14 games)	1969
13.7 (192 in 14 games)	1973
14.5 (232 in 16 games)	1997
14.9 (208 in 14 games)	1971

Most Points Allowed, Season

440	2008				
435	2004				
425	2012				
424	2009				

Highest Scoring Average, Season

27.5 (440 in 16	games)	2008	
27.2 (435 in 16	games)	2004	
26.9 (376 in 14	4 games)	1976	
26.6 (425 in 16	games)	2012	
26.5 (424 in 16	games)	2009	

Most Points Allowed, Game

54 vs. Buffalo	Nov. 23, 2008
51 at Seattle	Nov. 27, 1983 (OT)
50 at Buffalo	Oct. 3, 1976
49 at Oakland	Nov. 5, 2000
49 at Denver	Nov. 14, 2010

Most First-Half Points Allowed, Game

35 at San Diego	Oct. 25, 1987
35 at Denver	Nov. 14, 2010
34 vs. Seattle	Dec. 11, 1977
31 Seven times, last at Pittsburgh	Oct. 15, 2006

Fewest First-Half Points Allowed, Season

74	1969
95	1982 (9 games)
97	1965
101	1973
103	1968
	74 95 97 101

Most First-Quarter Points Allowed, Season

כטויו	t First-Quarter	ruillis Alluweu, Jeasuli
101	1998	
95	1976, 2012	
93	2009	
92	1997	
88	1987	

Fewest First-Quarter Points Allowed, Season

	restrict quarter remits rime and a consent
29	1963, 1969
30	1973
32	1970
33	1965, 1966
37	1984

Most First-Quarter Points Allowed, Game

31 at Buffalo	Sept. 13, 1962
22 at Pittsburgh	Oct. 2, 2016
21 at Denver	Nov. 16, 1986
21 at Denver	Nov. 14, 2010
17 vs. Oakland	Nov. 23, 1967
17 at Denver	Oct. 27, 1996
17 vs. Pittsburgh	Sept. 14, 2003
17 at Denver	Sept. 26, 2005
17 vs. San Diego	Sept. 30, 2012

Most Second-Quarter Points Allowed, Season

1-103	t Second-Quarter 1 onits Anowed, Season
152	2004
141	2008
135	1985
133	1999
127	1961, 1984

Fewest Second-Quarter Points Allowed, Season

45	1969
55	1979, 1982 (9 games)
57	1968, 1992
59	1995
64	1965

Most Second-Quarter Points Allowed, Game

28	vs. San Diego	Nov. 15, 1964
28	vs. Oakland	Oct. 16, 1966
28	at Baltimore	Dec. 21, 1980
28	at Seattle	Nov. 4, 1984
28	at Seattle	Sept. 11, 1988
24	at Oakland	Nov. 3, 1968

Most Third-Quarter Points Allowed, Season

106	2008, 2012			
103	2001			
100	2009			
98	1975			
95	2011			

Fewest Third-Quarter Points Allowed, Season

22	1971
29	1995
31	1982 (9 games)
34	1974
35	1973

Most Third-Quarter Points Allowed, Game

28 at Houston	Oct. 24, 1965
22 at Boston	Nov. 18, 1960
21 Nine times; Last at Baltimore	Sept. 13, 2009

Most Fourth-Quarter Points Allowed, Season

Fewest Fourth-Quarter Points Allowed, Season

27	1968
44	1997
54	2013

57 1960, 1962, 1981

Most Fourth-Quarter Points Allowed, Game

24 at New Orleans	Sept. 8, 1985
22 vs. Denver	Nov. 1, 1964
21 12 times; Last at San Diego	Nov. 1, 2012

Most Second-Half Points Allowed, Game

38 at Houston	Oct. 24, 1965
37* at Seattle	Nov. 27, 1983
35 vs. San Diego	Oct. 20, 1963
35 vs. Pittsburgh	Nov. 7, 1976
31 at Miami	Sept. 22, 1985
31 at Miami	Dec. 12, 1994
31 vs. San Diego	Nov. 24, 2013

*Includes three in OT

Fewest Second-Half Points Allowed, Season

67	1968
89	1982 (9 games)
91	1973, 1997
96	1971
101	1972

Fewest Touchdowns Allowed, Season

18	1968				
19	1969				
21	1971				

Most Touchdowns Allowed, Season

53	2004			
51	1976			
49	2008			
48	2009			
47	2012			

Most Touchdowns Allowed, Game

7 at Buffalo	Oct. 3, 1976
7 at Oakland	Nov. 5, 2000
7 at Denver	Nov. 14, 2010
6 16 times; Last at Pittsburgh	Oct. 2, 2016

Most Shutouts, Season

3	1960	
2	1967	1969

Most Consecutive Shutouts

2 1	.960	Dec.	4-11,	1960
-----	------	------	-------	------

М	ost Games Allowed 10 Points or Less, Season
9	1968
7	1969
6	1973, 1979, 1990, 1995

Most Consecutive Games Allowed 10 Points or Less

ے	1900			
3	1960,	1968,	1995,	1997

Largest Opponent Comeback Victories

Opponent	Deficit	Final	Date
21 vs. Tampa Bay	24-3	27-30 (OT)	Nov. 2, 2008
18 vs. Philadelphia	24-6	31-37	Oct. 2, 2005
18 vs. San Diego	21-3	21-22	Dec. 14, 2008
17 at Houston	17-0	36-38	Oct. 24, 1965
17 vs. L.A. Raiders	17-0	17-24	Oct. 5, 1986
17 at Chicago	17-0	27-28	Nov. 13, 1977
17 at San Diego	34-17	37-38	Nov. 22, 1998
17 vs. Oakland	17-0	38-41 (OT)	Jan. 2, 2000

Fewest First Downs Allowed, Season

	cst i list bowiis Allowed, Season
170	1982 (9 games)
181	1969
200	1965
204	1964

Most First Downs Allowed, Season

367	2002
344	1987, 2008
342	2016
336	1985
335	1984

Fewest First Downs Allowed, Game

5 vs. Oakland	Dec. 7, 1997
6 at Boston	Sept. 21, 1969
6 vs. Boston	Oct. 11, 1970
6 at Chicago	Dec. 29, 1990
7 10 times; Last at Washington	Oct. 18, 2009

Most First Downs Allowed, Game

35 vs. San Diego	Oct. 19, 1986
34 at Denver	Nov. 18, 1974
34 at Cleveland	Oct. 30, 1977

Fewest Rushing First Downs Allowed, Season

	west Rushing i hist bowns Anowed, Season
52	1968
53	1969
67	1965

Most Rushing First Downs Allowed, Season

1.103	t Rushing i list bowns Allowed, Season
169	1977
162	1988
149	1975

Fewest Rushing First Downs Allowed, Game

*0 vs. Houston		Dec. 4, 1960
0 vs. Buffalo		Dec. 3, 1967
0 at Denver		Oct. 3, 1971
0 at Oakland		Dec. 3, 1995
0 vs. Oakland		Dec. 7, 1997
0 vs. St. Louis		Dec. 8, 2002
0 vs. N.Y. Jets		Sept. 11, 2005
1 19 times; Last vs.	Oakland	Dec. 24, 2011
	*NFL RECORD	

Most Rushing First Downs Allowed, Game

21 vs. Pittsburgh	Nov. 7, 1976
20 at Oakland	Dec. 28, 2002
19 at Cleveland	Oct. 30, 1977

Fewest Passing First Downs Allowed, Season

92	2 1982 (9 games)	
95	5 1973	
111	1 1969, 1970	

MOS	t Passing First Downs Allowed, Season	
227	2002	
209	2016	
202	2000	
195	2008	
193	2015, 2016	

Fewest Passing First Downs Allowed, Game

	•
*0 at Houston	Oct. 9, 1988
0 vs. San Diego	Sept. 20, 1998

2 8 times; Last at Denver Jan. 1, 2012

*NFL RECORD

Most Passing First Downs Allowed, Game

25	at Denver	Nov. 18, 1974
25	at Denver	Nov. 14, 2010
22	at Cincinnati	Dec. 6, 1987
22	vs. Philadelphia	Oct. 2, 2005

Fewest Penalty First Downs Allowed, Season

9	1982	(9	games)	

11 1964

13 1980

Most Penalty First Downs Allowed, Season

	-
*56 1998	
40 2004	
36 1993	
34 2015	
33 1987	
*NFL RECORD	

Most Penalty First Downs Allowed, Game

7 2 times; Last N.Y. Jets	Dec. 11, 2011
6 9 times; Last at Atlanta	Dec. 4, 2016

Net Yards Allowed Passing and Rushing

Fewest Yards Allowed, Season

2,733	1982 (9 games)
3,163	1969
3,575	1973
3,667	1970
3,749	1965

Most Yards Allowed, Season

6,291	2008				
6,248	2002				
6,211	2009				
6,037	2004				
5,896	2016				

Fewest Yards Allowed, Game

89 vs. Seattle	Dec. 24, 1995
91 vs. Houston	Oct. 12, 1969
93 vs. Oakland	Dec. 7, 1997
100 at Boston	Sept. 21, 1969
105 vs. Boston	Dec. 14, 1963
105 vs. Boston	Oct. 11, 1970

Most Yards Allowed, Game

563 vs. Houston	Dec. 16, 1990
542 at N.Y. Jets	Oct. 2, 1988 (OT)
542 at Tennessee	Dec. 13, 2004
539 at Oakland	Nov. 3, 1968
539 vs. Oakland	Oct. 3, 1977
535 vs. Denver	Dec. 1, 2013

Fewest Plays Allowed, Season

	,,,
556	1982 (9 games)
808	1969
813	1971

Most Plays Allowed, Season

		 ,		
1,159	1984			
1,126	1985			
1,102	1981			

Fewest Plays Allowed, Game

39 vs. Houston	Oct. 22, 1967
39 vs. Oakland	Dec. 7, 1997
40 vs. Cincinnati	Oct. 13, 1968
40 at Boston	Sept. 21, 1969

Most Plays Allowed, Game

97 at N.Y. Jets	Oct. 2, 1988 (OT)
95 vs. San Diego	Oct. 19, 1986
91 vs. Chicago	Nov. 8, 1981

Rushing

Fewest Rushing Attempts Allowed, Season

279	1982 (9 games)		
316	1969		
343	1967		

Most Rushing Attempts Allowed, Season

634	1977	
609	1988	
601	1978	

Fewest Rushing Attempts Allowed, Game

9	at Oakland	Dec. 5, 2004
11	at New Orleans	Sept. 4, 1994
11	at Oakland	Dec. 3, 1995
12	at N.Y. Jets	Nov. 27, 1966
12	at Seattle	Nov. 28, 2010

Most Rushing Attempts Allowed, Game

		•		
65	at Buffalo		Oct. 29, 1973	
62	at Tampa Bay		Dec. 16, 1979	
61	at Oakland		Dec. 8, 1973	
61	vs. Chicago		Nov. 8, 1981	

Fewest Rushing Yards Allowed, Season

980	1960
1,066	1982 (9 games)
1,091	1969

Fewest Rushing Yards Per Game Allowed, Season

	-
70.0 (980 in 14 games)	1960
77.9 (1,091 in 14 games)	1969
82.9 (1,327 in 16 games)	1995

Most Rushing Yards Allowed, Season

2,971	1977					
2,861	1976					
2,712	1975					

Most Rushing Yards Per Game Allowed, Season

211.8 (2,971 in 14 games)	1977
204.4 (2,861 in 14 games)	1976
193.7 (2,712 in 14 games)	1975

Fewest Rushing Yards Allowed, Game

-27 vs. Houston	Dec. 4, 1960
3 at San Diego	Nov. 19, 1961
8 at Oakland	Dec. 3, 1995

Most Rushing Yards Allowed, Game

351 vs. Cleveland	Dec. 20, 2009
332 vs. Tennessee	Oct. 19, 2008
330 vs. Pittsburgh	Nov. 7, 1976
322 at Cleveland	Oct. 30, 1977
300 vs. Oakland	Sept. 14, 2008

Fewest Individual 100-Yard Games Allowed, Season

0 1960, 1969, 1971, 1981, 1995

Most Individual 100-Yard Games Allowed, Season

9 2003

8 1976, 1977, 2007

Fewest Rushing Touchdowns Allowed, Season

4 1968

5 2016

6 1969, 1971

7 1982 (9 games), 1995, 2013, 2015

Most Rushing Touchdowns Allowed, Season

25 2008

24 1975, 1976

23 1977, 1988

Most Rushing Touchdowns Allowed, Game

5 vs. Pittsburgh	Nov. 7, 1976
5 at Denver	Dec. 7, 2003
4 6 times; Last vs Tennessee	Oct. 19, 2008

Passing

Fewest Pass Attempts Allowed, Season

262	1982	(9 games)

324 1973

325 1975

333 1977

Most Pass Attempts Allowed, Season

616	2002	2

607 2015

598 2016

596 1995

592 2013

Fewest Pass Attempts Allowed, Game

Nov. 13, 2011
Nov. 7, 1971
Dec. 8, 1974
Sept. 16, 1973
Dec. 18, 1988

Most Pass Attempts Allowed, Game

65 vs. San Diego	Oct. 19, 1986	
61 vs. Seattle	Sept. 29, 1985	
60 at Oakland	Oct. 5. 1980	

Fewest Pass Completions Allowed, Season

155	1002	(O a	ames)

157 1973

175 1977

186 1972, 1975

195 1970

334 2013

Most Pass Completions Allowed, Season

		completions Anonea, season	
403	2002		
350	2016		
348	2008		
349	2015		

Fewest Pass Completions Allowed, Game

1 vs. San Diego	Sept. 20, 1998
2 vs. Denver	Nov. 13,2011
3 vs. Houston	Oct. 22, 1967
3 at N.Y. Jets	Nov. 7, 1971

3 vs. Oakland	Dec. 8, 1974
4 at San Diego	Nov. 2, 1986
4 at Houston	Oct. 9, 1988

Most Pass Completions Allowed, Game

39 at New England	Sept. 22, 2002
37 vs. San Diego	Dec. 22, 1985
37 vs. San Diego	Oct. 19, 1986
37 vs. New Orleans	Oct. 23, 2016
35 vs. Oakland	Oct. 27, 2002
34 vs. L.A. Raiders	Sept. 12, 1985
34 vs. San Diego	Dec. 14, 2008

Fewest Passing Yards Allowed, Season

Lewes	it rassing raius Anoweu, Season
1,619	1973
1,667	1982 (9 games)
1,942	1973
2.010	1970

Most Passing Yards Allowed, Season

		. a. as Aoca,	- Cu50
4,203	2004		
4,181	2002		
3,988	2015		
3,962	2013		
3,958	2016		

Fewest Passing Yards Allowed, Game

	•
-19 vs. San Diego	Sept. 20, 1998
9 vs. N.Y. Jets	Nov. 7, 1971
12 vs. Oakland	Dec. 8, 1974

Most Passing Yards Allowed, Game

499 vs. Houston	Dec. 16, 1990
472 vs. Indianapolis	Oct. 31, 2004
469 at Oakland	Nov. 3, 1968

Fewest Individual 300-Yard Games Allowed, Season

0 1962, 1970, 1971, 1972, 1973, 1974, 1977, 1978, 1988, 2000

Most Individual 300-Yard Games Allowed, Season

8 2002

Fewest Passing Touchdowns Allowed, Season

10 1969 11 1971, 1973

12 1982 (9 games), 1988

Most Passing Touchdowns Allowed, Season

32 2004 29 2012 27 2002 25 1964, 1976, 1980, 1987, 2000, 2005, 2009, 2013, 2015 24 1999

Most Passing Touchdowns Allowed, Game

5 vs. Indianapolis	Oct. 31, 2004
5 at Denver	Nov. 14, 2010
5 vs. Denver	Dec. 1, 2013
5 at Green Bay	Sept. 28, 2015
5 at Pittsburgh	Oct. 2, 2016
4 16 times; Last at Detroit	Sept. 18, 2011

Sacks

Most Seasons Leading League

4 1960, 1965, 1969, 1990

Most Sacks, Season

60.0	1990		
54.0	1997		
51.0	2000		
50.0	1984, 1992		

Fewest Sacks, Season

CVVC3	t Sacks, Scason
*10.0	2008
15.0	1982 (9 games)
22.0	1976, 2009
23.0	1988
	*NFL RECORD

Most Sacks, Game

11.0 vs. Cleveland	Sept. 30, 1984
10.0 vs. Oakland	Sept. 6, 1998
9.0 at Buffalo	Nov. 2, 1969
9.0 vs. Seattle	Nov. 11, 1990
9.0 vs. Oakland	Oct. 13, 2013

Most Opponents Yards Lost Attempting to Pass, Season

439 1968

Fewest Opponents Yards Lost Attempting to Pass, Season

62 2008

120 1982 (9 games)

137 2009

Interceptions By

Most Consecutive Seasons Leading League

5 1966-70

Most Passes Intercepted By, Season

37 1968

33 1966

32 1960, 1962, 1969

Fewest Passes Intercepted By, Season

7 2012

11 1987

12 1982 (9 games), 1994

Most Passes Intercepted By, Game

7 at San Diego		Dec. 8, 1968
6 8 times: Last vs. No	ew York lets	Sept. 25, 2016

Most Consecutive Games, One or More Interceptions By

23 1967-69

18 1966-67

16 1982-83

Most Yards Returning Interceptions, Season

596 1969

578 1967

567 1986

Fewest Yards Returning Interceptions, Season

119 2012

124 2006

140 1987

Most Yards Returning Interceptions, Game

Plost raids retaining in	ici ceptions, danie	
188 vs. N.Y. Titans	Dec. 17, 1961	
162 at Oakland	Dec. 6, 2015	
142 vs. L.A. Raiders	Oct. 28, 1991	

136 vs. Seattle Dec. 11, 1977

Most Touchdowns Returning Interceptions, Season

6 1992

5 1972, 1974, 1999, 2013

4 1960, 1967, 1986, 1997, 2015, 2016

Most Touchdowns Returning Interceptions, Game

2 vs. N.Y. Titans	Dec. 17, 1961	
2 at Denver	Oct. 1, 1972	
2 at Denver	Dec. 19, 1982	
2 vs. San Diego	Oct. 19, 1986	
2 vs. Denver	Dec. 27, 1992	
2 at Baltimore	Oct. 21, 1999	
2 at Denver	Jan. 3, 2010	
2 at Oakland	Oct. 23, 2011	

Most Touchdowns Returning Interceptions, Both Teams, Game

*4 Kansas City (0) at Seattle (4)	Nov. 4, 1984
3 Kansas City (2) vs. San Diego (1)	Oct. 19, 1986
*NFL RECORD	

Opponents Interceptions

Most Yards, Interception Returns Opponents, Season

688 1984

Most Yards Interception Returns, Opponent, Game

*325 at Seattle Nov. 4, 1984

*NFL RECORD

Most Touchdowns Returning Interceptions Opponents, Season

7 1984

Most Touchdowns Returning Interceptions Opponent, Game

*4 at Seattle Nov. 4, 1984

*NFL RECORD

Punting

Most Opponents Punts, Season

102 1995

98 1999

94 1969

Fewest Opponents Punts, Season

38 1982 (9 games)

50 2008

55 1962

Lowest Opponents Average Distance, Season

37.0 1986, 1990

38.6 1982 (9 games)

38.9 1981

Highest Opponents Average Distance, Season

47.6 2011

46.8 2012

46.6 2013

45.7 2005

45.2 2010

Most Opponents Punts Blocked, Season

6 1990

4 1986

3 1963, 1982

2 1966, 1979, 1980, 1989, 1997, 2001, 2002, 2006

Most Opponents Punts Blocked, Game

3 vs. Denver Dec. 8, 1963
2 at Seattle Sept. 30, 1979
2 vs. Cleveland Sept. 30, 1990

Punt Returns

Most Opponents Punt Returns, Season

60 1984 55 1974, 1976 54 1983

Most Opponents Punt Returns, Game

9 at Cincinnati Nov. 24, 1974

Fewest Punt Return Yards Allowed, Season

157 2016 170 2015 179 2005 190 1991 219 1962 220 1968

Most Punt Return Yards Allowed, Season

702 1977634 1974572 1986

Most Punt Return Yards Allowed, Game

170 at San Diego Sept. 26, 1965

Lowest Punt Return Average Allowed, Season

5.23 (30-157)	2016
6.37 (46-293)	1981
6.43 (49-315)	1979
6.47 (38-246)	2013

Highest Punt Returns Average Allowed, Season

15.36 (22-338) (9 games)	1982
14.93 (29-433)	1965
14.04 (50-702)	1977

Most Punt Returns Touchdowns Allowed, Season

2 1982, 1990, 2004, 2012

Kickoff Returns

Fewest Opponents Kickoff Returns, Season

25 201127 2012

35 2016

40 1973

42 1982 (9 games)

43 1972, 2013

Most Opponents Kickoff Returns, Season

88 2002

87 2003

85 2004

84 1966

Fewest Kickoff Return Yards Allowed, Season

605 2011

690 2012

794 1982 (9 games)

843 2016

958 1977

Most Kickoff Return Yards Allowed, Season

2,053 2005 2,045 1966 2,043 2003 1,908 2004 1,880 2002

Most Kickoff Return Yards Allowed, Game

289 at Denver Sept. 7, 1963 278 vs. Cleveland Dec. 20, 2009

Lowest Kickoff Return Average Allowed, Season

	-
17.17 (81-1,391)	1990
18.00 (71-1,278)	1986
18.80 (64-1,203)	1992

Highest Kickoff Return Average Allowed, Season

	_	•
25.78 (40-1,031)	1973	
25.56 (27-690)	2012	
25.37 (54-1,370)	1974	

Most Kickoff Return Touchdowns Allowed, Season

2 19882 1989

2 2009

Blocked Field Goals

Most Blocked Field Goals, Season

6 19605 1966

4 1962, 1965, 1973

3 1963, 1967, 1996

2 1982 (9 games), 1986, 1992, 1993, 2003

Most Blocked Field Goals, Game

3	at San Diego	Oct. 15, 1967
2	vs. Buffalo	Dec. 18, 1960
2	at Oakland	Nov. 3, 1963
2	at Oakland	Sept. 18, 1966
2	at San Diego	Oct. 15, 1967
2	at Green Bay	Oct. 4, 1973
2	at San Diego	Oct. 17, 1993
2	at San Diego	Nov. 30, 2003

Fumbles

Fewest Opponents Fumbles, Season

16 1971

18 1984, 2011

19 2000, 2012, 2015

Fewest Opponents Fumbles Recovered, Season

6 2011, 2012

7 1971, 2015

8 1966, 2004, 2007

9 2010

10 1982 (9 games), 1996

Most Opponents Fumbles, Season

42 1981

40 1975

39 1977

Most Opponents Fumbles Recovered, Season

26 1994

25 1990

23 1977

Turnovers

Fewest Opponents Turnovers, Season		
13	2012	
21	2004	
22	1982 (9 games), 2007	
23	2010	
26	2001, 2011	

Most Opponents Turnovers, Season

21	1983		
49	1962.	1968.	1986

Most Opponents Turnovers, Game

O ve Houston	Oct. 28, 1962
9 vs. Houston	UCT. 28. 19b2

9 vs. Houston	Oct. 12, 1969
9 vs. St. Louis	Oct. 2. 1983

Best Turnover Ratio, Season

26 (45 takes/19 gives)	1990
22 (49 takes/27 gives)	1968
21 (45 takes/21 gives)	1999
18 (49 takes/31 gives)	1962
18 (39 takes/21 gives)	1992
18 (36 takes/18 gives)	2013

Worst Turnover Ratio, Season

-24 (13 takes/37 gives)	2012
-13 (28 takes/41 gives)	1987
-11 (22 takes/33 gives)	2007
-8 (33 takes/41 gives)	1965
-8 (33 takes/41 gives)	1989

Opponent Records



Sample Color Pass (All 80+)				
S8 Mark Hermann, San Diego Dec. 22, 1985			5 John Elway, Denver	Dec. 14, 1985
56 Kylc Orton, Denver 58 Kik Channon, Oakland Oct. 27, 2002 54 Steve DeBerg, Tampa Bay Oct. 28, 1994 54 Tom Brady, New England Sept. 22, 2002 52 Jim Plunkett, Oakland Oct. 5, 1990 Oct. 20, 2002 59 Brian Griese, Denver Oct. 20, 2002 79 Pass Completions (All 30+) 39 Tom Brady, New England Sept. 22, 2002 37 Mark Hermann, San Diego Dec. 22, 1995 37 Torew Bress, New Orleans Oct. 27, 2002 38 Rich Gannon, Oakland Oct. 27, 2002 39 In Plunkett, Oakland Sept. 12, 1995 39 Torew Bress, New Orleans Oct. 27, 2002 31 Mark Hermann, San Diego Dec. 14, 2008 32 Den Roethilsberger, Pittsburgh Dec. 14, 2008 32 Den Roethilsberger, Pittsburgh Dan Fangk, Tampa Bay Nov. 22, 2009 31 Dense Koar, Oakland Dec. 6, 2015 30 Dan Fous, San Diego Oct. 14, 1994 30 Torny Romo, Dallas Sept. 15, 2013 Passage Yards (All 400+) Passage Yards (All 300) Passage Yards (All 400+) Passage Yards (All 300) Passage Yards (All 400+)	•			
55 Rich Gannon, Oakland				
54 Steve DeBerg, Tampa Bay Oct. 28, 1984 54 Tom Brady, New England Sept. 22, 2002 52 Jim Plunkett, Oakland Oct. 5, 1980 Oct. 20, 2002 Oct. 20,	_	•		
54 Tom Brady, New England Cot. 5, 1980				
10 10 10 10 10 10 10 10				·
Pass Completions (All 30+)		-		
Pass Completions (All 30+) 39 Tom Birady, New England Sept. 22, 2002 37 Mark Hermann, San Diego Dec. 22, 1995 37 Drew Brees, New Orleans Oct. 23, 2016 38 Nich Gannon, Oakland Sept. 22, 2002 38 Nich Gannon, Oakland Sept. 12, 1995 39 Tome Brees, New Orleans Oct. 27, 2002 31 Jim Plunkert, Oakland Sept. 12, 1995 32 Hip Plunkert, Oakland Sept. 12, 1995 33 Drew Bledsoe, New England Dec. 4, 2000 33 Drew Bledsoe, New England Dec. 4, 2000 33 Drew Bledsoe, New England Dec. 4, 2000 33 Donovan McNabb, Philadelphia Oct. 2, 2005 32 Jay Cutter, Denver Dec. 7, 2008 32 Jay Cutter, Denver Dec. 7, 2008 32 Exple Orton, Denver Jan. 3, 2010 31 Mirc Buiger, St. Louis Nov. 5, 2006 32 Rich Gannon, Oakland Sept. 9, 2001 31 Rich Gannon, Oakland Sept. 9, 2001 31 Marc Buiger, St. Louis Nov. 5, 2006 32 Bern Roethilsberger, Pittsburgh Sept. 18, 2004 31 Derek Carr, Oakland Dec. 6, 2015 30 Dan Fouts, San Diego Oct. 14, 1984 30 Tony Romo, Dallas Sept. 15, 2013 47 Peyton Manning, Indianapolis Oct. 31, 2004 485 Charley Johnson, Denver Nov. 18, 1974 486 Billy Volek, Tennessee Dec. 13, 2004 413 Pete Beathard, Houston Dec. 1, 2013 426 Billy Volek, Tennessee Dec. 1, 2013 5 Aaron Rodgers, Green Bay Sept. 22, 2002 5 Peyton Manning, Denver Dec. 1, 2013 5 Aaron Rodgers, Green Bay Sept. 28, 2015 5 Ben Roethlisberger, Pittsburgh Oct. 2, 2166 5 Beabe Parilli, Boston Dec. 1, 1963 5 Marty Domres, San Diego Dec. 18, 1968 6 Ryan Fitzpark, N.Y. Jets Sept. 25, 2016 6 George Blanda, Houston Oct. 4, 1964 9 Pete Beathard, Houston Oct. 1, 1964 9 Pete Beathard, Houston Oct. 2, 1965 9 Sept. 18, 1969 Oct. 14, 1963 9 Peter Beathard, Houston Oct. 2, 1965 9 Sept. 18, 1969 Oct. 14, 1963 9 Peter Beathard, Houston Oct. 2, 1965 9 Sept. 18, 1969 Oct. 14, 1963 19 Drew Beanhard, Houston Oct. 2, 1965 19 Drew Beanhard,	-		·	·
Pass Completions (All 30+) Sept. 22, 2002 37 Mark Hermann, San Diego Dec. 22, 1895 37 Drew Brees, New Orleans Oct. 23, 2016 35 Rich Gannon, Oakland Oct. 27, 2002 34 Jim Plunkett, Oakland Sept. 12, 1995 34 Philip Rivers, San Diego Dec. 14, 2008 33 Denovan McNabp, Philadelphia Dec. 4, 2000 33 Donovan McNabp, Philadelphia Dec. 7, 2008 32 Ben Roethlisberger, Pittsburgh Dec. 7, 2008 32 Ben Roethlisberger, Pittsburgh Nov. 22, 2009 32 Kyle Orton, Denver Jan. 3, 2010 31 Mich Gannon, Oakland Sept. 27, 1981 31 Rich Gannon, Oakland Sept. 27, 1981 31 Marc Bulger, St. Louis Nov. 5, 2006 31 Jeff Garcia, Tampa Bay Nov. 2, 2008 30 Dan Fouts, San Diego Oct. 14, 1984 30 Tony Romo, Dallas Sept. 15, 2013 30 Tony Romo, Dallas Sept. 15, 2013 272 Peyton Manning, Indianapolis Oct. 31, 2004 413 Pete Beathard, Houston Dec. 13, 2004 427 Peyton Manning, Indianapolis Oct. 31, 2004 428 Petyton Manning, Denver	50 Brian Griese, Denver	Oct. 20, 2002	•	
39 Tom Brady, New England Sept. 22, 2002 37 Mark Hermann, San Diego Dec. 22, 1985 37 Drew Brees, New Orleans Oct. 27, 2002 35 Rich Gannon, Oakland Sept. 12, 1985 36 Jim Plunkett, Oakland Sept. 12, 1985 37 Drew Brees, New Orleans Oct. 27, 2002 38 Jim Plunkett, Oakland Sept. 12, 1985 39 Drew Bredsoe, New England Oct. 4, 2008 31 Drew Bredsoe, New England Oct. 2, 2005 32 Jay Cutter, Denver Dec. 7, 2008 32 Jay Cutter, Denver Dec. 7, 2008 32 Jay Cutter, Denver Dec. 7, 2008 33 Jim Zom, Seattle Sept. 27, 1981 31 Jim Zom, Seattle Sept. 27, 1981 31 Rich Gannon, Oakland Sept. 9, 2001 31 Rich Gannon, Oakland Sept. 9, 2001 31 Rich Gannon, Oakland Sept. 9, 2001 32 Jay Cutter, Denver Sept. 19, 2001 32 Jay Cutter, Denver Sept. 19, 2001 32 Jay Cutter, Denver Sept. 19, 2001 32 Jim Zom, Seattle Sept. 19, 2001 32 Jim Zom, Seattle Sept. 19, 2001 32 Jay Cutter, Denver Sept. 9, 2001 32 Jay Cutter, Denver Sept. 9, 2001 32 Jay Cutter, Denver Sept. 9, 2001 33 Jim Zom, Seattle Sept. 19, 2001 34 Marc Bulger, St. Louis Nov. 5, 2006 35 Receiving Yards (All 200+) 35 Marc Bulger, St. Louis Nov. 5, 2006 36 Dan Fouts, San Diego Oct. 14, 1984 30 Tony Romo, Dallas Sept. 9, 2008 30 Tony Romo, Dallas Sept. 15, 2013 30 Tony Romo, Dallas Sept. 15, 2014 31 Jim Zom, San Diego Oct. 14, 1984 32 Jay Cutter Sept. 20, 2002 33 Jay Bay Carrier Sept. 20, 2002 34 Sept. 18, 2004 Sept. 20, 2002 35 Sept. 18, 2004 Sept. 20, 2002 36 Sept. 20, 2004 Sept. 20, 2004 37 Sept. 20, 2004 Sept. 20, 2004 38 Sept. 20, 2004 Sept. 20, 2004 39 Sept. 20, 2005 Sept.	Page Completions (All 2011)		•	
37 Mark Hermann, San Diego Dec. 22, 1985 Pass Receptions 37 Drew Brees, New Orleans Oct. 23, 2016 16 Troy Brown, New England Sept. 22, 2002 34 Jim Plunkett, Oakland Oct. 27, 2002 14 Kellen Winslow, San Diego Dec. 11, 1983 34 Philip Rivers, San Diego Dec. 14, 2008 13 Joe Washington, Baltimore Jan. 3, 2010 33 Donovan McNabb, Philadelphia Dec. 4, 2008 13 Tim Brown, Oakland Oct. 27, 2002 32 Jay Cutler, Denver Dec. 7, 2008 13 Tim Brown, Oakland Oct. 27, 2002 32 Exple Orton, Denver Jan. 3, 2010 3 Steven Jackson, St. Louis Nov. 5, 2006 31 Rich Gannon, Oakland Sept. 27, 1991 250 Miles Austin, Dallas Oct. 11, 2009 31 Jerf Garcia, Tampa Bay Nov. 5, 2006 233 Drew Bennett, Tennessee Dec. 16, 1990 31 Derek Carr, Oakland Dec. 6, 2015 214 Shannon Sharpe, Denver Oct. 20, 2002 30 Tony Romo, Dallas Sept. 15, 2013 203 Don Maynard, N.Y. Jets Sept. 15, 1968 Passing Yards (All 400+) Dec. 16, 1990 4 Eric Decker, Denver Dec. 1, 2013 427 Eyeton Manning, Indianapolis Oct. 13, 20	_	Sont 22 2002	80 S. Wyche to B. Trumpy	Sept. 28, 1969
37 Drew Brees, New Orleans Oct. 23, 2016 38 Rich Gannon, Oakland Oct. 27, 2002 34 Jim Plunkett, Oakland Sept. 12, 1985 34 Philip Rivers, San Diego Dec. 14, 2008 34 Philip Rivers, San Diego Dec. 14, 2008 33 Drew Bledsoe, New England Oct. 2, 2005 33 Drew Bledsoe, New England Oct. 2, 2005 33 Drew Bledsoe, New England Oct. 2, 2005 32 Ben Roethlisberger, Pittsburgh Oct. 2, 2009 32 Eyle Orton, Denver Dec. 3, 2010 31 Jim Zorn, Seattle Sept. 27, 1981 31 Marc Bulger, St. Louis Nov. 5, 2006 32 Ben Roethlisberger, St. Louis Nov. 5, 2006 31 Jerf Garcia, Tampa Bay Nov. 2, 2008 31 Derek Carr. Oakland Dec. 6, 2015 30 Dan Fouts, San Diego Oct. 14, 1984 30 Tony Romo, Dallas Sept. 15, 2013 30 Tony Romo, Dallas Sept. 15, 2013 30 Tony Romo, Dallas Sept. 15, 2013 31 Ry Garcia, Tampa Bay Oct. 14, 1984 32 Toruchdown Receptions Agricultural Sept. 27, 1981 32 Toruchdown Receptions Agricultural Sept. 28, 2015 33 Drew Blead, Houston Dec. 16, 1990 34 Petro Bandan, Houston Dec. 16, 1990 35 Passing Yards (All 400+) 36 Peyton Manning, Indianapolis Oct. 31, 2004 36 Billy Volek, Tennessee Dec. 13, 2004 37 Petro Manning, Indianapolis Oct. 31, 2004 38 Petro Bandan, Houston Dec. 6, 1998 39 Derek Beathard, Houston Oct. 24, 1965 30 Peyton Manning, Denver Dec. 6, 1998 30 Feyton Manning, Lonever Dec. 1, 2013 30 Perek Garcia, Tampa Bay Dec. 11, 1983 31 Drew Receptions Oct. 24, 1965 32 Relem Winslow, San Diego Oct. 1, 1993 33 Drew Bledson, Perver Dec. 1, 2013 34 Petro Banda, Houston Oct. 24, 1965 35 Peyton Manning, Lonever Dec. 1, 2013 36 Perver Manning, Denver Dec. 1, 2013 37 Perver Banda, Houston Oct. 2, 2016 38 Petro Manning, Lonever Dec. 1, 2013 39 Petro Banda, Houston Oct. 2, 2016 30 Petro Manning, Lonever Dec. 1, 2013 30 Petro Banda, Houston Oct. 2, 2016 31 Petro Banda, Houston Oct. 2, 2016 32 Petro Manning, Lonever Dec. 1, 1963 33 Petro Banda, Houston Oct. 2, 201		·	Bara Barantiana	
35 Rich Gannon, Oakland Sept. 12, 1985 34 Jim Plunkett, Oakland Sept. 12, 1985 34 Jim Plunkett, Oakland Sept. 12, 1985 35 Piew Biedsoe, New England Dec. 14, 2008 36 Drow Biedsoe, New England Dec. 2, 20005 37 Drow Biedsoe, New England Dec. 2, 20005 38 Donovan McNabb, Philadelphia Sept. 2, 1979 39 Drow Biedsoe, New England Dec. 2, 20005 30 Janovan McNabb, Philadelphia Sept. 2, 1979 30 Ben Roethlisberger, Pittsburgh Nov. 22, 2009 32 Kyle Orton, Denver Jan. 3, 2010 31 Jim Zorn, Seattle Sept. 27, 1981 31 Rich Gannon, Oakland Sept. 9, 2001 31 Marc Bulger, St. Louis Nov. 5, 2006 31 Marc Bulger, St. Louis Nov. 2, 2008 31 Derek Carr, Oakland Dec. 6, 2015 31 Derek Carr, Oakland Dec. 6, 2015 30 Dan Fouts, San Diego Oct. 14, 1984 31 Drony Romo, Dallas Sept. 15, 2013 30 Tony Romo, Dallas Sept. 15, 2013 30 Tony Romo, Delusco Dec. 16, 1990 427 Peyton Manning, Indianapolis Oct. 31, 2004 431 Pete Beathard, Houston Sept. 29, 2002 403 Peyton Manning, Denver Dec. 1, 2013 400 John Elway, Denver Dec. 1, 2013 5 Aeron Rodgers, Green Bay Sept. 28, 2015 5 Peyton Manning, Indianapolis Oct. 24, 1965 5 Peyton Manning, Indianapolis Oct. 24, 1965 5 Peyton Manning, Indianapolis Oct. 28, 1962 Forum Manura, Indianapolis Oct. 28, 1968 Forum Manura, Indianapolis Oct. 28, 1962 Forum Manura, Denver Dec. 1, 2013 5 Aeron Rodgers, Green Bay Sept. 28, 2015 5 Ben Roethlisberger, Pittsburgh Oct. 22, 1969 5 Babe Parilli, Boston Dec. 16, 1990 5 Alan Pastrana, Denver Dec. 16, 1990 5 Alan Pastrana, Denver Dec. 16, 1990 5 Marty Domres, San Diego Nov. 26, 1978 5 Marty Domres, S	_		•	Cont 22 2002
34 Jim Plunkett, Oakland Sept. 12, 1985 14 Jabar Gaffney, Denver Jan. 3, 2010 31 Philip Rivers, San Diego Dec. 14, 2008 13 Jew Washington, Baltimore Sept. 12, 1979 33 Drew Biedsoe, New England Dec. 4, 2000 13 Tim Brown, Oakland Oct. 27, 2002 13 Tim Brown, Oakland Oct. 17, 2002 13 Tim Brown, Oakland Oct. 17, 2002 13 Tim Brown, Oakland Oct. 17, 2002 13 Tim Brown, Oakland Oct. 18, 2004 Oct. 18, 2004 Oct. 18, 2004 Oct. 19, 2001 Oct. 20, 2002 Oct. 20, 2002 Oct. 20, 2004 Oct. 20, 2005 Oct. 20, 2004 Oct. 20, 2005 Oct. 20, 2				•
34 Philip Rivers, San Diego Dec. 14, 2008 13 Joe Washington, Baltimore Sept. 2, 1979 33 Drow Bledsoe, New England Dec. 4, 2000 13 Terrance Mathis, Atlanta Sept. 18, 1994 32 Jay Cutler, Denver Dec. 7, 2008 13 Tim Brown, Oakland Oct. 27, 2002 32 Jay Cutler, Denver Jan. 3, 2010 Receiving Yards (All 200+) 31 Jim Zorn, Seattle Sept. 27, 1981 250 Miles Austin, Dallas Oct. 11, 2009 31 Rich Gannon, Oakland Sept. 9, 2001 245 Haywood Jeffires, Houston Dec. 16, 1990 31 Jeff Garcia, Tampa Bay Nov. 2, 2008 232 Lance Alworth, San Diego Dec. 16, 1990 31 Derek Carr, Oakland Dec. 6, 2015 214 Shannon Sharpe, Denver Oct. 20, 1963 30 Tony Romo, Dallas Sept. 15, 2013 203 Don Maynard, N.Y. Jets Sept. 15, 1968 Passing Yards (All 400+) Touchdown Receptions Touchdown Receptions 445 Charley Johnson, Denver Nov. 18, 1974 3 Role Chardler, Buffalo Oct. 31, 2004 431 Kyle Orton, Denver Dec. 16, 1990 3 Shellen Winslow, San Diego Dec. 11, 1983 432 Lyden Manning, Indianapolis	·			
33 Drew Bledsoe, New England Dec. 4, 2000 13 Terrance Mathis, Atlanta Sept. 18, 1994 33 Donovan McNabb, Philadelphia Oct. 2, 2005 13 Tim Brown, Oakland Oct. 27, 2006 32 Ben Roethlisberger, Pittsburgh Nov. 22, 2009 32 Eyle Otton, Denver Dec. 7, 2008 13 Steven Jackson, St. Louis Nov. 5, 2006 31 Jim Zorn, Seattle Sept. 27, 1981 Sept. 28, 2001 31 Jim Zorn, Seattle Sept. 27, 1981 Sept. 28, 2001 Sept. 27, 1981 Sept. 28, 2001 Sept. 27, 1981 Sept. 28, 2001 Sept. 27, 1981 Sept. 28, 2006 Sept. 29, 2001 Sept. 27, 1981 Sept. 28, 2006 Sept. 27, 1981 Sept. 28, 2006 Sept. 28, 2006 Sept. 28, 2015 Sept. 28, 2016 Sept. 29, 2016 Sept. 28, 2015 Sept. 28, 2016 Sept. 29, 2016 Sept. 28, 2015 Sept. 28, 2016 Sept. 29, 201	-	·		•
33 Donovan McNabb, Philadelphia Oct. 2, 2005 32 Jay Cutler, Denver Dec. 7, 2008 32 Jay Cutler, Denver Dec. 7, 2008 32 Ben Roethlisberger, Pittsburgh 32 Kyle Orton, Denver Jan. 3, 2010 33 Ijm Zorn, Seattle Sept. 27, 1981 31 Jim Zorn, Seattle Sept. 27, 1981 31 Jeff Garcia, Tampa Bay Nov. 2, 2008 31 Derek Carr, Oakland Dec. 6, 2015 31 Derek Carr, Oakland Dec. 6, 2015 31 Dan Fouts, San Diego Oct. 14, 1984 30 Dan Fouts, San Diego Oct. 14, 1984 30 Tony Romo, Dallas Sept. 15, 2013 30 Dan Fouts, San Diego Oct. 14, 1984 30 Tony Romo, Dallas Sept. 15, 2013 30 Dan Fouts, San Diego Oct. 14, 1984 401 Tony Romo, Dallas Sept. 15, 2013 30 Dan Maynard, N.Y. Jets Sept. 15, 1968 Passing Yards (All 400+) 527 Warren Moon, Houston Dec. 16, 1990 472 Peyton Manning, Indianapolis Oct. 31, 2004 485 Charley Johnson, Denver Jan. 3, 2010 486 Billy Volek, Tennessee Dec. 13, 2004 413 Pete Beathard, Houston Sept. 9, 1968 410 Tom Brady, New England Sept. 22, 2002 403 Peyton Manning, Denver Dec. 1, 2013 400 John Elway, Denver Dec. 6, 1998 Touchdown Passes 5 George Blanda, Houston Oct. 24, 1965 5 Ben Roethlisberger, Pittsburgh Oct. 2, 2016 5 George Blanda, Houston Oct. 28, 1962 5 John Hadl, San Diego Dec. 14, 1963 5 George Blanda, Houston Oct. 28, 1962 5 Babe Parilli, Boston Dec. 14, 1963 5 George Blanda, Houston Oct. 28, 1962 5 John Hadl, San Diego Nov. 26, 1978 5 James Harris, San Diego Nov. 26, 1978				
32 Bar Roethlisberger, Pittsburgh Nov. 22, 2009		·		
Nov. 22, 2009 32 kyle Orton, Denver Jan. 3, 2010 31 jim Zorn, Seattle Sept. 27, 1981 250 Miles Austin, Dallas Oct. 11, 2009 245 Haywood Jeffires, Houston Dec. 16, 1990 245 Haywood Jeffires, Houston Dec. 16, 2015 248 Haywood Jeffires, Houston Dec. 16, 2015 248 Jabr Caffrey, Denver Oct. 20, 2002 249 Jabr Caffrey, Denver Dec. 12, 2013 248 Jabr Caffrey, Denver Dec. 12, 2013 249 Jabr Caffrey, Denver Dec. 13, 2010 240 Jabr Caffrey, Denver Dec. 15, 2013 240 Jabr Caffrey, Denver Dec. 15, 2013 245 Jabr Caffrey, Denver Dec. 15, 2014 247 Jabr Caffrey, Denver Dec. 16, 1990 246 Jabr Caffrey, Denver Dec. 17, 2014 247 Jabr Caffrey, Denver Dec. 18, 2004 248 Jabr Caffrey, Denver Dec. 18, 2004 249 Jabr Caffrey, Denver Dec. 18, 2004 249 Jabr Caffrey, Denver Dec. 18, 2004 249 Jabr Caffrey, Denver Dec. 19, 2013 248 Jabr Caffrey, Denver Dec. 19, 2013 248 Jabr Caffrey, Denver Dec. 19, 2013 248 Jabr Caffrey, Denver Dec. 19, 2013 249 Jabr Caffrey, Denver Dec. 19, 2013 24	-		·	
Section Sept. 92, 27, 1981 Sept. 33, 2010 Sept. 92, 2001 245 Haywood Jeffries, Houston Dec. 16, 1990 31 Marc Bulger, St. Louis Nov. 5, 2006 233 Drew Bennett, Tennessee Dec. 13, 2004 31 Jeff Garcia, Tampa Bay Nov. 2, 2008 232 Lance Alworth, San Diego Oct. 20, 1963 31 Derek Carr, Oakland Dec. 6, 2015 214 Shannon Sharpe, Denver Oct. 20, 2002 200 Dan Fouts, San Diego Oct. 14, 1984 203 Don Maynard, N.Y. Jets Sept. 15, 2013 203 Don Maynard, N.Y. Jets Sept. 15, 1968 Sept. 15, 2013 Sept. 15, 2014 Sept. 27, 2015 Sept. 15, 2014 Sept. 27, 2015 Sept. 15, 2015 Sept. 28, 2015 Sept.			13 Steven Jackson, St. Louis	NOV. 5, 2006
31 Jim Zorn, Seattle Sept. 27, 1981 250 Miles Austin, Dallas Dec. 16, 1990 216 Hich Gannon, Oakland Sept. 9, 2001 245 Haywood Jeffires, Houston Dec. 16, 1990 245 Haymood Jeffires, Houston Dec. 16, 1990 246 Jeffires, Denver Dec. 1, 2013 203 Don Maynard, N.Y. Jets Sept. 15, 1968 247 Jeffires, Denver Dec. 1, 2013 203 Don Maynard, N.Y. Jets Sept. 15, 1968 247 Jeffires, Denver Dec. 1, 2013 247 Jeffires, Denver Dec. 1, 2013 248 Jeffires, Denver Dec. 1, 2014 248 Jeffires, Denver Dec. 1, 2015 248 Jeffires, Denver Dec. 1, 2005 248 Jeffires, Denver Dec. 1, 2005 248 Jeffires, Denver Dec. 1, 2005 248 Jeffires, Denver Dec. 2, 2009 Dec. 18, 1988 244 Grep Pruitt, Cleveland Dec. 2, 2009 Dec. 18, 1988 244 Grep Pruitt, Cleveland Dec.		·	Peceiving Vards (All 200±)	
31 Rich Gannon, Oakland Sept. 9, 2001 245 Haywood Jeffries, Houston Dec. 16, 1990 31 Marc Bulger, St. Louis Nov. 5, 2006 233 Drew Bennett, Tennessee Dec. 13, 2004 232 Lance Alworth, San Diego Oct. 20, 1963 232 Lance Alworth, San Diego Oct. 20, 1963 232 Lance Alworth, San Diego Oct. 20, 2002 245 Shannon Sharpe, Denver Oct. 20, 2002 246 Shannon Sharpe, Denver Dec. 20, 2002 247 Shannon Sharpe, Denver Oct. 20, 2002 248 Shannon Sharpe, Denver Jan. 3, 2010 249 Sept. 15, 1968 240 Sept. 15, 2013 241 Shannon Sharpe, Denver Jan. 3, 2010 Dec. 16, 1990 Afficiency Dec. 14, 1963 341 Kyle Orton, Denver Nov. 18, 1974 342 Shannon Sharpe, Denver Dec. 13, 2004 345 Charlety Johnson, Denver Jan. 3, 2010 35 Shannon Sharpe, Denver Dec. 12, 1993 36 Shannon Sharpe, Denver Dec. 12, 1993 36 Shannon Sharpe, Denver Dec. 13, 2004 37 Shannon Sharpe, Denver Dec. 14, 1983 37 Shannon Sharpe, Denver Dec. 14, 1983 36 Shannon Sharpe, Denver Dec. 14, 1963 36 Antonio Gates, San Diego Oct. 20, 2005 37 Shannon Sharpe, Denver Dec. 14, 1963 36 Shannon Sharpe, Denver Dec. 14, 1965 37 Shannon Sharpe, Denver Dec. 14, 1965 37 Shannon Sharpe, Denver Dec. 14, 1965 38 Peyton Manning, Denver Dec. 1, 2013 38 Shannon Sharpe, Denver Dec. 14, 1975 39 Marion Butts, San Diego Oct. 20, 2009 29 Sept. 28, 2015 29 Shannon Sharpe, Denver Dec. 17, 1989 29 Sept. 28, 2015 29 Shannon Sharpe, Denver Dec. 17, 1989 29 Sept. 28, 2015 29 Shannon Sharpe, Denver Dec. 17, 1989 29 Sept. 28, 2015 29 Shannon Sharpe, Denver Dec. 17, 1989 29 Sept. 28, 2015 29 Shannon Sharpe, Denver Dec. 17, 1989 29 Sept. 28, 2015 29 Shannon Sharpe, Denver Dec. 17, 1989 29 Sept. 28, 2015 29 Shannon Sharpe, Denver Dec. 17, 1989 29 Sept. 28, 2015 29 Shannon Sharpe, Denver Dec. 17, 2005 29 Shannon Sharpe, Denver Dec. 17, 2005 29 Shannon Sharpe, Denver Dec. 18, 1988 29 Sept. 28, 2015 29 Shannon Sharpe, Denver Dec. 18, 1988	,			Oct 11 2000
31 Marc Bulger, St. Louis		·	•	
31 Jeff Garcia, Tampa Bay Nov. 2, 2008 232 Lance Alworth, San Diego Oct. 20, 1963 31 Derek Carr, Oakland Dec. 6, 2015 214 Shannon Sharpe, Denver Jan. 3, 2010 30 Tony Romo, Dallas Sept. 15, 2013 203 Don Maynard, N.Y. Jets Sept. 15, 1968 Passing Yards (All 400+) Touchdown Receptions 4 Eric Decker, Denver Dec. 1, 2013 A72 Peyton Manning, Indianapolis Oct. 31, 2004 3 Bob Chandler, Buffalo Oct. 3, 1976 445 Charley Johnson, Denver Nov. 18, 1974 3 Kellen Winslow, San Diego Dec. 11, 1983 431 Kyle Orton, Denver Jan. 3, 2010 3 Shannon Sharpe, Denver Dec. 12, 1993 426 Billy Volek, Tennessee Dec. 13, 2004 3 Drew Bennett, Tennessee Dec. 13, 2004 3 Drew Bennett, Tennessee Dec. 13, 2004 3 Drew Bennett, Tennessee Dec. 13, 2004 3 Peyton Manning, Denver Dec. 1, 2013 403 Peyton Manning, Denver Dec. 6, 1998 Dec. 6, 1998 Dec. 14, 1965 5 Peyton Manning, Denver Dec. 1, 2013 39 Ricky Bell, Tampa Bay Dec. 16, 1979 5 Aaron Rodgers, Green Bay Sept. 28, 2015 286 Jerome Harrison, Cleveland Dec. 20, 2009 Dec. 17, 2005 Dec. 18, 1968 214 Greg Pruitt, Cleveland Dec. 14, 1975 Dec. 16, 1962 Dec. 16, 1962 Dec. 16, 1976 Dec. 14, 1963 S George Blanda, Houston Oct. 28, 1962 Dec. 14, 1963 S George Blanda, Houston Oct. 28, 1962 Dec. 14, 1963 S George Blanda, Houston Oct. 28, 1962 Dec. 14, 1963 S George Blanda, Houston Oct. 24, 1964 Dec. 14, 1975 Dec. 14, 1963 S George Blanda, Houston Oct. 14, 1964 S Greg Pruitt, Cleveland Dec. 14, 1975 S Marty Domres, San Diego Nov. 9, 1969 S Pete Beathard, Houston Oct. 1969 S Pete Beathard, Houston Oct. 1970 S Greg Pruitt, Denver Oct. 1970 Oc		·		·
31 Derek Carr, Oakland Dec. 6, 2015 214 Shannon Sharpe, Denver Jan. 3, 2010 30 Dan Fouts, San Diego Oct. 14, 1984 213 Jabar Gaffney, Denver Jan. 3, 2010 203 Don Maynard, N.Y. Jets Sept. 15, 1968	5 .			
213 Jabar Gaffney, Denver Jan. 3, 2010				
Passing Yards (All 400+) Touchdown Receptions	·		-	
Passing Yards (All 400+) 527 Warren Moon, Houston Dec. 16, 1990 4 Eric Decker, Denver Dec. 1, 2013 3 Bob Chandler, Buffalo Oct. 3, 1976 445 Charley Johnson, Denver Nov. 18, 1974 3 Kellen Winslow, San Diego Dec. 11, 1983 3 Shannon Sharpe, Denver Dec. 12, 1993 2 Shannon Sharpe, Denver Dec. 13, 2004 3 Drew Bennett, Tennessee Dec. 13, 2004 3 Drew Bennett, Tennessee Dec. 13, 2004 3 Drew Bennett, Tennessee Dec. 13, 2004 3 Antonio Gates, San Diego Oct. 30, 2005 3 Antonio Gates, San Diego Oct. 30, 2005 3 Antonio Gates, San Diego Oct. 30, 2005 3 Randall Cobb, Green Bay Sept. 28, 2015 Oct. 29, 1973 39 O.J. Simpson, Buffalo Oct. 29, 1973 39 O.J. Simpson, Buffalo Oct. 29, 1973 39 Marion Butts, San Diego Dec. 17, 1989 Oct. 31, 2004 Septon Manning, Indianapolis Oct. 31, 2004 Septon Manning, Denver Dec. 1, 2013 Sept. 28, 2015 Oct. 29, 1973 Oct. 31, 2004 Septon Manning, Denver Dec. 1, 2013 Septon Manning, Denver Dec. 1, 2013 Oct. 29, 1973 Oct. 29, 1973 Oct. 29, 1973 Oct. 29, 1973 Oct. 29, 1974 Oct. 29, 1975 Oct. 29, 1975 Oct. 29, 1975 Oct. 29, 1975 Oct. 29, 1976 Oct. 29, 1976 Oct. 29, 1979 Oct. 31, 2004 O			-	•
527 Warren Moon, Houston Dec. 16, 1990 4 Eric Decker, Denver Dec. 1, 2013 472 Peyton Manning, Indianapolis Oct. 31, 2004 3 Bob Chandler, Buffalo Oct. 3, 1976 445 Charley Johnson, Denver Nov. 18, 1974 3 Kellen Winslow, San Diego Dec. 11, 1983 431 Kyle Orton, Denver Jan. 3, 2010 3 Shannon Sharpe, Denver Dec. 12, 1993 426 Billy Volek, Tennessee Dec. 13, 2004 3 Drew Bennett, Tennessee Dec. 12, 1993 410 Tom Brady, New England Sept. 22, 2002 3 Randall Cobb, Green Bay Sept. 28, 2015 400 John Elway, Denver Dec. 6, 1998 Rushing Attempts 400 John Elway, Denver Dec. 6, 1998 Rushing Attempts 5 George Blanda, Houston Oct. 24, 1965 39 Marion Butts, San Diego Dec. 16, 1979 5 Peyton Manning, Indianapolis Oct. 31, 2004 Rushing Yards (All 200+) Dec. 17, 1989 5 Peyton Manning, Denver Dec. 1, 2013 Rushing Yards (All 200+) Dec. 17, 1989 5 Peyton Manning, Denver Dec. 1, 2013 Pushing Yards (All 200+) Dec. 17, 1989 5 Ben Roethlisberger, Pittsburgh Oct. 2, 2016 220 Tiki Barber, N.Y. Giants	30 Tony Normo, Danas	Зерс. 13, 2013	203 Don Mayhara, W.T. Jees	Эсрг. 13, 1300
527 Warren Moon, Houston Dec. 16, 1990 4 Eric Decker, Denver Dec. 1, 2013 472 Peyton Manning, Indianapolis Oct. 31, 2004 3 Bob Chandler, Buffalo Oct. 3, 1976 445 Charley Johnson, Denver Nov. 18, 1974 3 Kellen Winslow, San Diego Dec. 11, 1983 431 Kyle Orton, Denver Jan. 3, 2010 3 Shannon Sharpe, Denver Dec. 12, 1993 426 Billy Volek, Tennessee Dec. 13, 2004 3 Drew Bennett, Tennessee Dec. 12, 1993 410 Tom Brady, New England Sept. 22, 2002 3 Randall Cobb, Green Bay Sept. 28, 2015 400 John Elway, Denver Dec. 6, 1998 Rushing Attempts Sept. 28, 2015 5 George Blanda, Houston Oct. 24, 1965 39 Ricky Bell, Tampa Bay Dec. 16, 1979 5 Peyton Manning, Indianapolis Oct. 31, 2004 Parking Yards (All 200+) Parking Yards (All 200+) 5 Peyton Manning, Denver Dec. 1, 2013 Parking Yards (All 200+) Parking Yards (All 200+) 5 Peyton Manning, Denver Dec. 1, 2013 Parking Yards (All 200+) Parking Yards (All 200+) 5 Ben Roethlisberger, Pittsburgh Oct. 2, 2016 220 Tiki Barber, N.Y. Giants Dec. 17, 2005	Passing Yards (All 400+)		Touchdown Receptions	
472 Peyton Manning, Indianapolis Oct. 31, 2004 3 Bob Chandler, Buffalo Oct. 3, 1976 445 Charley Johnson, Denver Nov. 18, 1974 3 Kellen Winslow, San Diego Dec. 11, 1983 431 Kyle Orton, Denver Jan. 3, 2010 3 Shannon Sharpe, Denver Dec. 12, 1993 426 Billy Volek, Tennessee Dec. 13, 2004 3 Drew Bennett, Tennessee Dec. 13, 2004 413 Pete Beathard, Houston Sept. 9, 1968 3 Antonio Gates, San Diego Oct. 30, 2005 410 Tom Brady, New England Sept. 22, 2002 3 Randall Cobb, Green Bay Sept. 28, 2015 400 John Elway, Denver Dec. 6, 1998 Rushing Attempts 39 O.J. Simpson, Buffalo Oct. 29, 1973 400 John Elway, Denver Dec. 6, 1998 Rushing Attempts 39 Marion Butts, San Diego Dec. 16, 1979 5 George Blanda, Houston Oct. 24, 1965 39 Marion Butts, San Diego Dec. 17, 1989 5 Peyton Manning, Denver Dec. 1, 2013 Peyton Harrison, Cleveland Dec. 20, 2009 5 Peyton Manning, Denver Dec. 1, 2013 Peyton Harrison, Cleveland Dec. 20, 2009 5 Ben Roethlisberger, Pittsburgh Oct. 2, 2016 220 Tiki Barber, N.Y. Giants		Dec. 16, 1990	•	Dec. 1, 2013
445 Charley Johnson, Denver Nov. 18, 1974 3 Kellen Winslow, San Diego Dec. 11, 1983 431 Kyle Orton, Denver Jan. 3, 2010 3 Shannon Sharpe, Denver Dec. 12, 1993 426 Billy Volek, Tennessee Dec. 13, 2004 3 Drew Bennett, Tennessee Dec. 13, 2004 413 Pete Beathard, Houston Sept. 9, 1968 3 Antonio Gates, San Diego Oct. 30, 2005 410 Tom Brady, New England Sept. 22, 2002 3 Randall Cobb, Green Bay Sept. 28, 2015 403 Peyton Manning, Denver Dec. 6, 1998 Rushing Attempts 39 O.J. Simpson, Buffalo Oct. 29, 1973 39 Ricky Bell, Tampa Bay Dec. 16, 1979 39 Marion Butts, San Diego Dec. 17, 1989 5 Peyton Manning, Indianapolis Oct. 31, 2004 5 Peyton Manning, Denver Dec. 1, 2013 6 Peyton Manning, Denver Dec. 1, 2013 7 Peter Bear Roethlisberger, Pittsburgh Oct. 2, 2016 8 Ben Roethlisberger, Pittsburgh Oct. 2, 2016 10 Jamps Pere Bear R	·		3 Bob Chandler, Buffalo	
431 Kyle Orton, Denver Jan. 3, 2010 3 Shannon Sharpe, Denver Dec. 12, 1993 426 Billy Volek, Tennessee Dec. 13, 2004 3 Drew Bennett, Tennessee Dec. 13, 2004 413 Pete Beathard, Houston Sept. 9, 1968 3 Antonio Gates, San Diego Oct. 30, 2005 410 Tom Brady, New England Sept. 22, 2002 3 Randall Cobb, Green Bay Sept. 28, 2015 400 John Elway, Denver Dec. 1, 2013 Rushing Attempts 5 George Blanda, Houston Oct. 24, 1965 39 O.J. Simpson, Buffalo Oct. 29, 1973 5 Peyton Manning, Indianapolis Oct. 31, 2004 Peyton Manning, Indianapolis Oct. 31, 2004 5 Peyton Manning, Denver Dec. 1, 2013 Pevton Manning, Denver Dec. 1, 2013 5 Aaron Rodgers, Green Bay Sept. 28, 2015 Pes Jeerome Harrison, Cleveland Dec. 20, 2009 5 Ben Roethlisberger, Pittsburgh Oct. 2, 2016 Pes Jeerome Harrison, Cleveland Dec. 20, 2009 1 Interceptions Thrown 217 Gary Anderson, San Diego Dec. 17, 2005 6 Ryan Fitzpatrick, N.Y. Jets Sept. 25, 2016 Sept. 28, 2015 5 Babe Parilli, Boston Dec. 16, 1962 Pes Jeerome Harrison, Cleveland		Nov. 18, 1974		
426 Billy Volek, Tennessee Dec. 13, 2004 3 Drew Bennett, Tennessee Dec. 13, 2004 413 Pete Beathard, Houston Sept. 9, 1968 3 Antonio Gates, San Diego Oct. 30, 2005 410 Tom Brady, New England Sept. 22, 2002 3 Randall Cobb, Green Bay Sept. 28, 2015 400 John Elway, Denver Dec. 6, 1998 Rushing Attempts 400 John Elway, Denver Dec. 6, 1998 Rushing Attempts 39 O.J. Simpson, Buffalo Oct. 29, 1973 39 Ricky Bell, Tampa Bay Dec. 16, 1979 5 George Blanda, Houston Oct. 31, 2004 5 Peyton Manning, Denver Dec. 1, 2013 5 Peyton Manning, Denver Dec. 1, 2013 5 Reorge Blanda, Houston Sept. 28, 2015 5 Ben Roethlisberger, Pittsburgh Oct. 2, 2016 1nterceptions Thrown 217 Gary Anderson, San Diego Dec. 17, 2005 6 Ryan Fitzpatrick, N.Y. Jets Sept. 25, 2016 6 George Blanda, Houston Oct. 28, 1962 5 Babe Parilli, Boston Dec. 14, 1963 5 George Blanda, Houston Oct. 4, 1964 5 Marty Domres, San Diego Doc. 12, 1969 5 Marty Domres, San Di		Jan. 3, 2010	3 Shannon Sharpe, Denver	Dec. 12, 1993
413 Pete Beathard, Houston Sept. 9, 1968 3 Antonio Gates, San Diego Oct. 30, 2005 410 Tom Brady, New England Sept. 22, 2002 3 Randall Cobb, Green Bay Sept. 28, 2015 403 Peyton Manning, Denver Dec. 1, 2013 Rushing Attempts 400 John Elway, Denver Dec. 6, 1998 Rushing Attempts 5 George Blanda, Houston Oct. 24, 1965 39 Ricky Bell, Tampa Bay Dec. 16, 1979 5 George Blanda, Houston Oct. 31, 2004 Peyton Manning, Indianapolis Oct. 31, 2004 5 Peyton Manning, Denver Dec. 1, 2013 Rushing Yards (All 200+) 5 Aaron Rodgers, Green Bay Sept. 28, 2015 286 Jerome Harrison, Cleveland Dec. 20, 2009 5 Ben Roethlisberger, Pittsburgh Oct. 2, 2016 220 Tiki Barber, N.Y. Giants Dec. 17, 2005 1 Interceptions Thrown 217 Gary Anderson, San Diego Dec. 18, 1988 6 John Hadl, San Diego Dec. 8, 1968 214 Greg Pruitt, Cleveland Dec. 14, 1975 5 Babe Parilli, Boston Dec. 16, 1962 Rushing Touchdowns 5 Pete Beathard, Houston Oct. 4, 1964 3 Jon Keyworth, Denver Dec. 7, 2003 5 Marty Domres, San Diego	-		3 Drew Bennett, Tennessee	Dec. 13, 2004
410 Tom Brady, New England 403 Peyton Manning, Denver 400 John Elway, Denver Alexandre Dec. 14, 1989 401 John Blogo Dec. 16, 1989 402 John Blogo Dec. 16, 1980 402 John Blogo Dec. 16, 1980 403 Peyton Manning, Buffalo 404 John Blogo Dec. 16, 1980 404 John Blogo Dec. 16, 1980 405 John Blogo Dec. 16, 1980 406 John Blogo Dec. 16, 1980 407 John Blogo Dec. 17, 1989 408 John Blogo Dec. 17, 1989 408 John Blogo Dec. 17, 1989 409 John Blogo Dec. 17, 1989 409 John Blogo Dec. 17, 1989 400 John Blogo Dec. 17, 1989 400 John Blogo Dec. 17, 1989 401 John Blogo Dec. 17, 1989 401 John Blogo Dec. 17, 1989 402 John Blogo Dec. 17, 1989 403 John Blogo Dec. 17, 1989 404 John Blogo Dec. 17, 1989 405 John Blogo Dec. 18, 1989 407 Gary Anderson, San Diego Dec. 18, 1988 407 Gary Anderson, San Diego Dec. 18, 1988 408 John Blogo Dec. 18, 1988 408 John Blogo Dec. 18, 1988 409 John Blogo Dec. 18, 1989 407 Gary Anderson, San Diego Dec. 18, 1989 408 John Blogo Dec. 18, 1989 408 John Blogo Dec. 18, 1989 409 John Blogo Dec. 19, 1989 409 John Blogo Dec. 19, 1989 400 John Blogo D	-		3 Antonio Gates, San Diego	Oct. 30, 2005
A03 Peyton Manning, Denver Dec. 1, 2013	410 Tom Brady, New England		3 Randall Cobb, Green Bay	Sept. 28, 2015
Rushing Attempts 39 O.J. Simpson, Buffalo Oct. 29, 1973		-		·
Touchdown Passes 39 O.J. Simpson, Buffalo Oct. 29, 1973 5 George Blanda, Houston Oct. 24, 1965 39 Ricky Bell, Tampa Bay Dec. 16, 1979 5 Peyton Manning, Indianapolis Oct. 31, 2004 39 Marion Butts, San Diego Dec. 17, 1989 5 Peyton Manning, Denver Dec. 1, 2013 Rushing Yards (All 200+) 286 Jerome Harrison, Cleveland Dec. 20, 2009 5 Ben Roethlisberger, Pittsburgh Oct. 2, 2016 220 Tiki Barber, N.Y. Giants Dec. 17, 2005 218 Clinton Portis, Denver Dec. 7, 2003 Dec. 18, 1988 6 John Hadl, San Diego Dec. 8, 1968 214 Greg Pruitt, Cleveland Dec. 14, 1975 5 George Blanda, Houston Oct. 28, 1962 207 Curt Warner, Seattle Nov. 27, 1983 (OT) 5 Babe Parilli, Boston Dec. 14, 1963 5 Clinton Portis, Denver Dec. 7, 2003 5 George Blanda, Houston Oct. 4, 1964 3 Jon Keyworth, Denver Dec. 7, 2003 5 Pete Beathard, Houston Oct. 12, 1969 3 Greg Pruitt, Cleveland Dec. 14, 1975 5 Marty Domres, San Diego Nov. 9, 1969 3 Pete Banaszak, Oakland Dec. 21, 1975 5 Alan Pastrana, Denver			Rushing Attempts	
5 George Blanda, Houston Oct. 24, 1965 39 Marion Butts, San Diego Dec. 17, 1989 5 Peyton Manning, Indianapolis Oct. 31, 2004 Rushing Yards (All 200+) Rushing Yards (All 200+) 5 Peyton Manning, Denver Dec. 1, 2013 Rushing Yards (All 200+) 286 Jerome Harrison, Cleveland Dec. 20, 2009 5 Ben Roethlisberger, Pittsburgh Oct. 2, 2016 220 Tiki Barber, N.Y. Giants Dec. 17, 2005 6 John Hadl, San Diego Dec. 8, 1968 217 Gary Anderson, San Diego Dec. 18, 1988 6 Ryan Fitzpatrick, N.Y. Jets Sept. 25, 2016 207 Curt Warner, Seattle Nov. 27, 1983 (OT) 5 George Blanda, Houston Oct. 28, 1962 207 Curt Warner, Seattle Nov. 27, 1983 (OT) 5 George Blanda, Houston Dec. 14, 1963 5 Clinton Portis, Denver Dec. 7, 2003 5 George Blanda, Houston Oct. 4, 1964 3 Jon Keyworth, Denver Dec. 7, 2003 5 George Blanda, Houston Oct. 12, 1969 3 Greg Pruitt, Cleveland Dec. 14, 1975 5 Marty Domres, San Diego Nov. 9, 1969 3 Pete Banaszak, Oakland Dec. 21, 1975 5 James Harris, San Diego Nov. 26, 1978 3 Curt Warner, Seattle Nov.			39 O.J. Simpson, Buffalo	Oct. 29, 1973
5 Peyton Manning, Indianapolis Oct. 31, 2004 5 Peyton Manning, Denver Dec. 1, 2013 5 Aaron Rodgers, Green Bay Sept. 28, 2015 5 Ben Roethlisberger, Pittsburgh Oct. 2, 2016 Interceptions Thrown 220 Tiki Barber, N.Y. Giants Dec. 17, 2005 6 John Hadl, San Diego Dec. 8, 1968 214 Greg Pruitt, Cleveland Dec. 14, 1975 6 Ryan Fitzpatrick, N.Y. Jets Sept. 25, 2016 207 Curt Warner, Seattle Nov. 27, 1983 (OT) 5 George Blanda, Houston Oct. 28, 1962 Rushing Touchdowns Nov. 27, 1983 (OT) 5 George Blanda, Houston Dec. 14, 1963 5 Clinton Portis, Denver Dec. 7, 2003 5 George Blanda, Houston Oct. 4, 1964 3 Jon Keyworth, Denver Dec. 7, 2003 5 Marty Domres, San Diego Nov. 9, 1969 3 Pete Banaszak, Oakland Dec. 14, 1975 5 Alan Pastrana, Denver Dec. 6, 1970 3 Walter Payton, Chicago Nov. 13, 1977 5 Jim Plunkett, Oakland Oct. 5, 1980 3 Marcus Allen, L.A. Raiders Nov. 25, 1990	Touchdown Passes		39 Ricky Bell, Tampa Bay	Dec. 16, 1979
5 Peyton Manning, Denver Dec. 1, 2013 Rushing Yards (All 200+) 5 Aaron Rodgers, Green Bay Sept. 28, 2015 286 Jerome Harrison, Cleveland Dec. 20, 2009 5 Ben Roethlisberger, Pittsburgh Oct. 2, 2016 220 Tiki Barber, N.Y. Giants Dec. 17, 2005 218 Clinton Portis, Denver Dec. 7, 2003 217 Gary Anderson, San Diego Dec. 18, 1988 6 John Hadl, San Diego Dec. 8, 1968 214 Greg Pruitt, Cleveland Dec. 14, 1975 5 George Blanda, Houston Oct. 28, 1962 207 Curt Warner, Seattle Nov. 27, 1983 (OT) 5 George Blanda, Houston Dec. 14, 1963 5 Clinton Portis, Denver Dec. 7, 2003 5 George Blanda, Houston Oct. 4, 1964 3 Jon Keyworth, Denver Dec. 7, 2003 5 Marty Domres, San Diego Nov. 9, 1969 3 Pete Banaszak, Oakland Dec. 14, 1975 5 Alan Pastrana, Denver Dec. 6, 1970 3 Walter Payton, Chicago Nov. 27, 1983 (OT) 5 Jim Plunkett, Oakland Oct. 5, 1980 3 Marcus Allen, L.A. Raiders Nov. 25, 1990	5 George Blanda, Houston	Oct. 24, 1965	39 Marion Butts, San Diego	Dec. 17, 1989
5 Aaron Rodgers, Green Bay 5 Ben Roethlisberger, Pittsburgh Cot. 2, 2016 5 Ben Roethlisberger, Pittsburgh Cot. 2, 2016 Interceptions Thrown 6 John Hadl, San Diego 6 Ryan Fitzpatrick, N.Y. Jets 5 George Blanda, Houston 5 Babe Parilli, Boston 6 George Blanda, Houston 7 George Blanda, Houston 7 George Blanda, Houston 7 George Blanda, Houston 7 George Blanda, Houston 8 George Blanda, Houston 9 Dec. 14, 1963 9 Cet. 14, 1964 9 Pete Beathard, Houston 9 Oct. 12, 1969 9 Morty Domres, San Diego 1 Nov. 9, 1969 9 Alan Pastrana, Denver 1 Dec. 6, 1970 9 James Harris, San Diego 1 Rushing Touchdowns 1 Gree Pruitt, Cleveland 1 Dec. 14, 1975 1 Gary Anderson, San Diego 1 Dec. 18, 1988 1 Dec. 14, 1975 1 James Harris, San Diego 1 Dec. 16, 1962 1 Rushing Touchdowns 1 Cliveland 1 Dec. 14, 1975 1 James Harris, San Diego 1 Nov. 9, 1969 1 Pete Beanszak, Oakland 1 Dec. 14, 1975 1 Marty Domres, San Diego 1 Nov. 26, 1978 2 Curt Warner, Seattle 2 Nov. 27, 1983 (OT) 2 Nov. 26, 1978 3 Marcus Allen, L.A. Raiders 2 Nov. 25, 1990 2 Nov. 25, 1990 2 Nov. 26, 1970 3 Marcus Allen, L.A. Raiders 2 Nov. 25, 1990 2 Nov. 26, 1970 3 Marcus Allen, L.A. Raiders 3 Nov. 25, 1990	5 Peyton Manning, Indianapolis			
5 Ben Roethlisberger, Pittsburgh Oct. 2, 2016 Interceptions Thrown 6 John Hadl, San Diego Dec. 8, 1968 6 Ryan Fitzpatrick, N.Y. Jets Sept. 25, 2016 5 John Hadl, San Diego Dec. 16, 1962 5 John Hadl, San Diego Dec. 16, 1962 5 Babe Parilli, Boston Dec. 14, 1963 5 George Blanda, Houston Oct. 4, 1964 5 Pete Beathard, Houston Oct. 12, 1969 5 Marty Domres, San Diego Nov. 9, 1969 5 Alan Pastrana, Denver Dec. 6, 1970 5 Jim Plunkett, Oakland Oct. 5, 1980 220 Tiki Barber, N.Y. Giants Dec. 17, 2005 218 Clinton Portis, Denver Dec. 18, 1988 2207 Curt Warner, Seattle Nov. 27, 1983 (OT) 5 Curt Warner, Seattle Nov. 27, 1983 (OT) 5 Clinton Portis, Denver Dec. 7, 2003 5 Clinton Portis, Denver Nov. 18, 1974 5 Pete Beathard, Houston Oct. 12, 1969 5 Pete Banaszak, Oakland Dec. 14, 1975 5 Alan Pastrana, Denver Dec. 6, 1970 5 Jim Plunkett, Oakland Oct. 5, 1980 220 Tiki Barber, N.Y. Giants Dec. 17, 2005 218 Clinton Portis, Denver Dec. 14, 1975 Curt Warner, Seattle Nov. 27, 1983 (OT) 5 Jim Plunkett, Oakland Oct. 5, 1980 August Allen, L.A. Raiders Nov. 25, 1990	5 Peyton Manning, Denver	Dec. 1, 2013		
Interceptions Thrown 218 Clinton Portis, Denver 217 Gary Anderson, San Diego Dec. 18, 1988 214 Greg Pruitt, Cleveland Dec. 14, 1975 Event 25, 2016 Dec. 16, 1962 Dec. 14, 1963 Dec. 14, 1963 Dec. 14, 1963 Dec. 14, 1964 Dec. 14, 1964 Dec. 14, 1964 Dec. 14, 1969 Dec. 14, 1975 Dec. 14, 1975 Mov. 18, 1974 Dec. 14, 1975 Mov. 18, 1974 Dec. 14, 1975 Mov. 18, 1975 Mov. 18, 1975 Mov. 1969 Mov. 1969 Dec. 1970 Mov. 1969 Mov. 1969 Mov. 1969 Mov. 1969 Mov. 1976 Mov. 1983 (OT) Dec. 1970 Mov. 26, 1978 Mov. 26, 1978 Mov. 27, 1983 (OT) Mov. 25, 1990	5 Aaron Rodgers, Green Bay	Sept. 28, 2015	286 Jerome Harrison, Cleveland	Dec. 20, 2009
Interceptions Thrown 6 John Hadl, San Diego 6 John Hadl, San Diego 6 Ryan Fitzpatrick, N.Y. Jets 7 Lyans Jets 8 Rushing Touchdowns 6 Clinton Portis, Denver 9 Nov. 18, 1974 9 Jets Banaszak, Oakland 9 Dec. 14, 1975 9 Alan Pastrana, Denver 9 Rushing Touchdowns 9 Clinton Portis, Denver 9 Nov. 18, 1974 9 Agree Banaszak, Oakland 9 Dec. 7, 2003 9 Alan Pastrana, Denver 9 Alan Pastrana, Denver 9 Dec. 6, 1970 9 Alan Pastrana, Denver 9 A	5 Ben Roethlisberger, Pittsburgh	Oct. 2, 2016		
6 John Hadl, San Diego Dec. 8, 1968 214 Greg Pruitt, Cleveland Dec. 14, 1975 6 Ryan Fitzpatrick, N.Y. Jets Sept. 25, 2016 207 Curt Warner, Seattle Nov. 27, 1983 (OT) 5 George Blanda, Houston Oct. 28, 1962 5 John Hadl, San Diego Dec. 16, 1962 Rushing Touchdowns 5 Babe Parilli, Boston Dec. 14, 1963 5 Clinton Portis, Denver Dec. 7, 2003 5 George Blanda, Houston Oct. 4, 1964 3 Jon Keyworth, Denver Nov. 18, 1974 5 Pete Beathard, Houston Oct. 12, 1969 3 Greg Pruitt, Cleveland Dec. 14, 1975 5 Marty Domres, San Diego Nov. 9, 1969 3 Pete Banaszak, Oakland Dec. 21, 1975 5 Alan Pastrana, Denver Dec. 6, 1970 3 Walter Payton, Chicago Nov. 13, 1977 5 James Harris, San Diego Nov. 26, 1978 3 Curt Warner, Seattle Nov. 27, 1983 (OT) 5 Jim Plunkett, Oakland Oct. 5, 1980 3 Marcus Allen, L.A. Raiders Nov. 25, 1990			,	
6 Ryan Fitzpatrick, N.Y. Jets Sept. 25, 2016 207 Curt Warner, Seattle Nov. 27, 1983 (OT) 5 George Blanda, Houston Oct. 28, 1962 5 John Hadl, San Diego Dec. 16, 1962 Rushing Touchdowns 5 Babe Parilli, Boston Dec. 14, 1963 5 Clinton Portis, Denver Dec. 7, 2003 5 George Blanda, Houston Oct. 4, 1964 3 Jon Keyworth, Denver Nov. 18, 1974 5 Pete Beathard, Houston Oct. 12, 1969 3 Greg Pruitt, Cleveland Dec. 14, 1975 5 Marty Domres, San Diego Nov. 9, 1969 3 Pete Banaszak, Oakland Dec. 21, 1975 5 Alan Pastrana, Denver Dec. 6, 1970 3 Walter Payton, Chicago Nov. 13, 1977 5 James Harris, San Diego Nov. 26, 1978 3 Curt Warner, Seattle Nov. 27, 1983 (OT) 5 Jim Plunkett, Oakland Oct. 5, 1980 3 Marcus Allen, L.A. Raiders Nov. 25, 1990	-			
5 George Blanda, Houston Oct. 28, 1962 5 John Hadl, San Diego Dec. 16, 1962 S Babe Parilli, Boston Dec. 14, 1963 S Clinton Portis, Denver Dec. 7, 2003 S George Blanda, Houston Oct. 4, 1964 S Pete Beathard, Houston Oct. 12, 1969 S Marty Domres, San Diego Nov. 9, 1969 S Alan Pastrana, Denver Dec. 6, 1970 S James Harris, San Diego Nov. 26, 1978 Marcus Allen, L.A. Raiders Nov. 25, 1990 Rushing Touchdowns S Clinton Portis, Denver Dec. 7, 2003 S Clinton Portis, Denver Nov. 18, 1974 S Greg Pruitt, Cleveland Dec. 14, 1975 S Walter Payton, Chicago Nov. 13, 1977 S James Harris, San Diego Nov. 26, 1978 S Marcus Allen, L.A. Raiders Nov. 25, 1990	6 John Hadl, San Diego	Dec. 8, 1968	-	
5 John Hadl, San Diego Dec. 16, 1962 5 Babe Parilli, Boston Dec. 14, 1963 5 Clinton Portis, Denver Dec. 7, 2003 5 George Blanda, Houston Oct. 4, 1964 5 Pete Beathard, Houston Oct. 12, 1969 5 Marty Domres, San Diego Nov. 9, 1969 5 Alan Pastrana, Denver Dec. 6, 1970 5 James Harris, San Diego Nov. 26, 1978 5 Jim Plunkett, Oakland Oct. 5, 1980 Clinton Portis, Denver Dec. 7, 2003 6 Clinton Portis, Denver Nov. 18, 1974 7 S Jere Banaszak, Cleveland Dec. 14, 1975 8 Pete Banaszak, Oakland Dec. 21, 1975 8 Walter Payton, Chicago Nov. 13, 1977 8 Jumes Harris, San Diego Nov. 26, 1978 8 Marcus Allen, L.A. Raiders Nov. 25, 1990			207 Curt Warner, Seattle	Nov. 27, 1983 (OT)
5 Babe Parilli, Boston Dec. 14, 1963 5 Clinton Portis, Denver Dec. 7, 2003 5 George Blanda, Houston Oct. 4, 1964 3 Jon Keyworth, Denver Nov. 18, 1974 5 Pete Beathard, Houston Oct. 12, 1969 3 Greg Pruitt, Cleveland Dec. 14, 1975 5 Marty Domres, San Diego Nov. 9, 1969 3 Pete Banaszak, Oakland Dec. 21, 1975 5 Alan Pastrana, Denver Dec. 6, 1970 3 Walter Payton, Chicago Nov. 13, 1977 5 James Harris, San Diego Nov. 26, 1978 3 Curt Warner, Seattle Nov. 27, 1983 (OT) 5 Jim Plunkett, Oakland Oct. 5, 1980 3 Marcus Allen, L.A. Raiders Nov. 25, 1990	-	Oct. 28, 1962		
5 George Blanda, Houston Oct. 4, 1964 3 Jon Keyworth, Denver Nov. 18, 1974 5 Pete Beathard, Houston Oct. 12, 1969 3 Greg Pruitt, Cleveland Dec. 14, 1975 5 Marty Domres, San Diego Nov. 9, 1969 3 Pete Banaszak, Oakland Dec. 21, 1975 5 Alan Pastrana, Denver Dec. 6, 1970 3 Walter Payton, Chicago Nov. 13, 1977 5 James Harris, San Diego Nov. 26, 1978 3 Curt Warner, Seattle Nov. 27, 1983 (OT) 5 Jim Plunkett, Oakland Oct. 5, 1980 3 Marcus Allen, L.A. Raiders Nov. 25, 1990		Dec. 16, 1962	_	
5 Pete Beathard, Houston Oct. 12, 1969 3 Greg Pruitt, Cleveland Dec. 14, 1975 5 Marty Domres, San Diego Nov. 9, 1969 3 Pete Banaszak, Oakland Dec. 21, 1975 5 Alan Pastrana, Denver Dec. 6, 1970 3 Walter Payton, Chicago Nov. 13, 1977 5 James Harris, San Diego Nov. 26, 1978 3 Curt Warner, Seattle Nov. 27, 1983 (OT) 5 Jim Plunkett, Oakland Oct. 5, 1980 3 Marcus Allen, L.A. Raiders Nov. 25, 1990				
5 Marty Domres, San Diego Nov. 9, 1969 3 Pete Banaszak, Oakland Dec. 21, 1975 5 Alan Pastrana, Denver Dec. 6, 1970 3 Walter Payton, Chicago Nov. 13, 1977 5 James Harris, San Diego Nov. 26, 1978 3 Curt Warner, Seattle Nov. 27, 1983 (OT) 5 Jim Plunkett, Oakland Oct. 5, 1980 3 Marcus Allen, L.A. Raiders Nov. 25, 1990				
5 Alan Pastrana, Denver Dec. 6, 1970 3 Walter Payton, Chicago Nov. 13, 1977 5 James Harris, San Diego Nov. 26, 1978 3 Curt Warner, Seattle Nov. 27, 1983 (OT) 5 Jim Plunkett, Oakland Oct. 5, 1980 3 Marcus Allen, L.A. Raiders Nov. 25, 1990	•		-	
5 James Harris, San Diego Nov. 26, 1978 3 Curt Warner, Seattle Nov. 27, 1983 (OT) 5 Jim Plunkett, Oakland Oct. 5, 1980 3 Marcus Allen, L.A. Raiders Nov. 25, 1990	, , , , , , , , , , , , , , , , , , , ,			·
5 Jim Plunkett, Oakland Oct. 5, 1980 3 Marcus Allen, L.A. Raiders Nov. 25, 1990				
5 Jim Zorn, Seattle Nov. 9, 1980 3 Rodney Hampton, N.Y. Giants Dec. 19, 1992	-			
	-	Nov. 9, 1980		
5 Dave Krieg, Seattle Dec. 9, 1984 3 Terrell Davis, Denver Dec. 6, 1998	5 Dave Krieg, Seattle	Dec. 9, 1984	5 Terreii Davis, Denver	Dec. 6, 1998

3 Curtis Martin, N.Y. Jets	Nov. 11, 2001		
3 Clinton Portis, Denver	Dec. 15, 2002	Long Kickoff Return (All 100+)	
3 Onterrio Smith, Minnesota	Dec. 20, 2003	103 Joshua Cribbs, Cleveland	Dec. 20, 2009
3 Michael Pittman, Tampa Bay	Nov. 7, 2004	100 Nemiah Wilson, Denver	Oct. 8, 1966
3 Michael Turner, Atlanta	Sept. 21, 2008	100 Joshua Cribbs, Cleveland	Dec. 20, 2009
3 LenDale White, Tennessee	Oct. 19, 2008		
3 Jerome Harrison, Cleveland	Dec. 20, 2009	Long Punt (All 80+)	
3 Jeremy Hill, Cincinnati	Oct. 4, 2015	83 Chris Norman, Denver	Sept. 23, 1984
		82 Paul Maguire, San Diego	Nov. 5, 1961
Long Run (All 80+)			
87 Paul Lowe, San Diego	Sept. 10, 1961	Long Field Goal (All 55+)	
85 LaDainian Tomlinson, San Die	ego Dec. 17, 2006	59 Matt Bryant, Atlanta	Dec. 4, 2016
80 LenDale White, Tennessee	Oct. 19, 2008	57 Sebastian Janikowski, Oakland	Dec. 16, 2012
		56 Sebastian Janikowski, Oakland	Sept. 14, 2008
Total Touchdowns		56 Matt Prater, Denver	Sept. 28, 2008
5 Clinton Portis, Denver	Dec. 7, 2003	55 John Kasay, Seattle	Jan. 2, 1994
4 Clinton Portis, Denver	Dec. 15, 2002	55 Kris Brown, Pittsburgh	Oct. 14, 2001
4 Eric Decker, Denver	Dec. 1, 2013	55 Sebastian Janikowski, Oakland	Nov. 25, 2007
		55 Nate Kaeding, San Diego	Nov. 29, 2009
Interceptions Made			
4 Deltha O'Neal, Denver	Oct. 7, 2001	Times Sacked (All 10.0+)	
3 David Fulcher, Cincinnati	Oct. 1, 1989	11 Paul McDonald, Cleveland	Sept. 30, 1984
		10 Jeff George, Oakland	Sept. 6, 1998
Long Interception Return (All	100+)		
102 Marcus Coleman, Houston	Sept. 26, 2004	Touchdowns On Interception Re	
101 Tony Greene, Buffalo	Oct. 3, 1976	2 Dave Brown, Seattle	Nov. 4, 1984

Fumbles

6 Dave Krieg, Seattle

Nov. 5, 1989

Oct. 15, 1967

Dec. 29, 1990

100 Speedy Duncan, San Diego

Long Punt Return 95 Johnny Bailey, Chicago

Chiefs Individual Playoff Records



Service	
Most Games Played, Career	
10 John Alt	1984-96
10 Tim Grunhard	1990-00
10 Dave Szott	1990-00
10 Derrick Thomas	1989-99
9 Dan Saleaumua	1989-96
9 Tracy Simien	1991-97
9 Neil Smith	1988-96
8 Len Dawson	1962-75
8 Jonathan Hayes	1985-93
8 Nick Lowery	1980-93
8 Johnny Robinson	1960-71
8 Kevin Ross	1984-93, '97
8 Jim Tyrer	1961-73
8 Jerrel Wilson	1963-77
8 Will Shields	1993-06

Scoring	
Most Points, Career	
37 Nick Lowery (8 games - 8 FGs, 13 PATs)	1980-93
35 Jan Stenerud (5 games - 9 FGs, 8 PATs)	1967-79
24 Cairo Santos (3 games - 6 FGs, 6 PATs)	2014-16
18 Mike Garrett (6 games - 3 TDs)	1966-70
18 Marcus Allen (6 games - 3 TDs)	1993-97
18 Knile Davis (3 games - 3 TDs)	2013-15
Most Points, Game	

riost i onits, came	
14 Ryan Succop at Indianapolis	Jan. 4, 2014
12 Abner Haynes vs. Houston	Dec. 23, 1962
12 Mike Garrett at Buffalo	Jan. 1, 1967
12 Ed Podolak vs. Miami	Dec. 25, 1971
12 Dante Hall vs. Indianapolis	Jan. 11, 2004
12 Priest Holmes vs. Indianapolis	Jan. 11, 2004
12 Knile Davis at Indianapolis	Jan. 4, 2014
12 Cairo Santos at Houston	Jan. 9, 2016
11 Jan Stenerud vs. Minnesota	Jan. 11, 1970

Most Touchdowns, Career		
3 Marcus Allen (6 games)	1993-97	
3 Mike Garrett (6 games)	1966-70	
3 Knile Davis (2 games)	2013-16	

Most Touchdowns, Game	
2 Abner Haynes vs. Houston	Dec. 23, 1962
2 Mike Garrett at Buffalo	Jan. 1, 1967
2 Ed Podolak vs. Miami	Dec. 25, 1971
2 Dante Hall vs. Indianapolis	Jan. 11, 2004
2 Priest Holmes vs. Indianapolis	Jan. 11, 2004
2 Knile Davis at Indianapolis	Jan. 4, 2014

Most Points After Touchdown, Career		
13 Nick Lowery (8 games - 14 Att.)	1980-93	
8 Jan Stenerud (5 games - 8 Att.)	1967-79	
6 Ryan Succop (2 games - 6 Att.)	2009-13	
6 Cairo Santos (3 games - 6 Att.)	2014-16	
5 Mike Mercer (2 games - 5 Att.)	1966	

Most Points After Touchdown, Gam	ie
5 Ryan Succop at Indianapolis (5 Att.)	Jan. 4, 2014
4 Mike Mercer at Buffalo (4 Att.)	Jan. 1, 1967

4 Nick Lowery at Houston (4 Att.)	Jan. 16, 1994
4 Morten Andersen vs. IND (4 Att.)	Jan. 11, 2004

Most Points After Touchdown, No Misses, Career 8 Jan Stenerud (5 games)

Most Field Goals Attempted, Career		
17 Jan Stenerud (5 games - 17 Att.)	1967-79	
12 Nick Lowery (8 games - 12 Att.)	1980-93	

Most Field Goals Attempted, Game		
5 Jan Stenerud vs. N.Y. Jets	Dec. 20, 1969	
4 Nick Lowery vs. Miami	Jan. 5, 1991	
4 Jan Stenerud vs. Miami	Dec. 25, 1971	

Most Field Goals, Career	
9 Jan Stenerud (5 games - 17 Att.)	1967-79
8 Nick Lowery (8 games - 12 Att.)	1980-93

Most Field Goals, Game	
3 Jan Stenerud vs. Minnesota	Jan. 11, 1970
3 Nick Lowery at Miami	Jan. 5, 1991
3 Ryan Succop at Indianapolis	Jan. 4, 2014
3 Cairo Santos at Houston	Jan. 9, 2016
Longest Field Goal	

Longest Field Goal	
49 Cairo Santos at Houston	Jan. 9, 2016
49 Cairo Santos at Houston	Jan. 9, 2016
48 Jan Stenerud vs. Minnesota	Jan. 11, 1970
48 Cairo Santos vs. Pittsburgh	Jan. 15, 2017
43 Ryan Succop at Indianapolis	Jan. 4, 2014

Rushing	
Most Rushing Attempts, Career	
100 Marcus Allen (6 games)	1993-97
61 Mike Garrett (6 games)	1966-70
59 Barry Word (4 games)	1990-92
51 Wendell Hayes (5 games)	1968-74
41 Curtis McClinton (3 games)	1962-69

Most Rushing Attempts, Game	
33 Barry Word vs. L.A. Raiders	Dec. 28, 1991
24 Curtis McClinton vs. Houston	Dec. 23, 1962
24 Priest Holmes vs. Indianapolis	Jan. 11, 2004
22 Wendell Hayes vs. Miami	Dec. 25, 1971
21 Marcus Allen vs. Pittsburgh	Jan. 8, 1994
21 Marcus Allen vs. Indianapolis	lan 7 1996

Most Rushing Yards Gained, Career				
386	Marcus Allen (6 games)	1993-97		
208	Wendell Hayes (5 games)	1968-74		
197	Barry Word (4 games)	1990-92		
186	Mike Garrett (6 games)	1966-70		
176	Priest Holmes (1 game)	2001-07		

_, c					
Most Rushing Yards Gained, Game					
176 Priest Holmes vs. Indianapolis	Jan. 11, 2004				
130 Barry Word vs. L.A. Raiders	Dec. 28, 1991				
100 Wendell Hayes vs. Miami	Dec. 25, 1971				
94 Marcus Allen vs. Indianapolis	Jan. 7, 1996				
85 Ed Podolak vs. Miami	Dec. 25, 1971				

Most Games, 100 or More Rushin	g Yards, Career	986 Alex Smith (4 games)	2013-16
1 Wendell Hayes (5 games)	1968-74	454 Dave Krieg (4 games)	1992-93
1 Barry Word (3 games)	1990-92		
1 Priest Holmes (1 game)	2001-07	Most Passing Yards, Game	
Lawrest Burn Fram Carimonana		378 Alex Smith at Indianapolis	Jan. 4, 2014
Longest Run From Scrimmage	lan 11 2004	314 Joe Montana at Miami	Dec. 31, 1994
48 Priest Holmes vs. Indianapolis 41 Jamaal Charles vs. Baltimore	Jan. 11, 2004 Jan. 9, 2011	299 Joe Montana at Houston	Jan. 16, 1994
33 Jack Spikes vs. Houston	Dec. 23, 1962	276 Joe Montana vs. Pittsburgh	Jan. 4, 1994
32 Ed Podolak vs. Miami	Dec. 25, 1971	Longest Pass Completion	
26 Christian Okoye at Miami	Jan. 5, 1991	79 Alex Smith at Indianapolis	
	J an 0, 2002	(to Donnie Avery)	Jan. 4, 2014
Most Rushing Touchdowns, Care	er	63 Len Dawson vs. Miami	
3 Marcus Allen (6 games)	1993-97	(to Elmo Wright)	Dec. 25, 1971
3 Mike Garrett (6 games)	1966-70	63 Alex Smith at Indianapolis	
		(to Dwayne Bowe)	Jan. 4, 2014
Most Rushing Touchdowns, Game		61 Len Dawson at N.Y. Jets	
2 Mike Garrett at Buffalo	Jan. 1, 1967	(to Otis Taylor)	Dec. 20, 1969
2 Priest Holmes vs. Indianpolis	Jan. 11, 2004		
		Most Touchdown Passes, Caree	
Passing		7 Len Dawson (8 games)	1962-75
Most Passes Attempted, Career		7 Alex Smith (4 games) 6 Joe Montana (4 games)	2013-16 1993-94
188 Len Dawson (8 games)	1962-75	2 Steve DeBerg (3 games)	1993-94
152 Alex Smith (4 games)	2013-16	2 Dave Krieg (4 games)	1992-93
141 Joe Montana (4 games)	1993-94	2 Trent Green (2 games)	2001-06
64 Dave Krieg (4 games)	1992-93	(_ gaes,	2002 00
54 Trent Green (2 games)	2001-06	Most Touchdown Passes, Game	
53 Steve DeBerg (3 games)	1988-91	4 Alex Smith at Indianapolis	Jan. 4, 2014
		3 Joe Montana at Houston	Jan. 16, 1994
Most Passes Attempted, Game		2 Len Dawson at Buffalo	Jan. 1, 1967
50 Alex Smith at New England	Jan. 16, 2016	2 Joe Montana at Miami	Dec. 31, 1994
46 Alex Smith at Indianapolis	Jan. 4, 2014		_
43 Joe Montana vs. Pittsburgh	Jan. 8, 1994	Most Passes Had Intercepted, C	
38 Joe Montana at Houston 37 Joe Montana at Miami	Jan. 16, 1994	8 Len Dawson (8 games) 4 Mark Vlasic (1 game)	1962-75 1991-92
37 Joe Montana at Miami 37 Elvis Grbac vs. Denver	Dec. 31, 1994	4 Mark Masic (1 game) 4 Joe Montana (4 games)	1991-92
37 EIVIS GIDAC VS. Deliver	Jan. 4, 1998	4 Joe Montana (4 games)	1995-94
Most Passes Completed, Career		Most Passes Had Intercepted, C	Game
107 Len Dawson (8 games)	1962-75	4 Len Dawson at Oakland	Dec. 22, 1968
96 Alex Smith (4 games)	2013-16		Jan. 5, 1992
85 Joe Montana (4 games)	1993-94		
33 Dave Krieg (4 games)	1992-93	Pass Passiving	
32 Trent Green (2 games)	2001-06	Pass Receiving	
31 Steve DeBerg (3 games)	1988-91	Most Pass Receptions, Career	
		27 Otis Taylor (7 games)	1965-75
Most Passes Completed, Game	lan 4 3014	27 J.J. Birden (8 games)	1990-94
30 Alex Smith at Indianapolis	Jan. 4, 2014	21 Keith Cash (6 games)	1992-96
29 Alex Smith at New England28 Joe Montana vs. Pittsburgh	Jan. 16, 2016 Jan. 8, 1994	19 Kimble Anders (7 games) 19 Travis Kelce (3 games)	1991-00
26 Joe Montana at Miami	Dec. 31, 1994	19 Havis Reice (5 games)	2013-16
24 Elvis Grbac vs. Denver	Jan. 4, 1998	Most Pass Receptions, Game	
22 Joe Montana at Houston	Jan. 16, 1994	8 Ed Podolak vs. Miami	Dec. 25, 1971
joe i loneand de flodston	Jan. 10, 1007	8 Stephone Paige at Miami	Jan. 5, 1991
Highest Completion Percentage,	Career (100	8 Andre Rison vs. Denver	Jan. 4, 1998
attempts)		8 Dwayne Bowe at Indianapolis	Jan. 4, 2014
63.2 Alex Smith (4 games: 152-96)	2013-16	8 Travis Kelce at Houston	Jan. 9, 2016
60.3 Joe Montana (4 games: 141-85)		7 Keith Cash vs. Pittsburgh	Jan. 8, 1994
56.9 Len Dawson (8 games: 188-107	7) 1962-75	7 Kimble Anders vs. Indianapolis	Jan. 7, 1996
	o /	7 Dexter McCluster at Indianapolis	Jan. 4, 2014
Highest Completion Percentage,	Game (15	7 Knile Davis at Indianapolis	Jan. 4, 2014
completions)	lan 0 2016		
77.3 Alex Smith at Houston (22-17) 70.3 Joe Montana at Miami (37-26)	Jan. 9, 2016 Dec. 31, 1994	Most Receiving Yards, Career	1065.75
	Dec. 31, 1994	481 Otis Taylor (7 games)	1965-75
	Dec 25 1071		
69.2 Len Dawson vs. Miami (26-18)	Dec. 25, 1971	363 J.J. Birden (8 games)	1990-94
69.2 Len Dawson vs. Miami (26-18)	Dec. 25, 1971	266 Keith Cash (6 games)	1992-96
-	Dec. 25, 1971 1962-75		

Most Receiving Yards, Game (All 100+)

150 Dwayne Bowe at Indianapolis	Jan. 4, 2014
142 Stephone Paige at Miami	Jan. 5, 1991
128 Travis Kelce at Houston	Jan. 9, 2016
117 Otis Taylor at Oakland	Dec. 22, 1968
110 Ed Podolak vs. Miami	Dec. 25, 1971
110 Andre Rison vs. Denver	Jan. 4, 1998
104 Elmo Wright vs. Miami	Dec. 25, 1971
103 Kimble Anders at Miami	Dec. 31, 1994

Most Games, 100 or More Receiving Yards, Career

1 By eight players; Last, Travis Kelce at Jan. 9, 2016 Houston

Longest Pass Reception

79 Donnie Avery at Indianapolis	
(from Alex Smith)	Jan. 4, 2014
63 Elmo Wright vs. Miami	
(from Len Dawson)	Dec. 25, 1971
63 Dwayne Bowe at Indianapolis	
(from Alex Smith)	Jan. 4, 2014
61 Otis Taylor at N.Y. Jets	
(from Len Dawson)	Dec. 20, 1969

Most Receiving Touchdowns, Career

2 Otis Taylor (7 games)	1965-75
2 Fred Jones (3 games)	1990-93
2 J.J. Birden (8 games)	1990-94
2 Tony Gonzalez (3 games)	1997-08
2 Albert Wilson (3 games)	2014-16

Most Receiving Touchdowns, Game

1 Numerous times; Last, Albert Wilson vs. Jan. 15, 2017 Pittsburgh

Combined Net Yards

Most Attempts, Career

147 Marcus Allen (6 games)	1993-97
88 Mike Garrett (6 games)	1966-70
63 Wendell Hayes (5 games)	1968-74

Most Attempts, Game

34 Barry Word vs. L.A. Raiders	Dec. 28, 1991
30 Ed Podolak vs. Miami	Dec. 25, 1971
29 Priest Holmes vs. Indianapolis	Jan. 11, 2004

Most Net Yards, Career

541 Marcus Allen (6 games)	1993-97	
481 Otis Taylor (7 games)	1965-75	
363 J.J. Birden (8 games)	1990-94	
350 Ed Podolak (4 games)	1969-77	

Most Net Yards, Game

*350 Ed Podolak vs. Miami	Dec. 25, 1971
227 Dante Hall vs. Indianapolis	Jan. 11, 2004
208 Priest Holmes vs. Indianapolis	Jan. 11, 2004
150 Dwayne Bowe at Indianapolis	Jan. 4, 2014
142 Stephone Paige at Miami	Jan. 5, 1991

*NFL RECORD

Punting

Most Punts, Career			
43 Jerrel Wilson (8 games)	1963-77		
38 Bryan Barker (7 games)	1990-93		
22 Dustin Colquitt (6 games)	2005-16		
11 Louie Aguiar (3 games)	1994-98		

Most Punts, Game

8 Jerrel Wilson at Oakland	Jan. 4, 1970
8 Bryan Barker at San Diego	Jan. 2, 1993

Longest Punt

66 Dustin Colquitt at Indianapolis	Jan. 6, 2007
62 Louie Aguiar vs. Denver	Jan. 4, 1998
61 Jerrel Wilson vs. Green Bay	Jan. 15, 1967
59 Jerrel Wilson vs. Minnesota	Jan. 11, 1970
56 Jerrel Wilson at Oakland	Jan. 4, 1970

Highest Punting Average, Career (20 punts)

46.2	Dustin Colquitt (6 games: 1,016-22)	2005-16
44.6	Jerrel Wilson (8 games: 2,005-45)	1963-77
42.4	Bryan Barker (7 games: 1,613-38)	1990-93

Highest Punting Average, Game (4 punts)

52.3 Dustin Colquitt at IND (314-6)	Jan. 6, 2007
48.5 Jerrel Wilson vs. Minnesota (194-4)	Jan. 11, 1970
47.0 Jerrel Wilson at Oakland (302-6)	Dec. 22, 1968
46.4 Louie Aguiar vs. Denver (232-5)	Jan. 4, 1998

Punt Returns

Most Punt Returns, Career

11	Mike Garrett (6 games)	1966-70
7	Danan Hughes (6 games)	1993-98

Most Punt Returns, Game

4 Mike Garrett vs. Oakland	Jan. 4, 1970
4 Tamarick Vanover vs. Indianapolis	Jan. 7, 1996
4 Frankie Hammond Ir. at Houston	lan. 9. 2016

Most Punt Return Yards, Career

84 Danan Hughes (6 games)	1993-98
73 Mike Garrett (6 games)	1966-70
61 Frankie Hammond Jr. (2 games)	2015
44 Tamarick Vanover (2 games)	1995-99

Most Punt Return Yards, Game

42	Danan Hughes at Houston	Jan. 16, 1994
37	Mike Garrett at Buffalo	Jan. 1, 1967
34	Tamarick Vanover vs. Indianapolis	Jan. 7, 1996
34	Frankie Hammond Jr. at Houston	Jan. 9, 2016
31	Danan Hughes vs. Pittsburgh	Jan. 8, 1994

Longest Punt Return

35	Danan Hughes at Houston	Jan. 16, 1994
27	Mike Garrett at Buffalo	Jan. 1, 1967
15	Danan Hughes vs. Pittsburgh	Jan. 8, 1994

Highest Punt Return Average, Career (10 returns)

6.6 Mike Garrett (6 games: 11-73) 1966-70

Highest Punt Return Average, Game (3 returns)

14.0	Danan Hughes at Houston (3-42)	Jan. 16, 1994
12.3	Mike Garrett at Buffalo (3-37)	Jan. 1, 1967
10.3	Danan Hughes vs. Pittsburgh (3-31)	Jan. 8, 1994

Most Touchdowns

0

Kickoff Returns

Most Kickoff Returns, Career 10 John Stephens (3 games) 1993 10 Dante Hall (2 games) 2000-06 7 Quintin Demps (1 game) 2013 5 Bert Coan (2 games) 1963-68

5 Noland Smith (1 game)	1967-69	Intonocations Du	
5 Tamarick Vanover (2 games)	1995-99	Interceptions By	
, ,		Most Interceptions, Career	
Most Kickoff Returns, Game		5 Emmitt Thomas (7 games)	1966-78
7 Dante Hall vs. Indianapolis	Jan. 11, 2004	4 Johnny Robinson (8 games)	1960-71
7 Quintin Demps at Indianapolis	Jan. 4, 2014	3 Jim Marsalis (4 games)	1969-75
5 Noland Smith vs. Oakland	Dec. 22, 1968	3 Deron Cherry (4 games)	1981-91
5 John Stephens at Buffalo	Jan. 23, 1994		
		Most Interceptions, Game	
Most Kickoff Return Yards, Caree	r	2 Johnny Robinson vs. Houston	Dec. 23, 1962
266 Dante Hall (2 games)	2000-06	2 Jim Marsalis at N.Y. Jets	Dec. 20, 1969
199 John Stephens (3 games)	1993	2 Emmitt Thomas at Oakland	Jan. 4, 1970
196 Knile Davis (3 games)	2013-15	2 Deron Cherry vs. L.A. Raiders	Dec. 28, 1991
187 Quintin Demps (1 game)	2013	2 Ty Law at Indianapolis	Jan. 6, 2007
154 Ed Podolak (1 game)	1969-77	2 Husain Abdullah at Indianapolis	Jan. 4, 2014
Most Kickoff Return Yards, Game		Most Consecutive Games, Interc	eptions
208 Dante Hall vs. Indianapolis	Jan. 11, 2004	3 Emmitt Thomas	1969
187 Quintin Demps at Indianapolis	Jan. 4, 2014		
154 Ed Podolak vs. Miami	Dec. 25, 1971	Most Interception Return Yards	, Career
106 Knile Davis at Houston	Jan. 9, 2016	131 Johnny Robinson (8 games)	1960-71
90 Knile Davis at New England	Jan. 16, 2016	101 Emmitt Thomas (7 games)	1966-78
30 Tame Bavis at New England	jan. 10, 2010	65 Jim Marsalis (4 games)	1969-75
Longest Kickoff Return			
106 (TD) Knile Davis at Houston	Jan. 9, 2016	Most Interception Return Yards	
92 (TD) Dante Hall vs. Indianapolis	Jan. 11, 2004	72 Johnny Robinson at Buffalo	Jan. 1, 1967
78 Ed Podolak vs. Miami	Dec. 25, 1971	69 Emmitt Thomas vs. Oakland	Jan. 4, 1970
46 Dante Hall vs. Indianapolis	Jan. 11, 2004	50 Johnny Robinson vs. Houston	Dec. 23, 1962
36 Dexter McCluster vs. Baltim	ore Jan. 9, 2011		
35 Bert Coan at Buffalo	Jan. 1, 1967	Longest Interception Return	1 1067
		72 Johnny Robinson at Buffalo	Jan. 1, 1967
Highest Kickoff Return Average, (Career (10	62 Emmitt Thomas at Oakland	Jan. 4, 1970
returns)		43 Ty Law at Indianapolis	Jan. 6, 2007
26.6 Dante Hall (2 games: 10-266)	2000-06	37 Johnny Robinson vs. Houston	Dec. 23, 1962
19.9 John Stephens (3 games: 10-199	9) 1993	Most TDs, Career	
Highest Vielett Detum Average	Como (2 votuvna)	0 0	
Highest Kickoff Return Average, (51.3 Ed Podolak vs. Miami (3-154)	Dec. 25, 1971		
30.0 Knile Davis at New England (3-9		Sacks	
29.7 Dante Hall vs. Indianapolis (7-20	-	Most Sacks, Career	
26.7 Quintin Demps at Indianapolis (7-187)	Jan. 4, 2014	6.5 Derrick Thomas (10 games)	1989-99
24.0 John Stephens vs. Pittsburgh (3-	72) Jan. 8, 1994	6.5 Neil Smith (9 games)	1988-96
23.0 Tamarick Vanover vs. Denver (3		5.0 Aaron Brown (6 games)	1966-72
	-		
Most Kickoff Return Touchdowns,		Most Sacks, Game	
` 3 ,	2000-06	3 Aaron Brown at Oakland	Jan. 4, 1970
1 Knilo Davic (2 games)	2012 15	2 Fight times: By seven players	

The following individual records relate solely to service with the Chiefs. They include National Football League regularseason statistics only – with the exception of those single-game records marked by "*" or "**".

2013-15

1 Knile Davis (2 games)

2 Eight times; By seven players

Last: Allen Bailey at Houston

Jan. 9, 2016

Chiefs Team Playoff Records



Scoring

Most Points, Game

44 at Indianapolis	Jan. 4, 2014	
31 at Buffalo	Jan. 1, 1967	
31 vs. Indianapolis	Jan. 11, 2004	
30 at Houston	Jan. 9, 2016	
28 at Houston	Jan. 16, 1994	
27 vs. Pittsburgh	Jan. 8, 1994	

Most Touchdowns, Game

5 at Indianapolis	Jan. 4, 2014
4 at Buffalo	Jan. 1, 1967
4 at Houston	Jan. 16, 1994
4 vs. Indianapolis	Jan. 11, 2004
3 Three times; Last, at Houston	Jan. 9, 2016

First Downs

Most First Downs, Game

30 at Indianapolis	Jan. 4, 2014
28 vs. Pittsburgh	Jan. 8, 1994
27 at New England	Jan. 16, 2016
24 at Miami	Dec. 31, 1994
24 vs. Indianapolis	Jan. 11, 2004
23 vs. Miami	Dec. 25, 1971

Fewest First Downs, Game

7 at Indianapolis	Jan. 6, 2007
8 vs. Baltimore	Jan. 9, 2011
13 at Oakland	Dec. 22, 1968
13 at Oakland	Jan. 4, 1970
14 Three times; Last, at Buffalo	Jan. 5, 1992

Net Yards Rushing and Passing

Most Net Yards, Game

513 at Indianapolis	Jan. 4, 2014
451 vs. Miami	Dec. 25, 1971
414 at Miami	Dec. 31, 1994
408 vs. Indianapolis	Jan. 11, 2004
401 vs. Pittsburgh	Jan. 8, 1994

Fewest Net Yards, Game

126 at Indianapolis	Jan. 6, 2007
161 vs. Baltimore	Jan. 9, 2011
204 vs. L.A. Raiders	Dec. 28, 1991
207 at Oakland	Jan. 4, 1970
213 at Buffalo	Jan. 5, 1992

Rushing

Most Rushing Attempts, Game

54 vs. Houston	Dec. 23, 1962
44 vs. Miami	Dec. 25, 1971
41 vs. Minnesota	Jan. 11, 1970

Fewest Rushing Attempts, Game

14 vs. Pittsburgh	Jan. 15, 2017
17 at Indianapolis	Jan. 6, 2007
18 at Houston	Jan. 16, 1994

19 vs. Green Bay	Jan. 15, 1967
19 at San Diego	Jan. 2, 1993

Most Rushing Yards, Game

213 vs. Miami	Dec. 25, 1971
199 vs. Houston	Dec. 23, 1962
196 vs. Indianapolis	Jan. 11, 2004
151 vs. Minnesota	Jan. 11, 1970
150 at Indianapolis	Jan. 4, 2014

Fewest Rushing Yards, Game

44	at Indianapolis	Jan. 6, 2007
52	at Buffalo	Jan. 23, 1994
61	at San Diego	Jan. 2, 1993
61	vs. Pittsburgh	Jan. 15, 2017
67	at N.Y. Jets	Dec. 28, 1968

Most Rushing Touchdowns, Game

2 at Buffalo	Jan. 1, 1967
2 at Oakland	Jan. 4, 1970
2 vs. Miami	Dec. 25, 1971
2 vs. Indianapolis	Jan. 11, 2004

Passing

Most Passing Attempts, Game

52	at Buffalo	Jan. 23, 1994
50	at New England	Jan. 16, 2016
46	at Indianapolis	Jan. 4, 2014
44	vs. Pittsburgh	Jan. 8, 1994
37	at Miami	Dec. 31, 1994
37	vs. Denver	Jan. 4, 1998

Fewest Passing Attempts, Game

14 vs. Houston	Dec. 23, 1962
14 vs. L.A. Raiders	Dec. 28, 1991
17 at Oakland	Jan. 4, 1970
17 vs. Minnesota	Jan. 11, 1970

Most Completions, Game

30	at Indianapolis	Jan. 4, 2014
29	vs. Pittsburgh	Jan. 8, 1994
29	at New England	Jan. 16, 2016
26	at Miami	Dec. 31, 1994
25	at Buffalo	Jan. 23, 1994

Fewest Completions, Game

7 at Oakland	Jan. 4, 1970
9 vs. Houston	Dec. 23, 1962
9 vs. L.A. Raiders	Dec. 28, 1991
9 vs. Baltimore	Jan. 9, 2011

Most Gross Passing Yards, Game

378	at Indianapolis	Jan. 4, 2014	
323	at Buffalo	Jan. 23, 1994	
314	at Miami	Dec. 31, 1994	
299	at Houston	Jan. 16, 1994	
299	vs. Pittsburgh	lan. 8. 1994	

Fewest Gross Passing Yards, Game

		raras, came	
	70 vs. Baltimore	Jan. 9, 2011	
	88 vs. Houston	Dec. 23, 1962	
	79 vs. L.A. Raiders	Dec. 28, 1991	

107 at Indianapolis Jan. 6, 2007

Most Times Sacked, Game

9 at Buffalo	Jan. 1, 1967	
7 at San Diego	Jan. 2, 1993	
6 vs. Houston	Dec. 23, 1962	
6 vs. Green Bay	Jan. 15, 1967	

Most Passing Touchdowns, Game

4 at Indianapolis	Jan. 4, 2014
3 at Houston	Jan. 16, 1994
2 Three times; Last at Miami	Dec. 31, 1994

Most Interceptions Thrown, Game

4 at Oakland	Dec. 22, 1968
4 at Buffalo	Jan. 5, 1992
3 vs. Indianapolis	Jan. 7, 1996
3 vs. Baltimore	Jan. 9, 2011

Interceptions By

Most Interceptions By, Game

5 vs. Houston	Dec. 23, 1962
4 at Oakland	Jan. 4, 1970
4 vs. L.A. Raiders	Dec. 28, 1991
4 at Houston	Jan. 9, 2016

Penalties

Most Penalties, Game

10 at Buffalo	Jan. 5, 1992
7 Three times; Last vs. Denver	Jan. 4, 1998

Fewest Penalties, Game

1 at N.Y. Jets	Dec. 28, 1986

^{* -} Playoff Game ** - Super Bowl

2 at Indianapolis	Jan. 6, 2007
2 at Indianapolis	Jan. 4, 2014
3 Twice; Last vs. Indianapolis	Jan. 7, 1996

Most Yards Penalized, Game

65 vs. Denver	Jan. 4, 1998
63 at N.Y. Jets	Dec. 20, 1969
62 at San Diego	Jan. 2, 1993

Fewest Yards Penalized, Game

5 at N.Y. Jets	Dec. 28, 1986
13 at Indianapolis	Jan. 6, 2007
15 at Miami	Dec. 31, 1994
15 at Indianapolis	Jan. 4, 2014
20 vs. L.A. Raiders	Dec. 28, 1991

Fumbles

Most Fumbles, Game

5 at Oakland	Jan. 4, 1970
3 Three times; Last, vs. Miami	Dec. 31, 1994

Most Fumbles Lost, Game

4 at Oakland	Jan. 4, 1970
2 vs. Miami	Dec. 25, 1971
2 vs. Baltimore	Jan. 9, 2011

Most Turnovers, Game

5	vs. Baltimore	Jan. 9, 2011
4	at Oakland	Dec. 22, 1968
4	at Oakland	Jan. 4, 1970
4	vs. Miami	Dec. 25, 1971
4	at Buffalo	Jan. 5, 1992
4	vs. Indianapolis	Jan. 7, 1996

Playoff Team Defensive Records



Scoring

Fewest Points Allowed, Game

0 at Houston	Jan. 9, 2016
6 at N.Y. Jets	Dec. 20, 1969
6 vs. L.A. Raiders	Dec. 28, 1991

Most Points Allowed, Game

45 at Indianapolis	Jan. 4, 2014
41 at Oakland	Dec. 22, 1968
38 vs. Indianapolis	Jan. 11, 2004
37 at Buffalo	Jan. 5, 1992
35 vs. Green Bay	Jan. 15, 1967
35 at N.Y. Jets	Dec. 28, 1986

Fewest Touchdowns Allowed, Game

0 at N.Y. Jets	Dec. 20, 1969
0 vs. L.A. Raiders	Dec. 28, 1991
0 at Houston	Jan. 9, 2016
0 vs. Pittsburgh	Jan. 15, 2017

Most Touchdowns Allowed, Game

6 at Indianapolis	Jan. 4, 2014
5 vs. Green Bay	Jan. 15, 1967
5 at Oakland	Dec. 22, 1968
5 at N.Y. Jets	Dec. 28, 1986
5 vs. Indianapolis	Jan. 11, 2004

First Downs

Fewest First Downs Allowed, Game

9 at Buffalo	Jan. 1, 1967
13 vs. Minnesota	Jan. 11, 1970
14 at Houston	Jan. 9, 2016
16 Three times: Last vs. Denver	lan. 4. 1998

Most First Downs Allowed, Game

30 at Buffalo	Jan. 23, 1994	
29 at Buffalo	Jan. 5, 1992	
28 at Indianapolis	Jan. 6, 2007	
28 at Indianapolis	Jan. 4, 2014	
27 vs. Indianapolis	Jan. 11, 2004	

Net Yards Rushing and Passing

Fewest Net Yards Allowed, Game

226 at Houston	Jan. 9, 2016
233 at Oakland	Jan. 4, 1970
235 at N.Y. Jets	Dec. 20, 1969
239 vs. Minnesota	Jan. 11, 1970
249 vs. Indianapolis	Jan. 7, 1996

Most Net Yards Allowed, Game

Prost Net Turus Anoneu, Cume		
536 at Indianapolis	Jan. 4, 2014	
454 at Oakland	Dec. 22, 1968	
448 at Buffalo	Jan. 5, 1992	
435 at Indianapolis	Jan. 6, 2007	
434 vs. Indianapolis	Jan. 11, 2004	

Rushing

Fewest Rushing Attempts, Game

13	at Buffalo	Jan. 1, 1967
14	at Houston	Jan. 16, 1994
14	at New England	Jan. 16, 2016
19	vs. Minnesota	Jan. 11, 1970
19	at Indianapolis	Jan. 4, 2014

Most Rushing Attempts, Game

46 at Buffalo	Jan. 5, 1992
46 at Buffalo	Jan. 23, 1994
43 vs. Miami	Dec. 25, 1971

Fewest Rushing Yards Allowed, Game

38 at New England	Jan. 16, 2016
39 at Houston	Jan. 16, 1994
40 at Buffalo	Jan. 1, 1967
67 vs. Minnesota	Jan. 11, 1970

Most Rushing Yards Allowed, Game

229 at Buffalo	Jan. 23, 1994
192 at San Diego	Jan. 2, 1993
188 at Indianapolis	Jan. 6, 2007
180 at Buffalo	Jan. 5, 1992

Most Rushing Touchdowns Allowed, Game

3 vs. Green Bay	Jan. 15, 1967
3 at Buffalo	Jan. 23, 1994
2 Four times; Last, vs. Indianapolis	Jan. 11, 2004

Passing

Fewest Passing Attempts Allowed, Game		
19 vs. Denver	Jan. 4, 1998	
23 at N.Y. Jets	Dec. 28, 1986	
23 vs. L.A. Raiders	Dec. 28, 1991	
23 at San Diego	Jan. 2, 1993	

Most Passing Attempts Allowed, Game

		•	
46	vs. Houston		Dec. 23, 1962
45	at Oakland		Jan. 4, 1970
45	at Indianapolis		Jan. 4, 2014
43	at Houston		Jan. 16, 1994
42	at New England		Jan. 16, 2016
42	vs Pittshurah		lan 16 1004

Fewest Completions Allowed, Game

10 vs. Denver	Jan. 4, 1998
12 at Buffalo	Jan. 1, 1967
12 vs. L.A. Raiders	Dec. 28, 1991
12 vs. Indianapolis	lan. 7. 1996

Most Completions Allowed, Game

32 at Houston	Jan. 16, 1994
31 at Indianapolis	Jan. 6, 2007
29 at Indianapolis	Jan. 4, 2014
28 at New England	Jan. 16, 2016
25 vs. Baltimore	Jan. 9, 2011

Fewest Gross Passing Yards Allowed, Game

i circst cross i assing	raras Anonca, Came	
112 vs. Indianapolis	Jan. 7, 1996	
136 at Houston	Jan. 9, 2016	
140 vs. L.A. Raiders	Dec. 28, 1991	
153 at N.Y. lets	Dec. 28. 1986	

160 at Buffalo	Jan. 23, 1994

Most Passing Yards Allowed, Game

	•
443 at Indianapolis	Jan. 4, 2014
347 at Oakland	Dec. 22, 1968
306 at Houston	Jan. 16, 1994
304 vs. Indianapolis	Jan. 11, 2004
302 at New England	Jan. 16, 2016

Most Passing Touchdowns Allowed, Game

5 at Oakland	Dec. 22, 1968
4 at Indianapolis	Jan. 4, 2014
3 Four times; Last, vs. Indianapolis	Jan. 11, 2004

Sacks

* - Playoff Game ** - Super Bowl

Most Sacks, Game

9 at Houston	Jan. 16, 1994
5 at San Diego	Jan. 2, 1993
4 at Oakland	Jan. 4, 1970
4 at Buffalo	Jan. 1, 1967
4 vs. Baltimore	Jan. 9, 2011

Interceptions

Most Interceptions By, Game

5 vs. Houston	Dec. 23, 1962
4 at Oakland	Jan. 4, 1970
4 vs. L.A. Raiders	Dec. 28, 1991
4 at Houston	Jan. 9, 2016

Playoff Opponent Records



Total Points 18 Fred Biletnikoff, Oakland 18 Turman Thomas, Buffalo 19 Jan. 23, 1994 Total Touchdowns 18 Fred Biletnikoff, Oakland 19 Scott Norwood, Buffalo 19 Jan. 23, 1994 Total Touchdowns 18 Fred Biletnikoff, Oakland 19 Scott Norwood, Buffalo 19 Jan. 23, 1994 Total Touchdowns 18 Fred Biletnikoff, Oakland 19 Jan. 23, 1994 Total Touchdowns 18 Fred Biletnikoff, Oakland 19 Jan. 23, 1994 Total Touchdowns 18 Fred Biletnikoff, Oakland 19 Jan. 23, 1994 Total Touchdowns 18 Fred Biletnikoff, Oakland 19 Jan. 23, 1994 Total Touchdowns 18 Fred Biletnikoff, Oakland 19 Jan. 23, 1994 Total Touchdowns 18 Fred Biletnikoff, Oakland 19 Jan. 23, 1994 Total Touchdowns 18 Fred Biletnikoff, Oakland 19 Jan. 23, 1994 Total Touchdowns 18 Fred Biletnikoff, Oakland 19 Jan. 23, 1994 Total Touchdowns 18 Fred Biletnikoff, Oakland 19 Jan. 23, 1994 Total Touchdowns 18 Fred Biletnikoff, Oakland 19 Jan. 23, 1994 Total Touchdowns 18 Fred Biletnikoff, Oakland 19 Jan. 23, 1994 Total Touchdowns 18 Fred Biletnikoff, Oakland 19 Jan. 23, 1994 Total Touchdowns 18 Fred Biletnikoff, Oakland 19 Jan. 23, 1994 Total Touchdowns 19 Jan. 23, 1994 Total Touchdowns 19 Jan. 15, 1907 20 Warren Wells, Oakland 21 Jan. 19 Jan.			Touchdown Passes	
A Andrew Luck. Indianapolis Jan. 4, 2014	SIngle Game			Dec 22 1068
18 Fred Bilemikoff, Oakland Dec. 22, 1968 18 Fturman Thomas, Buffalo Jan. 23, 1994 18 Chris Boswell, Pittsburgh Jan. 15, 2017 3 Neil O'Donnell, Pittsburgh Jan. 8, 1994 18 Chris Boswell, Pittsburgh Jan. 23, 1994 18 Chris Boswell, Pittsburgh Jan. 15, 1967 Jan. 24, 1916 18 Chris Boswell, Pittsburgh Jan. 15, 1967			-	· · · · · · · · · · · · · · · · · · ·
18 Thurman Thomas, Buffalo Jan. 23, 1994 15 Scott Norwood, Buffalo Jan. 5, 1992 14 Steve Christie, Buffalo Jan. 5, 1992 15 Scott Norwood, Buffalo Jan. 23, 1994 17 Total Touchdowns Fred Biletnikoff, Oakland Jan. 22, 1968 2 Max McGee, Green Bay Jan. 15, 1967 2 Max McGee, Green Bay Jan. 15, 1967 2 Elijah Pitts, Green Bay Jan. 15, 1967 3 Max McGee, Green Bay Jan. 15, 2017 3 Max McGee, Green Bay Jan. 15, 2017 3 Max McGee, Green Bay Jan. 15, 2017 3 Max McGee, Jan. 15, 1967 Jan. 15, 2017 3 Max McGee, Jan. 15, 1960 Jan. 15, 2017 3 Max McGee, Jan. 15, 1960 Jan. 15, 2017 3 Max McGee, Jan. 15, 1960 Jan. 15, 2017 3 Max McGee, Jan. 15, 1960 Jan. 15, 2017 3 Max McGee, Jan. 15, 1960 Jan. 15, 2017 3 Max McGee, Jan. 15, 1960 Jan. 15, 2017 3 Max McGee, Jan. 15, 1960 Jan. 15, 2017 3 Max McGee, Jan. 15, 1960 Jan. 15, 1960 3 Max McGee, Jan. 10, 1960 Jan. 15, 1960 3 Max McGee, Jan. 10, 1960 Jan. 15,		Dec. 22, 1968		
18 Chris Boswell, Pittsburgh jan. 15, 2017 15 Scott Norwood, Buffalo jan. 23, 1994 17 Total Touchdowns Jan. 19, 2016 18 Tred Biletnikoff, Oakland Dec. 22, 1968 18 Tred Biletnikoff, Oakland Jan. 23, 1994 19 Max McGee, Green Bay Jan. 15, 1967 19 Warren Wells, Oakland Dec. 22, 1968 2 High Pitts, Green Bay Jan. 15, 1967 2 Warren Wells, Oakland Dec. 22, 1968 2 Andre Reed, Buffalo Jan. 5, 1992 2 Terrell Davis, Denver Jan. 4, 1998 2 Edgerrin James, Indianapolis Jan. 1, 2014 2 Donald Brown, Indianapolis Jan. 1, 2014 2 Donald Brown, Indianapolis Jan. 1, 2014 3 Setto Norwood, Buffalo Jan. 5, 1992 3 Setto Norwood, Buffalo Jan. 5, 1992 4 Degree Blanda, Oakland Dec. 22, 1968 5 Setto Norwood, Buffalo Jan. 5, 1992 6 Chris Boswell, Pittsburgh Jan. 15, 2017 8 George Blanda, Oakland Dec. 22, 1968 9 Jan. 15, 2017 9 Jeff Jaeger, L.A. Reiders Jan. 194 19 Hording Jam. 10 Jeff Jam. 10				
15 Scott Norwood, Buffalo Jan. 5, 1992 A Steve Christic Buffalo Jan. 23, 1994		•		
Total Touchdowns			_	•
Total Touchdowns Sized Biletnikoff, Oakland Dec. 22, 1968 Sized Biletnikoff, Oakland Dec. 22, 1968 A Tourd Marinovich, LA, Raiders Dec. 28, 1991 A Brian Hoyer, Houston Jan. 2016 Jan. 15, 1967 Sized Banda, Houston Jan. 4, 1970 Jan. 15, 1967 Jan. 16, 2016 Jan. 28, 1992 Jan. 4, 1978 Jan. 15, 1967 Jan. 4, 1978 Jan. 16, 2016 Jan. 4, 1978 Jan. 4, 2014 Jan. 16, 2016 Jan. 28, 1974 Jan. 4, 2014 Jan. 16, 2016 Jan. 28, 1974 Jan. 16, 2016 Jan. 28, 1974 Jan. 16, 2016 Jan. 29, 2011 Jan. 16, 2016 Jan. 29, 2011 Jan. 16, 2016 Jan. 29, 2011 Jan. 16, 2016 Jan. 21, 1994 Jan. 16, 2016 Jan. 21, 1994 Jan. 16, 2016 Jan. 29, 2011 Jan. 16, 2016 Jan. 29, 2011			5 Teyton Manning, maianapons	jan. 11, 2004
Total Touchdowns 5 George Blanda, Houston Dec. 23, 1962 3 Thurman Thomas, Buffalo Jan. 23, 1994 4 Todd Marinowich, L. A. Raiders Dec. 23, 1962 2 Elijah Pitts, Green Bay Jan. 15, 1967 3 Joe Namath, N.Y., Jets Dec. 20, 1969 2 Elijah Pitts, Green Bay Jan. 15, 1967 3 Jim Kelly, Buffalo Jan. 5, 1992 2 Freeman McNell, N.Y., Jets Dec. 22, 1968 3 Jim Kelly, Buffalo Jan. 5, 1992 2 Freeman McNell, Sakland Jan. 5, 1992 3 Andrew Luck, Indianapolis Jan. 6, 2007 2 Freeman McNell, M.Y. Jets Jan. 4, 2014 3 Thurman Thomas, Buffalo Jan. 4, 2014 2 Ty. Hilton, Indianapolis Jan. 14, 2014 3 Thurman Thomas, Buffalo Jan. 4, 2014 2 Rob Gronkowski, New England Jan. 16, 2016 3 Rushing Attempts Dec. 28, 1996 5 Steve Christe, Buffalo Jan. 15, 2017 3 Celevon Bell, Pittsburgh Jan. 15, 2017 3 Stove Christe, Buffalo Jan. 23, 1994 3 Leevon Bell, Pittsburgh Jan. 15, 2017 4 Ghriste, Buffalo Jan. 23, 1994 25 Jeseph Addai, Indianapolis Jan. 16, 2007 5 Steve Christe, Buffalo Jan. 2, 2019 <t< td=""><td></td><td>,,</td><td>Interceptions Thrown</td><td></td></t<>		,,	Interceptions Thrown	
3 Freed Biletnikoff, Oakland Joec. 22, 1968 3 Thurman Thomas, Buffalo 3 Inturnan Thomas, Buffalo 3 Daryle Lamonica, Oakland 4 Brian Hoyer, Houston 3 Joen Namath, N.Y. Jets 5 Dec. 20, 1969 2 Warren Wells, Oakland 5 Dec. 22, 1968 2 Freeman McNell, N.Y. Jets 6 Dec. 22, 1968 2 Freeman McNell, N.Y. Jets 7 Dec. 28, 1996 2 Freeman McNell, N.Y. Jets 8 Dec. 20, 1969 2 Terrell Davis, Denver 9 Jan. 4, 1, 1998 2 Edgerrin James, Indianapolis 2 T.Y. Hilton, Indianapolis 2 T.Y. Hilton, Indianapolis 3 Jan. 4, 2014 2 Rob Gronkowski, New England 2 Rob Gronkowski, New England 3 Jan. 15, 2017 3 Scott Norwood, Buffalo 3 Jan. 5, 1992 3 Steve Christie, Buffalo 3 Jan. 6, 2007 3 Billy Cundiff, Baltimore 3 Jan. 9, 2011 3 Jan. 16, 2016 4 Die George Man, Maimi 4 Dec. 22, 1968 2 Jim Turner, N.Y. Jets 5 Dec. 20, 1969 2 Freeman McNell, N.Y. Jets 5 Leroy Thompson, Pittsburgh 3 Jan. 15, 2017 5 Edgerrin James, Indianapolis 3 Jan. 6, 2007 8 Warren Moon, Houston 4 Dec. 23, 1994 5 Stephen Gostkowski, New England 5 Jan. 6, 2007 Pass Attempts (All 40+) 46 George Blanda, Houston 42 Terrell Davis, Denver 43 Jan. 16, 1994 42 Tom Brady, New England 4 Todd Maninoy, Indianapolis 5 Jan. 6, 2007 Pass Completions 5 Warren Moon, Houston 5 Jan. 16, 2016 7 Pass Pass Attempts (All 40+) 46 George Blanda, Houston 5 Jan. 6, 2007 9 Andrew Luck, Indianapolis 5 Jan. 6, 2007 9 Andrew Luck, Indianapolis 7 Jan. 16, 1994 10 Pass (All 300+) 10 Julian Edelman, N.Y. Jets 10 Julian Edelman, N.Y. Jets 10 Julian Edelman, New England 10 Julian Edelma	Total Touchdowns		_	Dec. 23, 1962
3 Thurman Thomas, Buffalo Jan. 23, 1994 Warren Welfs, Green Bay Jan. 15, 1967 Selijah Pitts, Green Bay Jan. 15, 1967 Selijah Pitts, Green Bay Jan. 15, 1967 Selijah Pitts, Green Bay Jan. 15, 1968 Selijah Pitts, Green Bay Jan. 15, 1968 Selijah Pitts, Green Bay Jan. 15, 1968 Selijah Pitts, Green Bay Jan. 5, 1992 Selijah Pitts, Green Bay Jan. 5, 1992 Selijah Pitts, Green Bay Jan. 5, 1992 Selijah Pitts, Indianapolis Jan. 6, 2007 Jan. 4, 1998 Selijah Pitts, Green Bay Jan. 11, 2004 Selijah Pitts, Green Bay Jan. 4, 2014 Selijah Pitts, Green Bay Jan. 16, 2016 Jan. 23, 1994 Jan. 16, 2016 Jan. 24, 2014	3 Fred Biletnikoff, Oakland	Dec. 22, 1968		
2 Max McGee, Green Bay Jan. 15, 1967 2 Warren Wells, Oakland Dec. 22, 1968 3 Daryle Lamonica, Oakland Jan. 5, 1997 3 Jim Kelly, Buffalo Jan. 5, 1992 3 Jim Kelly, Buffalo Jan. 6, 2007 3 Andre Reed, Buffalo Jan. 5, 1992 2 Terrell Davis, Denver Jan. 4, 1998 2 Edgerrin James, Indianapolis Jan. 4, 2014 3 Thurman Thomas, Buffalo Jan. 23, 1994 2 Terrell Davis, Denver Jan. 4, 2014 3 Thurman Thomas, Buffalo Jan. 15, 2017 Jan. 6, 2007 Jan. 6, 2	3 Thurman Thomas, Buffalo	Jan. 23, 1994		
2 Elijah Pitts, Green Bay 2 Warren Wells, Oakland 2 Dec. 22, 1968 3 Freeman McNeil, N.Y. Jets 2 Edgerrin James, Indianapolis 3 Andrew Luck, Indianapolis 3 Andrew Luck, Indianapolis 3 Thurman Thomas, Buffalo 3 Dec. 28, 1994 3 Adam Vinatieri, Indianapolis 3 Dec. 20, 1969 3 Dec. 20, 1969 3 Dec. 20, 1969 2 Edgerrin James, Indianapolis 4 August Martin Mar	2 Max McGee, Green Bay	Jan. 15, 1967	•	•
2 Warren Wells, Oakland Dec. 22, 1968 2 Freeman McNeli, N.Y. jets Dec. 28, 1986 2 Andre Reed, Buffalo Jan. 5, 1992 2 Terrell Davis, Denwer Jan. 4, 1998 2 Edgerrin James, Indianapolis Jan. 4, 2014 3 T.Y. Hilton, Indianapolis Jan. 4, 2014 3 Thurman Thomas, Buffalo Jan. 23, 1994 3 Rob Gronkowski, New England Jan. 16, 2016 3 Chris Boswell, Pittsburgh Jan. 15, 2017 3 Scott Norwood, Buffalo Jan. 5, 1992 3 Steve Christie, Buffalo Jan. 5, 1992 3 Steve Christie, Buffalo Jan. 23, 1994 3 Adam Vinatier, Indianapolis Jan. 6, 2007 3 Billy Cundiff, Baltimore Jan. 6, 2007 2 Jim Turner, N.Y. Jets Dec. 20, 1969 2 Jim Turner, N.Y. Jets Dec. 28, 1991 2 Al Del Greco, Houston Jan. 16, 2016 4 Pete Stoyanovich, Miami Dec. 31, 1994 2 Stephen Gostkowski, New England Jan. 16, 2016 4 Namer Moon, Houston Jan. 16, 2016 4 Namer Moon, Houston Jan. 16, 2016 2 Warren Moon, Houston Jan. 16, 1994 4 Dole Oam Brady, New England Jan. 16, 2016 4 Jan. 16, 2016 4 Sandre Muck, Indianapolis Jan. 4, 2014 3 Warren Moon, Houston Jan. 16, 1994 4 Des Completions 3 Jim Kelly, Buffalo Jan. 23, 1994 3 Apdrev Maning, Dec. 25, 1969 2 Feres Stoyanovich, Miami Dec. 23, 1962 4 Dec. 20, 1969 4 Stephen Gostkowski, New England Jan. 16, 2016 4 Dec. 20, 1969 4 Terrell Davis, Denver Jan. 4, 1998 5 Terrell Davis	2 Elijah Pitts, Green Bay	Jan. 15, 1967		
2 Freeman McNeil, N.Y. Jets Dec. 28, 1986 Jan. 5, 1992 Terrell Davis, Denver Jan. 4, 1998 B. Edgerrin James, Indianapolis Jan. 4, 2014 Jan. 4014 J	2 Warren Wells, Oakland	Dec. 22, 1968		•
2 Andre Reed, Buffalo 2 Terrell Davis, Deriver 3 Jan. 4, 1998 2 Edgerrin James, Indianapolis 2 T.Y. Hilton, Indianapolis 3 Donald Brown, Indianapolis 3 Thurman Thomas, Buffalo 3 Steve Christie, Buffalo 3 Scott Norwood, Buffalo 3 Scott Norwood, Buffalo 3 Steve Christie, Buffalo 3 Adam Vinatieri, Indianapolis 3 Jan. 5, 1992 3 Steve Christie, Buffalo 3 Adam Vinatieri, Indianapolis 4 George Blanda, Oakland 4 Dec. 22, 1968 2 Garo Yepremiam, Miami 4 Dec. 28, 1991 2 Al Del Greco, Houston 2 Pess Stoyanovich, Miami 5 Stephandosi, Indianapolis 5 Stephandosi, Indianapolis 7 Stephandosi, Indianapolis 8 Jan. 16, 2016 Pass Attempts (All 40+) 4 George Blanda, Houston 4 Sumren Moon, Houston 5 Jan. 16, 1994 4 Tom Brady, New England 5 Pess Completions 5 Warren Moon, Houston 5 Jan. 16, 1994 4 Tom Brady, New England 5 Jan. 4, 2014 4 Sa Andrew Luck, Indianapolis 5 Jan. 4, 2014 4 Sa Andrew Luck, Indianapolis 5 Jan. 4, 2014 4 Sa Andrew Luck, Indianapolis 5 Jan. 16, 2016 7 Max Micree Bay 1 Jan. 16, 2016 7 Max Micree Bay 1 Jan. 16, 2016 8 Andrew Luck, Indianapolis 9 Jan. 4, 2014 8 Tom Brady, New England 1 Jan. 16, 2016 9 Haywood Jeffices, Bustimore 1 Jan. 4, 2014 4 Sa Andrew Luck, Indianapolis 3 Andrew Luck, Indianapolis Jan. 4, 2014 4 Sa Amrew Luck, Indianapolis Jan. 4, 2014 4 Sa Dare Rady, New England Jan. 16, 2016 9 Haywood Jeffices, Houston Jan. 16, 1994 4 Sa Andrew Luck, Indianapolis Jan. 4, 2014 4 Sa Dare Rady, New England Jan. 16, 2016 9 Haywood Jeffices, Houston Jan. 16, 2016 9 Haywood Jeffices, Marin Jefices, Houston Jan. 16, 2016 9 Haywood Jeffices, Marin Jefices, Jan. 197 7 Jeff Graham, Pittsburgh Jan. 8, 1994 7 Jeer Brand McReel, Indianapolis Jan. 4, 2014 1 Jone Hay Sa Andrew Luck, Indianapolis Jan. 16, 2016 9 Haywood Jeffices, Houston Jan. 16, 2016 9 Haywood Jeffices, Houston Jan. 16, 2016 9 Haywood Jeffices, Housto	2 Freeman McNeil, N.Y. Jets	Dec. 28, 1986	-	
2 Terrell Davis, Denver 2 Edgerrin James, Indianapolis 3 Thurman Thomas, Buffalo 3 Thurman Thoma	2 Andre Reed, Buffalo	Jan. 5, 1992		
2 T.Y. Hilton, Indianapolis Jan. 4, 2014 2 Donald Brown, Indianapolis Jan. 4, 2014 3 Rob Gronkowski, New England Jan. 16, 2016 3 CeVeon Bell, Pittsburgh Jan. 15, 2017 2 Gedgerin James, Indianapolis Jan. 11, 2004 2 Edgerrin James, Indianapolis Jan. 12, 2017 3 Scott Norwood, Buffalo Jan. 23, 1994 3 Adam Vinatieri, Indianapolis Jan. 6, 2007 3 Billy Cundiff, Baltimore Jan. 9, 2011 2 George Blanda, Oakland Dec. 22, 1968 2 Jim Turner, N.Y. Jets Dec. 20, 1969 2 Jim Turner, N.Y. Jets Dec. 20, 1969 2 Al Del Greco, Houston Jan. 16, 1994 2 Stephen Gostkowski, New England Jan. 16, 2016 4 Namren Moon, Houston Jan. 16, 1994 4 New Fordmann, Houston Jan. 16, 2016 4 Namren Moon, Houston Jan. 16, 2016 4 Rushing Yards (All 300+) 4 Serger Blanda, New England Jan. 16, 2016 4 Namren Moon, Houston Jan. 16, 1994 4 Serger Blanda, New England Jan. 16, 2016 4 Namren Moon, Houston Jan. 16, 1994 4 New Fordmann, Indianapolis Jan. 16, 2016 4 Passing Yards (All 300+) 4 Serger Blanda, New England Jan. 16, 2016 4 Namren Moon, Houston Jan. 16, 1994 4 New Fordmann, Indianapolis Jan. 16, 2016 4 Namren Moon, Houston Jan. 16, 1994 5 Pass Completions 5 Very England Jan. 16, 2016 5 Joe Flacco, Baltimore Jan. 9, 2011 6 Chris Boswell, Pittsburgh Jan. 8, 1994 6 Chris Boswell, Pittsburgh Jan. 18, 1994 7 Pass Receptions 7 Jereman McNeil, N.Y. Jets Dec. 28, 1986 7 Jeve Stophen Gostkowski, New England Jan. 16, 2016 7 Pass Receptions 8 Very England Jan. 16, 2016 8 Namren Moon, Houston Jan. 16, 1994 8 Jeve Stophen Gostkowski, New England Jan. 16, 2016 9 Pass Addrew Luck, Indianapolis Jan. 16, 2016 9 Pass Completions 9 Warren Moon, Houston Jan. 16, 1994 10 Potto Manning, Indianapolis Jan. 4, 2014 11 Potto Manning, Indianapolis Jan. 16, 2016 12 Ferreman McNeil, N.Y. Jets Dec. 28, 1986 13 T.Y. Hilton, Indianapolis Jan. 16, 2016 14 The Marion Butts, San Diego Jan. 2, 1993 15 Terrell Davis, Denver Jan. 4, 1998 16 Jeve Robert Jan. 4, 2014 17 Jeve Robert Jan. 4, 2014 18 Jeve Robert Jan. 4, 2014 19 Hord Ja	2 Terrell Davis, Denver	Jan. 4, 1998	·	•
2 Donald Brown, Indianapolis Jan. 4, 2014 31 Freeman McNeil, N.Y. Jets Dec. 28, 1986 2 Rob Gronkowski, New England Jan. 16, 2016 30 Le'Veon Bell, Pittsburgh Jan. 15, 2017 6 Chris Boswell, Pittsburgh Jan. 5, 1992 25 Edgerrin James, Indianapolis Jan. 8, 1993 3 Scott Norwood, Buffalo Jan. 5, 1992 25 Joseph Addai, Indianapolis Jan. 6, 2007 3 Billy Cundiff, Baltimore Jan. 9, 2011 Hashing Yards (All 100+) Jan. 23, 1994 2 George Blanda, Oakland Dec. 22, 1968 Jeec. 22, 1969 Jeec. 22, 1968 Jeec. 22, 1969 Jeec. 22, 1968 Jan. 16, 2016 Jan. 15, 2017 Jeec. 28, 1991 Jan. 15, 2017 Jeec. 28, 1991 Jan. 16, 2016 Jan. 24, 2014 Jan. 24, 2014 Jan. 24, 2014 Jan. 24, 2014 Jan. 24, 1998 Jan. 24, 1998 Jan. 24, 1998 Jan. 25, 1993 Jan. 25, 1992 Pete Stoyanovich, Miami Dec. 23, 1962 Rushing Touchdowns Jan. 23, 1994 Jan. 24, 1993 Jan. 24, 1993 Jan. 25, 1992 Pass Attempts (All 40+) Jan. 24, 2014 Jan. 24, 2014 Jan. 24, 2014	2 Edgerrin James, Indianapolis	Jan. 11, 2004	Rushing Attempts	
Price Pric	2 T.Y. Hilton, Indianapolis	Jan. 4, 2014	33 Thurman Thomas, Buffalo	Jan. 23, 1994
Field Goals	The state of the s	Jan. 4, 2014	31 Freeman McNeil, N.Y. Jets	Dec. 28, 1986
25 Leroy Thompson, Pittsburgh Jan. 8, 1993	2 Rob Gronkowski, New England	Jan. 16, 2016	30 Le'Veon Bell, Pittsburgh	Jan. 15, 2017
25 Terrell Davis, Denver Jan. 4, 1998			26 Edgerrin James, Indianapolis	Jan. 11, 2004
3 Scott Norwood, Buffalo Jan. 5, 1992 3 Steve Christie, Buffalo Jan. 23, 1994 3 Adam Vinatieri, Indianapolis Jan. 6, 2007 3 Billy Cundiff, Baltimore Jan. 9, 2011 2 George Blanda, Oakland Dec. 22, 1968 2 Garo Yepremiam, Miami Dec. 25, 1971 2 Jeff Jaeger, L.A. Raiders Dec. 20, 1969 2 Al Del Greco, Houston Jan. 16, 1994 2 Stephen Gostkowski, New England Jan. 16, 2016 3 Stewerh Moon, Houston Jan. 16, 1994 4 Neil O'Donnell, Pittsburgh Jan. 18, 2014 4 Neil O'Donnell, Pittsburgh Jan. 18, 2016 4 Ton Brady, New England Jan. 16, 2016 3 Pass Completions 3 Warren Moon, Houston Jan. 16, 1994 4 Poess Completions 3 Warren Moon, Houston Jan. 16, 1994 4 Pass Completions 3 Warren Moon, Houston Jan. 16, 1994 4 Passing Yards (All 300+) 4 Ada Andrew Luck, Indianapolis Jan. 4, 2014 8 Houston Jan. 16, 1994 10 Joe Namath, N.Y. Jets Dec. 20, 1969 Pass Completions 3 Warren Moon, Houston Jan. 16, 1994 4 Ada Andrew Luck, Indianapolis Jan. 4, 2014 8 Houston Jan. 16, 2016 9 Andrew Luck, Indianapolis Jan. 4, 2014 8 Houston Jan. 16, 2016 9 Adam Vinatier, Indianapolis Jan. 4, 2014 9 Adam Vinatier, Indianapolis Jan. 4, 2014 10 Todd Heap, Baltimore Jan. 9, 2011 10 Todd Heap, Baltimore Jan. 9, 2011 10 Todd Heap, Baltimore Jan. 16, 2016 9 Haywood Jeffires, Houston Jan. 16, 2016 7 Max McGee, Green Bay Jan. 15, 1967 7 Paul Warfield, Miami Dec. 22, 1968 304 Peyton Manning, Indianapolis Jan. 16, 2016 7 Pass Receptions 10 Todd Heap, Baltimore Jan. 9, 2011 10 Julian Edelman, New England Jan. 16, 2016 9 Haywood Jeffires, Houston Jan. 16, 1994 7 Fred Biletnikoff, Oakland Dec. 22, 1968 7 Paul Warfield, Miami Dec. 22, 1968 7 Paul Warfield, Miami Dec. 22, 1968 9 Jack Kemp 2 Jeff Graham, Pittsburgh Jan. 8, 1994 7 Joseph Addai, Indianapolis Jan. 6, 2007			25 Leroy Thompson, Pittsburgh	Jan. 8,1993
3 Steve Christie, Buffalo Jan. 23, 1994 3 Adam Vinatieri, Indianapolis Jan. 6, 2007 3 Billy Cundiff, Baltimore Jan. 9, 2011 2 George Blanda, Oakland Dec. 22, 1968 2 Jim Turner, N.Y. Jets Dec. 20, 1969 2 Garo Yepremiam, Miami Dec. 25, 1971 2 Jeff Jaeger, L.A. Raiders Dec. 28, 1991 2 Jeff Jaeger, L.A. Raiders Dec. 28, 1991 2 Pete Stoyanovich, Miami Dec. 31, 1994 2 Pete Stoyanovich, Miami Dec. 31, 1994 2 Stephen Gostkowski, New England Jan. 16, 2016 4 George Blanda, Houston Dec. 23, 1962 4 Neil O'Donnell, Pittsburgh Jan. 8, 1994 4 Neil O'Donnell, Pittsburgh Jan. 16, 2016 4 New England Jan. 16, 2016 2 Freeman McNeil, N.Y. Jets Dec. 28, 1991 3 Thurman Thomas, Buffalo Jan. 2, 1993 4 Pete Stoyanovich, Miami Dec. 31, 1994 4 Neil O'Donnell, Pittsburgh Jan. 8, 1994 4 Neil O'Donnell, Pittsburgh Jan. 8, 1994 4 Neil O'Donnell, Pittsburgh Jan. 16, 2016 4 New England Jan. 16, 2016 4 New England Jan. 16, 2016 5 Pass Completions 3 Warren Moon, Houston Jan. 16, 1994 3 Peter Manning, Indianapolis Jan. 4, 2014 3 Thurman Thomas, Buffalo Jan. 23, 1994 4 Dec. 28, 1991 10 Terrell Davis, Denver Jan. 4, 1998 2 Edigarin James, Indianapolis Jan. 23, 1994 2 Elijah Pitts, Green Bay Jan. 15, 1967 2 Edgerrin James, Indianapolis Jan. 4, 2014 3 Thurman Thomas, Buffalo Jan. 23, 1994 4 Dec. 28, 1991 10 Terrell Davis, Denver Jan. 4, 1998 2 Edgerrin James, Indianapolis Jan. 11, 2004 4 Neil O'Donnell, Pittsburgh Jan. 8, 1994 5 Marion Butts, San Diego Jan. 2, 1993 4 Marion Butts, San Diego Jan. 16, 2016 5 Marion Butts, San Diego Jan. 16, 2016 7 Max McGee, Green Bay Jan. 16, 2016 7 Max McGee, Green Bay Jan. 16, 2016 7 Pass McGee, Green Bay Jan. 15, 1967 7 Paul Warfield, Miami Dec. 22, 1968 7 John Henderson, Minnesota Jan. 1, 1970 7 Paul Warfield, Miami Dec. 25, 1971 7 Joseph Addai, Indianapolis Jan. 6, 2007		•	25 Terrell Davis, Denver	
3 Adam Vinatieri, Indianapolis Jan. 6, 2007 3 Billy Cundiff, Baltimore Jan. 9, 2011 186 Thurman Thomas, Buffalo Jan. 23, 1994 2 George Blanda, Oakland Dec. 22, 1968 170 Le'Ven Bell, Pittsburgh Jan. 15, 2017 2 Jim Turner, N.Y. Jets Dec. 20, 1969 135 Freeman McNeil, N.Y. Jets Dec. 28, 1986 125 Edgerrin James, Indianapolis Jan. 11, 2004 122 Joseph Addai, Indianapolis Jan. 12, 2007 2 Al Del Greco, Houston Jan. 16, 1994 122 Joseph Addai, Indianapolis Jan. 2, 1993 Jan. 2, 1993 107 Nick Bell, L.A. Raiders Dec. 28, 1991 19 Marion Butts, San Diego Jan. 2, 1993 107 Nick Bell, L.A. Raiders Dec. 28, 1991 107 Terrell Davis, Denver Jan. 4, 1998 100 Thurman Thomas, Buffalo Jan. 5, 1992 107 Nick Bell, L.A. Raiders Dec. 28, 1991 107 Terrell Davis, Denver Jan. 4, 1998 100 Thurman Thomas, Buffalo Jan. 5, 1992 107 Thurman Thomas, Buffalo Jan. 23, 1994 2 Elijah Pitts, Green Bay Jan. 15, 1967 107 Tournell, Pittsburgh Jan. 8, 1994 2 Elijah Pitts, Green Bay Jan. 15, 1967 107 Tournell, Pittsburgh Jan. 16, 2016 2 Terrell Davis, Denver Jan. 4, 1998 2 Edgerrin James, Indianapolis Jan. 11, 2004 2 Terrell Davis, Denver Jan. 4, 1998 2 Edgerrin James, Indianapolis Jan. 11, 2004 2 Terrell Davis, Denver Jan. 4, 1998 2 Edgerrin James, Indianapolis Jan. 11, 2004 2 Terrell Davis, Denver Jan. 4, 1998 2 Edgerrin James, Indianapolis Jan. 11, 2004 2 Terrell Davis, Denver Jan. 4, 1998 2 Edgerrin James, Indianapolis Jan. 11, 2004 2 Terrell Davis, Denver Jan. 4, 1998 2 Edgerrin James, Indianapolis Jan. 11, 2004 2 Terrell Davis, Denver Jan. 2, 1993 3 Teytom Manning, Indianapolis Jan. 4, 2014 3 Thurman Thomas, Buffalo Jan. 12, 2014 3 Thurma	·		25 Joseph Addai, Indianapolis	Jan. 6, 2007
3 Billy Cundiff, Baltimore Jan. 9, 2011 2 George Blanda, Oakland Dec. 22, 1968 170 Le'Veon Bell, Pittsburgh Jan. 15, 2017 2 Jim Turner, N.Y. Jets Dec. 20, 1969 135 Freeman McNeil, N.Y. Jets Dec. 28, 1991 125 Edgerrin James, Indianapolis Jan. 11, 2004 122 Joseph Addai, Indianapolis Jan. 6, 2007 124 Joseph Addai, Indianapolis Jan. 6, 2007 125 Edgerrin James, Indianapolis Jan. 6, 2007 126 Edgerrin James, Indianapolis Jan. 6, 2007 126 Edgerrin James, Indianapolis Jan. 6, 2007 127 Joseph Addai, Indianapolis Jan. 6, 2007 128 Joseph Addai, Indianapolis Jan. 23, 1994 107 Nick Bell, L.A. Raiders Dec. 28, 1991 108 Nick Bell, L.A. Raiders Dec. 28, 1		•		
2 George Blanda, Oakland		•		
2 Jim Turner, N.Y. Jets Dec. 20, 1969 2 Garo Yepremiam, Miami Dec. 25, 1971 2 Jeff Jaeger, L.A. Raiders Dec. 28, 1991 2 Passe, L.A. Raiders Dec. 28, 1991 2 Pete Stoyanovich, Miami Dec. 31, 1994 2 Stephen Gostkowski, New England Jan. 16, 2016 Pass Attempts (All 40+) 46 George Blanda, Houston Dec. 23, 1962 45 Andrew Luck, Indianapolis Jan. 4, 2014 47 Warren Moon, Houston Jan. 16, 1994 48 Warren Moon, Houston Jan. 16, 1994 49 Joe Namath, N.Y. Jets Dec. 20, 1969 29 Andrew Luck, Indianapolis Jan. 6, 2007 29 Andrew Luck, Indianapolis Jan. 4, 2014 28 Tom Brady, New England Jan. 16, 2016 29 Fassing Yards (All 300+) 40 Joe Namath, N.Y. Jets Dec. 20, 1969 41 Dessing Yards (All 300+) 42 Nameren Moon, Houston Jan. 16, 1994 43 Marren Moon, Houston Jan. 16, 1994 43 Warren Moon, Houston Jan. 16, 2016 44 Nameren Moon, Houston Jan. 16, 2016 45 Joe Flacco, Baltimore Jan. 9, 2011 46 Jan. 40 J	•	•		•
2 Garo Yepremiam, Miami Dec. 25, 1971 2 Jeff Jaeger, L.A. Raiders Dec. 28, 1991 2 Al Del Greco, Houston Jan. 16, 1994 2 Pete Stoyanovich, Miami Dec. 31, 1994 2 Stephen Gostkowski, New England Jan. 16, 2016 Pass Attempts (All 40+) 46 George Blanda, Houston Dec. 23, 1962 45 Andrew Luck, Indianapolis Jan. 4, 2014 48 Warren Moon, Houston Jan. 16, 1994 49 Neil O'Donnell, Pittsburgh Jan. 8, 1994 42 Tom Brady, New England Jan. 16, 2016 Pass Completions 32 Warren Moon, Houston Jan. 16, 1994 31 Peyton Manning, Indianapolis Jan. 4, 2014 28 Tom Brady, New England Jan. 16, 2016 29 Andrew Luck, Indianapolis Jan. 4, 2014 28 Tom Brady, New England Jan. 16, 2016 29 Andrew Luck, Indianapolis Jan. 4, 2014 28 Tom Brady, New England Jan. 16, 2016 29 Andrew Luck, Indianapolis Jan. 4, 2014 28 Tom Brady, New England Jan. 16, 2016 29 Andrew Luck, Indianapolis Jan. 4, 2014 28 Tom Brady, New England Jan. 16, 2016 29 Andrew Luck, Indianapolis Jan. 4, 2014 28 Tom Brady, New England Jan. 16, 2016 306 Warren Moon, Houston Jan. 16, 1994 443 Andrew Luck, Indianapolis Jan. 4, 2014 306 Warren Moon, Houston Jan. 16, 1994 306 Warren Moon, Houston Jan. 16, 1994 307 Pass Mathematical Pass Statempts Smith, Oakland Jan. 16, 2016 308 Warren Moon, Houston Jan. 16, 1994 309 Warren Moon, Houston Jan. 16, 2016 300 Tom Brady, New England Jan. 16, 2016 301 Tom Brady, New England Jan. 16, 2016 302 Tom Brady, New England Jan. 16, 2016 303 Tom Brady, New England Jan. 16, 2016 304 Peyton Manning, Indianapolis Jan. 11, 2004 305 Warren Moon, Houston Jan. 16, 2016 306 Warren Moon, Houston Jan. 16, 1994 307 Paul Warfield, Miami Dec. 22, 1968 308 Warren Moon, Houston Jan. 16, 2016 309 Jack Kemp 309 Jack Kemp 3198 Jan. 11, 2004 3199 Jan. 11, 2004 320 Tom Brady, New England Jan. 16, 2016 330 Jan. 11, 1970 345 Daryle Lamonica, Oakland Jan. 16, 2016 345 Daryle Lamonica, Oakland Jan. 16, 2016 346 Jan. 17, 2014 347 Jan. 18, 1994 348 Jan. 1994 349 Jan. 1994 349 Jan. 1994 349 Jan. 1994 349 Jan. 1994 340 Jan. 1994 341 Jan. 1994 342 Jan. 1994 343 Jan. 1994 344 Jan. 1994 345	-			
2 Jeff Jaeger, L.A. Raiders Dec. 28, 1991 122 Joseph Addai, Indianapolis Jan. 6, 2007 2 Al Del Greco, Houston Jan. 16, 1994 119 Marion Butts, San Diego Jan. 2, 1993 2 Pete Stoyanovich, Miami Dec. 31, 1994 107 Nick Bell, L.A. Raiders Dec. 28, 1991 2 Stephen Gostkowski, New England Jan. 16, 2016 101 Terrell Davis, Denver Jan. 4, 1998 46 George Blanda, Houston Dec. 23, 1962 Rushing Touchdowns 45 Andrew Luck, Indianapolis Jan. 4, 2014 3 Thurman Thomas, Buffalo Jan. 23, 1994 42 Warren Moon, Houston Jan. 16, 1994 2 Elijah Pitts, Green Bay Jan. 15, 1967 42 Tom Brady, New England Jan. 16, 2016 2 Freeman McNeil, N.Y. Jets Dec. 28, 1986 40 Joe Namath, N.Y. Jets Dec. 20, 1969 2 Edgerrin James, Indianapolis Jan. 41, 1998 31 Peyton Manning, Indianapolis Jan. 6, 2007 29 Andrew Luck, Indianapolis Jan. 6, 2016 25 Joe Flacco, Baltimore Jan. 2014 26 Joe Flacco, Baltimore Jan. 4, 2014 27 Joe Flacco, Baltimore Jan. 4, 2014 28 Charles Smith, Oakland Jan. 6, 2007 Passing Yards (All 300+) Jan. 4, 2014			-	
2 Al Del Greco, Houston Jan. 16, 1994 2 Pete Stoyanovich, Miami Dec. 31, 1994 2 Stephen Gostkowski, New England Jan. 16, 2016 3 Stephen Gostkowski, New England Jan. 16, 2016 45 Andrew Luck, Indianapolis Jan. 4, 2014 47 Joen Brady, New England Jan. 16, 2016 48 Tom Brady, New England Jan. 16, 2016 49 Passing Yards (All 300+) Passing Yards (All 300+) 2 Al Del Greco, Houston Jan. 16, 1994 40 Joen Ramshing Touchdowns 41 Dec. 23, 1962 42 Tom Brady, New England Jan. 16, 2016 43 Dec. 24, 1968 44 Tom Brady, New England Jan. 16, 2016 45 Andrew Luck, Indianapolis Jan. 2014 46 George Blanda, Houston Jan. 16, 1994 47 Joen Brady, New England Jan. 16, 1994 48 Tom Brady, New England Jan. 16, 2016 49 Haywood Jeffires, Houston Jan. 2, 1993 40 Joe Namath, N.Y. Jets 40 Joe Namath, N.Y. Jets 41 Dec. 20, 1969 42 Tom Brady, New England Jan. 16, 2016 43 Tyr. Hilton, Indianapolis Jan. 4, 2014 44 Andrew Luck, Indianapolis Jan. 4, 2014 45 Joer Jedeman, New England Jan. 16, 2016 46 Haywood Jeffires, Houston Jan. 16, 1994 47 Andrew Luck, Indianapolis Jan. 4, 2014 48 Andrew Luck, Indianapolis Jan. 4, 2014 49 Andrew Luck, Indianapolis Jan. 16, 1994 40 Joer Brady, New England Jan. 16, 2016 40 Joer Brady, New England Jan. 16, 2016 41 Terrell Davis, Denver Jan. 23, 1994 42 Terrell Davis, Denver Jan. 24, 1998 43 Edgerrin James, Indianapolis Jan. 14, 1904 44 Marion Butts, San Diego 45 Andrew Luck, Indianapolis Jan. 6, 2016 46 Haywood Jeffires, Houston Jan. 16, 1994 47 Ala Nodrew Luck, Indianapolis Jan. 16, 2016 48 Charles Smith, Oakland Jan. 16, 2016 49 Haywood Jeffires, Houston Jan. 16, 1994 40 Joen Brady, New England Jan. 16, 2016 40 Joen Brady, New England Jan. 16, 2016 41 Terrell Davis, Denver Jan. 23, 1994 42 Teligh Pitts, Green Bay Jan. 16, 1994 43 Terrell Davis, Denver Jan. 24, 1998 44 Terrell Davis, Denver Jan. 24, 1998 45 Alarion Butts, San Diego 46 Terrell Davis, Denver Jan. 24, 1998 47 Joen Brady, New England Jan. 16, 2016 48 Marion Butts, San Diego 49 Andreh Moon, Houston Jan. 16, 1994 40 Jan. 4, 2014 41 Jan. 4, 2014 41 Jan. 4, 2014				
2 Pete Stoyanovich, Miami Dec. 31, 1994 2 Stephen Gostkowski, New England Jan. 16, 2016 Pass Attempts (All 40+) 46 George Blanda, Houston Dec. 23, 1962 45 Andrew Luck, Indianapolis Jan. 4, 2014 43 Warren Moon, Houston Jan. 16, 1994 42 Neil O'Donnell, Pittsburgh Jan. 8, 1994 42 Tom Brady, New England Jan. 16, 2016 2 Pass Completions 32 Warren Moon, Houston Jan. 16, 1994 28 Tom Brady, New England Jan. 16, 2016 29 Andrew Luck, Indianapolis Jan. 4, 2014 28 Tom Brady, New England Jan. 16, 2016 29 Flacco, Baltimore Jan. 9, 2011 25 Joe Flacco, Baltimore Jan. 9, 2011 443 Andrew Luck, Indianapolis Jan. 4, 2014 28 Tom Brady, New England Jan. 16, 2016 49 Haywood Jeffires, Houston Jan. 16, 2016 40 Julian Edelman, New England Jan. 16, 2016 410 Todd Heap, Baltimore Jan. 9, 2011 411 Julian Edelman, New England Jan. 16, 2016 412 Haywood Jeffires, Houston Jan. 16, 1994 413 Andrew Luck, Indianapolis Jan. 4, 2014 4143 Andrew Luck, Indianapolis Jan. 4, 2014 415 Andrew Luck, Indianapolis Jan. 4, 2014 416 George Blanda, Houston Jan. 16, 2016 417 Haywood Jeffires, Houston Jan. 16, 2016 42 Terrell Davis, Denver Jan. 19, 2011 43 Marion Butts, San Diego Jan. 2, 1993 44 Marion Butts, San Diego Jan. 2, 1993 45 Marion Butts, San Diego Jan. 4, 2014 46 Haywood Jan. 16, 2016 47 John Henderson, Minianapolis Jan. 16, 2016 48 Haywood Jeffires, Houston Jan. 16, 1994 49 Haywood Jeffires, Houston Jan. 16, 1994 40 Julian Edelman, New England Jan. 16, 2016 40 Julian Edelman, New England Jan. 16, 1994 415 Andrew Luck, Indianapolis Jan. 11, 2004 417 Haywood Jeffires, Houston Jan. 16, 1994 418 Andrew Luck, Indianapolis Jan. 11, 2004 419 Haywood Jeffires, Houston Jan. 16, 1994 419 Haywood Jeffires, Houston Jan. 16, 1994 410 Haywood Jeffires, Houston Jan. 16, 1994 411 Haywood Jeffires, Houston Jan. 16, 1994 411 Haywood Jeffires, Houston Jan. 16, 1994 412 Haywood Jeffires, Houston Jan. 16, 1994 413 Haywood Jeffires, Houston Jan. 16, 2016 419 Haywood Jeffires, Houston Jan. 16, 2016 419 Haywood Jeffires, Houston Jan. 16, 2016 419 Haywood Jeffires, Houston J				
2 Stephen Gostkowski, New England Jan. 16, 2016 101 Terrell Davis, Denver Jan. 4, 1998 100 Thurman Thomas, Buffalo Jan. 5, 1992				•
Pass Attempts (All 40+) 46 George Blanda, Houston Dec. 23, 1962 45 Andrew Luck, Indianapolis Jan. 4, 2014 43 Warren Moon, Houston Jan. 16, 1994 42 Neil O'Donnell, Pittsburgh Jan. 8, 1994 42 Tom Brady, New England Jan. 16, 2016 40 Joe Namath, N.Y. Jets Dec. 20, 1969 42 Edgerrin James, Indianapolis Jan. 4, 1998 42 Tom Brady, New England Jan. 16, 1994 43 Warren Moon, Houston Jan. 16, 1994 31 Peyton Manning, Indianapolis Jan. 4, 2014 28 Tom Brady, New England Jan. 16, 2016 29 Andrew Luck, Indianapolis Jan. 4, 2014 25 Joe Flacco, Baltimore Jan. 9, 2011 Passing Yards (All 300+) Jan. 9, 2011 443 Andrew Luck, Indianapolis Jan. 4, 2014 25 Joe Flacco, Baltimore Jan. 9, 2011 10 Todd Heap, Baltimore Jan. 9, 2011 10 Todd Heap, Baltimore Jan. 16, 1994 345 Daryle Lamonica, Oakland Dec. 22, 1968 306 Warren Moon, Houston Jan. 16, 1994 304 Peyton Manning, Indianapolis Jan. 16, 2016 <t< td=""><td>-</td><td></td><td></td><td></td></t<>	-			
Pass Attempts (All 40+) 46 George Blanda, Houston Dec. 23, 1962 45 Andrew Luck, Indianapolis Jan. 4, 2014 43 Warren Moon, Houston Jan. 16, 1994 42 Neil O'Donnell, Pittsburgh Jan. 8, 1994 42 Tom Brady, New England Jan. 16, 2016 40 Joe Namath, N.Y. Jets Dec. 20, 1969 Long Run 32 Warren Moon, Houston Jan. 16, 1994 31 Peyton Manning, Indianapolis Jan. 6, 2007 29 Andrew Luck, Indianapolis Jan. 4, 2014 28 Tom Brady, New England Jan. 16, 2016 25 Joe Flacco, Baltimore Jan. 9, 2011 10 Todd Heap, Baltimore Jan. 16, 2016 Passing Yards (All 300+) 9 Haywood Jeffires, Houston Jan. 16, 2016 43 Andrew Luck, Indianapolis Jan. 4, 2014 9 Dallas Clark, Indianapolis Jan. 16, 2016 443 Andrew Luck, Indianapolis Jan. 4, 2014 9 Dallas Clark, Indianapolis Jan. 6, 2007 345 Daryle Lamonica, Oakland Dec. 22, 1968 8 Charles Smith, Oakland Jan. 6, 2007 306 Warren Moon, Houston Jan. 16, 1994 7 Max McGee, Green Bay Jan. 15, 1967	2 Stephen Gostkowski, New Englan	d Jan. 16, 2016		
46 George Blanda, Houston Dec. 23, 1962 45 Andrew Luck, Indianapolis Jan. 4, 2014 3 Thurman Thomas, Buffalo Jan. 23, 1994 43 Warren Moon, Houston Jan. 16, 1994 2 Elijah Pitts, Green Bay Jan. 15, 1967 42 Neil O'Donnell, Pittsburgh Jan. 8, 1994 2 Freeman McNeil, N.Y. Jets Dec. 28, 1986 42 Tom Brady, New England Jan. 16, 2016 2 Terrell Davis, Denver Jan. 4, 1998 40 Joe Namath, N.Y. Jets Dec. 20, 1969 Long Run 32 Warren Moon, Houston Jan. 16, 1994 54 Marion Butts, San Diego Jan. 2, 1993 31 Peyton Manning, Indianapolis Jan. 6, 2007 Pass Receptions Long Run 54 Marion Butts, San Diego Jan. 2, 1993 28 Tom Brady, New England Jan. 16, 2016 Jan. 16, 2016 Jan. 16, 2016 Jan. 16, 2016 Jan. 4, 2014 Jan. 4, 2014 Jan. 4, 2014 Jan. 9, 2011 Jan. 4, 2014 Jan. 16, 2016	Dogs Attomats (All 40+)		100 Thurman Thomas, Buffalo	Jan. 5, 1992
45 Andrew Luck, Indianapolis Jan. 4, 2014 43 Warren Moon, Houston Jan. 16, 1994 42 Neil O'Donnell, Pittsburgh Jan. 8, 1994 42 Tom Brady, New England Jan. 16, 2016 43 Jan. 16, 2016 44 Tom Brady, New England Jan. 16, 2016 45 Jan. 2016 46 Joe Namath, N.Y. Jets Dec. 20, 1969 48 Warren Moon, Houston Jan. 16, 1994 40 Joe Namath, N.Y. Jets Dec. 20, 1969 40 Joe Namath, N.Y. Jets Dec. 20, 1969 41 Long Run 42 Tom Brady, New England Jan. 16, 1994 43 Peyton Manning, Indianapolis Jan. 4, 2014 45 Joe Flacco, Baltimore Jan. 9, 2011 46 Jan. 4, 2014 47 Joe Passing Yards (All 300+) 48 Andrew Luck, Indianapolis Jan. 4, 2014 48 Andrew Luck, Indianapolis Jan. 4, 2014 49 Dallas Clark, Indianapolis Jan. 6, 2007 40 Jan. 16, 1994 413 Andrew Luck, Indianapolis Jan. 4, 2014 414 Andrew Luck, Indianapolis Jan. 4, 2014 415 Daryle Lamonica, Oakland Dec. 22, 1968 416 Jan. 16, 1994 417 Joe Pass 417 Joe Pass 42 Freeman McNeil, N.Y. Jets Dec. 28, 1986 42 Terrell Davis, Denver Jan. 11, 2004 42 Freeman McNeil, N.Y. Jets Dec. 28, 1986 43 Thurman Thomas, Buffalo 44 Light Pitts, Green Bay Jan. 15, 1967 44 Jereman McNeil, N.Y. Jets Dec. 28, 1986 44 Tom Brady, New England Jan. 16, 1994 45 Amarion Butts, San Diego Jan. 2, 1993 46 Marion Butts, San Diego Jan. 2, 1993 47 Harion Butts, San Diego Jan. 2, 1993 48 Amarion Butts, San Diego Jan. 2, 1993 48 Harion Butts, San Diego Jan. 2, 1993 49 Jan. 4, 2014 40 Jereman McNeil, N.Y. Jets Dec. 28, 1986 40 Jan. 4, 1990 41 Jan. 4, 2014 41 Todd Heap, Baltimore Jan. 9, 2011 42 Hassing Pass 43 Thurman Thomas, Buffer Bay 44 Tereman McNeil, N.Y. Jets 44 Tom Brady, New England Jan. 16, 2016 45 Hassing Pass 46 Jan. 4, 2014 47 Jan. 4, 2014 48 Tom Brady, New England Jan. 16, 2016 48 Charles Smith, Oakland Jan. 4, 1970 49 Dallas Clark, Indianapolis Jan. 16, 2016 40 Hassing Pass 40 Jan. 4, 2014 41 Todd Heap, Baltimore Jan. 9, 2011 41 Todd Heap, Baltimore Jan. 9, 2011 41 Todd Heap, Baltimore Jan. 9, 2011 41 Todd		Doc 22 1062	Bughing Touchdowns	
43 Warren Moon, Houston Jan. 16, 1994 2 Elijah Pitts, Green Bay Jan. 15, 1967 42 Neil O'Donnell, Pittsburgh Jan. 8, 1994 2 Freeman McNeil, N.Y. Jets Dec. 28, 1986 42 Tom Brady, New England Jan. 16, 2016 2 Terrell Davis, Denver Jan. 4, 1998 40 Joe Namath, N.Y. Jets Dec. 20, 1969 2 Edgerrin James, Indianapolis Jan. 11, 2004 Pass Completions 32 Warren Moon, Houston Jan. 16, 1994 54 Marion Butts, San Diego Jan. 2, 1993 31 Peyton Manning, Indianapolis Jan. 4, 2014 Pass Receptions 28 Tom Brady, New England Jan. 16, 2016 13 T.Y. Hilton, Indianapolis Jan. 4, 2014 25 Joe Flacco, Baltimore Jan. 9, 2011 10 Todd Heap, Baltimore Jan. 9, 2011 10 Todd Heap, Baltimore Jan. 9, 2011 10 Todd Heap, Baltimore Jan. 16, 2016 Passing Yards (All 300+) 9 Haywood Jeffires, Houston Jan. 16, 2016 9 Haywood Jeffires, Houston Jan. 16, 1994 345 Daryle Lamonica, Oakland Dec. 22, 1968 306 Warren Moon, Houston Jan. 16, 1994 307 Payle Lamonica, Oakland Jan. 11, 2004 308 Peyton Manning, Indianapolis Jan. 11, 2004				lan 22 1004
42 Neil O'Donnell, Pittsburgh Jan. 8, 1994 2 Freeman McNeil, N.Y. Jets Dec. 28, 1986 42 Tom Brady, New England Jan. 16, 2016 2 Terrell Davis, Denver Jan. 4, 1998 40 Joe Namath, N.Y. Jets Dec. 20, 1969 2 Edgerrin James, Indianapolis Jan. 11, 2004 Pass Completions 32 Warren Moon, Houston Jan. 16, 1994 54 Marion Butts, San Diego Jan. 2, 1993 31 Peyton Manning, Indianapolis Jan. 6, 2007 Pass Receptions Jan. 4, 2014 28 Tom Brady, New England Jan. 16, 2016 Jan. 16, 2016 Jan. 17, Hilton, Indianapolis Jan. 4, 2014 25 Joe Flacco, Baltimore Jan. 9, 2011 10 Todd Heap, Baltimore Jan. 9, 2011 10 Julian Edelman, New England Jan. 16, 2016 9 Haywood Jeffires, Houston Jan. 16, 1994 443 Andrew Luck, Indianapolis Jan. 4, 2014 9 Dallas Clark, Indianapolis Jan. 6, 2007 306 Warren Moon, Houston Jan. 16, 1994 7 Max McGee, Green Bay Jan. 15, 1967 304 Peyton Manning, Indianapolis Jan. 11, 2004 7 Fred Biletnikoff, Oakland Dec. 22, 1968 302 Tom Brady, New England Jan. 16, 2016 7				
42 Tom Brady, New England Jan. 16, 2016 2 Terrell Davis, Denver Jan. 4, 1998 40 Joe Namath, N.Y. Jets Dec. 20, 1969 2 Edgerrin James, Indianapolis Jan. 11, 2004 Pass Completions 32 Warren Moon, Houston Jan. 16, 1994 54 Marion Butts, San Diego Jan. 2, 1993 Pass Receptions 28 Tom Brady, New England Jan. 4, 2014 13 T.Y. Hilton, Indianapolis Jan. 4, 2014 25 Joe Flacco, Baltimore Jan. 9, 2011 10 Todd Heap, Baltimore Jan. 9, 2011 Passing Yards (All 300+) 9 Haywood Jeffires, Houston Jan. 16, 2016 9 Haywood Jeffires, Houston Jan. 16, 1994 9 Dallas Clark, Indianapolis Jan. 6, 2007 345 Daryle Lamonica, Oakland Dec. 22, 1968 8 Charles Smith, Oakland Jan. 4, 1970 306 Warren Moon, Houston Jan. 16, 1994 7 Max McGee, Green Bay Jan. 15, 1967 304 Peyton Manning, Indianapolis Jan. 11, 2004 7 Fred Biletnikoff, Oakland Dec. 22, 1968 302 Tom Brady, New England Jan. 16, 2016 7 John Henderson, Minnesota Jan. 1, 1970 7 Paul Warfield, Miami Dec. 25, 1971		•		
Pass Completions 32 Warren Moon, Houston 31 Peyton Manning, Indianapolis 32 Tom Brady, New England 32 Jan. 4, 2014 33 Passing Yards (All 300+) 443 Andrew Luck, Indianapolis 345 Daryle Lamonica, Oakland 366 Warren Moon, Houston 37 Jan. 4, 2014 38 Completions 39 Long Run 30 Amaion Butts, San Diego 30 Jan. 2, 1993 30 Pass Receptions 30 Tom Brady, New England 31 T.Y. Hilton, Indianapolis 32 Jan. 4, 2014 33 T.Y. Hilton, Indianapolis 34 T.Y. Hilton, Indianapolis 35 Jan. 4, 2014 36 Jan. 9, 2011 37 Jan. 9, 2011 38 Charles Smith, New England 39 Dallas Clark, Indianapolis 30 Warren Moon, Houston 30 Warren Moon, Houston 30 Jan. 16, 1994 30 Peyton Manning, Indianapolis 30 Jan. 11, 2004 30 Fred Biletnikoff, Oakland 30 Dec. 22, 1968 30 Jan. 11, 2004 30 Jan. 16, 2016 30 Jan. 17, 2004 30 Jan. 18, 1994 30 Jan. 1994 30 Jan. 1994 30 Jan. 1994 30 Jan. 1999 30 J	_		-	
Pass Completions 32 Warren Moon, Houston 31 Peyton Manning, Indianapolis 29 Andrew Luck, Indianapolis 28 Tom Brady, New England 25 Joe Flacco, Baltimore Passing Yards (All 300+) 443 Andrew Luck, Indianapolis 35 Daryle Lamonica, Oakland 36 Warren Moon, Houston 37 Peyton Manning, Indianapolis 38 Tom Brady, New England 49 Haywood Jeffires, Houston 40 Passing Yards (All 300+) 41 Passing Yards (All 300+) 42 Pass Receptions 43 T.Y. Hilton, Indianapolis 44 Jan. 4, 2014 45 Julian Edelman, New England 46 Passing Yards (All 300+) 47 Passing Yards (All 300+) 48 Charles Smith, Oakland 48 Charles Smith, Oakland 49 Dallas Clark, Indianapolis 40 Dec. 22, 1968 40 Peyton Manning, Indianapolis 40 Jan. 16, 1994 41 Andrew Luck, Indianapolis 42 Dallas Clark, Indianapolis 43 Darles Smith, Oakland 44 Darles Smith, Oakland 45 Darles Smith, Oakland 46 Dec. 22, 1968 47 John Henderson, Minnesota 48 Darles Marion Butts, San Diego 48 Marion Butts, San Diego 49 Jan. 2, 1993 49 Jan. 4, 2014 40 Todd Heap, Baltimore 40 Jan. 4, 2014 40 Pass Receptions 40 Jan. 4, 2014 41 Todd Heap, Baltimore 40 Jan. 4, 2014 41 Dan. 16, 2016 42 Dan. 4, 2014 43 Andrew Luck, Indianapolis 40 Jan. 16, 2016 41 Jan. 4, 2014 42 Dan. 16, 2016 42 Dan. 4, 2014 43 Andrew Luck, Indianapolis 40 Jan. 4, 2014 41 Todd Heap, Baltimore 40 Jan. 4, 2014 41 Dan. 4, 2014 42 Dan. 4, 2014 43 Andrew Luck, Indianapolis 40 Jan. 4, 2014 41 Todd Heap, Baltimore 40 Jan. 4, 2014 41 Todd Heap, Baltimore 41 Jan. 4, 2014 42 Dan. 4, 2014 42 Dan. 4, 2014 43 Andrew Luck, Indianapolis 40 Jan. 4, 2014 41 Todd Heap, Baltimore 41 Jan. 4, 2014 42 Dan. 4, 2014 42 Dan. 4, 2014 42 Dan. 4, 2014 43 Andrew Luck, Indianapolis 44 Jan. 4, 2014 45 Marion Butts, Can. 4 46 Marion Butts, Can. 4 46 Marion Butts, Can. 4 47 John Henderson, Minnesota 47 John Henderson, Minnesota			•	
32 Warren Moon, Houston 31 Peyton Manning, Indianapolis 32 Andrew Luck, Indianapolis 33 Fan. 4, 2014 34 Tom Brady, New England 35 Jan. 4, 2016 36 Jan. 9, 2011 Passing Yards (All 300+) 443 Andrew Luck, Indianapolis 36 Warren Moon, Houston 37 Daryle Lamonica, Oakland 38 Warren Moon, Houston 39 Haywood Jeffires, Houston 306 Warren Moon, Houston 307 Jan. 16, 1994 308 Peyton Manning, Indianapolis 309 Jan. 16, 2016 300 Tom Brady, New England 300 Jan. 16, 2016 301 T.Y. Hilton, Indianapolis 302 Haywood Jeffires, Houston 303 Haywood Jeffires, Houston 304 Peyton Moon, Houston 305 Jan. 4, 2014 306 Warren Moon, Houston 307 Jan. 16, 1994 308 Peyton Manning, Indianapolis 309 Jan. 11, 2004 300 Tom Brady, New England 300 Jan. 16, 2016 300 Tom Brady, New England 301 Jan. 16, 2016 302 Tom Brady, New England 303 Jan. 16, 2016 304 Peyton Manning, Indianapolis 305 Jan. 16, 2016 306 Jan. 16, 2016 307 John Henderson, Minnesota 308 Jan. 1, 1970 309 Pass 309 Jan. 2, 1993 301 Jan. 2, 1993 301 Jan. 2, 1993 301 Jan. 2, 1993 301 Jan. 2, 1993 302 Jan. 2, 1993 303 Jan. 2, 1993 304 Marion Butts, San Diego 304 Marion Butts, San Diego 305 Jan. 2, 1993 307 May Receptions 308 Jan. 4, 2014 309 Jan. 4, 2014 309 Jan. 4, 2014 309 Jan. 16, 2016 300 Jan. 16, 2016 301 Jan. 16, 2016 302 Jan. 16, 2016 303 Jan. 16, 2016 304 Marion Butts, San Diego 305 Jan. 2, 1993 305 Jan. 4, 2014 305 Jan. 4, 2014 307 Jan. 16, 2016 308 Charles Smith, Oakland 309 Jan. 16, 1994 309 Jan. 16, 1994 300 Jan. 16, 2016 309 Jan. 16, 2016 300 Jan. 16, 2016 300 Jan. 16, 2016 300 Jan. 16, 2016 301 Jan. 16, 2016 302 Jan. 16, 2016 303 Jan. 16, 2016 303 Jan. 16, 2016 304 Jan. 16, 2016 305 Jan. 16, 2016 307 Jan. 16, 2016 308 Jan. 16, 2016 308 Jan. 16, 2016 309 Jan. 16, 2016 309 Jan. 16, 2016 309 Jan. 16, 2016 300 Jan. 16, 2016 301 Jan. 16, 2016 301 Jan. 16, 2016 302 Jan. 16, 2016 303 Jan. 16, 2016 303 Jan. 16, 2016 304 Jan. 16, 2016 307 Jan. 16, 2016 308 Jan. 16,	40 Joe Namach, N.T. Jets	Dec. 20, 1909	2 Lugeriii james, mulanapolis	Jan. 11, 2004
32 Warren Moon, Houston 31 Peyton Manning, Indianapolis 32 Andrew Luck, Indianapolis 33 Fan. 4, 2014 34 Tom Brady, New England 35 Jan. 4, 2016 36 Jan. 9, 2011 Passing Yards (All 300+) 443 Andrew Luck, Indianapolis 36 Warren Moon, Houston 37 Daryle Lamonica, Oakland 38 Warren Moon, Houston 39 Haywood Jeffires, Houston 306 Warren Moon, Houston 307 Jan. 16, 1994 308 Peyton Manning, Indianapolis 309 Jan. 16, 2016 300 Tom Brady, New England 300 Jan. 16, 2016 301 T.Y. Hilton, Indianapolis 302 Haywood Jeffires, Houston 303 Haywood Jeffires, Houston 304 Peyton Moon, Houston 305 Jan. 4, 2014 306 Warren Moon, Houston 307 Jan. 16, 1994 308 Peyton Manning, Indianapolis 309 Jan. 11, 2004 300 Tom Brady, New England 300 Jan. 16, 2016 300 Tom Brady, New England 301 Jan. 16, 2016 302 Tom Brady, New England 303 Jan. 16, 2016 304 Peyton Manning, Indianapolis 305 Jan. 16, 2016 306 Jan. 16, 2016 307 John Henderson, Minnesota 308 Jan. 1, 1970 309 Pass 309 Jan. 2, 1993 301 Jan. 2, 1993 301 Jan. 2, 1993 301 Jan. 2, 1993 301 Jan. 2, 1993 302 Jan. 2, 1993 303 Jan. 2, 1993 304 Marion Butts, San Diego 304 Marion Butts, San Diego 305 Jan. 2, 1993 307 May Receptions 308 Jan. 4, 2014 309 Jan. 4, 2014 309 Jan. 4, 2014 309 Jan. 16, 2016 300 Jan. 16, 2016 301 Jan. 16, 2016 302 Jan. 16, 2016 303 Jan. 16, 2016 304 Marion Butts, San Diego 305 Jan. 2, 1993 305 Jan. 4, 2014 305 Jan. 4, 2014 307 Jan. 16, 2016 308 Charles Smith, Oakland 309 Jan. 16, 1994 309 Jan. 16, 1994 300 Jan. 16, 2016 309 Jan. 16, 2016 300 Jan. 16, 2016 300 Jan. 16, 2016 300 Jan. 16, 2016 301 Jan. 16, 2016 302 Jan. 16, 2016 303 Jan. 16, 2016 303 Jan. 16, 2016 304 Jan. 16, 2016 305 Jan. 16, 2016 307 Jan. 16, 2016 308 Jan. 16, 2016 308 Jan. 16, 2016 309 Jan. 16, 2016 309 Jan. 16, 2016 309 Jan. 16, 2016 300 Jan. 16, 2016 301 Jan. 16, 2016 301 Jan. 16, 2016 302 Jan. 16, 2016 303 Jan. 16, 2016 303 Jan. 16, 2016 304 Jan. 16, 2016 307 Jan. 16, 2016 308 Jan. 16,	Pass Completions		Lona Run	
31 Peyton Manning, Indianapolis 29 Andrew Luck, Indianapolis 28 Tom Brady, New England 25 Joe Flacco, Baltimore Jan. 9, 2011 Passing Yards (All 300+) 443 Andrew Luck, Indianapolis Jan. 4, 2014 345 Daryle Lamonica, Oakland 306 Warren Moon, Houston Jan. 16, 1994 304 Peyton Manning, Indianapolis Jan. 16, 2016 Jan. 16, 1994 Jan. 16, 2016 Passing Yards (All 300+) 47 Fred Biletnikoff, Oakland Jan. 16, 1968 Jan. 11, 1970 78 Paul Warfield, Miami Dec. 25, 1971 Long Pass 7 Joseph Addai, Indianapolis Jan. 8, 1994 7 Joseph Addai, Indianapolis Jan. 6, 2007	_	Jan. 16, 1994		lan. 2. 1993
Pass Receptions 13 T.Y. Hilton, Indianapolis 25 Joe Flacco, Baltimore 26 Jan. 9, 2011 27 Joe Flacco, Baltimore 28 Tom Brady, New England 29 Jan. 16, 2016 20 Jan. 9, 2011 20 Julian Edelman, New England 20 Jan. 16, 2016 20 Haywood Jeffires, Houston 20 Jan. 16, 1994 21 Jan. 4, 2014 22 Jan. 4, 2014 23 Jan. 4, 2014 24 Jan. 4, 2014 25 Joe Flacco, Baltimore 25 Joe Flacco, Baltimore 26 Jan. 9, 2011 27 Jan. 9, 2011 28 Jan. 9, 2011 29 Haywood Jeffires, Houston 20 Jan. 16, 1994 20 Jan. 16, 1994 20 Jan. 16, 2007 21 Jan. 4, 1970 22 Jan. 4, 1970 23 Charles Smith, Oakland 25 Jan. 4, 2016 26 Jan. 4, 2016 27 Jan. 4, 2016 28 Jan. 4, 2016 29 Haywood Jeffires, Houston 29 Dallas Clark, Indianapolis 20 Jan. 4, 1970 20 Jan. 4, 2016 20 Jan. 16, 2007 20 Jan. 4, 2016 20 Jan. 16, 2016 21 Jan. 4, 2016 22 Jan. 1, 1970 23 Jan. 1, 1970 25 Jan. 1, 1970 26 Jack Kemp 27 Joseph Addai, Indianapolis 28 Jan. 4, 2014 29 Dallas Clark, Indianapolis 20 Jan. 4, 2016 20 Jan. 16, 2016 21 Jan. 4, 2016 22 Jan. 16, 2007			.,	,
25 Joe Flacco, Baltimore Jan. 9, 2011 10 Todd Heap, Baltimore Jan. 9, 2011 10 Julian Edelman, New England Jan. 16, 2016 9 Haywood Jeffires, Houston Jan. 16, 1994 9 Dallas Clark, Indianapolis Jan. 4, 2014 9 Dallas Clark, Indianapolis Jan. 4, 1970 306 Warren Moon, Houston Jan. 16, 1994 7 Max McGee, Green Bay Jan. 15, 1967 7 Fred Biletnikoff, Oakland Dec. 22, 1968 302 Tom Brady, New England Jan. 16, 2016 7 John Henderson, Minnesota Jan. 1, 1970 7 Paul Warfield, Miami Dec. 25, 1971 Long Pass 7 Joseph Addai, Indianapolis Jan. 6, 2007			Pass Receptions	
25 Joe Flacco, Baltimore Jan. 9, 2011 10 Todd Heap, Baltimore Jan. 9, 2011 10 Julian Edelman, New England Jan. 16, 2016 9 Haywood Jeffires, Houston Jan. 16, 1994 9 Dallas Clark, Indianapolis Jan. 4, 2014 9 Dallas Clark, Indianapolis Jan. 4, 1970 306 Warren Moon, Houston Jan. 16, 1994 7 Max McGee, Green Bay Jan. 15, 1967 7 Fred Biletnikoff, Oakland Dec. 22, 1968 302 Tom Brady, New England Jan. 16, 2016 7 John Henderson, Minnesota Jan. 1, 1970 7 Paul Warfield, Miami Dec. 25, 1971 Long Pass 7 Joseph Addai, Indianapolis Jan. 6, 2007		•		Jan. 4, 2014
Passing Yards (All 300+) 443 Andrew Luck, Indianapolis Jan. 4, 2014 9 Dallas Clark, Indianapolis Jan. 6, 2007 345 Daryle Lamonica, Oakland Dec. 22, 1968 306 Warren Moon, Houston Jan. 16, 1994 7 Max McGee, Green Bay Jan. 15, 1967 304 Peyton Manning, Indianapolis Jan. 11, 2004 7 Fred Biletnikoff, Oakland Dec. 22, 1968 302 Tom Brady, New England Jan. 16, 2016 7 Paul Warfield, Miami Dec. 25, 1971 Long Pass 7 Joseph Addai, Indianapolis Jan. 6, 2007			-	
443 Andrew Luck, Indianapolis Jan. 4, 2014 9 Dallas Clark, Indianapolis Jan. 6, 2007 345 Daryle Lamonica, Oakland Dec. 22, 1968 8 Charles Smith, Oakland Jan. 4, 1970 306 Warren Moon, Houston Jan. 16, 1994 7 Max McGee, Green Bay Jan. 15, 1967 304 Peyton Manning, Indianapolis Jan. 11, 2004 7 Fred Biletnikoff, Oakland Dec. 22, 1968 302 Tom Brady, New England Jan. 16, 2016 7 John Henderson, Minnesota Jan. 1, 1970 7 Paul Warfield, Miami Dec. 25, 1971 Long Pass 7 Jeff Graham, Pittsburgh Jan. 8, 1994 69 Jack Kemp 7 Joseph Addai, Indianapolis Jan. 6, 2007				
345 Daryle Lamonica, Oakland Dec. 22, 1968 8 Charles Smith, Oakland Jan. 4, 1970 306 Warren Moon, Houston Jan. 16, 1994 7 Max McGee, Green Bay Jan. 15, 1967 304 Peyton Manning, Indianapolis Jan. 11, 2004 7 Fred Biletnikoff, Oakland Dec. 22, 1968 302 Tom Brady, New England Jan. 16, 2016 7 John Henderson, Minnesota Jan. 1, 1970 7 Paul Warfield, Miami Dec. 25, 1971 Long Pass 7 Jeff Graham, Pittsburgh Jan. 8, 1994 69 Jack Kemp 7 Joseph Addai, Indianapolis Jan. 6, 2007	Passing Yards (All 300+)		9 Haywood Jeffires, Houston	Jan. 16, 1994
306 Warren Moon, Houston Jan. 16, 1994 7 Max McGee, Green Bay Jan. 15, 1967 304 Peyton Manning, Indianapolis Jan. 11, 2004 7 Fred Biletnikoff, Oakland Dec. 22, 1968 302 Tom Brady, New England Jan. 16, 2016 7 John Henderson, Minnesota Jan. 1, 1970 7 Paul Warfield, Miami Dec. 25, 1971 Long Pass 7 Jeff Graham, Pittsburgh Jan. 8, 1994 69 Jack Kemp 7 Joseph Addai, Indianapolis Jan. 6, 2007	443 Andrew Luck, Indianapolis	Jan. 4, 2014	9 Dallas Clark, Indianapolis	Jan. 6, 2007
304 Peyton Manning, Indianapolis Jan. 11, 2004 7 Fred Biletnikoff, Oakland Dec. 22, 1968 302 Tom Brady, New England Jan. 16, 2016 7 John Henderson, Minnesota Jan. 1, 1970 7 Paul Warfield, Miami Dec. 25, 1971 Long Pass 7 Jeff Graham, Pittsburgh Jan. 8, 1994 69 Jack Kemp 7 Joseph Addai, Indianapolis Jan. 6, 2007	345 Daryle Lamonica, Oakland	Dec. 22, 1968	8 Charles Smith, Oakland	Jan. 4, 1970
302 Tom Brady, New England Jan. 16, 2016 7 John Henderson, Minnesota Jan. 1, 1970 7 Paul Warfield, Miami Dec. 25, 1971 Long Pass 7 Jeff Graham, Pittsburgh Jan. 8, 1994 69 Jack Kemp 7 Joseph Addai, Indianapolis Jan. 6, 2007	306 Warren Moon, Houston		7 Max McGee, Green Bay	Jan. 15, 1967
7 Paul Warfield, Miami Dec. 25, 1971 Long Pass 7 Jeff Graham, Pittsburgh Jan. 8, 1994 69 Jack Kemp 7 Joseph Addai, Indianapolis Jan. 6, 2007	304 Peyton Manning, Indianapolis		7 Fred Biletnikoff, Oakland	Dec. 22, 1968
Long Pass7 Jeff Graham, PittsburghJan. 8, 199469 Jack Kemp7 Joseph Addai, IndianapolisJan. 6, 2007	302 Tom Brady, New England	Jan. 16, 2016	7 John Henderson, Minnesota	Jan. 1, 1970
69 Jack Kemp 7 Joseph Addai, Indianapolis Jan. 6, 2007			7 Paul Warfield, Miami	Dec. 25, 1971
				Jan. 8, 1994
to Elbert Dubenion, Buffalo Jan. 1, 1967 7 Rob Gronkowski, New England Jan. 16, 2016				Jan. 6, 2007
	to Elbert Dubenion, Buffalo	Jan. 1, 1967	7 Rob Gronkowski, New England	Jan. 16, 2016

Receiving Yards (All 100+)	
224 T.Y. Hilton, Indianapolis	Jan. 4, 2014
180 Fred Biletnikoff, Oakland	Dec. 22, 1968
140 Paul Warfield, Miami	Dec. 25, 1971
138 Max McGee, Green Bay	Jan. 15, 1967
127 Bobby Burnett, Buffalo	Jan. 11, 1967
111 John Henderson, Minnesota	Jan. 11, 1970
108 Todd Heap, Baltimore	Jan. 9, 2011
108 Antonio Brown, Pittsburgh	Jan. 15, 2017
103 Dallas Clark, Indianapolis	Jan. 6, 2007
100 Andre Reed, Buffalo	Jan. 5, 1992
100 Julian Edelman, New England	Jan. 16, 2016
Touchdown Receptions	
3 Fred Biletnikoff, Oakland	Dec. 22, 1968
2 Max McGee, Green Bay	Jan. 15, 1967
2 Warren Wells, Oakland	Dec. 22, 1968
2 Andre Reed, Buffalo	Jan. 5, 1992
2 T.Y. Hilton, Indianapolis	Jan. 4, 2014

2 Rob Gronkowski, New England Jan. 16, 2016

Interceptions Made

2 Kirby Jackson, Buffalo	Jan. 5, 1992
Long Interception Return	
50 Willie Wood, Green Bay	Jan. 15, 1967
Long Punt Return	
26 Russell Copeland, Buffalo	Jan. 23, 1994
•	•
Long Kickoff Return	
52 George Atkinson, Oakland	Jan. 4, 1970
-	
Long Punt	
64 Reggie Roby, Miami	Jan. 5, 1991
	•
Long Field Goal (All 50+)	
58 Pete Stoyanovich, Miami	Jan. 5, 1991
50 Adam Vinatieri, Indianapolis	Jan. 6, 2007
·	-
Sacks	
3 Gerald Williams, Pittsburgh	Jan. 8, 1994
3 Whitney Mercilus, Houston	Jan. 9, 2016
- · · · · · · · · · · · · · · · · · · ·	•

^{* -} Playoff Game ** - Super Bowl



SUPERLATIVES

SUPERLATIVES

1. 10/2/60 N.Y. Titans Johnny Robinson 3 120 40,0 72 0 2. 12/18/60 ⊕ Oakland Chris Burford 6 101 16.8 32 1 4. 11/3/61 ⊕ Boston Chris Burford 7 137 19.6 42 5. 11/12/61 Buffalo Chris Burford 9 102 11.3 36 0 6. 12/3/61 ⊕ N.Y. Titans Abner Haynes 6 127 12.2 43 9. 10/12/62 Boston Chris Burford 10 17.1 17.1 31t 18.1 10. 10/2/62 Boston Chris Burford 10 17.1 17.1 31t 17.9 30.3 80 18.1 17.1 31t 31.1 31.1 31.1 31.1 31.1 31.3 31.7 31.1 31.3 31.7 31.1 31.3 31.7 31.1 31.3 31.2 31.1 31.3			_	100-YARD PASS RECEIVERS (230)			_		
2. 12/18/60 Buffalo Johnny Robinson 4 130 32.5 74 t 1 16.8 32.1 18.8 32.1 18.8 32.1 18.8 32.1 42.1 1 1.0 18.8 32.1 11.3 36.0 42.1 13.0 42.1 13.0 42.1 13.0 42.1 13.0 42.1 13.3 46.0 11.2 11.3 36.0 54.0 42.1 13.0 12.1 13.1 19.0 10.12/162 N.Y. Titans Chris Burford 10.1 10.12/162 Boston Chris Burford 10.1 10.11/162 P.W. Titans Abner Haynes 4 12.1 30.3 78.1 13.1 11.1 11.18/162 Denver Freak Jackson 7 14.9 13.3 17.1 19.1 11.1 10.0 10.0 10.0 10.0 10.0 10.0 10.0 10.0 10.0 10.0 13.1 11.1 11.1 11.1 11.1 11.1 11.1 11.1 11.1	_	Date	Opponent	Player	Rec.	Yds.	Avg.	LG	TD Result
3. 9/24/61 @ Oakland Chris Burford 6 101 16.8 32 1 4. 11/3/61 Buffalo Chris Burford 7 137 19.6 42t 1.5 5. 11/12/61 Buffalo Chris Burford 9 102 11.3 36 0 6. 12/3/61 @ N Y. Titans Chris Burford 3 105 35.0 34 0 7. 12/3/61 Denver Johnny Robinson 6 112 18.7 45t 1 9. 10/12/62 @ Boston Chris Burford 10 171 17.1 31t 1 10. 10/21/62 M.Y. Titans Chris Burford 10 171 17.1 31t 1 11. 11/18/62 Denver Fred Arbanas 3 117 39.0 47t 1 12. 97//63 @ Denver Fred Arbanas 3 117 39.0 47t 1 13. 9/2/263 @ Buffalo Chris Burford 11 106 96 19t 2 1 14. 10/13/63 Buffalo Chris Burford 11 106 96 19t 2 1 15. 10/20/63 San Diego Abner Haynes 8 149 18.6 73t 1 16. 12/1/63 @ N.Y. Jets Frank Jackson 6 110 18.8 48 0 0 1 17. 9/13/64 @ Oakland Abner Haynes 5 117 23.4 58t 1 1 1 1 1 1 1 1 1									0 L, 35-37
4. 11/3/61 ⊗ Boston Chris Burford 7 137 19.6 42t 1 13.3 36 6. 12/3/61 ⊗ N.Y. Titans Chris Burford 3 105 35.0 54 0 8. 12/10/61 № N.Y. Titans Chris Burford 10 171 17.1 31t 1 9. 10/12/62 № Seoton Chris Burford 10 171 17.1 31t 1 10. 10/12/62 № N. Titans Abner Haynes 4 121 30.3 78 1 11.1 11/18/62 ⊕ Denver Fred Arbanas 3 117 19.0 3 78 11 11.1 10 100 100 3 78 19.1 14 10/13/63 Subfalo Chris Burford 11 10 100 93 18 12 13 18 18 18 18 18 18 18 18 18 18 18 18 18				•					1 W, 24-7
5. 11/12/61 Buffalo Chris Burford 9 102 11.3 36 6 6. 12/3/61 ⊗ N.Y. Tifans Abner Haynes 6 127 21.2 43 7. 12/3/61 ⊗ N.Y. Tifans Chris Burford 3 105 35.0 54 0 9. 10/12/62 ⊗ Boston Chris Burford 10 171 17.1 31t 1 10. 10/21/62 W Boston Chris Burford 10 171 17.1 31t 1 11. 11/18/62 Ø Deriver Fread Arbanas 3 117 39.0 47t 1 12. 9/7/63 ® Deriver Fread Arbanas 4 121 106 66 19 21.3 81t 2 13. 9/22/63 ® Buffalo Chris Burford 10 100 10.0 10.0 33 11 14. 10/3/64 ® Buffalo Chris Burford 10 10.1 18.1			-						1 W, 42-35
6. 12/3/61 ⊗ N.Y. Titans Abner Haynes 6 127 21.2 43 0 7. 7. 12/3/61 ⊗ N.Y. Titans Chris Burford 3 10.5 35.0 54.0 18. 8. 12/10/61 Denver Johnny Robinson 6 112 18.7 45t 1 9. 10/12/62 ⊗ Boston Chris Burford 10 171 17.1 31t 1 11. 11/18/62 ⊗ Denver Fred Arbanas 3 117 39.0 47t 1 11. 11/18/62 ⊗ Denver Fred Arbanas 3 117 39.0 47t 1 11. 11/18/62 ⊗ Denver Fred Arbanas 3 117 39.0 47t 1 13. 11. 11/18/62 ⊗ Denver Fred Arbanas 3 117 39.0 47t 1 13. 11. 11/18/62 ⊗ Denver Fred Arbanas 3 117 39.0 47t 1 1 10.0 10.0 31. 11. 10/20/63 ⊗ Buffalo Chris Burford 11 10.6 9.6 19t 2 1 1 1 1 1 1 1 1 1 1 1 1 1 1 1 1 1 1			_						1 L, 21-28
7. 12/3/61 ⊕ N.Y. Titans Chris Burford 3 105 35.0 54 0 8. 12/10/61 Denver Johnny Robinson 6 112 18.7 43 10. 10/12/62 ⊕ Boston Chris Burford 10 171 17.1 31t 1 11. 11/18/62 Denver Fred Arbanas 3 117 39.0 47 12. 9/7/63 ⊕ Denver Freak Jackson 7 149 21.3 81t 2 14. 10/13/63 Buffalo Chris Burford 10 100 10.0 33t 1 15. 10/20/63 San Diego Abner Haynes 8 149 18.6 73t 16. 12/1/63 ⊕ NY. Jets Frank Jackson 6 110 18.4 48 0 17. 9/13/64 ⊕ Oakland Abner Haynes 5 117 23.4 56t 1 18. 9/27/64 ⊕ Oakland									•
8. 12/10/61 Denver Johnny Robinson 6 112 18.7 45t 1 9. 10/12/62 ⊕ Boston Chris Burford 10 171 71.7 131 31 10. 10/21/62 N.Y. Titans Abner Haynes 4 121 30.3 78 1 11. 11/18/62 ⊕ Denver Fred Arbanas 3 117 39.0 47t 1 12. 97/63 ⊕ Denver Fred Arbanas 3 117 39.0 47t 1 13. 9/22/63 ⊕ Buffalo Chris Burford 11 106 9.6 19t 2 13. 9/22/63 ⊕ Buffalo Chris Burford 11 106 9.6 19t 2 14. 10/13/63 ⊕ Buffalo Chris Burford 10 100 10.0 331 15. 10/20/63 San Diego Abner Haynes 8 149 18.6 73t 1 16. 12/1/63 ⊕ N.Y. Jets Frank Jackson 6 110 18.3 48 1 17. 9/13/64 ⊕ Buffalo Fred Arbanas 6 113 18.8 42 1 18. 9/27/64 ⊕ Oakland Abner Haynes 5 117 23.4 56t 1 19. 10/4/64 Houston Fred Arbanas 4 131 32.8 59 0 10. 10/4/64 Houston Fred Arbanas 4 131 32.8 59 0 11. 10/11/64 ⊕ Denver Chris Burford 5 108 21.6 36 2 12. 10/11/64 ⊕ Denver Fred Arbanas 5 103 20.6 33 1 12. 11/1/64 Denver Chris Burford 4 103 25.8 66t 2 12. 11/1/64 Denver Chris Burford 4 103 25.8 66t 2 12. 11/1/64 Denver Curtis McClinton 4 103 25.8 66t 2 12. 11/1/64 ⊕ Denver Curtis McClinton 4 103 25.8 66t 2 12. 11/1/64 ⊕ San Diego Frank Jackson 7 144 20.6 72 .0 12. 11/1/64 ⊕ San Diego Frank Jackson 5 118 23.6 45 1 12. 11/18/65 Houston Frank Jackson 9 120 13.3 34 1 12. 11/18/65 Denver Curtis McClinton 5 213 40.6 69 31 12/18/65 Houston Frank Jackson 5 118 23.6 45 1 13. 11/18/65 Denver Curtis McClinton 5 213 40.6 69 31 12/18/65 Denver Curtis McClinton 5 213 40.6 69 31 12/18/65 Denver Curtis McClinton 5 213 42.6 69 31 11/18/66 ⊕ Boston Chris Burford 10 175 17.5 314 0 10. 11/18/66 ⊕ Boston Chris Burford 10 155 15.5 31t 3 10. 12/19/65 Denver Curtis McClinton 5 213 42.6 69 69 13 11/18/66 ⊕ Boston Frank Jackson 5 118 23.6 45 1 10. 11/18/66 ⊕ Boston Chris Burford 10 155 15.5 31t 3 10. 12/19/65 Denver Otis Taylor 6 110 18.3 41. 1 11/18/68 ⊕ Boston Frank Jackson 5 118 23.6 45 1 10/18/69 ⊕ San Diego Otis Taylor 7 14 125 31.3 7t 1 11. 11/18/68 ⊕ Boston Frank Jackson 5 118 20.0 6 55 0 11/18/69 ⊕ San Diego Otis Taylor 6 130 20.0 59t 1 11/17/69 ⊕ San Diego Otis Taylor 7 10 149 149 149 26 1 11/17/69 ⊕ San Diego			-	•					
9. 10/12/62 ⊗ Boston Chris Burford 10 171 17.1 31t 1 10. 10/21/62 N.Y. Titans Abner Haynes 4 121 30.3 78 11. 11/18/62 ⊗ Denver Fred Arbanas 3 117 39.0 47t 1 12. 977/63 ⊗ Denver Fred Arbanas 3 117 39.0 47t 1 12. 977/63 ⊗ Denver Frank Jackson 7 149 21.3 81t 2 14. 10/13/63 ⊗ Buffalo Chris Burford 10 100 10.0 33t 1 15. 10/20/63 San Diego Abner Haynes 8 149 18.6 731 1 16. 12/1/63 ⊗ N.Y. Jets Frank Jackson 6 110 18.3 48 0 17. 9/13/64 ⊗ Buffalo Chris Burford 10 100 10.0 33t 1 18. 9/27/64 ⊗ Oakland Abner Haynes 5 117 23.4 56t 1 18. 9/27/64 ⊕ Oakland Abner Haynes 5 117 23.4 56t 1 19. 10/4/64 Houston Chris Burford 8 143 17.9 50t 2 20. 10/4/64 Houston Fred Arbanas 4 131 32.8 59 1 21. 10/11/64 ⊗ Denver Chris Burford 5 108 21.6 36 2 22. 10/11/64 ⊗ Denver Abner Haynes 5 100 20.6 33 1 23. 11/1/64 Denver Abner Haynes 5 100 20.6 33 1 23. 11/1/64 Denver Curtis McClinton 4 103 25.8 66t 2 24. 11/1/64 Denver Curtis McClinton 4 103 25.8 66t 2 25. 11/29/64 ⊗ N.Y. Jets Frank Jackson 10 175 17.5 34 0 26. 12/6/64 ⊗ N.Y. Jets Frank Jackson 10 175 17.5 34 0 27. 12/13/64 ⊗ San Diego Frank Jackson 10 175 17.5 34 0 28. 11/21/65 ⊗ Boston Chris Burford 9 120 13.3 34 1 29. 11/26/65 Denver Otits Burford 10 155 15.5 31 3 31. 12/19/65 Denver Otits Taylor 5 103 20.6 33 3 31. 12/19/65 Denver Otits Taylor 5 103 20.6 35 0 32. 12/19/65 Benter Otits Taylor 5 103 20.6 35 0 33. 10/2/66 ⊗ Boston Chris Burford 9 120 13.3 34 1 34. 10/8/66 Denver Otits Taylor 5 103 20.6 55 0 35. 10/3/066 Denver Otits Taylor 5 103 20.6 55 0 35. 10/3/066 Denver Otits Taylor 9 133 14.8 26 2 37. 11/29/66 ⊗ N.Y. Jets Chris Burford 10 155 15.5 31t 3 38. 11/27/66 ⊗ N.Y. Jets Chris Burford 9 133 14.8 26 2 39. 11/27/66 ⊗ N.Y. Jets Chris Burford 10 155 15.5 31t 3 31. 10/2/66 Boston Chris Burford 10 155 15.5 31t 3 32. 10/2/66 Boston Chris Burford 10 155 15.5 31t 3 33. 10/2/66 Boston Chris Burford 10 155 15.5 31t 3 34. 10/8/69 Goston Chris Burford 10 155 15.5 31t 3 35. 10/3/66 Oenver Otits Taylor 5 103 20.6 55 0 37. 11/29/66 Solon Grank Pitts 7 10 10 10 10 10 10 10 10 10 10 10 10 10			-						
10. 10/21/62 NY. Titans Abner Haynes 4 121 30.3 78 1 11. 11/18/62 ⊕ Denver Fred Arbanas 3 117 39.0 471 12. 9/7/63 ⊕ Denver Frank Jackson 7 149 21.3 81t 2 13. 9/22/63 ⊕ Buffalo Chris Burford 11 106 96 19t 2 14. 10/13/63 ⊕ Buffalo Chris Burford 10 100 10.0 331 15. 10/20/63 San Diego Abner Haynes 8 149 18.6 73t 1 15. 10/20/63 San Diego Abner Haynes 8 149 18.6 73t 1 16. 12/163 ⊕ NY. Jets Frank Jackson 6 110 18.3 48 1 17. 9/13/64 ⊕ Buffalo Fred Arbanas 6 113 18.8 42 1 18. 9/27/64 ⊕ Oakland Abner Haynes 5 117 23.4 56t 1 19. 10/4/64 Houston Chris Burford 8 143 17.9 50t 2 20. 10/4/64 Houston Fred Arbanas 4 131 32.8 59 0 21. 10/11/64 ⊕ Denver Chris Burford 8 143 17.9 50t 2 22. 10/11/64 ⊕ Denver Fred Arbanas 5 103 20.6 33 1 21. 10/11/64 ⊕ Denver Fred Arbanas 5 103 20.6 33 1 22. 11/1/64 ⊕ Denver Fred Arbanas 5 103 20.6 33 1 23. 11/1/64 Denver Curtis McClinton 4 103 25.8 66t 2 24. 11/1/64 Denver Curtis McClinton 4 103 25.8 66t 2 25. 11/29/64 ⊕ NY. Jets Frank Jackson 7 144 20.6 72 0 27. 12/13/64 ⊕ San Diego Frank Jackson 7 144 20.6 72 0 28. 11/21/65 ⊕ Boston Frank Jackson 7 144 20.6 72 0 29. 11/28/65 Houston Frank Jackson 5 118 23.6 45 1 29. 11/28/65 Denver Curtis McClinton 5 213 42.6 69 1 30. 12/19/65 Denver Curtis McClinton 5 213 42.6 69 1 31. 12/19/65 ⊕ Boston Frank Jackson 5 118 23.6 45 1 33. 10/2/66 ⊕ Boston Frank Jackson 5 118 23.6 45 1 34. 10/8/66 Denver Otis Taylor 6 110 18.3 41.6 1 34. 10/8/66 Denver Otis Taylor 9 120 13.3 34 1 34. 10/8/66 Denver Otis Taylor 9 134 14.9 45 0 35. 10/30/66 ⊕ Boston Gris Burford 9 120 13.3 34 1 34. 10/8/66 ⊕ NY. Jets Otis Taylor 9 134 14.9 45 0 36. 11/13/68 ⊗ Almini Otis Taylor 9 134 14.9 45 0 37. 11/29/66 ⊕ NY. Jets Otis Taylor 9 134 14.9 45 0 38. 11/21/66 ⊕ NY. Jets Otis Taylor 9 134 14.9 45 0 39. 11/21/66 ⊕ NY. Jets Otis Taylor 9 134 14.9 45 0 31. 11/13/68 ⊕ Oakland Gloster Richardson 9 120 20.0 59t 1 31. 11/17/68 ⊕ Oakland Otis Taylor 9 134 14.9 45 0 31. 11/17/68 ⊕ Oakland Otis Taylor 9 134 14.9 45 0 31. 11/17/68 ⊕ Oakland Otis Taylor 9 134 14.9 45 0 31. 11/17/69 ⊕ NY. Jets Otis T									1 W, 49-21
11. 11/18/62 @ Denver Fred Arbanas 3 117 39.0 47t 11 21.3 81t 2 13. 81/2/63 @ Buffalo Chris Burford 11 106 9.6 19t 2 14. 10/13/63 Buffalo Chris Burford 11 100 10.0 33t 1.7 15. 10/20/63 San Diego Abner Haynes 8 149 18.6 73t 1 16. 12/1/63 @ N.Y. Jets Frank Jackson 6 110 18.3 48 0 17. 91/3/64 @ Oakland Abner Haynes 5 117 23.4 56t 1 18. 9/27/64 @ Oakland Abner Haynes 5 117 23.4 56t 1 19. 10/4/64 Houston Fred Arbanas 4 131 32.8 9 2 2 11/1/64 Denver Chris Burford 5 108 2.6 33 1 2 <td></td> <td></td> <td>-</td> <td></td> <td></td> <td></td> <td></td> <td></td> <td>1 W, 27-7</td>			-						1 W, 27-7
12. 977/63 @ Denver Frank Jackson 7 149 21.3 81t 21.3 972/63 @ Buffalo Chris Burford 11 106 9.6 19t 21.4 10/13/63 Buffalo Chris Burford 10 100 100 33t 11.5 1072/63 San Diego Abner Haynes 8 149 18.6 73t 15. 1072/63 San Diego Abner Haynes 6 110 18.3 48 0.7 11.5				•					1 W, 20-17
13. 99/22/63 @ Buffalo Chris Burford 11 106 9.6 19t 24 101/3/63 Buffalo Chris Burford 10 100 100 33t 15 107/20/63 San Diego Abner Haynes 8 149 18.6 73t 16 12/1/63 @ N.Y. Jets Frank Jackson 6 110 18.3 48 07 18 18 19/3/64 @ Oakland Abner Haynes 6 113 18.8 42 18 9/27/64 @ Oakland Abner Haynes 5 117 23.4 56t 19 101/4/64 Houston Chris Burford 8 143 17.9 50t 20 101/4/64 Houston Chris Burford 8 143 17.9 50t 20 101/4/64 Houston Fred Arbanas 4 131 32.8 59 07 07 07 07 07 07 07 0			-						1 W, 24-3
14.			-	•					2 W, 59-7
15. 10/20/63 San Diego Abner Haynes 8 149 18.6 73t 16. 12/1/63 @ N.Y. Jets Frank Jackson 6 110 18.3 48 42 17. 18. 9/77/64 @ Oakland Abner Haynes 5 117 23.4 56t 19. 10/4/64 Houston Chris Burford 8 143 17.9 50t 20. 10/4/64 Houston Fred Arbanas 4 131 32.8 59 00 20. 10/4/64 Houston Fred Arbanas 5 108 21.6 36 22. 20. 10/11/64 @ Denver Chris Burford 5 108 21.6 36 22. 20. 10/11/64 @ Denver Fred Arbanas 5 106 21.2 40 1.4 20. 21.			-						2 T, 27-27
16. 12/1/63									1 L, 26-35
17. 9/13/64 © Duffalo Fred Arbanas 6 113 18.8 42 18. 9/27/64 © Oakland Abner Haynes 5 117 23.4 56t 19. 10/4/64 Houston Chris Burford 8 143 17.9 50t 20. 10/4/64 Houston Fred Arbanas 4 131 32.8 59 0.7 12. 10/11/64 © Denver Chris Burford 5 108 21.6 36 22. 22. 10/11/64 © Denver Chris Burford 5 108 21.6 36 22. 23. 11/1/64 Denver Chris Burford 5 106 21.2 40 1.2 41. 11/1/64 Denver Chris McClinton 4 103 25.6 66t 22. 40 1.2 41. 11/1/64 Denver Curtis McClinton 4 103 25.6 66t 25. 11/29/64 © N.Y. Jets Frank Jackson 10 175 17.5 34 0.6 25. 11/29/64 © San Diego Frank Jackson 7 144 20.6 72 0.6 22.0 27. 12/13/64 © San Diego Frank Jackson 7 144 20.6 72 0.7 29. 11/28/65 Houston Frank Jackson 5 118 23.6 45 1.3 33. 10/2/965 Denver Curtis McClinton 5 213 42.6 69 0.7 0									1 L, 17-38
18. 9/27/64 @ Oakland Abner Haynes 5 117 23.4 56t 1			•	•					0 L, 0-17
19.			-						1 L, 17-34
20. 10/4/64 Houston Fred Arbanas 4 131 32.8 59 0 21. 10/11/64 © Denver Chris Burford 5 108 21.6 36 2 22. 10/11/64 © Denver Fred Arbanas 5 103 20.6 33 32.8 39 11/164 Denver Abner Haynes 5 106 21.2 40 1 24. 11/1/64 Denver Curtis McClinton 4 103 25.8 66t 2 25. 11/29/64 © N.Y. Jets Frank Jackson 10 175 17.5 34 0 25. 11/29/64 Boston Frank Jackson 7 144 20.6 72 0 27. 12/13/64 © San Diego Frank Jackson 8 142 17.8 64t 4 28. 11/21/65 © Boston Chris Burford 9 120 13.3 34 1 12/19/65 Houston Frank Jackson 5 118 23.6 65 103 20.6 65 30 21/19/65 Denver Curtis McClinton 5 213 42.6 69 0 30. 12/19/65 Denver Curtis McClinton 5 213 42.6 69 0 31. 12/19/65 Denver Curtis McClinton 5 213 42.6 69 0 31. 12/19/65 Denver Curtis McClinton 5 213 42.6 69 0 31. 12/19/65 Denver Otis Taylor 6 110 18.3 41 1 1 1 1 1 1 1 1			@ Oakland	,					1 W, 21-9
21. 10/11/64 © Denver Chris Burford 5 108 21.6 36 2 22. 10/11/64 © Denver Arbar Arbanas 5 106 21.2 40 23. 11/1/64 Denver Abner Haynes 5 106 21.2 40 24. 11/1/64 Denver Curtis McClinton 4 103 25.8 66t 2 25. 11/29/64 ® N.Y. Jets Frank Jackson 7 144 20.6 72 0 26. 12/6/64 Boston Frank Jackson 8 142 17.8 64t 4 27. 12/13/65 © Boston Chris Burford 9 120 13.3 34 1 29. 11/28/65 Denver Curtis McClinton 5 213 42.6 69 0 31. 12/19/65 Denver Otis Taylor 6 110 155 15.5 31t 3 3 1 10/26/6 </td <td></td> <td></td> <td></td> <td></td> <td></td> <td></td> <td></td> <td></td> <td>2 W, 28-7</td>									2 W, 28-7
22. 10/11/64 © Denver			Houston	Fred Arbanas			32.8		0
23. 11/1/64 Denver Abner Haynes 5 106 21.2 40 1 24. 11/12/64 @ N.Y. Jets Frank Jackson 10 175 17.5 34 0 25. 11/29/64 @ San Diego Frank Jackson 7 144 20.6 72 0 27. 12/13/64 @ San Diego Frank Jackson 8 142 17.8 64t 4 28. 11/21/65 @ Boston Chris Burford 9 120 13.3 34 1 29. 11/28/65 Houston Frank Jackson 5 118 23.6 45 1 30. 12/19/65 Denver Ottis Taylor 6 110 18.3 41 1 31. 12/19/66 @ Boston Chris Burford 10 155 51.5 31 32.6 69 0 33. 10/2/66 Buffalo Otis Taylor 4 125 31.3 71t 3<	21.	10/11/64	@ Denver	Chris Burford		108	21.6	36	2 L, 27-33
24. 11/1/64 Denver Curtis McClinton 4 103 25.8 66t 2 25. 11/29/64 @ N.Y. Jets Frank Jackson 10 175 17.5 34 0 26. 12/6/64 Boston Frank Jackson 7 144 20.6 72 0 27. 12/13/64 @ San Diego Frank Jackson 8 142 17.8 64t 4 28. 11/21/65 Houston Frank Jackson 5 118 23.6 45 1 30. 12/19/65 Denver Curtis McClinton 5 213 42.6 69 0 31. 12/19/65 Denver Otis Taylor 6 110 18.3 41.1 11 18.3 41.1 1 15.1 51.13 31.1 21/19/65 Denver Otis Taylor 6 110 18.3 41.1 31.1 31.1 31.1 31.1 31.1 31.1 31.1 31.1	22.	10/11/64	@ Denver	Fred Arbanas	5	103	20.6	33	1
25. 11/29/64 @ N.Y. Jets Frank Jackson 10 175 17.5 34 0 26. 12/6/64 Boston Frank Jackson 7 144 20.6 72 27. 12/13/65 @ Baston Chris Burford 9 120 13.3 34 1 29. 11/28/65 Houston Frank Jackson 5 118 23.6 45 1 30. 12/19/65 Denver Curtis McClinton 5 213 42.6 69 0 31. 12/19/65 Denver Otis Taylor 6 110 18.3 41 1 32. 9/25/66 Boston Chris Burford 10 155 15.3 31.1 12/19/66 Buffalo 0tis Taylor 4 125 31.3 71t 14 125 31.3 71t 134 10/8/66 Buffalo 0tis Taylor 5 103 20.6 55 0 0 35 10/30/66 Ho	23.	11/1/64	Denver	Abner Haynes	5	106	21.2	40	1 W, 49-39
26. 12/6/64 Boston Frank Jackson 7 144 20.6 72 0 27. 12/13/64 © San Diego Frank Jackson 8 142 17.8 64 2 17.8 64 2 1 28.11/21/65 © Boston Chris Burford 9 120 13.3 34 1 29. 11/28/65 Houston Frank Jackson 5 118 23.6 45 1 30. 12/19/65 Denver Curtis McClinton 5 213 42.6 69 0 31. 12/19/65 Denver Otis Taylor 6 110 18.3 41 1 32. 9/25/66 ® Boston Chris Burford 10 155 31.3 71t 1 1 155 31.3 71t 1 1 33.3 10/2/66 Buffalo Otis Taylor 5 103 20.6 55 0 35 1.1 33.1 11/2 66 6	24.	11/1/64	Denver	Curtis McClinton	4	103	25.8	66t	2
27. 12/13/64 @ San Diego Frank Jackson 8 142 17.8 64t 4 28. 11/21/65 @ Boston Chris Burford 9 120 13.3 34 1 30. 12/19/65 Denver Curtis McClinton 5 213 42.6 69 0 31. 12/19/65 Denver Otis Taylor 6 110 18.3 41 1 32. 9/25/66 @ Boston Chris Burford 10 155 15.5 31t 3 33. 10/2/66 Buffalo Otis Taylor 4 125 31.3 71t 1 34. 10/8/66 Denver Otis Taylor 5 103 20.6 55 0 35. 10/30/66 Houston Otis Taylor 5 187 37.4 77t 1 36. 11/13/66 Miami Otis Taylor 6 136 22.7 4 113 28.2 2	25.	11/29/64	@ N.Y. Jets	Frank Jackson	10	175	17.5	34	0 L, 14-27
28. 11/21/65 © Boston Chris Burford 9 120 13.3 34 1 29. 11/28/65 Houston Frank Jackson 5 118 23.6 45 1 30. 12/19/65 Denver Otis Taylor 6 110 18.3 41 1 31. 12/19/65 Denver Otis Taylor 6 110 18.3 41 1 32. 9/25/66 ® Boston Chris Burford 10 155 15.5 31t 31 11/27/66 Buffalo Otis Taylor 4 125 31,3 71t 1 34. 10/8/66 Denver Otis Taylor 5 187 37.4 77t 71 1 35. 10/30/66 Mouston Otis Taylor 4 113 28.3 89t 1 37. 11/27/66 BN.Y. Jets Otis Taylor 6 136 22.7 45 0 40. 10/15/67	26.	12/6/64	Boston	Frank Jackson	7	144	20.6	72	0 L, 24-31
28. 11/21/65 © Boston Chris Burford 9 120 13.3 34 1 29. 11/28/65 Houston Frank Jackson 5 118 23.6 45 1 30. 12/19/65 Denver Otis Taylor 6 110 18.3 41 1 31. 12/19/65 Denver Otis Taylor 6 110 18.3 41 1 32. 9/25/66 ® Boston Chris Burford 10 155 15.5 31t 31 11/27/66 Buffalo Otis Taylor 4 125 31,3 71t 1 34. 10/8/66 Denver Otis Taylor 5 187 37.4 77t 71 1 35. 10/30/66 Mouston Otis Taylor 4 113 28.3 89t 1 37. 11/27/66 BN.Y. Jets Otis Taylor 6 136 22.7 45 0 40. 10/15/67	27.	12/13/64	@ San Diego	Frank Jackson	8	142	17.8	64t	4 W, 49-6
30. 12/19/65 Denver Curtis McClinton 5 213 42.6 69 031. 12/19/65 Denver Otis Taylor 6 110 18.3 41 132. 9/25/66 @ Boston Chris Burford 10 155 15.5 31t 33. 10/2/66 Buffalo Otis Taylor 4 125 31.3 71t 1 34. 10/8/66 Denver Otis Taylor 5 103 20.6 55 03 35. 10/30/66 Houston Otis Taylor 5 187 37.4 77t 1 36. 11/13/66 Miami Otis Taylor 4 113 28.3 89t 1 37. 11/20/66 Boston Otis Taylor 9 133 14.8 26 2 2 2 2 38. 11/27/66 @ N.Y. Jets Otis Taylor 6 136 22.7 45 0 39. 11/27/66 @ N.Y. Jets Otis Taylor 6 136 22.7 45 0 39. 11/27/66 @ N.Y. Jets Chris Burford 8 109 13.6 32 1 40. 10/15/67 San Diego Otis Taylor 9 134 14.9 45 0 41. 9/28/68 Miami Otis Taylor 9 134 14.9 45 0 41. 9/28/68 Miami Otis Taylor 3 113 37.7 44 1 11/3/68 Oakland Gloster Richardson 2 121 60.5 92t 2 44. 11/28/68 Houston Frank Pitts 5 126 25.2 90t 1 44. 11/28/68 Houston Frank Pitts 5 126 25.2 90t 1 44. 11/28/68 Houston Frank Pitts 7 124 17.7 43t 25 45. 12/14/68 @ Denver Otis Taylor 3 119 39.7 67t 1 45. 12/14/69 Gan Diego Otis Taylor 3 119 39.7 67t 1 47. 10/19/69 Miami Otis Taylor 4 131 32.8 79 0 48. 10/26/69 Cincinnati Mike Garrett 5 101 20.2 41 1 49. 11/23/69 Oakland Otis Taylor 6 103 17.2 36 1 50. 9/20/70 @ Minnesota Otis Taylor 6 190 31.7 82 2 10/18/71 Pittsburgh Otis Taylor 6 190 31.7 82 2 10/18/71 Pittsburgh Otis Taylor 6 190 31.7 82 2 10/18/71 Pittsburgh Otis Taylor 5 115 23.0 46 0 5 5 5 5 5 5 5 5 5	28.	11/21/65		Chris Burford	9	120	13.3	34	1 T, 10-10
31. 12/19/65 Denver Otis Taylor 6 110 18.3 41 1 32. 9/25/66 ® Boston Chris Burford 10 155 15.5 31t 3 33. 10/2/66 Buffalo Otis Taylor 4 125 31.3 71t 1 34. 10/8/66 Denver Otis Taylor 5 103 20.6 55 0 35. 10/30/66 Houston Otis Taylor 5 187 37.4 77t 1 36. 11/13/66 Miami Otis Taylor 9 133 14.8 26 2 38. 11/27/66 ® N.Y. Jets Otis Taylor 6 136 22.7 45 0 40. 10/15/67 San Diego Otis Taylor 8 109 13.4 14.9 45 0 41. 9/28/68 Miami Otis Taylor 3 113 37.7 44 1 1 6	29.	11/28/65	Houston	Frank Jackson	5	118	23.6	45	1 W, 52-21
31. 12/19/65 Denver Otis Taylor 6 110 18.3 41 1 32. 9/25/66 ® Boston Chris Burford 10 155 15.5 31t 3 33. 10/2/66 Buffalo Otis Taylor 4 125 31.3 71t 1 34. 10/8/66 Denver Otis Taylor 5 103 20.6 55 0 35. 10/30/66 Houston Otis Taylor 5 187 37.4 77t 1 36. 11/13/66 Miami Otis Taylor 9 133 14.8 26 2 38. 11/27/66 ® N.Y. Jets Otis Taylor 6 136 22.7 45 0 40. 10/15/67 San Diego Otis Taylor 8 109 13.4 14.9 45 0 41. 9/28/68 Miami Otis Taylor 3 113 37.7 44 1 1 6	30.	12/19/65	Denver	Curtis McClinton	5	213	42.6	69	0 W, 45-35
32. 9/25/66 @ Boston Chris Burford 10 155 15.5 31t 3 33. 10/2/66 Buffalo Otis Taylor 4 125 31.3 71t 1 34. 10/8/66 Denver Otis Taylor 5 103 20.6 55 0 35. 10/30/66 Houston Otis Taylor 5 187 37.4 77t 1 36. 11/13/66 Miami Otis Taylor 9 133 14.8 26 2 37. 11/20/66 @ Boston Otis Taylor 9 133 14.8 26 2 38. 11/27/66 @ N.Y. Jets Otis Taylor 6 136 22.7 45 0 39. 11/27/66 @ N.Y. Jets Chris Burford 8 109 13.6 32 1 40. 10/15/67 San Diego Otis Taylor 9 134 14.9 45 0 41. 9/28/68 Miami Otis Taylor 9 134 14.9 45 0 42. 11/3/68 Oakland Gloster Richardson 2 121 60.5 92t 2 43. 11/17/68 Boston Frank Pitts 5 126 25.2 90t 1 44. 11/28/68 Houston Frank Pitts 7 124 17.7 43t 2 45. 12/14/68 @ Denver Otis Taylor 3 119 39.7 67t 1 46. 9/14/69 @ San Diego Otis Taylor 3 119 39.7 67t 1 47. 10/19/69 Miami Otis Taylor 3 119 39.7 67t 1 48. 10/26/69 Cincinnati Mike Garrett 5 101 20.2 41 1 49. 11/23/69 Oakland Otis Taylor 5 101 20.2 41 1 50. 9/20/70 @ Minnesota Otis Taylor 6 103 17.2 36 1 51. 11/17/0 Oakland Otis Taylor 6 190 31.7 236 1 51. 11/17/0 Oakland Otis Taylor 6 190 31.7 236 1 52. 10/18/71 Pittsburgh Otis Taylor 7 114 129 32.3 56 1 53. 12/12/71 Oakland Otis Taylor 7 114 129 32.3 56 1 55. 9/23/73 @ New England Otis Taylor 7 1 10 149 14.9 26 1 55. 9/23/73 @ New England Otis Taylor 7 1 10 149 14.9 26 1 55. 9/23/73 @ New England Otis Taylor 7 1 10 149 14.9 26 1 58. 10/37/6 @ Buffalo Larry Brunson 6 106 17.7 24 0 59. 11/77/6 Pittsburgh Walter White 6 105 17.5 40 0 60. 10/21/79 N.Y. Giants Tony Reed 8 103 12.9 26 0 61. 10/19/80 @ Denver Henry Marshall 7 117 16.7 36 0 62. 11/23/80 @ St. Louis Henry Marshall 9 176 19.6 75t 2	31.		Denver		6	110	18.3	41	1
33. 10/2/66 Buffalo Otis Taylor 4 125 31.3 71t 1 34. 10/8/66 Denver Otis Taylor 5 103 20.6 55 0 35. 10/30/66 Houston Otis Taylor 5 187 37.4 77t 1 36. 11/13/66 Miami Otis Taylor 9 133 14.8 26 2 38. 11/27/66 ® N.Y. Jets Otis Taylor 6 136 22.7 45 0 39. 11/27/66 ® N.Y. Jets Chris Burford 8 109 13.6 32 1 40. 10/15/67 San Diego Otis Taylor 9 134 14.9 45 0 41. 9/28/68 Miami Otis Taylor 3 113 37.7 44 1 42. 11/3/68 Oakland Gloster Richardson 2 121 60.5 92t 2 43.		9/25/66	@ Boston	Chris Burford	10	155	15.5	31t	3 W, 43-24
34. 10/8/66 Denver Otis Taylor 5 103 20.6 55 0 35. 10/30/66 Houston Otis Taylor 5 187 37.4 77.1 1 36. 11/13/66 Miami Otis Taylor 4 113 28.3 89t 1 37. 11/20/66 Boston Otis Taylor 9 133 14.8 26 2 38. 11/27/66 @ N.Y. Jets Otis Taylor 6 136 22.7 45 0 40. 10/15/67 San Diego Otis Taylor 9 134 14.9 45 41. 9/28/68 Miami Otis Taylor 9 134 14.9 45 42. 11/3/68 Oakland Gloster Richardson 2 121 60.5 92t 2 43. 11/17/68 Boston Frank Pitts 5 126 25.2 90t 1 45. 12/14/68 @ Denver			-		4			71t	1 L, 14-29
35. 10/30/66 Houston Otis Taylor 5 187 37.4 77t 1 36. 11/13/66 Miami Otis Taylor 4 113 28.3 89t 1 37. 11/20/66 Boston Otis Taylor 9 133 14.8 26 2 38. 11/27/66 @ N.Y. Jets Chris Burford 8 109 13.6 22.7 45 0 39. 11/27/66 @ N.Y. Jets Chris Burford 8 109 13.6 32 1 40. 10/15/67 San Diego Otis Taylor 9 134 14.9 45 0 41. 9/28/68 Miami Otis Taylor 3 113 37.7 44 1 22.2 121 60.5 92t 2 2 212 60.5 92t 2 2 43 11/17/68 Boston Frank Pitts 5 126 25.2 90t 1 4 11.2			Denver		5				0 W, 37-10
36. 11/13/66 Miami Otis Taylor 4 113 28.3 89t 1 37. 11/20/66 Boston Otis Taylor 9 133 14.8 26 2 38. 11/27/66 @ N.Y. Jets Otis Taylor 6 136 22.7 45 0 39. 11/27/66 @ N.Y. Jets Chris Burford 8 109 13.6 32 1 40. 10/15/67 San Diego Otis Taylor 9 134 14.9 45 0 41. 9/28/68 Miami Otis Taylor 3 113 37.7 44 1 42. 11/3/68 Oakland Gloster Richardson 2 121 60.5 92t 2 43. 11/17/68 Boston Frank Pitts 5 126 25.2 90t 1 44. 11/28/68 Houston Frank Pitts 5 126 25.2 90t 1 45. <t< td=""><td></td><td></td><td></td><td></td><td></td><td></td><td></td><td>77t</td><td>1 W, 48-23</td></t<>								77t	1 W, 48-23
37. 11/20/66 Boston Otis Taylor 9 133 14.8 26 2 38. 11/27/66 @ N.Y. Jets Otis Taylor 6 136 22.7 45 0 39. 11/27/66 @ N.Y. Jets Chris Burford 8 109 13.6 32 1 40. 10/15/67 San Diego Otis Taylor 9 134 14.9 45 0 41. 9/28/68 Miami Otis Taylor 3 113 37.7 44 1 42. 11/3/68 Oakland Gloster Richardson 2 121 60.5 92t 2 43. 11/17/68 Boston Frank Pitts 5 126 25.2 90t 1 44. 11/28/68 Houston Frank Pitts 7 124 17.7 43t 2 45. 12/14/68 @ Denver Otis Taylor 3 119 39.7 67t 1 46.									1 W, 34-16
38. 11/27/66 @ N.Y. Jets Otis Taylor 6 136 22.7 45 0 39. 11/27/66 @ N.Y. Jets Chris Burford 8 109 13.6 32 1 40. 10/15/67 San Diego Otis Taylor 9 134 14.9 45 0 41. 9/28/68 Miami Otis Taylor 3 113 37.7 44 1 42. 11/3/68 Oakland Gloster Richardson 2 121 60.5 92t 2 43. 11/17/68 Boston Frank Pitts 5 126 25.2 90t 1 44. 11/28/68 Houston Frank Pitts 7 124 17.7 43t 2 45. 12/14/69 @ San Diego Otis Taylor 3 119 39.7 67t 1 46. 9/14/69 Miami Otis Taylor 4 131 32.8 79 0 47.				•					2 T, 27-27
39. 11/27/66 @ N.Y. Jets Chris Burford 8 109 13.6 32 1 40. 10/15/67 San Diego Otis Taylor 9 134 14.9 45 0 41. 9/28/68 Miami Otis Taylor 3 113 37.7 44 1 42. 11/3/68 Oakland Gloster Richardson 2 121 60.5 92t 2 43. 11/17/68 Boston Frank Pitts 5 126 25.2 90t 1 44. 11/28/68 Houston Frank Pitts 7 124 17.7 43t 2 45. 12/14/68 @ Denver Otis Taylor 3 119 39.7 67t 1 46. 9/14/69 @ San Diego Otis Taylor 3 119 39.7 67t 1 47. 10/19/69 Miami Otis Taylor 5 111 22.2 55t 2 47. 10/19/69 Miami Otis Taylor 4 131 32.8 79 0 48. 10/26/69 Cincinnati Mike Garrett 5 101 20.2 41 1 49. 11/23/69 Oakland Otis Taylor 6 103 17.2 36 1 50. 9/20/70 @ Minnesota Otis Taylor 5 100 20.0 59t 1 51. 11/170 Oakland Otis Taylor 4 129 32.3 56 1 52. 10/18/71 Pittsburgh Otis Taylor 6 190 31.7 82 2 53. 12/12/71 Oakland Otis Taylor 6 190 31.7 82 2 54. 10/15/72 Cincinnati Otis Taylor 10 149 14.9 26 1 55. 9/23/73 @ New England Otis Taylor 5 115 23.0 46 0 56. 11/10/74 San Diego Larry Brunson 9 210 23.3 84t 1 57. 12/21/75 @ Oakland Barry Pearson 6 103 17.2 27 1 58. 10/3/76 @ Buffalo Larry Brunson 6 106 17.7 24 0 60. 10/21/79 N.Y. Giants Tony Reed 8 103 12.9 26 0 61. 10/19/80 @ Denver Henry Marshall 7 117 16.7 36 0 62. 11/23/80 @ St. Louis Henry Marshall 7 117 16.7 36 0 63. 12/21/80 @ Baltimore Henry Marshall 9 176 19.6 75t 2									0 W, 32-24
40. 10/15/67 San Diego Otis Taylor 9 134 14.9 45 0 41. 9/28/68 Miami Otis Taylor 3 113 37.7 44 1 42. 11/3/68 Oakland Gloster Richardson 2 121 60.5 92t 2 43. 11/17/68 Boston Frank Pitts 5 126 25.2 90t 1 44. 11/28/68 Houston Frank Pitts 7 124 17.7 43t 2 45. 12/14/68 @ Denver Otis Taylor 3 119 39.7 67t 1 46. 9/14/69 @ San Diego Otis Taylor 5 111 22.2 55t 2 47. 10/19/69 Miami Otis Taylor 4 131 32.8 79 0 48. 10/26/69 Cincinnati Mike Garrett 5 101 20.2 41 1 49. 11/23/69 Oakland Otis Taylor 6 103 17.2 36 1				-					1
41. 9/28/68 Miami Otis Taylor 3 113 37.7 44 1 42. 11/3/68 Oakland Gloster Richardson 2 121 60.5 92t 2 43. 11/17/68 Boston Frank Pitts 5 126 25.2 90t 1 44. 11/28/68 Houston Frank Pitts 7 124 17.7 43t 2 45. 12/14/68 @ Denver Otis Taylor 3 119 39.7 67t 1 46. 9/14/69 @ San Diego Otis Taylor 5 111 22.2 55t 2 47. 10/19/69 Miami Otis Taylor 4 131 32.8 79 0 48. 10/26/69 Cincinnati Mike Garrett 5 101 20.2 41 1 49. 11/23/69 Oakland Otis Taylor 6 103 17.2 36 1 50. 9/20/70 @ Minnesota Otis Taylor 5 100 20.0 59t 1 <td></td> <td></td> <td></td> <td></td> <td></td> <td></td> <td></td> <td></td> <td>0 L, 31-45</td>									0 L, 31-45
42. 11/3/68 Oakland Gloster Richardson 2 121 60.5 92t 2 43. 11/17/68 Boston Frank Pitts 5 126 25.2 90t 1 44. 11/28/68 Houston Frank Pitts 7 124 17.7 43t 2 45. 12/14/68 @ Denver Otis Taylor 3 119 39.7 67t 1 46. 9/14/69 @ San Diego Otis Taylor 5 111 22.2 55t 2 47. 10/19/69 Miami Otis Taylor 4 131 32.8 79 0 48. 10/26/69 Cincinnati Mike Garrett 5 101 20.2 41 1 49. 11/23/69 Oakland Otis Taylor 6 103 17.2 36 1 50. 9/20/70 @ Minnesota Otis Taylor 5 100 20.0 59t 1 51. 11/17/0 Oakland Otis Taylor 6 190 31.7 82 2<			-						1 W. 48-3
43. 11/17/68 Boston Frank Pitts 5 126 25.2 90t 1 44. 11/28/68 Houston Frank Pitts 7 124 17.7 43t 2 45. 12/14/68 @ Denver Otis Taylor 3 119 39.7 67t 1 46. 9/14/69 @ San Diego Otis Taylor 5 111 22.2 55t 2 47. 10/19/69 Miami Otis Taylor 4 131 32.8 79 0 48. 10/26/69 Cincinnati Mike Garrett 5 101 20.2 41 1 49. 11/23/69 Oakland Otis Taylor 6 103 17.2 36 1 50. 9/20/70 @ Minnesota Otis Taylor 5 100 20.0 59t 1 51. 11/17/70 Oakland Otis Taylor 6 190 31.7 82 2 53. 12/12/71 Oakland Otis Taylor 8 113 14.1 29t 1									2 L, 21-38
44. 11/28/68 Houston Frank Pitts 7 124 17.7 43t 2 45. 12/14/68 @ Denver Otis Taylor 3 119 39.7 67t 1 46. 9/14/69 @ San Diego Otis Taylor 5 111 22.2 55t 2 47. 10/19/69 Miami Otis Taylor 4 131 32.8 79 0 48. 10/26/69 Cincinnati Mike Garrett 5 101 20.2 41 1 49. 11/23/69 Oakland Otis Taylor 6 103 17.2 36 1 50. 9/20/70 @ Minnesota Otis Taylor 5 100 20.0 59t 1 51. 11/1/70 Oakland Otis Taylor 4 129 32.3 56 1 52. 10/18/71 Pittsburgh Otis Taylor 6 190 31.7 82 2 53. 12/12/71 Oakland Otis Taylor 8 113 14.1 29t 1 <td></td> <td></td> <td></td> <td></td> <td></td> <td></td> <td></td> <td></td> <td>1 W, 31-17</td>									1 W, 31-17
45. 12/14/68 @ Denver Otis Taylor 3 119 39.7 67t 1 46. 9/14/69 @ San Diego Otis Taylor 5 111 22.2 55t 2 47. 10/19/69 Miami Otis Taylor 4 131 32.8 79 0 48. 10/26/69 Cincinnati Mike Garrett 5 101 20.2 41 1 49. 11/23/69 Oakland Otis Taylor 6 103 17.2 36 1 50. 9/20/70 @ Minnesota Otis Taylor 5 100 20.0 59t 1 51. 11/17/0 Oakland Otis Taylor 4 129 32.3 56 1 52. 10/18/71 Pittsburgh Otis Taylor 6 190 31.7 82 2 53. 12/12/71 Oakland Otis Taylor 8 113 14.1 29t 1 54. 10/15/72 Cincinnati Otis Taylor 5 115 23.0 46 0 </td <td></td> <td></td> <td></td> <td></td> <td></td> <td></td> <td></td> <td></td> <td>2 W, 24-10</td>									2 W, 24-10
46. 9/14/69 @ San Diego Otis Taylor 5 111 22.2 55t 2 47. 10/19/69 Miami Otis Taylor 4 131 32.8 79 0 48. 10/26/69 Cincinnati Mike Garrett 5 101 20.2 41 1 49. 11/23/69 Oakland Otis Taylor 6 103 17.2 36 1 50. 9/20/70 @ Minnesota Otis Taylor 5 100 20.0 59t 1 51. 11/170 Oakland Otis Taylor 4 129 32.3 56 1 52. 10/18/71 Pittsburgh Otis Taylor 6 190 31.7 82 2 53. 12/12/71 Oakland Otis Taylor 8 113 14.1 29t 1 54. 10/15/72 Cincinnati Otis Taylor 10 149 14.9 26 1 55. 9/23/73 @ New England Otis Taylor 5 115 23.0 46									1 W, 30-7
47. 10/19/69 Miami Otis Taylor 4 131 32.8 79 0 48. 10/26/69 Cincinnati Mike Garrett 5 101 20.2 41 1 49. 11/23/69 Oakland Otis Taylor 6 103 17.2 36 1 50. 9/20/70 @ Minnesota Otis Taylor 5 100 20.0 59t 1 51. 11/1/70 Oakland Otis Taylor 4 129 32.3 56 1 52. 10/18/71 Pittsburgh Otis Taylor 6 190 31.7 82 2 53. 12/12/71 Oakland Otis Taylor 8 113 14.1 29t 1 54. 10/15/72 Cincinnati Otis Taylor 10 149 14.9 26 1 55. 9/23/73 @ New England Otis Taylor 5 115 23.0 46 0 56. 11/10/74 San Diego Larry Brunson 9 210 23.3 84t <t< td=""><td></td><td></td><td>-</td><td>-</td><td></td><td></td><td></td><td></td><td>2 W, 27-9</td></t<>			-	-					2 W, 27-9
48. 10/26/69 Cincinnati Mike Garrett 5 101 20.2 41 1 49. 11/23/69 Oakland Otis Taylor 6 103 17.2 36 1 50. 9/20/70 @ Minnesota Otis Taylor 5 100 20.0 59t 1 51. 11/1/70 Oakland Otis Taylor 4 129 32.3 56 1 52. 10/18/71 Pittsburgh Otis Taylor 6 190 31.7 82 2 53. 12/12/71 Oakland Otis Taylor 8 113 14.1 29t 1 54. 10/15/72 Cincinnati Otis Taylor 10 149 14.9 26 1 55. 9/23/73 @ New England Otis Taylor 5 115 23.0 46 0 56. 11/10/74 San Diego Larry Brunson 9 210 23.3 84t 1 57. 12/21/75 @ Oakland Barry Pearson 6 103 17.2 27				-					0 W, 17-10
49. 11/23/69 Oakland Otis Taylor 6 103 17.2 36 1 50. 9/20/70 @ Minnesota Otis Taylor 5 100 20.0 59t 1 51. 11/1/70 Oakland Otis Taylor 4 129 32.3 56 1 52. 10/18/71 Pittsburgh Otis Taylor 6 190 31.7 82 2 53. 12/12/71 Oakland Otis Taylor 8 113 14.1 29t 1 54. 10/15/72 Cincinnati Otis Taylor 10 149 14.9 26 1 55. 9/23/73 @ New England Otis Taylor 5 115 23.0 46 0 56. 11/10/74 San Diego Larry Brunson 9 210 23.3 84t 1 57. 12/21/75 @ Oakland Barry Pearson 6 103 17.2 27 1 58. 10/3/76 @ Buffalo Larry Brunson 6 106 17.7 24				•					1 W, 42-22
50. 9/20/70 @ Minnesota Otis Taylor 5 100 20.0 59t 1 51. 11/1/70 Oakland Otis Taylor 4 129 32.3 56 1 52. 10/18/71 Pittsburgh Otis Taylor 6 190 31.7 82 2 53. 12/12/71 Oakland Otis Taylor 8 113 14.1 29t 1 54. 10/15/72 Cincinnati Otis Taylor 10 149 14.9 26 1 55. 9/23/73 @ New England Otis Taylor 5 115 23.0 46 0 56. 11/10/74 San Diego Larry Brunson 9 210 23.3 84t 1 57. 12/21/75 @ Oakland Barry Pearson 6 103 17.2 27 1 58. 10/3/76 @ Buffalo Larry Brunson 6 106 17.7 24 0 59. <td></td> <td></td> <td></td> <td></td> <td></td> <td></td> <td></td> <td></td> <td>1 L, 24-27</td>									1 L, 24-27
51. 11/1/70 Oakland Otis Taylor 4 129 32.3 56 1 52. 10/18/71 Pittsburgh Otis Taylor 6 190 31.7 82 2 53. 12/12/71 Oakland Otis Taylor 8 113 14.1 29t 1 54. 10/15/72 Cincinnati Otis Taylor 10 149 14.9 26 1 55. 9/23/73 @ New England Otis Taylor 5 115 23.0 46 0 56. 11/10/74 San Diego Larry Brunson 9 210 23.3 84t 1 57. 12/21/75 @ Oakland Barry Pearson 6 103 17.2 27 1 58. 10/3/76 @ Buffalo Larry Brunson 6 106 17.7 24 0 59. 11/7/76 Pittsburgh Walter White 6 105 17.5 40 0 60. <td></td> <td></td> <td></td> <td>-</td> <td></td> <td></td> <td></td> <td></td> <td>1 L, 10-27</td>				-					1 L, 10-27
52. 10/18/71 Pittsburgh Otis Taylor 6 190 31.7 82 2 53. 12/12/71 Oakland Otis Taylor 8 113 14.1 29t 1 54. 10/15/72 Cincinnati Otis Taylor 10 149 14.9 26 1 55. 9/23/73 @ New England Otis Taylor 5 115 23.0 46 0 56. 11/10/74 San Diego Larry Brunson 9 210 23.3 84t 1 57. 12/21/75 @ Oakland Barry Pearson 6 103 17.2 27 1 58. 10/3/76 @ Buffalo Larry Brunson 6 106 17.7 24 0 59. 11/7/76 Pittsburgh Walter White 6 105 17.5 40 0 60. 10/21/79 N.Y. Giants Tony Reed 8 103 12.9 26 0 61. 10/19/80 @ Denver Henry Marshall 7 117 16.7 36 <td></td> <td></td> <td>_</td> <td>-</td> <td></td> <td></td> <td></td> <td></td> <td>1 T, 17-17</td>			_	-					1 T, 17-17
53. 12/12/71 Oakland Otis Taylor 8 113 14.1 29t 1 54. 10/15/72 Cincinnati Otis Taylor 10 149 14.9 26 1 55. 9/23/73 © New England Otis Taylor 5 115 23.0 46 0 56. 11/10/74 San Diego Larry Brunson 9 210 23.3 84t 1 57. 12/21/75 © Oakland Barry Pearson 6 103 17.2 27 1 58. 10/3/76 © Buffalo Larry Brunson 6 106 17.7 24 0 59. 11/7/76 Pittsburgh Walter White 6 105 17.5 40 0 60. 10/21/79 N.Y. Giants Tony Reed 8 103 12.9 26 0 61. 10/19/80 © Denver Henry Marshall 6 103 17.2 46t 1 62. 11/23/80 © St. Louis Henry Marshall 7 117 16.7				•					2 W, 38-16
54. 10/15/72 Cincinnati Otis Taylor 10 149 14.9 26 1 55. 9/23/73 © New England Otis Taylor 5 115 23.0 46 0 56. 11/10/74 San Diego Larry Brunson 9 210 23.3 84t 1 57. 12/21/75 © Oakland Barry Pearson 6 103 17.2 27 1 58. 10/3/76 © Buffalo Larry Brunson 6 106 17.7 24 0 59. 11/7/76 Pittsburgh Walter White 6 105 17.5 40 0 60. 10/21/79 N.Y. Giants Tony Reed 8 103 12.9 26 0 61. 10/19/80 © Denver Henry Marshall 6 103 17.2 46t 1 62. 11/23/80 © St. Louis Henry Marshall 7 117 16.7 36 0 63. 12/21/80 © Baltimore Henry Marshall 9 176 19.6									1 W, 16-14
55. 9/23/73 @ New England Otis Taylor 5 115 23.0 46 0 56. 11/10/74 San Diego Larry Brunson 9 210 23.3 84t 1 57. 12/21/75 @ Oakland Barry Pearson 6 103 17.2 27 1 58. 10/3/76 @ Buffalo Larry Brunson 6 106 17.7 24 0 59. 11/7/76 Pittsburgh Walter White 6 105 17.5 40 0 60. 10/21/79 N.Y. Giants Tony Reed 8 103 12.9 26 0 61. 10/19/80 @ Denver Henry Marshall 6 103 17.2 46t 1 62. 11/23/80 @ St. Louis Henry Marshall 7 117 16.7 36 0 63. 12/21/80 @ Baltimore Henry Marshall 9 176 19.6 75t 2									1 L, 16-23
56. 11/10/74 San Diego Larry Brunson 9 210 23.3 84t 1 57. 12/21/75 @ Oakland Barry Pearson 6 103 17.2 27 1 58. 10/3/76 @ Buffalo Larry Brunson 6 106 17.7 24 0 59. 11/7/76 Pittsburgh Walter White 6 105 17.5 40 0 60. 10/21/79 N.Y. Giants Tony Reed 8 103 12.9 26 0 61. 10/19/80 @ Denver Henry Marshall 6 103 17.2 46t 1 62. 11/23/80 @ St. Louis Henry Marshall 7 117 16.7 36 0 63. 12/21/80 @ Baltimore Henry Marshall 9 176 19.6 75t 2									0 W, 10-7
57. 12/21/75 @ Oakland Barry Pearson 6 103 17.2 27 1 58. 10/3/76 @ Buffalo Larry Brunson 6 106 17.7 24 0 59. 11/7/76 Pittsburgh Walter White 6 105 17.5 40 0 60. 10/21/79 N.Y. Giants Tony Reed 8 103 12.9 26 0 61. 10/19/80 @ Denver Henry Marshall 6 103 17.2 46t 1 62. 11/23/80 @ St. Louis Henry Marshall 7 117 16.7 36 0 63. 12/21/80 @ Baltimore Henry Marshall 9 176 19.6 75t 2									1 L, 7-14
58. 10/3/76 @ Buffalo Larry Brunson 6 106 17.7 24 0 59. 11/7/76 Pittsburgh Walter White 6 105 17.5 40 0 60. 10/21/79 N.Y. Giants Tony Reed 8 103 12.9 26 0 61. 10/19/80 @ Denver Henry Marshall 6 103 17.2 46t 1 62. 11/23/80 @ St. Louis Henry Marshall 7 117 16.7 36 0 63. 12/21/80 @ Baltimore Henry Marshall 9 176 19.6 75t 2			-						1 L, 20-28
59. 11/7/76 Pittsburgh Walter White 6 105 17.5 40 0 60. 10/21/79 N.Y. Giants Tony Reed 8 103 12.9 26 0 61. 10/19/80 @ Denver Henry Marshall 6 103 17.2 46t 1 62. 11/23/80 @ St. Louis Henry Marshall 7 117 16.7 36 0 63. 12/21/80 @ Baltimore Henry Marshall 9 176 19.6 75t 2			-						0 L, 17-50
60. 10/21/79 N.Y. Giants Tony Reed 8 103 12.9 26 0 61. 10/19/80 @ Denver Henry Marshall 6 103 17.2 46t 1 62. 11/23/80 @ St. Louis Henry Marshall 7 117 16.7 36 0 63. 12/21/80 @ Baltimore Henry Marshall 9 176 19.6 75t 2				-					
61. 10/19/80 @ Denver Henry Marshall 6 103 17.2 46t 1 62. 11/23/80 @ St. Louis Henry Marshall 7 117 16.7 36 0 63. 12/21/80 @ Baltimore Henry Marshall 9 176 19.6 75t 2									
62. 11/23/80 @ St. Louis Henry Marshall 7 117 16.7 36 0 63. 12/21/80 @ Baltimore Henry Marshall 9 176 19.6 75t 2				-					1 W, 23-17
63. 12/21/80 @ Baltimore Henry Marshall 9 176 19.6 75t 2			_	-					0 W, 21-13
•			-	•					2 W, 38-28
Date Opponent riagei net. Ius. Avg. Lu II	JJ.		-	•					TD Result
64. 12/21/80 @ Baltimore J.T. Smith 7 129 18.4 37t 1	64			-			_		1 Result
,			-	=					0 L, 31-42
			-						1 W, 27-0
									0 vv, 27-0
• • •				-					0 0 L, 17-27
,									0 L, 17-27 0 L, 16-21
55. 12/12/02 E.M. Naidelb Al Divoli 0 102 17.0 37 0	55.	14,14,04	L.A. Naidela	, ii DIAO(I	U	102	17.0	51	O L, 10-21

70.	12/19/82	@ Denver	Carlos Carson	3	110	36.7	51	1 W, 37-16
71.	9/4/83	Seattle	Carlos Carson	7	104	14.9	48	1 W, 17-13
72.	9/18/83	@ Washington	Carlos Carson	6	109	18.2	34	0 L, 12-27
73.	10/16/83	N.Y. Giants	Henry Marshall	7	131	18.7	46t	2 W, 38-17
74.	11/6/83	L.A. Raiders	Carlos Carson	5	103	20.6	39	0 L, 20-28
75.	11/20/83	@ Dallas	Carlos Carson	7	135	19.3	48t	2 L, 21-41
76.	11/20/83	@ Dallas	Henry Marshall	8	115	14.4	35	0
77.	11/27/83	@ Seattle	Carlos Carson	7	149	21.3	35	1 L, 48-51 OT
78.	12/11/83	@ San Diego	Carlos Carson	7	165	23.6	50t	1 L, 38-41
70. 79.	9/9/84	Cincinnati	Anthony Hancock	3	109	36.3	46t	1 W, 27-22
	9/23/84			8			37	
80.		@ Denver	Henry Marshall		148	18.5		0 L, 0-21
81.	10/14/84	San Diego	Carlos Carson	7	165	23.6	29	0 W, 31-13
82.	10/28/84	Tampa Bay	Carlos Carson	7	131	18.7	56	0 W, 24-20
83.	11/25/84	@ N.Y. Giants	Carlos Carson	5	153	30.6	56	1 L, 27-28
84.	12/2/84	Denver	Carlos Carson	7	126	18.0	36	1 W, 16-13
85.	12/9/84	Seattle	Henry Marshall	8	166	20.8	36	1 W, 34-7
86.	9/8/85	@ New Orleans	Carlos Carson	8	173	21.6	37	2 W, 47-27
87.	9/12/85	L.A. Raiders	Carlos Carson	5	118	23.6	26	1 W, 36-20
88.	12/22/85	San Diego	Stephone Paige	8	309	38.6	84t	2 W, 38-34
89.	11/30/86	Buffalo	Stephone Paige	9	119	13.2	26	1 L, 14-17
90.	10/25/87	@ San Diego	Carlos Carson	9	197	21.9	63t	2 L, 21-42
91.	11/1/87	@ Chicago	Stephone Paige	5	121	24.2	51	1 L, 28-31
92.	11/1/87	@ Chicago	Carlos Carson	7	117	16.7	29t	1
93.	11/1/5/87	N.Y. Jets	Jonathan Hayes	5	105	21.0	33	0 L, 9-16
93. 94.		L.A. Raiders	Carlos Carson	4	142	35.5	67t	1 W, 16-10
	12/13/87							
95.	12/27/87	Seattle	Carlos Carson	4	120	30.0	81t	1 W, 41-20
96.	12/27/87	Seattle	Stephone Paige	8	110	15.7	46t	1
97.	9/11/88	@ Seattle	Paul Palmer	8	105	13.1	27	0 L, 10-31
98.	9/25/88	San Diego	Paul Palmer	5	122	24.4	71t	2 L, 23-24
99.	10/2/88	@ N.Y. Jets	Carlos Carson	5	162	32.4	80t	1 T, 17-17
100.	10/16/88	L.A. Raiders	Paul Palmer	5	103	20.6	48t	1 L, 17-27
101.	11/20/88	Seattle	Stephone Paige	5	106	21.2	49	0 W, 27-24
102.	12/4/88	N.Y. Jets	Stephone Paige	4	113	28.3	41t	2 W, 38-34
103.	10/29/89	@ Pittsburgh	Stephone Paige	7	163	23.3	50	0 L, 17-23
104.	11/26/89	Houston	Stephone Paige	7	114	16.3	42	0 W, 34-0
105.	12/3/89	Miami	Stephone Paige	7	133	19.0	38	1 W, 26-21
106.	9/17/90	@ Denver	Stephone Paige	10	206	20.6	83t	2 L, 23-24
107.	12/23/90	@ San Diego	Todd McNair	3	111	37.0	65	1 W, 24-21
107.		@ Cleveland		11	159	14.5	36	
	11/24/91	-	Emile Harry	8	188	23.5		1 L, 15-20
109.	12/22/91	@ L.A. Raiders	J.J. Birden				57	2 W, 27-21
110.	10/4/92	@ Denver	Willie Davis	5	127	25.4	50t	1 L, 19-20
111.	10/11/92	Philadelphia	Willie Davis	5	167	33.4	74t	1 W, 24-17
112.	10/18/92	@ Dallas	Willie Davis	6	100	16.7	38	0 L, 10-17
113.	11/15/92	Washington	Tim Barnett	6	148	24.7	44t	2 W, 35-16
114.	9/20/93	Denver	Willie Davis	6	139	23.2	35	0 W, 15-7
115.	11/14/93	@ L.A. Raiders	Willie Davis	5	115	23.0	66t	1 W, 31-20
116.	9/4/94	@ New Orleans	Willie Davis	7	109	15.6	42	1 W, 30-17
117.	12/4/94	Denver	Willie Davis	3	107	35.7	62t	1 L, 17-20 OT
118.	12/4/94	Denver	J.J. Birden	7	101	14.4	44	0
119.	12/12/94	@ Miami	J.J. Birden	10	131	13.1	22t	1 L, 28-45
120.	12/18/94	Houston	Lake Dawson	5	101	20.2	50	1 W, 31-19
121.	9/3/95	@ Seattle	Willie Davis	6	155	25.8	60t	2 W, 34-10
122.	9/24/95	@ Cleveland	Keith Cash	8	111	13.9	38t	1 L, 17-35
123.	9/8/97	@ Oakland	Andre Rison	8	162	20.3	43	
		-						1 W, 28-27
124.	11/30/97	San Francisco	Andre Rison	5	117	23.4	45	2 W, 44-9
125.	11/22/98	@ San Diego	Derrick Alexander	5	173	34.6	41	1 L, 37-38
126.	11/29/98	Arizona	Derrick Alexander	6	116	19.3	30t	2 W, 34-24
127.	9/12/99	@ Chicago	Derrick Alexander	6	154	25.7	86t	1 L, 17-20
128.	9/19/99	Denver	Derrick Alexander	6	117	19.5	49	0 W, 26-10
129.	10/31/99	San Diego	Derrick Alexander	2	113	56.5	81t	1 W, 34-0
130.	11/21/99	Seattle	Derrick Alexander	8	101	12.6	25	0 L, 19-30
	Date	Opponent	Player	Rec.	Yds.	Avg.	LG	TD Result
131.	9/17/00	San Diego	Sylvester Morris	6	112	18.7	36t	3 W, 42-10
132.	9/24/00	@ Denver	Tony Gonzalez	10	127	12.7	17	1 W, 23-22
133.	10/2/00	Seattle	Derrick Alexander	5	153	30.6	73	1 W, 24-17
± J J .		Jeattie		7	100	14.3	22	1 VV, 24-17 1 L, 17-20
134		Oakland		,	+ UU		~~	
134. 135	10/15/00	Oakland St. Louis	Tony Gonzalez				21	
135.	10/15/00 10/22/00	St. Louis	Derrick Alexander	5	117	23.4	31	1 W, 54-34
135. 136.	10/15/00 10/22/00 10/22/00	St. Louis St. Louis	Derrick Alexander Tony Gonzalez	5 5	117 117	23.4 23.4	39	1 W, 54-34 1
135. 136. 137.	10/15/00 10/22/00 10/22/00 10/29/00	St. Louis St. Louis @ Seattle	Derrick Alexander Tony Gonzalez Tony Gonzalez	5 5 8	117 117 101	23.4 23.4 12.6	39 22	1 W, 54-34 1 0 W, 24-19
135. 136. 137. 138.	10/15/00 10/22/00 10/22/00 10/29/00 10/29/00	St. Louis St. Louis @ Seattle @ Seattle	Derrick Alexander Tony Gonzalez Tony Gonzalez Derrick Alexander	5 5 8 4	117 117 101 137	23.4 23.4 12.6 34.3	39 22 59t	1 W, 54-34 1 0 W, 24-19 2
135. 136. 137. 138. 139.	10/15/00 10/22/00 10/22/00 10/29/00 10/29/00 11/5/00	St. Louis St. Louis @ Seattle @ Seattle @ Oakland	Derrick Alexander Tony Gonzalez Tony Gonzalez Derrick Alexander Derrick Alexander	5 5 8 4 9	117 117 101 137 139	23.4 23.4 12.6 34.3 15.4	39 22 59t 48t	1 W, 54-34 1 0 W, 24-19 2 2 L, 31-49
135. 136. 137. 138.	10/15/00 10/22/00 10/22/00 10/29/00 10/29/00	St. Louis St. Louis @ Seattle @ Seattle	Derrick Alexander Tony Gonzalez Tony Gonzalez Derrick Alexander	5 5 8 4	117 117 101 137	23.4 23.4 12.6 34.3	39 22 59t	1 W, 54-34 1 0 W, 24-19 2

1.41	11/5/00	O Oaldand	Culumatan Manula	C	100	17.0	47	0
141. 142.	11/5/00 11/19/00	@ Oakland Buffalo	Sylvester Morris Derrick Alexander	6 7	102 146	17.0 20.9	47 35	0 0 L, 17-21
142. 143.	12/4/00	@ New England	Tony Gonzalez	, 11	140	13.4	29	1 L, 24-30
143. 144.	12/4/00	@ New England	Derrick Alexander	5	116	23.2	29 81t	1 L, 24-30 1
145.	10/7/01	@ Denver	Tony Gonzalez	8	129	16.1	35	0 L, 6-20
146.	11/29/01	Philadelphia	Priest Holmes	8	100	12.5	37	0 L, 10-23
147.	12/9/01	@ Oakland	Priest Holmes	5	100	21.8	67t	1 L, 26-28
148.	12/30/01	@ Jacksonville	Eddie Kennison	6	121	20.2	50	0 W, 30-26
149.	9/8/02	@ Cleveland	Eddie Kennison	4	120	30.0	64	0 W, 40-39
150.	9/29/02	Miami	Tony Gonzalez	7	140	20.0	42t	3 W, 48-30
151.	11/10/02	@ San Francisco	Eddie Kennison	8	134	16.8	23	0 L, 13-17
152.	11/24/02	@ Seattle	Priest Holmes	7	110	15.7	64t	1 L, 32-39
153.	12/15/02	@ Denver	Dante Hall	5	143	28.6	75t	2 L, 24-31
154.	12/22/02	San Diego	Marc Boerigter	5	144	28.8	99t	2 W, 24-22
155.	10/12/03	@ Green Bay	Tony Gonzalez	4	121	30.0	67	1 W, 40-34 OT
156.	10/12/03	@ Green Bay	Johnnie Morton	6	109	18.2	38	1
157.	10/26/03	Buffalo	Dante Hall	4	107	26.8	67t	1 W, 38-5
158.	11/9/03	Cleveland	Eddie Kennison	7	115	16.4	36	0 W, 41-20
159.	11/23/03	Oakland	Priest Holmes	6	100	16.7	36	0 W, 27-24
160.	12/7/03	@ Denver	Dante Hall	11	124	11.3	34	0 L, 27-45
161.	12/14/03	Detroit	Derrick Blaylock	5	106	21.2	63t	1 W, 45-17
162.	9/12/04	@ Denver	Eddie Kennison	6	101	16.8	57	0 L, 24-34
163.	9/26/04	Houston	Tony Gonzalez	8	106	13.3	25	1 L, 21-24
164.	10/17/04	@ Jacksonville	Johnnie Morton	7	111	15.9	52	0 L, 16-22
165.	10/31/04	Indianapolis	Tony Gonzalez	8	125	15.6	32	2 W, 45-35
166.	11/7/04	@ Tampa Bay	Tony Gonzalez	9	123	13.7	29	1 L, 31-34
167.	11/7/04	@ Tampa Bay	Eddie Kennison	6	104	17.3	59	0
168.	11/14/04	@ New Orleans	Eddie Kennison	7	121	17.3	23	1 L, 20-27
169.	11/22/04	New England	Johnnie Morton	5	107	21.4	36	0 L, 19-27
170.	11/28/34	San Diego	Tony Gonzalez	8	105	13.1	27	0 L, 31-34
171.	12/5/04	@ Oakland	Eddie Kennison	8	149	18.6	70t	1 W, 34-27
172.	12/19/04	Denver	Eddie Kennison	7	101	14.4	42	2 W, 45-17
173.	12/25/04	Oakland	Tony Gonzalez	11	124	11.3	26t	2 W, 31-30
174.	1/2/05	@ San Diego	Tony Gonzalez	14	144	10.3	32	0 L, 17-24
175.	1/2/05	@ San Diego	Larry Johnson	8	115	14.4	40	1
176.	9/26/05	@ Denver	Eddie Kennison	8	112	14.0	26	0 L, 10-30
177.	10/2/05	Philadelphia	Eddie Kennison	7	109	15.6	49	1 L, 31-37
178. 179.	10/16/05	Washington	Priest Holmes Eddie Kennison	5 7	100 115	20.0 16.4	60t 33	1 W, 28-21
179. 180.	10/30/05 12/4/05	@ San Diego Denver	Eddie Kennison	4	108	27.0	54	1 W, 20-7 0 W, 31-27
181.	1/1/06	Cincinnati	Eddie Kennison	7	151	21.6	55	0 W, 31-27 0 W, 37-3
182.	10/8/06	@ Arizona	Larry Johnson	6	106	17.7	78	1 W, 23-20
183.	10/22/06	San Diego	Tony Gonzalez	6	138	23.0	57	0 W, 30-27
184.	10/29/06	Seattle	Eddie Kennison	6	132	22.0	51	0 W, 35-28
185.	10/29/06	Seattle	Tony Gonzalez	6	116	19.3	37	0
186.	12/3/06	@ Cleveland	Eddie Kennison	7	117	16.7	39	1 L, 28-31 OT
187.	12/3/06	@ Cleveland	Tony Gonzalez	9	105	11.7	23t	2
188.	12/31/06	Jacksonville	Eddie Kennison	6	144	24.0	40	1 W, 35-30
189.	9/30/07	@ San Diego	Dwayne Bowe	8	164	20.5	51t	1 W, 30-16
190.	10/7/07	Jacksonville	Tony Gonzalez	8	100	12.5	22	0 L, 7-17
191.	10/14/07	Cincinnati	Tony Gonzalez	9	102	11.3	26t	2 W, 27-20
192.	11/4/07	Green Bay	Tony Gonzalez	10	109	10.9	25	1 L, 22-33
193.	11/11/07	Denver	Dwayne Bowe	9	105	11.7	23	0 L, 11-27
194.	12/2/07	San Diego	Tony Gonzalez	10	140	14.0	31	0 L, 10-24
195.	12/23/07	@ Detroit	Tony Gonzalez	10	137	13.7	29	0 L, 20-25
196.	10/26/08	@ N.Y. Jets	Dwayne Bowe	6	102	17.0	26	0 L, 24-28
197.	11/9/08	@ San Diego	Tony Gonzalez	10	113	11.3	34t	2 L, 19-20
	Date	Opponent	Player	Rec.	Yds.	Avg.	LG	TD Result
198.	11/23/08	Buffalo	Tony Gonzalez	10	113	11.3	35	1 L, 31-54
199.	11/30/08	@ Oakland	Tony Gonzalez	8	110	13.8	23	0 W, 20-13
200.	12/21/08	Miami	Jamaal Charles	3	102	34.0	75	0 L, 31-38
201.	12/28/08	@ Cincinnati	Dwayne Bowe	10	103	10.3	32	0 L, 6-16
202.	10/18/09	@ Washington	Dwayne Bowe	6	109	18.2	32 61	0 W, 14-6
203.	11/22/09	Pittsburgh Cleveland	Chris Chambers Chris Chambers	4 5	119 114	29.8 22.8	61 39	0 W, 27-24 OT 1 L, 34-41
204.	12/20/09							
205. 206	10/17/10	@ Houston	Dwayne Bowe	6 13	108 186	18.0	42t 24	2 L, 31-35
206. 207.	11/14/10 11/21/10	@ Denver Arizona	Dwayne Bowe Dwayne Bowe	13 6	186 109	14.3 18.2	24 38t	2 L, 29-49 2 W, 31-13
207.	11/21/10	@ Seattle	Dwayne Bowe Dwayne Bowe	13	109	13.1	36t	2 W, 31-13 3 W, 42-24
208. 209.							75t	
۷٥٥.	12/26/10	ANNACCAA	Dwayne Rowe	h	174	75.5		
210	12/26/10 9/18/11	Tennessee © Detroit	Dwayne Bowe Dwayne Bowe	6 5	153 101	25.5 20.2		1 W, 34-14 0 L 3-48
210. 211.	12/26/10 9/18/11 10/2/11	Detroit Minnesota	Dwayne Bowe Dwayne Bowe Dwayne Bowe	6 5 5	101 107	25.5 20.2 21.4	45 52t	0 L, 3-48 1 W, 22-17

212.	10/9/11	@ Indianapolis	Dwayne Bowe	7	128	18.3	41t	2	W, 28-24
213.	11/6/11	Miami	Steve Breaston	7	115	16.4	37	0	L, 3-31
214.	9/16/12	@ Buffalo	Dwayne Bowe	8	102	12.8	33t	2	L, 17-35
215.	9/30/12	San Diego	Dwayne Bowe	7	108	15.4	29t	1	L, 20-37
216.	9/19/13	@ Philadelphia	Donnie Avery	7	141	20.1	51	0	W, 26-16
217.	12/15/13	@ Oakland	Jamaal Charles	8	195	24.4	71	4	W, 56-31
218.	12/7/14	@ Arizona	Travis Kelce	7	110	15.7	29	0	L, 14-17
219.	9/13/15	@ Houston	Travis Kelce	6	106	17.7	42t	2	W, 31-24
220.	9/28/15	@ Green Bay	Jeremy Maclin	8	141	17.6	61	1	L, 28-38
221.	10/4/15	@ Cincinnati	Jeremy Maclin	11	148	13.5	44	0	L, 36-21
222.	11/29/15	Buffalo	Jeremy Maclin	9	160	17.8	41	1	W, 30-22
223.	1/9/16	@ Houston	Travis Kelce	8	128	16.0	48	0	W, 30-0
224.	9/11/16	San Diego	Spencer Ware	7	129	18.4	45	0	W, 33-27 OT
225.	10/30/16	@ Indianapolis	Travis Kelce	7	101	14.4	21	1	W, 30-14
226.	11/20/16	Tampa Bay	Travis Kelce	7	108	15.4	44	0	L, 17-19
227.	11/27/16	@ Denver	Travis Kelce	8	101	12.6	21	0	W, 30-27 OT
228.	12/4/16	@ Atlanta	Travis Kelce	8	140	17.5	35	0	W, 29-28
229.	12/8/16	Oakland	Travis Kelce	5	101	20.2	34	0	W, 21-13
230.	12/25/16	Denver	Travis Kelce	11	160	14.5	80t	1	W, 33-10

	CAREER 100-YARD RECEIVING GAMES	100-Yard
	Player	Games
1.	Tony Gonzalez (1997-08)	26
2.	Otis Taylor (1965-75)	19
3.	Carlos Carson (1980-89)	18
4.	Eddie Kennison (2001-07)	17
5.	Dwayne Bowe (2007-14)	15
6.	Chris Burford (1960-67)	12
	Derrick Alexander (1998-01)	12
8.	Stephone Paige (1983-91)	10
9.	Travis Kelce (2013-16)	9
10	. Henry Marshall (1976-87)	8
	Willie Davis (1991-95)	8
12	. Frank Jackson (1961-65)	6
	. Abner Haynes (1960-65)	5
	Priest Holmes (2001-07)	5
15	. Fred Arbanas (1962-70)	4
16	Johnny Robinson (1960-71)	3
	J.T. Smith (1978-84)	3
	Paul Palmer (1987-88)	3
	J.J. Birden (1990-94)	3
	Dante Hall (2000-06)	3
	Johnnie Morton (2002-04)	3
	Jeremy Maclin (2015)	3
23	Curtis McClinton (1962-69)	2
	Frank Pitts (1965-71)	2
	Larry Brunson (1974-77)	2
	Andre Rison (1997-99)	2
	Sylvester Morris (2000-03)	2
	Larry Johnson (2003-09)	2
	Chris Chambers (2009-10)	2
	Jammal Charles (2008-15)	2
31	Gloster Richardson (1967-70)	1
	Mike Garrett (1966-70)	1
	Barry Pearson (1974-76)	1
	Walter White (1975-79)	1
	Tony Reed (1977-80)	1
	Joe Delaney (1981-82)	1
	Al Dixon (1979-82)	1
	Anthony Hancock (1982-86)	1
	Jonathan Hayes (1985-93)	1
	Todd McNair (1989-93, '96)	1
	Emile Harry (1986-92)	1
	Tim Barnett (1991-93)	1
	Lake Dawson (1994-97)	1
	Keith Cash (1992-96)	1
	Marc Boerigter (2002-05)	1
	Derrick Blaylock (2001-04)	1
	Donnie Avery (2013-14)	1
	Steve Breaston (2011-12)	1
	Spencer Ware (2015-16)	1
	-p	

	Date	Opponent	Player	Rushing Att.	Receiving Yards	TD	Rec.	Yards	TD Result
1.	9/27/64	@ Oakland	Abner Haynes	12	106	0	5	117	1 W, 21-9
2.	10/21/79	N.Y. Giants	Tony Reed	20	106	0	8	103	0 L, 17-21
3.	10/11/81	Oakland	Joe Delaney	28	106	0	3	104	0 W, 27-0
4.	12/9/01	@ Oakland	Priest Holmes	28	168	1	5	109	1 L, 26-28
5.	11/24/02	@ Seattle	Priest Holmes	23	197	2	7	110	1 L, 32-39

			100-	YARD RUSHERS (194)					
	Date	Opponent	Player	Att.	Yds.	Avg.	LG	TD	Result
1.	11/13/60	Denver	Abner Haynes	15	114	7.6	58	1	W, 34-7
2.	11/24/60	@ N.Y. Titans	Abner Haynes	11	157	14.3	67t	2	L, 35-41
3.	9/10/61	San Diego	Jack Spikes	7	109	15.6	74t	1	L, 10-26
4.	10/1/61	Houston	Abner Haynes	19	117	6.2	35	1	W, 26-21
5.	10/1/61	Houston	Jack Spikes	15	146	9.7	73t	3	
6.	10/8/61	@ Denver	Abner Haynes	26	139	5.3	53	0	W, 19-12
7.	11/26/61	Oakland	Abner Haynes	14	158	11.3	33	5	W, 43-11
			•						
8.	12/10/61	Denver	Frank Jackson	16	106	6.6	49t	4	W, 49-21
9	12/17/61	N.Y. Titans	Abner Haynes	19	107	5.6	34	2	W, 35-24
10.	9/8/62	Boston	Abner Haynes	19	122	6.4	30t	4	W, 42-38
11.	9/30/62	Buffalo	Abner Haynes	16	164	10.3	71t	2	W, 41-21
12.	11/11/62	@ N.Y. Titans	Abner Haynes	24	107	4.5	21	2	W, 52-31
13.	11/11/62	@ N.Y. Titans	Curtis McClinton	19	102	5.4	11	1	11, 32 31
		-							W 25 7
14.	11/25/62	Oakland	Abner Haynes	18	112	6.2	33t	2	W, 35-7
15.	11/25/62	Oakland	Curtis McClinton	12	109	9.1	46	0	W, 35-7
16.	12/9/62	Denver	Curtis McClinton	15	105	7.0	69t	1	W, 17-10
17.	11/3/63	@ Oakland	Curtis McClinton	15	101	6.7	36	0	L, 7-10
18.	9/27/64	@ Oakland	Abner Haynes	12	106	8.8	41	0	W, 21-9
19.	11/22/64	@ Houston	Abner Haynes	25	156	6.2	42	0	W, 28-19
		-	•						
20.	11/29/64	@ N.Y. Jets	Abner Haynes	11	120	10.9	80t	2	L, 14-27
21.	10/24/65	@ Houston	Mack Lee Hill	17	130	7.6	30	1	L, 36-38
22.	11/28/65	Houston	Mack Lee Hill	9	119	13.2	66t	1	W, 52-21
23.	9/11/66	@ Buffalo	Bert Coan	11	101	9.2	32	1	W, 42-20
24.	10/23/66	@ Denver	Bert Coan	13	111	8.5	35t	3	W, 56-10
25.	10/30/66	Houston	Mike Garrett	9	102	11.3	77t	1	W, 48-23
							26		
26.	12/18/66	@ San Diego	Mike Garrett	25	161	6.4		1	W, 27-17
27.	9/24/67	@ Miami	Mike Garrett	20	131	6.5	28	0	W, 24-0
28.	10/29/67	Denver	Mike Garrett	20	101	5.1	20t	2	W, 52-9
29.	11/5/67	N.Y. Jets	Mike Garrett	23	192	8.3	28	1	W, 42-18
30.	12/17/67	@ Denver	Mike Garrett	20	169	8.5	58	0	W, 38-24
31.	9/28/68	@ Miami	Robert Holmes	13	123	9.5	76t	1	W, 48-3
		~							
32.	10/20/68	Oakland	Mike Garrett	24	109	4.5	16	0	W, 24-10
33.	11/10/68	@ Cincinnati	Robert Holmes	21	158	7.5	27t	1	W, 16-9
34.	10/26/69	Cincinnati	Warren McVea	17	141	8.3	80t	1	W, 42-22
35.	11/16/69	@ N.Y. Jets	Warren McVea	15	102	6.8	22	1	W, 34-16
36.	11/1/70	Oakland	Ed Podolak	19	108	5.7	39	0	T, 17-17
37.	11/22/70	St. Louis	Ed Podolak	23	112	4.9	32	0	T, 6-6
				12				1	
38.	12/6/70	Denver	Ed Podolak		139	11.6	65t		W, 16-0
39.	10/24/71	Washington	Ed Podolak	24	110	4.6	21	0	W, 27-20
40.	11/5/72	Oakland	Ed Podolak	27	115	4.3	30	0	W, 27-14
41.	12/10/72	Baltimore	Wendell Hayes	19	104	5.5	16	0	W, 24-10
42.	11/12/73	Chicago	Ed Podolak	28	134	4.8	13	0	W, 19-7
43.	12/2/73	Cleveland	Willie Ellison	20	108	5.4	19	0	T, 20-20
44.	10/27/74	@ San Diego	Woody Green	23	146	6.3	43	1	W, 24-14
			•						
45.	11/18/74	@ Denver	Woody Green	18	114	6.3	24	1	W, 42-34
46.	12/8/74	Oakland	Jeff Kinney	21	124	5.9	21	0	L, 6-7
47.	10/12/75	Oakland	Woody Green	24	101	4.2	18	1	W, 42-10
48.	11/23/75	Detroit	Woody Green	19	135	7.1	42	0	W, 24-21 OT
49.	11/23/75	Detroit	MacArthur Lane	16	108	6.8	39	2	
50.	11/28/76	@ San Diego	Ed Podolak	25	127	5.1	12	2	W, 23-20
51.	12/12/76	Cleveland	Ed Podolak	29	137	4.9	22t	4	W, 39-14
									•
52.	10/3/77	Oakland	Tony Reed	12	119	9.9	59	0	L, 28-37
53.	11/13/77	@ Chicago	Ed Podolak	29	102	3.5	14t	2	L, 27-28
54.	9/3/78	@ Cincinnati	Mark Bailey	26	106	4.1	12	0	W, 24-23
55.	9/10/78	Houston	Tony Reed	16	141	8.8	28	1	L, 17-20
56.	9/17/78	@ N.Y. Giants	Tony Reed	14	114	8.1	48	0	L, 10-26
57.	10/1/78	@ Buffalo	MacArthur Lane	17	144	8.5	30	0	L, 13-28
		-							
58.	11/12/78	@ San Diego	Arnold Morgado	29	115	4.0	12	2	L, 23-29 OT
59.	11/26/78	San Diego	Ted McKnight	11	104	9.5	22	0	W, 23-0
60.	12/17/78	@ Seattle	Tony Reed	11	121	11.0	62t	1	L, 19-23
61.	9/30/79	@ Seattle	Ted McKnight	12	147	12.3	84t	2	W, 24-6
62.	10/21/79	N.Y. Giants	Tony Reed	20	106	5.3	14	0	L, 17-21
63.	11/18/79	@ Oakland	Mike Williams	28	109	3.9	21	0	W, 24-21
		~							
64.	10/4/81	@ New England	Joe Delaney	18	101	5.6	18t	1	L, 17-33
65.	10/11/81	Oakland	Joe Delaney	28	106	3.8	12	0	W, 27-0
	Date	Opponent	Player	Att.	Yds.	Avg.	LG	TD	Result
66.	10/18/81	Denver	Joe Delaney	21	149	7.1	82t	1	W, 24-14
67.	11/1/81	@ San Diego	Joe Delaney	23	117	5.1	19	0	L, 20-22
68.	11/15/81	Houston	Joe Delaney	23	193	6.7	26	1	W, 23-10
					106	10.6	24	0	
69.	11/22/81	Seattle	James Hadnot	10	100	10.0	24	U	W, 40-13

70.	12/20/81	@ Minnesota	Billy Jackson	25	102	4.1	18	0	W, 10-6
71.	12/8/85	Atlanta	Mike Pruitt	16	102	6.4	54	0	W, 38-10
72.	9/13/87	San Diego	Christian Okoye	21	105	5.0	43t	1	W, 20-13
73.	12/27/87	Seattle	Herman Heard	12	107	8.9	37t	1	W, 41-20
74.	11/13/88	Cincinnati	Christian Okoye	16	102	6.4	48	1	W, 31-28
75.	9/24/89	@ San Diego	Christian Okoye	16	112	7.0	59	0	L, 6-21
76.	10/1/89	Cincinnati	Christian Okoye	25	101	4.0	16	1	L, 17-21
77.	10/8/89	@ Seattle	Christian Okoye	30	156	5.2	14	1	W, 20-16
78.	10/22/89	Dallas	Christian Okoye	33	170	5.2	23	2	W, 36-28
78. 79.	10/22/89		Christian Okoye	23	101		19		
		@ Pittsburgh				4.4		0	L, 17-23
80.	11/5/89	Seattle	Christian Okoye	37	126	3.4	16	1	W, 20-10
81.	12/3/89	Miami	Christian Okoye	32	148	4.6	13	1	W, 26-21
82.	12/10/89	@ Green Bay	Christian Okoye	38	131	3.5	12	1	W, 21-3
83.	9/23/90	@ Green Bay	Christian Okoye	23	122	5.3	32	1	W, 17-3
84.	10/14/90	Detroit	Barry Word	18	200	11.1	53t	2	W, 43-24
85.	12/2/90	@ New England	Barry Word	19	112	5.9	18	0	W, 37-7
86.	12/23/90	@ San Diego	Barry Word	28	106	3.8	14	1	W, 24-21
87.	9/1/91	Atlanta	Christian Okoye	22	143	6.5	48	1	W, 14-3
88.	10/7/91	Buffalo	Christian Okoye	29	122	4.5	14	2	W, 33-6
89.	10/7/91	Buffalo	Harvey Williams	20	103	5.2	21	0	
90.	10/13/91	Miami	Christian Okoye	23	153	6.7	38t	2	W, 42-7
91.	12/14/91	@ San Francisco	Barry Word	17	115	6.8	37	1	L, 14-28
92.	12/22/91	@ L.A. Raiders	Barry Word	35	152	4.3	15	1	W, 27-21
93.	9/20/92	@ Houston	Barry Word	22	114	5.2	13	0	L, 20-23 OT
93. 94.	9/28/92	L.A. Raiders	Barry Word	27	125	4.6	16	0	W, 27-7
			•						
95.	12/24/94	@ L.A. Raiders	Marcus Allen	33	132	4.0	14	0	W, 19-9
96.	9/3/95	@ Seattle	Greg Hill	15	109	7.3	27	0	W, 34-10
97.	10/22/95	Denver	Marcus Allen	21	121	5.8	17	1	W, 21-7
98.	12/3/95	@ Oakland	Marcus Allen	21	124	5.9	38	1	W, 29-23
99.	12/24/95	Seattle	Greg Hill	21	113	5.4	16	0	W, 26-3
100.	11/3/96	@ Minnesota	Greg Hill	15	100	6.7	28	2	W, 21-6
101.	11/28/96	@ Detroit	Greg Hill	17	103	6.1	16	0	W, 28-24
102.	9/6/98	Oakland	Donnell Bennett	24	115	4.8	26	1	W, 28-8
103.	12/13/98	Dallas	Bam Morris	27	137	5.1	25	1	W, 20-17
104.	9/19/99	Denver	Kimble Anders	22	142	6.5	46	0	W, 26-10
105.	10/22/00	St. Louis	Kimble Anders	13	102	7.8	69	2	W, 54-34
106.	12/17/00	Denver	Tony Richardson	23	156	6.8	33	1	W, 20-7
107.	9/30/01	@ Washington	Priest Holmes	23	147	6.4	27	2	W, 45-13
108.	10/14/01	Pittsburgh	Priest Holmes	20	150	7.5	26t	2	L, 17-20
109.	11/4/01	@ San Diego	Priest Holmes	30	181	6.0	26	1	W, 25-20
110.	11/25/01	Seattle	Priest Holmes	26	120	4.6	12	0	W, 19-7
111.	12/9/01	@ Oakland	Priest Holmes	28	168	6.0	20	1	L, 26-28
112.	12/16/01	Denver	Priest Holmes	29	121	4.2	14	1	W, 26-23 OT
113.	1/6/02	@ Seattle	Priest Holmes	23	117	5.1	22	0	L, 18-21
114.	9/8/02	@ Cleveland	Priest Holmes	22	122	5.5	26t	4	W, 40-39
115.	9/22/02	@ New England	Priest Holmes	30	180	6.0	25	2	L, 38-41 OT
116.	10/6/02	@ N.Y. Jets	Priest Holmes	23	152	6.6	27	1	W, 29-25
117.	10/20/02	Denver	Priest Holmes	24	113	4.7	14	3	L, 34-37 OT
118.	11/17/02	Buffalo	Priest Holmes	31	104	3.4	15	1	W, 17-16
119.	11/24/02	@ Seattle	Priest Holmes	23	197	8.6	30	2	L, 32-39
120.	12/1/02	Arizona	Priest Holmes	16	113	7.1	21	2	W, 49-0
121.	12/8/02	St. Louis	Priest Holmes	24	132	5.5	17	2	W, 49-10
122.	12/15/02	@ Denver	Priest Holmes	18	161	8.9	56	0	L, 24-31
123.	9/14/03	Pittsburgh	Priest Holmes	26	122	4.7	31t	3	W, 41-20
124.	10/20/03	@ Oakland	Priest Holmes	27	123	4.6	20	1	W, 17-10
125.	11/30/03	@ San Diego	Priest Holmes	31	162	5.2	25	2	W, 28-24
126.	9/12/04	@ Denver	Priest Holmes	26	151	5.8	33t	3	L, 24-34
127.	9/26/04	Houston	Priest Holmes	32	134	4.2	18	0	L, 21-24
128.		@ Baltimore	Priest Holmes		125				
	10/4/04	-		33		3.8	16	2	W, 27-24
129.	10/24/04	Atlanta	Priest Holmes	22	139	6.3	16	4	W, 56-10
130.	10/31/04	Indianapolis	Priest Holmes	32	143	4.5	21t	3	W, 45-35
131.	11/14/04	@ New Orleans	Derrick Blaylock	33	186	5.6	24	1	L, 20-27
132.	12/5/04	@ Oakland	Larry Johnson	20	118	5.9	34	1	W, 34-27
	Date	Opponent	Player	Att.	Yds.	Avg.	LG	TD	Result
133.	12/13/04	@ Tennessee	Larry Johnson	7	104	14.9	46t	2	W, 49-38
134.	12/19/04	Denver	Larry Johnson	30	151	5.0	32t	2	W, 45-17
135.	9/11/05	N.Y. Jets	Larry Johnson	9	110	12.2	35t	2	W, 27-7
136.	11/6/05	Oakland	Larry Johnson	22	107	4.9	15t	2	W, 27-23
137.	11/13/05	@ Buffalo	Larry Johnson	27	132	4.9	24	0	L, 3-13
138.	11/20/05	@ Houston	Larry Johnson	36	211	5.9	30	2	W, 45-17
139.	11/27/05	New England	Larry Johnson	31	119	3.8	16	1	W, 26-16
140.	12/4/05	Denver	Larry Johnson	30	140	4.7	30	2	W, 31-27
	, ., 0 3	20.1101	_a, joinison	50		,	55	_	,/

141.	12/11/05	@ Dallas	Larry Johnson	26	143	5.5	26	3	L, 28-31
142.	12/17/05	@ N.Y. Giants	Larry Johnson	31	167	5.4	28	2	L, 17-27
143.	12/24/05	San Diego	Larry Johnson	32	131	4.1	21	1	W, 20-7
144.	1/1/06	Cincinnati	Larry Johnson	26	201	7.7	49t	3	W, 37-3
145.	9/17/06	@ Denver	Larry Johnson	27	126	4.7	24	0	L, 6-9 OT
146.	10/1/06	San Francisco	Larry Johnson	30	101	3.4	28	2	W, 41-0
147.	10/22/06	San Diego	Larry Johnson	28	132	4.7	22	2	W, 30-27
148.	10/29/06	Seattle	Larry Johnson	39	155	4.0	38	3	W, 35-28
149.	11/5/06	@ St. Louis	Larry Johnson	27	172	6.4	45	1	W, 31-17
150.	11/19/06	Oakland	Larry Johnson	31	154	5.0	18	2	W, 17-13
151.	11/23/06	Denver	Larry Johnson	34	157	4.6	21	1	W, 19-10
152.	12/3/06	@ Cleveland	Larry Johnson	28	110	3.9	24	0	L, 28-31 OT
153.	12/10/06	Baltimore	Larry Johnson	23	120	5.2	47	0	L, 10-20
154.	12/23/06	@ Oakland	Larry Johnson	31	135	4.4	19	1	W, 20-9
155.	12/31/06	Jacksonville	Larry Johnson	33	138	4.2	40	3	W, 35-30
156.	9/30/07	@ San Diego	Larry Johnson	25	123	4.9	37	0	W, 30-16
157.	10/14/07	Cincinnati	Larry Johnson	31	119	3.8	34	1	W, 27-20
158.	10/21/07	@ Oakland	Larry Johnson	24	112	4.7	54	1	W, 12-10
159.	11/25/07	Oakland	Kolby Smith	31	150	4.8	19	2	L, 17-20
160.	9/21/08	@ Atlanta	Larry Johnson	24	121	5.0	48	1	L, 14-38
161.	9/28/08	Denver	Larry Johnson	28	198	7.1	65	2	W, 33-19
162.	11/2/08	Tampa Bay	Jamaal Charles	18	106	5.9	22	0	L, 27-30 (OT)
163.	12/21/08	Miami	Larry Johnson	12	108	9.0	33	1	L, 31-38
164.	11/15/09	@ Oakland	Jamaal Charles	18	103	5.7	44	1	W, 16-10
165.	12/13/09	Buffalo	Jamaal Charles	20	143	7.2	76	1	L, 10-16
166.	12/20/09	Cleveland	Jamaal Charles	25	154	6.2	47	1	L, 34-41
167.	12/27/09	@ Cincinnati	Jamaal Charles	24	102	4.3	14	0	L, 10-17
168.	1/3/10	@ Denver	Jamaal Charles	25	259	10.4	56	2	W, 44-24
169.	10/17/10	@ Houston	Thomas Jones	19	100	5.3	19	1	L, 31-35
170.	10/24/10	Jacksonville	Thomas Jones	20	125	6.3	70	1	W, 42-20
171.	10/31/10	Buffalo	Jamaal Charles	22	177	8.0	32	0	W, 13-10 (OT)
172.	11/28/10	@ Seattle	Jamaal Charles	22	174	7.9	29	1	W, 42-24
173.	12/5/10	Denver	Jamaal Charles	21	116	5.5	16	0	W, 10-6
174.	12/19/10	@ St. Louis	Jamaal Charles	11	126	11.5	80	1	W, 27-13
175.	10/9/11	@ Indianapolis	Jackie Battle	19	119	6.3	24	0	W, 28-24
176.	9/23/12	@ New Orleans	Jamaal Charles	33	233	7.1	91t	1	W, 27-24 (OT)
177.	10/7/12	Baltimore	Jamaal Charles	31	140	4.5	25	0	L, 6-9
178.	11/12/12	@ Pittsburgh	Jamaal Charles	23	100	4.3	12t	1	L, 13-16
179.	11/25/12	Denver	Jamaal Charles	23	107	4.7	15	0	L, 9-17
180.	12/2/12	Carolina	Jamaal Charles	27	127	4.7	16	0	W, 27-21
181.	12/9/12	@ Cleveland	Jamaal Charles	18	165	9.2	80t	1	L, 7-30
182.	12/23/12	Indianapolis	Jamaal Charles	22	226	10.3	86t	1	L, 13-20
183.	12/23/12	Indianapolis	Peyton Hillis	15	101	6.7	16	0	
184.	10/6/13	@ Tennessee	Jamaal Charles	22	108	4.9	19	1	W, 26-17
185.	11/24/13	San Diego	Jamaal Charles	14	115	8.2	46	2	L, 38-41
186.	12/8/13	@ Washington	Jamaal Charles	19	151	7.9	35	2	W, 45-10
187.	12/22/13	Indianapolis	Jamaal Charles	13	106	8.2	31	1	L, 7-23
188.	9/21/14	@ Miami	Knile Davis	32	132	4.1	21	1	W, 34-15
189.	9/29/14	New England	Knile Davis	16	107	6.7	48	0	W, 41-14
190.	11/16/14	Seattle	Jamaal Charles	20	159	8.0	47	2	W, 24-20
191.	9/17/15	Denver	Jamaal Charles	21	125	6.0	34	1	L, 31-24
192.	10/25/15	Pittsburgh	Charcandrick West	22	110	5.0	36	1	W, 23-13
193.	11/29/15	Buffalo	Spencer Ware	19	114	6.0	35	1	W, 30-22
194.	10/16/16	@ Oakland	Spencer Ware	24	131	5.5	45	1	W, 26-10

193. 11/29/15 Buildio Spericer Wate 19 114 6.0 33 1 W, 30-22

194. 10/16/16 @ Oakland Spencer Ware 24 131 5.5 45 1 W, 26-10

Notes: The Chiefs are 130-53-3 (.700) all-time in regular season games with an individual 100-yard rusher.

The Chiefs are 287-338-9 (.460) all-time in regular season games without an individual 100-yard rusher.

100-Yard Games Player 1. Larry Johnson (2003-09) 30 24 2. Priest Holmes (2001-07) 23 3. Jamaal Charles (2008-15) 4. Christian Okoye (1987-92) 14 13 5. Abner Haynes (1960-65) 6. Ed Podolak (1967-77) 9 7 7. Mike Garrett (1966-70) Barry Word (1990-92) 7 9. Tony Reed (1977-80) 5 Joe Delaney (1981-82) 5 11. Curtis McClinton (1962-69) 4 4 Woody Green (1974-76) Greg Hill (1994-97) 4 14. Marcus Allen (1993-97) 3 **15.** Jack Spikes (1960-64) 2 Mack Lee Hill (1964-65) 2 Bert Coan (1963-68) 2 Robert Holmes (1968-71) 2 Warren McVea (1969-73) 2 2 MacArthur Lane (1975-78) Ted McKnight (1977-81) 2 2 Kimble Anders (1991-00) 2 Thomas Jones (2010-11) 2 **Spencer Ware (2015-16)** 2 Knile Davis (2013-15) Frank Jackson (1961-65) 1 Wendell Hayes (1968-74) 1 Willie Ellison (1973-74) 1 Jeff Kinney (1972-76) 1 Mark Bailey (1977-78) 1 Arnold Morgado (1977-80) Mike Williams (1979-81) 1 James Hadnot (1980-83) 1 Billy Jackson (1981-84) 1 Mike Pruitt (1985-86) 1 Herman Heard (1984-89) 1 Harvey Williams (1991-93) 1 Donnell Bennett (1994-00) 1 Bam Morris (1998-99) 1 Tony Richardson (1995-05) Derrick Blaylock (2001-04) 1 Kolby Smith (2007-09) 1 Jackie Battle (2007-11) 1 Peyton Hillis (2012) 1

1

Charcandrick West (2014-15)

			300-YARD PASS	SERS (88)						
	Date	Opponent	Player	Att.	Comp.	Yds.	LG	TD		Result
1.	10/2/60	N.Y. Titans	Cotton Davidson	31	19	333	72	1	1	L, 35-37
2.	12/18/60	Buffalo	Cotton Davidson	37	18	334	74t	2	0	W, 24-7
3.	11/3/61	@ Boston	Cotton Davidson	34	18	300	48t	2	2	L, 21-10
4.	10/12/62	@ Boston	Len Dawson	31	16	302	63t	2	2	W, 27-7
5.	10/4/64	Houston	Len Dawson	36	19	320	59	3	3	W, 28-7
6.	11/1/64	Denver	Len Dawson	38	23	435	66t	6	3	W, 49-39
7.	12/12/65	@ Buffalo	Len Dawson	37	23	356	67t	3	1	L, 25-34
8.	11/20/66	Boston	Len Dawson	38	25	324	26t	2	1	T, 27-27
9. 10.	10/15/67 11/17/68	@ San Diego Boston	Len Dawson Len Dawson	37 31	24 17	364 333	53 90t	1 3	3 3	L, 31-45
11.	10/19/69	Miami	Mike Livingston	34	17	308	90t 93t	1	1	W, 31-17 W, 17-10
12.	10/19/09	San Diego	Len Dawson	44	26	381	93t 84t	1	1	L, 7-14
13.	11/10/74	@ Baltimore	Len Dawson	36	25	307	51	2	2	L, 14-28
14.	10/3/76	@ Buffalo	Tony Adams	32	23 17	319	49t	2	3	L, 17-50
15.	10/10/76	@ Washington	Mike Livingston	29	15	332	38	2	2	W, 33-30
16.	12/21/80	@ Baltimore	Bill Kenney	28	17	316	75t	3	0	W, 38-28
17.	9/20/81	San Diego	Bill Kenney	41	22	303	33	1	5	L, 31-42
18.	9/18/83	@ Washington	Bill Kenney	46	20	330	52	0	2	L, 12-27
19.	10/16/83	N.Y. Giants	Bill Kenney	36	25	342	46t	4	1	W, 38-17
20.	10/30/83	@ Denver	Bill Kenney	52	27	365	35	1	2	L, 24-27
21.	11/20/83	@ Dallas	Bill Kenney	39	23	337	48t	2	2	L, 21-41
22.	11/27/83	@ Seattle	Bill Kenney	38	21	311	35	4	0	L, 48-51 OT
23.	12/4/83	Buffalo	Bill Kenney	43	22	306	40	0	2	L, 9-14
24.	12/11/83	@ San Diego	Bill Kenney	41	31	411	50t	4	1	L, 38-41
25.	10/28/84	Tampa Bay	Bill Kenney	46	26	332	56	2	2	W, 24-20
26.	12/9/84	Seattle	Bill Kenney	37	18	312	36	2	0	W, 34-7
27.	9/8/85	@ New Orleans	Bill Kenney	34	22	397	50	3	1	W, 47-27
28.	10/13/85	@ San Diego	Bill Kenney	36	24	304	40	2	2	L, 20-31
29.	10/25/87	@ San Diego	Bill Kenney	37	22	328	63t	2	1	L, 21-42
30.	12/27/87	Seattle	Bill Kenney	35	23	320	81t	3	0	W, 41-20
31.	10/2/88	@ N.Y. Jets	Steve DeBerg	34	17	312	80t	2	2	T, 17-17
32.	10/29/89	@ Pittsburgh	Steve DeBerg	36	24	338	50	1	2	L, 17-23
33.	9/17/90	@ Denver	Steve DeBerg	45	26	395	83t	2	0	L, 23-24
34.	12/2/90	@ New England	Steve DeBerg	21	15	331	86t	2	0	W, 37-7
35.	11/24/91	@ Cleveland	Steve DeBerg	50	30	319	36	1	2	L, 15-20
36.	10/4/92	@ Denver	Dave Krieg	31	22	301	50t	1	0	L, 19-20
37.	11/15/92	Washington	Dave Krieg	29	19	302	44t	2	1	W, 35-16
38.	9/4/94	@ New Orleans	Joe Montana	33	24	315	42	2	0	W, 30-17
39.	9/18/94	@ Atlanta	Joe Montana	39	28 37	361 310	35 25	2	2	W, 30-10
40. 41.	10/9/94 10/17/94	@ San Diego @ Denver	Joe Montana Joe Montana	55 54	37 34	393	25 26	0 3	1 1	L, 6-20 W, 31-28
42.	12/4/94	Denver	Steve Bono	37	18	323	62t	1	1	L, 17-20 OT
43.	12/12/94	@ Miami	Steve Bono	55	33	314	22t	2	3	L, 28-45
44.	10/9/95	San Diego	Steve Bono	41	27	329	38	2	0	W, 29-23 OT
45.	9/8/97	@ Oakland	Elvis Grbac	35	21	312	43t	2	0	W, 28-27
46.	11/9/97	@ Jacksonville	Rich Gannon	50	29	314	47	0	2	L, 10-24
47.	11/22/98	@ San Diego	Rich Gannon	33	20	304	41	1	1	L, 37-38
48.	11/21/99	Seattle	Elvis Grbac	49	30	320	29	0	1	L, 19-30
49.	10/29/00	@ Seattle	Elvis Grbac	35	22	342	59t	3	3	W, 24-19
50.	11/5/00	@ Oakland	Elvis Grbac	53	39	504	48t	2	2	L, 31-49
51.	11/19/00	Buffalo	Elvis Grbac	48	28	341	35	2	1	L, 17-21
52.	12/4/00	@ New England	Elvis Grbac	46	25	350	81t	3	1	L, 24-30
53.	12/10/00	Carolina	Elvis Grbac	44	31	315	24	1	2	W, 15-14
54.	9/30/01	@ Washington	Trent Green	26	21	307	35	3	0	W, 45-13
55.	10/21/01	@ Arizona	Trent Green	44	21	352	44	1	2	L, 16-24
56.	10/25/01	Indianapolis	Trent Green	43	22	324	35t	3	3	L, 28-35
57.	9/29/02	Miami	Trent Green	34	24	328	46	5	0	W, 48-30
58.	11/24/02	@ Seattle	Trent Green	34	26	343	64t	2	1	L, 32-39
59.	12/15/02	@ Denver	Trent Green	42	18	310	75t	2	0	L, 24-31
60.	12/22/02	San Diego	Trent Green	35	23	337	99t	3	1	W, 24-22
61.	10/12/03	@ Green Bay	Trent Green	45	27	400	67	3	0	W, 40-34 OT
62.	11/9/03	Cleveland	Trent Green	42	29	368	30	3	0	W, 41-20
63.	11/16/03	@ Cincinnati	Trent Green	42	28	313	23	2	0	L, 19-24
64.	12/7/03	@ Denver	Trent Green	47 25	34	397	42t	1	0	L, 27-45
65.	12/14/03	Detroit	Trent Green	25 ^++	20 Comp	341 Vd s	63t	3 TD	0 INT	W, 45-17
66.	Date 10/17/04	Opponent @ Jacksonville	Player Trent Green	Att. 33	Comp. 23	Yds. 315	LG 52	TD 2	1N I	Result L, 16-22
66. 67.	10/17/04	Indianapolis	Trent Green	33 34	23 27	389	52 52	3	0	L, 16-22 W, 45-35
68.	11/7/04	@ Tampa Bay	Trent Green	42	32	369	59	3	2	L, 31-34
69.	11/14/04	@ New Orleans	Trent Green	33	22	311	29	1	2	L, 20-27
٠	,, o .	C 5Gail5		33		J		-	_	, == =:

70.	11/22/04	New England	Trent Green	42	27	381	65t	2	1	L, 19-27
71.	12/5/04	@ Oakland	Trent Green	35	23	340	70t	3	1	W, 34-27
72.	12/25/04	Oakland	Trent Green	45	32	358	26t	2	1	W, 31-30
73.	1/2/05	@ San Diego	Trent Green	53	33	373	40	1	4	L, 17-24
74.	10/30/05	@ San Diego	Trent Green	43	31	347	36	2	0	L, 20-28
75.	11/27/05	New England	Trent Green	26	19	323	52t	1	0	W, 26-16
76.	12/11/05	@ Dallas	Trent Green	32	20	340	47t	1	0	L, 28-31
77.	1/1/06	Cincinnati	Trent Green	29	23	344	55	1	0	W, 37-3
78.	10/29/06	Seattle	Damon Huard	25	17	312	51	1	0	W, 35-28
79.	12/23/07	@ Detroit	Damon Huard	36	24	305	34t	2	0	L, 20-25
80.	12/21/08	Miami	Tyler Thigpen	41	20	320	75	2	3	L, 31-38
81.	12/20/09	Cleveland	Matt Cassel	40	22	331	39	2	0	L, 34-41
82.	11/14/10	@ Denver	Matt Cassel	53	33	469	36	4	0	L, 29-49
83.	12/26/10	Tennessee	Matt Cassel	34	24	314	75t	3	0	W, 34-14
84.	12/24/11	Oakland	Kyle Orton	36	21	300	49	1	0	L, 13-16 OT
85.	9/16/12	@ Buffalo	Matt Cassel	42	23	301	33t	2	1	L, 17-35
86.	12/21/14	@ Pittsburgh	Alex Smith	45	31	311	33	0	0	L, 20-12
87.	10/4/15	@ Cincinnati	Alex Smith	45	31	386	44	0	0	L, 36-21
88.	9/11/16	San Diego	Alex Smith	48	34	363	45	2	0	W, 33-27

	CAREER 300-YARD	PASSING GAMES	
	Player	Games	Record
1.	Trent Green	24	11-13
	(2001-06)		(.450)
2.	Bill Kenney (1979-88)	15	6-9 (.400)
3.	Len Dawson (1962-75)	9	4-4-1 (.500)
4.	Elvis Grbac (1997-00)	7	3-4 (.429)
5.	Steve DeBerg (1988-91)	5	1-3-1 (.300)
6.	Joe Montana (1993-94)	4	3-1 (.750)
	Matt Cassel (2009-12)	4	1-3 (.250)
8.	Cotton Davidson (1960-61)	3	1-2 (.333)
	Steve Bono (1994-96)	3	1-2 (.333)
	Alex Smith (2013-16)	3	1-2 (.333)
10	. Mike Livingston (1968-79)	2	2-0 (.500)
	Dave Krieg (1992-93)	2	1-1 (.500)
	Rich Gannon (1995-98)	2	0-2 (.000)
	Damon Huard (2004-08)	2	1-1 (.500)
14	. Tony Adams (1975-78)	1	0-1 (.000)
	Tyler Thigpen (2007-09)	1	0-1 (.000)
	Kyle Orton (2011)	1	0-1 (.000)

OPPONENTS' SUPERLATIVES

	Date	Opponent	Player		Yds.		LG	TD	Result
1.	9/10/60	@ L.A. Chargers	Ralph Anderson	5	103	20.6	46t	1	L, 20-21
2.	10/16/60	@ Houston	Bill Groman	10	140	14.0	21	1	L, 10-20
3.	11/6/60	@ Buffalo	Elbert Dubenion	8					W, 45-28
4.	11/24/60	@ N.Y. Titans	Don Maynard	10	179	17.9	45t	1	L, 35-41
5.	10/1/61	Houston	Charley Hennigan	3	101	33.7	63t	1	W, 26-21
6.	10/8/61	@ Denver	Lionel Taylor	7	120	17.1	34	1	W, 19-12
7.	10/15/61	@ Buffalo	Glenn Bass	4	159	39.8	76t	1	L, 24-27
8.	10/22/61	@ Houston	Bill Groman	4	123	30.8	80t	2	L, 7-38
9.	10/22/61	@ Houston	Charley Hennigan	4	108	27.0	66t	1	
10.	11/19/61	@ San Diego	Dave Kocourek	7	169	24.1	61t	1	L, 14-24
11.		@ San Diego	Don Norton	6		20.0			
12.	12/3/61	@ N.Y. Titans	Dick Christy	6					L, 7-28
13.	10/21/62	N.Y. Titans	Art Powell	7					W, 20-17
14.	10/21/62		Don Maynard	4		25.5			
15.	12/2/62	@ Buffalo	Ernie Warlick	9					L, 14-23
16.	12/9/62	Denver	Lionel Taylor	7					W, 17-10
17. 18.	9/22/63	@ Buffalo	Elbert Dubenion Lance Alworth	5 9					T, 27-27 L, 17-38
10.	10/20/63	San Diego	Lance Alworth	9	232	23.0	/21	2	L, 17-30
19.		@ Boston	Tony Romeo	10					T, 24-24
20.		@ Boston	Jim Coclough	9		15.2			
21.	10/18/64	Buffalo	Elbert Dubenion	5	122	24.4	55t	2	L, 22-35
22.	11/1/64	Denver	Hewritt Dixon	5	121	24.2	62t	1	W, 49-39
23.	11/1/64	Denver	Al Denson	3	113	37.7	82t	1	
24.	11/15/64	San Diego	Lance Alworth	5					L, 14-28
25.	11/22/64	Houston	Charley Hennigan	8					W, 28-19
26.	11/14/65	San Diego	Lance Alworth	6					W, 31-7
27.	12/12/65	@ Buffalo	Bo Roberson	6	127	21.2	66t	2	L, 25-34
28.	10/16/66	Oakland	Hewritt Dixon	5					L, 13-34
29.	11/6/66	San Diego	Lance Alworth	6					W, 24-14
30.	11/20/66	Boston	Art Graham	11					T, 27-27
31.	10/8/67	Miami	Jack Clancy	6					W, 41-0
32. 33.	10/15/67 10/29/67	San Diego Denver	Gary Garrison Al Denson	4 4					L, 31-45 W, 52-9
33.	10/29/07	Deliver	Al Delison	4					·
34.	11/5/67	N.Y. Jets	Bill Mathis	9					W, 42-18
35.	11/23/67	Oakland	Fred Biletnikoff	6					L, 22-44
36.		@ Denver	Eric Crabtree	6					W, 38-24
37. 38.	9/9/68 9/15/68	@ Houston N.Y. Jets	Alvin Reed Don Maynard	4 8					W, 26-21 L, 19-20
39.	9/22/68	Denver	Eric Crabtree	7	113	16.1	46	0	W, 34-2
40.	10/5/68	@ Buffalo	Haven Moses	5		21.6			W, 18-7
41.	11/3/68	@ Oakland	Fred Biletnikoff	6	129	21.5	82	0	L, 21-38
42.	11/28/68	Houston	Jim Beirne	4	103	25.8	66t	1	W, 24-10
43.		@ Denver	Mike Haffner	4					W, 30-7
44.		@ N.Y. Jets	Don Maynard	9					W, 34-16
45.	10/25/70	Dallas	Bob Hayes	2	100	50.0	89t	1	L, 16-27
46.	11/8/70	Houston	Roy Hopkins	6					W, 24-9
47.		@ San Diego	Gary Garrison	5		29.8			L, 13-31
48.	10/24/71	Washington	Charley Taylor	7		17.9			W, 27-20
49.		@ Oakland	Fred Biletnikoff	7		18.3			T, 20-20
50. 51.	11/21/71 11/5/72	Denver Oakland	Jerry Simmons Fred Biletnikoff	6 10		25.5 11.4			W, 28-10 W, 27-14
51. 52.		@ Cincinnati	Isaac Curtis	8		13.3			L, 6-14
J	,,,			J	_55	_5.5		٠	-,

53.	11/25/73	@ Denver	Haven Moses	5	108	21.6 40t 2 L, 10-14	
54.	9/21/75	@ Denver	Rick Upchurch	3	153	51.0 90t 1 L, 33-37	
55.	11/2/75	Houston	Ken Burrough	7	177	25.3 77t 2 L, 13-17	
56.	12/14/75	@ Cleveland	Reggie Rucker	6	130	21.7 40t 1 L, 14-20	
57.	10/10/76	@ Washington	Frank Grant	8	138	17.3 37 1 W, 33-30	
58.	10/17/76	@ Miami	Nat Moore	5	106	21.2 39 0 W, 20-17 C	T
59.	10/17/76	@ Miami	Howard Twilley	8	104	13.0 20 1	
60.	10/3/77	Oakland	Dave Casper	7	101	14.4 26 0 L, 28-37	
61.	10/1/78	@ Buffalo	Bob Chandler	7	116	16.6 44 2 L, 13-28	
62.	11/5/78	Oakland	Dave Casper	7		16.0 34 0 L, 10-20	
63.	11/12/78	@ San Diego	John Jefferson	7	130	18.6 46t 2 L, 23-29 O	Γ
	Date	Opponent	Player	Rec.	Yds.	Avg. LG TD Result	
64.	12/3/78	Buffalo	Frank Lewis	7	126	18.0 40t 1 W, 14-10	
65.	12/10/78	@ Denver	Riley Odoms	7	165	23.6 34t 2 L, 3-24	
66.	9/2/79	Baltimore	Joe Washington	13		10.0 31 0 W, 14-10	
67.	10/14/79	Denver	Haven Moses	4	107	26.8 56 1 L, 10-24	
68.	10/21/79	N.Y. Giants	Earnest Gray	4	107	26.8 53t 1 L, 17-21	
60	10/20/70	0.0	Bile Oder	-	114	16 2 26 2 4 2 22	
69.		@ Denver	Riley Odoms	7		16.3 26 0 L, 3-20	
70.	11/25/79	@ San Diego	Charlie Joiner	9	123	13.7 24t 1 L, 7-28	
71.	12/2/79	Seattle	Steve Largent	9	120	13.3 28 0 W, 37-21	
72.	9/21/80	@ Cleveland	Charles White	7		14.3 31t 1 L, 13-20	
	-,,	C 0.010.0				_,	
73.	9/6/81	@ Pittsburgh	John Stallworth	6		17.8 28 0 W, 37-33	
74.	9/27/81	@ Seattle	David Hughes	12	103	8.6 22 0 W, 20-14	
75.	10/4/81	@ New England	Stanley Morgan	4	118	29.5 66t 1 L, 17-33	
76.	10/18/81	Denver	Rick Upchurch	5	138	27.6 63 0 W, 28-14	
77.	12/6/81	@ Denver	Steve Watson	2		51.5 86 0 L, 13-16	
78.	12/5/82	@ Pittsburgh	John Stallworth	4		26.8 74t 2 L, 14-35	
		3	•				
79.	12/12/82		Cliff Branch	5		22.2 42 0 L, 16-21	
80.	12/26/82		•	4		26.0 51 0 L, 13-26	
81.	10/16/83	N.Y. Giants	Earnest Gray	8		13.9 31 0 W, 38-17	
82.		@ Denver	Rick Upchurch	6		23.8 36 0 L, 24-27	
83.	10/30/83	@ Denver	Steve Watson	6	121	20.2 46t 1	
84.	11/13/83	Cincinnati	Cris Collinsworth	7	118	16.9 32 1 W, 20-15	
85.	12/11/83	@ San Diego	Kellen Winslow	14	162	11.6 37t 3 L, 38-41	
0.0	0/2/04	O B'thabasada	La Callina		100	20 5 001 2 14 27 27	
86.	9/2/84	@ Pittsburgh	Louis Lipps	6		30.5 80t 2 W, 37-27	
87.	9/2/84	@ Pittsburgh	John Stallworth	8		20.9 51 1	
88.	9/16/84	L.A. Raiders	Malcolm Barnwell	8		16.1 42 0 L, 20-22	
89.	10/28/84	Tampa Bay	Kevin House	10		10.0 18 1 W, 24-20	
90.	11/11/84	Houston L.A. Raiders	Tim Smith Todd Christensen	8		13.4 25 0 L, 16-17	
91. 92.	9/12/85	@ San Diego	Charlie Joiner	11 6		10.5 30 1 W, 36-20 19.7 39t 1 L, 20-31	
92.	10/13/63	@ San Diego	Charlie Johner	U	110	19.7 39t 1 L, 20-31	
93.	11/10/85	Pittsburgh	John Stallworth	7	126	18.0 41 1 L, 28-36	
94.	12/1/85	@ Seattle	Steve Largent	7	101	14.4 31 1 L, 6-24	
95.	12/14/85	@ Denver	Vance Johnson	6		19.3 48 1 L, 13-14	
96.	9/13/87	San Diego	Lionel James	6		16.7 26 0 W, 20-13	
97.	10/18/87	Denver*	Bobby Micho	9	105	11.7 26t 2 L, 17-26	
98.	12/13/87	L.A. Raiders	James Lofton	5	112	22.4 42 0 W, 16-10	
99.	10/2/88	@ N.Y. Jets	Mickey Shuler	12		12.7 24 0 T, 17-17	
	12/4/88	N.Y. Jets	Al Toon	5		20.4 42 1 W, 38-34	
	10/29/89	•	Louis Lipps	7		18.6 64t 2 L, 17-23	
	10/0/5			_			
	12/3/89	Miami	Mark Clayton	9		14.2 47 1 W, 26-21	
	12/24/89	-	Mark Clayton	6		17.0 35 1 W, 27-24	
	9/17/90	@ Denver	Vance Johnson	6 5		25.0 49 0 L, 23-24	
105.	10/14/90	Detroit	Barry Sanders	5	132	27.0 47t 1 W, 43-24	

06									
.00.	12/16/90	Houston	Haywood Jeffires	9	245	27.2	87t	1	L, 10-27
07.	10/13/91	Miami	Tony Martin	4	104	26.0	54	0	W, 42-7
	10/28/91	L.A. Raiders	Mervyn Fernandez	3					W, 24-21
		@ L.A. Rams	Henry Ellard	8					W, 27-21
		-	Shannon Sharpe						
	10/4/92	@ Denver	•	9					L, 19-20
	9/20/93	Denver	Derek Russell	6					W, 15-7
L2.	10/17/93	@ San Diego	Anthony Miller	6	105	17.5	43	1	W, 17-14
.3.	10/31/93	@ Miami	Michael Ingram	4	103	25.8	77t	1	L, 10-30
4.	9/4/94	@ New Orleans	Quinn Early	8	101	12.6	30	0	W, 30-17
١5.	9/18/94	@ Atlanta	Terrance Mathis	13	123	9.5	21	0	W, 30-10
16.	10/30/94	@ Buffalo	Andre Reed	5	106	21.2	57	2	L, 10-44
		@ Seattle	Brian Blades	7					L, 9-10
	9/3/95	@ Seattle	Brian Blades	8					W, 34-10
	9/10/95	N.Y. Giants	Chris Calloway	5					W, 20-17
	11/23/95		Michael Irvin	11					L, 12-24
1	12/3/95	© Oakland	Tim Brown	10	150	15.0	20	1	W 20 22
		@ Oakland							W, 29-23
	9/22/96	Denver	Shannon Sharpe	9					W, 17-14
	10/7/96	Pittsburgh	Charles Johnson	6					L, 7-17
	11/24/96	San Diego	Tony Martin	5					L, 14-28
<u>'</u> 5.	11/28/96	@ Detroit	Brett Perriman	8					W, 28-24
26.	12/15/96	Indianapolis	Marvin Harrison	6	103	17.2	37t	3	L, 19-24
		•							
	8/31/97	@ Denver	Rod Smith	5					L, 3-19
	9/8/97	@ Oakland	Tim Brown						W, 28-27
9.	9/14/97	Buffalo	Andre Reed	4	113	28.3	77t	1	W, 22-16
30.	9/21/97	@ Carolina	Rae Carruth	8	110	13.8	36	0	W, 35-14
	Date	Opponent	Player	Rec.	Yds.	Avg.	LG	TD	Result
1.	11/9/97	@ Jacksonville	Jimmy Smith	4	112	28.0	75	0	L, 10-24
	11/16/97	Denver	Rod Smith	7					W, 24-22
	11/1/98	N.Y. Jets	Wayne Chrebet	6					L, 17-20
	11/29/98	Arizona	Frank Sanders	6					W, 34-24
	12/6/98	@ Denver	Rod Smith	8					L, 31-35
	12/6/98	@ Denver	Ed McCaffrey	6		17.2			
37.	12/26/98	@ Oakland	Tim Brown		140	14.0	27	1	W, 31-24
	10/10/99	_	Tony Simmons	7					W, 16-14
39.	11/14/99	@ Tampa Bay	Jacquez Green	7	164	23.4	54	1	L, 10-17
10.	11/21/99	Seattle	Sean Dawkins	5	114	22.8	45t	1	L, 19-30
1.	12/5/99	@ Denver	Rod Smith	8	106	13.3	34	0	W, 16-10
	1/2/00	Oakland	Tim Brown	6					L, 38-41 (
	9/3/00	Indianapolis	Marvin Harrison	9					L, 14-27
	9/10/00	@ Tennessee	Kevin Dyson	6					L, 14-17 (
_	0/24/00	@ Donyor	Pad Smith	0					
	9/24/00	@ Denver	Rod Smith	8					W, 23-22
	10/22/00	St. Louis	Isaac Bruce	8					W, 54-34
	12/4/00	@ New England	•	12					L, 24-30
	12/10/00	Carolina	Mushin Muhammad	8					W, 15-14
9.	12/17/00	@ Denver	Rod Smith	6					W, 20-17
0.	9/9/01	Oakland	Tim Brown	8	133	16.6	33t	1	L, 24-27
1	10/7/01	@ Denver	Rod Smith	8	110	13 p	32	1	L, 6-20
		-		o 7					
		@ Arizona	David Boston						L, 16-24
	12/16/01	Denver	Rod Smith	8					W, 26-23
4.		@ Jacksonville	Keenan McCardell	7					W, 30-26
	9/8/02	@ Cleveland	Quincy Morgan	9	151	16.8	44t	2	W, 40-39
55.	0,0,02			16	176	11.0	38	1	L, 38-41 (
	9/22/02	@ New England	Troy Brown	16					
6.		@ New England @ New England	•	7	108	15.4	38t	1	
56. 57.	9/22/02 9/22/02	@ New England	•						W, 48-30
56. 57. 58.	9/22/02 9/22/02 9/29/02	 New EnglandMiami	David Patten Chris Chambers	7 6	102	17.0	38	0	W, 48-30 W 29-25
56. 57. 58. 59.	9/22/02 9/22/02 9/29/02 10/6/02	 New England Miami N.Y. Jets	David Patten Chris Chambers Laveranues Coles	7 6 8	102 116	17.0 14.5	38 21	0	W, 29-25
56. 57. 58. 59.	9/22/02 9/22/02 9/29/02 10/6/02	 New EnglandMiami	David Patten Chris Chambers	7 6	102 116 129	17.0 14.5 16.1	38 21 25	0 0 0	
56. 57. 58. 59. 60.	9/22/02 9/22/02 9/29/02 10/6/02 10/13/02 10/20/02	@ New England Miami @ N.Y. Jets @ San Diego Denver	David Patten Chris Chambers Laveranues Coles Curtis Conway Shannon Sharpe	7 6 8 8 12	102 116 129 214	17.0 14.5 16.1 17.8	38 21 25 82t	0 0 0 2	W, 29-25 L, 34-35 L, 34-37 (
56. 57. 58. 59. 60. 61.	9/22/02 9/22/02 9/29/02 10/6/02 10/13/02 10/20/02	@ New England Miami @ N.Y. Jets @ San Diego Denver Oakland	David Patten Chris Chambers Laveranues Coles Curtis Conway Shannon Sharpe Tim Brown	7 6 8 8 12 13	102 116 129 214	17.0 14.5 16.1 17.8	38 21 25 82t	0 0 0 2	W, 29-25 L, 34-35 L, 34-37 (W, 20-10
56. 57. 58. 59. 50. 51.	9/22/02 9/22/02 9/29/02 10/6/02 10/13/02 10/20/02 10/27/02 11/24/02	@ New EnglandMiami@ N.Y. Jets@ San DiegoDenverOakland@ Seattle	David Patten Chris Chambers Laveranues Coles Curtis Conway Shannon Sharpe Tim Brown Koren Robinson	7 6 8 8 12 13 8	102 116 129 214 144 168	17.0 14.5 16.1 17.8 11.1 21.0	38 21 25 82t 25 44	0 0 0 2 0 1	W, 29-25 L, 34-35 L, 34-37 (W, 20-10 L, 32-39
56. 57. 58. 59. 60. 61. 62. 63.	9/22/02 9/22/02 9/29/02 10/6/02 10/13/02 10/20/02	@ New England Miami @ N.Y. Jets @ San Diego Denver Oakland	David Patten Chris Chambers Laveranues Coles Curtis Conway Shannon Sharpe Tim Brown	7 6 8 8 12 13	102 116 129 214 144 168 146	17.0 14.5 16.1 17.8 11.1 21.0	38 21 25 82t 25 44 50	0 0 0 2 0 1	W, 29-25 L, 34-35 L, 34-37 (W, 20-10

166	0/21/02	Ollowston	Andra Jahnson	7	100	146	12+ 2	. W 42 14
100.	9/21/03	@ Houston	Andre Johnson	7				? W, 42-14
	10/5/03 11/16/03	Denver @ Cincinnati	Rod Smith Peter Warrick	8 7				W, 24-23 L, 19-24
169.	12/20/03	@ Minnesota	Randy Moss	7	111	15.9	30t 2	L, 20-45
170.	10/31/04	Indianapolis	Reggie Wayne	6	119	19.8 4	41t 2	. W, 45-35
171.	10/31/04	Indianapolis	Marvin Harrison	5	119	23.8 5	52t 2	!
	11/14/04 11/22/04	@ New Orleans New England	Joe Horn Deion Branch	5 6				. L, 20-27 . L, 19-27
174.	12/5/04	@ Oakland	Ronald Curry	9	141	15.7	34t 2	W, 34-27
175.	12/13/04	@ Tennessee	Drew Bennett	12	233	19.4	42t 3	3 W, 49-38
	9/11/05 9/18/05	N.Y. Jets @ Oakland	Chris Baker Randy Moss	7 5				. W, 27-7 . W, 23-17
	10/2/05 10/16/05	Philadelphia Washington	Terrell Owens Santana Moss	11 10				L, 31-37 W, 28-21
180.	10/30/05	@ San Diego	Antonio Gates	10	145	14.5	45t 3	3 L, 20-28
181.	12/11/05	@ Dallas	Terry Glenn	6	138	23.0	71t 1	. L, 28-31
	11/5/06 12/10/06	@ St. Louis Baltimore	Steven Jackson Mark Clayton	13 5				W, 31-17 L, 10-20
184.	12/23/06	@ Oakland	Ronald Curry	11	106	9.6	24 () W, 20-9
	12/31/06 9/9/07	Jacksonville @ Houston	Matt Jones Andre Johnson	5 7				W, 35-30 L, 3-20
187.	10/14/07	Cincinnati	T.J. Houshmandzadeh	8	145	18.1	12t 2	W, 27-20
188.	12/9/07	@ Denver	Brandon Marshall	10	115	11.5	22 2	L, 7-41
	9/7/08 9/21/08	@ New England @ Atlanta	Randy Moss Roddy White	6 5				. L, 10-17 . L, 14-38
		_	-					
	9/28/08	Denver @ N.Y. Jets	Eddie Royal Jerricho Cotchery	9 9) W, 33-19) L, 24-28
	11/2/08	Tampa Bay	Antonio Bryant	8				. L, 27-30 OT
194.	11/16/08	New Orleans	Lance Moore	8	102	12.8	47t 1	. L, 20-30
	11/23/08	Buffalo	Lee Evans	5				L, 31-54
	9/27/09 9/27/09	@ Philadelphia@ Philadelphia	DeSean Jackson Brent Celek	6 8		24.8 13.0		. L, 14-34
	Date	Opponent						D Result
198.	10/4/09	N.Y. Giants	Steve Smith	11	134	12.2	25 2	L, 16-27
	10/11/09	Dallas	Miles Austin	10				L, 20-26 OT
	10/25/09 11/8/09	San Diego @ Jacksonville	Vincent Jackson Mike Sims-Walker	5 6				. L, 7-37 . L, 21-24
	11/22/09	Pittsburgh	Hines Ward	10				. W, 27-24 OT
203.	11/29/09	@ San Diego	Antonio Gates	7				L, 14-43
	1/3/10	@ Denver	Jabar Gaffney	14) W, 44-24
205.	9/13/10	San Diego	Legedu Naanee	5	110	22.0 5	59t 1	. W, 21-14
	9/26/10	San Francisco		9				W, 31-10
		@ Houston	Andre Johnson	8				. L, 31-35
	11/7/10 11/28/10	@ Oakland @ Seattle	Jacoby Ford Ben Obomanu	6 5) L, 20-23 OT . W, 42-24
	10/9/11	@ Indianapolis	Pierre Garcon	5				W, 42-24
211.	10/31/11	San Diego	Malcom Floyd	5	107	21.4	39 (W, 23-20 OT
	11/6/11	Miami	Brandon Marshall	8	106	13.3	30 1	. L, 3-31
	9/9/12	Atlanta	Julio Jones	6				L, 24-40
214.	10/14/12	@ Tampa Bay	Mike Williams	4	113	28.3	52t 1	. L, 10-38
	12/2/12 12/30/12	Carolina @ Denver	Steve Smith Demaryius Thomas	5 7				. W, 27-21 . L, 3-38

217. 9/15/13	Dallas	Dez Bryant	9	141	15.7	53	1	W, 17-16
218. 9/29/13	N.Y. Giants	Victor Cruz	10	164	16.4	69	1	W, 31-7
219. 10/27/13	Cleveland	Josh Gordon	5	132	26.4	47	1	W, 23-17
220. 11/17/13 @	Denver	Demaryius Thomas	5	121	24.2	70	0	L, 27-17
221. 11/24/13	San Diego	Keenan Allen	9	124	13.8	29	0	L, 38-41
222. 12/1/13	Denver	Demaryius Thomas	3	106	35.3	77	0	L, 28-35
223. 12/1/13	Denver	Eric Decker	8	174	21.8	41	4	L, 28-35
223. 9/14/14 @	Denver	Emmanuel Sanders	8	108	13.5	21	1	L, 24-17
224. 9/29/14	New England	Brandon LaFell	6					W, 41-14
225. 11/9/14	N.Y. Jets	Percy Harvin	11					W, 24-10
	Houston	Nate Washington	6					W, 27-20
227. 9/17/15	Denver	Demaryius Thomas	8					L, 31-24
-	Green Bay	James Jones	7					L, 38-28
229. 10/18/15 @	•	Stefon Diggs	7					L, 10-16
230. 10/25/15	Pittsburgh	Antonio Brown	6					W, 23-13
231. 11/29/15	Buffalo	Sammy Watkins	6		26.3			W, 30-22
232. 12/20/15 @	•	Kamar Aiken	8					W, 34-14
	New England	Julian Edelman	10					L, 27-20
234.9/18/16	Houston	Will Fuller	4	104	26.0	53	0	L, 19-12
235.9/18/16	Houston	DeAndre Hopkins	7	113	16.1	35	1	L, 19-12
236. 10/16/16 @	Oakland	Amari Cooper	10	129	12.9	24	0	W, 26-10
237. 10/23/16	New Orleans	Michael Thomas	10	130	13.0	23	0	W, 27-21
238. 11/20/16	Tampa Bay	Mike Evans	6	105	17.5	31	0	L, 19-17
239. 11/27/16 @	Denver	Emmanuel Sanders	7	162	23.1	64	1	W, 30-27 OT
240.12/4/16	Atlanta	Julio Jones	7	113	16.1	21	0	W, 29-27
241. 12/18/16	Tennesse	Rishard Matthews	4	105	26.3	46	0	L, 19-17
242. 1/15/17	Pittsburgh	Antonio Brown	6	108	18.0	52	0	L, 18-16

^{*} Replacement game

		CAREER 100-YARD RECEIVING GAMES			
		100-Yard			100-Yard
Player	Team	Games	Player	Team	Games
Rod Smith	Denver	9	Andre Johnson	Houston	3
Tim Brown	Oakland/L.A. Raiders	6	Haven Moses	Buffalo/Denver	3
Fred Biletnikoff	Oakland	4	Randy Moss	Min./Oak./N.E.	3
Don Maynard	N.Y. Jets/Titans	4	Shannon Sharpe	Denver	3
John Stallworth	Pittsburgh	4	Rick Upchurch	Denver	3
Demaryius Thomas	Denver	4			
Lance Alworth	San Diego	3			
Elbert Dubenion	Buffalo	3			
Marvin Harrison	Indianapolis	3			
Charley Hennigan	Houston	3			
	Rod Smith Tim Brown Fred Biletnikoff Don Maynard John Stallworth Demaryius Thomas Lance Alworth Elbert Dubenion Marvin Harrison	Player Team Rod Smith Denver Tim Brown Oakland/L.A. Raiders Fred Biletnikoff Oakland Don Maynard N.Y. Jets/Titans John Stallworth Pittsburgh Demaryius Thomas Denver Lance Alworth San Diego Elbert Dubenion Buffalo Marvin Harrison Indianapolis	Player Team Games Rod Smith Denver 9 Tim Brown Oakland/L.A. Raiders 6 Fred Biletnikoff Oakland 4 Don Maynard N.Y. Jets/Titans 4 John Stallworth Pittsburgh 4 Demaryius Thomas Denver 4 Lance Alworth San Diego 3 Elbert Dubenion Buffalo 3 Marvin Harrison Indianapolis 3	100-YardPlayerTeamGamesPlayerRod SmithDenver9Andre JohnsonTim BrownOakland/L.A. Raiders6Haven MosesFred BiletnikoffOakland4Randy MossDon MaynardN.Y. Jets/Titans4Shannon SharpeJohn StallworthPittsburgh4Rick UpchurchDemaryius ThomasDenver4Lance AlworthSan Diego3Elbert DubenionBuffalo3Marvin HarrisonIndianapolis3	100-YardPlayerTeamGamesPlayerTeamRod SmithDenver9Andre JohnsonHoustonTim BrownOakland/L.A. Raiders6Haven MosesBuffalo/DenverFred BiletnikoffOakland4Randy MossMin./Oak./N.E.Don MaynardN.Y. Jets/Titans4Shannon SharpeDenverJohn StallworthPittsburgh4Rick UpchurchDenverDemaryius ThomasDenver4Lance AlworthSan Diego3Elbert DubenionBuffalo3Marvin HarrisonIndianapolis3

			100-YARD RUSHERS (190)					
	Date	Opponent	Player	Rec.	Yds.	Avg.	LG	TD Result
1.	9/10/61	San Diego	Paul Lowe	13	108	8.3	87t	1 L, 10-26
2.	11/4/62	Houston	Charles Tolar	24	110	4.6	23	0 L, 6-14
3.	10/20/63	San Diego	Keith Lincoln	10	127	12.7	76t	1 L, 17-38
4.	11/3/63	Oakland	Clem Daniels	31	122	3.9	25	0 L, 7-10
5.	12/20/64	N.Y. Jets	Matt Snell	16	103	6.4	23	1 W, 24-7
6.	11/28/65	Houston	Ode Burrell	14	121	8.6	48t	2 W, 52-21
7.	11/20/66	Boston	Jim Nance	22	107	4.9	13	0 T, 27-27
8.	9/9/67	@ Houston	Hoyle Granger	13	101	7.7	18	1 W, 25-20
		-	, ,					
9.	10/15/67	@ San Diego	Dick Post	15	124	8.3	67t	1 L, 31-45
10.	11/19/67	San Diego	Dick Post	18	108	6.0	22	1 L, 16-17
11.	11/10/68	@ Cincinnati	Paul Robinson	24	115	4.8	36	0 W, 16-9
12.	10/25/70	Dallas	Duane Thomas	20	134	6.7	47t	2 L, 16-27
13.	9/17/72	Miami	Larry Csonka	21	118	5.6	17	1 L, 10-20
14.	11/12/72		Franco Harris	17	134	7.9	45	1 L, 7-16
		@ Pittsburgh						
15.	9/16/73	L.A. Rams	Jim Bertelsen	28	143	5.1	49	0 L, 13-23
16.	9/16/73	L.A. Rams	Lawrence McCutcheon	21	120	5.7	19	0
17.	10/14/73	@ Green Bay	John Brockington	15	106	7.1	33	0 T, 10-10
18.	10/21/73	@ Cincinnati	Boobie Clark	26	104	4.0	11	1 L, 6-14
19.	11/29/73	@ Buffalo	O.J. Simpson	39	157	4.0	22	2 L, 14-23
		-		15				
20.	12/2/73	Cleveland	Greg Pruitt		110	7.3	65t	1 T, 20-20
21.	12/8/73	@ Oakland	Marv Hubbard	25	115	4.6	31t	1 L, 7-37
22.	9/15/74	N.Y. Jets	John Riggins	22	116	5.3	29	0 W, 24-16
23.	10/27/74	@ San Diego	Don Woods	22	154	7.0	53	1 W, 24-14
24.	9/28/75	N.Y. Jets	John Riggins	27	145	5.4	20	2 L, 24-30
25.	9/28/75	N.Y. Jets	Carl Garrett	16	135	8.4	40	1
		•						
26.	11/16/75	@ Pittsburgh	Franco Harris	17	119	7.0	29	0 L, 3-28
27.	11/30/75	@ Baltimore	Lydell Mitchell	26	178	6.8	70t	1 L, 14-28
28.	12/7/75	San Diego	Rickey Young	25	124	4.9	14	2 L, 20-28
29.	12/14/75	@ Cleveland	Greg Pruitt	26	214	8.2	50	3 L, 14-20
30.	9/26/76	New Orleans	Tony Galbreath	14	146	10.5	74t	2 L, 17-27
31.	9/26/76	New Orleans	Chuck Muncie	25	126	5.0	33t	0
32.	10/3/76	@ Buffalo	O.J. Simpson	24	130	5.4	49	2 L, 17-50
33.	10/3/76	@ Buffalo	Jeff Kinney	17	114	6.7	18	1
34.	10/24/76	Denver	Otis Armstrong	16	101	6.3	22	1 L, 26-35
35.	11/7/76	Pittsburgh	Franco Harris	23	117	5.1	25t	2 L, 0-45
36.	11/7/76	Pittsburgh	Rocky Bleier	15	102	6.8	23	0
37.	11/21/76	Cincinnati	Archie Griffin	13	139	10.1	77t	1 L, 24-27
38.	9/18/77	@ New England	Sam Cunningham	23	105	4.6	11	0 L, 17-21
39.	10/3/77	Oakland	Mark van Eeghen	24	116	4.8	26	0 L, 28-37
40.	10/3/77	Oakland	Clarence Davis	15	102	6.8	37t	2
41.	10/30/77	@ Cleveland	Greg Pruitt	18	153	8.5	78t	1 L, 7-44
42.	11/13/77	@ Chicago	Walter Payton	33	192	5.8	32	3 L, 27-28
43.	11/20/77	Denver	Otis Armstrong	21	120	5.7	17	0 L, 7-14
44.	11/27/77	@ Houston	Rob Carpenter	14	149	10.6	77	0 L, 20-34
45.	11/27/77	@ Houston	Ronnie Coleman	15	101	6.6	22	0
46.	9/10/78	Houston	Earl Campbell	22	111	5.0	22	2 L, 17-20
47.	11/5/78	Oakland	Arthur Whittington	26	134	5.1	25t	1 L, 10-20
48.	11/12/78	@ San Diego	Lydell Mitchell	29	144	5.0	25	0 L, 23-29 OT
49.	12/17/78	@ Seattle	Al Hunter	27	133	4.9	55t	2 L, 19-23
	9/16/79	-						
50.		@ Houston	Earl Campbell	32	131	4.1	22	1 L, 6-20
51.	12/16/79	@ Tampa Bay	Ricky Bell	39	137	3.5	14	0 L, 0-3
52.	10/12/80	Houston	Earl Campbell	38	178	4.7	22	1 W, 21-20
53.	10/26/80	Detroit	Billy Sims	28	155	5.5	45t	2 W, 20-17
54.	11/16/80	@ San Diego	Mike Thomas	27	109	4.0	13	2 L, 7-20
55.	11/23/80	@ St. Louis	Ottis Anderson	16	107	6.7	44	1 W, 21-13
56.	11/30/80	Cincinnati	Pete Johnson	17	112	6.6	57t	1 L, 6-20
57.	11/21/82	@ New Orleans	George Rogers	33	123	3.7	18	1 L, 17-27
58.	11/28/82	@ L.A. Rams	Wendell Tyler	25	138	5.5	24	2 L, 14-20
59.	9/12/83	San Diego	Chuck Muncie	27	110	4.1	16	1 L, 14-17
60.	10/2/83	St. Louis	Ottis Anderson	21	106	5.0	39t	1 W, 38-14
61.	11/20/83	@ Dallas	Tony Dorsett	18	108	6.0	32t	2 L, 21-41
			-					
62.	11/27/83	@ Seattle	Curt Warner	32	207	6.5	28t	3 L, 48-51 OT
63.	12/4/83	Buffalo	Joe Cribbs	36	185	5.1	24	0 L, 9-14
64.	9/23/84	@ Denver	Sammy Winder	31	139	4.4	13	1 L, 0-21
65.	10/7/84	N.Y. Jets	Freeman McNeil	19	107	5.6	16	0 L, 16-17
	Date	Opponent	Player	Rec.	Yds.	Avg.	LG	TD Result
66.	11/11/84	Houston	Larry Moriarty	29	117	4.0	9	0 L, 16-17
67.	10/6/85	@ L.A. Raiders	Marcus Allen	29	126	4.3	20	0 L, 10-19
68.	11/3/85	@ Houston	Butch Woolfolk	14	101	7.2	43	1 L, 20-23
69.	11/17/85	@ San Francisco	Wendell Tyler	16	111	6.9	21	0 L, 3-31

70.	12/8/85	Atlanta	Gerald Riggs	26	197	7.6	50	1 W, 38-10
71.	10/26/86	Tampa Bay	James Wilder	25	110	4.4	24	1 W, 27-20
72.	11/2/86	@ San Diego	Gary Anderson	25	100	4.0	13	0 W, 24-23
73.	11/30/86	Buffalo	Robb Riddick	27	118	4.4	13	0 L, 14-17
74.	9/20/87	@ Seattle	John L. Williams	15	112	7.5	48	1 L, 14-43
		•						
75.	11/8/87	Pittsburgh	Earnest Jackson	23	125	5.4	28	0 L, 16-17
76.	11/15/87	N.Y. Jets	Freeman McNeil	26	184	7.1	30	0 L, 9-16
77.	9/25/88	San Diego	Gary Anderson	23	131	5.7	30t	1 L, 23-24
78.	10/2/88	@ N.Y. Jets	Freeman McNeil	22	154	7.0	28	0 T, 17-17
79.	10/9/88	@ Houston	Mike Rozier	27	141	5.2	13	0 L, 6-7
80.	12/11/88	@ N.Y. Giants	Joe Morris	31	140	4.5	16	0 L, 12-28
		-						
81.	12/18/88	@ San Diego	Gary Anderson	34	217	6.4	36	1 L, 13-24
82.	12/17/89	San Diego	Marion Butts	39	176	4.5	17	0 L, 13-20
83.	9/17/90	@ Denver	Bobby Humphrey	19	132	6.9	37t	2 L, 23-24
84.	9/29/91	@ San Diego	Rod Bernstine	26	112	4.3	15	1 W, 14-13
85.	11/17/91	Denver	Gaston Green	24	133	5.5	60t	1 L, 20-24
86.	10/25/92	Pittsburgh	Barry Foster	24	105	4.4	12	1 L, 3-27
		_						
87.	11/22/92	@ Seattle	Chris Warren	20	154	7.7	35	1 W, 24-14
88.	12/26/93	@ Minnesota	Scottie Graham	33	166	5.0	31	1 L, 10-30
89.	1/2/94	Seattle	John L. Williams	16	102	6.4	38	1 W, 34-24
90.	9/25/94	L.A. Rams	Jerome Bettis	35	132	3.8	14	0 L, 0-16
91.	10/9/94	@ San Diego	Natrone Means	19	125	6.6	25	1 L, 6-20
92.	10/23/94	Seattle	Chris Warren	19	117	6.2	41	0 W, 38-23
								•
93.	12/12/94	@ Miami _	Bernie Parmalee	19	127	6.7	47t	1 L, 28-45
94.	9/22/96	Denver	Terrell Davis	19	141	7.4	65t	2 W, 17-14
95.	10/7/96	Pittsburgh	Jerome Bettis	27	103	3.8	15	1 L, 7-17
96.	12/9/96	@ Oakland	Napoleon Kaufman	8	109	13.6	45	0 L, 7-26
97.	8/31/97	@ Denver	Terrell Davis	26	101	3.9	16	1 L, 3-19
98.	11/3/97	Pittsburgh	Jermome Bettis	17	103	6.1	30	0 W, 13-10
		=						
99.	11/16/97	Denver	Terrell Davis	34	127	3.7	18	0 W, 24-22
100.	9/13/98	@ Jacksonville	James Stewart	26	103	4.0	17	1 L, 16-21
101.	9/20/98	San Diego	Natrone Means	22	165	7.5	72t	1 W, 23-7
102.	10/11/98	@ New England	Robert Edwards	23	104	4.5	33	1 L, 10-40
103.	10/26/98	Pittsburgh	Jerome Bettis	33	119	3.6	13	0 L, 13-20
104.	11/8/98	@ Seattle	Ricky Watters	24	105	4.4	13	2 L, 12-24
105.		-	Terrell Davis	18	111	6.2	41t	
	11/16/98	Denver						1 L, 7-30
106.	12/20/98	@ N.Y. Giants	Gary Brown	25	103	4.1	13	1 L, 7-28
107.	11/7/99	@ Indianapolis	Edgerrin James	20	109	5.5	27	0 L, 17-25
108.	11/21/99	Seattle	Ricky Watters	24	107	4.5	45	2 L, 19-30
109.	12/12/99	Minnesota	Robert Smith	21	118	5.6	22	0 W, 31-28
110.	9/3/00	Indianapolis	Edgerrin James	28	124	4.4	30	1 L, 14-27
		•	= -					
111.	11/5/00	@ Oakland	Tyrone Wheatley	20	112	5.6	38	1 L, 31-49
112.	11/12/00	@ San Francisco	Charlie Garner	25	102	4.1	19	1 L, 7-21
113.	12/24/00	@ Atlanta	Jamal Anderson	28	107	3.8	23	0 L, 13-29
114.	10/7/01	@ Denver	Mike Anderson	22	155	7.0	62t	0 L, 6-20
115.	10/14/01	Pittsburgh	Jerome Bettis	19	112	5.9	30	0 L, 17-20
116.	10/25/01	Indianapolis	Edgerrin James	27	102	3.8	20	0 L, 28-35
117.	11/11/01	@ N.Y.Jets	Curtis Martin	20	113	5.7	25t	3 L, 7-27
								•
118.	12/23/01	San Diego	LaDainian Tomlinson	27	145	5.4	34	0 W, 20-17
119.	12/30/01	@ Jacksonville	Stacey Mack	16	125	7.8	54	1 W, 30-26
120.	1/6/02	@ Seattle	Shaun Alexander	20	127	6.4	44t	1 L, 18-21
121.	9/15/02	Jacksonville	Fred Taylor	20	114	5.7	63t	1 L, 16-23
122.	10/6/02	@ N.Y. Jets	Curtis Martin	21	119	5.7	35	1 W, 29-25
123.	11/17/02	Buffalo	Travis Henry	24	126	5.3	22	0 W, 17-16
124.	11/24/02	@ Seattle	Shaun Alexander	23	145	6.3	46t	2 L, 32-39
		-						
125.	12/15/02	@ Denver	Clinton Portis	21	130	6.2	51t	3 L, 24-31
126.	12/22/02	San Diego	LaDainian Tomlinson	24	131	5.5	34	0 W, 24-22
127.	12/28/02	@ Oakland	Charlie Garner	29	135	4.7	14	1 L, 0-24
128.	9/28/03	@ Baltimore	Jamal Lewis	26	115	4.4	17	1 W, 17-10
129.	10/5/03	Denver	Clinton Portis	23	141	6.1	65t	1 W, 24-23
130.	10/12/03	@ Green Bay	Ahman Green	26	139	5.3	26	1 W, 40-34 OT
131.	10/26/03	Buffalo	Travis Henry	22	124	5.6	23	0 W, 38-5
132.	11/16/03	@ Cincinnati	Rudi Johnson	22	165	7.5	54	0 L, 19-24
	Date	Opponent	Player	Rec.	Yds.	Avg.	LG	TD Result
133.	11/30/03	@ San Diego	LaDainian Tomlinson	19	106	5.6	55	1 W, 28-24
134.	12/7/03	@ Denver	Clinton Portis	22	218	9.9	59t	5 L, 27-45
135.	12/14/03	Detroit	Shawn Bryson	18	105	5.8	39	1 W, 45-17
			-					
136.	12/20/03	@ Minnesota	Onterrio Smith	21	146	7.0	47	3 L, 20-45
137.	9/12/04	@ Denver	Quentin Griffin	23	156	6.8	47t	2 L, 24-34
138.	9/19/04	Carolina	DeShaun Foster	32	174	5.4	71	1 L, 17-28
139.	11/7/04	@ Tampa Bay	Michael Pittman	15	128	8.5	78t	3 L, 31-34
140.	11/14/04	@ New Orleans	Deuce McAllister	16	127	7.9	28	1 L, 20-27
				-		-	-	

141.	12/17/05	@ N.Y. Giants	Tiki Barber	29	220	7.6	55	2 L, 17-27
142.	10/15/06	@ Pittsburgh	Willie Parker	21	109	5.2	25	2 L, 7-45
143.	12/17/06	@ San Diego	LaDainian Tomlinson	25	199	8.0	85t	2 L, 9-20
144.	9/16/07	@ Chicago	Cedric Benson	24	101	4.2	13	0 L, 10-20
145.	9/23/07	Minnesota	Adrian Peterson	25	102	4.1	16	1 W, 13-10
146.	9/30/07	@ San Diego	LaDainian Tomlinson	20	132	6.6	37	1 W, 30-16
147.	11/11/07	Denver	Selvin Young	20	109	5.5	34	1 L, 11-27
148.	11/25/07	Oakland	Justin Fargas	22	139	6.3	21	1 L, 17-20
149.	12/2/07	San Diego	LaDainian Tomlinson	23	177	7.7	34	2 L, 10-24
150.	12/9/07	@ Denver	Selvin Young	17	156	9.2	50	0 L, 7-41
151.	12/23/07	@ Detroit	T.J. Duckett	15	102	6.8	53	1 L, 20-25
152.	9/14/08	Oakland	Darren McFadden	21	164	7.8	50	1 L, 8-23
153.	9/21/08	@ Atlanta	Michael Turner	23	104	4.5	38	3 L, 14-38
154.	10/5/08	@ Carolina	DeAngelo Williams	20	123	6.2	32t	2 L, 0-34
155.	10/19/08	Tennessee	Chris Johnson	18	168	9.3	66t	1 L, 10-34
156.	10/19/08	Tennessee	LenDale White	17	149	8.8	80t	3
157.	12/28/08	@ Cincinnati	Cedric Benson	25	111	4.4	14	1 L, 6-16
158.	9/13/09	@ Baltimore	Ray Rice	19	108	5.7	22	0 L, 24-38
159.	10/18/09	@ Washington	Clinton Portis	15	109	7.3	78	0 W, 14-6
160.	11/15/09	@ Oakland	Michael Bush	14	119	8.5	60	0 W, 16-10
161.	12/6/09	Denver	Correll Buckhalter	12	113	9.4	26	0 L, 13-44
162.	12/20/09	Cleveland	Jerome Harrison	34	286	8.4	71	3 L, 34-41
163.	12/27/09	@ Cincinnati	Cedric Benson	29	133	4.6	32	0 L, 10-17
164.	11/14/10	@ Denver	Knowshon Moreno	22	106	4.8	14	0 L, 29-49
165.	12/5/10	Denver	Knowshon Moreno	23	161	7.0	24	0 W, 10-6
166.	1/2/11	Oakland	Michael Bush	25	137	5.5	26t	1 L, 10-31
167.	9/11/11	Buffalo	Fred Jackson	20	112	5.6	24	0 L, 7-41
168.	12/11/11	@ N.Y. Jets	Shonn Greene	24	129	5.4	31	1 L, 10-37
169.	1/1/12	@ Denver	Willis McGahee	28	145	5.2	15	0 W, 10-3
170.	9/16/12	@ Buffalo	C.J. Spiller	15	123	8.2	38	2 L, 17-35
171.	10/7/12	Baltimore	Ray Rice	17	102	6.0	37	0 L, 6-9
172.	10/28/12	Oakland	Darren McFadden	29	114	3.9	28	0 L, 16-26
173.	11/18/12	Cincinnati	BenJarvus Green-Ellis	25	101	4.0	21	1 L, 6-28
174.	12/16/12	@ Oakland	Darren McFadden	30	110	3.7	19	0 L, 0-15
175.	9/19/13	@ Philadelphia	LeSean McCoy	20	158	7.9	41t	1 W, 26-16
176.	11/3/13	@ Buffalo	C.J. Spiller	12	116	9.7	61	0 W, 23-13
177.	12/1/13	Denver	Monte Ball	13	117	9.0	45	0 L, 28-35
178.	12/29/13	@ San Diego	Ryan Matthews	24	144	6.0	44	0 L, 24-27
179.	9/21/14	@ Miami	Lamar Miller	15	108	7.2	24	0 W, 34-15
180.	10/5/14	@ San Francisco	Frank Gore	18	107	5.9	14	0 L, 22-17
181.	11/16/14	Seattle	Marshawn Lynch	24	124	5.2	17	0 W, 24-20
182.	11/20/14	@ Oakland	Latavius Murrary	4	112	28.0	90	2 L, 24-20
183.	11/30/14	Denver	C.J. Anderson	32	168	5.3	20	0 L, 29-16
184.	12/7/14	@ Arizona	Ryan Williams	19	100	5.3	16	0 L, 14-17
185.	10/25/15	Pittsburgh	Le'Veon Bell	17	121	7.1	42	0 W, 23-13
186.	12/27/15	Cleveland	Johnny Manziel	11	108	9.8	34	0 W, 17-13
187.	10/2/16	@ Pittsburgh	Le'Veon Bell	18	144	8.0	44	0 L, 43-14
188.	11/6/16	Jacksonville	Chris Ivory	18	107	5.9	42	0 W, 19-14
189.	12/8/16	Oakland	Latavius Murray	22	103	4.7	12	1 W, 21-13
190.	1/15/17	Pittsburgh	Le'Veon Bell	30	170	5.7	38	0 L, 18-16

	100-Yard				
Player	Team	Games	Player	Team	Games
1. LaDainian Tomlinson	San Diego	6	Earl Campbell	Houston	3
2. Jerome Bettis	L.A. Rams/Pittsburgh	5	Franco Harris	Pittsburgh	3
3. Terrell Davis	Denver	4	Edgerrin James	Indianapolis	3
Clinton Portis	Denver/Washington	4	Freeman McNeil	New York Jets	3
5. Gary Anderson	San Diego	3	Greg Pruitt	Cleveland	3
Cedric Benson	Chicago/Cincinnati	3	Darren McFadde	n Oakland	3

						300-YARD PASS	SERS (92)				
	Date		Opponent	Player	Att.	Comp.	Yds.	LG	TD	INT	Result
1.		_	N.Y. Titans	Al Dorow	33	21	301	45t	2	1	L, 35-41
2.	11/19/61	@	San Diego	Jack Kemp	27	15	357	61t	2	1	L, 14-24
3.	10/13/63		Buffalo	Jack Kemp	24	12	300	89t	2	2	L, 26-35
4.	11/17/63	@	Boston	Babe Parilli	47	25	354	39	1	1	T, 24-24
5.	12/6/64		Boston	Babe Parilli	41	20	300	58t	3	1	L, 24-31
6.	10/24/65	@	Houston	George Blanda	33	19	304	64t	4	0	L, 36-38
7.	10/16/66		Oakland	Tom Flores	24	14	301	76t	3	0	L, 13-34
8.	10/15/67		San Diego	John Hadl	32	17	307	60t	2	1	L, 31-45
9.	9/9/68	@	Houston	Pete Beathard	48	23	413	59t	2	3	W, 26-21
10.	9/15/68		N.Y. Jets	Joe Namath	29	17	302	57t	2	1	L, 19-20
11.	11/16/69	@	N.Y. Jets	Joe Namath	40	24	327	40t	2	3	W, 34-16
12.	9/21/75	@	Denver	Charley Johnson	20	12	329	90t	3	2	L, 33-37
13.	10/17/76	@	Miami	Bob Griese	35	25	306	39	1	2	W, 20-17 OT
14.	11/25/79	@	San Diego	Dan Fouts	43	27	350	42t	3	1	L, 7-28
15.	9/7/80		Oakland	Dan Pastorini	37	19	317	55	2	0	L, 14-27
16.	9/6/81	@	Pittsburgh	Terry Bradshaw	36	21	319	41t	2	2	W, 37-33
17.	9/27/81	@	Seattle	Jim Zorn	47	31	308	23	1	0	W, 20-14
18.	10/18/81	-	Denver	Craig Morton	38	25	342	63	2	1	W, 28-14
19.	12/12/82		L.A. Raiders	Jim Plunkett	33	18	303	43	3	1	L, 16-21
20.	10/30/83	@	Denver	Steve DeBerg	41	21	350	46t	1	0	L, 24-27
21.	9/9/84	@	Cincinnati	Ken Anderson	37	24	310	35	0	0	W, 27-22
	9/16/84	Ŭ	L.A. Raiders	Jim Plunkett	47	28	313	42	1	4	L, 20-22
23.	11/25/84	@	N.Y. Giants	Phil Simms	41	24		31	2	3	L, 27-28
		_	San Diego	Ed Luther	44	24	333	43	1	0	W, 42-21
	9/12/85	Č	L.A. Raiders	Jim Plunkett	48	34	303		2	2	W, 36-20
		@	San Diego	Mark Hermann	36	26	320		2	0	L, 20-31
	12/14/85	_	Denver	John Elway	37	22	301		1	5	L, 13-14
		_	Pittsburgh	Mark Malone	43	22	351		0	1	W, 24-19
	12/6/87	_	Cincinnati	Boomer Esiason	44	28	368		2	0	L, 27-30 OT
	12/13/87	G	L.A. Raiders	Marc Wilson	38	22	339		0	3	W, 16-10
	12/24/89	a		Dan Marino	47	28	339		3	1	W, 27-24
	11/11/90	G	Seattle	Dave Krieg	23	16	306			0	L, 16-17
	12/9/90		Denver	John Elway	36	24	328		2	1	W, 37-7
	12/16/90		Houston	Warren Moon	45	27	527			0	L, 10-27
		@	L.A. Rams	Jim Everett	37	26	329		3	1	W, 27-20
	10/4/92	_	Denver	John Elway	38	23	311		2	0	L, 19-20
37.	9/20/93	Ŭ	Denver	John Elway	45	28	300	36	1	1	W, 15-7
	10/31/93	@	Miami	Scott Mitchell	33	22	344		3	0	L, 10-30
	9/4/94	_	New Orleans	Jim Everett	37	26	326		2	2	W, 30-17
	10/1/95	@	Arizona	Dave Krieg	41	25	308		0	1	W, 24-3
41.	10/9/95	-	San Diego	Stan Humphries	34	24	315	45	1	0	W, 29-23 OT
	10/7/96		Pittsburgh	Mike Tomczak	32	20	338		0		L, 7-17
43.	9/21/97	@	Carolina	Kerry Collins	47	24	328	36	1	4	W, 35-14
44.	12/6/98	@	Denver	John Elway	32	22	400	58	2	1	L, 31-35
	10/10/99	Ŭ		Drew Bledsoe	45	23	334		2	2	W, 16-14
	1/2/00		Oakland	Rich Gannon	47	25	324		3	2	L, 38-41 OT
	9/9/01		Oakland	Rich Gannon	46	31	341		2	1	L, 24-27
	9/8/02	@	Cleveland	Kelly Holcomb	39	27	326			0	W, 40-39
	9/15/02	_	Jacksonville	Mark Brunell	36	25	320			0	L, 16-23
50.	9/22/02	@	New England	Tom Brady	54	39	410	38t	4	1	L, 38-41 OT
	9/29/02	-	Miami	Jay Fiedler	45	29	310	38	1	4	W, 48-30
		@	San Diego	Drew Brees	41	28	319	29	2		
	10/20/02	-	Denver	Brian Griese	50	30	376	82t	2		L, 34-37 OT
	10/27/02		Oakland	Rich Gannon	55	35	334		1	1	W, 20-10
	11/24/02	@		Matt Hasselbeck	36	25	362		3	0	L, 32-39
	9/14/03	Č	Pittsburgh	Tommy Maddox	47	28	336		1		W, 41-20
	10/31/04		Indianapolis	Peyton Manning	44	25	472				W, 45-35
	11/22/04		New England	Tom Brady	26	17	315		1	0	L, 19-27
	11/28/04		San Diego	Drew Brees	37	28	378		2	0	L, 31-34
	12/5/04	@	Oakland	Kerry Collins	41	27	343		3	0	W, 34-27
		_	Tennessee	Billy Volek	43	29	426				W, 49-38
	10/2/05	_	Philadelphia	Donovan McNabb	48	33	369		3	1	L, 31-37
	10/16/05		Washington	Mark Brunell	41	25	331			0	W, 28-21
		@	San Diego	Drew Brees	43	25	324			1	L, 20-28
	12/11/05	_	Dallas	Drew Bledsoe	34	22	332			0	
	Date	_	Opponent	Player							Result
66.	11/5/06	@	St. Louis	Marc Bulger	42	31	354		1	0	W, 31-17
	10/14/07	_	Cincinnati	Carson Palmer	43	26	320		2	2	W, 27-20
	11/4/07		Green Bay	Brett Favre	34	24	360			2	L, 22-33
	9/28/08		Denver	Jay Cutler	49	29	361		1	2	W, 33-19

70. 11/2/08	Tampa Bay	Jeff Garcia	43	31	339	29	1	1	L, 27-30 OT
71. 11/9/08	@ San Diego	Philip Rivers	36	27	316	31	2		L, 19-20
72. 12/14/08	San Diego	Philip Rivers	48	34	346	42	2	1	L, 21-22
73. 9/13/09	@ Baltimore	loe Flacco	43	26	307	31	3	1	L, 24-38
74. 9/27/09	@ Philadelphia	Kevin Kolb	34	24	327	64	2		L, 14-34
75. 10/11/09	Dallas	Tony Romo	34	20	351	60	2	0	L, 20-26 OT
76. 11/22/09	Pittsburgh	Ben Roethlisberger	42	32	398	41	2	2	W, 27-24 OT
70. 11/22/09	3	Philip Rivers	28	21	317	53	2	0	L, 14-43
		•				44	_	-	•
78. 1/3/10	@ Denver	Kyle Orton	56	32	431		1	3	W, 44-24
79. 10/17/10	•	Matt Schaub	33	25	305	44	2	0	L, 31-35
80. 10/31/11	San Diego	Philip Rivers	41	26	369	39	0	2	W, 23-20 OT
81. 10/14/12	@ Tampa Bay	Josh Freeman	26	15	328	62t	3	1	L, 10-28
82. 12/30/12	@ Denver	Peyton Manning	29	23	304	36t	3	0	L, 3-38
83. 11/17/13	@ Denver	Peyton Manning	40	24	323	70	1	0	L, 17-27
84. 11/24/13	San Diego	Philip Rivers	39	27	392	60	3	0	L, 38-41
85. 12/1/13	Denver	Peyton Manning	35	22	403	77	5	2	L, 28-35
86. 9/28/15	@ Green Bay	Aaron Rodgers	35	24	333	52	5	0	L, 28-38
87. 10/4/15	@ Cincinnati	Andy Dalton	24	17	321	55	1	0	L, 21-36
88. 1/16/16	@ New England	Tom Brady	42	28	302	42	2	0	L, 27-20
89.10/2/16	@ Pittsburgh	Ben Roethlisberger	r 27	22	300	47	5	0	L, 43-14
90. 10/23/16	New Orleans	Drew Brees	48	37	367	30	3	1	W, 27-21
91. 11/20/16	Tampa Bay	Jameis Winston	39	24	331	20	1	0	L, 19-17
92. 11/27/16		Trevor Siemian	34	20	368	20	3	0	W, 30-27 OT
3-1-1/27/20	. G 207C1	J.ciman	-		200	_0	_	•	, 55 27 61

	CAREER 300 YARD PASSING GAMES					
		300-Yard			300-Yard	
Player	Team	Games	Player	Team	Games	
 John Elway 	Denver	5	Brett Favre	Green Bay	2	
2. Philip Rivers	San Diego	4	Jack Kemp	San Diego/Buffalo	2	
Drew Brees	San Diego/New Orleans	4	Dave Krieg	Seattle/Arizona	2	
3. Rich Gannon	Oakland	3	Joe Namath	N.Y. Jets	2	
Jim Plunkett	Oakland/L.A. Raiders	3	Babe Parilli	Boston	2	
Tom Brady	New England	3	Peyton Manning	Indianapolis/Denver	- 2	
6. Drew Bledsoe	New England/Dallas	2				
Mark Brunell	Jacksonville/Washington	2				
Kerry Collins	Carolina/Oakland	2				

ALL-TIME MISCELLANEOUS SCORES

Date	Opponent	Defensive Score	Result
10/9/60	Oakland	David Webster, 80-yard INT return	L, 19-20
11/6/60	@ Buffalo	David Webster, 14-yard fumble return	W, 45-28
11/0/00	@ Barraio	Don Flynn, 25-yard INT return	W, 43 20
11/30/60	Denver	David Webster, 39-yard INT return	W, 34-7
12/11/60	Boston	Duane Wood, 66-yard INT return	W, 34-0
12/11/61	Denver	Sherrill Headrick, 31-yard INT return	W, 49-21
12/17/61	New York Titans	Sherrill Headrick, 56-yard INT return*	W, 35-24
12/11/01	New York Hearis	*(20 yards by Doyle Nix who lateralled to Headrick for 56 yards)	W, 33 Z-
9/7/63	@ Denver	Sherrill Headrick, 38-yard INT return	W, 59-7
9/22/63	@ Buffalo	Safety, Willie West tackled in end zone	T, 27-27
12/22/63	New York Jets	Jerry Mays, 58-yard fumble return	W, 48-0
10/4/64	Houston	Bobby Hunt, 29-yard INT return	W, 28-7
10/18/64	Buffalo	Bobby Bell, 20-yard fumble return	L, 22-35
11/15/64	San Diego	Abner Haynes, fumble recovery in end zone	L, 14-28
10/3/65	Boston	Bobby Bell, 38-yard INT return	W, 27-17
10/5/05	DOSCOIT	Willie Mitchell, 37-yard INT return	VV, Z7-17
9/25/66	@ Boston	Johnny Robinson, 28-yard INT return	W, 43-24
10/16/66	Oakland	Bobby Bell, 7-yard fumble return	L, 13-34
10/10/00	Houston	Willie Mitchell, 60-yard INT return*	W, 48-23
10/30/00	Houston	*(18 yards by Johnny Robinson who lateralled to Mitchell for 60 yards)	W, 40-23
9/9/67	@ Houston	Bobby Bell, 32-yard INT return	W, 25-20
11/5/67	New York lets	Willie Mitchell, 27-yard INT return	W, 42-18
	•		W, 42-16 W, 23-10
11/12/67	@ Boston Oakland	Emmitt Thomas, 57-yard INT return	
11/23/67		Safety, Holding in end zone	L, 22-44
12/10/67	-	Fred Williamson, 77-yard INT return	W, 21-7
9/28/68	@ Miami	Jim Lynch, 22-yard INT return	W, 48-3
12/8/68	@ San Diego	Willie Lanier, 75-yard INT return	W, 40-3
10/5/60	O Dam.	Safety, Buck Buchanan tackled Jon Brittenum	W 26 12
10/5/69	@ Denver	Jim Kearney, 60-yard INT return	W, 26-13
10/26/69	Cincinnati	Goldie Sellers, 19-yard fumble return	W, 42-22
11/27/69	Denver	Emmitt Thomas, 45-yard INT return	W, 31-17
9/28/70	@ Baltimore	Johnny Robinson, 46-yard fumble return	W, 44-24
11/8/70	Houston	Bobby Bell, 45-yard INT return	W, 24-9
10/3/71	@ Denver	Aaron Brown, 68-yard INT return	W, 16-3
10/18/71	Pittsburgh	Emmitt Thomas, 32-yard INT return	W, 38-16
12/19/71	Buffalo	Bobby Bell, 26-yard INT return	W, 22-9
10/1/72	@ Denver	Jim Kearney, 43-yard INT return	W, 45-24
11/12/72	O Dittalaala	Jim Kearney, 32-yard INT return	1 7 16
	@ Pittsburgh	Jim Kearney, 65-yard INT return	L, 7-16
12/3/72	Denver	Jim Kearney, 29-yard INT return	W, 24-21
0/20/72	0.11	Bobby Bell, 61-yard INT return	W 16 2
9/30/73	Oakland	Willie Lanier, 17-yard INT return	W, 16-3
11/18/73	Houston	John Lohmeyer, 19-yard fumble return	W, 38-14
9/15/74	New York Jets	Emmitt Thomas, 38-yard INT return	W, 24-16
0/22/74	0.041444	Marvin Upshaw, 52-yard INT return	. 7.27
9/22/74	@ Oakland	Wilbur Young, 52-yard INT return	L, 7-27
10/6/74	Denver	Bobby Bell, 28-yard INT return	L, 14-17
11/18/74	-	Safety, Willie Lanier tackled Otis Armstrong	W, 42-34
12/4/74	Minnesota	Emmitt Thomas, 73-yard INT return	L, 15-35
11/10/75	-	John Matuszak, fumble recovery in end zone	W, 35-31
10/31/76		Safety, John Lohmeyer tackled Steve Spurrier	W, 28-19
10/23/77		Tim Gray, 15-yard fumble return	W, 21-16
11/27/77	-	Willie Lee, 10-yard fumble return	L, 20-34
12/11/77	Seattle	Gary Barbaro, 102-yard INT return	L, 31-34
12/18/77	@ Oakland	Tim Gray, 14-yard fumble return	L, 20-21
		Tim Collier, 100-yard INT return	
9/23/79	Oakland	Gary Barbaro, 70-yard INT return	W, 35-7
10/5/80	@ Oakland	Gary Spani, 16-yard fumble return	W, 31-17
		Whitney Paul, 32-yard fumble return	
10/12/80	Houston	Gary Spani, 47-yard INT return	W, 21-20
11/9/80	@ Seattle	Frank Manumaleuga, 22-yard INT return	W, 31-20
12/7/80	Denver	Thomas Howard, 3-yard fumble return	W, 31-14
9/6/81	@ Pittsburgh	Thomas Howard, 65-yard fumble return	W, 37-33
Date	Opponent	Defensive Score	Result
10/18/81	Denver	Whitney Paul, 47-yard fumble return	W, 28-14
10/25/81	-	Gary Spani, 91-yard fumble return	W, 28-17
	C	Lloyd Burruss, 46-yard INT return	W, 40-13
11/22/81	Seattle		
		Eric Harris, 56-yard INT return	W, 37-16
11/22/81			

10/2/83			
		*(5 yards by Thomas Howard who lateralled to Green for 42 yards)	
	St. Louis	Charles Jackson, 37-yard fumble recovery	W, 38-14
10/16/83		Durwood Roquemore, 42-yard INT return	W, 38-17
12/18/83		Lucious Smith, 58-yard INT return	W, 48-17
9/16/84	Los Angeles Raider	s Kevin Ross, 71-yard INT return	L, 20-22
12/9/84	Seattle	Scott Radecic, 19-yard INT return	W, 34-7
9/12/85		s Albert Lewis, fumble recovery in end zone	W, 36-20
	J	•	
11/10/85	•	Deron Cherry, 47-yard INT return	L, 28-36
9/21/86	Houston	Greg Hill, 26-yard INT return	W, 27-13
10/19/86	San Diego	Lloyd Burruss, 56-yard INT return	W, 42-41
10/7/06	December	Lloyd Burruss, 47-yard INT return	W 27.10
12/7/86	Denver	Lloyd Burruss, 72-yard INT return	W, 37-10
11/8/87 11/6/88	Pittsburgh @ Denver	Bill Maas, 6-yard fumble return Safety, Dino Hackett tackled Tony Dorsett	L, 16-17 L, 11-17
10/29/89	•	Bill Maas, 4-yard fumble return	L, 11-17 L, 17-23
	@ Cleveland	Neil Smith, 3-yard fumble return	T, 10-10
9/23/90	@ Green Bay	Stan Petry, 33-yard INT return	W, 17-3
10/14/90	-	Safety, Bill Maas tackled Bob Gagliano	W, 43-24
11/11/90		Dan Saleaumua fumble recovery in end zone	L, 17-16
10/31/91		Chris Martin, 100-yard fumble return	W, 42-7
11/10/91	@ Los Angeles Rams	Derrick Thomas, 23-yard fumble return	W, 27-20
	@ Cleveland	Safety, Dan Saleaumua tackled Bernie Kozar	L, 15-20
9/6/92	@ San Diego	Kevin Ross, 99-yard INT return	W, 24-10
9/13/92	Seattle	Lonnie Marts, 36-yard INT return	W, 26-7
9/28/92	Los Angeles Raider	s Charles Mincy, 25-yard INT return	W, 27-7
	@ Seattle	Neil Smith, 22-yard INT return	W, 24-14
12/13/92	•	Charles Mincy, 30-yard fumble return	W, 27-20
12/27/92	Denver	Charles Mincy, 32-yard INT return*	W, 42-20
		*(0 yards by Bennie Thompson who lateralled to Mincy for 32 yards)	
		Dale Carter, 36-yard INT return	
11/0/02	Carra Barra	Derrick Thomas, fumble recovery in end zone	W 22.16
11/8/93	Green Bay	Dan Saleaumua, 16-yard fumble return	W, 23-16
12/5/93	@ Seattle	Derrick Thomas, 86-yard fumble return	W, 31-16
9/11/94	San Francisco	Safety, Derrick Thomas tackled Steve Young s Mark Collins, 78-yard INT return	W, 24-17 W, 19-9
12/24/94	@ Los Aligeles Raidel	S Mark Collins, 76-yard livi return	W, 19-9
		Safety, team (penalty in end zone)	
9/17/95			
	Oakland	James Hasty, 64-yard INT return	W, 23-17 OT
11/19/95		James Hasty, 64-yard INT return Mark Collins, 34-yard fumble return	W, 23-17 OT W, 20-13
		Mark Collins, 34-yard fumble return Brian Washington, 74-yard INT return	
11/19/95	Houston @ Oakland	Mark Collins, 34-yard fumble return	W, 20-13
11/19/95 12/3/95	Houston @ Oakland	Mark Collins, 34-yard fumble return Brian Washington, 74-yard INT return	W, 20-13 W, 29-23
11/19/95 12/3/95 12/17/95 9/8/96	Houston @ Oakland Denver Oakland	Mark Collins, 34-yard fumble return Brian Washington, 74-yard INT return Vaughn Booker, 14-yard fumble return James Hasty, 80-yard fumble return Safety, Dan Saleaumua tackled Barrett Robbins	W, 20-13 W, 29-23 W, 20-17 W, 19-3
11/19/95 12/3/95 12/17/95 9/8/96	Houston @ Oakland Denver Oakland @ Oakland	Mark Collins, 34-yard fumble return Brian Washington, 74-yard INT return Vaughn Booker, 14-yard fumble return James Hasty, 80-yard fumble return Safety, Dan Saleaumua tackled Barrett Robbins Darren Anderson, 55-yard INT return	W, 20-13 W, 29-23 W, 20-17 W, 19-3 W, 28-27
11/19/95 12/3/95 12/17/95 9/8/96 9/8/97 9/21/97	Houston @ Oakland Denver Oakland @ Oakland @ Carolina	Mark Collins, 34-yard fumble return Brian Washington, 74-yard INT return Vaughn Booker, 14-yard fumble return James Hasty, 80-yard fumble return Safety, Dan Saleaumua tackled Barrett Robbins Darren Anderson, 55-yard INT return Mark McMillian, 62-yard INT return	W, 20-13 W, 29-23 W, 20-17 W, 19-3 W, 28-27 W, 35-14
11/19/95 12/3/95 12/17/95 9/8/96	Houston @ Oakland Denver Oakland @ Oakland @ Carolina	Mark Collins, 34-yard fumble return Brian Washington, 74-yard INT return Vaughn Booker, 14-yard fumble return James Hasty, 80-yard fumble return Safety, Dan Saleaumua tackled Barrett Robbins Darren Anderson, 55-yard INT return Mark McMillian, 62-yard INT return Mark McMillian, 12-yard INT return	W, 20-13 W, 29-23 W, 20-17 W, 19-3 W, 28-27
11/19/95 12/3/95 12/17/95 9/8/96 9/8/97 9/21/97 11/30/97	Houston @ Oakland Denver Oakland @ Oakland @ Carolina San Francisco	Mark Collins, 34-yard fumble return Brian Washington, 74-yard INT return Vaughn Booker, 14-yard fumble return James Hasty, 80-yard fumble return Safety, Dan Saleaumua tackled Barrett Robbins Darren Anderson, 55-yard INT return Mark McMillian, 62-yard INT return Mark McMillian, 12-yard INT return Safety, Joe Phillips tackled Terry Kirby	W, 20-13 W, 29-23 W, 20-17 W, 19-3 W, 28-27 W, 35-14 W, 44-9
11/19/95 12/3/95 12/17/95 9/8/96 9/8/97 9/21/97 11/30/97	Houston @ Oakland Denver Oakland @ Oakland @ Carolina	Mark Collins, 34-yard fumble return Brian Washington, 74-yard INT return Vaughn Booker, 14-yard fumble return James Hasty, 80-yard fumble return Safety, Dan Saleaumua tackled Barrett Robbins Darren Anderson, 55-yard INT return Mark McMillian, 62-yard INT return Mark McMillian, 12-yard INT return Safety, Joe Phillips tackled Terry Kirby Mark McMillian, 87-yard INT return	W, 20-13 W, 29-23 W, 20-17 W, 19-3 W, 28-27 W, 35-14
11/19/95 12/3/95 12/17/95 9/8/96 9/8/97 9/21/97 11/30/97 12/14/97	Houston @ Oakland Denver Oakland @ Oakland @ Carolina San Francisco @ San Diego	Mark Collins, 34-yard fumble return Brian Washington, 74-yard INT return Vaughn Booker, 14-yard fumble return James Hasty, 80-yard fumble return Safety, Dan Saleaumua tackled Barrett Robbins Darren Anderson, 55-yard INT return Mark McMillian, 62-yard INT return Mark McMillian, 12-yard INT return Safety, Joe Phillips tackled Terry Kirby Mark McMillian, 87-yard INT return Safety, Derrick Thomas sacked Todd Philcox	W, 20-13 W, 29-23 W, 20-17 W, 19-3 W, 28-27 W, 35-14 W, 44-9
11/19/95 12/3/95 12/17/95 9/8/96 9/8/97 9/21/97 11/30/97 12/14/97 9/6/98	Houston @ Oakland Denver Oakland @ Oakland @ Carolina San Francisco @ San Diego Oakland	Mark Collins, 34-yard fumble return Brian Washington, 74-yard INT return Vaughn Booker, 14-yard fumble return James Hasty, 80-yard fumble return Safety, Dan Saleaumua tackled Barrett Robbins Darren Anderson, 55-yard INT return Mark McMillian, 62-yard INT return Mark McMillian, 12-yard INT return Safety, Joe Phillips tackled Terry Kirby Mark McMillian, 87-yard INT return Safety, Derrick Thomas sacked Todd Philcox Safety, Derrick Thomas sacked Jeff George	W, 20-13 W, 29-23 W, 20-17 W, 19-3 W, 28-27 W, 35-14 W, 44-9 W, 29-7
11/19/95 12/3/95 12/17/95 9/8/96 9/8/97 9/21/97 11/30/97 12/14/97 9/6/98 12/26/98	Houston @ Oakland Denver Oakland @ Oakland @ Carolina San Francisco @ San Diego Oakland @ Oakland	Mark Collins, 34-yard fumble return Brian Washington, 74-yard INT return Vaughn Booker, 14-yard fumble return James Hasty, 80-yard fumble return Safety, Dan Saleaumua tackled Barrett Robbins Darren Anderson, 55-yard INT return Mark McMillian, 62-yard INT return Mark McMillian, 12-yard INT return Safety, Joe Phillips tackled Terry Kirby Mark McMillian, 87-yard INT return Safety, Derrick Thomas sacked Todd Philcox Safety, Derrick Thomas sacked Jeff George Derrick Thomas, 44-yard fumble return	W, 20-13 W, 29-23 W, 20-17 W, 19-3 W, 28-27 W, 35-14 W, 44-9 W, 29-7 W, 28-8 W, 31-24
11/19/95 12/3/95 12/17/95 9/8/96 9/8/97 9/21/97 11/30/97 12/14/97 9/6/98 12/26/98 9/12/99	Houston @ Oakland Denver Oakland @ Oakland @ Carolina San Francisco @ San Diego Oakland @ Oakland @ Oakland	Mark Collins, 34-yard fumble return Brian Washington, 74-yard INT return Vaughn Booker, 14-yard fumble return James Hasty, 80-yard fumble return Safety, Dan Saleaumua tackled Barrett Robbins Darren Anderson, 55-yard INT return Mark McMillian, 62-yard INT return Mark McMillian, 12-yard INT return Safety, Joe Phillips tackled Terry Kirby Mark McMillian, 87-yard INT return Safety, Derrick Thomas sacked Todd Philcox Safety, Derrick Thomas sacked Jeff George Derrick Thomas, 44-yard fumble return Donnie Edwards, 79-yard fumble return	W, 20-13 W, 29-23 W, 20-17 W, 19-3 W, 28-27 W, 35-14 W, 44-9 W, 29-7 W, 28-8 W, 31-24 L, 17-20
11/19/95 12/3/95 12/17/95 9/8/96 9/8/97 9/21/97 11/30/97 12/14/97 9/6/98 12/26/98	Houston @ Oakland Denver Oakland @ Oakland @ Carolina San Francisco @ San Diego Oakland @ Oakland @ Oakland	Mark Collins, 34-yard fumble return Brian Washington, 74-yard INT return Vaughn Booker, 14-yard fumble return James Hasty, 80-yard fumble return Safety, Dan Saleaumua tackled Barrett Robbins Darren Anderson, 55-yard INT return Mark McMillian, 62-yard INT return Mark McMillian, 12-yard INT return Safety, Joe Phillips tackled Terry Kirby Mark McMillian, 87-yard INT return Safety, Derrick Thomas sacked Todd Philcox Safety, Derrick Thomas sacked Jeff George Derrick Thomas, 44-yard fumble return Donnie Edwards, 79-yard fumble return Reggie Tongue, 46-yard INT return	W, 20-13 W, 29-23 W, 20-17 W, 19-3 W, 28-27 W, 35-14 W, 44-9 W, 29-7 W, 28-8 W, 31-24
11/19/95 12/3/95 12/17/95 9/8/96 9/8/97 9/21/97 11/30/97 12/14/97 9/6/98 12/26/98 9/12/99 10/21/99	Houston @ Oakland Denver Oakland @ Oakland @ Carolina San Francisco @ San Diego Oakland @ Oakland @ Oakland @ Baltimore	Mark Collins, 34-yard fumble return Brian Washington, 74-yard INT return Vaughn Booker, 14-yard fumble return James Hasty, 80-yard fumble return Safety, Dan Saleaumua tackled Barrett Robbins Darren Anderson, 55-yard INT return Mark McMillian, 62-yard INT return Mark McMillian, 12-yard INT return Safety, Joe Phillips tackled Terry Kirby Mark McMillian, 87-yard INT return Safety, Derrick Thomas sacked Todd Philcox Safety, Derrick Thomas sacked Jeff George Derrick Thomas, 44-yard fumble return Donnie Edwards, 79-yard fumble return Reggie Tongue, 46-yard INT return James Hasty, 56-yard INT return	W, 20-13 W, 29-23 W, 20-17 W, 19-3 W, 28-27 W, 35-14 W, 44-9 W, 29-7 W, 28-8 W, 31-24 L, 17-20 W, 35-8
11/19/95 12/3/95 12/17/95 9/8/96 9/8/97 9/21/97 11/30/97 12/14/97 9/6/98 12/26/98 9/12/99 10/21/99	Houston @ Oakland Denver Oakland @ Oakland @ Carolina San Francisco @ San Diego Oakland @ Oakland @ Oakland @ Baltimore San Diego	Mark Collins, 34-yard fumble return Brian Washington, 74-yard INT return Vaughn Booker, 14-yard fumble return James Hasty, 80-yard fumble return Safety, Dan Saleaumua tackled Barrett Robbins Darren Anderson, 55-yard INT return Mark McMillian, 62-yard INT return Mark McMillian, 12-yard INT return Safety, Joe Phillips tackled Terry Kirby Mark McMillian, 87-yard INT return Safety, Derrick Thomas sacked Todd Philcox Safety, Derrick Thomas sacked Jeff George Derrick Thomas, 44-yard fumble return Donnie Edwards, 79-yard fumble return Reggie Tongue, 46-yard INT return James Hasty, 56-yard INT return Reggie Tongue, 7-yard fumble return	W, 20-13 W, 29-23 W, 20-17 W, 19-3 W, 28-27 W, 35-14 W, 44-9 W, 29-7 W, 28-8 W, 31-24 L, 17-20 W, 35-8 W, 34-0
11/19/95 12/3/95 12/17/95 9/8/96 9/8/97 9/21/97 11/30/97 12/14/97 9/6/98 12/26/98 9/12/99 10/21/99	Houston @ Oakland Denver Oakland @ Oakland @ Carolina San Francisco @ San Diego Oakland @ Oakland @ Oakland @ Baltimore San Diego	Mark Collins, 34-yard fumble return Brian Washington, 74-yard INT return Vaughn Booker, 14-yard fumble return James Hasty, 80-yard fumble return Safety, Dan Saleaumua tackled Barrett Robbins Darren Anderson, 55-yard INT return Mark McMillian, 62-yard INT return Mark McMillian, 12-yard INT return Safety, Joe Phillips tackled Terry Kirby Mark McMillian, 87-yard INT return Safety, Derrick Thomas sacked Todd Philcox Safety, Derrick Thomas sacked Jeff George Derrick Thomas, 44-yard fumble return Donnie Edwards, 79-yard fumble return Reggie Tongue, 46-yard INT return Reggie Tongue, 7-yard fumble return Cris Dishman, 47-yard INT return	W, 20-13 W, 29-23 W, 20-17 W, 19-3 W, 28-27 W, 35-14 W, 44-9 W, 29-7 W, 28-8 W, 31-24 L, 17-20 W, 35-8
11/19/95 12/3/95 12/17/95 9/8/96 9/8/97 9/21/97 11/30/97 12/14/97 9/6/98 12/26/98 9/12/99 10/21/99 10/31/99 11/28/99	Houston @ Oakland Denver Oakland @ Oakland @ Carolina San Francisco @ San Diego Oakland @ Oakland @ Chicago @ Baltimore San Diego @ Oakland	Mark Collins, 34-yard fumble return Brian Washington, 74-yard INT return Vaughn Booker, 14-yard fumble return James Hasty, 80-yard fumble return Safety, Dan Saleaumua tackled Barrett Robbins Darren Anderson, 55-yard INT return Mark McMillian, 62-yard INT return Mark McMillian, 12-yard INT return Safety, Joe Phillips tackled Terry Kirby Mark McMillian, 87-yard INT return Safety, Derrick Thomas sacked Todd Philcox Safety, Derrick Thomas sacked Jeff George Derrick Thomas, 44-yard fumble return Donnie Edwards, 79-yard fumble return Reggie Tongue, 46-yard INT return Reggie Tongue, 7-yard fumble return Cris Dishman, 47-yard INT return Cris Dishman, 40-yard fumble return	W, 20-13 W, 29-23 W, 20-17 W, 19-3 W, 28-27 W, 35-14 W, 44-9 W, 29-7 W, 28-8 W, 31-24 L, 17-20 W, 35-8 W, 34-0 W, 37-34
11/19/95 12/3/95 12/17/95 9/8/96 9/8/97 9/21/97 11/30/97 12/14/97 9/6/98 12/26/98 9/12/99 10/21/99 11/28/99 12/12/99	Houston @ Oakland Denver Oakland @ Oakland @ Carolina San Francisco @ San Diego Oakland @ Oakland @ Chicago @ Baltimore San Diego @ Oakland Minnesota	Mark Collins, 34-yard fumble return Brian Washington, 74-yard INT return Vaughn Booker, 14-yard fumble return James Hasty, 80-yard fumble return Safety, Dan Saleaumua tackled Barrett Robbins Darren Anderson, 55-yard INT return Mark McMillian, 62-yard INT return Mark McMillian, 12-yard INT return Safety, Joe Phillips tackled Terry Kirby Mark McMillian, 87-yard INT return Safety, Derrick Thomas sacked Todd Philcox Safety, Derrick Thomas sacked Jeff George Derrick Thomas, 44-yard fumble return Donnie Edwards, 79-yard fumble return Reggie Tongue, 46-yard INT return James Hasty, 56-yard INT return Cris Dishman, 47-yard fumble return Cris Dishman, 40-yard fumble return Eric Hicks, 44-yard fumble return	W, 20-13 W, 29-23 W, 20-17 W, 19-3 W, 28-27 W, 35-14 W, 44-9 W, 29-7 W, 28-8 W, 31-24 L, 17-20 W, 35-8 W, 34-0 W, 37-34 W, 31-28
11/19/95 12/3/95 12/17/95 9/8/96 9/8/97 9/21/97 11/30/97 12/14/97 9/6/98 12/26/98 9/12/99 10/21/99 11/28/99 12/12/99 12/12/99 12/18/99	Houston @ Oakland Denver Oakland @ Oakland @ Carolina San Francisco @ San Diego Oakland @ Oakland @ Oakland G Chicago @ Baltimore San Diego Oakland Minnesota Pittsburgh	Mark Collins, 34-yard fumble return Brian Washington, 74-yard INT return Vaughn Booker, 14-yard fumble return James Hasty, 80-yard fumble return Safety, Dan Saleaumua tackled Barrett Robbins Darren Anderson, 55-yard INT return Mark McMillian, 62-yard INT return Mark McMillian, 12-yard INT return Safety, Joe Phillips tackled Terry Kirby Mark McMillian, 87-yard INT return Safety, Derrick Thomas sacked Todd Philcox Safety, Derrick Thomas sacked Jeff George Derrick Thomas, 44-yard fumble return Donnie Edwards, 79-yard fumble return Reggie Tongue, 46-yard INT return James Hasty, 56-yard INT return Cris Dishman, 47-yard fumble return Cris Dishman, 40-yard fumble return Eric Hicks, 44-yard fumble return Donnie Edwards, 28-yard INT return	W, 20-13 W, 29-23 W, 20-17 W, 19-3 W, 28-27 W, 35-14 W, 44-9 W, 29-7 W, 28-8 W, 31-24 L, 17-20 W, 35-8 W, 34-0 W, 37-34 W, 31-28 W, 35-19
11/19/95 12/3/95 12/17/95 9/8/96 9/8/97 9/21/97 11/30/97 12/14/97 9/6/98 12/26/98 9/12/99 10/31/99 11/28/99 12/12/99 12/18/99 1/2/00	Houston @ Oakland Denver Oakland @ Oakland @ Carolina San Francisco @ San Diego Oakland @ Oakland @ Oakland G Chicago @ Baltimore San Diego Oakland Minnesota Pittsburgh Oakland	Mark Collins, 34-yard fumble return Brian Washington, 74-yard INT return Vaughn Booker, 14-yard fumble return James Hasty, 80-yard fumble return Safety, Dan Saleaumua tackled Barrett Robbins Darren Anderson, 55-yard INT return Mark McMillian, 62-yard INT return Mark McMillian, 12-yard INT return Safety, Joe Phillips tackled Terry Kirby Mark McMillian, 87-yard INT return Safety, Derrick Thomas sacked Todd Philcox Safety, Derrick Thomas sacked Jeff George Derrick Thomas, 44-yard fumble return Donnie Edwards, 79-yard fumble return Reggie Tongue, 46-yard INT return James Hasty, 56-yard INT return Cris Dishman, 47-yard fumble return Cris Dishman, 40-yard fumble return Eric Hicks, 44-yard fumble return Donnie Edwards, 28-yard INT return James Hasty, 34-yard INT return	W, 20-13 W, 29-23 W, 20-17 W, 19-3 W, 28-27 W, 35-14 W, 44-9 W, 29-7 W, 28-8 W, 31-24 L, 17-20 W, 35-8 W, 34-0 W, 37-34 W, 31-28 W, 35-19 L, 38-41 OT
11/19/95 12/3/95 12/17/95 9/8/96 9/8/97 9/21/97 11/30/97 12/14/97 9/6/98 12/26/98 9/12/99 10/21/99 11/28/99 12/12/99 12/12/99 12/18/99	Houston @ Oakland Denver Oakland @ Oakland @ Carolina San Francisco @ San Diego Oakland @ Oakland @ Oakland G Chicago @ Baltimore San Diego Oakland Minnesota Pittsburgh Oakland @ Tennessee	Mark Collins, 34-yard fumble return Brian Washington, 74-yard INT return Vaughn Booker, 14-yard fumble return James Hasty, 80-yard fumble return Safety, Dan Saleaumua tackled Barrett Robbins Darren Anderson, 55-yard INT return Mark McMillian, 62-yard INT return Mark McMillian, 12-yard INT return Safety, Joe Phillips tackled Terry Kirby Mark McMillian, 87-yard INT return Safety, Derrick Thomas sacked Todd Philcox Safety, Derrick Thomas sacked Jeff George Derrick Thomas, 44-yard fumble return Donnie Edwards, 79-yard fumble return Reggie Tongue, 46-yard INT return James Hasty, 56-yard INT return Cris Dishman, 47-yard fumble return Cris Dishman, 40-yard fumble return Eric Hicks, 44-yard fumble return Donnie Edwards, 28-yard INT return	W, 20-13 W, 29-23 W, 20-17 W, 19-3 W, 28-27 W, 35-14 W, 44-9 W, 29-7 W, 28-8 W, 31-24 L, 17-20 W, 35-8 W, 34-0 W, 37-34 W, 31-28 W, 35-19
11/19/95 12/3/95 12/17/95 9/8/96 9/8/97 9/21/97 11/30/97 12/14/97 9/6/98 12/26/98 9/12/99 10/31/99 11/28/99 12/12/99 12/18/99 1/2/00 9/10/00	Houston @ Oakland Denver Oakland @ Oakland @ Carolina San Francisco @ San Diego Oakland @ Oakland @ Oakland G Chicago @ Baltimore San Diego Oakland Minnesota Pittsburgh Oakland @ Tennessee	Mark Collins, 34-yard fumble return Brian Washington, 74-yard INT return Vaughn Booker, 14-yard fumble return James Hasty, 80-yard fumble return Safety, Dan Saleaumua tackled Barrett Robbins Darren Anderson, 55-yard INT return Mark McMillian, 62-yard INT return Mark McMillian, 12-yard INT return Safety, Joe Phillips tackled Terry Kirby Mark McMillian, 87-yard INT return Safety, Derrick Thomas sacked Todd Philcox Safety, Derrick Thomas sacked Jeff George Derrick Thomas, 44-yard fumble return Donnie Edwards, 79-yard fumble return Reggie Tongue, 46-yard INT return James Hasty, 56-yard INT return Cris Dishman, 47-yard fumble return Cris Dishman, 40-yard fumble return Eric Hicks, 44-yard fumble return Donnie Edwards, 28-yard INT return James Hasty, 34-yard INT return James Hasty, 34-yard INT return	W, 20-13 W, 29-23 W, 20-17 W, 19-3 W, 28-27 W, 35-14 W, 44-9 W, 29-7 W, 28-8 W, 31-24 L, 17-20 W, 35-8 W, 34-0 W, 37-34 W, 31-28 W, 35-19 L, 38-41 OT L, 14-17 OT
11/19/95 12/3/95 12/17/95 9/8/96 9/8/97 9/21/97 11/30/97 12/14/97 9/6/98 12/26/98 9/12/99 10/21/99 11/28/99 12/12/99 12/18/99 1/2/00 9/10/00 11/26/00	Houston @ Oakland Denver Oakland @ Oakland @ Carolina San Francisco @ San Diego Oakland @ Oakland @ Oakland G Chicago @ Baltimore San Diego Oakland Minnesota Pittsburgh Oakland @ Tennessee @ San Diego	Mark Collins, 34-yard fumble return Brian Washington, 74-yard INT return Vaughn Booker, 14-yard fumble return James Hasty, 80-yard fumble return Safety, Dan Saleaumua tackled Barrett Robbins Darren Anderson, 55-yard INT return Mark McMillian, 62-yard INT return Mark McMillian, 12-yard INT return Safety, Joe Phillips tackled Terry Kirby Mark McMillian, 87-yard INT return Safety, Derrick Thomas sacked Todd Philcox Safety, Derrick Thomas sacked Jeff George Derrick Thomas, 44-yard fumble return Donnie Edwards, 79-yard fumble return Reggie Tongue, 46-yard INT return James Hasty, 56-yard INT return Cris Dishman, 47-yard fumble return Cris Dishman, 40-yard fumble return Eric Hicks, 44-yard fumble return Donnie Edwards, 28-yard INT return James Hasty, 34-yard INT return Donnie Edwards, 42-yard INT return Donnie Edwards, 42-yard INT return	W, 20-13 W, 29-23 W, 20-17 W, 19-3 W, 28-27 W, 35-14 W, 44-9 W, 29-7 W, 28-8 W, 31-24 L, 17-20 W, 35-8 W, 34-0 W, 37-34 W, 31-28 W, 35-19 L, 38-41 OT L, 14-17 OT L, 16-17
11/19/95 12/3/95 12/17/95 9/8/96 9/8/97 9/21/97 11/30/97 12/14/97 9/6/98 12/26/98 9/12/99 10/21/99 11/28/99 12/12/99 12/18/99 1/2/00 9/10/00 11/26/00 Date	Houston @ Oakland Denver Oakland @ Oakland @ Carolina San Francisco @ San Diego Oakland @ Oakland @ Oakland G Chicago @ Baltimore San Diego Oakland Minnesota Pittsburgh Oakland @ Tennessee @ San Diego Opponent	Mark Collins, 34-yard fumble return Brian Washington, 74-yard INT return Vaughn Booker, 14-yard fumble return James Hasty, 80-yard fumble return Safety, Dan Saleaumua tackled Barrett Robbins Darren Anderson, 55-yard INT return Mark McMillian, 62-yard INT return Mark McMillian, 12-yard INT return Safety, Joe Phillips tackled Terry Kirby Mark McMillian, 87-yard INT return Safety, Derrick Thomas sacked Todd Philcox Safety, Derrick Thomas sacked Jeff George Derrick Thomas, 44-yard fumble return Donnie Edwards, 79-yard fumble return Reggie Tongue, 46-yard INT return James Hasty, 56-yard INT return Cris Dishman, 47-yard fumble return Cris Dishman, 40-yard fumble return Eric Hicks, 44-yard fumble return Donnie Edwards, 28-yard INT return James Hasty, 34-yard INT return Donnie Edwards, 42-yard INT return Donnie Edwards, 42-yard INT return Marvcus Patton, 24-yard INT return	W, 20-13 W, 29-23 W, 20-17 W, 19-3 W, 28-27 W, 35-14 W, 44-9 W, 29-7 W, 28-8 W, 31-24 L, 17-20 W, 35-8 W, 34-0 W, 37-34 W, 31-28 W, 35-19 L, 38-41 OT L, 14-17 OT L, 16-17 Result
11/19/95 12/3/95 12/17/95 9/8/96 9/8/97 9/21/97 11/30/97 12/14/97 9/6/98 12/26/98 9/12/99 10/21/99 11/28/99 12/12/99 12/18/99 1/2/00 9/10/00 11/26/00 Date 9/9/01	Houston @ Oakland Denver Oakland @ Oakland @ Carolina San Francisco @ San Diego Oakland @ Oakland @ Oakland G Chicago @ Baltimore San Diego Oakland Minnesota Pittsburgh Oakland @ Tennessee @ San Diego Opponent Oakland	Mark Collins, 34-yard fumble return Brian Washington, 74-yard INT return Vaughn Booker, 14-yard fumble return James Hasty, 80-yard fumble return Safety, Dan Saleaumua tackled Barrett Robbins Darren Anderson, 55-yard INT return Mark McMillian, 62-yard INT return Mark McMillian, 12-yard INT return Safety, Joe Phillips tackled Terry Kirby Mark McMillian, 87-yard INT return Safety, Derrick Thomas sacked Todd Philcox Safety, Derrick Thomas sacked Jeff George Derrick Thomas, 44-yard fumble return Donnie Edwards, 79-yard fumble return Reggie Tongue, 46-yard INT return James Hasty, 56-yard INT return Cris Dishman, 47-yard fumble return Cris Dishman, 40-yard fumble return Eric Hicks, 44-yard fumble return Donnie Edwards, 28-yard INT return James Hasty, 34-yard INT return Donnie Edwards, 42-yard INT return Donnie Edwards, 42-yard INT return Marvcus Patton, 24-yard INT return Defensive Score Eric Warfield, 51-yard INT return	W, 20-13 W, 29-23 W, 20-17 W, 19-3 W, 28-27 W, 35-14 W, 44-9 W, 29-7 W, 28-8 W, 31-24 L, 17-20 W, 35-8 W, 34-0 W, 37-34 W, 31-28 W, 35-19 L, 38-41 OT L, 14-17 OT L, 16-17 Result L, 24-27
11/19/95 12/3/95 12/17/95 9/8/96 9/8/97 9/21/97 11/30/97 12/14/97 9/6/98 12/26/98 9/12/99 10/21/99 10/31/99 12/12/99 12/18/99 12/18/90 9/10/00 Date 9/9/01 12/8/02	Houston @ Oakland Denver Oakland @ Oakland @ Carolina San Francisco @ San Diego Oakland @ Oakland @ Oakland @ Chicago @ Baltimore San Diego @ Oakland Minnesota Pittsburgh Oakland @ Tennessee @ San Diego Opponent Oakland St. Louis	Mark Collins, 34-yard fumble return Brian Washington, 74-yard INT return Vaughn Booker, 14-yard fumble return James Hasty, 80-yard fumble return Safety, Dan Saleaumua tackled Barrett Robbins Darren Anderson, 55-yard INT return Mark McMillian, 62-yard INT return Mark McMillian, 12-yard INT return Safety, Joe Phillips tackled Terry Kirby Mark McMillian, 87-yard INT return Safety, Derrick Thomas sacked Todd Philcox Safety, Derrick Thomas sacked Jeff George Derrick Thomas, 44-yard fumble return Donnie Edwards, 79-yard fumble return Reggie Tongue, 46-yard INT return James Hasty, 56-yard INT return Cris Dishman, 47-yard fumble return Cris Dishman, 40-yard fumble return Eric Hicks, 44-yard fumble return Eric Hicks, 44-yard fumble return Donnie Edwards, 28-yard INT return James Hasty, 34-yard INT return Donnie Edwards, 42-yard INT return Dafensive Score Eric Warfield, 51-yard INT return Jerome Woods, 46-yard INT return Shaunard Harts, 39-yard INT return	W, 20-13 W, 29-23 W, 20-17 W, 19-3 W, 28-27 W, 35-14 W, 44-9 W, 29-7 W, 28-8 W, 31-24 L, 17-20 W, 35-8 W, 34-0 W, 37-34 W, 31-28 W, 35-19 L, 38-41 OT L, 14-17 OT L, 16-17 Result L, 24-27 W, 49-10 W, 41-20 W, 42-14
11/19/95 12/3/95 12/17/95 9/8/96 9/8/97 9/21/97 11/30/97 12/14/97 9/6/98 12/26/98 9/12/99 10/21/99 10/31/99 12/12/99 12/18/99 12/18/00 9/10/00 Date 9/9/01 12/8/02 9/14/03	Houston @ Oakland Denver Oakland @ Oakland @ Carolina San Francisco @ San Diego Oakland @ Oakland @ Oakland @ Chicago @ Baltimore San Diego @ Oakland Minnesota Pittsburgh Oakland @ Tennessee @ San Diego Opponent Oakland St. Louis Pittsburgh @ Houston	Mark Collins, 34-yard fumble return Brian Washington, 74-yard INT return Vaughn Booker, 14-yard fumble return James Hasty, 80-yard fumble return Safety, Dan Saleaumua tackled Barrett Robbins Darren Anderson, 55-yard INT return Mark McMillian, 62-yard INT return Mark McMillian, 12-yard INT return Safety, Joe Phillips tackled Terry Kirby Mark McMillian, 87-yard INT return Safety, Derrick Thomas sacked Todd Philcox Safety, Derrick Thomas sacked Jeff George Derrick Thomas, 44-yard fumble return Donnie Edwards, 79-yard fumble return Reggie Tongue, 46-yard INT return Reggie Tongue, 7-yard fumble return Cris Dishman, 47-yard INT return Cris Dishman, 47-yard fumble return Cris Dishman, 40-yard fumble return Eric Hicks, 44-yard fumble return Donnie Edwards, 28-yard INT return James Hasty, 34-yard INT return Donnie Edwards, 42-yard INT return Donnie Edwards, 42-yard INT return Donnie Edwards, 51-yard INT return Defensive Score Eric Warfield, 51-yard INT return Duane Clemons, 42-yard fumble return Jerome Woods, 46-yard INT return	W, 20-13 W, 29-23 W, 20-17 W, 19-3 W, 28-27 W, 35-14 W, 44-9 W, 29-7 W, 28-8 W, 31-24 L, 17-20 W, 35-8 W, 34-0 W, 37-34 W, 31-28 W, 35-19 L, 38-41 OT L, 14-17 OT L, 16-17 Result L, 24-27 W, 49-10 W, 41-20

12/13/04 @ Tennessee	Kawika Mitchell, 39-yard fumble return	W, 49-38
10/16/05 Washington	Sammy Knight, 80-yard fumble return	W, 28-21
11/20/05 @ Houston	Eric Warfield, 57-yard INT return	W, 45-17
9/30/07 @ San Diego	Tyron Brackenridge, 50-yard fumble return	W, 30-16
10/26/08 @ New York Jet	s Brandon Flowers, 91-yard INT return	L, 24-28
12/7/08 @ Denver	Maurice Leggett, 27-yard INT return	L, 17-24
10/18/09 @ Washington	Safety, Tamba Hali sacked Todd Collins	W, 14-6
1/3/10 @ Denver	Derrick Johnson, 45-yard INT return	W, 44-24
	Derrick Johnson, 60-yard INT return	
9/19/10 @ Cleveland	Brandon Flowers, 33-yard INT return	W, 16-14
10/24/10 Jacksonville	Derrick Johnson, 15-yard INT return	W, 42-20
12/26/10 Tennessee	Eric Berry, 54-yard INT return	W, 34-14
10/23/11 @ Oakland	Kendrick Lewis, 59-yard INT return	W, 28-0
@ Oakland	Brandon Flowers, 58-yard INT return	
9/23/12 @ New Orleans	Safety, Justin Houston sacked Drew Brees	W, 27-24 OT
9/8/13 @ Jacksonville	Tamba Hali, 10-yard INT return	W, 28-2
9/19/13 @ Philadelphia	Eric Berry, 38-yard INT return	W, 26-16
10/13/13 Oakland	Husain Abdullah, 44-yard INT return	W, 24-7
11/3/13 @ Buffalo	Tamba Hali, 11-yard fumble return	W, 23-13
	Sean Smith, 100-yard INT return	
12/15/13 @ Oakland	Eric Berry, 47-yard INT return	W, 56-31
9/29/14 New England	Husain Abdullah, 30-yard INT return	W, 41-14
9/17/15 Broncos	Marcus Peters, 55-yard INT return	L, 31-24
10/11/15 Chicago	Ramik Wilson, 0-yard opponent fumble return	L, 18-17
11/22/15 @ San Diego	Dontari Poe, 1-yard run	W, 33-3
	Justin Houston, 17-yard INT return	
12/6/15 @ Oakland	Tyvon Branch, 38-yard INT return	W, 34-20
12/20/15 @ Baltimore	Tyvon Branch, 73-yard fumbler return	W, 34-14
	Marcus Peters, 90-yard INT return	
1/3/16 Oakland	D.J. Alexander, safety	W, 23-17
9/25/16 New York Je	ets Derrick Johnson, 55-yard INT return	W, 24-3
10/23/16 New Orlean	Daniel Sorrensen, 48-yard INT return	W, 27-21
11/13/16 @ Carolina	Eric Berry, 42-yard INT return	W, 20-17
11/27/16 @ Denver	Safety, Justin Houston tackled R.Okung-recovered in endzone	W, 30-27 OT

12/4/16 @ Atlanta Eric Berry, 37-yard INT return Notes:

The Chiefs are 113-29-2 (.785) in games when producing a defensive score (TD or safety). The Chiefs are 106-26-1 (.797) in games with a def. TD and 13-3-1 (.765) in games with a def. safety.

W, 29-27

Date	Opponent	Special Teams Score	Result
12/11/60	Boston	Johnny Robinson, 62-yard punt return	W, 34-0
10/15/61	@ Buffalo	Abner Haynes, 88-yard kickoff return	L, 24-27
9/7/63	@ Denver	Dave Grayson, 99-yard kickoff return	W, 59-7
12/8/63	Denver	Duane Wood, 18-yard blocked punt return	W, 52-21
12/19/65	Denver	Willie Mitchell, 71-yard punt return	W, 45-35
9/11/66	@ Buffalo	Mike Garrett, 79-yard punt return	W, 42-20
11/20/66	Boston	Frank Pitts, 21-yard blocked punt return	T, 27-27
12/17/67	@ Denver	Noland Smith, 106-yard kickoff return	W, 38-24
9/15/68	New York Jets	Noland Smith, 80-yard punt return	L, 19-20
11/17/68	Boston	Goldie Sellers, 76-yard punt return	W, 31-17
9/28/69	@ Cincinnati	Goldie Sellers, 20-yard return on fumbled kickoff	L, 19-24
10/12/69	Houston	George Daney, 5-yard return on fumbled punt attempt	W, 24-0
11/27/69	Denver	Bobby Bell, 53-yard kickoff return	W, 31-17
12/17/78	@ Seattle	Safety, Ed Beckman forces Herman Weaver out of EZ	L, 19-23
9/16/79	@ Houston	J.T. Smith, 55-yard punt return	L, 6-20
9/23/79	Oakland	J.T. Smith, 88-yard punt return	W, 35-7
11/23/80	@ St. Louis	J.T. Smith, 75-yard punt return	W, 21-13
12/21/80	@ Baltimore	J.T. Smith, 53-yard punt return	W, 38-28
9/19/82	San Diego	Dave Klug, blocked punt recovery in end zone	W, 19-12
9/7/86	Cincinnati	Deron Cherry, blocked punt recovery in end zone	W, 24-14
10/19/86	San Diego	Kevin Ross, 21-yard return on fumbled kickoff	W, 42-41
12/21/86	@ Pittsburgh	Deron Cherry, blocked punt recovery in end zone	W, 24-19
		Boyce Green, 97-yard kickoff return	
		Lloyd Burruss, 78-yard blocked field goal return	
9/13/87	San Diego	Paul Palmer, 95-yard kickoff return	W, 20-13
*10/4/87	@ Los Angeles Raiders	Bob Harris, 23-yard blocked punt retun	L, 17-35
*10/18/87	Denver	Jitter Fields, 85-yard punt return	L, 17-26
12/6/87	@ Cincinnati	Kevin Ross, 65-yard blocked field goal return	L, 27-30 OT
12/27/87	Seattle	Paul Palmer, 92-yard kickoff return	W, 41-20
11/13/88	Cincinnati	Safety, Albert Lewis, blocked punt out of end zone	W, 31-28
10/22/89	Dallas	Safety, Rob McGovern, blocked punt out of end zone	W, 36-28

Date		Opponent	Special Teams Score	Result
11/26/89		Houston	Jayice Pearson, 1-yard blocked punt return	W, 34-0
9/30/90		Cleveland	Chris Martin, 19-yard blocked punt return	W, 34-0
			Kevin Ross, 13-yard blocked punt return	
9/6/92	(San Diego	Dale Carter, 46-yard punt return	W, 24-10
11/22/92	(© Seattle	Dale Carter, 86-yard punt return	W, 24-14
12/19/92	(New York Giants	Tracy Rogers, blocked punt recovery in end zone	L, 21-35
1/2/94		Seattle	Albert Lewis, blocked punt recovery in end zone	W, 34-24
12/12/94	(a Miami	Jon Vaughn, 91-yard kickoff return	L, 28-45
9/3/95	(Seattle	Tamarick Vanover, 99-yard kickoff return	W, 34-10
10/9/95		San Diego	Tamarick Vanover, 86-yard punt return	W, 29-23 OT
12/24/95		Seattle	Tamarick Vanover, 89-yard kickoff return	W, 26-3
10/27/96	(Denver	Tamarick Vanover 97-yard kickoff return	L, 7-34
9/14/97		Buffalo	Tamarick Vanover, 94-yard kickoff return	W, 22-16
11/23/97	(⊚ Seattle	Safety, Team blocked punt out of end zone	W, 19-14
12/21/97		New Orleans	Tamarick Vanover, 82-yard punt return	W, 25-13
12/5/99	(Denver	Tamarick Vanover, 80-yard punt return	W, 16-10
1/2/00		Oakland	Tamarick Vanover, 84-yard punt return	L, 38-41 OT
10/22/00		St. Louis	Michael Cloud, 6-yard blocked punt return	W, 54-34
10/14/01		Pittsburgh	Safety, Mikhael Ricks blocked punt out of end zone	L, 17-20
12/1/02		Arizona	Dante Hall, 90-yard punt return	W, 49-0
12/8/02		St. Louis	Dante Hall, 88-yard kickoff return	W, 49-10
			Dante Hall, 86-yard punt return	
9/14/03		Pittsburgh	Dante Hall, 100-yard kickoff return	W, 41-20
9/21/03	(Houston	Dante Hall, 73-yard punt return	W, 42-14
9/28/03	(a Baltimore	Dante Hall, 97-yard kickoff return	W, 17-10
10/5/03		Denver	Dante Hall, 93-yard punt return	W, 24-23
11/28/04		San Diego	Dante Hall, 96-yard kickoff return	L, 31-34
12/19/04		Denver	Dante Hall, 97-yard kickoff return	W, 45-17
10/2/05		Philadelphia	Dante Hall, 96-yard kickoff return	L, 31-37
10/1/06		San Francisco	Dante Hall, 60-yard punt return	W, 41-0
12/31/06		Jacksonville	Bernard Pollard, blocked punt recovery in end zone	W, 35-30
11/11/07		Denver	Safety, Bernard Pollard, blocked punt out of end zone	L, 11-27
11/30/08	(@ Oakland	Maurice Leggett, 67-yard fumble return on fake field goal	W, 20-13
9/13/09	(Baltimore	Jon McGraw, blocked punt recovery in end zone	L, 24-38
11/22/09		Pittsburgh	Jamaal Charles, 97-yard kickoff return	W, 27-24 OT
12/20/09		Cleveland	Andy Studebaker, fumbled punt snap recovery in end zone	L, 34-41
9/13/10		San Diego	Dexter McCluster, 84-yard punt return	W, 21-14
10/14/12	(a Tampa Bay	Edgar Jones, 11-yard fumble return after blocked punt	L, 10-38
9/29/13		N.Y. Giants	Dexter McCluster, 94-yard punt return	W, 21-14
10/6/13	(@ Tennessee	Marcus Cooper, fumble recovery in end zone after punt	W, 45-10
12/1/13		Denver	Knile Davis, 108-yard kickoff return	L, 28-35
12/8/13	(ම Washington	Dexter McCluster, 74-yard punt return Quintin Demps, 95-yard kickoff return	W, 45-10
10/26/14		St. Louis	Knile Davis, 99-yard kickoff return	W, 34-7
12/14/14		Oakland	De'Anthony Thomas, 81-yard punt return	W 31-13
1/9/16	@	Houston	Knile Davis, 106-yard kick return	W, 30-0
9/25/16	_	New York Jets	Demetrius Harris, 27-yard fumble recovery	W, 24-3
11/27/16		Denver	Tyreek Hill, 86-yard kickoff return	W, 30-27 OT
12/8/16		Oakland	Tyreek Hill, 78-yard punt return	W, 21-13
1/1/17	@	San Diego	Tyreek Hill, 95-yard punt return	w, 37-27
*Replacement Gan	_	3 -		•

Notes: The Chiefs are 54-20-1 (.720) in games when producing a special teams score (TD or safety), 51-17-1 (.740) with a special teams touchdown and 3-3-0 (.500) with a special teams safety.

	ALL-TIME SHUTOUTS	
Date	Opponent	Score
9/25/60	Los Angeles Chargers	17-0
12/4/60	Houston	24-0
12/11/60	Boston	34-0
12/22/63	New York Jets	48-0
9/24/67	@ Miami	24-0
10/8/67	Miami	41-0
9/21/69	@ Boston	31-0
10/12/69	Houston	24-0
12/6/70	Denver	16-0
11/4/73	@ San Diego	19-0
11/26/78	San Diego	23-0
9/2/79	Baltimore	14-0
10/11/81	Oakland	27-0
11/26/89	Houston	34-0
9/30/90	Cleveland	34-0
12/7/97	Oakland	30-0
10/31/99	San Diego	34-0
12/1/02	Arizona	49-0
10/1/06	San Francisco	41-0
10/23/11	@ Oakland	28-0

	ALL-TIME OPPONENT SHUTOUTS	
Date	Opponent	Score
12/1/63	@ New York Jets	0-17
11/17/76	Pittsburgh	0-45
12/16/79	@ Tampa Bay	0-3
9/23/84	@ Denver	0-21
11/4/84	@ Seattle	0-45
9/22/85	@ Miami	0-31
10/20/85	@ Los Angeles Rams	0-16
*10/11/87	@ Miami	0-42
9/12/93	@ Houston	0-30
9/25/94	Los Angeles Rams	0-16
12/28/02	@ Oakland	0-24
10/5/08	@ Carolina	0-34
12/12/10	@ San Diego	0-31
12/16/12	@ Oakland	0-15

Notes: The Chiefs have produced 20 all-time shutouts, including 16 at home and nine at Arrowhead Stadium. Kansas City has been shutout at home only twice.

^{*} Replacement Game

Date	Opponent	Two-Point Play	Result
11/24/60	@ New York Titans	Curley Johnson pass from Hunter Enis	L, 35-41
9/24/61	@ Oakland	Jack Spikes run	W, 42-35
10/1/61	Houston	Bo Dickinson pass from Randy Duncan	W, 26-21
11/26/61	Oakland	Bo Dickinson pass from Randy Duncan	W, 43-11
9/22/63	@ Buffalo	Chris Burford pass from Len Dawson	T, 27-27
12/13/64	@ San Diego	Curtis McClinton pass from Len Dawson	W, 49-6
10/24/65	@ Houston	Jerrel Wilson pass from Len Dawson Pete Beathard run	L, 36-38
12/12/65	@ Buffalo	Reg Carolan pass from Len Dawson	L, 25-34
9/18/66	@ Oakland	Fred Arbanas pass from Len Dawson	W, 32-10
11/13/66	Miami	Jerrel Wilson pass from Len Dawson	W, 34-16
9/9/67	@ Houston	Reg Carolan pass from Len Dawson	W, 25-20
11/5/67	New York lets	Curtis McClinton pass from Len Dawson	W, 42-18
9/11/94	San Francisco	J.J. Birden pass from Joe Montana	W, 24-17
10/23/94	Seattle	Marcus Allen run	W, 38-23
12/4/94	Denver	Willie Davis pass from Steve Bono	L, 17-20 OT
10/26/97	@ St. Louis	Tamarick Vanover pass from Elvis Grba Tony Gonzalez pass from Elvis Grbac	W, 28-20
10/14/01	Pittsburgh	Tony Gonzalez pass from Trent Green	L, 17-20
10/25/01	Indianapolis	Trent Green run	L, 28-35
1/6/02	@ Seattle	Eddie Kennison pass from Trent Green	L, 18-21
11/24/02	@ Seattle	Trent Green run	L, 32-39
11/28/04	San Diego	Eddie Kennison pass from Trent Green	L, 31-34
10/16/05	Washington	Marc Boerigter pass from Trent Greeen	W, 28-21
10/29/06	Seattle	Tony Gonzalez pass from Damon Huard	W, 35-28
11/4/07	Green Bay	Priest Holmes run	L, 22-33
9/14/08	Oakland	Mike Cox pass from Tyler Thigpen	L, 8-23
11/8/09	@ Jacksonville	Jamaal Charles pass from Matt Cassel	L, 21-24
9/28/15	@ Green Bay	Travis Kelce pass from Alex Smith	L, 38-28
11/13/16	@ Carolina	Travis Kelce pass from Alex Smith	W, 20-17
11/27/16	@ Denver	Demetrius Harris from Alex Smith	W, 30-27
1960	1-2	YEAR-BY-YEAR TWO POINT CONVERSIONS-ATTEMPTS 1995	2006 1-1
1961	3-4	1996 0-1	2007 1-3
1962	0-1	1997 2-6	2008 1-4
1963	1-2	1998 0-1	2009 1-2
1964	1-3	1999 0-2	2010 0-2
1965	3-3	2000 0-4	2011 0-0
1966	2-3	2001 3-6	2012 0-1
1967	2-3	2002 1-3	2013 0-0
1968	0-0	2003 0-3	2014 0-1
			2016 1-2
1969	0-2	2004 1-2	2016 2-0
1994	3-4	2005 1-1	TOTAL 31-71 (.304)

(11 players in Chiefs history have scored a touchdown at least three different ways)							
Player	5 Different Touchdown Plays	Total TDs					
Johnny Robinson	9 receiving, 6 rushing, 1 FR, 1 PR, 1 INT	18					
	4 Different Touchdown Plays						
Abner Haynes	39 rushing, 17 receiving, 1, KOR, 1 fumble recovery	58					
Kevin Ross	2 INTs, 2 blocked FG returns, 1 FR, 1 blocked punt	7					
Tyreek Hill	3 rushing, 6 receiving, 2 PR, 1 KR	12					
	3 Different Touchdown Plays						
Jamaal Charles	17 rushing, 7 receiving, 1 KOR	25					
Dante Hall	9 receiving, 5 PRs, 6 KORs	20					
Tamarick Vanover	4 PRs, 4 KORs, 3 receiving	11					

(Six players in Chiefs history have a rushing and a receving TD and have also thrown a TD pass)

9

8

4 5

6 INTs, 2 FRs, 1 KOR

2 PRs, 1 INT, 1 receiving

3 receiving, 1 rushing, 1 PR

4 receiving, 2 rushing, 2 KORs

Bobby Bell

Paul Palmer

Dale Carter

Dexter McCluster

Player	Rushing	Receiving	Passing	Total TDs Responsible For
Marcus Allen	44	21	2	67
Larry Johnson	55	6	1	62
Curtis McClinton	18	14	1	33
Mike Garrett	24	7	1	32
Tyler Thigpen	3	1	18	22
Bert Coan	15	4	1	20

Key: FR - Fumble return; INT - Interception return; KOR - Kickoff return; PR - Punt return

		ALL-TIME OFFENSIVE RETURN SCORES	
Date	Opponent	Offensive Score	Result
11/15/64	San Diego	Abner Haynes, fumble recovery in end zone*	L, 14-28
10/29/72	@ San Diego	Robert West, fumble recovery in end zone	W, 26-14
10/12/75	Oakland	Mike Livingston, 1-yard fumble return	W, 42-10
11/18/79	@ Oakland	Tony Samuels, fumble recovery in end zone	W, 24-21
9/7/86	Cincinnati	Walt Arnold, fumble recovery in end zone	W, 24-14
11/9/97	@ Jacksonville	Danan Hughes, 7-yard fumble return**	L, 10-24

^{*}Kansas City Len Dawson's pass was intercepted by San Diego CB Dick Westmoreland. Westmoreland subsequently fumbled and Haynes recovered the ball in the end zone for a TD.

^{*}Kansas City QB Rich Gannon's pass was intercepted by Jacksonville S Chris Hudson. WR Andre Rison subsequently stripped the ball from Hudson and Hughes returned the ball for a seven-yard TD.

Date	Opponent	Offensive Score	Result
9/21/75	@ Denver	Jack Dolbin, 2-yard fumble return	L, 33-37
10/9/83	L.A. Raiders	Marcus Allen, fumble recovery in end zone	L, 20-21

YEAR-BY-YEAR LEADERS

Year	Player No.	Yds.	Avg.	LG	TD	Year	Player No.	Yds.	Avg.	LG	TD
1960*	Abner Haynes 156	875	5.6	67	9	1987	Christian Okoye 157	660	4.2	43	3
1961	Abner Haynes 179	841	4.7	59	9	1988	Christian Okoye 105	473	4.5	48	3
1962	Abner Haynes 221	1049	4.8	71	13	1989*	Christian Okoye 370	1480	4	59	12
1963	Curtis McClinton 142	568	4	36	3	1990	Barry Word 204	1015	5	53	4
1964	Abner Haynes 137	713	5.2	80	4	1991	Christian Okoye 225	1031	4.6	48	9
1965	Curtis McClinton 175	661	3.8	48	6	1992	Barry Word 163	607	3.7	44	4
1966	Mike Garrett 147	801	5.4	77	6	1993	Marcus Allen 206	764	3.7	39	12
1967	Mike Garrett 236	1087	4.6	58	9	1994	Marcus Allen 189	709	3.8	36	7
1968	Robert Holmes 174	866	5	76	7	1995	Marcus Allen 207	890	4.3	38	5
1969	Mike Garrett 168	732	4.4	34	6	1996	Marcus Allen 206	830	4	35	9
1970	Ed Podolak 168	749	4.5	65	3	1997	Greg Hill 157	550	3.5	38	0
1971	Ed Podolak 184	708	3.8	25	9	1998	Donnell Bennett 148	527	3.6	26	5
1972	Ed Podolak 171	615	3.6	28	4	1999	Donnell Bennett 161	627	3.9	44	8
1973	Ed Podolak 210	721	3.4	25	3	2000	Tony Richardson 147	697	4.7	33	3
1974	Woody Green 135	509	3.8	43	3	2001*	Priest Holmes 327	1555	4.8	41	8
1975	Woody Green 167	611	3.7	42	5	2002	Priest Holmes 313	1615	5.2	56	21
1976	MacArthur Lane 162	542	3.3	20	5	2003	Priest Holmes 320	1420	4.4	31	27
1977	Ed Podolak 133	550	4.1	41	5	2004	Priest Holmes 196	892	4.6	33	14
1978	Tony Reed 206	1053	5.1	62	6	2005	Larry Johnson 336	1750	5.2	49	20
1979	Ted McKnight 153	755	4.9	84	8	2006	Larry Johnson 416	1789	4.3	47	17
1980	Ted McKnight 206	693	3.4	25	3	2007	Larry Johnson 158	559	3.5	54	3
1981	Joe Delaney 234	1121	4.8	82	3	2008	Larry Johnson 193	874	4.5	65	5
1982	Joe Delaney 95	380	4	36	0	2009	Jamaal Charles 190	1120	5.9	76	7
1883	Billy Jackson 152	499	3.3	19	2	2010	Jamaal Charles 230	1467	6.4	80	5
1984	Herman Heard 165	684	4.1	69	4	2011	Jackie Battle 149	597	4	34	2
1985	Herman Heard 164	595	3.6	33	4	2012	Jamaal Charles 285	1509	5.3	91	5
1986	Mike Pruitt 139	448	3.2	16	2	2013	Jamaal Charles 259	1287	5	46	12
						2014	Jamaal Charles 206	1033	5	63t	9
						2015	Charcandrick West 185	721	3.9	88t !	5
						2016	Spencer Ware 214	921	4.3	16	3

Year Player	AttComp. Yds. Pct. TD Int Rate
1960 Cotton Davidson	379-179 2474 .472 15 16 64.5
1961 Cotton Davidson	330-151 2445 .458 17 23 59.3
1962* Len Dawson	310-189 2759 .610 29 17 98.4
1963 Len Dawson	352-190 1389 .540 26 19 77.6
1964* Len Dawson	354-199 2879 .562 30 18 89.9
1965 Len Dawson	305-163 2262 .534 21 14 81.3
1966* Len Dawson	284-159 2527 .560 26 10 101.9
1967 Len Dawson	357-206 2651 .577 24 17 83.5
1968* Len Dawson	224-131 2109 .585 17 9 98.8
1969 Len Dawson	166-98 1323 .590 9 13 70.0
1970 Len Dawson	262-141 1876 .538 13 14 71.3
1971 Len Dawson	301-167 2504 .552 15 13 81.8
1972 Len Dawson	305-175 1835 .574 13 12 73.1
1973 Mike Livingston	145-75 916.517 6 7 65.2
	235-138 1573 .587 7 13 66.0
1975 Len Dawson	140-93 1095 664 5 4 89.9
1976 Mike Livingston	338-189 2682 .559 12 13 77.9
	282-143 1823 .507 15 9 59.8
1978 Mike Livingston	290-159 1573 .548 5 13 57.3
1979 Steve Fuller	270-146 1484 .541 6 14 55.8
	320-193 2250 .603 10 12 76.1
1981 Bill Kenney	274-147 1983 .536 9 16 63.8
1982 Bill Kenney	169- 95 1192 .562 7 6 77.0
1983 Bill Kenney	603-346 4348 .574 24 18 80.8
1984 Bill Kenney	282-151 2098 .535 15 10 80.7
	338-181 2536 .536 17 9 83.6
1986 Bill Kenney	308-161 1922 .523 13 11 70.8

Year Player Att.-Comp. Yds. Pct. TD Int Rate 1987 Bill Kenney 273-154 2107 .564 15 9 85.8 1988 Steve DeBerg 414-224 2935 .541 16 16 73.5 1989 Steve DeBerg 324-196 2529 .605 11 16 75.8 1990 Steve DeBerg 444-258 3444 .581 23 4 96.3 1991 Steve DeBerg 434-256 2965 .590 17 14 79.3 1992 Dave Krieg 413-230 3115 .557 15 12 79.9 1993 Joe Montana 298-181 2144 .607 13 7 87.4 1994 Joe Montana 493-299 3283 .606 16 9 83.6 1995 Steve Bono 520-293 3121 .563 21 10 79.5 1996 Steve Bono 438-235 2572 .537 12 13 68.0 1997 Elvis Grbac 314-179 1943 .570 11 6 79.1 1998 Rich Gannon 352-206 2305 .582 10 6 80.1 1999 Elvis Grbac 499-294 3389 .589 22 15 81.7 2000 Elvis Grbac 547-342 4169 .596 28 14 89.9 2001 Trent Green 523-296 3783 .566 17 24 71.1 2002 Trent Green 470-287 3690 .611 26 13 92.6 2003 Trent Green 523-330 4039 .631 24 12 92.6 2004 Trent Green 556-369 4591 .664 27 17 95.2 2005 Trent Green 507-317 4014 .625 17 10 90.1 2006 Damon Huard 244-148 1878 .607 11 1 98.0 2007 Damon Huard 332-206 2257 .620 11 13 76.8 2008 Tyler Thigpen 420-230 2608 .548 18 12 76.0 2009 Matt Cassel 493-271 2924 .550 16 16 69.9 2010 Matt Cassel 450-262 3116 .582 27 7 93.0 2011 Matt Cassel 269-160 1713 .595 10 9 76.6 2012 Matt Cassel 277-161 1796 .581 6 12 66.7 2013 Alex Smith 508-308 3313 .606 23 7 89.1 2014 Alex Smith 464-303 3265 .653 18 6 93.4 2015 Alex Smtih 542-353 3922 .653 20 7 95.4 2016 Alex Smith 489-328 3502 .671 15 8 91.2

				PASS RECEI	VIN
Player No.	Yds.	Avg.	LG	TD	
Abner Haynes 55	576	10.5	34	3	
Chris Burford 51	850	16.7	54	5	
Chris Burford 45	645	14.4	49	12	
Chris Burford 68	824	12.1	69	9	
Frank Jackson 62	943	15.2	72	9	
Chris Burford 47	575	12.2	57	6	
Otis Taylor 58	1297	22.4	89	8	
Otis Taylor 59	958	16.2	71	11	
MIke Garrett 33	359	10.9	43	3	
Mike Garrett 43	432	10.0	41	2	
Otis Taylor 34	618	18.2	59	3	
Otis Taylor 57	1110	19.5	82	7	
Otis Taylor 57	821	14.4	44	6	
Ed Podolak 55	445	8.1	25	0	
Ed Podolak 43	306	7.1	26	1	
Ed Podolak 37	332	9.0	21	2	
MacArthur Lane 66	686	10.4	44	1	
Walter White 48	674	14.0	48	5	
Tony Reed 48	483	10.1	44	1	
Ted McKnight 38	226	6.0	24	0	
Henry Marshall 47	799	17.0	75	6	
J.T. Smith 63	852	13.5	42	2	
Henry Marshall 40	549	13.7	44	3	
Carlos Carson 80	1351	16.9	50	7	
Henry Marshall 62	912	14.7	37	4	
Carlos Carson 47	843	17.9	34	4	
Stephone Paige 52	829	15.9	51	11	
Carlos Carson 55	1044	19.0	81	7	
	Abner Haynes 55 Chris Burford 51 Chris Burford 45 Chris Burford 45 Chris Burford 68 Frank Jackson 62 Chris Burford 47 Otis Taylor 58 Otis Taylor 59 MIke Garrett 33 Mike Garrett 43 Otis Taylor 57 Otis Taylor 57 Ctis Taylor 57 Ed Podolak 55 Ed Podolak 55 Ed Podolak 43 Ed Podolak 37 MacArthur Lane 66 Walter White 48 Tony Reed 48 Ted McKnight 38 Henry Marshall 47 J.T. Smith 63 Henry Marshall 40 Carlos Carson 80 Henry Marshall 62 Carlos Carson 47 Stephone Paige 52	Abner Haynes 55 576 Chris Burford 51 850 Chris Burford 45 645 Chris Burford 68 824 Frank Jackson 62 943 Chris Burford 47 575 Otis Taylor 58 1297 Otis Taylor 59 958 MIke Garrett 33 359 Mike Garrett 43 432 Otis Taylor 57 1110 Otis Taylor 57 821 Ed Podolak 55 445 Ed Podolak 55 445 Ed Podolak 43 306 Ed Podolak 47 322 MacArthur Lane 66 686 Walter White 48 674 Tony Reed 48 483 Ted McKnight 38 226 Henry Marshall 47 799 J.T. Smith 63 852 Henry Marshall 40 549 Carlos Carson 80 1351 Henry Marshall 62 912 Carlos Carson 47 843 Stephone Paige 52 829	Abner Haynes 55 576 10.5 Chris Burford 51 850 16.7 Chris Burford 45 645 14.4 Chris Burford 68 824 12.1 Frank Jackson 62 943 15.2 Chris Burford 47 575 12.2 Otis Taylor 58 1297 22.4 Otis Taylor 59 958 16.2 MIke Garrett 33 359 10.9 Mike Garrett 43 432 10.0 Otis Taylor 34 618 18.2 Otis Taylor 57 1110 19.5 Otis Taylor 57 821 14.4 Ed Podolak 55 445 8.1 Ed Podolak 43 306 7.1 Ed	Abner Haynes 55 576 10.5 34 Chris Burford 51 850 16.7 54 Chris Burford 45 645 14.4 49 Chris Burford 68 824 12.1 69 Frank Jackson 62 943 15.2 72 Chris Burford 47 575 12.2 57 Otis Taylor 58 1297 22.4 89 Otis Taylor 59 958 16.2 71 MIke Garrett 33 359 10.9 43 Mike Garrett 43 432 10.0 41 Otis Taylor 34 618 18.2 59 Otis Taylor 57 1110 19.5 82 Otis Taylor 57 821 14.4 44 Ed Podolak 55 445 8.1 25 Ed Podolak 55 445 8.1 25 Ed Podolak 43 306 7.1 26 Ed Podolak 43 306 7.1 26 Ed Podolak 43 306 7.1 26 Ed Podolak 44 306 7.1 26 Ed Podolak 47 332 9.0 21 MacArthur Lane 66 686 10.4 44 Walter White 48 674 14.0 48 Tony Reed 48 483 10.1 44 Ted McKnight 38 226 6.0 24 Henry Marshall 47 799 17.0 75 J.T. Smith 63 852 13.5 42 Henry Marshall 40 549 13.7 44 Carlos Carson 80 1351 16.9 50 Henry Marshall 62 912 14.7 37 Carlos Carson 47 843 17.9 34 Stephone Paige 52 829 15.9 51	Abner Haynes 55 576 10.5 34 3 Chris Burford 51 850 16.7 54 5 Chris Burford 45 645 14.4 49 12 Chris Burford 68 824 12.1 69 9 Frank Jackson 62 943 15.2 72 9 Chris Burford 47 575 12.2 57 6 Otis Taylor 58 1297 22.4 89 8 Otis Taylor 59 958 16.2 71 11 MIke Garrett 33 359 10.9 43 3 Mike Garrett 43 432 10.0 41 2 Otis Taylor 34 618 18.2 59 3 Otis Taylor 57 1110 19.5 82 7 Otis Taylor 57 821 14.4 44 6 Ed Podolak 55 445 8.1 25 0 Ed Podolak 43 306 7.1 26 1 Ed Podolak 44 1 Walter White 48 674 14.0 48 5 Tony Reed 48 483 10.1 44 1 Ted McKnight 38 226 6.0 24 0 Henry Marshall 47 799 17.0 75 6 J.T. Smith 63 852 13.5 42 2 Henry Marshall 40 549 13.7 44 3 Carlos Carson 80 1351 16.9 50 7 Henry Marshall 62 912 14.7 37 4 Carlos Carson 47 843 17.9 34 4 Stephone Paige 52 829 15.9 51 11

Year	Player No.	Yds.	Ava.	LG	TD
1988	Stephone		14.8		7
1300	Paige 61	302	14.0	73	,
1000	_	750	17 2	EΛ	2
1989	Stephone	759	17.3	50	2
	Paige 44				
1990	Stephone	1021	15.7	86	5
	Paige 65				
1991	Robb Thomas	495	11.5	39	1
	43				
1992	Todd McNair	380	8.6	36	1
	44				_
1993	Willie	ana	17.5	66	7
1995	Davis52	303	17.5	00	,
1004		- 2-	7.0	20	-
1994	Kimble Anders	525	7.8	30	1
	67				_
1995	Kimble Anders	349	6.3	28	1
	55				
1996	Kimble Anders	529	8.8	45	2
	60				
1997	Andre	1092	15.2	45	7
	Rison72				
1998	Kimble Anders	462	7.2	29	2
1330	64	702	,	23	_
1000		0.40	11 2	72	11
1999	Tony Gonzalez	849	11.2	73	11
	76				
2000	Tony Gonzalez	1203	12.9	39	9
	93				
2001	Tony Gonzalez	917	12.6	36	6
	73				
2002	Priest Holmes	672	9.6	64	3
	70				
2003	Priest Holmes	690	9.3	36	0
2005	74	050	5.5	50	U
2004*	Tony Gonzalez	1258	122	32	7
2004	102	1236	12.5	32	,
					_
2005	Tony Gonzalez	905	11.6	39	2
	78				
2006	Tony Gonzalez	900	12.3	57	5
	73				
2007	Tony Gonzalez	1172	11.8	31	5
	99				
2008	Tony Gonzalez	1058	11.0	35	10
	96			-	
2009	Dwayne Bowe	580	12.5	11	4
2009	47	509	12.5	41	4
2010		1160	161	7.	1-
2010	Dwayne Bowe	1162	16.1	/5	15
	72				
2011		1159	14.3	52	5
	81				
2012	Dwayne Bowe	801	13.6	47	3
	59				
2013	Jamaal Charles	693	9.9	71t	7
	70				
2014		862	12.9	3/1	5
2014	67	002	12.9	24	J
2015		1140	12 4	61	0
ZU13	Jeremy Maclin	1140	12.4	OΙ	0
	92				
2016	Travis Kelce	1125	13.2	80t	4
	85				

Year	Player No	. Yds.	Avg.	TD	Year	Player No.	Yds.	Avg.	TD
1960	David Webster 6	156	26.0	2	1988	Deron Cherry 7	51	7.3	0
1961	David Webster	5 50	10.0	0	1989	Albert Lewis 4	37	9.3	0
1962	Bobby Hunt 8	3 101	12.7	0		Kevin Ross 4	29	7.3	0
1963	Bobby Hunt6	5 228	38.0	0	1990	Kevin Ross 5	97	19.4	0
1964	Bobby Hunt	7 133	19.0	1	1991	Deron Cherry 4	31	7.8	0
1965	Fred Williamson	7 89	12.7	0	1992	Dale Carter 7	65	9.3	1
1966*	Johnny Robinson 10	136	13.6	1	1993	Albert Lewis 6	61	10.2	0
	Bobby Hunt 10	113	11.3	0	1994	Charles Mincy 3	49	16.3	0
1967	Fletcher Smith 6	150	25.0	0	1995	Dale Carter 4	45	11.3	0
1968	Johnny Robinson 6	6 40	6.7	0	1996	Mark Collins 6	45	7.5	0
1969*	Emmitt Thomas	147	18.4	1	1997*	Mark McMillian 8	274	34.3	3
1970*	Johnny Robinson 10	155	15.5	0	1998	James Hasty 4	42	10.5	0
1971	Emmitt Thomas	3 145	18.1	1	1999	James Hasty 7	98	14.0	2
1972*	Mike Sensibaugh 8	65	8.1	0	2000	James Hasty 4	53	13.3	0
1973	Emmitt Thomas	65	21.6	0	2001	Eric Warfield 4	61	15.3	1
	Mike Sensibaugh	58	19.3	0	2002	Greg Wesley6	170	28.3	0
	Willie Lanier	3 47	16.6	1	2003	Greg Wesley 6	63	10.5	0
	Jim Kearney	30	10.0	0		Dexter McCleon 6	-3	-0.5	0
1974*	Emmitt Thomas 12	2 214	18.8	2	2004	Greg Wesley 4	92	23.0	0
1975	Emmitt Thomas 6	119	19.8	0		Eric Warfield 4	49	12.3	1
1976	Kerry Reardon	5 26	5.2	0	2005	Greg Wesley 6	106	17.7	0
1977	Gary Barbaro 8	3 165	20.6	1	2006	Ty Law 4	11	2.8	0
1978	Tim Gray	118	19.7	0	2007	Jarrad Page 3	37	12.3	0
1979	Gary Barbaro	142	20.3	1	2008	Jarrad Page 4	2	0.5	0
1980	Gary Barbaro 10	163	16.3	0	2009	Brandon Flowers 5	38	7.6	0
1981	Eric Harris	7 109	15.6	0	2010	Eric Berry 4	102	25.5	1
1982	Eric Harris	66	22.0	1	2011	Brandon Flowers 4	95	23.8	1
	Gary Barbaro	3 48	16.0	1		Brandon Carr 4	17	4.3	0
1983	Deron Cherry	7 100	14.3	0	2012	Brandon Flowers 3	28	9.3	0
1984	Deron Cherry	140	20.0	0	2013	Quintin Demps 4	61	15.3	0
1985	Albert Lewis	59	7.4	0	2014	Coleman 3	12	4.0	0
1986*	Deron Cherry	150	16.7	0	2015	Marcus Peters 9	280	31.1	2
1987	Deron Cherry	58	19.3	0	2016	Marcus Peters 6	63	10.5	0
	Kevin Ross	3 40	13.3	0					
					1				

		SACKS			
Year Player	Sacks/Yds	Year Player	Sacks/Yds	Year Player	Sacks/Yds
1974 Marvin Upshaw	9.5/49.0	1989 Derrick Thomas	10.0/95.5	2003 Vonnie Holliday	5.5/50.0
1975 Wilbur Young	9.5/73.0	1990* Derrick Thomas	20.0/150.0	2004 Jared Allen	9.0/47.0
1976 Lawrence Estes	5.0/52.0	1991 Derrick Thomas	13.5/112.0	2005 Jared Allen	11.0/65.0
1977 Wilbur Young	5.5/51.5	1992 Neil Smith	14.5/114.5	2006 Tamba Hali	8.0/48.0
1978 Art Still	8.5/59.0	Derrick Thomas	14.5/113.0	2007* Jared Allen	15.5/111.0
1979 Art Still	8.5/63.5	1993* Neil Smith	15.0/127.0	2008 Tamba Hali	3.0/23.0
1980 Art Still	4.5/115.0	1994 Neil Smith	11.5/89.0	2009 Tamba Hali	8.5/45.5
1981 Ken Kremer	8.0/57.5	1995 Neil Smith	12.0/82.0	2010 Tamba Hali	14.5/91.5
1982 Art Still	4.0/34.0	1996 Derrick Thomas	13.0/109.0	2011 Tamba Hali	12.0/80.0
1983 Mike Bell	10.0/62.0	1997 Dan Williams	10.5/57.5	2012 Justin Houston	10.0/69.0
1984 Art Still	14.5/86.0	1998 Derrick Thomas	12.0/79.0	2013 Justin Houson	11.0/75.0
1985 Bill Maas	7.0/51.0	1999 Derrick Thomas	7.0/65.0	2013 Tamba Hali	11.0/78.5
1986 Art Still	10.5/77.0	2000 Eric Hicks	14.0/73.0	2014 Justin Houston	18.0/78.0
1987 Mike Bell	6.5/44.0	2001 Duane Clemons	7.0/68.5	2015 Justin Houston	7.5/54
1988 Bill Maas	4.0/34.0	2002 Eric Hicks	9.0/69.5	2016 Dee Ford	10.0/53.0
				The state of the s	

Note: Sacks became recognized as an official NFL statistic in 1982. The Chiefs began recording sacks in 1974.

Year Player	Tackles	Year Player	Tackles	Year Player	Tackles
1977 Willie Lanier	132 (88 solo)	1990 Dino Hackett	95 (53 solo)	2003 Scott Fujita	151 (110 solo)
1978 Gary Spani	144 (102 solo)	1991 Deron Cherry	116 (59 solo)	2004 Scott Fujita	112 (71 solo)
1979 Gary Spani	157 (115 solo)	1992 Tracy Simien	97 (56 solo)	2005 Kawika Mitchell	135 (100 solo)
1980 Gary Spani	149 (96 solo)	1993 Tracy Simien	105 (68 solo)	2006 Kawika Mitchell	118 (88 solo)
1981 Gary Spani	153 (104 solo)	1994 Tracy Simien	99 (65 solo)	2007 Napoleon Harris	123 (97 solo)
1982 Art Still	68 (44 solo)	1995 Tracy Simien	106 (75 solo)	2008 Bernard Pollard	98 (78 solo)
1983 Jerry Blanton	136 (83 solo)	1996 Mark Collins	119 (94 solo)	2009 Demorrio	142 (90 solo)
1984 Art Still	131 (107 solo)	1997 Reggie Tongue	142 (91 solo)	Williams	
1985 Deron Cherry	134 (85 solo)	1998 Donnie Edwards	151 (97 solo)	2010 Derrick Johnson	147 (107 solo)
1986 Dino Hackett	140 (78 solo)	1999 Donnie Edwards	143 (105 solo)	2011 Derrick Johnson	179 (131 solo)
1987 Dino Hackett	103 (74 solo)	2000 Donnie Edwards	151 (119 solo)	2012 Derrick Johnson	125 (110 solo)
1988 Deron Cherry	151 (90 solo)	2001 Donnie Edwards	147 (112 solo)	2013 Derrick Johnson	107 (95 solo)
1989 Deron Cherry	87 (45 solo)	2002 Mike Maslowski	162 (109 solo)	2014 Josh Mauga	103 (82 solo)
				2015 Derrick Johnson	126 (100 solo)
				2016 Derrick Johnson	90 (70 solo)

Note: The Chiefs began recording tackle totals in 1977.

		SPECIAL TEAMS TACKLES			
Year Player	Tackles	Year Player	Tackles	Year Player	Tackles
1982 Al Steinfeld	18 (13 solo)	Bennie Thompson	14 (11 solo)	2004 Gary Stills	25 (19 solo)
1983 Albert Lewis	27 (23 solo)	1994 Greg Manusky	23 (22 solo)	2005 Rich Scanlon	29 (20 solo)
1984 Ken Jolly	28 (19 solo)	Monty Grow	23 (21 solo)	2006 Kris Griffin	22 (14 solo)
1985 Walt Arnold	20 (12 solo)	1995 Greg Manusky	23 (18 solo)	2007 Nate Harris	20 (10 solo)
1986 Sherman Cocroft	22 (21 solo)	Tracy Rogers	23 (15 solo)	2008 Jon McGraw	23 (19 solo)
1987 Tim Cofield	19 (10 solo)	1996 Greg Manusky	26 (20 solo)	2009 Jovan Belcher	17 (16 solo)
1988 Angelo Snipes	26 (17 solo)	1997 Greg Manusky	25 (20 solo)	2010 Terrance Copper	19 (14 solo)
1989 Rob McGovern	24 (18 solo)	1998 Greg Manusky	23 (14 solo)	2011 Cory Greenwood	15 (10 solo)
1990 Todd McNair	27 (22 solo)	1999 Greg Manusky	27 (19 solo)	2012 Edgar Jones	7 (7 solo)
1991 Tim Barnett	15 (12 solo)	2000 Mike Maslowski	25 (20 solo)	2013 Anthony Sherman	11 (10 solo)
1992 Bennie Thompson	27 (20 solo)	2001 Gary Stills	18 (14 solo)	2014 Anthony Sherman	13 (13 solo)
1993 Fred Jones	14 (14 solo)	2002 Gary Stills	34 (25 solo)	2015 Frank Zombo	9 (8 solo)
Todd McNair	14 (11 solo)	2003 Gary Stills	29 (24 solo)	2016 D.J. Alexander	12 (9 solo)
				•	

Note: The Chiefs began recording special teams tackle totals in 1982.

Year	Player	No. Y	ds. Avg	g. In LG 20	Year Player	No.	Yds.	Avg.	In LG 20
1960	Cotton Davidson	58 22	87 39		1988 Kelly Goodburn	76	3059	_	
	Cotton Davidson				-				
	Eddie Wilson								
	Jerrel Wilson								
1964	Jerrel Wilson	78 33	26 42	.6 — 70					
1965*	Jerrel Wilson	69 31	32 45	.4 — 64	1993 Bryan Barker	76	3240	42.6	19 59
1966	Jerrel Wilson	62 27	15 43	.8 — 69	1994 Louie Aguiar	85	3582	42.1 1	15 61
	Jerrel Wilson					91	3990	43.8 2	29 65
	Jerrel Wilson								
	Jerrel Wilson				3				
	Jerrel Wilson								
	Jerrel Wilson								
	Jerrel Wilson								
	Jerrel Wilson								
	Jerrel Wilson								
	Jerrel Wilson								
	Jerrel Wilson								
	Jerrel Wilson								
	Zenon Andrusyshyn								
	Bob Grupp								
	Bob Grupp								
	Bob Grupp								
	Jeff Gossett				2010 Dustin Colquitt				
	Jim Arnold				·				
	Jim Arnold				·				
	Lewis Colbert								
	Kelly Goodburn				·				
1907	Keny Goodbarn	3327	12 40	.9 15 55	2016 Dustin Colquitt				
Year	Player	No. Yds	. Avg.	LG TD	Year Player			Avg. L	.G TD
1960	Abner Haynes	. 14 21	5 15.4	46 0	Year Player 1988 Kitrick Taylor	No. 29	Yds. <i>1</i>	Avg. L 6.4 1	
1960 1961	Abner Haynes	. 14 21 . 19 19	5 15.4 6 10.3	46 0 44 0	Year Player 1988 Kitrick Taylor	No. 29 19	Yds. / 187 151	6.4 1 7.9 1	16 0 19 0
1960 1961 1962	Abner Haynes Frank Jackson	. 14 21 . 19 19 . 11 11	5 15.4 6 10.3 7 10.6	46 0 44 0 29 0	Year Player 1988 Kitrick Taylor	No. 29 19 25	Yds. 187 151 180	6.4 1 7.9 1 7.2 3	16 0 19 0 37 0
1960 1961 1962 1963	Abner Haynes	. 14 21 . 19 19 . 11 11 . 11 9	5 15.4 6 10.3 7 10.6 5 8.6	46 0 44 0 29 0 17 0	Year Player 1988 Kitrick Taylor	No. 29 19 25 22	Yds. A 187 151 180 150	6.4 1 7.9 1 7.2 3 6.8 1	16 0 19 0 37 0 18 0
1960 1961 1962 1963 1964	Abner Haynes	. 14 21 . 19 19 . 11 11 . 11 9 . 18 16	5 15.4 6 10.3 7 10.6 5 8.6 7 9.3	46 0 44 0 29 0 17 0 36 0	Year Player 1988 Kitrick Taylor	No. 29 19 25 22 38	Yds. A 187 151 180 150 398	6.4 1 7.9 1 7.2 3 6.8 1 10.5 8	16 0 19 0 37 0 18 0 86 2
1960 1961 1962 1963 1964 1965	Abner Haynes	. 14 21 . 19 19 . 11 11 . 11 9 . 18 16 . 19 24	5 15.4 6 10.3 7 10.6 5 8.6 7 9.3 2 12.7	46 0 44 0 29 0 17 0 36 0 71 1	Year Player 1988 Kitrick Taylor	No. 29 19 25 22 38 27	Yds. A 187 151 180 150 398 247	6.4 1 7.9 1 7.2 3 6.8 1 10.5 8 9.1 3	16 0 19 0 37 0 18 0 86 2 30 0
1960 1961 1962 1963 1964 1965 1966	Abner Haynes	. 14 21 . 19 19 . 11 11 . 11 9 . 18 16 . 19 24 . 17 13	5 15.4 6 10.3 7 10.6 5 8.6 7 9.3 2 12.7 9 8.2	46 0 44 0 29 0 17 0 36 0 71 1 79 1	Year Player 1988 Kitrick Taylor 1989 Pete Mandley 1990 Naz Worthen 1991 Troy Stradford 1992 Dale Carter 1993 Dale Carter 1994 Danan Hughes	No. 29 19 25 22 38 27	Yds. A 187 151 180 150 398 247 192	6.4 1 7.9 1 7.2 3 6.8 1 10.5 8 9.1 3 7.1 4	16 0 19 0 37 0 18 0 86 2 30 0 43 0
1960 1961 1962 1963 1964 1965 1966	Abner Haynes	. 14 21 . 19 19 . 11 11 . 11 9 . 18 16 . 19 24 . 17 13 . 26 21	5 15.4 6 10.3 7 10.6 5 8.6 7 9.3 2 12.7 9 8.2 2 8.2	46 0 44 0 29 0 17 0 36 0 71 1 79 1 59 0	Year Player 1988 Kitrick Taylor 1989 Pete Mandley 1990 Naz Worthen 1991 Troy Stradford 1992 Dale Carter 1993 Dale Carter 1994 Danan Hughes 1995 Tamarick Vanover	No 29 19 25 38 27 27 51	187 151 180 150 398 247 192 540	6.4 1 7.9 1 7.2 3 6.8 1 10.5 8 9.1 3 7.1 4 10.6 8	16 0 19 0 37 0 18 0 86 2 30 0 43 0
1960 1961 1962 1963 1964 1965 1966 1967 1968*	Abner Haynes Abner Haynes Frank Jackson Frank Jackson Willie Mitchell Willie Mitchell Mike Garrett Noland Smith Noland Smith	. 14 21 . 19 19 . 11 11 . 11 9 . 18 16 . 19 24 . 17 13 . 26 21 . 18 27	5 15.4 6 10.3 7 10.6 5 8.6 7 9.3 2 12.7 9 8.2 2 8.2 0 15.0	46 0 44 0 29 0 17 0 36 0 71 1 79 1 59 0 80 1	Year Player 1988 Kitrick Taylor 1989 Pete Mandley 1990 Naz Worthen 1991 Troy Stradford 1992 Dale Carter 1993 Dale Carter 1994 Danan Hughes 1995 Tamarick Vanover 1996 Tamarick Vanover	No. 29 19 25 22 38 27 27 51 17	Yds. A 187 151 180 150 398 247 192 540 116	6.4 1 7.9 1 7.2 3 6.8 1 10.5 8 9.1 3 7.1 4 10.6 8 6.8 2	16 0 19 0 37 0 18 0 86 2 30 0 43 0 86 1 24 0
1960 1961 1962 1963 1964 1965 1966 1967 1968*	Abner Haynes Abner Haynes Frank Jackson Frank Jackson Willie Mitchell Willie Mitchell Mike Garrett Noland Smith Noland Smith Noland Smith	. 14 21 . 19 19 . 11 11 . 11 9 . 18 16 . 19 24 . 17 13 . 26 21 . 18 27 9 10	5 15.4 6 10.3 7 10.6 5 8.6 7 9.3 2 12.7 9 8.2 2 8.2 0 15.0 7 11.9	46 0 44 0 29 0 17 0 36 0 71 1 79 1 59 0 80 1 80 0	Year Player 1988 Kitrick Taylor 1989 Pete Mandley 1990 Naz Worthen 1991 Troy Stradford 1992 Dale Carter 1993 Dale Carter 1994 Danan Hughes 1995 Tamarick Vanover 1997 Tamarick Vanover	No 29 25 38 27 27 51 17 35	Yds. A 187 151 180 150 398 247 192 540 116 383	6.4 1 7.9 1 7.2 3 6.8 1 10.5 8 9.1 3 7.1 4 10.6 8 6.8 2 10.9 8	16 0 19 0 37 0 18 0 86 2 30 0 43 0 86 1 24 0
1960 1961 1962 1963 1964 1965 1966 1967 1968* 1969	Abner Haynes Abner Haynes Frank Jackson Frank Jackson Willie Mitchell Willie Mitchell Mike Garrett Noland Smith Noland Smith Ed Podolak	. 14 21 . 19 19 . 11 11 . 11 9 . 18 16 . 19 24 . 17 13 . 26 21 . 18 27 9 10	5 15.4 6 10.3 7 10.6 5 8.6 7 9.3 2 12.7 9 8.2 2 8.2 0 15.0 7 11.9 1 13.5	46 0 44 0 29 0 17 0 36 0 71 1 79 1 59 0 80 1 80 0 60 0	Year Player 1988 Kitrick Taylor 1989 Pete Mandley 1990 Naz Worthen 1991 Troy Stradford 1992 Dale Carter 1993 Dale Carter 1994 Danan Hughes 1995 Tamarick Vanover 1997 Tamarick Vanover 1998 Tamarick Vanover	No. 29 25 38 27 51 17 35 27	Yds. A 187 151 180 150 398 247 192 540 116 383 264	6.4 1 7.9 1 7.2 3 6.8 1 10.5 8 9.1 3 7.1 4 10.6 8 6.8 2 10.9 8 9.8 3	16 0 19 0 37 0 18 0 86 2 30 0 43 0 86 1 24 0 82 1 37 0
1960 1961 1962 1963 1964 1965 1966 1967 1968* 1969 1970*	Abner Haynes Abner Haynes Frank Jackson Frank Jackson Willie Mitchell Willie Mitchell Mike Garrett Noland Smith Noland Smith Ed Podolak Ed Podolak	. 14 21 . 19 19 . 11 11 . 11 9 . 18 16 . 19 24 . 17 13 . 26 21 . 18 27 9 10 . 23 31 . 13 8	5 15.4 6 10.3 7 10.6 5 8.6 7 9.3 2 12.7 9 8.2 2 8.2 0 15.0 7 11.9 1 13.5 4 6.5	46 0 44 0 29 0 17 0 36 0 71 1 79 1 59 0 80 1 80 0 60 0 23 0	Year Player 1988 Kitrick Taylor 1989 Pete Mandley 1990 Naz Worthen 1991 Troy Stradford 1992 Dale Carter 1993 Dale Carter 1994 Danan Hughes 1995 Tamarick Vanover 1996 Tamarick Vanover 1997 Tamarick Vanover 1998 Tamarick Vanover 1999 Tamarick Vanover	No 29 25 38 27 51 35 27 51 51	Yds. A 187 151 180 150 398 247 192 540 116 383 264 627	6.4 1 7.9 1 7.2 3 6.8 1 10.5 8 9.1 3 7.1 4 10.6 8 6.8 2 10.9 8 9.8 3 12.3 8	16 0 19 0 37 0 18 0 86 2 30 0 43 0 86 1 24 0 82 1 37 0 80 2
1960 1961 1962 1963 1964 1965 1966 1967 1968* 1969 1970* 1971	Abner Haynes Abner Haynes Frank Jackson Frank Jackson Willie Mitchell Willie Mitchell Mike Garrett Noland Smith Noland Smith Ed Podolak Ed Podolak Larry Marshall	. 14 21 . 19 19 . 11 11 . 11 9 . 18 16 . 19 24 . 17 13 . 26 21 . 18 27 9 10 . 23 31 . 13 8 . 18 10	5 15.4 6 10.3 7 10.6 5 8.6 7 9.3 2 12.7 9 8.2 2 8.2 0 15.0 7 11.9 1 13.5 4 6.5 3 5.7	46 0 44 0 29 0 17 0 36 0 71 1 79 1 59 0 80 1 80 0 60 0 23 0 29 0	Year Player 1988 Kitrick Taylor 1989 Pete Mandley 1990 Naz Worthen 1991 Troy Stradford 1992 Dale Carter 1993 Dale Carter 1994 Danan Hughes 1995 Tamarick Vanover 1996 Tamarick Vanover 1997 Tamarick Vanover 1998 Tamarick Vanover 1998 Tamarick Vanover 1999 Tamarick Vanover 2000 Kevin Lockett	No 29 25 27 51 27 25 27 35 27 25 26	Yds. A 187 151 180 150 398 247 192 540 116 383 264 627 208	6.4 1 7.9 1 7.2 3 6.8 1 10.5 8 9.1 3 7.1 4 10.6 8 6.8 2 10.9 8 9.8 3 12.3 8 8.0 2	16 0 19 0 37 0 18 0 86 2 330 0 443 0 86 1 24 0 32 1 37 0 80 2
1960 1961 1962 1963 1964 1965 1966 1967 1969 1970* 1971 1972 1973	Abner Haynes Abner Haynes Frank Jackson Frank Jackson Willie Mitchell Willie Mitchell Mike Garrett Noland Smith Noland Smith Ed Podolak Ed Podolak Larry Marshall Larry Marshall	. 14 21 . 19 19 . 11 11 . 11 9 . 18 16 . 19 24 . 17 13 . 26 21 . 18 27 9 10 . 23 31 . 13 8 . 18 10 . 29 18	5 15.4 6 10.3 7 10.6 5 8.6 7 9.3 2 12.7 9 8.2 2 8.2 0 15.0 7 11.9 1 13.5 4 6.5 3 5.7 0 6.2	46 0 44 0 29 0 17 0 36 0 71 1 79 1 59 0 80 1 80 0 60 0 23 0 29 0 31 0	Year Player 1988 Kitrick Taylor 1989 Pete Mandley 1990 Naz Worthen 1991 Troy Stradford 1992 Dale Carter 1993 Dale Carter 1994 Danan Hughes 1995 Tamarick Vanover 1996 Tamarick Vanover 1997 Tamarick Vanover 1998 Tamarick Vanover 1998 Tamarick Vanover 1999 Tamarick Vanover 2000 Kevin Lockett 2001 Dante Hall	No. 29 29 25 27 51 27 35 27 35 27 35 27 51 32	Yds. A 187 151 180 150 398 247 192 540 116 383 264 627 208 235	6.4 1 7.9 1 7.2 3 6.8 1 10.5 8 9.1 3 7.1 4 10.6 8 6.8 2 10.9 8 9.8 3 12.3 8 8.0 2 7.3 2	16 0 19 0 37 0 18 0 86 2 330 0 443 0 86 1 24 0 32 1 37 0 80 2 26 0
1960 1961 1962 1963 1964 1965 1966 1967 1968* 1970* 1971 1972 1973 1974	Abner Haynes Abner Haynes Frank Jackson Frank Jackson Willie Mitchell Willie Mitchell Mike Garrett Noland Smith Noland Smith Ed Podolak Ed Podolak Larry Marshall Larry Marshall Ed Podolak	. 14 21 . 19 19 . 11 11 . 11 9 . 18 16 . 19 24 . 17 13 . 26 21 . 18 27 9 10 . 23 31 . 13 8 . 18 10 . 29 18 . 15 13	5 15.4 6 10.3 7 10.6 5 8.6 7 9.3 2 12.7 9 8.2 2 8.2 0 15.0 7 11.9 1 13.5 4 6.5 3 5.7 0 6.2 4 8.9	46 0 44 0 29 0 17 0 36 0 71 1 79 1 59 0 80 1 80 0 60 0 23 0 29 0 31 0 54 0	Year Player 1988 Kitrick Taylor 1989 Pete Mandley 1990 Naz Worthen 1991 Troy Stradford 1992 Dale Carter 1993 Dale Carter 1994 Danan Hughes 1995 Tamarick Vanover 1996 Tamarick Vanover 1997 Tamarick Vanover 1998 Tamarick Vanover 1998 Tamarick Vanover 1999 Tamarick Vanover 2000 Kevin Lockett 2001 Dante Hall	No 29 25 38 27 51 35 27 51 26 29	Yds. A 187 151 180 150 398 247 192 540 116 383 264 627 208 235 390	6.4 1 7.9 1 7.2 3 6.8 1 10.5 8 9.1 3 7.1 4 10.6 8 6.8 2 10.9 8 9.8 3 12.3 8 8.0 2 7.3 2 13.4 9	16 0 19 0 37 0 18 0 86 2 30 0 43 0 86 1 24 0 82 1 37 0 80 2 26 0 26 0
1960 1961 1962 1963 1964 1965 1966 1967 1969 1970* 1971 1972 1973 1974 1975	Abner Haynes Abner Haynes Frank Jackson Frank Jackson Willie Mitchell Willie Mitchell Mike Garrett Noland Smith Noland Smith Ed Podolak Ed Podolak Larry Marshall Larry Marshall Ed Podolak Charlie Thomas	. 14 21 . 19 19 . 11 11 . 11 9 . 18 16 . 19 24 . 17 13 . 26 21 . 18 27 9 10 . 23 31 . 13 8 . 18 10 . 29 18 . 15 13	5 15.4 6 10.3 7 10.6 5 8.6 7 9.3 2 12.7 9 8.2 2 8.2 0 15.0 7 11.9 1 13.5 4 6.5 3 5.7 0 6.2 4 8.9 2 9.3	46 0 44 0 29 0 17 0 36 0 71 1 79 1 59 0 80 1 80 0 60 0 23 0 29 0 31 0 54 0 34 0	Year Player 1988 Kitrick Taylor 1989 Pete Mandley 1990 Naz Worthen 1991 Troy Stradford 1992 Dale Carter 1993 Dale Carter 1994 Danan Hughes 1995 Tamarick Vanover 1996 Tamarick Vanover 1997 Tamarick Vanover 1998 Tamarick Vanover 1998 Tamarick Vanover 1999 Tamarick Vanover 2000 Kevin Lockett 2001 Dante Hall 2002 Dante Hall	No. 29 29 38 27 51 51 27 51 27 51 26 29 29 29 29	Yds. A 187 151 180 150 398 247 192 540 116 383 264 627 208 235 390 472	6.4 1 7.9 1 7.2 3 6.8 1 10.5 8 9.1 3 7.1 4 10.6 8 6.8 2 10.9 8 9.8 3 12.3 8 8.0 2 7.3 2 13.4 9 16.3 9	16 0 19 0 37 0 18 0 86 2 30 0 43 0 86 1 24 0 32 1 37 0 30 2 26 0 26 0 29 2
1960 1961 1962 1963 1964 1965 1966 1967 1970* 1971 1972 1973 1974 1975	Abner Haynes Abner Haynes Frank Jackson Frank Jackson Willie Mitchell Willie Mitchell Mike Garrett Noland Smith Noland Smith Ed Podolak Ed Podolak Larry Marshall Larry Marshall Ed Podolak Charlie Thomas Larry Brunson	. 14 21 . 19 19 . 11 11 . 11 9 . 18 16 . 19 24 . 17 13 . 26 21 . 18 27 9 10 . 23 31 . 13 8 . 18 10 . 29 18 . 15 13 . 12 11 . 31 38	5 15.4 6 10.3 7 10.6 5 8.6 7 9.3 2 12.7 9 8.2 2 8.2 0 15.0 7 11.9 1 13.5 4 6.5 3 5.7 0 6.2 4 8.9 2 9.3 7 12.5	46 0 44 0 29 0 17 0 36 0 71 1 79 1 59 0 80 1 80 0 60 0 23 0 29 0 31 0 54 0 48 0	Year Player 1988 Kitrick Taylor 1989 Pete Mandley 1990 Naz Worthen 1991 Troy Stradford 1992 Dale Carter 1993 Dale Carter 1994 Danan Hughes 1995 Tamarick Vanover 1996 Tamarick Vanover 1997 Tamarick Vanover 1998 Tamarick Vanover 1999 Tamarick Vanover 2000 Kevin Lockett 2001 Dante Hall 2003 Dante Hall	No. 29 29 38 27 51 51 51 27 51 27 29 29 29 23	Yds. A 187 151 180 150 398 247 192 540 116 383 264 627 208 235 390 472 232	6.4 1 7.9 1 7.2 3 6.8 1 10.5 8 9.1 3 7.1 4 10.6 8 6.8 2 10.9 8 9.8 3 12.3 8 8.0 2 7.3 2 13.4 9 16.3 9 10.1 4	16 0 19 0 37 0 18 0 86 2 30 0 43 0 86 1 24 0 82 1 37 0 80 2 26 0 26 0 29 2 24 0
1960 1961 1962 1963 1964 1965 1966 1967 1970* 1971 1972 1973 1974 1975 1976	Abner Haynes Abner Haynes Frank Jackson Frank Jackson Willie Mitchell Willie Mitchell Mike Garrett Noland Smith Noland Smith Ed Podolak Ed Podolak Larry Marshall Larry Marshall Ed Podolak Charlie Thomas Larry Brunson Gary Green	. 14 21 . 19 19 . 11 11 . 11 9 . 18 16 . 19 24 . 17 13 . 26 21 . 18 27 9 10 . 23 31 . 13 8 . 18 10 . 29 18 . 15 13 . 12 11 . 31 38 . 14 11	5 15.4 6 10.3 7 10.6 5 8.6 7 9.3 2 12.7 9 8.2 2 8.2 0 15.0 7 11.9 1 13.5 4 6.5 3 5.7 0 6.2 4 8.9 2 9.3 7 12.5 5 8.2	46 0 44 0 29 0 17 0 36 0 71 1 79 1 59 0 80 1 80 0 60 0 23 0 29 0 31 0 54 0 48 0 18 0	Year Player 1988 Kitrick Taylor 1989 Pete Mandley 1990 Naz Worthen 1991 Troy Stradford 1992 Dale Carter 1993 Dale Carter 1994 Danan Hughes 1995 Tamarick Vanover 1996 Tamarick Vanover 1997 Tamarick Vanover 1998 Tamarick Vanover 1999 Tamarick Vanover 2000 Kevin Lockett 2001 Dante Hall 2003 Dante Hall 2004 Dante Hall	No. 29 29 38 27 51 51 17 35 27 21 26 29 29 29 23 42	Yds. A 187 151 180 150 398 247 192 540 116 383 264 627 208 235 390 472 232 276	6.4 1 7.9 1 7.2 3 6.8 1 10.5 8 9.1 3 7.1 4 10.6 8 6.8 2 10.9 8 9.8 3 12.3 8 8.0 2 7.3 2 13.4 9 16.3 9 10.1 4 6.6 5	16 0 19 0 37 0 18 0 38 2 30 0 43 0 86 1 24 0 82 1 37 0 80 2 26 0 26 0 29 2 46 0 52 0
1960 1961 1962 1963 1964 1965 1966 1967 1970* 1971 1972 1973 1974 1975 1976 1977	Abner Haynes Abner Haynes Frank Jackson Frank Jackson Willie Mitchell Willie Mitchell Mike Garrett Noland Smith Noland Smith Ed Podolak Ed Podolak Larry Marshall Larry Marshall Ed Podolak Charlie Thomas Larry Brunson Gary Green Eddie Payton	. 14 21 . 19 19 . 11 11 . 11 9 . 18 16 . 19 24 . 17 13 . 26 21 . 18 27 9 10 . 23 31 . 13 8 . 18 10 . 29 18 . 15 13 . 12 11 . 31 38 . 14 11 . 32 36	5 15.4 6 10.3 7 10.6 5 8.6 7 9.3 2 12.7 9 8.2 2 8.2 0 15.0 7 11.9 1 13.5 4 6.5 3 5.7 0 6.2 4 8.9 2 9.3 7 12.5 5 8.2 4 11.4	46 0 44 0 29 0 17 0 36 0 71 1 79 1 59 0 80 1 80 0 60 0 23 0 29 0 31 0 54 0 34 0 48 0 18 0 39 0	Year Player 1988 Kitrick Taylor 1989 Pete Mandley 1990 Naz Worthen 1991 Troy Stradford 1992 Dale Carter 1993 Dale Carter 1994 Danan Hughes 1995 Tamarick Vanover 1996 Tamarick Vanover 1997 Tamarick Vanover 1998 Tamarick Vanover 1999 Tamarick Vanover 2000 Kevin Lockett 2001 Dante Hall 2003 Dante Hall 2004 Dante Hall 2005 Dante Hall	No. 29 29 38 27 51 27 35 27 26 29 29 29 29 24 27	Yds. A 187 151 180 150 398 247 192 540 116 383 264 627 208 235 390 472 232 276 240	6.4 1 7.9 1 7.2 3 6.8 1 10.5 8 9.1 3 7.1 4 10.6 8 6.8 2 10.9 8 9.8 3 12.3 8 8.0 2 7.3 2 13.4 9 16.3 9 10.1 4 6.6 5 8.9 6	16 0 19 0 37 0 18 0 86 2 30 0 43 0 43 0 86 1 24 0 82 1 37 0 80 2 26 0 26 0 29 2 46 0 52 0 0t 1
1960 1961 1962 1963 1964 1965 1966 1967 1970* 1971 1972 1973 1974 1975 1976 1977 1978	Abner Haynes Abner Haynes Frank Jackson Frank Jackson Willie Mitchell Willie Mitchell Mike Garrett Noland Smith Noland Smith Ed Podolak Ed Podolak Larry Marshall Larry Marshall Ed Podolak Charlie Thomas Larry Brunson Gary Green	. 14 21 . 19 19 . 11 11 . 11 9 . 18 16 . 19 24 . 17 13 . 26 21 . 18 27 9 10 . 23 31 . 13 8 . 18 10 . 29 18 . 15 13 . 12 11 . 31 38 . 14 11 . 32 36 . 58 61	5 15.4 6 10.3 7 10.6 5 8.6 7 9.3 2 12.7 9 8.2 2 8.2 0 15.0 7 11.9 1 13.5 4 6.5 3 5.7 0 6.2 4 8.9 2 9.3 7 12.5 5 8.2 4 11.4 2 10.6	46 0 44 0 29 0 17 0 36 0 71 1 79 1 59 0 80 1 80 0 60 0 23 0 29 0 31 0 54 0 34 0 48 0 18 0 39 0 88 2	Year Player 1988 Kitrick Taylor 1989 Pete Mandley 1990 Naz Worthen 1991 Troy Stradford 1992 Dale Carter 1993 Dale Carter 1994 Danan Hughes 1995 Tamarick Vanover 1996 Tamarick Vanover 1997 Tamarick Vanover 1998 Tamarick Vanover 1999 Tamarick Vanover 2000 Kevin Lockett 2001 Dante Hall 2003 Dante Hall 2004 Dante Hall	No. 29 29 38 27 51 25 27 35 27 26 29 29 29 29 23 42 27 32	Yds. A 187 151 180 150 398 247 192 540 116 383 264 627 208 235 390 472 232 276 240	6.4 1 7.9 1 7.2 3 6.8 1 10.5 8 9.1 3 7.1 4 10.6 8 6.8 2 10.9 8 9.8 3 12.3 8 8.0 2 7.3 2 13.4 9 16.3 9 10.1 4 6.6 5	16 0 19 0 37 0 18 0 86 2 30 0 43 0 43 0 86 1 24 0 88 2 1 37 0 80 2 26 0 26 0 29 3 2 46 0 52 0 0t 1 22 0
1960 1961 1962 1963 1964 1965 1966 1967 1970 1971 1972 1973 1974 1975 1976 1977 1978 1979	Abner Haynes Abner Haynes Frank Jackson Frank Jackson Willie Mitchell Willie Mitchell Mike Garrett Noland Smith Noland Smith Ed Podolak Ed Podolak Larry Marshall Larry Marshall Ed Podolak Charlie Thomas Larry Brunson Gary Green Eddie Payton J.T. Smith	. 14 21 . 19 19 . 11 11 . 11 9 . 18 16 . 19 24 . 17 13 . 26 21 . 18 27 9 10 . 23 31 . 13 8 . 18 10 . 29 18 . 15 13 . 12 11 . 31 38 . 14 11 . 32 36 . 58 61 . 40 58	5 15.4 6 10.3 7 10.6 5 8.6 7 9.3 2 12.7 9 8.2 2 8.2 0 15.0 7 11.9 1 13.5 4 6.5 3 5.7 0 6.2 4 8.9 2 9.3 7 12.5 5 8.2 4 11.4 2 10.6 1 14.5	46 0 44 0 29 0 17 0 36 0 71 1 79 1 59 0 80 1 80 0 60 0 23 0 29 0 31 0 54 0 48 0 18 0 39 0 88 2 75 2	Year Player 1988 Kitrick Taylor 1989 Pete Mandley 1990 Naz Worthen 1991 Troy Stradford 1992 Dale Carter 1993 Dale Carter 1994 Danan Hughes 1995 Tamarick Vanover 1996 Tamarick Vanover 1997 Tamarick Vanover 1998 Tamarick Vanover 1998 Tamarick Vanover 2000 Kevin Lockett 2001 Dante Hall 2002 Dante Hall 2004 Dante Hall 2005 Dante Hall 2006 Dante Hall	No. 29 29 38 27 51 35 27 35 27 32 29 29 23 27 31	Yds. A 187 151 180 150 398 247 192 540 116 383 264 627 208 235 390 472 232 276 240 222 94	6.4 1 7.9 1 7.2 3 6.8 1 10.5 8 9.1 3 7.1 4 10.6 8 10.9 8 12.3 8 8.0 2 7.3 2 13.4 9 10.1 4 6.6 5 8.9 66 6.9 2	16 0 19 0 37 0 18 0 38 2 38 1 38 1 24 0 38 2 1 37 0 38 2 26 0 26 0 29 3 2 2 46 0 52 0 00t 1 22 0 33 0
1960 1961 1962 1963 1964 1965 1966 1967 1970 1971 1972 1973 1974 1975 1976 1977 1978 1979 1980 1981	Abner Haynes Abner Haynes Frank Jackson Frank Jackson Willie Mitchell Willie Mitchell Mike Garrett Noland Smith Noland Smith Ed Podolak Ed Podolak Larry Marshall Larry Marshall Ed Podolak Charlie Thomas Larry Brunson Gary Green Eddie Payton J.T. Smith	. 14 21 . 19 19 . 11 11 . 11 9 . 18 16 . 19 24 . 17 13 . 26 21 . 18 27 9 10 . 23 31 . 13 8 . 18 10 . 29 18 . 15 13 . 12 11 . 31 38 . 14 11 . 32 36 . 58 61 . 40 58 . 50 52	5 15.4 6 10.3 7 10.6 5 8.6 7 9.3 2 12.7 9 8.2 2 8.2 0 15.0 7 11.9 1 13.5 4 6.5 3 5.7 0 6.2 4 8.9 2 9.3 7 12.5 5 8.2 4 11.4 2 10.6 1 14.5 8 10.6	46 0 44 0 29 0 17 0 36 0 71 1 79 1 59 0 80 1 80 0 60 0 23 0 29 0 31 0 54 0 34 0 48 0 18 0 39 0 88 2 75 2 62 0	Year Player 1988 Kitrick Taylor 1989 Pete Mandley 1990 Naz Worthen 1991 Troy Stradford 1992 Dale Carter 1993 Dale Carter 1994 Danan Hughes 1995 Tamarick Vanover 1996 Tamarick Vanover 1997 Tamarick Vanover 1998 Tamarick Vanover 1999 Tamarick Vanover 2000 Kevin Lockett 2001 Dante Hall 2002 Dante Hall 2004 Dante Hall 2005 Dante Hall 2006 Dante Hall 2007 Eddie Drummond 2008 Kevin Robinson	No. 29 29 27 38 27 51 35 27 35 27 26 29 29 23 27 21 21	Yds. A 187 151 180 150 398 247 192 540 116 383 264 627 208 235 390 472 232 276 240 222 94 160	6.4 1 7.9 1 7.2 3 6.8 1 10.5 8 9.1 3 7.1 4 10.6 8 10.9 8 12.3 8 8.0 2 7.3 2 13.4 9 10.1 4 6.6 5 8.9 66 6.9 2 8.5 3	16 0 19 0 37 0 18 0 38 2 38 1 38 1 24 0 38 2 1 37 0 26 0 27 0 28 0 29 2 20 0 10 1 20 0 11 0
1960 1961 1962 1963 1964 1965 1966 1967 1970 1971 1972 1973 1974 1975 1976 1977 1978 1979 1980 1981	Abner Haynes Abner Haynes Frank Jackson Frank Jackson Willie Mitchell Willie Mitchell Mike Garrett Noland Smith Noland Smith Ed Podolak Ed Podolak Larry Marshall Larry Marshall Ed Podolak Charlie Thomas Larry Brunson Gary Green Eddie Payton J.T. Smith J.T. Smith	. 14 21 . 19 19 . 11 11 . 11 9 . 18 16 . 19 24 . 17 13 . 26 21 . 18 27 9 10 . 23 31 . 13 8 . 18 10 . 29 18 . 15 13 . 12 11 . 31 38 . 14 11 . 32 36 . 58 61 . 40 58 . 50 52 . 12 10	5 15.4 6 10.3 7 10.6 5 8.6 7 9.3 2 12.7 9 8.2 2 8.2 0 15.0 7 11.9 1 13.5 4 6.5 3 5.7 0 6.2 4 8.9 2 9.3 7 12.5 5 8.2 4 11.4 2 10.6 1 14.5 8 10.6 3 8.6	46 0 44 0 29 0 17 0 36 0 71 1 79 1 59 0 80 1 80 0 60 0 23 0 23 0 29 0 31 0 54 0 48 0 18 0 39 0 88 2 75 2 62 0	Year Player 1988 Kitrick Taylor	No. 29 29 38 27 51 35 27 35 27 32 29 29 23 27 32 33	Yds. A 187 151 180 150 398 247 192 540 116 383 264 627 208 235 390 472 232 276 240 222 94 160 322	6.4 1 7.9 1 7.2 3 6.8 1 10.5 8 9.1 3 7.1 4 10.6 8 10.9 8 12.3 8 8.0 2 7.3 2 13.4 9 16.3 9 16.3 9 16.4 9 8.5 3 7.6 1 8.3 3	16 0 19 0 37 0 18 0 38 2 30 0 43 0 43 0 88 1 24 0 88 2 1 37 0 80 2 26 0 26 0 29 3 2 46 0 52 0 00 1 22 0 33 0 18 0
1960 1961 1962 1963 1964 1965 1966 1967 1970 1971 1972 1973 1974 1975 1976 1977 1978 1979 1980 1981 1982 1983	Abner Haynes Abner Haynes Frank Jackson Frank Jackson Willie Mitchell Willie Mitchell Mike Garrett Noland Smith Noland Smith Ed Podolak Ed Podolak Larry Marshall Larry Marshall Ed Podolak Charlie Thomas Larry Brunson Gary Green Eddie Payton J.T. Smith J.T. Smith Anthony Hancock	. 14 21 . 19 19 . 11 11 . 11 9 . 18 16 . 19 24 . 17 13 . 26 21 . 18 27 9 10 . 23 31 . 13 8 . 18 10 . 29 18 . 15 13 . 12 11 . 31 38 . 14 11 . 32 36 . 58 61 . 40 58 . 50 52 . 12 10 . 26 21	5 15.4 6 10.3 7 10.6 5 8.6 7 9.3 2 12.7 9 8.2 2 8.2 0 15.0 7 11.9 1 13.5 4 6.5 3 5.7 0 6.2 4 8.9 2 9.3 7 12.5 5 8.2 4 11.4 2 10.6 1 14.5 8 10.6 3 8.6 0 8.1	46 0 44 0 29 0 17 0 36 0 71 1 79 1 59 0 80 1 80 0 60 0 23 0 23 0 29 0 31 0 54 0 48 0 18 0 39 0 88 2 75 2 62 0 30 0 19 0	Year Player 1988 Kitrick Taylor	No. 29 29 38 27 35 27 35 27 26 29 29 23 27 31 29 29 23 27 32 27 32 33 32	Yds. A 187 151 180 150 398 247 192 540 116 383 264 627 208 235 390 472 232 276 240 222 94 160 322 410	6.4 1 7.9 1 7.2 3 6.8 1 10.5 8 9.1 3 7.1 4 10.6 8 10.9 8 12.3 8 8.0 2 7.3 2 13.4 9 10.1 4 6.6 5 8.9 6 6.9 2 8.5 3 7.6 1 8.3 3 12.8 3	16 0 19 0 37 0 18 0 38 2 38 1 38 1 24 0 38 2 1 37 0 26 0 27 0 28 2 48 0 29 2 29 2 40 0 51 0 51 0 52 0 61 1 61 0 61 0 61 0 61 0 61 0 61 0 61
1960 1961 1962 1963 1964 1965 1966 1967 1970 1971 1972 1973 1974 1975 1976 1977 1978 1979 1980 1981 1982 1983 1984	Abner Haynes Abner Haynes Frank Jackson Frank Jackson Willie Mitchell Willie Mitchell Mike Garrett Noland Smith Noland Smith Ed Podolak Ed Podolak Larry Marshall Larry Marshall Ed Podolak Charlie Thomas Larry Brunson Gary Green Eddie Payton J.T. Smith J.T. Smith Anthony Hancock J.T. Smith	. 14 21 . 19 19 . 11 11 . 11 9 . 18 16 . 19 24 . 17 13 . 26 21 . 18 27 9 10 . 23 31 . 13 8 . 18 10 . 29 18 . 15 13 . 12 11 . 31 38 . 14 11 . 32 36 . 58 61 . 40 58 . 50 52 . 12 10 . 26 21 . 39 33	5 15.4 6 10.3 7 10.6 5 8.6 7 9.3 2 12.7 9 8.2 2 8.2 0 15.0 7 11.9 1 13.5 4 6.5 3 5.7 0 6.2 4 8.9 2 9.3 7 12.5 5 8.2 4 11.4 2 10.6 1 14.5 8 10.6 3 8.6 0 8.1 2 8.5	46 0 44 0 29 0 17 0 36 0 71 1 79 1 59 0 80 1 80 0 60 0 23 0 23 0 29 0 31 0 54 0 48 0 18 0 39 0 88 2 75 2 62 0 30 0 19 0 27 0	Year Player 1988 Kitrick Taylor 1989 Pete Mandley 1990 Naz Worthen 1991 Troy Stradford 1992 Dale Carter 1993 Dale Carter 1994 Danan Hughes 1995 Tamarick Vanover 1996 Tamarick Vanover 1997 Tamarick Vanover 1998 Tamarick Vanover 2000 Kevin Lockett 2001 Dante Hall 2002 Dante Hall 2003 Dante Hall 2004 Dante Hall 2005 Dante Hall 2006 Dante Hall 2007 Eddie Drummond 2008 Kevin Robinson 2009 Bobby Wade 2010 Javier Arenas	No. 29 29 38 27 35 37 35 27 36 29 29 23 27 31 29 32 33 34	Yds. A 187 151 180 150 398 247 192 540 116 383 264 627 208 235 390 472 232 276 240 222 94 160 322 410 297	6.4 1 7.9 1 7.2 3 6.8 1 10.5 8 9.1 3 7.1 4 10.6 8 10.9 8 12.3 8 8.0 2 7.3 2 13.4 9 16.3 9 16.3 9 16.4 1 16.6 5 8.9 66 6.9 2 8.5 3 7.6 1 8.3 3 12.8 3	16 0 19 0 37 0 18 0 38 2 38 1 38 1 24 0 38 2 1 37 0 26 0 27 0 28 2 40 0 29 2 29 2 40 0 20 1 20 0 20 1 20 0 20 0 20 0 20 0 2
1960 1961 1962 1963 1964 1965 1966 1967 1970 1971 1972 1973 1974 1975 1976 1977 1978 1979 1980 1981 1982 1983 1984 1985	Abner Haynes Abner Haynes Frank Jackson Frank Jackson Willie Mitchell Willie Mitchell Mike Garrett Noland Smith Noland Smith Ed Podolak Ed Podolak Larry Marshall Larry Marshall Ed Podolak Charlie Thomas Larry Brunson Gary Green Eddie Payton J.T. Smith J.T. Smith Anthony Hancock J.T. Smith J.T. Smith J.T. Smith J.T. Smith J.T. Smith	. 14 21 . 19 19 . 11 11 . 11 9 . 18 16 . 19 24 . 17 13 . 26 21 . 18 27 9 10 . 23 31 . 13 8 . 18 10 . 29 18 . 15 13 . 12 11 . 31 38 . 14 11 . 32 36 . 58 61 . 40 58 . 50 52 . 12 10 . 26 21 . 39 33 . 43 38	5 15.4 6 10.3 7 10.6 5 8.6 7 9.3 2 12.7 9 8.2 2 8.2 0 15.0 7 11.9 1 13.5 4 6.5 3 5.7 0 6.2 4 8.9 2 9.3 7 12.5 5 8.2 4 11.4 2 10.6 1 14.5 8 10.6 3 8.6 0 8.1 2 8.5 1 8.9	46 0 44 0 29 0 17 0 36 0 71 1 79 1 59 0 80 1 80 0 60 0 23 0 29 0 31 0 54 0 34 0 48 0 18 0 39 0 88 2 75 2 62 0 30 0 19 0 27 0 57 0	Year Player 1988 Kitrick Taylor	No. 29 29 38 27 35 27 35 27 26 29 29 23 27 31 29 29 23 27 32 27 35 27 35 27 35 27 35	Yds. A 187 151 180 150 398 247 192 540 116 383 264 627 208 235 390 472 232 276 240 222 94 160 322 410 297 686	6.4 1 7.9 1 7.2 3 6.8 1 10.5 8 9.1 3 7.1 4 10.6 8 10.9 8 12.3 8 8.0 2 7.3 2 13.4 9 10.1 4 6.6 5 8.9 6 6.9 2 8.5 3 7.6 1 8.3 3 12.8 3 8.7 2 11.8 8	16 0 19 0 37 0 18 0 38 2 38 0 43 0 43 0 38 1 24 0 38 2 1 37 0 38 2 26 0 26 0 29 3 2 2 46 0 52 0 00 1 1 22 0 33 0 18 0 36 0 37 0 27 0 9t 2
1960 1961 1962 1963 1964 1965 1966 1967 1970 1971 1972 1973 1974 1975 1976 1977 1978 1979 1980 1981 1982 1983 1984 1985 1986	Abner Haynes Abner Haynes Frank Jackson Frank Jackson Willie Mitchell Willie Mitchell Mike Garrett Noland Smith Noland Smith Ed Podolak Ed Podolak Larry Marshall Larry Marshall Ed Podolak Charlie Thomas Larry Brunson Gary Green Eddie Payton J.T. Smith J.T. Smith Anthony Hancock J.T. Smith	. 14 21 . 19 19 . 11 11 . 11 9 . 18 16 . 19 24 . 17 13 . 26 21 . 18 27 9 10 . 23 31 . 13 8 . 18 10 . 29 18 . 15 13 . 12 11 . 31 38 . 14 11 . 32 36 . 58 61 . 40 58 . 50 52 . 12 10 . 26 21 . 39 33 . 43 38 . 29 24	5 15.4 6 10.3 7 10.6 5 8.6 7 9.3 2 12.7 9 8.2 2 8.2 0 15.0 7 11.9 1 13.5 4 6.5 3 5.7 0 6.2 4 8.9 2 9.3 7 12.5 5 8.2 4 11.4 2 10.6 1 14.5 8 10.6 3 8.6 0 8.1 2 8.5 1 8.9 5 8.4	46 0 44 0 29 0 17 0 36 0 71 1 79 1 59 0 80 1 80 0 60 0 23 0 29 0 31 0 54 0 34 0 48 0 18 0 39 0 88 2 75 2 62 0 30 0 19 0 27 0 57 0	Year Player 1988 Kitrick Taylor	No. 29 29 38 27 35 27 35 27 35 27 31 26 29 29 23 27 31 27 35 27 35 27 35 27 35 35 35 35 35 35 35 35 35 35 35 35 35 35 35 35 35 35	Yds. A 187 151 180 150 398 247 192 540 116 383 264 627 208 235 390 472 232 276 240 222 94 160 322 410 297 686 405 416 8	6.4 1 7.9 1 7.2 3 6.8 1 10.5 8 9.1 3 7.1 4 10.6 8 10.9 8 12.3 8 8.0 2 7.3 2 13.4 9 16.3 9 16.3 9 16.4 1 17.8 8 12.8 3 12.8 3 12.8 3 12.8 3 12.8 3 12.8 3 12.8 3 12.8 3	16 0 19 0 37 0 18 0 38 2 30 0 43 0 38 1 24 0 38 2 1 37 0 26 0 27 0 28 2 38 0 38 0 38 0 39 0 39 0 39 0 39 0 39 0 39 0 39 0 39

				KICK	OFF RETURNS					
Year	Player	No.	Yds. Avg.	LG T	D Year	· Player	No.	Yds.	Avg.	LG TD
1960	Abner Haynes	19	434 22.8	82	0 1987	* Paul Palmer	38	923	24.3	95 2
	Dave Grayson					Kenny Gamble				31 0
	Dave Grayson					Danny Copeland				36 0
	Dave Grayson					Todd McNair				23 0
	Dave Grayson					Harvey Williams				76 0
	Bert Coan					Harvey Williams				37 0
1966	Emmitt Thomas	29	673 23.2	63	0 1993	Danan Hughes	14	266	19.0	30 0
1967	Noland Smith	41	1148 28.0	106	1 1994	Ron Dickerson	21	472	22.5	62 0
1968	Noland Smith	23	549 23.9	37	0 1995	Tamarick Vanover	43	1095	25.5	99 2
1969	Warren McVea	13	318 24.5	40	0 1996	*Tamarick Vanover	33	854	25.9	97 1
1970	Robert Holmes	19	535 28.2	48	0 1997	Tamarick Vanover	51	1308	25.6	94 1
1971	Kerry Reardon	12	308 25.7	41	0 1998	Tamarick Vanover	41	956	23.3	62 0
	Larry Marshall				0 1999	Tamarick Vanover	44	886	20.1	29 0
	Larry Marshall					Michael Cloud				38 0
	Bill Thomas					Dante Hall				71 0
	Reggie Craig					Dante Hall				
	Lawrence Williams					* Dante Hall				
	Ted McKnight					Dante Hall				97 2
1978	Eddie Payton	30	775 25.8	66	0 2005	Dante Hall	65	1560	24.0	96 1
	Horace Belton				0 2006	Dante Hall	53	1207	22.8	60 0
1980	Carlos Carson	40	917 22.9	47	0 2007	Eddie Drummond	37	785	21.2	39 0
1981	James Murphy	20	457 22.9	46	0 2008	Dantrell Savage	26	633	24.3	59 0
1982	Anthony Hancock	27	609 22.6	68	0 2009	Jamaal Charles	36	925	25.7	97 1
	Theotis Brown				0 2010	Dexter McCluster	26	527	20.3	36 0
	J.T. Smith					Dexter McCluster				35 0
	Boyce Green					Shaun Draughn				41 0
	Jeff Smith					Quintin Demps				
1905	Jen 3mm	55	054 15.0	39		•				
						Knile Davis				
						Knile Davis				
						NYCOL HIII	14			VAT I
					2016	Tyreek Hill		304	27.4	001 1
Vasu	Diamar	DA.	T	LEA	DING SCORER					
Year	Player TD	PA ⁻		Point	ts Year	Player	TD I	PAT	FG	Points
1960	Jack Spikes 5	3	4 13	10	ts Year	Player Nick Lowery	TD I	PAT 23	FG 27	Points 104
1960 1961	Jack Spikes 5 Jack Spikes 5	34 10	4 13 0 4	10	ts Year 03 1988 54 1989	Player Nick Lowery	TD I 0 0	PAT 23 34	FG 27 24	Points 104 106
1960 1961 1962	Jack Spikes	34 10	4 13	10	ts Year 03 1988 54 1989 14 1990	Player Nick Lowery Nick Lowery*	TD I 0 0 0	PAT 23	FG 27 24 34	Points 104
1960 1961	Jack Spikes 5 Jack Spikes 5	34 10	4 13 0 4 0 0	10 5 11	ts Year 03 1988 54 1989	Player Nick Lowery Nick Lowery*	TD I 0 0 0	PAT 23 34	FG 27 24	Points 104 106
1960 1961 1962	Jack Spikes	34 10	4 13 0 4 0 0 # 0	10 5 11	ts Year 03 1988 54 1989 14 1990	Player Nick Lowery Nick Lowery Nick Lowery Nick Lowery	TD I 0 0 0 0	PAT 23 34 37	FG 27 24 34	Points 104 106 139
1960 1961 1962 1963	Jack Spikes 5 Jack Spikes 5 Abner Haynes 19 Chris Burford 9	34 10 (1	4 13 0 4 0 0 # 0 6 8	10 5 11 5	ts Year 03 1988 54 1989 14 1990 56 1991	Player Nick Lowery Nick Lowery Nick Lowery Nick Lowery Nick Lowery	TD I 0 0 0 0 0	23 34 37 35	FG 27 24 34 25	Points 104 106 139 110
1960 1961 1962 1963 1964	Jack Spikes 5 Jack Spikes 5 Abner Haynes 19 Chris Burford 9 Tommy Brooker 0	34 1) (1; 4)	4 13 0 4 0 0 # 0 6 8 7 13	10 5 11 5	ts Year 1988 54 1989 14 1990 56 1991 70 1992	Player Nick Lowery Nick Lowery Nick Lowery Nick Lowery Nick Lowery Nick Lowery	TD I 0 0 0 0 0 0 0	23 34 37 35 39	FG 27 24 34 25 22	Points 104 106 139 110 105
1960 1961 1962 1963 1964 1965 1966	Jack Spikes 5 Jack Spikes 5 Abner Haynes 19 Chris Burford 9 Tommy Brooker 0 Tommy Brooker 0 Mike Mercer 0	34 10 17 40 3	4 13 0 4 0 0 # 0 6 8 7 13 5 20	10 5 11 5 7	ts Year 1988 54 1989 14 1990 56 1991 70 1992 76 1993 93 1994	Player Nick Lowery Lin Elliott	TD I 0 0 0 0 0 0 0 0	23 34 37 35 39 37	FG 27 24 34 25 22 23	Points 104 106 139 110 105 106 105
1960 1961 1962 1963 1964 1965 1966	Jack Spikes 5 Jack Spikes 5 Abner Haynes 19 Chris Burford 9 Tommy Brooker 0 Tommy Brooker 0 Mike Mercer 0 Jan Stenerud 0	34 10 17 40 3 31 41	4 13 0 4 0 0 # 0 6 8 7 13 5 20 5 21	10 5 11 5 7 7	ts Year 1988 54 1989 14 1990 166 1991 70 1992 76 1993 1994 08 1995	Player Nick Lowery Nick Lowery Nick Lowery Nick Lowery Nick Lowery Nick Lowery Lin Elliott Lin Elliott	TD I 0 0 0 0 0 0 0 0 0 0	23 34 37 35 39 37 30 34	FG 27 24 34 25 22 23 25 24	Points 104 106 139 110 105 106 105 106
1960 1961 1962 1963 1964 1965 1966 1967 1968	Jack Spikes 5 Jack Spikes 5 Abner Haynes 19 Chris Burford 9 Tommy Brooker 0 Tommy Brooker 0 Mike Mercer 0 Jan Stenerud 0 Jan Stenerud 0	34 10 14 44 33 44 35	4 13 0 4 0 0 # 0 6 8 7 13 5 20 5 21 9 30	10 5 7 7 9 10	ts Year 1988 54 1989 14 1990 56 1991 70 1992 76 1993 1994 1895 29 1996	Player Nick Lowery Nick Lowery Nick Lowery Nick Lowery Nick Lowery Nick Lowery Lin Elliott Lin Elliott Pete Stoyanovich	TD I 0 0 0 0 0 0 0 0 0 0 0	23 34 37 35 39 37 30 34	FG 27 24 34 25 22 23 25 24 17	Points 104 106 139 110 105 106 105 106 85
1960 1961 1962 1963 1964 1965 1966 1967 1968 1969	Jack Spikes 5 Jack Spikes 5 Abner Haynes 19 Chris Burford 9 Tommy Brooker 0 Tommy Brooker 0 Mike Mercer 0 Jan Stenerud 0 Jan Stenerud 0 Jan Stenerud 0 Jan Stenerud 0	34 10 14 44 3 33 44 33	4 13 0 4 0 0 # 0 6 8 7 13 5 20 5 21 9 30 8 27	10 5 11 5 7 7 9 10 12	ts Year 1988 54 1989 14 1990 56 1991 70 1992 76 1993 1994 1995 29 1996 19 1997	Player Nick Lowery Nick Lowery Nick Lowery Nick Lowery Nick Lowery Nick Lowery Lin Elliott Lin Elliott Pete Stoyanovich Pete Stoyanovich	TD I 0 0 0 0 0 0 0 0 0 0 0 0	PAT 23 34 37 35 39 37 30 34 34 35	FG 27 24 34 25 22 23 25 24 17 26	Points 104 106 139 110 105 106 105 106 85 113
1960 1961 1962 1963 1964 1965 1966 1967 1968 1969	Jack Spikes 5 Jack Spikes 5 Abner Haynes 19 Chris Burford 9 Tommy Brooker 0 Tommy Brooker 0 Mike Mercer 0 Jan Stenerud 0	34 10 14 40 33 41 33 34 20	4 13 0 4 0 0 # 0 6 8 7 13 5 20 5 21 9 30 8 27 6 30	10 5 11 5 7 9 10 12 11	ts Year 1988 54 1989 14 1990 56 1991 70 1992 76 1993 1994 1995 29 1996 19 1997 16 1998	Player Nick Lowery Nick Lowery Nick Lowery Nick Lowery Nick Lowery Nick Lowery Lin Elliott Pete Stoyanovich Pete Stoyanovich Pete Stoyanovich	TD I 0 0 0 0 0 0 0 0 0 0 0 0 0	PAT 23 34 37 35 39 37 30 34 34 35 34	FG 27 24 34 25 22 23 25 24 17 26 27	Points 104 106 139 110 105 106 105 106 85 113 115
1960 1961 1962 1963 1964 1965 1966 1967 1968 1969 1970	Jack Spikes 5 Jack Spikes 5 Abner Haynes 19 Chris Burford 9 Tommy Brooker 0 Tommy Brooker 0 Mike Mercer 0 Jan Stenerud 0	34 14 44 33 34 35 36 36 36 37 37 38	4 13 0 4 0 0 # 0 6 8 7 13 5 20 5 21 9 30 8 27 6 30 2 26	10 5 11 5 7 9 10 12 11	ts Year 1988 54 1989 14 1990 56 1991 70 1992 76 1993 1994 08 1995 1996 19 1997 16 1998 10999	Player Nick Lowery Nick Lowery Nick Lowery Nick Lowery Nick Lowery Lin Elliott Pete Stoyanovich Pete Stoyanovich Pete Stoyanovich Pete Stoyanovich Pete Stoyanovich	TD I 0 0 0 0 0 0 0 0 0 0 0 0 0 0	PAT 23 34 37 35 39 37 30 34 34 35 34	FG 27 24 34 25 22 23 25 24 17 26 27 21	Points
1960 1961 1962 1963 1964 1965 1966 1967 1968 1969 1970 1971	Jack Spikes 5 Jack Spikes 5 Abner Haynes 19 Chris Burford 9 Tommy Brooker 0 Tommy Brooker 0 Mike Mercer 0 Jan Stenerud 0	34 14 33 34 36 36 36 37 37 38 38 38 38 38 38	4 13 0 4 0 0 # 0 6 8 7 13 5 20 5 21 9 30 8 27 6 30 2 26 2 21	10 5 11 5 7 7 10 12 11 11	ts Year 1988 54 1989 14 1990 56 1991 70 1992 76 1993 1994 1995 1996 19 1997 16 1998 10 1999 95 2000	Player Nick Lowery Nick Lowery Nick Lowery Nick Lowery Nick Lowery Lin Elliott Lin Elliott Pete Stoyanovich Pete Stoyanovich Pete Stoyanovich Pete Stoyanovich Todd Peterson	TD I 0 0 0 0 0 0 0 0 0 0 0 0 0 0	23 34 37 35 39 37 30 34 34 35 34 45	FG 27 24 34 25 22 23 25 24 17 26 27 21 15	Points
1960 1961 1962 1963 1964 1965 1966 1967 1968 1969 1970 1971 1972	Jack Spikes 5 Jack Spikes 5 Abner Haynes 19 Chris Burford 9 Tommy Brooker 0 Mike Mercer 0 Jan Stenerud 0	3. 10 14 44 33 44 33 33 20 33 33	4 13 0 4 0 0 # 0 6 8 7 13 5 20 5 21 9 30 8 27 6 30 2 26 2 21 1 24	10 5 7 7 9 10 12 11 13	ts Year 1988 54 1989 14 1990 56 1991 70 1992 76 1993 1994 08 1995 1996 19 1997 16 1998 10 1999 95 2000	Player Nick Lowery Nick Lowery Nick Lowery Nick Lowery Nick Lowery Lin Elliott Lin Elliott Pete Stoyanovich Pete Stoyanovich Pete Stoyanovich Todd Peterson Todd Peterson	TD I 0 0 0 0 0 0 0 0 0 0 0 0 0 0 0	23 34 37 35 39 37 30 34 34 35 34 45 25	FG 27 24 34 25 22 23 25 24 17 26 27 21 15 27	Points
1960 1961 1962 1963 1964 1965 1966 1967 1968 1970 1971 1972 1973 1974	Jack Spikes 5 Jack Spikes 5 Abner Haynes 19 Chris Burford 9 Tommy Brooker 0 Mike Mercer 0 Jan Stenerud 0	3. 10 14 44 33 44 33 32 33 32 26	4 13 0 4 0 0 # 0 6 8 7 13 5 20 5 21 9 30 8 27 6 30 2 26 2 21 1 24 4 17	10 5 7 7 9 10 12 11 13	ts Year 1988 54 1989 14 1990 56 1991 70 1992 76 1993 93 1994 08 1995 19 1997 16 1998 10 1999 95 2000 93 2001 75 2002	Player Nick Lowery Nick Lowery Nick Lowery Nick Lowery Nick Lowery Lin Elliott Lin Elliott Pete Stoyanovich Pete Stoyanovich Pete Stoyanovich Todd Peterson Todd Peterson Priest Holmes	TD I 0 0 0 0 0 0 0 0 0 0 0 0 0 0 0 0 0 0	PAT 23 34 37 35 39 37 30 34 34 35 34 45 25 27 0	FG 27 24 34 25 22 23 25 24 17 26 27 21 15 27 0	Points
1960 1961 1962 1963 1964 1965 1966 1967 1968 1969 1970 1971 1972 1973	Jack Spikes 5 Jack Spikes 5 Abner Haynes 19 Chris Burford 9 Tommy Brooker 0 Mike Mercer 0 Jan Stenerud 0	3. 10 14 44 33 44 33 33 20 33 33	4 13 0 4 0 0 # 0 6 8 7 13 5 20 5 21 9 30 8 27 6 30 2 26 2 21 1 24 4 17	10 5 7 7 9 10 12 11 13	ts Year 1988 54 1989 14 1990 56 1991 70 1992 76 1993 1994 08 1995 1996 19 1997 16 1998 10 1999 95 2000	Player Nick Lowery Nick Lowery Nick Lowery Nick Lowery Nick Lowery Nick Lowery Lin Elliott Lin Elliott Pete Stoyanovich Pete Stoyanovich Pete Stoyanovich Todd Peterson Todd Peterson Priest Holmes Priest Holmes	TD I 0	23 34 37 35 39 37 30 34 34 35 34 45 25	FG 27 24 34 25 22 23 25 24 17 26 27 21 15 27	Points
1960 1961 1962 1963 1964 1965 1966 1967 1968 1970 1971 1972 1973 1974	Jack Spikes 5 Jack Spikes 5 Abner Haynes 19 Chris Burford 9 Tommy Brooker 0 Mike Mercer 0 Jan Stenerud 0	3. 10 14 44 33 44 33 32 33 32 26	4 13 0 4 0 0 # 0 6 8 7 13 5 20 5 21 9 30 8 27 6 30 2 26 2 21 1 24 4 17 0 22	10 5 7 7 10 12 11 11 12 9	ts Year 1988 54 1989 14 1990 56 1991 70 1992 76 1993 93 1994 08 1995 19 1997 16 1998 10 1999 95 2000 93 2001 75 2002	Player Nick Lowery Nick Lowery Nick Lowery Nick Lowery Nick Lowery Nick Lowery Lin Elliott Lin Elliott Pete Stoyanovich Pete Stoyanovich Pete Stoyanovich Todd Peterson Todd Peterson Priest Holmes Priest Holmes	TD I 0	PAT 23 34 37 35 39 37 30 34 34 35 34 45 25 27 0	FG 27 24 34 25 22 23 25 24 17 26 27 21 15 27 0	Points
1960 1961 1962 1963 1964 1965 1966 1967 1968 1970 1971 1972 1973 1974 1975	Jack Spikes 5 Jack Spikes 5 Abner Haynes 19 Chris Burford 9 Tommy Brooker 0 Mike Mercer 0 Jan Stenerud 0	34 14 44 33 44 36 20 33 22 24 36	4 13 0 4 0 0 # 0 6 8 7 13 5 20 5 21 9 30 8 27 6 30 2 26 2 21 1 24 4 17 0 22 7 21	10 5 7 7 10 12 11 11 12 9	ts Year 1988 54 1989 14 1990 56 1991 70 1992 76 1993 93 1994 08 1995 19 1997 16 1998 10 1999 95 2000 93 2001 75 2002	Player Nick Lowery Nick Lowery Nick Lowery Nick Lowery Nick Lowery Nick Lowery Lin Elliott Lin Elliott Pete Stoyanovich Pete Stoyanovich Pete Stoyanovich Todd Peterson Todd Peterson Priest Holmes Lawrence Tynes	TD I 0	23 34 37 35 39 37 30 34 34 45 25 27 0	FG 27 24 34 25 22 23 25 24 17 26 27 21 15 27 0 0	Points
1960 1961 1962 1963 1964 1965 1966 1967 1968 1970 1971 1972 1973 1974 1975 1976	Jack Spikes 5 Jack Spikes 5 Abner Haynes 19 Chris Burford 9 Tommy Brooker 0 Tommy Brooker 0 Mike Mercer 0 Jan Stenerud 0 Jan Stenerud 0	3.4 1.4 3.3 4.3 3.3 2.0 3.3 2.2 2.4 3.3	4 13 0 4 0 0 0 # 0 6 8 7 13 5 20 5 21 9 30 8 27 6 30 2 26 2 21 1 24 4 17 0 22 7 21 7 8	10 5 7 7 10 12 11 11 12 9 9	ts Year 1988 54 1989 14 1990 56 1991 70 1992 76 1993 93 1994 08 1995 19 1997 16 1998 10 1999 95 2000 93 2001 75 2002 96 2003	Player Nick Lowery Nick Lowery Nick Lowery Nick Lowery Nick Lowery Nick Lowery Lin Elliott Lin Elliott Pete Stoyanovich Pete Stoyanovich Pete Stoyanovich Todd Peterson Todd Peterson Priest Holmes Lawrence Tynes Larry Johnson	TD I 0 24 27 0 21	23 34 37 35 39 37 30 34 34 45 25 27 0 0 58	FG 27 24 34 25 22 23 25 24 17 26 27 21 15 27 0 0 17	Points
1960 1961 1962 1963 1964 1965 1966 1967 1970 1971 1972 1973 1974 1975 1976	Jack Spikes 5 Jack Spikes 5 Abner Haynes 19 Chris Burford 9 Tommy Brooker 0 Tommy Brooker 0 Mike Mercer 0 Jan Stenerud 0 Jan Stenerud 0	3.4 1.4 3.3 4.3 3.3 3.3 2.0 3.3 2.2 3.3 2.2 2.2	4 13 0 4 0 0 0 0 # 0 6 8 7 13 5 20 5 21 9 30 8 27 6 30 2 26 2 21 1 24 4 17 0 22 7 21 7 8 5 20	10 5 7 7 10 12 13 13 13 9 9	ts Year 1988 54 1989 14 1990 56 1991 70 1992 76 1993 93 1994 08 1995 1996 19 1997 16 1998 10 1999 51 2000 93 2001 75 2002 96 2003 90 2004 51 2005	Player Nick Lowery Nick Lowery Nick Lowery Nick Lowery Nick Lowery Nick Lowery Lin Elliott Lin Elliott Pete Stoyanovich Pete Stoyanovich Pete Stoyanovich Todd Peterson Todd Peterson Priest Holmes Lawrence Tynes Larry Johnson Larry Johnson	TD I 0 1	23 34 37 35 39 37 30 34 35 34 45 25 27 0 0 58 0	FG 27 24 34 25 22 23 25 24 17 26 27 21 15 27 0 0 17 0	Points
1960 1961 1962 1963 1964 1965 1966 1967 1970 1971 1972 1973 1974 1975 1976 1977 1978	Jack Spikes 5 Jack Spikes 5 Abner Haynes 19 Chris Burford 9 Tommy Brooker 0 Tommy Brooker 0 Mike Mercer 0 Jan Stenerud 0	3.4 1.4 3.3 3.3 3.3 3.3 2.0 3.3 2.2 2.4 2.2 2.2 2.2	4 13 0 4 0 0 0 0 # 0 6 8 7 13 5 20 5 21 9 30 8 27 6 30 2 26 2 21 1 24 4 17 0 22 7 21 7 8 5 20 3 12	10 5 7 7 9 10 12 13 13 13 9 9	ts Year 1988 54 1989 14 1990 56 1991 70 1992 76 1993 93 1994 98 1995 29 1996 19 1997 16 1998 10 1999 95 2000 93 2001 75 2002 2003 90 2004 51 2005 85 2006	Player Nick Lowery Nick Lowery Nick Lowery Nick Lowery Nick Lowery Nick Lowery Lin Elliott Lin Elliott Pete Stoyanovich Lary Johnson Larry Johnson Dave Rayner	TD I 0 1 1 1 1 1 1	23 34 37 35 39 37 30 34 34 45 25 27 0 0 58 0 0	FG 27 24 34 25 22 23 25 24 17 26 27 21 15 27 0 0 17 0 0 15	Points
1960 1961 1962 1963 1964 1965 1966 1969 1970 1971 1972 1973 1974 1975 1976 1977 1978	Jack Spikes 5 Jack Spikes 5 Abner Haynes 19 Chris Burford 9 Tommy Brooker 0 Tommy Brooker 0 Mike Mercer 0 Jan Stenerud 0<	3.4 1.4 3.3 4.3 3.3 3.3 2.0 3.3 2.2 2.4 2.2 2.3	4 13 0 4 0 0 0 0 # 0 66 8 7 13 5 20 5 21 9 30 8 27 6 30 2 26 2 21 1 24 4 17 7 21 7 21 7 8 5 20 3 12 7 20	10 5 7 7 9 10 12 13 13 13 9 9 9	ts Year 1988 54 1989 14 1990 56 1991 70 1992 76 1993 1994 08 1995 29 1996 19 1997 16 1998 10 1999 95 2000 93 2001 75 2002 2003 90 2004 51 2005 85 2006 64 2007 97 2008	Player Nick Lowery Nick Lowery Nick Lowery Nick Lowery Nick Lowery Nick Lowery Lin Elliott Lin Elliott Pete Stoyanovich Lary Johnson Larry Johnson Dave Rayner Tony Gonzalez	TD I 0 0 0 0 0 0 0 0 0 0 0 0 0 0 0 0 0 10 11	23 34 37 35 39 37 30 34 35 34 45 25 27 0 0 58 0 0	FG 27 24 34 25 22 23 25 24 17 26 27 21 15 27 0 0 17 0 0 15 0	Points
1960 1961 1962 1963 1964 1965 1966 1967 1970 1971 1972 1973 1974 1975 1976 1977 1978 1979 1980 1981	Jack Spikes 5 Jack Spikes 5 Abner Haynes 19 Chris Burford 9 Tommy Brooker 0 Tommy Brooker 0 Mike Mercer 0 Jan Stenerud 0<	3.4 1.4 3.3 3.3 3.3 2.0 3.3 2.2 2.4 3.3 2.2 2.3 3.3 3.3 3.3 3.3	4 13 0 4 0 0 0 0 # 0 66 8 7 13 5 20 5 21 9 30 8 27 66 30 2 26 2 21 1 24 4 17 7 21 7 21 7 8 5 20 3 12 7 20 7 21	10 5 7 7 10 12 13 13 13 9 9 9 9 9	ts Year 1988 54 1989 14 1990 56 1991 70 1992 76 1993 93 1994 98 1995 29 1996 19 1997 16 1998 10 1999 95 2000 93 2001 75 2002 96 2003 90 2004 51 2005 85 2006 64 2007 97 2008	Player Nick Lowery Nick Lowery Nick Lowery Nick Lowery Nick Lowery Nick Lowery Lin Elliott Lin Elliott Pete Stoyanovich Lary Johnson Larry Johnson Dave Rayner Tony Gonzalez Ryan Succop	TD I 0 10 10 0	23 34 37 35 39 37 30 34 34 45 25 27 0 0 58 0 0 14 0 29	FG 27 24 34 25 22 23 25 24 17 26 27 21 15 27 0 0 17 0 0 15 0 25	Points
1960 1961 1962 1963 1964 1965 1966 1967 1970 1971 1972 1973 1974 1975 1976 1977 1978 1979 1980 1981	Jack Spikes 5 Jack Spikes 5 Abner Haynes 19 Chris Burford 9 Tommy Brooker 0 Tommy Brooker 0 Mike Mercer 0 Jan Stenerud 0<	3.4 1.4 3.3 3.3 3.3 3.3 2.0 2.0 2.0 2.0 2.0 3.3 3.3 3.3 3.3 3.3 3.3 3.3 3.3 3.3 3	4 13 0 4 0 0 0 0 # 0 66 8 7 13 5 20 5 21 9 30 8 27 66 30 2 26 2 21 1 24 4 17 0 22 7 21 7 8 5 20 3 12 7 20 7 21 7 8 7 20 7 21 7 20 7 21 7 20 7 21 7 20 7 21 7 20 7 21 7 20 7 20 7 20 7 20 7 20 7 20 7 20 7 20	10 5 7 7 9 10 12 13 13 13 9 9 9 9 9	ts Year 1988 54 1989 14 1990 56 1991 70 1992 76 1993 1994 08 1995 29 1996 19 1997 16 1998 10 1999 95 2000 93 2001 75 2002 2003 90 2004 51 2005 85 2006 64 2007 97 2008	Player Nick Lowery Lin Elliott Lin Elliott Pete Stoyanovich Lary Johnson Larry Johnson Dave Rayner Tony Gonzalez Ryan Succop Ryan Succop	TD I 0 0 0 0 0 0 0 0 0 0 0 0 0 0 10 10 10 10 0 10 0	23 34 37 35 39 37 30 34 35 34 45 25 27 0 0 58 0 0 14 0 29 42	FG 27 24 34 25 22 23 25 24 17 26 27 21 15 27 0 0 17 0 0 15 0 25 20	Points
1960 1961 1962 1963 1964 1965 1966 1967 1970 1971 1972 1973 1974 1975 1976 1977 1978 1979 1980 1981 1982 1983	Jack Spikes 5 Jack Spikes 5 Abner Haynes 19 Chris Burford 9 Tommy Brooker 0 Tommy Brooker 0 Mike Mercer 0 Jan Stenerud 0<	34 44 33 34 33 34 36 20 24 30 22 24 31 44	4 13 0 4 0 0 0 0 # 0 66 8 7 13 5 20 5 21 9 30 8 27 66 30 2 26 2 21 1 24 4 17 7 21 7 21 7 8 5 20 3 12 7 20 7 21 7 20 7 20 7 20 7 20 7 20 7 20 7 20 7 20	10 5 7 7 9 10 12 13 13 13 9 9 9 9 9 9 9 9 9 9 9 9 9 9 9	ts Year 1988 54 1989 14 1990 56 1991 70 1992 76 1993 1994 08 1995 29 1996 19 1997 16 1998 10 1999 95 2000 93 2001 75 2002 96 2003 90 2004 51 2005 85 2006 64 2007 97 2008 15 2009 74 2010	Player Nick Lowery Lin Elliott Lin Elliott Pete Stoyanovich Larty Johnson Larry Johnson Dave Rayner Tony Gonzalez Ryan Succop Ryan Succop Ryan Succop	TD I 0 0 0 0 0 0 0 0 0 0 0 0 0 10 11 19 0 10 0 10 0 0	23 34 37 35 39 37 30 34 35 34 45 25 27 0 0 58 0 0 14 0 29 42 20	FG 27 24 34 25 22 23 25 24 17 26 27 21 15 27 0 0 17 0 0 15 0 25 20 24	Points
1960 1961 1962 1963 1964 1965 1966 1967 1970 1971 1972 1973 1974 1975 1976 1977 1978 1979 1980 1981 1982 1983 1984	Jack Spikes 5 Jack Spikes 5 Abner Haynes 19 Chris Burford 9 Tommy Brooker 0 Mike Mercer 0 Jan Stenerud 0	34 44 33 34 33 34 20 24 30 22 25 21 33 31 44 33	4 13 0 4 0 0 0 0 # 0 66 8 7 13 5 20 5 21 9 30 8 27 66 30 2 26 2 21 1 24 4 17 0 22 7 21 7 8 5 20 3 12 7 20 7 26 7 19 4 24 5 23	10 5 7 7 10 12 13 13 13 13 13 14 15 15 16 17 17 18 18 18 18 19 19 19 19 19 19 19 19 19 19 19 19 19	ts Year 1988 54 1989 14 1990 56 1991 70 1992 76 1993 1994 08 1995 29 1996 19 1997 16 1998 10 1999 95 2000 93 2001 75 2002 2004 51 2005 85 2006 64 2007 2008 15 2009 74 2010 16 2011	Player Nick Lowery Lin Elliott Lin Elliott Pete Stoyanovich Larty Johnson Larry Johnson Dave Rayner Tony Gonzalez Ryan Succop Ryan Succop Ryan Succop	TD I 0 0 0 0 0 0 0 0 0 0 0 0 0 10 19 0 10 0 0 10 0 0 0	23 34 37 35 39 37 30 34 35 34 45 25 27 0 0 58 0 0 14 0 29 42 20 17	FG 27 24 34 25 22 23 25 24 17 26 27 21 15 27 0 0 17 0 0 15 0 25 20 24 28	Points
1960 1961 1962 1963 1964 1965 1966 1967 1970 1971 1972 1973 1974 1975 1976 1977 1978 1979 1980 1981 1982 1983 1984 1985	Jack Spikes 5 Jack Spikes 5 Abner Haynes 19 Chris Burford 9 Tommy Brooker 0 Mike Mercer 0 Jan Stenerud 0	34 44 33 34 33 34 36 20 24 30 22 25 21 33 31 44 33 33	4 13 0 4 0 0 0 0 # 0 66 8 7 13 5 20 5 21 9 30 8 27 66 30 2 26 2 21 1 24 4 17 0 22 7 21 7 8 5 20 3 12 7 20 7 21 7 26 7 19 4 24 5 23 5 24	10 11 12 12 13 13 13 14 15 16 17 17 17 18 18 18 18 18 18 18 18 18 18 18 18 18	ts Year 1988 54 1989 14 1990 56 1991 70 1992 76 1993 1994 08 1995 29 1996 19 1997 16 1998 10 1998 10 1998 2000 2001 75 2002 2003 2004 51 2005 85 2006 64 2007 77 2008 15 2009 74 2010 16 2011 04 2012	Player Nick Lowery Lin Elliott Lin Elliott Pete Stoyanovich Larty Johnson Larry Johnson Larry Johnson Dave Rayner Tony Gonzalez Ryan Succop	TD I 0 0 0 0 0 0 0 0 0 0 0 0 0 0 10 10 0	23 34 37 35 39 37 30 34 45 25 27 0 0 58 0 0 14 0 29 42 20 17 52	FG 27 24 34 25 22 23 25 24 17 26 27 21 15 27 0 0 15 0 25 20 24 28 22	Points
1960 1961 1962 1963 1964 1965 1966 1967 1970 1971 1972 1973 1974 1975 1976 1977 1980 1981 1982 1983 1984 1985 1986	Jack Spikes 5 Jack Spikes 5 Abner Haynes 19 Chris Burford 9 Tommy Brooker 0 Mike Mercer 0 Jan Stenerud 0	34 14 44 33 34 34 35 20 24 30 22 25 25 31 44 33 44 34	4 13 0 4 0 0 # 0 6 8 7 13 5 20 5 21 9 30 8 27 6 30 2 26 2 21 1 24 4 17 0 22 7 21 7 8 5 20 3 12 7 20 7 26 7 19 4 24 5 23 5 24 3 19	10 11 12 12 13 13 13 14 15 16 16 16 16 16 16 16 16 16 16 16 16 16	ts Year 1988 54 1989 14 1990 56 1991 70 1992 76 1993 1994 08 1995 29 1996 19 1997 16 1998 10 1999 95 2000 93 2001 75 2002 96 2003 90 2004 51 2005 85 2006 64 2007 97 2008 15 2009 74 2010 16 2011 04 2012 07 2013	Player Nick Lowery Lin Elliott Lin Elliott Pete Stoyanovich Larty Johnson Larry Johnson Larry Johnson Dave Rayner Tony Gonzalez Ryan Succop Ryan Succop Ryan Succop Ryan Succop Ryan Succop Cairo Santos	TD I 0 0 0 0 0 0 0 0 0 0 0 0 0 10 19 0 10 0 0 0 0 0 10 0	23 34 37 35 39 37 30 34 35 34 45 25 27 0 0 58 0 0 14 0 29 42 20 17 52	FG 27 24 34 25 22 23 25 24 17 26 27 21 15 27 0 0 15 0 25 20 24 28 22 5 11	Points
1960 1961 1962 1963 1964 1965 1966 1967 1970 1971 1972 1973 1974 1975 1976 1977 1978 1979 1980 1981 1982 1983 1984 1985	Jack Spikes 5 Jack Spikes 5 Abner Haynes 19 Chris Burford 9 Tommy Brooker 0 Mike Mercer 0 Jan Stenerud 0	34 44 33 34 33 34 36 20 24 30 22 25 21 33 31 44 33 33	4 13 0 4 0 0 0 # 0 66 8 7 13 5 20 5 21 9 30 8 27 6 30 2 26 2 21 1 24 4 17 0 22 7 21 7 8 5 20 3 12 7 20 7 26 7 19 4 24 5 23 5 24 3 19	10 11 12 12 13 13 13 14 15 16 16 16 16 16 16 16 16 16 16 16 16 16	ts Year 1988 54 1989 14 1990 56 1991 70 1992 76 1993 1994 08 1995 29 1996 19 1997 16 1998 10 1999 95 2000 93 2001 75 2002 96 2003 90 2004 51 2005 85 2006 64 2007 2008 15 2009 74 2010 16 2011 04 2012 07 2013 00 2014 33 2015	Player Nick Lowery Lin Elliott Lin Elliott Pete Stoyanovich Lary Johnson Larry Johnson Larry Johnson Dave Rayner Tony Gonzalez Ryan Succop Ryan Succop Ryan Succop Ryan Succop Ryan Succop Cairo Santos Cairo Santos	TD I 0 0 0 0 0 0 0 0 0 0 0 0 0 10 19 0 10 0 0 0 0 0 0 10 0	23 34 37 35 39 37 30 34 45 25 27 0 0 58 0 0 14 0 29 42 20 17 52 3	FG 27 24 34 25 22 23 25 24 17 26 27 21 15 27 0 0 15 0 25 20 24 28 22 5 14 5 14 5 14	Points
1960 1961 1962 1963 1964 1965 1966 1967 1970 1971 1972 1973 1974 1975 1976 1977 1980 1981 1982 1983 1984 1985 1986	Jack Spikes 5 Jack Spikes 5 Abner Haynes 19 Chris Burford 9 Tommy Brooker 0 Mike Mercer 0 Jan Stenerud 0	34 14 44 33 34 34 35 20 24 30 22 25 25 31 44 33 44 34	4 13 0 4 0 0 # 0 6 8 7 13 5 20 5 21 9 30 8 27 6 30 2 26 2 21 1 24 4 17 0 22 7 21 7 8 5 20 3 12 7 20 7 26 7 19 4 24 5 23 5 24 3 19	10 11 12 12 13 13 13 14 15 16 16 16 16 16 16 16 16 16 16 16 16 16	ts Year 1988 54 1989 14 1990 56 1991 70 1992 76 1993 1994 08 1995 29 1996 19 1997 16 1998 10 1999 95 2000 93 2001 75 2002 96 2003 90 2004 51 2005 85 2006 64 2007 97 2008 15 2009 74 2010 16 2011 04 2012 07 2013	Player Nick Lowery Lin Elliott Lin Elliott Pete Stoyanovich Lary Johnson Larry Johnson Larry Johnson Dave Rayner Tony Gonzalez Ryan Succop Ryan Succop Ryan Succop Ryan Succop Ryan Succop Cairo Santos Cairo Santos	TD I 0 0 0 0 0 0 0 0 0 0 0 0 0 10 19 0 10 0 0 0 0 0 0 10 0	23 34 37 35 39 37 30 34 45 25 27 0 0 58 0 0 14 0 29 42 20 17 52 3	FG 27 24 34 25 22 23 25 24 17 26 27 21 15 27 0 0 15 0 25 20 24 28 22 5 11	Points

			LEADING NON	-KICK SCORER				
•	Rec TD		Points	Year Player	Rush TD	Rec F		Points
1960 Abner Haynes9	3	0	72	1989 Christian Okoye	12	0	0	72
1961 Abner Haynes 9	3	1	78	1990 Christian Okoye	7	0	0	42
1962 Abner Haynes 13	6	0	114	1991 Christian Okoye	9	0	0	54
1963 Chris Burford	9	0	56#	1992 Christian Okoye	6	0	0	36
1964 Frank Jackson 0	9	0	54	1993* Marcus Allen	12	3	0	90
1965 Curtis McClinton 6	3	0	54	1994 Marcus Allen	7	0	0	44#
1966 Bert Coan 7	2	0	54	1995 Marcus Allen	5	0	0	30
Curtis McClinton 4	5	0	54	Steve Bono	5	0	0	30
1967 Otis Taylor 1	. 11	0	72	Willie Davis	0	5	0	30
1968 Robert Holmes 7	0	0	42	Tamarick Vanover	0	2	3	30
1969 Mike Garrett 6	2	0	48	1996 Marcus Allen	9	0	0	54
1970 Wendell Hayes 5	0	0	30	1997 Marcus Allen	11	0	0	66
1971 Ed Podolak 9	0	0	54	1998 Bam Morris	8	0	0	48
1972 Otis Taylor	6	0	36	1999 Tony Gonzalez	0	11	0	66
Ed Podolak 4	- 2	0	36	2000 Derrick Alexander		10	0	60
1973 Otis Taylor 0	4	0	24	2001 Priest Holmes	8	2	0	60
1974 Woody Green 3	1	0	24	2002* Priest Holmes	21	3	0	144
1975 Woody Green 5	1	0	36	2003* Priest Holmes	27	0	0	162
1976 Walter White	7	0	42	2004 Priest Holmes	15	0	0	90
1977 Ed Podolak 5	0	0	30	2005 Larry Johnson	21	1	0	126
Walter White (5	0	30	2006 Larry Johnson	17	2	0	114
1978 Arnold Morgado 7	0	0	42	2007 Dwayne Bowe	0	5	0	30
Tony Reed6	1	0	42	Tony Gonzalez	0	5	0	30
1979 Ted McKnight 8	0	0	48	2008 Tony Gonzalez	0	10	0	60
1980 Henry Marshall	6	0	36	2009 Jamaal Charles	7	1	1	56#
1981 Billy Jackson 10	1	0	66	2010 Dwayne Bowe	0	15	0	90
1982 Billy Jackson 3	0	0	18	2011 Dwayne Bowe	0	5	0	30
Henry Marshall 0	3	0	18	2012 Jamaal Charles	5	1	0	36
1983 Theotis Brown	2	0	60	2013 Jamaal Charles	12	7	0	114
1984 6 Players Tied	-	_	24	2014 Jamaal Charles	9	5	0	84
1985 Stephone Paige	10	0	60	2015 Jeremy Maclin	0	8 0	4	18
1986 Stephone Paige	11	0	66	2016 Tyreek Hill	3	6 0	5	4
1987 Carlos Carson	7	0	42					
1988 Stephone Paige	7	0	42					
#111								

#Includes two-point conversion

		(Con	piled Since 197	1)		
		OFFENSE	•		DEFENSE	
Year	Total	Rushing	Passing	Total	Rushing	Passing
1971	9	12	7	7	3	24
1972	17	16	18t	15	11	18
1973	20	19	19	7	9	4
1974	16	17	15	25	12	25
1975	15	15	12	25	25	20
1976	7	22	1	27	27	24
1977	16	20	12	28	28	14
1978	15	2	27	20	18	17
1979	27	13	28	12	6	22
1980	28	18†	27	18	21	10
1981	17	3	25	17	3	23
1982	25	21	21	10	19	10
1983	9	28	3	14	20	10
1984	17	27	7	24	16	23
1985	22	28	11	21	20	20
1986	28	27	21	8	11	12
1987	24	19	26	27	27	22
1988	22	22	16	10	28	1
1989	13	4	21	2	12	2
1990	7	10	9	16	12	17
1991	5	3	14	13	18	16
1992	25	23	20	5	15	2
1993	16	20	15	11	9	14
1994	5	11	7	12	16	10
1995	14	1	, 25	2	3	5
1996	22	4	26	18	13	22
1990 1997	14	5	24	11	13 7	16
1998	19	23	16	9	18	7
1998 1999	19	4	22	9 14	11	16
2000	8	25	5	18	17	20
2001	5	6	5	23	27	14
2002	4	3	11	32	24	31
2003	2	15	2	29	30	20
2004	1	5	4	31	12	32
2005	1	4	6	25	7	30
2006	16	9	22	16	18	18
2007	31	32	20	13	28	5
2008	24	16	20	31	30	28
2009	25	11	25	30	31	22
2010	12	1	30	14	14	17
2011	27	15	25	11	26	6
2012	24	5	32	20	27	12
2013	21	10	24t	24	22	25
2014	25	10	29	7	28	2
2015	27	6	30	7	8	9
2016	20	15	19	24	26	18

t-Tied for position

						OFFENSE Y	EAR-BY-YEAR						
	Total	First	Rush	Pass	Total	Total		Total	First	Rush	Pass	Total	Total
Year	Plays	Downs	Yards	Yards	Yards	Points	Year	Plays	Downs	Yards	Yards	Yards	Points
1960	918	255	1814	2831	4645	362	1988	1019	289	1713	3131	4844	254
1961	838	234	2183	2576	4759	334	1989	1017	304	2227	3038	5265	318
1962	840	259	2407	2455	4862	389	1990	975	280	1948	3267	5215	369
1963	872	250	1697	2651	4348	347	1991	1021	322	2217	3104	5321	322
1964	871	244	1839	2871	4710	366	1992	907	246	1532	2792	4324	348
1965	833	228	1736	2554	4290	322	1993	970	300	1655	3180	4835	328
1966	846	266	2274	2840	5114	448	1994	1098	322	1732	3960	5692	319
1967	872	251	2018	2472	4490	408	1995	1059	295	2222	3020	5242	358
1968	831	223	2227	2276	4503	371	1996	1045	312	2009	2890	4899	297
1969	899	258	2220	2387	4607	359	1997	1054	315	2171	2893	5064	375
1970	770	183	1858	1719	3577	272	1998	1012	289	1548	3260	4808	327
1971	836	240	1843	2347	4190	302	1999	1049	282	2082	3239	5321	390
1972	894	245	1915	2041	3956	287	2000	999	321	1465	4149	5614	355
1973	863	208	1793	1743	3536	231	2001	1015	324	2008	3665	5673	320
1974	901	224	1720	2108	3828	233	2002	965	343	2378	3622	6000	467
1975	933	261	1847	2360	4207	282	2003	1003	348	1929	3981	5910	484
1976	959	275	1873	2929	4804	290	2004	1089	398	2289	4406	6695	483
1977	878	228	1843	2093	3936	225	2005	1059	347	2382	3810	6192	403
1978	1054	287	2986	1834	4820	243	2006	1004	310	2143	3000	5143	331
1979	972	241	2316	1660	3976	238	2007	1001	255	1248	3181	4429	226
1980	1009	270	1873	2448	4321	319	2008	957	273	1810	3129	4939	291
1981	1057	315	2633	2640	5273	343	2009	1019	256	1929	2922	4851	294
1982*	573	163	943	1555	2498	176	2010	1063	319	2627	2968	5595	366
1983	1074	314	1254	4341	5595	386	2011	1021	277	1893	3080	4973	212
1984	1034	295	1527	3568	5095	314	2012	1015	286	2395	2713	5108	211
1985	982	258	1486	3391	4877	317	2013	1029	323	2056	3340	5396	430
1986	1003	264	1468	2750	4218	358	2014	962	309	1918	3182	5100	353
1987#	899	265	1799	2619	4418	273	2015	955	303	2044	3255	5299	405
							2016	990	305	1748	3740	5488	328

Bold Denotes Club Record Italics Denotes NFL Record Yardages Net *Nine Games #15 Games

						DEFENSE Y	EAR-BY-YEAR						
	Total	First	Rush	Pass	Total	Total		Total	First	Rush	Pass	Total	Total
Year	Plays	Downs	Yards	Yards	Yards	Points	Year	Plays	Downs	Yards	Yards	Yards	Points
1960	924	253	980	3002	3982	253	1988	1042	318	2592	2434	5026	320
1961	844	248	1525	3077	4602	343	1989	952	253	1766	2527	4293	253
1962	848	239	1250	2701	3951	233	1990	945	268	1640	3241	4881	257
1963	856	228	1558	2629	4187	263	1991	927	275	1770	3228	4998	252
1964	856	204	1315	2620	3935	306	1992	949	256	1767	2537	4324	282
1965	847	200	1366	2457	3749	285	1993	1013	300	1620	3151	4771	291
1966	873	222	1356	2614	3970	276	1994	989	289	1734	3266	5000	298
1967	843	221	1408	2536	3944	254	1995	1047	289	1327	3222	4549	241
1968	900	215	1266	2823	4089	170	1996	1008	296	1666	3538	5204	300
1969	808	181	1091	2072	3163	177	1997	974	278	1621	3259	4880	232
1970	851	226	1657	2010	3667	244	1998	1010	321	1869	2985	4854	363
1971	813	223	1337	2506	3770	208	1999	1033	281	1557	3482	5039	322
1972	853	227	1805	2222	4027	254	2000	1041	330	1809	3417	5280	354
1973	856	209	1956	1619	3575	192	2001	1003	296	2140	3164	5304	344
1974	936	267	1801	2663	4464	293	2002	1081	367	2067	4181	6248	399
1975	915	289	2712	2512	5224	341	2003	1054	322	2344	3363	5707	332
1976	899	309	2861	2496	5359	376	2004	960	327	1834	4203	6037	435
1977	992	304	2971	2022	4993	349	2005	971	292	1570	3679	5249	325
1978	995	284	2389	2582	4971	327	2006	999	298	1928	3334	5262	315
1979	1088	297	1847	3124	4971	262	2007	980	278	2089	3022	5111	335
1980	1096	328	2206	3109	5315	336	2008	1041	344	2543	3748	6291	440
1981	1102	316	1747	3626	5373	290	2009	1062	318	2504	3707	6211	424
1982*	556	170	1066	1667	2733	184	2010	1028	293	1764	3519	5283	326
1983	1089	319	2275	3111	5386	367	2011	991	291	2112	3221	5333	338
1984	1159	335	1982	3645	5625	324	2012	973	301	2171	3533	5704	425
1985	1126	336	2169	3489	5658	360	2013	1067	303	1923	3962	5885	305
1986	1098	310	1739	3195	4934	326	2014	1024	310	2036	3252	5288	281
1987#	1045	344	2333	3306	5639	388	2015	1037	313	1571	3698	5269	287
							2016	1063	342	1938	3958	5896	304

Bold Denotes Club Record *Italics Denotes NFL Record* Yardages Net *Nine Games #15 Games

			TURNOVERS YEAR	-BY-YEAR			
		TAKEAWAYS			GIVEAWAYS		
Year	INTs	FUMBLES	TOTAL	INTs	FUMBLES	TOTAL	RATIO
1960	27	16	43	19	18	37	+6
1961	20	18	38	18	18	37	+2
1962	32	17	49	17	14	31	+18
1963	26	19	45	22	16	38	+7
1964	28	19	47	21	19	40	+7
1965	20	13	33	20	21	41	-8
1966	33	8	41	15	16	31	+10
1967	31	11	42	19	8	27	+15
1968	37	12	49	11	16	27	+22
1969	32	15	47	20	19	39	+8
1970	31	12	43	16	15	31	+12
1971	27	7	34	13	13	26	+8
1972	24	19	43	20	12	32	+11
1973	21	18	39	13	18	31	+8
1974	28	16	44	25	13	38	+6
1975	20	22	42	15	18	33	+9
1976	23	20	43	17	16	33	+10
1977	21	23	44	26	21	47	-3
1978	21	14	35	16	18	34	+1
1979	23	14	37	18	18	36	+1
1980	28	15	43	14	16	30	+13
1981	26	21	47	22	24	46	+1
1982*	12	10	22	8	4	12	+10
1983	30	21	51	19	19	38	+13
1984	30	11	41	22	15	37	+5
1985	27	14	41	23	11	34	+7
1986	31	18	49	18	17	35	+14
1987#	11	17	28	17	24	41	-13
1988	18	13	31	21	12	33	-2
1989	15	18	33	23	18	41	-8
1990	20	25†	45†	5 †	14	19	+26 †
1991	15	18	33	14	8†	22	+11
1992	24	15	39	12	9	21	+18†
1993	21	17	38	10	18	28	+10
1994	12	26 †	38	14	12	26	+12
1995	16	17	33	10	11	21	+12†
1996	17	10	27	14	10	24	+3
1997	21	13	34	10	10	20	+14
1998	13	20	33	18	14	32	+1
1999	25	20	45	15	9	24	+21†
2000	15	14	29	15	11	26	+3
2001	13	13	26	24	9	33	+3 -7
2001	18	13	31	13	2	15	+16
2002	25	12	37	12	6	19	+19†
2003	13		21	17		27	
2004	16	8 15	31		10		-6
				10	13	23	+8
2006	15	15	30	12	14	26	+4
2007	14	8	22	20	13	33	-11
2008	13	16	29	16	8	24	+5
2009	15	13	28	17	10	27	+1
2010	14	9	23	8	6	14	+9
2011	20	6	26	28	18	10	-2
2012	7	6	13	20	17	37	-24
2013	21	15	36	8	10	18	+18
2014	6	8	14	6	11	17	-3
2015	26	8	34	8	9	17	+17
2016	18	15	33	8	8	17	+16
Bold Denotes Clu	ıb Record	†Denotes NFL Season	Leader	* Nine Game	es #15 Games		

Bold Denotes Club Record †Denotes NFL Season Leader * Nine Games #15 Games

Note: Chiefs six straight years (1990-95) with a +10 turnover ratio is an NFL record.

CAREER LEADERS

(Includes all players with 100 games played) Games Games Player Played Player **Played** 1. Will Shields (1993-06) 224 Art Still (1978-87) 136 Nick Lowery (1980-93) 212 Jonathan Hayes (1985-93) 136 2. 3. Jerrel Wilson (1963-77) 203 Mike Bell (1979-85, '87-91) 135 4. **Dustin Colquitt (2005-16)** 191 39. Otis Taylor (1965-75) 130 128 40. Jerome Woods (1996-05) 5. Tony Gonzalez (1997-08) 190 Eric Hicks (1998-06) 128 6. Jan Stenerud (1967-79) 186 42. E.J. Holub (1961-70) 127 7. Len Dawson (1962-75) 183 43. Matt Herkenhoff (1976-85) 125 8. Buck Buchanan (1963-75) 182 Stephone Paige (1983-91) 125 9. Emmitt Thomas (1966-78) 181 Dan Saleaumua (1989-96) 125 10. Jim Tyrer (1961-73) 180 46. Gary Spani (1978-86) 124 11. John Alt (1984-96) 179 Kimble Anders (1991-00) 124 12. Jack Rudnay (1970-82) 178 13. Ed Budde (1963-76) 177 48. John Browning (1996-05) 121 49. Carlos Carson (1980-89) 120 14. Tamba Hali (2006-16) **173** 50. Charlie Getty (1974-82) 119 15. Derrick Thomas (1989-99) 169 Jason Dunn (2000-07) 119 Tim Grunhard (1990-00) 169 52. Fred Arbanas (1962-70) 118 17. Bobby Bell (1963-74) 168 Dave Lindstrom (1978-85) 118 167 Derrick Johnson (2005-16) Greg Wesley (2000-07) 118 19. Henry Marshall (1976-87) 165 55. Donnie Edwards (1996-01, 2007-08) 117 164 20. Johnny Robinson (1960-71) 56. Bill Maas (1984-92) 116 21. Tony Richardson (1995-05) 163 57. Jim Kearney (1967-75) 115 Brian Waters (2000-10) 163 Eric Warfield (1998-05) 115 23. Kevin Ross (1984-93, '97) 156 59. Sherrill Headrick (1960-67) 108 24. Jim Lynch (1967-77) 151 60. Curtis McClinton (1962-69) 107 25. Dave Hill (1963-74) 150 Ed Beckman (1977-84) 107 Albert Lewis (1983-93) 150 62. Bill Kenney (1980-88) 106 27. Willie Lanier (1967-77) 149 Kendall Gammon (2000-06) 106 28. Deron Cherry (1981-91) 148 64. Ed Podolak (1969-77) 104 29. Tom Condon (1974-84) 147 Dale Carter (1992-98) 104 30. Lloyd Burruss (1981-91) 145 66. Chris Burford (1960-67) 103 31. Casey Wiegmann (2001-07, 2010-11) 143 Leonard Griffin (1986-93) 103 Jerry Mays (1961-70) 140 68. Gary Barbaro (1976-82) 101 139 33. Rich Baldinger (1983-92) 69. Whitney Paul (1976-81, '86) 100 Dave Lutz (1983-92) 139 100 Gary Green (1977-83) 35. Neil Smith (1988-96) 138

(Includes all players with 100 games started, compiled since 1968)

		Games			Games
	Player	Started		Player	Started
1.	Will Shields	223	22.	Dave Lutz (1983-92)	123
	(1993-06)		23.	Willie Lanier (1967-77)	122
2.	Tony Gonzalez	174		Matt Herkenhoff (1976-85)	122
2	(1997-08)	171		Tom Condon (1974-84)	119
٥.	Jack Rudnay (1970-82)	171		Dan Saleaumua (1989-96)	117
4.	Tim Grunhard	164		Jim Kearney (1967-75)	112**
	(1990-00)		28.	Bill Maas (1984-91)	111 111
5.	Len Dawson	158*	30	Dwayne Bowe (2007-14) Buck Buchanan (1963-75)	109**
_	(1962-75)			Gary Spani (1978-86)	109
6.	Derrick Thomas (1989-99)	157		Jerome Woods (1996-05)	105
	Tamba Hali	157		Charlie Getty (1974-82)	104
	(2006-16)			Eric Hicks (1998-06)	104
8.	Derrick Johnson	154	36.	Lloyd Burruss (1981-91)	103
	(2005-16)			Rich Baldinger (1983-92)	103
9.	John Alt (1984-96)	149		Greg Wesley (2000-07)	103
	Brian Waters	149		Gary Barbaro (1976-82)	101
11	(2000-10) Emmitt Thomas	148**	40.	Donnie Edwards (1996-01, 2007-08)	100
11	(1966-78)	140		Mike Bell (1979-85, '87-91)	100
12	. Kevin Ross	144			
	(1984-93, '97)				
13	Casey Wiegmann	143			
1 4	(2001-07, 2010-11)	177**			
14	. Willie Lanier (1967-77)	137**			
	Jim Lynch (1967-77)	137**			
16	. Dave Szott	136			
	(1990-00)				
17	. Henry Marshall	135			
10	(1976-87)	122			
	. Art Still (1978-81) . Albert Lewis	133 128			
15	(1983-93)	120			
20	. Neil Smith	127			
	(1988-96)				
21	Deron Cherry	124			
	(1981-91)			and all and delian banks to 100 Mm D	r Carabanda ara d
	↑ Inclu	iues all of l	Jaws	on's starts dating back to '62. ** Does no	Linciude starts

^{*} Includes all of Dawson's starts dating back to '62. ** Does not include starts prior to '68.

	(Includes all players with 1,000 rushing yards)			
	Player No.	Yds.	Avg.	TD
1.	Jamaal Charles (2008-15) 1320	7220	5.5	42
2.	Priest Holmes (2001-07)	6070	4.6	76
3.	Larry Johnson (2003-09) 1375	6015	4.4	55
4.	Christian Okoye (1987-92) 1246	4857	3.9	40
5.	Ed Podolak (1969-77) 1157	4451	3.8	34
6.	Abner Haynes (1960-64) 792	3837	4.8	39
7.	Marcus Allen (1993-97) 932	3698	4.0	44
8.	Mike Garrett (1966-70) 736	3246	4.4	23
9.	Curtis McClinton (1962-69) 762	3124	4.1	18
10.	Herman Heard (1984-89) 651	2694	4.1	13
11.	Wendell Hayes (1968-74) 668	2560	3.8	18
12.	Greg Hill (1994-97) 588	2436	4.1	6
13.	Ted McKnight (1977-81) 528	2344	4.4	22
14.	Barry Word (1990-92) 527	2306	4.4	12
15.	Kimble Anders (1991-00) 490	2261	4.6	9
16.	Tony Reed (1977-80) 513	2184	4.3	8
17.	Donnell Bennett (1994-00) 519	1902	3.7	17
18.	Robert Holmes (1968-71)	1689	4.3	12
19.	Tony Richardson (1995-05)	1576	4.0	15
20.	Joe Delaney (1981-82) 321	1501	4.6	3
21.	Woody Green (1974-76) 375	1442	3.8	11
22.	Jack Spikes (1960-64	1392	4.2	12
23.	Billy Jackson (1981-84) 399	1365	3.4	16
24.	Spencer Ware (2015-16)	1323	4.63	9
25.	Alex Smith (2013-16)	1317	5.12	9
26.	Len Dawson (1962-75)	1253	4.4	9
27.	Bert Coan (1963-68)	1249	4.6	15
28.	MacArthur Lane (1975-78)	1209	3.8	8
29.	Mack Lee Hill (1964-65)	1203	5.2	6
30.	Warren McVea (1969-73) 239	1053	4.4	10
31.	James Hadnot (1980-83)	1029	3.9	5

	(Includes all players with 100 reception Player	ns) No.	Yds.	Avg.	TD
1.	Tony Gonzalez (1997-08)		11.9	76	
2.	Dwayne Bowe (2007-14)	•	13.4	44	
3.	Henry Marshall (1976-87)		6545	15.7	33
3. 4.	Otis Taylor (1965-75)		7306	17.8	57
5.	Chris Burford (1960-67)		5525	14.1	55
6.	Stephone Paige (1983-91)		6341	16.8	49
7.	Kimble Anders (1991-00)		2829	7.7	9
8.	Carlos Carson (1980-89)		6360	18.1	33
9.	Eddie Kennison (2001-07)		5230	16.3	25
10.	Ed Podolak (1969-77)		2456	8.5	6
11.	Jamaal Charles (2008-15) 283		2443	8.6	20
12.	Priest Holmes (2001-07)	251	2377	9.5	7
13.	Travis Kelce (2013-16)		2862	12.8	14
14.	Derrick Alexander (1998-01)		3685	17.3	19
15.	Fred Arbanas (1962-70)		3101	15.7	34
16.	Abner Haynes (1960-65)	197	2709	13.8	17
17.	Todd McNair (1989-93, '96)		1856	10.0	6
18.	I.I. Birden (1990-94)	183	2819	15.4	7
19.	Willie Davis (1991-95)	172	3014	17.5	20
	Dexter McCluster (2010-13)	172	1500	8.7	5
21.	Tony Richardson (1995-05)	168	1230	7.3	8
22.	J.T. Smith (1978-84)	167	2273	13.6	8
23.	Walter White (1975-79)	163	2396	14.7	16
	Frank Jackson (1961-65)	163	2516	15.4	21
25.	Curtis McClinton (1960-69)	154	1945	12.6	14
26.	Larry Johnson (2003-09)	151	1369	9.1	6
27.	Emile Harry (1986-92)	149	1999	13.4	9
28.	Dante Hall (2000-06)	145	1615	11.1	9
29.	Marcus Allen (1993-97)	141	1153	8.2	3
	Mike Garrett (1966-70)	141	1231	8.7	7
31.	Tony Reed (1977-80)	138	1382	10.0	2
32.	Jonathon Hayes (1985-93)	135	1541	11.4	12
33.	Johnnie Morton (2002-04)	134	1932	14.4	8
34.	Andre Rison (1997-99)	133	1852	13.9	12
35.	Herman Heard (1984-89)	132	1125	8.5	3
36.	MacArthur Lane (1975-78)	130	1207	9.3	1
37.	Keith Cash (1992-96)	111	1046	9.4	9
38.	Samie Parker (2004-07)	110	1529	13.9	7
20	Lala Danasa (1004.07)	100	1.400	107	10

1406

13.7

10

Lake Dawson (1994-97) 103

39.

	RECEIVING YARDS (Includes all players with 1,000 receiving	ı varde)			
	Player	Yds.	No.	Avg.	TD
1.	Tony Gonzalez (1997-08)	10,940	916	11.9	76
2.	Otis Taylor (1965-75)		410	17.8	57
3.	Dwayne Bowe (2007-14)	7155	532	13.4	44
4.	Henry Marshall (1976-87)	6545	416	15.7	33
5.	Carlos Carson (1980-89)	6360	351	18.1	33
6.	Stephone Paige (1983-91)	6341	377	16.8	49
7.	Chris Burford (1960-67)	5505	391	14.1	55
8.	Eddie Kennison (2001-07)	5230	321	16.3	25
9.	Derrick Alexander (1998-01)	3685	213	17.3	19
10.	Fred Arbanas (1962-70)	3101	198	15.7	34
11.	Willie Davis (1991-95)	3014	172	17.5	20
12.	Travis Kelce (2013-16)	2862	224	12.8	14
13.	Kimble Anders (1991-00)	2829	369	7.7	9
14.	J.J. Birden (1990-94)	2819	183	15.4	14
15.	Abner Haynes (1960-65)	2709	197	13.8	17
16.	Frank Jackson (1961-65)	2516	163	15.4	21
17.	Ed Podolak (1969-77)	2456	288	8.5	6
18.	Jamaal Charles (2008-15) 2443		283	8.6	20
19.	Walter White (1975-79)	2396	163	14.7	16
20.	Priest Holmes (2000-07)	2377	251	9.5	7
21.	J.T. Smith (1978-84)	2273	167	13.6	8
22.	Emile Harry (1986-92)	1999	149	13.4	9
23.	Curtis McClinton (1962-69)	1945	154	12.6	14
24.	Johnnie Morton (2002-04)	1932	134	14.4	8
25.	Todd McNair (1989-93, '96)	1856	186	10.0	6
26.	Andre Rison (1997-99)	1852	133	13.4	12
27.	Larry Brunson (1974-77)	1723	98	17.6	5
28.	Jeremy Maclin (2015-16)	1624	131	12.4	10
29.	Dante Hall (2000-06)	1615	145	11.1	9
30.	Jonathan Hayes (1985-93)	1541	135	11.4	12
31.	Dexter McCluster (2010-13)	1500	172	8.7	5
32.	Samie Parker (2004-07)	1529	110	13.9	7
33.	Frank Pitts (1965-70)	1450	78	18.6	11
34.	Lake Dawson (1994-97)	1406	103	13.7	10
35.	Tony Reed (1977-80)	1382	138	10.0	2
36.	Larry Johnson (2003-09)	1369	151	9.1	6
37.	Gloster Richardson (1967-70)	1358	62	21.9	12
38.	Tony Richardson (1995-05)	1298	177	7.3	9
39.	Anthony Hancock	1266	73	17.3	5
40.	Mike Garrett (1966-70)	1231	141	8.7	7
41.	Johnny Robinson (1960-71)	1228	77	159	9
42.	MacArthur Lane (1975-78)	1207	130	9.3	1
43.	Tim Barnett (1991-93)	1188	82	14.5	10
44.	Kevin Lockett (1997-00)	1164	87	13.4	4
45.	Marcus Allen (1993-97)	1153	141	8.2	3
46.	Herman Heard (1984-89)		132	8.5	3
47.	Robb Thomas (1989-91)	1098	92	11.9	7
48.	Elmo Wright (1971-74)		66	16.2	6
49.	Keith Cash (1992-96)		111	9.4	9
50.	Tony Moeaki (2010-13)	1009	80	12.6	4
	PASSING				
	(Includes all players with 4,000 passing		Dat	TO	INIT
1.	Player Att. Comp Len Dawson (1962-75) 3696 211			TD 237	INT 178
2.	Trent Green (2001-06)	0 21459	.619	118	85
3.	Bill Kenney (1979-88)			105	86
4. 5.	Alex Smith (2013-16) 1931 Steve DeBerg (1988-91) 1616 93			76 67	28 50
6.	Mike Livingston (1968-79) 1751 91	2 11295	.521	56	83
7.	Elvis Grbac (1997-00)			66	47
8. 9.	Matt Cassel (2009-12) 1489 85 Steve Bono (1994-96) 1075 59			59 37	44 27
9. 10.	Joe Montana (1993-94)			29	16
11.	Steve Fuller (1979-82) 817 46	5 5333	.569	22	32
12.	Cotton Davidson (1960-61)			32	39
13. 14.	Damon Huard (2004-08)			24 26	18 32
15.	Dave Krieg (1992-93)			22	15

	(Includes all players with 100 total points)			
	Player TD	FG	PAT	Total
1.	Nick Lowery (1980-93) 0	329	479	1466
2.	Jan Stenerud (1967-79) 0	279	394	1231
3.	Ryan Succop (2009-13) 0	118	157	511
4.	Priest Holmes (2001-07)	0	0	*500
5.	Tony Gonzalez (1997-08)	0	0	*460
6.	Pete Stoyanovich (1996-00) 0	93	163	442
7.	Jamaal Charles (2008-15) 63	0	0	378
8.	Cairo Santos (2014-16)	86	113	371
9.	Larry Johnson (2003-09)	0	0	366
10.	Otis Taylor (1965-75)	0	0	360
11.	Abner Haynes (1960-64) 58	0	0	348
12.	Lawrence Tynes (2004-06) 0	68	137	341
13.	Chris Burford (1960-67) 55	0	0	*332
14.	Stephone Paige (1983-91)	0	0	294
15.	Tommy Brooker (1962-66)	41	149	290
16.	Marcus Allen (1993-97)	0	0	282
17.	Dwayne Bowe (2007-14)	0	0	264
18.	Ed Podolak (1969-77)	0	0	240
	Christian Okoye (1987-92)	0	0	240
20.	Morten Andersen (2002-03) 0	38	109	223
21.	Jack Spikes (1960-64)	19	69	*212
22.	Lin Elliott (1994-95) 0	49	64	211
23.	Henry Marshall (1976-86)	0	0	210
24.	Fred Arbanas (1962-70)	0	0	204
25.	Carlos Carson (1980-89)	0	0	198
26.	Curtis McClinton (1962-69)	0	0	*196
27.	Mike Garrett (1966-70)	0	0	192
28.	Todd Peterson (2000-01) 0	42	52	178
29.	Frank Jackson (1961-65)	0	0	168
30.	Eddie Kennison (2001-07)	0	0	*154
31.	Tony Richardson (1995-05)	0	0	144
32.	Wendell Hayes (1968-74)	0	0	138
	Ted McKnight (1977-81)	0	0	138
34.	Willie Davis (1991-95)	0	0	*122
35.	Derrick Alexander (1998-01)	0	0	120
	Dante Hall (2000-06)	0	0	120
37.	Bert Coan (1963-68)	0	0	114
38.	Kimble Anders (1991-00)	0	0	108
	Donnell Bennett (1994-00)	0	0	108
	Billy Jackson (1981-84)	0	0	108
	Johnny Robinson (1960-71)	0	0	108
*Include	es two-point conversions			

	(Includes all players with 20 total touchdowns) Player Rec.	Rush.	Return	Tota
1.	Priest Holmes (2001-07)	76	0	10ta 83
2.	Tony Gonzalez (1997-08)	0	0	7(
			1	
3. 1	Jamaal Charles (2008-14) 20 Larry Johnson (2003-09)	42 55	0	6.
4. =			0	63
5. -	Otis Taylor (1965-75)	3		6
5.	Abner Haynes (1960-64)	39	2	58
7.	Chris Burford (1960-67)	0	0	55
3.	Stephone Paige (1983-91)	0	0	49
9.	Marcus Allen (1993-97)	44	0	4
10.	Dwayne Bowe (2007-14)	0	0	4
11.	Ed Podolak (1969-77)	34	0	4(
	Christian Okoye (1987-92)	40	0	40
13.	Henry Marshall (1976-86)	2	0	3!
14.	Fred Arbanas (1962-70)	0	0	34
15.	Carlos Carson (1980-89)	0	0	33
16.	Curtis McClinton (1962-69)	18	0	32
	Mike Garrett (1966-70)	24	1	32
18.	Frank Jackson (1961-65)	7	0	28
19.	Eddie Kennison (2001-07)	0	0	2!
20.	Tony Richardson (1995-05) 9	15	0	24
21.	Wendell Hayes (1968-74) 5	18	0	23
	Ted McKnight (1977-81) 1	22	0	2.
23.	Willie Davis (1991-95)	0	0	20
	Derrick Alexander (1998-01)	1	0	
	Dante Hall (2000-06)	0	11	20 20
	Dante Hall (2000-06)			20
1.	Dante Hall (2000-06)	0	11	20 . T [
	Dante Hall (2000-06)	0 Yds.	11 Avg.	. T I
2.	Dante Hall (2000-06)	0 Yds. 938	11 Avg. 16.2	2 TI
2. 3.	Dante Hall (2000-06) 9	938 741	Avg. 16.2 13.0	2 TI
1. 2. 3. 4.	Dante Hall (2000-06) 9	938 741 688	Avg. 16.2 13.0 13.8	20 TE
2. 3. 4. 5.	Dante Hall (2000-06) 9	938 741 688 771	Avg. 16.2 13.0 13.8 19.8	20 TI
2. 3. 4. 5.	Dante Hall (2000-06) 9	938 741 688 771 329	Avg. 16.2 13.0 13.8 19.8 8.7	20 TI
2. 3. 4. 5. 5.	Dante Hall (2000-06) 9	938 741 688 771 329 674	Avg. 16.2 13.0 13.8 19.8 8.7 18.2	20 TE !! !! !! !! !! !! !! !! !! !! !! !! !!
2. 3. 4. 5. 5. 7.	Dante Hall (2000-06) 9	938 741 688 771 329 674 561	Avg. 16.2 13.0 13.8 19.8 8.7 18.2 18.7	20 TE
2. 3. 4. 5. 5. 7. 3.	Dante Hall (2000-06) 9	7ds. 938 741 688 771 329 674 561 542	Avg. 16.2 13.0 13.8 19.8 8.7 18.2 18.7	20 TI
2. 3. 4. 5. 5. 7. 3.	Dante Hall (2000-06) 9	7ds. 938 741 688 771 329 674 561 542 440	Avg. 16.2 13.0 13.8 19.8 8.7 18.2 18.7 18.7	2(TE !:) : : : : : : : : : : : : : : : : :
2. 3. 4. 5. 5. 7. 3. 9.	Dante Hall (2000-06) 9	7ds. 938 741 688 771 329 674 561 542 440 479	Avg. 16.2 13.0 13.8 19.8 8.7 18.2 18.7 16.3 18.4	2(TEE !!) : : : : : : : : : : : : : : : : :
2. 3. 4. 5. 5. 7. 3. 9. 10.	Dante Hall (2000-06) 9	7ds. 938 741 688 771 329 674 561 542 440 479 330	Avg. 16.2 13.0 13.8 19.8 8.7 18.2 18.7 16.3 18.4	20 TEE
2. 3. 4. 5. 5. 7. 3. 9. 10. 11.	Dante Hall (2000-06) 9	7ds. 938 741 688 771 329 674 561 542 440 479 330 462 509	Avg. 16.2 13.0 13.8 19.8 8.7 18.2 18.7 16.3 18.4 13.8 20.0 23.1	20 TEE
2. 3. 4. 5. 7. 3. 9. 10. 11.	Dante Hall (2000-06) 9	7ds. 938 741 688 771 329 674 561 542 440 479 330 462 509 183	Avg. 16.2 13.0 13.8 19.8 8.7 18.2 18.7 16.3 18.4 13.8 20.0 23.1 18.7	20 TEE
2. 3. 4. 5. 5. 7. 3. 9. 10. 11. 12.	Dante Hall (2000-06) 9	7ds. 938 741 688 771 329 674 561 542 440 479 330 462 509 183 304	Avg. 16.2 13.0 13.8 19.8 8.7 18.2 18.7 16.3 18.4 13.8 20.0 23.1 18.7	20 TEC 1
2. 3. 4. 5. 6. 7. 3. 9. 110. 111. 12.	Dante Hall (2000-06) 9	7ds. 938 741 688 771 329 674 561 542 440 479 330 462 509 183 304 247	Avg. 16.2 13.0 13.8 19.8 8.7 18.2 18.7 16.3 18.4 13.8 20.0 23.1 18.7 14.5	20 TEC !!
2. 3. 4. 5. 5. 7. 3. 9. 10. 11. 12.	Dante Hall (2000-06) 9	7ds. 938 741 688 771 329 674 561 542 440 479 330 462 509 183 304 247	Avg. 16.2 13.0 13.8 19.8 8.7 18.2 18.7 16.3 18.4 13.8 20.0 23.1 18.7 14.5	20 TEC !!
2. 33. 44. 55. 56. 77. 33. 99. 110. 111. 122. 133.	Dante Hall (2000-06) 9	7ds. 938 741 688 771 329 674 561 542 440 479 330 462 509 183 304 247 331 236	Avg. 16.2 13.0 13.8 19.8 8.7 18.2 18.7 16.3 18.4 13.8 20.0 23.1 18.7 14.5 13.4 16.6 11.8	20 TEL: 1: 1: 1: 1: 1: 1: 1: 1: 1: 1: 1: 1: 1:
2. 33. 44. 55. 57. 77. 83. 89. 100. 111. 122. 133. 144.	Dante Hall (2000-06) 9	7ds. 938 741 688 771 329 674 561 542 440 479 330 462 509 183 304 247 331 236 309	Avg. 16.2 13.0 13.8 19.8 8.7 18.2 18.7 16.3 18.4 13.8 20.0 23.1 18.7 14.5 13.4 16.6 11.8 16.3	21 TII
2. 33. 44. 55. 66. 77. 100. 111. 112. 113. 114.	Dante Hall (2000-06) 9	7ds. 938 741 688 771 329 674 561 542 440 479 330 462 509 183 304 247 331 236 309 191	Avg. 16.2 13.0 13.8 19.8 8.7 18.2 18.7 16.3 18.4 13.8 20.0 23.1 18.7 14.5 13.4 16.6 11.8 16.3 11.2	20 TEC !!
2. 33. 44. 55. 57. 77. 78. 99. 100. 111. 122. 133. 144.	Player No.	7ds. 938 741 688 771 329 674 561 542 440 479 330 462 509 183 304 247 331 236 309 191 229	Avg. 16.2 13.0 13.8 19.8 8.7 18.2 18.7 16.3 18.4 13.8 20.0 23.1 18.7 14.5 13.4 16.6 11.8 16.3 11.2 13.5	20 TEC !!
2. 33. 44. 55. 66. 77. 88. 99. 110. 111. 12. 13. 14.	Dante Hall (2000-06) 9	7ds. 938 741 688 771 329 674 561 542 440 479 330 462 509 183 304 247 331 236 309 191 229 344	Avg. 16.2 13.0 13.8 19.8 8.7 18.2 18.7 16.3 18.4 13.8 20.0 23.1 18.7 14.5 13.4 16.6 11.8 16.3 11.2 13.5 20.2	20 TEC 5 5 5 5 5 5 5 5 5 5 5 5 5 5 5 5 5 5 5
2. 33. 44. 55. 66. 77. 88. 99. 110. 111. 112. 133. 144.	Player No.	7ds. 938 741 688 771 329 674 561 542 440 479 330 462 509 183 304 247 331 236 309 191 229	Avg. 16.2 13.0 13.8 19.8 8.7 18.2 18.7 16.3 18.4 13.8 20.0 23.1 18.7 14.5 13.4 16.6 11.8 16.3 11.2 13.5	20 TEC

			(Includes all players	with 20.0 sacks)				
1. 126	5.5 Derrick Thomas	5	1989-99	8. 43.0 Jared	Allen		20	04-07
2.89.	5 Tamba Hali		2006-16	9. 40.0 Bill Ma	as		19	84-92
3. 86.	5 Neil Smith		1988-96	10. 35.0 Wilbu	r Young .		19	73-77
4.60	Justin Housto	n	2011-16	11.29.0 Dan S	aleaumu	a	19	89-86
5. 73.	0 Art Still		1978-87	12. 27.5 John E	Browning		1996-05	
6. 51.	0 Mike Bell		1979-85, '87-91	27.5 Derri	ck Johns	on		
7. 44.	5 Eric Hicks		1998-06	14. 24.0 Whitn	ey Paul		1976-8	1, '86
				15. 23.5 Joe Ph	illips		19	92-97
Note:	Sacks became re	cognized as an o	official statistic in 1982. T	he Chiefs began	recording	g sacks in 1973.		
			(Includes all players	with 500 tackles)			
1. 999	Gary Spani	1978-86	7. 728 Derrick Thomas	1989-99	13.574	Eric Hicks	1998	-06
2. 992	2 Art Still	1978-87	8. 720 Jerome Woods	1996-05	14.555	Albert Lewis	1983	-93
3. 927	Deron Cherry	1981-91	9. 701 Greg Wesley	2000-07	15.546	Neil Smith	1988	-96
4.886	6 Derrick	2005-16	10. 628 Lloyd Burruss	1981-91	16.537	Marvcus Patton	1999	-02
	Johnson		11. 625 Dino Hackett	1986-92				
5. 883	B Donnie Edwards	'96-01,'07-08	12. 595 Tracy Simien	1991-97				
6. 827	Kevin Ross	1984-93, '97	,					
Note:	The Chiefs began	recording tackl	e totals in 1977.	'				
			(Based on Avg.; min	imum 200 punts)				
	Player				No.	Yds.		Avg.
1.	Dustin Colquitt					43310		44.80
2.	-					44218		43.44
3.	Louie Aguiar (199	94-98)			421	17930		42.59
4.	Jim Arnold (1983-	-85)			. 284	11934		42.02
5.	Bryan Barker (19	90-93)			272	11267		41.42
6.	Bob Grupp (1979	-81)	AUNT AFTUR	ww.	. 214	8756		40.92
			(Based on Avg.; mini	mum 50 returns				
	Player				No.	Yds.	Avg.	TD
1.	•	,				589	11.1	1
2.	,	•				587	10.9	0
3.		,				1930	10.7	4
4.	•	•				2322	10.6	4
5.	•	•				1882	10.0	5
6.	Javier Arenas (20	10-12)	XICKOEF RETII	RNING	105	1029	9.8	0
			(Based on Avg.; mini	mum 50 returns				
	Player				No.	Yds.	Avg.	TD
1.						1822	26.8	0
2.	•					2231	26.6	1
3.	,	•				1309	25.2	1
4.	•					1246	24.4	1
5.		, ,				5099	24.1	4
6.	Dante Hall (2000	-06)			360	8644	24.0	6

LONGEST PLAYS

	RUSHING	
	Player (Opponent, Date)	Yards
1.	Jamaal Charles (at New Orleans, 9/23/12)	91 (TD)
2.	Jamaal Charles (vs. Indianapolis, 12/23/12)	
3.	Ted McKnight (at Seattle, 9/30/79)	84 (TD)
4.	Joe Delaney (vs. Denver, 10/18/81)	82 (TD)
	Derrick Alexander (vs. San Diego, 10/31/99)	82 (TD)
6.	Abner Hayes (at New York Jets, 11/29/64)	80 (TD)
	Warren McVea (vs. Cincinnati, 10/26/69)	80 (TD)
	Jamaal Charles (at St. Louis, 12/19/10)	80 (TD)
	Jamaal Charles (at Cleveland, 12/9/12)	80 (TD)
7.	Mike Garrett (vs. Houston, 10/30/66)	77 (TD)
8.	Robert Holmes (at Miami, 9/28/68)	76 (TD)
	Steve Bono (at Arizona, 10/1/95)	76 (TD)
	Jamaal Charles (vs. Buffalo, 12/13/09)	76 (TD)
	. Jack Spikes (vs. San Diego, 9/10/61)	
12	. Abner Haynes (vs. Buffalo, 9/30/62)	71 (TD)
13	Thomas Jones (vs. Jacksonville, 10/24/10)	
	Tyreek Hill (vs. Denver, 12/25/16)	70
	PASSING	
,	Player (Opponent, Date)	Yards
	*Trent Green - Marc Boerigter (vs. San Diego, 12/22/02)	
	**Mike Livingston - Otis Taylor (vs. Miami, 10/19/69)	
	Len Dawson - Tommy Brooker (at Denver, 11/18/62)	
4.	Len Dawson - Gloster Richardson (at Oakland, 11/3/68)	
	Len Dawson - Frank Pitts (vs. Boston, 11/17/68)	
_	Steve DeBerg - J.J. Birden (vs. San Diego, 11/18/90)	
	Len Dawson - Otis Taylor (vs. Miami, 11/13/66)	
8.	Steve DeBerg - Stephone Paige (at New England, 12/2/90)	
10	Elvis Grbac - Derrick Alexander (at Chicago, 9/12/99)	
10	Len Dawson - Larry Brunson (vs. San Diego, 11/10/74)	
10	Bill Kenney - Stephone Paige (vs. San Diego, 12/22/85)	
	Steve DeBerg - Stephone Paige (at Denver, 9/17/90)	
13	Len Dawson - Frank Jackson (vs. N.Y. Jets, 12/22/63)	
1 -	Len Dawson - Otis Taylor (vs. Pittsburgh, 10/18/71)	
15	Len Dawson - Frank Jackson (at Denver, 9/7/63)	
	Bill Kenney - Carlos Carson (vs. Seattle, 12/27/87)	
	Elvis Grbac - Derrick Alexander (vs. San Diego, 10/31/99)	
	Elvis Grbac - Derrick Alexander (at New England, 12/4/00)	
19	Steve DeBerg - Carlos Carson (at N.Y. Jets, 10/2/88)	
	Rich Gannon - Andre Rison (vs. Seattle, 10/4/98)	
	Alex Smith - Travis Kelce (vs. Denver, 12/25/16)	
Ψ . .	Alex Smith- Charcandrick West (vs. Broncos, 11/15/15)	80 TD
* I I	ed NFL record **Taylor accounted for 79 yards, then lateralled to Robert Holmes for 14 yards.	
	Player (Opponent, Date)	Yards
1.	Gary Barbaro (vs. Seattle, 12/11/77)	. 102 (TD)
2.	Tim Collier (at Oakland, 12/18/77)	100 (TD)
3.	Dave Grayson (vs. New York Titans, 12/17/61)	99 (TD)
	Kevin Ross (at San Diego, 9/6/92)	, ,
5.	Andy Studebaker (vs. Pittsburgh, 11/22/09)	
	Brandon Flowers (at New York Jets, 10/26/08)	
	Mark McMillian (at San Diego, 12/14/97)	
	Lloyd Burruss (Los Angeles Raiders, 10/28/91)	
	David Webster (vs. Oakland, 10/9/60)	
	Jerome Woods (at Green Bay, 10/12/03)	

(Includes TD Returns Only)

	(includes 15 Returns Only)	
Player (Opponent, Date)		Yards
	9	
33 1		
10. Tyron Brackenridge (at San Diego, 9/30/07)	5	0 (TD)
11. Whitey Paul (vs. Denver, 10/18/81)	4	7 (TD)
12. Johnny Robinson (at Baltimore, 9/28/70)		6 (TD)
Player (Opponent, Date)		Yards
1. Tyreek Hill (vs. San Diego, 1/1/17)	95	(TD)
	9	
3. Dante Hall (vs. Denver, 10/5/03)	9	3 (TD)
_)	
=		
* Replacement game		0 (10)
Player (Opponent, Date)	KICKOFF RETURNS	Yards
2. Knile Davis (vs. Houston, (1/9/16) 106 (TD)		- (/
3. Noland Smith (at Denver, 12/17/67)		6 (TD)
4. Dante Hall (vs. Pittsburgh, 9/14/03)		0 (TD)
5. Dave Grayson (at Denver, 9/7/63)	99	9 (TD)
	9	
	9	
	9	, ,
	9	7 (TD)
		` '
·		
Player (Opponent, Date)	PUNTS	Yards
)	
	,	
-		
5. Jerrel Wilson (at San Diego, 9/29/63)		72
Dustin Colquitt (at Oakland, 12/23/06)		72
)	
	0)	
	9)	
Dustin Colquitt (at Oakland, 11/20/14)		69

(Includes All FGs of 50+ Yards)

	(includes Air 1 ds of 301 Taras)				
	Player (Opponent, Date)	Yards	Player (Opponent, Date)	Yards	
1.	Nick Lowery (at Washington, 9/18/83)	58	Nick Lowery (at Houston, 9/20/92)	52	
	Nick Lowery (vs. Los Angeles Raiders, 9/12/85)	58	Eddie Murray (vs. Pittsburgh, 10/25/92)	52	
3.	Nick Lowery (vs. Seattle, 9/14/80)	57	Nick Lowery (vs. Denver, 9/20/93)	52	
4.	Jan Stenerud (at Denver, 10/4/70)	55	Pete Stoyanovich (at St. Louis, 10/26/97)	52	
5.	Jan Stenerud (at Houston, 9/9/67)	54	Lawrence Tynes (at Miami, 10/21/05)	52	
	Jan Stenerud (at Denver, 10/5/69)	54	Lawrence Tynes (at San Diego, 12/17/06)	52	
	Jan Stenerud (at San Francisco, 12/6/71)	54	Ryan Succop (vs. Oakland, 10/28/12)	52	
	Nick Lowery (vs. Los Angeles Raiders, 11/6/83)	54	Ryan Succop (vs. Carolina, 12/2/12)	52	
	Nick Lowery (at Detroit, 11/26/87)	54	37. Ben Agajanian (vs. Buffalo, 11/12/61)	51	
	Pete Stoyanovich (vs. Denver, 11/16/97)	54	Jan Stenerud (at Dallas, 11/10/75)	51	
	Ryan Succop (vs. Minnesota, 10/2/11)	54	Nick Lowery (at Houston, 10/9/88)	51	
	Cairo Santos (at Houston, 9/18/16)	54	Nick Lowery (at New York Giants, 12/11/88)	51	
12	Pete Stoyanovich (at Seattle, 11/8/98)	53	Pete Stoyanovich (vs. Detroit, 9/26/99)	51	
	Lawrence Tynes (vs. San Diego, 10/22/06)	53	Todd Peterson (vs. Denver, 12/16/01)	51	
	Ryan Succop (at Baltimore, 9/13/09)	53	Lawrence Tynes (at Miami 10/21/05)	51	
	Ryan Succop (at St. Louis, 12/19/10)	53	Ryan Succop (vs. Minnesota, 10/2/11)	51	
	Ryan Succop (vs. New York Jets, 12/11/11)	53	Cairo Santos (vs. Jacksonville, 11/6/16)	51	
	Cairo Santos (at San Diego, 10/19/14)	53	45. Mike Mercer (vs. San Diego, 11/6/66)	50	
18	. Jan Stenerud (at Miami, 9/28/68)	52	Jan Stenerud (vs. Oakland, 11/23/67)	50	
	Jan Stenerud (vs. Cincinnati, 10/13/68)	52	Jan Stenerud (at San Diego, 10/29/72)	50	
	Jan Stenerud (vs. Buffalo, 12/7/69)	52	Jan Stenerud (vs. Oakland, 12/8/74)	50	
	Jan Stenerud (at Washington, 10/10/76)	52	Nick Lowery (vs. Seattle, 9/14/80)	50	
	Nick Lowery (vs. Detroit, 10/26/80)	52	Nick Lowery (at Pittsburgh, 12/14/80)	50	
	Nick Lowery (vs. Oakland, 10/11/81)	52	Nick Lowery (vs. Denver, 9/18/88)	50	
	Nick Lowery (at Cincinnati, 9/9/84)	52	Nick Lowery (at Pittsburgh, 10/29/89)	50	
	Nick Lowery (at New York Giants, 11/25/84)	52	Pete?Stoyanovich (at San Diego, 11/22/98)	50	
	Nick Lowery (at New Orleans, 9/8/85)	52	Morten Andersen (vs. Miami, 9/29/02)	50	
	Nick Lowery (at New Orleans, 9/8/85)	52	Lawrence Tynes (at Denver, 9/12/04)	50	
	Nick Lowery (at Detroit, 11/26/87)	52	Lawrence Tynes (at San Diego, 1/2/05)	50	
			Ryan Succop (at Oakland, 11/15/09)	50	

(Includes all players with 150 rushing yards) Player (Opponent, Date) 1 Jamaal Charles (at Denver, 1/3/10) 259 2 Jamaal Charles (at New Orleans, 9/23/12) 233 3 Jamaal Charles (vs. Indianapolis, 12/23/12) 226 1 Jamaal Charles (at Denver, 1/3/10) 2 Jamaal Charles (at New Orleans, 9/23/12) 233 3 Jamaal Charles (vs. Indianapolis, 12/23/12) 226 4 Larry Johnson (at Houston, 11/20/05) 211 5 Larry Johnson (vs. Cincinnati, 1/1/06) 201 6 Barry Word (vs. Detroit, 10/14/90) 200 7 Larry Johnson (vs. Denver, 9/28/08) 198 8 Priest Holmes (at Seattle, 11/24/02) 197 9 Joe Delaney (vs. Houston, 11/15/81) 193 10 Mike Garrett (vs. New York Jets, 11/5/67) 192 11 Derrick Blaylock (at New Orleans, 11/14/04) 186 12 Priest Holmes (at San Diego, 11/4/01) 181 13 Priest Holmes (at New England, 9/22/02) 180 14 Jamaal Charles (vs. Buffalo, 10/31/10) 177 15 Jamaal Charles (vs. Buffalo, 10/31/10) 177 16 Larry Johnson (at St. Louis, 11/5/06) 172 17 Christian Okoye (vs. Dallas, 10/22/89) 170 18 Mike Garrett (at Denver, 12/17/67) 169 19 Priest Holmes (at Oakland, 12/9/01) 168 20 Larry Johnson (at New York Giants, 12/17/05) 167 21 Jamaal Charles (at Seatlle, 11/28/10) 168 20 Larry Johnson (at New York Giants, 12/17/05) 167 21 Jamaal Charles (at Cleveland, 12/9/12) 165 22 Abner Hayes (vs. Buffalo, 9/30/62) 164 23 Priest Holmes (at San Diego, 11/30/03) 162 24 Mike Garrett (at San Diego, 11/30/03) 162 25 Abner Hayes (vs. Seattle 11/16/14) 159 26 Abner Hayes (vs. Oakland, 11/26/61) 158 Robert Holmes (at Cincinnati, 11/10/68) 158 28 Abner Hayes (vs. Denver, 12/15/02) 157 30 Abner Hayes (at Houston, 11/22/64) 156 Christian Okoye (at Seattle, 11/1/89) 156 Jamaal Charles Delanry **Holmes** Larry Johnson (vs. Denver, 11/23/06) 157 30 Abner Hayes (at Houston, 11/22/64) 156 Christian Okoye (at Seattle, 11/1/89) 156 Tony Richardson (vs. Denver, 12/17/00) 156 33 Larry Johnson (vs. Seattle, 10/29/06) 155 4 Larry Johnson (vs. Oakland, 11/19/06) 154 Jamaal Charles (vs. Cleveland, 12/20/09) 154 6 Priest Holmes (at New York Jets, 10/6/02) 152 (Includes all players with 350 passing yards) Elvis Len Grbac Dawson Kenney Green 10 Trent Green (vs. Indianapolis, 10/31/04) 389 11 Mike Livingston (vs. Miami, 10/19/69) 381 Len Dawson (vs. San Diego, 11/10/74) 381 Trent Green (vs. New England, 11/22/04) 381 14 Trent Green (at San Diego, 1/2/05) 373 15 Trent Green (at Tampa Bay, 11/7/04) 369 16 Trent Green (vs. Cleveland, 11/9/03) 368 17 Bill Kenney (at Denver, 10/30/83) 365 18 Alex Smith (vs. San Diego, 9/11/16) 363 19 Len Dawson (at San Diego, 10/15/67) 364 20 Joe Montana (at Atlanta, 9/18/94) 361 21 Trent Green (vs. Oakland, 12/25/04) 358 22 Len Dawson (at Buffalo, 12/12/65) 356

		(Includes all players with 150 receiving yards)	
Test of the second	1	Stephone Paige - 8 rec. (vs. San Diego, 12/22/85)	309
A CAR P	2	Curtis McClinton - 5 rec. (vs. Denver, 12/19/65)	213
Stephone	3	Stephone Paige - 10 rec. (at Denver, 9/17/90)	206
Paige	4	Carlos Carson - 9 rec. (at San Diego, 10/25/87)	197
	5	Otis Taylor - 6 rec. (vs. Pittsburgh, 10/18/71)	. 190
	6	J.J. Birden - 8 rec. (at Raiders, 12/22/91)	
The same of	7	Otis Taylor - 5 rec. (vs. Houston, 10/30/66)	187
10	8	Dwayné Bowe - 13 rec. (at Denver, 11/14/10)	186
	9	Larry Brunson - 8 rec. (vs. San Diego, 11/10/74)	
J.J. Birden	10	Henry Marshall - 9 rec. (at Baltimore, 12/21/80)	176
	11	Frank Jackson - 10 rec. (at New York Jets, 11/29/64)	175
	12	Carlos Carson - 8 rec. (at New Orleans, 9/8/85)	173
		Derrick Alexander - 5 rec. (at San Diego, 11/22/98)	
Ma	14	Chris Burford - 10 rec. (at Boston, 10/12/62)	
	15	Dwayne Bowe - 13 rec. (at Seattle, 11/28/10)	170
Derrick	16	Willie Davis - 5 rec. (vs. Philadelphia, 10/11/92)	. 167
Alexander	17	Henry Marshall - 8 rec. (vs. Seattle, 12/9/84)	166
	18	Carlos Carson - 7 rec. (vs. San Diego, 10/14/84)	165
		Carlos Carson - 7 rec. (at San Diego, 12/11/84)	165
	20	Dwayne Bowe - 8 rec. (at San Diego, 9/30/07)	164
	21	Stephone Paige - 7 rec. (at Pittsburgh, 10/9/89)	. 163
	22	Carlos Carson – 5 rec. (at New York Jets, 10/2/88)	162
		Andre Rison – 8 rec. (at Oakland, 9/8/97)	
	24	Jeremy Maclin - 9 rec. (vs. Buffalo, 11/29/15)	
		Travis Kelce - 11 rec (vs. Denver, 12/15/16)	
	26	Emile Harry – 11 rec. (at Cleveland, 11/24/91)	
	27	Chris Burford – 10 rec. (at Boston, 9/25/66)	
		Willie Davis – 6 rec. (at Seattle, 9/3/95)	
	29	Derrick Alexander - 6 rec. (at Chicago, 9/12/99)	154
	30	Carlos Carson – 5 rec. (at New York Giants, 11/25/84)	153
		Derrick Alexander – 5 rec. (vs. Seattle, 10/2/00)	
		Dwayne Bowe - 6 rec. (vs. Tennessee, 12/26/10)	
	33	Eddie Kennison – 7 rec. (vs. Cincinnati 1/1/06)	151

GAME-WINNING FIELD GOALS

Of the 42 game-winning field goals in franchise annals, the biggest was a 25-yard kick by K Tommy Brooker that ended the second-longest game in pro football history. Brooker's FG concluded the 1962 AFL Championship Game with an elapsed time of 77:54 as the Dallas Texans claimed a 20-17 win at Houston (12/13/62). Brooker received a celebratory postgame escort off the field from TE Fred Arbanas (#84) and DB Bobby Hunt (#20). Among the nine other kickers to hit a game-winning kick for Kansas City, K Nick Lowery booted a team-record 14 game-winning FGs, while K Pete Stoyanovich owns the longest kick to ever win a game for the Chiefs, a 54-yard effort vs. Denver (11/16/97).

Final				Final
Date Opp. Kicker Length Score	Date	Opp. Kicker	Length	Score
10/21/62 NYT Brooker 42 20-17	10/10/93	CIN Lowery	37	17-15
12/23/62 @ HOU Brooker 25 20-17 2 OT*	1/8/94	PIT Lowery	32	27-24 OT
12/7/69 BUF Stenerud 25 22-19	9/10/95	NYG Elliott	23	20-17 OT
12/12/71 OAK Stenerud 10 16-14	9/28/97	SEA Stoyanovich	41	20-17 OT
9/25/72 @ NO Stenerud 22 20-17	11/16/97	DEN Stoyanovich	54	24-22
10/7/73 DEN Stenerud 39 16-14	11/28/99 @	OAK Stoyanovich	44	37-34
10/19/75 @ SD Stenerud 27 12-10	12/12/99	MIN Stoyanovich	38	31-28
11/23/75 DET Stenerud 26 24-21 OT	12/10/00	CAR Peterson	33	15-14
10/17/76 @ MIA Stenerud 34 20-17 OT	12/16/01	DEN Peterson	32	26-23 OT
12/9/79 @ BALT Stenerud 43 10-7	9/8/02 @	CLE Andersen	30	40-39
10/26/80 DET Lowery 40 20-17	12/22/02	SD Husted	38	24-22
10/23/83 @ HOU Lowery 41 13-10 OT	11/23/03	OAK Andersen	35	27-24
12/2/84 DEN Lowery 42 16-13	12/25/04	OAK Tynes	38	31-30
9/28/86 @ BUF Lowery 46 20-17	10/8/06 @	ARZ Tynes	19	23-20
11/2/86 @ SD Lowery 37 24-23	10/22/06	SD Tynes	53	30-27
11/13/88 CIN Lowery 39 31-28	11/22/09	PIT Succop	22	27-24 OT
11/20/88 SEA Lowery 40 27-24	10/31/10	BUF Succop	35	13-10 OT
12/24/89 @ MIA Lowery 41 27-24	10/23/11	SD Succop	30	23-20 OT
12/4/90 RAI Lowery 41 9-7	9/23/12 @	NO Succop	31	27-24 OT
12/23/90 @ SD Lowery 32 24-21	10/19/14 @	SD Santos	48	23-20
12/8/91 SD Lowery 18 20-17 OT	11/13/16 @	CAR Santos	37	20-17
11/8/92 SD Lowery 36 16-14	11/27/16 @	DEN Santos	34	30-27 OT
	*AFL Champion	iship Game		

CHIEFS RECORD WHEN... (All-Time)

		CHIEF'S RECORD WHI		250 162 4 / 506)
Regular Season:		17-408-12 (.520)	Home:	250-163-4 (.596)
Preseason:]	129-112-3 (.529)	Cotton Bowl:	15-6-0 (.714)
Postseason:		9-16-0 (.360)	Municipal Stadium:	44-16-3 (.698)
			Arrowhead Stadium:	197-143-1 (.419)
(Regular Season Only)			Away:	182-241-8 (.422)
In overtime games:		16-19-2 (.434)	vs. AFC:	262-285-5 (.475)*
In Primetime contests:	48-32-0 (.		vs. AFC West:	205-177-2 (.534)*
		 ,	vs. NFC:	84-72-2 (.532)*
*Since 1970			V3: N1 C.	0+ 72 2 (.332)
Since 1970				
		CHIEFS RECORD WHI	I .	
Regular Season:		120-136	Scoring 20 points or more:	92-47
Preseason:		22-43	Scoring 30 points or more:	50-13
Postseason:		1-5		
			Allowing 10 points or less:	38-2
(Regular Season Only)			Allowing 20 points or less:	79-39
Home:		71-60	Allowing 30 points or less:	94583
Away:		49-79	Allowing more than 30 points:	
Alluyi		13 73	and the same of points.	0 30
vs. AFC:		86-104	Scoring first:	74-49
vs. AFC West:		48-52	Scoring mst. Scoring on first drive:	40-29
vs. NFC:		32-32	Opponent scores on first drive	
VS. NFC:		32-32	Opponent scores on first drive	:. 27-32
Outdoors:		114-127	Outcome three points or less:	23-34
Indoors:		7-10	Outcome seven points or less:	
		109-112	-	
On grass:			Playing in overtime:	6-12
On artificial turf:		13-26	Leadher at hate	04.21
		F 11	Leading at half:	84-31
Playing in season oper		5-11	Trailing at half:	25-92
Playing in season final	es:	6-10	Tied at half:	8-13
Diamina in Cantandam		25.20	Leading of the state of the sta	42-19
Playing in September:		25-30	Leading after three quarters:	
Playing in October:		34-27	Trailing after three quarters:	18-102
Playing in November:		25-39	Tied after three quarters:	8-14
Playing in December:		32-37		
Playing in January:		5-4	Positive turnover margin:	26-34
			Negative turnover margin:	18-11
Scoring fewer than 10	points:	2-30	Even turnover margin:	24-30
Scoring 10 points or m	ore:	108-100		
		CHIEFS RECORD WHE	N PRODUCING	
	1960-15	1995-15	2009-15	1960-15
	Record	Record	Record	Two or More
100-Yard Receiver	110-93-5 (.531)	53-47-0 (.53		11-11-0 (.500)
100-Yard Rusher	132-53-3 (.702)	65-32-0 (.67		5-1-0 (.833)
300-Yard Passer	39-54-1 (.415)	18-27-0 (.40	00) 2-6-0 (.250)	0-0-0 (.000)

300-Yard Passer	39-54-1 (.415)	18-27-0 (.400)	2-6-0 (.250)	0-0-0 (.000)
		CHIEFS RECORD WHEN ALLOWING.		
	1960-15	1995-15	2009-15	1960-15
	Record	Record	Record	Two or More
100-Yard Receiver	104-110-5 (.475)	55-55-0 (.500)	18-18-0 (.500)	7-8-1 (.436)
100-Yard Rusher	46-130-4 (.256)	29-65-0 (.311)	11-20-0 (.355)	2-8-0 (.200)
300-Yard Passer	40-56-1 (.412)	24-34-0 (.414)	9-16-0 (.360)	0-0-0 (.000)