

# TABLE OF CONTENTS

Company Directory	2
PLAYOFF SCHEDULE	4
MEDIA INFORMATION	5
CANUCKS HOCKEY OPS EXECUTIVE	
Trevor Linden lim Benning	6

Victor de Bonis, Laurence Gilman, Lorne Henning, Stan Smyl,
John Weisbrod, TC Carling, Eric Crawford, Ron Delorme, Thomas Gradin7
Jonathan Wall, Dan Cloutier, Ryan Johnson, Dr. Mike Wilkinson,
Roger Takahashi, Eric Reneghan

### **COACHING STAFF**

Willie Desjardins
Doug Lidster, Glen Gulutzan, Perry Pearn,
Roland Melanson, Ben Cooper, Glenn Carnegie

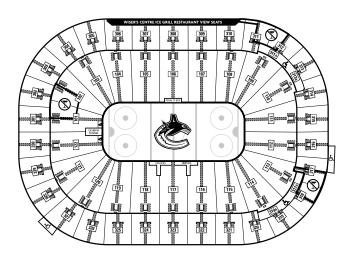
### CANUCKS SEASON IN REVIEW

2014.15 Final Team Scoring	11
2014.15 Final Team Notes	12
2014.15 Highs & Lows	13
2014.15 Schedule & Results	14
2014.15 Cumulative Game Stats	. 16
2014.15 Game Notes	. 18
2014.15 Transactions	. 20

### 

### THE PLAYERS

Sven Baertschi	
Kevin Bieksa	
Nick Bonino	
Alex Burrows	
Adam Clendening	
Frank Corrado	32
Derek Dorsett	
Alex Edler	
Dan Hamhuis	
Jannik Hansen	40
Chris Higgins	42
Bo Horvat	
Zack Kassian	
Ronalds Kenins	
Eddie Lack	50
Jacob Markström	52
Shawn Matthias	54
Brandon McMillan	
Ryan Miller	58



Brad Richardson	
Luca Sbisa	62
Daniel Sedin	64
Henrik Sedin	
Ryan Stanton	
Chris Tanev	70
Linden Vey	72
Radim Vrbata	74
Yannick Weber	76
Players in the System	78
2014.15 Canucks Prospects Scoring	84

### OPPONENTS

ALL-TIME PLAYOFFS	92
Minnesota Wild	91
Nashville Predators	
Winnipeg Jets	89
Calgary Flames	88
Anaheim Ducks	87
St. Louis Blues	86
Chicago Blackhawks	85

### VANCOUVER CANUCKS

Vancouver Canucks

Rogers Arena, 800 Griffiths Way Vancouver, British Colu	ımbia Canada V6B 6G1
Tel: 604.899.4600   Fax: 604.899.4640   Website: canud	cks.com
Media Relations Secured SiteCar	nucks.com/mediarelations
Rink Dimensions	200 Feet by 85 Feet
Club Colours	Blue, White & Green
Seating Capacity	
Minor League AffiliationsUtica Comets (AHL),	, Kalamazoo Wings (ECHL)
Radio Affiliation	TSN 1040
Media Relations Hotline	
Media Relations Fax	604.899.4640
Ticket Info & Customer Service	604.899.4625
Automated Information Line	604.899.4600

### POST SEASON GUIDE CREDITS

EDITORS

Stephanie Maniago, Alfred de Vera, Michelle Gaudet

### EDITORAL ASSISTANTS

Special thanks to Elias Sports Bureau

MEDIA GUIDE DESIGN & PRODUCTION Leah Browne

# **COMPANY DIRECTORY**

### EXECUTIVE DIRECTORY

Chairman & Governor, NHL	. Francesco Aquilini
Alternate Governor, NHL	Roberto Aquilini
Alternate Governor, NHL	Paolo Aquilini
President & Alternate Governor, NHL	Trevor Linden
Chief Operating Officer & Alternate Governor, NHL .	Victor de Bonis
General Manager	Jim Benning
Vice President, Hockey Operations &	
Assistant General Manager	Laurence Gilman
Assistant General Manager	Lorne Henning
Senior Advisor to the General Manager &	
Director, Player Development.	Stan Smyl
Vice President, Player Personnel	
Executive Vice President, Sales & Marketing	
Executive Vice President & Arena General Manager	
Vice President, Finance & CFO	Todd Kobus
Vice President Communications &	
Community Partnerships	Chris Brumwell
Vice President, Hockey Administration,	
Entertainment & Content	
Vice President, Hospitality	
Vice President & General Counsel	
Vice President, Construction	
Vice President, Ticket Sales & Service	
Executive Office Manager	Cheryl Loveseth

#### HOCKEY OPERATIONS

President & Alternate Governor, NHL	Trevor Linden	
General Manager	Jim Benning	
Vice President, Hockey Operations &	-	
Assistant General Manager	Laurence Gilman	
Assistant General Manager	Lorne Henning	
Senior Advisor to the General Manager &	•	
Director, Player Development.	Stan Smyl	
Vice President, Player Personnel	John Weisbrod	
Vice President, Hockey Administration,		
Entertainment & Content	TC Carling	
Manager, Team Services	Mike Brown	
Executive Assistant to the President and General Manager		
	Joan Stobbs	
Executive Assistant, Hockey Operations	Andrea Lobo	
Head Coach	Willie Desjardins	

Head Coach	
Assistant Coach	Doug Lidster
Assistant Coach	Glen Gulutzan
Assistant Coach	Perry Pearn
Goaltending Coach	Roland Melanson
Video Coach	Ben Cooper
Skill Coach	Glenn Carnegie
Consultant, Player Development	Ryan Johnson
Goaltending Consultant, Player Development	Dan Cloutier
Consultant, Power Skating	Ryan Lounsbury
Head Coach, Utica Comets	Travis Green
Assistant Coach, Utica Comets	Nolan Baumgartner
	Paul Jerrard

#### TRAINING STAFF

Equipment Manager	Pat O'Neill
Assistant Equipment Manager	Brian Hamilton
Trainer's Assistant	John Forget
Game Dressing Room Attendant	Ron Shute (Home)
-	John Jukich (Visitors)
	. Ferdie De Guzman (Home)
	Trevor Penrose (Visitors)

#### HUMAN PERFORMANCE

Team Physician & Director, Human Performance	Dr. Mike Wilkinson
Strength & Conditioning Coach	Roger Takahashi
Assistant Strength & Conditioning Coach	Éric Renaghan
Head Medical Trainer	Mike Burnstein
Assistant Medical Trainer.	Jon Sanderson
	Dave Zarn
Team Physician.	Dr. Bill Regan
Team Dentist	Dr. Keith Lim
Team Chiropractor	Dr. Glenn Cashman
Team Optometrist	Dr. Alan R. Boyco
Consultant, Human Performance	Dr. Rick Celebrini

#### SCOUTING STAFF

Director of Player Personnel	Eric Crawford
Chief Scout	Ron Delorme
Associate Chief Scout	
Director, Hockey Administration & Analytics	
Professional Scouts	Lars Lindgren
Professional Scouts.	Brett Henning
	Noil Komadoski
	Jonathan Bates
Amateur Scouts	Judd Brackett
	Brian Chapman
	Lucien DeBlois
	Inge Hammarstrom
	Ted Hampson
	Chris MacDonald
	Dan Palango
	Wyatt Smith
	Harold Snepsts
	Brandon Bonning

### COMMUNICATIONS & COMMUNITY RELATIONS

Vice President, Communications &
Community Partnerships Chris Brumwell
Director, Media Relations & Team Operations Ben Brown
Manager, Media Relations & Publications Stephanie Maniago
Coordinator, Media Relations Alfred De Vera
Director, Community Partnerships &
Executive Director, Canucks for Kids FundAlex Mitchell
Director, Charitable & Corporate EventsKaren Christiansen
Manager, Hockey Development & Alumni LiaisonRod Brathwaite
Program Manager, Canucks for Kids Fund Diana Campbell
Program Manager, Community PartnershipsTara Clarke
Program Manager, Community Partnerships Jessica Hoffman
Program Manager, Community PartnershipsJen Rollins
Coordinator, Community Partnerships & Mascot Liaison Paul Buckley
Coordinator, Community PartnershipsJanelle Neufeld
Program Coordinator, 50/50

### CONTENT

Director, Content Ryan N	vicholas
Content Manager Briana	Griffith
Senior ProducerJason St	eensma
Senior Editor Gayla A	nderson
WriterDe	
Segment Producer Shawn I	Edstrom
Segment Producer Rory M	AcGarry
Segment Producer Jessica	McNeil
Canucks TV ReporterJoey k	(enward
Editor Lawre	en Cody
Assistant Producer F	aul Albi

#### **GAME ENTERTAINMENT & EVENTS**

DAME ENTERTAINMENT & EVENTS	
Director, Game Entertainment & Broadcast Operations .	Mike Hall
Manager, Game Entertainment & Events.	.Cam Goudreau
Sr. Producer, Game & Events.	Art Green
Coordinator, Game Entertainment & Events	. Rebecca Grant

### EVENT SERVICES

Director, Event Services & Fan Experience	
Manager, Fan Experience	Nicole Vandenberg
Event Manager	Kara Kearby
	Patrick Urekar
Assistant Manager, Health & Safety	Claire Mocock
Coordinator, Fan Services	Oscar Duran
Event Coordinator	
Executive Assistant, Event Services	Leigh Miles

#### LIVE ENTERTAINMENT

Director, Live Entertainment .		Sheena Way
Ticketing Administrator, Event	Ticketing & Booking	Dorothy Chausse

### CORPORATE PARTNERSHIPS

Director, Corporate Partnerships	James Douglas
	Sean Monaĥan
Senior Account Manager, Corpo	rate Partnerships Marianne Banton

#### MARKETING & PARTNER ACTIVATION

Senior Director, Sales & Marketing Manager, Marketing Projects	
Manager, Partner Activation	Colin Whiteside
Manager, Sales & Marketing Operations	Nicole MacRae
Marketing Project Manager	Marie Bailey
	Adam Smith
Sales & Marketing Business Analyst	Albert Yan
Executive Assistant, Sales and Marketing	Amber Chirico
	Brittany Nicholson
Account Executive, Partner Activation	Alexis Demmery
Project Coordinator	Aiden Fox
Sales Coordinator	

#### **CLIENT SERVICE & TICKET OPERATIONS**

Director, Client Service & Ticket Operations Mary Nagy	y
Manager, Client Service Martha Vassos	s
Manager, Client Service & Ticket Operations Aysha Martin	n
Manager, Premium Client Service & Suite Operations Ryan Whitman	n
Program Manager, Client Service	
& Ticket OperationsSamantha Borland	b
Manager, Ticket Operations Chris Wallace	
Account Executive, Club Seat Service Greg Sargent	t
Account Executive, Premium Client Service James Palframan	n
Lisa Tsai	
Coordinator, CSTO Kathryn Kang	
Account Executive, Client Service Brandy Le	
Account Representative, Client Service Sam Adu-Febiri	
Steven Kandborg	
Jacob Rondolo	
Alexandra Waddington	n

TICKET CENTRE Manager Client Service & Ticket Centre Coordinator, Ticket Centre	
TICKET SALES & SERVICE	
Senior Manager, Premium Sales	
Sales Manager, Premium Client Sales	Robert Chorner
Account Executive	Kyle Beattie

#### 

ENGINEERING	
Director, Engineering	Al Hutchings
Manager, Plant Operations	Mark Wohl
Supervisor, Conversions	Shawn Campbell
Supervisor, Engineering Services	Casey Dalgleish
Manager, Housekeeping	
Assistant Manager, Housekeeping	
Assistant Coordinator, Engineering Services	Josh Stevens
Coordinator, Facility Operations	
Material Handling Coordinator	
Lead Housekeeper	
Electrician	
Carpenter	
Building Operator	
Conversions Crew Leader	
	Ed Yee

#### FINANCE & ADMINISTRATION

Director, Finance	Aaron Wilson
Controller, Hockey Operations	Patricia Bigonzi
Controller, Hospitality	Ella Chan
Assistant Controller – Arena.	Lauri Shortyk
Corporate Accounting Manager	Heidi Harms
Administrative Services Manager	Denise Ouang
Accountant, Hockey & Canucks for Kids Fund	Sara Klassen
Accounting & Retail Systems Manager	Wendy Jovanov
Accountant, Arena	Divesh Bhulabhai
Accountant, Hospitality	Shirley Leibovitch
Accounts Receivable Administrator	Diane Sutherland
Accounts Payable Administrator	Kerry Kavanaugh
	Satoe Kubodera
	Sophia Chan
Payroll Coordinator	Jackie Hagerty
Central Services Coordinator	Ferdie De Guzman
Administrator, Payroll	Amanda Dion

#### TECHNOLOGY

Director, Technology	Derek Boyd
Senior Broadcast Technician	Greg Story
Chief Audio Technician	John Riley
Digital Media Technician	Karl Pedersen
Systems Analyst	Lieane Arabsky
	Tim Hemming
Technical Analyst	
Hospitality Systems Analyst	
Help Desk Coordinator	
Help Desk Analyst	Ali Ostad

### **BRAND & CREATIVE**

Creative Director	Mark Raham
Manager, Creative Services	Ryan Castle
Senior Graphic Designer	Leah Browne
Graphic Designer	Dana Deschene
	Samantha Langill
	Yumi Simonson
Digital Designer	Pouya Peiravi
Production Coordinator.	Annie Chan
Image Resource Coordinator	Dan Collins

#### LEGAL

Director, Legal & Associate General Counsel ...... Chris Beardsmore

### HUMAN RESOURCES

Director, Human Resources	Dana Clark
Manager, Human Resources	Karolina May
Manager, Human Resources	Sonia Patara
Manager, Scheduling & Staff Services.	Ranbir Singh
Human Resources & Staff Services Generalist	Tenisha Soon Psajd
Staff Services Coordinator (Scheduling)	Harleen Gill
Staff Services Coordinator (Scheduling)	Clara Kuoch
Human Resources Assistant	Kaitlin Imai
Receptionist	Melanie Taplin

# **COMPANY DIRECTORY**

### HOSPITALITY

Director, Culinary & Executive Chef	
Director, Premium Operations	Todd Jeannotte
Director, Wine & Beverage	Jay Jones
Division Manager, Hospitality	Dan Johnston
Manager, Suites	
Manager, Catering	Sue-Yen Lee
Manager, Quick Service	Jonalee Jones
Manager, Premium Clubs	Todd Atkinson
Manager, Private Clubs	Marta Lozynska
Sous Chef, Suites	Brad Vigue
Sous Chef, Catering	Kristy Isaak
Sous Chef, Premium Clubs	
Sous Chef, Pastry	Jacquie Johns
Sous Chef, Centre Ice Grill	Delbert Cirfera
Sous Chef, Club 500	
Sous Chef, Italian Cuisine	Valerio Pescetelli
Sous Chef, Suites & Stewards	
Sous Chef, Quick Service	
Executive Assistant, Hospitality	Nicole Swinden
Suites & Catering Sales Administrator	
Assistant Manager, Quick Service	Cara Ball
	Jamie Brandon
	Drew Jardine
Assistant Manager, Suites	
Assistant Manager, Catering	Kristina Liland
Assistant Warehouse Manager	
Operations Supervisor	Ranjit Sekhon
Coordinator, Premium Beverage	Roland Lam

### CANUCKS TEAM STORE

Director, Retail & Consumer Product Marketing	Janeil Mackay
Sales & Service Manager	Wynn Moody
Merchandiser/Buyer - Premium Product	Jill White
Merchandiser/Buyer - Premium Product	Alisa Knox
Retail Store Manager (Pro Shop)	Stu Lyster
Assistant Store Manager (Robson)	Soraya Khalil
Assistant Manager, Sales & Service	Chris Klimek
Assistant Retail Manager, Events	Markus Karlsson
Warehouse Supervisor	Jason Callaghan
Retail Administrative Coordinator	Kristine Del Rosario

### TRAVEL

Travel Manager	Cathie Moroney
DIGITAL	

DIGITAL	
Director, Digital	inghorn
Manager, Digital	
Web DeveloperMar	k Niehe
Coordinator, Digital RevenueJa	mes Liu
Social Media Coordinator Laur	a Wong

# **PLAYOFF SCHEDULE**

# 2014.15 NHL STANLEY CUP PLAYOFF SCHEDULE

# FIRST ROUND

# WESTERN CONFERENCE QUARTERFINALS

DATE	TIME (PT)	#2 VANCOUVER VS #3 CALGARY	NETWORK
Wednesday, April 15	7 p.m.	Calgary at Vancouver	CBC, TVA Sports, USA
Friday, April 17	7 p.m.	Calgary at Vancouver	CBC, TVA Sports, CNBC
Sunday, April 19	7 p.m.	Vancouver at Calgary	CBC, TVA Sports, NBCSN
Tuesday, April 21	7 p.m.	Vancouver at Calgary	CBC, TVA Sports, USA
*Thursday, April 23	TBD	Calgary at Vancouver	CBC
*Saturday, April 25	TBD	Vancouver at Calgary	CBC
*Monday, April 27	TBD	Calgary at Vancouver	CBC

\*Additional game dates if required



# 2014.15 STANLEY CUP PLAYOFF MEDIA INFORMATION

# MEDIA RELATIONS STAFF

#### **Chris Brumwell**

Vice President, Communications & Community Partnerships 604.899.4623 | chris.brumwell@canucks.com

#### Ben Brown

Director, Media Relations & Team Operations 604.899.4609 | ben.brown@canucks.com (Interview, Broadcast Requests)

### Stephanie Maniago

Manager, Media Relations & Publications 604.899.4622 | stephanie.maniago@canucks.com (Interview, Statistical Requests)

### Alfred De Vera

Coordinator, Media Relations & Publications 604.899.4620 | alfred.devera@canucks.com (Player Radio Interview, Credential Requests)

### **Michelle Gaudet**

Student Associate, Media Relations 604.899.4654 | media.relations@canucks.com

# CANUCKS MEDIA HOTLINE 604.899.4995

The Vancouver Canucks Media Hotline is a recorded message featuring practice times, travel information, player transactions and other important media information.

# CANUCKS MEDIA WEBSITE Canucks.com/mediarelations

The Vancouver Canucks Media Website provides access to Canucks clippings, game notes, media availability access schedule, press releases, statistics, arena information, directions, and more. To access, please use the below information:

Login: media.relations@canucks.com Password: Canucks1970

# ACCREDITATION

**Playoff Passes:** Issued to print, radio, and television media members who cover the Vancouver Canucks on a regular basis as part of their work requirements. In some cases, passes will be granted on a round by round basis due to the availability of seating.

Single Game Passes: Media members from accredited newspapers, magazines, wire services, television stations and radio outlets requesting a single-game media pass must make a written request on the stationary letterhead of the applying outlet at least **48** hours prior to the game. Requests should be made via email to alfred.devera@canucks.com.

**Important Note:** The media is reminded that press box seating is assigned and reserved for working members of media covering a particular game or series of games. Media passes must be displayed at all times. In all cases, passes are non-transferable and any unauthorized use will subject the bearer to ejection from Rogers Arena and forfeiture of the credential. Please see back of game pass for team and League policies.

# MEDIA ENTRANCE – GATE 9

All media must access Rogers Arena through Gate 9 on the south side of the building (Griffiths Way). Please check in at the media credential station/security station located inside Gate 9. Media can access the Press Box and Gondola on Level 500 from the Gate 9 elevators. Auxiliary press areas are also accessible from Gate 9.

# MEDIA PARKING

Rogers Arena is unable to provide complimentary parking to members of the media. Media personnel are encouraged to use public transportation or one of the parking lots around Rogers Arena during games.

# INTERNET

The Vancouver Canucks provide complimentary wireless internet to media in the press box, auxiliary press areas, Norm Jewison media room and photography suite. Hardwire jacks will also be available in the press box, auxiliary press areas and Norm Jewison media room.

For Apple users:

Network: VCLGUEST2

Password: StanleyCup

### Wireless Internet

Network: VCLGUEST Username: guest Password: raguest

INTERVIEWS

In accordance with NHL policy, game-day interviews are permitted within five minutes following the morning skate and within five minutes following the conclusion of a game. Canucks Head Coach Willie Desjardins will conduct game-day interviews in the media workroom located across the hall from the dressing rooms.

# TELEVISION/RADIO

Television and radio broadcast booths are located in the media gondola on level 500 and are most easily accessed by taking the Gate 9 elevators. The media relations department is pleased to arrange pre-tapes and quick hit interviews according to NHL guidelines. Pre-tape and quick hit requests should be made with the Canucks Media Relations Department no later than the morning skate.

# PHOTOGRAPHERS

Photographers on assignment from accredited newspapers, magazines, and wire services may have their assignment editor apply for single game photo passes by emailing alfred.devera@canucks.com at least 48 hours prior to the game they are assigned to shoot. Beat photographers will receive playoff passes and will shoot from their assigned seats. Assignment photographers will be designated a seat.

**Strobe Rentals:** Those photographers wishing to set up strobe lighting must first contact the Canucks Image Resource Coordinator for the necessary authorization, at 604.899.7448. Strobes are often booked quickly and photographers are encouraged to make requests as early as possible.

# PRESS SERVICE & AREAS

The following services are provided to all accredited media members:

- 1 Game notes and line-up sheets are available by 10:00 am on game days.
- 2 Between-period game summaries and post-game final statistics will be distributed to the media.
- 3 Out-of-town scores and officiating decisions will be provided upon availability.
- 4 Closed circuit television monitors with instant replay are situated throughout the press box.
- 5 A media workroom, the Norm Jewison media room, is situated at dressing room level.
- 6 Multiple Press Boxes and press areas will be utilized during the playoffs and available via express elevator at gate 9 (south side of the building). The main press box with meal service and snacks will be located on level 500. Auxiliary press areas will be announced at a later date. Stats and game-related information will be provided in all press areas. Seating charts will be posted throughout all press areas.

# DRESSING ROOMS

The dressing rooms for both the home and visiting team are located on Level 000 of Rogers Arena. Unless otherwise indicated, dressing rooms are open to the media within five minutes following the conclusion of the game. All media members must have their passes displayed in order to gain access to the dressing room. The dressing rooms are accessible post game from the Press Box via the South Elevators at Gate 9.

# FOOD & DRINK SERVICE

A media meal is available for purchase on game nights. Complimentary soft drinks, coffee, water and popcorn are also available to everyone in the level 500 press box. Media are also invited to purchase food from the various concessions located on the public concourses at Rogers Arena. Alcoholic beverages are prohibited in the press box and auxiliary press areas.

# FAX/PHOTOCOPY SERVICE

Complimentary fax and photocopy service is available upon request. For assistance, please contact a media relations representative.

## VANCOUVER CANUCKS GAME NIGHT MEDIA SERVICES STAFF

Godfrey Rockwood Bill Hinksman Ryan Macey Narinder Badesha Mike McAleer Sunny Sung Trevor Vellenoweth

# PLEASE BE ADVISED THAT MEDIA Passes must be displayed at All times

# **CANUCKS HOCKEY OPS EXECUTIVE**



PRESIDENT OF HOCKEY OPERATIONS, Alternate governor, NHL

Born: April 11, 1970 Birthplace: Medicine Hat, AB Residence: Vancouver, BC Family: Wife, Cristina Trevor Linden joined the Vancouver Canucks front office as President of Hockey Operations & Alternate Governor, NHL, on April 9, 2014. He is one of the most accomplished and celebrated players in team history, with leadership and community connections rooted in British Columbia for more than two decades.

Linden is responsible for all hockey operations, including the coaching and scouting staffs, player procurement and development, and minor league affiliations and operations. He also serves as Alternate Governor, NHL.

Linden retired as a Canuck on the 20th anniversary of his draft day, June 11, 2008. Following his retirement, Linden continued to give back to the community through the Trevor Linden Foundation. He also became a member of the business community through several real estate developments and the launch of two fitness clubs: Club 16 – Trevor Linden Fitness and Orange Theory Fitness.

Linden left the NHL after 19 seasons, having recorded 867 career points (375-492-867) in 1382 regular season games with the Canucks, Montreal Canadiens, New York Islanders and Washington Capitals. Throughout his career, Linden was a proven playoff performer. In 124 playoff games, he recorded 99 points (34-65-99) and 104 penalty minutes. Of his 124 playoff games, 118 came in a Canucks uniform, highlighted by 25 points (12-13-25) in 24 games during the Canucks 1994 Stanley Cup run.

Linden served as a player representative beginning in 1990 and was elected President of the National Hockey League Players Association, serving from 1998 to 2006.

Linden completed his NHL career among the all-time League leaders in a number of statistical categories. He ranks 38th in games played (1382), is tied for 107th in goals scored (375) and ranks 111th in points (867) scored in NHL history.

After being drafted second overall by the Canucks in 1988,


Linden enjoyed immediate success, finishing runner-up for the 1989 Calder Trophy and being named The Hockey News Rookie-of-the-Year. In his first eight NHL seasons, Linden recorded 30 or more goals six times.

In 1991.92, Linden, just 21-years-old at the time, was named the Canucks captain, becoming the youngest captain in the NHL.

Linden wore the "C" as Canucks captain for seven seasons, the third longest tenure as captain in club history (behind Stan Smyl and Markus Naslund). After spending his first 10 NHL seasons in Vancouver, Linden went on to play parts of five seasons with the Canadiens, Islanders and Capitals before returning for six more years in a Canucks sweater after he was re-acquired in November of 2001.

During his 19 seasons, Linden was a two-time NHL All-Star (1990.91 and 1991.92) and represented Team Canada at the 1998 Winter Olympic Games in Nagano, Japan. When he retired, he was the Canucks all-time leader in games played (1140), assists (415) and was second in goals (318) and points (733). His 118 games, 34 goals, 61 assists and 95 points in the playoffs remain club records.

Just as impressive as his on-ice accomplishments are his off-ice contributions. In his final NHL season, Linden was named the recipient of the NHL Foundation Player Award which is awarded annually to the NHL player "who applies the core values of hockey—commitment, perseverance and teamwork—to enrich the lives of people in his community". In 1997, Linden was awarded the King Clancy Memorial Trophy which is given annually to the NHL player who best exemplifies leadership qualities on and off the ice and who has made a significant humanitarian contribution in his community. In 2011, Linden was also appointed by Governor General David Johnston to the Order of Canada for his cited "ongoing sportsmanship and community engagement as a respected leader both on and off the ice."



#### **GENERAL MANAGER**

Born: April 29, 1963 Birthplace: Edmonton, AB Residence: Vancouver, BC Family: Wife, Rhonda; Sons, Brandon and Nicholas; Daughters, Danica and Isabella Jim Benning became the 11th general manager in Canucks history with his appointment May 21, 2014. In his first season with Vancouver, Benning signed a number of notable free agents including Ryan Miller and Radim Vrbata and orchestrated trades for Nick Bonino, Luca Sbisa and Derek Dorsett.

Prior to joining the Canucks, he spent eight seasons with the Boston Bruins. He joined the Bruins in July of 2006 as the Director of Player Personnel before being named Assistant General Manager July 14, 2007. In that position, he served as an advisor to General Manager Peter Chiarelli on all matters pertaining to player evaluation, trades and free agent signings, in addition to assisting the General Manager in overseeing all individuals in their specific duties for the Bruins.

Benning joined the Bruins after 12 seasons in the Buffalo Sabres organization including eight seasons as the team's Director of Amateur Scouting. In that position, he oversaw the club's scouting staff and led the team at the annual NHL Entry Draft, in addition to scouting prospects at the high school, college and junior hockey levels as well as in Europe.

A former defenceman, he was drafted by the Toronto Maple Leafs, sixth overall, in the 1981 NHL Entry Draft following a record setting season with the WHL Portland Winter Hawks. He set WHL records for most consecutive games with an assist (30) and point (45) as well as most points by a defenceman (111). Following his WHL career, Benning played nine seasons in the NHL with the Maple Leafs and Vancouver Canucks. He played one season in Italy before retiring as a player in 1992 and attended college for one year before joining the Anaheim organization as an amateur scout in 1993.94.

Jim and his family reside in Portland, OR, during the offseason.



VICTOR DE BONIS

#### CHIEF OPERATING OFFICER, Alternate governor, NHL


Born: May 17, 1966 Birthplace: Vancouver, BC Residence: Vancouver, BC Family: Wife, Mary; Daughters, Valendina & Angelica; Son, Victor



# LAURENCE GILMAN

# VICE PRESIDENT, HOCKEY OPERATIONS & ASSISTANT GENERAL MANAGER

Born: January 6, 1965 Birthplace: Winnipeg, MB Residence: Vancouver, BC Family: Wife, Michelle; Son, Tyler; Daughter, Samantha



# ASSISTANT GENERAL MANAGER

Born: February 23, 1952 Birthplace: Melfort, SK Residence: Irvine, CA Family: Wife, Cathye; Sons, Brett & Garrett; Daughter, Marissa



# SENIOR ADVISOR TO THE GENERAL MANAGER & DIRECTOR, PLAYER DEVELOPMENT


Born: January 28, 1958 Birthplace: Glendon, AB Residence: West Vancouver, BC Family: Wife, Jenniffer; Son, Spencer; Daughters, Jilian & Natalie



VICE PRESIDENT, PLAYER PERSONNEL Born: October 8, 1968 Birthplace: Syosset, NY Residence: Vancouver, BC

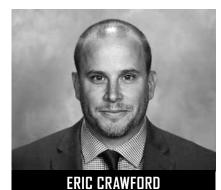
Family: Wife, Susanne; Sons, Cullen and Colton;

Daughter, Kirsten




VICE PRESIDENT, HOCKEY ADMINISTRATION, Entertainment and content


Born: September 2, 1975 Birthplace: Woolich, ENG Residence: Vancouver, BC Family: Wife, Tamsin; Daughter, Elsa



DIRECTOR, PLAYER PERSONNEL Born: April 16, 1973 Birthplace: Belleville, ON Residence: Belleville, ON Family: Wife, Kim; Daughters, Grace & Ruby; Son, Charlie



CHIEF AMATEUR SCOUT Born: September 3, 1955 Birthplace: North Battleford, SK Residence: Vancouver, BC Family: Wife, Joan; Son, Blair; Daughter, Leah



ASSOCIATE CHIEF AMATEUR SCOUT Born: February 18, 1956 Birthplace: Solleftea, Sweden Residence: Vancouver, BC Family: Wife, Cathie; Son, Adam; Daughters, Linda & Therese


# **CANUCKS HOCKEY OPS EXECUTIVE**



JONATHAN WALL

DIRECTOR OF HOCKEY ADMINISTRATION

Born: October 13, 1974 Birthplace: Vancouver, BC Residence: Vancouver, BC Family: Wife, Sarah; Son, Jack; Daughter Aliya



**GOALTENDING CONSULTANT** Born: April 22, 1976 Birthplace: Mont-Laurier, QC Residence: Oakville, ON Family: Wife, Nikki; Two children



RYAN JOHNSON

### PLAYER DEVELOPMENT CONSULTANT

Born: June 14, 1976 Birthplace: Thunder Bay, ON Residence: Fort Lauderdale, FL Family: Wife, Jennifer; Son, Rowan



TEAM PHYSICIAN & DIRECTOR, HUMAN PERFORMANCE Born: October 11, 1963 Birthplace: Johannesburg, South Africa Residence: Vancouver, BC




STRENGTH & CONDITIONING COACH Born: September 14, 1967 Birthplace: Kamloops, BC Residence: Langley, BC Family: Wife, Cara; Sons, Sami, Max, Calvin & Henry



**ASSISTANT STRENGTH & CONDITIONING COACH** Born: October 26, 1978 Birthplace: Redwood City, CA Residence: Vancouver, BC Family: Wife, Katie; Daughter, Bryndy; Son, Jack

# **COACHING STAFF**



HEAD COACH

Born: February 11, 1957 Birthplace: Climax, SK Residence: Vancouver, BC Family: Wife, Rhonda; Sons, Brayden & Jayce; Daughter, Sheehan Willie Desjardins became the 18th Head Coach in Vancouver Canucks history on June 23, 2014. In his first season behind an NHL bench, Desjardins led the team to a 48-29-5 record. The 2014.15 season marked the fifth highest win total in franchise history.

Since the inception of the shootout, Desjardins has posted the third best record for an NHL coach in his rookie year. He also posted the second most wins for a Canucks coach in their first season with the team; Alain Vigneault collected 49 in 2006.07.


Desjardins joined the Canucks organization from the Texas Stars of the American Hockey League, where he led the Stars to a Calder Cup Championship in 2014. Desjardins served as Head Coach of the Texas Stars for two seasons compiling a 91-40-21 (.667) regular season record in 152 AHL games. He was awarded the Louis A. R. Pieri Award as the AHL's Coach of the Year in 2013, his first season with Texas. Desjardin's second season with Texas produced a regular season record of 48-18-10 (.697) and a 15-6 playoff record culminating in the Stars' first Calder Cup Championship. Desjardins began his four year tenure with the Stars organization as an Associate Coach with Dallas before serving as Head Coach of their AHL affiliate. From 2002 to 2010 Desjardins was Head Coach of the Medicine Hat Tigers of the WHL adding the role of General Manager in 2005. Desjardins twice led the Tigers to Western Hockey League championships winning the President's Cup in the 2003.04 and 2006.07 seasons. In two Memorial Cup berths Desjardins' Tigers advanced to the Finals once in 2007. Desjardins was awarded the Dunc McCallum Memorial Trophy as the WHL's Coach of the Year for the 2005.06 season. He was also honoured by the Canadian Hockey League and presented with the Brian Kilrea Coach of the Year Award that same season. Desjardins' first WHL Head Coaching role was with the Saskatoon Blades in the 1997.98 season.

Internationally, Desjardins has represented Canada as Head Coach in 2010 (silver) and Assistant Coach in 2009 (gold) at the World Junior Championships. He was Assistant Coach for the Canadian national men's team when Canada finished fourth at the at the 1999 IIHF World Championship in Norway.

Desjardins played major junior hockey for the Lethbridge Broncos of the Western Hockey League from 1974 through 1977. He won the 1982.83 Major W.J. "Danny" McLeod Award as the University Cup Tournament MVP, selected by members of the CIS Men's Hockey Coaches Association.

SEASON	TEAM	LEA	GC	w	L	т	OTL	PCT
1997.98	Saskatoon	WHL	39	10	23	6	0	.333
2002.03	Medicine Hat	WHL	72	29	34	2	7	.465
2003.04	Medicine Hat	WHL	72	40	20	9	3	.639
2004.05	Medicine Hat	WHL	72	45	21	4	2	.667
2005.06	Medicine Hat	WHL	72	47	16	0	9	.715
2006.07	Medicine Hat	WHL	72	52	17	0	3	.743
2007.08	Medicine Hat	WHL	72	43	22	0	7	.646
2008.09	Medicine Hat	WHL	72	36	29	0	7	.549
2009.10	Medicine Hat	WHL	72	41	23	0	8	.625
2012.13	Texas	AHL	76	43	22	0	11	.638
2013.14	Texas	AHL	76	48	18	0	10	.697
2014.15	Vancouver	NHL	82	48	29	0	5	.616
VANCOUVE	R/NHL TOTALS		82	48	29	0	5	.616

# **COACHING STAFF**




DOUG LIDSTER


ASSISTANT EDACH Born: October 18, 1960 Birthplace: Kamloops, BC Residence: Vancouver, BC Family: Wife, Joanne; Sons, Ryan and Colin; Daughter, Brianna



ASSISTANT COACH Born: August 12, 1971 Birthplace: Hudson Bay, SK Residence: Vancouver, BC Family: Wife, Nicole; Son, Landen; Daughters, Emma, Brielle & Grace



ASSISTANT CDACH Born: June 6, 1951 Birthplace: Stettler, AB Residence: Vancouver, BC Family: Son, Daryl; Daughters, Alexis, Lacey & Kristy



GDALTENDING CDACH Born: June 28, 1960

Birthplace: Moncton, NB Residence: Vancouver, BC Family: Sons, Mathieu & Benoit



VIDED CDACH Born: April 18, 1977 Birthplace: Vancouver, BC Residence: Vancouver, BC



SKILL COACH Born: August 30, 1973 Birthplace: Winnipeg, MB Residence: Vancouver, BC Family: Daughter, Dani-Lynne

# FINAL TEAM SCORING

POS	ND.	PLAYER	GP	AVG TOI	G	A	PTS	+/-	PIM	РР	SH	GW	S	PCTG
L	22	Daniel Sedin	82	18:21	20	56	76	5	18	4	0	5	226	8.8
с	33	Henrik Sedin	82	18:36	18	55	73	11	22	5	0	0	101	17.8
R	17	Radim Vrbata	79	16:36	31	32	63	6	20	12	0	7	267	11.6
С	13	Nick Bonino	75	16:55	15	24	39	7	22	1	0	6	149	10.1
L	20	Chris Higgins	77	15:47	12	24	36	8	16	3	0	1	171	7.0
R	14	Alex Burrows	70	15:28	18	15	33	0	68	4	1	3	145	12.4
R	36	Jannik Hansen	81	13:58	16	17	33	-6	27	0	1	2	145	11
D	23	Alex Edler	74	23:58	8	23	31	13	54	5	0	2	175	4.6
С	27	Shawn Matthias	78	13:06	18	9	27	-3	16	1	0	0	132	13.6
С	53	Bo Horvat*	68	12:15	13	12	25	-8	16	0	1	1	93	14
R	51	Derek Dorsett	79	12:02	7	18	25	4	175	0	2	3	89	7.9
R	7	Linden Vey*	75	13:10	10	14	24	-3	18	4	0	2	61	16.4
D	2	Dan Hamhuis	59	21:31	1	22	23	0	44	1	0	0	82	1.2
D	6	Yannick Weber	65	17:11	11	10	21	4	30	5	0	1	117	9.4
R	15	Brad Richardson	45	14:28	8	13	21	0	34	0	1	1	66	12.1
D	8	Chris Tanev	70	21:04	2	18	20	8	12	0	0	1	53	3.8
R	9	Zack Kassian	42	12:37	10	6	16	-5	81	1	0	3	55	18.2
D	3	Kevin Bieksa	60	20:49	4	10	14	0	77	0	0	1	99	4
L	41	Ronalds Kenins*	30	12:16	4	8	12	-2	8	0	0	0	38	10.5
D	5	Luca Sbisa	76	18:46	3	8	11	-8	46	0	0	2	79	3.8
D	18	Ryan Stanton	54	16:00	3	8	11	9	35	0	0	0	59	5.1
L	47	Sven Baertschi	3	12:02	2	0	2	0	4	0	0	0	4	50
D	44	Adam Clendening*	17	17:27	0	2	2	1	8	0	0	0	15	0.0
D	26	Frank Corrado*	10	15:40	1	0	1	-7	0	0	0	0	8	12.5
D	55	Alex Biega	7	15:47	1	0	1	-2	0	0	0	1	7	14.3
L	21	Brandon McMillan	8	11:01	0	1	1	-1	0	0	0	0	7	0.0
L	29	Tom Sestito	3	6:14	0	1	1	1	7	0	0	0	1	0.0
R	46	Nicklas Jensen*	5	9:33	0	0	0	-1	0	0	0	0	7	0.0
L	39	Brandon DeFazio	2	5:56	0	0	0	0	0	0	0	0	2	0.0

# GOALTENDERS

ND.	GOALTENDER	GPI	MIN	AVG	W	L	OT	SO	GA	SA	SV%	G	A	PIM
30	Ryan Miller	45	2,541:31	2.53	29	15	1	6	107	1,198	.911	0	0	0
31	Eddie Lack	41	2,323:57	2.45	18	13	4	2	95	1,201	.921	0	0	2
35	Jacob Markstrom	3	77:38:00	3.08	1	1	0	0	4	33	.879	0	0	0

**\*INDICATES ROOKIE STATUS** 

# HIGHS & LOWS

# CANUCKS MOST-ONE PERIOD

Goals	4 – Twice, Latest Nov. 28/14 at CBJ, 3rd
Goals Allowed	4 – Twice, Latest Feb. 26/15 at BUF, 3rd
Shots	21 – Oct. 11/14 vs EDM, 2nd
Shots Allowed	22 – Dec. 7/14 at OTT, 2nd

# CANUCKS FEWEST-ONE PERIOD

Shots	1 – Jan. 19/15 at FLA, 3rd
Shots Allowed	2 – Mar. 5/15 at ARI, 2nd

# CANUCKS MOST-ONE GAME

Goals	7 – Dec. 22/14 vs ARI
Goals Allowed	7 – Oct. 24/14 at COL
Shots	46 – Twice, Latest Dec. 6/14 at TOR
Shots Allowed	48 – Oct. 24/14 at COL
Penalty Minutes	39 – Mar. 31/15 at NSH
Penalty Minutes, Opp	31 – Twice, Latest Feb. 7/15 vs PIT

# CANUCKS LARGEST-ONE GAME

Margin of victory	6 goals – Dec. 22/14 vs ARI, 7-1
Margin of Defeat	5 goals – Nov. 14/14 vs ARI, 5-0

# CANUCKS LONGEST-SEASON

Win Streak	4 games – Twice, Latest Dec. 20-30/14
Point Streak	5 games – Nov. 19-28/14
Winless Streak	5 games – Dec. 6-17/14
Pointless Streak	3 games – Twice, Latest Jan. 8-13/15

### Individual most—One game

Goals	3 – Twice: Jannik Hansen, Nov. 23/14 vs CHI; Shawn Matthias, Feb. 13/15 vs BOS
Goals Allowed	3 – Martin Hanzal, Nov. 14/14 vs ARI
Assists	3 – Six times: Alex Edler, Apr. 9/15 vs ARI; Nick Bonino, Nov. 28/14 at CBJ; Daniel Sedin (x3), Latest Jan. 3/15 vs DET; Bo Horvat, Nov. 23/14 vs CHI
Assists Allowed	3 – Seven times: Mathieu Perreault, Apr. 4 at WPG; T.J. Oshie, Mar. 1/15 vs STL; Adam Larsson, Feb. 20/15 at NJ; Mikko Koivu, Feb. 9/15 at MIN; Bobby Ryan, Dec. 7/14 at OTT; Alec Martinez, Nov. 8/14 at LA; Tyson Barrie, Oct. 24/14 at COL
Points	3 – 17 times: Linden Vey, Nov. 30/14 at DET (2-1-3); Nick Bonino, Nov. 28/14 at CBJ (3-3-3); Brad Richardson, Dec. 4/14 at PIT (2-1-3); Radim Vrbata, Mar. 24/15 vs WPG (2-1-3); Daniel Sedin (x5), Latest Apr. 4/15 at WPG (1-2-3); Shawn Matthias, Feb. 13/15 vs BOS (3-0-3); Henrik Sedin (Twice), Latest Mar. 24/15 vs WPG (1-2-3); Jannik Hansen, Nov. 23/14 vs CHI (3-0-3); Derek Dorsett, Mar. 14/15 vs TOR (1-2-3); Bo Horvat, Nov. 23/14 vs CHI (0-3-3); Alex Edler, (Twice), Latest Apr. 11/15 vs EDM (1-2-3)
Points Allowed	4 – Mika Zibanejad, Dec. 7/14 at OTT (2-2-4); Colin Wilson, Jan. 13/15 at NSH (2-2-4)
Saves	41 – Eddie Lack, Dec. 7/14 at OTT
Saves, Opponent	44 – Jonathan Bernier, Dec. 6/14 at TOR

### Individual Longest—Season

Goal Streak	4 – Daniel Sedin, Apr. 4-11/15 (4-4-8)
Assist Streak	5 – Three times: Daniel Sedin (Twice), Latest Feb. 16-24/15 (1-7-8); Chris Higgins, Feb. 9-16/15 (0-6-6)
Point Streak	8 – Twice: Henrik Sedin (6-7-13), Feb. 16/15 to Mar. 3/15; Radim Vrbata, (3-6-9), Jan. 30/15 to Feb. 13/15

# CANUCKS SCHEDULE & RESULTS

			RESULT			R	RECORD		SHI	ITS	GW/GD GOAL	GOALTENDERS		
#	DATE		OPP	RES	SCORE	W	L	0	VAN	OPP	SCORER	WIN	LOSS	ATTENDANCE
1	Oct. 8	Α	at CGY	W	4-2	1	0	0	33	25	Vrbata	Miller	Hiller	19,289
2	Oct. 11	Н	EDM	W (SO)	5-4	2	0	0	43	29	Higgins	Miller	Fasth (OT)	18,870
3	Oct. 17	Α	at EDM	W	2-0	0	0	0	30	28	Miller	Miller	Scrivens	16,839
4	Oct. 18	Н	ТВ	L	2-4	3	1	0	32	24	Callahan	Bishop	Lack	18,647
5	Oct. 21	A	at DAL	L	3-6	3	2	0	46	28	Benn	Lehtonen	Miller	15,678
6	Oct. 23	A	at STL	W	4-1	4	2	0	23	32	Bonino	Miller	Allen	16,099
7	Oct. 24	A	at COL	L	3-7	4	3	0	29	48	Briere	Varlamov	Lack	17,119
8	Oct. 26	Н	WSH	W	4-2	5	3	0	34	22	Sbisa	Miller	Peters	18,427
9	Oct. 28	Н	CAR	W	4-1	6	3	0	25	30	Vey	Miller	Ward	18,234
10	Oct. 30	Н	MTL	W (OT)	3-2	7	3	0	30	25	D. Sedin	Miller	Price (OT)	18,870
11	Nov. 1	Α	at EDM	W	3-2	8	3	0	30	27	Dorsett	Miller	Scrivens	16,839
12	Nov. 2	Н	NSH	L	1-3	8	4	0	27	33	Forsberg	Rinne	Lack	18,395
13	Nov. 4	Α	at COL	W	5-2	9	4	0	37	22	Bonino	Miller	Varlamov	13,221
14	Nov. 6	A	at SJ	W	3-2	10	4	0	19	36	Bonino	Miller	Niemi	17,562
15	Nov. 8	Α	at LA	L	1-5	10	5	0	19	36	Muzzin	Quick	Miller	18,230
16	Nov. 9	A	at ANA	W (SO)	2-1	11	5	0	35	29	Bonino	Lack	Andersen (OT)	16,749
17	Nov. 11	н	OTT	W (OT)	4-3	12	5	0	37	24	D. Sedin	Miller	Anderson (OT)	18,775
18	Nov. 14	Н	ARI	L	0-5	12	6	0	35	23	Hanzal	Dubnyk	Miller	18,708
19	Nov. 19	Α	at EDM	W	5-4	13	6	0	31	32	Weber	Miller	Scrivens	16,839
20	Nov. 20	Н	ANA	O (SO)	3-4	13	6	1	28	26	Perry	Andersen	Lack (OT)	18,870
21	Nov. 23	н	CHI	W	4-1	14	6	1	30	25	Hansen	Miller	Crawford	18,663
22	Nov. 25	Н	NJ	W	2-0	15	6	1	36	20	Burrows	Miller	Schneider	18,606
23	Nov. 28	Α	at CBJ	W	5-0	16	6	1	30	31	Higgins	Miller	Bobrovsky	14,121
24	Nov. 30	A	at DET	L	3-5	16	7	1	33	30	DeKeyser	Howard	Miller	20,027
25	Dec. 2	Α	at WSH	W	4-3	77	7	1	32	25	D. Sedin	Miller	Holtby	18,506
26	Dec. 4	A	at PIT	W	3-0	18	7	1	31	22	Richardson	Lack	Greiss	18,463
27	Dec. 6	A	at TOR	L	2-5	18	8	1	46	28	Holland	Bernier	Miller	19,346
28	Dec. 7	A	at OTT	O (OT)	3-4	18	8	2	33	45	Karlsson	Anderson	Lack (OT)	16,870
29	Dec. 9	Α	at MTL	L	1-3	18	9	2	16	25	Plekanec	Price	Miller	21,286
30	Dec. 13	Н	NYR	L	1-5	18	10	2	30	23	J. Miller	Lundqvist	Miller	18,870
31	Dec. 17	н	DAL	L	0-2	18	11	2	27	29	Sceviour	Lehtonen	Lack	18,755
32	Dec. 20	Н	CGY	W (OT)	3-2	19	11	2	32	28	Tanev	Miller	Hiller (OT)	18,747
33	Dec. 22	н	ARI	W	7-1	20	11	2	40	39	Bieksa	Miller	Smith	18,794
34	Dec. 28	A	at ANA	O (OT)	1-2	20	11	3	14	31	Fowler	Andersen	Miller (OT)	17,374
35	Dec. 30	Α	at SJ	W	3-1	21	11	3	21	32	Hansen	Miller	Stalock	17,562
36	Jan. 1	Н	LA	L	2-3	21	12	3	16	40	Stoll	Quick	Miller	18,870
37	Jan. 3	н	DET	W	4-1	22	12	3	24	30	Vrbata	Miller	Howard	18,870
38	Jan. 6	Н	NYI	W	3-2	23	12	3	20	23	Vey	Lack	Halak	18,562
39	Jan. 8	н	FLA	L	1-3	23	13	3	33	30	Barkov	Luongo	Miller	18,799
40	Jan. 10	Н	CGY	L	0-1	23	14	3	36	23	Backlund	Ortio	Lack	18,870
41	Jan. 3	Α	NSH	L	1-5	23	15	3	31	30	Rinne	Rinne	Lack	15,726

# CANUCKS SCHEDULE & RESULTS

			RESULT			R	RECORD		SHOTS		GW/GD GOAL	DAL GOALTENDERS		
#	DATE		OPP	RES	SCORE	W	L	0	VAN	OPP	SCORER	WIN	LOSS	ATTENDANCE
42	Jan. 15	A	at PHI	W	4-0	24	15	3	22	30	Bonino	Miller	Emery	19,571
43	Jan. 16	А	at CAR	W	3-0	25	15	3	17	28	Dorsett	Miller	Ward	13,093
44	Jan. 19	А	at FLA	W	2-1	26	15	3	23	24	Horvat	Miller	Luongo	9,373
45	Jan. 20	А	at TB	L	1-4	26	16	3	28	26	Killorn	Bishop	Miller	18,517
46	Jan. 27	Н	ANA	L	0-4	26	17	3	17	24	Beleskey	Andersen	Miller	18,813
47	Jan. 30	Н	BUF	W	5-2	27	17	3	38	22	Bonino	Miller	Hackett	18,570
48	Feb. 1	Н	MIN	L	2-4	27	18	3	37	20	Vanek	Dubnyk	Miller	18,438
49	Feb. 3	Н	WPG	W (OT)	3-2	28	18	3	33	28	Sbisa	Lack	Pavelec (OT)	18,509
50	Feb. 5	Н	SJ	L	1-5	28	19	3	34	38	Karlsson	Niemi	Miller	18,508
51	Feb. 7	Н	PIT	W	5-0	29	19	3	27	31	Burrows	Miller	Greiss	18,870
52	Feb. 9	А	at MIN	L	3-5	29	20	3	25	32	Suter	Dubnyk	Miller	18,804
53	Feb. 11	А	at CHI	W (OT)	5-4	30	20	3	36	41	D. Sedin	Lack	Crawford (OT)	21,346
54	Feb. 13	Н	BOS	W	5-2	31	20	3	25	23	Vrbata	Miller	Rask	18,870
55	Feb. 14	А	at CGY	L	2-3	31	21	3	30	34	Bouma	Ramo	Miller	19,289
56	Feb. 16	Н	MIN	W	3-2	32	21	3	29	22	Biega	Lack	Dubnyk	18,465
57	Feb. 19	А	at NYR	W (SO)	5-4	33	21	3	28	34	Burrows	Miller	Talbot (OT)	18,006
58	Feb. 20	А	at NJ	L	2-4	33	22	3	23	27	Cammalleri	Schneider	Lack	14,822
59	Feb. 22	А	at NYI	W	4-0	34	22	3	24	37	Kassian	Miller	Halak	16,170
60	Feb. 24	А	at BOS	W	2-1	35	22	3	28	41	Kassian	Lack	Rask	17,565
61	Feb. 26	А	at BUF	L	3-6	35	23	3	31	24	Mitchell	Neuvirth	Lack	19,070
62	Mar. 1	н	STL	W (SO)	6-5	36	23	3	31	39	Vrbata	Lack	Allen (OT)	18,870
63	Mar. 3	Н	SJ	L	2-6	36	24	3	28	30	Couture	Niemi	Markstrom	18,535
64	Mar. 5	А	at ARI	O (SO)	2-3	36	24	4	34	35	Gagner	Smith	Lack (OT)	12,589
65	Mar. 7	А	at SJ	W	3-2	37	24	4	34	40	Vrbata	Lack	Niemi	17,562
66	Mar. 9	Н	ANA	W	2-1	38	24	4	16	30	Kassian	Lack	Andersen	18,557
67	Mar. 12	Н	LA	L	0-4	38	25	4	19	20	Toffoli	Quick	Lack	18,663
68	Mar. 14	Н	TOR	W	4-1	39	25	4	35	29	Dorsett	Lack	Bernier	18,870
69	Mar. 17	Н	PHI	W	4-1	40	25	4	35	28	Burrows	Lack	Mason	18,870
70	Mar. 19	Н	CBJ	L	2-6	40	26	4	40	33	Atkinson	Bobrovsky	Lack	18,668
71	Mar. 21	А	at LA	W	4-1	41	26	4	42	26	Vrbata	Lack	Quick	18,230
72	Mar. 22	А	at ARI	W	3-1	42	26	4	44	27	Edler	Markstrom	Smith	12,405
73	Mar. 24	Н	WPG	W	5-2	43	26	4	30	28	Vrbata	Lack	Hutchinson	18,870
74	Mar. 26	Н	COL	L	1-4	43	27	4	34	38	Tanguay	Berra	Lack	18,870
75	Mar. 28	Н	DAL	O (OT)	3-4	43	27	5	36	40	Klingberg	Lehtonen	Lack (OT)	18,595
76	Mar. 30	А	at STL	W	4-1	44	27	5	22	24	Bonino	Lack	Elliott	19,204
77	Mar. 31	А	at NSH	W (SO)	5-4	45	27	5	25	38	Bonino	Lack	Rinne (OT)	17,113
78	Apr. 2	А	at CHI	L	1-3	45	28	5	36	38	Toews	Crawford	Lack	21,901
79	Apr. 4	А	at WPG	L	4-5	45	29	5	30	36	Stempniak	Pavelec	Lack	15,016
80	Apr. 6	н	LA	W (SO)	2-1	46	29	5	38	37	Higgins	Lack	Quick (OT)	18,870
81	Apr. 9	Н	ARI	W	5-0	47	29	5	32	28	D. Sedin	Lack	Smith	18,796
82	Apr. 11	н	EDM	W (OT)	6-5	48	29	5	23	28	Edler	Miller	Scrivens (OT)	18,870

# **CUMULATIVE GAME STATISTICS**

	R	ESULT		GO	GOALS SHOTS			P(	JWER PLA	Y	PEN	IALTY KILL	.ING	PENALTIES		
#	DATE	OPP	RES	GF	GA	FOR	OPP	РР	CUM	%	PK	CUM	%	PIM	CUM	AVG
1	Oct. 8	@ CGY	W	4	2	33	25	1/3	1/3	.333	4/4	4/4	1.000	12	12	12.0
2	Oct. 11	EDM	W (SO)	9	6	76	54	2/7	3/10	.300	2/3	6/7	.857	11	23	11.5
3	Oct. 17	@ EDM	W	11	6	106	82	0/3	3/13	.231	4/4	10/11	.909	8	31	10.3
4	Oct. 18	ТВ	L	13	10	138	106	1/6	4/19	.211	4/5	14/16	.875	14	45	11.3
5	Oct. 21	@ DAL	L	16	16	184	134	0/4	4/23	.174	5/6	19/22	.864	12	57	11.4
6	Oct. 23	@ STL	W	20	17	207	166	1/2	5/25	.200	4/5	23/27	.852	14	71	11.8
7	Oct. 24	@ COL	L	23	24	236	214	0/3	5/28	.179	3/4	26/31	.839	27	98	14
8	Oct. 26	WSH	W	27	26	270	236	2/5	7/33	.212	2/2	28/33	.848	4	102	12.8
9	Oct. 28	CAR	W (OT)	31	27	295	266	1/3	8/36	.222	3/3	31/36	.861	11	113	12.6
10	Oct. 30	MTL	W	34	29	325	291	1/2	9/38	.237	3/3	34/39	.872	6	119	11.9
11	Nov. 1	@ EDM	W	37	31	355	318	0/3	9/41	.220	3/3	37/42	.881	6	125	11.4
12	Nov. 2	NSH	L	38	34	382	351	1/3	10/44	.227	3/4	40/46	.870	10	135	11.3
13	Nov. 4	@ COL	W	43	36	419	373	0/4	10/48	.208	5/5	45/51	.882	10	145	11.2
14	Nov. 6	@ SJ	W	46	38	438	409	1/1	11/49	.224	3/4	48/55	.873	13	158	11.3
15	Nov. 8	@ LA	L	47	43	457	445	0/4	11/53	.208	2/2	50/57	.877	6	164	10.9
16	Nov. 9	@ ANA	W (SO)	49	44	492	474	0/3	11/56	.196	0/1	50/58	.862	14	178	11.1
17	Nov. 11	OTT	W (OT)	53	47	529	498	0/2	11/58	.190	1/1	51/59	.864	2	180	10.6
18	Nov. 14	ARI	L	53	52	564	521	0/3	11/61	.180	3/4	54/63	.857	15	195	10.8
19	Nov. 19	@ EDM	W	58	56	595	553	2/5	13/66	.197	4/5	58/68	.853	20	215	11.3
20	Nov. 20	ANA	O (SO)	61	60	623	579	0/1	13/67	.194	3/3	61/71	.859	6	221	11.1
21	Nov. 23	СНІ	W	65	61	653	604	0/2	13/69	.188	3/4	64/75	.853	8	229	10.9
22	Nov. 25	NJ	W	67	61	689	624	0/2	13/71	.183	0/0	64/75	.853	5	234	10.6
23	Nov. 28	@ CBJ	W	72	61	719	655	0/2	13/73	.178	3/3	67/78	.859	6	240	10.4
24	Nov. 30	@ DET	L	75	66	752	685	1/3	14/76	.184	2/4	69/82	.841	10	250	10.4
25	Dec. 2	@ WSH	W	79	69	784	710	3/4	17/80	.213	1/1	70/83	.843	4	254	10.2
26	Dec. 4	@ PIT	W	82	69	815	732	0/2	17/82	.207	3/3	73/86	.849	8	262	10.1
27	Dec. 6	@ TOR	L	84	74	861	760	0/6	17/88	.193	3/3	76/89	.854	8	270	10
28	Dec. 7	@ OTT	O (OT)	87	78	894	805	0/3	17/91	.187	6/7	82/96	.854	29	299	10.7
29	Dec. 9	@ MTL	L	88	81	910	830	0/2	17/93	.183	5/5	87/101	.861	10	309	10.7
30	Dec. 13	NYR	L	89	86	940	853	0/1	17/94	.181	0/0	87/101	.861	0	309	10.3
31	Dec. 17	DAL	L	89	88	967	882	0/4	17/98	.173	2/2	89/103	.864	11	320	10.3
32	Dec. 20	CGY	W (OT)	92	90	999	910	1/4	18/102	.176	3/3	92/106	.868	11	331	10.3
33	Dec. 22	ARI	W	99	91	1,039	949	3/6	21/108	.194	3/4	95/110	.864	17	348	10.6
34	Dec. 28	@ ANA	O (OT)	100	93	1,053	980	0/1	21/109	.193	4/4	99/114	.868	13	361	10.6
35	Dec. 30	@ SJ	W	103	94	1,074	1,012	0/0	21/109	.193	4/4	103/118	.873	8	369	10.5
36	Jan. 1	LA	L	105	97	1,090	1,052	1/1	22/110	.200	3/4	106/122	.869	8	377	10.5
37	Jan. 3	DET	W	109	98	1,114	1,082	2/4	24/114	.211	3/3	109/125	.872	12	389	10.5
38	Jan. 6	NYI	W	112	100	1,134	1,105	0/2	24/116	.207	3/3	112/128	.875	6	395	10.4
39	Jan. 8	FLA	L	113	103	1,167	1,135	0/6	24/122	.197	2/2	114/130	.877	10	405	10.4
40	Jan. 10	CGY	L	113	104	1,203	1,158	0/0	24/122	.197	2/2	116/132	.879	13	418	10.5
41	Jan. 13	@ NSH	L	114	109	1,234	1,188	0/2	24/124	.194	4/6	120/138	.870	12	430	10.5
42	Jan. 15	@ PHI	W	118	109	1,256	1,218	2/3	26/127	.210	4/4	124/142	.873	13	443	10.6

# CUMULATIVE GAME STATISTICS

	R	ESULT		GO	ALS	SHO	ITS	POWER PLAY			PE	NALTY KILL	.ING	PENALTIES		
#	DATE	OPP	RES	GF	GF	FOR	OPP	РР	CUM	%	PK	CUM	%	PIM	CUM	AVG
43	Jan. 16	@ CAR	W	121	109	1,273	1,246	0/2	26/129	.202	3/3	127/145	.876	6	449	10.4
44	Jan. 19	@ FLA	W	123	110	1,296	1,270	0/3	26/132	.197	4/4	131/149	.879	12	461	10.5
45	Jan. 20	@ TB	L	124	114	1,324	1,296	0/7	26/139	.187	5/5	136/154	.883	10	471	10.5
46	Jan. 27	ANA	L	124	118	1,341	1,320	0/3	26/142	.183	2/3	138/157	.879	6	477	10.4
47	Jan. 30	BUF	W	129	120	1,379	1,342	2/4	28/146	.192	4/6	142/163	.871	12	489	10.4
48	Feb. 1	MIN	L	131	124	1,416	1,362	0/4	28/150	.187	1/2	143/165	.867	11	500	10.4
49	Feb. 3	WPG	W (OT)	134	126	1,449	1,390	0/6	28/156	.179	2/3	145/168	.863	25	525	10.7
50	Feb. 5	SJ	L	135	131	1,483	1,428	0/3	28/159	.176	3/4	148/172	.860	8	533	10.7
51	Feb. 7	PIT	W	140	131	1,510	1,459	2/5	30/164	.183	4/4	152/176	.864	29	562	11.0
52	Feb. 9	@ MIN	L	143	136	1,535	1,491	0/1	30/165	.182	3/5	155/181	.856	19	581	11.2
53	Feb. 11	@ CHI	W (OT)	148	140	1,571	1,532	0/1	30/166	.181	2/4	157/185	.849	8	589	11.1
54	Feb. 13	BOS	W	153	142	1,596	1,555	0/3	30/169	.178	3/3	160/188	.851	6	595	11.0
55	Feb. 14	@ CGY	L	155	145	1,626	1,589	0/1	30/170	.176	2/2	162/190	.853	11	606	11.1
56	Feb. 16	MIN	W	158	147	1,655	1,611	0/1	30/171	.175	1/1	163/191	.853	2	608	10.9
57	Feb. 19	@ NYR	W (SO)	163	151	1,683	1,645	1/1	31/172	.180	3/3	166/194	.856	15	623	10.9
58	Feb. 20	@ NJ	L	165	155	1,706	1,672	0/3	31/175	.177	2/3	168/197	.853	8	631	10.9
59	Feb. 22	@ NYI	W	169	155	1,730	1,709	2/3	33/178	.185	5/5	173/202	.856	10	641	10.9
60	Feb. 24	@ BOS	W	171	156	1,758	1,750	0/1	33/179	.184	4/4	177/206	.859	10	651	10.9
61	Feb. 26	@ BUF	L	174	162	1,789	1,774	0/0	33/179	.184	1/1	178/207	.860	2	653	10.7
62	Mar. 1	STL	W (SO)	180	167	1,820	1,813	0/3	33/182	.181	3/4	181/211	.858	22	675	10.9
63	Mar. 3	SJ	L	182	173	1,848	1,843	1/5	34/187	.182	1/1	182/212	.858	7	682	10.8
64	Mar. 5	@ ARI	O (SO)	184	176	1,882	1,878	0/4	34/191	.178	1/1	183/213	.859	7	689	10.8
65	Mar. 7	@ SJ	W	187	178	1,916	1,918	1/5	35/196	.179	1/2	184/215	.856	13	702	10.8
66	Mar. 9	ANA	W	189	179	1,932	1,948	0/1	35/197	.178	3/3	187/218	.858	10	712	10.8
67	Mar. 12	LA	L	189	183	1,951	1,968	0/2	35/199	.176	2/3	189/221	.855	11	723	10.8
68	Mar. 14	TOR	W	193	184	1,986	1,997	0/3	35/202	.173	7/7	196/228	.860	36	759	11.2
69	Mar. 17	PHI	W	197	185	2,021	2,025	0/1	35/203	.172	2/2	198/230	.861	11	770	11.2
70	Mar. 19	CBJ	L	199	191	2,061	2,058	0/2	35/205	.171	0/1	198/231	.857	7	777	11.1
71	Mar. 21	@ LA	W	203	192	2,103	2,084	1/3	36/208	.173	2/3	200/234	.855	8	785	11.1
72	Mar. 22	@ ARI	W	206	193	2,147	2,111	1/2	37/210	.176	1/1	201/235	.855	2	787	10.9
73	Mar. 24	WPG	W	211	195	2,177	2,139	1/1	38/211	.180	2/2	203/237	.857	4	791	10.8
74	Mar. 26	COL	L	212	199	2,211	2,177	1/4	39/215	.181	3/5	206/242	.851	15	806	10.9
75	Mar. 28	DAL	O (OT)	215	203	2,247	2,217	2/3	41/218	.188	1/1	207/243	.852	9	815	10.9
76	Mar. 30	@ STL	W	219	204	2,269	2,241	0/1	41/219	.187	2/2	209/245	.853	4	819	10.8
77	Mar. 31	@ NSH	W (SO)	224	208	2,294	2,279	1/3	42/222	.189	5/7	214/252	.849	39	858	11.1
78	Apr. 2	@ CHI	L	225	211	2,330	2,317	0/3	42/225	.187	3/3	217/255	.851	8	866	11.1
79	Apr. 4	@ WPG	L	229	216	2,360	2,353	1/3	43/228	.189	4/4	221/259	.853	10	876	11.1
80	Apr. 6	LA	W (SO)	231	217	2,398	2,390	0/3	43/231	.186	2/2	223/261	.854	4	880	11.0
81	Apr. 9	ARI	W	236	217	2,430	2,418	3/4	46/235	.196	4/4	227/265	.857	10	890	11.0
82	Apr. 11	EDM	W (OT)	242	222	2,453	2,446	0/3	46/238	.193	1/1	228/266	.857	2	892	10.9

# **GAME NOTES**

# **V FOR VICTORY**

With 48 wins this season, the Canucks have recorded 40 or more wins on 13 occasions. The 2014.15 season is now 5th for the highest season win total in franchise history. The most wins the Canucks recorded in a season was 54 in 2010.11.

SEASON	MOST WINS
2010.11	54
2011.12	51
2009.10	49
2006.07	49
2014.15	48
1992.93	46

# **BEHIND THE BENCH**

In his first NHL season, Head Coach Willie Desjardins posted a record of 48-29-5. The only Canuck coach to collect more regular season wins in his first year with the franchise was Alain Vigneault, who recorded 49 in the 2006.07 season.

Since the inception of the shootout, Willie Desjardins ranks tied for third for most wins for an NHL coach in their rookie season (stat courtesy of Elias Sports Bureau).

# MOST WINS IN FIRST SEASON AS A HEAD COACH – SINCE 2005.06 (SHOOTOUT ERA)

SEASON	СОАСН	TEAM	W-L-OT
2008.09	McLellan, Todd	SJ	53-18-11
2013.14	Roy, Patrick	COL	52-22-8
2014.15	Desjardins, Willie	VAN	48-29-5
2007.08	Sutter, Brent	NJ	46-29-7
2010.11	Boucher, Guy	ТВ	46-25-11

# **ROAD WARRIORS**

Vancouver ranked fifth in the League this season for the best road record (24-14-3) and third best in the Western Conference after accumulating 51 points. While on the road, the Canucks also ranked tied for third for most goals (120) and second in the League on the penalty kill (86.6%). Daniel Sedin ranked tied for first in road assists (30) and tied for sixth in the League for road points (10-30-40). Radim Vrbata also among League leaders in road goals, tied for 11th most in the League this year (17).

The 24 wins on the road this season has ranked for the second highest total in franchise history, alongside the 2011.12 team. The only year the Canucks have collected more wins on the road was in 2010.11 when the team posted 27 victories.

# **30 FOR VRBY**

Radim Vrbata registered a team-high 31 goals this season. He is the first Canuck since Daniel Sedin (in 2011.12) to collect 30 or more goals in a season. Over the last 20 seasons (dating back to 1993.94), there have only been 24 occasions where a Canuck has scored 30 or more goals. This is the 2nd time Vrbata has reached the 30+ goal milestone. He last accomplished this during the 2011.12 season. His 31 goals ranked him t-12th in the NHL this year. Vrbata's team-leading (and single season career-high) 12 PPG ranked him t-9th in the League. Vrbata also recorded 7 GWG, t-8th most in the NHL this season. Third on the team in scoring (31-30-61), Vrbata also led the Canucks with 3.4 shots/game which ranked t-11th in the NHL. With two assists in the season finale, Apr. 11 vs EDM, Vrbata set new single-season career-highs in both assists (32) and points (63).

# TWIN-ING

Daniel Sedin (20-56-76) led the team in scoring and assists followed by Henrik Sedin (18-55-73) in 2014.15. Daniel ranked t-8th in League scoring while Henrik ranked t-10th; Daniel also ranked t-3rd in League assists while Henrik ranked 5th. Henrik collected his 50th assist of the season, marking the eighth time in his career that he has recorded 50 or more assists in a season, Apr. 4/15 at WPG. 3 of Daniel's 4 GWG this season have occurred in OT (t-2nd in OT goals). His 13 career OT goals are the most in franchise history and are also tied for 4th among active players (credit: ESB).

### **MILESTONE NIGHTS**

Daniel Sedin celebrated his 1000th NHL regular season game on Nov. 23/14 vs CHI. He became the 52nd player in League history to reach 1,000 games, all with the same franchise. He became just the third Canuck to reach this mark, alongside Trevor Linden and Henrik Sedin.

On Apr. 6/15 vs LA, Henrik Sedin collected his 700th career assist. With the tally, Henrik became just the fourth Swedish-born player to achieve the mark (following Nicklas Lidstrom, Mats Sundin and Daniel Alfredsson). He ranks 52nd in NHL history for most assists and third among active players.

# **ELITE COMPANY**

### WINS

On Oct. 28/14 vs CAR, Ryan Miller notched his 300th career NHL win. He is one of only 31 goaltenders in NHL history to accomplish the feat. Miller currently ranks 3rd among active goaltenders in wins and 24th all-time in wins (323). Miller recorded 20 wins in his first 29 starts to a season; he has done this on 3 separate occasions in his career. He is also the 1st goaltender in Canucks history to win 10 of his first 11 starts with the club (credit: NHL PR). With the victory Nov. 1/14 at EDM, Ryan Miller moved into 3rd all-time in wins among American-born goaltenders. He is the 5th American born goaltender in franchise history to play for Vancouver.

### SHUTOUTS

Ryan Miller recorded back-to-back shutouts Nov. 25/14 vs NJ and Nov. 28/14 at CBJ. Miller last posted back-to-back shutouts Feb. 29-Mar. 1/12 while with Buffalo and the Canucks last posted back-to-back shutouts Dec. 9 and 13/13 (credit: NHL PR). With 35 career shutouts under his belt, Miller moves into a tie for 46th all-time in League history. This also puts him 7th among active goaltenders in this category.

# **ROOKIE ROUNDUP**

With 13 goals this season, Bo Horvat became the first Canuck rookie to have at least 12 goals in his 1st NHL season since Daniel Sedin in 2000.01 (20). At the conclusion of the 2014.15 season, Horvat ranked 1st among rookies in faceoff win percentage (51.4%; min. 100 faceoffs taken) and took the 3rd most draws among rookies (848). Horvat (13-12-25) also ranked in the top-20 in a number of rookie statistical categories including goals (t-7th) and points (14th). Horvat recorded his 1st career NHL goal Nov. 20/14 vs ANA and recorded his 1st multi- point game (0-3-3) the following game Nov. 23/14 vs CHI, which included 13 faceoff wins (81%). At age 19, Horvat became the 1st teenager to record 3 points in 1 game for the Canucks since Feb. 28, 1990, when Trevor Linden collected 2-1-3 vs. PHI ( credit: Elias Sports Bureau).

Linden Vey (10-14-24) ranked t-15th among League rookies in scoring, t-20th in rookie goals and t-18th in rookie assists. With 4 power play tallies, he ranked t-6th among League rookies in PPG.

The last time multiple Canucks rookies scored at least 10 goals in the same season was in 1990: Robert Kron (12), Jay Mazur (11), Petr Nedved (10) and Garry Valk (10) (credit. ESB).

Three other Canucks made their NHL debuts this season: Alex Biega, Brandon De-Fazio, and Ronalds Kenins. Both Biega (Feb. 16/15 vs MIN; GWG in his first GP) and Kenins (Feb. 1/15 vs MIN) also collected their first NHL goals in 2014.15.

# ADVANTAGE - SEDIN

On Feb. 7/15 at PIT, Daniel Sedin collected his 115th career power play goal. With the tally on the man advantage, he became the franchise leader in this category, surpassing Markus Naslund who sits at 114. Daniel has scored 35.2% of his career goals while on the power play.

# SHOOTOUT SUCCESS

Radim Vrbata has terrorized goaltenders throughout the League since the introduction of the shootout after the 2004.05 work stoppage. Vrbata is currently tied for fifth in NHL history with 38 career shootout goals in 89 career attempts (42.7%). In 2014.15, Vrbata tallied three shootout goals, including one GDG, on seven attempts (42.9%). This ranked him tied for 28th for most shootout goals this season.

# TAN-MAN CAN

Chris Tanev scored just 18 seconds into OT to record his 2nd goal of the season (and 1st GWG), Dec. 20 vs CGY. With the tally, 4 of his 10 career goals have now been game-winners, including his first NHL goal on Feb. 4/13 at EDM.

## GOOSE EGG

The Vancouver Canucks established a franchise record for the longest road shutout streak at 2:59:49 (Miller played 2:57:16 of that streak), spanning from Jan. 13-19/15. The previous club high was 2:38:41, from Nov. 11-26/11.

Ryan Miller also established a personal best of 3:20:45 from Jan. 8-19/15, which included back to back shutouts on the road. Miller became the first goaltender in franchise history to record shutouts in consecutive days since Ken Lockett accomplished the feat (Apr. 1- 2, 1975) and became the first Canuck goaltender to post road shutouts in two consecutive days. The last NHL goaltender to post shutouts on consecutive days was Ryan Miller on Feb. 29/12 vs ANA and Mar. 1/12 vs SJ while he was a member of the Sabres (courtesy of Elias Sports Bureau). The franchise record for longest shutout streak (team and individual) is 4:02:36 from Nov. 4-12/08.

# FAST AND THE FURIOUS

On Oct. 24/14 at COL, Henrik Sedin notched a goal just 10 seconds into the first period, becoming the third fastest goal by a Canuck to start a game. Alex Burrows holds the record at six seconds (Mar. 16/13 vs DET) followed by Trevor Linden at nine seconds (Jan. 16/94 at ANA).

On Oct. 26/14 vs WSH, the Canucks scored three consecutive goals (H. Sedin, Bonino, and Sbisa) in the second period in a span of 1:47. The franchise record for fastest three goals in a period is 0:48 (April 13/93) when Ryan Walter, Sergio Momesso, and Trevor Linden notched consecutive goals in the first period vs LA.

# ALL STAR NOD

Canucks forward Radim Vrbata was named as one of 42 players to participate in the 2015 Honda NHL All-Star Game and Weekend. Vrbata made his first NHL All-Star Game appearance and was the first Canuck since Roberto Luongo (2007) to be named an All-Star in his first year with the team.

# ZACK ATTACK

In the month of February, Zack Kassian twice tied a career-best 3 game goal streak. He found the back of the net in 3 straight games from Feb. 20-24 (4-0-4). This included game winners in 2 consecutive games (Feb. 22 at NYI and Feb. 24 at BOS) and his 1st career multi-goal game (2) on Feb. 20 at NJ. Kassian also tied a career-high 3 game consecutive goal streak from Feb. 7-11: 3 goals and 4 game consecutive point streak from Feb. 7-13: 3-2-5. Currently this season, Kassian has a career-best 19.1 shooting percentage and has as many GWG as he did last year (2).

# 2014.15 TEAM NOTABLES

- Vancouver had 12 players with 10 or more goals this season. 21 players were also in double digits in scoring.
- This year is the most wins the Canucks have ever had in a season against eastern conference teams (21-9-1). The previous high was 19, set in 1974-75 (19-15-2) (Credit: ESB)
- Vancouver finished 2nd with a .710 win percentage in one goal games (21-4-5).
- Vancouver had a 29-1-0 record during the 2014.15 season when scoring 4 or more goals in a game.

- Vancouver outshot their opponents 40 times this season and posted a record of 26-13-1 when doing so (2nd – .650 W %); they were 22-16-4 when outshot by their opponents (.524 W %).
- Vancouver finished 6th in the NHL with a .771 win percentage when scoring first (27-6-2).
- The Canucks 2.88 goals per game ranked 8th in the League; the .55 year to year goal differential from this season to last is the biggest jump by any team in the NHL this season. The Canucks have 236 goals for; 120 of these goals have come on the road (t-3rd in the League).

# VANCOUVER'S 2014.15 RECORD WHEN...

Score 4+ Goals:	29-1-0	On 2 Days Rest:	9-4-0
Score 3 Goals or Less:	19-28-5	On 3+ Days Rest:	4-3-1
Allow 4+ Goals:	7-20-3	Score a PPG:	23-7-1
Allow 3 Goals or Less:	41-9-2	Give up a PPG:	14-15-1
On 0 Days Rest:	4-6-2	20+ Shots on Goal:	45-24-4
On 1 Day Rest:	31-16-2	Less than 20 shots:	3-5-1

# AWARD SEASON

The Vancouver Canucks were presented with their team awards prior to the final home game of the regular season on April 11, 2015 vs Edmonton. The following is a breakdown of the 2014.15 winners.

Cyclone Taylor - "Most Valuable Player": Radim Vrbata Walter (Babe) Pratt - "Best Defenceman": Chris Tanev Pavel Bure – "Most Exciting Player": Radim Vrbata Fred J. Hume - "Unsung Hero ": Derek Dorsett Three Stars Award – "Most Three Stars Selections": Ryan Miller Cyrus H. McLean - "Leading Scorer ": Daniel Sedin

# THREE STARS AWARD

Ryan Miller won the Three Stars Award for the 2014.15 season with a total of 95 points. Below is a breakdown of the final standings and monthly winners.

### PLAYER 2014.15 STANDINGS

Miller	95 points	Burrows	30 points	Tanev	10 points			
Vrbata	65 points	H. Sedin	30 points	Vey	10 points			
Lack	55 points	Dorsett	20 points	Biega	5 points			
Bonino	45 points	Weber	20 points	Hamhuis	5 points			
D. Sedin	45 points	Hansen	15 points	Kassian	5 points			
Edler	45 points	Richardson	15 points	Kenins	5 points			
Higgins	40 points	Bieksa	10 points	Sbisa	5 points			
Horvat	35 points	Matthias	10 points	Baertschi	5 points			
MONTHLY	MONTHLY WINNERS							

March	Vrbata	December Miller
February	Vrbata	November Miller
January	Miller	October Miller

## CAREER HIGHS - set in 2014.15

PLAYER	GP	G	A	PTS	
Biega	7	1	0	1	
Clendening	17	0	2	2	
Defazio	2	0	0	0	
Dorsett	79	7	18	25	
Horvat	68	13	12	25	
Kenins	30	4	8	12	
Matthias	78	18	9	27	
Stanton	54	3	8	11	
Tanev	70	2	18	20	
Vey	75	10	14	24	
Vrbata	79	31	32	63	
Weber	65	11	10	21	

# TRANSACTIONS

DATE	PLAYER	ROSTER
Apr. 12/15	Sven Baertschi	Reassigned to Utica Comets (AHL)
Apr. 9/15	Derek Dorsett	Signed to a four-year extension
Apr. 8/15	Derek Dorsett	Signed to a four-year extension
Apr. 8/15	Luca Sbisa	Signed to a three-year extension
Apr. 4/15	Sven Baertschi	Recalled from Utica Comets (AHL)
Mar. 25/15	Adam Clendening	Reassigned to Utica Comets (AHL)
Mar. 24/15	Chris Taney	Signed to a five-year extension
Mar. 19/15	Frank Corrado	Reassigned to Utica Comets (AHL)
Mar. 16/15	Ben Hutton	Signed to other contest ( in E)
Mar. 16/15	Jacob Markstrom	Recalled from Utica Comets (AHL)
Mar. 14/15	Ashton Sautner	Signed by Vancouver
Mar. 13/15	Joacim Eriksson	Recalled from Utica Comets (AHL)
Mar. 3/15	Frank Corrado	Recalled from Utica Comets (AHL)
Mar. 2/15	lacob Markstrom	Reassigned to and recalled from Utica Comets (AHL)
	Ronalds Kenins	Reassigned to and recalled from Utica Comets (AHL)
Mar. 2/15		
Mar. 2/15	Adam Clendening	Reassigned to and recalled from Utica Comets (AHL)
Mar. 2/15	Alex Biega	Reassigned to Utica Comets (AHL)
Mar. 2/15	Sven Baertschi	Acquired from the Calgary Flames in exchange for Vancouver's second round pick in the 2015 NHL Entry Draft
Mar. 2/15	Cory Conacher	Acquired from the New York Islanders in exchange for Dustin Jeffrey
Mar. 2/15	Frank Corrado	Reassigned to Utica Comets (AHL)
Feb. 26/15	Bobby Sanguinetti	Reassigned to Utica Comets (AHL)
Feb. 23/15	Jacob Markstrom	Recalled from Utica Comets (AHL)
Feb. 23/15	Tom Sestito	Released from Utica Comets (AHL)
Feb. 22/15	Nicklas Jensen	Reassigned to Utica Comets (AHL)
Feb. 21/15	Nicklas Jensen	Recalled from Utica Comets (AHL)
Feb. 19/15	Bobby Sanguinetti	Recalled from Utica Comets (AHL)
Feb. 16/15	Alex Biega	Recalled from Utica Comets (AHL)
Feb. 12/15	Brandon McMillan	Claimed off waivers from Arizona
Jan. 30/15	Adam Clendening	Recalled from Rockford IceHogs (AHL)
Jan. 29/15	Adam Clendening	Acquired from the Chicago Blackhawks in exchange for Gustav Forsling
Jan. 29/15	Ronalds Kenins	Recalled from Utica Comets (AHL)
Jan. 7/15	Frank Corrado	Recalled from Utica Comets (AHL)
Jan. 3/15	Tom Sestito	Reassigned to Utica Comets (AHL)
Dec. 27/14	Bobby Sanguinetti	Recalled from Utica Comets (AHL)
Dec. 26/14	Alex Biega	Reassigned to Utica Comets (AHL)
Dec. 14/14	Tom Sestito	Recalled from Utica Comets (AHL)
Dec. 12/14	Alex Biega	Recalled from Utica Comets (AHL)
Dec. 10/14	Nicklas Jensen	Reassigned to Utica Comets (AHL)
Dec. 10/14	Frank Corrado	Reassigned to Utica Comets (AHL)
Dec. 7/14	Tom Sestito	Assigned to Utica Comets (AHL) for conditioning
Nov. 28/14	Nicklas Jensen	Recalled from Utica Comets (AHL)
Nov. 25/14	Andrey Pedan	Acquired from the New York Islanders in exchange for Alexandre Mallet and a third round pick in 2016
Nov. 21/14	Frank Corrado	Recalled from Utica Comets (AHL)
Nov. 20/14	Will Acton	Acquired from the Edmonton Oilers in exchange for Kellan Lain
Nov. 15/14	Nicklas Jensen	Reassigned to Utica Comets (AHL)
Nov. 15/14	Bobby Sanguinetti	Reassigned to Utica Comets (AHL)
Nov. 12/14	Brandon DeFazio	Reassigned to Utica Comets (AHL)
Nov. 9/14	Brandon DeFazio	Recalled from Utica Comets (AHL)
Nov. 7/14	Nicklas Jensen	Recalled from Utica Comets (AHL)
Nov. 2/14	Bo Horvat	Recalled from Utica Comets (AHL)
Oct. 30/14	Frank Corrado	Reassigned to Utica Comets (AHL)
Oct. 19/14	Bo Horvat	Assigned to Utica Comets (AHL) for conditioning
	Do Horvat	Associate of the contest (ALE) for conditioning
Oct. 19/14 Oct. 18/14	Frank Corrado	Recalled from Utica Comets (AHL)

# **CANUCKS PLAYOFF ROSTER**

# DEFENCEMEN

ND.	PLAYER	POS	HT	WT	BIRTHPLACE	BIRTHDATE
2	Dan Hamhuis	D	6'0"	200	Smithers, BC	Dec. 13, 1982
3	Kevin Bieksa	D	6'1"	215	Grimsby, ON	Jun. 16, 1981
5	Luca Sbisa	D	6'2"	209	Ozieri, ITL	Jan. 30, 1990
6	Yannick Weber	D	5'11"	200	Morges, SUI	Sep. 23, 1988
8	Chris Tanev	D	6'2"	194	Toronto, ON	Dec. 20, 1989
18	Ryan Stanton	D	6'2"	208	St. Albert, AB	Jul. 20, 1989
23	Alex Edler	D	6'4"	210	Östersund, SWE	Apr. 21, 1986

# FORWARDS

ND.	PLAYER	POS	HT	WT	BIRTHPLACE	BIRTHDATE
7	Linden Vey	RW	6' 0"	189	Wakaw, SK, CAN	Jul. 17, 1991
9	Zack Kassian	RW	6'3"	219	Windsor, ON	Jan. 24, 1991
13	Nick Bonino	С	6'1"	195	Hartford, CT	Apr. 20, 1988
14	Alex Burrows	LW	6'1"	195	Pincourt, QC	Apr. 11, 1981
15	Brad Richardson	С	5'11"	195	Belleville, ON	Feb. 4, 1985
17	Radim Vrbata	RW	6'1"	199	Mlada Boleslav, CZE	Jun. 13, 1981
20	Chris Higgins	LW	6'0"	195	Smithtown, NY	Jun. 2, 1983
21	Brandon McMillan	LW	5'11"	190	Richmond, BC	Mar. 22, 1990
22	Daniel Sedin	LW	6'2"	187	Örnsköldsvik, SWE	Sep. 26, 1980
27	Shawn Matthias	С	6'4"	225	Mississauga, ON	Feb. 19, 1988
33	Henrik Sedin	С	6'2"	190	Örnsköldsvik, SWE	Sep. 26, 1980
36	Jannik Hansen	RW	6'1"	188	Rødovre, DEN	Mar. 15, 1986
41	Ronalds Kenins	LW	6'0"	201	Riga, LAT	Feb. 28, 1991
51	Derek Dorsett	RW	6'0"	187	Kindersley, SK	Dec. 20, 1986
53	Bo Horvat	С	6'1"	216	Rodney, ON	Aug. 5, 1995

# GOALTENDERS

ND.	PLAYER	POS	HT	WT	BIRTHPLACE	BIRTHDATE
30	Ryan Miller	G	6'3"	172	East Lansing, MI	Jul. 17, 1980
31	Eddie Lack	G	6'5"	196	Norrtälje, SWE	Jan. 5, 1988

President & Alternate GovernorTrevor Linden	Video CoachBen Cooper
General ManagerJim Benning	Skill CoachGlenn Carnegie
Chief Operating OfficerVictor de Bonis	Goaltending Consultant,
VP, Hockey Operations &	Player DevelopmentDan Cloutier
Assistant General Manager	Consultant, Player DevelopmentRyan Johnson
Assistant General Manager Lorne Henning	Equipment ManagerPat O'Neill
Senior Advisor to the General Manager &	Assistant Equipment Manager Brian Hamilton
Director, Player DevelopmentStan Smyl	Trainer's Assistant
VP, Player Personnel John Weisbrod	Director, Human Performance Dr. Mike Wilkinson
VP, Hockey Administration,	Strength & Conditioning CoachRoger Takahashi
Entertainment & Content	Assistant Strength &
Head CoachWillie Desjardins	Conditioning CoachEric Renaghan
Assistant Coach	Head Medical TrainerMike Burnstein
Assistant Coach	Assistant Medical Trainer Jon Sanderson
Assistant CoachPerry Pearn	Assistant Medical Trainer
Goaltending CoachRoland Melanson	

# LEFT WING SHOOTS LEFT 5'11" 190 LBS BERN, SWITZERLAND OCT. 5, 1992

# SVEN Baertschi

#47

2014.15 HIGHLIGHTS	
MOST GOALS IN A GAME	2
Apr. 11/15 vs EDM	
MOST ASSISTS IN A GAME	2
Nov. 13/14 vs ARI	
MOST POINTS IN A GAME	2
Twice – Latest Apr. 11/15 vs EDM: 2-0-2	
HAT TRICKS	0
GAME-WINNING GOALS	0
POWER PLAY GOALS	0
SHORTHANDED GOALS	0
OVERTIME POINTS	0-0-0
SHOOTOUT RECORD	0/0
0 GDG	
PENALTY SHOT RECORD	0/0




### 2014.15 SEASON IN REVIEW

Split the season between Vancouver (2-0-2 in 3 GP), Calgary (0-4-4 in 15 GP), Utica (7-6-13 in 12 GP) and Adirondack (13-16-29) in 41 GP...Collected his first goal as a Canuck and established a career high for most goals in a game, Apr. 11 vs EDM...Appeared in his first game as a Canuck, Apr. 4 at WPG... Acquired from the Calgary Flames in exchange for Vancouver's second round pick in the 2015 NHL Entry Draft, Mar. 2...Notched an assist, Feb. 2 vs WPG...Collected three assists over two consecutive games, Nov. 13-15...Recorded two assists, Nov. 13 vs ARI ....Nade his season debut with the Flames, tallying two shots, Nov. 2 at MTL... Notched his first multi-goal (2-0-0) game as a Comet, Mar. 21 vs SYR...Recorded three assists over his first two games with Utica, Mar. 4-7...Notched a hat trick, Feb. 10 vs SYR...Played the first ten games of Adirondack's season and had three assists.

### CAREER HIGHLIGHTS

Played four postseason games with the Abbotsford Heat (AHL) in 2013.14, collecting one assist (0-1-1) and six penalty minutes...Appeared in 43 WHL playoff games with the Portland Winter Hawks over two seasons, collecting 61 points through 43 postseason games with the team...In 2011.12, he scored 14 goals and 20 assists (14-20-34) in 22 games, leading the team in points and assists...In 2010.11, he notched ten goals and 17 assists (10-17-27) in 21 WHL playoff games, second on the team in goals, assists and points...Played on the 2010 Swiss Junior team, collecting four points (3-1-4) in two games...Participated in 13 postseason games over two consecutive years with the Langenthal Swiss under-17 team, notching ten points (5-5-10).

			REC	REGULAR SEASON				PLAYOFFS		
SEASON	CLUB	LEA	GP	G	A	PTS	PIM	GP	G	A
2008.09	Langenthal	Swiss-B	1	0	0	0	0	-	-	-
2009.10	Langenthal	Swiss-B	37	6	5	11	10	-	-	-
2010.11	Portland	WHL	66	34	51	85	74	21	10	17
2011.12	Calgary	NHL	5	3	0	3	4	-	-	-
	Portland	WHL	47	33	61	94	36	22	14	20
2012.13	Calgary	NHL	20	3	7	10	6	-	-	-
	Abbotsford	AHL	32	10	16	26	16	-	-	-
2013.14	Calgary	NHL	26	2	9	11	6	-	-	-
	Abbotsford	AHL	41	13	16	29	18	4	0	1
2014.15	Vancouver	NHL	2	2	0	2	4			
	Calgary	NHL	15	0	4	4	6	-	-	-
	Adirondack	AHL	36	8	17	25	6	-	-	-
	Utica	AHL	12	7	6	13	4			
VANCOUV	ER TOTALS		3	2	0	2	4	-	-	-
NHL TOTA	LS		69	10	20	30	26	-	-	-



17 27

--

--

PTS

--

-

34

-

-

1

\_

-

-

BAERTSCHI #47

1/-1 10:16

1/0 2/1 12:05 13:45

DNP

0-0 2-0

MIN MIN MIN

MIN MIN MIN

MIN MIN MIN MIN MIN MIN MIN MIN MIN MIN MIN MIN MIN 0-0

PIM

\_

16

-

10

-

--

6

-

-

-

-

# 2014.15 GAME BY GAME

<b>DATE</b> Oct. 8 Oct. 9	OPP vs VAN @ EDM	<b>BAERTS</b> Min Min	CHI #4	47	DATE Dec. 9 Dec. 11	OPP @ TOR @ BUF	BAERTS Min Min	SCHI #4	7	<b>DATE</b> Feb. 16 Feb. 18	<b>OPP</b> vs BOS vs MIN	B M M
Oct. 11	@ STL	MIN			Dec. 12	@ PIT	MIN			Feb. 20	vs ANA	М
Oct. 14	@ NSH	MIN			Dec. 14	@ CHI	MIN			Feb. 24	@ NYR	М
Oct. 15	@ CHI	MIN			Dec. 16	vs NYR	MIN			Feb. 26	@ BUF	М
Oct. 17	@ CBJ	MIN			Dec. 19	vs DAL	MIN			Mar. 1	vs STL	М
Oct. 19	@ WPG	MIN			Dec. 20	@ VAN	MIN				Vancouver	
Oct. 21	vs TB	MIN			Dec. 22	@ LA	MIN				vs SJS	М
Oct. 23	vs CAR	MIN			Dec. 27	vs EDM	MIN			Mar. 5	@ ARI	М
Oct. 25	vs WSH	MIN			Dec. 29	vs LA	MIN				@ SJS	М
Oct. 28	vs MTL	MIN			Dec. 31	vs EDM	MIN			Mar. 9	vs ANA	М
Oct. 31	vs NSH	MIN			Jan. 2	vs NYI	MIN			Mar. 12	vs LAK	М
Nov. 2	@ MTL	0-0	2/0	10:49	Jan. 7	vs DET	MIN			Mar. 14	vs TOR	М
Nov. 4	@ WSH	0-0	1/-1	07:29	Jan. 9	vs FLA	MIN			Mar. 17	vs PHI	М
Nov. 6	@ TB	0-0	2/0	11:02	Jan. 10	@ VAN	MIN			Mar. 19	vs CBJ	М
Nov. 8	@ FLA	0-0	1/-3	07:10	Jan. 15	@ ARI	MIN			Mar. 21	@ LAK	М
Nov. 10	@ CAR	DNP			Jan. 17	@ SJ	MIN			Mar. 22	@ ARI	М
Nov. 13	vs ARI	0-2	1/1	10:12	Jan. 19	@ LA	MIN			Mar. 24	vs WPG	М
Nov. 15	vs OTT	0-1	1/1	10:43	Jan. 21	@ ANA	MIN			Mar. 26	vs COL	М
Nov. 18	vs ANA	0-0	0/-1	07:10	Jan. 27	vs BUF	DNP			Mar. 28	vs DAL	М
Nov. 20	vs CHI	0-0		09:53	Jan. 29	vs MIN	DNP			Mar. 30	@ STL	М
Nov. 22	vs NJ	0-0		06:35	Jan. 31	vs EDM	DNP			Mar. 31	@ NSH	М
Nov. 25	@ ANA	0-0	2/0	08:15	Feb. 2	vs WPG	0-1	0/1	13:17	Apr. 4	@ WPG	0.
Nov. 26	@ SJ	0-0		09:24	Feb. 4	vs SJ	DNP			Apr. 6	vs LA	D
Nov. 29	@ ARI	0-0		09:58	Feb. 6	vs PIT	MIN			Apr. 9	vs ARI	0.
Dec. 2	vs ARI	0-0	0/0	08:44	Feb. 9	@ SJ	MIN			Apr. 11	vs EDM	2-
Dec. 4	vs COL	0-0	0/0	07:29	Feb. 12	@ LA	MIN					
Dec. 6	vs SJ	DNP			Feb. 14	vs VAN	MIN					



## DEFENCE SHOOTS RIGHT 6'1" 215 LBS GRIMSBY, ON JUN. 16, 1981

KEVIN Bieksa	
2014.15 HIGHLIGHTS	
MOST GOALS IN A GAME	1
Three times – Latest Apr. 11/15 vs EDM	
MOST ASSISTS IN A GAME	2
Jan. 16/15 at CAR	
MOST POINTS IN A GAME	2
Jan. 16/15 at CAR: 0-2-2	
HAT TRICKS	0
GAME-WINNING GOALS	1
Dec. 22/14 vs ARI	
POWER PLAY GOALS	0
SHORTHANDED GOALS	0
OVERTIME POINTS	0-0-0
SHOOTOUT RECORD	0/0
0 GDG	
PENALTY SHOT RECORD	0/0


## 2014.15 SEASON IN REVIEW

Completed his 10th season with the Canucks, collecting 14 points (4-10-14) in 60 games...Ranked 5th on the team in blocked shots (93) and 3rd in hits (109)...Finished the season as the 6th highest scoring defenceman (56-185-241) in Canucks history...Ranks 6th among Canucks defenceman all-time in games (597), t-7th in goals (56), 6th in assists (185) and t-3rd in game-winning goals (12)...Moved into 15th place for most GP in franchise history (580) and registered his first multipoint game of the year (0-2-2), Jan. 16 at CAR...Recorded the game-winning goal, Dec. 22 vs ARI...Finished with a +3 rating, Nov. 28 at CBJ...Logged a season-high 28:16 TOI, Nov. 20 vs ANA...Notched his first goal of the year, Nov. 11 vs OTT... Collected his first point of the season, Oct. 18 vs TB.

# CAREER HIGHLIGHTS

Will be entering his seventh post-season with the Canucks...Has collected 25 points (10-15-25) and 113 penalty minutes in 65 career playoff games...Enters the 2015 playoffs ranked first all-time among Canucks defencemen in playoff goals (10), third in playoff games (65), and sixth in points, only one behind Sami Salo...Appeared at the 2014 World Championships, where he was named captain of Team Canada and led Canadian defencemen in goals (2)...Registered one goal in four games during the 2013 playoffs...In five games in the 2012 playoffs, scored Vancouver's lone game-winner and tied Alex Burrows for the team lead in shots with 17...Played in 25 postseason games in 2011, registering 10 points (5-5-10)...Notched the game-winning goal of Game 5 of the 2011 Western Conference Final to advance the Canucks to the Stanley Cup Final for only the third time in franchise history, May 24/11 vs SJ... Appeared in 12 playoff games in 2010, recording eight points (3-5-8)...Recorded his first multi-point playoff game (0-2-2) in the Canucks final contest of the 2009 playoffs, May 11/09 at CHI...Registered his first career NHL playoff point, an assist, Apr. 19/09 at STL...Made his NHL playoff debut in 2007 against the Dallas Stars and finished the 2007 playoffs with 20 penalty minutes in nine games...Logged 54:27 of ice time to lead all Canucks players and finished a plus-one, Apr. 11/07 vs Dallas... Recorded 10 points (0-10-10) and 38 penalty minutes in 13 playoff games with the AHL Manitoba Moose for the 2006 post-season...Collected eight assists in the North Division Finals in 2006...Tallied two of his assists in North Division Semi-Finals against Syracuse...Played in all 14 Moose playoff games in 2005...Collected an assist Apr. 29/05 vs St. John's in series-clinching win...Scored a goal in first career pro playoff game Apr. 20/05 at St. John's.

			REE	IULA	R SE	ASOI		PL/	<b>YDF</b>	FFS		
SEASON	CLUB	LEA	GP	G	A	PTS	PIM	GP	G	A	PTS	PIM
2000.01	Bowling Green	NCAA	35	4	9	13	90	-	-	-	-	-
2001.02	Bowling Green	NCAA	40	5	10	15	68	-	-	-	-	-
2002.03	Bowling Green	NCAA	34	8	17	25	92	-	-	-	-	-
2003.04	Bowling Green	NCAA	38	7	15	22	66	-	-	-	-	-
	Manitoba	AHL	4	0	2	2	2	-	-	-	-	-
2004.05	Manitoba	AHL	80	12	27	39	192	14	1	1	2	52
2005.06	Vancouver	NHL	39	0	6	6	77	-	-	-	-	-
	Manitoba	AHL	23	3	17	20	73	13	0	10	10	38
2006.07	Vancouver	NHL	81	12	30	42	134	9	0	0	0	20
2007.08	Vancouver	NHL	34	2	10	12	90	-	-	-	-	-
	Manitoba	AHL	1	0	1	1	2	-	-	-	-	-
2008.09	Vancouver	NHL	72	11	32	43	97	10	0	5	5	14
2009.10	Vancouver	NHL	55	3	19	22	85	12	3	5	8	14
2010.11	Vancouver	NHL	66	6	16	22	73	25	5	5	10	51
2011.12	Vancouver	NHL	78	8	36	44	94	5	1	0	1	6
2012.13	Vancouver	NHL	36	6	6	12	48	4	1	Ó	1	8
2013.14	Vancouver	NHL	76	4	20	24	104	-	-	-	-	-
2014.15	Vancouver	NHL	60	4	10	14	77					
NHL/VANO	COUVER TOTALS		597	56	185	241	879	65	10	15	25	113



BIEKSA #3

17:03 18:19 20:13

18:00 20:01 19:44

19:17 21:19

2/1 3/2 2/-2 1/1 3/-1 0/1 1/-1 1/-1

Ó/2 19:19

1/0 1/-1 17:05 20:53 20:47

 1/1
 20:33

 1/1
 20:47

 1/1
 19:24

 1/1
 20:46

 1/0
 20:49

# 2014.15 GAME BY GAME

DATE	OPP	BIEKSA	#3		DATE	OPP	BIEKSA	₩ <b>3</b>		DATE	OPP	BIEK
Oct. 8	@ CGY	0-0	2/2	20:26	Dec. 9	@ MTL	0-1		22:05	Feb. 19	@ NYR	INJ
Oct. 11	vs EDM	0-0	4/-2	22:16	Dec. 13	vs NYR	0-0	0/-3	18:43	Feb. 20	@ NJ	INJ
Oct. 17	@ EDM	0-0	3/2	24:01	Dec. 17	vs DAL	0-0	1/-1	20:36	Feb. 22	@ NYI	INJ
Oct. 18	vs TB	0-1	2/-3	22:24	Dec. 20	vs CGY	0-0	0/0	21:27	Feb. 24	@ BOS	INJ
Oct. 21	@ DAL	0-0	5/-4		Dec. 22	vs ARI	1-0(W)	1/2	19:12	Feb. 26	@ BUF	INJ
Oct. 23	@ STL	0-0	2/1	20:31	Dec. 28	@ ANA	0-0	0/0	25:28	Mar. 1	vs STL	INJ
Oct. 24	@ (OL	0-0	2/-2	21:05	Dec. 30	@ SJ	0-0	2/1	21:17	Mar. 3	vs SJ	INJ
Oct. 26	vs WSH	0-0	3/0	21:19	Jan. 1	vs LA	0-0	3/-2	23:04	Mar. 5	@ ARI	INJ
Oct. 28	vs CAR	0-0	2/-1	22:01	Jan. 3	vs DET	0-0	3/2	20:25	Mar. 7	@ SJ	ĪŊ
Oct. 30	vs MTL	0-0	1/-1	23:49	Jan. 6	vs NYI	0-1	2/1	20:46	Mar. 9	vs ÁNA	INÍ
Nov. 1	@ EDM	0-0	3/0	23:09	Jan. 8	vs FLA	0-0	3/-1	19:34	Mar. 12	vs LA	IŊ
Nov. 2	vs NSH	0-0	0/0	06:06	Jan. 10	vs CGY	0-0	1/-1	21:01	Mar. 14	vs TOR	0-1
Nov. 4	@ COL	0-0	2/2	20:09	Jan. 13	@ NSH	0-0	0/-1	20:47	Mar. 17	vs PHI	0-0
Nov. 6	@ SJ	0-0	1/2	19:54	Jan. 15	@ PHI	0-0	1/0	19:15	Mar. 19	vs CBJ	0-0
Nov. 8	@ LA	0-0	2/-1	19:12	Jan. 16	@ CAR	0-2	0/2	19:55	Mar. 21	@ LA	0-1
Nov. 9	@ ANA	0-0	3/1	22:35	Jan. 19	@ FLA	0-0	0/0	20:20	Mar. 22	@ ARI	0-0
Nov. 11	vs OTT	1-0	1/2	22:48	Jan. 20	@ TB	0-0	3/-2	16:18	Mar. 24	vs WPG	0-0
Nov. 14	vs ARI	0-0	3/-1	21:59	Jan. 27	vs ANA	INJ			Mar. 26	vs COL	0-0
Nov. 19	@ EDM	0-0	1/-1	20:36	Jan. 30	vs BUF	INJ			Mar. 28	vs DAL	0-0
Nov. 20	vs ANA	0-0	1/2	28:16	Feb. 1	vs MIN	INJ			Mar. 30	@ STL	0-1
Nov. 23	vs CHI	0-0	1/1	24:51	Feb. 3	vs WPG	INJ			Mar. 31	@ NSH	0-0
Nov. 25	vs NJ	0-1	3/1	23:35	Feb. 5	vs SJ	INJ			Apr. 2	@ CHI	0-0
Nov. 28	@ CBJ	0-0	2/3	22:22	Feb. 7	vs PIT	INJ			Apr. 4	@ WPG	0-1
Nov. 30	@ DET	0-0	3/-3	19:36	Feb. 9	@ MIN	INJ			Apr. 6	vs LA	0-0
Dec. 2	@ WSH	0-0	5/-1	22:22	Feb. 11	@ CHI	INJ			Apr. 9	vs ARI	0-0
Dec. 4	@ PIT	0-0	0/2	23:14	Feb. 13	vs BOS	INJ			Apr. 11	vs EDM	1-0
Dec. 6	@ TOR	0-0	2/-1	21:01	Feb. 14	@ CGY	INJ					
Dec. 7	@ OTT	1-0	1/1	22:11	Feb. 16	vs MIN	INJ					



### 5

### CENTRE SHOOTS LEFT 6'1" 195 LBS HARTFORD, CT APR. 20, 1988

# NICK Bonino

#13

2014.15 HIGHLIGHTS	
MOST GOALS IN A GAME	2
Nov. 4/14 at COL	
MOST ASSISTS IN A GAME	3
Nov. 28/14 at CBJ	
MOST POINTS IN A GAME	3
Nov. 28/14 at CBJ: 0-3-3	
HAT TRICKS	0
GAME-WINNING GDALS	6
Latest Mar. 30/15 at STL	
POWER PLAY GOALS	1
Latest Jan. 30/15 vs BUF	
SHORTHANDED GOALS	0
OVERTIME POINTS	0-0-0
SHOOTOUT RECORD	3/7
2 GDG	
PENALTY SHOT RECORD	0/0



### 2014.15 SEASON IN REVIEW

Appeared in his first season with the Canucks, collecting 39 points (15-24-39) in 75 games...Finished the season 4th in team scoring with 39 points (15-24-39) and 2nd in game-winning goals (6)...Recorded five points (2-3-5), including a game-winning goal, in three consecutive games, Mar. 28-31...Scored the game-winning goal on the power play against Buffalo on Jan. 30...Tied a career high for most assists in a game (3), Nov. 28 at CBJ...Appeared in his 200th NHL game, Nov. 1 at EDM...Established a three-game scoring streak, collecting five points (2-3-5), which included a game-winning goal, Oct. 23-26...Recorded his first goal as a Canuck, Oct. 11 vs EDM...Appeared in his first game as a Canuck, Oct. 8 at CGY.

## **CAREER HIGHLIGHTS**

Has appeared in 24 NHL playoff games, collecting 12 points (7-5-12) – three of which goals were game-winners – and a plus-four rating over the span of three postseason runs with the Anaheim Ducks...Recorded eight points in 13 games along with eight penalty minutes in the 2014 playoffs (4-4-8)...Scored the game-winning goal in OT in Game 6, sending Anaheim to the second round of the 2014 playoffs, Apr. 27/14 at DAL...Notched four points (3-1-4) in seven games during the 2013 playoffs with Anaheim...Collected two game-winning goals in the Quarter-Final series against Detroit, May 4/13 at DET and May 8/13 vs DET...Made his NHL playoff debut in 2011, appearing in four games...Scored the game-tying goal with 15.4 seconds left in the third period during the 2009 NCAA Championship game against Miami to help Boston University capture the Frozen-Four Championship... Captained Avon Old Farms to the 2007 New England Division I prep champion-ship, finishing third among all New England preps in scoring with 66 points, including 23 goals.

			REE	١	PLAYOFFS					
SEASON	CLUB	LEA	GP	G	A	PTS	PIM	GP	G	A
2007.08	Boston	NCAA	39	16	13	29	10	-	-	-
2008.09	Boston	NCAA	44	18	32	50	30	-	-	-
2009.10	Anaheim	NHL	9	1	1	2	6	-	-	-
	Boston	NCAA	33	11	27	38	12	-	-	-
2010.11	Anaheim	NHL	26	0	0	0	4	4	0	0
	Syracuse	AHL	50	12	33	45	32	-	-	-
2011.12	Ánaheim	NHL	50	5	13	18	8	-	-	-
	Syracuse	AHL	19	6	16	22	2	-	-	-
2012.13	Ánaheim	NHL	27	5	8	13	8	7	3	1
2013.14	Anaheim	NHL	77	22	27	49	22	13	4	4
2014.15	Vancouver	NHL	75	15	24	39	22			
VANCOUVI	ER TOTALS		75	15	24	39	22	-	-	-
NHL TOTAL	S		264	48	73	121	70	24	7	5



5 12

BONINO #13

14:15 16:22 19:13 15:18 19:38 16:46

16:43 17:11

17:13 16:24 13:57

19:06 15:48 15:14

16:44 18:37 15:35

19:05 16:05 17:09

19:17 17:14 16:34

 INJ

 I-1

 I-0

 I/0

 I/1

 I/1

PTS

--

0

-

-

-

4

8

-

PIM

-

\_

2

-

-

-

4

8

-

14

# 2014.15 GAME BY GAME

DATE	OPP	BONIN	0 #13		DATE	OPP	BONIN	0 #13		DATE	OPP
Oct. 8	@ CGY	0-0	0/0	16:14	Dec. 9	@ MTL	0-0	2/-1	17:13	Feb. 19	@ NYR
Oct. 11	vs EDM	1-0	5/1	19:37	Dec. 13	vs NYR	1-0	2/-1	14:27	Feb. 20	@ NJ
Oct. 17	@ EDM	0-0	2/0	17:19	Dec. 17	vs DAL	0-0	2/0	17:13	Feb. 22	@ NYI
Oct. 18	vs TB	0-1	4/1	17:15	Dec. 20	vs CGY	0-0	3/-1	17:51	Feb. 24	@ BOS
Oct. 21	@ DAL	0-0	2/-3	13:59	Dec. 22	vs ARI	0-1	2/0	16:43	Feb. 26	@ BUF
Oct. 23	@ STL	1-1(W)	1/2	17:20	Dec. 28	@ ANA	0-0	1/0	18:12	Mar. 1	vs STL
Oct. 24	@ COL	0-1	Ó/0	17:36	Dec. 30	@ SJ	0-0	1/0	16:01	Mar. 3	vs SJ
Oct. 26	vs WSH	1-1	2/2	17:20	Jan. 1	vs LA	0-0	1/0	17:34	Mar. 5	@ ARI
Oct. 28	vs CAR	0-0	3/0	16:38	Jan. 3	vs DET	0-0	3/0	18:22	Mar. 7	@ SJ
Oct. 30	vs MTL	1-0	5/1	17:04	jan. 6	vs NYI	1-0	5/1	19:20	Mar. 9	vs ÁNA
Nov. 1	@ EDM	0-1	2/0	14:53	Ĵan. 8	vs FLA	0-0	1/-2	14:27	Mar. 12	vs LA
Nov. 2	vs NSH	0-0	0/0	15:57	Jan. 10	vs CGY	0-0	1/0	14:10	Mar. 14	vs TOR
Nov. 4	@ COL	2-0(W)	5/2	16:09	Jan. 13	@ NSH	0-0	1/0	15:06	Mar. 17	vs PHI
Nov. 6	@ SJ	1-0(W)	2/1	15:41	Jan. 15	@ PHI	1-0(W)	1/1	12:39	Mar. 19	vs CBJ
Nov. 8	@ LA	0-0	1/1	18:51	Jan. 16	@ CAR	0-1`´	2/0	16:35	Mar. 21	@ LA
Nov. 9	@ ANA	0-1	2/1	18:57	Jan. 19	@ FLA	0-0	1/0	18:43	Mar. 22	@ ARI
Nov. 11	vs OTT	0-1	1/1	19:50	Jan. 20	@ TB	0-0	Ó/-1	18:35	Mar. 24	vs WPG
Nov. 14	vs ARI	0-0	1/-2	13:36	Jan. 27	vs ANA	0-0	1/-2	17:18	Mar. 26	vs COL
Nov. 19	@ EDM	0-1	3/-1	17:47	Jan. 30	vs BUF	1-0(W)	5/0	19:52	Mar. 28	vs DAL
Nov. 20	vs ANA	0-0	3/0	18:24	Feb. 1	vs MIN	0-Ò ́	2/-2	21:49	Mar. 30	@ STL
Nov. 23	vs CHI	0-0	2/0	16:25	Feb. 3	vs WPG	0-0	2/1	18:53	Mar. 31	@ NSH
Nov. 25	vs NJ	0-1	4/1	17:56	Feb. 5	vs SJ	0-0	3/1	17:46	Apr. 2	@ CHI
Nov. 28	@ CBJ	0-3	0/3	17:02	Feb. 7	vs PIT	0-0	1/1	16:45	Apr. 4	@ WPG
Nov. 30	@ DET	0-0	2/-1	16:37	Feb. 9	@ MIN	0-0	1/0	07:42	Apr. 6	vs LA
Dec. 2	@ WSH	0-0	1/0	19:10	Feb. 11	@ CHI	INJ			Apr. 9	vs ARI
Dec. 4	@ PIT	0-0	Ż/0	15:02	Feb. 13	vs BOS	INÍ			Apr. 11	vs EDM
Dec. 6	@ TOR	0-0	4/-2	14:23	Feb. 14	@ CGY	INÍ				
Dec. 7	@ 0TT	0-0	2/-1	19:17	Feb. 16	vs MIN	INĴ				




### LEFT WING SHOOTS LEFT 6'1" 195 LBS PINCOURT, QC APR. 11, 1981

# ALEX Burrows

#14

# 2014.15 HIGHLIGHTS MOST GOALS IN A GAME Three times - Latest Apr. 4/15 at WPG MOST ASSISTS IN A GAME Oct. 23/14 at STL MOST POINTS IN A GAME Six times - Latest Apr. 4/15 at WPG: 2-0-2 HAT TRICKS GAME-WINNING GDALS Latest Mar. 17/15 vs PHI POWER PLAY GOALS Latest Feb. 7/15 vs PIT SHORTHANDED GOALS Mar. 31/15 at NSH N-N-N **OVERTIME POINTS** SHOOTOUT RECORD 1 GDG PENALTY SHOT RECORD 0/0




### 2014.15 SEASON IN REVIEW

Completed his tenth season with the Canucks, recording 33 points (18-15-33) in 70 games...Ranked t-3rd on the team in goals (18), t-6th in points (33) and t-5th in power play goals (4)...Finished the season ranking t-16th in Canucks franchise scoring (175-167-342)...Ranks 8th in games played (688), 13th in goals (175) and 8th in game-winning goals (27) in Canucks history...Tied a season-high with two goals, Apr. 4 at WPG...Became the first Canucks player to register two goals in 17 seconds or less since Steve Bernier last accomplished the feat at 12 seconds on Jan. 7 at EDM, Mar. 17 vs PHI...Moved into 9th place for most GP in franchise history (674), Feb. 13 vs BOS...Moved into 17th place (167-162-329) in franchise scoring, surpassing Cliff Ronning, Jan. 20 at TB...Established a three-game scoring streak (2-2-4), Dec. 20-28...Notched a season-high two goals and 6 shots, Dec. 22 vs ARI...Registered a season-high 2 assists, Oct. 23 at STL...Notched a goal in the Canucks first game of the season, Oct. 8 at CGY.

# **CAREER HIGHLIGHTS**

Has appeared in 67 career playoff games, recording 32 points (19-13-32) and 103 penalty minutes over the span of six playoff runs with the Canucks...Enters the 2015 playoffs, ranking 13th in franchise playoff scoring, only one point behind Stan Smyl and Markus Naslund, seventh in goals and seventh for games played (67)...Shares the club record with Greg Adams for most career overtime playoff goals (3) and is tied for most series-winning goals (2)...Appeared at the 2014 World Championships for Team Canada, collecting one assist in five games...Registered three points (2-1-3) in four games in the 2013 NHL playoffs...Recorded one goal, 10 hits, seven penalty minutes and tied Kevin Bieksa for a team-high 17 shots in five playoff games in the 2012 postseason against the LA Kings...Played in 25 games in the 2011 playoffs, registering 17 points (9-8-17)...Notched the series-winning goal in Game 7 of the Western Conference Quarter-Finals, Apr. 26/11 vs CHI...Collected six points (3-3-6) in 12 games in 2010 and went on a four game scoring streak against Chicago in the Western Conference Semi-Finals, May 5-11...Recorded four points (3-1-4) in the 2009 playoffs...Recorded the series-winning goal in the 2009 Western Conference Quarter-Finals, Apr. 21/09 at STL...Made his first NHL playoffs appearance in 2007...Appeared in 11 games with the Canucks, collecting his first NHL playoff goal and 14 penalty minutes...Played in all 13 playoff games with the Manitoba Moose (AHL) in 2006 AHL playoffs, registering 13 points (6-7-13) and 27 penalty minutes and leading the Moose to the North Division finals vs Grand Rapids...Registered three goals and six assists in North Division Finals vs Grand Rapids in 2006 playoffs...Scored three goals and one assist in the North Division Semi-Finals against Syracuse...Played in all 14 playoff games with the Moose in 2005 playoffs, recording three assists and 37 penalty minutes.

			REG	IULA	R SE	ASON	1	PLAYOFFS					
SEASON	CLUB	LEA	GP	G	A	PTS	PIM	GP	G	A	PTS		
2000.01	Shawinigan	QMJHL	63	16	14	30	105	10	2	1	3		
2001.02	Shawinigan	QMJHL	64	35	35	70	184	12	9	11	20		
2002.03	Greenville	ECHL	53	9	17	26	201	-	-	-	-		
	Baton Rouge	ECHL	13	4	2	6	64	-	-	-	-		
2003.04	Manitoba	AHL	2	0	0	0	0	-	-	-	-		
	Columbia	ECHL	64	29	44	73	194	4	2	0	2		
2004.05	Manitoba	AHL	72	9	17	26	107	14	0	3	3		
	Columbia	ECHL	4	5	1	6	4	-	-	-	-		
2005.06	Vancouver	NHL	43	7	5	12	61	-	-	-	-		
	Manitoba	AHL	33	12	18	30	57	13	6	7	13		
2006.07	Vancouver	NHL	81	3	6	9	93	11	1	Ó	1		
2007.08	Vancouver	NHL	82	12	19	31	179	-	-	-	-		
2008.09	Vancouver	NHL	82	28	23	51	150	10	3	1	4		
2009.10	Vancouver	NHL	82	35	32	67	121	12	3	3	6		
2010.11	Vancouver	NHL	72	26	22	48	17	25	9	8	17		
2011.12	Vancouver	NHL	80	28	24	52	90	5	1	Ō	1		
2012.13	Vancouver	NHL	47	13	11	24	54	4	ż	1	3		
2013.14	Vancouver	NHL	49	5	10	15	71	-	-	-	-		
2014.15	Vancouver	NHL	70	18	15	33	68						
VANCOUVE	R/NHL TOTALS		688	175	167	342	964	67	19	13	32		



PIM 8 34 --28 37 -27 14 -

-

103

# 2014.15 GAME BY GAME


DATE	OPP	BURROWS #14		DATE	OPP	BURRO	)WS #1	4	DATE	OPP	BURRO	WS #14			
Oct. 8	@ CGY	1-0	2/0	15:52	Dec. 9	@ MTL	0-0	2/-1	13:44	Feb. 19	@ NYR	0-0	2/0	15:55	
Oct. 11	vs EDM	0-1	2/1	17:06	Dec. 13	vs NYR	0-1	0/-1	14:34	Feb. 20	@ NJ	INJ			
Oct. 17	@ EDM	0-0	1/0	15:46	Dec. 17	vs DAL	0-0	1/0	16:32	Feb. 22	@ NYI	INĴ			
Oct. 18	vs TB	0-0	4/1	15:02	Dec. 20	vs CGY	0-1	3/-2	13:50	Feb. 24	@ BOS	INJ			
Oct. 21	@ DAL	0-0	2/-3	13:53	Dec. 22	vs ARI	2-0	6/1	12:30	Feb. 26	@ BUF	INĴ			
Oct. 23	@ STL	0-2	1/2	14:16	Dec. 28	@ ANA	0-1	0/0	13:02	Mar. 1	vs STL	INJ			
Oct. 24	@ COL	1-0	2/0	14:36	Dec. 30	@ SJ	0-0	1/1	15:26	Mar. 3	vs SJ	INJ			
Oct. 26	vs WSH	0-0	2/1	15:27	Jan. 1	vs LA	1-0	2/-1	13:17	Mar. 5	@ ARI	0-0	2/1	15:21	
Oct. 28	vs CAR	0-1	0/1	15:13	Jan. 3	vs DET	0-0	1/0	13:13	Mar. 7	@ SJ	0-0	4/0	16:18	
Oct. 30	vs MTL	0-0	1/1	15:43	Jan. 6	vs NYI	0-0	0/0	15:08	Mar. 9	vs ANA	0-0	0/0	17:28	
Nov. 1	@ EDM	SUS			Jan. 8	vs FLA	0-0	3/-1	17:57	Mar. 12	vs LA	0-0	0/-2	13:31	
Nov. 2	vs NSH	SUS			Jan. 10	vs CGY	0-0	5/0	14:46	Mar. 14	vs TOR	INJ			
Nov. 4	@ COL	SUS			Jan. 13	@ NSH	0-0	2/0	14:09	Mar. 17	vs PHI	2-0(W)	4/2	16:20	
Nov. 6	@ SJ	0-1	1/1	14:52	Jan. 15	@ PHI	0-1	0/0	15:33	Mar. 19	vs CBJ	0-1	2/-1	15:14	
Nov. 8	@ LA	0-0	1/-1	17:34	Jan. 16	@ CAR	1-0	1/1	15:29	Mar. 21	@ LA	0-0	0/0	13:01	
Nov. 9	@ ANA	1-0	5/1	17:56	Jan. 19	@ FLA	0-0	3/0	15:44	Mar. 22	@ ARI	0-0	2/1	16:14	
Nov. 11	vs OTT	1-0	3/1	18:32	Jan. 20	@ TB	0-1	1/1	15:44	Mar. 24	vs WPG	0-0	0/1	16:54	
Nov. 14	vs ARI	0-0	1/-2	13:18	Jan. 27	vs ANA	0-0	0/-1	15:54	Mar. 26	vs COL	0-0	1/0	14:14	
Nov. 19	@ EDM	0-0	1/-1	16:18	Jan. 30	vs BUF	0-0	2/0	14:55	Mar. 28	vs DAL	0-0	0/-1	14:16	
Nov. 20	vs ANA	INJ			Feb. 1	vs MIN	0-0	4/-1	14:33	Mar. 30	@ STL	1-0	2/1	14:39	
Nov. 23	vs CHI	INJ			Feb. 3	vs WPG	1-0	2/0	18:30	Mar. 31	@ NSH	1-1	1/0	13:13	
Nov. 25	vs NJ	1-0(W)	5/1	14:40	Feb. 5	vs SJ	0-0	1/-2	13:38	Apr. 2	@ CHI	0-0	5/-1	15:56	
Nov. 28	@ CBJ	1-0	2/2	14:57	Feb. 7	vs PIT	1-1(W)	3/0	17:19	Apr. 4	@ WPG	2-0	4/1	15:01	
Nov. 30	@ DET	0-0	1/-1	14:44	Feb. 9	@ MIN	0-0	3/0	16:45	Apr. 6	vs LA	0-0	5/0	17:46	
Dec. 2	@ WSH	0-0	3/0	18:04	Feb. 11	@ CHI	0-1	5/1	6:19	Apr. 9	vs ARI	0-0	1/1	13:03	
Dec. 4	@ PIT	0-0	3/0	16:12	Feb. 13	vs BOS	0-0	4/-1	17:18	Apr. 11	vs EDM	0-0	1/-2	16:11	
Dec. 6	@ TOR	0-0	1/-2	15:06	Feb. 14	@ CGY	0-0	4/0	17:56						
Dec. 7	@ OTT	0-0	3/0	15:30	Feb. 16	vs MIN	0-1	3/2	18:28						



# #44

# ADAM Clendening

2014.15 HIGHLIGHTS	
MOST GDALS IN A GAME	1
Nov. 20/14 at CGY	
MOST ASSISTS IN A GAME	1
Three times – Latest Feb. 19/15 at NYR	
MOST POINTS IN A GAME	1
Four times – Latest Feb. 19/15 at NYR: 0	-1-1
HAT TRICKS	0
GAME-WINNING GOALS	0
POWER PLAY GOALS	0
SHORTHANDED GOALS	0
OVERTIME POINTS	0-0-0
SHOOTOUT RECORD	0/0
0 GDG	
PENALTY SHOT RECORD	0/0




# 2014.15 SEASON IN REVIEW

Split the season between Vancouver, Chicago, Rockford and Utica...Collected two points (0-2-2) in 17 games with Vancouver and four points (0-4-4) in seven games with Utica (through Apr. 11)...Registered two points (1-1-2) in four games with Chicago...Logged a career-high 19:56 TOI, Feb. 20 at NJ...Collected his first point as a Canuck (0-1-1), Feb. 3 vs WPG...Appeared in his first game as a Canuck, Feb. 1 vs MIN...Acquired from the Blackhawks in exchange for Gustav Forsling, Jan. 29... Collected his first NHL assist, Nov. 22 at EDM...Appeared in his first NHL game as a member of the Chicago Blackhawks and scored his first NHL goal, Nov. 20 at CGY... Made his Comets debut, Mar. 27 vs OKC...Notched two assists, Mar. 28 vs RFD... Recorded 13 points (1-12-13) in 38 games with Rockford to start the 2014.15 season.

# **CAREER HIGHLIGHTS**

Will be making his NHL playoff debut...Represented the United States at the World Junior Championships in 2012, collecting five points (1-4-5) in six games... Went to the Hockey East Tournament Semifinals with the Boston University Terriers in 2011, collecting 26 points (5-21-26) in 39 games throughout the 2010.11 season...Won Gold two years in a row with the United States World Junior under-18 team, with 12 points (3-9-12) through a combined 14 games in 2009 and 2010.

			<b>REGULAR SEAS</b>				1	PL/				
SEASON	CLUB	LEA	GP	G	A	PTS	PIM	GP	G	A	PTS	PIM
2008.09	U.S. U18	Ind	23	1	4	5	18	-	-	-	-	-
	USNTDP U18	NAHL	34	0	9	9	38	-	-	-	-	-
2009.10	U.S. U18	USHL	26	4	13	17	44	-	-	-	-	-
2010.11	Boston	NCAA	39	5	21	26	80	-	-	-	-	-
2011.12	Boston	NCAA	38	4	29	33	64	-	-	-	-	-
2012.13	Rockford	AHL	73	9	37	46	67	-	-	-	-	-
2013.14	Rockford	AHL	74	12	47	59	64	-	-	-	-	-
2014.15	Vancouver	NHL	17	0	2	2	8					
	Chicago	NHL	4	1	1	2	2	-	-	-	-	-
	Utica*	AHL	7	0	4	4	8					
	Rockford	AHL	38	1	12	13	20	-	-	-	-	-
VANCOUVE	R TOTALS		17	0	2	2	8	-	-	-	-	-
NHL TOTAL	NHL TOTALS		21	1	3	4	10	-	-	-	-	-



\*Through Apr. 11

# 2014.15 GAME BY GAME

DATE	OPP	CLEND	ENING	#44	DATE				i #44	DATE	OPP	CLEND	LENDENING #44		
Oct. 9	@ DAL	MIN			Dec. 13	@ NYI	MIN			Feb. 16	vs MIN	0-0	1/0	15:55	
Oct. 11	vs BUF	MIN			Dec. 14	vs CGY	MIN			Feb. 19	@ NYR	0-1	0/0	18:24	
Oct. 15	vs CGY	MIN			Dec. 16	vs MIN	MIN			Feb. 20	@ NJ	0-0	0/1	19:56	
Oct. 18	vs NSH	MIN			Dec. 20	@ CBJ	MIN			Feb. 22	@ NYI	0-0	1/0	16:48	
Oct. 21	vs PHI	MIN			Dec. 21	vs TÓR	MIN			Feb. 24	@ BOS	0-0	1/1	16:05	
Oct. 23	@ NSH	MIN			Dec. 23	vs WPG	MIN			Feb. 26	@ BUF	0-0	3/-2	19:23	
Oct. 25	@ STL	MIN			Dec. 27	@ COL	MIN			Mar. 1	vs STL	0-0	0/-2	17:46	
Oct. 26	vs OTT	MIN			Dec. 29	vs NSH	MIN			Mar. 3	vs SJ	0-0	2/0	18:17	
Oct. 28	vs ANA	MIN			Jan. 1	@ WSH	MIN			Mar. 5	@ ARI	0-0	1/-1	16:56	
Oct. 30	@ OTT	MIN			Jan. 4	vs DAL	MIN			Mar. 7	@ SJ	0-0	0/0	14:26	
Nov. 1	@ TOR	MIN			Jan. 6	vs COL	MIN			Mar. 9	vs ANA	DNP			
Nov. 2	vs WPG	MIN			Jan. 8	@ MIN	MIN			Mar. 12	vs LA	DNP			
Nov. 4	@MTL	MIN			Jan. 9	@ EDM	MIN			Mar. 14	vs TOR	DNP			
Nov. 7	vs WSH	MIN			Jan. 11	vs MIN	MIN			Mar. 17	vs PHI	DNP			
Nov. 9	vs SJ	MIN			Jan. 16	vs WPG	MIN			Mar. 19	vs CBJ	DNP			
Nov. 11	vs TB	MIN			Jan. 18	vs DAL	MIN			Mar. 21	@ LA	DNP			
Nov. 14	@ DET	MIN			Jan. 20	vs ARI	MIN			Mar. 22	@ ARI	DNP			
Nov. 16	vs DAL	MIN			Jan. 21	@ PIT	MIN			Mar. 24	vs WPG	DNP			
Nov. 20	@ CGY	1-0	1/2	10:41	Jan. 28	@ LA	MIN			Mar. 26	vs COL	MIN			
Nov. 22	@ EDM	0-1	1/1	19:30	Traded to	o Vancouve				Mar. 28	vs DAL	MIN			
Nov. 23	@ VAN	0-0	0/-1	14:20	Jan. 30	vs BUF	DNP			Mar. 30	@ STL	MIN			
Nov. 26	@ COL	0-0	0/-1	8:20	Feb. 1	vs MIN	0-0	0/1	19:03	Mar. 31	@ NSH	MIN			
Nov. 28	@ ANA	DNP			Feb. 3	vs WPG	0-1	1/1	18:36	Apr. 2	@ CHI	MIN			
Nov. 29	@ LA	DNP			Feb. 5	vs SJ	0-0	3/0	17:33	Apr. 4	@ WPG	MIN			
Dec. 3	vs STL	DNP			Feb. 7	vs PIT	0-0	0/0	17:28	Apr. 6	vs LA	MIN			
Dec. 5	vs MTL	MIN			Feb. 9	@ MIN	DNP			Apr. 9	vs ARI	MIN			
Dec. 6	@ NSH	MIN			Feb. 11	@ CHI	0-0	1/0	14:03	Apr. 11	vs EDM	MIN			
Dec. 9	@ NJ	MIN			Feb. 13	vs BOS	0-0	0/1	17:34						
Dec. 11	@ BOS	MIN			Feb. 14	@ CGY	0-0	1/1	18:29						



## DEFENCE SHOOTS RIGHT 6'1" 191 LBS WOODBRIDGE, ON MAR. 26, 1993

# FRANK Corrado

#26

2014.15 HIGHLIGHTS	
MOST GOALS IN A GAME	1
Jan. 20/15 at TB	
MOST ASSISTS IN A GAME	0
MOST POINTS IN A GAME	1
Jan. 20/15 at TB: 1-0-1	
HAT TRICKS	0
GAME-WINNING GDALS	0
POWER PLAY GOALS	0
SHORTHANDED GOALS	0
OVERTIME POINTS	0-0-0
SHOOTOUT RECORD	0/0
0 GDG	
PENALTY SHOT RECORD	0/0



### 2014.15 SEASON IN REVIEW

Split the season between Vancouver and Utica...Recorded one point (1-0-1) in 10 games with the Canucks and 12 points (6-6-12) in 31 games with the Comets (through Apr. 11)...Registered 15 hits and 12 blocked shots with Vancouver...Averaged 15:40 time on ice per game while with the Canucks including a season-high 17:30 TOI, Jan. 10 vs CGY...Collected his first goal, and second of his career, Jan. 20 at TB...Appeared in his first NHL game of the season, Jan. 10 vs CGY...Ranks second among Comets defencemen in goals (6) and fourth in points (12)...Established a new three game point sreak (2-2-4) from Dec. 12-26 while with the Comets.

## **CAREER HIGHLIGHTS**

Has appeared in four NHL playoff games over the span of playoff year...Made his NHL playoff debut with Vancouver in 2013...Played 26 OHL playoff games over four seasons between the Kitchener Rangers and Sudbury Wolves, collecting eight points (2-6-8)...In the 2013 OHL playoffs with the Kitchener Rangers, he collected a goal (on the power play) and an assist in ten games played...Appeared in four postseason games with the Sudbury Wolves (OHL) in 2012, collecting 12 penalty minutes...Also played two playoff games with the Chicago Wolves (AHL) in 2012...Played eight games in the 2011 OHL post season with Sudbury, collecting a goal and four assists (1-4-5)...In his first OHL postseason with Sudbury, he played four games, notching an assist (0-1-1).

			REGULAR SEASON							
SEASON	CLUB	LEA	GP	G	A	PTS	PIM			
2009.10	Sudbury	OHL	63	1	8	9	46			
2010.11	Sudbury	OHL	67	4	26	30	94			
2011.12	Sudbury	OHL	60	3	23	26	81			
2011.12	Chicago	AHL	4	0	1	1	0			
2012.13	Vancouver	NHL	3	0	0	0	0			
	Sudbury	OHL	41	6	21	27	44			
2012.13	Kitchener	OHL	28	1	17	18	45			
2012.13	Chicago	AHL	3	0	2	2	0			
2013.14	Vancouver	NHL	15	1	0	1	4			
	Utica	AHL	59	6	11	17	46			
2014.15	Vancouver	NHL	10	1	0	1	0			
	Utica*	AHL	31	6	6	12	19			
VANCOUVE	R/NHL TOTALS		28	2	0	2	4			

PLAYOFFS											
GP	G	A	PTS	PIM							
4	0	1	1	0							
8	1	4	5	8							
4	0	0	0	12							
2	0	0	0	0							
4	0	0	0	0							
-	-	-	-	-							
10	1	1	2	6							
-	-	-	-	-							
-	-	-	-	-							
-	-	-	-	-							
4	0	0	0	0							

15:06

15:52 16:15



\*Through Apr. 11

# 2014.15 GAME BY GAME

DATE	<b>OPP</b>	CORRADO #26	DATE	OPP	CORRADO #26		DATE	<b>OPP</b>		ADO #2	6	
Oct. 8	@ CGY	MIN	Dec. 9	@ MTL	DNP			Feb. 19	@ NYR	INJ		
Oct. 11	vs EDM	MIN	Dec. 13	vs NYR	MIN			Feb. 20	@ NJ	INJ		
Oct. 17	@ EDM	MIN	Dec. 17	vs DAL	MIN			Feb. 22	@ NYI	INJ		
Oct. 18	vs TB	DNP	Dec. 20	vs CGY	MIN			Feb. 24	@ BOS	INJ		
Oct. 21	@ DAL	DNP	Dec. 22	vs ARI	MIN			Feb. 26	@ BUF	INJ		
Oct. 23	@ STL	DNP	Dec. 28	@ ANA	MIN			Mar. 1	vs STL	DNP		
Oct. 24	@ COL	DNP	Dec. 30	@ SJ	MIN			Mar. 3	vs SJ	0-0	1/-3	15:
Oct. 26	vs WSH	DNP	Jan. 1	vs LA	MIN			Mar. 5	@ ARI	DNP		
Oct. 28	vs CAR	DNP	Jan. 3	vs DET	MIN			Mar. 7	@ SJ	DNP		
Oct.30	vs MTL	DNP	jan. 6	vs NYI	MIN			Mar. 9	vs ANA	0-0	0/0	15:
Nov. 1	@ EDM	MIN	Jan. 8	vs FLA	DNP			Mar. 12	vs LA	0-0	0/0	16
Nov.2	vs NSH	MIN	Jan. 10	vs CGY	0-0	3/0	17:30	Mar. 14	vs TOR	DNP		
Nov. 4	@ COL	MIN	Jan. 13	@ NSH	0-0	1/-2	17:21	Mar. 17	vs PHI	DNP		
Nov. 6	@ SJ	MIN	Jan. 15	@ PHI	DNP			Mar. 19	vs CBJ	MIN		
Nov. 8	@ LA	MIN	Jan. 16	@ CAR	0-0	0/0	14:03	Mar. 21	@ LA	MIN		
Nov. 9	@ ANA	MIN	Jan. 19	@ FLA	DNP			Mar. 22	@ ARI	MIN		
Nov. 11	vs OTT	MIN	Jan. 20	@ TB	1-0	1/-1	15:29	Mar. 24	vs WPG	MIN		
Nov. 14	vs ARI	MIN	Jan. 27	vs ANA	0-0	1/-1	16:34	Mar. 26	vs COL	MIN		
Nov. 19	@ EDM	MIN	Jan. 30	vs BUF	0-0	1/1	15:32	Mar. 28	vs DAL	MIN		
Nov. 20	vs ANA	MIN	Feb. 1	vs MIN	0-0	Ó/-1	12:59	Mar. 30	@ STL	MIN		
Nov. 23	vs CHI	DNP	Feb. 3	vs WPG	INJ			Mar. 31	@ NSH	MIN		
Nov. 25	vs NJ	DNP	Feb. 5	vs SJ	INĴ			Apr. 2	@ CHI	MIN		
Nov. 28	@ CŔJ	DNP	Feb. 7	vs PÍT	IŃ			Apr. 4	@ WPG	MIN		
Nov. 30	@ DÉT	DNP	Feb. 9	@ MIN	INÍ			Apr. 6	vs LA	MIN		
Dec. 2	@ WSH	DNP	Feb. 11	@ CHI	INJ			Apr. 9	vs ARI	MIN		
Dec. 4	@ PIT	DNP	Feb. 13	vs BOS	INJ			Apr. 11	vs EDM	MIN		
Dec. 6	@ TOR	DNP	Feb. 14	@ CGY	INJ							
Dec. 7	@ OTT	DNP	Feb. 16	vs MIN	INJ							
0.00.1	0.011											



# RIGHT WING SHOOTS RIGHT 6'O" 187 LBS KINDERSLEY, SK DEC. 20, 1986

# DEREK Dorsett

#51

2014.15 HIGHLIGHTS	
MOST GOALS IN A GAME	1
Seven times – Latest Apr. 2/15 at CHI	
MOST ASSISTS IN A GAME	2
Twice – Latest Mar. 14/15 vs TOR	
MOST POINTS IN A GAME	3
Mar. 14/15 vs TOR: 1-2-3	
HAT TRICKS	0
GAME-WINNING GOALS	3
Latest Mar. 14/15 vs TOR	
POWER PLAY GOALS	0
SHORTHANDED GOALS	2
Latest Dec. 9/14 at MTL	
OVERTIME POINTS	0-0-0
SHOOTOUT RECORD	0/0
0 GDG	
PENALTY SHOT RECORD	0/0



### 2014.15 SEASON IN REVIEW

Completed his first season as a Vancouver Canuck, recording 25 points (7-18-25) and 175 penalty minutes in 79 games...Set a new career-high for assists in a season (18), surpassing his previous mark of 13 in 2010.11, and points in a season (7-18-25) surpassing his previous mark of 20 in 2011.12...Ranked first on the team and third in the League in penalty minutes...Signed a four-year extension, Apr. 8...Appeared in his 400th NHL game, Mar. 22 at ARI...Dorsett notched the GWG and set a career high for most points in a game (1-2-3), Mar. 14 vs TOR...Registered first goal as a Canuck (also second career SHG and third career GWG), Nov. 1 at EDM...Registered first point (an assist) as a Canuck, Oct. 21 at DAL...Appeared in first game as a Canuck, Oct. 8 at CGY.

## CAREER HIGHLIGHTS

Collected two assists in 37 NHL playoff games over the span of three playoff runs with Columbus and the New York Rangers...In the 2014 playoffs with the Rangers, registered one assist and 19 penalty minutes in 23 games, including five games in the Stanley Cup Final against the Los Angeles Kings...In 2013, collected one assist (0-1-1) and 28 penalty minutes through 11 playoff games with the Rangers...In his first NHL playoff appearance in 2009 with Columbus, played three games and collected two penalty minutes...Played 12 playoff games with the AHL Syracuse Crunch in 2008, notching an assist (0-1-1) and 56 penalty minutes...Helped the WHL Medicine Hat Tigers claim the WHL Championship with the game-winning goal and advance to the Memorial Cup championship in 2007...During the Memorial Cup four-game series, scored a power play goal and two assists (1-2-3) along with 30 penalty minutes...During the WHL playoffs that year, notched 16 points (8-8-16) in 17 games, scoring three goals on the power play...In the 2006 WHL playoffs with Medicine Hat, gathered 12 points (8-4-12) in 13 games as well as 53 penalty minutes and five power play goals...Was named the Tigers Playoff MVP...In his first WHL playoff appearance in 2005, scored five goals (5-1-6) in 13 games for Medicine Hat, including a power play goal.

			REG	PLAYOFFS						
SEASON	CLUB	LEA	GP	G	A	PTS	PIM	GP	G	A
2004.05	Medicine Hat	WHL	51	5	11	16	108	13	5	1
	Kindersley	SJHL	25	12	8	20	172			
2005.06	Medicine Hat	WHL	68	25	23	48	279	13	8	4
2006.07	Medicine Hat	WHL	61	19	45	64	206	17	8	8
2007.08	Syracuse	AHL	64	10	8	18	289	12	0	1
2008.09	Columbus	NHL	52	4	1	5	150	3	0	0
	Syracuse	AHL	7	1	5	6	35	-	-	-
2009.10	Columbus	NHL	51	4	10	14	105	-	-	-
2010.11	Columbus	NHL	76	4	13	17	184	-	-	-
2011.12	Columbus	NHL	77	12	8	20	235	-	-	-
2012.13	Columbus	NHL	24	3	6	9	53	-	-	-
	NY Rangers	NHL	-	-	-	-	-	11	0	1
	Salzburg	Austria	4	0	1	1	25	-	-	-
2013.14	NY Rangers	NHL	51	4	4	8	128	23	0	1
2014.15	Vancouver	NHL	79	7	18	25	175			
VANCOUVE	79	7	18	25	175	-	-	-		
NHL TOTAL	410	38	60	98	1,030	37	0	2		



PTS

6

12

16

1 0

-

-

-

-

-

1

-

1

-

2

PIM

35

53

56 56 **2** 

-

-

-

-

28

-

19

-

49

# 2014.15 GAME BY GAME

DATE	OPP DORSETT #51			DATE	OPP DORSETT #51				DATE	OPP	DORSE	TT #51		
Oct. 8	@ CGY	0-0	1/-2	09:35	Dec. 9	@ MTL	1-0	1/1	14:43	Feb. 19	@ NYR	0-0	3/1	15:08
Oct. 11	vs EDM	0-0	1/0	08:47	Dec. 13	vs NYR	0-0	1/-2	13:42	Feb. 20	@ NJ	0-0	0/0	13:06
Oct. 17	@ EDM	0-0	Ó/0	09:09	Dec. 17	vs DAL	0-0	Ó/0	12:32	Feb. 22	@ NYI	0-1	1/1	13:51
Oct. 18	vs TB	0-0	1/-1	09:10	Dec. 20	vs CGY	0-0	5/0	12:34	Feb. 24	@ BOS	0-0	1/0	13:01
Oct. 21	@ DAL	0-1	4/0	09:59	Dec. 22	vs ARI	0-1	2/1	13:33	Feb. 26	@ BUF	0-0	0/-1	14:20
Oct. 23	@ STL	0-0	1/1	13:43	Dec. 28	@ ANA	0-0	1/0	13:08	Mar. 1	vs STL	0-1	0/0	13:19
Oct. 24	@ COL	0-0	Ó/0	09:13	Dec. 30	@ SJ	0-1	1/1	14:53	Mar. 3	vs SJ	0-0	1/-1	12:13
Oct. 26	vs WSH	0-0	1/-2	09:51	lan. 1	vs LA	0-0	0/-1	11:33	Mar. 5	@ ARI	0-0	1/-1	14:21
Oct. 28	vs CAR	0-0	1/1	12:03	Jan. 3	vs DET	0-0	0/0	11:29	Mar. 7	@ SJ	0-0	Ó/1	13:30
Oct. 30	vs MTL	0-1	Ó/1	12:36	Jan. 6	vs NYI	0-1	1/0	13:54	Mar. 9	vs ÁNA	0-1	1/0	15:16
Nov. 1	@ EDM	1-1(W)	4/2	11:43	Jan. 8	vs FLA	0-0	ź/0	14:03	Mar. 12	vs LA	0-0	ź/0	11:44
Nov. 2	vs NSH	0-Ò ′	1/-1	10:29	Ĵan. 10	vs CGY	0-0	1/-1	09:42	Mar. 14	vs TOR	1-2(W)	2/3	13:16
Nov. 4	@ COL	1-0	2/1	08:52	Jan. 13	@ NSH	0-0	1/0	13:56	Mar. 17	vs PHI	0-1	0/0	13:59
Nov. 6	@ SJ	0-0	2/0	11:24	Ĵan. 15	@ PHI	0-0	1/1	13:06	Mar. 19	vs CBJ	0-0	0/-1	13:30
Nov. 8	@ LA	0-0	0/-2	07:42	Jan. 16	@ CAR	1-0(W)	2/1	14:58	Mar. 21	@ LA	0-0	0/1	10:59
Nov. 9	@ ANA	DNP			Jan. 19	@ FLA	0-0	0/1	12:09	Mar. 22	@ ARI	0-0	2/-1	14:22
Nov. 11	vs OTT	DNP			Jan. 20	@ TB	0-0	2/0	12:00	Mar. 24	vs WPG	0-0	0/-1	13:17
Nov. 14	vs ARI	0-0	0/-2	11:11	Jan. 27	vs ANA	0-0	0/0	06:13	Mar. 26	vs COL	0-0	2/0	11:40
Nov. 19	@ EDM	0-0	0/-1	07:28	Jan. 30	vs BUF	DNP			Mar. 28	vs DAL	0-0	0/0	13:04
Nov. 20	vs ANA	0-1	4/1	10:27	Feb. 1	vs MIN	0-0	1/1	09:25	Mar. 30	@ STL	0-0	1/0	12:20
Nov. 23	vs CHI	0-2	1/3	13:03	Feb. 3	vs WPG	0-0	0/1	08:28	Mar. 31	@ NSH	0-1	0/1	10:07
Nov. 25	vs NJ	0-0	2/1	09:56	Feb. 5	vs SJ	0-0	1/-1	13:40	Apr. 2	@ CHI	1-0	1/1	11:17
Nov. 28	@ CBJ	0-0	2/0	11:53	Feb. 7	vs PIT	0-1	2/1	13:43	Apr. 4	@ WPG	0-0	1/-2	9:17
Nov. 30	@ DET	0-0	0/0	10:51	Feb. 9	@ MIN	0-0	1/0	11:07	Apr. 6	vs LA	0-0	1/0	12:17
Dec. 2	@ WSH	1-0	3/0	11:08	Feb. 11	@ CHI	0-0	0/-1	13:42	Apr. 9	vs ARI	0-0	2/0	13:21
Dec. 4	@ PIT	0-0	0/0	12:51	Feb. 13	vs BOS	0-1	0/3	14:48	Apr. 11	vs EDM	0-0	2/0	13:08
Dec. 6	@ TOR	0-0	3/-2	13:09	Feb. 14	@ CGY	0-0	4/-1	14:13					
Dec. 7	@ OTT	0-0	0/0	08:50	Feb. 16	vs MIN	0-0	1/0	13:35					



# #23 ALEX **EDLER**

Apr. 9/15 vs ARI

HAT TRICKS

Mar. 22/15 at ARI

Latest Mar. 22/15 at ARI

**OVERTIME POINTS** 

0 GDG

# 2014.15 HIGHLIGHTS MOST GOALS IN A GAME 1 Eight times – Latest Apr. 11/15 vs EDM 3 MOST ASSISTS IN A GAME 3 MOST POINTS IN A GAME Twice - Latest Apr. 11/15 vs EDM: 1-2-3 0 GAME-WINNING GDALS 1 5 POWER PLAY GOALS SHORTHANDED GOALS 0 1-0-1 0/0 SHOOTOUT RECORD PENALTY SHOT RECORD 0/0

## 2014.15 SEASON IN REVIEW

Completed his ninth season with the Canucks, registering 31 points (8-23-31) in 74 games...Led the team in TOI this season on 59 separate occasions, including 26 games where he led all skaters in TOI...Ranked 1st on the team in average ice time per game (23:58), 1st amongst defencemen (and 3rd on the team) in average power play ice time per game (2:55), 2nd in average shorthanded ice time per game (2:35) and first in average even strength ice time per game (18:27)...Tallied 126 blocked shots and 94 hits...Finished the season as the fifth highest scoring defenceman in franchise history (66-193-259), 8th for most games played by a Canucks defenceman (568) and t-22nd amongst all skaters in power play goals (35)...Collected three assists in a game, tying a career high, Apr. 9 vs ARI...Scored four points (1-3-4) in four consecutive games, Mar. 21-26...Recorded a season-high 17 penalty minutes, Feb. 3 vs WPG...Registered a season-high five shots, Dec. 20 vs CGY...Moved into 5th place for most points by a Canucks defenceman with an assist, Dec. 2 at WSH...Established a three-game scoring streak (2-1-3), Nov. 2-6... Notched the Canucks' first shorthanded goal of the season, Nov. 1 at EDM...Appeared in his 500th career NHL game, Oct. 23 at STL...Collected his firs point of the season (0-1-1), Oct. 11 vs EDM.

# **CAREER HIGHLIGHTS**

Has appeared in 59 playoff games, all with Vancouver, recording 28 points (8-20-28) and 36 penalty minutes...Enters the 2015 playoffs ranked tied for second, alongside Mattias Ohlund, as the highest playoff scoring defenceman in franchise history and fifth among defenceman in playoff games (59)...Appeared at the 2014 Winter Olympic Games, registering two points (1-1-2) in four games and winning a silver medal with Team Sweden...Notched one goal in four games during the 2013 playoffs...Won gold at the 2013 World Championships as a member of Team Sweden...Collected two goals, 15 hits, eight penalty minutes and a team-high 13 blocked shots in five games against the LA Kings in 2012...Recorded 11 points (2-9-11) in 25 games and ranked tied for third for most points from a defenceman in the 2011 playoffs...Established two three-game scoring streaks, Apr. 15-19/11 and May 3-7/11...Notched six points (2-4-6) in 12 playoff games played in 2010...Established a three-game scoring streak (1-2-3) against LA in the 2010 WCQF, Apr. 21-25...Recorded eight points (1-7-8) in 10 playoff games in 2009...Led Canucks defencemen and ranked 13th among NHL defencemen in 2009 playoff scoring...Recorded his first career playoff point (0-1-1), Apr. 15/09 vs STL...Made his first NHL playoffs appearance in 2007, collecting two penalty minutes in three playoff games with the Canucks...Appeared in eight playoff games with the Manitoba Moose (AHL) in 2007, registering two penalty minutes...Played in 12 games for the Kelowna Rockets of the WHL in the 2006 playoffs, collecting eight points (3-5-8) and 12 penalty minutes...Made his senior international debut with Sweden at the 2008 World Championships, recording three points (1-2-3) in eight games.

eagl

			REG	IULA	R SE	ASOI	
SEASON	CLUB	LEA	GP	G	A	PTS	PIM
2005.06	Kelowna	WHL	62	13	40	53	44
2006.07	Vancouver	NHL	22	1	2	3	6
	Manitoba	AHL	49	5	21	26	28
2007.08	Vancouver	NHL	75	8	12	20	42
	Manitoba	AHL	2	0	1	1	0
2008.09	Vancouver	NHL	80	10	27	37	54
2009.10	Vancouver	NHL	76	5	37	42	40
2010.11	Vancouver	NHL	51	8	25	33	24
2011.12	Vancouver	NHL	82	11	38	49	34
2012.13	Vancouver	NHL	45	8	14	22	37
2013.14	Vancouver	NHL	63	7	15	22	50
2014.15	Vancouver	NHL	74	8	23	31	54
VANCOUVI	R/NHL TOTALS		568	66	193	259	341

	-			
GP	G	A	PTS	PIM
12	3	5	8	12
3	0	0	0	2
8	0	0	0	2
-	-	-	-	-
-	-	-	-	-
10	1	7	8	6
12	2	4	6	10
25	2	9	11	8
5	2	0	2	8
4	1	0	1	2
-	-	-	-	-
59	8	20	28	36



DATE	OPP	EDLER	#23		DATE	OPP	EDLER	#23		DATE	OPP	EDLER	#23	
Oct. 8	@ CGY	0-0	2/-2	22:24	Dec. 9	@ MTL	0-0	2/-1	24:50	Feb. 19	@ NYR	INJ		
Oct. 11	vs EDM	0-1	2/1	23:51	Dec. 13	vs NYR	0-0	2/0	24:33	Feb. 20	@ NI	INÍ		
Oct. 17	@ EDM	0-0	4́/0	23:06	Dec. 17	vs DAL	0-0	1/-2	28:53	Feb. 22	@ NYI	INÍ		
Oct. 18	vs TB	1-1	4/0	23:10	Dec. 20	vs CGY	0-0	2/1	25:38	Feb. 24	@ BOS	INÍ		
Oct. 21	@ DAL	0-0	2/-1	18:49	Dec. 22	vs ARI	0-1	3/3	18:38	Feb. 26	@ BUF	INJ		
Oct. 23	@ STL	0-0	1/2	21:33	Dec. 28	@ ANA	0-0	1/-2	25:34	Mar. 1	vs STL	INJ		
Oct. 24	@ COL	0-1	3/2	23:57	Dec. 30	@ SJ	0-1	1/2	25:13	Mar. 3	vs SJ	INJ		
Oct. 26	vs WSH	0-0	4/0	24:04	Jan. 1	vs LA	0-0	1/1	24:19	Mar. 5	@ ARI	0-0	3/0	24:55
Oct. 28	vs CAR	0-0	2/1	24:07	Jan. 3	vs DET	1-1	5/0	27:17	Mar. 7	@ SJ	0-0	1/0	26:26
Oct. 30	vs MTL	0-0	7/0	24:43	Jan. 6	vs NYI	0-0	0/1	24:42	Mar. 9	vs ÁNA	0-0	1/0	24:09
Nov. 1	@ EDM	0-0	5/1	23:10	Jan. 8	vs FLA	0-0	2/-1	24:49	Mar. 12	vs LA	0-0	1/-1	22:36
Nov. 2	vs NSH	1-0	3/-2	28:09	Jan. 10	vs CGY	0-0	3⁄0	27:17	Mar. 14	vs TOR	0-0	Ó/0	22:58
Nov. 4	@ COL	0-1	3/2	23:46	Jan. 13	@ NSH	1-0	6/0	24:24	Mar. 17	vs PHI	1-1	2/1	24:19
Nov. 6	@ SJ	1-0	4/1	20:39	Jan. 15	@ PHI	0-1	1/2	23:00	Mar. 19	vs CBJ	0-0	2/-1	21:09
Nov. 8	@ LÁ	0-0	1/-3	21:04	Jan. 16	@ CAR	0-0	Ż/0	23:44	Mar. 21	@ LA	0-1	8/2	25:10
Nov. 9	@ ANA	0-0	4/0	26:48	Jan. 19	@ FLA	0-0	2/0	23:43	Mar. 22	@ ARI	1-0(W)	5/1	21:49
Nov. 11	vs OTT	0-0	4/1	25:51	Jan. 20	@ TB	0-0	0/0	23:41	Mar. 24	vs WPG	0-1`´	0/1	23:51
Nov. 14	vs ARI	0-0	4/-1	24:39	Jan. 27	vs ANA	0-0	1/0	23:12	Mar. 26	vs COL	0-1	3/-1	22:20
Nov. 19	@ EDM	0-0	1/-1	22:58	Jan. 30	vs BUF	0-0	3/1	25:10	Mar. 28	vs DAL	0-0	2/-1	26:03
Nov. 20	vs ANA	0-1	3/1	32:24	Feb. 1	vs MIN	0-1	3/-2	26:26	Mar. 30	@ STL	0-0	1/2	20:09
Nov. 23	vs CHI	0-0	1/3	22:42	Feb. 3	vs WPG	0-0	4/1	26:16	Mar. 31	@ NSH	0-0	3/-1	24:53
Nov. 25	vs NJ	0-0	4/0	22:31	Feb. 5	vs SJ	0-0	1/-2	25:30	Apr. 2	@ CHI	0-0	2/0	22:45
Nov. 28	@ CBJ	0-0	2/0	22:43	Feb. 7	vs PIT	0-1	Ó/1	24:04	Apr. 4	@ WPG	0-1	5/-2	22:21
Nov. 30	@ DET	0-0	2/0	27:36	Feb. 9	@ MIN	0-0	1/0	23:39	Apr. 6	vs LA	0-1	1/0	25:30
Dec. 2	@ WSH	0-1	2/0	26:44	Feb. 11	@ CHI	0-0	3/2	25:17	Apr. 9	vs ARI	0-3	1/1	20:34
Dec. 4	@ PIT	0-0	1/0	21:22	Feb. 13	vs BOS	0-0	0/1	23:14	Apr. 11	vs EDM	1-2	ź/2	22:46
Dec. 6	@ TOR	0-0	4/-1	26:34	Feb. 14	@ CGY	0-0	0/1	11:41				·	
Dec. 7	@ OTT	0-0	3/-1	25:36	Feb. 16	vs MIN	INJ	-						



#### DEFENCE SHOOTS LEFT 6'0" 200 LBS SMITHERS, BC DEC. 13, 1982

### DAN Hamhuis

#2

2014.15 HIGHLIGHTS	
MOST GOALS IN A GAME	1
Apr. 9/15 vs ARI	
MOST ASSISTS IN A GAME	2
Three times – Latest Mar. 31/15 at NSH	
MOST POINTS IN A GAME	2
Three times – Latest Mar. 31/15 at NSH	
HAT TRICKS	0
GAME-WINNING GDALS	0
POWER PLAY GOALS	1
Apr. 9/15 vs ARI	
SHORTHANDED GOALS	0
OVERTIME POINTS	0-2-2
SHOOTOUT RECORD	0/0
0 GDG	
PENALTY SHOT RECORD	0/0




#### 2014.15 SEASON IN REVIEW

Completed his 11th NHL season and fifth as a Canuck, recording 23 points (1-22-23) in 59 games...Averaged 21:31 time on ice per game, ranking second on the tearn... Registered 82 hits and 71 blocked shots...Ranked 7th on the team in assists and 2nd amongst Canucks defencemen...Notched his second goal in as many nights, Apr. 11 vs EDM...Collected his first goal of the season, Apr. 9 vs ARI...Collected two assists, tying a season high, Mar. 31 at NSH...Played in his 800th career game, Mar. 12 vs LA...Registered game-high TOI in consecutive games, Feb. 16-19...Recorded his first multipoint game of the year (0-2-2), Feb. 9 at MIN...Collected his first point of the season (0-1-1) in the Canucks season opener, Oct. 8 at CGY.

#### **CAREER HIGHLIGHTS**

Has played in 56 career playoff games, collecting 20 points (3-17-20) over the course of eight post-season runs with Vancouver and Nashville...Won a gold medal with Team Canada at the 2014 Winter Olympic Games...Recorded two points (1-1-2) in four games in the 2013 playoffs...Appeared at the 2013 World Championships for Team Canada, collecting one assist in three games...Led all Canucks defencemen and finished tied for second on the Canucks in scoring in the 2012 playoffs, registering three assists...Finished the 2011 playoffs with six points (1-5-6) in 19 games including a career high three assists in a single playoff game, May 18/11 vs SJ... Appeared in six playoff games with Nashville in 2010, registering two assists and leading the Predators in hits with 18...Played in six playoff games in 2008, registering two points (1-1-2), six penalty minutes and finishing second on the team in hits with 16...Established a two-game scoring streak, Apr. 14-16/08 (1-1-2)...Recorded his first goal in the playoffs, on the power play, in Game 4 of the Western Conference Quarter-Finals against DET...Appeared in five playoff games in 2007, recording an assist and finishing second on the team in hits with 16...Registered two points (0-2-2) and 11 hits in five playoff games in 2006, ranking third on the team in average ice time (19:41)...Made his NHL playoff debut in 2004, recording two assists in six playoff games to tie for fifth on the team in playoff scoring...Represented Canada at the 2009 World Championships (silver), 2008 World Championships (silver), 2007 World Championships (gold), 2006 World Championships (led all Canadian defencemen in scoring with 1-4-5), 2002 World Junior Championships (silver) and 2001 World Junior Championships (bronze).

			REG	REGULAR SEASON					PLAYOFFS				
SEASON	CLUB	LEA	GP	G	A	PTS	PIM	GP	G	A	PTS		
1998.99	Prince George	WHL	56	1	3	4	45	7	1	2	3		
1999.00	Prince George	WHL	70	10	23	33	140	13	2	3	5		
2000.01	Prince George	WHL	62	13	46	59	125	6	2	3	5		
2001.02	Prince George	WHL	59	10	50	60	135	7	0	5	5		
2002.03	Milwaukee	AHL	68	6	21	27	81	6	0	3	3		
2003.04	Nashville	NHL	80	7	19	26	57	6	0	2	2		
2004.05	Milwaukee	AHL	76	13	38	51	85	7	0	2	2		
2005.06	Nashville	NHL	82	7	31	38	70	5	0	2	2		
2006.07	Nashville	NHL	81	6	14	20	66	5	0	1	1		
2007.08	Nashville	NHL	80	4	23	27	66	6	1	1	2		
2008.09	Nashville	NHL	82	3	23	26	67	-	-	-	-		
2009.10	Nashville	NHL	78	5	19	24	49	6	0	2	2		
2010.11	Vancouver	NHL	64	6	17	23	34	19	1	5	6		
2011.12	Vancouver	NHL	82	4	33	37	46	5	0	3	3		
2012.13	Vancouver	NHL	47	4	20	24	12	4	1	1	2		
2013.14	Vancouver	NHL	79	5	17	22	26	-	-	-	-		
2014.15	Vancouver	NHL	59	1	22	23	44						
VANCOUV	ER TOTALS		331	20	109	129	162	28	2	9	11		
NHL TOTAI	LS		814	52	238	290	537	56	3	17	20		



6 8 -

20 38

DATE	OPP	HAMI	HUIS #2		DATE	OPP	НАМН	UIS #2		DATE	OPP	HAM	IUIS #2	
Oct. 8	@ CGY	0-1	1/1	20:27	Dec. 9	@ MTL	INJ			Feb. 19	@ NYR	0-1	2/-2	26:52
0ct. 11	vs EDM	0-1	1/0	23:32	Dec. 13	vs NYR	INJ			Feb. 20	@ NJ	0-0	1/-2	25:40
Oct. 17	@ EDM	0-0	2/1	21:11	Dec. 17	vs DAL	INJ			Feb. 22	@ NYI	0-0	0/1	26:00
Oct. 18	vs TB	0-0	1/-3	22:17	Dec. 20	vs CGY	INJ			Feb. 24	@ BOS	0-0	0/0	24:56
Oct. 21	@ DAL	0-0	1/-2	22:34	Dec. 22	vs ARI	INJ			Feb. 26	@ BUF	0-2	6/-1	23:57
Oct. 23	@ STL	0-0	0/1	22:15	Dec. 28	@ ANA	INJ			Mar. 1	vs STL	0-1	1/3	25:13
Oct. 24	@ COL	0-0	1/-1	19:52	Dec. 30	@ SJ	INJ			Mar. 3	vs SJ	0-0	2/-2	23:02
Oct. 26	vs WSH	0-1	2/0	21:37	Jan. 1	vs LA	INJ			Mar. 5	@ ARI	0-1	6/1	26:40
Oct. 28	vs CAR	0-0	0/-1	21:29	Jan. 3	vs DET	INJ			Mar. 7	@ SJ	0-0	0/1	22:58
Oct. 30	vs MTL	0-0	2/0	23:04	Jan. 6	vs NYI	INJ			Mar. 9	vs ANA	0-1	1/1	20:31
Nov. 1	@ EDM	0-0	2/0	21:50	Jan. 8	vs FLA	INJ			Mar. 12	vs LA	0-0	2/-3	22:03
Nov. 2	vs NSH	0-0	3/-1	22:44	Jan. 10	vs CGY	INJ			Mar. 14	vs TOR	0-0	1/2	19:56
Nov. 4	@ COL	0-1	1/0	20:30	Jan. 13	@ NSH	INJ			Mar. 17	vs PHI	0-0	1/1	18:45
Nov. 6	@ SJ	0-0	0/-1	20:18	Jan. 15	@ PHI	INJ			Mar. 19	vs CBJ	0-0	1/-1	20:48
Nov. 8	@ LA	0-0	0/0	22:24	Jan. 16	@ CAR	0-0	2/1	19:48	Mar. 21	@ LA	0-0	1/0	17:59
Nov. 9	@ ANA	0-1	0/1	21:54	Jan. 19	@ FLA	0-1	0/1	21:50	Mar. 22	@ ARI	0-0	4/1	19:43
Nov. 11	vs OTT	0-1	0/0	20:39	Jan. 20	@ TB	0-0	1/-1	22:09	Mar. 24	vs WPG	0-1	2/0	19:24
Nov. 14	vs ARI	0-0	2/-2	21:52	Jan. 27	vs ANA	0-0	1/-3	20:47	Mar. 26	vs COL	0-0	4/0	20:49
Nov. 19	@ EDM	0-0	0/2	21:19	Jan. 30	vs BUF	0-1	3/2	23:38	Mar. 28	vs DAL	0-1	2/0	18:47
Nov. 20	vs ANA	0-0	0/0	00:19	Feb. 1	vs MIN	0-0	0/0	22:41	Mar. 30	@ STL	0-0	1/0	20:56
Nov. 23	vs CHI	INJ			Feb. 3	vs WPG	0-1	1/0	20:27	Mar. 31	@ NSH	0-2	1/3	20:58
Nov. 25	vs NJ	INJ			Feb. 5	vs SJ	0-0	0/-2	20:57	Apr. 2	@ CHI	0-0	1/-1	17:50
Nov. 28	@ CBJ	INJ			Feb. 7	vs PIT	0-0	1/2	20:16	Apr. 4	@ WPG	0-1	0/0	19:02
Nov. 30	@ DET	INJ			Feb. 9	@ MIN	0-2	1/2	23:02	Apr. 6	vs LA	0-0	1/-1	22:31
Dec. 2	@ WSH	INJ			Feb. 11	@ CHI	0-0	3/0	23:48	Apr. 9	vs ARI	1-0	6/0	19:33
Dec. 4	@ PIT	INJ			Feb. 13	vs BOS	0-0	1/1	21:29	Apr. 11	vs EDM	DND		
Dec. 6	@ TOR	INJ			Feb. 14	@ CGY	0-0	1/0	25:48					
Dec. 7	@ 0TT	INJ			Feb. 16	vs MIN	0-0	1/1	26:41					



#### RIGHT WING SHOOTS RIGHT 6'1" 188 LBS RØDOVRE, DENMARK MAR. 15, 1986

### JANNIK Hansen

#36

2014.15 HIGHLIGHTS	
MOST GOALS IN A GAME	3
Nov. 23/14 vs CHI	
MOST ASSISTS IN A GAME	2
Feb. 19/15 at NYR	
MOST POINTS IN A GAME	3
Nov. 23/14 vs CHI: 3-0-3	
HAT TRICKS	1
Nov. 23/14 vs CHI	
GAME-WINNING GDALS	2
Latest Dec. 30/14 at SJ	
POWER PLAY GOALS	0
SHORTHANDED GOALS	1
Nov. 19/14 at EDM	
OVERTIME POINTS	0-0-0
SHOOTOUT RECORD	0/0
0 GDG	
PENALTY SHOT RECORD	0/0



#### 2014.15 SEASON IN REVIEW

Completed his eighth season as a Canuck, recording 33 points (16-17-33) in 81 games...Ranked t-6th on the team in points...Finished the season ranked t-21st in game-winning goals (14) in franchise history...Registered four points (2-2-4) in four consecutive games, Feb. 22-Mar. 1...Collected five points (1-4-5) in four straight games, Feb. 13-19...Established a three game scoring streak (1-2-3), Jan. 15-19... Named NHL's First Star for the week ending Nov. 23...Collected his first career hat trick, which was the first Canuck hat trick against Chicago since Stan Smyl accomplished the feat on Dec. 14/86, and tied a career high for most points in a game, Nov. 23 vs CHI...Notched five goals in three consecutive games (5-0-5), Nov. 19-23...Notched an assists and a season-high six shots, Nov. 4 at COL...Appeared in his 400th NHL game, Nov. 1 at EDM...Tied a career high for most assists in a game, Feb. 19 at NYR...Recorded his 100th career assist, Feb. 16 vs MIN...Collected his first goal of the season, Oct. 21 at DAL.

#### CAREER HIGHLIGHTS

Has appeared in 58 NHL playoff games, recording 14 points (5-9-14)...Collected four points (2-2-4) in seven games for Denmark at the 2014 World Championships... Appeared in four games for the Canucks during the 2013 playoffs...Registered a goal and 14 penalty minutes in five games against the LA Kings in 2012...Registered nine points (3-6-9) in 25 playoff games in 2011 and established a three-game assist streak, May 15-20/11...Collected three points (1-2-3) in 12 playoff games with Vancouver in 2010...Played in two playoff games for the Canucks in 2009...Appeared in six playoff games for Manitoba recording four points (2-2-4) in 2007.08...Made NHL debut during the 2007 playoffs against Dallas, recording one point (0-1-1) and four penalty minutes in 10 games...Recorded 13 points (7-6-13) in 12 playoff games for Portland of the WHL in 2005.06...Represented Denmark in the 2004, 2006 and 2008 World Championships appearing in a total of 16 games recording six points (4-2-6) and eight penalty minutes.

			REG	IULA	R SE	PL/	PLAYOFFS			
SEASON	CLUB	LEA	GP	G	A	PTS	PIM	GP	G	A
2005.06	Portland	WHL	64	24	40	64	67	12	7	6
2006.07	Vancouver	NHL	-	-	-	-	-	10	0	1
	Manitoba	AHL	72	12	22	34	38	6	0	0
2007.08	Vancouver	NHL	5	0	0	0	2	-	-	-
	Manitoba	AHL	50	21	22	43	22	6	2	2
2008.09	Vancouver	NHL	55	6	15	21	37	2	Ō	Ō
	Manitoba	AHL	2	1	0	1	2	-	-	-
2009.10	Vancouver	NHL	47	9	6	15	18	12	1	2
	Manitoba	AHL	5	0	2	2	5	-	-	-
2010.11	Vancouver	NHL	82	9	20	29	32	25	3	6
2011.12	Vancouver	NHL	82	16	23	39	34	5	1	Ō
2012.13	Vancouver	NHL	47	10	17	27	8	4	Ō	Ō
	Tappara	SM-liiga	20	7	10	17	43	-	-	-
2013.14	Vancouver	NHL	71	11	9	20	43	-	-	-
2014.15	Vancouver	NHL	81	16	17	33	27			
VANCOUVI	R/NHL TOTALS		470	11	107	184	201	58	5	9



6 13

1 1

--

9 14

PTS

0

-

4

0

-

3

-

9

1

0

-

PIM

16

4

2

-

0

0

-

4

-

18

14

2

-

-

42

DATE OPP HANSEN #36 DATE OPP HANSEN #36 DATE OPP H	HANSEN #36
Oct. 8 @ CGY 0-0 1/-2 09:54 Dec. 9 @ MTL 0-1 1/1 14:34 Feb. 19 @ NYR 0	0-2 4/1 16:48
Oct. 11 vs EDM 0-0 1/0 09:46 Dec. 13 vs NYR 0-1 2/0 16:56 Feb. 20 @ NJ 0	0-0 2/-2 14:30
Oct. 17 @ EDM 0-0 0/0 09:06 Dec. 17 vs DAL 0-0 1/0 14:32 Feb. 22 @ NYI 0	0-1 3/1 15:03
Oct. 18 vs TB 0-0 0/-1 10:51 Dec. 20 vs CGY 0-0 2/0 06:12 Feb. 24 @ BOS 0	0-1 3/1 15:08
Oct. 21 @ DAL 1-0 3/0 11:11 Dec. 22 vs ARI INJ Feb. 26 @ BUF 1-	1-0 2/-1 14:37
Oct. 23 @ STL 1-0 1/1 12:46 Dec. 28 @ ANA 0-1 1/0 16:24 Mar. 1 vs STL 1	1-0 4/1 16:10
Oct. 24 @ COL 0-0 1/-1 12:31 Dec. 30 @ SJ 1-0(W) 4/1 13:13 Mar. 3 vs SJ 0	0-0 0/-1 15:19
Oct. 26 vs WSH 0-0 1/-2 10:02 Jan. 1 vs LA 0-0 1/0 15:07 Mar. 5 @ ARI 0	0-1 1/-1 15:15
Oct. 28 vs CAR 1-0 3/1 11:07 Jan. 3 vs DET 0-0 0/0 16:08 Mar. 7 @ SJ 0	0-0 2/1 14:33
Oct. 30 vs MTL 0-0 1/0 12:19 Jan. 6 vs NYI 0-0 1/-1 13:42 Mar. 9 vs ANA 0	0-1 0/1 14:09
Nov. 1 @ EDM 0-0 1/0 13:55 Jan. 8 vs FLA 0-0 1/0 13:10 Mar. 12 vs LA 0	0-0 1/0 15:57
Nov. 2 vs NSH 0-0 0/0 14:18 Jan. 10 vs CGY 0-0 2/-1 14:38 Mar. 14 vs TOR 1-	1-0 3/1 15:14
Nov. 4 @ COL 0-1 6/1 13:39 Jan. 13 @ NSH 0-0 5/-1 14:44 Mar. 17 vs PHI 0	0-0 5/0 14:45
Nov. 6 @ SJ 0-0 2/0 13:02 Jan. 15 @ PHI 1-0 2/1 13:47 Mar. 19 vs CBJ 0	0-0 3/1 16:24
Nov. 8 @ LA 0-0 0/-2 14:04 Jan. 16 @ CAR 0-1 1/2 15:08 Mar. 21 @ LA 0	0-0 3/0 14:30
Nov. 9 @ ANA 0-0 2/0 17:50 Jan. 19 @ FLA 0-1 2/1 12:43 Mar. 22 @ ARI 0	0-0 2/0 12:07
	0-0 0/0 15:41
Nov. 14 vs ARI 0-0 0/-1 13:57 Jan. 27 vs ANA 0-0 1/0 15:12 Mar. 26 vs COL 0	0-0 2/-2 12:26
Nov. 19 @ EDM 1-0 2/0 08:35 Jan. 30 vs BUF 0-0 1/0 12:26 Mar. 28 vs DAL 0	0-0 1/-1 18:56
	0-0 4/0 16:02
Nov. 23 vs CHI 3-0(W) 4/3 13:40 Feb. 3 vs WPG 0-0 2/0 15:05 Mar. 31 @ NSH 1-	1-0 3/0 16:11
	0-0 4/-2 14:38
	0-0 3/-2 13:13
	0-0 0/0 16:43
	0-1 3/1 16:50
	1-0 1/0 16:06
Dec. 6 @ TOR 0-0 1/-2 13:47 Feb. 14 @ CGY 0-1 3/-1 13:03	
Dec. 7 @ OTT 0-0 0/-1 12:31 Feb. 16 vs MIN 0-1 2/1 16:29	



### #20 CHRIS HIGGINS

2014.15 HIGHLIGHTS MOST GOALS IN A GAME 12 times – Latest Mar. 31/15 at NSH MOST ASSISTS IN A GAME Three times - Latest Feb. 11/15 at CHI MOST POINTS IN A GAME

HAT TRICKS

Nov. 28/14 at CBJ

GAME-WINNING GOALS

POWER PLAY GOALS Latest Mar. 31/15 at NSH SHORTHANDED GOALS

**OVERTIME POINTS** 

SHOOTOUT RECORD

PENALTY SHOT RECORD

2 GDG

Seven times – Latest Mar. 24/15 vs WPG: 1-1-2

			Contraction of the second seco	
1		2		
2			AN	
G: 1-1-2				
0	H		VANUE	
1		F		
3		Baller		
0				
0-0-0		Y	4 1	
3/5			1 Aller	È
0/0				


#### 2014.15 SEASON IN REVIEW

Completed his 11th NHL season and fifth with the Canucks, recording 36 points (12-24-36) in 77 games...Ranked fifth on the team in scoring, fourth in assists and ninth in goals...Finished the season ranking tied-eighth all-time in overtime goals (3) in Canucks history...Notched seven multi-point games this season...Collected three points (2-1-3) in three consecutive games, Mar. 28-31...Established a four game scoring streak (2-2-4), Mar. 1-14...Tied his career-high five game assist/point streak (0-6-6), Feb. 9-16...Recorded a goal and a season-high seven shots, Nov. 19 at EDM...Registered his 300th career NHL point with an assist, Nov. 1 at EDM...Collected five points (1-4-5) in three consecutive games, Oct. 23-26.

#### **CAREER HIGHLIGHTS**

Has appeared in 56 career playoff games, collecting 19 points (10-9-19) over the span of six post-season runs with Vancouver and Montreal...Appeared in four games for the Canucks in the 2013 playoffs...Collected 10 hits and 11 shots in five games against the LA Kings in 2012...Recorded eight points (4-4-8) in 25 games in his first playoff year with the Canucks in 2011...Tied the club record for most game-winning goals in a playoff year with three in 2011...Tied for team lead in goals scored and third in points with the Montreal Canadiens in the 2009 playoffs, recording two goals in four games played...Finished fourth on the Canadiens in hits with seven in four games played in 2009...Recorded five points (3-2-5) and 23 hits in 12 games played in the 2008 playoffs with the Canadiens...Finished fourth in team scoring with four points (1-3-4) in six playoff games with Montreal in the 2006 playoffs...Led the AHL Hamilton Bulldogs in playoff goals, registering six points (3-3-6) in four AHL playoff games with Hamilton in 2005...Tied for Hamilton team lead in playoff goals (three) in 2004 AHL playoffs...Recorded six points (3-3-6) in seven games for the United States at the 2003 World Junior Championships...Led Team USA in scoring with six points (4-2-6) at the 2002 World Junior Championships.

			REE	GULA	R SE	ASON	١	PLAYOFFS					
SEASON	CLUB	LEA	GP	G	A	PTS	PIM	GP	G	A	PTS	PIM	
2001.02	Yale	NCAA	27	14	17	31	32	-	-	-	-	-	
2002.03	Yale	NCAA	28	20	21	41	41	-	-	-	-	-	
2003.04	Montreal	NHL	2	0	0	0	0	-	-	-	-	-	
	Hamilton	AHL	67	21	27	48	18	10	3	2	5	0	
2004.05	Hamilton	AHL	76	28	23	51	33	4	3	3	6	4	
2005.06	Montreal	NHL	80	23	15	38	26	6	1	3	4	0	
2006.07	Montreal	NHL	61	22	16	38	26	-	-	-	-	-	
2007.08	Montreal	NHL	82	27	25	52	22	12	3	2	5	2	
2008.09	Montreal	NHL	57	12	11	23	22	4	2	Ō	2	2	
2009.10	NY Rangers	NHL	55	6	8	14	32	-	-	-	-	-	
	Calgary	NHL	12	2	1	3	0	-	-	-	-	-	
2010.11	Florida	NHL	48	11	12	23	10	-	-	-	-	-	
	Vancouver	NHL	14	2	3	5	6	25	4	4	8	2	
2011.12	Vancouver	NHL	71	18	25	43	16	5	Ō	Ō	Ō	2	
2012.13	Vancouver	NHL	41	10	5	15	10	4	Ō	Ō	Ō	Ō	
2013.14	Vancouver	NHL	78	17	22	39	30		-	-	-	-	
2014.15	Vancouver	NHL	77	12	24	36	16						
VANCOUV	ER TOTALS		281	59	79	138	78	34	4	4	8	4	
NHL TOTA	LS		678	162	167	329	216	56	10	9	19	8	



DATE	OPP	HIGGI	NS #20		DATE	OPP	HIGG	INS #20		DATE	OPP	HIGGI	INS #20	
Oct. 8	@ CGY	0-0	3/0	16:23	Dec. 9	@ MTL	0-0	2/-1	14:17	Feb. 19	@ NYR	0-0	1/-1	17:48
Oct. 11	vs EDM	0-0	3/1	17:59	Dec. 13	vs NYR	0-0	2/-1	13:46	Feb. 20	@ NJ	0-0	4/-1	16:32
Oct. 17	@ EDM	0-0	3/0	16:23	Dec. 17	vs DAL	0-0	4/0	14:29	Feb. 22	@ NYI	0-0	1/0	14:18
Oct. 18	vs TB	1-0	2/1	15:01	Dec. 20	vs CGY	0-0	3/-1	16:58	Feb. 24	@ BOS	0-0	3/0	14:40
Oct. 21	@ DAL	0-0	0/-3	13:50	Dec. 22		1-0	2/2	16:58	Feb. 26	@ BUF	0-0	3/-1	14:43
Oct. 23	@ STL	1-1	6/2	14:42	Dec. 28		0-0	2/0	18:43	Mar. 1	vs STL	0-1	1/0	13:24
Oct. 24	@ COL	0-1	3/0	16:20	Dec. 30		0-0	2/1	14:39	Mar. 3	vs SJ	0-1	2/0	13:41
Oct. 26	vs WSH	0-2	1/2	17:20	lan. 1	vs LA	0-1	1/1	17:33	Mar. 5	@ ARI	1-0	2/1	15:31
Oct. 28	vs CAR	0-0	Ó/1	16:30	Jan. 3	vs DET	0-0	ź/0	18:12	Mar. 7	@ SJ	INJ	,	
Oct. 30	vs MTL	0-0	1/0	16:11	Jan. 6	vs NYI	0-0	1/0	17:35	Mar. 9	vs ÁNA	INĴ		
Nov. 1	@ EDM	0-1	0/0	15:13	Jan. 8	vs FLA	INJ	, .		Mar. 12	vs LA	INÍ		
Nov. 2	vs NSH	0-0	4/0	14:42	Jan. 10	vs CGY	0-0	0/0	13:11	Mar. 14	vs TOR	1-0	3/1	15:28
Nov. 4	@ COL	0-2	1/2	16:36	Jan. 13	@ NSH	0-0	0/-1	12:47	Mar. 17	vs PHI	0-0	3/1	14:14
Nov. 6	@ SJ	0-0	1/1	17:05	Jan. 15	@ PHI	0-0	4/0	16:38	Mar. 19	vs CBJ	0-0	1/-2	16:45
Nov. 8	@LA	1-0	3/1	18:15	Jan. 16	@ CAR	0-0	1/1	17:34	Mar. 21	@ LA	0-0	2/1	17:18
Nov. 9	@ ANA	0-0	5/1	18:05	Jan. 19	@ FLA	0-0	5/0	15:19	Mar. 22	@ ARI	0-0	1/0	16:36
Nov. 11	vs OTT	0-1	4/1	20:10	Jan. 20	@ TB	0-1	4/1	12:00	Mar. 24	vs WPG	1-1	3/2	13:21
Nov. 14	vs ARI	0-0	5/-2	14:38	Jan. 27	vs ANA	0-0	0/-1	14:44	Mar. 26	vs COL	0-0	3/-1	15:40
Nov. 19	@ EDM	1-0	7/-1	16:53	Jan. 30	vs BUF	1-1	2/1	15:17	Mar. 28	vs DAL	1-0	2/-1	17:16
Nov. 20	vs ANA	0-0	2/0	18:06	Feb. 1	vs MIN	0-0	3/-2	14:40	Mar. 30	@ STL	0-1	1/1	14:59
Nov. 23	vs CHI	0-1	0/1	17:27	Feb. 3	vs WPG	0-0	4/0	16:25	Mar. 31	@ NSH	1-0	2/0	16:12
Nov. 25	vs NJ	0-0	3/1	15:43	Feb. 5	vs SJ	0-0	4/1	17:23	Apr. 2	@ CHI	0-0	0/0	14:08
Nov. 28	@ CBJ	1-1(W)	3/2	15:11	Feb. 7	vs PIT	0-0	0/1	14:01	Apr. 4	@ WPG	0-0	2/-1	17:06
Nov. 30	@ DET	0-Ò	1/-1	15:28	Feb. 9	@ MIN	0-1	0/-2	14:53	Apr. 6	vs LA	0-0	3/0	17:28
Dec. 2	@ WSH	0-0	0/0	15:48	Feb. 11	@ CHI	0-2	1/2	18:46	Apr. 9	vs ARI	0-1	1/0	16:48
Dec. 4	@ PIT	0-0	2/0	13:18	Feb. 13	vs BOS	0-1	4/1	14:55	Apr. 11	vs EDM	DND		
Dec. 6	@ TOR	0-0	3/-3	13:48	Feb. 14	@ CGY	0-1	4/1	15:25					
Dec. 7	@ 0TT	0-0	2/-1	14:24	Feb. 16	vs MIN	0-1	2/-1	13:22					
Nov. 9 Nov. 11 Nov. 14 Nov. 20 Nov. 23 Nov. 25 Nov. 28 Nov. 30 Dec. 2 Dec. 4 Dec. 6	<ul> <li>anna</li> <li>vs OTT</li> <li>vs ARI</li> <li>EDM</li> <li>vs ANA</li> <li>vs CHI</li> <li>vs NJ</li> <li>CBJ</li> <li>DET</li> <li>WSH</li> <li>PIT</li> <li>TOR</li> </ul>	0-0 0-1 0-0 1-0 0-0 0-1 0-0 1-1(W) 0-0 0-0 0-0 0-0 0-0	5/1 4/1 5/-2 7/-1 2/0 0/1 3/1 3/2 1/-1 0/0 2/0 3/-3	18:05 20:10 14:38 16:53 18:06 17:27 15:43 15:11 15:28 15:48 13:18 13:48	Jan. 19 Jan. 20 Jan. 27 Jan. 30 Feb. 1 Feb. 3 Feb. 5 Feb. 5 Feb. 7 Feb. 11 Feb. 13 Feb. 14	@ FLA @ TB vs ANA vs BUF vs MIN vs WPG vs SJ vs PIT @ MIN @ CHI vs BOS @ CGY	0-0 0-1 0-0 1-1 0-0 0-0 0-0 0-0 0-0 0-1 0-2 0-1 0-1	5/0 4/1 0/-1 2/1 3/-2 4/0 4/1 0/1 0/-2 1/2 4/1 4/1	15:19 12:00 14:44 15:17 14:40 16:25 17:23 14:01 14:53 18:46 14:55 15:25	Mar. 22 Mar. 24 Mar. 26 Mar. 28 Mar. 30 Mar. 31 Apr. 2 Apr. 4 Apr. 6 Apr. 9	<ul> <li>ARI</li> <li>vs WPG</li> <li>vs COL</li> <li>vs DAL</li> <li>STL</li> <li>NSH</li> <li>CHI</li> <li>WPG</li> <li>vs LA</li> <li>vs ARI</li> </ul>	0-0 1-1 0-0 1-0 0-1 1-0 0-0 0-0 0-0 0-0	1/0 3/2 3/-1 2/-1 1/1 2/0 0/0 2/-1 3/0	16:36 13:21 15:40 17:16 14:59 16:12 14:08 17:06 17:28



# #53

### BO Horvat

2014.15 HIGHLIGHTS	
MOST GOALS IN A GAME	1
13 times – Latest Mar. 21/15 at LA	
MOST ASSISTS IN A GAME	3
Nov. 23/14 vs CHI	
MOST POINTS IN A GAME	3
Nov. 23/14 vs CHI: 0-3-3	
HAT TRICKS	0
GAME-WINNING GOALS	1
Jan. 19/15 at FLA	
POWER PLAY GOALS	0
SHORTHANDED GOALS	1
Mar. 21/15 at LA	
<b>OVERTIME PDINTS</b>	0-0-0
SHOOTOUT RECORD	0/0
0 GDG	
PENALTY SHOT RECORD	0/0



#### 2014.15 SEASON IN REVIEW

Completed his first NHL campaign, registering 25 points (13-12-25) and averaging 12:15 ice time per game in 68 games played...Ranked first among rookies in faceoff win percentage (51.6%) as well as 14th in points, t-7th in goals and t-23rd in assists...Skated in a career-high 18:52 TOI, Mar. 28 vs DAL...Collected a season-high five shots as well as his 10th goal of the season, becoming the first rookie to register 10 goals in his first NHL season since Daniel Sedin (20) did so in 2000.01, Mar. 7 at SJ...Registered five points (3-2-5) in five consecutive games, Feb. 11-19... Established a three-game scoring streak (1-2-3), Jan. 30-Feb. 3...Collected the first game-winning goal of his career, Jan. 19 VAN at FLA...At age 19, became the first teenager to record three points (0-3-3) in one game for the Canucks since Feb. 28, 1990, when Trevor Linden collected 2-1-3 vs PHI, Nov. 23 vs CHI...Collected his first NHL career goal, Nov. 20 vs ANA...Appeared in his first career NHL game, Nov. 4 at COL.


#### CAREER HIGHLIGHTS

Will be making his NHL playoff debut with the Canucks this season...Went to the Memorial Cup Final three years in a row with the OHL London Knights...In the 2014 OHL playoffs, played nine games, collecting five goals and six assists (5-6-11), including a game-winning goal...Played three games during the Memorial Cup series with the Knights...Represented Canada at the 2014 World Junior Hockey Championships...During the tournament, played seven games, scoring a goal and two assists (1-2-3) along with six penalty minutes...Went to the Memorial Cup Final in 2013, appearing in five games and scoring five points (2-3-5)...During the 2013 OHL playoffs, notched 16 goals and 23 points (16-7-23) in 21 games, including three power play goals...Led the League in playoff goals...Awarded the Wayne Gretzky 99 Award as the MVP of the OHL playoffs, the 2013 George Parsons Trophy for the most sportsmanlike at the Memorial Cup, as well as London's Best Defensive Player and Playoff Performer of the Year...Played 18 OHL playoff games with the Knights in 2012, gathering four points (1-3-4)...In the 2012 Memorial Cup Final, played three games and notched one game-winning goal (1-0-1)...Won gold at both the 2012 Ivan Hlinka Memorial Tournament and the World U17 Hockey Challenge as a member of team Canada.

			REE	REGULAR SEASON					
SEASON	CLUB	LEA	GP	G	A	PTS	PIM		
2011.12	London	OHL	64	11	19	30	8		
2012.13	London	OHL	67	33	28	61	29		
2013.14	London	OHL	54	30	44	74	36		
2014.15	Vancouver	NHL	68	13	12	25	16		
	Utica	AHL	5	0	0	0	4		
VANCOUVI	R/NHL TOTALS		68	13	12	25	16		

PL/				
GP	G	A	PTS	PIM
18	1	3	4	0
21	16	7	23	10
9	5	6	11	4

-



DATE	OPP	HORVA	AT #53		DATE	OPP	HORVA	T #53		DATE	OPP	HORVA	T #53	
Oct. 8	@ CGY	MIN			Dec. 9	@ MTL	0-0	0/-1	10:14	Feb. 19	@ NYR	1-0	4/-1	15:51
Oct. 11	vs EDM	MIN			Dec. 13	vs NYR	0-0	1/-1	13:33	Feb. 20	@ NJ	0-0	4/-2	17:36
Oct. 17	@ EDM	MIN			Dec. 17	vs DAL	0-0	Ó/0	12:28	Feb. 22	@ NYI	1-0	2/1	12:59
Oct. 18	vs TB	MIN			Dec. 20	vs CGY	0-0	1/-1	09:16	Feb. 24	@ BOS	0-0	1/1	15:42
Oct. 21	@ DAL	MIN			Dec. 22	vs ARI	0-1	Ó/1	12:04	Feb. 26	@ BUF	0-0	1/-1	13:15
Oct. 23	@ STL	MIN			Dec. 28	@ ANA	0-0	1/0	12:21	Mar. 1	vs STL	0-0	4/1	14:07
Oct. 24	@ COL	MIN			Dec. 30	@ SJ	1-0	1/1	09:25	Mar. 3	vs SJ	0-0	3/-1	15:01
Oct. 26	vs WSH	MIN			Jan. 1	vs LA	0-0	Ó/-1	08:14	Mar. 5	@ ÁRI	0-0	1/-1	14:56
Oct. 28	vs CAR	MIN			Jan. 3	vs DET	0-0	0/0	08:41	Mar. 7	@ SJ	1-0	Ś/1	14:17
Oct. 30	vs MTL	MIN			Jan. 6	vs NYI	0-0	0/-1	09:01	Mar. 9	vs ANA	1-0	1/1	12:57
Nov. 1	@ EDM	MIN			Jan. 8	vs FLA	0-0	2/0	08:34	Mar. 12	vs LA	0-0	Ó/0	13:50
Nov. 2	vs NSH	MIN			Jan. 10	vs CGY	0-0	3/-1	10:15	Mar. 14	vs TOR	0-1	3/1	12:15
Nov. 4	@ COL	0-0	1/1	08:52	Jan. 13	@ NSH	INJ			Mar. 17	vs PHI	0-0	1/0	10:55
Nov. 6	@ SJ	0-0	1/0	07:18	Jan. 15	@ PHI	0-0	1/1	12:55	Mar. 19	vs CBJ	1-0	4/1	14:55
Nov. 8	@ LA	0-0	2/-1	14:54	Jan. 16	@ CAR	0-0	1/1	12:28	Mar. 21	@ LA	1-0	2/1	15:19
Nov. 9	@ ANA	0-0	0/0	07:53	Jan. 19	@ FLA	1-0(W)	2/1	11:30	Mar. 22	@ ARI	0-0	3/-1	13:09
Nov. 11	vs OTT	0-0	1/0	05:56	Jan. 20	@ TB	0-Ò ́	1/0	10:30	Mar. 24	vs WPG	0-0	3/0	13:37
Nov. 14	vs ARI	DNP			Jan. 27	vs ANA	0-0	0/-1	12:33	Mar. 26	vs COL	0-0	1/-2	10:46
Nov. 19	@ EDM	0-0	0/-1	07:37	Jan. 30	vs BUF	1-0	2/1	12:08	Mar. 28	vs DAL	0-0	2/-1	18:52
Nov. 20	vs ANA	1-0	1/1	09:50	Feb. 1	vs MIN	0-1	0/1	09:15	Mar. 30	@ STL	0-0	1/0	14:49
Nov. 23	vs CHI	0-3	0/1	14:27	Feb. 3	vs WPG	0-1	0/1	11:32	Mar. 31	@ NSH	0-0	3/0	14:36
Nov. 25	vs NJ	0-0	1/0	08:58	Feb. 5	vs SJ	0-0	1/-1	12:59	Apr. 2	@ CHI	0-0	0/-2	13:53
Nov. 28	@ CBJ	0-0	1/0	10:03	Feb. 7	vs PIT	1-0	1/1	14:59	Apr. 4	@ WPG	0-0	2/-2	10:52
Nov. 30	@ DET	0-0	0/0	10:55	Feb. 9	@ MIN	0-0	0/-1	14:20	Apr. 6	vs LA	0-0	2/-1	14:40
Dec. 2	@ WSH	0-1	0/0	09:50	Feb. 11	@ CHI	1-0	2/-1	13:31	Apr. 9	vs ARI	0-1	1/1	15:06
Dec. 4	@ PIT	0-0	1/0	10:24	Feb. 13	vs BOS	0-1	1/-1	15:09	Apr. 11	vs EDM	0-1	3/0	13:44
Dec. 6	@ TOR	0-0	2/-1	13:34	Feb. 14	@ CGY	0-1	Ó/-1	12:53	·				
Dec. 7	@ 0TT	0-0	2/0	08:46	Feb. 16	vs MIN	1-0	2/1	15:52					



### ZACK Kassian

#9

2014.15 HIGHLIGHTS	
MOST GOALS IN A GAME	2
Feb. 20/15 at NJ	
MOST ASSISTS IN A GAME	2
Feb. 13/15 vs BOS	
MOST POINTS IN A GAME	2
Twice – Latest Feb. 20/15 at NJ: 2-0-2	
HAT TRICKS	0
GAME-WINNING GDALS	3
Latest Mar. 9/15 vs ANA	
POWER PLAY GOALS	1
Feb. 22/15 at NYI	
SHORTHANDED GOALS	0
OVERTIME POINTS	0-0-0
SHOOTOUT RECORD	0/0
0 GDG	
PENALTY SHOT RECORD	0/0



#### 2014.15 SEASON IN REVIEW

Completed his fourth season with the Canucks, collecting 16 points (10-6-16) and 81 penalty minutes in 42 games...Set a career-high this season with three gamewinning goals...Established a three game scoring streak, which included two game-winning goals and tying his career high goal streak (4-0-4), Feb. 20-24...Recorded first career multi-goal game (2-0-2), Feb. 20 at NJ...With two assists, Feb. 13 vs BOS, he established a new career-high point streak (5 games: 3-3-6), Jan. 30-Feb. 13...Collected his third goal in three straight games to tie a career high goal streak, Feb. 7-11...Notched his first goal of the season in the Canucks season opener, Oct. 8 at CGY.

#### **CAREER HIGHLIGHTS**

Has played in eight NHL playoff games over the span of two postseasons, all with the Canucks...Appeared in four games for the Canucks in the 2013 playoffs... Recorded five hits in four games in his NHL playoff debut in the 2012 playoffs... Played three AHL playoff games with the Portland Pirates, recording two penalty minutes in 2011...Won a silver medal with Team Canada in the 2011 World Junior Hockey Championships held in Buffalo, NY, where he registered three points (2-1-3) and 27 penalty minutes in five games...Skated in 44 OHL playoff games over four post-seasons with the Peterborough Petes (1-2-3 in nine games played) and Windsor Spitfires (13-19-32 in 35 games played)...Won the Memorial Cup with the Windsor Spitfires in 2010...Had 16 points (7-9-16) in 19 games played during the 2010 playoff run to help Windsor secure the J. Ross Robertson Cup as OHL champions...Recorded five points (1-4-5) in four Memorial Cup games as Windsor won the Memorial Cup in 2010.

			REG	IULA	PLAYOFFS					
SEASON	CLUB	LEA	GP	G	A	PTS	PIM	GP	G	A
2007.08	Peterborough	OHL	58	9	12	21	74	5	1	0
2008.09	Peterborough	OHL	61	24	39	63	136	4	0	2
2009.10	Peterborough	OHL	33	8	19	27	58	-	-	-
	Windsor	OHL	5	4	0	4	23	19	7	9
2010.11	Portland	AHL	-	-	-	-	-	3	0	0
	Windsor	OHL	56	26	51	77	67	16	6	10
2011.12	Buffalo	NHL	27	3	4	7	20	-	-	-
	Vancouver	NHL	17	1	2	3	31	4	0	0
	Rochester	AHL	30	15	11	26	31	-	-	-
2012.13	Vancouver	NHL	39	7	4	11	51	4	0	0
	Chicago	AHL	29	8	13	21	61	-	-	-
2013.14	Vancouver	NHL	73	14	15	29	124	-	-	-
2014.15	Vancouver	NHL	42	10	6	16	81			
VANCOUV	ER TOTALS		171	32	27	59	287	8	0	0
NHL TOTA	LS		198	35	31	66	307	8	0	0



0 1

2 2

0 0

0 0

--

0 0

0 0

PTS

-

16

16

-

0

-

-

PIM

2

8

-

38

2 37

-

2

-

4

--

6

6

DATE Oct. 8 Oct. 11 Oct. 17 Oct. 18 Oct. 21	OPP @ CGY vs EDM @ EDM vs TB @ DAL	<b>KASSI</b> 1-0 0-0 0-0 0-0 1-0	3/1 1/-2 2/0 0/0 2/0	12:27 11:15 13:21 12:17 10:23	<b>DATE</b> Dec. 9 Dec. 13 Dec. 17 Dec. 20 Dec. 22	OPP @ MTL vs NYR vs DAL vs CGY vs ARI	<b>Kassi</b> Inj Inj Inj Inj	AN #9		<b>DATE</b> Feb. 19 Feb. 20 Feb. 22 Feb. 24 Feb. 26	OPP @ NYR @ NJ @ NYI @ BOS @ BUF	KASSIA DNP 2-0 1-0(W) 1-0(W) 0-0	5/2 1/0 1/1 1/0	13:47 16:07 12:28 16:45
Oct. 23 Oct. 24 Oct. 26 Oct. 28 Oct. 30 Nov. 1 Nov. 2 Nov. 4 Nov. 6	<ul> <li>a STL</li> <li>COL</li> <li>vs WSH</li> <li>vs CAR</li> <li>vs MTL</li> <li>EDM</li> <li>vs NSH</li> <li>COL</li> <li>SJ</li> </ul>	0-0 0-0 0-1 0-0 0-0 0-0 0-1 INJ	0/0 0/-2 3/1 3/1 0/0 1/-1 3/-2 2/0	12:37 10:10 12:06 12:25 12:12 13:55 13:02 09:35	Dec. 28 Dec. 30 Jan. 1 Jan. 3 Jan. 6 Jan. 8 Jan. 10 Jan. 13 Jan. 15	<ul> <li>ANA</li> <li>SJ</li> <li>Vs LA</li> <li>Vs DET</li> <li>Vs NYI</li> <li>Vs FLA</li> <li>Vs CGY</li> <li>NSH</li> <li>PHI</li> </ul>	INJ INJ DNP 0-0 0-0 0-0 0-0 0-0 DNP	0/0 1/0 0/0 0/0 2/-1	11:21 14:39 15:14 13:47 11:35	Mar. 1 Mar. 3 Mar. 5 Mar. 7 Mar. 9 Mar. 12 Mar. 14 Mar. 17 Mar. 19	vs STL vs SJ @ ARI @ SJ vs ANA vs LA vs TOR vs PHI vs CBJ	0-0 INJ 0-0 0-0 1-0(W) 0-0 0-0 INJ INJ	0/0 2/-1 2/1 1/-3 1/1	12:06 13:21 14:06 13:52 16:25 07:43
Nov. 8 Nov. 9 Nov. 11 Nov. 14 Nov. 20 Nov. 25 Nov. 25 Nov. 28 Nov. 28 Nov. 30 Dec. 2 Dec. 4 Dec. 6 Dec. 7	<ul> <li>a LA</li> <li>a ANA</li> <li>vs OTT</li> <li>vs ARI</li> <li>a EDM</li> <li>vs ANA</li> <li>vs CHI</li> <li>a CBJ</li> <li>a DET</li> <li>a WSH</li> <li>a PIT</li> <li>a TOR</li> <li>a OTT</li> </ul>	INJ INJ INJ 0-0 0-1 0-0 INJ INJ INJ INJ INJ	2/0 1/-1 2/0 0/0	14:50 14:46 11:14 14:40	Jan. 16 Jan. 19 Jan. 20 Jan. 27 Jan. 30 Feb. 3 Feb. 3 Feb. 7 Feb. 7 Feb. 7 Feb. 10 Feb. 13 Feb. 14 Feb. 16	<ul> <li>@ CAR</li> <li>@ FLA</li> <li>@ TB</li> <li>vs ANA</li> <li>vs BUF</li> <li>vs WPG</li> <li>vs VPG</li> <li>vs PIT</li> <li>@ MIN</li> <li>@ CHI</li> <li>vs BOS</li> <li>@ CGY</li> <li>vs MIN</li> </ul>	DNP 0-0 0-0 0-1 DNP DNP 1-0 1-0 1-0 0-2 0-0 0-0	0/0 2/-1 2/-2 1/1 1/1 1/-2 2/1 1/3 1/-1 0/0	14:04 11:05 13:32 11:26 08:21 13:32 10:10 11:40 11:01 10:36	Mar. 21 Mar. 22 Mar. 24 Mar. 26 Mar. 28 Mar. 30 Mar. 31 Apr. 2 Apr. 4 Apr. 4 Apr. 9 Apr. 11	<ul> <li>a LA</li> <li>a ARI</li> <li>vs WPG</li> <li>vs COL</li> <li>vs DAL</li> <li>a STL</li> <li>a NSH</li> <li>a CHI</li> <li>a WPG</li> <li>vs LA</li> <li>vs ARI</li> <li>vs EDM</li> </ul>			



#### LEFT WING SHOOTS LEFT 6'D" 201 LBS RIGA, LATVIA FEB. 28, 1991

RONALDS Kenins

#41

2014.15 HIGHLIGHTS	
MOST GOALS IN A GAME	1
Four times – Latest Apr. 9/15 vs ARI	
MOST ASSISTS IN A GAME	2
Twice – Latest Mar. 1/15 vs STL	
MOST POINTS IN A GAME	2
Twice – Latest Mar. 1/15 vs STL: 0-2-2	
HAT TRICKS	0
GAME-WINNING GOALS	0
POWER PLAY GOALS	0
SHORTHANDED GOALS	0
OVERTIME POINTS	0-0-0
SHOOTOUT RECORD	0/0
0 GDG	
PENALTY SHOT RECORD	0/0



#### 2014.15 SEASON IN REVIEW

Split the season between the Vancouver Canucks and Utica Comets...In his inaugural NHL season, recorded 12 points (4-8-12) in 30 games...Also collected 12 points (5-7-12) and 23 penalty minutes in 36 games with Utica...Ranked t-42nd amongst NHL rookies in points (5-7-12)...Notched a career-high 15:26 TOI and tied a career-high four shots, Mar. 19 vs CBJ...Recorded two assists for the second time this season, Mar. 1 vs STL...Registered his first multi-point game (0-2-2), Feb. 19 at NYR...Scored the game-tying goal, his second NHL goal, Feb. 3 vs WPG...Scored first NHL goal with the Canucks, Feb. 1 vs MIN...Appeared in his first NHL game, Jan. 30 vs BUF.

#### CAREER HIGHLIGHTS

Will be making his NHL playoff debut with Vancouver this season...Played 45 playoff games with the Zurich Lions of the Swiss-A league, collecting 16 points and 22 penalty minutes over the span of three playoff runs...In the 2014 Swiss playoffs, scored four goals in 18 games and won the National League A Championship... Selected for the 2014 Latvian Olympic team, playing five games with a plus-one rating...Also named to Latvia World Championship team in which he played seven games with four assists (0-4-4) and four penalty minutes...In 2013, notched eight points (4-4-8) and ten penalty minutes in 12 playoff games...In his first Swiss-A league playoff run in 2012, he played 15 games and registered four assists (0-4-4)... Spent two playoff runs with the Zurich Lions' Junior team, collecting 24 points in 20 playoff games...In 2011, notched 20 points (7-13-20) and collected 24 penalty minutes in 11 games...In his first junior playoffs, assisted on four goals (0-4-4) in 9 games, and collected ten penalty minutes.

			<b>REGULAR SEASON</b>						
SEASON	CLUB	LEA	GP	G	A	PTS	PIM		
2008.09	GCK	Swiss-B	36	2	5	7	18		
2009.10	GCK	Swiss-B	4	1	3	4	4		
2010.11	GCK	Swiss-B	11	1	2	3	8		
2011.12	Zurich	Swiss-A	47	6	12	18	48		
2012.13	Zurich	Swiss-A	45	3	14	17	12		
2013.14	Zurich	Swiss-A	39	8	17	25	40		
2014.15	Vancouver	NHL	30	4	8	12	8		
	Utica	AHL	36	5	7	12	23		
VANCOUVI	R/NHL TOTALS		30	4	8	12	8		

PLA	YOF	FS		
GP	G	A	PTS	PIM
-	-	-	-	-
-	-	-	-	-
-	-	-	-	-
-	-	-	-	-
-	-	-	-	-
-	-	-	-	-
-	-	-	-	-



DATE	OPP	KENINS #41	DATE	OPP	KENINS	#41		DATE	OPP	KENIN	IS #41		
Oct. 8	@ CGY	MIN	Dec. 9	@ MTL	MIN			Feb. 19	@ NYR	0-2	0/-1	13:18	
0ct. 11	vs EDM	MIN	Dec. 13	vs NYR	MIN			Feb. 20	@ NJ	0-0	0/-1	13:12	
Oct. 17	@ EDM	MIN	Dec. 17	vs DAL	MIN			Feb. 22	@ NYI	0-1	0/1	09:06	
Oct. 18	vs TB	MIN	Dec. 20	vs CGY	MIN			Feb. 24	@ BOS	0-1	3/0	14:42	
Oct. 21	@ DAL	MIN	Dec. 22	vs ARI	MIN			Feb. 26	@ BUF	0-0	0/-1	13:08	
Oct. 23	@ STL	MIN	Dec. 28	@ ANA	MIN			Mar. 1	vs STL	0-2	0/2	13:05	
Oct. 24	@ COL	MIN	Dec. 30	@ SJ	MIN			Mar. 3	vs SJ	0-0	1/-1	14:18	
Oct. 26	vs WSH	MIN	Jan. 1	vs LA	MIN			Mar. 5	@ ARI	0-0	1/-1	10:55	
Oct. 28	vs CAR	MIN	Jan. 3	vs DET	MIN			Mar. 7	@ SJ	DNP			
Oct. 30	vs MTL	MIN	Jan. 6	vs NYI	MIN			Mar. 9	vs ANA	DNP			
Nov. 1	@ EDM	MIN	Jan. 8	vs FLA	MIN			Mar. 12	vs LA	0-0	0/0	14:57	
Nov. 2	vs NSH	MIN	Jan. 10	vs CGY	MIN			Mar. 14	vs TOR	0-1	1/1	10:33	
Nov. 4	@ COL	MIN	Jan. 13	@ NSH	MIN			Mar. 17	vs PHI	0-0	0/0	10:24	
Nov. 6	@ SJ	MIN	Jan. 15	@ PHI	MIN			Mar. 19	vs CBJ	0-0	4/1	15:26	
Nov. 8	@ LA	MIN	Jan. 16	@ CAR	MIN			Mar. 21	@ LA	0-0	1/0	11:34	
Nov. 9	@ ANA	MIN	Jan. 19	@ FLA	MIN			Mar. 22	@ ARI	DNP			
Nov. 11	vs OTT	MIN	Jan. 20	@ TB	MIN			Mar. 24	vs WPG	0-0	1/0	13:09	
Nov. 14	vs ARI	MIN	Jan. 27	vs ANA	MIN			Mar. 26	vs COL	0-0	0/-1	11:46	
Nov. 19	@ EDM	MIN	Jan. 30	vs BUF		1/0	10:33	Mar. 28	vs DAL	0-0	4/0	11:00	
Nov. 20	vs ANA	MIN	Feb. 1	vs MIN		1/1	08:15	Mar. 30	@ STL	0-0	0/0	14:37	
Nov. 23	vs CHI	MIN	Feb. 3	vs WPG		4/1	10:23	Mar. 31	@ NSH	0-0	2/0	12:01	
Nov. 25	vs NJ	MIN	Feb. 5	vs SJ		1/0	12:49	Apr. 2	@ CHI	0-0	0/-2	13:49	
Nov. 28	@ CBJ	MIN	Feb. 7	vs PIT	DNP			Apr. 4	@ WPG	DNP			
Nov. 30	@ DET	MIN	Feb. 9	@ MIN	DNP			Apr. 6	vs LA	0-0	2/-1	9:20	
Dec. 2	@ WSH	MIN	Feb. 11	@ CHI		3/0	11:25	Apr. 9	vs ARI	1-0	1/1	13:12	
Dec. 4	@ PIT	MIN	Feb. 13	vs BOS		2/0	11:50	Apr. 11	vs EDM	0-0	1/-1	15:22	
Dec. 6	@ TOR	MIN	Feb. 14	@ CGY		2/-1	09:45						
Dec. 7	@ OTT	MIN	Feb. 16	vs MIN	0-0	2/1	14:09						



#### GOALTENDER CATCHES LEFT 6'5" 196 LBS NORRTÄLJE, SWEDEN JAN. 5, 1988

## EDDIE Lack

#31

2014.15 HIGHLIGHTS	
MOST SHOTS FACED	48
Oct. 24/14 at COL	
MOST SAVES IN A GAME	41
Twice – Latest Dec. 7/14 at OTT	
SHUTOUTS	2
Latest Apr. 9/15 vs ARI	
SHODTOUT RECORD	4-2
PENALTY SHOT RECORD	0/1

Mar. 14/15 vs TOR (Kessel – goal)




#### 2014.15 SEASON IN REVIEW

Appeared in 41 games in net in his second season with the Canucks, posting a record of 18-3-4 including 2 shutouts, a 2.45 goals-against average and .921 save percentage...Established a career high in wins with his 18th victory of the season, Apr. 9 vs ARI...Made 34 saves and stopped both shootout attempts to earn his fourth consecutive road victory, Mar. 31 at NSH; with his 16th win of the year, he equaled his win total from his rookie season in 2013.14...Made 23 saves to defeat the Blues for the fifth time of this career; it is the most wins against a single club in his NHL career, Mar. 30 at STL...Registered 25 saves to backstop the Canucks to victory, Mar. 21 at LA...Made 27 saves in the victory, Mar. 17 vs PHI...Stopped 34 of 35 shots to defeat the Leafs 4-1, Mar. 14...Registered 29 saves to record his 10th win of the season, Mar. 9 vs ANA...Made 38 saves to earn his first victory against the Sharks, Mar. 7 at SJ...Registered 40 saves including 33 over the final two periods to defeat Boston, Feb. 24 at BOS...Made 27 saves in relief to combine for a team shutout; it was the most in a relief effort without allowing a goal in Canucks history, Feb. 22 at NYI...Made 20 saves in a 3-2 win, Feb. 16 vs MIN...Registered 21 saves to backstop the Canucks to a 3-2 victory, Jan. 6 vs NYI...Stopped all 21 saves to record his first shutout of the season (and fifth of his career), Dec. 4 at PIT... Registered 28 saves and stopped all three shootout attempts to pick up his first win of the season. Nov. 9 at ANA.

#### **CAREER HIGHLIGHTS**


Will be making his NHL playoff debut...Appeared in the AHL playoffs on two occasions with the Manitoba Moose and Chicago Wolves...Recorded a 2.17 goals against average and a .917 save percentage in five games played with the Chicago Wolves in the 2012 playoffs...Helped the Manitoba Moose to the second round of the Calder Cup playoffs in 2011, posting a 1.99 GAA, two shutouts and .932 save percentage in 12 games.

		REGULAR SEASON							PLAYOFFS										
SEASON	TEAM	LEA	GPI	W	L	T/OT	MIN	GA	SO	GAA	SV%	GPI	W	L	MIN	GA	SO	GAA	SV%
2004.05	Djurgarden U18	SWE-U18	9	-	-	-	527	21	1	2.39	.905	3	-	-	140	6	0	2.57	.923
	Djurgarden Jr.	SWE-JR	1	-	-	-	60	6	0	6.00	.872	-	-	-	-	-	-	-	-
2005.06	Djurgarden Jr.	SWE-JR	23	-	-	-	1,400	49	3	2.10	.917	-	-	-	-	-	-	-	-
2006.07	Leksands IF Jr.	SWE-JR	30	-	-	-	1,782	85	0	2.86	.919	-	-	-	-	-	-	-	-
	Leksands IF	SWE-2	3	-	-	-	137	7	0	3.06	-	-	-	-	-	-	-	-	-
2007.08	Leksands IF Jr.	SWE-JR	18	-	-	-	1,077	47	4	2,62	.912	3	-	-	179	8	0	2.68	.925
	Leksands IF	SWE-2	26	-	-	-	1,530	50	4	1.96	-	-	-	-	-	-	-	-	-
2008.09	Leksands IF Jr.	SWE-JR	2	-	-	-	120	4	1	2.00	.900	-	-	-	-	-	-	-	-
	Leksands IF	SWE-2	38	-	-	-	2,260	78	4	2.07	-	-	-	-	-	-	-	-	-
2009.10	Brynas IF Gavle Jr.	SWE-JR	6	-	-	-	359	21	0	3.51	.884	-	-	-	-	-	-	-	-
	Brynas IF Gavle	SWE	14	-	-	-	809	36	0	2.67	.911	2	-	-	79	2	0	1.53	.946
2010.11	Manitoba	AHL	53	28	21	4	3,135	118	5	2.26	.926	12	6	5	752	25	2	1.99	.932
2011.12	Chicago	AHL	46	21	20	3	2,703	104	4	2.31	.925	5	2	2	304	11	0	2.17	.917
2012.13	Chicago	AHL	13	7	4	1	760	38	1	3.00	.899	-	-	-	-	-	-	-	-
2013.14	Vancouver	NHL	41	16	17	5	2,319	93	4	2.41	.912	-	-	-	-	-	-	-	-
2014.15	Vancouver	NHL	41	18	13	4	2,324	95	2	2.45	.921								
VANCOU	VER/NHL TOTALS		82	34	30	9	4,643	188	6	2.43	.917	-	-	-	-	-	-	-	-



#### 2014.15 GAME BY GAME

DATE Oct. 8 Oct. 11 Oct. 17 Oct. 18 Oct. 21 Oct. 23 Oct. 24 Oct. 26 Oct. 28 Oct. 30 Nov. 1 Nov. 2 Nov. 4	OPP @ CGY vs EDM @ EDM Ws TB @ DAL @ DAL @ COL vs WSH vs CAR vs MTL @ EDM vs NSH @ COL	LACK # DND DND DND 4/24 1/15 DND 7/48 DND DND DND DND DND DND DND DND	<b>/31</b> L L	57:10 38:39 60:00 58:53	DATE Dec. 9 Dec. 13 Dec. 17 Dec. 20 Dec. 22 Dec. 28 Dec. 30 Jan. 1 Jan. 3 Jan. 6 Jan. 8 Jan. 10 Jan. 15	OPP @ MTL vs NYR vs CGY vs ARI @ ANA @ SJ vs LA vs DET vs NYI vs FLA vs CGY @ NSH	LACK # DND DND 1/28 DND DND DND DND DND DND DND 2/23 DND 1/23 5/30	<b>#31</b> L W L	58:57 60:00 59:10 59:58	DATE Feb. 19 Feb. 20 Feb. 22 Feb. 24 Feb. 26 Mar. 1 Mar. 3 Mar. 5 Mar. 7 Mar. 9 Mar. 12 Mar. 14 Mar. 17 Mar. 10	OPP @ NYR @ NY @ NYI @ BOS W STL VS STL VS STL WS SJ WS ANA VS LA VS CR VS PHI
Oct. 17 Oct. 18 Oct. 21 Oct. 23 Oct. 24 Oct. 26 Oct. 28 Oct. 30 Nov. 1 Nov. 2	<ul> <li>EDM</li> <li>vs TB</li> <li>DAL</li> <li>STL</li> <li>COL</li> <li>vs WSH</li> <li>vs CAR</li> <li>vs MTL</li> <li>EDM</li> <li>vs NSH</li> </ul>	DND 4/24 1/15 DND 7/48 DND DND DND DND 3/33	L	38:39 60:00	Dec. 17 Dec. 20 Dec. 22 Dec. 28 Dec. 30 Jan. 1 Jan. 3 Jan. 6 Jan. 8 Jan. 10	vs DAL vs CGY vs ARI @ ANA @ SJ vs LA vs DET vs NYI vs FLA vs CGY	1/28 DND DND DND DND DND DND 2/23 DND 1/23	W	60:00 59:10	Feb. 22 Feb. 24 Feb. 26 Mar. 1 Mar. 3 Mar. 5 Mar. 7 Mar. 9 Mar. 12 Mar. 12 Mar. 12 Mar. 12 Mar. 14 Mar. 17 Mar. 19 Mar. 22 Mar. 24 Mar. 26 Mar. 30 Mar. 31 Apr. 2 Apr. 4 Apr. 6 Apr. 9	<ul> <li>NYI</li> <li>BOS</li> <li>BUF</li> <li>VS STL</li> <li>VS SJ</li> <li>ARI</li> <li>SJ</li> <li>VS ANA</li> <li>VS LA</li> <li>VS TOR</li> </ul>
Dec. 4 Dec. 6 Dec. 7	@ TOR @ OTT	0/22 0/13 4/45	0	34:02 61:21	Feb. 14 Feb. 16	@ CGY vs MIN	DND DND 2/22	W	60:00	Apr. 11	A2 EDIAI



LACK #31 DND 3/26 L 0/27 1/41 W 5/23 L 5/39 W 1/24 2/35 O 2/40 W 1/24 2/35 O 2/40 W 1/24 W 1/29 W 1/28 W 3/19 L 1/29 W 1/28 W 5/30 L 1/26 W DND 2/28 W 3/37 L 5/36 L 5/36 L 1/37 W DND

57:41 38:47 60:00

58:45 65:00 51:07 64:29 60:00

59:48 59:48

59:56 60:00 49:28 W L W 60:00

W

Ŵ

0 W W

L W

W L O W W

L W W

#### GOALTENDER CATCHES LEFT 6'6" 199 LBS GÄVLE, SWEDEN JAN. 31, 1990

### JACOB Markström

#35

27
26
0
0-0
0/0




#### 2014.15 SEASON IN REVIEW

Split the season between Vancouver (1-1-0 in 3 GPI) and Utica\* (19-7-2 in 28 GPI)... Making his second start for the Canucks this season, stopped 26 shots to pick up his first win of the season and first win since Apr. 13/14, Mar. 22 at ARI...Appeared in his first game of the season for Vancouver, Mar. 3 vs SJ...Through Apr. 11, season ranked fifth in the AHL in shutouts (5), second in goals against average (1.91), and third in save percentage (.932)...Named to the AHL All-Star Classic where he shared MVP honours after stopping 16 of 18 shots in the first period...Registered back-toback wins, Mar. 15 at Iowa and Mar. 14 at CHI (where he recorded his fifth shutout of the season)...Registered a season-best five wins in the month of February... Registered a season-high 43 saves in 2-1 win, Jan. 2 at Adirondack...Won both starts in the month of December allowing just two goals over 39 shots in two games... Posted a 4-0-1 record in the month of October, including a franchise best three consecutive shutouts Oct. 10 at SA, Oct. 22 at Adirondack, and Oct. 25 vs Toronto.

#### **CAREER HIGHLIGHTS**

Appeared in eight AHL playoff games with the San Antonio Rampage during the 2012 Playoffs, registering a 4-4-0 record, a 2.85 goals-against average and a .907 save percentage...Stopped 33 shots for the win in his first career AHL playoff game during San Antonio's 5-4 overtime win against Chicago on Apr. 19...Represented Sweden for the second time during the 2013 World Championships, posting a 2-1-0 record...Recorded a 3-0 record at the 2010 World Championship, posting a 1.33 goals-against average and a 0.944 save percentage as Sweden won the bronze... Led all goalies at the 2009 World Junior Championships registering a 0.946 save percentage and finishing second in the tournament in GAA (1.61) as Sweden finished second in the tournament...Received the World Junior Championship's award for Best Player at the goaltender position.

			REGULAR SEASON					PLAYOFFS											
SEASON	TEAM	LEA	GPI	W	L	T/OT	MIN	GA	SO	GAA	SV%	GPI	W	L	MIN	GA	SO	GAA	SV%
2007.08	Brynas	SWE	7	-	-	-	423	22	0	3.12	0.887	-	-	-	-	-	-	-	-
2008.09	Brynas	SWE	35	-	-	-	1,992	79	3	2.38	9.17	1	-	-	59	2	0	2.02	.929
2009.10	Brynas	SWE	43	-	-	-	2,542	85	5	2.01	.927	4	-	-	224	12	0	3.21	.903
2010.11	Florida	NHL	1	0	1	0	40	2	0	3.00	.857	-	-	-	-	-	-	-	-
	Rochester	AHL	37	16	20	1	2,174	108	1	2.98	.907	-	-	-	-	-	-	-	-
2011.12	Florida	NHL	7	2	4	1	383	17	0	2.66	.923	-	-	-	-	-	-	-	-
	San Antonio	AHL	32	17	12	1	1,839	71	1	2.32	.927	8	4	4	546	26	0	2.85	.907
2012.13	Florida	NHL	23	8	14	1	1,266	68	0	3.22	.901	-	-	-	-	-	-	-	-
	San Antonio	AHL	33	16	15	2	1,972	87	3	2.65	.920	-	-	-	-	-	-	-	-
2013.14	Vancouver	NHL	4	1	2	0	200	1	0	3.00	.868	-	-	-	-	-	-	-	-
	Florida	NHL	12	1	6	3	614	36	0	3.52	.874	-	-	-	-	-	-	-	-
	San Antonio	AHL	29	12	11	3	1.688	72	2	2.56	.918	-	-	-	-	-	-	-	-
2014.15	Vancouver	NHL	3	1	1	0	78	4	0	3.08	.879								
	Utica*	AHL	28	19	7	2	1,666	53	5	1.91	.932								
VANCOU	7	2	3	0	278	14	0	3.03	.872										
NHL TOT/	ALS		50	13	28	5	2,580	137	0	3.19	.896	-	-	-	-	-	-	-	-



\*Stats through Apr. 11

DATE Oct. 8 Oct. 11 Oct. 17 Oct. 18 Oct. 21 Oct. 23	OPP @ CGY vs EDM @ EDM vs TB @ DAL @ STL	MARKSTROM #35 Min Min Min Min Min Min	<b>DATE</b> Dec. 9 Dec. 13 Dec. 17 Dec. 20 Dec. 22 Dec. 28	OPP @ MTL vs NYR vs DAL vs CGY vs ARI @ ANA	MARKSTROM #35 MIN MIN MIN MIN MIN MIN	<b>DATE</b> Feb. 19 Feb. 20 Feb. 22 Feb. 24 Feb. 26 Mar. 1	OPP @ NYR @ NJ @ NYI @ BOS @ BUF vs STL	MARK Min Min DND DND DND DND	STRO	M #35
Oct. 24 Oct. 26 Oct. 28 Oct. 30 Nov. 1 Nov. 2 Nov. 4	<ul> <li>@ COL</li> <li>vs WSH</li> <li>vs CAR</li> <li>vs MTL</li> <li>@ EDM</li> <li>vs NSH</li> <li>@ COL</li> </ul>	MIN MIN MIN MIN MIN MIN	Dec. 30 Jan. 1 Jan. 3 Jan. 6 Jan. 8 Jan. 10 Jan. 13	@ SJ vs LA vs DET vs NYI vs FLA vs CGY @ NSH	MIN MIN MIN MIN MIN MIN	Mar. 3 Mar. 5 Mar. 7 Mar. 9 Mar. 12 Mar. 14 Mar. 17	vs SJ @ ARI @ SJ vs ANA vs LA vs TOR vs PHI	3/4 DND DND DND DND MIN DND	L	07:45
Nov. 6 Nov. 8 Nov. 9 Nov. 11 Nov. 14 Nov. 20 Nov. 23 Nov. 25 Nov. 28 Nov. 30 Dec. 2 Dec. 4 Dec. 6	<ul> <li>a) SJ</li> <li>a) LA</li> <li>a) ANA</li> <li>vs OTT</li> <li>vs ARI</li> <li>a) EDM</li> <li>vs ANA</li> <li>vs CHI</li> <li>ws CHJ</li> <li>a) CBJ</li> <li>a) DET</li> <li>a) PIT</li> <li>a) TOR</li> </ul>	MIN MIN MIN MIN MIN MIN MIN MIN MIN MIN	Jan. 15 Jan. 16 Jan. 20 Jan. 20 Jan. 30 Feb. 1 Feb. 3 Feb. 5 Feb. 7 Feb. 9 Feb. 11 Feb. 14	<ul> <li>PHI</li> <li>CAR</li> <li>FLA</li> <li>FLA</li> <li>TB</li> <li>VS ANA</li> <li>VS BUF</li> <li>VS BUF</li> <li>VS VS BUF</li> <li>VS PJT</li> <li>MIN</li> <li>VS BOS</li> <li>CGY</li> </ul>	MIN MIN MIN MIN MIN MIN MIN MIN MIN MIN	Mar. 19 Mar. 21 Mar. 22 Mar. 24 Mar. 28 Mar. 30 Mar. 30 Mar. 31 Apr. 2 Apr. 4 Apr. 6 Apr. 9 Apr. 11	vs CBJ @ LA @ ARI vs WPG vs COL vs DAL @ STL @ NSH @ CHI @ WPG vs LA vs ARI vs EDM	0/2 DND 1/27 DND DND DND DND DND DND DND DND MIN MIN	W	09:53 60:00



#### CENTRE SHOOTS LEFT 6'4" 225 LBS MISSISSAUGA, ON FEB. 19, 1988

### SHAWN Matthias

#27

2014.15 HIGHLIGHTS	
MOST GOALS IN A GAME	3
Feb. 13/15 vs BOS	
MOST ASSISTS IN A GAME	1
Nine times – Latest Mar. 17/15 vs PHI	
MOST POINTS IN A GAME	3
Feb. 13/15 vs BOS: 3-0-3	
HAT TRICKS	1
Feb. 13/15 vs BOS	
GAME-WINNING GDALS	0
POWER PLAY GOALS	1
Dec. 22/14 vs ARI	
SHORTHANDED GOALS	0
OVERTIME POINTS	0-0-0
SHOOTOUT RECORD	0/0
0 GDG	
PENALTY SHOT RECORD	0/0




#### 2014.15 SEASON IN REVIEW

Completed his eighth NHL season, collecting 27 points (18-9-27) and 16 penalty minutes...Set career high in points (18-9-27), surpassing his previous high of 10-14-24 in 2011.12, and goals (18), surpassing his previous high of 14 in 2012.13...Appeared in his 400th career game, Mar. 22 at ARI...With a goal, set a career season high in points (17-8-25), Mar. 14 vs TOR...Registered his first career hat trick and tied a career high for most points in a game, Feb. 13 vs BOS...Notched his first powerplay goal of the season, Dec. 22 vs ARI...Established a three game scoring streak (3-1-4), Nov. 25-30...Collected his first point of the season (0-1-1), Oct. 28 vs CAR.

#### CAREER HIGHLIGHTS

Made his NHL postseason debut with the Florida Panthers in 2012...Recorded his first playoff point, an assist, Apr. 21/12 vs NJ...Played in seven games in the postseason with the AHL Rochester Americans in 2010, tying for third on the team in playoff scoring with seven points (2-5-7) in seven games played...Appeared in four postseasons with the OHL Belleville Bulls from 2004-2008, collecting 22 points (17-5-22) in 25 games...Finished first in goals and second in points in playoff scoring for the Bulls with 18 points (13-5-18) in 15 games during the 2007 playoffs...Dressed for Canada at the 2008 IIHF World Junior Championships, collecting four points (3-1-4) and helping Canada win gold...Made his international debut in 2006 in the IIHF World U18 Championships for Team Canada.

REGULAR SEASON							ON PLAYOFFS						
SEASON	CLUB	LEA	GP	G	A	PTS	PIM	GP	G	A	PTS		
2004.05	Belleville	OHL	37	1	1	2	15	3	0	0	0		
2005.06	Belleville	OHL	67	13	21	34	42	6	3	0	3		
2006.07	Belleville	OHL	64	38	35	73	61	15	13	5	18		
2007.08	Florida	NHL	4	2	0	2	2	-	-	-	-		
	Belleville	OHL	53	32	47	79	50	1	1	0	1		
2008.09	Florida	NHL	16	0	2	2	2	-	-	-	-		
	Rochester	AHL	61	10	10	20	16	-	-	-	-		
2009.10	Florida	NHL	55	7	9	16	10	-	-	-	-		
	Rochester	AHL	27	6	7	13	12	7	2	5	7		
2010.11	Florida	NHL	51	6	10	16	16	-	-	-	-		
2011.12	Florida	NHL	79	10	14	24	49	7	0	1	1		
2012.13	Florida	NHL	48	14	7	21	16	-	-	-	-		
	Linz	Austria	4	1	2	3	0	-	-	-	-		
2013.14	Florida	NHL	59	9	7	16	14	-	-	-	-		
	Vancouver	NHL	18	3	4	7	12	-	-	-	-		
2014.15	Vancouver	NHL	78	18	9	27	16						
VANCOUV	ER TOTALS		96	21	13	34	28	-	-	-	-		
NHL TOTA	LS		408	69	62	131	137	7	0	1	1		



PIM

0

2 10

-

0 -

--

7

-

6 -

-

-

-

-

6

DATE	OPP	PP MATTHIAS #27		DATE	OPP	MATI	THIAS #2	27	DATE				MATTHIAS #27			
Oct. 8	@ CGY	0-0	1/-2	09:39	Dec. 9	@ MTL	INJ			Feb. 19	@ NYR	1-0	1/1	15:35		
Oct. 11	vs EDM	0-0	1/0	09:33	Dec. 13	vs NYR	0-0	3/0	14:06	Feb. 20	@ NJ	0-0	Ó/-1	14:16		
Oct. 17	@ EDM	0-0	1/0	09:56	Dec. 17	vs DAL	0-0	2/-1	13:08	Feb. 22	@ NYI	0-1	1/1	14:08		
Oct. 18	vs TB	0-0	Ó/-1	09:22	Dec. 20	vs CGY	0-0	3/1	13:56	Feb. 24	@ BOS	0-0	1/0	14:10		
Oct. 21	@ DAL	0-0	1/0	13:47	Dec. 22	vs ARI	1-0	3/0	12:53	Feb. 26	@ BUF	1-0	2/0	14:49		
Oct. 23	@ STL	0-0	Ó/0	13:51	Dec. 28	@ ANA	0-0	0/-1	12:29	Mar. 1	vs STL	1-0	3/0	12:19		
Oct. 24	@ COL	0-0	2/-3	12:25	Dec. 30	@ SJ	0-0	0/0	09:33	Mar. 3	vs SJ	0-0	3/-1	13:00		
Oct. 26	vs WSH	0-0	1/0	11:29	Jan. 1	vs LA	0-0	1/0	11:37	Mar. 5	@ ÁRI	0-0	0/-1	14:08		
Oct. 28	vs CAR	0-1	3/1	12:13	Jan. 3	vs DET	0-0	1/0	09:52	Mar. 7	@ SJ	0-0	1/1	12:43		
Oct. 30	vs MTL	0-1	2/0	12:56	Jan. 6	vs NYI	0-0	1/1	13:26	Mar. 9	vs ÁNA	0-0	Ó/0	14:32		
Nov. 1	@ EDM	0-0	2/0	15:04	Jan. 8	vs FLA	0-0	3/0	13:12	Mar. 12	vs LA	0-0	1/0	14:15		
Nov. 2	vs NSH	0-0	2/-1	15:37	Jan. 10	vs CGY	0-0	3/0	14:17	Mar. 14	vs TOR	1-0	1/1	13:02		
Nov. 4	@ COL	1-0	3/-1	13:53	Jan. 13	@ NSH	0-0	1/-1	12:18	Mar. 17	vs PHI	0-1	1/0	16:30		
Nov. 6	@ SJ	0-0	1/-1	13:03	Jan. 15	@ PHI	0-1	1/1	13:21	Mar. 19	vs CBJ	0-0	1/-1	13:24		
Nov. 8	@ LA	0-0	1/-1	14:42	Jan. 16	@ CAR	1-0	1/1	12:40	Mar. 21	@ LA	0-0	0/0	10:22		
Nov. 9	@ ANA	0-0	1/0	15:48	Jan. 19	@ FLA	0-0	1/0	16:03	Mar. 22	@ ARI	0-0	4/0	12:47		
Nov. 11	vs OTT	1-0	3/-1	14:32	Jan. 20	@ TB	0-0	2/0	15:35	Mar. 24	vs WPG	0-0	2/-1	11:33		
Nov. 14	vs ARI	0-0	1/0	13:51	Jan. 27	vs ANA	0-0	4/-2	13:47	Mar. 26	vs COL	0-0	0/0	14:06		
Nov. 19	@ EDM	0-1	1/1	14:47	Jan. 30	vs BUF	0-1	4/1	12:12	Mar. 28	vs DAL	0-0	1/0	09:06		
Nov. 20	vs ANA	0-0	1/-2	15:22	Feb. 1	vs MIN	0-0	2/0	15:49	Mar. 30	@ STL	1-0	1/1	12:27		
Nov. 23	vs CHI	0-0	2/0	10:21	Feb. 3	vs WPG	0-0	1/0	14:31	Mar. 31	@ NSH	0-0	0/0	12:22		
Nov. 25	vs NJ	1-0	3/1	12:54	Feb. 5	vs SJ	0-0	4/-2	13:26	Apr. 2	@ CHI	0-0	3/1	12:07		
Nov. 28	@ CBJ	1-0	3/2	13:48	Feb. 7	vs PIT	1-0	5/1	13:03	Apr. 4	@ WPG	0-0	1/-2	12:07		
Nov. 30	@ DET	1-1	5/2	13:00	Feb. 9	@ MIN	1-0	2/1	13:54	Apr. 6	vs LA	0-0	0/0	10:21		
Dec. 2	@ WSH	0-0	4/-1	12:54	Feb. 11	@ CHI	0-0	0/1	14:07	Apr. 9	vs ARI	INJ				
Dec. 4	@ PIT	1-1	3/2	12:36	Feb. 13	vs BOS	3-0	3/3	15:33	Apr. 11	vs EDM	INĴ				
Dec. 6	@ TOR	0-0	3/0	08:05	Feb. 14	@ CGY	0-0	1/-1	14:52	•						
Dec. 7	@ 0TT	INJ			Feb. 16	vs MIN	0-0	1/0	12:55							



#### LEFT WING SHOOTS LEFT 5'11" 190 LBS RICHMOND, BC MAR. 22, 1990

### BRANDON McMillan

#21

2014.15 HIGHLIGHTS	
MOST GOALS IN A GAME	1
Dec. 16/14 vs EDM	
MOST ASSISTS IN A GAME	1
Three times – Latest Apr. 11/15 vs EDM	
MOST POINTS IN A GAME	1
Four times – Latest Apr. 11/15 vs EDM: 0-	-1-1
HAT TRICKS	0
GAME-WINNING GOALS	0
POWER PLAY GOALS	0
SHORTHANDED GOALS	0
OVERTIME POINTS	0-0-0
SHOOTOUT RECORD	0/0
0 GDG	
PENALTY SHOT RECORD	0/0



#### 2014.15 SEASON IN REVIEW

Completed his fifth season in the NHL and first with the Canucks, collecting four points (1-3-4) in 58 games played...Split the season between Vancouver and Arizona...Appeared in eight games with the Canucks (0-1-1) and recorded three points (1-2-3) in 50 games with the Coyotes...Notched his first point as a Canuck with an assist, Apr. 11 vs EDM...Appeared in his first game as a Canuck, Feb. 19 at NYR... Claimed off waivers by the Vancouver Canucks, Feb. 12...Notched his first goal of the year, Dec. 16 vs EDM...Skated in a season-high 14:48 TOI, Dec. 1 at EDM... Collected his first point (0-1-1) of the season, Oct. 15 vs EDM...Appeared in his first game of the season, Oct. 9 vs WPG.

#### **CAREER HIGHLIGHTS**

Made his NHL playoff debut in 2011...Played six playoff games with the Anaheim Ducks in 2011, collecting a goal and an assist (1-1-2)...Appeared in seven AHL playoff games between the Syracuse Crunch and the Portland Pirates with two points (1-1-2) and 19 shots...Appeared in three playoff games with Portland in 2013...In 2012, recorded two points (1-1-2) in four games with Syracuse...Notched the gamewinning goal on the power play in Game 2, Apr. 21/12 vs St. John's...Played in the Memorial Cup Final for the WHL Kelowna Rockets against the Windsor Spitfires in 2009...Appeared in 22 playoff games in 2009 for Kelowna, scoring 5 points (0-5-5)... In three playoff runs with the Rockets he played 45 CHL playoff games, collecting 20 points (5-15-20)...In 2010, played six games for Team Canada at the World Junior Hockey Championships, scoring eight points (4-4-8) and earning a silver medal... Also, in 2008, represented Canada at the World Junior U-18 for seven games, collecting three points (1-2-3).

			REG	GULA	R SE	١	PLAYOFFS				
SEASON	CLUB	LEA	GP	G	A	PTS	PIM	GP	G	A	
2006.07	Kelowna	WHL	55	2	10	12	27	-	-	-	
2007.08	Kelowna	WHL	71	15	26	41	56	7	0	0	
2008.09	Kelowna	WHL	70	14	35	49	75	22	0	5	
2009.10	Kelowna	WHL	55	25	42	67	63	12	5	10	
2010.11	Anaheim	NHL	60	11	10	21	18	6	1	1	
	Syracuse	AHL	16	4	2	6	10	-	-	-	
2011.12	Ánaheim	NHL	25	0	4	4	20	-	-	-	
	Syracuse	AHL	55	12	18	30	36	4	1	1	
2012.13	Ánaheim	NHL	6	0	1	1	2	-	-	-	
	Norfolk	AHL	41	8	5	13	42	-	-	-	
	Portland	AHL	2	0	0	0	2	3	0	0	
2013.14	Phoenix	NHL	22	2	4	6	4	-	-	-	
	Portland	AHL	46	11	15	26	76	-	-	-	
2014.15	Vancouver	NHL	8	0	1	1	0				
	Arizona	NHL	50	1	2	3	16	-	-	-	
VANCOUV	ER TOTALS		8	0	1	1	0	-	-	-	
NHL TOTA	LS		171	14	22	36	60	6	1	1	



PTS PIM

-

-

-

2

-

-

0

-

-

. 2

-

-

4

-

-

6 -

-

-

0

DATE	OPP		LLAN #		DATE OPP		MCMILLAN #21			DATE	OPP	MCMILLAN #21			
Oct. 9	vs WPG	0-0 0-0	0/0	11:34	Dec. 11	vs NSH vs MIN	DNP 0-0	1/0	01.00	Feb. 14 Feb. 16	@ CGY vs MIN	DND DND			
Oct. 11 Oct. 15	vs LA vs EDM	0-0 0-1	1/0 2/0	09:28 11:24	Dec. 13 Dec. 16	vs ivilin vs EDM	0-0 1-0	1/0 1/1	04:50 08:13	Feb. 10 Feb. 19	@ NYR	0-0	0/1	12:05	
Oct. 13 Oct. 18	vs STL	0-0	1/-2	11:50	Dec. 10 Dec. 20	@ LA	0-0	0/0	12:07	Feb. 19	@ NI	0-0	0/0	12:03	
Oct. 18	@ NSH	0-0	1/-1	08:21	Dec. 20 Dec. 22	@ LA @ VAN	0-0	1/0	12:07	Feb. 20	@ NYI	0-0	1/0	11:23	
Oct. 21 Oct. 23	@ MIN	0-0	1/0	10:45	Dec. 22 Dec. 23	@ EDM	0-0	0/-1	10:04	Feb. 24	@ BOS	DNP	1/0	11.25	
Oct. 25	vs FLA	0-0	0/0	08:19	Dec. 27	vs ANA	0-0	2/0	12:48	Feb. 26	@ BUF	DNP			
Oct. 23	@ TB	0-0	0/0	10:58	Dec. 29	vs PHI	0-0	0/-1	09:39	Mar. 1	vs STL	DNP			
Oct. 30	@ FLA	0-0	0/0	09:05	Dec. 31	@ DAL	DNP	0, 1	07.57	Mar. 3	vs SJ	0-0	1/-1	11:31	
Nov. 1	@ CAR	0-0	0/0	10:17	Jan. 3	vs CBJ	0-0	0/0	10:26	Mar. 5	@ ARI	DNP	., .		
Nov. 2	@ WSH	0-0	1/0	09:24	Jan. 6	vs STĹ	0-0	2/0	10:23	Mar. 7	@ SJ	0-0	1/0	09:10	
Nov. 4	vs TOR	0-0	Ó/0	08:05	Jan. 8	vs WPG	0-0	1/0	08:41	Mar. 9	vs ÁNA	0-0	ź/-1	10:38	
Nov. 7	@ ANA	0-0	2/0	11:04	Jan. 10	vs OTT	0-0	1/-1	07:22	Mar. 12	vs LA	DNP			
Nov. 8	vs NYI	0-0	0/-1	09:40	Jan. 13	vs SJ	0-0	0/0	08:21	Mar. 14	vs TOR	DNP			
Nov. 11	vs DAL	0-0	1/-2	13:08	Jan. 15	vs CGY	0-0	1/0	09:38	Mar. 17	vs PHI	DNP			
Nov. 13	@ CGY	DNP			Jan. 17	@ MIN	0-0	5/0	11:16	Mar. 19	vs CBJ	DNP			
Nov. 14	@ VAN	0-0	0/0	09:10	Jan. 18	@ WPG	0-0	0/0	11:05	Mar. 21	@ LA	DNP			
Nov. 16	@ EDM	0-0	1/0	11:34	Jan. 20	@ CHI	0-0	0/-3	09:41	Mar. 22	@ ARI	0-0	0/-1	09:37	
Nov. 18	vs WSH	0-0	0/0	12:33	Jan. 27	@ PHI	0-0	1/-1	04:28	Mar. 24	vs WPG	DNP			
Nov. 20	@ DAL	0-0	1/0	09:53	Jan. 29	@ TOR	DNP			Mar. 26	vs COL	DNP			
Nov. 22	@ SJ	0-0	1/0	12:31	Jan. 31	@ OTT	0-0	1/-3	09:23	Mar. 28	vs DAL	DNP			
Nov. 23	@ ANA	0-0	0/-1	11:11	Feb. 1	@ MTL	0-0	1/-1	13:12	Mar. 30	@ STL	DNP			
Nov. 25	vs COL	0-0	1/0	09:12	Feb. 3	@ CBJ	0-0	5/0	13:43	Mar. 31	@ NSH	DNP			
Nov. 29	vs CGY	0-0	5/0	13:47	Feb. 5	vs CAR	DNP	0.10	07.33	Apr. 2	@ CHI	DNP			
Dec. 1	@ EDM	0-0	0/0	14:48	Feb. 7	vs DET	0-0	0/0	07:32	Apr. 4	@ WPG	DNP			
Dec. 2	@ CGY	0-1	0/0	12:45	Feb. 9 Traded t	@ CHI	0-0	0-0	10:30	Apr. 6	vs LA	DNP			
Dec. 4	vs LA	0-0	1/-1	09:55		o Vancouve				Apr. 9	vs ARI	DNP	2/1	17-0	
Dec. 6	vs BOS	0-0	0/-1	10:57	Feb. 13	vs BOS	DND			Apr. 11	vs EDM	0-1	2/1	12:58	



#### GOALTENDER CATCHES LEFT 6'3" 172 LBS EAST LANSING, MI JUL. 17, 1980

### RYAN Miller

#30

2014.15 HIGHLIGHTS	
MOST SHOTS FACED	4[
Jan. 1/15 vs LA	
MOST SAVES IN A GAME	38
Dec. 22/14 vs ARI	
SHUTOUTS	E
Latest Feb. 7/15 vs PIT	
SHOOTOUT RECORD	2-0

PENALTY SHOT RECORD

Latest – Dec. 30/14 at SJ (Thornton – goal)




#### 2014.15 SEASON IN REVIEW

Appeared in 45 games in net in his first season with the Canucks, posting a record of 29-15-1 including six shutouts, a 2.53 goals-against average and .911 save percentage... Was one of three goaltenders this season to win 15 of his first 20 starts with a club this season, reaching 15 wins in his first 18 games with Vancouver...Posted a team shutout, recording 10 saves before suffering an injury early in the second period, Feb. 22 at NYI...Stopped 30 shots and both shootout attempts to defeat the Rangers, Feb. 19; the win was his 52nd career shootout win, most among active goaltenders... Made 21 saves in his 600th career game, Feb. 13 vs BOS; with his 26th win of the season, Miller tied his win total from last season...Turned aside all 31 shots to earn a 5-0 win over PIT, Feb. 7; with his sixth shutout of the season, he equaled his career high set in 2011.12 (61 GP) and tied for fifth among active goaltenders (35)...Made 28 saves to record his second shutout in as many days, Jan. 16 at CAR; the previous night, he made 30 saves to blank the Flyers 4-0; he became the first Canuck goaltender to record shutouts in consecutive days since Ken Lockett on Apr. 1-2, 1975; he is also the first goaltender in franchise history to record road shutouts in two consecutive days...Stopped all 31 shots to record his third shutout of the season and 15th win of the season, Nov. 28 at CBJ; combined with the 2-0 win Nov. 25 vs NJD, Miller posted back-to-back shutouts for the first time since Feb. 29 - Mar. 1/12 as a member of the Buffalo Sabres... With a win he became the first goaltender in Canucks franchise history to win 10 of his first 11 starts with the team, Nov. 23 vs CHI...Stopped 34 shots to pick up his 10th win in just his 11th start of the season, becoming the fastest goaltender in Canucks history to reach 10 wins, Nov. 6 at SJ...Recorded his 300th career win and 30th goaltender in NHL history to reach this milestone, Oct. 28 vs CAR... Stopped all 27 shots faced to record his first shutout as a Canuck, Oct. 17 at EDM... Made 23 saves to pick up his first win in a Canucks uniform.

#### CAREER HIGHLIGHTS

As a member of the St. Louis Blues, logged a career-high 100 minutes in Game 1 of the WCQ, Apr. 17 vs CHI...Allowed just one goal on 25 shots, his 12th career playoff game allowing one goal or less, Apr. 21 vs CHI...His six wins for the United States rank him second in the nation's Olympic history behind Jack McCartan (7)...As a member of the Buffalo Sabres, became the third goaltender in franchise history to post two shutouts in one series, joining Bob Sauve (1983 vs MTL) and Dominik Hasek (1994 vs NJ); also joined the same duo as the only players to record two shutouts in one playoff year: Sauve (1980, 1983); Hasek (1994, 1999)...Went 2-4 with 2.34 GAA and career-best .926 SV% during the 2010 Playoffs...Led Team USA to a silver medal at the 2010 Winter Olympics; named tournament MVP, Olympic All-Star and Best Goalie by tournament directorate...Posted a 9-7 record with 2.22 GAA and .922 save percentage while starting all 16 games for the Sabres during the 2007 Playoffs...Now ranks second on franchise's all-time list in playoff wins (20), goalie games (34), and goalie minutes (2,152)...Posted a 4-1 record, 2.21 GAA and .918 SV% in five games vs NYI...Went 4-2 vs NYR...Made a playoff career-high 44 saves in Game 3 vs NYR Apr. 29...Finished with a record of 11-7, 2.56 GAA and .908 SV% in 18 games during the 2006 Playoffs...Earned first career playoff shutout by making 24 saves in 3-0 win vs PHI Apr. 30...Appeared in four games for Team USA at 2003 World Championships...Made 64 saves and posted 2.49 GAA...Recorded wins over Slovenia and Belarus...Led all goaltenders with .949 save percentage and was second with 1.76 GAA at 2002 World Championships.

REGULAR SEASON											PLAYOFFS								
SEASON	TEAM	LEA	GPI	W	L	T/OT	MIN	GA	SO	GAA	SV%	GPI	W	L	MIN	GA	SO	GAA	SV%
1997.98	Soo	NAHL	37	21	14	0	2,113	82	3	2.33	-	-	-	-	-	-	-	-	-
1998.99	Soo	NAHL	47	31	14	1	2,711	104	8	2.3	-	-	-	-	-	-	-	-	-
1999.00	Michigan	NCAA	26	16	5	3	1,525	39	8	1.53	-	-	-	-	-	-	-	-	-
2001.02	Michigan	NCAA	40	26	9	5	2,411	71	8	1.77	-	-	-	-	-	-	-	-	-
2002.03	Buffalo	NHL	15	6	8	1	912	40	1	2.63	.902	-	-	-	-	-	-	-	-
	Rochester	AHL	47	23	18	5	2,817	110	2	2.34	.920	3	1	2	190	13	0	4.11	.856
2003.04	Buffalo	NHL	3	0	3	0	178	15	0	5.06	.795	-	-	-	-	-	-	-	-
	Rochester	AHL	60	27	25	7	3,579	132	5	2.21	.925	14	7	7	857	26	2	1.82	.934
2004.05	Rochester	AHL	63	41	17	4	3,741	153	8	2.45	.922	9	5	4	547	24	0	2.63	.909
2005.06	Buffalo	NHL	48	30	14	3	2,862	124	1	2.6	.914	18	11	7	1123	48	1	2.56	.908
	Rochester	AHL	2	1	1	0	120	5	0	2.5	-	-	-	-	-	-	-	-	-
2006.07	Buffalo	NHL	63	40	16	6	3,692	168	2	2.73	.911	16	9	7	1029	38	0	2.22	.922
2007.08	Buffalo	NHL	76	36	27	10	4,474	197	3	2.64	.906	-	-	-	-	-	-	-	-
2008.09	Buffalo	NHL	59	34	18	6	3,443	145	5	2.53	.918	-	-	-	-	-	-	-	-
2009.10	Buffalo	NHL	69	41	18	8	4,047	150	5	2.22	.929	6	2	4	384	15	0	2.34	.926
2010.11	Buffalo	NHL	66	34	22	8	3,829	165	5	2.59	.916	7	3	4	410	20	2	2.93	.917
2011.12	Buffalo	NHL	61	31	21	7	3,536	150	6	2.55	.916	-	-	-	-	-	-	-	-
2012.13	Buffalo	NHL	40	17	17	5	2,302	108	0	2.81	.915	-	-	-	-	-	-	-	-
2013.14	Buffalo	NHL	40	15	22	3	2,384	108	0	2.72	.923	-	-	-	-	-	-	-	-
2013.14	St. Louis	NHL	19	10	8	1	1,117	46	1	2.47	.903	6	2	4	422	19	0	2.7	.897
2014.15	Vancouver	NHL	45	29	15	1	2,542	107	6	2.53	.911								
VANCOU	/ER TOTALS		45	29	15	1	2,542	107	6	2.53	.911	-	-	-	-	-	-	-	-
NHL TOTA	<b>NLS</b>		604	323	209	61	35,319			2.59	.915	53	27	26	3,368	140	3	2.49	.915



DATE	OPP	MILLE	R #30		DATE	OPP	MILLE	R #30		DATE	OPP	MILLE	R #30	
Oct. 8	@ CGY	2/25	W	60:00	Dec. 9	@ MTL	2/24	L	59:11	Feb. 19	@ NYR	4/34	W	64:08
Oct. 11	vs EDM	4/29	W	64:36	Dec. 13	vs NYR	5/23	L	59:56	Feb. 20	@ NJ	DND		
Oct. 17	@ EDM	0/28	W	60:00	Dec. 17	vs DAL	DND			Feb. 22	@ NYI	0/10	W	20:58
Oct. 18	vs TB	DND			Dec. 20	vs CGY	2/28	W	60:18	Feb. 24	@ BOS	ÍŇJ		
Oct. 21	@ DAL	5/13	L	21:17	Dec. 22	vs ARI	1/39	W	59:51	Feb. 26	@ BUF	INJ		
Oct. 23	@ STL	1/32	W	60:00	Dec. 28	@ ANA	2/31	0	62:42	Mar. 1	vs STL	INJ		
Oct. 24	@ COL	DND			Dec. 30	@ SJ	1/32	W	60:00	Mar. 3	vs SJ	INJ		
Oct. 26	vs WSH	2/22	W	60:00	Jan. 1	vs LA	3/40	L	58:58	Mar. 5	@ ARI	INJ		
Oct. 28	vs CAR	1/30	W	60:00	Jan. 3	vs DET	1/30	W	59:51	Mar. 7	@ SJ	INJ		
Oct.30	vs MTL	2/25	W	62:45	Jan. 6	vs NYI	DND			Mar. 9	vs ANA	INJ		
Nov. 1	@ EDM	2/27	W	60:00	Jan. 8	vs FLA	3/30	L	58:23	Mar. 12	vs LA	INJ		
Nov.2	vs NSH	DND			Jan. 10	vs CGY	DND			Mar. 14	vs TOR	INJ		
Nov. 4	@ COL	2/22	W	59:54	Jan. 13	@ NSH	DND			Mar. 17	vs PHI	INJ		
Nov. 6	@ SJ	2/36	W	60:00	Jan. 15	@ PHI	0/30	W	60:00	Mar. 19	vs CBJ	INJ		
Nov. 8	@ LA	4/22	L	40:00	Jan. 16	@ CAR	0/28	W	59:48	Mar. 21	@ LA	INJ		
Nov. 9	@ ANA	DND			Jan. 19	@ FLA	1/24	W	60:00	Mar. 22	@ ARI	INJ		
Nov. 11	vs OTT	3/24	W	64:05	Jan. 20		3/25	L	57:56	Mar. 24	vs WPG	INJ		
Nov. 14	vs ARI	5/23	L	59:59	Jan. 27	vs ANA	3/23	L	57:19	Mar. 26	vs COL	INJ		
Nov. 19	@ EDM	4/32	W	60:00	Jan. 30	vs BUF	2/22	W	60:00	Mar. 28	vs DAL	INJ		
Nov. 20	vs ANA	DND			Feb. 1	vs MIN	3/19	L	57:19	Mar. 30	@ STL	INJ		
Nov. 23	vs CHI	1/25	W	60:00	Feb. 3	vs WPG	DND			Mar. 31	@ NSH	INJ		
Nov. 25	vs NJ	0/20	W	60:00	Feb. 5	vs SJ	5/38	L	60:00	Apr. 2	@ CHI	INJ		
Nov. 28	@ CBJ	0/31	W	60:00	Feb. 7	vs PIT	0/31	W	60:00	Apr. 4	@ WPG	INJ		
Nov. 30	@ DET	4/29	L	57:51	Feb. 9	@ MIN	5/18	L	27:59	Apr. 6	vs LA	INJ		
Dec. 2	@ WSH	3/25	W	60:00	Feb. 11	@ CHI	DND			Apr. 9	vs ARI	DND		
Dec. 4	@ PIT	DND			Feb. 13	vs BOS	2/23	W	60:00	Apr. 11	vs EDM	5/28	W	62:29
Dec. 6	@ TOR	4/14	L	25:39	Feb. 14	@ CGY	3/34	L	58:19					
Dec. 7	@ 0TT	DND			Feb. 16	vs MIN	DND							



#### CENTRE SHOOTS LEFT 5'11" 195 LBS BELLEVILLE, ON FEB. 4, 1985

### BRAD Richardson

#15

2014.15 HIGHLIGHTS	
MOST GOALS IN A GAME	2
Twice – Latest Dec. 4/14 at PIT	
MOST ASSISTS IN A GAME	2
Oct. 8/14 at CGY	
MOST POINTS IN A GAME	3
Dec. 4/14 at PIT: 2-1-3	
HAT TRICKS	0
GAME-WINNING GDALS	1
Dec. 4/14 at PIT	
POWER PLAY GOALS	0
SHORTHANDED GOALS	1
Dec. 4/14 at PIT	
OVERTIME POINTS	0-0-0
SHOOTOUT RECORD	0/0
0 GDG	
PENALTY SHOT RECORD	0/0



#### 2014.15 SEASON IN REVIEW

Completed his tenth NHL season and second with the Canucks, recording 21 points (8-13-21) in 45 games...Collected assists in consecutive games, Mar. 14 vs TOR and Mar. 17 vs PHI...Played his 500th career NHL game, Jan. 1 vs LA...Established a three game scoring streak (3-2-5), tying a career high point streak, Dec. 4-7...Tied a career high for most points in a game (2-1-3), Dec. 4 at PIT...Notched his first goal of the season, Oct. 28 vs CAR...Recorded an assist and a season-high six shots, Oct. 21 at DAL...Collected two points (0-2-2) in the season opener, Oct. 8 at CGY.

#### CAREER HIGHLIGHTS

Has appeared in 45 NHL playoff games, recording 10 points (5-5-10)...Notched one point (0-1-1) and 17 hits in 11 games during the 2013 playoffs with the LA Kings...In 13 games during the 2012 playoffs, he recorded 14 hits and one goal en route to a Stanley Cup Championship...Tied for the club lead in points and led the Kings in shots (17) during the 2011 playoffs...Appeared in six games in the 2010 playoffs, collecting two points (1-1-2)...Notched his first playoff goal and point as a King, Apr. 19/10 vs VAN...Made his NHL playoff debut in 2005 with the Colorado Avalanche, playing nine games and scoring one goal...Notched his first career playoff goal and point, Apr. 28/06 vs DAL.

			REG	ULA	R SE	ASOI	١	PL/	<b>YOF</b>	FS	
SEASON	CLUB	LEA	GP	G	A	PTS	PIM	GP	G	A	PTS
2000.01	Wellington	OPJHL	1	0	0	0	0				
2001.02	Owen	OHL	58	12	21	33	20	-	-	-	-
2002.03	Owen	OHL	67	27	40	67	54	4	1	1	2
2003.04	Owen	OHL	15	7	9	16	4	-	-	-	-
2004.05	Owen	OHL	68	41	56	97	60	8	6	4	10
2005.06	Colorado	NHL	41	3	10	13	12	9	1	0	1
	Lowell	AHL	29	4	13	17	20	-	-	-	-
2006.07	Colorado	NHL	73	14	8	22	28	-	-	-	-
	Albany	AHL	3	0	1	1	2	-	-	-	-
2007.08	Colorado	NHL	22	2	3	5	8	-	-	-	-
	Lake Erie	AHL	38	14	26	40	18	-	-	-	-
2008.09	Los Angeles	NHL	31	0	5	5	11	-	-	-	-
	Manchester	AHL	3	1	2	3	0	-	-	-	-
2009.10	Los Angeles	NHL	81	11	16	27	37	6	1	1	2
2010.11	Los Angeles	NHL	68	7	12	19	47	6	2	3	5
2011.12	Los Angeles	NHL	59	5	3	8	30	13	1	0	1
2012.13	Los Angeles	NHL	16	1	5	6	10	11	0	1	1
2013.14	Vancouver	NHL	73	11	12	23	39	-	-	-	-
2014.15	Vancouver	NHL	45	8	13	21	34				
VANCOUV	ER TOTALS		118	19	25	44	73	-	-	-	-
NHL TOTAI	S		509	62	87	149	256	45	5	5	10



PIM

10 -8 6 -------

-

-14

DATE	OPP	RICHARDSON #15		DATE	DATE OPP		RICHARDSON #15			OPP	RICHARDSON #15			
Oct. 8	@ CGY	0-2	3/2	13:43	Dec. 9	@ MTL	0-0	2/-1	15:36	Feb. 19	@ NYR	INJ		
Oct. 11	vs EDM	0-0	2/-2	13:03	Dec. 13	vs NYR	0-0	1/0	13:07	Feb. 20	@ NJ	INĴ		
Oct. 17	@ EDM	0-0	4/0	16:02	Dec. 17	vs DAL	0-0	0/-2	12:07	Feb. 22	@ NYI	INJ		
Oct. 18	vs TB	0-0	1/0	14:22	Dec. 20	vs CGY	0-0	0/1	15:08	Feb. 24	@ BOS	INJ		
Oct. 21	@ DAL	0-1	6/0	15:03	Dec. 22	vs ARI	1-1	1/1	15:09	Feb. 26	@ BUF	INJ		
Oct. 23	@ STL	0-0	1/0	15:52	Dec. 28	@ ANA	0-0	2/0	15:17	Mar. 1	vs STL	INJ		
Oct. 24	@ COL	0-0	1/-2	14:03	Dec. 30	@ SJ	0-1	0/1	13:18	Mar. 3	vs SJ	INJ		
Oct. 26	vs WSH	0-0	0/0	13:04	Jan. 1	vs LA	0-0	2/0	13:26	Mar. 5	@ ARI	INJ		
Oct. 28	vs CAR	2-0	4/2	12:43	Jan. 3	vs DET	0-0	0/0	14:08	Mar. 7	@ SJ	INJ		
Oct. 30	vs MTL	1-0	1/0	15:15	Jan. 6	vs NYI	0-1	1/1	07:25	Mar. 9	vs ANA	INJ		
Nov. 1	@ EDM	0-0	1/-1	15:09	Jan. 8	vs FLA	0-0	0/0	14:25	Mar. 12	vs LA	INJ		
Nov. 2	vs NSH	0-0	1/-1	17:59	Jan. 10	vs CGY	0-0	3/0	15:45	Mar. 14	vs TOR	0-1	2/1	14:08
Nov. 4	@ COL	0-0	0/-1	12:58	Jan. 13	@ NSH	0-0	1/-1	13:53	Mar. 17	vs PHI	0-1	1/1	14:19
Nov. 6	@ SJ	0-0	0/-1	17:08	Jan. 15	@ PHI	0-0	1/0	16:50	Mar. 19		INJ		
Nov. 8	@ LA	0-0	1/-1	14:23	Jan. 16	@ CAR	0-0	1/2	11:00	Mar. 21	@ LA	INJ		
Nov. 9	@ ANA	0-0	1/0	17:12	Jan. 19	@ FLA	INJ			Mar. 22		INJ		
Nov. 11	vs OTT	0-1	2/-1	17:14	Jan. 20	@ TB	INJ			Mar. 24		INJ		
Nov. 14	vs ARI	0-0	2/-1	15:44	Jan. 27	vs ANA	INJ			Mar. 26	vs COL	INJ		
Nov. 19	@ EDM	0-0	1/0	17:09	Jan. 30	vs BUF	INJ			Mar. 28		INJ		
Nov. 20	vs ANA	0-0	1/-2	17:03	Feb. 1	vs MIN	INJ			Mar. 30		INJ		
Nov. 23	vs CHI	0-0	2/0	11:19	Feb. 3	vs WPG	INJ			Mar. 31	@ NSH	INJ		
Nov. 25	vs NJ	0-0	0/1	13:40	Feb. 5	vs SJ	INJ			Apr. 2	@ CHI	INJ		
Nov. 28	@ CBJ	1-1	1/2	14:03	Feb. 7	vs PIT	INJ			Apr. 4	@ WPG	INJ		
Nov. 30	@ DET	0-1	3/1	14:03	Feb. 9	@ MIN	INJ			Apr. 6	vs LA	INJ		
Dec. 2	@ WSH	0-0	1/-1	14:02	Feb. 11	@ CHI	INJ			Apr. 9	vs ARI	INJ		
Dec. 4	@ PIT	2-1(W)	5/3	15:30	Feb. 13	vs BOS	INJ			Apr. 11	vs EDM	INJ		
Dec. 6	@ TOR	0-1	2/0	13:16	Feb. 14	@ CGY	INJ							
Dec. 7	@ OTT	1-0	1/-1	15:10	Feb. 16	vs MIN	INJ							



#### DEFENCE SHOOTS LEFT 6'2" 209 LBS OZIERI, ITALY JAN. 30, 1990

LU	CA
SB	ISA

#5

2014.15 HIGHLIGHTS	
MOST GOALS IN A GAME	1
Three times – Latest Feb. 3/15 vs WPG	
MOST ASSISTS IN A GAME	2
Feb. 11/15 at CHI	
MOST POINTS IN A GAME	2
Feb. 11/15 at CHI: 0-2-2	
HAT TRICKS	0
GAME-WINNING GDALS	2
Latest Feb. 3/15 vs WPG	
POWER PLAY GOALS	0
SHORTHANDED GOALS	0
OVERTIME POINTS	1-1-2
SHOOTOUT RECORD	0/0
0 GDG	
PENALTY SHOT RECORD	0/0




#### 2014.15 SEASON IN REVIEW

Completed his seventh NHL season and first with the Canucks, collecting 11 points (3-8-11) in 76 games...Averaged 18:46 ice time per game...Ranked t-1st amongst Canucks defencemen in game-winning goals (2)...Ranked 1st amongst Canucks defencemen in game played (76), second in hits (151) and second in blocked shots (128)...Signed a three-year extension, Apr. 8...Tied a season-high four shots, Apr. 6 vs LA...Logged a season-high (and team game-high) 25:56 TOI, Mar. 1 vs STL... Registered his first multi-point game (0-2-2), Feb. 11 at CHL...Finished the game with an assist and a season-high +4 rating, Nov. 28 at CBJ...Recorded his first point as a Canuck, a game-winning goal, Oct. 26 vs WSH...Appeared in his first game as a Canuck, Oct. 8 at CGY.

#### CAREER HIGHLIGHTS

Appeared in 14 career NHL playoff games, collecting two points (0-2-2) over the span of four postseason runs with Anaheim and Philadelphia...Recorded one point (0-1-1) and five penalty minutes in two games during Anaheim's 2014 playoffs...Played in five postseason games for Anaheim with four penalty minutes during the 2013 playoffs...Registered one assist in seven games at the 2012 World Championships as a member of Team Switzerland...Appeared on the international stage for Switzerland at the 2011 World Championships, recording one assist...Collected one assist (0-1-1) and eight penalty minutes during six games in the 2011 playoffs with Anaheim...Made his NHL playoff debut in 2009, playing in one game with Philadelphia...Played in 43 WHL playoff games, collecting 22 points (7-15-22) over the span of three postseasons with the Lethbridge Hurricanes and the Portland Winter Hawks...In the 2010 WHL playoffs with Portland, collected four points (2-2-4) and 26 penalty minutes in 13 games...Also represented Switzerland on the international stage at both the Olympic Winter Games (5 GP) and World Junior Championships (3 GP) in the 2010 season...In the 2009 playoffs with Lethbridge, collected two goals and one assist (2-1-3) in 11 games...In his first WHL playoff appearance with Lethbridge in 2008, collected 15 points in 19 games (3-12-15) including two power play goals...Appeared in the Western Hockey League Championships against Spokane, who would later go on to win the 2008 Memorial Cup Championship...Represented Switzerland at the World Junior Championships in the 2008 season, playing in six games.

			REG	IULA	R SE	ASOI	N	PLA	<b>YOF</b>	FS		
SEASON	CLUB	LEA	GP	G	A	PTS	PIM	GP	G	A	PTS	PIM
2006.07	Zug	Swiss-A	7	0	0	0	0	-	-	-	-	-
2007.08	Lethbridge	WHL	62	6	27	33	63	19	3	12	15	17
2008.09	Philadelphia	NHL	39	0	7	7	36	1	0	0	0	2
	Philadelphia	AHL	2	1	1	2	2	-	-	-	-	-
	Lethbridge	WHL	18	4	11	15	19	11	2	1	3	12
2009.10	Anaheim	NHL	8	0	0	0	6	-	-	-	-	-
	Lethbridge	WHL	17	1	12	13	18	-	-	-	-	-
	Portland	WHL	12	3	2	5	11	13	2	2	4	26
2010.11	Anaheim	NHL	68	2	9	11	43	6	0	1	1	8
	Syracuse	AHL	8	2	7	9	4	-	-	-	-	-
2011.12	Ánaheim	NHL	80	5	19	24	66	-	-	-	-	-
2012.13	Anaheim	NHL	41	1	7	8	23	5	0	0	0	4
	Lugano	Swiss-A	30	5	7	12	14	-	-	-	-	-
2013.14	Anaheim	NHL	30	1	5	6	43	2	0	1	1	5
	Norfolk	AHL	4	0	2	2	0	-	-	-	-	-
2014.15	Vancouver	NHL	76	3	8	11	46					
VANCOUV	ER TOTALS		76	3	8	11	46	-	-	-	-	-
NHL TOTAL	LS		342	12	55	67	263	14	0	2	2	19

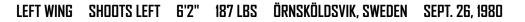


DATE	OPP	SBISA (	#5		DATE	OPP	SBISA #	5		DATE	OPP	SBISA	#5	
Oct. 8	@ CGY	0-0	1/0	18:34	Dec. 9	@ MTL	0-0	0/-1	19:18	Feb. 19	@ NYR	0-0	0/1	25:39
Oct. 11	vs EDM	0-0	1/-1	17:22	Dec. 13	vs NYR	0-0	0/-4	17:21	Feb. 20	@ NJ	0-0	0/0	20:28
Oct. 17	@ EDM	0-0	0/1	20:57	Dec. 17	vs DAL	0-0	1/0	13:45	Feb. 22	@ NYI	0-0	1/1	18:45
Oct. 18	vs TB	0-0	0/1	14:58	Dec. 20	vs CGY	0-0	0/-1	15:06	Feb. 24	@ BOS	0-0	2/0	23:16
Oct. 21	@ DAL	0-0	1/1	16:17	Dec. 22	vs ARI	0-0	0/1	20:20	Feb. 26	@ BUF	0-0	1/-1	20:49
Oct. 23	@ STL	0-0	1/0	17:08	Dec. 28	@ ANA	0-0	2/0	19:26	Mar. 1	vs STL	0-0	2/-2	25:56
Oct. 24	@ COL	0-0	1/-5	16:20	Dec. 30	@ SJ	0-0	2/0	16:43	Mar. 3	vs SJ	0-0	1/-3	18:45
Oct. 26	vs WSH	1-0(W)	2/0	15:08	Jan. 1	vs LA	0-0	0/0	17:29	Mar. 5	@ ARI	0-1	2/1	19:08
Oct. 28	vs CAR	0-1	0/2	14:55	Jan. 3	vs DET	0-0	0/0	15:00	Mar. 7	@ SJ	0-0	2/2	22:26
Oct. 30	vs MTL	0-0	0/0	15:18	Jan. 6	vs NYI	0-0	0/-1	18:42	Mar. 9	vs ANA	0-0	1/1	21:14
Nov. 1	@ EDM	1-0	1/0	14:53	Jan. 8	vs FLA	0-0	3/0	15:52	Mar. 12	vs LA	0-0	0/-1	18:40
Nov. 2	vs NSH	0-0	1/0	18:08	Jan. 10	vs CGY	0-0	1/0	17:27	Mar. 14	vs TOR	0-0	2/1	18:27
Nov. 2	@ COL	INJ	1/ 0	10.00	Jan. 13	@ NSH	0-0	1/-2	18:29	Mar. 17	vs PHI	0-1	0/1	17:13
Nov. 6	@ SJ	0-0	0/-1	20:48	Jan. 15 Jan. 15	@ PHI	0-0	1/0	19:28	Mar. 19	vs CBJ	0-0	1/-1	19:10
Nov. 8	@ LA	0-0	0/0	18:18	Jan. 16	@ CAR	DNP	1/0	17.20	Mar. 21	@ LA	0-0	2/1	16:21
Nov. 9	@ ANA	INI	0/0	10.10	Jan. 19	@ FLA	0-0	2/1	17:38	Mar. 22	@ ARI	0-0	0/-1	18:38
Nov. 1	vs OTT	INJ			Jan. 20	@ TB	0-0	0/-2	16:13	Mar. 24	vs WPG	0-0	3/1	17:11
Nov. 14	vs ARI	INJ			Jan. 27	vs ANA	0-0	0/0	18:08	Mar. 26	vs COL	0-0	4/-1	17:10
Nov. 19	@ EDM	INJ			Jan. 30	vs BUF	0-0	2/0	16:30	Mar. 28	vs DAL	0-0	2/-2	19:32
Nov. 19	vs ANA	0-0	1/-1	24:25	Feb. 1	vs MIN	0-0	1/0	13:27	Mar. 30	@ STL	0-0	0/1	20:47
Nov. 20	vs CHI	0-0	3/1	21:35	Feb. 3	vs WPG	1-0 (W)	2/0	15:44	Mar. 31	@ NSH	0-0	0/-1	20.47
Nov. 25	vs NI	0-0	2/1	19:44	Feb. 5	vs vvi o vs SJ	0-0		19:45		@ CHI	0-0	0/-1	19:16
Nov. 23	@ CBI	0-0	0/4	20:55	Feb. 7	vs sj vs PIT	0-0	2/-2 0/2	20:51	Apr. 2	@ WPG	0-0 0-1	1/0	18:51
	@ CBJ @ DET	0-0		18:10	Feb. 7 Feb. 9	@ MIN	0-0		20.51 21:07	Apr. 4		0-1 0-0		18:03
Nov. 30			0/-2					2/2		Apr. 6	vs LA		4/1	
Dec. 2	@ WSH	0-0	1/-2	22:44	Feb. 11	@ CHI	0-2	0/1	21:24	Apr. 9	vs ARI	0-0	2/1	19:27
Dec. 4	@ PIT	0-0	2/2	21:42	Feb. 13	vs BOS	0-0	0/1	19:22	Apr. 11	vs EDM	0-0	0/0	18:52
Dec. 6	@ TOR	0-0	2/-3	17:04	Feb. 14	@ CGY	0-0	1/0	19:49					
Dec. 7	@ 0TT	0-0	2/0	22:46	Feb. 16	vs MIN	0-1	1/0	19:09					



### #22 Daniel Sedin

2014.15 HIGHLIGHTS	
MOST GOALS IN A GAME	2
Twice – Latest Feb. 11/15 at CHI	
MOST ASSISTS IN A GAME	3
Three times – Latest Jan. 3/15 vs DET	
MOST POINTS IN A GAME	3
Four times – Latest Jan. 3/15 vs DET: 0-3-	-3
HAT TRICKS	0
GAME-WINNING GDALS	5
Latest Apr. 9/15 vs ARI	
POWER PLAY GOALS	4
Latest Feb. 7/15 vs PIT	
SHORTHANDED GOALS	0
OVERTIME POINTS	3-2-5
SHOOTOUT RECORD	0/0
0 GDG	
PENALTY SHOT RECORD	0/0





#### 2014.15 SEASON IN REVIEW

Collected 76 points (20-56-76) in 82 games...Ranked t-8th in League scoring, and t-3rd in assists...Finished the season as the second highest scorer in franchise history...Recorded points in three or more consecutive games on seven different occasions this season...Established a four game goal/scoring streak (4-4-8), Apr. 4-11...Collected 8 points (2-6-8) in five consecutive games, Mar. 17-24...Established a six game scoring streak (1-7-8), Feb. 16-26...Moved into sole possession for second most goals in franchise history, Feb. 11 at CHI...Moved into sole possession for most PPG in franchise history (115), Feb. 7 vs PIT...Recorded a three-game scoring streak (3-1-4), Feb. 7-11...Notched a season-high 10 shots, Feb. 1 vs MIN...Established a three-game assist streak (0-5-5), Dec. 30-Jan. 3...Tied Markus Naslund for most PPG in franchise history (114), Dec. 2 at WSH...Played in his 1000th career game, Nov. 23 vs CHI...Led all forwards and skated to a season-high 23:13 TOI, Nov. 11 vs OTT...Was 1-7-8 with assists and points in five consecutive games, Oct. 8-Oct. 21...Surpassed the 500 career assists mark after recording three assists, Oct. 11 vs. EDM...Had a five-game point streak from Oct. 8-21.

#### **CAREER HIGHLIGHTS**

Enters the 2015 playoffs, ranking third in franchise history for playoff points (23-44-67), fifth in goals, third in assists and third in games played (96)...Shares the club record with Alex Burrows for most series-winning goals (2)...Collected three assists in four games in the 2013 playoffs...Returned for Games 4 and 5 of the 2012 playoffs, registering two assists against the LA Kings...Collected 20 points (9-11-20) in 25 playoff games in 2011... Appeared in 12 playoff games in 2010, recording 14 points (5-9-14), which included twogame winning goals...Registered the series-winning goal in the Western Conference Semi-Finals, May 9/11 at NSH...Tied a franchise record for most power play goals in a playoff year (5) and most power play goals in a game (2)...Notched the series-winning goal in the 2010 Western Conference Quarter-Finals, Apr. 25/10 at LA...Tied a club record for most points (3) in a period during a playoff game, Apr. 21/10 at LA...Collected 10 points (4-6-10) in 10 playoff games in 2009...Tied for the team lead in post-season scoring (4-6-10)...Set a career high for most goals (2) in a playoff game, May 11/09 at CHI...Established two, three-game scoring streaks during the 2009 Playoffs (2-2-4, Apr. 15-19/09 and 0-3-3, Apr. 30-May 5/09)...Played in 12 playoff games in 2007, recording five points (2-3-5) and four penalty minutes... Assisted on the OT game-winner in Game 1, ending the longest overtime stretch in Canucks history, Apr. 11/07 vs DAL...Helped lead the Canucks to the Western Conference Semi-Finals in 2003, recording six points (1-5-6) and eight penalty minutes in 14 games...Helped the Canucks advance to the playoffs for the first time in five years during his first season with Vancouver in 2000.01 where he played in all four games and recorded three points (1-2-3)...Played in 41 playoff games in four playoff years for MoDo of the Swedish Elite League, recording 29 points (12-17-29)...Played for Team Sweden at the Winter Olympics in 2014 (silver) 2010 and 2006 (gold)...Played for Team at the World Hockey Championships in 2013 (gold), 2005 (4th), 2001 (bronze), 2000 and 1999 (bronze)...Represented Sweden at the World Junior Hockey Championships in 2000, 1999 and 1998.

	REG	ULA	R SE	ASOI	PLAYOFFS							
SEASON	CLUB	LEA	GP	G	A	PTS	PIM	GP	G	A	PTS	
1997.98	MODO	SEL	45	4	8	12	26	-	-	-	-	
1998.99	MODO	SEL	50	21	21	42	20	13	4	8	12	
1999.00	MODO	SEL	50	19	26	45	28	-	-	-	-	
2000.01	Vancouver	NHL	75	20	14	34	24	4	1	2	3	
2001.02	Vancouver	NHL	79	9	23	32	32	6	0	1	1	
2002.03	Vancouver	NHL	79	14	17	31	34	14	1	5	6	
2003.04	Vancouver	NHL	82	18	36	54	18	7	1	2	3	
2004.05	MODO	SEL	49	13	20	33	40	6	0	3	3	
2005.06	Vancouver	NHL	82	22	49	71	34	-	-	-	-	
2006.07	Vancouver	NHL	81	36	48	84	36	12	2	3	5	
2007.08	Vancouver	NHL	82	29	45	74	50	-	-	-	-	
2008.09	Vancouver	NHL	82	31	51	82	36	10	4	6	10	
2009.10	Vancouver	NHL	63	29	56	85	28	12	5	9	14	
2010.11	Vancouver	NHL	82	41	63	104	32	25	9	11	20	
2011.12	Vancouver	NHL	72	30	37	67	40	2	Ó	2	2	
2012.13	Vancouver	NHL	47	12	28	40	18	4	Õ	3	3	
2013.14	Vancouver	NHL	73	16	31	47	38		-	-	-	
2014.15	Vancouver	NHL	82	20	56	76	18					
VANCOUVI	ER/NHL TOTALS		1,061	327	554	881	438	96	23	44	67	



PIM

DATE	OPP D. SEDIN #22			DATE	OPP D. SEDIN #22				DATE	OPP	D. SEDIN #22			
Oct. 8	@ CGY	0-1	1/1	18:11	Dec. 9	@ MTL	0-0	1/-1	18:13	Feb. 19	@ NYR	0-2	2/0	18:52
Oct. 11	vs EDM	0-3	6/0	22:49	Dec. 13	vs NYR	0-0	4/-2	19:04	Feb. 20	@ NJ	0-2	1/1	18:41
Oct. 17	@ EDM	1-1	1/2	17:51	Dec. 17	vs DAL	0-0	3/-1	18:38	Feb. 22	@ NYI	0-1	4/0	21:23
Oct. 18	vs TB	0-1	2/-2	20:19	Dec. 20	vs CGY	0-2	2/1	19:24	Feb. 24	@ BOS	0-1	2/1	16:14
Oct. 21	@ DAL	0-1	4/1	20:40	Dec. 22	vs ARI	1-1	6/1	18:53	Feb. 26	@ BUF	1-0	4/-1	16:55
Oct. 23	@ STL	0-0	2/0	14:03	Dec. 28	@ ANA	0-0	0/0	15:47	Mar. 1	vs STL	0-0	0/-1	21:20
Oct. 24	@ COL	1-1	6/1	17:50	Dec. 30	@ SJ	0-1	0/1	18:53	Mar. 3	vs SJ	0-2	2/-2	18:42
Oct. 26	vs WSH	0-1	2/0	20:36	Jan. 1	vs LA	0-1	3/-1	18:33	Mar. 5	@ ARI	0-0	0/1	20:25
Oct. 28	vs CAR	0-0	2/-1	17:40	Jan. 3	vs DET	0-3	2/1	18:32	Mar. 7	@ SJ	0-2	5/-1	19:56
Oct.30	vs MTL	1-0(W)	2/-1	19:22	jan. 6	vs NYI	0-0	1/0	19:09	Mar. 9	vs ANA	0-0	2/1	16:25
Nov. 1	@ EDM	0-0	1/0	19:54	Jan. 8	vs FLA	1-0	1/-1	21:54	Mar. 12	vs LA	0-0	5/-2	16:21
Nov.2	vs NSH	0-0	6/0	20:10	Jan. 10	vs CGY	0-0	3/0	18:36	Mar. 14	vs TOR	0-0	5/0	16:16
Nov. 4	@ COL	0-1	4/1	19:50	Jan. 13	@ NSH	0-0	1/0	17:59	Mar. 17	vs PHI	0-2	4/2	16:07
Nov. 6	@ SJ	0-1	1/1	19:23	Jan. 15	@ PHI	0-2	4/0	16:28	Mar. 19	vs CBJ	1-0	5/-1	14:49
Nov. 8	@ LÁ	0-0	2/-2	16:59	Jan. 16	@ CAR	0-0	0/0	15:29	Mar. 21	@ LA	1-0	8/1	18:13
Nov. 9	@ ANA	0-0	3/0	22:03	Jan. 19	@ FLA	0-1	1/0	17:08	Mar. 22	@ ARI	0-2	4/2	18:27
Nov. 11	vs OTT	1-1(W)	6/1	23:13	Jan. 20	@ TB	0-0	4/-4	18:45	Mar. 24	vs WPG	0-2	4/1	18:37
Nov. 14	vs ARI	0-Ò ′	3/0	17:06	Jan. 27	vs ANA	0-0	3/0	19:04	Mar. 26	vs COL	0-0	2/0	16:04
Nov. 19	@ EDM	0-3	2/1	18:14	Jan. 30	vs BUF	0-1	2/1	16:45	Mar. 28	vs DAL	0-1	3/-2	17:26
Nov. 20	vs ANA	0-1	2/1	19:40	Feb. 1	vs MIN	1-0	10/0	19:26	Mar. 30	@ STL	0-1	0/1	16:26
Nov. 23	vs CHI	0-0	2/1	18:36	Feb. 3	vs WPG	0-1	4/0	17:31	Mar. 31	@ NSH	0-0	1/-1	16:00
Nov. 25	vs NJ	0-0	0/0	20:28	Feb. 5	vs SJ	0-0	5/-2	12:39	Apr. 2	@ CHI	0-0	2/-1	18:52
Nov. 28	@ CŚI	0-1	1/1	17:20	Feb. 7	vs PÍT	1-0	6/0	15:57	Apr. 4	@ WPG	1-2	2/2	19:14
Nov. 30	@ DÉT	0-0	4/-1	19:39	Feb. 9	@ MIN	0-1	3/1	18:38	Apr. 6	vs LA	1-0	4/1	21:10
Dec. 2	@ WSH	2-1(W)	2/-1	19:23	Feb. 11	@ CHI	2-0(W)	3/2	16:02	Apr. 9	vs ARI	0-0	2/1	19:27
Dec. 4	@ PIT	0-0	1/0	17:48	Feb. 13	vs BOS	0-0	3/-1	19:04	Apr. 11	vs EDM	1-1	3/0	18:11
Dec. 6	@ TOR	1-0	2/0	19:19	Feb. 14	@ CGY	0-0	3/0	21:13	L			., -	
Dec. 7	@ OTT	0-1	0/2	18:01	Feb. 16	vs MIN	0-1	3/1	16:47					



### #33 Henrik Sedin

**2014.15 HIGHLIGHTS** MOST GOALS IN A GAME

Three times - Latest Mar. 3/15 vs SJ

MOST ASSISTS IN A GAME Five times – Latest Apr. 11/15 vs EDM

MDST PDINTS IN A GAME Twice – Latest Mar. 24/15 vs WPG: 1-2-3

GAME-WINNING GDALS

POWER PLAY GOALS Latest Apr. 4/15 at WPG

SHORTHANDED GOALS

**OVERTIME POINTS** 

SHOOTOUT RECORD

PENALTY SHOT RECORD

0 GDG

HAT TRICKS

### 2 2 3 0 0 5 Π 0-5-5 0/0 0/0


#### 2014.15 SEASON IN REVIEW

Collected 73 points (18-55-73) in 82 games...Ranked t-10th in League scoring and fifth in assists...Ranked third in the League in shooting percentage (17.8%)...Finished the season as the Canucks leading scorer in franchise history (211-704-915)... Recorded points in three or more consecutive games on 10 different occasions this season...Collected his 700th career assist and 51st of the season, marking the eighth time in his career that he has recorded 50 or more assists in a season, Apr. 6 vs LA...Established a three game scoring/assist streak (1-4-5), Apr. 4-9...Collected five points (2-3-5) in three straight games, Mar. 22-26... Registered his 900th career point, Mar. 3 vs SJ... Named NHL's Second Star for the week ending Feb. 22... Notched a season-high 6 and tied a season-high with 2 goals, Feb. 19 at NYR... Posted an eight-game scoring streak (6-7-13), Feb. 16-Mar. 3...Established a three game assist streak (0-4-4), Feb. 7-11...Registered four assists in three consecutive games, Jan. 30-Feb. 3... Led all forwards and skated to a season-high 23:25 TOI, Jan. 8 vs FLA...Scored his 200th NHL goal, Jan. 3 vs DET...Collected five points (2-3-5) in three straight games, Dec. 30-Jan. 3...Recorded a three-game assist streak (0-4-4), Nov. 19-23...Established a three-game scoring streak (1-2-3), Nov. 2-6...Posted a 6-game point streak (2-4-4), Oct. 21-30...Collected five points (2-3-5) in three straight games to open the season, Oct. 8-17.

#### CAREER HIGHLIGHTS

Has recorded 74 points (22-52-74) in 99 NHL playoff games, all with Vancouver... Enters the 2015 playoffs ranking second in franchise playoff scoring (22-52-74), sixth in goals, second in assists and second in games played (99)...Collected three assists in four games with Vancouver in 2013...Led the Canucks in scoring with five points (2-3-5) in five playoff games against the LA Kings in the 2012 playoffs...Led the Canucks in scoring and ranked second in the League with 22 points (3-19-22) in 25 games played in 2011...Set a franchise record in 2011 for most points (12) and assists (11) in a series (Western Conference Final against San Jose)...Established a club record for longest assist streak in a playoff year at six games (1-12-13), May 9-24/11... Set a franchise record for most assists (4) and tied for most points (4) in a playoff game, May 22/11 vs SJ...Established a club record for most assists in a period (3, 2nd), May 22/11 vs SJ...Collected 14 points (3-11-14) in 12 playoff games in 2010, including one game-winning goal, Apr. 21/10 at LA...Notched 10 points in 10 games during the 2009 playoffs, ranking tied for first on the team for scoring in the 2009 Playoffs...Ended the longest playoff game in franchise history with a quadruple overtime goal in Game 1 of the first round in 2007...Won gold with Team Sweden at the 2006 Winter Olympic Games...Helped the Canucks advance to the playoffs for the first time in five years in first season as a Canuck in 2000.01...Recorded seven goals and 17 assists (7-17-24) in 33 career playoff games in the Swedish Elite League...Played for Team Sweden at the 2000 and 2001 World Hockey Championships...Was named Co-MVP of the SEL in 1998.99, sharing the award with his brother, Daniel...Represented Sweden at the World Junior Hockey Championships in 1997.98, 1998.99 and 1999.00.

			REG	ULA	R SE	ASOI	PL/	PLAYOFFS				
SEASON	CLUB	LEA	GP	G	A	PTS	PIM	GP	G	A	PTS	PIM
1997.98	MODO	SEL	39	1	4	5	8	-	-	-	-	-
1998.99	MODO	SEL	49	12	22	34	32	13	2	8	10	6
1999.00	MODO	SEL	50	9	38	47	22	-	-	-	-	-
2000.01	Vancouver	NHL	82	9	20	29	38	4	0	4	4	0
2001.02	Vancouver	NHL	82	16	20	36	36	6	3	0	3	Ó
2002.03	Vancouver	NHL	78	8	31	39	38	14	3	2	5	8
2003.04	Vancouver	NHL	76	11	31	42	32	7	2	2	4	2
2004.05	MODO	SEL	44	14	22	36	50	6	1	3	4	6
2005.06	Vancouver	NHL	82	18	57	75	56	-	-	-	-	-
2006.07	Vancouver	NHL	82	10	71	81	66	12	2	2	4	14
2007.08	Vancouver	NHL	82	15	61	76	56	-	-	-	-	
2008.09	Vancouver	NHL	82	22	60	82	48	10	4	6	10	2
2009.10	Vancouver	NHL	82	29	83	112	48	12	3	11	14	6
2010.11	Vancouver	NHL	82	19	75	94	40	25	3	19	22	16
2011.12	Vancouver	NHL	82	14	67	81	52	5	2	3	5	4
2012.13	Vancouver	NHL	48	11	34	45	24	4	ō	3	3	4
2013.14	Vancouver	NHL	70	11	39	50	42		-	-	-	
2014.15	Vancouver	NHL	82	18	55	73	22					
		NIL .										
VANCOUVI	ER/NHL TOTALS		1,092	211	704	915	598	99	22	52	74	56



DATE OPP H. SEDIN #33 DATE OPP H. SEDIN #33 DATE OPP H.	H. SEDIN #33		
Oct. 8 @ CGY 1-1 1/2 19:42 Dec. 9 @ MTL 0-0 0/-1 17:13 Feb. 19 @ NYR 2-	2-0 6/0 19:42		
	0-2 2/1 18:40		
	0-2 0/0 20:27		
Oct. 18 vs TB 0-0 1/-2 19:54 Dec. 20 vs CGY 0-1 0/1 18:57 Feb. 24 @ BOS 0-	)-1 1/1 16:58		
Oct. 21 @ DAL 0-1 1/1 20:03 Dec. 22 vs ARI 0-2 1/2 18:11 Feb. 26 @ BUF 0-			
Oct. 23 @ STL 0-1 1/0 14:40 Dec. 28 @ ANA 0-0 1/0 16:11 Mar. 1 vs STL 1-(	-0 4/0 21:34		
Oct. 24 @ COL 1-0 1/1 18:01 Dec. 30 @ SJ 0-1 0/1 19:25 Mar. 3 vs SJ 2-1	2-0 4/-3 20:03		
Oct. 26 vs WSH 1-0 3/0 21:24 Jan. 1 vs LA 0-1 0/0 19:30 Mar. 5 @ ARI 0-	)-0 0/2 21:41		
Oct. 28 vs CAR 0-1 1/-1 17:53 Jan. 3 vs DET 2-1 3/1 18:58 Mar. 7 @ SJ 0-	0-1 0/-1 19:53		
Oct.30 vs MTL 0-1 0/-1 19:09 jan. 6 vs NYI 0-0 1/0 19:20 Mar. 9 vs ANA 0-	0-0 0/1 17:28		
Nov. 1 @ EDM 0-0 2/0 20:43 Jan. 8 vs FLA 0-1 2/0 23:25 Mar. 12 vs LA 0-	D-0 1/-3 16:42		
Nov.2 vs NSH 0-1 0/0 19:43 Jan. 10 vs CGY 0-0 1/0 19:41 Mar. 14 vs TOR 0-	0-0 2/0 15:26		
Nov. 4 @ COL 1-0 1/1 21:05 Jan. 13 @ NSH 0-0 0/1 16:37 Mar. 17 vs PHI 0-	0-0 2/2 16:08		
Nov. 6 @ SJ 0-1 0/1 20:30 Jan. 15 @ PHI 1-1 1/0 15:58 Mar. 19 vs CBJ 0-	)-1 4/-1 17:14		
Nov. 8 @ LA 0-0 0/-2 17:20 Jan. 16 @ CAR 0-0 0/0 17:12 Mar. 21 @ LA 0-	)-0 3/1 18:41		
Nov. 9 @ ANA 0-0 1/0 21:28 Jan. 19 @ FLA 0-1 2/0 16:43 Mar. 22 @ ARI 1-0	-0 3/1 18:56		
Nov. 11 vs OTT 0-2 2/1 20:26 Jan. 20 @ TB 0-0 2/-3 21:18 Mar. 24 vs WPG 1-2	-2 1/2 18:34		
Nov. 14 vs ARI 0-0 1/0 18:39 Jan. 27 vs ANA 0-0 1/0 19:39 Mar. 26 vs COL 0-	0-1 0/0 17:24		
Nov. 19 @ EDM 0-2 0/1 17:22 Jan. 30 vs BUF 0-2 1/1 16:59 Mar. 28 vs DAL 0-	0-0 0/-2 17:40		
	D-0 2/1 17:16		
Nov. 23 vs CHI 0-1 1/2 16:48 Feb. 3 vs WPG 0-1 0/0 18:34 Mar. 31 @ NSH 0-	0-0 3/-1 18:28		
	D-0 1/-1 18:16		
Nov. 28 @ CBJ 1-0 1/1 17:26 Feb. 7 vs PIT 0-1 1/0 16:11 Apr. 4 @ WPG 1-1			
Nov. 30 @ DET 0-0 1/-2 18:25 Feb. 9 @ MIN 0-1 1/1 18:30 Apr. 6 vs LA 0-			
	0-2 0/1 13:55		
	0-2 0/-1 17:38		
Dec. 6 @ TOR 0-1 2/0 18:54 Feb. 14 @ CGY 0-0 1/0 18:35			
Dec. 7 @ OTT 0-1 0/2 19:21 Feb. 16 vs MIN 1-1 2/2 19:12			



#### DEFENCE SHOOTS LEFT 6'2" 208 LBS ST. ALBERT, AB JUL. 20, 1989

# RYΔN

#18

STANTON		<			Restor	2
2014.15 HIGHLIGHTS			M			
MOST GOALS IN A GAME		60			15	
Three times – Latest Feb. 24/15 at BOS					And -	
MOST ASSISTS IN A GAME				1 2 2	and the second	
Eight times – Latest Mar. 1/15 vs STL						
MOST POINTS IN A GAME	1				1	
Eleven times – Latest Mar. 1/15 vs STL: (	-1-1		VANA			
HAT TRICKS	R	eeba	VANC	7/120	V	-
GAME-WINNING GDALS			-A	ip.		-
POWER PLAY GOALS			C		-	-
SHORTHANDED GOALS				5 +	2	
OVERTIME POINTS	0-0-0	1	1			
SHODTOUT RECORD	0/0		11		17	
0 GDG			Pa	A Real		
PENALTY SHOT RECORD	0/0	2	Reebok			

#### 2014.15 SEASON IN REVIEW

Completed his second full NHL season and second with the Canucks, recording 11 points (3-8-11) in 54 games...Established a career high for most goals in a season (3)...Ranked fourth amongst Canucks defencemen in hits (93) and fourth in blocked shots (113)...Set a new single-season career-high in goals with his third tally of the season, Feb. 24 at BOS...Logged a career-high 22:52 TOI, Feb. 2 at NYI... Played his 100th career game, Feb 3 vs WPG...Notched his first goal of the season, Jan. 6 vs NYI...Collected his first point of the season (0-1-1), Nov. 8 at LA....Registered a career-high five shots, Oct. 8 at CGY.

#### **CAREER HIGHLIGHTS**

Appeared in two playoff games for the Chicago Blackhawks AHL affiliate, the Rockford Icehogs in 2010...Played seven playoff games in 2010 with the Moose Jaw Warriors (WHL), recording six points (0-6-6)...Made his WHL Playoff debut in 2008, appearing in six games.

			<b>REGULAR SEASON</b>						
SEASON	CLUB	LEA	GP	G	A	PTS	PIM		
2005.06	Moose Jaw	WHL	2	0	0	0	2		
2006.07	Moose Jaw	WHL	54	0	8	8	75		
2007.08	Moose Jaw	WHL	58	4	16	20	68		
2008.09	Moose Jaw	WHL	69	5	29	34	111		
2009.10	Rockford	AHL	2	0	1	1	0		
	Moose Jaw	WHL	59	10	30	40	81		
2010.11	Rockford	AHL	73	3	14	17	76		
2011.12	Rockford	AHL	76	3	14	17	130		
2012.13	Chicago	NHL	1	0	0	0	2		
	Rockford	AHL	73	3	22	25	126		
2013.14	Vancouver	NHL	64	1	15	16	32		
2014.15	Vancouver	NHL	54	3	8	11	35		
VANCOUV	ER TOTALS	118	4	23	27	67			
NHL TOTA	LS		119	4	23	27	69		

PLAYOFFS											
GP	G	A	PTS	PIM							
-	-	-	-	-							
-	-	-	-	-							
6	0	0	0	2							
-	-	-	-	-							
2	0	0	0	0							
7	0	6	6	4							
-	-	-	-	-							
-	-	-	-	-							
-	-	-	-	-							
-	-	-	-	-							
-	-	-	-	-							
-	-	-	-	-							
-	-	-	-	-							



DATE	DATE OPP STANTON #18		DATE	OPP	DATE	OPP	STANTON #18							
Oct. 8	@ CGY	0-0	5/2	17:34	Dec. 9	@ MTL	0-0	0/0	13:38	Feb. 19	@ NYR	0-0	0/1	19:11
Oct. 11	vs EDM	0-0	1/-1	14:47	Dec. 13	vs NYR	0-0	3/0	17:08	Feb. 20	@ NJ	0-0	0/1	15:00
Oct. 17	@ EDM	0-0	0/0	05:04	Dec. 17	vs DAL	0-0	1/0	14:48	Feb. 22	@ NYI	0-0	0/0	22:52
Oct. 18	vs TB	INJ			Dec. 20	vs CGY	0-0	2/0	18:04	Feb. 24	@ BOS	1-0	3/1	20:44
Oct. 21	@ DAL	INĴ			Dec. 22	vs ARI	0-0	0/0	20:16	Feb. 26	@ BUF	0-0	1/0	18:52
Oct. 23	@ STL	INJ			Dec. 28	@ ANA	0-0	0/1	18:37	Mar. 1	vs STL	0-1	1/1	17:22
Oct. 24	@ COL	INJ			Dec. 30	@ SJ	0-1	2/1	18:25	Mar. 3	vs SJ	0-0	1/0	14:40
Oct. 26	vs WSH	INJ			Jan. 1	vs LA	0-0	0/-2	18:22	Mar. 5	@ ARI	0-0	0/-2	13:58
Oct. 28	vs CAR	INJ			Jan. 3	vs DET	0-0	0/1	15:17	Mar. 7	@ SJ	0-0	1/0	15:25
Oct. 30	vs MTL	INJ			Jan. 6	vs NYI	1-0	1/1	14:18	Mar. 9	vs ANA	0-0	0/0	15:02
Nov. 1	@ EDM	DNP			Jan. 8	vs FLA	0-0	2/-1	15:17	Mar. 12	vs LA	0-0	1/0	16:03
Nov. 2	vs NSH	DNP			Jan. 10	vs CGY	0-0	2/-1	11:33	Mar. 14	vs TOR	DNP		
Nov. 4	@ COL	0-0	1/0	16:52	Jan. 13	@ NSH	0-0	2/0	17:24	Mar. 17	vs PHI	DNP		
Nov. 6	@ SJ	0-0	0/1	19:18	Jan. 15	@ PHI	0-1	0/0	18:42	Mar. 19	vs CBJ	DNP		
Nov. 8	@ LA	0-1	1/-2	16:20	Jan. 16	@ CAR	0-1	0/2	15:52	Mar. 21	@ LA	DNP		
Nov. 9	@ ANA	0-0	1/0	15:28	Jan. 19	@ FLA	0-0	0/0	11:06	Mar. 22	@ ARI	DNP		
Nov. 11	vs OTT	0-0	0/0	17:35	Jan. 20	@ TB	DNP			Mar. 24	vs WPG	DNP		
Nov. 14	vs ARI	0-0	2/-1	13:05	Jan. 27	vs ANA	DNP			Mar. 26	vs COL	DNP		
Nov. 19	@ EDM	0-0	1/0	15:50	Jan. 30	vs BUF	DNP			Mar. 28	vs DAL	DNP		
Nov. 20	vs ANA	DNP			Feb. 1	vs MIN	DNP			Mar. 30	@ STL	DNP		
Nov. 23	vs CHI	0-0	1/0	14:19	Feb. 3	vs WPG	0-0	1/1	13:48	Mar. 31	@ NSH	DNP		
Nov. 25	vs NJ	0-1	1/1	16:58	Feb. 5	vs SJ	0-1	2/1	17:42	Apr. 2	@ CHI	DNP		
Nov. 28	@ CBJ	0-0	3/1	18:07	Feb. 7	vs PIT	0-0	1/0	18:49	Apr. 4	@ WPG	DNP		
Nov. 30	@ DET	0-0	2/1	13:40	Feb. 9	@ MIN	1-0	2/-1	14:43	Apr. 6	vs LA	DNP		
Dec. 2	@ WSH	0-0	0/0	10:04	Feb. 11	@ CHI	0-0	4/1	13:44	Apr. 9	vs ARI	DNP		
Dec. 4	@ PIT	0-0	2/1	14:55	Feb. 13	vs BOS	0-0	0/1	16:13	Apr. 11	vs EDM	0-0	0/-1	19:08
Dec. 6	@ TOR	0-0	1/0	12:02	Feb. 14	@ CGY	0-0	1/-1	17:28					
Dec. 7	@ 0TT	0-1	1/1	14:55	Feb. 16	vs MIN	0-0	2/0	17:53					



#### DEFENCE SHOOTS RIGHT 6'2" 194 LBS TORONTO, ON DEC. 20, 1989

### CHRIS TANEV

#8

2014.15 HIGHLIGHTS	
MOST GOALS IN A GAME	1
Twice – Latest Dec. 20/14 vs CGY	
MOST ASSISTS IN A GAME	2
Four times – Latest Mar. 30/15 at STL	
MOST POINTS IN A GAME	2
Four times – Latest Mar. 30/15 at STL: 0-2	2-2
HAT TRICKS	0
GAME-WINNING GDALS	1
Dec. 20/14 vs CGY	
POWER PLAY GOALS	0
SHORTHANDED GOALS	0
OVERTIME POINTS	1-0-1
SHODTOUT RECORD	0/0
0 GDG	
PENALTY SHOT RECORD	0/0




#### 2014.15 SEASON IN REVIEW

Completed his fifth NHL season, collecting a career-high 20 points (2-18-20) and 18 assists as well as 12 penalty minutes in 70 games...Recorded 170 blocked shots, ranking first on the team and 11th in the League...Ranked eighth on the team and first among defencemen in takeaways (26)...Averaged 21:04 time on ice per game, the third most on the team...Ranked first on the Canucks in shorthanded time ice (2:44), and second in even strength time on ice (17:48)...Notched four multi-assist games on the season...Collected four assists over two consecutive games, Mar. 28 vs DAL (0-2-2) and Mar. 30 at STL (0-2-2)...Signed a four-year extension, Mar. 24...Tied a career high for most assists/points in a game (0-2-2), Jan. 30 vs BUF... Appeared in his 200th career game, Jan. 19 at FLA...Registered his second career OT winner, Dec. 20 vs CGY...Finished the game with a season-best +3 rating, Nov. 23 vs CHI...Notched his first goal of the season, Dec. 6 at TOR...Logged a season-high 27:44 TOI, Nov. 20 vs ANA...Collected two assists in the season opener, tying a career high for most assists in a game, Oct. 8 at CGY.

#### CAREER HIGHLIGHTS

Has appeared in 10 career NHL playoff games over the span of two seasons, all with the Canucks...Finished fourth on the team in blocked shots (8) and finished with an even plus/minus rating in five playoff games in 2012...Skated in five NHL playoff games with Vancouver in 2011, including three Stanley Cup Final games against Boston...In 2010, helped the R.I.T. Tigers of the Atlantic Hockey Association (AHA) to their first appearance in the NCAA Tournament and the Frozen Four Semi-Final...Registered the game's opening goal in a 2-1 victory over No. 2 ranked Denver, Mar. 26/10 at the NCAA Regional Semi-Final...Helped R.I.T. advance to the conference championship, defeating the Sacred Heart Pioneers in the final to advance to the 2010 NCAA tournament.

			REG	IULA	PLAYOFFS					
SEASON	CLUB	LEA	GP	G	A	PTS	PIM	GP	G	A
2006.07	Durham	OPJHL	40	0	9	9	8	-	-	-
2007.08	Durham	OPJHL	19	1	6	7	12	-	-	-
	Stouffville	OPJHL	4	0	0	0	0	-	-	-
	Markham	OPJHL	26	1	9	10	12	-	-	-
2008.09	Markham	OIHL	50	4	37	41	33	-	-	-
2009.10	R.I.T.	NCAA	41	10	18	28	4	-	-	-
2010.11	Vancouver	NHL	29	0	1	1	0	5	0	0
	Manitoba	AHL	39	1	8	9	16	14	1	2
2011.12	Vancouver	NHL	25	0	2	2	2	5	0	0
	Chicago	AHL	34	0	14	14	6	-	-	-
2012.13	Vancouver	NHL	38	2	5	7	10	-	-	-
	Chicago	AHL	29	2	10	12	6	-	-	-
2013.14	Vancouver	NHL	64	6	11	17	8	-	-	-
2014.15	Vancouver	NHL	70	2	18	20	12			
VANCOUV	ER/NHL TOTALS		226	10	37	47	32	10	0	0



PTS PIM

-

0

3

0

-

-

\_

-

0

-

\_

0

4

0

-

-

-

-

0

DATE	OPP	TANE	/ #8		DAT	E OPP	TANE	V #8		DATE	OPP	TANE	/ #8	
Oct. 8	@ CGY	0-2	2/-1	19:45	Dec.	9 @ MT	0-0	0/0	22:10	Feb. 19	@ NYR	INJ		
Oct. 11	vs EDM	0-0	1/1	22:11	Dec.	13 vs NY	R 0-0	2/0	21:04	Feb. 20	@ NJ	INÍ		
Oct. 17	@ EDM	0-0	Ó/0	21:56	Dec.		0-0	1/-1	22:11	Feb. 22	@ NYI	INÍ		
Oct. 18	vs TB	0-0	1/0	18:10	Dec.		( 1-0(W)	) 2/0	22:33	Feb. 24	@ BOS	INÍ		
Oct. 21	@ DAL	0-1	2/0	16:32	Dec.			0/2	18:50	Feb. 26	@ BUF	INÍ		
Oct. 23	@ STL	0-0	0/1	21:04	Dec.		A 0-0	0/-2	23:39	Mar. 1	vs STL	INÍ		
Oct. 24	@ COL	0-0	0/1	17:39	Dec.		0-0	0/2	24:59	Mar. 3	vs SJ	IŃ		
Oct. 26	vs WSH	0-0	0/0	19:20	Jan.		0-0	0/1	21:12	Mar. 5	@ ARI	INJ		
Oct. 28	vs CAR	0-1	0/1	19:10	Jan.			0/-1	23:41	Mar. 7	@ SJ	IŃ		
Oct. 30	vs MTL	0-0	0/0	21:47	Jan.			1/0	22:09	Mar. 9	vs ÁNA	0-0	0/0	22:16
Nov. 1	@ EDM	0-0	1/1	19:12	Jan.			Ó/-1	19:18	Mar. 12	vs LA	0-0	0/0	20:21
Nov. 2	vs NSH	0-0	1/-1	22:02	Jan.			3/0	25:20	Mar. 14	vs TOR	0-0	0/1	19:57
Nov. 4	@ COL	0-0	Ó/2	20:12	Jan.			2/1	17:52	Mar. 17	vs PHI	0-0	0/-1	23:06
Nov. 6	@ SJ	0-0	0/0	17:42	Jan. '	5 @ PHI	0-0	0/2	20:49	Mar. 19	vs CBJ	0-0	1/-1	17:18
Nov. 8	@ LA	0-0	1/-2	18:59	Jan.	6 @ CAF	0-1	0/1	23:43	Mar. 21	@ LA	0-0	1/2	19:40
Nov. 9	@ ANA	0-0	1/0	22:51	Jan.	9 @ FLA	0-0	0/0	19:46	Mar. 22	@ ARI	0-1	2/1	21:47
Nov. 11	vs OTT	0-0	ź/0	23:42	Jan. 1	0 @ TB	0-0	0/0	19:41	Mar. 24	vs WPG	0-0	1/1	20:19
Nov. 14	vs ARI	0-0	2/-1	20:15	Jan. 1	7 vs AN	A 0-0	0/-1	20:13	Mar. 26	vs COL	0-0	Ó/0	18:27
Nov. 19	@ EDM	0-0	1/-1	20:54	Jan.	0 vs BUI	0-2	0/2	21:38	Mar. 28	vs DAL	0-2	3/-2	21:46
Nov. 20	vs ANA	0-1	Ó/0	27:44	Feb.	l vs MI	V 0-0	0/0	21:42	Mar. 30	@ STL	0-2	1/2	20:22
Nov. 23	vs CHI	0-1	3/3	20:28	Feb.	3 vs WP	G 0-0	1/1	20:29	Mar. 31	@ NSH	0-0	Ó/-1	23:32
Nov. 25	vs NJ	0-0	0/0	19:13	Feb.	5 vs SJ	INJ			Apr. 2	@ CHI	0-0	0/0	21:28
Nov. 28	@ CBJ	0-0	0/0	19:32	Feb.		INĴ			Apr. 4	@ WPG	0-0	1/-3	18:40
Nov. 30	@ DET	0-0	1/1	21:50	Feb.	9 @ MIN		1/-2	21:56	Apr. 6	vs LA	0-0	1/-1	25:25
Dec. 2	@ WSH	0-0	3/0	23:00	Feb.	11 @ CHI	0-1	Ó/2	22:57	Apr. 9	vs ARI	0-0	1/1	20:37
Dec. 4	@ PIT	0-0	1/0	20:29	Feb.	13 vs BO	5 0-1	0/1	18:56	Apr. 11	vs EDM	0-0	1/1	23:02
Dec. 6	@ TOR	1-0	2/0	19:50	Feb.			0/-3	22:35	'				
Dec. 7	@ OTT	0-0	2/-1	22:45	Feb.	l6 vs MI	N INJ							
Dec. 1	e un	0-0	Z/ "I	22.4J	reu.	10 42 1411	N INJ							



#### RIGHT WING SHOOTS RIGHT 6'D" 189 LBS WAKAW, SK JUL. 17, 1991

### LINDEN Vey

#7

2014.15 HIGHLIGHTS	
MOST GOALS IN A GAME	2
Nov. 30/14 at DET	
MOST ASSISTS IN A GAME	1
14 times – Latest Apr. 11/15 vs EDM	
MOST POINTS IN A GAME	3
Nov. 30/14 at DET: 2-1-3	
HAT TRICKS	0
GAME-WINNING GDALS	2
Latest Jan. 6/15 vs NYI	
POWER PLAY GOALS	4
Latest Nov. 30/14 at DET	
SHORTHANDED GOALS	0
OVERTIME POINTS	0-0-0
SHOOTOUT RECORD	0/0
0 GDG	
PENALTY SHOT RECORD	0/0



#### 2014.15 SEASON IN REVIEW


Completed his second NHL season and first with the Canucks, collecting 24 points (10-14-24) in 75 games...Ranked t-15th amongst NHL rookies in points (10-14-24), t- 20th in goals (10), t-6th in power play goals (4), and t-18th in assists (14)...Collected three points (2-1-3) in three consecutive games, the longest point streak of his career, Feb. 11-14...Notched a career-high four shots, Dec. 17 vs DAL...Established a career high for most points and goals in a game (2-1-3), Nov. 30 at DET...Registered his first career NHL goal (on the power play), Oct. 11 vs EDM...Appeared in his first game for Vancouver and collected his first point (0-1-1) as a Canuck, Oct. 8 at CGY.

#### **CAREER HIGHLIGHTS**

Will be making his NHL playoff debut with the Canucks this season...Played twelve AHL playoff games over the course of three postseasons with the Manchester Monarchs, recording ten points (4-6-10) and eight penalty minutes...In the 2012 playoffs with the AHL Manchester Monarchs, notched six points (2-4-6) in four games, leading the team in points...Skated in 43 WHL playoff games over four postseasons with the Medicine Hat Tigers, collecting 41 points (16-25-41) and 20 penalty minutes...In the 2011 WHL playoffs, collected 25 points (12-13-25) in 15 games played, leading the team in points, goals and assists...Appeared at the U17 World Hockey Championship in 2008 as a member of Team Canada, capturing the Bronze medal.

### CANUCKS ROSTER

			REC	GULA	R SE	ASO	1	PL/	AYOF	FS	
SEASON	CLUB	LEA	GP	G	A	PTS	PIM	GP	G	A	PTS
2006.07	Medicine Hat	WHL	2	0	0	0	2	-	-	-	-
2007.08	Medicine Hat	WHL	48	8	9	17	21	5	0	1	1
2008.09	Medicine Hat	WHL	71	24	48	72	20	11	2	5	7
2009.10	Medicine Hat	WHL	72	24	51	75	34	12	2	6	8
2010.11	Medicine Hat	WHL	69	46	70	116	36	15	12	13	25
2011.12	Manchester	AHL	74	19	24	43	16	4	2	4	6
2012.13	Manchester	AHL	74	22	45	67	32	4	2	0	2
2013.14	Los Angeles	NHL	18	0	5	5	0	-	-	-	-
	Manchester	AHL	43	14	34	48	20	4	0	2	2
2014.15	Vancouver	NHL	75	10	14	24	18				
VANCOUV	ER TOTALS		75	10	14	24	18	-	-	-	-
NHL TOTA	LS		93	10	19	29	18	-	-	-	-



PIM

4 -4

-

### 2014.15 GAME BY GAME

DATE	OPP	VEY #7			DATE	OPP	VEY #7			DATE	OPP	VEY #7		
Oct. 8	@ CGY	0-1	0/1	13:26	Dec. 9	@ MTL	0-0	0/-1	13:55	Feb. 19	@ NYR	0-0	0/-1	10:47
Oct. 11	vs EDM	1-0	3/-2	17:54	Dec. 13	vs NYR	0-0	2/0	14:18	Feb. 20	@ NJ	0-0	1/0	13:05
Oct. 17	@ EDM	0-0	0/0	15:32	Dec. 17	vs DAL	0-0	4/-1	14:16	Feb. 22	@ NYI	0-0	1/0	11:20
Oct. 18	vs TB	0-0	2/0	14:57	Dec. 20	vs CGY	0-0	0/1	15:50	Feb. 24	@ BOS	0-0	0/0	10:15
Oct. 21	@ DAL	0-1	0/0	11:43	Dec. 22	vs ARI	0-1	1/1	14:42	Feb. 26	@ BUF	0-0	1/-2	14:23
Oct. 23	@ STL	1-0	1/1	13:34	Dec. 28	@ ANA	0-0	1/0	09:15	Mar. 1	vs STL	0-1	2/0	09:14
Oct. 24	@ COL	0-0	Ó/-1	15:12	Dec. 30	@ SJ	0-0	0/0	09:29	Mar. 3	vs SJ	0-0	1/-1	16:56
Oct. 26	vs WSH	0-0	2/-2	11:37	Jan. 1	vs LA	0-0	0/0	11:42	Mar. 5	@ ARI	DND	., .	
Oct. 28	vs CAR	1-0(W)	1/1	14:02	Jan. 3	vs DET	DND	-, -		Mar. 7	@ SJ	0-0	0/0	11:39
Oct. 30	vs MTL	0-0	1/0	11:24	Jan. 6	vs NYI	1-0(W)	2/2	14:31	Mar. 9	vs ANA	0-0	1/0	13:38
Nov. 1	@ EDM	1-0	1/1	12:06	Jan. 8	vs FLA	0-0	2/-1	13:03	Mar. 12	vs LA	0-0	Ó/0	13:36
Nov. 2	vs NSH	0-0	Ó/-1	12:07	Jan. 10	vs CGY	DND			Mar. 14	vs TOR	DND		
Nov. 4	@ COL	0-1	0/2	12:20	Jan. 13	@ NSH	0-1	1/-1	14:11	Mar. 17	vs PHI	DND		
Nov. 6	@ SJ	0-0	0/-1	10:14	Jan. 15	@ PHI	0-0	Ó/1	12:30	Mar. 19	vs CBJ	0-0	0/-1	13:54
Nov. 8	@ LA	0-1	1/-1	14:28	Jan. 16	@ CAR	0-0	0/0	13:54	Mar. 21	@ LA	0-0	3/0	10:48
Nov. 9	@ ANA	0-0	2/0	16:13	Jan. 19	@ FLA	0-0	0/0	14:15	Mar. 22	@ ARI	0-0	1/0	11:34
Nov. 11	vs OTT	0-1	2/-1	14:57	Jan. 20	@ TB	0-0	1/1	13:01	Mar. 24	vs WPG	0-0	0/-1	11:13
Nov. 14	vs ARI	0-0	0/-1	13:58	Jan. 27	vs ANA	0-0	1/-1	14:17	Mar. 26	vs COL	0-0	0/0	13:06
Nov. 19	@ EDM	DND			Jan. 30	vs BUF	0-1	0/1	12:48	Mar. 28	vs DAL	0-0	1/0	08:53
Nov. 20	vs ANA	0-0	1/0	13:06	Feb. 1	vs MIN	0-0	2/-1	14:25	Mar. 30	@ STL	0-0	Ó/1	11:44
Nov. 23	vs CHI	0-0	1/0	14:47	Feb. 3	vs WPG	0-0	1/0	15:41	Mar. 31	@ NSH	1-0	1/1	09:32
Nov. 25	vs NJ	DND			Feb. 5	vs SJ	0-0	1/0	17:07	Apr. 2	@ CHI	0-0	1/1	10:45
Nov. 28	@ CBJ	0-0	0/1	13:24	Feb. 7	vs PIT	0-1	Ó/1	12:55	Apr. 4	@ WPG	0-0	Ó/-2	9:08
Nov. 30	@ DET	2-1	2/2	14:25	Feb. 9	@ MIN	0-0	0/0	15:14	Apr. 6	vs LA	0-0	1/0	8:52
Dec. 2	@ WSH	0-0	0/-1	14:38	Feb. 11	@ CHI	1-0	1/1	15:16	Apr. 9	vs ARI	0-0	1/0	13:21
Dec. 4	@ PIT	0-0	0/1	14:49	Feb. 13	vs BOS	0-1	Ó/1	11:29	Apr. 11	vs EDM	0-1	1/0	13:45
Dec. 6	@ TOR	0-1	2/1	17:18	Feb. 14	@ CGY	1-0	1/1	14:39					
Dec. 7	@ OTT	0-0	1/-1	12:54	Feb. 16	vs MIN	0-0	0/-2	12:35					



#### RIGHT WING SHOOTS RIGHT 6'1" 199 LBS MLADA BOLESLAV, CZECH REP. JUN. 13, 1981

RADIM Vrbata

#17

2014.15 HIGHLIGHTS	
MOST GOALS IN A GAME	2
Three times – Latest Mar. 24/15 vs WPG	
MOST ASSISTS IN A GAME	2
Four times – Latest Apr. 11/15 vs EDM	
MOST POINTS IN A GAME	3
Mar. 24/15 vs WPG: 2-1-3	
HAT TRICKS	0
GAME-WINNING GOALS	7
Latest Mar. 24/15 vs WPG	
POWER PLAY GOALS	12
Latest Mar. 28/15 vs DAL	
SHORTHANDED GOALS	0
OVERTIME POINTS	0-1-1
SHODTOUT RECORD	3/7
1 GDG	
PENALTY SHOT RECORD	0/0



#### 2014.15 SEASON IN REVIEW

Completed his 13th NHL season and first with the Canucks, collecting a careerhigh in both points (63) and assists (32) in 79 games... Ranked t-35th in the League in points (31-32-63), t-12th in goals (31), t-9th in power play goals (12) and t-8th in game-winning goals (7)...Ranked third on the team in points, first in goals, first in power play goals and first in game-winning goals...Finished the season with two multi-goal games and 17 multi-point games...Recorded points in three or more consecutive games on seven separate occasions this season...Collected seven points (3-4-7) in three consecutive games, Mar. 21-24...Notched a season-high three points (2-1-3), Mar. 24 vs WPG...Had a four game scoring streak (3-3-6), Mar. 1-7...Established a new career-high 8 game point streak (3-6-9), Jan. 30-Feb. 13 ... Recorded his 500th point with an assist, Feb. 7 vs PIT...Participated in the 2015 Honda NHL All-Star Game Weekend in January, his first NHL All-Star appearance (and the first Canuck since Roberto Luongo (2007) to be named an All-Star in his first year with the team)...Established a three game goal and scoring streak (3-1-4), Dec. 30-Jan. 3...Tied a season-high with eight shots, Dec. 22 vs ARI...Had a three game goal streak (4-0-4), Nov. 19-23...Notched a season-high two powerplay goals, Nov. 19 at EDM...Recorded six points (2-4-6) in five consecutive games, Oct. 21-28...Established a three game scoring streak (3-2-5), Oct. 8-17...Appeared in his first game as a Canuck and collected his first goal for Vancouver, Oct. 8 at CGY.

#### CAREER HIGHLIGHTS


Has played in 36 NHL playoff games, collecting 14 points (6-8-14) and 12 penalty minutes over the span of four postseasons with Phoenix and Colorado...Appeared on the international stage as a member of the Czech Republic's 2013 World Championship Team, recording three points (2-1-3) in eight games...During Phoenix's 2012 playoff run, he notched five points (2-3-5) and eight penalty minutes in 16 games...During the 2011 playoffs, he recorded five points (2-3-5) in four games for Phoenix, tying for first in team playoff scoring...In Phoenix's 2010 playoff run, recorded four points (2-2-4) in seven games, tying second on the team in assists... Scored the game-winning goal in Game 6 of the first round, Apr. 25/10 at DET... Earned a point per game (5-2-7 in 7 GP) at the 2008 World Championships with the Czech Republic...Won gold and collected one assist in three games with the Czech Republic as the 2005 World Championships...Collected six points (3-3-6) in nine games for the Czech Republic at the 2003 World Championships...In his NHL playoff debut with the Colorado Avalanche in 2002, played nine games and recorded nine hits...Appeared at the 2001 World Junior Championships as a member of the Czech Republic, recording three points (1-2-3) in seven games and winning the gold medal...In 2001, he played one playoff game with the AHL Bears, collecting an assist and two penalty minutes...Recorded 11 points (4-7-11) in ten playoff games with the Shawinigan Cataractes of the QMJHL in 2001...Helped to lead the Hull Olympiques to the QMJHL Finals in 1999 and again in 2000...In the 2000 QM-JHL playoffs, he collected 12 points (3-9-12) in 15 games played...In 1999 he notched 19 points (6-13-19) in 23 games played.

### **CANUCKS ROSTER**

			REE	GULA	R SE	ASON	1	PLA	YOF	FS		
SEASON	CLUB	LEA	GP	G	A	PTS	PIM	GP	G	A	PTS	PIM
1998.99	Hull	QMJHL	54	22	38	60	16	23	6	13	19	6
1999.00	Hull	QMJHL	58	29	45	74	26	15	3	9	12	8
2000.01	Shawinigan	QMJHL	55	56	64	120	67	10	4	7	11	4
	Hershey	AHL	-	-	-	-	-	1	0	1	1	2
2001.02	Colorado	NHL	52	18	12	30	14	9	0	0	0	0
	Hershey	AHL	20	8	14	22	8	-	-	-	-	-
2002.03	Colorado	NHL	66	11	19	30	16	-	-	-	-	-
	Carolina	NHL	10	5	0	5	2	-	-	-	-	-
2003.04	Carolina	NHL	80	12	13	25	24	-	-	-	-	-
2004.05	Liberec	Czech	45	18	21	39	91	12	3	2	5	0
2005.06	Carolina	NHL	16	2	3	5	6	-	-	-	-	-
	Chicago	NHL	45	13	21	34	16	-	-	-	-	-
2006.07	Chicago	NHL	77	14	27	41	26	-	-	-	-	-
2007.08	Phoenix	NHL	76	27	29	56	14	-	-	-	-	-
2008.09	Tampa Bay	NHL	18	3	3	6	8	-	-	-	-	-
	Mlada	Czech	11	5	3	8	18	-	-	-	-	-
	Liberec	Czech	7	7	2	9	2	3	0	1	1	2
2009.10	Phoenix	NHL	82	24	19	43	24	7	2	2	4	4
2010.11	Phoenix	NHL	79	19	29	48	20	4	2	3	5	0
2011.12	Phoenix	NHL	77	35	27	62	24	16	2	3	5	8
2012.13	Phoenix	NHL	34	12	16	28	14	-	-	-	-	-
2013.14	Phoenix	NHL	80	20	31	51	22	-	-	-	-	-
2014.15	Vancouver	NHL	79	31	32	63	20					
VANCOUV	ER TOTALS		79	31	32	63	20	-	-	-	-	-
NHL TOTAI	LS		870	246	279	525	250	36	6	8	14	12

### 2014.15 GAME BY GAME

DATE	OPP	VRBAT	A #17		DATE	OPP	VRBAT	A #17		DATE	OPP	VRBAT/	A #17	
Oct. 8	@ CGY	1-0(W)	4/2	17:44	Dec. 9	@ MTL	0-0	2/-1	15:03	Feb. 19	@ NYR	0-0	2/-1	15:46
Oct. 11	vs EDM	1-1 '	5⁄0	20:37	Dec. 13	vs NYR	0-0	2/-2	15:30	Feb. 20	@ NJ	0-0	Ó/-1	17:37
Oct. 17	@ EDM	1-1(W)	4/2	17:42	Dec. 17	vs DAL	0-0	3/-1	18:36	Feb. 22	@ NYI	1-1	3/1	13:41
Oct. 18	vs TB	0-Ò ′	5/-2	17:30	Dec. 20	vs CGY	1-0	2/-1	18:10	Feb. 24	@ BOS	0-0	3/-1	15:05
Oct. 21	@ DAL	1-0	7/1	18:01	Dec. 22	vs ARI	0-1	8/1	18:26	Feb. 26	@ BUF	0-0	1/0	15:03
Oct. 23	@ STL	0-1	3/0	13:17	Dec. 28	@ ANA	0-0	0/-1	16:43	Mar. 1	vs STL	0-2	3/0	17:16
Oct. 24	@ COL	0-1	4/-1	18:59	Dec. 30	@ SJ	1-0	3/1	17:37	Mar. 3	vs SJ	0-1	2/-3	19:03
Oct. 26	vs WSH	1-1	3/0	19:06	lan. 1	vs LA	1-1	1/0	16:19	Mar. 5	@ ARI	1-0	6/1	19:10
Oct. 28	vs CAR	0-1	0/-1	18:07	Jan. 3	vs DET	1-0(W)	3/0	16:39	Mar. 7	@ SJ	2-0(W)	6/1	16:49
Oct. 30	vs MTL	0-0	2/-1	17:51	Jan. 6	vs NYI	INJ (			Mar. 9	vs ÁNA	0-0	3/0	13:04
Nov. 1	@ EDM	0-0	2/0	17:58	Jan. 8	vs FLA	0-0	2/-1	15:46	Mar. 12	vs LA	0-0	3/-1	16:28
Nov. 2	vs NSH	0-1	2/0	19:59	Jan. 10	vs CGY	0-0	1/0	15:54	Mar. 14	vs TOR	0-0	2/0	17:40
Nov. 4	@ COL	0-0	5/0	20:43	Jan. 13	@ NSH	0-0	4/0	16:35	Mar. 17	vs PHI	1-0	5/1	14:41
Nov. 6	@ SJ	1-0	3/1	15:30	Jan. 15	@ PHI	1-0	3/0	14:38	Mar. 19	vs CBJ	0-0	6/-3	17:06
Nov. 8	@ LÁ	0-0	2/-1	10:40	Jan. 16	@ CAR	0-0	3/0	14:41	Mar. 21	@ LA	1-1(W)	3/1	19:39
Nov. 9	@ ANA	INJ			Jan. 19	@ FLA	1-0	2/0	13:16	Mar. 22	@ ARI	0-2 ́	4/1	18:13
Nov. 11	vs OTT	INĴ			Jan. 20	@ TB	0-0	3/-2	16:40	Mar. 24	vs WPG	2-1(W)	7/2	14:46
Nov. 14	vs ARI	0-0	3/-1	16:27	Jan. 27	vs ANA	0-0	1/0	19:14	Mar. 26	vs COL	0-Ò ́	5/0	17:43
Nov. 19	@ EDM	2-0	4/1	16:03	Jan. 30	vs BUF	1-0	5/1	17:51	Mar. 28	vs DAL	1-1	6/0	19:34
Nov. 20	vs ANA	1-0	3/1	16:06	, Feb. 1	vs MIN	0-1	5/0	17:27	Mar. 30	@ STL	1-1	3/2	15:01
Nov. 23	vs CHI	1-0	3/1	17:41	Feb. 3	vs WPG	0-1	3/1	17:13	Mar. 31	@ NSH	0-0	2/0	14:41
Nov. 25	vs NJ	0-0	2/0	20:40	Feb. 5	vs SJ	1-0	4/1	14:25	Apr. 2	@ CHI	0-0	5/0	14:24
Nov. 28	@ CBJ	0-1	4/1	17:10	Feb. 7	vs PIT	0-2	2/1	13:27	Apr. 4	@ WPG	0-1	2/2	17:57
Nov. 30	@ DET	0-0	4/-2	18:00	Feb. 9	@ MIN	0-1	3/1	12:01	Apr. 6	vs LA	0-0	4/0	17:43
Dec. 2	@ WSH	1-1	6/0	17:36	Feb. 11	@ CHI	0-1	4/1	15:20	Apr. 9	vs ARI	0-0	3/0	13:52
Dec. 4	@ PIT	0-0	5/0	16:21	Feb. 13	vs BOS	1-0(W)	4/1	13:08	Apr. 11	vs EDM	0-2	2/2	15:30
Dec. 6	@ TOR	0-1	6/1	18:10	Feb. 14	@ CGY	0-0 ′	2/0	16:16					
Dec. 7	@ 0TT	1-1	8/2	14:43	Feb. 16	vs MIN	0-0	2/-2	15:12					






#### DEFENCE SHOOTS RIGHT 5'11" 200 LBS MORGES, SWITZERLAND SEPT. 23, 1988

YANNICK Weber

**#6** 

2014.15 HIGHLIGHTS	
MOST GOALS IN A GAME	2
Apr. 9/15 vs ARI	
MOST ASSISTS IN A GAME	1
10 times – Latest Mar. 22/15 at ARI	
MOST POINTS IN A GAME	2
Four times – Latest Apr. 9/15 vs ARI: 2-	0-2
HAT TRICKS	0
GAME-WINNING GOALS	1
Nov. 19/14 at EDM	
POWER PLAY GOALS	5
Latest Apr. 9/15 vs ARI	
SHORTHANDED GOALS	0
<b>OVERTIME PDINTS</b>	0-0-0
SHOOTOUT RECORD	0/0
0 GDG	
PENALTY SHOT RECORD	0/0



#### 2014.15 SEASON IN REVIEW

Completed his seventh NHL season and second with Vancouver, collecting 21 points (11-10-21) in 64 games...Ranked third amongst Canucks defencemen in points (11-10-21), first in goals (11), second in power play points (5-3-8) and tied for first in power play goals (5)...Notched two goals, which marked his first career multi-goal game, Apr. 9 vs ARI...Had a season-high eight shots, Apr. 2 at CHI... Collected three goals in three consecutive games, the longest goal streak of his career, Mar. 22-26...Established a four game point streak, a new career high, collecting five points (3-2-5) during the span, Mar. 21-26...Logged a season-high 24:13 TOI, Mar. 3 vs SJ...Played his 200th career NHL game, Jan. 20 at TB...Recorded his first multi-point game of the year (1-1-2), which included a game-winning goal, Nov. 19 at EDM...Collected his first point of the season (0-1-1), Oct. 28 vs CAR... Appeared in his first game of the season, Oct. 18 vs TB.

#### CAREER HIGHLIGHTS


Has recorded four points (3-1-4) in six career playoff games...Collected four points (3-1-4) in seven games for Switzerland at the 2014 World Championships...Represented Switzerland at the 2014 Winter Olympics in Sochi...Notched two goals in three playoff games with the Montreal Canadiens in 2011...Finished first amongst defencemen with three goals in the 2007 playoffs for the OHL Kitchener Rangers...Named to the Swiss Team for the 2010 Winter Olympics...Appeared at the IIHF World Championships in 2009 for Switzerland...Represented Switzerland three times at the World Junior Ice Hockey Championships, captaining the Swiss team in the 2008 tournament while also recording six points...Made his international debut with the Swiss National team at the 2005 IIHF World Championships.

### **CANUCKS ROSTER**

			REG	IULA	R SE	ASON	١	PL/	YOF	FS
SEASON	CLUB	LEA	GP	G	A	PTS	PIM	GP	G	A
2005.06	Langenthal	Swiss-B	28	3	0	3	8	-	-	-
2006.07	Kitchener	OHL	51	13	28	41	42	9	3	6
2007.08	Kitchener	OHL	59	20	35	55	79	17	4	13
2008.09	Montreal	NHL	3	0	1	1	2	3	1	1
	Hamilton	AHL	68	16	28	44	42	2	0	1
2009.10	Montreal	NHL	5	0	0	0	4	-	-	-
	Hamilton	AHL	65	7	25	32	58	3	0	0
2010.11	Montreal	NHL	41	1	10	11	14	3	2	0
	Hamilton	AHL	15	8	4	12	10	-	-	-
2011.12	Montreal	NHL	60	4	14	18	30	-	-	-
2012.13	Montreal	NHL	6	0	2	2	2	-	-	-
	Geneve	Swiss-A	32	5	16	21	40			
2013.14	Vancouver	NHL	49	6	4	10	16	-	-	-
	Utica	AHL	7	2	5	7	0	-	-	-
2014.15	Vancouver	NHL	65	11	10	21	30			
VANCOUV	ER TOTALS		114	17	14	31	46	-	-	-
NHL TOTAI	S		229	22	41	63	98	6	3	1



DATE	OPP	WEBER	#6		DATE	OPP	WEBER	#6		DATE	OPP	WEBER	#6	
Oct. 8	@ CGY	DND			Dec. 9	@ MTL	0-0	0/0	16:03	Feb. 19	@ NYR	0-0	0/-3	19:21
Oct. 11	vs EDM	DND			Dec. 13	vs NYR	0-0	2/-1	19:11	Feb. 20	@ NI	0-0	3/-1	19:51
Oct. 17	@ EDM	DND			Dec. 17	vs DAL	0-0	Ó/0	13:17	Feb. 22	@ NYI	1-0	3/1	18:45
Oct. 18	vs TB	0-0	2/1	14:06	Dec. 20	vs CGY	1-0	2/0	14:18	Feb. 24	@ BOS	0-0	2/0	20:24
Oct. 21	@ DAL	0-0	3/2	16:30	Dec. 22	vs ARI	0-0	3/1	16:03	Feb. 26	@ BUF	0-0	4/-1	19:17
Oct. 23	@ STL	0-0	1/1	16:05	Dec. 28	@ ANA	1-0	1/1	12:32	Mar. 1	vs STL	1-1	2/3	22:58
Oct. 24	@ COL	0-0	<u>2/-2</u>	16:14	Dec. 30	@ SJ	0-0	1/0	13:31	Mar. 3	vs SJ	0-0	1/-2	24:13
Oct. 26	vs WSH	0-0	2/0	15:12	Jan. 1	vs LA	0-0	0/0	14:20	Mar. 5	@ ARI	0-0	3/0	22:12
Oct. 28	vs CAR	0-1	<u>0</u> /2	15:44	Jan. 3	vs DET	0-0	1/0	13:13	Mar. 7	@ SJ	0-0	2/-1	13:55
Oct. 30	vs MTL	0-1	4/1	14:17	Jan. 6	vs NYI	0-0	1/0	16:13	Mar. 9	vs ANA	INJ		
Nov. 1	@ EDM	0-0	1/0	14:48	Jan. 8	vs FLA	0-1	4/0	15:37	Mar. 12	vs LA	INJ		
Nov. 2	vs NSH	0-0	Ó/O	20:38	Jan. 10	vs CGY	DND			Mar. 14	vs TOR	0-0	3/3	19:07
Nov. 4	@ COL	0-0	0/0	14:10	Jan. 13	@ NSH	DND			Mar. 17	vs PHI	0-0	1/2	17:32
Nov. 6	@ SJ	DND			Jan. 15	@ PHI	0-0	0/0	16:23	Mar. 19	vs CBJ	0-0	1/0	18:28
Nov. 8	@ LA	DND			Jan. 16	@ CAR	DND			Mar. 21	@ LA	0-1	1/0	18:29
Nov. 9	@ ANA	0-0	3/0	20:26	Jan. 19	@ FLA	DND			Mar. 22	@ ARI	1-1	1/1	18:12
Nov. 11	vs OTT	0-0	2/-1	17:35	Jan. 20	@ TB	DND			Mar. 24	vs WPG	1-0	1/0	19:35
Nov. 14	vs ARI	0-0	2/-2	15:13	Jan. 27	vs ANA	0-0	0/-1	16:24	Mar. 26	vs COL	1-0	3/-1	22:09
Nov. 19	@ EDM	1-1(W)	4/1	17:18	Jan. 30	vs BUF	1-0	3/0	13:31	Mar. 28	vs DAL	0-0	2/0	21:05
Nov. 20	vs ANA	0-0	1/-2	16:22	Feb. 1	vs MIN	DND			Mar. 30	@ STL	0-0	1/-1	18:32
Nov. 23	vs CHI	0-0	1/0	14:05	Feb. 3	vs WPG	DND			Mar. 31	@ NSH	0-0	1/2	22:15
Nov. 25	vs NJ	0-0	3/1	15:03	Feb. 5	vs SJ	0-0	1/-1	15:34	Apr. 2	@ CHI	0-0	8/-1	17:50
Nov. 28	@ CBJ	0-1	2/2	17:05	Feb. 7	vs PIT	0-0	2/1	15:44	Apr. 4	@ WPG	0-0	1/0	20:33
Nov. 30	@ DET	0-1	0/1	15:48	Feb. 9	@ MIN	0-0	0/-1	15:18	Apr. 6	vs LA	0-0	3/0	19:12
Dec. 2	@ WSH	0-0	1/-1	11:16	Feb. 11	@ CHI	DND			Apr. 9	vs ARI	2-0	5/0	19:06
Dec. 4	@ PIT	0-1	1/1	16:12	Feb. 13	vs BOS	DND			Apr. 11	vs EDM	0-0	0/0	20:27
Dec. 6	@ TOR	0-0	4/-2	16:59	Feb. 14	@ CGY	DND							
Dec. 7	@ OTT	0-0	3/0	13:09	Feb. 16	vs MIN	0-0	2/1	22:17					



PTS PIM

-

8

24

0

10 -

2

0

--

-

--

-

0

-

9

17

2

1

-0

2

-

-

-

-

\_

-

4





CENTRE SHOOTS RIGHT 6'3" 202 LBS Stouffville. ON Jul. 16. 1987

**REGULAR SEASON** PLAYOFFS SEASON CLUB LEA GP G PIM GP G PTS PIM A PTS A 2008.09 Lake Superior State NCAA 38 9 53 7 16 2009.10 Lake Superior State NCAA 36 10 14 24 39 34 18 2010.11 Lake Superior State NCAA 9 15 24 Toronto AHL 5 0 0 0 0 Reading ECHL 0 0 0 1 0 2011.12 AHL 69 17 9 Toronto 7 9 16 58 1 1 2 2012.13 Toronto AHL 67 8 11 19 60 9 4 2 12 6 2013.14 Edmonton NHL 30 5 21 3 2 -Oklahoma City AHL 47 12 11 23 74 3 0 0 1 1 2014.15 Edmonton NHL 3 0 0 0 5 Oklahoma AHL 6 1 1 2 2 Utica\* AHL 51 12 9 21 28 NHL TOTALS 33 3 2 5 26

**REGULAR SEASON** 

A

0

5

4

4

2

)

7

11

8

PTS

0

8

5

6

4

9

8

13

10

PIM

0

42

4

12

24

20

16

26

20

G

0

3

1

2

2

7

1

2

2

GP

1

36

21

10

30

40

42

58

51

PLAYOFFS

G

0

PLAYOFFS

GP

4

PTS

1

A

1

PIM

0

-

PIM

35

2

16


6

21

\_

0

Acquired: From Edmonton Oilers for Kellan Lain, Nov. 20, 2014.



SEASON

2007.08

2008.09

2009.10

2010.11

2011.12

2012.13

2013.14

2014.15

CLUB

Frolunda HC

Frolunda J20

Frolunda HC

Boras HC

Boras HC

Orebro HK

Chicago

Utica

Utica\*

LEA

SWE

SWE

SWE-2

SWE-2

SWE-2

AHL

AHL


AHL

SWE-JR

#### PETER ANDERSSON

DEFENCE	SHOOTS LEFT
6'4"	199 LBS
KVIDINGE, SWE	APR. 13, 1991

Acquired: Vancouver's fifth round choice, 143rd overall, in the 2009 NHL Entry Draft.



LEFT WING	SHOOTS LEFT
6'3"	212 LBS
NEWMARKET, DN	FEB. 9, 1990

SEASON CLUB LEA GP G PTS PIM GP G PTS A A 2007.08 Stouffville OPJHL 49 21 27 48 32 15 9 9 18 2008.09 OHL 68 25 49 Barrie 24 35 5 4 3 7 2009.10 Barrie OHL 57 26 33 59 62 16 5 10 5 2010.11 24 12 OHL 18 30 21 Barrie Niagra OHL 37 23 13 36 30 14 10 14 4 2011.12 Chicago AHL 20 1 0 1 10 Kalamazoo ECHL 49 14 31 45 59 14 2 4 6 2012.13 Chicago AHL 55 12 10 22 47 ECHL 29 Kalamazoo 18 13 6 7 2013.14 Vancouver NHL 16 3 0 1 2 59 Utica AHL 10 12 22 102 12 2014.15 AHL 66 10 22 103 Utica\* **VANCOUVER/NHL TOTALS** 16 1 2 3 0 0 0 0 0

**REGULAR SEASON** 

Acquired: Signed as a free agent, December 13, 2010.

*Stats	through	Apr	11
Juus	unougn	πµι.	

Sec.	1000	- 1207	
13.34	1		
01.4	100		
	933	P	
	e	2	
-			
TP			
40		1	
	ALEX BI	EGA	

DEFENCE	SHOOTS RIGHT
5'10"	187 LBS
MONTREAL, QC	APR. 4, 1988
Acquired: Signed as a fre	a againt July E 2012

Acquired: Signed as a free agent, July 5, 2013.

	CLUB		REGULAR SEASON					PLAYOFFS					
SEASON		LEA	LEA GP	GP G	i A	PTS	PIM	GP	G	A	PTS	PIM	
2007.08	Canisius College	NCAA	20	7	10	17	24	-		-	-	-	
2008.09	Canisius College	NCAA	37	12	23	35	40	-		-	-	-	
2009.10	Canisius College	NCAA	35	20	33	53	36	-	-	-	-	-	
2010.11	Canisius College	NCAA	37	23	19	42	54	-	-	-	-	-	
	Rochester	AHL	2	1	0	1	2	-	-	-	-	-	
	Cincinnati	ECHL	3	5	2	7	0	-	-	-	-	-	
	Milwaukee	AHL	5	3	2	5	2	7	0	1	1	6	
2011.12	Norfolk	AHL	75	39	41	80	114	18	2	13	15	28	
2012.13	Tampa Bay	NHL	35	9	15	24	16	-	-	-	-		
	Ottawa	NHL	12	2	3	5	4	8	3	0	3	31	
	Syracuse	AHL	36	12	16	28	56	-	-	-	-	-	
2013.14	Óttawa	NHL	60	4	16	20	34	-	-	-	-		
	Buffalo	NHL	19	3	3	6	16	-	-	-	-		
2014.15	NY Islanders	NHL	15	1	2	3	14	-	-	-	-		
	Bridgeport Sound	AHL	28	5	18	23	30	-	-	-	-	-	
	Utica*	AHL	16	5	7	12	20						
NHL TOTALS			141	19	39	58	84	8	3	0	3	31	

**REGULAR SEASON** 

A

12

19

16

8

15

18

20

19

0

16

0

PTS

18

22

20

10

18

23

25

22

1

19

1

PIM

36

28

46

30

52

47

59

53

0

24

0

G

6

3

4

2

3

5

5

3

1

3

1

GP

33

34

31

33

61

65

72

73

7

58

7

LEA

NCAA

NCAA

NCAA

NCAA

AHL

AHL

AHL

AHL

NHL

AHL

PLAYOFFS

1

0

0

A

.

1

2

2

PTS PIM

.

-

-

2

2

2

.

6

6

2

-

GP G

\_

-

12

2


3

.

			REG		PLAYOFFS							
SEASON	CLUB	LEA	GP	G	A	PTS	PIM	GP	G	A	PTS	PIM
2005.06	Oakville	OPJHL	11	2	11	13	8	-	-	-	-	-
	Milton	OPJHL	36	10	6	16	38	-	-	-	-	-
2006.07	Oakville	OPJHL	46	12	33	45	135	-	-	-	-	-
2007.08	Clarkson	NCAA	37	3	4	7	34	-	-	-	-	-
2008.09	Clarkson	NCAA	33	7	11	18	28	-	-	-	-	-
2010.11	Clarkson	NCAA	36	14	12	26	56	-	-	-	-	-
	Wilkes-Barre/Scranton	AHL	2	0	0	0	0	-	-	-	-	-
	Wheeling	ECHL	10	4	5	9	7	14	4	2	6	8
2011.12	Wilkes-Barre/Scranton	AHL	66	11	5	16	104	12	0	0	0	6
2012.13	Bridgeport	AHL	69	11	14	25	139	-	-	-	-	-
2013.14	Utica	AHL	76	17	17	34	106	-	-	-	-	-
2014.15	Vancouver	NHL	2	0	0	0	0					
	Utica*	AHL	71	19	22	41	82					
VANCOUVER/	NHL TOTALS		2	0	0	0	0	-	-	-	-	-



Acquired: Traded from New York Islanders to Vancouver for Dustin Jeffrey



Acquired: Signed as a free agent, July 12, 2013.

SEASON

2006.07

2007.08

2008.09

2009.10

2010.11

2011.12

2012.13

2013.14

2014.15

CLUB

Harvard

Harvard

Harvard

Harvard

Portland

Rochester


Rochester

Vancouver

Utica

Utica\*


**VANCOUVER/NHL TOTALS** 



### JOACIM ERIKSSON

GOALTENDER	CATCHES RIGHT
6'2"	196 LBS
GÄVLE, SWE	APR. 9, 1990

Acquired: Signed as a free agent, June 17, 2013.



GENIRE	SHUUTS LE
5'10"	186 LBS
NIAGARA-ON-TI	HE-LAKE, ON
JAN. 30, 1991	

Acquired: Vancouver's sixth round choice, 172nd overall in the 2010 NHL Entry Draft.



### BRENDAN GAUNCE

LEFT WING	SHOOTS RIGHT
6'2"	207 LBS
MARKHAM, DN	MAR. 25, 1993

Acquired: Vancouver's first round choice, 26th overall in the 2012 NHL Entry Draft.

	REGULAR SEASON											
SEASON	TEAM	LEA	GPI	MIN	GA	SO	GAA	w	L	OT/SOL	svs	PCT
2010.11	Skelleftea HC	SEL	17	939	40	1	2.56	0	0	0	388	.906
2011.12	Skelleftea HC	SEL	33	2,016	61	3	1.82	0	0	0	837	.932
2012.13	Skelleftea HC	SEL	30	1,726	48	5	1.67	21	9	0	652	.931
2013.14	Vancouver	NHL	1	36	6	0	9.99	0	0	0	25	.806
	Utica	AHL	52	3,009	131	5	2.61	24	24	2	1342	.911
2014.15	Vancouver	NHL	-	-	-	-	-	-	-	-	-	-
	Utica*	AHL	40	2,342	95	0	2.43	22	10	6	983	.912
VANCOUVER	/NHL TOTALS		1	36	6	0	9.99	0	0	0	25	.806

			REG	<b>REGULAR SEASON</b>					PLAYOFFS				
SEASON	CLUB	LEA	GP	G	A	PTS	PIM	GP	G	A	PTS	PIM	
2007.08	Niagara	OHL	46	5	9	14	26	10	0	2	2	6	
2008.09	Niagara	OHL	64	11	22	33	94	12	3	7	10	25	
2009.10	Niagara	OHL	60	23	37	60	94	5	1	6	7	8	
2010.11	Niagara	OHL	60	26	40	66	61	14	2	8	10	19	
2011.12	Niagara	OHL	62	26	45	71	106	20	8	14	22	18	
2012.13	Chicago	AHL	42	1	4	5	22	-	-	-	-	-	
	Kalamazoo	ECHL	10	0	4	4	2	-	-	-	-	-	
2013.14	Utica	AHL	54	6	14	20	32	-	-	-	-	-	
2014.15	Utica*	AHL	56	9	20	29	55						


			REGULAR SEASON					PLAYOFFS					
SEASON	CLUB	LEA	GP	GP G	A	PTS	PIM	GP	G	A	PTS	PIM	
2010.11	Belleville	OHL	65	11	25	36	40	4	0	0	0	4	
2011.12	Belleville	OHL	68	28	40	68	68	6	1	2	3	2	
2012.13	Belleville	OHL	60	33	27	60	44	17	8	14	22	10	
2013.14	Belleville	OHL	22	10	16	26	27	-	-	-	-	-	
	Erie	OHL	43	21	25	46	32	14	5	11	16	16	
2014.15	Utica*	AHL	71	11	17	28	31						

1/B	32
6.61	1
E	140
	-1-
	1

### **ALEXANDRE GRENIER**

RIGHT WING	SHOOTS RIGHT
6'4"	210 LBS
LAVAL, QC	SEPT. 5, 1991

Acquired: Vancouver's third round choice, 90th overall in the 2011 NHL Entry Draft.



Acquired: Vancouver's fifth round choice, 147th overall in the 2012 NHL Entry Draft.




29th overall in the 2011 NHL Entry Draft.

			REG		PLAYOFFS											
SEASON	CLUB	CLUB	CLUB	CLUB	CLUB	LEA	GP	G	A	PTS	PIM	GP	G	A	PTS	PIM
2010.11	Quebec	QMJHL	31	9	15	24	6	15	8	8	16	4				
2011.12	Halifax	QMJHL	64	25	39	64	42	17	4	12	16	19				
2012.13	Chicago	AHL	4	0	0	0	2	-	-	-	-	-				
	Salzburg	Austria	25	5	8	13	21	-	-	-	-	-				
	Kalamazoo	ECHL	37	10	21	31	51	-	-	-	-	-				
2013.14	Utica	AHL	68	17	22	39	56	-	-	-	-	-				
2014.15	Utica*	AHL	63	16	26	42	64									

			REG	IULAF	PLAYOFFS							
SEASON	CLUB	LEA	GP	G	A	PTS	PIM	GP	G	A	PTS	PIM
2008.09	Kemptville	CIHL	4	0	0	0	2	-	-	-	-	-
2009.10	Kemptville	CJHL	60	16	18	34	6	4	0	0	0	2
2010.11	Kemptville	CIHL	61	8	27	35	28	-	-	-	-	-
2011.12	Kemptville	CJHL	35	7	20	27	25	-	-	-		-
	Nepean	CJHL	22	4	12	16	6	18	5	8	13	6
2012.13	University of Maine	NCAA	34	4	11	15	18	-	-	-		-
2013.14	University of Maine	NCAA	35	15	14	29	8	-	-	-	-	-
2014.15	University of Maine	NCAA	39	9	12	21	14	-	-	-	-	-
	Utica*	AHL	3	1	0	1	2					

### **REGULAR SEASON**

			REGULAR SEASON					PLAYOFFS				
SEASON	CLUB	LEA	GP	G	A	PTS	PIM	GP	G	A	PTS	PIM
2009.10	Herning	Denmark	34	12	14	26	28	10	6	4	10	8
2010.11	Oshawa	OHL	61	29	29	58	42	10	7	4	11	2
2011.12	Chicago	AHL	6	4	0	4	6	2	2	0	2	0
	Oshawa	OHL	57	25	33	58	29	6	1	4	5	0
2012.13	Vancouver	NHL	2	0	0	0	0		-	-	-	-
	Chicago	AHL	20	2	2	4	8	-	-	-	-	-
	AIK	SEL	50	17	6	23	16	-	-	-	-	-
2013.14	Vancouver	NHL	17	3	3	6	10		-	-	-	-
	Utica	AHL	54	15	6	21	26	-	-	-	-	-
2014.15	Vancouver	NHL	5	0	0	0	0					
	Utica*	AHL	56	13	12	25	35					
VANCOUVER/	NHL TOTALS		19	3	3	6	10	-	-	-	-	-



CENTRE 6'0" TORONTO, ON


SHOOTS LEFT 188 LBS SEPT. 30, 1986

Acquired: Signed as a free agent by Vancouver, Jul. 2, 2014.



DEFENCE	SHOOTS LEF
6'5"	215 LBS
KAUNAS, LTU	JUL. 3, 1993

Acquired: From New York Islanders for Alexandre Mallet and a 2016 third round draft pick.



DEFENCE	SHOOTS RIGHT
6'3"	190 LBS
TRENTON, NJ	FEB. 29, 1988

Acquired: Signed as a free agent by Vancouver, Jul. 1, 2014

		REGULAR SEASON							PLAYOFFS				
SEASON	CLUB	LEA	GP	G	A	PTS	PIM	GP	G	A	PTS	PIM	
2003.04	Windsor	OHL	61	3	18	21	2	3	0	1	1	0	
2004.05	Windsor	OHL	68	24	50	74	16	11	4	5	9	4	
2005.06	Windsor	OHL	68	18	81	99	8	7	3	8	11	0	
	Milwaukee	AHL	2	0	0	0	0	10	0	1	1	0	
2006.07	Milwaukee	AHL	78	18	47	65	20	4	1	2	3	0	
2007.08	Milwaukee	AHL	80	16	63	79	22	6	1	2	3	0	
2008.09	Nashville	NHL	11	3	2	5	2	11	2	6	8	0	
	Milwaukee	AHL	67	13	56	69	20	-	-	-	-	-	
2009.10	Nashville	NHL	31	2	9	11	4	-	-	-	-	-	
	Milwaukee	AHL	35	9	31	40	8	-	-	-	-	-	
2010.11	Nashville	NHL	38	6	12	18	2	-	-	-	-	-	
2011.12	Nashville	NHL	5	0	1	1	2	-	-	-	-	-	
	Phoenix	NHL	22	2	3	5	2	-	-	-	-	-	
	Pittsburgh	NHL	6	0	1	1	0	-	-	-	-	-	
	Portland	AHL	5	1	1	2	0	-	-	-	-	-	
	Wilkes-Barre	AHL	21	0	10	10	8	12	5	4	9	0	
2012.13	Magnitogorsk	KHL	32	3	16	19	30	7	2	2	4	2	
2013.14	Utica	AHL	52	7	38	45	6	-	-	-	-	-	
	Magnitogorsk	KHL	14	0	1	1	2	-	-	-	-	-	
2014.15	Utica*	AHL	72	10	47	57	10						
NHL TOTALS			113	13	28	41	12	-	-	-	-	-	

			REG	REGULAR SEASON					PLAYOFFS				
SEASON	CLUB	LEA	GP	G	A	PTS	PIM	GP	G	A	PTS	PIM	
2009.10	Moscow	RUS-U18	3	2	1	3	12	-	-	-	-	-	
2010.11	Guelph	OHL	51	2	10	12	89	6	0	8	8	8	
2011.12	Guelph	OHL	63	10	30	40	152	6	1	2	3	14	
2012.13	Guelph	OHL	60	14	30	44	145	5	3	1	4	16	
	Bridgeport Sound	AHL	8	0	2	2	7	-		-	-	-	
2013.14	Bridgeport Sound	AHL	28	5	5	10	43	-	-	-	-	-	
	Stockton	ECHL	5	0	0	0	6	2	0	0	0	0	
2014.15	Bridgeport Sound	AHL	6	0	3	3	51	-		-	-	-	
	Stockton	ECHL	2	0	1	1	2	-	-	-	-	-	
	Utica*	AHL	42	3	11	14	70						


			REG	IULAF	R SEA	SON		PL/	AYOF	FS		
SEASON	CLUB	LEA	GP	G	A	PTS	PIM	GP	G	A	PTS	PIM
2004.05	Owen Sound	OHL	67	4	20	24	12	5	0	2	2	0
2005.06	Owen Sound	OHL	68	14	51	65	44	11	5	10	15	4
2006.07	Owen Sound	OHL	67	23	30	53	48	4	3	3	6	2
	Hartford	AHL	5	0	3	3	2	7	0	1	1	2
2007.08	Brampton	OHL	61	29	41	70	38	5	1	3	4	10
	Hartford	AHL	6	0	1	1	2	5	0	0	0	2
2008.09	Hartford	AHL	78	6	36	42	42	6	1	4	5	6
2009.10	NY Rangers	NHL	5	0	0	0	4	-	-		-	-
	Hartford	AHL	61	9	29	38	22	-	-	-	-	-
2010.11	Charlotte	AHL	31	3	12	15	6	10	0	2	2	6
2011.12	Carolina	NHL	3	0	0	0	0	-	-		-	-
	Charlotte	AHL	60	10	40	50	20	-	-	-	-	-
2012.13	Carolina	NHL	37	2	4	6	4	-	-		-	
	Charlotte	AHL	36	6	15	21	16	-	-	-	-	-
2013.14	Moscow	KHL	15	2	5	7	2	-	-	-	-	-
2014.15	Utica*	AHL	59	16	22	38	16					
NHL TOTALS			45	2	4	6	8	-	-	-	-	-

Mrs.	
3	
E	
$\bigcirc$	

### HUNTER SHINKARUK

LEFT WING	SHOOTS RIGHT
5'11"	180 LBS
CALGARY, AB	OCT. 13, 1994

Acquired: Vancouver's first choice, 24th overall in the 2013 NHL Entry Draft



CENTRE SHOOTS RIGHT 6'2" 205 LBS New Hartford, Ny Aug. 18, 1992

Acquired: Signed as a free agent, March 14, 2014.

			PLAYOFFS									
SEASON	CLUB	LEA	GP	G	A	PTS	PIM	GP	G	A	PTS	PIM
2010.11	Medicine Hat	WHL	63	14	28	42	24	14	4	5	9	0
2011.12	Medicine Hat	WHL	66	49	42	91	38	8	2	9	11	6
2012.13	Medicine Hat	WHL	64	37	49	86	44	8	3	3	6	8
2013.14	Medicine Hat	WHL	18	5	11	16	29	-	-	-	-	-
2014.15	Utica*	AHL	70	14	13	27	28					

#### **REGULAR SEASON** PLAYOFFS SEASON CLUB LEA GP PIM PIM G A PTS GP G A PTS 2009.10 EJHL 43 16 32 48 28 Syracuse 2010.11 Vernon BCHL 46 12 17 29 34 16 5 3 8 4 2011.12 BCHL 60 38 37 75 83 Vernon 2012.13 R.P.I. NCAA 36 12 9 21 22 2013.14 NHL 2 1 Vancouver 0 1 0 -----R.P.I. NCAA 35 9 17 26 53 -----2014.15 Utica\* AHL 51 3 8 11 14 VANCOUVER/NHL TOTALS 2 0 1 1 0 0 0 0 0 0

# **CANUCKS PROSPECTS SCORING**

NAME	TEAM	LEAGUE	GP	G	A	PTS	PIM	+/-
Cole Cassels	Oshawa	OHL	54	30	51	81	100	34
Jared McCann	Sault Ste. Marie	OHL	56	34	47	81	27	30
Jake Virtanen	Calgary	WHL	50	21	31	52	82	15
Ashton Sautner	Oil Kings	WHL	72	12	39	51	38	15
Matthew Beattie	Yale	NCAA	16	0	3	3	4	5
Joseph Labate	U. of Wisconsin Utica*	NCAA AHL	35 1	6 0	12 0	18 0	46 2	-17 E
Kyle Pettit	Erie	OHL	60	16	11	27	10	-4
Anton Cederholm	Portland	WHL	68	9	10	19	84	15
Miles Liberati	North Bay	OHL	67	11	27	38	41	21
Evan McEneny	Kingston	OHL	68	9	36	45	71	-5
Patrick McNally	Harvard	NCAA	21	6	15	21	10	16
Mackenze Stewart	Prince Albert	WHL	66	5	6	11	114	-7
Jordan Subban	Belleville	OHL	63	25	27	52	62	-12
Nikita Tryamkin	Yekaterinburg	KHL	58	1	5	6	37	3
Mike Williamson	Penn. State U.	NCAA	16	1	1	2	8	-1
NAME	TEAM	LEAGUE	GP	W	L	OTL	GAA	SVS
Thatcher Demko	Boston College	NCAA	35	19	13	3	2.19	950

\*Stats through Apr. 11

# CANUCKS VS BLACKHAWKS

2014.15 SEAS	ION SUMM	ARY	2 WINS	1 LOS	S	0 OT				
AT VANCOUVER Nov. 23, 2014	Canucks 4	Blackha	wks 1	<b>ATTEN</b> 18,663	DANCE	<b>GDALTENDER</b> Miller/Crawford	<b>W GDAL</b> Jannik Hansen		E.	
<b>AT CHICAGO</b> Apr. 2, 2015 Feb. 11, 2015	Canucks 1 Canucks 5	Blackha Blackha		21,901	DANCE	GDALTENDER Lack/Crawford Lack/Crawford	<b>W GDAL</b> Jonathan Toews Daniel Sedin	5	E ob	
GOALS BY PERIO	D 1ST	2ND	3RD	DT	TOTAL	POWER PLAY		%	PENALTY KILLING	%
CANUCKS	2	3	4	1	10	CANUCKS	0-6	0.0%	8-11	72.7%
BLACKHAWKS	1	2	5	0	8	BLACKHAWKS	3-11	27.3%	6-6	100.0%
SHOTS BY PERIO	D 1ST	2ND	3RD	OT	TOTAL					
CANUCKS	36	36	29	1	102					
BLACKHAWKS	31	32	41	0	104					

CANUCKS									BLACKHAWKS								
PLAYER	GP	G	A	Р	+/-	PIM	PP	SH	PLAYER	GP	G	A	Р	+/-	PIM	PP	SH
Bo Horvat	3	1	3	4	-2	2	0	0	Marian Hossa	3	2	1	3	-2	0	1	0
Jannik Hansen	3	3	0	3	Ε	0	0	0	Patrick Kane	2	1	2	3	-2	0	0	0
Derek Dorsett	3	1	2	3	3	2	0	0	Marcus Kruger	3	1	1	2	2	0	0	0
Chris Higgins	3	0	3	3	3	0	0	0	Brandon Saad	3	1	1	2	-2	0	1	0
Henrik Sedin	3	0	3	3	3	2	0	0	Jonathan Toews	3	1	1	2	-2	0	0	0
Daniel Sedin	3	2	0	2	2	2	0	0	Duncan Keith	3	0	2	2	-4	0	0	0
Radim Vrbata	3	1	1	2	2	2	0	0	Kris Versteeg	3	1	0	1	-3	2	1	0
Luca Sbisa	3	0	2	2	1	0	0	0	Teuvo Teravainen	1	1	0	1	2	0	0	0
Chris Tanev	3	0	2	2	5	0	0	0	Johnny Oduya	3	0	1	1	E	0	0	0
Linden Vey	3	1	0	1	2	0	0	0	Michal Rozsival	3	0	1	1	-3	0	0	0
Zack Kassian	2	1	0	1	1	0	0	0	Brent Seabrook	3	0	1	1	-3	0	0	0
Alex Burrows	2	0	1	1	E	2	0	0	Andrew Desjardins	1	0	1	1	2	0	0	0
Ronalds Kenins	2	0	1	1	-2	0	0	0	Bryan Bickell	3	0	0	0	-2	0	0	0
Alex Edler	3	0	0	0	5	4	0	0	Niklas Hjalmarsson	3	0	0	0	E	2	0	0
Shawn Matthias	3	0	0	0	2	0	0	0	Brad Richards	3	0	0	0	-4	0	0	0
Kevin Bieksa	2	0	0	0	E	0	0	0	Daniel Carcillo	2	0	0	0	E	0	0	0
Nick Bonino	2	0	0	0	E	0	0	0	Patrick Sharp	2	0	0	0	-2	0	0	0
Dan Hamhuis	2	0	0	0	-1	0	0	0	Andrew Shaw	2	0	0	0	E	0	0	0
Ryan Stanton	2	0	0	0	1	0	0	0	Ben Smith	2	0	0	0	E	0	0	0
Yannick Weber	2	0	0	0	-1	0	0	0	Adam Clendening	1	0	0	0	-1	2	0	0
Adam Clendening	1	0	0	0	E	0	0	0	Phillip Danault	1	0	0	0	E	0	0	0
Brad Richardson	1	0	0	0	E	4	0	0	Joakim Nordstrom	1	0	0	0	E	0	0	0
									David Rundblad	1	0	0	0	E	0	0	0
									Kimmo Timonen	1	0	0	0	1	0	0	0
									Antoine Vermette	1	0	0	0	-1	4	0	0

<b>CANUCKS</b> Ryan Miller Eddie Lack	<b>GPI</b> 1 2	<b>MIN</b> 60 119	<b>W-L-DT</b> 1-0-0 1-1-0	<b>GA</b> 1 7	<b>SA</b> 25 79	<b>SV</b> 24 72	<b>GAA</b> 1.00 3.52	<b>SV%</b> .960 .911	BLACKHAWKS Corey Crawford	GPI 3	<b>MIN</b> 178	<b>W-L-DT</b> 1-1-1	<b>GA</b> 9	<b>SA</b> 101	<b>SV</b> 92	<b>GAA</b> 3.03	<b>SV%</b> .911
LAST Last Home Win:	-	ANCOU			-	HICAG	-		LAST		ANCOU'			-	HICAG	-	
Last Road Win:		ov. 23/1 -b 11/15	4 (4-1) (5-4 OT)			pr. 2/15 .n. 29/1	• •		Last Hat Trick:		nnik Ha ov. 23/1				/ler Arr Iar. 19/(		
Last Shutout:		ec. 3/10	· /			ov. 22/	· ·		Most Goals:		– Twice					e Times	
	R	oberto	Luongo (3-0	))	A	ntti Nie	emi (1-0)	)	Canucks in OT:	8	-5-13						
Last Tie Game: Last Shootout:		•	01 (3-3 @ CH 3 (3-2 W @	,					Canucks in SO:	5.	-2						

# CANUCKS VS BLUES

2014.15 SEAS	ION SU	MM	ARY	3 WINS	0 L0	SSES	0 OT				7
<b>AT VANCOUVER</b> Mar. 1, 2015	Canucks	6	Blues	5 (SO)	<b>ATTEN</b> 18,870	NDANCE	<b>GDALTENDER</b> Lack/Allen, Elliott	<b>W GDAL</b> Radim Vrbata		- And	1
<b>AT ST. LDUIS</b> Mar. 30, 2015 Oct. 23, 2014	curracito	4 4	Blues Blues	1 1	<b>ATTEN</b> 19,204 16,099	NDANCE	<b>GDALTENDER</b> Lack/Elliott Miller/Allen	W GOAL Nick Bonino Nick Bonino			
GOALS BY PERIO	D 151	Г	2ND	3RD	OT	TOTAL	POWER PLAY		%	PENALTY KILLING	%
CANUCKS	3		4	6	0	13	CANUCKS	1-6	16.7%	9-11	81.8%
BLUES	2		2	3	0	7	BLUES	2-11	18.2%	5-6	83.3%
SHOTS BY PERIO	D 151	Γ	2ND	3RD	OT	TOTAL					
CANUCKS	26		30	19	1	76					
BLUES	30		24	40	1	95					

CANUCKS									BLUES								
PLAYER	GP	G	A	Р	+/-	PIM	PP	SH	PLAYER	GP	G	A	Р	+/-	PIM	PP	SH
Radim Vrbata	3	1	4	5	2	0	0	0	T.J. Oshie	3	0	4	4	-3	0	0	0
Nick Bonino	3	3	1	4	3	0	0	0	David Backes	3	1	2	3	-1	4	0	0
Chris Higgins	3	1	3	4	3	2	0	0	Alex Pietrangelo	3	1	0	1	-4	2	0	0
Alex Burrows	2	1	2	3	3	0	0	0	Ryan Reaves	3	1	0	1	1	12	0	0
Jannik Hansen	3	2	0	2	2	0	0	0	Dmitrij Jaskin	2	1	0	1	-2	0	1	0
Shawn Matthias	3	2	0	2	1	0	0	0	Kevin Shattenkirk	2	1	0	1	-4	0	1	0
Henrik Sedin	3	1	1	2	1	0	0	0	Petteri Lindbohm	1	1	0	1	Ε	0	0	0
Linden Vey	3	1	1	2	2	2	1	0	Zbynek Michalek	1	1	0	1	Ε	0	0	0
Yannick Weber	3	1	1	2	3	2	0	0	Steve Ott	3	0	1	1	Ε	2	0	0
Ronalds Kenins	2	0	2	2	2	0	0	0	Jaden Schwartz	3	0	1	1	-6	2	0	0
Chris Tanev	2	0	2	2	3	0	0	0	Vladimir Tarasenko	3	0	1	1	-3	0	0	0
Derek Dorsett	3	0	1	1	1	0	0	0	Marcel Goc	2	0	1	1	1	2	0	0
Dan Hamhuis	3	0	1	1	4	4	0	0	Paul Stastny	2	0	1	1	-2	2	0	0
Daniel Sedin	3	0	1	1	Ε	0	0	0	Alexander Steen	2	0	1	1	Е	0	0	0
Kevin Bieksa	2	0	1	1	3	4	0	0	Olli Jokinen	1	0	1	1	1	0	0	0
Ryan Stanton	1	0	1	1	1	0	0	0	Patrik Berglund	3	0	0	0	-3	2	0	0
Luca Sbisa	3	0	0	0	-1	2	0	0	Jay Bouwmeester	3	0	0	0	-2	0	0	0
Alex Edler	2	0	0	0	4	2	0	0	Barret Jackman	3	0	0	0	-2	0	0	0
Bo Horvat	2	0	0	0	1	0	0	0	Jori Lehtera	3	0	0	0	-6	2	0	0
Zack Kassian	2	0	0	0	E	14	0	0	Ian Cole	2	0	0	0	-1	0	0	0
Alex Biega	1	0	0	0	-1	0	0	0	Carl Gunnarsson	2	0	0	0	E	0	0	0
Adam Clendening	1	0	0	0	-2	2	0	0	Maxim Lapierre	1	0	0	0	Е	0	0	0
Brad Richardson	1	0	0	0	Е	2	0	0	Jordan Leopold	1	0	0	0	-1	0	0	0
									Joakim Lindstrom	1	0	0	0	Е	0	0	0
									Magnus Paajarvi	1	0	0	0	Ε	0	0	0

CANUCKS	GPI	MIN	W-L-DT	GA	SA	SV	GAA	SV%	BLUES	GPI	MIN	W-L-DT	GA	SA	SV	GAA	SV%
Eddie Lack	2	125	2-0-0	6	63	57	2.88	.905	Jake Allen	2	118	0-1-1	7	47	40	3.55	.851
Ryan Miller	1	60	1-0-0	1	32	31	1.00	.969	Brian Elliott	2	66	0-1-0	4	27	23	3.64	.852

<b>LAST</b> Last Home Win:	<b>VANCOUVER</b> Mar. 1/15 (6-5 SO)	<b>ST. LOUIS</b> Apr. 16/13 (2-1 SO)	<b>LAST</b> Last Hat Trick:	VANCOUVER Alexander Mogilny	<b>ST. LOUIS</b> Brett Hull
Last Road Win:	Mar. 30/15 (4-1)	Feb. 13/13 (4-3 SO)		Dec. 15/96	Mar. 2/92
Last Shutout:	Feb. 26/14 Eddie Lack (1-0)	Oct. 26/11 Brian Elliott (3-0)	Most Goals:	8 – Four Times	9 – Feb. 7/81 VAN 2 @ STL 9
Last Tie Game: Last Shootout:	Mar. 13/03 (4-4 @ VAN) Mar. 1/15 (6-5 W @ VAN)		Canucks in OT: Canucks in SO:	8-1-11 3-2	

# CANUCKS VS DUCKS

2014.15 SEAS	ON	SU	MM	IARY	2	WINS	1 L	OSS		2 DT									
<b>AT VANCOUVER</b> Mar. 9, 2015 Jan. 27, 2015 Nov. 20, 2014	Canu Canu Canu	cks	2 0 3	Duck: Duck: Duck:	5 4	(SO)	<b>AT1</b> 18,5 18,8 18,8	13	NCE	<b>GDALTENDER</b> Lack/Andersen Miller/Andersen Lack/Andersen	Matt	<b>DAL</b> Kassia Beles y Perry	key			5			)
<b>AT ANAHEIM</b> Dec. 28, 2014 Nov. 9, 2014	Canu Canu		1 2	Duck: Duck:		(OT) (SO)	<b>AT</b> 17,37 16,74		NCE	<b>GDALTENDER</b> Miller/Andersen Lack/Andersen		<b>DAL</b> Fowle Bonin	-		6			®	
GOALS BY PERIOD CANUCKS DUCKS	)	<b>IS</b> 1 3	Γ	<b>2ND</b> 5 2		<b>3RD</b> 1 5	<b>D1</b> 0 1	1	7 11	<b>POWER PLAY</b> CANUCKS DUCKS	0-' 2-1			<b>%</b> 0.0% 14.3%	PE	<b>NALTY</b> 12- 9-	-14		<b>%</b> 85.7% 100.0%
SHOTS BY PERIOD	)	<b>15</b> 42		<b>2ND</b> 35		<b>3RD</b> 32	<b>01</b> 1		110										
DUCKS		47		40		38	15		140										
CANUCKS										DUCKS									
PLAYER Jannik Hansen Bo Horvat Alex Burrows Zack Kassian Derek Dorsett Dan Hamhuis Radim Vrbata	<b>GF</b> 5 4 3 4 4 4		<b>G</b> 1 2 1 1 0 0 1	<b>A</b> 2 0 1 1 2 2 0	<b>P</b> 3 2 2 2 2 2 2 1	+/- 2 1 E -2 1 -1 E	PIM 2 0 8 5 2 0	<b>PP</b> 0 0 0 0 0 0 0	SH 0 0 0 0 0 0 0	<b>PLAYER</b> Ryan Getzlaf Sami Vatanen Matt Beleskey Patrick Maroon Cam Fowler Rickard Rakell Ryan Kesler		<b>GP</b> 5 4 5 4 5 4 5	<b>G</b> 1 2 1 1 1 0	<b>A</b> 3 2 0 1 1 1 2	<b>P</b> 4 3 2 2 2 2 2 2	+/- 2 1 2 1 1 E E	PIM 2 0 14 0 2	PP 0 1 0 0 0 0 0	SH 0 0 0 0 0 0 0
Yannick Weber Nick Bonino Alex Edler Henrik Sedin Daniel Sedin Chris Tanev Shawn Matthias	4 5 5 5 5 5 5		1 0 0 0 0 0	0 1 1 1 1 1 0	1 1 1 1 1 1 0	-2 -2 -1 2 2 -3 -5	4 2 4 0 2 2 0	0 0 0 0 0 0	0 0 0 0 0 0	Nate Thompson Andrew Cogliano Francois Beaucher Emerson Etem Kyle Palmieri Hampus Lindholm Jakob Silfverberg		5 4 4 3 5 5	0 1 1 1 0 0	2 0 0 0 1 1	2 1 1 1 1 1 1	1 -1 E E -2 E	2 0 2 0 0 0 0	0 0 0 1 0 0	0 0 0 0 0 0
Linden Vey Chris Higgins Luca Sbisa Kevin Bieksa Brad Richardson Ryan Stanton Frank Corrado	5 4 3 3 2		0 0 0 0 0 0	0 0 0 0 0 0	0 0 0 0 0 0	-1 E 3 -2 1 -1	0 0 9 0 7 0	0 0 0 0 0 0	0 0 0 0 0 0	Clayton Stoner Corey Perry Devante Smith-Pe Rene Bourque Tim Jackman Ben Lovejoy Josh Manson	lly	5 3 2 2 2 2 2	0 0 0 0 0 0	1 1 0 0 0 0	1 1 0 0 0 0	3 E -1 1 E 1	0 2 0 2 0 2 9	0 0 0 0 0 0	0 0 0 0 0 0 0
Brandon DeFazio Nicklas Jensen Brandon McMillan	1 1 1		0 0 0	0 0 0	0 0 0	E E -1	0 0 0	0 0 0	0 0 0	Bryan Allen Mat Clark Simon Despres Tomas Fleischman Max Friberg Dany Heatley William Karlsson Jiri Sekac James Wisniewski	n	1 1 1 1 1 1 1 1	0 0 0 0 0 0 0 0 0 0	0 0 0 0 0 0 0 0 0	0 0 0 0 0 0 0 0 0	E E E E -1 E -1	2 0 0 0 0 0 0 0 0 0	0 0 0 0 0 0 0 0 0	0 0 0 0 0 0 0 0 0
<b>CANUCKS</b> Eddie Lack Ryan Miller	<b>GPI</b> 3 2	<b>MI</b> 18' 12'	9	<b>W-L-DT</b> 2-0-1 0-1-1	<b>GA</b> 5 5	<b>SA</b> 85 54	<b>SV</b> 80 49	<b>GAA</b> 1.58 2.50	<b>SV%</b> .941 .907	DUCKS Frederik Andersen	<b>GP</b> 1 5		<b>IN</b> 311	<b>W-L-DT</b> 3-1-1	<b>GA</b> 7	<b>SA</b> 110	<b>SV</b> 103	<b>GAA</b> 1.35	<b>SV%</b> .936
LAST Last Home Win: Last Road Win:	M Ne	ar. 9, ov. 9,				De Jai	n. 27/15	4 (2-1 C (4-0)	DT)	LAST Last Hat Trick:		Apr. 2	ael G 2/10	rabner		N	NAHEIN Ione		
Last Shutout:	Co		chne	eider (5-0)			n. 27/15 ederik /		en (4-0)	Most Goals:		8 – N VAN	8 vs .	4/00 ANA 1			– Jan. 15 AN 1 at	•	

Last Tie Game: Last Shootout: Oct. 24/02 (2-2 @ VAN) Nov. 20/14 (3-4 L @ VAN)

<b>LAST</b> Last Hat Trick:
Most Goals:
Canucks in OT: Canucks in SO:

2-4-16

5-2

## CANUCKS VS FLAMES

### 2014.15 SEASON SUMMARY 2 WINS 2 LOSSES 0 OT

<b>AT VANCOUVER</b> Jan. 10, 2015 Dec. 20, 2014	Canucks Canucks	0 3	Flames Flames	1 2 (OT)	<b>ATTEN</b> 18,870 18,747	IDANCE	<b>GDALTENDER</b> Lack/Ortio Miller/Hiller	<b>W GDAL</b> Mikael Backlun Chris Tanev	d r		
<b>AT CALGARY</b> Feb. 14, 2015 Oct. 8, 2014	canacito	2 4	Flames Flames	3 2	<b>ATTEN</b> 19,289 19,289	IDANCE	<b>GDALTENDER</b> Miller/Ramo Miller/Hiller	<b>W GDAL</b> Lance Bouma Radim Vrbata			7
GOALS BY PERIO	D 1S1	Г	2ND	3RD	DT	TOTAL	POWER PLAY		%	PENALTY KILLING	%
CANUCKS	4		3	1	1	9	CANUCKS	2-8	25.0%	11-11	100.0%
FLAMES	1		5	2	0	8	FLAMES	0-11	0.0%	6-8	75.0%
SHOTS BY PERIO			2ND	3RD	OT	TOTAL					
CANUCKS	49		49	33	1	132					
FLAMES	33		44	33	0	110					

CANUCKS									FLAMES								
PLAYER	GP	G	A	Р	+/-	PIM	PP	SH	PLAYER	GP	G	A	Р	+/-	PIM	PP	SH
Henrik Sedin	4	1	2	3	3	2	0	0	Jiri Hudler	4	1	3	4	1	0	0	0
Chris Tanev	4	1	2	3	-4	0	0	0	Sean Monahan	4	2	1	3	1	0	0	0
Daniel Sedin	4	0	3	3	2	2	0	0	Johnny Gaudreau	4	1	2	3	4	0	0	0
Radim Vrbata	4	2	0	2	1	0	1	0	David Jones	3	1	2	3	3	0	0	0
Alex Burrows	4	1	1	2	-2	4	1	0	Deryk Engelland	4	0	2	2	4	7	0	0
Linden Vey	3	1	1	2	3	2	0	0	Lance Bouma	4	1	0	1	-1	5	0	0
Brad Richardson	3	0	2	2	3	4	0	0	Paul Byron	4	1	0	1	-1	2	0	0
Zack Kassian	3	1	0	1	E	2	0	0	Mikael Backlund	3	1	0	1	-1	2	0	0
Ronalds Kenins	1	1	0	1	-1	0	0	0	Joe Colborne	4	0	1	1	1	5	0	0
Yannick Weber	1	1	0	1	E	0	0	0	Mark Giordano	4	0	1	1	-3	2	0	0
Jannik Hansen	4	0	1	1	-4	0	0	0	Kris Russell	4	0	1	1	4	0	0	0
Chris Higgins	4	0	1	1	E	2	0	0	Dennis Wideman	4	0	1	1	Е	2	0	0
Bo Horvat	3	0	1	1	-3	0	0	0	Markus Granlund	2	0	1	1	1	2	0	0
Dan Hamhuis	2	0	1	1	1	0	0	0	TJ Brodie	4	0	0	0	-2	0	0	0
Derek Dorsett	4	0	0	0	-4	12	0	0	Curtis Glencross	4	0	0	0	1	2	0	0
Alexr Edler	4	0	0	0	E	0	0	0	Matt Stajan	4	0	0	0	-1	4	0	0
Shawn Matthias	4	0	0	0	-2	0	0	0	Raphael Diaz	3	0	0	0	Е	0	0	0
Luca Sbisa	4	0	0	0	-1	9	0	0	Mason Raymond	3	0	0	0	-4	2	0	0
Ryan Stanton	4	0	0	0	E	0	0	0	Brandon Bollig	2	0	0	0	E	0	0	0
Kevin Bieksa	3	0	0	0	1	8	0	0	Josh Jooris	2	0	0	0	-1	2	0	0
Nick Bonino	3	0	0	0	-1	0	0	0	Brian McGrattan	1	0	0	0	E	0	0	0
Adam Clendening	1	0	0	0	1	0	0	0	Ladislav Smid	1	0	0	0	-1	0	0	0
Frank Corrado	1	0	0	0	Ε	0	0	0									

CANUCKS	GPI	MIN	W-L-DT	GA	SA	SV	GAA	SV%	FLAMES	GPI	MIN	W-L-DT	GA	SA	SV	GAA	SV%
Ryan Miller	3	179	2-1-0	7	87	80	2.35	.920	Joni Ortio	1	60	1-0-0	0	36	36	0.00	1.000
Eddie Lack	1	59	0-1-0	1	23	22	1.01	.957	Karri Ramo	1	60	1-0-0	2	30	28	2.00	.933
									Jonas Hiller	2	119	0-1-1	5	64	59	2.52	.922

LAST Last Home Win: Last Road Win: Last Shutout:

Last Tie Game: Last Shootout: VANCDUVER Dec. 20/14 (3-2 OT) Oct. 8/14 (4-2) Dec. 29/13 Eddie Lack (2-0) Nov. 29/03 (4-4 @ CGY) Jan. 18/14 (3-2 W @ VAN) **CALGARY** Feb. 14/15 (3-2) Jan. 10/15 (1-0) Jan. 10/15 Joni Ortio (1-0)

LAST Last Hat Trick: Most Goals:

Canucks in OT: Canucks in SO: **VANCOUVER** Brendan Morrison Nov. 29/03 11 – Mar. 1/92 VAN 11 vs CGY 0 11-8-34 3-4 **CALGARY** Mike Cammalleri Nov. 27/09 12 – Mar. 12/75 VAN 4 at ATL 12

# **CANUCKS** VS JETS

2014.15 SEAS	ION :	SUMI	MARY	2 ۱	WINS	1 L	OSS		0 DT								
<b>AT VANCDUVER</b> Mar. 24, 2015 Feb. 3, 2015	Canu Canu		Jets Jets	2 2 (OT	7)	<b>ATT</b> 18,81 18,50		NCE	Lack/Hutchinson	<b>W GDA</b> Radim V Luca Sbi	rbata			AN I		Ĩ.	
<b>AT WINNIPEG</b> Apr. 4, 2015	Canu	cks 4	Jets	-	1	,	ENDA	NCE	GOALTENDER	W GDA Lee Ster				2	W.	®	,
GOALS BY PERIO	D	IST	2ND		BRD	OT	T	OTAL	POWER PLAY			%	PE	NALTY		NG	%
CANUCKS JETS		3 5	4 2		4 2	1 0		12 9	CANUCKS JETS	2-10 1-9		20.0% 11.1%		8- 8-			88.9% 80.0%
SHOTS BY PERIO	D	1ST	2ND	2	BRD	OT	T	OTAL									
CANUCKS JETS		37 32	28 33		26 26	2 1		93 92									
CANUCKS									JETS								
PLAYER Henrik Sedin Daniel Sedin Radim Vrbata Alex Burrows Dan Hamhuis Chris Higgins Luca Sbisa Alex Edler Ronalds Kenins Yannick Weber Nick Bonino Bo Horvat Kevin Bieksa Adam Clendening Derek Dorsett Jannik Hansen Shawn Matthias	GF 3 3 3 3 3 3 3 2 2 3 3 2 1 3 3 3 3 3 3 3	2 1 2 3 0 1 1 1 0 0 0 0 0 0 0 0 0 0 0	<b>A</b> 4 5 3 0 3 1 1 2 0 0 1 1 1 0 0 0 0	<b>P</b> 6 5 3 2 2 1 1 1 1 0 0 0 0	+/- 4 3 5 2 E 1 1 E 1 E 2 -1 2 2 -1 2 -2 -3 -1	PIM 2 0 0 0 4 0 2 0 2 0 2 0 17 0 2 0 2 0 0 17 0 2 0 0 0 0 0 0 0 0 0 0 0 0 0	<b>PP</b> 1 0 0 0 0 0 0 0 0 1 0 0 0 0 0 0 0 0 0	SH 0 0 0 0 0 0 0 0 0 0 0 0 0 0 0 0 0 0 0	PLAYER Blake Wheeler Bryan Little Mathieu Perreault Lee Stempniak Jiri Tlusty Michael Frolik Mark Scheifele Jim Slater Toby Enstrom Andrew Ladd Mark Stuart Jacob Trouba Tyler Myers Drew Stafford Ben Chiarot Eric O'Dell Adam Lowry	GF 3 2 2 2 3 3 3 3 3 3 3 2 2 2 1 1 3	2 1 0 2 1 1 1 1 0 0 0 0 0 0 0 0 0 0 0 0	<b>A</b> 1 2 3 0 1 0 0 1 1 1 1 1 1 1 1 0 0 0 0 0 0 0	<b>P</b> 3 3 2 2 1 1 1 1 1 1 1 1 0 0	+/- E -1 2 -1 -2 -2 -2 -2 -2 -2 -2 -2 -2 E -3 -1 1 E 1 1	PIM 4 2 0 0 2 0 0 0 0 2 2 0 0 0 2 0 0 0 2 0 0 0 2 0 0 0 0 0 0 0 0 0 0 0 0 0	<b>PP</b> 0 1 0 0 0 0 0 0 0 0 0 0 0 0 0 0 0 0 0	SH 0 0 0 0 0 0 0 0 0 0 0 0 0 0 0 0 0 0 0
Chris Tanev Linden Vey Sven Baertschi Ryan Stanton	3 3 1 1		0 0 0	00000	-1 -3 -1 1	0 0 4 2	0 0 0	0 0 0	Adam Pardy Chris Thorburn Jay Harrison Zach Bogosian Dustin Byfuglien TJ Galiardi Matt Halischuk Anthony Peluso	3 3 2 1 1 1 1 1	0 0 0 0 0 0 0 0	0 0 0 0 0 0 0	0 0 0 0 0 0	-1 3 -1 -2 E 1 E	0 0 4 2 0 0 9	0 0 0 0 0 0 0	0 0 0 0 0 0 0
<b>CANUCKS</b> Eddie Lack	<b>GPI</b> 3	<b>MIN</b> 178	<b>W-L-DT</b> 2-1-0	<b>GA</b> 9	<b>SA</b> 92	<b>SV</b> 83	<b>GAA</b> 3.03	<b>SV%</b> .902	<b>JETS</b> Ondrej Pavelec Michael Hutchinsor	<b>GPI</b> 2 n 1	<b>MIN</b> 121 59	<b>W-L-DT</b> 1-0-1 0-1-0	<b>GA</b> 7 3	<b>SA</b> 63 28	<b>SV</b> 56 25	<b>GAA</b> 3.48 3.05	<b>SV%</b> .889 .893
LAST Last Home Win:	М	NCDUN ar. 24/15			Ap	NNIPE	(5-4)		<b>LAST</b> Last Hat Trick:	Da	NCOUN	din		D	<b>/INNIPE</b> ean Syl <sup>1</sup>	vester	

Last Home Win: Last Road Win: Last Shutout:

Last Tie Game:

Last Shootout:

Feb. 25/03

Mar. 24/15 (5-2) Mar. 12/14 (3-2 SO) Dan Cloutier (8-0) Oct. 27/00 (1-1 @ VAN) Mar. 12/14 (3-2 W @ WPG)

### Apr. 4/15 (5-4) Feb. 13/04 (4-1) None

<b>LAST</b> Last Hat Trick:
Most Goals:
Canucks in OT: Canucks in SO:

Dec. 10/09 8 – Feb. 25/03 VAN 8 vs ATL 0 1-0-3 1-1

Dean Sylvester Nov. 22/99 6 – Nov. 22/99 VAN 3 @ ATL 6

89

# CANUCKS VS PREDATORS

2014.15 SEAS	SON SUMM	ARY	1 WIN	2 LO	SSES	0 OT				
AT VANCOUVER Nov. 2, 2014	Canucks 1	Predato	ors 3	<b>ATTEN</b> 18,395	IDANCE	<b>GDALTENDER</b> Lack/Rinne	<b>W GDAL</b> Filip Forsberg		THE REAL	
<b>AT NASHVILLE</b> Mar. 31, 2015 Jan. 13, 2015	Canucks 5 Canucks 1	Predato Predato	· · ·	<b>ATTEN</b> 17,113 15,726	IDANCE	<b>GDALTENDER</b> Lack/Rinne Lack/Rinne, Hutton	<b>W GDAL</b> Nick Bonino Colin Wilson		L	
GOALS BY PERIO	D 1ST	2ND	3RD	OT	TOTAL	POWER PLAY		%	PENALTY KILLING	%
CANUCKS	1	3	2	0	6	CANUCKS	2-8	25.0%	12-17	70.6%
PREDATORS	4	2	6	0	12	PREDATORS	5-17	29.4%	6-8	75.0%
SHOTS BY PERIO	D 1ST	2ND	3RD	OT	TOTAL					
CANUCKS	30	26	27	0	83					
PREDATORS	34	29	36	2	101					

CANUCKS									PREDATORS								
PLAYER	GP	G	A	Р	+/-	PIM	PP	SH	PLAYER	GP	G	A	Р	+/-	PIM	PP	SH
Alex Edler	3	2	0	2	-3	0	1	0	Colin Wilson	3	3	2	5	3	0	1	0
Linden Vey	3	1	1	2	-1	0	0	0	Filip Forsberg	3	3	1	4	2	0	1	0
Alex Burrows	2	1	1	2	E	15	0	1	Mike Fisher	2	2	2	4	Е	2	1	0
Nick Bonino	3	0	2	2	1	0	0	0	James Neal	2	0	4	4	3	4	0	0
Dan Hamhuis	2	0	2	2	2	0	0	0	Mike Ribeiro	3	0	3	3	1	2	0	0
Jannik Hansen	3	1	0	1	-1	2	0	0	Craig Smith	3	1	1	2	1	6	1	0
Chris Higgins	3	1	0	1	-1	6	1	0	Taylor Beck	3	1	0	1	1	0	0	0
Derek Dorsett	3	0	1	1	E	4	0	0	Cody Franson	1	1	0	1	E	0	1	0
Henrik Sedin	3	0	1	1	E	4	0	0	Viktor Stalberg	1	1	0	1	E	2	0	0
Chris Tanev	3	0	1	1	-1	0	0	0	Mattias Ekholm	3	0	1	1	E	0	0	0
Radim Vrbata	3	0	1	1	E	2	0	0	Paul Gaustad	3	0	1	1	1	0	0	0
Kevin Bieksa	3	0	0	0	-1	14	0	0	Seth Jones	3	0	1	1	-1	0	0	0
Shawn Matthias	3	0	0	0	-2	4	0	0	Victor Bartley	2	0	1	1	1	0	0	0
Luca Sbisa	3	0	0	0	-3	2	0	0	Matt Cullen	2	0	1	1	E	0	0	0
Daniel Sedin	3	0	0	0	-1	0	0	0	Anton Volchenkov	2	0	1	1	1	0	0	0
Zack Kassian	2	0	0	0	-3	0	0	0	Gabriel Bourque	3	0	0	0	E	0	0	0
Brad Richardson	2	0	0	0	-2	2	0	0	Roman Josi	3	0	0	0	3	0	0	0
Yannick Weber	2	0	0	0	2	0	0	0	Ryan Ellis	2	0	0	0	-1	0	0	0
Frank Corrado	1	0	0	0	-2	0	0	0	Calle Jarnkrok	2	0	0	0	-1	0	0	0
Bo Horvat	1	0	0	0	E	0	0	0	Olli Jokinen	2	0	0	0	E	0	0	0
Ronalds Kenins	1	0	0	0	E	2	0	0	Shea Weber	2	0	0	0	3	4	0	0
Tom Sestito	1	0	0	0	E	0	0	0	Viktor Arvidsson	1	0	0	0	E	0	0	0
Ryan Stanton	1	0	0	0	E	0	0	0	Eric Nystrom	1	0	0	0	E	0	0	0
									Derek Roy	1	0	0	0	E	0	0	0
									Mike Santorelli	1	0	0	0	-1	0	0	0

<b>CANUCKS</b> Eddie Lack	<b>GPI</b> 3	<b>MIN</b> 184	<b>W-L-DT</b> 1-2-0	<b>GA</b> 12	<b>SA</b> 101	<b>SV</b> 89	<b>GAA</b> 3.92	<b>SV%</b> .881	<b>PREDATORS</b> Pekka Rinne Carter Hutton	<b>GPI</b> 3 1	<b>MIN</b> 168 17	<b>W-L-DT</b> 2-0-1 0-0-0	<b>GA</b> 6 0	<b>SA</b> 73 10	<b>SV</b> 67 10	<b>GAA</b> 2.15 0.00	<b>SV%</b> .918 1.000
<b>LAST</b> Last Home Win: Last Road Win:	N	<b>ANCOU</b> Mar. 19/1 Mar. 31/1			Ja	<b>ASHVI</b> 1n. 13/1! lov. 2/1	5 (5-1)		<b>LAST</b> Last Hat Trick:	N	<b>ANCOU</b> 1arkus N 1n. 28/0	laslund		N	<b>ASHVI</b> 1artin E ec. 8/0	rat	

Last Tie Game: Last Shootout:

Last Shutout:

Mar. 31/15 (5-4 SO) Mar. 19/14 Eddie Lack (2-0) Mar. 16/04 (2-2 @ VAN) Mar. 31/15 (5-4 W @ NSH) Nov. 2/14 (3-1) Mar. 3/11 Pekka Rinne (3-0) Most Goals: Canucks in OT: Canucks in SO:

Jan. 28/02 7 – Twice 3-1-4 3-0

Dec. 8/09 6 – Four Times

90

# CANUCKS VS WILD

,	Canucks Canucks		Wild Wild			<b>ATTE</b> 18,46 18,438		ICE	<b>GDALTENDER</b> Lack/Dubnyk Miller/Dubnyk	<b>W GDAL</b> Alex Biega Thomas Va						Z	>
<b>AT MINNESUTA</b> Feb. 9, 2015	Canucks	3	Wild	5		<b>ATTE</b> 18,80	E <b>ndan</b> 4	ICE	<b>GDALTENDER</b> Miller, Lack/Dubnyk	<b>W GDAL</b> Ryan Suter			3		®		
GOALS BY PERIOD	15	T	2ND		3RD	DT	TI	DTAL	POWER PLAY			%	PI	ENALTY	KILLIN	G	%
CANUCKS	1		2		5	-		8	CANUCKS	0-6		0.0%		5-	8		62.5%
WILD	4	ļ	4		3	-		11	WILD	3-8		37.5%		6-	-6	10	00.0%
SHOTS BY PERIOD	15	т	2ND		3RD	OT	т	DTAL									
CANUCKS	2		25		37	-		91									
WILD	2		23		27	-		74									
	-	-	2.														
CANUCKS									WILD								
PLAYER	GP	G	A	Р	+/-	PIM	PР	SH	PLAYER	GP	G	A	Р	+/-	PIM	PP	SF
Henrik Sedin	3	1	3	4	3	0	0	0	Nino Niederreiter		3	î	4	4	0	0	0
Daniel Sedin	3	1	2	3	2	Õ	Õ	Ő	Ryan Suter	3	1	2	3	Ē	2	1	Ő
Bo Horvat	3	1	1	2	1	0	0	0	Jordan Schroeder	2	1	2	3	4	0	0	0
Dan Hamhuis	3	0	2	2	3	0	0	0	Mikko Koivu	3	0	3	3	-2	0	0	0
Chris Higgins	3	0	2	2	-5	0	0	0	Zach Parise	3	1	1	2	-2	0	0	0
Radim Vrbata	3	0	2	2	-1	2	0	0	Jared Spurgeon	3	1	1	2	-2	0	1	0
Shawn Matthias	3	1	0	1	1	0	0	0	Thomas Vanek	3	1	1	2	-1	4	0	0
Zack Kassian Ronalds Kenins	2 2	1 1	0 0	1 1	-2 2	0 0	0 0	0 0	Jonas Brodin Mikael Granlund	3 3	0 0	2 2	2 2	1 -1	2 0	0 0	0
Ryan Stanton	2	i	0	1	-1	0	0	0	Kvle Brodziak	3	1	0	1	-1	5	0	0
Alex Biega	1	1	ő	i	E	Ő	õ	0	Jason Pominville	3	i	0	1	-2	0	1	0
Alex Burrows	3	0	ĩ	i	ī	6	Õ	Ő	Jason Zucker	2	i	õ	i	-1	2	0	Ő
annik Hansen	3	0	1	1	Ē	Ō	0	0	Charlie Coyle	3	Ó	1	1	3	Ō	Ō	0
Luca Sbisa	3	0	1	1	2	2	0	0	Matt Dumba	3	0	1	1	2	0	0	0
Alex Edler	2	0	1	1	-2	8	0	0	Erik Haula	3	0	0	0	E	0	0	0
Derek Dorsett	3	0	0	0	1	10	0	0	Nate Prosser	3	0	0	0	2	2	0	0
Linden Vey	3	0	0	0	-3	0	0	0	Marco Scandella	3	0	0	0	-3	4	0	0
Nick Bonino	2	0	0	0 0	-2 1	2	0	0	Ryan Carter	2	0	0 0	0	E	5	0	0
Adam Clendening Chris Tanev	2 2	0 0	0 0	0	-2	0 0	0 0	0 0	Matt Cooke Justin Fontaine	1	0	0	0 0	E -1	0 0	0 0	0
	2	0	0	0	-2 E	2	0	0	Stephane Veilleux		0	0	0	-1 -1	0	0	0
Yannick Weber																	

<b>CANUCKS</b> Eddie Lack Ryan Miller	<b>GPI</b> 2 2	<b>MIN</b> 91 85	<b>W-L-DT</b> 1-0-0 0-2-0	<b>GA</b> 2 8	<b>SA</b> 36 37	<b>SV</b> 34 29	<b>GAA</b> 1.32 5.63	<b>SV%</b> .944 .784	<b>WILD</b> Devan Dubnyk	GPI 3	<b>MIN</b> 179	<b>W-L-DT</b> 2-1-0	<b>GA</b> 8	<b>SA</b> 91	<b>SV</b> 83	<b>GAA</b> 2.69	<b>SV%</b> .912
LAST	V	ANCOU	/ER		м	INNES	OTA		LAST	V	ANCOU	VER		м	INNES	OTA	
Last Home Win:	Fe	eb. 16/15	(3-2)		Fe	eb. 9/15	5 (5-3)		Last Hat Trick:	R	yan Kesl	er		Ν	larian (	Gaborik	
Last Road Win:	Μ	ar. 26/1	4 (5-2)		Fe	eb. 1/15	(4-2)			A	, pr. 7/11			D	ec. 7/0	2	
Last Shutout:	Ja	n. 4/12	. ,		Μ	lar. 19/1	2		Most Goals:	6	– Twice			6	– Four	times	
	R	oberto l	Luongo (3-0	))	Jo	sh Har	ding (2-0	0)	Canucks in OT:	8-	-3-10						
Last Tie Game:	Μ	ar. 10/0	4 (1-1 @ VAN	Ń)			0.		Canucks in SO:	1-	5						
Last Shootout:	Fe	b. 14/08	3 (5-4 L @ V	ÁN)													

# ALL-TIME PLAYOFF OPPONENTS

ALL-TIME P	LAYC	IFF	OPI	PON	ENT	S									HO	ME				RO	AD			
Team	Series	W	L	GP	W	L	GF	GA	РСТ	Last Mtg.	RD	Resul	t	Team	GP	W	L	GF	GA	GP	W	L	GF	GA
Anaheim	1	0	1	5	1	4	8	14	.200	2007	CSF	1-4	L	Anaheim	2	0	2	4	6	3	1	2	4	8
Arizona (WPG)	2	2	0	13	8	5	50	34	.615	1993	DSF	4-2	W	Arizona (WPG)	7	5	2	28	15	6	3	3	22	19
Boston	1	0	1	7	3	4	8	23	.429	2011	F	3-4	L	Boston	4	3	1	5	6	3	0	3	3	17
Buffalo	2	0	2	7	1	6	14	28	.143	1981	PRE	0-3	L	Buffalo	3	1	2	9	12	4	0	4	5	16
Calgary	6	2	4	32	15	17	96	101	.469	2004	CQF	3-4	L	Calgary	16	8	8	50	46	16	7	9	46	55
Chicago	5	2	3	28	12	16	77	92	.429	2011	CQF	4-3	W	Chicago	14	6	8	39	53	14	6	8	38	40
Colorado	2	0	2	10	2	8	26	40	.200	2001	CQF	0-4	L	Colorado	5	1	4	10	19	5	1	4	16	21
Dallas	2	2	0	12	8	4	31	23	.667	2007	CQF	4-3	W	Dallas	7	4	3	18	15	5	4	1	13	8
Detroit	1	0	1	6	2	4	16	22	.333	2002	CQF	2-4	L	Detroit	3	0	3	7	13	3	2	1	9	9
Edmonton	2	0	2	9	2	7	20	35	.222	1992	DF	2-4	L	Edmonton	4	2	2	12	12	5	0	5	8	23
Los Angeles	5	2	3	28	13	15	93	96	.464	2012	CQF	1-4	L	Los Angeles	15	6	9	43	47	13	7	6	51	49
Minnesota	1	0	1	7	3	4	17	26	.429	2003	CSF	3-4	L	Minnesota	4	1	3	10	17	3	2	1	7	9
Montreal	1	0	1	5	1	4	9	20	.200	1975	QF	1-4	L	Montreal	2	0	2	1	8	3	1	2	8	12
Nashville	1	1	0	6	4	2	14	11	.667	2011	CSF	4-2	W	Nashville	3	1	2	5	6	3	3	0	9	5
NY Islanders	2	0	2	6	0	6	14	26	.000	1982	F	0-4	L	NY Islanders	3	0	3	2	9	3	0	3	12	17
NY Rangers	1	0	1	7	3	4	19	21	.429	1994	F	3-4	L	NY Rangers	3	1	2	7	10	4	2	2	12	11
Philadelphia	1	0	1	3	1	2	9	15	.333	1979	PRE	1-2	L	Philadelphia	1	0	1	4	6	2	1	1	5	9
San Jose	2	1	1	9	4	5	28	28	.444	2013	CQF	0-4	L	San Jose	5	3	2	16	13	4	1	1	12	15
St. Louis	3	3	0	18	12	6	55	53	.667	2009	CQF	4-0	W	St. Louis	9	6	3	26	26	9	6	3	29	27
Toronto	1	1	0	5	4	1	16	9	.800	1994	CF	4-1	W	Toronto	3	3	0	10	3	2	1	1	6	6

TOTALS

42 16 26 233 99 124 620 717 .444

92

# ALL-TIME PLAYOFF OVERTIME

### ALL-TIME PLAYOFF OVERTIME

Apr. 22, 1975         @           Apr. 8, 1981         @           Apr. 8, 1982         Ca           Apr. 16, 1982         Lo           Apr. 18, 1982         @           Apr. 27, 1982         @           May 8, 1982         @           Apr. 6, 1983         @	<ul> <li>Montreal</li> <li>Buffalo</li> <li>algary</li> <li>os Angeles</li> <li>Los Angeles</li> <li>Chicago</li> <li>NY Islanders</li> <li>Calgary</li> </ul>	Al Haworth Dave Williams Steve Bozek Colin Campbell Jim Nill Mike Bossy Eddy Beers	Time 17:06 5:00 14:20 4:33 1:23 28:58 19:58 12:27	W-L L W U W W L L	Score 5-4 3-2 2-1 3-2 4-3 2-1 6-5	Date           May 27, 1995           Apr. 25, 1996           Apr. 16, 2001           Apr. 17, 2002           Apr. 25, 2003           May 2, 2003	Opponent Chicago @ Colorado @ Vancouver @ Detroit @ Minnesota @ Minnesota	Scorer Chris Chelios Joe Sakic Peter Forsberg Henrik Sedin Trent Klatt Brent Sopel	Time 5:35 0:51 2:50 13:59 3:42	W-L L U W W	Score 4-3 5-4 4-3 <b>4-3</b> 4-3
Apr. 8, 1981       @         Apr. 8, 1982       Ca         Apr. 16, 1982       Lo         Apr. 18, 1982       @         Apr. 27, 1982       @         May 8, 1982       @         Apr. 6, 1983       @	<ul> <li>Buffalo</li> <li>algary</li> <li>os Angeles</li> <li>Los Angeles</li> <li>Chicago</li> <li>NY Islanders</li> <li>Calgary</li> </ul>	Al Haworth Dave Williams Steve Bozek Colin Campbell Jim Nill Mike Bossy Eddy Beers	5:00 14:20 4:33 1:23 28:58 19:58	L W L W	3-2 2-1 3-2 4-3 2-1	Apr. 25, 1996 Apr. 16, 2001 <b>Apr. 17, 2002</b> Apr. 25, 2003 May 2, 2003	<ul> <li>@ Colorado</li> <li>@ Vancouver</li> <li>@ Detroit</li> <li>@ Minnesota</li> </ul>	Joe Sakic Peter Forsberg <b>Henrik Sedin</b> Trent Klatt	0:51 2:50 <b>13:59</b> 3:42	L L W	5-4 4-3 <b>4-3</b>
Apr. 8, 1982         Ca           Apr. 16, 1982         Lo           Apr. 18, 1982         @           Apr. 27, 1982         @           May 8, 1982         @           Apr. 6, 1983         @	algary os Angeles D Los Angeles O Chicago D NY Islanders	Dave Williams Steve Bozek Colin Campbell Jim Nill Mike Bossy Eddy Beers	14:20 4:33 1:23 28:58 19:58	W L W W	2-1 3-2 4-3 2-1	Apr. 16, 2001 Apr. 17, 2002 Apr. 25, 2003 May 2, 2003	<ul><li>@ Vancouver</li><li>@ Detroit</li><li>@ Minnesota</li></ul>	Peter Forsberg Henrik Sedin Trent Klatt	2:50 <b>13:59</b> 3:42	L W	4-3 <b>4-3</b>
Apr. 16, 1982 Lo Apr. 18, 1982 @ Apr. 27, 1982 @ May 8, 1982 @ Apr. 6, 1983 @	os Angeles D Los Angeles D Chicago D NY Islanders D Calgary	Steve Bozek Colin Campbell Jim Nill Mike Bossy Eddy Beers	4:33 1:23 28:58 19:58	L W W	3-2 4-3 2-1	<b>Apr. 17, 2002</b> Apr. 25, 2003 May 2, 2003	<ul><li><b>@ Detroit</b></li><li>@ Minnesota</li></ul>	Henrik Sedin Trent Klatt	<b>13:59</b> 3:42	w	4-3
Apr. 18, 1982         @           Apr. 27, 1982         @           May 8, 1982         @           Apr. 6, 1983         @	© Los Angeles © Chicago © NY Islanders © Calgary	Colin Campbell Jim Nill Mike Bossy Eddy Beers	1:23 28:58 19:58	W W	4-3 2-1	Apr. 25, 2003 May 2, 2003	@ Minnesota	Trent Klatt	3:42		
Apr. 27, 1982 @ May 8, 1982 @ Apr. 6, 1983 @	© Chicago NY Islanders © Calgary	Jim Nill Mike Bossy Eddy Beers	28:58 19:58	W	2-1	May 2, 2003				W	4-3
May 8, 1982 @ Apr. 6, 1983 @	NY Islanders Calgary	Mike Bossy Eddy Beers	19:58			<b>,</b> ,	@ Minnesota	Brent Sonel			
Apr. 6, 1983 @	Calgary	Eddy Beers		L	6-5	4 17 2004		bient soper	15:52	W	3-2
		,	12:27			Apr. 17, 2004	@ Calgary	Brendan Morrison	42:28	W	5-4
Apr. 10, 1983 Ca	algary			L	4-3	Apr. 19, 2004	Calgary	Martin Gelinas	1:25	L	3-2
		Greg Meredith	1:06	L	4-3	Apr. 11, 2007	Dallas	Henrik Sedin	78:06	w	5-
Apr. 5, 1989 @	© Calgary	Paul Reinhart	2:47	W	4-3	Apr. 15, 2007	@ Dallas	Taylor Pyatt	7:47	W	2-
Apr. 15, 1989 @	Calgary	Joel Otto	19:21	L	4-3	Apr. 19, 2007	Dallas	Brenden Morrow	6:22	L	0-
Apr. 6, 1991 @	Los Angeles	Wayne Gretzky	11:08	L	3-2	Apr. 27, 2007	@ Anaheim	Jeff Cowan	27:49	W	2-
Apr. 8, 1991 Lo	os Angeles	Cliff Ronning	3:12	W	2-1	May 1, 2007	Anaheim	Travis Moen	2:07	L	2-
May 3, 1992 Ed	dmonton	Joe Murphy	8:36	L	4-3	May 3, 2007	@ Anaheim	Scott Niedermayer	24:30	L	1-
Apr. 27, 1993 W	Vinnipeg	Teemu Selanne	6:18	L	4-3	Apr. 21, 2009	@ St. Louis	Alex Burrows	19:41	w	3-
Apr. 29, 1993 @	Winnipeg	Greg Adams	4:30	W	4-3	May 7, 2009	@ Chicago	Andrew Ladd	2:52	L	1-3
May 11, 1993 Lo	os Angeles	Gary Shuchuk	26:31	L	4-3	Apr. 15, 2010	Los Angeles	Mikael Samuelsson	8:52	W	3-
Apr. 26, 1994 @	Calgary	Geoff Courtnall	7:15	W	2-1	Apr. 17, 2010	Los Angeles	Anze Kopitar	7:28	L	2-
Apr. 28, 1994 Ca	algary	Trevor Linden	16:43	W	3-2	Apr. 24, 2011	@ Chicago	Ben Smith	15:30	L	3-
Apr. 30, 1994 @	© Calgary	Pavel Bure	22:20	W	4-3	Apr. 26, 2011	Chicago	Alex Burrows	5:22	w	2-
May 8, 1994 Da	allas	Sergio Momesso	11:01	W	2-1	Apr. 30, 2011	Nashville	Matt Halischuk	34:51	L	Е
May 16, 1994 @	Toronto	Peter Zezel	16:55	L	3-2	May 3, 2011	@ Nashville	Ryan Kesler	10:45	W	3-
May 24, 1994 To	oronto	Greg Adams	20:14	W	4-3	May 24, 2011	San Jose	Kevin Bieksa	30:18	w	3-
May 31, 1994 @	NY Rangers	Greg Adams	19:26	W	3-2	Jun. 4, 2011	Boston	Alex Burrows	0:11	w	3-
May 15, 1995 @	St. Louis	Cliff Ronning	1:48	W	6-5	Apr. 22, 2012	Los Angeles	Jarret Stoll	4:27	L	1-
May 21, 1995 @	Chicago	Joe Murphy	9:04	L	2-1	May 3, 2013	San Jose	Raffi Torres	5:31	L	2-
May 25, 1995 Ch	hicago	Chris Chelios	6:22	L	3-2	May 7, 2013	@ San Jose	Patrick Marleau	13:18	L	3-

### ALL-TIME PLAYOFF RESULTS

DATE	VISITORS			Home		W-L	
1975 QL	JARTER-FINAL						
Montrea	l win 4-1						
Apr. 13	Vancouver	2	@	Montreal	6	L	
Apr. 15	Vancouver	2	@	Montreal	1	W	
Apr. 17	Montreal	4	@	Vancouver	1	L	
Apr. 19	Montreal	4	@	Vancouver	0	L	
Apr. 22	Vancouver	4	@	Montreal	5 OT	L	
1976 PR	RELIMINARY RO	UND					
	ders win 2-0						
Apr. 6	Vancouver	3	@	NY Islanders	5	L	
Apr. 8	NY Islanders	3	@	Vancouver	1	L	
1979 PF	RELIMINARY RO	חאוו					
	ohia win 2-1						
Apr. 10	Vancouver	3	a	Philadelphia	2	W	
Apr. 12	Philadelphia	6		Vancouver	4	Ĺ	
Apr. 14	Vancouver	2	@	Philadelphia	7	Ĺ	
1000 01		חאוו					
Buffalo v	RELIMINARY RO	UND					
		1	ଜ	Puffala	r		
Apr. 8	Vancouver	1		Buffalo Buffalo	2 6	L	
Apr. 9	Vancouver	0	@ @			L	
Apr. 11	Buffalo	4	@ (a)	Vancouver	5 1	W	
Apr. 12	Buffalo	3	ക	Vancouver	I	L	

DATE	VISITORS			HOME		W-L
1981 PR	ELIMINARY RO	UND				
Buffalo v						
Apr. 8	Vancouver	2	@	Buffalo	3 OT	L
Apr. 9	Vancouver	2	@	Buffalo	5	L
Apr. 11	Buffalo	5	@	Vancouver	3	L
1982 SN	AYTHE DIVISIO	N SEI	MI-F	INAL		
Vancouv	er win 3-0					
Apr. 7	Calgary	3	a	Vancouver	5	W
Apr. 8	Calgary	1	@	Vancouver	2 OT	W
Apr. 10	Vancouver	3	@	Calgary	1	W
1982 SN	AYTHE DIVISIO	N FIN	AL			
	er win 4-1					
Apr. 15	Los Angeles	2	@	Vancouver	3	W
Apr. 16		3	@	Vancouver	2 OT	L
Apr. 18	Vancouver	4		Los Angeles	3 OT	W
Apr. 19	Vancouver	5			4	W
Apr. 21	Los Angeles	2	@	Vancouver	5	W
1982 C <i>A</i>	MPBELL CONF	EREN	CE	CHAMPIONSH	IIP	
Vancouv	er win 4-1					
Apr. 27	Vancouver	2	Ø	Chicago	1 OT	W
Apr. 29	Vancouver	1	@	Chicago	4	L
May 1	Chicago	3	Ø	Vancouver	4	W
May 4	Chicago	3	(a	Vancouver	5	W
May 6	Vancouver	6	a	Chicago	2	W

# **ALL-TIME PLAYOFF RESULTS**

	VISITORS			Home		W-L
	NLEY CUP CH ers win 4-0	AMP	ION	SHIP		
May 8	Vancouver	5	@	NY Islanders	6 OT	L
May 11	Vancouver	5		NY Islanders	6	Ĺ
May 13	NY Islanders	3	@	Vancouver	0	L
May 16	NY Islanders	3	@	Vancouver	1	L
Calgary w						
Apr. 6	Vancouver	3	@		4 OT	L
Apr. 7	Vancouver	3	@		5	L
Apr. 9 Apr. 10	Calgary Calgary	4 4		Vancouver Vancouver	5 3 OT	W L
•	YTHE DIVISIO	-			501	L
Calgary w		I ULI	11-1	INAL		
Apr. 4	Vancouver	3	@		5	L
Apr. 5	Vancouver	2		Calgary	4	L
Apr. 7	Calgary	0	@	Vancouver	7	w
Apr. 8	Calgary	5	@	Vancouver	1	L
1986 SM Edmontor	YTHE DIVISIOI 1 win 3-0	N SEI	MI-F	INAL		
Apr. 9	Vancouver	3	@	Edmonton	7	L
Apr. 10	Vancouver	1	@	Edmonton	5	L
Ap.r 12	Edmonton	5	0	Vancouver	1	L
Calgary w						
Apr. 5	Vancouver	4	@		3 OT	w
Apr. 6	Vancouver	2		Calgary	5	L
Apr. 8	Calgary	4		Vancouver	0	L
Apr. 9	Calgary	3		Vancouver	5	w
Apr. 11	Vancouver	0		Calgary	4	L
Apr. 13 Apr. 15	Calgary Vancouver	3 3	@ @	Vancouver Calgary	6 4 OT	W
1991 SMY	THE DIVISION	SEM	11-FI	NAL		
1991 SM\ Los Angel	es win 4-2				r	
1991 SM Los Angel Apr. 4	es win 4-2 Vancouver	6	@	Los Angeles	5	W
1 <b>991 SM\</b> Los Angela Apr. 4 Apr. 6	<b>es win 4-2</b> Vancouver Vancouver	6 2	@ @	Los Angeles Los Angeles	3 OT	L
1991 SM Los Angel Apr. 4 Apr. 6 Apr. 8	<b>es win 4-2</b> Vancouver Vancouver Los Angeles	6 2 1	@ @ @	Los Angeles Los Angeles Vancouver	3 OT 2 OT	L W
<b>1991 SMY</b> Los Angela Apr. 4 Apr. 6 Apr. 8 Apr. 10	<b>es win 4-2</b> Vancouver Vancouver Los Angeles Los Angeles	6 2 1 6	@ @ @	Los Angeles Los Angeles Vancouver Vancouver	3 OT 2 OT 1	L W L
1991 SM Los Angel Apr. 4 Apr. 6 Apr. 8	<b>es win 4-2</b> Vancouver Vancouver Los Angeles	6 2 1	@ @ @	Los Angeles Los Angeles Vancouver	3 OT 2 OT	L W
<b>1991 SMY</b> Los Angela Apr. 4 Apr. 6 Apr. 8 Apr. 10 Apr. 12 Apr. 14	<b>es win 4-2</b> Vancouver Vancouver Los Angeles Los Angeles Vancouver	6 2 1 6 4 4	@ @ @ @ @	Los Angeles Los Angeles Vancouver Vancouver Los Angeles Vancouver	3 OT 2 OT 1 7	L W L L
1991 SMY Los Angele Apr. 4 Apr. 6 Apr. 8 Apr. 10 Apr. 12 Apr. 14 1992 SM Vancouver	es win 4-2 Vancouver Vancouver Los Angeles Vancouver Los Angeles YTHE DIVISIOI r win 4-3	6 2 1 6 4 4 4 <b>N SEI</b>	@ @ @ @ @	Los Angeles Los Angeles Vancouver Vancouver Los Angeles Vancouver	3 OT 2 OT 1 7 1	L W L L
1991 SMY Los Angelo Apr. 4 Apr. 6 Apr. 8 Apr. 10 Apr. 12 Apr. 14 1992 SM Vancouve Apr. 18	es win 4-2 Vancouver Vancouver Los Angeles Vancouver Los Angeles YTHE DIVISIOI r win 4-3 Winnipeg	6 2 1 6 4 4 7 <b>N SEI</b> 3	@ @ @ @ Ø WI-F	Los Angeles Los Angeles Vancouver Vancouver Los Angeles Vancouver INAL Vancouver	3 OT 2 OT 1 7 1	L W L L L
1991 SMY Los Angel Apr. 4 Apr. 6 Apr. 8 Apr. 10 Apr. 12 Apr. 14 1992 SM Vancouver Apr. 18 Apr. 20	es win 4-2 Vancouver Vancouver Los Angeles Vancouver Los Angeles Vancouver Los Angeles YTHE DIVISIOI r win 4-3 Winnipeg Winnipeg	6 2 1 6 4 4 8 <b>N SEI</b> 3 2	@ @ @ @ Ø Ø @	Los Angeles Los Angeles Vancouver Vancouver Los Angeles Vancouver INAL Vancouver Vancouver	3 OT 2 OT 1 7 1 2 3	L W L L L W
1991 SMY Los Angel Apr. 4 Apr. 6 Apr. 8 Apr. 10 Apr. 12 Apr. 14 1992 SM Vancouver Apr. 18 Apr. 20 Apr. 22	es win 4-2 Vancouver Vancouver Los Angeles Los Angeles Vancouver Los Angeles YTHE DIVISIOI r win 4-3 Winnipeg Vancouver	6 2 1 6 4 4 7 <b>N SEI</b> 3	@ @ @ @ MI-F @ @	Los Angeles Los Angeles Vancouver Los Angeles Vancouver INAL Vancouver Vancouver Winnipeg	3 OT 2 OT 1 7 1 2 3 4	L W L L L
1991 SMY Los Angel Apr. 4 Apr. 6 Apr. 8 Apr. 10 Apr. 12 Apr. 14 1992 SM Vancouver Apr. 18 Apr. 20	es win 4-2 Vancouver Vancouver Los Angeles Los Angeles Vancouver Los Angeles YTHE DIVISIOI r win 4-3 Winnipeg Vancouver Vancouver	6 2 1 6 4 4 <b>N SEI</b> 3 2 2	@ @ @ @ MI-F @ @	Los Angeles Los Angeles Vancouver Vancouver Los Angeles Vancouver INAL Vancouver Vancouver	3 OT 2 OT 1 7 1 2 3	L W L L L W L
1991 SMY Los Angel Apr. 4 Apr. 6 Apr. 8 Apr. 10 Apr. 12 Apr. 14 1992 SM Vancouve Apr. 18 Apr. 20 Apr. 22 Apr. 24	es win 4-2 Vancouver Vancouver Los Angeles Los Angeles Vancouver Los Angeles YTHE DIVISIOI r win 4-3 Winnipeg Vancouver	6 2 1 6 4 4 8 <b>N SEI</b> 3 2 2 1	0 0 0 0 0 0 0 0 0	Los Angeles Los Angeles Vancouver Los Angeles Vancouver INAL Vancouver Vancouver Winnipeg Winnipeg	3 OT 2 OT 1 7 1 2 3 4 3	L W L L L W L L
1991 SMY Los Angel Apr. 4 Apr. 6 Apr. 8 Apr. 10 Apr. 12 Apr. 14 1992 SM Vancouver Apr. 18 Apr. 20 Apr. 20 Apr. 22 Apr. 24 Apr. 26	es win 4-2 Vancouver Los Angeles Los Angeles Vancouver Los Angeles YTHE DIVISIOI r win 4-3 Winnipeg Vancouver Vancouver Vancouver Winnipeg	6 2 1 6 4 4 7 <b>N SEI</b> 3 2 2 1 2	0 0 0 0 0 0 0 0 0 0 0	Los Angeles Los Angeles Vancouver Los Angeles Vancouver INAL Vancouver Vancouver Winnipeg Winnipeg Vancouver	3 OT 2 OT 1 7 1 2 3 4 3 8	L W L L W L L W
1991 SMY Los Angel Apr. 4 Apr. 6 Apr. 8 Apr. 10 Apr. 12 Apr. 14 1992 SM Vancouver Apr. 20 Apr. 20 Apr. 20 Apr. 20 Apr. 20 Apr. 24 Apr. 20 Apr. 20 Apr. 20 Apr. 20 Apr. 22 Apr. 24 Apr. 26 Apr. 28 Apr. 30	es win 4-2 Vancouver Vancouver Los Angeles Los Angeles Vancouver Los Angeles YTHE DIVISIOI r win 4-3 Winnipeg Vancouver Winnipeg Vancouver Winnipeg Vancouver Winnipeg Yancouver Winnipeg	6 2 1 6 4 4 <b>N SEI</b> 3 2 2 1 2 8 0	00000000000000000000000000000000000000	Los Angeles Los Angeles Vancouver Los Angeles Vancouver INAL Vancouver Winnipeg Winnipeg Vancouver Winnipeg	3 OT 2 OT 1 7 1 2 3 4 3 8 3	L W L L W L L W W
1991 SMY Los Angel Apr. 4 Apr. 6 Apr. 8 Apr. 10 Apr. 10 Apr. 12 Apr. 14 1992 SM Vancouve Apr. 20 Apr. 20 Apr. 22 Apr. 24 Apr. 26 Apr. 28 Apr. 30 1992 SM Edmontor	es win 4-2 Vancouver Vancouver Los Angeles Vancouver Los Angeles Vancouver Vancouver Vinnipeg Vancouver Vancouver Vancouver Winnipeg Vancouver Winnipeg Vancouver Winnipeg Vancouver Winnipeg	6 2 1 6 4 4 8 2 2 1 2 8 0 0 N FIN	00000000000000000000000000000000000000	Los Angeles Los Angeles Vancouver Los Angeles Vancouver INAL Vancouver Winnipeg Winnipeg Vancouver Winnipeg Vancouver Winnipeg Vancouver	3 OT 2 OT 1 7 1 2 3 4 3 8 3	L W L L W L L W W W W
1991 SMY Los Angel Apr. 4 Apr. 6 Apr. 8 Apr. 10 Apr. 12 Apr. 14 1992 SM Vancouve Apr. 20 Apr. 20 Apr. 22 Apr. 24 Apr. 26 Apr. 30 1992 SM Edmontor May 3	es win 4-2 Vancouver Vancouver Los Angeles Los Angeles Vancouver Los Angeles YTHE DIVISIOI r win 4-3 Winnipeg Vancouver Vancouver Vancouver Winnipeg Vancouver Winnipeg Vancouver Winnipeg Vancouver Winnipeg Vancouver Winnipeg Vancouver Winnipeg Vancouver Winnipeg Vancouver Winnipeg Vancouver Winnipeg	6 2 1 6 4 4 <b>N SEI</b> 3 2 2 1 2 8 0	@ @ @ @ @ @ @ @ @ @ @ @ @ @ @ @ @ @ @	Los Angeles Los Angeles Vancouver Los Angeles Vancouver INAL Vancouver Winnipeg Winnipeg Vancouver Winnipeg Vancouver Winnipeg Vancouver Winnipeg Vancouver	3 OT 2 OT 1 7 1 2 3 4 3 8 3 5	L W L L W L L W W
1991 SMY Los Angele Apr. 4 Apr. 6 Apr. 8 Apr. 10 Apr. 12 Apr. 14 1992 SM Vancouver Apr. 20 Apr. 20 Apr. 22 Apr. 24 Apr. 26 Apr. 30 1992 SM Edmontor May 3 May 4	es win 4-2 Vancouver Vancouver Los Angeles Vancouver Los Angeles Vancouver Vancouver Vinnipeg Vancouver Vancouver Vancouver Winnipeg Vancouver Winnipeg Vancouver Winnipeg Vancouver Winnipeg	6 2 1 6 4 4 8 2 2 1 2 8 0 0 <b>N FIN</b>	@ @ @ @ @ @ @ @ @ @ @ @ @ @ @ @ @ @ @	Los Angeles Los Angeles Vancouver Los Angeles Vancouver INAL Vancouver Winnipeg Winnipeg Vancouver Winnipeg Vancouver Winnipeg Vancouver	3 OT 2 OT 1 7 1 2 3 4 3 8 3 5 3 OT	L W L L W L L W W W L L
1991 SMY Los Angel Apr. 4 Apr. 6 Apr. 8 Apr. 10 Apr. 12 Apr. 14 1992 SM Vancouve Apr. 20 Apr. 20 Apr. 22 Apr. 24 Apr. 26 Apr. 30 1992 SM Edmontor May 3	es win 4-2 Vancouver Vancouver Los Angeles Los Angeles Vancouver Los Angeles YTHE DIVISIOI r win 4-3 Winnipeg Vancouver Vancouver Vancouver Winnipeg Vancouver Winnipeg Vancouver Winnipeg Vancouver Winnipeg Vancouver Winnipeg Vancouver Winnipeg Vancouver Winnipeg Vancouver Winnipeg Vancouver Winnipeg Vancouver Winnipeg	6 2 1 6 4 4 7 8 0 8 0 1 2 8 0 0 8 0 0 8 0 1 8 0 1 8 0 1 8 0 1 8 0 1 8 1 1 1 1	@ @ @ @ @ @ @ @ @ @ @ @ @ @ @ @ @ @ @	Los Angeles Los Angeles Vancouver Vancouver Los Angeles Vancouver INAL Vancouver Winnipeg Winnipeg Vancouver Winnipeg Vancouver Winnipeg Vancouver Winnipeg Vancouver	3 OT 2 OT 1 7 1 2 3 4 3 8 3 5 3 OT 4	L W L L W L L W W W W
1991 SMY Los Angele Apr. 4 Apr. 6 Apr. 8 Apr. 10 Apr. 12 Apr. 14 1992 SM Vancouver Apr. 18 Apr. 20 Apr. 22 Apr. 24 Apr. 24 Apr. 26 Apr. 28 Apr. 30 1992 SM Edmontor May 3 May 4 May 6	es win 4-2 Vancouver Vancouver Los Angeles Los Angeles Vancouver Los Angeles YTHE DIVISIOI r win 4-3 Winnipeg Vancouver Vancouver Winnipeg Vancouver Vancouver Winnipeg Vancouver Winnipeg Vancouver Vancouve	6 2 1 6 4 4 7 8 0 8 0 0 8 0 0 8 0 0 8 0 1 2 8 0 0 8 0 1 2 8 0 1 2 1 2 8 0 1 2 1 2 1 2 1 2 1 2 1 2 1 2 1 2 1 2 1	@ @ @ @ @ @ @ @ @ @ @ @ @ @ @ @ @ @ @	Los Angeles Los Angeles Vancouver Vancouver Los Angeles Vancouver INAL Vancouver Vancouver Winnipeg Vancouver Winnipeg Vancouver Winnipeg Vancouver Vancouver	3 OT 2 OT 1 7 1 2 3 4 3 8 3 5 3 OT 4 5	L W L L W L L W W U L W L
1991 SMY Los Angele Apr. 4 Apr. 6 Apr. 8 Apr. 10 Apr. 12 Apr. 14 1992 SM 1992 SM Vancouver Apr. 18 Apr. 20 Apr. 24 Apr. 24 Apr. 24 Apr. 26 Apr. 28 Apr. 30 1992 SM Edmontor May 3 May 4 May 6 May 8	es win 4-2 Vancouver Vancouver Los Angeles Los Angeles Vancouver Los Angeles YTHE DIVISIOI r win 4-3 Winnipeg Vancouver Vancouver Winnipeg Vancouver Winnipeg Vancouver Winnipeg Vancouver Winnipeg Vancouver Winnipeg Vancouver Winnipeg Vancouver Winnipeg Vancouver Vancouver Vancouver Vancouver Vancouver Vancouver Vancouver Vancouver Vancouver Vancouver Vancouver Vancouver Vancouver Vancouver Vancouver Vancouver	6 2 1 6 4 4 <b>X SEI</b> 3 2 2 1 2 8 0 <b>X FIN</b> 4 0 2 2	@ @ @ @ @ @ @ @ @ @ @ @ @ @ @ @ @ @ @	Los Angeles Los Angeles Vancouver Los Angeles Vancouver INAL Vancouver Winnipeg Winnipeg Vancouver Winnipeg Vancouver Winnipeg Vancouver Vancouver Vancouver Edmonton	3 OT 2 OT 1 7 1 2 3 4 3 8 3 5 9 3 OT 4 5 3	L W L L L W U L W W W L W L L
1991 SMY Los Angele Apr. 4 Apr. 6 Apr. 8 Apr. 10 Apr. 12 Apr. 14 1992 SM Vancouver Apr. 18 Apr. 20 Apr. 22 Apr. 24 Apr. 24 Apr. 26 Apr. 28 Apr. 20 Apr. 20 Apr	es win 4-2 Vancouver Vancouver Los Angeles Los Angeles Vancouver Los Angeles YTHE DIVISIOI r win 4-3 Winnipeg Vancouver Vancouver Winnipeg Vancouver Winnipeg Vancouver Winnipeg YTHE DIVISIOI v win 4-2 Edmonton Edmonton Vancouver Vancouver Vancouver Vancouver Vancouver YTHE DIVISIOI	6 2 1 6 4 4 7 8 0 <b>N SEI</b> 2 8 0 <b>N FIN</b> 4 0 2 2 3 0	@ @ @ @ @ @ @ @ @ @ @ @ @ @ @ @ @ @ @	Los Angeles Los Angeles Vancouver Los Angeles Vancouver INAL Vancouver Winnipeg Winnipeg Vancouver Winnipeg Vancouver Winnipeg Vancouver Vancouver Winnipeg Vancouver Edmonton Vancouver	3 OT 2 OT 1 7 1 2 3 4 3 8 3 5 5 3 OT 4 5 3 4	L W L L W L L W W W L L W L L W
1991 SMY Los Angele Apr. 4 Apr. 6 Apr. 8 Apr. 10 Apr. 12 Apr. 14 1992 SM Vancouver Apr. 18 Apr. 20 Apr. 22 Apr. 24 Apr. 26 Apr. 28 Apr. 20 Apr. 20 Apr	es win 4-2 Vancouver Vancouver Los Angeles Los Angeles Vancouver Los Angeles YTHE DIVISIOI r win 4-3 Winnipeg Vancouver Vancouver Winnipeg Vancouver Winnipeg Vancouver Winnipeg YTHE DIVISIOI v win 4-2 Edmonton Edmonton Vancouver Vancouver Vancouver Vancouver Vancouver YTHE DIVISIOI	6 2 1 6 4 4 7 8 0 <b>N SEI</b> 2 8 0 <b>N FIN</b> 4 0 2 2 3 0	@ @ @ @ @ @ @ @ @ @ @ @ @ @ @ @ @ @ @	Los Angeles Los Angeles Vancouver Los Angeles Vancouver INAL Vancouver Winnipeg Winnipeg Vancouver Winnipeg Vancouver Winnipeg Vancouver Vancouver Winnipeg Vancouver Edmonton Vancouver	3 OT 2 OT 1 7 1 2 3 4 3 8 3 5 5 3 OT 4 5 3 4	L W L L W L L W W W L L W L L W
1991 SMY Los Angel Apr. 4 Apr. 6 Apr. 8 Apr. 10 Apr. 12 Apr. 14 1992 SM Vancouver Apr. 18 Apr. 20 Apr. 22 Apr. 24 Apr. 20 Apr. 22 Apr. 24 Apr. 20 Apr. 22 Apr. 24 Apr. 26 Apr. 28 Apr. 30 1992 SM Edmontor May 3 May 4 May 6 May 8 May 10 May 12 1993 SM Vancouver Apr. 18 Apr. 21	es win 4-2 Vancouver Vancouver Los Angeles Los Angeles Vancouver Los Angeles YTHE DIVISIOI r win 4-3 Winnipeg Vancouver Winnipeg Vancouver Winnipeg YTHE DIVISIOI r win 4-2 Edmonton Edmonton Vancouver YTHE DIVISIOI r win 4-2 Winnipeg Winnipeg Winnipeg	6 2 1 6 4 4 7 2 2 1 2 8 0 <b>N FIN</b> 4 0 2 2 3 0 <b>N SEI</b>	@ @ @ @ @ @ @ @ @ @ @ @ @ @ @ @ @ @ @	Los Angeles Los Angeles Vancouver Los Angeles Vancouver INAL Vancouver Winnipeg Vancouver Winnipeg Vancouver Winnipeg Vancouver Vancouver Vancouver Edmonton Edmonton Vancouver	3 OT 2 OT 1 7 1 2 3 4 3 5 5 3 OT 4 5 3 4 3 3 4 3 4 3	L W L L L W W W L W L L W L
1991 SMY Los Angel Apr. 4 Apr. 6 Apr. 8 Apr. 10 Apr. 12 Apr. 14 1992 SM Vancouver Apr. 28 Apr. 20 Apr. 29 Apr. 20 Apr.	es win 4-2 Vancouver Vancouver Los Angeles Vancouver Los Angeles Vancouver Los Angeles YTHE DIVISION r win 4-3 Winnipeg Vancouver Winnipeg Vancouver Winnipeg Vancouver Winnipeg Vancouver Winnipeg Vancouver Winnipeg YTHE DIVISION vancouver Vancouv	6 2 1 6 4 4 7 8 0 <b>N FIN</b> 4 0 2 2 3 0 <b>N SEI</b> 2 2 4	@@@@@@@@@@@@@@@@@@@@@@@@@@@@@@@@@@@@@@	Los Angeles Los Angeles Vancouver Los Angeles Vancouver <b>INAL</b> Vancouver Winnipeg Vancouver Winnipeg Vancouver Winnipeg Vancouver Vancouver Edmonton Edmonton Edmonton <b>INAL</b> Vancouver	3 OT 2 OT 1 7 1 2 3 4 3 5 5 3 OT 4 5 3 4 3 3 4 3 5	L W L L L W W W L W L L W W L
1991 SMY Los Angel Apr. 4 Apr. 6 Apr. 8 Apr. 10 Apr. 12 Apr. 14 1992 SM Vancouver Apr. 20 Apr. 30 1992 SM Edmontor May 3 May 4 May 6 May 8 May 10 May 12 1993 SM Vancouver Apr. 18 Apr. 23 Apr. 25	es win 4-2 Vancouver Vancouver Los Angeles Los Angeles Vancouver Los Angeles YTHE DIVISIOI r win 4-3 Winnipeg Vancouver Winnipeg Vancouver Winnipeg Vancouver Winnipeg Vancouver Winnipeg Vancouver Winnipeg YTHE DIVISIOI r win 4-2 Edmonton Edmonton Vancouver	6 2 1 6 4 4 <b>N SEI</b> 3 2 2 1 2 8 0 <b>N FIN</b> 4 0 2 2 3 0 <b>N SEI</b> 2 2 4 3	@@@@@@ MI-F @@@@@@@ MI-F @@@@@@ @	Los Angeles Los Angeles Vancouver Los Angeles Vancouver <b>INAL</b> Vancouver Winnipeg Vancouver Winnipeg Vancouver Winnipeg Vancouver Vancouver Edmonton Edmonton Edmonton <b>INAL</b> Vancouver	3 OT 2 OT 1 7 1 2 3 4 3 5 5 3 OT 4 5 3 4 3 5 1	L W L L U W L L W W U U W W L W U U W W U W
1991 SMY Los Angel Apr. 4 Apr. 6 Apr. 8 Apr. 10 Apr. 12 Apr. 14 1992 SM Vancouver Apr. 28 Apr. 20 Apr. 29 Apr. 20 Apr.	es win 4-2 Vancouver Vancouver Los Angeles Los Angeles Vancouver Los Angeles YTHE DIVISIOI r win 4-3 Winnipeg Vancouver Winnipeg Vancouver Winnipeg YTHE DIVISIOI r win 4-2 Edmonton Vancouver Vancouver Vancouver YTHE DIVISIOI r win 4-2 Edmonton Vancouver YTHE DIVISIOI r win 4-2 Winnipeg Vancouver YTHE DIVISIOI	6 2 1 6 4 4 7 8 0 <b>N FIN</b> 4 0 2 2 3 0 <b>N SEI</b> 2 2 4	@@@@@@@@@@@@@@@@@@@@@@@@@@@@@@@@@@@@@@	Los Angeles Los Angeles Vancouver Los Angeles Vancouver <b>INAL</b> Vancouver Winnipeg Vancouver Winnipeg Vancouver Winnipeg Vancouver Vancouver Edmonton Edmonton Edmonton <b>INAL</b> Vancouver	3 OT 2 OT 1 7 1 2 3 4 3 5 5 3 OT 4 5 3 4 3 3 4 3 5	L W L L L W W W L W L L W W L

DATE	VISITORS			HDME		W-L
	YTHE DIVISIOI es win 4-2	N FIN	AL			
May 2		2	a	Vancouver	5	W
May 5	Los Angeles Los Angeles	6	@ @	Vancouver	3	L
May 7	Vancouver	4		Los Angeles	7	L
May 9	Vancouver	7	@		2	Ŵ
May 11	Los Angeles	4	@		3 OT	L
May 13	Vancouver	3	@	Los Angeles	5	L
1994 WE Vancouve	STERN CONFE	RENC	CE Q	UARTER FIN	AL.	
Apr. 18	Vancouver	5	@	Calgary	0	W
Apr. 20	Vancouver	5	@		7	Ľ
Apr. 22	Calgary	4		Vancouver	2	Ĺ
Apr. 24	Calgary	3		Vancouver	2	L
Apr. 26	Vancouver	2	@		1 OT	W
Apr. 28	Calgary	2	@	Vancouver	3 OT	W
Apr. 30	Vancouver	4	@	Calgary	3 OT	W
1994 WE Vancouve	STERN CONFE	RENC	CE S	EMI-FINAL		
May 2	Vancouver	6	@	Dallas	4	W
May 4	Vancouver	3	@	Dallas	0	W
May 6	Dallas	4	@	Vancouver	3	L
May 8	Dallas	1	@	Vancouver	2 OT	W
May 10	Dallas	2	@	Vancouver	4	W
1994 WE	STERN CONFE	RENC	CE F	INAL		
Vancouve						
May 16	Vancouver	2	@	Toronto	3 OT	L
May 18	Vancouver	4	@	Toronto	3	W
May 20	Toronto	0	@		4	W
May 22	Toronto	0	@	Vancouver	2	W
May 24	Toronto	3	@	Vancouver	4 OT	W
	ANLEY CUP FINers win 4-3	AL				
May 31	Vancouver	3	@	NY Rangers	2 OT	W
June 2	Vancouver	1	@	NY Rangers	3	L
June 4	NY Rangers	5		Vancouver	1	L
June 7	NY Rangers	4		Vancouver	2	L
June 9	Vancouver	6	@	NY Rangers	3	W
June 11	NY Rangers	1		Vancouver	4	W
June 14	Vancouver	2	@	NY Rangers	3	L
1995 WE Vancouve	STERN CONFE r win 4-3	RENC	CE Q	UARTER-FIN	AL	
May 7	Vancouver	1	@	St. Louis	2	L
May 9	Vancouver	5	@	St. Louis	3	W
May 11	St. Louis	1	@	Vancouver	6	W
May 13	St. Louis	5	@	Vancouver	2	L
May 15	Vancouver	6	@	St. Louis	5 OT	W
May 17	St. Louis	8	-	Vancouver	2	L
May 19	Vancouver	5	@	St. Louis	3	W
1995 WE Chicago w	STERN CONFE	RENC	CE S	EMI-FINAL		
May 21	Vancouver	1	@	Chicago	2 OT	L
May 23	Vancouver	0	@		2	Ē
May 25	Chicago	3	@		2 OT	L
May 27	Chicago	4	@	Vancouver	3 OT	L
1996 WE	STERN CONFE	RENC	CE Q	UARTER-FIN	AL	
Colorado			-			
Apr. 16	Vancouver	2	@	Colorado	5	L
Apr. 18	Vancouver	5	@	Colorado	4	W
Apr. 20	Colorado	4	@		0	L
Apr. 22	Colorado	3	@	Vancouver	4	W
Apr. 25	Vancouver	4	@	Colorado	5 OT	L
Apr. 27	Colorado	3	@	Vancouver	2	L
	STERN CONFE	RENC	CE Q	UARTER-FIN	AL	

# ALL-TIME PLAYOFF RESULTS

DATE	VISITORS			HOME		W-L
	ESTERN CONF	ERENI	CE (		IAL	
Detroit w						
Apr. 17	Vancouver	4	@	Detroit	3 OT	W
Apr. 19	Vancouver	5	(a)		2	W
Apr. 21	Detroit	3	(a)	Vancouver	1	Ĺ
Apr. 23	Detroit	4	<b>a</b>		2	Ē
Apr. 25	Vancouver	0	<b>a</b>		4	Ē
Apr. 27	Detroit	6	@	Vancouver	4	Ĺ
2003 W	ESTERN CONF	ERENI	CE (	JUARTER-FIN	IAL	
	er win 4-3					
Apr. 10	St. Louis	6	@	Vancouver	0	L
Apr. 12	St. Louis	1	@		2	W
Apr. 14	Vancouver	1	@		3	L
Apr. 16	Vancouver	1	@		4	L
Apr. 18	St. Louis	3	@		5	W
Apr. 20	Vancouver	4	@		3	W
Apr. 22	St. Louis	1	@	Vancouver	4	W
	ESTERN CONF	ERENI	CE S	SEMI-FINAL		
	ta win 4-3	2	0	Vancauvar	4.0T	14/
Apr. 25 Apr. 27	Minnesota Minnesota	3 3	@ @		4 OT 2	WL
Apr. 27 Apr. 29	Vancouver	3	@ @		2	W
May 2	Vancouver	3	@ @		2 OT	W
May 2 May 5	Minnesota	7	@ @		201	L
May 7	Vancouver	1	@ @	Minnesota	5	L
		4	@ (a)		2	L
May 8	Minnesota	•		Vancouver	-	L
Calgary v	ESTERN CONF vin 4-3			JUARIER-FIN		
Apr. 7	Calgary	3	@	Vancouver	5	W
Apr. 9	Calgary	2	@	Vancouver	1	L
Apr. 11	Vancouver	2	@		1	W
Apr. 13	Vancouver	0	@	Calgary	4	L
Apr. 15	Calgary	2	@	Vancouver	1	L
Apr. 17	Vancouver	5	@	Calgary	4 OT	W
Apr. 19	Calgary	3	0	Vancouver	2 OT	L
	ESTERN CONF er win 4-3	ERENI	CEC	JUARTER-FIN	IAL	
Apr. 11	Dallas	4	a	Vancouver	5 OT	W
Apr. 13	Dallas	2	-	Vancouver	0	Ľ
Apr. 15	Vancouver	2	<b>a</b>	Dallas	ÎOT	Ŵ
Apr. 17	Vancouver	2	@		1	W
Apr. 19	Dallas	1	@	Vancouver	0 OT	L
Apr. 21	Vancouver	0	@	Dallas	2	L
Apr. 23	Dallas	1	@	Vancouver	4	W
2007 W	ESTERN CONF	ERENI	CE S	SEMI-FINAL		
Anaheim						
Apr. 25	Vancouver	1	@		5	L
Apr. 27	Vancouver	2	@		1 OT	W
Apr. 29	Anaheim	3		Vancouver	2	L
May 1	Anaheim	3		Vancouver	2 OT	L
May 3	Vancouver	1	@	Anaheim	2 OT	L
	ESTERN CONF er win 4-0	ERENI	CE (	JUARTER-FIN	IAL	
Apr. 15	St. Louis	1	(a)	Vancouver	2	W
Apr. 17	St. Louis	0		Vancouver	3	Ŵ
Apr. 19	Vancouver	3		St. Louis	2	Ŵ
Apr. 21	Vancouver	3	@		2 OT	Ŵ
2009 W Chicago v	ESTERN CONF	ERENI	CE S	SEMI-FINAL		
Apr. 30	Chicago	3	a	Vancouver	5	W
May 2	Chicago	6	@ @	Vancouver	3	L
May 2 May 5	Vancouver	3	@ @		1	Ŵ
May 7	Vancouver	1	@ @	Chicago	2 OT	L
May 9	Chicago	4	@ @	Vancouver	201	L
May 11	Vancouver	5	@	Chicago	7	Ĺ
,		2	-	-0-		-

DATE	VISITORS			HOME		W-L
	TERN CONFER	ENCE		UARTER-FINAL		
Vancouver		h	(a)	Vanceuver	3 OT	W
Apr. 15 Apr. 17	Los Angeles Los Angeles	2 3	@ @	Vancouver Vancouver	2 OT	L
Apr. 17 Apr. 19	Vancouver	3	@ @		5	L
Apr. 13 Apr. 21	Vancouver	6	@ @	Los Angeles Los Angeles	4	Ŵ
Apr. 23	Los Angeles	2	@ @	Vancouver	7	Ŵ
Apr. 25	Vancouver	4	@	Los Angeles	2	ŵ
2010 WES	TERN CONFER	ENCE	E SI	C C		
Chicago wi		_	_	-		
May 1	Vancouver	5	@	Chicago	1	w
May 3	Vancouver	2	@ @	Chicago	4	L
May 5	Chicago	5 7	@ @	Vancouver	2 4	L
May 7	Chicago Vancouver	4	@ @	Vancouver	4	W
May 9 May 11	Chicago	5	@ @	Chicago Vancouver	1	L
	U	-				L
2011 WEST Vancouver	FERN CONFERE win 4-3	NCE	QL	IARTER-FINAL		
Apr. 13	Chicago	0	@	Vancouver	2	W
Apr. 15	Chicago	3	@	Vancouver	4	W
Apr. 17	Vancouver	3	@	Chicago	2	W
Apr. 19	Vancouver	2	@	Chicago	7	L
Apr. 21	Chicago	5	@	Vancouver	0	L
Apr. 24	Vancouver	3	@	Chicago	4 OT	L
Apr. 26	Chicago	1	@	Vancouver	2 OT	W
2011 WEST Vancouver	FERN CONFERE win 4-2	NCE	SE			
Apr. 28	Nashville	0	@	Vancouver	1	W
Apr. 30	Nashville	2	@	Vancouver	1 OT	L
May 3	Vancouver	3	@	Nashville	2 OT	W
May 5	Vancouver	4	@	Nashville	2	w
May 7	Nashville	4 2	@ @	Vancouver	3 1	L W
May 9	Vancouver	Z	@	Nashville	I	vv
2011 WEST Vancouver	FERN CONFERE win 4-1	NCE	FII	NAL		
May 15	San Jose	2	@	Vancouver	3	W
May 18	San Jose	3	@	Vancouver	7	W
May 20	Vancouver	3	@	San Jose	4	L
May 22	Vancouver	4	@	San Jose	2	W
May 24	San Jose	2	@	Vancouver	3 OT	W
2011 STAN Boston win	LEY CUP FINA 4-3	L				
Jun. 1	Boston	0	@	Vancouver	1	W
Jun. 4	Boston	2	@	Vancouver	3 OT	W
Jun. 6	Vancouver	1	@	Boston	8	L
June 8	Vancouver	0	@	Boston	4	L
June 10	Boston	0	@	Vancouver	1	W
June 13	Vancouver	2	@	Boston	5	L
June 15	Boston	4	@	Vancouver	0	L
2012 WES Los Angeles	TERN CONFER	ENCE		UARTER-FINAL	,	
Apr. 11	Los Angeles	4	@	Vancouver	2	L
Apr. 13	Los Angeles	4	@	Vancouver	2	L
Apr. 15	Vancouver	0	@	Los Angeles	1	L
Apr. 18	Vancouver	3	@	Los Angeles	1	W
Apr. 22	Los Angeles	2	@	Vancouver	1	OT
2013 WES San Jose wi	TERN CONFER	ENCE		UARTER-FINAL		
May 1	San Jose	3		@ Vancouver	1	L
May 3	San Jose	3		@ Vancouver	2 OT	Ĺ
May 5	Vancouver	2		@ San Jose	5	Ē
May 7	Vancouver	3		@ San Jose	4 OT	L

# ALL-TIME PLAYOFF RESULTS/TEAM RECORDS

#### **ALL-TIME PLAYOFF SHUTOUTS**

Year	Date	Goaltender	Opponent	Score
1975	Apr. 19	Ken Dryden	Montreal	0-4
1980	Apr. 9	Bob Sauve	Buffalo	0-6
1982	May 13	Bill Smith	NY Islanders	0-3
1984	Apr. 7	<b>Richard Brodeur</b>	Calgary	7-0
1989	Apr. 8	Mike Vernon	Calgary	0-4
1989	Apr. 11	Mike Vernon	Calgary	0-4
1992	Apr. 30	Kirk McLean	Winnipeg	5-0
1992	May 4	Kirk McLean	Edmonton	4-0
1992	May 12	Bill Ranford	Edmonton	0-3
1994	Apr. 18	Kirk McLean	Calgary	5-0
1994	May 4	Kirk McLean	Dallas	3-0
1994	May 20	Kirk McLean	Toronto	4-0
1994	May 22	Kirk McLean	Toronto	2-0
1995	May 23	Ed Belfour	Chicago	0-2
1996	Apr. 20	Patrick Roy	Colorado	0-4
2002	Apr. 25	Dominik Hasek	Detroit	0-4
2003	Apr. 10	Chris Osgood	St. Louis	0-6
2004	Apr. 13	Miikka Kiprusoff	Calgary	0-4
2007	Apr. 13	Marty Turco	Dallas	0-2
2007	Apr. 19	Marty Turco	Dallas	0-1
2007	Apr. 21	Marty Turco	Dallas	0-2
2009	Apr. 17	Roberto Luongo	St. Louis	3-0
2011	Apr. 13	Roberto Luongo	Chicago	2-0
2011	Apr. 21	Corey Crawford	Chicago	0-5
2011	Apr. 28	Roberto Luongo	Nashville	1-0
2011	Jun. 1	Roberto Luongo	Boston	1-0
2011	Jun. 8	Tim Thomas	Boston	0-4
2011	Jun. 10	Roberto Luongo	Boston	1-0
2011	Jun. 15	Tim Thomas	Boston	0-4
2012	Apr. 15	Jonathan Quick	Los Angeles	0-1

#### ALL-TIME PLAYOFF COACHING

Rk	Coach	GP	W	L	PCT	
1	Roger Neilson	21	12	9	.571	
2	Pat Quinn	61	31	30	.508	
3	Alain Vigneault	68	33	35	.485	
4	Bob McCammon	7	3	4	.428	
5	Marc Crawford	31	12	19	.387	
6	Rick Ley	11	4	7	.364	
7	Harry Neale	14	3	11	.214	
8	Phil Maloney	7	1	6	.142	
9	Tom Watt	3	0	3	.000	

#### ALL-TIME PLAYOFF GOALTENDING

Rk	Player	GPI	MINS	GA	SO	AVG	W	L
1	K. McLean	68	4,189	198	6	2.84	34	34
2	R. Luongo	64	3,856	163	5	2.54	32	31
3	R. Brodeur	29	1,809	99	1	3.28	12	17
4	D. Cloutier	25	1,361	75	0	3.31	10	13
5	C. Schneider	10	463	20	0	2.59	1	4
6	G. Bromley	7	360	25	0	4.17	2	5
7	C. Hirsch	6	338	21	0	3.73	2	3
8	T. Gamble	4	249	16	0	3.85	1	3
9	G. Smith	4	257	14	0	3.27	1	3
10	A. Auld	4	241	10	0	2.48	1	2
11	S. Weeks	3	79	8	0	3.43	1	1
12	J. Garrett	3	78	4	0	3.08	1	0
13	J. Hedberg	2	98	4	0	2.45	1	1
14	B. Essensa	2	122	6	0	2.95	0	2
15	C. Ridley	2	120	8	0	4.00	0	2
16	P. Skudra	2	96	5	0	3.13	0	1
17	G. Hanlon	2	60	3	0	3.00	0	0
18	D. Sabourin	2	14	1	0	4.14	0	0
19	W. Young	1	60	5	0	5.00	0	1
20	K. Lockett	1	60	6	0	6.00	0	1
21	K. Whitmore	1	20	2	0	6.00	0	0
22	A. Raycroft	1	25	1	0	2.40	0	0

#### ALL-TIME PLAYOFF PENALTY SHOTS

- 1 Steve Duchesne, Los Angeles Kings, successful against Kirk McLean Game 4, Smythe Division Semi-Finals, Apr. 10, 1991
- 2 Pavel Bure unsuccessful against Mike Richter, NY Rangers Game 4, Stanley Cup Finals, June 7, 1994
- 3 Todd Bertuzzi unsuccessful against Dominik Hasek, Detroit Red Wings Game 3, Western Conference Quarter-Final, Apr. 21, 2002
- 4 Michael Frolik, Chicago Blackhawks, successful against Cory Schneider, Game 6, Western Conference Quarter-Final, Apr. 24, 2011
- 5 Alex Burrows unsuccessful against Corey Crawford, Chicago Blackhawks, Game 7, Western Conference Quarter-Final, Apr. 26, 2011
- 6 Dustin Brown, Los Angeles Kings, unsuccessful against Cory Schneider, Game 4, Western Conference Quarter-Final, Apr. 18, 2012

# ALL-TIME PLAYOFF SCORING

#### ALL-TIME TOP FIVE

Gai	mes Played		Go	als		As	sists		Pe	nalty Minutes		Def	enceman Points	
1	Trevor Linden	118	T-1	Trevor Linden	34	1	Trevor Linden	61	1	Dave Williams	181	1	Jyrki Lumme	40
2	Henrik Sedin	99		Pavel Bure	34	2	Henrik Sedin	52	2	Sergio Momesso	157	T-2	Alex Edler	28
3	Daniel Sedin	96	3	Geoff Courtnall	26	3	Daniel Sedin	44	3	Geoff Courtnall	121		Mattias Ohlund	28
4	Sami Salo	74	4	Cliff Ronning	24	4	Geoff Courtnall	35	4	Kevin Bieksa	113	4	Dave Babych	27
T-5	Cliff Ronning	72	5	Daniel Sedin	23	5	Cliff Ronning	34	5	Curt Fraser	108	5	Sami Salo	26
	Jyrki Lumme	72												

RK	Player	GP	G	A	PTS	PIM	RK	Player	GP	G	A	PTS	PIM	RK	Player	GP	G	A	PTS	PIM
1	Trevor Linden	118	34	61	95	90	T-68	Maxim Lapierre	34	3	3	6	88		Michael Grabner	9	1	0	1	0
2	Henrik Sedin	99	22	52	74	56		Taylor Pyatt	16	2	4	6	8		Brent Ashton	7	1	0	1	6
3	Daniel Sedin	96	23	44	67	78		Robert Dailey	7	2	4	6	14		Jerry Butler	7	1	0	1	2
4	Pavel Bure	60	34	32	66	72		Petri Skriko	10	1	5	6	0		Garry Monahan	7	1	0	1	4
5	Geoff Courtnall	65	26	35	61	121	T-72	Josef Beranek	14	3	2	5	12		Andre Boudrias	6	1	0	1	0
6	Cliff Ronning	72	24	34	58	48		John Gould	7	3	2	5	0		Todd Warriner	6	1	0	1	2
7	Jyrki Lumme	72	9	31	40	36		Robert Nordmark	7	3	2	5	8		Samuel Pahlsson	5	1	0	1	4
T-8	Thomas Gradin	38	17	21	38	20		Esa Tikkanen	6	3	2	5	2		Jose Charbonneau	3	1	0	1	4
	Ryan Kesler	57	12	26	38	71		Shane O'Brien	22	2	3	5	49		Donald Kozak	3	1	0	1	0
10	Greg Adams	53	15	19	34	16		Colin Campbell	19	2	3	5	98		Dennis Ververgaert		1	0	1	4
T-11	Stan Smyl	41	16	17	33	64		Roman Oksiuta	10	2	3	5	0		John McIntyre	24	0	1	1	16
12	Markus Naslund	45	13	20	33	46		Dixon Ward	9	2	3	5	0		Andrew Alberts	23	0	1	1	35
13	Alex Burrows	67	19	13	32	103		Paul Reinhart	7	2	3	5	4		Shawn Antoski	16	0	1	1	36
T-14	Mattias Ohlund	52	9	19	28	55		Murray Baron	24	0	5	5	20		Garry Valk	16	0	1	1	37
	Alex Edler	59	8	20	28	36		Richard Blight	5	0	5	5	2		Keith Ballard	14	0	1	1	8
16	David Babych	60	9	18	27	42	T-83	Gino Odjick	32	3	1	4	95		Cody Hodgson	12	0	1	1	2
17	Sami Salo	74	9	17	26	14		Bryan Smolinski	12	2	2	4	8		John Grisdale	10	0	1	1	15
T-18	Kevin Bieksa	65	10	15	25	113		Kevin McCarthy	11	2	2	4	12		Ronald Sedlbauer	10	0	1	1	19
	Brendan Morrison	43	8	17	25	38		Donald Lever	10	2	2	4	6		Josh Green	9	0	1	1	12
20	Murray Craven	34	8	15	23	22		Gerry O'Flaherty	7	2	2	4	6		Randall Gregg	7	0	1	1	8
21	Sergio Momesso	66	9	13	22	157		Tom Kurvers	6	2	2	4	12		Mike Robitaille	7	0	1	1	4
T-22	Ed Jovanovski	31	9	10	19	36		Jere Gillis	5	2	2	4	0		Bob Murray	6	0	1	1	13
	Jeff Brown	29	7	12	19	39		Jarkko Ruutu	24	1	3	4	32		Frantisek Kucera	6	0	1	1	0
	Christian Ehrhoff	35	5	14	19	24		Gerald Minor	12	1	3	4	25		Jay Mazur	6	0	1	1	8
T-25	Mikael Samuelsson		9	9	18	24		Anatoli Semenov	12	1	3	4	0		Michael Peca	5	0	1	1	8
	Mason Raymond	55	8	10	18	14		Artem Chubarov	27	0	4	4	4		Jan Hlavac	5	0	1	1	0
27	James Jr. Sandlak	33	7	10	17	30	T-94	Garth Butcher	14	2	1	3	24		David Booth	5	0	1	1	0
28	Russ Courtnall	17	5	11	16	23		Richard Sutter	7	2	1	3	12		Denis Pederson	4	0	1	1	4
T-29	Darcy Rota	30	10	5	15	82		Andrew Cassels	6	2	1	3	0		Harold Druken	4	0	1	1	0
	Ivan Boldirev	22	9	6	15	4		Paulin Bordeleau	5	2	1	3	0		Derek Roy	4	0	1	1	2
	Gerald Diduck	47	6	9	15	53		Ron Delorme	23	1	2	3	49		Pit Martin	3	0	1	1	2
T-32	Todd Bertuzzi	24	6	8	14	82		Marc Crawford	20	1	2	3	44		Ronald Stern	3	0	1	1	17
	Jannik Hansen	58	5	9	14	42		Per-Olov Brasar	13	1	2	3	0		James Carson	2	0	1	1	0
	Dave Williams	31	4	10	14	181		Dennis Kearns	11	1	2	3	8	T-168	Tim Hunter	46	0	0	0	74
T-35	Curt Fraser	27	4	9	13	108		Robert Kron	11	1	2	3	2		Robert Dirk	28	0	0	0	41
	Kyle Wellwood	22	3	10	13	0		Scott Lachance	8	1	2	3	6		Tanner Glass	24	0	0	0	18
	Ivan Hlinka	16	3	10	13	8		Mel Bridgman	7	1	2	3	10		Victor Oreskovich	19	0	0	0	12
T-38	Matt Cooke	32	8	4	12	30		Mark Kirton	4	1	2	3	7		Anders Eldebrink	13	0	0	0	10
	Martin Gelinas	33	6	6	12	26		Willie Mitchell	22	0	3	3	34		Jassen Cullimore	11	0	0	0	12
	Douglas Halward	28	6	6	12	77		Brian Glynn	17	0	3	3	10		Manny Malhotra	11	0	0	0	0
	Doug Lidster	41	2	10	12	36		Rick Rypien	17	0	3	3	47		Chris Tanev	10	0	0	0	0
T-42	Gary Lupul	25	4	7	11	11		Ryan Walter	13	0	3	3	8		Zack Kassian	8	0	0	0	6
	Igor Larionov	19	4	7	11	10		Blair MacDonald	8	0	3	3	2		Gregory Adams	7	0	0	0	21
	Petr Nedved	28	3	8	11	18		Jiri Slegr	5	0	3	3	4		Mike Keane	7	0	0	0	4
	Brent Sopel	42	2	9	11	10	T-112	Jeff Cowan	10	2	0	2	22		Bryan Allen	7	0	0	0	6
	Dan Hamhuis	28	2	9	11	20		Cam Neely	7	2	0	2	8		Jiri Bubla	6	0	0	0	7
	Neil Belland	21	2	9	11	23		Brent Peterson	3	2	0	2	9		Robert Lalonde	6	0	0	0	2
<b>T</b> 10	Lars Molin	19	2	9	11	7		Marek Malik	21	1	1	2	20		Andreas Schliebene		0	0	0	0
T-49	Harold Snepsts	44	1	9	10	99		Ryan Johnson	14	1	1	2	4		Mike Sillinger	6	0	0	0	2
	Bret Hedican	41	1	9	10	32		Jan Bulis	12	1	1	2	2		Dane Jackson	6	0	0	0	10
<b>T</b> 50	Tony Tanti	18	1	9	10	15		Patrik Sundstrom	11	1	1	2	9		Bryan Helmer	6	0	0	0	0
T-52	Steve Bernier	22	6	3	9	7		Robert Manno	10	1	1	2	12		Jeff Tambellini	6	0	0	0	2
	Trent Klatt	18	5	4	9	2		Christian Ruuttu	9	1	1	2	0		Dale Weise	6	0	0	0	4
	Lars Lindgren	25	3	6	9	14		Geoff Sanderson	7	1	1	2	4		Tracy Pratt	5	0	0	0	5
	Pavol Demitra	17	3	6	9	6		Martin Rucinsky	7	1	1	2	6		Mike Ridley	5	0	0	0	2
	Nathan LaFayette	20	2	7	9	4		Dave Capuano	6	1	1	2	5		Leif Rohlin	5	0	0	0	0
	Alex Mogilny	6	1	8	9	8		Trevor Letowski	12	0	2	2	8		Alek Stojanov	5	0	0	0	2
T-58	Tom Fergus	13	5	3	8	6		Lukas Krajicek	12	0	2	2	12		Mark Wotton	5	0	0	0	4
	Chris Higgins	34	4	4	8	4		Steven Bozek	10	0	2	2	4		Jim Agnew	4	0	0	0	6
	Mats Sundin	8	3	5	8	2		Brandon Reid	10	0	2	2	0		Drake Berehowsky	4	0	0	0	12
	Adrian Plavsic	13	1	7	8	4		Leon Rochefort	5	0	2	2	0		John Hughes	4	0	0	0	10
T-62	James Nill	20	4	3	7	73		Jean-Jacques Daigneau		0	2	2	0		Maurice Lemay	4	0	0	0	12
	Dana Murzyn	40	3	4	7	92		Jesse Belanger	3	0	2	2	2		David Logan	4	0	0	0	0
	Raffi Torres	23	3	4	7	28	T-131	Brad May	20	1	0	1	21		Larry Melnyk	4	0	0	0	2
	Brian Bradley	7	3	4	7	10		Aaron Rome	16	1	0	1	37		Robert Murphy	4	0	0	0	2
	Rick Lanz	14	2	5	7	6		Adrian Aucoin	10	1	0	1	2		Douglas Smith	4	0	0	0	6
	Chris Oddleifson	14	1	6	7	8		Darcy Hordichuk	10	1	0	1	14		Donald Brashear	4	0	0	0	0

# **ALL-TIME PLAYOFF RECORDS**

RK	Player	GP	G	A	PTS	PIM	RK	Player	GP	G	A	PTS	PIM	RK	Player	GP	G	A	PTS	PIM
	Nathan Smith	4	0	0	0	0		Rory Fitzpatrick	3	0	0	0	6		David Bruce	1	0	0	0	0
	Jason Garrison	4	0	0	0	2		Nolan Baumgartner	3	0	0	0	0		Larry Goodenough	1	0	0	0	2
	Frank Corrado	4	0	0	0	0		Peter Schaefer	3	0	0	0	0		Kevan Guy	1	0	0	0	0
	Gregg Boddy	3	0	0	0	0		Pat Kavanagh	3	0	0	0	2		Joey Kocur	1	0	0	0	0
	James Benning	3	0	0	0	0		Ossi Vaananen	3	0	0	0	2		Michel Petit	1	0	0	0	0
	Marc Bergevin	3	0	0	0	2		Alexandre Bolduc	3	0	0	0	0		Jim Dowd	1	0	0	0	0
	Craig Coxe	3	0	0	0	2		Andrew Ebbett	3	0	0	0	0		Tyler Bouck	1	0	0	0	0
	Tony Currie	3	0	0	0	10		Ab Demarco Jr.	2	0	0	0	0		Tommi Santala	1	0	0	0	0
	Howard Gassoff	3	0	0	0	0		Glen Cochrane	2	0	0	0	5		Matt Pettinger	1	0	0	0	0
	Dave Lowry	3	0	0	0	0		Ken Hammond	2	0	0	0	6		Jason King	1	0	0	0	0
	John McIlhargey	3	0	0	0	2		Mike Walton	2	0	0	0	5		Byron Bitz	1	0	0	0	15
	Peter Mcnab	3	0	0	0	0		Jevgeni Namestniko	v 2	0	0	0	2		Tom Sestito	1	0	0	0	2
	Robert Schmautz	3	0	0	0	0		Jason Strudwick	2	0	0	0	0		Steven Pinizzotto	1	0	0	0	0
	Robert Tudor	3	0	0	0	0		Robin Bawa	1	0	0	0	0							

#### SEASON

WINS		
Most	15	2011, 1994
Most Home	10	2011
Most Road	8	1994
Most Consecutive	5	Apr. 26-May 4/94, May 18-31/94
GDALS		
Most For	76	1994
Most Against	69	2011
OVERTIME		
Most Games	7	1994
Most Wins	6	1994
Most Losses	3	1995
POWER PLAY GOALS		
Most For	19	2011, 1994
Most Against	20	1994

29

26

46

### **SERIES**

#### GOALS

Most For Most Against Most, Both Teams

#### POWER PLAY GOALS

Most For Most Against Most, Both Teams

### SHORTHANDED GOALS

Most For

#### PENALTY MINUTES

Most **DVERTIME** Most Games

	•	1992 Division Semi-Final vs WPG
	9	2011 Conference Final vs SJ
1	0	1989 Division Semi-Final vs CGY
1	7	1989 Division Semi-Final vs CGY
3		
	7	1995 vs STL Western Conference Quarter Final
		(tied with CGY for most
		shorthanded goals in one series)
28	5	1982 Campbell Conference Final vs CHI
	3	1994 Western Conference
		Quarter-Final vs CGY (3-0)
	3	1995 Western Conference
		Semi-Final vs CHI (0-3)
	3	2007 Western Conference
		Quarter-Final vs DAL (2-1)
	3	2007 Western Conference

1992 Division Semi-Final vs WPG

1989 Division Semi-Final vs CGY

1989 Division Semi-Final vs CGY

### Semi-Final vs ANA (1-2)

#### GAME

OVERTIME		
Longest	78:06	Apr. 11/07 (VAN 5 vs DAL 4, <b>Henrik Sedin</b> scored at 18:06 in the fourth overtime. The total time
		played for the game was 138:06).
Shortest	0:11	Jun. 4/11 (VAN 3 vs BOS 2 – <b>Alex Burrows</b> )
GOALS		
Most	8	Apr. 26/92 (VAN 8 vs WPG 2)
		Apr. 28/92 (VAN 8 @ WPG 3)
Most Against	8	Jun. 6/11 (VAN 1 @ BOS 8)
	8	May 17/95 (VAN 2 @ STL 8)
Most, Both Teams	12	Apr. 20/94 (CGY 7 vs VAN 5)
POWER PLAY GOAL	S	
Most	4	Apr. 9/89 vs CGY
Most Against	4	May 7/10 vs CHI
Most, Both Teams	7	May 11/09 (VAN 5 @ CHI 7)
		Apr. 9/89 vs CGY
FASTEST TWO		
Shorthanded Goals	0:17	Christian Ruuttu at 4:31, Geoff Courtnall at 4:48
		of second period on May 15 vs STL. Previous
		record was 24 seconds set by Mtl Canadiens in
		1978 – an NHL record.
FASTEST GOAL TO	START GA	ME
с I	·08	Apr. 7/82 vs CGY (Stan Smyl)
Canucks	.00	Api. 7/ 02 vs COT (Stall Silly)
Canucks Opponent	:18	May 7/10 vs CHI (Brent Seabrook)
Opponent PENALTY MINUTES		
Opponent PENALTY MINUTES Most	:18	May 7/10 vs CHI (Brent Seabrook)
Opponent	:18	May 7/10 vs CHI (Brent Seabrook) Apr. 29/82 vs CHI
Opponent <b>PENALTY MINUTES</b> Most Most, Opponent	:18 106 90	May 7/10 vs CHI (Brent Seabrook) Apr. 29/82 vs CHI May 6/82 by CHI
Opponent <b>PENALTY MINUTES</b> Most Most, Opponent Most, Both Teams	:18 106 90	May 7/10 vs CHI (Brent Seabrook) Apr. 29/82 vs CHI May 6/82 by CHI
Opponent <b>PENALTY MINUTES</b> Most Most, Opponent Most, Both Teams <b>SHOTS ON GOAL</b>	:18 106 90 188	May 7/10 vs CHI (Brent Seabrook) Apr. 29/82 vs CHI May 6/82 by CHI Apr 29/82 vs CHI
Opponent <b>PENALTY MINUTES</b> Most Most, Opponent Most, Both Teams <b>SHOTS ON GOAL</b> Most	:18 106 90 188 56	May 7/10 vs CHI (Brent Seabrook) Apr. 29/82 vs CHI May 6/82 by CHI Apr 29/82 vs CHI Apr. 11/07 vs DAL
Opponent <b>PENALTY MINUTES</b> Most Most, Opponent Most, Both Teams <b>SHUTS UN GUAL</b> Most Most, Opponent	:18 :18 106 90 188 56 76	May 7/10 vs CHI (Brent Seabrook) Apr. 29/82 vs CHI May 6/82 by CHI Apr 29/82 vs CHI Apr. 11/07 vs DAL Apr. 11/07 by DAL
Opponent <b>PENALTY MINUTES</b> Most Most, Opponent Most, Both Teams <b>SHOTS ON GOAL</b> Most Most, Opponent Most, Both Teams	106 90 188 56 76 132	May 7/10 vs CHI (Brent Seabrook) Apr. 29/82 vs CHI May 6/82 by CHI Apr 29/82 vs CHI Apr. 11/07 vs DAL Apr. 11/07 by DAL Apr. 11/07 vs DAL

# ALL-TIME PLAYOFF RECORDS

חבחוחה			Most Points, Def.	15	Jeff Brown (1994)
PERIOD			Most Goals	16	Pavel Bure (1994)
00410			Most Goals, Def.	7	Ed Jovanovski (2003)
GOALS	_		Most GWG	3	Chris Higgins (2011)
Most	5	Jun. 9/94 vs NYR	Most and	,	Geoff Courtnall (1994)
Most Against	4	Jun. 13/11 @ BOS	Most PPG	5	Daniel Sedin (2011)
		Jun. 6/11 @ BOS	Mostri G	,	Trevor Linden (1994)
		Apr. 19/11 @ CHI	Most Assists	19	Henrik Sedin (2011)
		May 11/09 @ CHI	Most Assists, Def.	11	Jyrki Lumme (1994)
		Apr. 9/80 vs BUF	Most PIM	116	Dave Williams (1982)
		May 11/82 vs NYI	Most Shots	101	Pavel Bure (1994)
		Apr. 9/86 vs EDM	Longest Point Streak	16	Pavel Bure (1994)
		Apr. 20/94 vs CGY	Longest i onit Streak	10	(13-10-23)
		May 17/95 vs STL	Longost Cool Streek	5	
		Apr. 16/96 vs COL	Longest Goal Streak	5	Mikael Samuelsson (2010) Cliff Ronning (1991)
Most, Both Teams	8	Jun. 9/94 vs NYR	Longost Assist Stropk	6	
POWER PLAY GOALS			Longest Assist Streak		Henrik Sedin (2011)
Most	2		Most Games, Goalie	25	Roberto Luongo (2011)
MOSL	3	May 4/92 vs EDM	Most Wins, Goalie	15	Roberto Luongo (2011)
Most Against	2	Apr. 12/91 vs LA			Kirk McLean (1994)
Most Against	3	Apr. 9/80 vs BUF	Most Shutouts	4	Roberto Luongo (2011)
		Apr. 9/89 vs CGY		1544	Kirk McLean (1994)
	-	May 7/10 vs CHI	Most Minutes	1,544	Kirk McLean (1994)
Most, Both Teams	5	Apr. 9/89 vs CGY	SERIES		
SHOTS ON GOAL			Most Goals	7	Mikael Samuelsson (2010 vs LA)
Most	23	Apr. 13/12 vs LA		•	Pavel Bure (1995 vs STL)
Most, Opponent	22	May 3/07 @ ANA	Most Points	12	Henrik Sedin (2011 vs SJ)
Most, Both Teams	32	Jun. 9/94 vs NYR			Pavel Bure (1995 vs STL)
Fewest	2	May 9/11 @ NSH	Most Assists	11	Henrik Sedin (2011 vs SJ)
rewest	2	Apr. 2/96 vs COL	Most PIM	51	D. Williams (1982 vs CHI)
Fewest, Opponent	1	May 4/92 vs EDM	Most PP	2	Many times
Fewest, Both Teams	9	Apr. 8/89 vs CGY	Most Shots	30	Pavel Bure (1995 vs STL)
,		•		50	
FASTEST GOAL TO ST	ART PE	RIOD	GAME		
Canucks	:08	Apr. 7/82 vs CGY (Stan Smyl)	Most Saves	72	Roberto Luongo (Apr. 11/07 vs DAL)
Opponent	:18	May 7/10 vs CHI (Brent Seabrook)	Most Goals	3	Five times: Trevor Linden, (Most recent Apr.
FASTEST TWO GOALS	ŗ				25/96 @ COL), Doug Halward, Geoff Courtnall
					(2), Pavel Bure
Canucks	:15	Apr. 13/89 vs CGY (Rich Sutter 19:29, Garth	Most Assists	4	Henrik Sedin (May 22/11 vs SJ)
0	00	Butcher 19:44, 2nd)	Most Points	4	Henrik Sedin (May 22/11 vs SJ)
Opponent	:09	May 5/13 @ SJ (Logan Couture 1:40, Patrick			Trevor Linden (Apr. 9/89 vs CGY)
	14	Marleau 1:49, 3rd)			Geoff Courtnall (Apr. 4/91 vs LA)
Both Teams	:16	Apr. 17/04 @ CGY (Geoff Sanderson 10:15, Oleg			Pavel Bure (Apr. 26/92 vs WPG
		Saprykin 10:31, 2nd)			Geoff Courtnall (Apr. 30/92 vs WPG)
FASTEST THREE GOA	LS				Russ Courtnall (May 9/95 at STL)
Canucks	1:55	May 22/11 at SJ ( <b>Ryan Kesler</b> 9:16, Sami Salo	Most Shots	11	Geoff Courtnall (Apr. 30/92 vs WPG)
		10:55 & 11:11, 2nd)	Most PP Goals	2	Daniel Sedin (May 18/11 vs SJ)
Opponent	:38	Apr. 18/01 vs COL (Peter Forsberg 9:11, Joe Sakic			Sami Salo (May 22/11 at SJ)
opponent	150	9:28, E. Messier 9:49, 3rd)			Ryan Kesler (May 3/11 at NSH)
Both Teams	1:34	May 11/09 @ CHI ( <b>Daniel Sedin</b> 12:15, Patrick			Trevor Linden
		Kane 13:00, Jonathan Toews 13:49, 3rd)			(Most recent Apr. 25/96 at COL)
					Doug Halward (Apr. 7/84 vs CGY)
CAREER					Ivan Hlinka (Apr. 15/82 vs LA)
Most Playoff Years	11	Trevor Linden			
Most Games Played	118	Trevor Linden	PERIOD		
Most Points	95	Trevor Linden	Most Goals	2	11 players
Most Goals	34	Trevor Linden	Most Assists	3	Henrik Sedin (May 22/11 at SJ, 2nd)
		Pavel Bure	Most Points	3	Sami Salo (May 22/11 at SJ, 2nd)
Most GWG	7	Cliff Ronning			Henrik Sedin (May 22/11 at SJ, 2nd)
Most Goals, OT	3	Alex Burrows			Daniel Sedin (Apr. 21/10 at LA, 3rd)
Most Series-Winning Go	oals 2	Alex Burrows			Geoff Courtnall (Apr. 4/91, vs LA, 3rd)
		Daniel Sedin			Pavel Bure (June 9/94 vs NYR, 3rd)
		Greg Adams	Most PIM	37	Gino Odjick (May 17/95 vs STL)
Most Assists	61	Trevor Linden	Fastest Two Goals	0:16	Sami Salo (May 22/11 at SJ, 2nd)
Most PIM	181	Dave Williams	Fastest Two Goals, Opp.	3:00	Mike Bossy, NYI (May 16/82, 2nd)
Most Games, Goalie	68	Kirk McLean			
Most Wins, Goalie	34	Kirk McLean			
Most Shutouts, Goalie	6	Kirk McLean			
YEAR					
	71	David Runa (1004)			
Most Points	31	Pavel Bure (1994)			



WE ARE ALL CANUCKS