





PLAYOFF GUIDE

TABLE OF CONTENTS

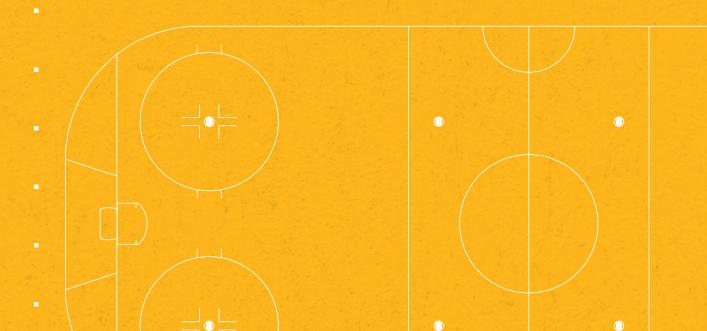
| 2020.21 Season Review | | | | | | 5 |
|--------------------------|--|--|--|--|-----|----|
| Penguins vs. Islanders . | | | | | . 2 | 27 |
| The Players | | | | | . 5 | 51 |
| Playoff History | | | | | 12 | 3 |





REVIEW

2020.21 REGULAR SEASON



2020.21 SEASON NOTES

SEASON RECAP

The 2020-21 season looked a little different than what hockey fans were used to as the NHL completed a 56-game regular-season schedule with re-aligned divisions. Pittsburgh competed in the 'East Division' along with the Boston Bruins, Buffalo Sabres, New Jersey Devils, New York Islanders, New York Rangers, Philadelphia Flyers and Washington Capitals. An additional caveat to the unusual season was that Pittsburgh only played the teams in their division eight times each (4 home/4 road).

New division? New schedule? Same Penguins. Pittsburgh finished tied for the league's fifth-best record [37-16-3], securing a playoff spot for the 15th-consecutive season. The Penguins 15-year playoff streak is the longest active postseason streak among all major North-American professional sports leagues. Since the 1967 NHL Expansion, the Penguins' 15-season playoff streak is the eighth-longest run of any NHL club.



EAST DIVISION LEADERS

Entering the 2020-21 season, 11 of the last 13 Eastern Conference Champions dating back to 2007-08 were housed in the East Division (Pittsburgh, 4; Boston, 3; New Jersey, 1; NY Rangers 1; Philadelphia, 1; Washington, 1) with the lone exception being Tampa Bay's Stanley Cup Final appearances in 2015 and 2020. The Penguins did more than hold their own in this stacked division – they thrived.

As a team, Pittsburgh finished with a 37-16-3 record and 77 points, good enough to help the club to its ninth division title in franchise history and first since the 2013-14 season. The Penguins .688 points percentage was also the third-best points percentage in team history. Pittsburgh also had no trouble filling the net in this shortened season, as its 193 goals for were tops in the NHL.

From an individual standpoint, Sidney Crosby (62 points) had the second-most points among all East Division skaters, while Jake Guentzel (23 goals) was tied for the fourthmost goals in the division. Defenseman Kris Letang's 45 points were good for third among and NHL blueliners.

NEW REGIME

The biggest surprise of the 2020-21 campaign was when general manager Jim Rutherford resigned from his position on January 27, 2021 due to personal reasons. Less than two weeks later on February 9, 2021, Pittsburgh announced the hiring of Ron Hextall as general manager and Brian Burke as president of hockey operations.

Hextall, an elite NHL goaltender in his playing days, had been in NHL management for more than 20 years prior to being hired, including a four-year stint as GM of the Philadelphia Flyers from 2014-18. Burke, a Harvard Law School graduate, had spent 31 years as an NHL executive and won the Stanley Cup as general manager of the Anaheim Ducks in 2006-07.

Following the additions of Burke and Hextall, Pittsburgh rattled off a 32-11-2 record in 45 games, good for the second-most points (tied) in the league during that span. Their biggest splash in their first year with the team was acquiring two-time Stanley Cup Champion, Jeff Carter, from the Los

Angeles Kings at the trade

deadline in exchange


STATS AS OF 05/13/2021
THE NHL REGULAR SEASON IS STILL ONGOING

for conditional 2022 third-round and 2023 fourth-round draft picks. Carter fit into the Penguins' lineup seamlessly, registering nine goals and 11 points in 14 games with the team. His nine goals over that span was the most on Pittsburgh.

HOMETOWN HEROES

Due to the COVID-19 pandemic and government and state regulations, the Penguins had to begin the season with no fans in the stands for their home games. It wasn't until March 2nd versus the Philadelphia Flyers that Pittsburgh played a game with fans in the stands, as it was approved to host fans at 15% capacity (2,800). The Penguins were then later granted an increased capacity of 25% (4,672) which began on April 15th against the Flyers.

If there was any question that fans in the



2020.21 SEASON NOTES CONTINUED



1,000 GAMES 1,000 GAMES 1,000 GAMES 1,000 GAMES 1,000 GAMES



SIDNEY CROSBY

FEBRUARY 20, 2021 VS. NEW YORK ISLANDERS

stands provide a home ice advantage, look no further. From their first game with patrons at PPG Paints Arena on March 2nd until the end of the season, the Penguins went 15-3-2 at home. The team's 15 wins and 32 points were third-most in the league at home during that span.

Overall, Pittsburgh's 22-4-2 record at home was best in the NHL while its .821 point percentage was the highest in franchise history, topping the 1992-93 Penguins team that had an .810 home points percentage.

The Penguins' home schedule included three homestands consisting of five games. In March, Pittsburgh played 12 games at home, the most home games in a single month in franchise history and tied for the secondmost home games in a month in NHL history.

FOLLOW THE LEADER

While withstanding 273 man-games lost, head coach Mike Sullivan put together another Jack Adams Award-worthy season in 2020-21.

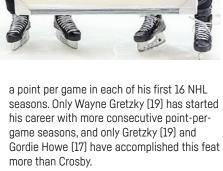
On his way to securing his sixth-straight postseason appearance with Pittsburgh, Sullivan reached a couple of personal milestones. On March 11 against Buffalo, Sullivan earned his 300th career win, becoming the fourth Americanborn head coach to reach the

milestone and was tied for the 13th fastest coach to reach 300 wins. A couple of weeks later on March 20 in New Jersey, Sullivan coached in his 400th game for the Penguins and on the same day surpassed Eddie Johnston (232) for the second-most wins in franchise history.

Sullivan has a 42-34 career record and 39-30 mark with Pittsburgh in the postseason. Sullivan will tie Dan Bylsma for the most playoff series coached [13] and needs four wins to tie Bylsma [43] for the most playoff wins in franchise history.

MVP-CALIBER PLAY

Sidney Crosby did what he's historically done throughout the entirety of his career – lead by example. The Penguins captain finished ninth in league scoring with 62 points (24G-38A) in 55 games. Crosby has averaged at least





Crosby also had the distinction of hitting the 20-goal plateau for the 13th time in his career, surpassing Mario Lemieux (12) and Evgeni Malkin (12) for the most 20-goal seasons in team history. Crosby also led the team in points for the 11th time in his career, tying him with Lemieux (11) for most such instances in franchise history.


Crosby's most notable milestone came on February 20th against the New York Islanders when he became the first player in franchise history to skate in 1,000 NHL games with the team. He also became the 350th player in NHL history to skate in 1,000 games, and his 1,276 points through his first 1,000 games were the eighth-most in NHL history. Crosby




2020.21 SEASON NOTES CONTINUED














was honored with a pre-game ceremony before Pittsburgh's come-from-behind 3-2 win, where he assisted on long-time teammate Kris Letang's game-winning goal.

OFFSEASON ACQUISITIONS

Jim Rutherford may not have finished the season as general manager of the team, but he clearly left his mark on them with the moves he made the previous offseason, helping to set Pittsburgh up for success. Rutherford made multiple trades, acquiring forward Kasperi Kapanen (Toronto), defenseman Mike Matheson (Florida) and forward Colton Sceviour (Florida). He also

signed free agent defenseman Cody Ceci and forwards Mark Jankowski and Evan Rodrigues to one-year deals.

Maybe Rutherford's best acquisition was the addition of Kapanen, who was originally drafted by Pittsburgh in the first round of the 2014 NHL Draft. Kapanen missed the Penguins' first three games of the season due to immigration issues, but once he was united on the second line with Evgeni Malkin the duo found instant chemistry. Over a 15-game stretch from Feb. 18-Mar. 16, Malkin [5G-12A] and Kapanen [5G-9A] combined for 31 points, helping Pittsburgh go 11-4-0 during that span. Kapanen finished the year with 30 points [11G-19A] in 40 games. His .75 points-

per-game average was the best of his career.

Ceci and Matheson teamed up to form a strong second defensive pairing, as they stayed paired for the majority of the year. The 27-year-old Ceci appeared in 53 games for Pittsburgh and registered 17 points (4G-13A) and had the second-highest plus-minus (+18) on the team. Matheson, 27, finished top-three among team blueliners with five goals (2nd) and 16 points (3rd), and also finished a career-high plus-9.

The depth acquisitions of forwards Jankowski, Rodrigues and Sceviour proved to be key as well, as they provided capable minutes for a Penguins squad that lost 273

2020.21 SEASON NOTES CONTINUED

man-games due to injury. Rodrigues finished with 14 points (7G-7A) in 35 games, finishing two goals shy of his career high of nine while seeing time on all four of Pittsburgh's lines. Jankowski and Sceviour each saw time on Pittsburgh's penalty killing unit.

MARCH OF THE PENGUINS

The Penguins played some of their best hockey of the 2020-21 campaign during the month of March, finishing the month in historic fashion. The team's 12-3-1 record in March gave them an NHL-best (tied) 25 points over that span. It also marked the third-best calendar month of March pointswise in team history:

| YEAR | GP | W | L | T/OTL | PTS |
|-----------|--------|----|---|-------|-----|
| 2012-13 | 15 | 15 | 0 | 0 | 30 |
| 2006-07 | 17 | 12 | 3 | 2 | 26 |
| 2020-21 | 16 | 12 | 3 | 1 | 25 |
| 2015-16* | 16 | 12 | 4 | 0 | 24 |
| 2018-19 | 16 | 10 | 3 | 3 | 23 |
| 1992-93 | 13 | 11 | 2 | 0 | 22 |
| 2007-08 | 15 | 10 | 4 | 1 | 21 |
| 2016-17* | 16 | 9 | 4 | 3 | 21 |
| 1991-92* | 14 | 10 | 3 | 1 | 21 |
| *WON STAN | LEY CL | ΙP | | | |


Sidney Crosby led the way for the Penguins with 21 points (7G-14A) in 15 games in March.

A STAPLE ON THE BLUELINE

Defenseman Kris Letang once again turned in an excellent campaign for Pittsburgh. The 34-year-old Letang finished tied for third in the league in scoring among all NHL defensemen with 45 points (7G-38A) and a plus-19 in 55 games. The 2020-21 season marked the fourth-straight season, and eighth overall, that Letang eclipsed the 40-point plateau.

Letang was as consistent as he's ever been in 2020-21, as he led Pittsburgh in average time-on-ice per game [24:39] for the seventhconsecutive season and 10th time in his career. His 13 multi-point games was tied with Edmonton's Tyson Barrie for the most among all NHL defensemen and were third overall on the team behind Sidney Crosby (18) and Jake Guentzel (14).

From a historical standpoint, Letang's 45 points gave him 582 in his career, as he surpassed Kevin Stevens (555) on March 13th at Buffalo for sole possession of eighth place on Pittsburgh's all-time points list.



GUENTZ-GOALS

Jake Guentzel has found a home on Sidney Crosby's left wing, and has proven to be one of the best pure goal scorers that Crosby has ever had at his disposal. Guentzel finished the 2020-21 season with the secondmost goals on the team (23). Only six left wingers scored more goals this season than Guentzel. His seven game-winning goals were also a career high, and tied for sixthmost in the NHL.


Guentzel reached the

100-goal milestone on

January 24th against the New York Rangers when he scored the game-winning goal in a 3-2 win. In doing so, he became the 17th player in team history, and 10th fastest, to record their first 100 NHL goals with Pittsburgh, doing so in his 249th career game.



When Todd Reirden was brought back to Pittsburgh as an assistant coach on September 2, 2020, one of his main duties was to bring the Penguins power play to a new level, and that he did. Despite a slow start to the season that saw the power play at one point ranked 26th (15.0%) in the league through 20 games, Reirden's coaching lifted



the Penguins to new heights as the season wore on. After 30 games, Pittsburgh's power play progressed to 22nd [18.6%] in the league and then continued to improve. The team's power play moved up to 14th (21.4%) in the league through 40 games, then eighth ranked (22.6%) through 50 games. The Penguins then ended the season with the fourth-ranked power play (23.7%) in the NHL.

The team's power-play success also led to personal success as Jared McCann's teamleading seven power-play goals were a career high, Overall, Pittsburgh got power-play goals from 12 different skaters in 2020-21.

JANUARY RECAP

TEAM RECORD: 5-3-1

GOALS FOR

GOALS AGAINST

34

POWER PLAY

16.7%

7/ 9

/4.∠

23/3

PENALTY KILL

INDIVIDUAL LEADERS

GOALS

Sidney Crosby

ASSISTS

Bryan Rust

POINTS

8

Sidney Crosby

WINS

3Casey DeSmith

Casey DeSmith

GOALS-AGAINST

SAVE PERCENTAGI

.875

Casey DeSmith

PLAYER PROFILE

71

EVGENI MALKIN



In his 15th NHL season, **Evgeni Malkin** climbed the Penguins leaderboard, passing Hall-of-Famer **Mario Lemieux** for the second-most games played in team history (916) on Jan. 30. In the same game, he passed **Jaromir Jagr** for the third-most points in Penguins history (1,080). On March 15 versus Boston, Malkin notched his 1,100th point, becoming the third Penguin to do so and fifth active player in NHL history to reach the milestone.

NOTE OF THE MONTH



- On Jan. 27, general manager Jim Rutherford resigned and Patrik Allvin assumed the role of interim general manager.
- Jake Guentzel scored his 100th career goal on Jan. 24 against the Rangers, becoming the 10th-fastest player (249 GP) to record his first 100 goals with the Penguins.
- Evgeni Malkin appeared in his 916th career game on Jan. 30 at the Rangers, passing Mario Lemieux for second-most in team history.
- With an assist on Jan. 30 at the Rangers, Evgeni Malkin passed Jaromir Jagr for the third-most points in Penguins history (1,080).
- With his 18th career overtime goal on Jan. 30 against the Rangers, Sidney Crosby passed Ilya Kovalchuk for the third-most OT goals in NHL history.
- Kris Letang's shootout winner on Jan. 22 against the Rangers was the 25th of his career, the most in NHL history among defensemen.
- Drew O'Connor made his NHL debut and recorded his first career point (A) on Jan. 26 at Boston. He became one of five active Penguins to record a point in his NHL debut.
- **Teddy Blueger** scored the third 5-on-3 shorthanded goal in franchise history on Jan. 19 against Washington.
- Pierre-Olivier Joseph notched a point (A) in his NHL debut on Jan. 22 at the Rangers, becoming the first Penguins defenseman since Derrick Pouliot (Dec. 20, 2014) to record a point in his NHL debut.
- Joseph registered three points (3A) on Jan. 30 against the Rangers, marking the ninth time a Penguins rookie defenseman has recorded a three-point game and first since **Alex Goligoski** on ec. 22, 2008.
- Mike Matheson appeared in his 300th NHL game while Evan Rodrigues appeared in his 200th career game on Jan. 13 against Philadelphia.
- Casey DeSmith earned his first NHL point with a shorthanded assist on Jan. 19 against Washington.
- Cody Ceci played in his 500th game on Jan. 26 at Boston and scored his first goal with the Penguins on January 28 at Boston.
- Mark Jankowski, Cody Ceci, Mike Matheson and Colton Sceviour all made their Pittsburgh debuts on Jan. 13 versus the Flyers.
- On Jan. 28 against Boston, Kevin Czuczman appeared in his first NHL game since 2014.

FEBRUARY RECAP

TEAM RECORD: 6-5-0

GOALS FOR

GOALS AGAINST

POWER PLAY

4/30

PENALTY KILL

INDIVIDUAL LEADERS

GOALS

ASSISTS

POINTS

WINS

GOALS-AGAINST AVERAGE

Casey DeSmith

Tristan Jarry Casey DeSmith

Jake Guentzel Bryan Rust Kris Letana

Jake Guentzel Kris Letang Sidney Crosby

Jake Guentzel Kris Letana

Tristan Jarry

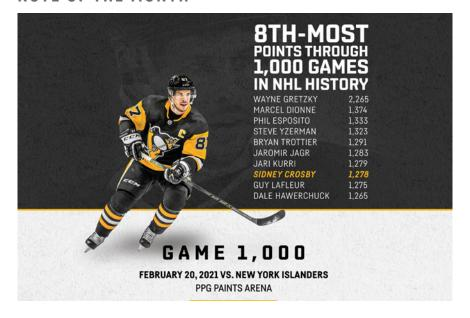
PLAYER PROFILE

BRYAN RUST



Coming off a career year in 2019-20, Bryan Rust picked up right where he left off. In 2020-21, Rust ranked third on the Penguins with 22 goals, behind only his two linemates Sidney Crosby [24] and Jake Guentzel [23]. Rust hit several milestones in 2020-21. including recording his 100th career assist on Feb. 14, his 200th point on April 9 and his 100th goal on May 1. Rust ranked in the top-5 among Penguins in goals (22, 3rd), assists (20, T-4th), points (42, 4th), and power-play goals (6, T-2nd).

NOTE OF THE MONTH



- On Feb. 9, the Penguins named Ron Hextall general manager and Brian Burke president of hockey operations.
- Sidney Crosby skated in his 1,000th career NHL game on Feb. 20 versus the New York Islanders, the first Penguin to reach the mark and the 350th of all-time.
- Tristan Jarry started in a career-high sevenstraight games from Feb. 14-27, going 5-2-0.
- Bryan Rust was named the NHL's Third Star of the Week for the week ending Feb. 14.
- Kasperi Kapanen recorded his 100th NHL point against the New York Islanders on Feb. 27.
- Bryan Rust recorded his 100th NHL assist on Feb. 14 versus the Washington Capitals.
- Pierre-Olivier Joseph skated 26:14 TOI on Feb. 1 at NYR, first player since Jacob Trouba in 2013 to skate 26-plus minutes with six or less career games.
- John Marino recorded a career-high 30:30 TOI on Feb. 1 at NYR. At the time, he was just the second player to skate 30-plus minutes in regulation in 2020-21, following Drew Doughty.
- On Feb. 1 against the Rangers, the Penguins debuted their adidas Reverse Retro jerseys.

MARCH RECAP

TEAM RECORD: 12-3-1

GOALS FOR

GOALS AGAINST

POWER PLAY

13/46

WINS

Tristan Jarry

PENALTY KILL

42/47

INDIVIDUAL LEADERS

GOALS

ASSISTS

Bryan Rust Sidney Crosby

POINTS

Sidney Crosby


GOALS-AGAINST AVERAGE

Casey DeSmith

Casey DeSmith

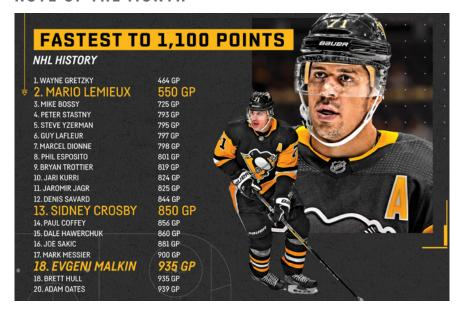
PLAYER PROFILE

SIDNEY CROSBY



Sidney Crosby once again was the driving force behind the Penguins' success this season, leading the team in scoring for a franchise record-tying 11th time. His season was full of milestones. including becoming the first Penguin to skate in 1,000 games with the team on Feb. 20. On March 25, Crosby became the eighth-fastest player in NHL history to record 1,300 points (1,017 GP). With 62 points in 55 games, Crosby became the second player in NHL history (Wayne Gretzky, 19) to begin his career with 16-straight point-per-game seasons.

NOTE OF THE MONTH



- The Penguins' 12 wins were tied for the most wins in the NHL in March. The 12 wins were tied for the second-most in a single month in team history.
- Pittsburgh ranked near the top among NHL teams during the month in points (25, T-1st), goals for (57, 4th), goals against (29, T-3rd), powerplay percentage (28.3%, 6th) and penalty kill percentage (85.7%, T-4th).
- Sidney Crosby was named one of the NHL's Stars of the Month after recording 21 points (7G-14A) and a plus-7 in 15 games. His 21 points were tied for the fifth best mark in the NHL in March.
- Crosby tallied his 1,300th point on March 25 against Buffalo, becoming the eighth-fastest player in NHL history to reach the mark.
- Mike Sullivan earned his 300th career win on March 11 at Buffalo, becoming the fourth American-born head coach with 300-plus wins and the 13th-fastest (tied) in NHL history to reach the milestone.
- On March 20 at New Jersey. Sullivan coached in his 400th game with Pittsburgh and surpassed Eddie Johnston (232) for the second-most wins with the Penguins.
- Evgeni Malkin notched his 1,100th point on March 15 versus Boston, the third Penguin to do so and fifth active player in NHL history to reach the milestone.
- Kris Letang (556) surpassed Kevin Stevens (555) for the eighth-most points in franchise history on March 13 at Buffalo.
- Radim Zohorna scored his first career goal on his first career shot on March 25 against Buffalo. Zohorna is the 22nd Penguin to score his first career goal in his first career game.
- Bryan Rust notched his fourth career hat trick on March 27 against the New York Islanders.
- Frederick Gaudreau made his Penguins debut on March 18, notched his first point as a Penguin (A) on March 24, and scored his first goal with Pittsburgh on March 27 against the Islanders.
- From March 6-13, Brandon Tanev had a careerhigh tying five-game point streak (1G-5A).
- Mark Friedman made his Pittsburgh debut on March 2 and scored his first career goal on March 4 against Philadelphia. Friedman became the 10th player since 2009-10 to score his first career goal against the team that drafted him.
- Marcus Pettersson played in his 200th career game on March 25 versus Buffalo.

APRIL/MAY RECAP

TEAM RECORD: 14-5-1

GOALS FOR

GOALS AGAINST

61

POWER PLAY

30.4%

14/46

Tristan Jarry (Min. 5 GP) **PENALTY KILL**

75.6%

34/4

INDIVIDUAL LEADERS

GOALS

ASSISTS

17

Sidney Crosby Kris Letang

ISTS POINTS

23

Sidney Crosby Jake Guentzel WINS

10

Tristan Jarry

GOALS-AGAINST SAVE AVERAGE PERCENTA

.908

Tristan Jarry (Min. 5 GP)

PLAYER PROFILE

77

CARTER



Jeff Carter quickly proved to be a perfect acquisition by general manager Ron Hextall. After his acquisition on April 12, Carter went on to score nine goals in 14 games, surpassing his goal total (8) in 40 games with Los Angeles prior to the trade. His offensive output included his first career four-goal game on May 6 vs. Buffalo, one of four four-goal games in the NHL this season, and the first for Pittsburgh since Feb. 3, 2013 [Chris Kunitz].

NOTE OF THE MONTH



- Pittsburgh clinched a playoff berth for the 15thstraight season, the longest active streak among all major North American Sports Leagues.
- On May 8, the Penguins locked up the East Division title, their ninth division title in franchise history and first since 2014.
- The Penguins acquired **Jeff Carter** on Apr. 12 in exchange for conditional 2022 third-round and 2023 fourth-round picks. Carter made his Pittsburgh debut on Apr. 15 against Philadelphia.
- On May 6 versus Buffalo, Carter notched his first career four-goal game, one of four fourgoal games in the NHL this season, and the first Pittsburgh four-goal game since Feb. 3, 2013 [Chris Kunitz].
- Sidney Crosby recorded a franchise-high 13th 20goal season on Apr. 24 against New Jersey.
- Crosby was named the Penguins' 2020-21 Team MVP and Players' Player Award Winner on May 6.
- In the regular season's final game on May 8,
 Maxime Lagace became the first Penguins goalie to record a shutout in his first game with the team.
- Bryan Rust scored his 100th career goal on May 1 at Washington. On Apr. 9 at New Jersey, Rust recorded his 200th career point.
- Kris Letang reached the 30-point mark for the seventh-straight season on April 6 against the Rangers
- **Tristan Jarry** became the 16th goaltender in franchise history to appear in 100 career games with Pittsburgh on May 4 at Philadelphia. Jarry's 58 wins through his first 100 games rank second in franchise history (**Matt Murray**, 62).
- Mike Matheson recorded his 100th career point on April 3 at Boston.
- Jason Zucker played in his 500th career game on April 22 versus the Devils.
- Colton Sceviour skated in his 500th game against Buffalo on May 8.
- **John Marino** played in his 100th game on April 24 against New Jersey.
- **Brian Dumoulin** accumulated a career-high sixgame point streak [2G-4A] from April 3-15.
- Frederick Gaudreau skated in his 100th career game on May 3 at Philadelphia. On May 6 versus Buffalo, Gaudreau tallied a career-high three points [3A].
- Cody Ceci recorded a career-long five-game point streak from April 17-24 (1G-4A).

FAST FACTS

| SCORING FIRST: | 23-4-2 |
|-------------------------------|---------|
| OPPONENT SCORING FIRST: | 14-12-1 |
| OUTSHOOTING OPPONENT: | 19-8-2 |
| OUTSHOT BY OPPONENT: | 17-7-1 |
| SHOTS EVEN: | 1-1-0 |
| LEADING AFTER ONE PERIOD: | 22-3-1 |
| LEADING AFTER TWO PERIODS: | 25-1-1 |
| TRAILING AFTER ONE PERIOD: | 6-10-1 |
| TRAILING AFTER TWO PERIODS: | 4-12-1 |
| ONE-GOAL DECISIONS: | 16-4-3 |
| TWO-GOAL DECISIONS: | 4-6 |
| THREE OR MORE GOAL DECISIONS: | 17-6 |
| SCORING FIVE OR MORE GOALS: | 16-1-0 |
| SCORING FOUR GOALS: | 8-1-0 |
| SCORING THREE GOALS: | 10-3-0 |
| SCORING TWO OR LESS GOALS: | 3-11-3 |
| ALLOWING FIVE OR MORE GOALS: | 1-6-0 |
| ALLOWING FOUR GOALS: | 5-4-0 |
| ALLOWING THREE GOALS: | 8-4-1 |
| ALLOWING TWO GOALS OR LESS: | 23-2-2 |
| | |

| FIRST-HALF RECORD: | 18-9-1 |
|---------------------------|-------------|
| SECOND-HALF RECORD: | 19-7-2 |
| | |
| RECORD BY MONTH | |
| JANUARY: | 5-3-1 |
| FEBRUARY: | 6-5-0 |
| MARCH: | 12-3-1 |
| APRIL: | 10-4-1 |
| MAY: | 4-1-0 |
| HOME RECORD: | 22-4-2 |
| ROAD RECORD: | 15-12-1 |
| RECORD IN BACK-TO-BACK | GAMES |
| FIRST GAME: | 8-1-0 |
| SECOND GAME: | 5-3-1 |
| 20-21 OVERTIME RECORD: | 8-3 |
| ALL-TIME OVERTIME RECORD: | 240-183-177 |
| 20-21 SHOOTOUT RECORD: | 3-1 |
| ALL-TIME SHOOTOUT RECORD: | 83-54 |

GOALS

| GOALS | 1ST | 2ND | 3RD | OT | TOTAL |
|---------|-----|-----|-----|----|-------|
| FOR | 58 | 65 | 65 | 5 | 193 |
| AGAINST | 46 | 52 | 55 | 2 | 155 |

SHOTS

| SHOTS ON GOAL | 1ST | 2ND | 3RD | ОТ | TOTAL |
|---------------|-----|-----|-----|----|-------|
| FOR | 551 | 596 | 511 | 26 | 1684 |
| AGAINST | 549 | 598 | 511 | 21 | 1679 |

INDIVIDUAL LEADERS

| GAMES PLAYED Jake Guentzel 56 Bryan Rust 56 Kris Letang 55 Sidney Crosby 55 | GAME-WINNING GOALS Jake Guentzel 7 Bryan Rust 6 Sidney Crosby 5 Jared McCann 3 Kasperi Kapanen 3 | SHORTHANDED ASSISTS Brian Dumoulin 1 Frederick Gaudreau 1 Jake Guentzel 1 Kris Letang 1 John Marino 1 Brandon Tanev 1 |
|--|---|--|
| POINTS Sidney Crosby 62 Jake Guentzel 57 Kris Letang 45 Bryan Rust 42 | EVEN-STRENGTH GOALS Sidney Crosby 18 Jake Guentzel 17 Bryan Rust 16 Kasperi Kapanen 10 | SHORTHANDED POINTS Teddy Blueger 3 Brandon Tanev 2 |
| GOALS Sidney Crosby 24 Jake Guentzel 23 Bryan Rust 22 Jared McCann 14 | EVEN-STRENGTH ASSISTS Kris Letang 23 Sidney Crosby 21 Jake Guentzel 21 | FACEOFF PCT. (MIN: 100) Sidney Crosby 53.6 Jeff Carter 49.8 |
| ASSISTS Kris Letang 38 Sidney Crosby 38 Jake Guentzel 34 Evgeni Malkin 20 | Kasperi Kapanen 16 EVEN-STRENGTH POINTS Sidney Crosby 39 | FACEOFFS TAKEN Sidney Crosby 1262 Teddy Blueger 413 Evgeni Malkin 358 |
| Bryan Rust 20 SHOTS | Jake Guentzel 38 Bryan Rust 31 Kris Letang 29 | GOALTENDER - GAMES Tristan Jarry 39 Casey DeSmith 20 |
| Sidney Crosby 159 Bryan Rust 154 Jake Guentzel 141 Kris Letang 132 | POWER-PLAY GOALS Jared McCann 7 Bryan Rust 6 Jake Guentzel 6 Sidney Crosby 5 | GOALTENDER - WINS Tristan Jarry 25 Casey DeSmith 11 |
| SHOOTING PCT. [MIN: 25 SHOTS] Jeff Carter 24.3 Jake Guentzel 16.3 Brandon Tanev 16.3 | POWER-PLAY ASSISTS Sidney Crosby 17 Kris Letang 14 Jake Guentzel 12 | GOALS-AGAINST AVERAGE Casey DeSmith 2.54 Tristan Jarry 2.75 |
| PENALTY MINUTES Kris Letang 32 Mike Matheson 28 | POWER-PLAY POINTS Sidney Crosby 22 Jake Guentzel 18 | SAVE PERCENTAGE Casey DeSmith .912 Tristan Jarry .909 |
| AVERAGE ICE TIME Kris Letang 24:39 | Kris Letang 15 Bryan Rust 11 SHORTHANDED GOALS | MINUTES PLAYED Tristan Jarry 2185 Casey DeSmith 1132 |
| Brian Dumoulin 22:21 John Marino 20:44 Sidney Crosby 20:24 Jake Guentzel 20:16 | Teddy Blueger 3 Zach Aston-Reese 1 Sidney Crosby 1 Brandon Tanev 1 | SHUTOUTS Tristan Jarry 2 Casey DeSmith 2 |

FINAL SEASON STATS

| PLAYER | POS | GP | G | Α | Р | +/- | PIM | PPG | SHG | GW | OT | S | S% | TOI/G | F0% |
|-----------------------|-----|----|----|----|----|-----|-----|-----|-----|----|----|-----|------|-------|------|
| SIDNEY CROSBY | С | 55 | 24 | 38 | 62 | 8 | 26 | 5 | 1 | 5 | 2 | 159 | 15.1 | 20:24 | 53.6 |
| JAKE GUENTZEL | L | 56 | 23 | 34 | 57 | 7 | 28 | 6 | 0 | 7 | 1 | 141 | 16.3 | 20:16 | 25 |
| KRIS LETANG | D | 55 | 7 | 38 | 45 | 19 | 32 | 1 | 0 | 2 | 1 | 132 | 5.3 | 24:39 | 0 |
| BRYAN RUST | R | 56 | 22 | 20 | 42 | 9 | 18 | 6 | 0 | 6 | 0 | 154 | 14.3 | 19:43 | 50 |
| JARED MCCANN | L | 43 | 14 | 18 | 32 | 17 | 8 | 7 | 0 | 3 | 0 | 93 | 15.1 | 14:07 | 43.4 |
| KASPERI KAPANEN | R | 40 | 11 | 19 | 30 | 15 | 7 | 1 | 0 | 3 | 1 | 68 | 16.2 | 15:32 | 0 |
| EVGENI MALKIN | С | 33 | 8 | 20 | 28 | -4 | 24 | 4 | 0 | 0 | 0 | 72 | 11.1 | 17:44 | 42.5 |
| TEDDY BLUEGER | С | 43 | 7 | 15 | 22 | 10 | 16 | 0 | 3 | 1 | 0 | 49 | 14.3 | 14:51 | 48.7 |
| JASON ZUCKER | L | 38 | 9 | 9 | 18 | -8 | 21 | 1 | 0 | 1 | 0 | 67 | 13.4 | 15:41 | 30 |
| CODY CECI | D | 53 | 4 | 13 | 17 | 18 | 10 | 0 | 0 | 1 | 0 | 58 | 6.9 | 18:31 | |
| BRANDON TANEV | L | 32 | 7 | 9 | 16 | 12 | 22 | 0 | 1 | 0 | 0 | 43 | 16.3 | 14:26 | 27.3 |
| MIKE MATHESON | D | 44 | 5 | 11 | 16 | 9 | 28 | 0 | 0 | 1 | 0 | 86 | 5.8 | 18:38 | |
| ZACH ASTON-REESE | L | 45 | 9 | 6 | 15 | 10 | 15 | 0 | 1 | 0 | 0 | 79 | 11.4 | 14:37 | 38.9 |
| EVAN RODRIGUES | С | 35 | 7 | 7 | 14 | -3 | 6 | 2 | 0 | 1 | 0 | 65 | 10.8 | 14:06 | 42.2 |
| BRIAN DUMOULIN | D | 41 | 4 | 10 | 14 | 18 | 12 | 0 | 0 | 0 | 0 | 50 | 8 | 22:21 | |
| JOHN MARINO | D | 52 | 3 | 10 | 13 | 5 | 8 | 1 | 0 | 1 | 0 | 56 | 5.4 | 20:44 | |
| JEFF CARTER | С | 14 | 9 | 2 | 11 | 9 | 0 | 1 | 0 | 1 | 0 | 37 | 24.3 | 16:55 | 49.8 |
| MARK JANKOWSKI | С | 45 | 4 | 7 | 11 | 4 | 6 | 0 | 0 | 0 | 0 | 35 | 11.4 | 10:43 | 46.8 |
| COLTON SCEVIOUR | R | 46 | 5 | 5 | 10 | 0 | 2 | 0 | 0 | 0 | 0 | 53 | 9.4 | 9:35 | 27.8 |
| FREDERICK GAUDREAU | С | 19 | 2 | 8 | 10 | 10 | 2 | 0 | 0 | 0 | 0 | 20 | 10 | 13:04 | 53.7 |
| MARCUS PETTERSSON | D | 47 | 2 | 7 | 9 | 8 | 22 | 0 | 0 | 0 | 0 | 46 | 4.4 | 16:29 | |
| SAM LAFFERTY | R | 34 | 0 | 6 | 6 | -6 | 25 | 0 | 0 | 0 | 0 | 33 | 0 | 9:47 | 52.4 |
| PIERRE-OLIVIER JOSEPH | D | 16 | 1 | 4 | 5 | 1 | 6 | 0 | 0 | 0 | 0 | 27 | 3.7 | 16:47 | |
| ANTHONY ANGELLO | R | 19 | 2 | 2 | 4 | 4 | 8 | 1 | 0 | 0 | 0 | 19 | 10.5 | 7:59 | |
| RADIM ZOHORNA | L | 8 | 2 | 2 | 4 | 4 | 4 | 0 | 0 | 1 | 0 | 8 | 25 | 9:02 | 62.5 |
| MARK FRIEDMAN | D | 5 | 2 | 1 | 3 | 3 | 5 | 0 | 0 | 0 | 0 | 6 | 33.3 | 11:04 | |
| CHAD RUHWEDEL | D | 17 | 0 | 2 | 2 | 3 | 14 | 0 | 0 | 0 | 0 | 16 | 0 | 14:42 | |
| DREW O'CONNOR | L | 10 | 0 | 1 | 1 | -2 | 2 | 0 | 0 | 0 | 0 | 8 | 0 | 8:57 | 50 |
| YANNICK WEBER | D | 2 | 0 | 0 | 0 | -3 | 0 | 0 | 0 | 0 | 0 | 1 | 0 | 11:19 | |
| JUUSO RIIKOLA | D | 2 | 0 | 0 | 0 | 0 | 0 | 0 | 0 | 0 | 0 | 1 | 0 | 11:26 | |
| KEVIN CZUCZMAN | D | 2 | 0 | 0 | 0 | -3 | 0 | 0 | 0 | 0 | 0 | 2 | 0 | 11:39 | |
| JOSH CURRIE | R | 1 | 0 | 0 | 0 | 0 | 0 | 0 | 0 | 0 | 0 | 0 | | 7:24 | 40 |

GOALTENDERS

| | PLAYER | GP | GS | W | L | OT | SA | GA | GAA | SV | SV% | S0 | G | Α | PIM | TOI |
|---|---------------|----|----|----|---|----|-------|-----|------|-------|-------|----|---|---|-----|---------|
| 1 | TRISTAN JARRY | 39 | 38 | 25 | 9 | 3 | 1,100 | 100 | 2.75 | 1,000 | 0.909 | 2 | 0 | 4 | 8 | 2185:18 |
| 2 | CASEY DESMITH | 20 | 17 | 11 | 7 | 0 | 543 | 48 | 2.54 | 495 | 0.912 | 2 | 0 | 1 | 0 | 1132:19 |
| 3 | MAXIME LAGACE | 1 | 1 | 1 | 0 | 0 | 29 | 0 | 0.00 | 29 | 1.000 | 1 | 0 | 0 | 0 | 60:00 |

HOME AND ROAD SCORING

HOME

| NAME | GP | G | Α | PTS | +/- |
|-----------------------|----|----|----|-----|-----|
| SIDNEY CROSBY | 27 | 14 | 22 | 36 | 15 |
| JAKE GUENTZEL | 28 | 7 | 20 | 27 | 13 |
| BRYAN RUST | 28 | 13 | 11 | 24 | 14 |
| KRIS LETANG | 28 | 4 | 20 | 24 | 23 |
| JARED MCCANN | 21 | 9 | 9 | 18 | 15 |
| KASPERI KAPANEN | 22 | 6 | 11 | 17 | 8 |
| EVGENI MALKIN | 17 | 4 | 11 | 15 | -1 |
| TEDDY BLUEGER | 22 | 6 | 6 | 12 | 8 |
| EVAN RODRIGUES | 20 | 5 | 4 | 9 | 2 |
| ZACH ASTON-REESE | 24 | 5 | 4 | 9 | 6 |
| MIKE MATHESON | 22 | 3 | 6 | 9 | 9 |
| BRIAN DUMOULIN | 22 | 2 | 7 | 9 | 17 |
| JEFF CARTER | 8 | 8 | 0 | 8 | 8 |
| CODY CECI | 26 | 2 | 6 | 8 | 8 |
| JOHN MARINO | 26 | 2 | 5 | 7 | 4 |
| JASON ZUCKER | 17 | 1 | 6 | 7 | 0 |
| FREDERICK GAUDREAU | 7 | 1 | 6 | 7 | 7 |
| BRANDON TANEV | 15 | 2 | 4 | 6 | 10 |
| COLTON SCEVIOUR | 23 | 2 | 1 | 3 | 0 |
| MARCUS PETTERSSON | 25 | 1 | 2 | 3 | 4 |
| SAM LAFFERTY | 16 | 0 | 3 | 3 | -3 |
| MARK FRIEDMAN | 3 | 1 | 1 | 2 | 4 |
| ANTHONY ANGELLO | 11 | 1 | 1 | 2 | 1 |
| RADIM ZOHORNA | 2 | 1 | 0 | 1 | 1 |
| CHAD RUHWEDEL | 8 | 0 | 1 | 1 | 3 |
| PIERRE-OLIVIER JOSEPH | 6 | 0 | 1 | 1 | -3 |
| MARK JANKOWSKI | 24 | 0 | 1 | 1 | -3 |
| JUUSO RIIKOLA | 2 | 0 | 0 | 0 | 0 |
| DREW O'CONNOR | 3 | 0 | 0 | 0 | 0 |
| JOSH CURRIE | 1 | 0 | 0 | 0 | 0 |
| ADAM JOHNSON | 4 | 0 | 0 | 0 | -2 |
| ERIK GUDBRANSON | 4 | 0 | 0 | 0 | 2 |
| ZACK TROTMAN | 4 | 0 | 0 | 0 | 3 |
| CHAD RUHWEDEL | 19 | 0 | 0 | 0 | 4 |
| PIERRE-OLIVIER JOSEPH | 6 | 0 | 1 | 1 | -3 |
| MARK JANKOWSKI | 24 | 0 | 1 | 1 | -3 |
| JUUSO RIIKOLA | 2 | 0 | 0 | 0 | 0 |
| DREW O'CONNOR | 3 | 0 | 0 | 0 | 0 |
| JOSH CURRIE | 1 | 0 | 0 | 0 | 0 |

ROAD

| NAME | GP | G | Α | PTS | +/- |
|-----------------------|----|----|----|-----|-----|
| JAKE GUENTZEL | 28 | 16 | 14 | 30 | -6 |
| SIDNEY CROSBY | 28 | 10 | 16 | 26 | -7 |
| KRIS LETANG | 27 | 3 | 18 | 21 | -4 |
| BRYAN RUST | 28 | 9 | 9 | 18 | -5 |
| JARED MCCANN | 22 | 5 | 9 | 14 | 2 |
| KASPERI KAPANEN | 18 | 5 | 8 | 13 | 7 |
| EVGENI MALKIN | 16 | 4 | 9 | 13 | -3 |
| JASON ZUCKER | 21 | 8 | 3 | 11 | -8 |
| BRANDON TANEV | 17 | 5 | 5 | 10 | 2 |
| MARK JANKOWSKI | 21 | 4 | 6 | 10 | 7 |
| TEDDY BLUEGER | 21 | 1 | 9 | 10 | 2 |
| CODY CECI | 27 | 2 | 7 | 9 | 10 |
| COLTON SCEVIOUR | 23 | 3 | 4 | 7 | 0 |
| MIKE MATHESON | 22 | 2 | 5 | 7 | 0 |
| ZACH ASTON-REESE | 21 | 4 | 2 | 6 | 4 |
| MARCUS PETTERSSON | 22 | 1 | 5 | 6 | 4 |
| JOHN MARINO | 26 | 1 | 5 | 6 | 1 |
| EVAN RODRIGUES | 15 | 2 | 3 | 5 | -5 |
| BRIAN DUMOULIN | 19 | 2 | 3 | 5 | 1 |
| PIERRE-OLIVIER JOSEPH | 10 | 1 | 3 | 4 | 4 |
| RADIM ZOHORNA | 6 | 1 | 2 | 3 | 3 |
| FREDERICK GAUDREAU | 12 | 1 | 2 | 3 | 3 |
| JEFF CARTER | 6 | 1 | 2 | 3 | 1 |
| SAM LAFFERTY | 18 | 0 | 3 | 3 | -3 |
| ANTHONY ANGELLO | 8 | 1 | 1 | 2 | 3 |
| MARK FRIEDMAN | 2 | 1 | 0 | 1 | -1 |
| CHAD RUHWEDEL | 9 | 0 | 1 | 1 | 0 |
| DREW O'CONNOR | 7 | 0 | 1 | 1 | -2 |
| KEVIN CZUCZMAN | 2 | 0 | 0 | 0 | -3 |
| YANNICK WEBER | 2 | 0 | 0 | 0 | -3 |

PENGUINS HOME/ROAD GOALTENDERS

| HOME | GP | MIN | W | L | OTL | GA | GAA | SA | sv | SVP | 80 |
|---------------|----|------|----|---|-----|----|------|-----|-----|-------|----|
| TRISTAN JARRY | 21 | 1227 | 16 | 3 | 2 | 48 | 2.35 | 649 | 601 | 0.926 | 1 |
| CASEY DESMITH | 7 | 404 | 5 | 1 | 0 | 13 | 1.93 | 198 | 185 | 0.934 | 1 |
| MAXIME LAGACE | 1 | 60 | 1 | 0 | 0 | 0 | 0 | 29 | 29 | 1.000 | 1 |
| ROAD | GP | MIN | W | L | OTL | GA | GAA | SA | sv | SVP | S0 |
| TRISTAN JARRY | 18 | 595 | 9 | 6 | 1 | 52 | 3.25 | 451 | 399 | 0.885 | 1 |
| CASEY DESMITH | 13 | 728 | 6 | 6 | 0 | 35 | 2.88 | 345 | 310 | 0.899 | 1 |

SPECIAL TEAMS

POWER PLAY

| NAME | G | Α | PTS |
|-----------------|---|----|-----|
| SIDNEY CROSBY | 5 | 17 | 22 |
| JAKE GUENTZEL | 6 | 12 | 18 |
| KRIS LETANG | 1 | 14 | 15 |
| BRYAN RUST | 6 | 5 | 11 |
| JARED MCCANN | 7 | 3 | 10 |
| EVGENI MALKIN | 4 | 5 | 9 |
| KASPERI KAPANEN | 1 | 3 | 4 |
| JOHN MARINO | 1 | 3 | 4 |
| JASON ZUCKER | 1 | 3 | 4 |
| EVAN RODRIGUES | 2 | 0 | 2 |
| RADIM ZOHORNA | 0 | 1 | 1 |
| MIKE MATHESON | 0 | 1 | 1 |
| ANTHONY ANGELLO | 1 | 0 | 1 |
| JEFF CARTER | 1 | 0 | 1 |

SHORTHANDED

| NAME | G | A | PTS |
|--------------------|---|---|-----|
| TEDDY BLUEGER | 3 | 0 | 3 |
| BRANDON TANEV | 1 | 1 | 2 |
| SIDNEY CROSBY | 1 | 0 | 1 |
| JOHN MARINO | 0 | 1 | 1 |
| BRIAN DUMOULIN | 0 | 1 | 1 |
| ZACH ASTON-REESE | 1 | 0 | 1 |
| FREDERICK GAUDREAU | 0 | 1 | 1 |
| KRIS LETANG | 0 | 1 | 1 |
| JAKE GUENTZEL | 0 | 1 | 1 |
| | | | |

EVEN STRENGTH

| NAME | G | Α | PTS |
|-----------------------|----|----|-----|
| SIDNEY CROSBY | 18 | 21 | 39 |
| JAKE GUENTZEL | 17 | 21 | 38 |
| BRYAN RUST | 16 | 15 | 31 |
| KRIS LETANG | 6 | 23 | 29 |
| KASPERI KAPANEN | 10 | 16 | 26 |
| JARED MCCANN | 7 | 15 | 22 |
| TEDDY BLUEGER | 4 | 15 | 19 |
| EVGENI MALKIN | 4 | 15 | 19 |
| CODY CECI | 4 | 13 | 17 |
| MIKE MATHESON | 5 | 10 | 15 |
| JASON ZUCKER | 8 | 6 | 14 |
| ZACH ASTON-REESE | 8 | 6 | 14 |
| BRANDON TANEV | 6 | 8 | 14 |
| BRIAN DUMOULIN | 4 | 9 | 13 |
| EVAN RODRIGUES | 5 | 7 | 12 |
| MARK JANKOWSKI | 4 | 7 | 11 |
| COLTON SCEVIOUR | 5 | 5 | 10 |
| JEFF CARTER | 8 | 2 | 10 |
| MARCUS PETTERSSON | 2 | 7 | 9 |
| FREDERICK GAUDREAU | 2 | 7 | 9 |
| JOHN MARINO | 2 | 6 | 8 |
| SAM LAFFERTY | 0 | 6 | 6 |
| PIERRE-OLIVIER JOSEPH | 1 | 4 | 5 |
| RADIM ZOHORNA | 2 | 1 | 3 |
| MARK FRIEDMAN | 2 | 1 | 3 |
| ANTHONY ANGELLO | 1 | 2 | 3 |
| CHAD RUHWEDEL | 0 | 2 | 2 |
| DREW O'CONNOR | 0 | 1 | 1 |

THE LAST TIME THE PENGUINS

RECORDED A SHUTOUT

HOME: 5/8/21 - vs. Buffalo (Lagace, 29 saves), 1-0 **ROAD:** 5/1/21 - at Washington (Jarry, 24 saves), 3-0

WERE SHUTOUT

HOME: 10/19/19 - vs. Vegas (Fleury, 29 saves), 3-0

ROAD: 2/28/21 at New York Islanders (Sorokin, 20 saves), 2-0

RECORDED A HAT TRICK

HOME: 5/6/21 – Jeff Carter vs. Buffalo, 8-4 win [4G] **ROAD:** 4/11/21 – Jake Guentzel at New Jersey, 5-2 win

OPPOSING PLAYER RECORDED A HAT TRICK

HOME: 11/15/18 - Brayden Point vs. Tampa Bay, 4-3, loss **ROAD:** 4/3/21 - Brad Marchand at Boston, 7-5 loss

PLAYER HAD A FOUR-GOAL GAME

HOME: 5/6/21 - Jeff Carter vs. Buffalo, 8-4 win (Houser) **ROAD:** 2/3/13 - Chris Kunitz at Washington (Holtby),

6-3 win

OPPOSING PLAYER HAD A FOUR-GOAL GAME

HOME: 10/28/00 - John Madden, Randy McKay (NJD)

(Aubin -5, Snow -3), 9-0 loss

ROAD: 1/16/15 - Kyle Okposo at NY Islanders (Fleury), 6-3 loss

PLAYER HAD A FIVE-GOAL GAME

HOME: 3/26/96 - Mario Lemieux vs. St. Louis

(Fuhr -1, Casey -4), 8-4 win

ROAD: 4/9/93 - Mario Lemieux at NY Rangers

(Hirsch -3, Richter -2), 10-4 win

OPPOSING PLAYER HAD A FIVE-GOAL GAME

NEVER

PLAYER HAD A PENALTY SHOT

HOME: 3/7/20 – Jared McCann vs. Washington (Holtby), NG

ROAD: 3/14/18 - Evgeni Malkin at NY Rangers (Georgiev), NG

OPPOSING PLAYER HAD A PENALTY SHOT

HOME: 3/24/21 - Victor Olofsson vs. Buffalo (Jarry), Goal **ROAD:** 4/8/21 - Chris Kreider vs. NY Rangers (Jarry), NG

WON IN OVERTIME

HOME: 1/19/21 - vs. Washington (5-4 - Crosby) **ROAD:** 4/29/21 - at Washington (5-4 - Guentzel)

LOST IN OVERTIME

HOME: 3/21/21 – vs. New Jersey (2-1 – Bratt) **ROAD:** 1/26/21 – at Boston (3-2 – Smith)

WON IN SHOOTOUT

HOME: 1/22/21 - vs. NY Rangers (4-3 - Letang) **ROAD:** 2/11/21 - at NY Islanders (4-3 - Crosby)

LOST IN SHOOTOUT

HOME: 4/15/21 - vs. Philadelphia (2-1 - Couturier) **ROAD:** 3/19/19 - at Carolina (3-2 - Hamilton)

WON WHEN TRAILING AFTER 2 PERIODS

HOME: 1/24/21 – vs. NY Rangers (3-2 win) (trailed 2-1 after 2) **ROAD:** 2/27/21 – at NY Islanders (4-3 win) (trailed 3-2 after 2)

LOST WHEN LEADING AFTER 2 PERIODS

HOME: 3/4/21 – vs. Philadelphia (4-3 loss) (led 3-2 after 2) **ROAD:** 2/23/20 – at Washinaton (5-3 OTL) (led 2-1 after 2)

SCORED WITH AN EXTRA ATTACKER

3/18/21 at New Jersey (Rust)

OPPONENT SCORED WITH AN EXTRA ATTACKER

4/20/21 vs. New Jersey (Johnsson)

SCORED A SHORTHANDED GOAL

HOME: 4/22/21 - vs. New Jersey (Blueger) **ROAD:** 4/3/21 - at Boston (Crosby)

ALLOWED A SHORTHANDED GOAL

HOME: 4/20/21 – vs. New Jersey (Sharangovich)

ROAD: 4/6/21 – at NY Rangers (Fox)

SCORED 2 OR MORE SHORTHANDED GOALS

1/8/19 vs. Florida (Rust & Sheahan)

ALLOWED 2 OR MORE SHORTHANDED GOALS

11/13/08 vs. Philadelphia (Gagne, 2)

SCORED A 3-ON-5 SHORTHANDED GOAL:

1/19/21 vs. Washington (Blueger)

TRANSACTIONS

- **Oct. 9 -** F Evan Rodrigues signed to a one-year contract.
- **Oct. 9 –** F Mark Jankowski signed to a one-year contract.
- **Oct. 9 -** F Josh Currie signed to a one-year contract.
- **Oct. 10** F Frederick Gaudreau signed to a one-year contract.
- **Oct. 10 -** G Maxime Lagace signed to a one-year contract.
- **Oct. 10 -** F Anthony Angello signed a two-year contract extension.
- **Oct. 17** F Sam Miletic signed a one-year contract extension.
- **Oct. 17 -** D Cody Ceci signed to a one-year contract.
- **Oct. 26 –** Assistant general manager Jason Karmanos relieved of his duties.
- **Oct. 26 -** Trevor Daley named as a hockey operations advisor
- **Nov. 4 -** Patrik Allvin promoted to assistant general manager
- **Jan. 3** D John Marino signed a six-year contract extension.
- Jan. 11 F Josh Currie, F Radim Zohorna, D Kevin Czuczman and D Cam Lee re-assigned to Wilkes-Barre/Scranton of the American Hockey League (AHL). F Jordan Nolan has been removed from his PTO and has been assigned to WBS.
- **Jan. 11 -** F Sam Poulin and F Nathan Legare assigned to their junior teams.
- Jan. 13 F Zach Aston-Reese, F Sam Miletic and D Zach Trotman placed on injured reserve. D Josh Maniscalco reassigned to Wilkes-Barre/Scranton of the American Hockey League (AHL).

- **Jan. 17** D Mike Matheson placed on injured reserve, retroactive to Jan. 15.
- Jan. 18 F Kevin Czuczman recalled to the taxi squad and F Sam Lafferty assigned to the taxi squad. F Anthony Angello and F Frederick Gaudreau assigned to Wilkes-Barre/Scranton of the AHL.
- **Jan. 22 –** D Pierre-Olivier Joseph recalled from the taxi squad on an emergency basis.
- **Jan. 26** F Drew O'Connor recalled from the taxi squad on an emergency basis.
- **Jan. 27 -** General manager Jim Rutherford resigns, Patrik Allvin named interim GM.
- Jan. 27 D Yannick Weber signed to a one-year, two-way contract.
- **Jan. 28 -** D Kevin Czuczman and F Sam Lafferty recalled from the taxi squad.
- **Jan. 28** F Anthony Angello, F Frederick Gaudreau, D Will Reilly, D Yannick Weber assigned to the taxi squad.
- Jan. 28 F Zach Aston-Reese placed on LTIR retroactive to January 13, D Juuso Riikola placed on LTIR retroactive to January 19, F Evan Rodrigues placed on LTIR retroactive to January 24, and D Marcus Pettersson placed on injured reserve.
- **Jan. 28 –** F Drew O'Connor's status changed from emergency recall to regular recall.
- Jan. 30 D Yannick Weber recalled from the taxi squad. D Kevin Czuczman and D Pierre-Olivier Joseph's status changed from emergency recall to regular recall.

- **Feb. 1** D William Reilly recalled from the taxi squad. D Brian Dumoulin placed on long-term injured reserve retroactive to Jan. 26.
- **Feb. 2** D William Reilly reassigned to Wilkes-Barre/ Scranton. F Drew O'Connor and D Kevin Czuczman assigned to the taxi squad.
- **Feb. 6** F Drew O'Connor recalled from taxi squad. D Mike Matheson activated off injured reserve.
- **Feb. 9** Ron Hextall named general manager. Brian Burke named president of hockey operations. Patrik Allvin resumed role as assistant general manager.
- **Feb. 11** F Zach Aston-Reese activated off of long-term injured reserve.
- **Feb. 11** F Frederick Gaudreau recalled from the taxi squad. F Jared McCann placed on injured reserve retroactive to February 6.
- **Feb. 14** G Maxime Lagace recalled from the taxi squad.
- **Feb. 16** D Marcus Pettersson activated from injured reserve. G Maxime Lagace re-assigned to taxi squad.
- **Feb. 18** D Zach Trotman re-assigned to Wilkes-Barre/ Scranton. F Frederick Gaudreau re-assigned to taxi squad.
- **Feb. 19** Fs Jordy Bellerive and Josh Currie as well as G Emil Larmi assigned to the taxi squad. Fs Frederick Gaudreau and Anthony Angello, as well as G Maxime Lagace re-assigned to WBS.
- **Feb. 22 –** D Kevin Czucman re-assigned to the Wilkes-Barre/ Scranton Penguins (AHL). G Alex D'Orio re-assigned to the

- Wheeling Nailers (ECHL).
- **Feb. 22 -** D Yannick Weber reassigned to the taxi squad.
- **Feb. 24** D Mark Friedman claimed off of waivers from Philadelphia.
- **Feb. 25** F Josh Currie recalled from taxi squad. F Anthony Angello re-assigned to taxi squad.
- **Feb. 25 -** F Jason Zucker placed on injured reserve retroactive to Feb. 23.
- **Feb. 26** F Jordy Bellerive reassigned to the Wilkes-Barre/Scranton Penguins (AHL).
- Feb. 27 F Anthony Angello recalled from the taxi squad. F Jared McCann activated from injured reserve. F Drew O'Connor re-assigned to the taxi squad. F Sam Miletic re-assigned to Wilkes-Barre/Scranton (AHL).
- Mar. 2 F Drew O'Connor and F Josh Currie recalled from the taxi squad. D P.O Joseph and F Frederick Gaudreau re-assigned to the taxi squad.
- Mar. 4 F Sidney Crosby activated from the COVID Protocol Related Absence list and recalled forwards Anthony Angello and Josh Currie from the taxi squad.
- Mar. 5 D P.O Joseph and F Drew O'Connor re-assigned to Wilkes-Barre/Scranton. Forwards Anthony Angello and Josh Currie re-assigned to the taxi squad.
- Mar. 6 F Evan Rodrigues and D Brian Dumoulin activated from injured reserve. F Anthony Angello recalled from the taxi squad. D Josh Maniscalco re-assigned to the taxi squad from the Wilkes-Barre/Scranton Penguins (AHL).
- Mar. 9 F Anthony Angello

TRANSACTIONS CONTINUED

- recalled from taxi squad. F Josh Currie re-assigned to the taxi squad. D Juuso Riikola activated off of injured reserve, and F Jared McCann placed on injured reserve retroactive to March 7.
- Mar. 10 F Josh Currie reassigned to the Wilkes-Barre/ Scranton Penguins of the American Hockey League.
- **Mar. 11 -** F Josh Currie reassigned to the taxi squad.
- Mar. 12 F Josh Currie reassigned to Wilkes-Barre/ Scranton (AHL).
- Mar. 13 D Josh Maniscalco reassigned to the Taxi Squad
- **Mar. 16 -** D John Marino placed on injured reserve retroactive to Mar. 9.
- Mar. 16 F Frederick Gaudreau recalled from the taxi squad. F Radim Zohorna re-assigned to the taxi squad from Wilkes-Barre/Scranton (AHL).
- Mar. 17 D Josh Maniscalco and F Radim Zohorna re-assigned to the Wilkes-Barre/Scranton Penguins (AHL). F Anthony Angello, F Colton Sceviour and F Frederick Gaudreau re-assigned to the taxi squad.
- Mar. 18 F Radim Zohorna recalled from the Wilkes-Barre/ Scranton Penguins (AHL). F Anthony Angello, F Colton Sceviour and F Frederick Gaudreau recalled from the taxi squad. F Josh Currie and D Josh Maniscalco re-assigned to the taxi squad from WBS.
- Mar. 18 D John Marino activated off of IR. F Evgeni Malkin and F Teddy Blueger placed on IR.
- Mar. 19 F Radim Zohorna, F Anthony Angello and F Colton

- Sceviour re-assigned to the taxi squad. F Josh Currie and D Josh Maniscalco re- assigned to the Wilkes-Barre/Scranton Penguins [AHL].
- Mar. 20 F Anthony Angello and F Colton Sceviour recalled from the taxi squad. F Sam Miletic has been re-assigned to the taxi squad.
- Mar. 22 F Sam Miletic reassigned to Wilkes-Barre/ Scranton.
- Mar. 24 F Radim Zohorna recalled from the taxi squad. F Brandon Tanev placed on injured reserve retroactive to March 18.
- Mar. 24 Forwards Sam Miletic and Justin Almeida re-assigned to the taxi squad from the Wilkes-Barre/Scranton Penguins of the American Hockey League.
- Mar. 25 F Drew O'Connor re-assigned to taxi squad. F Sam Miletic re-assigned to WBS.
- Mar. 27 F Kasperi Kapanen placed on injured reserve retroactive to Mar. 24.
- Mar. 27 F Drew O'Connor recalled from the taxi squad. F Jordy Bellerive and F Josh Currie re-assigned to the taxi squad from WBS.
- Mar. 28 F Jordy Bellerive and F Josh Currie re-assigned to Wilkes-Barre/Scranton (AHL).
- Mar. 29 F Drew O'Connor (NHL) and Jonathan Gruden (AHL) reassigned to the taxi squad.
- Mar. 29 F Jason Zucker activated off of injured reserve. F Evgeni Malkin placed on long-term injured reserve retroactive to Mar. 16.
- Mar. 30 G Maxime Lagace re-assigned to the taxi squad. F

- Jonathan Gruden re-assigned to Wilkes-Barre/Scranton (AHL).
- Mar. 31 F Justin Almeida re-assigned to the taxi squad. F Drew O'Connor re-assigned to Wilkes-Barre/Scranton (AHL).
- **Apr. 1** F Brandon Tanev activated off of injured reserve.
- Apr. 1 G Maxime Lagace recalled from the taxi squad on an emergency basis. F Radim Zohorna re-assigned to the taxi squad. F Justin Almeida re-assigned to Wilkes-Barre/Scranton [AHL].
- **Apr. 3 –** G Maxime Lagace reassigned to the taxi squad.
- **Apr. 3** F Justin Almeida and D Will Reilly re-assigned to the taxi squad. F Radim Zohorna re-assigned to the Wilkes-Barre/Scranton Penguins (AHL).
- **Apr. 5** F Radim Zohorna and F Drew O'Connor re-assigned to the taxi squad.
- **Apr. 6** F Radim Zohorna, F Frederick Gaudreau and F Drew O'Connor recalled from the taxi squad. F Josh Currie re-assigned to the taxi squad.
- **Apr. 6 –** F Brandon Tanev placed on injured reserve retroactive to Apr. 3.
- Apr. 11 F Teddy Blueger activated off of injured reserve. F Brandon Tanev placed on longterm IR.
- **Apr. 11 -** F Drew O'Connor reassigned to the taxi squad. F Josh Currie re-assigned to the Wilkes-Barre/Scranton Penguins (AHL).
- **Apr. 12 –** F Jeff Carter acquired from Los Angeles in exchange for a 2022 conditional third-round draft pick and a 2023 conditional fourth-round draft pick.

- **Apr. 12 -** D Juuso Riikola reassigned to the taxi squad. F Drew O'Connor re-assigned to the Wilkes-Barre/Scranton Penguins [AHL].
- **Apr. 15 –** G Maxime Lagace reassigned to the taxi squad.
- **Apr. 18** D Mark Friedman activated off of injured reserve. F Anthony Angello recalled from the taxi squad.
- **Apr. 18** F Anthony Angello reassigned to the taxi squad.
- **Apr. 22 -** F Kasperi Kapanen activated off of injured reserve. F Anthony Angello re-assigned to the Wilkes-Barre/Scranton Penguins (AHL).
- May 1 G Maxime Lagace reassigned to the Wilkes-Barre/ Scranton Penguins (AHL). D Josh Maniscalco re-assigned to the taxi squad.
- **May 3** F Evgeni Malkin activated off of injured reserve.
- **May 4 -** G Maxime Lagace recalled on an emergency basis.
- May 6 F Valtteri Puustinen signed to a two-year, entry-level contract.
- **May 7 -** G Alex D'Orio recalled on an emergency basis.
- May 9 G Emil Larmi, D Juuso Riikola and D Yannick Weber recalled from the taxi squad. D Josh Maniscalco re-assigned to the Wilkes-Barre/Scranton Penguins of the American Hockey League.
- May 9 G Alex D'Orio and G Maxime Lagace's statuses have been changed from emergency recall to regular recall.

MAN GAMES LOST

| MISSED | GAMES MISSED |
|--------|--|
| 24 | Mar. 20-29, April 8-May 8 |
| 23 | Mar. 18-May 1 |
| 22 | Mar. 6-April 17 |
| 21 | Jan. 26-Mar. 4, May 1-8 |
| 20 | Jan. 22-Mar. 7 |
| 18 | Jan. 13-Feb. 25 |
| 18 | Feb. 25-Mar. 27 |
| 15 | Jan. 28-Mar. 4 |
| 14 | Jan. 13-Feb. 16 |
| 13 | Mar. 16-April 9 |
| 13 | Mar. 25-April 20 |
| 13 | Feb. 11-25, Mar. 9-18 |
| 12 | Jan. 17-Feb. 1, May 3-8 |
| 11 | Jan. 13-Feb. 6 |
| 9 | Jan. 22-Feb. 14 |
| 8 | April 15-27 |
| 4 | Mar. 11-16 |
| 4 | Feb. 27-Mar. 2, Mar. 27 |
| 4 | Feb. 14, May 4-8 |
| 3 | April 1-3, May 8 |
| 2 | Mar. 6-7 |
| 1 | Feb. 1 |
| 1 | Mar. 2 |
| | 24 23 22 21 20 18 18 18 15 14 13 13 13 12 11 9 8 4 4 4 4 3 2 1 |

NHL FINAL STANDINGS

STATS AS OF 05/13/2021 THE NHL REGULAR SEASON IS STILL ONGOING

| | | масеміі | TIIAI EAQ | T DIVISIO | N | THI | E NHL REGUL |
|----------------|----|----------|-----------|-----------|-----|-----|-------------|
| Team | GP | W | L | 0T | PTS | GF | GA |
| y-Pittsburgh | 56 | 37 | 16 | 3 | 77 | 196 | 156 |
| x-Washington | 56 | 36 | 15 | 5 | 77 | 191 | 163 |
| x-Boston | 56 | 33 | 16 | 7 | 73 | 168 | 136 |
| x-NY Islanders | 56 | 32 | 17 | 7 | 71 | 156 | 128 |
| NY Rangers | 56 | 27 | 23 | 6 | 60 | 177 | 157 |
| Philadelphia | 56 | 25 | 23 | 8 | 58 | 163 | 201 |
| New Jersey | 56 | 19 | 30 | 7 | 45 | 145 | 194 |
| Buffalo | 56 | 15 | 34 | 7 | 37 | 138 | 199 |
| | | DISCOVEI | R CENTRA | L DIVISIO | N | | |
| Team | GP | W | L | ОТ | PTS | GF | GA |
| y-Carolina | 56 | 36 | 12 | 8 | 80 | 179 | 136 |
| x-Florida | 56 | 37 | 14 | 5 | 79 | 189 | 153 |
| x-Tampa Bay | 56 | 36 | 17 | 3 | 75 | 181 | 147 |
| x-Nashville | 56 | 31 | 23 | 2 | 64 | 156 | 154 |
| Dallas | 56 | 23 | 19 | 14 | 60 | 158 | 154 |
| Chicago | 56 | 24 | 25 | 7 | 55 | 161 | 186 |
| Detroit | 56 | 19 | 27 | 10 | 48 | 127 | 171 |
| Columbus | 56 | 18 | 26 | 12 | 48 | 137 | 187 |
| | | SCOTIA | NORTH [| DIVISION | | | |
| Team | GP | W | L | ОТ | PTS | GF | GA |
| y-Toronto | 55 | 35 | 13 | 7 | 77 | 185 | 144 |
| x-Edmonton | 55 | 35 | 18 | 2 | 72 | 182 | 150 |
| x-Winnipeg | 55 | 29 | 23 | 3 | 61 | 166 | 152 |
| x-Montréal | 56 | 24 | 21 | 11 | 59 | 159 | 168 |
| Ottawa | 56 | 23 | 28 | 5 | 51 | 157 | 190 |
| Calgary | 52 | 23 | 26 | 3 | 49 | 138 | 149 |
| Vancouver | 51 | 21 | 27 | 3 | 45 | 135 | 169 |
| | | HOND | A WEST D | IVISION | | | |
| Team | GP | W | L | ОТ | PTS | GF | GA |
| x-Vegas | 56 | 40 | 14 | 2 | 82 | 191 | 124 |
| x-Colorado | 55 | 38 | 13 | 4 | 80 | 192 | 132 |
| x-Minnesota | 55 | 35 | 15 | 5 | 75 | 178 | 153 |
| x-St Louis | 55 | 26 | 20 | 9 | 61 | 162 | 167 |
| Arizona | 56 | 24 | 26 | 6 | 54 | 153 | 176 |
| Los Angeles | 55 | 21 | 27 | 7 | 49 | 142 | 165 |
| San Jose | 56 | 21 | 28 | 7 | 49 | 151 | 199 |
| Anaheim | 56 | 17 | 30 | 9 | 43 | 126 | 179 |
| | | | | | | | |

NHL SCORING LEADERS

STATS AS OF 05/13/2021 THE NHL REGULAR SEASON IS STILL ONGOING

| | PLAYER | TEAM | POS | GP | G | Α | Р | +/- | PIM | PP | SH | GW | ОТ | S | S% | TOI/G | F0% |
|----|--------------------|------|-----|----|----|----|-----|-----|-----|----|----|----|----|-----|------|-------|------|
| 1 | CONNOR MCDAVID | EDM | С | 55 | 33 | 71 | 104 | 23 | 20 | 9 | 0 | 11 | 2 | 197 | 16.8 | 22:16 | 49.5 |
| 2 | LEON DRAISAITL | EDM | С | 55 | 31 | 52 | 83 | 31 | 22 | 15 | 1 | 8 | 0 | 163 | 19 | 22:17 | 55.7 |
| 3 | BRAD MARCHAND | BOS | L | 53 | 29 | 40 | 69 | 26 | 46 | 4 | 4 | 5 | 1 | 143 | 20.3 | 18:55 | 31.4 |
| 4 | MITCHELL MARNER | TOR | R | 55 | 20 | 47 | 67 | 21 | 20 | 0 | 0 | 5 | 0 | 156 | 12.8 | 22:26 | 80 |
| 5 | AUSTON MATTHEWS | TOR | С | 51 | 41 | 25 | 66 | 22 | 10 | 10 | 0 | 12 | 2 | 220 | 18.6 | 21:36 | 51.9 |
| 6 | PATRICK KANE | CHI | R | 56 | 15 | 51 | 66 | -7 | 14 | 3 | 0 | 3 | 0 | 191 | 7.9 | 22:14 | 28.6 |
| 7 | NATHAN MACKINNON | COL | С | 48 | 20 | 45 | 65 | 22 | 37 | 8 | 0 | 2 | 0 | 206 | 9.7 | 20:22 | 48.5 |
| 8 | MIKKO RANTANEN | COL | R | 51 | 30 | 34 | 64 | 27 | 34 | 9 | 0 | 7 | 0 | 174 | 17.2 | 19:59 | 50.8 |
| 9 | SIDNEY CROSBY | PIT | С | 55 | 24 | 38 | 62 | 8 | 26 | 5 | 1 | 5 | 2 | 159 | 15.1 | 20:24 | 53.6 |
| 10 | MARK STONE | VGK | R | 55 | 21 | 40 | 61 | 26 | 28 | 6 | 1 | 8 | 0 | 98 | 21.4 | 19:04 | 40 |
| 11 | MARK SCHEIFELE | WPG | С | 55 | 21 | 40 | 61 | -6 | 12 | 4 | 0 | 4 | 0 | 125 | 16.8 | 21:00 | 49.9 |
| 12 | JONATHAN HUBERDEAU | FLA | L | 55 | 20 | 41 | 61 | 12 | 36 | 5 | 0 | 1 | 1 | 122 | 16.4 | 18:25 | 43.6 |
| 13 | ALEKSANDER BARKOV | FLA | С | 50 | 26 | 32 | 58 | 12 | 14 | 7 | 1 | 6 | 2 | 176 | 14.8 | 20:56 | 54.9 |
| 14 | ARTEMI PANARIN | NYR | L | 42 | 17 | 41 | 58 | 14 | 6 | 5 | 0 | 1 | 0 | 106 | 16 | 19:39 | 0 |
| 15 | SEBASTIAN AHO | CAR | С | 56 | 24 | 33 | 57 | 16 | 32 | 7 | 3 | 7 | 1 | 148 | 16.2 | 19:28 | 52.8 |
| 16 | JAKE GUENTZEL | PIT | L | 56 | 23 | 34 | 57 | 7 | 28 | 6 | 0 | 7 | 1 | 141 | 16.3 | 20:16 | 25 |
| 17 | ALEX DEBRINCAT | CHI | L | 52 | 32 | 24 | 56 | 3 | 12 | 9 | 1 | 7 | 3 | 155 | 20.7 | 20:32 | 40 |
| 18 | DAVID PERRON | STL | L | 55 | 17 | 38 | 55 | 5 | 22 | 5 | 0 | 2 | 1 | 146 | 11.6 | 18:38 | 0 |
| 19 | RYAN O'REILLY | STL | С | 55 | 24 | 29 | 53 | 25 | 18 | 4 | 2 | 4 | 2 | 126 | 19.1 | 20:51 | 59 |
| 20 | NICKLAS BACKSTROM | WSH | С | 55 | 15 | 38 | 53 | 0 | 14 | 5 | 0 | 0 | 0 | 91 | 16.5 | 18:36 | 48.3 |
| 21 | KIRILL KAPRIZOV | MIN | L | 55 | 27 | 24 | 51 | 10 | 16 | 8 | 0 | 3 | 2 | 157 | 17.2 | 18:18 | 12.5 |
| 22 | JOE PAVELSKI | DAL | С | 56 | 25 | 26 | 51 | 22 | 16 | 13 | 0 | 4 | 0 | 139 | 18 | 19:01 | 52 |
| 23 | MAX PACIORETTY | VGK | L | 48 | 24 | 27 | 51 | 20 | 14 | 6 | 0 | 6 | 4 | 174 | 13.8 | 17:56 | 46.5 |
| 24 | GABRIEL LANDESKOG | COL | L | 53 | 20 | 31 | 51 | 13 | 34 | 9 | 0 | 8 | 2 | 152 | 13.2 | 20:01 | 56.6 |
| 25 | MIKA ZIBANEJAD | NYR | С | 56 | 24 | 26 | 50 | 2 | 18 | 10 | 2 | 7 | 1 | 171 | 14 | 20:06 | 46.3 |
| 26 | JOHN TAVARES | TOR | С | 55 | 19 | 31 | 50 | 13 | 14 | 6 | 0 | 2 | 0 | 156 | 12.2 | 18:14 | 55.3 |
| 27 | ANZE KOPITAR | LAK | С | 55 | 13 | 37 | 50 | -4 | 10 | 3 | 0 | 4 | 0 | 116 | 11.2 | 21:13 | 57.2 |
| 28 | EVANDER KANE | SJS | L | 56 | 22 | 27 | 49 | -1 | 42 | 3 | 2 | 2 | 1 | 194 | 11.3 | 20:12 | 40.4 |
| 29 | RYAN STROME | NYR | С | 56 | 14 | 35 | 49 | 6 | 39 | 3 | 0 | 1 | 0 | 128 | 10.9 | 18:16 | 43.2 |
| 30 | KYLE CONNOR | WPG | L | 55 | 24 | 24 | 48 | -6 | 12 | 10 | 0 | 4 | 0 | 163 | 14.7 | 18:47 | 66.7 |



350 TH PLAYER IN NHL HISTORY TO REACH 1,000 GAMES

25 TH ACTIVE PLAYER TO REACH 1,000 GAMES

57 TH PLAYER TO SKATE IN 1,000 GAMES WITH ONE TEAM
10 TH ACTIVE PLAYER TO SKATE IN 1,000 GAMES WITH ONE TEAM

T ST PLAYER IN PENS HISTORY TO SKATE IN 1,000 GAMES WITH PIT

MOST POINTS THROUGH 1,000 GAMES

NHL HISTORY

| THE RESERVE AND PARTY. | | |
|------------------------|-----------------|-------|
| 1. | Wayne Gretzky | 2,265 |
| 2. | Marcel Dionne | 1,374 |
| 3. | Phil Esposito | 1,333 |
| 4. | Steve Yzerman | 1,323 |
| 5. | Bryan Trottier | 1,291 |
| 6. | Jaromir Jagr | 1,283 |
| 7. | Jari Kurri | 1,279 |
| 8. | Sidney Crosby | 1,278 |
| 9. | Guy Lafleur | 1,275 |
| 10. | Dale Hawerchuck | 1 265 |



| 1. | reo Roiviu | U3.U6.68 at STL |
|----|---------------|------------------|
| 2. | Andy Bathgate | 10.31.70 vs. CHI |
| 3. | Vic Hadfield | 11.27.76 vs. NYI |
| 4. | Larry Murphy | 02.27.93 vs. TBL |
| 5. | Ron Francis | 04.16.95 at PHI |
| 6. | Kevin Hatcher | 01.18.99 at ANA |
| 7. | Marc Bergevin | 01.13.01 at NYI |

Stephane Richer 11.03.01 vs. TBL
 Miroslav Satan 02.04.09 vs. TBL
 Sidney Crosby 02.20.21 vs. NYI

ACTIVE PLAYERS WITH FIRST 1,000 GAMES WITH SAME TEAM RANKED BY WINS

| CONTRACTOR AND ADDRESS OF THE PARTY OF THE P | | 4 | | | ~ | | | |
|--|-------------|----------|--------------------|---------------|---|-------------------|---------------|----|
| 1. Marc-Edouard Vlasic | 577-314-109 | | 2. Sidney Crosby | 561-337-102 | | 3. Alex Ovechkin | 549-328-123 | |
| 4. Ryan Getzlaf | 548-333-119 | 3 | 5. Duncan Keith | 533-349-118 | | 6. Brent Seabrook | 533-349-118 | |
| 7. Patrice Bergeron | 529-334-137 | B | 8. Patrick Marleau | 514-329-80-77 | | 9. Dustin Brown | 497-386-115-2 | LF |
| 10. Anze Kopitar | 488-397-115 | 晘 | | | | | | |







VENUES THROUGH 1,000 GAMES

BB&T Center

TD Garden

1.

2.

3.

4.

2005 DRAFT CLASS

Anze Kopitar

| IUP | -IU ARENAS |
|-----|-----------------------|
| 313 | PPG Paints Arena |
| 184 | Mellon Arena |
| 36 | Madison Square Garden |
| 34 | Wells Fargo Center |
| 28 | Capital One Arena |
| 26 | Nassau Coliseum |
| 24 | PNC Arena |
| 24 | Prudential Center |

PLAYERS TO SKATE IN 1,000 GAMES

Marc-Edouard Vlasic

Andrew Cogliano

Sidney Crosby

STADIUMS

Heinz Field Pittsburgh, PA 2011 Winter Classic 2017 Stadium Series

Lincoln Financial Field

Philadelphia, PA 2019 Stadium Series

Ralph Wilson Stadium

Buffalo, NY 2008 Winter Classic

Soldier Field

Chicago, IL 2014 Stadium Series

1.088

1,050

1.024

1,000

GAME

OCTOBER 5, 2005 | 5-1 LOSS CONTINENTAL AIRLINES ARENA 1 ASSIST

GAME 100

NOVEMBER 20, 2006 | 5-3 WIN WACHOVIA CENTER 1 GOAL - 1 ASSIST

GAME 200

JANUARY 3, 2008 | 6-2 WIN MELLON ARENA 2 ASSISTS

OCTOBER 23, 2009 | 3-2 WIN MELLON ARENA 2 GOALS

400

DECEMBER 6, 2010 | 2-1 WIN CONSOL ENERGY CENTER 1 GOAL - 1 ASSIST

GAME 5 O O

DECEMBER 5, 2013 | 5-1 WIN **CONSOL ENERGY CENTER** THREE ASSISTS

FEBRUARY 11, 2015 | 4-1 WIN CONSOL ENERGY CENTER

GAME 700

MARCH 26, 2016 | 7-2 WIN JOE LOUIS ARENA 1 ASSIST


NOVEMBER 10, 2017 | 4-1 LOSS CAPITAL ONE ARENA

900 AT

DECEMBER 31, 2018 | 3-2 WIN XCEL ENERGY CENTER 1 GOAL - 1 ASSIST

1,000 vs

FEBRUARY 20, 2021 PPG PAINTS ARENA



COUNTRIES

United States

28 Arenas

4 Outdoor Stadiums

Canada

9 Arenas

Sweden

1 Arena

Globe Arena

Oct. 4-5, 2008 vs. OTT

NOVA SCOTIA NATIVES

| 1. | Al MacInnis | 1,416 |
|----|---------------|-------|
| 2. | Bobby Smith | 1,077 |
| 3. | Glen Murray | 1,009 |
| 4. | Sidney Crosby | 1,000 |



































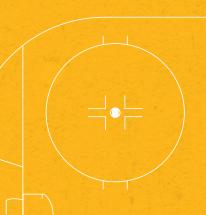







MATCHUP

ROUND ONE









NEW YORK ISLANDERS

YEAR BY YEAR OVERALL TOTALS

PIT 73-41-19

ROAD 55-61-14

TOTAL 128-102-33

GF/GA 916-893

ISLANDERS VS. PENGUINS

All-time scorer vs. Pittsburgh: Bryan Trottier (82gp, 47-58-105)

All-time Pittsburgh scorer vs. Islanders: Mario Lemieux (72gp, 50-80-130)

Longest Islanders win streak vs. Pittsburgh: 6, Dec. 20, 1983-Nov. 10, 1984

Longest Pittsburgh win streak vs. Islanders: 5, Apr. 8, 2011-Dec. 10, 2011; Jan. 19, 2010-Oct. 15, 2010; Mar. 9, 1995-Mar. 16, 1996 Longest Islanders undefeated streak vs. Pittsburgh: 9, Feb. 1, 1986-Mar. 10, 1987 [7-0-2]

Longest Pittsburgh undefeated streak vs. Islanders:

11, Feb. 29, 2004-Oct. 19, 2006 (6-0-5)

Last Islanders win at home: Feb. 28, 2021 [2-0] [0-0-0 since last win]

Last Pittsburgh win at home: Mar. 29, 2021 [2-1] [0-0-0 since last win]

Last Islanders win at Pittsburgh: Nov. 19, 2019 (5-4 OT) (0-4-0 since last Last Pittsburgh win at Islanders: Feb. 27, 2021 (4-3 OT) (0-1-0 since last win)

Most goals by Islanders vs. Pittsburgh: 11, Dec. 20, 1983 (N, 11-3)

Most goals by Pittsburgh vs. Islanders: 9, Dec. 11, 2008 (P, 9-2); Dec. 30, 1999 (P, 9-3); Dec. 13, 1972 (P, 9-1)

Most goals by both teams: 15, Feb. 6, 1990 (N, 8-7)

Last Islanders shutout vs. Pittsburgh: Feb. 28, 2021 [2-0] – Ilya Sorokin

Last Pittsburgh shutout vs. Islanders: Jan. 5, 2018 (4-0) – Tristan Jarry

Last Islanders hat trick vs. Pittsburgh: Jan. 16, 2015 - Kyle Okposo [4]

Last Pittsburgh hat trick vs. Islanders: Mar. 27, 2021 – Bryan Rust

Last Pittsburgh trade with Islanders: Mar. 4, 2009 – Bill Guerin to Pittsburgh in exchange for a 2009 third-round draft nick

Pittsburgh's Overtime/Shootout Record vs. Islanders: 22-5-19

| YEAR | PIT | ROAD | TOTAL | GF/GA |
|---------|-------|-------|-------|-------|
| 1972-73 | 2-0-1 | 2-0-0 | 4-0-1 | 22-4 |
| 1973-74 | 0-0-2 | 2-1-0 | 2-1-2 | 9-8 |
| 1974-75 | 2-0-0 | 0-2-0 | 2-2-0 | 15-10 |
| 1975-76 | 1-1-0 | 0-1-1 | 1-2-1 | 15-21 |
| 1976-77 | 1-1-0 | 1-1-0 | 2-2-0 | 11-13 |
| 1977-78 | 1-0-1 | 0-2-0 | 1-2-1 | 14-15 |
| 1978-79 | 0-1-1 | 0-0-2 | 0-1-3 | 11-13 |
| 1979-80 | 0-0-2 | 1-0-1 | 1-0-3 | 10-9 |
| 1980-81 | 2-0-0 | 0-1-1 | 2-1-1 | 19-16 |
| 1981-82 | 2-2-0 | 0-4-0 | 2-6-0 | 22-40 |
| 1982-83 | 1-2-0 | 1-3-0 | 2-5-0 | 13-29 |
| 1983-84 | 0-4-0 | 1-2-0 | 1-6-0 | 26-38 |
| 1984-85 | 2-1-0 | 0-4-0 | 2-5-0 | 20-30 |
| 1985-86 | 1-2-1 | 0-3-0 | 1-5-1 | 21-38 |
| 1986-87 | 0-2-1 | 0-3-1 | 0-5-2 | 19-29 |
| 1987-88 | 2-1-1 | 2-1-0 | 4-2-1 | 32-28 |
| 1988-89 | 3-0-0 | 1-2-1 | 4-2-1 | 32-26 |
| 1989-90 | 3-1-0 | 0-2-1 | 3-3-1 | 32-35 |
| 1990-91 | 2-1-0 | 3-1-0 | 5-2-0 | 33-23 |
| 1991-92 | 2-1-1 | 3-0-0 | 5-1-1 | 39-31 |
| 1992-93 | 2-2-0 | 2-1-0 | 4-3-0 | 26-21 |
| 1993-94 | 0-2-0 | 2-0-0 | 2-2-0 | 11-14 |
| 1994-95 | 2-0-0 | 1-1-0 | 3-1-0 | 16-10 |
| 1995-96 | 1-1-0 | 2-0-0 | 3-1-0 | 19-16 |
| 1996-97 | 1-1-0 | 1-1-0 | 2-2-0 | 12-14 |
| 1997-98 | 1-1-0 | 1-1-0 | 2-2-0 | 14-11 |
| 1998-99 | 1-2-0 | 1-1-0 | 2-3-0 | 12-20 |
| 1999-00 | 2-0-0 | 2-1-0 | 4-1-0 | 26-12 |
| 2000-01 | 2-1-0 | 0-2-0 | 2-3-0 | 17-17 |

| YEAR | PIT | ROAD | TOTAL | GF/GA |
|---------|-------|-------|--------|-------|
| 2001-02 | 0-1-1 | 2-1-0 | 2-2-1 | 17-19 |
| 2002-03 | 1-2-0 | 0-2-0 | 1-4-0 | 13-22 |
| 2003-04 | 0-1-2 | 1-2-0 | 1-3-2 | 16-26 |
| 2004-05 | | No S | Season | |
| 2005-06 | 2-0-2 | 2-0-2 | 4-0-4 | 32-18 |
| 2006-07 | 3-1-0 | 1-3-0 | 4-4-0 | 29-28 |
| 2007-08 | 3-1-0 | 2-2-0 | 5-3-0 | 22-21 |
| 2008-09 | 3-0-0 | 2-0-1 | 5-0-1 | 26-11 |
| 2009-10 | 3-0-0 | 2-1-0 | 5-1-0 | 27-19 |
| 2010-11 | 3-0-0 | 1-1-1 | 4-1-1 | 14-15 |
| 2011-12 | 2-1-0 | 2-1-0 | 4-2-0 | 22-15 |
| 2012-13 | 2-1-0 | 2-0-0 | 4-1-0 | 17-9 |
| 2013-14 | 1-1-0 | 2-0-0 | 3-1-0 | 16-13 |
| 2014-15 | 1-1-1 | 0-2-0 | 1-3-1 | 12-18 |
| 2015-16 | 2-0-0 | 1-1-0 | 3-1-0 | 12-5 |
| 2016-17 | 1-0-1 | 1-1-0 | 2-1-1 | 13-12 |
| 2017-18 | 2-0-0 | 1-1-0 | 3-1-0 | 12-9 |
| 2018-19 | 1-1-0 | 1-0-1 | 2-1-1 | 12-11 |
| 2019-20 | 0-0-1 | 1-0-1 | 1-0-2 | 11-12 |
| 2020-21 | 4-0-0 | 2-2-0 | 6-2-0 | 25-19 |

PITTSBURGH PENGUINS vs. NEW YORK ISLANDERS 2020-2021 REGULAR SEASON

at PITTSBURGH PENGUINS

at NEW YORK ISLANDERS

| Date | Score | W Goal | Date | Score | W Goal |
|------------|---------------|---------------|---------------|---------------|------------------|
| 29 Mar '21 | NYI 1 @ PIT 2 | Jared McCann | 28 Feb '21 | PIT 0 @ NYI 2 | Oliver Wahlstrom |
| 27 Mar '21 | NYI 3 @ PIT 6 | Bryan Rust | 27 Feb '21 * | PIT 4 @ NYI 3 | Kris Letang |
| 20 Feb '21 | NYI 2 @ PIT 3 | Kris Letang | 11 Feb '21 ** | PIT 4 @ NYI 3 | Sidney Crosby |
| 18 Feb '21 | NYI 1 @ PIT 4 | Teddy Blueger | 06 Feb '21 | PIT 3 @ NYI 4 | Anders Lee |

Individual Scoring

| | PENG | UINS | | | ISLAND | DERS | ; | | | | | | | | | | |
|-----------------------|------|------|---|---|--------|------|----|----|---------------------|-----------|--------|---------|--------|--------|-----|----|----|
| Player | GP | G | Α | Р | +/- | PIM | PP | SH | Player | GP | G | Α | Р | +/- | PIM | PP | SH |
| Kris Letang | 8 | 4 | 5 | 9 | 6 | 4 | 1 | 0 | Mathew Barzal | 8 | 3 | 3 | 6 | -4 | 4 | 0 | 0 |
| Sidney Crosby | 8 | 3 | 6 | 9 | 5 | 2 | 2 | 0 | Brock Nelson | 8 | 3 | 3 | 6 | -3 | 0 | 2 | 0 |
| Bryan Rust | 8 | 5 | 3 | 8 | 5 | 4 | 1 | 0 | Josh Bailey | 8 | 1 | 5 | 6 | -3 | 0 | 0 | 0 |
| Jake Guentzel | 8 | 1 | 6 | 7 | 6 | 4 | 0 | 0 | Nick Leddy | 8 | 0 | 6 | 6 | -6 | 2 | 0 | 0 |
| Evgeni Malkin | 6 | 2 | 4 | 6 | 2 | 12 | 0 | 0 | Jordan Eberle | 8 | 4 | 0 | 4 | -1 | 4 | 0 | 0 |
| Jared McCann | 5 | 2 | 2 | 4 | 3 | 2 | 0 | 0 | Oliver Wahlstrom | 8 | 1 | 2 | 3 | -2 | 6 | 1 | 0 |
| Mike Matheson | 8 | 1 | 3 | 4 | 4 | 6 | 0 | 0 | Anthony Beauvillier | 6 | 1 | 2 | 3 | 2 | 4 | 0 | 0 |
| Teddy Blueger | 6 | 1 | 2 | 3 | 2 | 2 | 0 | 0 | Scott Mayfield | 8 | 0 | 3 | 3 | -1 | 14 | 0 | 0 |
| Kasperi Kapanen | 6 | 0 | 3 | 3 | 2 | 0 | 0 | 0 | Jean-Gabriel Pageau | 8 | 2 | 0 | 2 | -2 | 4 | 2 | 0 |
| Zach Aston-Reese | 7 | 1 | 1 | 2 | 3 | 0 | 0 | 0 | Casey Cizikas | 8 | 1 | 1 | 2 | -1 | 9 | 0 | 0 |
| Jason Zucker | 5 | 1 | 1 | 2 | 1 | 2 | 0 | 0 | Matt Martin | 8 | 1 | 1 | 2 | -2 | 12 | 1 | 0 |
| John Marino | 8 | 0 | 2 | 2 | 4 | 0 | 0 | 0 | Cal Clutterbuck | 6 | 1 | 1 | 2 | -2 | 0 | 0 | 0 |
| Sam Lafferty | 7 | 0 | 2 | 2 | -1 | 4 | 0 | 0 | Anders Lee | 6 | 1 | 1 | 2 | -5 | 2 | 1 | 0 |
| Pierre-Olivier Joseph | 6 | 1 | 0 | 1 | 0 | 0 | 0 | 0 | Ryan Pulock | 8 | 0 | 2 | 2 | -3 | 0 | 0 | 0 |
| Anthony Angello | 4 | 1 | 0 | 1 | 0 | 0 | 1 | 0 | Michael Dal Colle | 4 | 0 | 2 | 2 | 1 | 0 | 0 | 0 |
| Frederick Gaudreau | 2 | 1 | 0 | 1 | 0 | 2 | 0 | 0 | Noah Dobson | 6 | 0 | 1 | 1 | 1 | 0 | 0 | 0 |
| Evan Rodrigues | 2 | 1 | 0 | 1 | 1 | 0 | 0 | 0 | Andy Greene | 8 | 0 | 0 | 0 | -1 | 0 | 0 | 0 |
| Cody Ceci | 8 | 0 | 1 | 1 | 0 | 4 | 0 | 0 | Adam Pelech | 8 | 0 | 0 | 0 | -6 | 2 | 0 | 0 |
| Brandon Tanev | 6 | 0 | 1 | 1 | 1 | 5 | 0 | 0 | Leo Komarov | 7 | 0 | 0 | 0 | 1 | 2 | 0 | 0 |
| Colton Sceviour | 5 | 0 | 1 | 1 | -1 | 0 | 0 | 0 | Kieffer Bellows | 2 | 0 | 0 | 0 | -3 | 0 | 0 | 0 |
| Marcus Pettersson | 6 | 0 | 0 | 0 | 0 | 2 | 0 | 0 | Thomas Hickey | 2 | 0 | 0 | 0 | 1 | 0 | 0 | 0 |
| Mark Jankowski | 5 | 0 | 0 | 0 | -2 | 0 | 0 | 0 | Ross Johnston | 1 | 0 | 0 | 0 | 0 | 2 | 0 | 0 |
| Drew O'Connor | 5 | 0 | 0 | 0 | -2 | 0 | 0 | 0 | Power Play: 7-20 3 | 35.0% / P | enalty | Killing | : 15-2 | 20 75. | 0% | | |
| Brian Dumoulin | 2 | 0 | 0 | 0 | 1 | 0 | 0 | 0 | | | | | | | | | |
| Chad Ruhwedel | 2 | 0 | 0 | 0 | -1 | 0 | 0 | 0 | | | | | | | | | |
| Radim Zohorna | 1 | 0 | 0 | 0 | 0 | 0 | 0 | 0 | | | | | | | | | |

Power Play: 5-20 25.0% / Penalty Killing: 13-20 65.0%

Goaltending

| | | PEN | GUINS | | | | | | | | | ISLA | NDERS | | | | | |
|---------------|----|-----|-------|----|-----|-----|------|------|----------|-----------------|----|------|-------|----|-----|-----|------|------|
| Goalie | GP | Min | WLOT | GA | SA | sv | GAA | SV% | | Goalie | GP | Min | WLOT | GA | SA | sv | GAA | SV% |
| Tristan Jarry | 6 | 323 | 5-1-0 | 13 | 157 | 144 | 2.41 | .917 | ; | Semyon Varlamov | 7 | 399 | 1-3-2 | 19 | 184 | 165 | 2.86 | .897 |
| Casey DeSmith | 3 | 163 | 1-1-0 | 6 | 79 | 73 | 2.21 | .924 | I | lya Sorokin | 2 | 86 | 1-1-0 | 4 | 29 | 25 | 2.78 | .862 |
| | • | | | | | | | | s by Peı | riod | | | | | | | | |
| | | PEN | GUINS | | | | | | | | | ISLA | NDERS | | | | | |

| | PEN | IGUINS | | | | | ISLA | NDER2 | | | |
|-------|-----|--------|-----|----|-------|-------|------|-------|-----|----|-------|
| | 1st | 2nd | 3rd | ОТ | Total | | 1st | 2nd | 3rd | ОТ | Total |
| Goals | 7 | 9 | 8 | 1 | 25 | Goals | 6 | 6 | 7 | 0 | 19 |

Shots by Period

| | PEN | IGUINS | | | | | ISLA | NDERS | | | |
|-------|-----|--------|-----|----|-------|-------|------|-------|-----|----|-------|
| | 1st | 2nd | 3rd | ОТ | Total | | 1st | 2nd | 3rd | ОТ | Total |
| Shots | 56 | 89 | 65 | 5 | 215 | Shots | 81 | 90 | 58 | 7 | 236 |

^{* -} Overtime ** - Shootout

2020.21 PITTSBURGH PENGUINS FINAL SEASON SCORING STATS

| PLAYER | POS | GP | G | Α | Р | +/- | PIM | PPG | SHG | GW | ОТ | S | S% | TOI/G | F0% |
|-----------------------|-----|----|----|----|----|-----|-----|-----|-----|----|----|-----|------|-------|------|
| SIDNEY CROSBY | С | 55 | 24 | 38 | 62 | 8 | 26 | 5 | 1 | 5 | 2 | 159 | 15.1 | 20:24 | 53.6 |
| JAKE GUENTZEL | L | 56 | 23 | 34 | 57 | 7 | 28 | 6 | 0 | 7 | 1 | 141 | 16.3 | 20:16 | 25 |
| KRIS LETANG | D | 55 | 7 | 38 | 45 | 19 | 32 | 1 | 0 | 2 | 1 | 132 | 5.3 | 24:39 | 0 |
| BRYAN RUST | R | 56 | 22 | 20 | 42 | 9 | 18 | 6 | 0 | 6 | 0 | 154 | 14.3 | 19:43 | 50 |
| JARED MCCANN | L | 43 | 14 | 18 | 32 | 17 | 8 | 7 | 0 | 3 | 0 | 93 | 15.1 | 14:07 | 43.4 |
| KASPERI KAPANEN | R | 40 | 11 | 19 | 30 | 15 | 7 | 1 | 0 | 3 | 1 | 68 | 16.2 | 15:32 | 0 |
| EVGENI MALKIN | С | 33 | 8 | 20 | 28 | -4 | 24 | 4 | 0 | 0 | 0 | 72 | 11.1 | 17:44 | 42.5 |
| TEDDY BLUEGER | С | 43 | 7 | 15 | 22 | 10 | 16 | 0 | 3 | 1 | 0 | 49 | 14.3 | 14:51 | 48.7 |
| JASON ZUCKER | L | 38 | 9 | 9 | 18 | -8 | 21 | 1 | 0 | 1 | 0 | 67 | 13.4 | 15:41 | 30 |
| CODY CECI | D | 53 | 4 | 13 | 17 | 18 | 10 | 0 | 0 | 1 | 0 | 58 | 6.9 | 18:31 | |
| BRANDON TANEV | L | 32 | 7 | 9 | 16 | 12 | 22 | 0 | 1 | 0 | 0 | 43 | 16.3 | 14:26 | 27.3 |
| MIKE MATHESON | D | 44 | 5 | 11 | 16 | 9 | 28 | 0 | 0 | 1 | 0 | 86 | 5.8 | 18:38 | |
| ZACH ASTON-REESE | L | 45 | 9 | 6 | 15 | 10 | 15 | 0 | 1 | 0 | 0 | 79 | 11.4 | 14:37 | 38.9 |
| EVAN RODRIGUES | С | 35 | 7 | 7 | 14 | -3 | 6 | 2 | 0 | 1 | 0 | 65 | 10.8 | 14:06 | 42.2 |
| BRIAN DUMOULIN | D | 41 | 4 | 10 | 14 | 18 | 12 | 0 | 0 | 0 | 0 | 50 | 8 | 22:21 | |
| JOHN MARINO | D | 52 | 3 | 10 | 13 | 5 | 8 | 1 | 0 | 1 | 0 | 56 | 5.4 | 20:44 | |
| JEFF CARTER | С | 14 | 9 | 2 | 11 | 9 | 0 | 1 | 0 | 1 | 0 | 37 | 24.3 | 16:55 | 49.8 |
| MARK JANKOWSKI | С | 45 | 4 | 7 | 11 | 4 | 6 | 0 | 0 | 0 | 0 | 35 | 11.4 | 10:43 | 46.8 |
| COLTON SCEVIOUR | R | 46 | 5 | 5 | 10 | 0 | 2 | 0 | 0 | 0 | 0 | 53 | 9.4 | 9:35 | 27.8 |
| FREDERICK GAUDREAU | С | 19 | 2 | 8 | 10 | 10 | 2 | 0 | 0 | 0 | 0 | 20 | 10 | 13:04 | 53.7 |
| MARCUS PETTERSSON | D | 47 | 2 | 7 | 9 | 8 | 22 | 0 | 0 | 0 | 0 | 46 | 4.4 | 16:29 | |
| SAM LAFFERTY | R | 34 | 0 | 6 | 6 | -6 | 25 | 0 | 0 | 0 | 0 | 33 | 0 | 9:47 | 52.4 |
| PIERRE-OLIVIER JOSEPH | D | 16 | 1 | 4 | 5 | 1 | 6 | 0 | 0 | 0 | 0 | 27 | 3.7 | 16:47 | |
| ANTHONY ANGELLO | R | 19 | 2 | 2 | 4 | 4 | 8 | 1 | 0 | 0 | 0 | 19 | 10.5 | 7:59 | |
| RADIM ZOHORNA | L | 8 | 2 | 2 | 4 | 4 | 4 | 0 | 0 | 1 | 0 | 8 | 25 | 9:02 | 62.5 |
| MARK FRIEDMAN | D | 5 | 2 | 1 | 3 | 3 | 5 | 0 | 0 | 0 | 0 | 6 | 33.3 | 11:04 | |
| CHAD RUHWEDEL | D | 17 | 0 | 2 | 2 | 3 | 14 | 0 | 0 | 0 | 0 | 16 | 0 | 14:42 | |
| DREW O'CONNOR | L | 10 | 0 | 1 | 1 | -2 | 2 | 0 | 0 | 0 | 0 | 8 | 0 | 8:57 | 50 |
| YANNICK WEBER | D | 2 | 0 | 0 | 0 | -3 | 0 | 0 | 0 | 0 | 0 | 1 | 0 | 11:19 | |
| JUUSO RIIKOLA | D | 2 | 0 | 0 | 0 | 0 | 0 | 0 | 0 | 0 | 0 | 1 | 0 | 11:26 | |
| KEVIN CZUCZMAN | D | 2 | 0 | 0 | 0 | -3 | 0 | 0 | 0 | 0 | 0 | 2 | 0 | 11:39 | |
| JOSH CURRIE | R | 1 | 0 | 0 | 0 | 0 | 0 | 0 | 0 | 0 | 0 | 0 | | 7:24 | 40 |

GOALTENDERS

| | PLAYER | GP | GS | W | L | OT | SA | GA | GAA | SV | SV% | SO | G | Α | PIM | TOI |
|---|---------------|----|----|----|---|----|-------|-----|------|-------|-------|----|---|---|-----|---------|
| 1 | TRISTAN JARRY | 39 | 38 | 25 | 9 | 3 | 1,100 | 100 | 2.75 | 1,000 | 0.909 | 2 | 0 | 4 | 8 | 2185:18 |
| 2 | CASEY DESMITH | 20 | 17 | 11 | 7 | 0 | 543 | 48 | 2.54 | 495 | 0.912 | 2 | 0 | 1 | 0 | 1132:19 |
| 3 | MAXIME LAGACE | 1 | 1 | 1 | 0 | 0 | 29 | 0 | 0.00 | 29 | 1.000 | 1 | 0 | 0 | 0 | 60:00 |

2020.21 NEW YORK ISLANDERS FINAL SEASON SCORING STATS

| PLAYER | POS | GP | G | A | P | +/- | PIM | PPG | SHG | GW | _0T | S | S% | TOI/G | F0% |
|---------------------|-----|----|----|----|----|-----|-----|-----|-----|----|-----|-----|------|-------|------|
| MATHEW BARZAL | С | 55 | 17 | 28 | 45 | 15 | 48 | 1 | 0 | 1 | 0 | 134 | 12.7 | 18:43 | 43.4 |
| JOSH BAILEY | R | 54 | 8 | 27 | 35 | 12 | 4 | 0 | 0 | 1 | 0 | 77 | 10.4 | 17:30 | 43.8 |
| BROCK NELSON | С | 56 | 18 | 15 | 33 | -5 | 14 | 7 | 0 | 4 | 0 | 121 | 14.9 | 17:50 | 49.4 |
| JORDAN EBERLE | R | 55 | 16 | 17 | 33 | 9 | 16 | 1 | 0 | 2 | 0 | 128 | 12.5 | 16:45 | 42.9 |
| NICK LEDDY | D | 56 | 2 | 29 | 31 | -3 | 8 | 1 | 0 | 1 | 1 | 79 | 2.5 | 21:35 | |
| ANTHONY BEAUVILLIER | L | 47 | 15 | 13 | 28 | 15 | 12 | 3 | 0 | 5 | 2 | 109 | 13.8 | 16:24 | 28.6 |
| JEAN-GABRIEL PAGEAU | С | 54 | 14 | 14 | 28 | 10 | 10 | 5 | 2 | 3 | 0 | 81 | 17.3 | 16:47 | 56.7 |
| OLIVER WAHLSTROM | R | 44 | 12 | 9 | 21 | 2 | 21 | 4 | 0 | 1 | 0 | 94 | 12.8 | 12:23 | 41.7 |
| ANDERS LEE | L | 27 | 12 | 7 | 19 | 11 | 12 | 3 | 0 | 3 | 0 | 80 | 15 | 17:32 | 49.2 |
| RYAN PULOCK | D | 56 | 2 | 15 | 17 | 15 | 8 | 0 | 0 | 1 | 1 | 121 | 1.7 | 22:26 | |
| SCOTT MAYFIELD | D | 56 | 2 | 13 | 15 | 2 | 38 | 0 | 0 | 0 | 0 | 79 | 2.5 | 19:29 | |
| CASEY CIZIKAS | С | 56 | 7 | 7 | 14 | -2 | 27 | 0 | 0 | 3 | 0 | 72 | 9.7 | 13:50 | 53.2 |
| ADAM PELECH | D | 56 | 4 | 10 | 14 | 15 | 18 | 0 | 1 | 0 | 0 | 82 | 4.9 | 21:03 | |
| NOAH DOBSON | D | 46 | 3 | 11 | 14 | 1 | 8 | 0 | 0 | 0 | 0 | 69 | 4.4 | 16:24 | |
| MATT MARTIN | L | 54 | 6 | 5 | 11 | -2 | 36 | 1 | 0 | 0 | 0 | 68 | 8.8 | 11:04 | 25 |
| CAL CLUTTERBUCK | R | 50 | 4 | 7 | 11 | -5 | 10 | 0 | 1 | 1 | 0 | 50 | 8 | 13:26 | 0 |
| LEO KOMAROV | R | 33 | 1 | 7 | 8 | 7 | 15 | 0 | 0 | 1 | 0 | 27 | 3.7 | 12:50 | 38.8 |
| ANDY GREENE | D | 55 | 1 | 4 | 5 | 9 | 6 | 0 | 0 | 0 | 0 | 50 | 2 | 17:35 | |
| KYLE PALMIERI | R | 17 | 2 | 2 | 4 | -3 | 2 | 1 | 0 | 0 | 0 | 31 | 6.5 | 14:10 | 66.7 |
| MICHAEL DAL COLLE | L | 26 | 1 | 3 | 4 | 1 | 4 | 0 | 0 | 0 | 0 | 19 | 5.3 | 11:54 | 25 |
| KIEFFER BELLOWS | L | 14 | 3 | 0 | 3 | 0 | 4 | 0 | 0 | 1 | 0 | 19 | 15.8 | 11:01 | 50 |
| SEBASTIAN AHO | D | 3 | 1 | 1 | 2 | -1 | 2 | 0 | 0 | 0 | 0 | 4 | 25 | 13:21 | |
| TRAVIS ZAJAC | С | 13 | 1 | 1 | 2 | -1 | 0 | 0 | 0 | 0 | 0 | 16 | 6.3 | 14:57 | 59.6 |
| THOMAS HICKEY | D | 5 | 0 | 2 | 2 | 5 | 0 | 0 | 0 | 0 | 0 | 2 | 0 | 16:16 | |
| ROSS JOHNSTON | L | 12 | 0 | 1 | 1 | -3 | 35 | 0 | 0 | 0 | 0 | 5 | 0 | 8:44 | 25 |
| BRAYDON COBURN | D | 3 | 0 | 0 | 0 | 0 | 4 | 0 | 0 | 0 | 0 | 3 | 0 | 14:05 | |
| DMYTRO TIMASHOV | L | 1 | 0 | 0 | 0 | -2 | 0 | 0 | 0 | 0 | 0 | 1 | 0 | 7:13 | |
| AUSTIN CZARNIK | С | 4 | 0 | 0 | 0 | -1 | 0 | 0 | 0 | 0 | 0 | 2 | 0 | 12:30 | 58.3 |

GOALTENDERS

| | PLAYER | GP | GS | W | L | OT | SA | GA | GAA | SV | SV% | S0 | G | Α | PIM | TOI |
|---|-----------------|----|----|----|----|----|-------|----|------|-----|-------|----|---|---|-----|---------|
| 1 | SEMYON VARLAMOV | 36 | 35 | 19 | 11 | 4 | 1,020 | 72 | 2.04 | 948 | 0.929 | 7 | 0 | 1 | 2 | 2116:56 |
| 2 | ILYA SOROKIN | 22 | 21 | 13 | 6 | 3 | 563 | 46 | 2.17 | 517 | 0.918 | 3 | 0 | 0 | 0 | 1271:47 |

VISITOR HOME





Game Summary

Saturday, February 6, 2021 Attendance at Nassau Veterans **Memorial Coliseum** Start 7:07 EST; End 9:22 EST Game 0181 Final





PITTSBURGH PENGUINS Game 11 Away Game 7

NEW YORK ISLANDERS Game 10 Home Game 3

| | | | | SCORING S | UMMARY | | |
|------|----------|----------|---------------------|-------------------|-------------------|------------------------|----------------------|
| G Pe | r Time S | Str Team | Goal Scorer | Assist | Assist | PIT on Ice | NYI on Ice |
| 1 1 | 10:22 I | EV NYI | 7 J.EBERLE(4) | 28 M.DAL COLLE(1) | 8 N.DOBSON(5) | 2, 4, 10, 14, 18, 35 | 4, 7, 8, 28, 29, 40 |
| 2 1 | 13:43 I | EV PIT | 73 P.JOSEPH(1) | 59 J.GUENTZEL(4) | 58 K.LETANG(4) | 17, 35, 58, 59, 73, 87 | 2, 4, 12, 13, 17, 40 |
| 3 1 | 15:45 I | EV NYI | 7 J.EBERLE(5) | 29 B.NELSON(2) | 28 M.DAL COLLE(2) | 5, 6, 16, 35, 42, 87 | 3, 6, 7, 28, 29, 40 |
| 4 2 | 19:44 I | EV PIT | 71 E.MALKIN(2) | 42 K.KAPANEN(4) | | 16, 35, 42, 58, 71, 73 | 2, 7, 24, 28, 29, 40 |
| 5 3 | 3:19 I | EV PIT | 59 J.GUENTZEL(4) | 87 S.CROSBY(5) | 17 B.RUST(6) | 17, 35, 58, 59, 73, 87 | 3, 6, 15, 17, 40, 53 |
| 6 3 | 8:23 I | EV NYI | 15 C.CLUTTERBUCK(1) | 53 C.CIZIKAS(1) | 17 M.MARTIN(1) | 13, 18, 35, 53, 58, 73 | 4, 8, 15, 17, 40, 53 |
| 7 3 | 17:16 I | PP NYI | 27 A.LEE(4) | 6 R.PULOCK(3) | 13 M.BARZAL(7) | 2, 13, 18, 35, 58 | 6, 7, 8, 13, 27, 40 |

PITTSBURGH PENGUINS

NEW YORK ISLANDERS

PENALTY SUMMARY

| #Per | Time | Play | /er | PIN | /I Penalty | # | Per | Time | Р |
|------|-------|-------|-----------------|-----------------|------------------------------|----|----------|------|---|
| 1 2 | 4:16 | 5 | M.MATHESON | 2 | Interference | 1 | 2 | 4:16 | Ę |
| 2 3 | 16:15 | 53 | T.BLUEGER | 2 | Delay Game - Puck over glass | | | | |
| | | | TOT | (PN | -PIM) 2-4 | | | | |
| | Powe | r Pla | ays (Goals-Opp. | Time) 0-0/00:00 | 1 [| Po | wer Play | s (| |

| # | Per | Time | Player | PIM | Penalty |
|---|-----|----------|----------------------|--------------|---------|
| 1 | 2 | 4:16 | 53 C.CIZIKAS | 2 | Holding |
| | | | TOT (PN-PIN | /I) 1-2 | |
| | Pov | ver Play | s (Goals-Opp./PPTime | e) 1-1/01:01 | |

BY PERIOD

| Per | Goals | Shots | PN | PIM |
|-----|-------|-------|----|-----|
| 1 | 1 | 9 | 0 | 0 |
| 2 | 1 | 14 | 1 | 2 |
| 3 | 1 | 8 | 1 | 2 |
| TOT | 3 | 31 | 2 | 4 |

| Per | Goals | Shots | PN | PIM |
|-----|-------|-------|----|-----|
| 1 | 2 | 9 | 0 | 0 |
| 2 | 0 | 10 | 1 | 2 |
| 3 | 2 | 7 | 0 | 0 |
| TOT | 4 | 26 | 1 | 2 |

POWER PLAYS (Goals-Occurrences / Time)

| 5v4 | 5v3 | 4v3 | 5v4 | 5v3 | 4v3 | |
|-----|-----|-----|-----------|-----|-----|--|
| | | | 1-1/01:01 | | | |

EVEN STRENGTH (Goals-Occurrences / Time)

| 5v5 | 4v4 | 3v3 | TOT | 5v5 | 4v4 | 3v3 | TOT |
|-----------|-----------|-----|-----------|-----------|-----------|-----|-----------|
| 3-3/56:59 | 0-1/02:00 | | 3-4/58:59 | 3-3/56:59 | 0-1/02:00 | | 3-4/58:59 |

GOALTENDER SUMMARY

| | 00/12 | | <u> </u> | | | | | |
|-------------------------|-------|-------|----------|-------|-----|-----------|----------|------|
| PITTSBURGH PENGUINS | | T | OI | | | GOALS-SHO | TS AGAIN | IST |
| PITTSBURGH PENGUINS | EV | PP | SH | TOT | 1 | 2 | 3 | TOT |
| 1 G DESMITH, CASEY | | | | | | | | |
| 35 G JARRY, TRISTAN (L) | 57:32 | 00:00 | 01:01 | 58:33 | 2-9 | 0-10 | 2-7 | 4-26 |
| EMPTY NET | 01:27 | 00:00 | 00:00 | 01:27 | | | | |
| TEAM TOTALS | 58:59 | 00:00 | 01:01 | 60:00 | 2-9 | 0-10 | 2-7 | 4-26 |

| NEW YORK ISLANDERS | | T | OI | | | GOALS-SHO | TS AGAIN | IST |
|---------------------------|-------|-------|-------|-------|-----|------------------|----------|------|
| NEW YORK ISLANDERS | EV | PP | SH | TOT | 1 | 2 | 3 | TOT |
| 30 G SOROKIN, ILYA | | | | | | | | |
| 40 G VARLAMOV, SEMYON (W) | 58:59 | 01:01 | 00:00 | 60:00 | 1-9 | 1-14 | 1-8 | 3-31 |
| TEAM TOTALS | 58:59 | 01:01 | 00:00 | 60:00 | 1-9 | 1-14 | 1-8 | 3-31 |

| | OFFICIALS | | | 3 STARS By: |
|--|--|----------------|-------------------|--|
| Referee #18 Tom Chmielewski #4 Wes McCauley Standby | Linesman #84 Tony Sericolo #52 Shandor Alphonso Standby | 1. 2. 3. | NYI NYI NYI | C 7 J.EBERLE L 28 M.DAL COLLE C 27 A.LEE |

VISITOR





Event Summary

Saturday, February 6, 2021 Attendance at Nassau Veterans Memorial Coliseum Start 7:07 EST; End 9:22 EST Game 0181 Final



HOME



PITTSBURGH PENGUINS Game 11 Away Game 7

NEW YORK ISLANDERS Game 10 Home Game 3

SHOTS SUMMARY (Goals-Shots On Goal)

| E | V | | PP | | SH | | TO | T |
|------|-----|-----|-----|-----|-----|-----|-----|-----|
| 3- | -31 | | | | | | 3-3 | 1 |
| 5v5 | 5v4 | 5v3 | 4v5 | 4v4 | 4v3 | 3v5 | 3v4 | 3v3 |
| 3-29 | | | | 0-2 | | | | |

| E | V | | PP | | SH | | TO | T |
|------|-----|-----|-----|-----|-----|-----|-----|-----|
| 3- | 23 | | 1-3 | | | | 4-2 | 6 |
| 5v5 | 5v4 | 5v3 | 4v5 | 4v4 | 4v3 | 3v5 | 3v4 | 3v3 |
| 3-22 | 1-3 | | | 0-1 | • | • | • | |

FACE-OFF SUMMARY (Face-offs Won-Face-offs Total / Percentage)

| EV | PP | SH | TOT | EV | PP | SH | TOT |
|-----------|----|--------|-----------|-----------|----------|----|-----------|
| 20-42/48% | • | 0-1/0% | 20-43/47% | 22-42/52% | 1-1/100% | | 23-43/53% |

| | | | | | | | TEAN | 1 SUN | MARY | • | | | | | | | | | | | | |
|---|----------|---|--------------------------------------|--|----|--------|---|--|--|--|---|---|---|---|---|-----------------------|-----------|-----------|---------------|-----------|-----------|----------------------|
| PITTSBURGH PENGUINS | G | Α | P | +/- | ÞΝ | ΡΙΜ | | | | OI | | | s | A/B | мс | нт | GV | Τĸ | BS | FW | FI | F% |
| | ٥ | | • | | | 1 1141 | TOT | SHF | AVG | PP | SH | EV | | | 1010 | | 0, | | | . ** | | 1 /0 |
| 2 DRUHWEDEL, CHAD | | Ш | | -1 | | | 16:06 | 18 | 00:53 | | 01:01 | | 2 | 1 | | 1 | | | 1 | | | |
| 4 D CECI, CODY | | Ш | | -1 | | | 15:20 | 16 | 00:57 | | 00:00 | 15:20 | 1 | 1 | 1 | | 2 | | 1 | | | |
| 5 D MATHESON, MIKE | | Ш | | -1 | 1 | 2 | 20:49 | 26 | 00:48 | | 00:00 | | 2 | 2 | 2 | 2 | 1 | | | | | |
| 6 DMARINO, JOHN | | | | -1 | | | 20:33 | 23 | 00:53 | | | 20:33 | 2 | | | 2 | 1 | 1 | 2 | | | |
| 10 L O'CONNOR, DREW | | | | -1 | | | 07:07 | 10 | 00:42 | 00:00 | 00:00 | 07:07 | | | 2 | | | 1 | | | | |
| 13 L TANEV, BRANDON | | | | -1 | | | 13:06 | 20 | 00:39 | | 00:21 | 12:45 | 2 | | | 4 | | | 1 | | | |
| 14 C JANKOWSKI, MARK | | | | -1 | | | 09:37 | 15 | 00:38 | 00:00 | 00:40 | 08:57 | 1 | | | | | | 1 | 3 | 3 | 50 |
| 16 L ZUCKER, JASON | | | | | | | 18:31 | 23 | 00:48 | | 00:00 | 18:31 | | 1 | 2 | 1 | 1 | | 1 | 1 | 1 | 50 |
| 17 R RUST, BRYAN | | 1 | 1 | +2 | | | 21:14 | 24 | 00:53 | 00:00 | 00:00 | 21:14 | 8 | 2 | 5 | 2 | | 1 | | | | |
| 18 C LAFFERTY, SAM | | | | -2 | | | 11:47 | 16 | 00:44 | | 01:01 | 10:46 | | 1 | 1 | 6 | | | 2 | 0 | 1 | 0 |
| 19 C MCCANN, JARED | | | | | | | 04:01 | 6 | 00:40 | 00:00 | 00:00 | 04:01 | | | | 2 | | | | 0 | 1 | 0 |
| 42 R KAPANEN, KASPERI | | 1 | 1 | | | | 17:35 | 22 | 00:47 | 00:00 | 00:00 | 17:35 | 3 | | | 1 | | | | | | |
| 53 CBLUEGER, TEDDY | | | | -1 | 1 | 2 | 14:35 | 20 | 00:43 | 00:00 | 00:00 | 14:35 | 1 | 1 | 1 | 2 | | | | 3 | 4 | 43 |
| 58 D LETANG, KRIS | | 1 | 1 | +2 | | | 23:41 | 26 | 00:54 | 00:00 | 01:01 | 22:40 | | | | 1 | 2 | | 1 | | | |
| 59 C GUENTZEL, JAKE | 1 | 1 | 2 | +2 | | | 22:33 | 24 | 00:56 | 00:00 | 00:00 | 22:33 | 3 | | | 2 | | | | 0 | 1 | 0 |
| 71 CMALKIN, EVGENI | 1 | | 1 | +1 | | | 18:29 | 22 | 00:50 | 00:00 | 00:00 | 18:29 | 2 | 3 | 1 | | | | 1 | 5 | 5 | 50 |
| 73 D JOSEPH, PIERRE-OLIVIER | 1 | | 1 | +2 | | | 22:04 | 27 | 00:49 | 00:00 | 00:00 | 22:04 | 1 | | 2 | 1 | 1 | | 1 | | | |
| 87 C CROSBY, SIDNEY | | 1 | 1 | +1 | | | 20:45 | 24 | 00:51 | 00:00 | 00:00 | 20:45 | 3 | | | 2 | 1 | | | 8 | 7 | 53 |
| 1 GDESMITH, CASEY | | Ħ | | | | | | | | | | | | | | | | | | | | |
| 35 GJARRY, TRISTAN | | | | | | | | | | | | | | | | | | | | | | |
| TEAM TOTALS | 3 | 5 | 8 | 0 | 2 | 4 | | | | | | | 31 | 12 | 17 | 29 | 9 | 3 | 12 | 20 | 23 | 47 |
| | | _ | - | | | | | | | | | | | | | | | - | | | | |
| | | | | | | | | | | | | | | | | | | | | | | |
| NEW YORK ISLANDERS | G | Δ | P | +/- | ΡN | ым | | | | OI | | | s | Δ/R | MS | нт | GV | Τĸ | BS | FW | FI | F% |
| NEW YORK ISLANDERS | G | Α | P | | PN | PIM | тот | SHF | AVG | PP | SH | EV | | | | нт | | тк | вs | FW | FL | F% |
| 2 DLEDDY, NICK | G | Α | Р | +/- -2 | PN | PIM | 19:51 | 25 | AVG 00:47 | PP 00:00 | 00:00 | 19:51 | 1 | 1 | 1 | | GV | тĸ | | FW | FL | F% |
| 2 DLEDDY, NICK 3 DPELECH, ADAM | G | Α | Р | -2 | PN | PIM | 19:51 22:57 | 25 23 | AVG 00:47 00:59 | PP 00:00 00:00 | 00:00 | 19:51 22:57 | 1 | 1 | 1 | HT | | тĸ | 1 | FW | FL | F% |
| 2 D LEDDY, NICK 3 D PELECH, ADAM 4 D GREENE, ANDY | G | | | | PN | PIM | 19:51 22:57 17:55 | 25 23 21 | AVG 00:47 00:59 00:51 | PP 00:00 00:00 00:00 | 00:00 00:00 | 19:51 22:57 17:55 | 1 1 1 | 1 | 1 3 2 | | | TK | 1 | FW | FL | F% |
| 2 D LEDDY, NICK 3 D PELECH, ADAM 4 D GREENE, ANDY 6 D PULOCK, RYAN | | 1 | 1 | -2 +1 | PN | PIM | 19:51 22:57 | 25 23 21 24 | AVG 00:47 00:59 00:51 01:00 | PP 00:00 00:00 00:00 01:01 | 00:00 00:00 00:00 00:00 | 19:51 22:57 17:55 23:01 | 1 1 1 2 | 1 | 1 3 2 1 | | | TK | 1 | FW | FL | F% |
| 2 DLEDDY, NICK 3 DPELECH, ADAM 4 DGREENE, ANDY 6 DPULOCK, RYAN 7 CEBERLE, JORDAN | G | 1 | | -2 | PN | PIM | 19:51 22:57 17:55 | 25 23 21 | AVG 00:47 00:59 00:51 | PP 00:00 00:00 00:00 | 00:00 00:00 | 19:51 22:57 17:55 23:01 16:17 | 1 1 1 | 1 | 1 3 2 | 1 | | TK | 1 | FW | FL | F% |
| 2 D LEDDY, NICK 3 D PELECH, ADAM 4 D GREENE, ANDY 6 D PULOCK, RYAN 7 C EBERLE, JORDAN 8 D DOBSON, NOAH | | 1 | 1 | -2 +1 +1 +2 | PN | PIM | 19:51 22:57 17:55 24:02 | 25 23 21 24 | AVG 00:47 00:59 00:51 01:00 00:47 00:44 | PP 00:00 00:00 00:00 01:01 01:01 | 00:00 00:00 00:00 00:00 00:00 00:00 | 19:51 22:57 17:55 23:01 16:17 14:30 | 1 1 1 2 | 1 1 1 | 1 3 2 1 | 1 | 1 | TK | 1 | FW | FL | F% |
| 2 D LEDDY, NICK 3 D PELECH, ADAM 4 D GREENE, ANDY 6 D PULOCK, RYAN 7 C EBERLE, JORDAN | | 1 | 1 2 | -2 +1 +1 +2 -1 | PN | PIM | 19:51 22:57 17:55 24:02 17:18 | 25 23 21 24 22 | AVG 00:47 00:59 00:51 01:00 00:47 00:44 00:46 | PP 00:00 00:00 00:00 01:01 01:01 00:00 | 00:00 00:00 00:00 00:00 00:00 00:00 | 19:51 22:57 17:55 23:01 16:17 14:30 14:04 | 1 1 1 2 7 | 1 1 1 | 1 3 2 1 | 1 | | TK | 1 1 1 | | FL | |
| 2 D LEDDY, NICK 3 D PELECH, ADAM 4 D GREENE, ANDY 6 D PULOCK, RYAN 7 C EBERLE, JORDAN 8 D DOBSON, NOAH | | 1 | 1 2 1 | -2 +1 +1 +2 | PN | PIM | 19:51 22:57 17:55 24:02 17:18 15:31 | 25 23 21 24 22 21 | AVG 00:47 00:59 00:51 01:00 00:47 00:44 | PP 00:00 00:00 00:00 01:01 01:01 00:00 | 00:00 00:00 00:00 00:00 00:00 00:00 | 19:51 22:57 17:55 23:01 16:17 14:30 14:04 | 1 1 1 2 7 | 1 1 1 | 1 3 2 1 | 1 | 1 | TK | 1 1 1 | FW | FL | F% 50 |
| 2 D LEDDY, NICK 3 D PELECH, ADAM 4 D GREENE, ANDY 6 D PULOCK, RYAN 7 C EBERLE, JORDAN 8 D DOBSON, NOAH 12 C BAILEY, JOSH | | 1 1 1 | 1 2 1 | -2 +1 +1 +2 -1 | PN | PIM | 19:51 22:57 17:55 24:02 17:18 15:31 14:04 | 25 23 21 24 22 21 18 | AVG 00:47 00:59 00:51 01:00 00:47 00:44 00:46 | PP 00:00 00:00 00:00 01:01 01:01 00:00 01:01 | 00:00 00:00 00:00 00:00 00:00 00:00 | 19:51 22:57 17:55 23:01 16:17 14:30 14:04 | 1 1 1 2 7 | 1 1 1 1 1 | 1 3 2 1 1 | 1 | 1 | | 1 1 1 | | | |
| 2 DLEDDY, NICK 3 D PELECH, ADAM 4 D GREENE, ANDY 6 D PULOCK, RYAN 7 C EBERLE, JORDAN 8 D DOBSON, NOAH 12 C BAILEY, JOSH 13 C BARZAL, MATHEW | 2 | 1 1 1 | 1 2 1 | -2 +1 +1 +2 -1 | PN | PIM | 19:51 22:57 17:55 24:02 17:18 15:31 14:04 19:27 | 25 23 21 24 22 21 18 20 | AVG 00:47 00:59 00:51 01:00 00:47 00:44 00:46 00:58 | PP 00:00 00:00 00:00 01:01 01:01 00:00 01:01 00:00 | 00:00 00:00 00:00 00:00 00:00 00:00 00:00 | 19:51 22:57 17:55 23:01 16:17 14:30 14:04 18:26 12:09 | 1 1 1 2 7 1 | 1 1 1 1 1 | 1 3 2 1 1 1 | 1 1 2 | 1 | | 1 1 1 | | | |
| 2 DLEDDY, NICK 3 D PELECH, ADAM 4 D GREENE, ANDY 6 D PULOCK, RYAN 7 CEBERLE, JORDAN 8 D DOBSON, NOAH 12 C BAILEY, JOSH 13 C BARZAL, MATHEW 15 R CLUTTERBUCK, CAL | 2 | 1 1 1 | 1 2 1 1 | -2 +1 +1 +2 -1 | PN | PIM | 19:51 22:57 17:55 24:02 17:18 15:31 14:04 19:27 12:09 | 25 23 21 24 22 21 18 20 | AVG 00:47 00:59 00:51 01:00 00:47 00:44 00:46 00:58 00:40 | PP 00:00 00:00 00:00 01:01 01:01 00:00 01:01 00:00 00:00 00:00 00:00 00:00 | 00:00 00:00 00:00 00:00 00:00 00:00 00:00 00:00 | 19:51 22:57 17:55 23:01 16:17 14:30 14:04 18:26 12:09 10:42 | 1 1 1 2 7 1 1 | 1 1 1 1 1 | 1 3 2 1 1 1 1 | 1 1 2 4 | 2 | | 1 1 1 | | | |
| 2 DLEDDY, NICK 3 D PELECH, ADAM 4 DGREENE, ANDY 6 DPULOCK, RYAN 7 CEBERLE, JORDAN 8 DDOBSON, NOAH 12 CBAILEY, JOSH 13 CBARZAL, MATHEW 15 R CLUTTERBUCK, CAL 17 L MARTIN, MATT | 2 | 1 1 1 | 1 2 1 1 | -2 +1 +1 +2 -1 -1 | PN | PIM | 19:51 22:57 17:55 24:02 17:18 15:31 14:04 19:27 12:09 10:42 | 25 23 21 24 22 21 18 20 18 | AVG 00:47 00:59 00:51 01:00 00:47 00:44 00:46 00:58 00:40 00:42 | PP 00:00 00:00 00:00 01:01 01:01 00:00 01:01 00:00 00:00 00:00 00:00 00:00 | 00:00 00:00 00:00 00:00 00:00 00:00 00:00 00:00 | 19:51 22:57 17:55 23:01 16:17 14:30 14:04 18:26 12:09 10:42 | 1 1 1 2 7 1 1 | 1 1 1 1 | 1 3 2 1 1 1 1 | 1 1 2 4 4 | 2 | | 1 1 1 2 | | | |
| 2 DLEDDY, NICK 3 D PELECH, ADAM 4 D GREENE, ANDY 6 DPULOCK, RYAN 7 CEBERLE, JORDAN 8 D DOBSON, NOAH 12 C BAILEY, JOSH 13 C BARZAL, MATHEW 15 R CLUTTERBUCK, CAL 17 L MARTIN, MATT 24 D MAYFIELD, SCOTT | 2 | 1 1 1 1 | 1 2 1 1 | -2 +1 +1 +2 -1 -1 | PN | PIM | 19:51 22:57 17:55 24:02 17:18 15:31 14:04 19:27 12:09 10:42 19:44 | 25 23 21 24 22 21 18 20 18 15 24 | AVG 00:47 00:59 00:51 01:00 00:47 00:44 00:46 00:58 00:40 00:42 | PP 00:00 00:00 00:00 01:01 01:01 00:00 01:01 00:00 00:00 00:00 00:00 00:00 00:00 00:00 | 00:00 00:00 00:00 00:00 00:00 00:00 00:00 00:00 00:00 00:00 | 19:51 22:57 17:55 23:01 16:17 14:30 14:04 18:26 12:09 10:42 19:44 | 1 1 1 2 7 1 1 | 1 1 1 1 2 | 1 3 2 1 1 1 1 | 1 1 2 4 4 | 2 | | 1 1 1 2 | | | |
| 2 DLEDDY, NICK 3 D PELECH, ADAM 4 D GREENE, ANDY 6 D PULOCK, RYAN 7 CEBERLE, JORDAN 8 D DOBSON, NOAH 12 C BAILEY, JOSH 13 C BARZAL, MATHEW 15 R CLUTTERBUCK, CAL 17 L MARTIN, MATT 24 D MAYFIELD, SCOTT 26 R WAHLSTROM, OLIVER | 2 | 1 1 1 1 | 1 1 1 1 1 | -2 +1 +1 +2 -1 -1 | PN | PIM | 19:51 22:57 17:55 24:02 17:18 15:31 14:04 19:27 12:09 10:42 19:44 12:04 | 25 23 21 24 22 21 18 20 18 15 24 | AVG 00:47 00:59 00:51 01:00 00:47 00:44 00:46 00:58 00:40 00:42 00:49 00:48 00:51 | PP 00:00 00:00 00:00 01:01 00:00 00:00 00:00 00:00 00:00 00:00 00:00 00:00 00:00 00:00 00:00 | 00:00 00:00 00:00 00:00 00:00 00:00 00:00 00:00 00:00 00:00 00:00 00:00 | 19:51 22:57 17:55 23:01 16:17 14:30 14:04 18:26 12:09 10:42 19:44 12:04 | 1 1 1 2 7 1 1 1 | 1 1 1 1 1 2 1 | 1 3 2 1 1 1 1 | 1 2 4 4 1 1 | 2 | | 1 1 1 2 | 5 | 5 | 50 |
| 2 DLEDDY, NICK 3 D PELECH, ADAM 4 D GREENE, ANDY 6 DPULOCK, RYAN 7 CEBERLE, JORDAN 8 D DOBSON, NOAH 12 C BAILEY, JOSH 13 C BARZAL, MATHEW 15 R CLUTTERBUCK, CAL 17 L MARTIN, MATT 24 D MAYFIELD, SCOTT 26 R WAHLSTROM, OLIVER 27 C LEE, ANDERS | 2 | 1 1 1 1 | 1 2 1 1 1 1 2 | +1 +1 +2 -1 -1 -1 | PN | PIM | 19:51 22:57 17:55 24:02 17:18 15:31 14:04 19:27 12:09 10:42 19:44 12:04 18:48 | 25 23 21 24 22 21 18 20 18 15 24 15 22 | AVG 00:47 00:59 00:51 01:00 00:47 00:44 00:46 00:58 00:40 00:42 00:49 00:48 00:51 | PP 00:00 00:00 00:00 01:01 00:00 00: | 00:00 00:00 00:00 00:00 00:00 00:00 00:00 00:00 00:00 00:00 00:00 00:00 | 19:51 22:57 17:55 23:01 16:17 14:30 14:04 18:26 12:09 10:42 19:44 12:04 17:47 13:56 | 1 1 1 2 7 1 1 1 1 | 1 1 1 1 2 1 1 1 | 1 3 2 1 1 1 1 | 1 2 4 4 1 1 | 2 | 1 | 1 1 1 2 2 2 | 5 | 5 | 50 |
| 2 DLEDDY, NICK 3 D PELECH, ADAM 4 D GREENE, ANDY 6 D PULOCK, RYAN 7 CEBERLE, JORDAN 8 D DOBSON, NOAH 12 C BAILEY, JOSH 13 C BARZAL, MATHEW 15 R CLUTTERBUCK, CAL 17 L MARTIN, MATT 24 D MAYFIELD, SCOTT 26 R WAHLSTROM, OLIVER 27 C LEE, ANDERS 28 L DAL COLLE, MICHAEL | 2 | 1 1 1 1 2 | 1 2 1 1 1 1 2 | +1 +1 +2 -1 -1 -1 +1 | PN | PIM | 19:51 22:57 17:55 24:02 17:18 15:31 14:04 19:27 12:09 10:42 19:44 12:04 18:48 13:56 | 25 23 21 24 22 21 18 20 18 15 24 15 22 | AVG 00:47 00:59 00:51 01:00 00:47 00:44 00:46 00:58 00:40 00:42 00:49 00:48 00:51 | PP 00:00 00:00 01:01 01:01 00:00 | 00:00 00:00 00:00 00:00 00:00 00:00 00:00 00:00 00:00 00:00 00:00 00:00 00:00 00:00 | 19:51 22:57 17:55 23:01 16:17 14:30 14:04 18:26 12:09 10:42 19:44 12:04 17:47 13:56 | 1 1 1 2 7 1 1 1 1 | 1 1 1 1 2 1 1 1 | 1 3 2 1 1 1 1 1 | 1 2 4 4 1 2 | 2 | 1 | 1 1 1 2 2 2 1 | 5 | 5 | 50 |
| 2 DLEDDY, NICK 3 D PELECH, ADAM 4 D GREENE, ANDY 6 D PULOCK, RYAN 7 CEBERLE, JORDAN 8 D DOBSON, NOAH 12 C BAILEY, JOSH 13 C BARZAL, MATHEW 15 R CLUTTERBUCK, CAL 17 L MARTIN, MATT 24 D MAYFIELD, SCOTT 26 R WAHLSTROM, OLIVER 27 C LEE, ANDERS 28 L DAL COLLE, MICHAEL 29 C NELSON, BROCK | 2 | 1 1 1 1 2 | 1 2 1 1 1 1 2 | +1 +1 +2 -1 -1 -1 +1 | PN | PIM | 19:51 22:57 17:55 24:02 17:18 15:31 14:04 19:27 12:09 10:42 19:44 12:04 18:48 13:56 17:13 | 25 23 21 24 22 21 18 20 18 15 24 15 22 19 | AVG 00:47 00:59 00:51 01:00 00:47 00:44 00:46 00:58 00:40 00:42 00:42 00:48 00:51 00:44 00:46 | PP 00:00 00:00 01:01 01:01 00:00 | 00:00 00:00 00:00 00:00 00:00 00:00 00:00 00:00 00:00 00:00 00:00 00:00 00:00 00:00 | 19:51 22:57 17:55 23:01 16:17 14:30 14:04 18:26 12:09 10:42 19:44 12:04 17:47 13:56 17:13 | 1 1 1 2 7 1 1 1 1 3 | 1 1 1 1 2 1 1 1 | 1 3 2 1 1 1 1 1 | 1 2 4 4 1 2 | 2 | 1 | 2 | 5 3 | 5 5 | 50 |
| 2 DLEDDY, NICK 3 D PELECH, ADAM 4 D GREENE, ANDY 6 D PULOCK, RYAN 7 CEBERLE, JORDAN 8 D DOBSON, NOAH 12 C BAILEY, JOSH 13 C BARZAL, MATHEW 15 R CLUTTERBUCK, CAL 17 L MARTIN, MATT 24 D MAYFIELD, SCOTT 26 R WAHLSTROM, OLIVER 27 C LEE, ANDERS 28 L DAL COLLE, MICHAEL 29 C NELSON, BROCK 44 C PAGEAU, JEAN-GABRIEL 47 C KOMAROV, LEO | 2 | 1 1 1 1 2 | 1 2 1 1 1 1 2 1 | +1 +1 +2 -1 -1 -1 +1 | PN | PIM | 19:51 22:57 17:55 24:02 17:18 15:31 14:04 19:27 12:09 10:42 19:44 12:04 18:48 13:56 17:13 17:08 | 25 23 21 24 22 21 18 20 18 15 24 15 22 19 22 | AVG 00:47 00:59 00:51 01:00 00:47 00:44 00:46 00:58 00:40 00:42 00:49 00:48 00:51 00:44 00:46 00:51 | PP 00:00 00:00 01:01 01:01 00:00 | 00:00 00:00 00:00 00:00 00:00 00:00 00:00 00:00 00:00 00:00 00:00 00:00 00:00 00:00 | 19:51 22:57 17:55 23:01 16:17 14:30 14:04 18:26 12:09 10:42 19:44 12:04 17:47 13:56 17:13 | 1 1 1 2 7 1 1 1 1 1 2 3 | 1 | 1 3 2 1 1 1 1 1 | 1 2 4 4 1 1 2 1 | 1 1 1 | 1 | 2 2 1 1 2 | 5 3 | 5 5 | 50 |
| 2 DLEDDY, NICK 3 D PELECH, ADAM 4 D GREENE, ANDY 6 D PULOCK, RYAN 7 CEBERLE, JORDAN 8 D DOBSON, NOAH 12 C BAILEY, JOSH 13 C BARZAL, MATHEW 15 R CLUTTERBUCK, CAL 17 L MARTIN, MATT 24 D MAYFIELD, SCOTT 26 R WAHLSTROM, OLIVER 27 C LEE, ANDERS 28 L DAL COLLE, MICHAEL 29 C NELSON, BROCK 44 C PAGEAU, JEAN-GABRIEL 47 C KOMAROV, LEO 53 C CIZIKAS, CASEY | 2 | 1 1 1 2 1 1 | 1 2 1 1 1 1 2 1 | +1 +1 +2 -1 -1 -1 +1 | | | 19:51 22:57 17:55 24:02 17:18 15:31 14:04 19:27 12:09 10:42 19:44 12:04 12:04 13:56 17:13 17:08 13:18 | 25 23 21 24 22 21 18 20 18 15 24 15 22 19 22 22 17 | AVG 00:47 00:59 00:51 01:00 00:47 00:44 00:46 00:40 00:42 00:49 00:49 00:44 00:46 00:46 00:46 00:46 00:46 | PP 00:00 00:00 01:01 01:01 00:00 | 00:00 00:00 00:00 00:00 00:00 00:00 00:00 00:00 00:00 00:00 00:00 00:00 00:00 00:00 00:00 | 19:51 22:57 17:55 23:01 16:17 14:30 14:04 18:26 12:09 10:42 19:44 17:47 13:56 17:13 17:08 | 1 1 1 2 7 1 1 1 1 3 2 3 1 | 1 | 1 3 2 1 1 1 1 1 1 1 1 1 1 | 1 1 2 4 4 1 1 2 2 1 1 | 1 1 1 1 | 1 | 2 2 1 1 2 | 5 4 3 7 | 5 3 | 50 |
| 2 DLEDDY, NICK 3 D PELECH, ADAM 4 D GREENE, ANDY 6 D PULOCK, RYAN 7 CEBERLE, JORDAN 8 D DOBSON, NOAH 12 C BAILEY, JOSH 13 C BARZAL, MATHEW 15 R CLUTTERBUCK, CAL 17 L MARTIN, MATT 24 D MAYFIELD, SCOTT 26 R WAHLSTROM, OLIVER 27 C LEE, ANDERS 28 L DAL COLLE, MICHAEL 29 C NELSON, BROCK 44 C PAGEAU, JEAN-GABRIEL 47 C KOMAROV, LEO 53 C CIZIKAS, CASEY 30 G SOROKIN, ILYA | 2 | 1 1 1 2 1 1 | 1 2 1 1 1 1 2 1 | +1 +1 +2 -1 -1 -1 +1 | | | 19:51 22:57 17:55 24:02 17:18 15:31 14:04 19:27 12:09 10:42 19:44 12:04 12:04 13:56 17:13 17:08 13:18 | 25 23 21 24 22 21 18 20 18 15 24 15 22 19 22 22 17 | AVG 00:47 00:59 00:51 01:00 00:47 00:44 00:46 00:40 00:42 00:49 00:49 00:44 00:46 00:46 00:46 00:46 00:46 | PP 00:00 00:00 01:01 01:01 00:00 | 00:00 00:00 00:00 00:00 00:00 00:00 00:00 00:00 00:00 00:00 00:00 00:00 00:00 00:00 00:00 | 19:51 22:57 17:55 23:01 16:17 14:30 14:04 18:26 12:09 10:42 19:44 17:47 13:56 17:13 17:08 | 1 1 1 2 7 1 1 1 1 3 2 3 1 | 1 | 1 3 2 1 1 1 1 1 1 1 1 1 1 | 1 1 2 4 4 1 1 2 2 1 1 | 1 1 1 1 | 1 | 2 2 1 1 2 | 5 4 3 7 | 5 3 | 50 |
| 2 DLEDDY, NICK 3 D PELECH, ADAM 4 D GREENE, ANDY 6 D PULOCK, RYAN 7 CEBERLE, JORDAN 8 D DOBSON, NOAH 12 C BAILEY, JOSH 13 C BARZAL, MATHEW 15 R CLUTTERBUCK, CAL 17 L MARTIN, MATT 24 D MAYFIELD, SCOTT 26 R WAHLSTROM, OLIVER 27 C LEE, ANDERS 28 L DAL COLLE, MICHAEL 29 C NELSON, BROCK 44 C PAGEAU, JEAN-GABRIEL 47 C KOMAROV, LEO 53 C CIZIKAS, CASEY | 1 | 1 1 1 2 1 1 1 1 1 1 1 1 1 1 1 1 1 1 1 1 | 1 2 1 1 1 2 1 | -2 +1 +1 +2 -1 -1 -1 +1 +1 | 1 | | 19:51 22:57 17:55 24:02 17:18 15:31 14:04 19:27 12:09 10:42 19:44 12:04 12:04 13:56 17:13 17:08 13:18 | 25 23 21 24 22 21 18 20 18 15 24 15 22 19 22 22 17 | AVG 00:47 00:59 00:51 01:00 00:47 00:44 00:46 00:40 00:42 00:49 00:49 00:44 00:46 00:46 00:46 00:46 00:46 | PP 00:00 00:00 01:01 01:01 00:00 | 00:00 00:00 00:00 00:00 00:00 00:00 00:00 00:00 00:00 00:00 00:00 00:00 00:00 00:00 00:00 | 19:51 22:57 17:55 23:01 16:17 14:30 14:04 18:26 12:09 10:42 19:44 17:47 13:56 17:13 17:08 | 1 1 1 2 7 1 1 1 1 3 2 3 1 | 1 1 1 1 1 1 1 1 1 1 1 1 1 | 1 3 2 1 1 1 1 1 1 1 1 1 1 1 1 1 1 1 1 1 | 1 1 2 4 4 1 1 2 2 1 1 | 1 1 1 1 1 | 1 | 2 2 1 1 2 1 | 5 4 3 7 4 | 5 3 | 50 57 38 70 |

VISITOR HOME





Game Summary

Thursday, February 11, 2021 Attendance at Nassau Veterans **Memorial Coliseum** Start 7:07 EST; End 9:47 EST Game 0215 Final





PITTSBURGH PENGUINS Game 12 Away Game 8

NEW YORK ISLANDERS Game 12 Home Game 4

| | SCORING SUMMARY | | | | | | | | | | | | |
|-------|-----------------|------|---------------------|---------------------|----------------|------------------------|-----------------------|--|--|--|--|--|--|
| G Per | Time Str | Team | Goal Scorer | Assist | Assist | PIT on Ice | NYI on Ice | | | | | | |
| 1 1 | 5:39 EV | NYI | 53 C.CIZIKAS(3) | 15 C.CLUTTERBUCK(4) | 6 R.PULOCK(4) | 1, 5, 6, 7, 10, 14 | 3, 6, 15, 17, 40, 53 | | | | | | |
| 2 1 | 11:47 EV | PIT | 17 B.RUST(3) | 59 J.GUENTZEL(5) | 87 S.CROSBY(6) | 1, 5, 6, 17, 59, 87 | 2, 12, 13, 24, 27, 40 | | | | | | |
| 3 1 | 16:40 PP | NYI | 44 J.PAGEAÚ(2) | 2 N.LEDDY(5) | 12 J.BAILEY(3) | 1, 6, 12, 14, 73 | 2, 12, 26, 29, 40, 44 | | | | | | |
| 4 2 | 7:02 EV | PIT | 12 Z.ASTON-REESE(1) | 53 T.BLUEGER(5) | 13 B.TANEV(2) | 1, 12, 13, 53, 58, 73 | 4, 8, 15, 17, 40, 53 | | | | | | |
| 5 3 | 13:35 EV | NYI | 13 M.BARZAL(5) | unassisted | | 1, 17, 58, 59, 73, 87 | 6, 12, 13, 24, 27, 40 | | | | | | |
| 6 3 | 19:42 EV | PIT | 71 E.MALKIN(3) | 58 K.LETANG(5) | 17 B.RUST(7) | 17, 42, 58, 59, 71, 87 | 3, 15, 24, 29, 40, 53 | | | | | | |
| 7 SO | | PIT | 87 S.CROSBY | | | | | | | | | | |

PITTSBURGH PENGUINS

NEW YORK ISLANDERS

PENALTY SUMMARY

| # | Per | Time | Player | PIM Penalty | # | Per |
|---|-----|-------|--------------|------------------------------|---|-----|
| 1 | 1 | 15:08 | 4 C.CECI | Delay Game - Puck over glass | 1 | 2 |
| | | | | TOT (PN-PIM) 1-2 | | |
| | ı | Power | Plays (Goals | -Opp./PPTime) 0-1/02:00 | | Р |

| # | Per | Time | Player | Р | IM | Penalty | | | | | |
|---|------------------|--------|--------------|-------------|------|-------------------|--|--|--|--|--|
| 1 | 2 | 8:43 | 7 J.EBER | LE : | 2 | Illegal equipment | | | | | |
| | TOT (PN-PIM) 1-2 | | | | | | | | | | |
| | P | ower P | lays (Goals- | Opp./PPTime |) 1- | -1/01:32 | | | | | |

BY PERIOD

| Per | Goals | Shots | PN | PIM |
|-----|-------|-------|----|-----|
| 1 | 1 | 10 | 1 | 2 |
| 2 | 1 | 14 | 0 | 0 |
| 3 | 1 | 9 | 0 | 0 |
| OT | 0 | 2 | 0 | 0 |
| TOT | 3 | 35 | 1 | 2 |

| Per | Goals | Shots | PN | PIM |
|-----|-------|-------|----|-----|
| 1 | 2 | 10 | 0 | 0 |
| 2 | 0 | 6 | 1 | 2 |
| 3 | 1 | 8 | 0 | 0 |
| OT | 0 | 5 | 0 | 0 |
| TOT | 3 | 29 | 1 | 2 |

POWER PLAYS (Goals-Occurrences / Time)

| 5v4 | 5v3 | 4v3 | 5v4 | 5v3 | 4v3 | |
|-----------|-----|-----|-----------|-----|-----|--|
| 0-1/02:00 | | | 1-1/01:32 | | | |

EVEN STRENGTH (Goals-Occurrences / Time)

| ſ | 5v5 | 4v4 | 3v3 | тот | 5v5 | 4v4 | 3v3 | тот |
|---|-----------|-----|-----------|-----------|-----------|-----|-----------|-----------|
| Γ | 3-3/56:28 | | 0-1/05:00 | 3-4/61:28 | 2-3/56:28 | | 0-1/05:00 | 2-4/61:28 |

GOALTENDER SUMMARY

| | PITTSBURGH PENGUINS | | | TOI | | | | GOALS-SHOTS AGAINST | | | | |
|----|---------------------|--------------------|-------|-------|-------|-------|------|---------------------|-----|-----|------|--|
| | | | | PP | SH | TOT | 1 | 2 | 3 | OT | TOT | |
| 1 | G | DESMITH, CASEY (W) | 60:40 | 02:00 | 01:32 | 64:12 | 2-10 | 0-6 | 1-8 | 0-5 | 3-29 | |
| 35 | G | JARRY, TRISTAN | | | | | | | | | | |
| | | EMPTY NET | 00:48 | 00:00 | 00:00 | 00:48 | | | | | | |
| | TEAM TOTALS | | | 02:00 | 01:32 | 65:00 | 2-10 | 0-6 | 1-8 | 0-5 | 3-29 | |

| NEW YORK ISLANDERS | TOI | | | | GOALS-SHOTS AGAINST | | | | |
|----------------------------|-------|-------|-------|-------|---------------------|------|-----|-----|------|
| NEW TORK ISLANDERS | EV | PP | SH | TOT | 1 | 2 | 3 | OT | TOT |
| 30 G SOROKIN, ILYA | | | | | | | | | |
| 40 G VARLAMOV, SEMYON (OT) | 61:28 | 01:32 | 02:00 | 65:00 | 1-10 | 1-14 | 1-9 | 0-2 | 3-35 |
| TEAM TOTALS | 61:28 | 01:32 | 02:00 | 65:00 | 1-10 | 1-14 | 1-9 | 0-2 | 3-35 |

| OF | FICIALS | | | 3 STARS By:ISLANDERS MEDIA | |
|--|--|----------------|-------------------|---|--|
| Referee #36 Dean Morton #7 Garrett Rank Standby | Linesman #71 Brad Kovachik #81 Ryan Daisy Standby | 1. 2. 3. | PIT PIT NYI | R 17 B.RUST C 71 E.MALKIN C 44 J.PAGEAU | |

VISITOR

Event Summary







Thursday, February 11, 2021 Attendance at Nassau Veterans Memorial Coliseum Start 7:07 EST; End 9:47 EST Game 0215 Final



HOME



PITTSBURGH PENGUINS Game 12 Away Game 8

NEW YORK ISLANDERS Game 12 Home Game 4

SHOTS SUMMARY (Goals-Shots On Goal)

| E | ٧ | | PP | | SH | | | T | |
|------|------|-----|-----|-----|-----|-----|------|-----|--|
| 3-3 | 3-33 | | 0-1 | | 0-1 | | 3-35 | | |
| 5v5 | 5v4 | 5v3 | 4v5 | 4v4 | 4v3 | 3v5 | 3v4 | 3v3 | |
| 3-31 | 0-1 | | 0-1 | | | | | 0-2 | |

| E | V | | PP | | SH | | TOT | | |
|------|-----|-----|-----|-----|-----|-----|-----|-----|--|
| 2- | 27 | | 1-1 | | 0-1 | | 3-2 | 9 | |
| 5v5 | 5v4 | 5v3 | 4v5 | 4v4 | 4v3 | 3v5 | 3v4 | 3v3 | |
| 2-22 | 1-1 | | 0-1 | | | | | 0-5 | |

FACE-OFF SUMMARY (Face-offs Won-Face-offs Total / Percentage)

| EV | PP | SH | TOT | EV | PP | SH | TOT |
|-----------|----------|---------|-----------|-----------|---------|--------|-----------|
| 22-53/42% | 2-2/100% | 1-2/50% | 25-57/44% | 31-53/58% | 1-2/50% | 0-2/0% | 32-57/56% |

| | | | TEAM SUMMARY | | | | | | | | | | | | | | | | | | |
|---|--------|---|---|-------------|-----|---|--|---|--|--|---|---|-------------------------|--|--|-----------------------|------------------|----------------------------|------------------------|--------------------|----------------------------|
| PITTSBURGH PENGUINS | G | A | +/ | - PN | РІМ | | | | OI | | | s | A/B | MS | ΗТ | GV | тк | BS | FW | FL | F% |
| | Ľ | Ľľ | | | | TOT | SHF | | PP | SH | EV | Ľ | | | | | | | | | . , |
| 2 DRUHWEDEL, CHAD | | | | | _ | 14:53 | 20 | 00:44 | | | 13:59 | _ | 1 | | 2 | | | | | | |
| 4 DCECI, CODY | | | | 1 | 2 | 14:04 | 20 | 00:42 | | | 14:04 | | 4 | . | _ | | | 1 | | | |
| 5 D MATHESON, MIKE | | | | | | 23:36 | 30 | | 01:08 | | 22:28 | | 6 | 1 | 3 | | | 1 | | | |
| 6 DMARINO, JOHN | | | | | | 23:33 | 31 | | 01:08 | | 21:47 | | 1 | | _ | | | 1 | | | |
| 7 C SCEVIOUR, COLTON | | | -1 -1 | | | 07:03 | 10 | | 00:00 | | 07:03 06:40 | 1 | 4 | | 1 | | | 2 | | | |
| 10 L O'CONNOR, DREW | 1 | H | _ | | | 07:48 | | | 01:08 | | | | 1 | | 1 | | | | 1 | 4 | 50 |
| 12 C ASTON-REESE, ZACH 13 L TANEV, BRANDON | 1 | | 1 + | | | 14:12 15:04 | 24 24 | | 00:00 | | 13:19 14:25 | | | | 3 6 | 1 | | 2 | 1 | 1 | 50 |
| 14 CJANKOWSKI, MARK | | 1 | - | _ | | 09:39 | 14 | | 01:08 | | 07:38 | | | | ь | 1 | 1 | 1 | 4 | 5 | 44 |
| 16 L ZUCKER, JASON | | | - | | - | 17:02 | 25 | | 00:00 | | 17:02 | | | | 4 | - | | 1 | 0 | 1 | 0 |
| 17 RRUST, BRYAN | 1 | 1 | 2 + | | | 21:21 | 28 | | 00:00 | 00:00 | 20:29 | 6 | 2 | 1 | 2 | | | 1 | U | 1 | U |
| 42 R KAPANEN, KASPERI | Ľ | 1 | <u> </u> | _ | | 19:11 | 30 | | 01:08 | | 18:03 | | | | 2 | | | | | | |
| | | 1 | 1 + | | - | _ | | 00:36 | | | | 1 | | | | | | | _ | _ | 20 |
| 53 C BLUEGER, TEDDY 58 D LETANG, KRIS | | | 1 + | | | 15:51 26:45 | 23 33 | | 00:00 00:52 | 00:39 00:54 | 15:12 24:59 | | 1 | | 2 | 2 | | 2 | 2 | 5 | 29 |
| 59 C GUENTZEL, JAKE | | | 1 + 1 + | | - | 22:00 | 29 | | 00:52 | 00:00 | 21:08 | 4 | 1 | | | 1 | | 1 | | | |
| 71 C MALKIN, EVGENI | 1 | | 1 + 1 + | | - | 20:32 | 29 | | 00:52 | | 19:40 | 2 | 2 | | 1 | 1 | 1 | 1 | 3 | 11 | 21 |
| 73 DJOSEPH, PIERRE-OLIVIER | _ | \vdash | + | | 1 | 19:29 | 27 | | 00:00 | | 18:51 | 1 | | | 1 | 1 | H | ' | 3 | 11 | 21 |
| 87 C CROSBY, SIDNEY | | 1 | 1 + | | - | 22:13 | 30 | | 00:52 | 00:00 | 21:21 | 1 | 1 | 1 | 1 | - | 2 | | 15 | 9 | 63 |
| 1 GDESMITH, CASEY | | - | + | | - | 22.13 | 30 | 00.44 | 00.52 | 00.00 | 21.21 | <u> </u> | | | | | | | 15 | 9 | 03 |
| 35 GJARRY. TRISTAN | | \vdash | + | - | | | | | | | | | | | | | - | | | | |
| , - | 2 | 6 |) <u>.</u> | : 1 | 2 | | | | | | | 25 | 20 | 2 | 20 | 7 | 4 | 11 | 25 | 22 | 44 |
| TEAM TOTALS 3 6 9 +6 1 2 35 20 3 29 7 4 14 25 32 44 | | | | | | | | | | | | | | | | | | | | | |
| TEAM TOTAL | | <u> </u> | | - | | | 1 | | | | | 00 | | | | | | | | <u> </u> | • |
| | | | | <u> </u> | 1 | | ı | 1 | ΓΟΙ | ı | ı | | | I | 1 | 1 | | I | | | E 0/ |
| NEW YORK ISLANDERS | | ΑI | +/ | - PN | PIM | тот | SHF | 1 AVG | OI | SH | EV | s | | I | 1 | 1 | | I | FW | | F% |
| | | ΑI | | - PN | 1 | TOT 23:02 | SHF 27 | | PP | SH 00:00 | EV 22:35 | s | | I | 1 | 1 | | I | | | F% |
| NEW YORK ISLANDERS | | ΑI | +/ | - PN | 1 | | | AVG 00:51 | PP | 00:00 | 22:35 22:12 | s | A/B | MS | нт | 1 | | BS | | | F% |
| NEW YORK ISLANDERS 2 DLEDDY, NICK 3 DPELECH, ADAM 4 DGREENE, ANDY | | A I | P +/ | - PN | 1 | 23:02 | 27 28 24 | AVG 00:51 00:49 00:42 | PP 00:27 00:00 00:00 | 00:00 00:52 | 22:35 22:12 15:57 | S | A/B 4 1 | MS | HT | GV | тк | BS 2 2 2 | | | F% |
| NEW YORK ISLANDERS 2 DLEDDY, NICK 3 DPELECH, ADAM 4 DGREENE, ANDY 6 DPULOCK, RYAN | | ΑI | P +/ | - PN | 1 | 23:02 23:04 | 27 28 24 30 | AVG 00:51 00:49 00:42 00:49 | PP 00:27 00:00 00:00 00:57 | 00:00 00:52 01:08 00:52 | 22:35 22:12 | S | A/B | MS 1 | HT | GV | тк | BS 2 2 | | | F% |
| NEW YORK ISLANDERS 2 D LEDDY, NICK 3 D PELECH, ADAM 4 D GREENE, ANDY 6 D PULOCK, RYAN 7 C EBERLE, JORDAN | | A I | P +/ | - PN | 1 | 23:02 23:04 17:05 | 27 28 24 | AVG 00:51 00:49 00:42 00:49 | PP 00:27 00:00 00:00 | 00:00 00:52 01:08 00:52 | 22:35 22:12 15:57 | S 1 | A/B 4 1 | MS 1 | HT 1 3 | GV 2 3 | тк | 2 2 2 2 2 3 | | | F% |
| NEW YORK ISLANDERS 2 DLEDDY, NICK 3 DPELECH, ADAM 4 DGREENE, ANDY 6 DPULOCK, RYAN 7 CEBERLE, JORDAN 8 DDOBSON, NOAH | | A I | P +/ 1 -′ -′ 1 +: | - PN | PIM | 23:02 23:04 17:05 24:47 | 27 28 24 30 25 21 | AVG 00:51 00:49 00:42 00:49 00:51 00:45 | PP 00:27 00:00 00:00 00:57 01:05 | 00:00 00:52 01:08 00:52 00:00 00:00 | 22:35 22:12 15:57 22:58 20:12 14:51 | S 1 1 | A/B 4 1 | MS 1 | HT 1 3 | GV 2 3 | тк | 2 2 2 2 | | | |
| NEW YORK ISLANDERS 2 D LEDDY, NICK 3 D PELECH, ADAM 4 D GREENE, ANDY 6 D PULOCK, RYAN 7 C EBERLE, JORDAN | | A I | P +/ 1 -1 1 +1 1 +1 | - PN | PIM | 23:02 23:04 17:05 24:47 21:17 | 27 28 24 30 25 21 29 | AVG 00:51 00:49 00:42 00:49 00:51 00:45 00:41 | PP 00:27 00:00 00:00 00:57 01:05 01:05 | 00:00 00:52 01:08 00:52 00:00 00:00 | 22:35 22:12 15:57 22:58 20:12 14:51 18:36 | S 1 1 | A/B 4 1 | MS 1 | HT 1 3 | GV 2 3 | тк | 2 2 2 2 2 3 | FW | FL 1 | 67 |
| NEW YORK ISLANDERS 2 D LEDDY, NICK 3 D PELECH, ADAM 4 D GREENE, ANDY 6 D PULOCK, RYAN 7 C EBERLE, JORDAN 8 D DOBSON, NOAH | | A I | P +/ 1 -′ -′ 1 +: | - PN | PIM | 23:02 23:04 17:05 24:47 21:17 15:56 | 27 28 24 30 25 21 | AVG 00:51 00:49 00:42 00:49 00:51 00:45 00:41 | PP 00:27 00:00 00:00 00:57 01:05 01:05 00:35 | 00:00 00:52 01:08 00:52 00:00 00:00 00:50 00:00 | 22:35 22:12 15:57 22:58 20:12 14:51 18:36 | \$ 1 1 2 1 | A/B 4 1 | MS 1 1 1 | HT 1 3 | GV 2 3 | тк | 2 2 2 2 2 3 | FW | FL | 67 |
| NEW YORK ISLANDERS 2 DLEDDY, NICK 3 D PELECH, ADAM 4 D GREENE, ANDY 6 D PULOCK, RYAN 7 CEBERLE, JORDAN 8 D DOBSON, NOAH 12 C BAILEY, JOSH 13 C BARZAL, MATHEW 15 R CLUTTERBUCK, CAL | G | A I | P +/ 1 -1 1 +1 1 | - PN | PIM | 23:02 23:04 17:05 24:47 21:17 15:56 20:01 20:45 11:09 | 27 28 24 30 25 21 29 28 23 | AVG 00:51 00:49 00:42 00:49 00:51 00:45 00:41 00:44 00:29 | PP 00:27 00:00 00:00 00:57 01:05 00:35 01:05 00:00 | 00:00 00:52 01:08 00:52 00:00 00:00 00:50 00:00 00:46 | 22:35 22:12 15:57 22:58 20:12 14:51 18:36 19:40 10:23 | \$ 1 1 2 1 4 | A/B 4 1 | MS 1 1 1 1 | HT 1 3 2 | GV 2 3 1 | TK | 2 2 2 2 2 3 | FW | FL 1 | 67 |
| NEW YORK ISLANDERS 2 D LEDDY, NICK 3 D PELECH, ADAM 4 D GREENE, ANDY 6 D PULOCK, RYAN 7 C EBERLE, JORDAN 8 D DOBSON, NOAH 12 C BAILEY, JOSH 13 C BARZAL, MATHEW 15 R CLUTTERBUCK, CAL 17 L MARTIN, MATT | G | A I 1 1 1 1 1 1 1 1 1 1 1 1 1 1 1 1 1 1 | P +/ 1 -1 1 +1 1 | - PN | PIM | 23:02 23:04 17:05 24:47 21:17 15:56 20:01 20:45 | 27 28 24 30 25 21 29 28 23 | 00:51 00:49 00:42 00:49 00:51 00:45 00:41 00:44 00:29 00:41 | PP 00:27 00:00 00:00 00:57 01:05 00:35 01:05 00:00 00:00 00:00 00:00 | 00:00 00:52 01:08 00:52 00:00 00:00 00:50 00:00 00:46 00:00 | 22:35 22:12 15:57 22:58 20:12 14:51 18:36 19:40 10:23 12:26 | \$ 1 1 2 1 4 | A/B 4 1 2 3 | MS 1 1 1 1 1 | HT 1 3 | GV 2 3 1 | TK | 2 2 2 2 3 3 | FW | FL 1 | 67 |
| NEW YORK ISLANDERS 2 DLEDDY, NICK 3 D PELECH, ADAM 4 D GREENE, ANDY 6 D PULOCK, RYAN 7 C EBERLE, JORDAN 8 D DOBSON, NOAH 12 C BAILEY, JOSH 13 C BARZAL, MATHEW 15 R CLUTTERBUCK, CAL 17 L MARTIN, MATT 24 D MAYFIELD, SCOTT | G | A I 1 1 1 1 1 1 1 1 1 1 1 1 1 1 1 1 1 1 | P +/ 1 -1 1 +1 1 | - PN | PIM | 23:02 23:04 17:05 24:47 21:17 15:56 20:01 20:45 11:09 | 27 28 24 30 25 21 29 28 23 | AVG 00:51 00:49 00:42 00:49 00:51 00:45 00:41 00:29 00:41 00:51 | PP 00:27 00:00 00:00 00:57 01:05 00:35 01:05 00:00 00:00 00:00 00:00 | 00:00 00:52 01:08 00:52 00:00 00:00 00:50 00:00 00:46 00:00 | 22:35 22:12 15:57 22:58 20:12 14:51 18:36 19:40 10:23 12:26 | \$ 1 1 2 1 4 | A/B 4 1 | MS 1 1 1 1 1 | HT 1 3 2 | GV 2 3 1 | TK 1 | 2 2 2 2 3 3 | FW | FL 1 | 67 |
| NEW YORK ISLANDERS 2 DLEDDY, NICK 3 D PELECH, ADAM 4 D GREENE, ANDY 6 D PULOCK, RYAN 7 C EBERLE, JORDAN 8 D DOBSON, NOAH 12 C BAILEY, JOSH 13 C BARZAL, MATHEW 15 R CLUTTERBUCK, CAL 17 L MARTIN, MATT 24 D MAYFIELD, SCOTT 26 R WAHLSTROM, OLIVER | G | A I 1 1 1 1 1 1 1 1 1 1 1 1 1 1 1 1 1 1 | P +/ 11 -1 -11 +1 -11 -1 | - PN | PIM | 23:02 23:04 17:05 24:47 21:17 15:56 20:01 20:45 11:09 12:26 | 27 28 24 30 25 21 29 28 23 18 24 | AVG 00:51 00:49 00:49 00:51 00:45 00:41 00:44 00:29 00:41 00:51 00:36 | PP 00:27 00:00 00:00 00:57 01:05 00:35 01:05 00:00 00:00 00:00 00:27 | 00:00 00:52 01:08 00:52 00:00 00:00 00:50 00:00 00:46 00:00 01:08 | 22:35 22:12 15:57 22:58 20:12 14:51 18:36 19:40 10:23 12:26 19:23 09:12 | 1 1 2 1 4 | A/B 4 1 2 3 | MS 1 1 1 1 1 | HT 1 3 2 1 5 | 2 3 1 | TK 1 | 2 2 2 2 3 3 | FW 2 5 | FL 1 10 | 67 33 |
| NEW YORK ISLANDERS 2 DLEDDY, NICK 3 DPELECH, ADAM 4 DGREENE, ANDY 6 DPULOCK, RYAN 7 CEBERLE, JORDAN 8 DDOBSON, NOAH 12 CBAILEY, JOSH 13 CBARZAL, MATHEW 15 RCLUTTERBUCK, CAL 17 L MARTIN, MATT 24 DMAYFIELD, SCOTT 26 RWAHLSTROM, OLIVER 27 CLEE, ANDERS | G | A I 1 1 1 1 1 1 1 1 1 1 1 1 1 1 1 1 1 1 | P +/ 11 -1 -11 +1 -11 -1 | - PN | PIM | 23:02 23:04 17:05 24:47 21:17 15:56 20:01 20:45 11:09 12:26 20:31 09:39 20:16 | 27 28 24 30 25 21 29 28 23 18 24 16 28 | AVG 00:51 00:49 00:42 00:49 00:51 00:45 00:41 00:29 00:41 00:51 00:36 00:43 | PP 00:27 00:00 00:00 00:57 01:05 00:35 00:00 00:00 00:00 00:00 00:00 00:27 01:05 | 00:00 00:52 01:08 00:52 00:00 00:50 00:00 00:46 00:00 01:08 00:00 00:00 | 22:35 22:12 15:57 22:58 20:12 14:51 18:36 19:40 10:23 12:26 19:23 09:12 19:11 | 1 1 2 1 4 3 | A/B 4 1 2 3 | MS 1 1 1 1 1 1 1 1 1 1 1 1 1 1 1 1 1 1 1 | HT 1 3 2 1 5 1 2 | 2 3 1 | TK 1 | BS 2 2 2 2 3 3 3 3 2 2 3 3 | FW | FL 1 | 67 |
| NEW YORK ISLANDERS 2 DLEDDY, NICK 3 DPELECH, ADAM 4 DGREENE, ANDY 6 DPULOCK, RYAN 7 CEBERLE, JORDAN 8 DDOBSON, NOAH 12 CBAILEY, JOSH 13 CBARZAL, MATHEW 15 RCLUTTERBUCK, CAL 17 L MARTIN, MATT 24 DMAYFIELD, SCOTT 26 RWAHLSTROM, OLIVER 27 C LEE, ANDERS 28 L DAL COLLE, MICHAEL | G | A I 1 1 1 1 1 1 1 1 1 1 1 1 1 1 1 1 1 1 | P +/ 11 -1 -11 +1 -11 -1 | - PN | PIM | 23:02 23:04 17:05 24:47 21:17 15:56 20:01 20:45 11:09 12:26 20:31 09:39 20:16 13:06 | 27 28 24 30 25 21 29 28 23 18 24 16 28 | AVG 00:51 00:49 00:42 00:49 00:51 00:45 00:41 00:29 00:41 00:51 00:36 00:43 00:46 | PP 00:27 00:00 00:00 00:57 01:05 00:35 00:00 00:00 00:00 00:00 00:27 01:05 00:00 | 00:00 00:52 01:08 00:52 00:00 00:00 00:50 00:00 00:46 00:00 01:08 00:00 00:00 00:00 | 22:35 22:12 15:57 22:58 20:12 14:51 18:36 19:40 10:23 12:26 19:23 09:12 19:11 13:06 | 1 1 2 1 4 3 1 5 | A/B 4 1 2 3 | MS | HT 1 3 2 1 5 1 2 2 2 | 2 3 1 | TK 1 | 2 2 2 2 3 3 | FW 2 5 | FL 1 1 10 2 | 67 33 50 |
| NEW YORK ISLANDERS 2 DLEDDY, NICK 3 DPELECH, ADAM 4 DGREENE, ANDY 6 DPULOCK, RYAN 7 CEBERLE, JORDAN 8 DDOBSON, NOAH 12 CBAILEY, JOSH 13 CBARZAL, MATHEW 15 RCLUTTERBUCK, CAL 17 L MARTIN, MATT 24 DMAYFIELD, SCOTT 26 RWAHLSTROM, OLIVER 27 CLEE, ANDERS 28 L DAL COLLE, MICHAEL 29 C NELSON, BROCK | 1 1 | 1 | P +// 1 -1 1 +2 -1 1 1 1 -1 | - PN | PIM | 23:02 23:04 17:05 24:47 21:17 15:56 20:01 20:45 11:09 12:26 20:31 09:39 20:16 | 27 28 24 30 25 21 29 28 23 18 24 16 28 | AVG 00:51 00:49 00:42 00:49 00:51 00:45 00:41 00:29 00:41 00:51 00:36 00:43 00:44 00:44 | PP 00:27 00:00 00:57 01:05 00:35 00:00 00:00 00:00 00:00 00:27 01:05 00:00 00:27 | 00:00 00:52 01:08 00:52 00:00 00:00 00:50 00:00 00:46 00:00 01:08 00:00 00:00 00:00 00:00 | 22:35 22:12 15:57 22:58 20:12 14:51 18:36 19:40 10:23 12:26 19:23 09:12 19:11 13:06 19:01 | \$ 1 1 2 1 4 3 5 1 3 | A/B 4 1 2 3 | MS 1 1 1 1 1 1 1 1 1 1 1 1 1 1 1 1 1 1 1 | HT 1 3 2 1 5 1 2 | 2 3 1 | TK 1 | BS 2 2 2 2 3 3 3 3 2 2 3 3 | FW 2 5 | FL 1 10 2 2 3 | 67 33 50 |
| NEW YORK ISLANDERS 2 D LEDDY, NICK 3 D PELECH, ADAM 4 D GREENE, ANDY 6 D PULOCK, RYAN 7 C EBERLE, JORDAN 8 D DOBSON, NOAH 12 C BAILEY, JOSH 13 C BARZAL, MATHEW 15 R CLUTTERBUCK, CAL 17 L MARTIN, MATT 24 D MAYFIELD, SCOTT 26 R WAHLSTROM, OLIVER 27 C LEE, ANDERS 28 L DAL COLLE, MICHAEL 29 C NELSON, BROCK 44 C PAGEAU, JEAN-GABRIEL | G | 1 | P +/ 1 -1 1 +2 -1 1 1 1 -1 | - PN | PIM | 23:02 23:04 17:05 24:47 21:17 15:56 20:01 20:45 11:09 12:26 20:31 09:39 20:16 13:06 20:09 14:54 | 27 28 24 30 25 21 29 28 23 18 24 16 28 17 27 | AVG 00:51 00:49 00:42 00:49 00:51 00:45 00:41 00:29 00:41 00:51 00:35 00:43 00:44 00:44 | PP 00:27 00:00 00:57 01:05 00:35 00:00 00:00 00:00 00:00 00:00 00:00 00:27 00:27 00:27 | 00:00 00:52 01:08 00:52 00:00 00:00 00:50 00:00 00:46 00:00 01:08 00:00 00:00 00:00 00:00 | 22:35 22:12 15:57 22:58 20:12 14:51 18:36 19:40 10:23 12:26 19:23 09:12 19:11 13:06 19:01 14:03 | \$ 1 1 2 1 4 3 3 3 3 3 | A/B 4 1 2 3 | MS | HT 1 3 2 1 5 1 2 1 1 1 2 1 1 1 1 1 1 1 1 1 1 1 | 2 3 1 | TK 1 | BS 2 2 2 2 3 3 3 3 2 2 3 3 | FW 2 5 | FL 1 1 10 2 | 67 33 50 |
| NEW YORK ISLANDERS 2 DLEDDY, NICK 3 DPELECH, ADAM 4 DGREENE, ANDY 6 DPULOCK, RYAN 7 CEBERLE, JORDAN 8 DDOBSON, NOAH 12 CBAILEY, JOSH 13 CBARZAL, MATHEW 15 RCLUTTERBUCK, CAL 17 L MARTIN, MATT 24 DMAYFIELD, SCOTT 26 RWAHLSTROM, OLIVER 27 CLEE, ANDERS 28 L DAL COLLE, MICHAEL 29 C NELSON, BROCK | 1 1 | 1 | P +/ 1 -1 1 +2 -1 1 1 -1 | - PN | PIM | 23:02 23:04 17:05 24:47 21:17 15:56 20:01 20:45 11:09 12:26 20:31 09:39 20:16 13:06 20:09 | 27 28 24 30 25 21 29 28 23 18 24 16 28 17 | AVG 00:51 00:49 00:42 00:49 00:51 00:45 00:41 00:29 00:41 00:51 00:35 00:43 00:44 00:44 | PP 00:27 00:00 00:57 01:05 00:35 00:00 00:00 00:00 00:00 00:27 01:05 00:00 00:27 | 00:00 00:52 01:08 00:52 00:00 00:00 00:50 00:00 00:46 00:00 01:08 00:00 00:00 00:00 00:00 | 22:35 22:12 15:57 22:58 20:12 14:51 18:36 19:40 10:23 12:26 19:23 09:12 19:11 13:06 19:01 | \$ 1 1 2 1 4 3 3 3 3 3 | A/B 4 1 2 3 | MS | HT 1 3 2 1 5 1 2 2 2 | 2 3 1 | 1 1 1 | BS 2 2 2 2 3 3 3 3 2 2 3 3 | 2 5 2 9 | FL 1 10 2 2 3 | 67 33 50 |
| NEW YORK ISLANDERS 2 D LEDDY, NICK 3 D PELECH, ADAM 4 D GREENE, ANDY 6 D PULOCK, RYAN 7 C EBERLE, JORDAN 8 D DOBSON, NOAH 12 C BAILEY, JOSH 13 C BARZAL, MATHEW 15 R CLUTTERBUCK, CAL 17 L MARTIN, MATT 24 D MAYFIELD, SCOTT 26 R WAHLSTROM, OLIVER 27 C LEE, ANDERS 28 L DAL COLLE, MICHAEL 29 C NELSON, BROCK 44 C PAGEAU, JEAN-GABRIEL | 1 1 | 1 | P +/ 1 -1 1 +2 -1 1 1 -1 | PN | PIM | 23:02 23:04 17:05 24:47 21:17 15:56 20:01 20:45 11:09 12:26 20:31 09:39 20:16 13:06 20:09 14:54 | 27 28 24 30 25 21 29 28 23 18 24 16 28 17 27 | AVG 00:51 00:49 00:42 00:49 00:51 00:45 00:41 00:29 00:41 00:51 00:36 00:43 00:44 00:44 00:35 00:33 | PP 00:27 00:00 00:57 01:05 00:35 00:00 00:00 00:00 00:00 00:00 00:00 00:27 00:27 00:27 | 00:00 00:52 01:08 00:52 00:00 00:00 00:50 00:00 00:46 00:00 00:00 00:00 00:00 00:00 00:41 00:24 | 22:35 22:12 15:57 22:58 20:12 14:51 18:36 19:40 10:23 12:26 19:23 09:12 19:11 13:06 19:01 14:03 | 1 2 1 4 3 1 5 1 3 3 2 | A/B 4 1 2 3 | MS | HT 1 3 2 1 5 1 2 1 1 1 2 1 1 1 1 1 1 1 1 1 1 1 | 2 3 1 | 1 1 1 | BS 2 2 2 2 3 3 3 3 2 2 3 3 | 2 5 2 9 | FL 1 10 2 2 3 | 67 33 50 |
| NEW YORK ISLANDERS 2 DLEDDY, NICK 3 DPELECH, ADAM 4 DGREENE, ANDY 6 DPULOCK, RYAN 7 CEBERLE, JORDAN 8 DDOBSON, NOAH 12 CBAILEY, JOSH 13 CBARZAL, MATHEW 15 R CLUTTERBUCK, CAL 17 L MARTIN, MATT 24 DMAYFIELD, SCOTT 26 R WAHLSTROM, OLIVER 27 CLEE, ANDERS 28 L DAL COLLE, MICHAEL 29 C NELSON, BROCK 44 C PAGEAU, JEAN-GABRIEL 47 C KOMAROV, LEO 53 C CIZIKAS, CASEY 30 G SOROKIN, ILYA | 1 1 | 1 | P +/ 11 -1 11 +1 11 -1 11 -1 11 -1 11 -1 | PN | PIM | 23:02 23:04 17:05 24:47 21:17 15:56 20:01 20:45 11:09 12:26 20:31 09:39 20:16 13:06 20:09 14:54 10:30 | 27 28 24 30 25 21 29 28 23 18 24 16 28 17 27 25 19 | AVG 00:51 00:49 00:42 00:49 00:51 00:45 00:41 00:29 00:41 00:51 00:36 00:43 00:44 00:44 00:35 00:33 | PP 00:27 00:00 00:57 01:05 00:35 00:00 00:00 00:00 00:00 00:00 00:27 00:27 00:00 00:27 00:00 00:27 00:00 00:27 00:00 00:27 00:00 00:00 00:27 00:00 00:00 00:27 00:00 00:00 00:27 00:00 00:00 00:27 00:00 00: | 00:00 00:52 01:08 00:52 00:00 00:00 00:50 00:00 00:46 00:00 00:00 00:00 00:00 00:00 00:41 00:24 | 22:35 22:12 15:57 22:58 20:12 14:51 18:36 19:40 10:23 12:26 19:23 09:12 19:11 13:06 19:01 14:03 10:06 | 1 2 1 4 3 1 5 1 3 3 2 | A/B 4 1 2 3 | MS 1 1 1 1 1 1 1 1 1 1 1 1 1 1 1 1 1 1 1 | HT 1 3 2 1 5 1 2 2 1 4 | 1 1 2 | 1 1 1 | BS 2 2 2 2 3 3 3 3 2 2 3 3 | 2 5 2 9 | FL 1 1 10 2 2 3 4 | 67 33 50 75 73 |
| NEW YORK ISLANDERS 2 DLEDDY, NICK 3 DPELECH, ADAM 4 DGREENE, ANDY 6 DPULOCK, RYAN 7 CEBERLE, JORDAN 8 DDOBSON, NOAH 12 CBAILEY, JOSH 13 CBARZAL, MATHEW 15 R CLUTTERBUCK, CAL 17 L MARTIN, MATT 24 DMAYFIELD, SCOTT 26 R WAHLSTROM, OLIVER 27 CLEE, ANDERS 28 L DAL COLLE, MICHAEL 29 C NELSON, BROCK 44 C PAGEAU, JEAN-GABRIEL 47 C KOMAROV, LEO 53 C CIZIKAS, CASEY | 1 1 | 1 | P +/ 11 -1 11 +1 11 -1 11 -1 11 -1 11 -1 | - PN | PIM | 23:02 23:04 17:05 24:47 21:17 15:56 20:01 20:45 11:09 12:26 20:31 09:39 20:16 13:06 20:09 14:54 10:30 | 27 28 24 30 25 21 29 28 23 18 24 16 28 17 27 25 19 | AVG 00:51 00:49 00:42 00:49 00:51 00:45 00:41 00:29 00:41 00:51 00:36 00:43 00:44 00:44 00:35 00:33 | PP 00:27 00:00 00:57 01:05 00:35 00:00 00:00 00:00 00:00 00:00 00:27 00:27 00:00 00:27 00:00 00:27 00:00 00:27 00:00 00:27 00:00 00:00 00:27 00:00 00:00 00:27 00:00 00:00 00:27 00:00 00:00 00:27 00:00 00: | 00:00 00:52 01:08 00:52 00:00 00:00 00:50 00:00 00:46 00:00 00:00 00:00 00:00 00:00 00:41 00:24 | 22:35 22:12 15:57 22:58 20:12 14:51 18:36 19:40 10:23 12:26 19:23 09:12 19:11 13:06 19:01 14:03 10:06 | 1 2 1 4 3 1 5 1 3 3 2 | A/B 4 1 2 3 | MS 1 1 1 1 1 1 1 1 1 1 1 1 1 1 1 1 1 1 1 | HT 1 3 2 1 5 1 2 2 1 4 | 1 1 2 1 2 | 1 1 1 1 | BS 2 2 2 2 3 3 3 3 2 2 3 3 | 2 5 2 9 11 | FL 1 10 2 3 4 5 5 | 67 33 50 75 73 |

VISITOR





Game Summary

Thursday, February 18, 2021 Attendance at PPG Paints Arena Start 7:08 EST; End 9:31 EST Game 0267 Final



HOME



NEW YORK ISLANDERS Game 16 Away Game 11

PITTSBURGH PENGUINS Game 15 Home Game 7

| | SCORING SUMMARY | | | | | | | | | |
|---|-----------------|-------|-------|---------------------|-----------------|---------------------|-----------------------|----------------------|--|--|
| G | Per | Time | Str | Team Goal Scorer | Assist | Assist | NYI on Ice | PIT on Ice | | |
| 1 | 1 | 4:15 | EV | PIT 87 S.CROSBY(6) | 42 K.KAPANEN(5) | | 3, 6, 7, 20, 29, 40 | 5, 6, 35, 42, 59, 87 | | |
| 2 | 2 | 18:01 | EV | PIT 53 T.BLUEGER(3) | 5 M.MATHESON(2) | 12 Z.ASTON-REESE(1) | 4, 8, 12, 27, 29, 40 | 5, 6, 12, 13, 35, 53 | | |
| 3 | 3 | 9:11 | EV | PIT 16 J.ZUCKER(4) | 17 B.RUST(9) | 71 E.MALKIN(5) | 3, 20, 24, 26, 40, 44 | 5, 6, 16, 17, 35, 71 | | |
| 4 | 3 | 15:39 | PP | NYI 29 B.NELSON(4) | 12 J.BAILEY(8) | 2 N.LEDDY(8) | 2, 12, 26, 29, 40, 44 | 14, 17, 28, 35, 58 | | |
| 5 | 3 | 16:54 | EV-EN | PIT 17 B.RUST(6) | 16 J.ZUCKER(3) | 71 E.MALKIN(6) | 4, 7, 13, 24, 27, 29 | 5, 6, 16, 17, 35, 71 | | |

NEW YORK ISLANDERS

PITTSBURGH PENGUINS

PENALTY SUMMARY

| # | Per | Time | Play | /er | PIM | Penalty | | | | |
|---|-------------------|-------|------|------------------|-------|-------------------------|--|--|--|--|
| 1 | 1 | 2:18 | 53 | C.CIZIKAS | 5 | Fighting (maj) | | | | |
| 2 | 2 | 10:51 | 27 | A.LEE | 2 | Hooking | | | | |
| 3 | 2 | 11:38 | 24 | S.MAYFIELD | 2 | Hi-sticking | | | | |
| 4 | 2 | 19:14 | 53 | C.CIZIKAS | 2 | Hooking | | | | |
| 5 | 3 | 17:47 | 17 | M.MARTIN | 2 | Unsportsmanlike conduct | | | | |
| 6 | 3 | 17:47 | 17 | M.MARTIN | 10 | Misconduct (10 min) | | | | |
| 7 | 3 | 18:33 | 24 | S.MAYFIELD | 10 | Misconduct (10 min) | | | | |
| | TOT (PN-PIM) 7-33 | | | | | | | | | |
| | | ower | Play | /s (Goals-Opp./l | PPTin | ne) 1-3/04:12 | | | | |

| # | Per | Time | Player | PIM Penalty | | | | | | |
|---|-------------------|-------|--------------------------------------|-------------------|--|--|--|--|--|--|
| 1 | 1 | 2:18 | 13 B.TANEV | 5 Fighting (maj) | | | | | | |
| 2 | 1 2 | 19:38 | 87 S.CROSBY | 2 Hooking | | | | | | |
| 3 | 2 | 6:19 | 18 S.LAFFERTY | 2 Tripping | | | | | | |
| 4 | 3 | 15:27 | 5 M.MATHESON | V 2 Boarding | | | | | | |
| 5 | 3 | 18:33 | 3 71 E.MALKIN 10 Misconduct (10 min) | | | | | | | |
| | | | | | | | | | | |
| | | | | | | | | | | |
| | TOT (PN-PIM) 5-21 | | | | | | | | | |
| | P | ower | Plays (Goals-Opp. | PPTime) 0-4/06:47 | | | | | | |

BY PERIOD

| Per | Goals | Shots | PN | PIM |
|-----|-------|-------|----|-----|
| 1 | 0 | 14 | 1 | 5 |
| 2 | 0 | 11 | 3 | 6 |
| 3 | 1 | 7 | 3 | 22 |
| TOT | 1 | 32 | 7 | 33 |

| Per | Goals | Shots | PN | PIM |
|-----|-------|-------|----|-----|
| 1 | 1 | 11 | 2 | 7 |
| 2 | 1 | 15 | 1 | 2 |
| 3 | 2 | 11 | 2 | 12 |
| TOT | 4 | 37 | 5 | 21 |

POWER PLAYS (Goals-Occurrences / Time)

| 5v4 | 5v3 | 4v3 | |
|-----------|-----|-----|--|
| 1-3/04:12 | | | |

| 5v4 | 5v3 | 4v3 |
|-----------|-----------|-----|
| 0-4/05:34 | 0-1/01:13 | |

EVEN STRENGTH (Goals-Occurrences / Time)

| 5v5 | 4v4 | 3v3 | TOT |
|-----------|-----|-----|-----------|
| 0-7/49:01 | | | 0-7/49:01 |

| 5v5 | 4v4 | 3v3 | TOT |
|-----------|-----|-----|-----------|
| 4-7/49:01 | | | 4-7/49:01 |

GOALTENDER SUMMARY

| NEW YORK ISLANDERS | TOI | | | | GOALS-SHOTS AGAINST | | | |
|---------------------------|-------|-------|-------|-------|---------------------|------|------|------|
| NEW TORK ISLANDERS | EV | PP | SH | TOT | 1 | 2 | 3 | TOT |
| 35 G SCHNEIDER, CORY | | | | | | | | |
| 40 G VARLAMOV, SEMYON (L) | 48:52 | 04:12 | 06:47 | 59:51 | 1-11 | 1-15 | 1-10 | 3-36 |
| EMPTY NET | 00:09 | 00:00 | 00:00 | 00:09 | | | 1-1 | 1-1 |
| TEAM TOTALS | 49:01 | 04:12 | 06:47 | 60:00 | 1-11 | 1-15 | 2-11 | 4-37 |

| PITTSBURGH PENGUINS | | TOI | | | | GOALS-SHOTS AGAINST | | | |
|-------------------------|-------|-------|-------|-------|------|---------------------|-----|------|--|
| PITTSBURGH PENGUINS | EV | | SH | TOT | 1 | 2 | 3 | TOT | |
| 1 G DESMITH, CASEY | | | | | | | | | |
| 35 G JARRY, TRISTAN (W) | 49:01 | 06:47 | 04:12 | 60:00 | 0-14 | 0-11 | 1-7 | 1-32 | |
| TEAM TOTALS | 49:01 | 06:47 | 04:12 | 60:00 | 0-14 | 0-11 | 1-7 | 1-32 | |

| OFFICIALS | | 3 STARS By:PPG Paints Arena | | | | |
|--|--|-----------------------------|-------------------|---|--|--|
| Referee #44 Furman South #16 Brian Pochmara Standby | Linesman #67 Travis Gawryletz #55 Kyle Flemington Standby | 1. 2. 3. | PIT PIT PIT | L 16 J.ZUCKER G 35 T.JARRY D 5 M.MATHESON | | |

VISITOR





Event Summary

Thursday, February 18, 2021 Attendance at PPG Paints Arena Start 7:08 EST; End 9:31 EST Game 0267 Final



HOME



NEW YORK ISLANDERS Game 16 Away Game 11

PITTSBURGH PENGUINS Game 15 Home Game 7

SHOTS SUMMARY (Goals-Shots On Goal)

| Е | ٧ | | PP | | SH | | TOT | | |
|------|-----|-----|-----|-----|-----|-----|------|-----|--|
| 0-2 | 25 | | 1-7 | | | | 1-32 | | |
| 5v5 | 5v4 | 5v3 | 4v5 | 4v4 | 4v3 | 3v5 | 3v4 | 3v3 | |
| 0-25 | 1-7 | | | | | | | | |

| E | V | | PP | | SH | | TOT | | |
|------|-----|-----|------|-----|-----|-----|------|-----|--|
| 4- | 26 | | 0-11 | | | | 4-37 | | |
| 5v5 | 5v4 | 5v3 | 4v5 | 4v4 | 4v3 | 3v5 | 3v4 | 3v3 | |
| 4-26 | 0-6 | 0-5 | | | | | | | |

FACE-OFF SUMMARY (Face-offs Won-Face-offs Total / Percentage)

| EV | PP | SH | TOT | EV | PP | SH | TOT |
|-----------|---------|---------|-----------|-----------|---------|---------|-----------|
| 17-38/45% | 3-7/43% | 6-9/67% | 26-54/48% | 21-38/55% | 3-9/33% | 4-7/57% | 28-54/52% |

| | | | | | | | TEAN | SUM | IMARY | | | | | | | | | | | | | |
|----------------------------|-----|----------|----|------------|----------|-------|-------|-----|-------|-------|----------|-------|----|-------------|------|--|----------|-----|-----------------|------------|----|----------|
| NEW YORK ISLANDERS | G | Α | Р | +/- | ΡN | ΡΙΜ | | | | OI | | | S | A/B | MS | нт | GV | Τĸ | BS | FW | FI | F% |
| | Ľ | Ш | | | | | TOT | SHF | AVG | PP | SH | EV | | | | | ٠. | ••• | | | _ | . 70 |
| 2 DLEDDY, NICK | | 1 | 1 | | | | 20:57 | 24 | 00:52 | | 01:10 | | | 2 | 1 | | | | 2 | | | |
| 3 DPELECH, ADAM | | Ш | | -2 | | | 22:37 | 28 | 00:48 | | 04:33 | | | 1 | | 2 | | 2 | Ш | | | |
| 4 D GREENE, ANDY | | Ш | | -2 | | | 18:33 | 20 | 00:55 | | 02:05 | 16:28 | 1 | | | 1 | | | | | | |
| 6 DPULOCK, RYAN | | Ш | | -1 | | | 23:06 | 26 | 00:53 | - | 02:38 | | _ | 2 | | 2 | | | 1 | | | |
| 7 CEBERLE, JORDAN | | Ш | | -2 | | | 15:52 | 18 | 00:52 | - | 00:00 | 13:13 | | | | | | 2 | | | | |
| 8 DDOBSON, NOAH | | | | -1 | | | 16:34 | 24 | 00:41 | | 00:00 | 14:06 | 2 | 2 | | 2 | | | | | | |
| 12 CBAILEY, JOSH | | 1 | 1 | -1 | | | 16:25 | 18 | 00:54 | | 00:29 | 14:12 | 2 | | 1 | 2 | | 2 | | 0 | 1 | 0 |
| 13 CBARZAL, MATHEW | | | | -1 | | | 20:13 | 20 | 01:00 | | 00:00 | 17:45 | 5 | | 1 | 1 | | 1 | | 4 | 3 | 57 |
| 15 R CLUTTERBUCK, CAL | | | | | | | 15:07 | 19 | 00:47 | 00:00 | 04:10 | 10:57 | | 1 | 1 | 1 | | 1 | 1 | | | |
| 17 L MARTIN, MATT | | | | | 2 | 12 | 10:03 | 15 | 00:40 | 00:00 | 00:00 | 10:03 | 1 | 1 | | 6 | | | 1 | | | |
| 18 L BEAUVILLIER, ANTHONY | | | | | | | 13:22 | 17 | 00:47 | 00:00 | 00:43 | 12:39 | 1 | | | 2 | | | | 0 | 1 | 0 |
| 20 L BELLOWS, KIEFFER | | | | -2 | | | 07:47 | 11 | 00:42 | 00:00 | 00:00 | 07:47 | | | 1 | 3 | | | | | | |
| 24 DMAYFIELD, SCOTT | | | | -2 | 2 | 12 | 16:48 | 22 | 00:45 | 00:00 | 03:08 | 13:40 | 2 | 3 | | 1 | | | 3 | | | |
| 26 R WAHLSTROM, OLIVER | | Ħ | | -1 | | | 12:43 | 18 | | | 00:00 | | | 1 | | 3 | | | | | | |
| 27 CLEE, ANDERS | | | | -2 | 1 | 2 | 19:16 | 22 | 00:52 | 02:28 | 00:12 | | | 1 | | 1 | | 1 | 2 | 5 | 5 | 50 |
| 29 CNELSON, BROCK | 1 | | 1 | -3 | | | 14:16 | 21 | | | 01:00 | | | 1 | 1 | 1 | | | | 5 | 5 | 50 |
| 44 CPAGEAU, JEAN-GABRIEL | Ť | Ħ | Ť | -1 | | | 16:53 | 23 | | | 03:17 | | | | | 3 | | | 3 | 6 | 9 | 40 |
| 53 CCIZIKAS. CASEY | | H | | | 2 | 7 | 11:37 | 17 | 00:41 | | | 09:07 | _ | | | 3 | | | 1 | 6 | 4 | 60 |
| 35 GSCHNEIDER, CORY | | H | | | | | 11.07 | | 00.41 | 00.00 | 02.00 | 00.07 | | | | Ŭ | | | H | • | - | - 00 |
| 40 GVARLAMOV. SEMYON | | H | | | | | | | | | | | | | | | | | | | | |
| TEAM TOTAL | 9 1 | 2 | 2 | -21 | 7 | 33 | | | | | | | 32 | 15 | 6 | 34 | 0 | 9 | 14 | 26 | 28 | 48 |
| | | | | | | | | | | l | <u> </u> | | | <u> </u> | | _ | | | | | | |
| PITTSBURGH PENGUINS | | Α | _ | ., | DNI | PIM | | | Т | OI | | | | A/B | MC | | 01/ | TI | BS | -14 | | F% |
| | G | ^ | Г | T/- | FIN | FIIVI | TOT | SHF | AVG | PP | SH | EV | 9 | A/D | IVIO | | Gν | ın | | LAA | ΓL | Γ 70 |
| 4 DCECI, CODY | | Ш | | | | | 15:59 | 21 | | | 01:37 | 14:17 | | 1 | 1 | 2 | | | 1 | | | |
| 5 D MATHESON, MIKE | | 1 | 1 | +4 | 1 | 2 | 20:02 | 24 | 00:50 | | 00:00 | | 3 | | 1 | 1 | 1 | 4 | 1 | | | |
| 6 DMARINO, JOHN | | | | +4 | | | 23:41 | 28 | | | 02:23 | | | | | | | 3 | 2 | | | |
| 10 L O'CONNOR, DREW | | | | | | | 06:21 | 10 | 00:38 | 00:30 | 00:00 | 05:51 | | | | 1 | 1 | | | | | |
| 12 CASTON-REESE, ZACH | | 1 | 1 | +1 | | | 13:41 | 21 | 00:39 | 00:44 | 01:34 | 11:23 | 1 | 2 | 1 | 3 | | | 1 | 0 | 1 | 0 |
| 13 L TANEV, BRANDON | | | | +1 | 1 | 5 | 13:59 | 21 | 00:39 | 01:09 | 02:04 | 10:46 | 3 | | | 3 | | | | | | |
| 14 C JANKOWSKI, MARK | | | | | | | 09:56 | 17 | | | 02:08 | 06:43 | | 1 | | 2 | | 1 | | 4 | 4 | 50 |
| 16 L ZUCKER, JASON | 1 | 1 | 2 | +2 | | | 16:07 | 23 | 00:42 | 01:00 | 00:00 | 15:07 | 4 | 1 | 3 | 1 | | 2 | 1 | 0 | 1 | 0 |
| 17 R RUST, BRYAN | 1 | | 2 | +2 | | | 17:18 | 23 | 00:45 | | 00:12 | | | 1 | 2 | 1 | 1 | 3 | | | | |
| 18 CLAFFERTY, SAM | | | | | 1 | 2 | 08:19 | 14 | 00:35 | 00:05 | 00:00 | 08:14 | 2 | | | 3 | | | | 2 | 0 | 100 |
| 28 DPETTERSSON, MARCUS | | Ħ | | | | | 15:34 | 24 | 00:38 | | 02:07 | 13:22 | 1 | 1 | | 1 | | | 2 | | | |
| 42 R KAPANEN, KASPERI | 1 | 1 | 1 | +1 | | | 18:14 | 22 | | | | 17:14 | 1 | 1 | | | 1 | 1 | 1 | | | |
| 53 CBLUEGER, TEDDY | 1 | | 1 | +1 | | | 15:05 | 23 | 00:39 | | 02:26 | 11:30 | | <u> </u> | | 2 | <u> </u> | 1 | 一 | 7 | 6 | 54 |
| 58 DLETANG, KRIS | Ť | Ħ | - | | | | 24:27 | 26 | 00:56 | - | 02:17 | 16:28 | Ė | 4 | 1 | 2 | | | 2 | • | Ŭ | <u> </u> |
| 59 CGUENTZEL, JAKE | + | H | - | +1 | | | 20:50 | 24 | 00:52 | | 00:00 | 16:17 | 2 | <u> </u> | | Ė | 1 | | 4 | | | |
| 71 CMALKIN, EVGENI | + | 2 | 2 | +2 | 1 | 10 | 18:57 | 24 | | | 00:00 | 14:24 | | 1 | 1 | 1 | 2 | 2 | $\overline{}$ | 4 | 3 | 57 |
| 73 DJOSEPH, PIERRE-OLIVIER | + | ۲ | _ | ٠.۷ | <u> </u> | 10 | 16:20 | 19 | 00:51 | | 00:00 | 16:20 | | 1 | - | + | | | \vdash | - | J | 31 |
| 87 CCROSBY, SIDNEY | 1 | H | 1 | +1 | 1 | 2 | 21:01 | 24 | 00:52 | | 00:00 | 16:28 | _ | | | | 3 | 1 | \vdash | 11 | 11 | 50 |
| 1 GDESMITH. CASEY | ++ | \vdash | 1 | T I | ' | | ∠1.01 | 24 | 00.52 | 04.55 | 00.00 | 10.20 | U | | | | J | _ | $\vdash \vdash$ | - 1 1 | 11 | 50 |
| 35 GJARRY, TRISTAN | + | H | + | | | | | | | | - | | | | | | 1 | | $\vdash\vdash$ | | | - |
| INDIANKI, IKIOIAN | | ш | | | 1 | l | | i | | Ī | | ı | 1 | ı | 1 | | | | | i . | 1 | |
| TEAM TOTAL | 9 | 71. | 44 | . 20 | 5 | 21 | | | | | | | 27 | 14 | 40 | 24 | | 40 | 15 | 20 | 26 | 52 |

VISITOR HOME





Game Summary

Saturday, February 20, 2021 Attendance at PPG Paints Arena Start 7:15 EST; End 9:36 EST Game 0281 Final





NEW YORK ISLANDERS Game 17 Away Game 12

PITTSBURGH PENGUINS Game 16 Home Game 8

| SCORING SUMMARY | | | | | | | | | | | | |
|-----------------|----|-------|-------|------|-----------------|---------------------|------------------|-----------------------|------------------------|--|--|--|
| G F | er | Time | Str ' | Team | Goal Scorer | Assist | Assist | NYI on Ice | PIT on Ice | | | |
| 1 | 2 | 12:35 | PP | PIT | 58 K.LETANG(1) | 71 E.MALKIN(7) | 87 S.CROSBY(8) | 3, 6, 15, 40, 53 | 17, 35, 58, 59, 71, 87 | | | |
| 2 | 2 | 15:28 | ΕV | NYI | 7 J.EBERLE(7) | 18 A.BEAUVILLIER(2) | • • | 4, 7, 8, 13, 18, 40 | 5, 16, 17, 35, 71, 73 | | | |
| 3 | 3 | 0:53 | ΕV | NYI | 29 B.NELSON(5) | 24 S.MAYFIELD(3) | | 2, 12, 18, 24, 29, 40 | 16, 17, 35, 58, 71, 73 | | | |
| 4 | 3 | 7:35 | ΕV | PIT | 5 M.MATHESON(1) | 53 T.BLUEGER(7) | 18 S.LAFFERTY(1) | 4, 7, 8, 13, 27, 40 | 5, 6, 12, 18, 35, 53 | | | |
| 5 | 3 | 13:34 | ΕV | PIT | 58 K.LETANG(2) | 87 S.CROSBY(9) | 59 J.GUENTZEL(8) | 2, 3, 12, 13, 27, 40 | 4, 13, 35, 58, 59, 87 | | | |

NEW YORK ISLANDERS

PITTSBURGH PENGUINS

PENALTY SUMMARY

| # | Per | Time | Player | PIM | Penalty |
|---|-----|----------|--------------------------------|-----|---------|
| 1 | 2 | 12:23 | 18 A.BEAUVILLIER | 2 | Hooking |
| | | | TOT (PN-PIM) 1-2 | | |
| | Po | ower Pla | ys (Goals-Opp./PPTime) 0-1/02: | 00 | |

| # | Per | Time | Player | PIM | Penalty | | | | | |
|---|---|-------|-------------|-----|---------|--|--|--|--|--|
| 1 | 3 | 14:08 | 16 J.ZUCKER | 2 | Hooking | | | | | |
| | TOT (PN-PIM) 1-2 | | | | | | | | | |
| | Power Plays (Goals-Opp./PPTime) 1-1/00:12 | | | | | | | | | |

BY PERIOD

| Per | Goals | Shots | PN | PIM | Per | Goals | Shots | PN | PIM |
|-----|-------|-------|----|-----|-----|-------|-------|----|-----|
| 1 | 0 | 16 | 0 | 0 | 1 | 0 | 4 | 0 | 0 |
| 2 | 1 | 10 | 1 | 2 | 2 | 1 | 8 | 0 | 0 |
| 3 | 1 | 9 | 0 | 0 | 3 | 2 | 6 | 1 | 2 |
| TOT | 2 | 35 | 1 | 2 | TOT | 3 | 18 | 1 | 2 |

POWER PLAYS (Goals-Occurrences / Time)

| 5v4 | 5v3 | 4v3 | 5v4 | 5v3 | 4v3 | |
|-----------|-----|-----|-----------|-----|-----|--|
| 0-1/02:00 | | | 1-1/00:12 | | | |

EVEN STRENGTH (Goals-Occurrences / Time)

| 5v5 | 4v4 | 3v3 | TOT | 5v5 | 4v4 | 3v3 | TOT |
|-----------|-----|-----|-----------|-----------|-----|-----|-----------|
| 2-3/57:48 | | | 2-3/57:48 | 2-3/57:48 | | | 2-3/57:48 |

GOALTENDER SUMMARY

| NEW YORK ISLANDERS | TOI | | | | GOALS-SHOTS AGAINST | | | | |
|---------------------------|-------|-------|-------|-------|---------------------|-----|-----|------|--|
| NEW TORK ISLANDERS | EV | PP | SH | TOT | 1 | 2 | 3 | TOT | |
| 35 G SCHNEIDER, CORY | | | | | | | | | |
| 40 G VARLAMOV, SEMYON (L) | 56:12 | 02:00 | 00:12 | 58:24 | 0-4 | 1-8 | 2-6 | 3-18 | |
| EMPTY NET | 01:36 | 00:00 | 00:00 | 01:36 | | | | | |
| TEAM TOTALS | 57:48 | 02:00 | 00:12 | 60:00 | 0-4 | 1-8 | 2-6 | 3-18 | |

| PITTSBURGH PENGUINS | TOI | | | | GOALS-SHOTS AGAINST | | | | |
|-------------------------|-------|-------|-------|-------|---------------------|------|-----|------|--|
| FITTSBURGH FENGUINS | ΕV | PP | SH | TOT | 1 | 2 | 3 | TOT | |
| 1 G DESMITH, CASEY | | | | | | | | | |
| 35 G JARRY, TRISTAN (W) | 57:48 | 00:12 | 02:00 | 60:00 | 0-16 | 1-10 | 1-9 | 2-35 | |
| TEAM TOTALS | 57:48 | 00:12 | 02:00 | 60:00 | 0-16 | 1-10 | 1-9 | 2-35 | |

| O | FICIALS | | | 3 STARS By:PPG Paints Arena Media |
|--|--|----------------|-------------------|--|
| Referee #44 Furman South #16 Brian Pochmara Standby | Linesman #67 Travis Gawryletz #55 Kyle Flemington Standby | 1. 2. 3. | PIT PIT PIT | C 87 S.CROSBY D 58 K.LETANG G 35 T.JARRY |

VISITOR HOME





Event Summary

Saturday, February 20, 2021 Attendance at PPG Paints Arena Start 7:15 EST; End 9:36 EST Game 0281 Final





NEW YORK ISLANDERS Game 17 Away Game 12

PITTSBURGH PENGUINS Game 16 Home Game 8

SHOTS SUMMARY (Goals-Shots On Goal)

| E | V | | PP | | SH | | TO | T |
|------|-----|-----|-----|-----|-----|-----|-----|-----|
| 2- | 33 | | 0-2 | | | | 2-3 | 5 |
| 5v5 | 5v4 | 5v3 | 4v5 | 4v4 | 4v3 | 3v5 | 3v4 | 3v3 |
| 2-33 | 0-2 | | | | | | | |

| E | V | | PP | | SH | | TO | T |
|------|-----|-----|-----|-----|-----|-----|-----|-----|
| 2- | 16 | | 1-2 | | | | 3-1 | 8 |
| 5v5 | 5v4 | 5v3 | 4v5 | 4v4 | 4v3 | 3v5 | 3v4 | 3v3 |
| 2-16 | 1-2 | | | | | | | |

FACE-OFF SUMMARY (Face-offs Won-Face-offs Total / Percentage)

| EV | PP | SH | TOT | EV | PP | SH | TOT |
|-----------|----------|--------|-----------|-----------|----------|--------|-----------|
| 31-51/61% | 1-1/100% | 0-1/0% | 32-53/60% | 20-51/39% | 1-1/100% | 0-1/0% | 21-53/40% |

| | TEAM SUMMARY | | | | | | | | | | | | | | | | | | | | |
|---|--|---|--|--|-------|--|---|---|--|--|---|-----------------------------|---|-----------|---|---------------|-------------------|---|---------------|---------------------------------|------------------------------|
| NEW YORK ISLANDERS | G | ΔГ | ٠, | - PN | ΙРΙΜ | | | | OI | 1 | | s | A/B | MS | нт | GV | тк | BS | FW | FI | F% |
| | Ŭ | Δ. | ļ., | 1 | | TOT | SHF | AVG | PP | SH | EV | , | | | | | | | | | . 70 |
| 2 D LEDDY, NICK | | | | | | 22:58 | 25 | | 00:53 | 00:00 | | 5 | 3 | 1 | 3 | 1 | | 1 | | | |
| 3 DPELECH, ADAM | | Ш | -' | 1 | | 19:12 | 28 | | 00:00 | | 19:00 | | | | 4 | 1 | | 1 | | | |
| 4 D GREENE, ANDY | | | | | | 17:58 | 25 | | 00:00 | | | | 1 | | 3 | | | 2 | | | |
| 6 D PULOCK, RYAN | | | | | | 21:11 | 28 | | 00:56 | 00:12 | 20:03 | 3 | 3 | | 4 | 1 | | 2 | | | |
| 7 CEBERLE, JORDAN | 1 | L L | 1 | | | 20:38 | 23 | | 00:56 | 00:00 | 19:42 | 1 | 1 | 1 | | 1 | 1 | | | | |
| 8 D DOBSON, NOAH | | | | | | 17:56 | 23 | | 01:07 | 00:00 | 16:49 | | 3 | | 1 | | | 3 | | | |
| 12 CBAILEY, JOSH | | | | | | 18:19 | 21 | | 01:04 | 00:00 | | 1 | 1 | 2 | 2 | 1 | | 1 | | | |
| 13 C BARZAL, MATHEW | | | - | l | | 21:33 | 22 | 00:58 | 00:56 | 00:00 | 20:37 | 7 | | 1 | | | 2 | | 7 | 5 | 58 |
| 15 R CLUTTERBUCK, CAL | | | | | | 11:54 | 18 | | 00:00 | | 11:42 | 1 | | | 8 | | | | | | |
| 17 L MARTIN, MATT | | | | | | 09:29 | 13 | | 00:00 | 00:00 | 09:29 | 2 | | | 3 | | | | 1 | 0 | 100 |
| 18 L BEAUVILLIER, ANTHONY | | 1 | 1 +: | 2 1 | 2 | 18:54 | 22 | 00:51 | 01:04 | 00:00 | 17:50 | 2 | 3 | | 2 | 1 | 2 | 1 | | | |
| 24 D MAYFIELD, SCOTT | | 1 | 1 + | 1 | | 19:41 | 23 | 00:51 | 00:00 | 00:00 | 19:41 | 2 | | | 2 | | 1 | 3 | | | |
| 26 R WAHLSTROM, OLIVER | | | | | | 10:14 | 15 | 00:40 | 00:00 | 00:00 | 10:14 | 2 | 2 | 1 | 1 | | | 1 | | | |
| 27 CLEE, ANDERS | | | -2 | 2 | | 19:02 | 22 | 00:51 | 00:56 | 00:00 | 18:06 | 1 | | | 5 | | | | 5 | 1 | 83 |
| 29 C NELSON, BROCK | 1 | · | 1 + | 1 | | 17:07 | 20 | 00:51 | 01:04 | 00:00 | 16:03 | 3 | | 1 | 1 | | 1 | | 9 | 5 | 64 |
| 44 C PAGEAU, JEAN-GABRIEL | | | | | | 13:41 | 20 | 00:41 | 01:04 | 00:00 | 12:37 | 1 | 1 | 1 | 5 | | 1 | | 6 | 5 | 55 |
| 47 C KOMAROV, LEO | | | | | | 09:27 | 15 | 00:37 | 00:00 | 00:00 | 09:27 | 1 | | | 3 | | | | | | |
| 53 C CIZIKAS, CASEY | | | | | | 12:10 | 18 | 00:40 | 00:00 | 00:12 | 11:58 | 3 | | | 6 | | | 1 | 4 | 5 | 44 |
| 35 G SCHNEIDER, CORY | | | | | | | | | | | | | | | | | | | | | |
| 40 G VARLAMOV, SEMYON | | | | | | | | | | | | | | | | | | | | | |
| TEAM TOTALS | 2 | 2 | 4 0 | 1 | 2 | | | | | | | 35 | 18 | 8 | 53 | 6 | 8 | 16 | 32 | 21 | 60 |
| | 1E/101 10 1/10 0 10 0 10 0 10 0 10 0 | | | | | | | | | | | | | | | | | | | | |
| | | 1 1 | | | 1 | | | | .01 | | • | | | | | | | 1 | ı | | 1 |
| PITTSBURGH PENGUINS | | Αŀ |) +, | - PN | PIM | TOT | CUE | | OI | eu. | EV | s | A/B | MS | нт | GV | тк | BS | FW | FL | F% |
| PITTSBURGH PENGUINS | | A | | | PIM | TOT | SHF | AVG | PP | SH 01:09 | EV | | A/B | | | _ | | | FW | FL | F% |
| PITTSBURGH PENGUINS 4 DCECI, CODY | G | | + | | PIM | 15:59 | 18 | AVG 00:53 | PP 00:00 | 01:08 | 14:51 | 1 | A/B | MS | 1 | GV | 1 | 3 | FW | FL | F% |
| PITTSBURGH PENGUINS 4 DCECI, CODY 5 DMATHESON, MIKE | | | + | 1 | PIM | 15:59 24:19 | 18 25 | AVG 00:53 00:58 | PP 00:00 | 01:08 00:00 | 14:51 24:19 | 1 | | | 1 | 1 | 1 | | FW | FL | F% |
| PITTSBURGH PENGUINS 4 DCECI, CODY 5 DMATHESON, MIKE 6 DMARINO, JOHN | G | | + | 1 | PIM | 15:59 24:19 24:55 | 18 25 26 | AVG 00:53 00:58 00:57 | PP 00:00 00:00 00:00 | 01:08 00:00 00:52 | 14:51 24:19 24:03 | 1 | 2 | | 1 | 1 2 | 1 | 3 | | | |
| PITTSBURGH PENGUINS 4 DCECI, CODY 5 DMATHESON, MIKE 6 DMARINO, JOHN 10 L O'CONNOR, DREW | G | | + | 1 | PIM | 15:59 24:19 24:55 06:50 | 18 25 26 8 | AVG 00:53 00:58 00:57 00:51 | PP 00:00 00:00 00:00 00:00 | 01:08 00:00 00:52 00:00 | 14:51 24:19 24:03 06:50 | 1 | 2 | | 1 | 1 2 1 | 1 1 2 | 3 1 2 | 0 | 1 | 0 |
| PITTSBURGH PENGUINS 4 DCECI, CODY 5 DMATHESON, MIKE 6 DMARINO, JOHN 10 L O'CONNOR, DREW 12 CASTON-REESE, ZACH | G | | + 1 + + | 1 | PIM | 15:59 24:19 24:55 06:50 16:03 | 18 25 26 8 23 | 00:53 00:58 00:57 00:51 00:41 | PP 00:00 00:00 00:00 00:00 00:00 | 01:08 00:00 00:52 00:00 00:23 | 14:51 24:19 24:03 06:50 15:40 | 1 | 2 | | 1 1 3 | 1 2 | 1 | 3 1 2 2 2 | | | |
| PITTSBURGH PENGUINS 4 DCECI, CODY 5 DMATHESON, MIKE 6 DMARINO, JOHN 10 LO'CONNOR, DREW 12 CASTON-REESE, ZACH 13 L TANEV, BRANDON | G | | + | 1 | I PIM | 15:59 24:19 24:55 06:50 16:03 16:53 | 18 25 26 8 23 25 | 00:53 00:58 00:57 00:51 00:41 00:40 | PP 00:00 00:00 00:00 00:00 00:00 | 01:08 00:00 00:52 00:00 00:23 01:37 | 14:51 24:19 24:03 06:50 15:40 15:16 | 1 3 1 | 2 1 1 | | 1 1 3 | 1 2 1 | 1 1 2 | 3 1 2 | 0 | 1 1 | 0 0 |
| PITTSBURGH PENGUINS 4 DCECI, CODY 5 DMATHESON, MIKE 6 DMARINO, JOHN 10 L O'CONNOR, DREW 12 CASTON-REESE, ZACH 13 L TANEV, BRANDON 14 CJANKOWSKI, MARK | G | | + + + + + | 1 1 1 1 1 1 | | 15:59 24:19 24:55 06:50 16:03 16:53 09:36 | 18 25 26 8 23 25 14 | AVG 00:53 00:58 00:57 00:51 00:41 00:40 00:41 | PP 00:00 00:00 00:00 00:00 00:00 00:00 | 01:08 00:00 00:52 00:00 00:23 01:37 00:29 | 14:51 24:19 24:03 06:50 15:40 15:16 09:07 | 1 3 1 | 2 1 1 1 | 1 | 1 1 3 6 1 | 1 2 1 | 1 1 2 1 | 3 1 2 2 2 | 0 | 1 | 0 |
| PITTSBURGH PENGUINS 4 DCECI, CODY 5 DMATHESON, MIKE 6 DMARINO, JOHN 10 LO'CONNOR, DREW 12 CASTON-REESE, ZACH 13 L TANEV, BRANDON 14 CJANKOWSKI, MARK 16 L ZUCKER, JASON | G | | + + + + + -2 | 1 1 1 1 2 1 | I PIM | 15:59 24:19 24:55 06:50 16:03 16:53 09:36 16:42 | 18 25 26 8 23 25 14 24 | AVG 00:53 00:58 00:57 00:51 00:41 00:40 00:41 | PP 00:00 00:00 00:00 00:00 00:00 00:00 00:00 | 01:08 00:00 00:52 00:00 00:23 01:37 00:29 00:00 | 14:51 24:19 24:03 06:50 15:40 15:16 09:07 16:42 | 1 3 1 2 | 2 1 1 1 1 1 | 1 | 1 1 3 | 1 2 1 1 | 1 2 1 1 4 | 3 1 2 2 2 | 0 0 | 1 1 5 | 0 0 |
| PITTSBURGH PENGUINS 4 DCECI, CODY 5 DMATHESON, MIKE 6 DMARINO, JOHN 10 L O'CONNOR, DREW 12 CASTON-REESE, ZACH 13 L TANEV, BRANDON 14 C JANKOWSKI, MARK 16 L ZUCKER, JASON 17 R RUST, BRYAN | G | | + + + + -2 | 1 1 1 1 1 2 1 2 1 | | 15:59 24:19 24:55 06:50 16:03 16:53 09:36 16:42 17:38 | 18 25 26 8 23 25 14 24 25 | AVG 00:53 00:58 00:57 00:51 00:41 00:40 00:41 00:41 00:42 | PP 00:00 00:00 00:00 00:00 00:00 00:00 00:00 00:12 | 01:08 00:00 00:52 00:00 00:23 01:37 00:29 00:00 | 14:51 24:19 24:03 06:50 15:40 15:16 09:07 16:42 17:26 | 1 1 2 1 | 2 1 1 1 1 | 1 1 1 | 1 1 3 6 1 3 | 1 2 1 | 1 1 2 1 | 3 1 2 2 3 | 0 0 1 | 1 1 5 | 0 0 17 0 |
| PITTSBURGH PENGUINS 4 DCECI, CODY 5 DMATHESON, MIKE 6 DMARINO, JOHN 10 LO'CONNOR, DREW 12 CASTON-REESE, ZACH 13 L TANEV, BRANDON 14 CJANKOWSKI, MARK 16 L ZUCKER, JASON 17 R RUST, BRYAN 18 C LAFFERTY, SAM | G | | + + + + + -2 | 1 1 1 1 1 2 1 2 1 | | 15:59 24:19 24:55 06:50 16:03 16:53 09:36 16:42 17:38 12:08 | 18 25 26 8 23 25 14 24 25 19 | AVG 00:53 00:58 00:57 00:51 00:41 00:40 00:41 00:42 00:38 | PP 00:00 00:00 00:00 00:00 00:00 00:00 00:00 00:00 00:00 00:00 00:12 00:00 | 01:08 00:00 00:52 00:00 00:23 01:37 00:29 00:00 00:00 | 14:51 24:19 24:03 06:50 15:40 15:16 09:07 16:42 17:26 12:08 | 1 3 1 2 1 | 2 1 1 1 1 1 | 1 | 1 1 3 6 1 3 | 1 2 1 1 | 1 2 1 1 4 | 3 1 2 2 3 | 0 0 | 1 1 5 | 0 0 |
| PITTSBURGH PENGUINS 4 DCECI, CODY 5 DMATHESON, MIKE 6 DMARINO, JOHN 10 LO'CONNOR, DREW 12 CASTON-REESE, ZACH 13 L TANEV, BRANDON 14 CJANKOWSKI, MARK 16 L ZUCKER, JASON 17 R RUST, BRYAN 18 C LAFFERTY, SAM 28 D PETTERSSON, MARCUS | G | | + + + + -2 | 1 1 1 1 1 2 1 2 1 | | 15:59 24:19 24:55 06:50 16:03 16:53 09:36 16:42 17:38 12:08 17:40 | 18 25 26 8 23 25 14 24 25 19 | 00:53 00:58 00:57 00:51 00:41 00:40 00:41 00:42 00:38 00:53 | PP 00:00 00:00 00:00 00:00 00:00 00:00 00:00 00:12 00:00 00:00 00:00 00:00 00:00 | 01:08 00:00 00:52 00:00 00:23 01:37 00:29 00:00 00:00 00:00 01:08 | 14:51 24:19 24:03 06:50 15:40 15:16 09:07 16:42 17:26 12:08 16:32 | 1 2 1 1 1 | 2 1 1 1 1 1 | 1 1 1 | 1 1 3 6 1 3 | 1 2 1 1 | 1 2 1 1 4 | 3 1 2 2 3 | 0 0 1 | 1 1 5 | 0 0 17 0 |
| PITTSBURGH PENGUINS 4 DICECI, CODY 5 DIMATHESON, MIKE 6 DIMARINO, JOHN 10 LIO'CONNOR, DREW 12 CIASTON-REESE, ZACH 13 LITANEV, BRANDON 14 CIJANKOWSKI, MARK 16 LIZUCKER, JASON 17 RRUST, BRYAN 18 CILAFFERTY, SAM 28 DIPETTERSSON, MARCUS 42 RIKAPANEN, KASPERI | G | 1 1 | + + + + + + -2 -2 1 + + + + + + + + + + + + + + + + + + | 1 1 1 1 1 1 2 1 1 2 1 1 | | 15:59 24:19 24:55 06:50 16:03 16:53 09:36 16:42 17:38 12:08 17:40 11:42 | 18 25 26 8 23 25 14 24 25 19 20 | 00:53 00:58 00:57 00:51 00:41 00:40 00:41 00:42 00:38 00:53 00:46 | PP 00:00 00:00 00:00 00:00 00:00 00:00 00:00 00:00 00:00 00:00 00:00 00:00 00:00 00:00 00:00 00:00 | 01:08 00:00 00:52 00:00 00:23 01:37 00:29 00:00 00:00 01:08 | 14:51 24:19 24:03 06:50 15:40 15:16 09:07 16:42 17:26 12:08 16:32 11:42 | 1 3 1 2 1 | 2 1 1 1 1 1 | 1 1 1 | 1 1 3 6 1 3 | 1 2 1 1 | 1 2 1 1 4 | 3 1 2 2 3 1 1 1 | 0 0 1 0 3 | 1 1 5 1 3 | 0 0 17 0 50 |
| PITTSBURGH PENGUINS 4 DCECI, CODY 5 DMATHESON, MIKE 6 DMARINO, JOHN 10 LO'CONNOR, DREW 12 CASTON-REESE, ZACH 13 L TANEV, BRANDON 14 CJANKOWSKI, MARK 16 L ZUCKER, JASON 17 RRUST, BRYAN 18 C LAFFERTY, SAM 28 DPETTERSSON, MARCUS 42 RKAPANEN, KASPERI 53 CBLUEGER, TEDDY | G | 1 1 | + | 1 1 1 1 1 1 2 1 1 2 1 1 | | 15:59 24:19 24:55 06:50 16:03 16:53 09:36 16:42 17:38 12:08 17:40 11:42 16:44 | 18 25 26 8 23 25 14 24 25 19 20 15 | AVG 00:53 00:58 00:57 00:51 00:41 00:40 00:41 00:42 00:38 00:53 00:46 00:40 | PP 00:00 00:00 00:00 00:00 00:00 00:00 00:00 00:00 00:00 00:00 00:00 00:00 00:00 00:00 00:00 | 01:08 00:00 00:52 00:00 00:23 01:37 00:29 00:00 00:00 01:08 00:00 01:31 | 14:51 24:19 24:03 06:50 15:40 15:16 09:07 16:42 17:26 12:08 16:32 11:42 15:13 | 1 2 1 1 2 | 2 1 1 1 1 1 1 | 1 1 1 1 | 1 1 3 6 1 3 4 2 | 1 2 1 1 1 | 1 1 4 2 | 3 1 2 2 3 1 1 | 0 0 1 | 1 1 5 | 0 0 17 0 |
| PITTSBURGH PENGUINS 4 DCECI, CODY 5 DMATHESON, MIKE 6 DMARINO, JOHN 10 L O'CONNOR, DREW 12 CASTON-REESE, ZACH 13 L TANEV, BRANDON 14 CJANKOWSKI, MARK 16 L ZUCKER, JASON 17 RRUST, BRYAN 18 C LAFFERTY, SAM 28 D PETTERSSON, MARCUS 42 R KAPANEN, KASPERI 53 C BLUEGER, TEDDY 58 D LETANG, KRIS | G | 1 1 | + + + + + + -2 -2 | 11 11 11 11 11 11 11 11 11 11 11 11 11 | | 15:59 24:19 24:55 06:50 16:03 16:53 09:36 16:42 17:38 12:08 17:40 11:42 16:44 21:49 | 18 25 26 8 23 25 14 24 25 19 20 15 25 26 | AVG 00:53 00:58 00:57 00:51 00:41 00:40 00:41 00:42 00:38 00:53 00:46 00:40 00:50 | PP 00:00 00:00 00:00 00:00 00:00 00:00 00:00 00:00 00:00 00:00 00:00 00:00 00:00 00:00 00:00 00:00 | 01:08 00:00 00:52 00:00 00:23 01:37 00:29 00:00 00:00 01:08 00:00 01:31 00:52 | 14:51 24:19 24:03 06:50 15:40 15:16 09:07 16:42 17:26 12:08 16:32 11:42 15:13 20:45 | 1 2 1 1 2 2 2 | 2 1 1 1 1 1 1 1 | 1 1 1 | 1 1 3 6 1 3 | 1 2 1 1 | 1 2 1 1 4 | 3 1 2 2 3 1 1 1 | 0 0 1 0 3 | 1 1 5 1 3 | 0 0 17 0 50 |
| PITTSBURGH PENGUINS 4 DCECI, CODY 5 DMATHESON, MIKE 6 DMARINO, JOHN 10 L O'CONNOR, DREW 12 CASTON-REESE, ZACH 13 L TANEV, BRANDON 14 CJANKOWSKI, MARK 16 L ZUCKER, JASON 17 RRUST, BRYAN 18 CLAFFERTY, SAM 28 DPETTERSSON, MARCUS 42 RKAPANEN, KASPERI 53 CBLUEGER, TEDDY 58 DLETANG, KRIS 59 CGUENTZEL, JAKE | G | 1 | + + + + + + + + + + + + + + + + + + + | 11 11 11 11 11 11 11 11 11 11 11 11 11 | | 15:59 24:19 24:55 06:50 16:03 16:53 09:36 16:42 17:38 12:08 17:40 11:42 16:44 21:49 | 18 25 26 8 23 25 14 24 25 19 20 15 25 26 26 | AVG 00:53 00:58 00:57 00:51 00:41 00:40 00:41 00:42 00:42 00:53 00:63 00:60 00:40 00:50 00:45 | PP 00:00 00:00 00:00 00:00 00:00 00:00 00:00 00:00 00:00 00:00 00:00 00:00 00:00 00:00 00:00 00:00 00:00 00:12 00:12 | 01:08 00:00 00:52 00:00 00:23 01:37 00:29 00:00 00:00 01:08 00:00 01:31 00:52 00:00 | 14:51 24:19 24:03 06:50 15:40 15:16 09:07 16:42 17:26 12:08 16:32 11:42 15:13 20:45 | 1 2 1 1 2 | 2 1 1 1 1 1 1 1 1 1 3 | 1 1 1 1 | 1 1 3 6 1 3 4 2 | 1 1 1 1 | 1 1 4 2 | 3 1 2 2 3 1 1 | 0 0 1 1 0 3 3 | 1 1 5 1 3 | 0 0 17 0 50 |
| PITTSBURGH PENGUINS 4 DCECI, CODY 5 DMATHESON, MIKE 6 DMARINO, JOHN 10 L O'CONNOR, DREW 12 CASTON-REESE, ZACH 13 L TANEV, BRANDON 14 CJANKOWSKI, MARK 16 L ZUCKER, JASON 17 R RUST, BRYAN 18 CLAFFERTY, SAM 28 DPETTERSSON, MARCUS 42 RKAPANEN, KASPERI 53 C BLUEGER, TEDDY 58 D LETANG, KRIS 59 C GUENTZEL, JAKE 71 CMALKIN, EVGENI | G | 1 | + 1 + + + + -2 -2 1 1 + 2 1 + 1 - 2 | 11 11 11 11 11 11 11 11 11 11 11 11 11 | | 15:59 24:19 24:55 06:50 16:03 16:53 09:36 16:42 17:38 12:08 17:40 11:42 16:44 21:49 19:41 | 18 25 26 8 23 25 14 24 25 19 20 15 26 26 27 29 20 20 20 20 20 20 20 20 20 20 | AVG 00:53 00:58 00:57 00:51 00:41 00:40 00:41 00:42 00:38 00:53 00:46 00:40 00:50 00:45 00:41 | PP 00:00 00:00 00:00 00:00 00:00 00:00 00:00 00:00 00:00 00:00 00:00 00:00 00:00 00:00 00:00 00:00 00:12 00:12 00:12 00:12 | 01:08 00:00 00:52 00:00 00:23 01:37 00:29 00:00 00:00 00:00 01:08 00:00 01:31 00:52 00:00 00:00 | 14:51 24:19 24:03 06:50 15:40 15:16 09:07 16:42 17:26 12:08 16:32 11:42 15:13 20:45 19:29 13:02 | 1 2 1 1 2 2 2 | 2 1 1 1 1 1 1 1 | 1 1 1 1 | 1 1 3 6 1 3 4 2 | 1 1 1 1 | 1 1 2 1 4 2 2 | 3 1 2 2 3 1 1 1 1 | 0 0 1 0 3 | 1 1 5 1 3 | 0 0 17 0 50 |
| PITTSBURGH PENGUINS 4 DCECI, CODY 5 DMATHESON, MIKE 6 DMARINO, JOHN 10 L O'CONNOR, DREW 12 CASTON-REESE, ZACH 13 L TANEV, BRANDON 14 CJANKOWSKI, MARK 16 L ZUCKER, JASON 17 R RUST, BRYAN 18 CLAFFERTY, SAM 28 DPETTERSSON, MARCUS 42 RKAPANEN, KASPERI 53 C BLUEGER, TEDDY 58 DLETANG, KRIS 59 C GUENTZEL, JAKE 71 C MALKIN, EVGENI 73 DJOSEPH, PIERRE-OLIVIER | G | 1 1 1 1 1 1 1 1 1 1 1 1 | + + + + + + + + + + + + + + + + + + + | 11 11 11 11 11 11 11 11 11 11 11 11 11 | | 15:59 24:19 24:55 06:50 16:03 16:53 09:36 16:42 17:38 12:08 17:40 11:42 16:44 21:49 19:41 13:14 | 18 25 26 8 23 25 14 24 25 19 20 15 26 26 29 20 20 21 | AVG 00:53 00:58 00:57 00:51 00:41 00:40 00:41 00:42 00:38 00:53 00:46 00:40 00:50 00:41 00:41 00:43 | PP 00:00 | 01:08 00:00 00:52 00:00 00:23 01:37 00:29 00:00 00:00 01:08 00:00 01:31 00:52 00:00 00:00 00:00 | 14:51 24:19 24:03 06:50 15:40 15:16 09:07 16:42 17:26 12:08 16:32 11:42 15:13 20:45 19:29 13:02 | 1 3 1 1 2 1 1 2 2 1 | 2 1 1 1 1 1 1 1 1 1 1 3 1 | 1 1 1 1 1 | 1 1 3 6 1 3 4 2 | 1 1 1 1 1 1 | 1 1 2 1 4 2 2 2 2 | 3 1 2 2 3 1 1 1 | 0 0 0 3 3 | 1 1 5 1 3 4 8 | 0 0 17 0 50 |
| PITTSBURGH PENGUINS 4 DCECI, CODY 5 DMATHESON, MIKE 6 DMARINO, JOHN 10 L O'CONNOR, DREW 12 CASTON-REESE, ZACH 13 L TANEV, BRANDON 14 CJANKOWSKI, MARK 16 L ZUCKER, JASON 17 R RUST, BRYAN 18 CLAFFERTY, SAM 28 DPETTERSSON, MARCUS 42 RKAPANEN, KASPERI 53 C BLUEGER, TEDDY 58 DLETANG, KRIS 59 C GUENTZEL, JAKE 71 C MALKIN, EVGENI 73 DJOSEPH, PIERRE-OLIVIER 87 C CROSBY, SIDNEY | G | 1 | + + + + + + + + + + + + + + + + + + + | 11 11 11 11 11 11 11 11 11 11 11 11 11 | | 15:59 24:19 24:55 06:50 16:03 16:53 09:36 16:42 17:38 12:08 17:40 11:42 16:44 21:49 19:41 | 18 25 26 8 23 25 14 24 25 19 20 15 26 26 27 29 20 20 20 20 20 20 20 20 20 20 | AVG 00:53 00:58 00:57 00:51 00:41 00:40 00:41 00:42 00:38 00:53 00:46 00:40 00:50 00:45 00:41 | PP 00:00 00:00 00:00 00:00 00:00 00:00 00:00 00:00 00:00 00:00 00:00 00:00 00:00 00:00 00:00 00:00 00:12 00:12 00:12 00:12 | 01:08 00:00 00:52 00:00 00:23 01:37 00:29 00:00 00:00 01:08 00:00 01:31 00:52 00:00 00:00 00:00 | 14:51 24:19 24:03 06:50 15:40 15:16 09:07 16:42 17:26 12:08 16:32 11:42 15:13 20:45 19:29 13:02 15:06 | 1 2 1 1 2 2 2 | 2 1 1 1 1 1 1 1 1 1 3 | 1 1 1 1 | 1 1 3 6 1 3 4 2 | 1 1 1 1 | 1 1 2 1 4 2 2 | 3 1 2 2 3 1 1 1 1 | 0 0 1 1 0 3 3 | 1 1 5 1 3 4 8 | 0 0 17 0 50 |
| PITTSBURGH PENGUINS 4 DCECI, CODY 5 DMATHESON, MIKE 6 DMARINO, JOHN 10 L O'CONNOR, DREW 12 CASTON-REESE, ZACH 13 L TANEV, BRANDON 14 C JANKOWSKI, MARK 16 L ZUCKER, JASON 17 R RUST, BRYAN 18 C LAFFERTY, SAM 28 D PETTERSSON, MARCUS 42 R KAPANEN, KASPERI 53 C BLUEGER, TEDDY 58 D LETANG, KRIS 59 C GUENTZEL, JAKE 71 C MALKIN, EVGENI 73 D JOSEPH, PIERRE-OLIVIER 87 C CROSBY, SIDNEY 1 G DESMITH, CASEY | G | 1 1 1 1 1 1 1 1 1 1 1 1 | + + + + + + + + + + + + + + + + + + + | 11 11 11 11 11 11 11 11 11 11 11 11 11 | | 15:59 24:19 24:55 06:50 16:03 16:53 09:36 16:42 17:38 12:08 17:40 11:42 16:44 21:49 19:41 13:14 | 18 25 26 8 23 25 14 24 25 19 20 15 26 26 29 20 20 21 | AVG 00:53 00:58 00:57 00:51 00:41 00:40 00:41 00:42 00:38 00:53 00:46 00:40 00:50 00:41 00:41 00:43 | PP 00:00 | 01:08 00:00 00:52 00:00 00:23 01:37 00:29 00:00 00:00 01:08 00:00 01:31 00:52 00:00 00:00 00:00 | 14:51 24:19 24:03 06:50 15:40 15:16 09:07 16:42 17:26 12:08 16:32 11:42 15:13 20:45 19:29 13:02 | 1 3 1 1 2 1 1 2 2 1 | 2 1 1 1 1 1 1 1 1 1 1 3 1 | 1 1 1 1 1 | 1 1 3 6 1 3 4 2 | 1 1 1 1 1 1 | 1 1 2 1 4 2 2 2 2 | 3 1 2 2 3 1 1 1 1 | 0 0 0 3 3 | 1 1 5 1 3 4 8 | 0 0 17 0 50 |
| PITTSBURGH PENGUINS 4 DCECI, CODY 5 DMATHESON, MIKE 6 DMARINO, JOHN 10 L O'CONNOR, DREW 12 CASTON-REESE, ZACH 13 L TANEV, BRANDON 14 C JANKOWSKI, MARK 16 L ZUCKER, JASON 17 R RUST, BRYAN 18 C LAFFERTY, SAM 28 D PETTERSSON, MARCUS 42 R KAPANEN, KASPERI 53 C BLUEGER, TEDDY 58 D LETANG, KRIS 59 C GUENTZEL, JAKE 71 C MALKIN, EVGENI 73 D JOSEPH, PIERRE-OLIVIER 87 C CROSBY, SIDNEY | G 1 | 1 | + + + + + + + + + + + + + + + + + + + | 11 11 11 11 11 11 11 11 11 11 11 11 11 | | 15:59 24:19 24:55 06:50 16:03 16:53 09:36 16:42 17:38 12:08 17:40 11:42 16:44 21:49 19:41 13:14 | 18 25 26 8 23 25 14 24 25 19 20 15 26 26 29 20 20 21 | AVG 00:53 00:58 00:57 00:51 00:41 00:40 00:41 00:42 00:38 00:53 00:46 00:40 00:50 00:41 00:41 00:43 | PP 00:00 | 01:08 00:00 00:52 00:00 00:23 01:37 00:29 00:00 00:00 01:08 00:00 01:31 00:52 00:00 00:00 00:00 | 14:51 24:19 24:03 06:50 15:40 15:16 09:07 16:42 17:26 12:08 16:32 11:42 15:13 20:45 19:29 13:02 | 1 3 1 1 2 1 1 1 2 2 1 1 2 2 | 2 1 1 1 1 1 1 1 1 1 1 3 1 | 1 1 1 1 1 | 1 1 3 6 1 3 4 2 5 | 1 1 1 1 1 1 1 | 1 1 2 1 4 2 2 2 3 | 3 1 2 2 3 3 1 1 1 1 1 | 0 0 0 3 3 | 1 1 1 5 1 3 4 | 0 0 0 17 0 50 |

VISITOR

Game Summary







Saturday, February 27, 2021 Attendance at Nassau Veterans **Memorial Coliseum** Start 7:07 EST; End 9:37 EST Game 0328 Final



HOME



PITTSBURGH PENGUINS Game 19 Away Game 11

NEW YORK ISLANDERS Game 20 Home Game 8

| | | | SCO | ORING SUMMARY | | | | | | | |
|-------|--|-------------------|--------------------------|--------------------|-----------------------------|-----------------------|--|--|--|--|--|
| G Per | Time S | Str Team Goal Sco | orer Assist | Assist | PIT on Ice | NYI on Ice | | | | | |
| 1 1 | 18:40 F | PP NYI 29 B.NEI | .SON(6) 26 O.WAHLSTROM(| (3) 2 N.LEDDY(12) | 6, 13, 28, 35, 53 | 2, 12, 26, 29, 40, 44 | | | | | |
| 2 2 | 1:34 E | EV NYI 13 M.BAI | RZAL(8) 27 A.LEE(5) | 24 S.MAYFIELD | (4) 5, 6, 12, 13, 35, 71 | 4, 7, 8, 13, 27, 40 | | | | | |
| 3 2 | 2:17 F | PP PIT 87 S.CR | OSBY(7) 58 K.LETANG(10) | | 17, 35, 58, 59, 71, 8 | 3, 24, 40, 47, 53 | | | | | |
| 4 2 | 2:43 E | EV PIT 58 K.LET | ANG(3) 42 K.KAPANEN(7) | 59 J.GUENTZEL | .(10) 28, 35, 42, 58, 59, 8 | 3, 6, 12, 18, 29, 40 | | | | | |
| 5 2 | 14:51 E | EV NYI 12 J.BAII | LEY(2) 18 A.BEAUVILLIER(| (3) 29 B.NELSON(4) |) 28, 35, 42, 58, 59, 8 | 3, 6, 12, 18, 29, 40 | | | | | |
| 6 3 | 6 3 0:18 EV PIT 19 J.MCCANN(3) 71 E.MALKIN(8) 5, 6, 17, 19, 35, 71 3, 6, 7, 13, 27, 40 | | | | | | | | | | |
| 7 OT | 4:34 E | EV PIT 58 K.LET | ANG(4) 87 S.CROSBY(11) | | 35. 58. 59. 87 | 6. 27. 40. 44 | | | | | |

PITTSBURGH PENGUINS

NEW YORK ISLANDERS

PENALTY SUMMARY

| # | Per | Time | Player | PIM | Penalty | # | Per | Time | Player | PIM | l Penalty |
|---|------------------|-------|----------|-----|--------------|---|-----|--------|--------------------------|----------|----------------|
| 1 | 1 | 18:07 | 4 C.CECI | 2 | Interference | 1 | 1 | 5:12 | 13 M.BARZAL | 2 | Hi-sticking |
| | | | | | | 2 | 1 | 15:37 | 3 A.PELECH | 2 | Holding |
| | | | | | | 3 | 2 | 2:11 | 26 O.WAHLSTROM | 2 | Boarding |
| | | | | | | 4 | 2 | 6:33 | 13 M.BARZAL | 2 | Cross checking |
| | | | | | | 5 | 3 | 9:58 | 44 J.PAGEAU | 2 | Hi-sticking |
| | TOT (PN-PIM) 1-2 | | | | | | | | TOT (PN-PIN | 1) 5-10 | |
| Power Plays (Goals-Opp./PPTime) 1-5/08:06 | | | | | | | Р | ower P | Plays (Goals-Opp./PPTime |) 1-1/00 |):33 |

BY PERIOD

| Per | Goals | Shots | PN | PIM | Per | Goals | Shots | PN | PIM |
|-----|-------|-------|----|-----|-----|-------|-------|----|-----|
| 1 | 0 | 7 | 1 | 2 | 1 | 1 | 9 | 2 | 4 |
| 2 | 2 | 10 | 0 | 0 | 2 | 2 | 10 | 2 | 4 |
| 3 | 1 | 11 | 0 | 0 | 3 | 0 | 6 | 1 | 2 |
| OT | 1 | 3 | 0 | 0 | OT | 0 | 2 | 0 | 0 |
| TOT | 4 | 31 | 1 | 2 | TOT | 3 | 27 | 5 | 10 |

POWER PLAYS (Goals-Occurrences / Time)

| Г | 5v4 | 5v3 | 4v3 | 5v4 | 5v3 | 4v3 | |
|---|-----------|-----|-----|-----------|-----|-----|--|
| | 1-5/08:06 | | | 1-1/00:33 | | | |

EVEN STRENGTH (Goals-Occurrences / Time)

| 5v5 | 4v4 | 3v3 | TOT | 5v5 | 4v4 | 3v3 | TOT |
|-----------|-----|-----------|-----------|-----------|-----|-----------|-----------|
| 2-7/51:21 | | 1-1/04:34 | 3-8/55:55 | 2-7/51:21 | | 0-1/04:34 | 2-8/55:55 |

GOALTENDER SUMMARY

| PITTSBURGH PENGUINS | | T | OI | | GOALS-SHOTS AGAINST | | | | | |
|-------------------------|-------|-------|-------|-------|---------------------|------|-----|-----|------|--|
| FITTSBURGH PENGUINS | EV | PP | SH | TOT | 1 | 2 | 3 | ОТ | TOT | |
| 1 G DESMITH, CASEY | | | | | | | | | | |
| 35 G JARRY, TRISTAN (W) | 55:55 | 08:06 | 00:33 | 64:34 | 1-9 | 2-10 | 0-6 | 0-2 | 3-27 | |
| TEAM TOTALS | 55:55 | 08:06 | 00:33 | 64:34 | 1-9 | 2-10 | 0-6 | 0-2 | 3-27 | |

| NEW YORK ISLANDERS | | T | OI | | GOALS-SHOTS AGAINST | | | | | |
|----------------------------|-------|-------|-------|-------|---------------------|------|------|-----|------|--|
| NEW TORK ISLANDERS | EV | PP | SH | TOT | 1 | 2 | 3 | ОТ | TOT | |
| 30 G SOROKIN, ILYA | | | | | | | | | | |
| 40 G VARLAMOV, SEMYON (OT) | 55:55 | 00:33 | 08:06 | 64:34 | 0-7 | 2-10 | 1-11 | 1-3 | 4-31 | |
| TEAM TOTALS | 55:55 | 00:33 | 08:06 | 64:34 | 0-7 | 2-10 | 1-11 | 1-3 | 4-31 | |

| | OFFICIALS | | | 3 STARS By:ISLANDERS MEDIA | | | | | |
|--|--|----------------|-------------------|---|--|--|--|--|--|
| Referee #29 Ian Walsh #28 Chris Lee Standby | Linesman #95 Jonny Murray #84 Tony Sericolo Standby | 1. 2. 3. | PIT PIT NYI | D 58 K.LETANG C 87 S.CROSBY C 29 B.NELSON | | | | | |

VISITOR





Event Summary

Saturday, February 27, 2021 Attendance at Nassau Veterans Memorial Coliseum Start 7:07 EST; End 9:37 EST Game 0328 Final



HOME



PITTSBURGH PENGUINS Game 19 Away Game 11

NEW YORK ISLANDERS Game 20 Home Game 8

SHOTS SUMMARY (Goals-Shots On Goal)

| E | ٧ | | PP | | SH | TOT | | |
|------|-----|-----|-----|-----|-----|-----|-----|-----|
| 3-2 | 24 | | 1-7 | | | | 4-3 | 1 |
| 5v5 | 5v4 | 5v3 | 4v5 | 4v4 | 4v3 | 3v5 | 3v4 | 3v3 |
| 2-21 | 1-7 | | | | | 1-3 | | |

| Е | EV PP | | PP | | SH | | TO | T |
|------|-------|-----|-----|-----|-----|-----|-----|-----|
| 2- | 24 | | 1-1 | 0-2 | | | 3-2 | 7 |
| 5v5 | 5v4 | 5v3 | 4v5 | 4v4 | 4v3 | 3v5 | 3v4 | 3v3 |
| 2-22 | 1-1 | | 0-2 | | | | | 0-2 |

FACE-OFF SUMMARY (Face-offs Won-Face-offs Total / Percentage)

| | EV | PP | SH | TOT | EV | PP | SH | TOT |
|---|-----------|---------|--------|-----------|-----------|----------|---------|-----------|
| ſ | 19-44/43% | 6-9/67% | 0-1/0% | 25-54/46% | 25-44/57% | 1-1/100% | 3-9/33% | 29-54/54% |

| | | | | | | | TEA | M SU | MMAR' | | | | , | | | , | | | 1 | | , | |
|---|-----|---|---|---|-------------|--------------|---|--|--|--|--|---|--|--|----------------------------|----------------------------|-------------|--------|-----------------------|-------------|-------------|----------|
| PITTSBURGH PENGUINS | G | A | P + | /- F | ΡN | PIM | TOT | OUE | | OI | 011 | EV | s | A/B | MS | нт | G۷ | ΤK | BS | FW | FL | F |
| DCECI, CODY | +- | H | + | + | 1 | 2 | TOT 13:31 | SHF 19 | AVG | PP 00:00 | SH 00:00 | | | | | 2 | 1 | 1 | 2 | | | |
| DMATHESON, MIKE | ╁ | H | + | + | - | | 22:24 | 25 | | 03:32 | | 18:52 | 1 | 2 | 3 | | 1 | - | 2 | | | - |
| D MARINO, JOHN | - | Н | + | + | | | | | | 03:32 | | | | | | | | | | | | - |
| CSCEVIOUR, COLTON | + | Н | + | + | | | 23:41 05:35 | 27 8 | | 00:00 | | | | | 2 | 2 | | | 3 | | | - |
| | + | Н | + | 1 | | | | | | | | 14:40 | | | 1 | | 4 | | 2 | | | - |
| 2 CASTON-REESE, ZACH | - | H | _ | _ | | | 15:04 | 21 | | 00:24 | | | 2 | | 1 | _ | 1 | | _ | | | ╀ |
| 3 L TANEV, BRANDON | +- | Н | _ | 1 | _ | | 14:22 | 20 | | 00:27 | 00:33 | | _ | | | 4 | | | 1 | | | + |
| 7 RRUST, BRYAN | +- | Н | + | 1 | _ | | 21:51 | 26 | | 04:34 | | 17:17 | 3 | 2 | 4 | 1 | | | | _ | _ | + |
| 8 CLAFFERTY, SAM | ٠, | Н | 4. | _ | | | 06:36 | 9 | | 00:00 | | | _ | 1 | 1 | 2 | | | _ | 2 | 3 | Ŀ |
| 9 CMCCANN, JARED | 1 | Н | 1 + | 1 | | | 19:05 | 26 | | 03:22 | | 15:43 | | 2 | 1 | 1 | | | 1 | 1 | 0 | 1 |
| B D PETTERSSON, MARCUS | 4 | H | + | _ | | | 21:31 | 26 | | 00:00 | 00:33 | | | | | | | | 3 | | | Ļ |
| 2 R KAPANEN, KASPERI | 4 | 1 | 1 | _ | | | 19:58 | 26 | | 03:05 | | 16:53 | 1 | 3 | 1 | 1 | 1 | | <u> </u> | | Ļ | Ļ |
| 3 C BLUEGER, TEDDY | 1 | Ш | 4 | 4 | | | 17:12 | 22 | | 00:24 | | 16:15 | | | | 2 | | | 1 | 4 | 6 | Ŀ |
| 7 CANGELLO, ANTHONY | 4 | Ц | 4 | 4 | _ | | 09:07 | 12 | | 03:08 | | 05:59 | | 1 | | 5 | | | | | | Ļ |
| B D LETANG, KRIS | 2 | 1 : | | | | | 25:06 | 32 | | 04:55 | | | | 2 | 1 | 1 | 1 | | | | | Ļ |
| 9 C GUENTZEL, JAKE | 4 | | 1 + | 1 | | | 23:21 | 29 | | 04:34 | | 18:47 | | | | 1 | | | 1 | | | Ļ |
| 1 C MALKIN, EVGENI | 1 | 1 | 1 | _ | | | 20:54 | 26 | | 04:34 | | | | 1 | 1 | | | 1 | 1 | 5 | 11 | L |
| 3 D JOSEPH, PIERRE-OLIVIER | | Ш | 4 | _ | | | 12:27 | 18 | | 00:00 | | 12:27 | | | 1 | | 1 | | | | | L |
| 7 C CROSBY, SIDNEY | 1 | 1 : | 2 + | 1 | | | 20:04 | 27 | 00:44 | 04:20 | 00:00 | 15:44 | 5 | 1 | | 1 | 1 | | 1 | 13 | 9 | |
| GDESMITH, CASEY | | | | | | | | | | | | | | | | | | | | | | L |
| | | | | | | | | | | l | l | | | | | | | | | | | ı |
| 5 GJARRY, TRISTAN | | ш | | _ | | | | | | | | | | | | | | | | | _ | - |
| G JARRY, TRISTAN TEAM TOTAL | 3 4 | 5 | 9 + | 3 | 1 | 2 | | | | | | | 31 | 15 | 16 | 23 | 7 | 2 | 19 | 25 | 29 | 4 |
| TEAM TOTALS | | т т | 1 | | | | | | 1 | OI | | | I | | | ı | 1 | 1 | ı | 1 | 1 | |
| | | т т | 1 | | | 2 PIM | тот | SHF | T AVG | OI PP | SH | EV | 31 S | 15 A/B | | ı | 1 | 1 | ı | 25 FW | 1 | 1 |
| TEAM TOTALS | | т т | P + | | | | TOT 20:20 | SHF 26 | AVG | | | EV 18:59 | I | | | ı | 1 | 1 | ı | 1 | 1 | 1 |
| NEW YORK ISLANDERS | | А | P + | /- F | | | | | AVG 00:46 | PP | | | s | | | нт | 1 | 1 | ı | 1 | 1 | 1 |
| NEW YORK ISLANDERS DLEDDY, NICK DPELECH, ADAM | | А | P + | /- F | PN | PIM | 20:20 | 26 | AVG 00:46 00:46 | PP 00:33 | 00:48 | 18:59 | s | A/B | MS | нт | 1 | 1 | BS | 1 | 1 | <u> </u> |
| NEW YORK ISLANDERS | | А | P + | /- F | PN | PIM | 20:20 23:09 | 26 30 | AVG 00:46 00:46 00:43 | PP 00:33 00:00 | 00:48 03:32 | 18:59 19:37 16:56 | s | A/B | MS | HT | 1 | тк | BS | 1 | 1 | 1 |
| NEW YORK ISLANDERS D LEDDY, NICK D PELECH, ADAM D GREENE, ANDY | | А | P + | /- F | PN | PIM | 20:20 23:09 20:55 | 26 30 29 | AVG 00:46 00:46 00:43 00:53 | PP 00:33 00:00 00:00 | 00:48 03:32 03:59 02:49 | 18:59 19:37 16:56 22:58 | S 3 | A/B 2 1 | MS | HT 1 | GV | тк | BS 2 2 | 1 | 1 | <u> </u> |
| NEW YORK ISLANDERS D LEDDY, NICK D PELECH, ADAM D GREENE, ANDY D PULOCK, RYAN | | А | P + | /- F | PN | PIM | 20:20 23:09 20:55 25:47 | 26 30 29 29 | AVG 00:46 00:46 00:43 00:53 | PP 00:33 00:00 00:00 00:00 | 00:48 03:32 03:59 02:49 00:00 | 18:59 19:37 16:56 22:58 14:56 | S 3 3 2 | A/B 2 1 1 | MS | HT 1 | GV | тк | BS 2 2 | 1 | 1 | |
| NEW YORK ISLANDERS DLEDDY, NICK DPELECH, ADAM DIGREENE, ANDY DPULOCK, RYAN CLEBERLE, JORDAN | | A I | P + | /- F | PN | PIM | 20:20 23:09 20:55 25:47 14:56 | 26 30 29 29 23 | AVG 00:46 00:46 00:43 00:53 00:38 00:37 | PP 00:33 00:00 00:00 00:00 00:00 00:00 | 00:48 03:32 03:59 02:49 00:00 00:00 | 18:59 19:37 16:56 22:58 14:56 13:05 | 3 3 2 1 | 2 1 1 2 | MS | HT 1 1 5 | GV | тк | 2 2 1 | 1 | 1 | |
| NEW YORK ISLANDERS D LEDDY, NICK D PELECH, ADAM D GREENE, ANDY D PULOCK, RYAN C EBERLE, JORDAN D DOBSON, NOAH C C BAILEY, JOSH | G | A I | P + | /- F | PN 1 | PIM | 20:20 23:09 20:55 25:47 14:56 13:05 21:21 | 26 30 29 29 23 21 26 | AVG 00:46 00:43 00:53 00:38 00:37 00:49 | PP 00:33 00:00 00:00 00:00 00:00 00:33 | 00:48 03:32 03:59 02:49 00:00 00:00 | 18:59 19:37 16:56 22:58 14:56 13:05 17:20 | 3 3 2 1 | 2 1 1 2 | MS | HT 1 1 5 | GV | тк | 2 2 1 | 1 | 1 | |
| NEW YORK ISLANDERS D LEDDY, NICK D PELECH, ADAM D GREENE, ANDY D PULOCK, RYAN C EBERLE, JORDAN D DOBSON, NOAH C BAILEY, JOSH C BARZAL, MATHEW | G | A I | P + 1 - + 1 | /- F | PN | PIM 2 | 20:20 23:09 20:55 25:47 14:56 13:05 21:21 18:44 | 26 30 29 29 23 21 26 24 | AVG 00:46 00:43 00:53 00:38 00:37 00:49 00:46 | PP 00:33 00:00 00:00 00:00 00:00 00:33 00:00 | 00:48 03:32 03:59 02:49 00:00 00:00 03:28 00:00 | 18:59 19:37 16:56 22:58 14:56 13:05 17:20 18:44 | 3 3 2 1 3 4 | 2 1 1 2 1 2 3 | MS | HT 1 1 5 4 2 1 | GV 1 | тк | 2 2 1 | FW | FL | |
| NEW YORK ISLANDERS D LEDDY, NICK D PELECH, ADAM D GREENE, ANDY D PULOCK, RYAN C EBERLE, JORDAN D DOBSON, NOAH C C BAILEY, JOSH C BARZAL, MATHEW L MARTIN, MATT | G | A I | P + 1 - + 1 1 1 | /- F | PN 1 | PIM 2 | 20:20 23:09 20:55 25:47 14:56 13:05 21:21 18:44 08:52 | 26 30 29 29 23 21 26 24 12 | AVG 00:46 00:46 00:53 00:37 00:49 00:46 00:44 | PP 00:33 00:00 00:00 00:00 00:00 00:33 00:00 00:00 00:00 | 00:48 03:32 03:59 02:49 00:00 00:00 03:28 00:00 00:00 | 18:59 19:37 16:56 22:58 14:56 13:05 17:20 18:44 08:52 | 3 3 2 1 3 4 1 | A/B 2 1 1 2 1 2 | 2 1 | HT 1 1 5 4 2 1 3 | GV 1 | тк | 2 2 1 | FW | FL | |
| NEW YORK ISLANDERS D LEDDY, NICK D PELECH, ADAM D GREENE, ANDY D PULOCK, RYAN C EBERLE, JORDAN D DOBSON, NOAH C BAILEY, JOSH C BARZAL, MATHEW L MARTIN, MATT B L BEAUVILLIER, ANTHONY | G | A I | P + 1 - + 1 1 1 1 1 1 1 1 1 1 1 1 1 1 1 1 | /- F | PN 1 | PIM 2 | 20:20 23:09 20:55 25:47 14:56 13:05 21:21 18:44 08:52 16:55 | 26 30 29 29 23 21 26 24 12 22 | AVG 00:46 00:46 00:43 00:53 00:38 00:37 00:49 00:46 00:44 | PP 00:33 00:00 00:00 00:00 00:00 00:33 00:00 00:00 00:00 00:00 00:00 00:00 00:00 00:00 | 00:48 03:32 03:59 02:49 00:00 00:00 03:28 00:00 00:00 00:52 | 18:59 19:37 16:56 22:58 14:56 13:05 17:20 18:44 08:52 16:03 | 3 3 2 1 3 4 1 | 2 1 1 2 1 2 3 | 2 1 | HT 1 5 4 2 1 3 1 | GV 1 | тк | 2 2 1 | FW | FL | |
| NEW YORK ISLANDERS D LEDDY, NICK D PELECH, ADAM D GREENE, ANDY D PULOCK, RYAN C EBERLE, JORDAN D DOBSON, NOAH C BAILEY, JOSH C BARZAL, MATHEW L MARTIN, MATT L BEAUVILLIER, ANTHONY D MAYFIELD, SCOTT | G | A I | P + 1 - + 1 1 1 1 1 1 1 1 1 1 1 1 1 1 1 1 | /- F | PN 1 2 2 | 2 4 | 20:20 23:09 20:55 25:47 14:56 13:05 21:21 18:44 08:52 16:55 20:18 | 26 30 29 29 23 21 26 24 12 22 26 | AVG 00:46 00:46 00:43 00:53 00:37 00:49 00:46 00:44 00:46 | PP 00:33 00:00 00:00 00:00 00:00 00:00 00:00 00:00 00:00 00:00 00:00 00:00 00:00 00:00 00:00 | 00:48 03:32 03:59 02:49 00:00 00:00 03:28 00:00 00:00 00:52 05:04 | 18:59 19:37 16:56 22:58 14:56 13:05 17:20 18:44 08:52 16:03 15:14 | 3 3 2 1 3 4 1 4 | A/B 2 1 1 2 1 2 3 1 | 2 1 2 1 | HT 1 1 5 4 2 1 3 | GV 1 | тк | 2 2 1 | FW | FL | |
| NEW YORK ISLANDERS D LEDDY, NICK D PELECH, ADAM D GREENE, ANDY D PULOCK, RYAN C EBERLE, JORDAN D DOBSON, NOAH C BAILEY, JOSH C BARZAL, MATHEW L MARTIN, MATT L BEAUVILLIER, ANTHONY D MAYFIELD, SCOTT R WAHLSTROM, OLIVER | G | A I 1 1 1 1 1 1 1 1 1 1 1 1 1 1 1 1 1 1 | P + 1 - + 1 1 1 1 1 1 1 1 1 1 1 1 1 1 1 1 | /- F | PN 1 | PIM 2 | 20:20 23:09 20:55 25:47 14:56 13:05 21:21 18:44 08:52 16:55 20:18 10:14 | 26 30 29 29 23 21 26 24 12 22 26 16 | AVG 00:46 00:46 00:43 00:53 00:37 00:49 00:46 00:44 00:46 00:46 00:38 | PP 00:33 00:00 00:00 00:00 00:00 00:00 00:00 00:00 00:00 00:00 00:00 00:00 00:00 00:00 00:33 | 00:48 03:32 03:59 02:49 00:00 00:00 03:28 00:00 00:52 05:04 | 18:59 19:37 16:56 22:58 14:56 13:05 17:20 18:44 08:52 16:03 15:14 09:41 | 3 3 2 1 3 4 1 4 | A/B 2 1 1 2 1 2 3 1 1 2 | 2 1 2 1 1 | HT 1 5 4 2 1 3 1 3 | GV 1 | тк | 2 2 1 | FW | FL | _ T |
| NEW YORK ISLANDERS D LEDDY, NICK D PELECH, ADAM D GREENE, ANDY D PULOCK, RYAN C EBERLE, JORDAN D DOBSON, NOAH 2 C BAILEY, JOSH 3 C BARZAL, MATHEW 7 L MARTIN, MATT 3 L BEAUVILLIER, ANTHONY 4 D MAYFIELD, SCOTT 5 R WAHLSTROM, OLIVER 7 C LEE, ANDERS | G | A I 1 1 1 1 1 1 1 1 1 1 1 1 1 1 1 1 1 1 | P + 1 - + 1 1 1 1 1 1 1 1 1 1 1 1 1 1 1 1 | /- F | PN 1 2 2 | 2 4 | 20:20 23:09 20:55 25:47 14:56 13:05 21:21 18:44 08:52 16:55 20:18 10:14 14:45 | 26 30 29 29 23 21 26 24 12 22 26 16 24 | AVG 00:46 00:46 00:43 00:53 00:38 00:37 00:49 00:46 00:44 00:46 00:38 00:36 | PP 00:33 00:00 00: | 00:48 03:32 03:59 02:49 00:00 00:00 03:28 00:00 00:52 05:04 00:00 00:00 | 18:59 19:37 16:56 22:58 14:56 13:05 17:20 18:44 08:52 16:03 15:14 09:41 14:45 | 3 3 2 1 3 4 1 4 | A/B 2 1 1 2 1 2 3 1 | 2 1 2 1 | HT 1 5 4 2 1 3 1 3 3 3 3 | 1 1 | тк | 2 2 1 | FW | FL | |
| NEW YORK ISLANDERS D LEDDY, NICK D PELECH, ADAM D GREENE, ANDY D PULOCK, RYAN C EBERLE, JORDAN D DOBSON, NOAH 2 C BAILEY, JOSH 3 C BARZAL, MATHEW 7 L MARTIN, MATT 3 L BEAUVILLIER, ANTHONY 4 D MAYFIELD, SCOTT 5 R WAHLSTROM, OLIVER 7 C LEE, ANDERS 8 L DAL COLLE, MICHAEL | G | A I 1 1 1 1 1 1 1 1 1 1 1 1 1 1 1 1 1 1 | P + 1 - + 1 1 1 1 1 1 - | /- F | PN 1 2 2 | 2 4 | 20:20 23:09 20:55 25:47 14:56 13:05 21:21 18:44 08:52 16:55 20:18 10:14 14:45 10:00 | 26 30 29 29 23 21 26 24 12 22 26 16 24 | AVG 00:46 00:46 00:43 00:53 00:38 00:37 00:49 00:46 00:46 00:46 00:38 00:36 00:40 | PP 00:33 00:00 | 00:48 03:32 03:59 02:49 00:00 00:00 03:28 00:00 00:52 05:04 00:00 00:00 | 18:59 19:37 16:56 22:58 14:56 13:05 17:20 18:44 08:52 16:03 15:14 09:41 14:45 10:00 | 3 3 2 1 3 4 1 4 | A/B 2 1 1 2 1 2 3 1 1 2 | 2 1 2 1 1 1 | HT 1 5 4 2 1 3 1 3 2 2 | GV 1 | тк | 2 2 1 | FW 2 | FL 4 | |
| NEW YORK ISLANDERS D LEDDY, NICK D PELECH, ADAM D GREENE, ANDY D PULOCK, RYAN C EBERLE, JORDAN D DOBSON, NOAH C BAILEY, JOSH B C BARZAL, MATHEW L MARTIN, MATT L BEAUVILLIER, ANTHONY D MAYFIELD, SCOTT R WAHLSTROM, OLIVER C LEE, ANDERS L DAL COLLE, MICHAEL C NELSON, BROCK | G | A I 1 1 1 1 1 1 1 1 1 1 1 1 1 1 1 1 1 1 | P + 1 - + 1 1 1 1 1 1 2 | 1 1 2 1 1 1 1 1 1 1 1 1 1 1 1 1 1 1 1 1 | 2 1 | 2 4 | 20:20 23:09 20:55 25:47 14:56 13:05 21:21 18:44 08:52 16:55 20:18 10:14 14:45 10:00 20:28 | 26 30 29 29 23 21 26 24 12 22 26 16 24 15 27 | AVG 00:46 00:46 00:43 00:53 00:37 00:49 00:46 00:46 00:46 00:38 00:38 00:36 00:40 00:45 | PP 00:33 00:00 00:33 | 00:48 03:32 03:59 02:49 00:00 00:00 03:28 00:00 00:52 05:04 00:00 00:00 00:00 00:00 | 18:59 19:37 16:56 22:58 14:56 13:05 17:20 18:44 08:52 16:03 15:14 09:41 14:45 10:00 16:33 | 3 3 2 1 3 4 1 4 2 1 | 2 1 1 2 1 2 3 1 1 2 1 2 | 2 1 2 1 1 | HT 1 1 5 4 2 1 3 1 3 2 1 1 | 1 1 | 1 1 | 2 2 1 1 | FW 2 | FL 4 | |
| NEW YORK ISLANDERS DLEDDY, NICK DPELECH, ADAM D GREENE, ANDY DPULOCK, RYAN CEBERLE, JORDAN D DOBSON, NOAH C BAILEY, JOSH C BARZAL, MATHEW L MARTIN, MATT L BEAUVILLIER, ANTHONY D MAYFIELD, SCOTT R WAHLSTROM, OLIVER C LEE, ANDERS L DAL COLLE, MICHAEL C NELSON, BROCK C PAGEAU, JEAN-GABRIEL | G | A I 1 1 1 1 1 1 1 1 1 1 1 1 1 1 1 1 1 1 | P + 1 - + 1 1 1 1 1 1 2 | 1 1 2 1 1 1 1 1 1 1 1 1 1 1 1 1 1 1 1 1 | PN 1 2 2 | 2 4 | 20:20 23:09 20:55 25:47 14:56 13:05 21:21 18:44 08:52 16:55 20:18 10:14 14:45 10:00 20:28 15:45 | 26 30 29 29 23 21 26 24 12 22 26 16 24 15 27 | AVG 00:46 00:46 00:43 00:53 00:38 00:37 00:49 00:46 00:46 00:46 00:36 00:36 | PP 00:33 00:00 00: | 00:48 03:32 03:59 02:49 00:00 00:00 03:28 00:00 00:00 00:52 05:04 00:00 00:00 00:00 00:02 00:22 | 18:59 19:37 16:56 22:58 14:56 13:05 17:20 18:44 08:52 16:03 15:14 09:41 14:45 10:00 16:33 13:51 | 3 3 2 1 3 4 1 4 2 1 | A/B 2 1 1 2 1 2 3 1 1 2 | 2 1 2 1 1 1 | HT 1 5 4 2 1 3 1 3 2 2 | 1 1 1 | тк | 2 2 1 1 5 | FW 2 | FL 4 | |
| NEW YORK ISLANDERS D LEDDY, NICK D PELECH, ADAM D GREENE, ANDY D PULOCK, RYAN C EBERLE, JORDAN D DOBSON, NOAH C BAILEY, JOSH C BARZAL, MATHEW L MARTIN, MATT L BEAUVILLIER, ANTHONY D MAYFIELD, SCOTT MAYFIELD, SCOTT MAYHON, OLIVER C LEE, ANDERS L DAL COLLE, MICHAEL C NELSON, BROCK C PAGEAU, JEAN-GABRIEL C KOMAROV, LEO | G | A I 1 1 1 1 1 1 1 1 1 1 1 1 1 1 1 1 1 1 | P + 1 - + 1 1 1 1 1 1 2 | 1 1 2 1 1 1 1 1 1 1 1 1 1 1 1 1 1 1 1 1 | 2 1 | 2 4 | 20:20 23:09 20:55 25:47 14:56 13:05 21:21 18:44 08:52 16:55 20:18 10:14 14:45 10:00 20:28 15:45 12:54 | 26 30 29 29 23 21 26 24 12 22 26 16 24 15 27 26 | AVG 00:46 00:45 00:43 00:53 00:38 00:37 00:49 00:46 00:46 00:46 00:46 00:36 00:40 00:45 00:40 | PP 00:33 00:00 00:00 00:00 00:00 00:00 00:33 00:00 00:00 00:00 00:00 00:00 00:33 00:00 00:33 00:00 00:33 | 00:48 03:32 03:59 02:49 00:00 00:00 03:28 00:00 00:52 05:04 00:00 00:00 00:00 03:22 01:21 | 18:59 19:37 16:56 22:58 14:56 13:05 17:20 18:44 08:52 16:03 15:14 09:41 14:45 10:00 16:33 13:51 09:08 | 3 3 2 1 3 4 1 4 2 1 | 2 1 1 2 1 2 3 1 1 2 1 2 1 1 2 1 1 2 1 1 | 2 1 2 1 1 1 | HT 1 1 5 4 2 1 3 1 3 2 1 1 | 1 1 | 1 1 | 2 2 1 1 5 | 2 9 | 4 6 6 | _ T |
| NEW YORK ISLANDERS D LEDDY, NICK D PELECH, ADAM D GREENE, ANDY D PULOCK, RYAN C EBERLE, JORDAN D DOBSON, NOAH C BAILEY, JOSH C BAILEY, JOSH C BARZAL, MATHEW L MARTIN, MATT L MARTIN, MATT L MARTIN, MATT L MARTIN, MATT R WAHLSTROM, OLIVER C LEE, ANDERS L DAL COLLE, MICHAEL C PAGEAU, JEAN-GABRIEL C KOMAROV, LEO C CIZIKAS, CASEY | G | A I 1 1 1 1 1 1 1 1 1 1 1 1 1 1 1 1 1 1 | P + 1 - + 1 1 1 1 1 1 2 | 1 1 2 1 1 1 1 1 1 1 1 1 1 1 1 1 1 1 1 1 | 2 1 | 2 4 | 20:20 23:09 20:55 25:47 14:56 13:05 21:21 18:44 08:52 16:55 20:18 10:14 14:45 10:00 20:28 15:45 | 26 30 29 29 23 21 26 24 12 22 26 16 24 15 27 | AVG 00:46 00:45 00:43 00:53 00:38 00:37 00:49 00:46 00:46 00:46 00:46 00:36 00:40 00:45 00:40 | PP 00:33 00:00 00: | 00:48 03:32 03:59 02:49 00:00 00:00 03:28 00:00 00:52 05:04 00:00 00:00 00:00 03:22 01:21 | 18:59 19:37 16:56 22:58 14:56 13:05 17:20 18:44 08:52 16:03 15:14 09:41 14:45 10:00 16:33 13:51 09:08 | 3 3 2 1 3 4 1 4 2 1 | 2 1 1 2 1 2 3 1 1 2 1 2 | 2 1 2 1 1 1 | HT 1 1 5 4 2 1 3 1 3 2 1 1 | 1 1 1 | 1 1 | 2 2 1 1 5 | FW 2 | FL 4 | |
| NEW YORK ISLANDERS D LEDDY, NICK D PELECH, ADAM D GREENE, ANDY D PULOCK, RYAN C EBERLE, JORDAN D DOBSON, NOAH C CBAILEY, JOSH C BARZAL, MATHEW L MARTIN, MATT S L BEAUVILLIER, ANTHONY D DMAYFIELD, SCOTT C RWAHLSTROM, OLIVER C LEE, ANDERS L DAL COLLE, MICHAEL C PAGEAU, JEAN-GABRIEL | G | A I 1 1 1 1 1 1 1 1 1 1 1 1 1 1 1 1 1 1 | P + 1 - + 1 1 1 1 1 1 2 | 1 1 2 1 1 1 1 1 1 1 1 1 1 1 1 1 1 1 1 1 | 2 1 | 2 4 | 20:20 23:09 20:55 25:47 14:56 13:05 21:21 18:44 08:52 16:55 20:18 10:14 14:45 10:00 20:28 15:45 12:54 | 26 30 29 29 23 21 26 24 12 22 26 16 24 15 27 26 | AVG 00:46 00:45 00:43 00:53 00:38 00:37 00:49 00:46 00:46 00:46 00:46 00:36 00:40 00:45 00:40 | PP 00:33 00:00 00:00 00:00 00:00 00:00 00:33 00:00 00:00 00:00 00:00 00:00 00:33 00:00 00:33 00:00 00:33 | 00:48 03:32 03:59 02:49 00:00 00:00 03:28 00:00 00:52 05:04 00:00 00:00 00:00 03:22 01:21 | 18:59 19:37 16:56 22:58 14:56 13:05 17:20 18:44 08:52 16:03 15:14 09:41 14:45 10:00 16:33 13:51 09:08 | 3 3 2 1 3 4 1 4 2 1 | 2 1 1 2 1 2 3 1 1 2 1 2 1 1 2 1 1 2 1 1 | 2 1 2 1 1 1 | HT 1 1 5 4 2 1 3 1 3 2 1 1 | 1 1 1 | 1 1 | 2 2 1 1 5 | 2 9 | 4 6 6 | |

G=Goals A=Assists P=Points +/-=Plus/Minus PN=Number of Penalties PIM=Penalty Minutes TOI=Time On Ice SHF=# of Shifts AVG=Ave Time/Shift S=Shots on Goal A/B=Attempts Blocked MS=Missed Shots HT=Hits Given GV=Giveaways TK=Takeaways BS=Blocked Shots FW=Faceoffs Won FL=Faceoffs Lost F%=Faceoff Win Percentage PP=Power Play SH=Short Handed EV=Even Strength OT=Overtime TOT=Total

VISITOR HOME





Game Summary

Sunday, February 28, 2021 Attendance at Nassau Veterans **Memorial Coliseum** Start 5:07 EST; End 7:28 EST Game 0341 Final





PITTSBURGH PENGUINS Game 20 Away Game 12

NEW YORK ISLANDERS Game 21 Home Game 9

| | SCORING SUMMARY | | | | | | | | | | | | |
|-------|--|--|--|--|--|--|--|--|--|--|--|--|--|
| G Per | G Per Time Str Team Goal Scorer Assist Assist PIT on Ice NYI on Ice | | | | | | | | | | | | |
| 1 1 | 1 19:20 PP NYI 26 O.WAHLSTROM(3) 2 N.LEDDY(13) 12 J.BAILEY(9) 1, 12, 53, 58, 73 2, 12, 26, 29, 30, 44 | | | | | | | | | | | | |
| 2 2 | 2 2 14:56 PP NYI 44 J.PAGEAU(9) 12 J.BAILEY(10) 26 O.WAHLSTROM(4) 1, 4, 17, 58, 87 2, 12, 26, 29, 30, 44 | | | | | | | | | | | | |

PITTSBURGH PENGUINS

NEW YORK ISLANDERS

PENALTY SUMMARY

| #P | er Time Player | PIM Penalty | # | Per | Time | Player | PIM Penalty |
|-----|---|------------------------------|---|-----|--------|-------------------------|------------------|
| 1 | 1 18:13 28 M.PETTERSSON | 2 Hooking | 1 | 2 | 16:36 | 18 A.BEAUVILLIER | 2 Cross checking |
| 2 | 2 2:20 71 E.MALKIN | 2 Slashing | 2 | 3 | 1:20 | 7 J.EBERLE | 2 Holding |
| 3 | 2 13:52 59 J.GUENTZEL | 2 Tripping | | | | | _ |
| 4 : | 8 8:03 19 J.MCCANN | 2 Interference on goalkeeper | | | | | |
| 5 | 3 15:23 17 B.RUST | 2 Interference | | | | | |
| | TOT (PN-PIM) 5-10 | | | | | TOT (PN-P | IM) 2-4 |
| | Power Plays (Goals-Opp./PPTime) 0-2/04:00 | | | | ower F | Plays (Goals-Opp./PPTin | ne) 2-5/08:11 |

BY PERIOD

| Per | Goals | Shots | PN | PIM | Per | Goals | Shots | PN | PIM |
|-----|-------|-------|----|-----|-----|-------|-------|----|-----|
| 1 | 0 | 2 | 1 | 2 | 1 | 1 | 9 | 0 | 0 |
| 2 | 0 | 8 | 2 | 4 | 2 | 1 | 16 | 1 | 2 |
| 3 | 0 | 10 | 2 | 4 | 3 | 0 | 5 | 1 | 2 |
| TOT | 0 | 20 | 5 | 10 | TOT | 2 | 30 | 2 | 4 |

POWER PLAYS (Goals-Occurrences / Time)

| 5v4 | 5v3 | 4v3 | 5v4 | 5v3 | 4v3 | |
|-----------|-----|-----|-----------|-----|-----|--|
| 0-2/04:00 | | | 2-5/08:11 | | | |

EVEN STRENGTH (Goals-Occurrences / Time)

| 5v5 | 4v4 | 3v3 | TOT | 5v5 | 4v4 | 3v3 | TOT |
|-----------|-----|-----|-----------|-----------|-----|-----|-----------|
| 0-8/47:49 | | | 0-8/47:49 | 0-8/47:49 | | | 0-8/47:49 |

GOALTENDER SUMMARY

| PITTSBURGH PENGUINS | | T | OI | | GOALS-SHOTS AGAINST | | | | |
|------------------------|-------|-------|-------|-------|---------------------|------|-----|------|--|
| PITTSBURGH PENGUINS | EV | PP | SH | TOT | 1 | 2 | 3 | TOT | |
| 1 G DESMITH, CASEY (L) | 46:13 | 04:00 | 08:11 | 58:24 | 1-9 | 1-16 | 0-5 | 2-30 | |
| 35 G JARRY, TRISTAN | | | | | | | | | |
| EMPTY NET | 01:36 | 00:00 | 00:00 | 01:36 | | | | | |
| TEAM TOTALS | 47:49 | 04:00 | 08:11 | 60:00 | 1-9 | 1-16 | 0-5 | 2-30 | |

| NEW YORK ISLANDERS | | Т | OI | | GOALS-SHOTS AGAINST | | | | | |
|------------------------|---------|-------|-------|-------|---------------------|-----|------|------|--|--|
| NEW TORK ISLANDERS | EV | PP | SH | TOT | 1 | 2 | 3 | TOT | | |
| 30 G SOROKIN, ILYA (W) | 47:49 | 08:11 | 04:00 | 60:00 | 0-2 | 0-8 | 0-10 | 0-20 | | |
| 40 G VARLAMOV, SEMYON | | | | | | | | | | |
| TEAM TOTALS | 3 47:49 | 08:11 | 04:00 | 60:00 | 0-2 | 0-8 | 0-10 | 0-20 | | |

OFFICIALS 3 STARS By:ISLANDERS MEDIA

Referee Linesman G 30 I.SOROKIN R 26 O.WAHLSTROM C 12 J.BAILEY NYI 1. #29 Ian Walsh #95 Jonny Murray 2. NYI #28 Chris Lee #84 Tony Sericolo NYI Standby Standby

[©] Copyright 2021, National Hockey League 2021-02-28-19.36.50

VISITOR

Event Summary







Sunday, February 28, 2021 Attendance at Nassau Veterans Memorial Coliseum Start 5:07 EST; End 7:28 EST Game 0341 Final



HOME



PITTSBURGH PENGUINS Game 20 Away Game 12

NEW YORK ISLANDERS Game 21 Home Game 9

SHOTS SUMMARY (Goals-Shots On Goal)

| E, | ٧ | | PP | | SH | | TO | T |
|------|-----|-----|-----|-----|-----|-----|-----|-----|
| 0- | 13 | | 0-6 | | 0-1 | | 0-2 | 0 |
| 5v5 | 5v4 | 5v3 | 4v5 | 4v4 | 4v3 | 3v5 | 3v4 | 3v3 |
| 0-13 | 0-6 | | 0-1 | | | | | |

| E | ٧ | | PP | | SH | | TO | Т |
|------|-----|-----|-----|-----|-----|-----|-----|-----|
| 0- | 22 | | 2-7 | | 0-1 | | 2-3 | 0 |
| 5v5 | 5v4 | 5v3 | 4v5 | 4v4 | 4v3 | 3v5 | 3v4 | 3v3 |
| 0-22 | 2-7 | | 0-1 | | | | | |

FACE-OFF SUMMARY (Face-offs Won-Face-offs Total / Percentage)

| EV | PP | SH | TOT | EV | PP | SH | TOT |
|-----------|---------|--------|-----------|-----------|----------|---------|-----------|
| 22-42/52% | 2-4/50% | 0-8/0% | 24-54/44% | 20-42/48% | 8-8/100% | 2-4/50% | 30-54/56% |

| | | | | | | TEA | M SUI | MMARY | <u> </u> | | | | | | | | | | | | |
|---|---|---------------------|----------|-------|-------|--|--|--|--|--|---|--|-----------------|-------|--|-----------|-----------|-------------|------------|-------------|----------------------------|
| PITTSBURGH PENGUINS | G | ΙΔ | ٠, | /- PN | PIM | | | _ | OI | | | s | A/B | MS | нт | GV | lτκ | BS | FW | FI | F% |
| | Ŭ | Α. | 1 | 1 | | TOT | SHF | | PP | SH | EV | Ľ | | | | ٠. | | 00 | . ** | | . 70 |
| 4 D CECI, CODY | _ | | | | | 15:49 | 20 | | 00:00 | | 12:05 | | 1 | | 2 | | | | | | |
| 5 D MATHESON, MIKE | | Ш | 4 | | | 18:53 | 21 | | 00:38 | 00:00 | 18:15 | | 2 | 1 | 1 | 1 | 1 | 2 | | | |
| 6 D MARINO, JOHN | ↓_ | Ш | | | | 22:04 | 27 | | 01:26 | 04:12 | 16:26 | 1 | | | | | | 2 | | | |
| 7 C SCEVIOUR, COLTON | | Ш | 4 | | | 09:20 | 15 | 00:37 | 00:00 | | 05:54 | | | | | | | 1 | 0 | 1 | 0 |
| 12 C ASTON-REESE, ZACH | | Ш | 4 | | | 13:19 | 18 | 00:44 | | | 10:46 | | | 1 | 1 | | | | | | |
| 13 L TANEV, BRANDON | | | | | | 17:50 | 23 | 00:46 | | 04:37 | 13:13 | | | | 4 | | 1 | 2 | | | |
| 17 R RUST, BRYAN | - | Ш | _ | 1 | 2 | 20:13 | 23 | | 02:25 | 00:22 | 17:26 | 3 | 1 | 2 | 4 | 1 | | 1 | | | |
| 18 C LAFFERTY, SAM | - | Ш | _ | | | 06:03 | 11 | | 00:00 | | 05:34 | | 1 | _ | 2 | | 1 | 1 | 1 | 2 | |
| 19 C MCCANN, JARED | - | Ш | _ | 1 | 2 | 13:43 | 22 | | 00:38 | | 13:05 | <u> </u> | 1 | 2 | | | | | 0 | 2 | 0 |
| 28 D PETTERSSON, MARCUS | - | Ш | _ | 1 | 2 | 23:08 | 23 | | 00:00 | | 19:18 | | | 3 | | 2 | | 1 | | | |
| 42 R KAPANEN, KASPERI | | | | | | 14:39 | 20 | | 01:35 | | 12:33 | 1 | | | 2 | | | | | | |
| 53 C BLUEGER, TEDDY | 1 | $\sqcup \downarrow$ | | | | 14:55 | 22 | | 00:00 | | 11:09 | _ | | | 2 | | _ | | 3 | 7 | 30 |
| 57 C ANGELLO, ANTHONY | | Ш | 4 | | | 06:57 | 11 | 00:37 | 00:38 | 00:00 | 06:19 | 1 | | | 1 | | 1 | | | | |
| 58 D LETANG, KRIS | - | Ш | _ | | | 22:02 | 22 | | 02:34 | 02:00 | 17:28 | | | | 1 | | | 1 | | | |
| 59 C GUENTZEL, JAKE | | Ш | 4 | 1 | 2 | 22:06 | 23 | 00:57 | 03:22 | 80:00 | 18:36 | 1 | 2 | | 2 | | | | 0 | 1 | 0 |
| 71 C MALKIN, EVGENI | | | | 1 | 2 | 18:07 | 24 | | 03:22 | 00:00 | 14:45 | 1 | 2 | | | 1 | | | 6 | 6 | 50 |
| 73 D JOSEPH, PIERRE-OLIVIER | | Ш | 4 | | | 12:51 | 16 | | 00:00 | 02:36 | 10:15 | | | 1 | | | | | | | |
| 87 C CROSBY, SIDNEY | | Ш | 4 | | | 21:26 | 24 | 00:53 | 03:22 | 00:30 | 17:34 | 3 | | 1 | 2 | 2 | | | 14 | 11 | 56 |
| 1 G DESMITH, CASEY | - | Ш | _ | | | | | | | | | | | | | | | | | | |
| 35 GJARRY, TRISTAN | | Ш | 1 | | | | | | | | | | | | | | | | | | |
| TEAM TOTALS | TEAM TOTALS 0 0 0 0 5 10 20 10 11 24 7 4 11 24 30 4 | | | | | | | | | | 44 | | | | | | | | | | |
| | | | | | | | | | | | | | | | | | | | | | |
| | T | П | 1 | 1 | 1 | l | | 7 | OI. | | | l | | | | | 1 | 1 | | | I |
| NEW YORK ISLANDERS | G | A | + | /- PN | PIM | TOT | SHF | | OI | SH | FV | s | A/B | MS | нт | GV | тк | BS | FW | FL | F% |
| | G | | | /- PN | PIM | TOT 21:22 | SHF 23 | AVG | PP | SH 00:00 | EV | s | | MS | | | тк | | FW | FL | F% |
| 2 D LEDDY, NICK | G | A I | | /- PN | PIM | 21:22 | 23 | AVG 00:55 | PP 03:27 | 00:00 | 17:55 | | 1 | | 2 | GV | тк | BS | FW | FL | F% |
| 2 D LEDDY, NICK 3 D PELECH, ADAM | G | | | /- PN | PIM | 21:22 21:54 | 23 26 | AVG 00:55 00:50 | PP 03:27 01:07 | 00:00 01:17 | 17:55 19:30 | | | 3 | | | TK | 1 | FW | FL | F% |
| 2 D LEDDY, NICK 3 D PELECH, ADAM 4 D GREENE, ANDY | G | | | /- PN | PIM | 21:22 21:54 15:08 | 23 26 23 | AVG 00:55 00:50 00:39 | PP 03:27 01:07 00:00 | 00:00 01:17 02:43 | 17:55 19:30 12:25 | | 1 | | 2 | | TK | 1 | FW | FL | F% |
| 2 D LEDDY, NICK 3 D PELECH, ADAM 4 D GREENE, ANDY 6 D PULOCK, RYAN | G | | | | | 21:22 21:54 15:08 22:49 | 23 26 23 27 | AVG 00:55 00:50 00:39 00:50 | PP 03:27 01:07 00:00 02:30 | 00:00 01:17 02:43 01:59 | 17:55 19:30 12:25 18:20 | 3 | 1 | 3 | 2 | | | 1 | FW | FL | F% |
| 2 D LEDDY, NICK 3 D PELECH, ADAM 4 D GREENE, ANDY 6 D PULOCK, RYAN 7 C EBERLE, JORDAN | G | | | /- PN | PIM 2 | 21:22 21:54 15:08 22:49 16:05 | 23 26 23 27 19 | AVG 00:55 00:50 00:39 00:50 00:50 | PP 03:27 01:07 00:00 02:30 04:39 | 00:00 01:17 02:43 01:59 00:00 | 17:55 19:30 12:25 18:20 11:26 | 3 | 1 1 2 | 3 | 1 3 | | TK | 1 1 2 | FW | FL | F% |
| 2 D LEDDY, NICK 3 D PELECH, ADAM 4 D GREENE, ANDY 6 D PULOCK, RYAN 7 C EBERLE, JORDAN 8 D DOBSON, NOAH | G | 1 | 1 | | | 21:22 21:54 15:08 22:49 16:05 14:16 | 23 26 23 27 19 20 | 00:55 00:50 00:39 00:50 00:50 00:42 | PP 03:27 01:07 00:00 02:30 04:39 02:51 | 00:00 01:17 02:43 01:59 00:00 00:00 | 17:55 19:30 12:25 18:20 11:26 11:25 | 3 2 3 | 1 | 3 | 2 1 3 | 2 | | 1 2 1 | FW | FL | F% |
| 2 DLEDDY, NICK 3 D PELECH, ADAM 4 D GREENE, ANDY 6 D PULOCK, RYAN 7 C EBERLE, JORDAN 8 D DOBSON, NOAH 12 C BAILEY, JOSH | G | | 1 | | | 21:22 21:54 15:08 22:49 16:05 14:16 21:09 | 23 26 23 27 19 20 27 | AVG 00:55 00:50 00:39 00:50 00:50 00:42 00:47 | PP 03:27 01:07 00:00 02:30 04:39 02:51 03:27 | 00:00 01:17 02:43 01:59 00:00 00:00 01:59 | 17:55 19:30 12:25 18:20 11:26 11:25 15:43 | 3 2 3 2 | 1 1 2 | 3 | 1 3 | 2 | | 1 1 2 | | | |
| 2 DLEDDY, NICK 3 DPELECH, ADAM 4 DGREENE, ANDY 6 DPULOCK, RYAN 7 CEBERLE, JORDAN 8 DDOBSON, NOAH 12 CBAILEY, JOSH 13 CBARZAL, MATHEW | G | 1 | 1 | | | 21:22 21:54 15:08 22:49 16:05 14:16 21:09 19:29 | 23 26 23 27 19 20 27 19 | AVG 00:55 00:50 00:39 00:50 00:50 00:42 00:47 01:01 | PP 03:27 01:07 00:00 02:30 04:39 02:51 03:27 04:39 | 00:00 01:17 02:43 01:59 00:00 00:00 01:59 00:00 | 17:55 19:30 12:25 18:20 11:26 11:25 15:43 14:50 | 3 2 2 2 | 1 1 2 | 3 | 3 | 2 | | 1 2 1 | FW | FL 2 | |
| 2 D LEDDY, NICK 3 D PELECH, ADAM 4 D GREENE, ANDY 6 D PULOCK, RYAN 7 C EBERLE, JORDAN 8 D DOBSON, NOAH 12 C BAILEY, JOSH 13 C BARZAL, MATHEW 17 L MARTIN, MATT | G | 1 | 1 | | 2 | 21:22 21:54 15:08 22:49 16:05 14:16 21:09 19:29 07:12 | 23 26 23 27 19 20 27 19 | AVG 00:55 00:50 00:39 00:50 00:42 00:47 01:01 00:43 | PP 03:27 01:07 00:00 02:30 04:39 02:51 03:27 04:39 00:00 | 00:00 01:17 02:43 01:59 00:00 00:00 01:59 00:00 00:00 | 17:55 19:30 12:25 18:20 11:26 11:25 15:43 14:50 07:12 | 3 2 3 2 2 1 | 1 1 2 | 3 1 | 2 1 3 1 1 3 | 2 | | 1 2 1 | | | |
| 2 D LEDDY, NICK 3 D PELECH, ADAM 4 D GREENE, ANDY 6 D PULOCK, RYAN 7 C EBERLE, JORDAN 8 D DOBSON, NOAH 12 C BAILEY, JOSH 13 C BARZAL, MATHEW 17 L MARTIN, MATT 18 L BEAUVILLIER, ANTHONY | G | 1 | 1 | 1 | | 21:22 21:54 15:08 22:49 16:05 14:16 21:09 19:29 07:12 20:11 | 23 26 23 27 19 20 27 19 10 24 | AVG 00:55 00:50 00:39 00:50 00:50 00:42 00:47 01:01 00:43 00:50 | PP 03:27 01:07 00:00 02:30 04:39 02:51 03:27 04:39 00:00 03:51 | 00:00 01:17 02:43 01:59 00:00 00:00 01:59 00:00 00:00 00:57 | 17:55 19:30 12:25 18:20 11:26 11:25 15:43 14:50 07:12 15:23 | 3 2 3 2 2 1 | 1 2 1 | 3 | 2 1 3 1 1 3 1 | 2 | 1 | 1 2 1 1 | | | |
| 2 D LEDDY, NICK 3 D PELECH, ADAM 4 D GREENE, ANDY 6 D PULOCK, RYAN 7 C EBERLE, JORDAN 8 D DOBSON, NOAH 12 C BAILEY, JOSH 13 C BARZAL, MATHEW 17 L MARTIN, MATT 18 L BEAUVILLIER, ANTHONY 24 D MAYFIELD, SCOTT | | 2 2 | 2 | 1 | 2 | 21:22 21:54 15:08 22:49 16:05 14:16 21:09 19:29 07:12 20:11 18:02 | 23 26 23 27 19 20 27 19 10 24 22 | AVG 00:55 00:50 00:39 00:50 00:50 00:42 00:47 01:01 00:43 00:50 00:49 | PP 03:27 01:07 00:00 02:30 04:39 02:51 03:27 04:39 00:00 03:51 00:05 | 00:00 01:17 02:43 01:59 00:00 00:00 01:59 00:00 00:00 00:57 02:01 | 17:55 19:30 12:25 18:20 11:26 11:25 15:43 14:50 07:12 15:23 15:56 | 3 2 3 2 2 1 2 | 1 2 1 | 3 1 | 2 1 3 1 1 3 1 5 | 2 | 1 | 1 2 1 1 1 2 | | | |
| 2 D LEDDY, NICK 3 D PELECH, ADAM 4 D GREENE, ANDY 6 D PULOCK, RYAN 7 C EBERLE, JORDAN 8 D DOBSON, NOAH 12 C BAILEY, JOSH 13 C BARZAL, MATHEW 17 L MARTIN, MATT 18 L BEAUVILLIER, ANTHONY 24 D MAYFIELD, SCOTT 26 R WAHLSTROM, OLIVER | | 1 | 2 | 1 | 2 | 21:22 21:54 15:08 22:49 16:05 14:16 21:09 19:29 07:12 20:11 18:02 09:53 | 23 26 23 27 19 20 27 19 10 24 22 | AVG 00:55 00:50 00:39 00:50 00:50 00:42 00:47 01:01 00:43 00:50 00:49 | PP 03:27 01:07 00:00 02:30 04:39 02:51 03:27 04:39 00:00 03:51 00:05 02:25 | 00:00 01:17 02:43 01:59 00:00 00:00 01:59 00:00 00:00 00:57 02:01 | 17:55 19:30 12:25 18:20 11:26 11:25 15:43 14:50 07:12 15:23 15:56 07:28 | 3 2 3 2 2 1 2 1 2 | 1 2 1 | 3 1 | 2 1 3 1 1 5 1 | 2 | 1 | 1 2 1 1 | 3 | 2 | 60 |
| 2 D LEDDY, NICK 3 D PELECH, ADAM 4 D GREENE, ANDY 6 D PULOCK, RYAN 7 C EBERLE, JORDAN 8 D DOBSON, NOAH 12 C BAILEY, JOSH 13 C BARZAL, MATHEW 17 L MARTIN, MATT 18 L BEAUVILLIER, ANTHONY 24 D MAYFIELD, SCOTT 26 R WAHLSTROM, OLIVER 27 C LEE, ANDERS | | 2 2 | 2 | 1 | 2 | 21:22 21:54 15:08 22:49 16:05 14:16 21:09 19:29 07:12 20:11 18:02 | 23 26 23 27 19 20 27 19 10 24 22 16 21 | AVG 00:55 00:50 00:39 00:50 00:50 00:42 00:47 01:01 00:43 00:50 00:49 00:37 | PP 03:27 01:07 00:00 02:30 04:39 02:51 03:27 04:39 00:00 03:51 00:05 02:25 04:39 | 00:00 01:17 02:43 01:59 00:00 00:00 01:59 00:00 00:57 02:01 00:00 00:00 | 17:55 19:30 12:25 18:20 11:26 11:25 15:43 14:50 07:12 15:23 15:56 07:28 14:24 | 3 2 3 2 2 1 2 1 2 | 1 2 1 | 3 1 | 2 1 3 1 1 3 1 5 | 2 | 1 | 1 2 1 1 1 2 | | | |
| 2 D LEDDY, NICK 3 D PELECH, ADAM 4 D GREENE, ANDY 6 D PULOCK, RYAN 7 C EBERLE, JORDAN 8 D DOBSON, NOAH 12 C BAILEY, JOSH 13 C BARZAL, MATHEW 17 L MARTIN, MATT 18 L BEAUVILLIER, ANTHONY 24 D MAYFIELD, SCOTT 26 R WAHLSTROM, OLIVER 27 C LEE, ANDERS 28 L DAL COLLE, MICHAEL | | 2 2 | 2 | 1 | 2 | 21:22 21:54 15:08 22:49 16:05 14:16 21:09 07:12 20:11 18:02 09:53 19:03 07:28 | 23 26 23 27 19 20 27 19 10 24 22 16 21 | AVG 00:55 00:50 00:39 00:50 00:50 00:42 00:47 01:01 00:43 00:50 00:49 00:37 00:54 | PP 03:27 01:07 00:00 02:30 04:39 02:51 03:27 04:39 00:00 03:51 00:05 02:25 04:39 00:00 | 00:00 01:17 02:43 01:59 00:00 01:59 00:00 00:00 00:57 02:01 00:00 00:00 00:00 | 17:55 19:30 12:25 18:20 11:26 11:25 15:43 14:50 07:12 15:23 15:56 07:28 14:24 07:28 | 3 2 3 2 2 1 2 1 2 2 | 1 1 2 1 1 1 | 1 | 2 1 3 1 1 5 1 3 | 2 | 1 | 1 2 1 1 1 2 | 3 | 2 | 60 |
| 2 DLEDDY, NICK 3 D PELECH, ADAM 4 D GREENE, ANDY 6 DPULOCK, RYAN 7 CEBERLE, JORDAN 8 D DOBSON, NOAH 12 C BAILEY, JOSH 13 C BARZAL, MATHEW 17 L MARTIN, MATT 18 L BEAUVILLIER, ANTHONY 24 D MAYFIELD, SCOTT 26 R WAHLSTROM, OLIVER 27 C LEE, ANDERS 28 L DAL COLLE, MICHAEL 29 C NELSON, BROCK | 1 | 2 2 1 | 2 | 1 | 2 | 21:22 21:54 15:08 22:49 16:05 14:16 21:09 19:29 07:12 20:11 18:02 09:53 19:03 07:28 18:32 | 23 26 23 27 19 20 27 19 10 24 22 16 21 12 | AVG 00:55 00:50 00:39 00:50 00:50 00:42 00:47 01:01 00:43 00:50 00:49 00:37 00:54 00:37 | PP 03:27 01:07 00:00 02:30 04:39 02:51 03:27 04:39 00:00 03:51 00:05 02:25 04:39 00:00 03:38 | 00:00 01:17 02:43 01:59 00:00 01:59 00:00 00:00 00:57 02:01 00:00 00:00 00:00 00:00 | 17:55 19:30 12:25 18:20 11:26 11:25 15:43 14:50 07:12 15:23 15:56 07:28 14:24 07:28 13:52 | 3 2 3 2 2 1 2 1 2 2 | 1 2 1 | 1 | 3 1 1 5 1 3 3 3 | 2 | 1 | 1 2 1 1 1 2 | 3 | 2 | 60 |
| 2 DLEDDY, NICK 3 D PELECH, ADAM 4 D GREENE, ANDY 6 D PULOCK, RYAN 7 CEBERLE, JORDAN 8 D DOBSON, NOAH 12 C BAILEY, JOSH 13 C BARZAL, MATHEW 17 L MARTIN, MATT 18 L BEAUVILLIER, ANTHONY 24 D MAYFIELD, SCOTT 26 R WAHLSTROM, OLIVER 27 C LEE, ANDERS 28 L DAL COLLE, MICHAEL 29 C NELSON, BROCK 44 C PAGEAU, JEAN-GABRIEL | | 2 2 1 | 2 | 1 | 2 | 21:22 21:54 15:08 22:49 16:05 14:16 21:09 19:29 07:12 20:11 18:02 09:53 19:03 07:28 18:32 19:58 | 23 26 23 27 19 20 27 19 10 24 22 16 21 12 27 | AVG 00:55 00:50 00:39 00:50 00:50 00:42 00:47 01:01 00:43 00:50 00:49 00:37 00:54 00:37 00:41 00:46 | PP 03:27 01:07 00:00 02:30 04:39 02:51 03:27 04:39 00:00 03:51 00:05 04:39 00:00 03:38 03:27 | 00:00 01:17 02:43 01:59 00:00 01:59 00:00 00:00 00:57 02:01 00:00 00:00 00:00 00:00 00:00 | 17:55 19:30 12:25 18:20 11:26 11:25 15:43 14:50 07:12 15:23 15:53 14:24 07:28 13:52 15:45 | 3 2 3 2 1 2 1 2 2 4 2 | 1 1 2 1 1 1 | 1 | 3 1 1 5 1 3 3 3 | 2 | 1 | 1 2 1 1 1 2 | 3 3 11 | 2 | 60 |
| 2 DLEDDY, NICK 3 D PELECH, ADAM 4 D GREENE, ANDY 6 D PULOCK, RYAN 7 CEBERLE, JORDAN 8 D DOBSON, NOAH 12 C BAILEY, JOSH 13 C BARZAL, MATHEW 17 L MARTIN, MATT 18 L BEAUVILLIER, ANTHONY 24 D MAYFIELD, SCOTT 26 R WAHLSTROM, OLIVER 27 C LEE, ANDERS 28 L DAL COLLE, MICHAEL 29 C NELSON, BROCK 44 C PAGEAU, JEAN-GABRIEL 47 C KOMAROV, LEO | 1 | 2 2 1 | 2 | 1 | 2 | 21:22 21:54 15:08 22:49 16:05 14:16 21:09 07:12 20:11 18:02 09:53 19:03 07:28 18:32 19:58 | 23 26 23 27 19 20 27 19 10 24 22 16 21 12 27 26 | AVG 00:55 00:50 00:39 00:50 00:50 00:42 00:47 01:01 00:43 00:50 00:49 00:37 00:54 00:37 00:41 00:46 00:36 | PP 03:27 01:07 00:00 02:30 04:39 02:51 03:27 04:39 00:00 03:51 00:05 04:39 00:00 03:38 03:27 00:05 | 00:00 01:17 02:43 01:59 00:00 01:59 00:00 00:00 00:57 02:01 00:00 00:00 00:00 00:00 00:00 00:00 | 17:55 19:30 12:25 18:20 11:26 11:25 15:43 14:50 07:12 15:23 15:56 07:28 13:52 15:45 08:48 | 3 2 3 2 1 2 1 2 2 4 2 2 | 1 1 2 2 1 1 1 1 | 1 | 3 1 1 1 5 1 3 3 3 2 | 2 1 | 1 | 1 2 1 1 1 2 | 3 3 11 6 | 2 1 10 7 | 60 75 52 46 |
| 2 DLEDDY, NICK 3 D PELECH, ADAM 4 D GREENE, ANDY 6 D PULOCK, RYAN 7 CEBERLE, JORDAN 8 D DOBSON, NOAH 12 C BAILEY, JOSH 13 C BARZAL, MATHEW 17 L MARTIN, MATT 18 L BEAUVILLIER, ANTHONY 24 D MAYFIELD, SCOTT 26 R WAHLSTROM, OLIVER 27 C LEE, ANDERS 28 L DAL COLLE, MICHAEL 29 C NELSON, BROCK 44 C PAGEAU, JEAN-GABRIEL 47 C KOMAROV, LEO 53 C CIZIKAS, CASEY | 1 | 2 2 1 | 2 | 1 | 2 | 21:22 21:54 15:08 22:49 16:05 14:16 21:09 19:29 07:12 20:11 18:02 09:53 19:03 07:28 18:32 19:58 | 23 26 23 27 19 20 27 19 10 24 22 16 21 12 27 | AVG 00:55 00:50 00:39 00:50 00:50 00:42 00:47 01:01 00:43 00:50 00:49 00:37 00:54 00:37 00:41 00:46 00:36 | PP 03:27 01:07 00:00 02:30 04:39 02:51 03:27 04:39 00:00 03:51 00:05 04:39 00:00 03:38 03:27 | 00:00 01:17 02:43 01:59 00:00 01:59 00:00 00:00 00:57 02:01 00:00 00:00 00:00 00:00 00:00 00:00 | 17:55 19:30 12:25 18:20 11:26 11:25 15:43 14:50 07:12 15:23 15:53 14:24 07:28 13:52 15:45 | 3 2 3 2 1 2 1 2 2 4 2 2 | 1 1 2 1 1 1 | 1 | 3 1 1 5 1 3 3 3 | 2 | 1 | 1 2 1 1 1 2 | 3 3 11 | 2 | 60 |
| 2 DLEDDY, NICK 3 D PELECH, ADAM 4 D GREENE, ANDY 6 D PULOCK, RYAN 7 CEBERLE, JORDAN 8 D DOBSON, NOAH 12 C BAILEY, JOSH 13 C BARZAL, MATHEW 17 L MARTIN, MATT 18 L BEAUVILLIER, ANTHONY 24 D MAYFIELD, SCOTT 26 R WAHLSTROM, OLIVER 27 C LEE, ANDERS 28 L DAL COLLE, MICHAEL 29 C NELSON, BROCK 44 C PAGEAU, JEAN-GABRIEL 47 C KOMAROV, LEO 53 C CIZIKAS, CASEY 30 G SOROKIN, ILYA | 1 | 2 2 1 | 2 | 1 | 2 | 21:22 21:54 15:08 22:49 16:05 14:16 21:09 07:12 20:11 18:02 09:53 19:03 07:28 18:32 19:58 | 23 26 23 27 19 20 27 19 10 24 22 16 21 12 27 26 | AVG 00:55 00:50 00:39 00:50 00:50 00:42 00:47 01:01 00:43 00:50 00:49 00:37 00:54 00:37 00:41 00:46 00:36 | PP 03:27 01:07 00:00 02:30 04:39 02:51 03:27 04:39 00:00 03:51 00:05 04:39 00:00 03:38 03:27 00:05 | 00:00 01:17 02:43 01:59 00:00 01:59 00:00 00:00 00:57 02:01 00:00 00:00 00:00 00:00 00:00 00:00 | 17:55 19:30 12:25 18:20 11:26 11:25 15:43 14:50 07:12 15:23 15:56 07:28 13:52 15:45 08:48 | 3 2 3 2 1 2 1 2 2 4 2 2 | 1 1 2 2 1 1 1 1 | 1 | 3 1 1 1 5 1 3 3 3 2 | 2 1 | 1 | 1 2 1 1 1 2 | 3 3 11 6 | 2 1 10 7 | 60 75 52 46 |
| 2 DLEDDY, NICK 3 D PELECH, ADAM 4 D GREENE, ANDY 6 D PULOCK, RYAN 7 CEBERLE, JORDAN 8 D DOBSON, NOAH 12 C BAILEY, JOSH 13 C BARZAL, MATHEW 17 L MARTIN, MATT 18 L BEAUVILLIER, ANTHONY 24 D MAYFIELD, SCOTT 26 R WAHLSTROM, OLIVER 27 C LEE, ANDERS 28 L DAL COLLE, MICHAEL 29 C NELSON, BROCK 44 C PAGEAU, JEAN-GABRIEL 47 C KOMAROV, LEO 53 C CIZIKAS, CASEY | 1 | 2 2 | 2 | 1 | 2 | 21:22 21:54 15:08 22:49 16:05 14:16 21:09 07:12 20:11 18:02 09:53 19:03 07:28 18:32 19:58 | 23 26 23 27 19 20 27 19 10 24 22 16 21 12 27 26 | AVG 00:55 00:50 00:39 00:50 00:50 00:42 00:47 01:01 00:43 00:50 00:49 00:37 00:54 00:37 00:41 00:46 00:36 | PP 03:27 01:07 00:00 02:30 04:39 02:51 03:27 04:39 00:00 03:51 00:05 04:39 00:00 03:38 03:27 00:05 | 00:00 01:17 02:43 01:59 00:00 01:59 00:00 00:00 00:57 02:01 00:00 00:00 00:00 00:00 00:00 00:00 | 17:55 19:30 12:25 18:20 11:26 11:25 15:43 14:50 07:12 15:23 15:56 07:28 13:52 15:45 08:48 | 3 2 3 2 1 2 1 2 2 4 2 2 | 1 1 2 1 1 1 | 1 1 3 | 3 1 1 1 5 1 3 3 3 2 | 2 1 1 1 | 1 | 1 2 1 1 1 2 | 3 3 11 6 7 | 1 10 7 4 | 60 75 52 46 64 |

VISITOR



3



Game Summary

Saturday, March 27, 2021 Attendance 2,800 at PPG Paints Arena Start 7:08 EDT; End 9:31 EDT Game 0561 Final



6

HOME



NEW YORK ISLANDERS Game 35 Away Game 19

PITTSBURGH PENGUINS Game 35 Home Game 19

| | SCORING SUMMARY | | | | | | | | | | | |
|---|-----------------|---------|-------|------|---------------------|-------------------|-------------------|-----------------------|------------------------|--|--|--|
| G | Per | Time | Str | Team | Goal Scorer | Assist | Assist | NYI on Ice | PIT on Ice | | | |
| 1 | 1 | 5:48 | EV | PIT | 11 F.GAUDREAU(1) | 18 S.LAFFERTY(4) | 7 C.SCEVIOUR(2) | 2, 13, 15, 17, 30, 34 | 4, 7, 11, 18, 28, 35 | | | |
| 2 | 1 | 10:07 | EV | PIT | 9 E.RODRIGUES(4) | 19 J.MCCANN(7) | 4 C.CECI(5) | 2, 6, 7, 13, 18, 30 | 5, 9, 12, 19, 35, 58 | | | |
| 3 | 2 | 4:26 | PP | PIT | 87 S.CROSBY(14) | 59 J.GUENTZEL(19) | 58 K.LETANG(20) | 3, 15, 24, 30, 53 | 17, 19, 35, 58, 59, 87 | | | |
| 4 | 2 | 6:18 | PP | PIT | 17 B.RUST(12) | 87 S.CROSBY(25) | 19 J.MCCANN(8) | 3, 6, 30, 44, 47 | 17, 19, 35, 58, 59, 87 | | | |
| 5 | 2 | 8:21 | EV | PIT | 17 B.RUST(13) | 58 K.LETANG(21) | 59 J.GUENTZEL(20) | 3, 6, 12, 20, 29, 40 | 8, 17, 35, 58, 59, 87 | | | |
| 6 | 2 | 10:47 | EV | NYI | 13 M.BARZAL(10) | 24 S.MAYFIELD(8) | | 7, 13, 24, 34, 40, 47 | 5, 17, 35, 58, 59, 87 | | | |
| 7 | 3 | 5:23 | EV | NYI | 18 A.BEAUVILLIER(6) | 13 M.BARZAL(17) | 2 N.LEDDY(23) | 7, 13, 18, 24, 34, 40 | 6, 7, 11, 18, 28, 35 | | | |
| 8 | 3 | 17:33 | EV | NYI | 7 J.EBERLE(11) | 29 B.NELSON(8) | 12 J.BAILEY(15) | 6, 7, 12, 13, 29 | 4, 8, 11, 12, 35 | | | |
| 9 | 3 | 19:18 I | EV-EN | PIT | 17 B.RUST(14) | unassisted | | 6, 7, 12, 13, 26, 29 | 8, 11, 12, 17, 35, 58 | | | |

NEW YORK ISLANDERS

PITTSBURGH PENGUINS

PENALTY SUMMARY

| #Per | er Time Player PIM Penalty | | | Per | Time | Player | PIM | Penalty |
|------|----------------------------|------------------------------|----|---------|--------------------------|---------------|-----|-------------|
| 1 1 | 3:17 26 O.WAHLSTROM | 2 Interference on goalkeeper | 1 | 1 | 15:23 | 35 T.JARRY | 2 | Hi-sticking |
| 2 2 | 4:09 2 N.LEDDY | 2 Slashing | 2 | 1 | 19:11 | 18 S.LAFFERTY | 2 | Tripping |
| 3 2 | 5:30 24 S.MAYFIELD | 2 Cross checking | 3 | 3 | 13:47 | 11 F.GAUDREAU | 2 | Slashing |
| 4 3 | 15:47 26 O.WAHLSTROM | 2 Hi-sticking | 4 | 3 | 17:12 | 17 B.RUST | 2 | Elbowing |
| | TOT (PN | | | | TOT (PN-PIM) 4 | l-8 | | |
| | Power Plays (Goals-Opp./PP | | Po | wer Pla | ys (Goals-Opp./PPTime) 2 | 2-4/04:30 | | |

BY PERIOD

| Per | Goals | Shots | PN | PIM | Per | Goals | Shots | PN | PIM |
|-----|-------|-------|----|-----|-----|-------|-------|----|-----|
| 1 | 0 | 9 | 1 | 2 | 1 | 2 | 4 | 2 | 4 |
| 2 | 1 | 13 | 2 | 4 | 2 | 3 | 14 | 0 | 0 |
| 3 | 2 | 10 | 1 | 2 | 3 | 1 | 3 | 2 | 4 |
| TOT | 3 | 32 | 4 | 8 | TOT | 6 | 21 | 4 | 8 |

POWER PLAYS (Goals-Occurrences / Time)

| 5v4 | 5v3 | 4v3 | 5v4 | 5v3 | 4v3 | |
|-----------|-----|-----|-----------|-----|-----|--|
| 0-4/07:25 | | | 2-4/04:30 | | | |

EVEN STRENGTH (Goals-Occurrences / Time)

| 5v5 | 4v4 | 3v3 | TOT | 5v5 | 4v4 | 3v3 | TOT |
|-----------|-----------|-----|-----------|-----------|-----------|-----|-----------|
| 2-7/47:30 | 1-1/00:35 | | 3-8/48:05 | 4-7/47:30 | 0-1/00:35 | | 4-8/48:05 |

GOALTENDER SUMMARY

| NEW YORK ISLANDERS | | T | OI | | GOALS-SHOTS AGAINST | | | | | |
|------------------------|-------|-------|-------|-------|---------------------|------|-----|------|--|--|
| NEW TORK ISLANDERS | EV | PP | SH | TOT | 1 | 2 | 3 | TOT | | |
| 30 G SOROKIN, ILYA (L) | 19:13 | 04:00 | 03:05 | 26:18 | 2-4 | 2-5 | | 4-9 | | |
| 40 G VARLAMOV, SEMYON | 28:25 | 02:13 | 01:25 | 32:03 | | 1-9 | 0-2 | 1-11 | | |
| EMPTY NET | 00:27 | 01:12 | 00:00 | 01:39 | | | 1-1 | 1-1 | | |
| TEAM TOTALS | 48:05 | 07:25 | 04:30 | 60:00 | 2-4 | 3-14 | 1-3 | 6-21 | | |

| PITTSBURGH PENGUINS | | T | OI | | GOALS-SHOTS AGAINST | | | | | |
|-------------------------|-------|-------|-------|-------|---------------------|------|------|------|--|--|
| PIT I SBURGH PENGUINS | EV | PP | SH | TOT | 1 | 2 | 3 | TOT | | |
| 1 G DESMITH, CASEY | | | | | | | | | | |
| 35 G JARRY, TRISTAN (W) | 48:05 | 04:30 | 07:25 | 60:00 | 0-9 | 1-13 | 2-10 | 3-32 | | |
| TEAM TOTALS | 48:05 | 04:30 | 07:25 | 60:00 | 0-9 | 1-13 | 2-10 | 3-32 | | |

| OFFICIALS | | 3 STARS By:PPG Paints Arena Media | | | | | |
|---|---|-----------------------------------|-------------------|---|--|--|--|
| Referee #17 Frederick L'Ecuyer #22 Ghislain Hebert Standby | Linesman #56 Julien Fournier #74 Trent Knorr Standby | 1. 2. 3. | PIT PIT PIT | R 17 B.RUST C 87 S.CROSBY C 59 J.GUENTZEL | | | |

VISITOR HOME





Event Summary

Saturday, March 27, 2021 Attendance 2,800 at PPG Paints Arena **Start 7:08 EDT; End 9:31 EDT** Game 0561 Final





NEW YORK ISLANDERS Game 35 Away Game 19

PITTSBURGH PENGUINS Game 35 Home Game 19

SHOTS SUMMARY (Goals-Shots On Goal)

| E, | ٧ | | PP | | SH | | TOT | | | |
|------|-----|-----|-----|-----|-----|-----|-----|-----|--|--|
| 3-2 | 26 | | 0-6 | | | | 3-3 | 2 | | |
| 5v5 | 5v4 | 5v3 | 4v5 | 4v4 | 4v3 | 3v5 | 3v4 | 3v3 | | |
| 2-25 | 0-6 | | | 1-1 | | | | | | |

| E | V | | PP | | SH | | TO | Т | | |
|------|-----|-----|-----|-----|-----|-----|------|-----|--|--|
| 4- | 17 | | 2-4 | | | | 6-21 | | | |
| 5v5 | 5v4 | 5v3 | 4v5 | 4v4 | 4v3 | 3v5 | 3v4 | 3v3 | | |
| 4-17 | 2-4 | | | | | • | | | | |

FACE-OFF SUMMARY (Face-offs Won-Face-offs Total / Percentage)

| EV | PP | SH | TOT | EV | PP | SH | TOT |
|-----------|---------|---------|-----------|-----------|---------|---------|-----------|
| 19-42/45% | 1-5/20% | 4-6/67% | 24-53/45% | 23-42/55% | 2-6/33% | 4-5/80% | 29-53/55% |

| TEAM SUMMARY | | | | | | | | | | | | | | | | | | | | | | |
|--|---|---|-----------------------|----------------------------------|-----------|--------------|---|--|---|--|---|--|---|-----------------|-------------|---|-------------|-----------|-----------|-----------|-------------|-------------|
| NEW YORK ISLANDERS | G | Δ | Р | +/- | ΡN | ЫМ | | | | OI | 1 | | s | A/B | MS | Ιнτ | GV | Τĸ | BS | FW | FI | F% |
| | | | | | | | | SHF | AVG | PP | SH | EV | | ~_ | 0 | | ٠. | | 50 | | | . 70 |
| 2 DLEDDY, NICK | Ц | 1 | _ | -2 | 1 | 2 | 19:30 | 21 | | 02:50 | 00:00 | 16:40 | | | | 1 | | | | | | |
| 3 DPELECH, ADAM | Ш | | | -1 | | | 17:13 | 23 | 00:44 | | 03:03 | 14:03 | 2 | | 1 | 3 | 1 | | | | | |
| 4 D GREENE, ANDY | Ш | | | | | | 16:50 | 21 | 00:48 | | 01:27 | 15:23 | | 1 | | 1 | | | 3 | | | |
| 6 D PULOCK, RYAN | Ш | | | -2 | | | 20:36 | 26 | 00:47 | 04:35 | 02:15 | 13:46 | 7 | | 3 | 3 | 1 | | 3 | | | |
| 7 CEBERLE, JORDAN | 1 | _ | _ | +1 | | | 17:06 | 20 | 00:51 | _ | 00:00 | 12:24 | 5 | | | | | | | | | |
| 12 CBAILEY, JOSH | Щ | | - | -1 | | | 18:13 | 20 | 00:54 | - | 00:30 | 13:33 | | | | | | 1 | | | | |
| 13 C BARZAL, MATHEW | 1 | 1 | 2 | | | | 19:58 | 22 | | 04:47 | 00:00 | | 4 | | | | | | | 3 | 4 | 43 |
| 15 R CLUTTERBUCK, CAL | Ш | | | -1 | | | 11:55 | 21 | | 00:00 | | 09:45 | | | | 3 | | | 1 | | | |
| 17 L MARTIN, MATT | Ш | | | -1 | | | 11:57 | 16 | | | 00:00 | 08:57 | 1 | | 2 | 5 | | 1 | | 0 | 1 | 0 |
| 18 L BEAUVILLIER, ANTHONY | 1 | | 1 | | | | 15:42 | 20 | | 03:16 | | 12:26 | | 1 | 1 | | | | 1 | | | |
| 20 L BELLOWS, KIEFFER | | | | -1 | | | 11:54 | 13 | | 00:00 | | 11:54 | | 1 | | 4 | | | | | | |
| 24 D MAYFIELD, SCOTT | | 1 | 1 | +2 | 1 | 2 | 19:13 | 26 | 00:44 | 00:00 | 02:15 | 16:58 | 3 | 1 | 1 | 1 | | | 2 | | | |
| 26 R WAHLSTROM, OLIVER | | | | -1 | 2 | 4 | 17:24 | 20 | | 04:25 | 00:00 | 12:59 | 1 | | 2 | | | 1 | | 0 | 1 | 0 |
| 29 C NELSON, BROCK | | 1 | 1 | -1 | | | 17:45 | 20 | 00:53 | 03:55 | 00:30 | 13:20 | 1 | | | | | 1 | | 5 | 7 | 42 |
| 34 D HICKEY, THOMAS | | | | +1 | | | 18:10 | 23 | 00:47 | 00:00 | 00:00 | 18:10 | | | | 3 | | | | | | |
| 44 C PAGEAU, JEAN-GABRIEL | | | | | | | 17:18 | 23 | 00:45 | 02:30 | 01:44 | 13:04 | | | | 4 | | 1 | 1 | 5 | 8 | 38 |
| 47 C KOMAROV, LEO | | | | +1 | | | 14:15 | 19 | 00:45 | 00:00 | 01:42 | 12:33 | 1 | | | 4 | | | 1 | 2 | 4 | 33 |
| 53 C CIZIKAS, CASEY | | | | | | | 11:35 | 20 | 00:34 | 00:00 | 02:24 | 09:11 | 1 | | | 5 | | | | 9 | 4 | 69 |
| 30 G SOROKIN, ILYA | | | | | | | | | | | | | | | | | | | | | | |
| 40 G VARLAMOV, SEMYON | | | | | | | | | | | | | | | | | | | | | | |
| TEAM TOTALS | TEAM TOTALS 3 5 8 -6 4 8 32 4 10 37 2 5 12 24 29 45 | | | | | | | | | | | | | | | | | | | | | |
| | | | | | | | | | | | | | | | | | | | | | | |
| | | | - | | | ı | | | | | • | | | | | | | | | | | |
| PITTSBURGH PENGUINS | G | A | Р | +/- | PN | PIM | TOT | OUE | | OI | 011 | E \/ | s | A/B | MS | нт | GV | тк | BS | FW | FL | F% |
| | G | | | +/- | PN | PIM | TOT | SHF | AVG | PP | SH | EV | | A/B | MS | | GV | | | FW | FL | F% |
| 4 DCECI, CODY | G | | P | +/- | PN | PIM | 20:28 | 25 | AVG 00:49 | PP 00:04 | 04:01 | 16:23 | 1 | | MS | 1 | | TK | BS | FW | FL | F% |
| 4 DCECI, CODY 5 DMATHESON, MIKE | G | | | | PN | PIM | 20:28 15:39 | 25 19 | AVG 00:49 00:49 | PP 00:04 00:44 | 04:01 00:00 | 16:23 14:55 | 1 | A/B | MS | 1 | GV | 1 | 1 | FW | FL | F% |
| 4 DCECI, CODY 5 DMATHESON, MIKE 6 DMARINO, JOHN | G | 1 | 1 | +/- -1 | PN | PIM | 20:28 15:39 18:47 | 25 19 23 | AVG 00:49 00:49 00:49 | PP 00:04 00:44 02:09 | 04:01 00:00 01:59 | 16:23 14:55 14:39 | 1 | 1 | | 1 1 1 | | | | FW | FL | F% |
| 4 DCECI, CODY 5 DMATHESON, MIKE 6 DMARINO, JOHN 7 CSCEVIOUR, COLTON | G | 1 | 1 | -1 | PN | PIM | 20:28 15:39 18:47 18:32 | 25 19 23 25 | AVG 00:49 00:49 00:49 00:44 | PP 00:04 00:44 02:09 00:04 | 04:01 00:00 01:59 03:56 | 16:23 14:55 14:39 14:32 | 1 1 | 1 | MS | 1 1 1 | | 1 | 1 | FW | FL | F% |
| 4 DCECI, CODY 5 DMATHESON, MIKE 6 DMARINO, JOHN 7 CSCEVIOUR, COLTON 8 DDUMOULIN, BRIAN | | 1 | 1 | -1 +1 | PN | PIM | 20:28 15:39 18:47 18:32 22:01 | 25 19 23 25 26 | 00:49 00:49 00:49 00:49 00:44 00:50 | PP 00:04 00:44 02:09 00:04 00:00 | 04:01 00:00 01:59 03:56 05:26 | 16:23 14:55 14:39 14:32 16:35 | 1 1 1 | 1 4 1 | | 1 1 1 | 1 | 1 | 1 | | | |
| 4 DCECI, CODY 5 DMATHESON, MIKE 6 DMARINO, JOHN 7 CSCEVIOUR, COLTON 8 DDUMOULIN, BRIAN 9 CRODRIGUES, EVAN | G | 1 | 1 | -1 | PN | PIM | 20:28 15:39 18:47 18:32 22:01 17:23 | 25 19 23 25 26 24 | 00:49 00:49 00:49 00:49 00:44 00:50 00:43 | PP 00:04 00:44 02:09 00:04 00:00 01:10 | 04:01 00:00 01:59 03:56 05:26 03:34 | 16:23 14:55 14:39 14:32 16:35 12:39 | 1 1 1 2 | 1 1 1 1 | 2 | 1 1 1 1 2 | | 1 | 1 | FW | FL 1 | F% |
| 4 DCECI, CODY 5 DMATHESON, MIKE 6 DMARINO, JOHN 7 CSCEVIOUR, COLTON 8 DDUMOULIN, BRIAN 9 CRODRIGUES, EVAN 10 L O'CONNOR, DREW | 1 | 1 | 1 1 | -1 +1 | | | 20:28 15:39 18:47 18:32 22:01 17:23 06:24 | 25 19 23 25 26 24 11 | 00:49 00:49 00:49 00:44 00:50 00:43 00:34 | PP 00:04 00:44 02:09 00:04 00:00 01:10 00:00 | 04:01 00:00 01:59 03:56 05:26 03:34 00:00 | 16:23 14:55 14:39 14:32 16:35 12:39 06:24 | 1 1 1 2 | 1 1 1 1 1 | 2 | 1 1 1 1 2 | 1 | 1 1 2 | 1 | 1 | 1 | 50 |
| 4 DCECI, CODY 5 DMATHESON, MIKE 6 DMARINO, JOHN 7 CSCEVIOUR, COLTON 8 DDUMOULIN, BRIAN 9 CRODRIGUES, EVAN 10 L O'CONNOR, DREW 11 CGAUDREAU, FREDERICK | | 1 | 1 1 1 | -1 +1 +1 | PN | PIM 2 | 20:28 15:39 18:47 18:32 22:01 17:23 06:24 17:01 | 25 19 23 25 26 24 11 24 | AVG 00:49 00:49 00:49 00:44 00:50 00:43 00:34 00:42 | PP 00:04 00:44 02:09 00:04 00:00 01:10 00:00 00:04 | 04:01 00:00 01:59 03:56 05:26 03:34 00:00 02:57 | 16:23 14:55 14:39 14:32 16:35 12:39 06:24 14:00 | 1 1 2 1 1 | 1 1 1 1 | 2 | 1 1 1 1 2 | 1 | 1 2 2 | 1 | | | |
| 4 DCECI, CODY 5 DMATHESON, MIKE 6 DMARINO, JOHN 7 CSCEVIOUR, COLTON 8 DDUMOULIN, BRIAN 9 CRODRIGUES, EVAN 10 L O'CONNOR, DREW 11 CGAUDREAU, FREDERICK 12 CASTON-REESE, ZACH | 1 | 1 | 1 1 1 | -1 +1 +1 | 1 | 2 | 20:28 15:39 18:47 18:32 22:01 17:23 06:24 17:01 15:17 | 25 19 23 25 26 24 11 24 25 | AVG 00:49 00:49 00:44 00:50 00:43 00:34 00:42 00:36 | PP 00:04 00:44 02:09 00:04 00:00 01:10 00:00 00:04 00:00 | 04:01 00:00 01:59 03:56 05:26 03:34 00:00 02:57 03:18 | 16:23 14:55 14:39 14:32 16:35 12:39 06:24 14:00 11:59 | 1 1 1 2 1 1 2 | 1 1 1 1 1 | 2 | 1 1 1 1 2 | 1 | 1 2 2 1 | 1 | 1 | 1 | 50 |
| 4 DCECI, CODY 5 DMATHESON, MIKE 6 DMARINO, JOHN 7 CSCEVIOUR, COLTON 8 DDUMOULIN, BRIAN 9 CRODRIGUES, EVAN 10 L O'CONNOR, DREW 11 CGAUDREAU, FREDERICK 12 CASTON-REESE, ZACH 17 RRUST, BRYAN | 1 1 3 | 1 | 1 1 1 3 | -1 +1 +1 | 1 | 2 | 20:28 15:39 18:47 18:32 22:01 17:23 06:24 17:01 15:17 18:18 | 25 19 23 25 26 24 11 24 25 26 | AVG 00:49 00:49 00:49 00:44 00:50 00:43 00:34 00:42 00:36 | PP 00:04 00:44 02:09 00:04 00:00 01:10 00:00 00:04 00:00 03:16 | 04:01 00:00 01:59 03:56 05:26 03:34 00:00 02:57 03:18 00:33 | 16:23 14:55 14:39 14:32 16:35 12:39 06:24 14:00 11:59 14:29 | 1 1 1 2 1 1 2 5 | 1 1 1 1 1 | 1 1 1 | 1 1 1 2 1 1 3 | 1 1 2 | 1 2 2 | 1 | 1 | 1 | 50 |
| 4 DCECI, CODY 5 DMATHESON, MIKE 6 DMARINO, JOHN 7 CSCEVIOUR, COLTON 8 DDUMOULIN, BRIAN 9 CRODRIGUES, EVAN 10 L O'CONNOR, DREW 11 CGAUDREAU, FREDERICK 12 CASTON-REESE, ZACH 17 R RUST, BRYAN 18 CLAFFERTY, SAM | 1 1 3 | 1 | 1 1 1 3 1 1 | <u>-1</u> +1 +1 +1 | 1 | 2 | 20:28 15:39 18:47 18:32 22:01 17:23 06:24 17:01 15:17 18:18 14:12 | 25 19 23 25 26 24 11 24 25 26 21 | 00:49 00:49 00:49 00:49 00:44 00:50 00:43 00:34 00:42 00:36 00:42 | PP 00:04 00:44 02:09 00:04 00:00 01:10 00:00 00:04 00:00 03:16 00:04 00:04 | 04:01 00:00 01:59 03:56 05:26 03:34 00:00 02:57 03:18 00:33 00:00 | 16:23 14:55 14:39 14:32 16:35 12:39 06:24 14:00 11:59 14:29 14:08 | 1 1 1 2 1 2 5 1 | 1 1 1 1 1 | 2 | 1 1 1 1 2 1 1 3 | 1 1 2 1 | 1 2 2 1 | 1 | 1 9 | 1 8 | 50 |
| 4 DCECI, CODY 5 DMATHESON, MIKE 6 DMARINO, JOHN 7 CSCEVIOUR, COLTON 8 DDUMOULIN, BRIAN 9 CRODRIGUES, EVAN 10 L O'CONNOR, DREW 11 CGAUDREAU, FREDERICK 12 CASTON-REESE, ZACH 17 R RUST, BRYAN 18 CLAFFERTY, SAM 19 CMCCANN, JARED | 1 1 3 | 1 | 1 1 1 1 3 1 1 | -1 +1 +1 | 1 | 2 | 20:28 15:39 18:47 18:32 22:01 17:23 06:24 17:01 15:17 18:18 14:12 14:13 | 25 19 23 25 26 24 11 24 25 26 21 20 | 00:49 00:49 00:49 00:49 00:44 00:50 00:43 00:34 00:42 00:36 00:42 00:40 | PP 00:04 00:44 02:09 00:04 00:00 01:10 00:00 00:04 00:00 03:16 00:04 00:04 00:04 02:17 | 04:01 00:00 01:59 03:56 05:26 03:34 00:00 02:57 03:18 00:33 00:00 00:00 | 16:23 14:55 14:39 14:32 16:35 12:39 06:24 14:00 11:59 14:29 14:08 11:56 | 1 1 1 2 1 2 5 1 | 1 1 1 1 1 | 1 1 1 | 1 1 1 1 2 1 1 3 | 1 1 2 | 1 2 2 1 | 1 | 1 | 1 | 50 |
| 4 DCECI, CODY 5 DMATHESON, MIKE 6 DMARINO, JOHN 7 CSCEVIOUR, COLTON 8 DDUMOULIN, BRIAN 9 CRODRIGUES, EVAN 10 L O'CONNOR, DREW 11 CGAUDREAU, FREDERICK 12 CASTON-REESE, ZACH 17 R RUST, BRYAN 18 CLAFFERTY, SAM 19 CMCCANN, JARED 28 D PETTERSSON, MARCUS | 1 1 3 | 1 | 1 1 1 3 1 1 | <u>-1</u> +1 +1 +1 | 1 | 2 | 20:28 15:39 18:47 18:32 22:01 17:23 06:24 17:01 15:17 18:18 14:12 14:13 16:53 | 25 19 23 25 26 24 11 24 25 26 21 20 22 | AVG 00:49 00:49 00:49 00:44 00:50 00:43 00:34 00:42 00:40 00:42 00:40 | PP 00:04 00:44 02:09 00:04 00:00 01:10 00:00 00:04 00:00 03:16 00:04 00:04 00:07 00:04 00:07 00:04 00:07 00:04 00:07 00:04 | 04:01 00:00 01:59 03:56 05:26 03:34 00:00 02:57 03:18 00:33 00:00 00:00 | 16:23 14:55 14:39 14:32 16:35 12:39 06:24 14:00 11:59 14:29 14:08 11:56 16:49 | 1 1 1 2 1 2 5 1 | 1 1 1 1 1 | 1 1 1 | 1 1 1 1 2 1 1 3 3 | 1 1 2 1 | 1 2 2 1 | 1 | 1 9 | 1 8 | 50 |
| 4 DCECI, CODY 5 DMATHESON, MIKE 6 DMARINO, JOHN 7 CSCEVIOUR, COLTON 8 DDUMOULIN, BRIAN 9 CRODRIGUES, EVAN 10 LO'CONNOR, DREW 11 CGAUDREAU, FREDERICK 12 CASTON-RESE, ZACH 17 RRUST, BRYAN 18 CLAFFERTY, SAM 19 CMCCANN, JARED 28 DPETTERSSON, MARCUS 57 CANGELLO, ANTHONY | 1 1 3 | 1 1 1 2 | 1 1 1 1 1 3 3 1 2 2 | -1 +1 +1 +1 +1 | 1 | 2 | 20:28 15:39 18:47 18:32 22:01 17:23 06:24 17:01 15:17 18:18 14:12 14:13 16:53 07:31 | 25 19 23 25 26 24 11 24 25 26 21 20 22 | AVG 00:49 00:49 00:49 00:44 00:50 00:43 00:34 00:42 00:40 00:42 00:40 00:42 00:46 00:34 | PP 00:04 00:44 02:09 00:04 00:00 00:00 00:00 00:01 00:00 00:01 00:00 00:01 00: | 04:01 00:00 01:59 03:56 05:26 03:34 00:00 02:57 03:18 00:33 00:00 00:00 00:00 | 16:23 14:55 14:39 14:32 16:35 12:39 06:24 14:00 11:59 14:29 14:08 11:56 16:49 06:47 | 1 1 1 2 1 1 2 5 1 | 1 1 1 1 1 | 1 1 1 | 1 1 1 1 2 1 1 3 3 1 1 1 2 | 1 2 1 2 | 1 2 2 1 | 1 | 1 9 | 1 8 | 50 |
| 4 DCECI, CODY 5 DMATHESON, MIKE 6 DMARINO, JOHN 7 CSCEVIOUR, COLTON 8 DDUMOULIN, BRIAN 9 CRODRIGUES, EVAN 10 LO'CONNOR, DREW 11 CGAUDREAU, FREDERICK 12 CASTON-REESE, ZACH 17 RRUST, BRYAN 18 CLAFFERTY, SAM 19 CMCCANN, JARED 28 DPETTERSSON, MARCUS 57 CANGELLO, ANTHONY 58 DLETANG, KRIS | 1 1 3 3 | 1 1 2 2 2 | 1 1 1 3 1 2 2 | <u>-1</u> +1 +1 +1 | 1 | 2 | 20:28 15:39 18:47 18:32 22:01 17:23 06:24 17:01 15:17 18:18 14:12 14:13 16:53 07:31 23:55 | 25 19 23 25 26 24 11 24 25 26 21 20 22 13 | AVG 00:49 00:49 00:49 00:44 00:50 00:43 00:34 00:42 00:36 00:42 00:40 00:42 00:40 00:45 00:45 00:45 | PP 00:04 00:44 02:09 00:04 00:00 01:10 00:00 00:04 00:00 03:16 00:04 00:04 00:04 00:04 00:44 03:42 | 04:01 00:00 01:59 03:56 05:26 03:34 00:00 02:57 03:18 00:33 00:00 00:00 00:00 00:00 03:24 | 16:23 14:55 14:39 14:32 16:35 12:39 06:24 14:00 11:59 14:29 14:08 11:56 16:49 06:47 16:49 | 1 1 1 2 1 1 2 5 1 | 1 1 1 1 1 | 1 1 1 | 1 1 1 1 2 1 1 3 3 | 1 2 1 2 | 2 1 1 | 1 | 1 9 | 1 8 | 50 |
| 4 DCECI, CODY 5 DMATHESON, MIKE 6 DMARINO, JOHN 7 CSCEVIOUR, COLTON 8 DDUMOULIN, BRIAN 9 CRODRIGUES, EVAN 10 LO'CONNOR, DREW 11 CGAUDREAU, FREDERICK 12 CASTON-REESE, ZACH 17 RRUST, BRYAN 18 CLAFFERTY, SAM 19 CMCCANN, JARED 28 DPETTERSSON, MARCUS 57 CANGELLO, ANTHONY 58 DLETANG, KRIS 59 CGUENTZEL, JAKE | 1 1 3 3 | 1 1 2 2 2 | 1 1 1 1 1 3 3 1 2 2 | -1 +1 +1 +1 +1 | 1 | 2 | 20:28 15:39 18:47 18:32 22:01 17:23 06:24 17:01 15:17 18:18 14:12 14:13 16:53 07:31 23:55 18:33 | 25 19 23 25 26 24 11 24 25 26 21 20 22 13 25 24 | AVG 00:49 00:49 00:49 00:44 00:50 00:43 00:34 00:36 00:42 00:40 00:42 00:40 00:45 00:46 | PP 00:04 00:44 02:09 00:04 00:00 01:10 00:00 00:04 00:00 03:16 00:04 00:04 00:04 00:44 03:42 03:42 | 04:01 00:00 01:59 03:56 05:26 03:34 00:00 02:57 03:18 00:33 00:00 00:00 00:00 00:00 03:24 00:00 | 16:23 14:55 14:39 14:32 16:35 12:39 06:24 14:00 11:59 14:29 14:09 16:49 06:47 16:49 14:51 | 1 1 1 2 1 1 2 5 1 | 1 1 1 1 1 2 | 1 1 1 | 1 1 1 2 1 1 3 3 1 1 2 2 | 1 2 1 2 | 1 2 2 1 | 1 | 1 9 | 1 8 | 50 53 43 |
| 4 DCECI, CODY 5 DMATHESON, MIKE 6 DMARINO, JOHN 7 CSCEVIOUR, COLTON 8 DDUMOULIN, BRIAN 9 CRODRIGUES, EVAN 10 L O'CONNOR, DREW 11 CGAUDREAU, FREDERICK 12 CASTON-REESE, ZACH 17 RRUST, BRYAN 18 CLAFFERTY, SAM 19 CMCCANN, JARED 28 DPETTERSSON, MARCUS 57 CANGELLO, ANTHONY 58 DLETANG, KRIS 59 CGUENTZEL, JAKE 67 L ZOHORNA, RADIM | 1 1 3 3 | 1 1 2 2 2 2 2 | 1 1 1 1 3 1 2 2 2 2 2 | -1 +1 +1 +1 +1 | 1 | 2 | 20:28 15:39 18:47 18:32 22:01 17:23 06:24 17:01 15:17 18:18 14:12 14:13 16:53 07:31 23:55 18:33 07:20 | 25 19 23 25 26 24 11 24 25 26 21 20 22 13 25 24 11 | AVG 00:49 00:49 00:49 00:44 00:50 00:43 00:34 00:42 00:40 00:42 00:40 00:45 00:46 00:34 | PP 00:04 00:44 02:09 00:04 00:00 01:10 00:00 00:04 00:00 03:16 00:04 00:04 00:04 00:44 03:42 03:42 00:44 | 04:01 00:00 01:59 03:56 05:26 03:34 00:00 02:57 03:18 00:33 00:00 00:00 00:00 00:00 03:24 00:00 00:00 | 16:23 14:55 14:39 14:32 16:35 12:39 06:24 14:00 11:59 14:29 14:08 16:49 06:47 16:49 14:51 06:36 | 1 1 2 1 1 2 5 1 1 3 | 1 1 1 1 1 | 1 1 1 1 1 1 | 1 1 1 1 2 1 1 3 3 1 1 1 2 | 1 2 1 2 | 2 1 1 | 1 | 1 9 3 | 1 8 | 50 53 43 33 |
| 4 DCECI, CODY 5 DMATHESON, MIKE 6 DMARINO, JOHN 7 CSCEVIOUR, COLTON 8 DDUMOULIN, BRIAN 9 CRODRIGUES, EVAN 10 L O'CONNOR, DREW 11 CGAUDREAU, FREDERICK 12 CASTON-REESE, ZACH 17 RRUST, BRYAN 18 CLAFFERTY, SAM 19 CMCCANN, JARED 28 DPETTERSSON, MARCUS 57 CANGELLO, ANTHONY 58 DLETANG, KRIS 59 CGUENTZEL, JAKE 67 L ZOHORNA, RADIM 87 CCROSBY, SIDNEY | 1 1 3 3 | 1 1 2 2 2 2 2 | 1 1 1 3 1 2 2 | -1 +1 +1 +1 +1 | 1 | 2 | 20:28 15:39 18:47 18:32 22:01 17:23 06:24 17:01 15:17 18:18 14:12 14:13 16:53 07:31 23:55 18:33 | 25 19 23 25 26 24 11 24 25 26 21 20 22 13 25 24 | AVG 00:49 00:49 00:49 00:44 00:50 00:43 00:34 00:42 00:40 00:42 00:40 00:45 00:46 00:34 | PP 00:04 00:44 02:09 00:04 00:00 01:10 00:00 00:04 00:00 03:16 00:04 00:04 00:04 00:44 03:42 03:42 | 04:01 00:00 01:59 03:56 05:26 03:34 00:00 02:57 03:18 00:33 00:00 00:00 00:00 00:00 03:24 00:00 00:00 | 16:23 14:55 14:39 14:32 16:35 12:39 06:24 14:00 11:59 14:29 14:09 16:49 06:47 16:49 14:51 | 1 1 2 1 1 2 5 1 1 3 | 1 1 1 1 1 2 | 1 1 1 | 1 1 1 2 1 1 3 3 1 1 2 2 | 1 2 1 2 | 2 1 1 | 1 | 1 9 3 | 1 8 | 50 53 43 |
| 4 DCECI, CODY 5 DMATHESON, MIKE 6 DMARINO, JOHN 7 CSCEVIOUR, COLTON 8 DDUMOULIN, BRIAN 9 CRODRIGUES, EVAN 10 L O'CONNOR, DREW 11 CGAUDREAU, FREDERICK 12 CASTON-REESE, ZACH 17 R RUST, BRYAN 18 C LAFFERTY, SAM 19 CMCCANN, JARED 28 D PETTERSSON, MARCUS 57 CANGELLO, ANTHONY 58 DLETANG, KRIS 59 CGUENTZEL, JAKE 67 L ZOHORNA, RADIM 87 C CROSBY, SIDNEY 1 GDESMITH, CASEY | 1 1 3 3 | 1 1 2 2 2 2 2 | 1 1 1 1 3 1 2 2 2 2 2 | -1 +1 +1 +1 +1 | 1 | 2 | 20:28 15:39 18:47 18:32 22:01 17:23 06:24 17:01 15:17 18:18 14:12 14:13 16:53 07:31 23:55 18:33 07:20 | 25 19 23 25 26 24 11 24 25 26 21 20 22 13 25 24 11 | AVG 00:49 00:49 00:49 00:44 00:50 00:43 00:34 00:42 00:40 00:42 00:40 00:45 00:46 00:34 | PP 00:04 00:44 02:09 00:04 00:00 01:10 00:00 00:04 00:00 03:16 00:04 00:04 00:04 00:44 03:42 03:42 00:44 | 04:01 00:00 01:59 03:56 05:26 03:34 00:00 02:57 03:18 00:33 00:00 00:00 00:00 00:00 03:24 00:00 00:00 | 16:23 14:55 14:39 14:32 16:35 12:39 06:24 14:00 11:59 14:29 14:08 16:49 06:47 16:49 14:51 06:36 | 1 1 2 1 1 2 5 1 1 3 | 1 1 1 1 1 2 | 1 1 1 1 1 1 | 1 1 1 2 1 1 3 3 1 1 2 2 | 1 2 1 2 | 2 1 1 | 1 | 1 9 3 | 1 8 | 50 53 43 33 |
| 4 DCECI, CODY 5 DMATHESON, MIKE 6 DMARINO, JOHN 7 CSCEVIOUR, COLTON 8 DDUMOULIN, BRIAN 9 CRODRIGUES, EVAN 10 L O'CONNOR, DREW 11 CGAUDREAU, FREDERICK 12 CASTON-REESE, ZACH 17 RRUST, BRYAN 18 CLAFFERTY, SAM 19 CMCCANN, JARED 28 DPETTERSSON, MARCUS 57 CANGELLO, ANTHONY 58 DLETANG, KRIS 59 CGUENTZEL, JAKE 67 L ZOHORNA, RADIM 87 CCROSBY, SIDNEY | 1 1 3 3 1 1 1 1 1 1 1 1 1 1 1 1 1 1 1 1 | 1 1 2 2 2 1 1 | 1 1 1 3 1 2 2 2 2 2 | -1 +1 +1 +1 +1 +2 | 1 | 2 | 20:28 15:39 18:47 18:32 22:01 17:23 06:24 17:01 15:17 18:18 14:12 14:13 16:53 07:31 23:55 18:33 07:20 | 25 19 23 25 26 24 11 24 25 26 21 20 22 13 25 24 11 | AVG 00:49 00:49 00:49 00:44 00:50 00:43 00:34 00:42 00:40 00:42 00:40 00:45 00:46 00:34 | PP 00:04 00:44 02:09 00:04 00:00 01:10 00:00 00:04 00:00 03:16 00:04 00:04 00:04 00:44 03:42 03:42 00:44 | 04:01 00:00 01:59 03:56 05:26 03:34 00:00 02:57 03:18 00:33 00:00 00:00 00:00 00:00 03:24 00:00 00:00 | 16:23 14:55 14:39 14:32 16:35 12:39 06:24 14:00 11:59 14:29 14:08 16:49 06:47 16:49 14:51 06:36 | 1 1 2 1 1 2 5 1 1 3 | 1 1 1 1 1 1 2 2 | 1 1 1 1 1 1 | 1 1 1 2 1 1 3 3 1 1 2 2 | 1 1 2 1 2 3 | 2 1 1 | 1 | 1 9 3 | 1 8 4 2 9 9 | 50 53 43 33 |

VISITOR





Game Summary

Monday, March 29, 2021 Attendance 2,800 at PPG Paints Arena Start 7:10 EDT; End 9:36 EDT Game 0549 Final



HOME



NEW YORK ISLANDERS Game 36 Away Game 20

PITTSBURGH PENGUINS Game 36 Home Game 20

| | SCORING SUMMARY | | | | | | | | | |
|------|-----------------|-----|------|-----------------|-----------------|-----------------|----------------------|---------------------|--|--|
| G Pe | r Time | Str | Team | Goal Scorer | Assist | Assist | NYI on Ice | PIT on Ice | | |
| 1 1 | 4:24 | PP | PIT | 57 A.ANGELLO(2) | 6 J.MARINO(4) | 5 M.MATHESON(4) | 3, 24, 29, 40, 44 | 5, 6, 9, 16, 35, 57 | | |
| 2 1 | 18:28 | EV | PIT | 19 J.MCCANN(8) | 6 J.MARINO(5) | 5 M.MATHESON(5) | 2, 3, 7, 13, 40 | 5, 6, 16, 19, 35 | | |
| 3 2 | 9:22 | PP | NYI | 17 M.MARTIN(6) | 13 M.BARZAL(18) | 2 N.LEDDY(24) | 2, 7, 13, 17, 18, 40 | 1, 4, 8, 11, 12 | | |

NEW YORK ISLANDERS

PITTSBURGH PENGUINS

PENALTY SUMMARY

| # | Per | Time | Player | PIM | Penalty | # | Per | Time | Player | PIM | Penalty |
|---|---|-------|------------------|-----|----------|---|-----|---------|-------------------------------|-----|----------|
| 1 | 1 | 2:43 | 32 R.JOHNSTON | 2 | Slashing | 1 | 1 | 17:51 | 58 K.LETANG | 2 | Roughing |
| 2 | 1 | 17:13 | 47 L.KOMAROV | 2 | Hooking | 2 | 2 | 4:13 | 58 K.LETANG | 2 | Tripping |
| 3 | 2 | 3:39 | 44 J.PAGEAU | 2 | Tripping | 3 | 2 | 8:30 | 59 J.GUENTZEL | 2 | Tripping |
| | | | | | | 4 | 2 | 19:30 | 5 M.MATHESON | 2 | Holding |
| | | | TOT (PN-PIM) 3-6 | | | | | | TOT (PN-PIM) 4-8 | | |
| | Power Plays (Goals-Opp./PPTime) 1-4/04:04 | | | | | | Po | wer Pla | ys (Goals-Opp./PPTime) 1-3/02 | :53 | |

BY PERIOD

| Per | Goals | Shots | PN | PIM | Per | Goals | Shots | PN | PIM |
|-----|-------|-------|----|-----|-----|-------|-------|----|-----|
| 1 | 0 | 5 | 2 | 4 | 1 | 2 | 9 | 1 | 2 |
| 2 | 1 | 14 | 1 | 2 | 2 | 0 | 6 | 3 | 6 |
| 3 | 0 | 6 | 0 | 0 | 3 | 0 | 7 | 0 | 0 |
| TOT | 1 | 25 | 3 | 6 | TOT | 2 | 22 | 4 | 8 |

POWER PLAYS (Goals-Occurrences / Time)

| 5v4 | 5v3 | 4v3 | 5v4 | 5v3 | 4v3 | |
|-----------|-----|-----|-----------|-----|-----|--|
| 1-4/04:04 | | | 1-3/02:53 | | | |

EVEN STRENGTH (Goals-Occurrences / Time)

| 5v5 | 4v4 | 3v3 | TOT | 5v5 | 4v4 | 3v3 | TOT |
|-----------|-----------|-----|-----------|-----------|-----------|-----|-----------|
| 0-6/50:15 | 0-2/02:48 | | 0-8/53:03 | 0-6/50:15 | 1-2/02:48 | | 1-8/53:03 |

GOALTENDER SUMMARY

| NEW YORK ISLANDERS | | T | OI | | GOALS-SHOTS AGAINST | | | | |
|---------------------------|---------|-------|-------|-------|---------------------|-----|-----|------|--|
| NEW TORK ISLANDERS | EV | PP | SH | TOT | 1 | 2 | 3 | TOT | |
| 30 G SOROKIN, ILYA | | | | | | | | | |
| 40 G VARLAMOV, SEMYON (L) | 51:54 | 04:04 | 02:53 | 58:51 | 2-9 | 0-6 | 0-7 | 2-22 | |
| EMPTY NET | 01:09 | 00:00 | 00:00 | 01:09 | | | | | |
| TEAM TOTAL | S 53:03 | 04:04 | 02:53 | 60:00 | 2-9 | 0-6 | 0-7 | 2-22 | |

| PITTSBURGH PENGUINS | | T | OI | | GOALS-SHOTS AGAINST | | | | |
|-------------------------|-------|-------|-------|-------|---------------------|------|-----|------|--|
| FITTSBURGH PENGUINS | EV | PP | SH | TOT | 1 | 2 | 3 | TOT | |
| 1 G DESMITH, CASEY | 36:00 | 00:34 | 03:26 | 40:00 | | 1-14 | 0-6 | 1-20 | |
| 35 G JARRY, TRISTAN (W) | 17:03 | 02:19 | 00:38 | 20:00 | 0-5 | | | 0-5 | |
| TEAM TOTALS | 53:03 | 02:53 | 04:04 | 60:00 | 0-5 | 1-14 | 0-6 | 1-25 | |

| OFFICI | ALS | 3 STARS By:PPG Paints Arena Media |
|--|---|---|
| Referee #26 Jake Brenk #17 Frederick L'Ecuyer Standby | Linesman #58 Ryan Gibbons #60 Libor Suchanek Standby | 1. PIT G 1 C.DESMITH 2. PIT D 6 J.MARINO 3. NYI L 17 M.MARTIN |

VISITOR HOME





Event Summary

Monday, March 29, 2021 Attendance 2,800 at PPG Paints Arena Start 7:10 EDT; End 9:36 EDT Game 0549 Final





NEW YORK ISLANDERS Game 36 Away Game 20

PITTSBURGH PENGUINS Game 36 Home Game 20

SHOTS SUMMARY (Goals-Shots On Goal)

| E | ٧ | | PP | | SH | | TOT | | | | |
|------|-----|-----|-----|-----|-----|-----|-----|-----|--|--|--|
| 0-2 | 22 | | 1-3 | | | | 1-2 | 5 | | | |
| 5v5 | 5v4 | 5v3 | 4v5 | 4v4 | 4v3 | 3v5 | 3v4 | 3v3 | | | |
| 0-21 | 1-3 | | | 0-1 | | | | | | | |

| E | V | | PP | | SH | TOT | | | | | |
|------|-----|-----|-----|-----|-----|-----|-----|-----|--|--|--|
| 1- | 20 | | 1-2 | | | | 2-2 | 2 | | | |
| 5v5 | 5v4 | 5v3 | 4v5 | 4v4 | 4v3 | 3v5 | 3v4 | 3v3 | | | |
| 0-19 | 1-2 | | | 1-1 | | | | | | | |

FACE-OFF SUMMARY (Face-offs Won-Face-offs Total / Percentage)

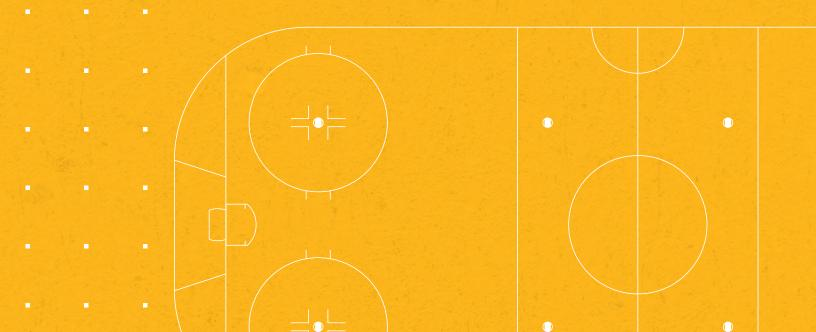
| EV | PP | SH | TOT | EV | PP | SH | TOT |
|-----------|---------|---------|-----------|-----------|---------|---------|-----------|
| 23-55/42% | 2-4/50% | 2-3/67% | 27-62/44% | 32-55/58% | 1-3/33% | 2-4/50% | 35-62/56% |

| TEAM SUMMARY | | | | | | | | | | | | | | | | | | | | | |
|--|--------|---|----------|--|-------|---|--|--|--|--|---|--|----------------|----------------------------|--------------------------------------|-------------|------------------|---------------------------------|-----------------------|-------------------|------------------------------|
| NEW YORK ISLANDERS | G | ΔΡ | +/- | ΡN | ΡΙΜ | | | | OI | | | s | A/B | MS | нт | GV | ΤK | RS | FW | FI | F% |
| | Š | | | | | TOT | SHF | AVG | PP | SH | EV | | | 1410 | ••• | 0. | ••• | В | . ** | | 1 /0 |
| 2 DLEDDY, NICK | | 1 1 | - | | | 23:35 | 25 | 00:56 | 02:30 | 00:00 | 21:05 | 1 | 1 | | | | | | | | |
| 3 DPELECH, ADAM | | | -1 | | | 22:36 | 29 | 00:46 | 00:00 | 01:47 | 20:49 | | 1 | 2 | 2 | | | | | | |
| 4 D GREENE, ANDY | | | | | | 15:26 | 24 | 00:38 | 00:09 | 01:06 | 14:11 | 3 | | | 3 | | | 2 | | | |
| 6 D PULOCK, RYAN | | | | | | 22:58 | 29 | 00:47 | 01:59 | 00:40 | 20:19 | | 2 | | 2 | | | | | | |
| 7 CEBERLE, JORDAN | | | -1 | | | 18:36 | 20 | 00:55 | 02:23 | 00:00 | 16:13 | 2 | 2 | | 3 | | | | 0 | 1 | 0 |
| 12 CBAILEY, JOSH | | | | | | 14:49 | 22 | 00:40 | 01:32 | 00:30 | 12:47 | | 1 | | | 1 | 1 | | | | |
| 13 C BARZAL, MATHEW | | 1 1 | -1 | | | 18:40 | 22 | 00:50 | 02:23 | 00:00 | 16:17 | | | | | | | | 3 | 7 | 30 |
| 15 R CLUTTERBUCK, CAL | | | | | | 12:59 | 19 | 00:41 | 00:09 | 01:55 | 10:55 | 1 | | | 8 | | | 1 | | | |
| 17 L MARTIN, MATT | 1 | 1 | | | | 12:12 | 14 | 00:52 | 02:21 | 00:00 | 09:51 | 2 | | | 6 | | 1 | 1 | | | |
| 18 L BEAUVILLIER, ANTHONY | | | | | | 15:17 | 21 | 00:43 | 01:56 | | 13:21 | 1 | 1 | | 1 | | | | | | |
| 24 D MAYFIELD, SCOTT | | | | | | 18:03 | 25 | 00:43 | 00:00 | | 16:09 | 2 | 1 | | 4 | 1 | | 1 | | | |
| 26 R WAHLSTROM, OLIVER | | | | | | 13:52 | 19 | 00:43 | 01:34 | 00:00 | 12:18 | | 1 | 1 | 2 | | | | 0 | 1 | 0 |
| 29 C NELSON, BROCK | | | | | | 17:34 | 24 | 00:43 | 01:32 | 00:39 | 15:23 | 2 | 1 | | 1 | | | | 5 | 11 | 31 |
| 32 L JOHNSTON, ROSS | | | | 1 | 2 | 10:50 | 16 | 00:40 | 00:00 | 00:00 | 10:50 | 2 | | | 6 | | | | 0 | 1 | 0 |
| 34 D HICKEY, THOMAS | | | | | | 13:35 | 22 | 00:37 | 00:00 | 00:19 | 13:16 | | 1 | 1 | 2 | | | 1 | | | |
| 44 C PAGEAU, JEAN-GABRIEL | | | | 1 | 2 | 15:02 | 25 | 00:36 | 01:41 | 00:28 | 12:53 | 2 | 2 | | 5 | | | 2 | 11 | 6 | 65 |
| 47 CKOMAROV, LEO | | | | 1 | 2 | 13:31 | 19 | 00:42 | 00:02 | 00:19 | 13:10 | | | | 4 | | 1 | | 2 | 1 | 67 |
| 53 C CIZIKAS, CASEY | | | | | | 15:53 | 19 | 00:50 | 00:09 | 01:55 | 13:49 | 1 | | | 3 | | | 1 | 6 | 7 | 46 |
| 30 G SOROKIN, ILYA | | | | | | | | | | | | | | | | | | | | | |
| 40 G VARLAMOV, SEMYON | | | | | | | | | | | | | | | | | | | | | |
| TEAM TOTALS | 1 | 2 3 | -4 | 3 | 6 | | | | | | | 25 | 14 | 4 | 52 | 2 | 3 | 9 | 27 | 35 | 44 |
| I = I III TOTALO | יי | 2 0 | | | | | | | | | | | | | | | _ | _ | | •• | |
| | | | - | | | | | | .OI | | I | | | | | | | | | | |
| PITTSBURGH PENGUINS | | | | | PIM | TOT | QUE | | OI | еп | EV | s | A/B | | | GV | | | FW | | |
| PITTSBURGH PENGUINS | | | | | | TOT | SHF | AVG | PP | SH 03:37 | EV | s | A/B | MS | нт | I | | BS | | | |
| PITTSBURGH PENGUINS 4 DCECI, CODY | | AP | +/- | PN | PIM | 17:23 | 22 | AVG 00:47 | PP 00:00 | 03:37 | 13:46 | s | | | | I | | BS | | | |
| PITTSBURGH PENGUINS 4 DCECI, CODY 5 DMATHESON, MIKE | | A P | +/- | PN | | 17:23 17:37 | 22 23 | AVG 00:47 00:45 | PP 00:00 00:28 | 03:37 00:02 | 13:46 17:07 | s | A/B | MS | нт | I | | BS | | | |
| PITTSBURGH PENGUINS 4 DCECI, CODY 5 DMATHESON, MIKE 6 DMARINO, JOHN | | AP | +/- | PN | PIM | 17:23 17:37 18:54 | 22 23 21 | AVG 00:47 00:45 00:54 | PP 00:00 00:28 00:54 | 03:37 00:02 00:27 | 13:46 17:07 17:33 | s | A/B | MS | нт | I | | BS | | | |
| PITTSBURGH PENGUINS 4 DCECI, CODY 5 DMATHESON, MIKE 6 DMARINO, JOHN 7 CSCEVIOUR, COLTON | | A P | +/- | PN | PIM | 17:23 17:37 18:54 09:34 | 22 23 21 13 | AVG 00:47 00:45 00:54 00:44 | PP 00:00 00:28 00:54 00:00 | 03:37 00:02 00:27 00:47 | 13:46 17:07 17:33 08:47 | S 2 | A/B 2 | MS | HT 2 | GV | | BS 2 | | | |
| PITTSBURGH PENGUINS 4 DCECI, CODY 5 DMATHESON, MIKE 6 DMARINO, JOHN 7 CSCEVIOUR, COLTON 8 DDUMOULIN, BRIAN | | A P | +/- | PN | PIM | 17:23 17:37 18:54 09:34 24:46 | 22 23 21 13 28 | AVG 00:47 00:45 00:54 00:44 00:53 | PP 00:00 00:28 00:54 00:00 00:00 | 03:37 00:02 00:27 00:47 03:31 | 13:46 17:07 17:33 08:47 21:15 | S 2 1 | A/B | MS | нт | GV | TK | BS | FW | FL | F% |
| PITTSBURGH PENGUINS 4 DCECI, CODY 5 DMATHESON, MIKE 6 DMARINO, JOHN 7 CSCEVIOUR, COLTON 8 DDUMOULIN, BRIAN 9 CRODRIGUES, EVAN | | A P | +/- | PN | PIM | 17:23 17:37 18:54 09:34 24:46 11:28 | 22 23 21 13 28 19 | AVG 00:47 00:45 00:54 00:44 00:53 00:36 | PP 00:00 00:28 00:54 00:00 00:00 00:54 | 03:37 00:02 00:27 00:47 03:31 00:00 | 13:46 17:07 17:33 08:47 21:15 10:34 | \$ 2 1 1 4 | A/B 2 | MS 1 | HT 2 | GV | TK | BS 2 | FW | FL 0 | F% |
| PITTSBURGH PENGUINS 4 DCECI, CODY 5 DMATHESON, MIKE 6 DMARINO, JOHN 7 CSCEVIOUR, COLTON 8 DDUMOULIN, BRIAN 9 CRODRIGUES, EVAN 11 CGAUDREAU, FREDERICK | | A P | +/- | PN | PIM | 17:23 17:37 18:54 09:34 24:46 11:28 18:09 | 22 23 21 13 28 19 26 | AVG 00:47 00:45 00:54 00:44 00:53 00:36 00:41 | PP 00:00 00:28 00:54 00:00 00:00 00:54 00:00 | 03:37 00:02 00:27 00:47 03:31 00:00 03:09 | 13:46 17:07 17:33 08:47 21:15 10:34 15:00 | \$ 2 1 1 4 2 | A/B 2 | MS 1 2 | HT 2 | GV | TK | BS 2 | FW | FL | F% |
| PITTSBURGH PENGUINS 4 DCECI, CODY 5 DMATHESON, MIKE 6 DMARINO, JOHN 7 CSCEVIOUR, COLTON 8 DDUMOULIN, BRIAN 9 CRODRIGUES, EVAN 11 CGAUDREAU, FREDERICK 12 CASTON-REESE, ZACH | | A P | +/- | PN | PIM | 17:23 17:37 18:54 09:34 24:46 11:28 18:09 17:08 | 22 23 21 13 28 19 26 26 | AVG 00:47 00:45 00:54 00:53 00:36 00:41 00:39 | PP 00:00 00:28 00:54 00:00 00:00 00:54 00:00 00:00 | 03:37 00:02 00:27 00:47 03:31 00:00 03:09 | 13:46 17:07 17:33 08:47 21:15 10:34 15:00 13:59 | \$ 2 1 1 4 | A/B 2 2 | MS 1 | HT 2 | GV | TK | BS 2 1 3 | FW 2 9 | FL 0 7 | F% 100 56 |
| PITTSBURGH PENGUINS 4 DCECI, CODY 5 DMATHESON, MIKE 6 DMARINO, JOHN 7 CSCEVIOUR, COLTON 8 DDUMOULIN, BRIAN 9 CRODRIGUES, EVAN 11 CGAUDREAU, FREDERICK 12 CASTON-REESE, ZACH 14 CJANKOWSKI, MARK | | A P | +1+1 | PN | PIM | 17:23 17:37 18:54 09:34 24:46 11:28 18:09 17:08 10:40 | 22 23 21 13 28 19 26 26 15 | AVG 00:47 00:45 00:54 00:44 00:53 00:36 00:41 00:39 00:42 | PP 00:00 00:28 00:54 00:00 00:54 00:00 00:00 00:00 | 03:37 00:02 00:27 00:47 03:31 00:00 03:09 03:09 00:47 | 13:46 17:07 17:33 08:47 21:15 10:34 15:00 13:59 09:53 | \$ 2 1 1 4 2 3 | A/B 2 | MS 1 2 | HT 2 1 1 1 1 | 3 1 | TK | BS 2 | FW | FL 0 | F% |
| PITTSBURGH PENGUINS 4 DICECI, CODY 5 DIMATHESON, MIKE 6 DIMARINO, JOHN 7 CISCEVIOUR, COLTON 8 DIDUMOULIN, BRIAN 9 CIRODRIGUES, EVAN 11 CIGAUDREAU, FREDERICK 12 CIASTON-REESE, ZACH 14 CIJANKOWSKI, MARK 16 LIZUCKER, JASON | | A P | +/- | PN | PIM | 17:23 17:37 18:54 09:34 24:46 11:28 18:09 17:08 10:40 13:04 | 22 23 21 13 28 19 26 26 15 | AVG 00:47 00:45 00:54 00:44 00:53 00:36 00:41 00:39 00:42 | PP 00:00 00:28 00:54 00:00 00:54 00:00 00:00 00:00 00:00 00:00 00:54 | 03:37 00:02 00:27 00:47 03:31 00:00 03:09 03:09 00:47 00:00 | 13:46 17:07 17:33 08:47 21:15 10:34 15:00 13:59 09:53 12:10 | \$ 2 1 4 2 3 1 1 | A/B 2 2 | MS 1 2 1 1 | 1 1 1 2 | GV | 1 2 | BS 2 1 3 | FW 2 9 | FL 0 7 | F% 100 56 |
| PITTSBURGH PENGUINS 4 DICECI, CODY 5 DIMATHESON, MIKE 6 DIMARINO, JOHN 7 CISCEVIOUR, COLTON 8 DIDUMOULIN, BRIAN 9 CIRODRIGUES, EVAN 11 CIGAUDREAU, FREDERICK 12 CIASTON-REESE, ZACH 14 CIJANKOWSKI, MARK 16 LIZUCKER, JASON 17 RIRUST, BRYAN | | A P | +1+1 | PN | PIM | 17:23 17:37 18:54 09:34 24:46 11:28 18:09 17:08 10:40 13:04 19:19 | 22 23 21 13 28 19 26 26 15 19 27 | AVG 00:47 00:45 00:54 00:54 00:36 00:41 00:39 00:42 00:41 00:42 | PP 00:00 00:28 00:54 00:00 00:54 00:00 00:00 00:00 00:00 00:54 01:59 | 03:37 00:02 00:27 00:47 03:31 00:00 03:09 03:09 00:47 00:00 00:02 | 13:46 17:07 17:33 08:47 21:15 10:34 15:00 13:59 09:53 12:10 17:18 | \$ 2 1 4 2 3 1 1 | A/B 2 2 | MS 1 2 1 1 | 1 1 1 2 1 | 3 1 | TK | BS 2 1 3 | FW 2 9 | FL 0 7 3 | F% 100 56 |
| PITTSBURGH PENGUINS 4 DICECI, CODY 5 DIMATHESON, MIKE 6 DIMARINO, JOHN 7 CISCEVIOUR, COLTON 8 DIDUMOULIN, BRIAN 9 CIRODRIGUES, EVAN 11 CIGAUDREAU, FREDERICK 12 CIASTON-REESE, ZACH 14 CIJANKOWSKI, MARK 16 LIZUCKER, JASON 17 RIRUST, BRYAN 18 CILAFFERTY, SAM | G | A P | +1 +1 +1 | PN | PIM | 17:23 17:37 18:54 09:34 24:46 11:28 18:09 17:08 10:40 13:04 19:19 13:39 | 22 23 21 13 28 19 26 26 15 19 27 | AVG 00:47 00:45 00:54 00:54 00:36 00:41 00:39 00:42 00:41 00:42 00:45 | PP 00:00 00:28 00:54 00:00 00:54 00:00 00:00 00:54 01:59 00:00 00:00 00:54 01:59 00:00 | 03:37 00:02 00:27 00:47 03:31 00:00 03:09 03:09 00:47 00:00 00:02 | 13:46 17:07 17:33 08:47 21:15 10:34 15:00 13:59 09:53 12:10 17:18 13:39 | \$ 2 1 1 4 2 3 1 1 1 | A/B 2 2 | MS 1 2 1 1 | 1 1 1 1 2 1 5 | 3 1 | 1 2 1 | 3 2 1 2 | 2 9 6 | FL 0 7 3 0 0 | F% 100 56 67 |
| PITTSBURGH PENGUINS 4 DICECI, CODY 5 DIMATHESON, MIKE 6 DIMARINO, JOHN 7 CISCEVIOUR, COLTON 8 DIDUMOULIN, BRIAN 9 CIRODRIGUES, EVAN 11 CIGAUDREAU, FREDERICK 12 CIASTON-REESE, ZACH 14 CIJANKOWSKI, MARK 16 LIZUCKER, JASON 17 RIRUST, BRYAN 18 CILAFFERTY, SAM 19 CIMCCANN, JARED | | A P | +1 +1 +1 | PN | PIM | 17:23 17:37 18:54 09:34 24:46 11:28 18:09 17:08 10:40 13:04 19:19 13:39 12:21 | 22 23 21 13 28 19 26 26 15 19 27 18 | AVG 00:47 00:45 00:54 00:44 00:53 00:36 00:41 00:39 00:42 00:41 00:42 00:45 00:41 | PP 00:00 00:28 00:54 00:00 00:54 00:00 00:00 00:54 01:59 00:00 01:59 | 03:37 00:02 00:27 00:47 03:31 00:00 03:09 00:47 00:00 00:02 00:00 00:00 | 13:46 17:07 17:33 08:47 21:15 10:34 15:00 13:59 09:53 12:10 17:18 13:39 10:22 | \$ 2 1 4 2 3 1 1 | 2 2 2 | MS 1 2 1 1 | 1 1 1 1 5 1 | 3 1 | 1 2 | BS 2 1 3 | FW 2 9 | FL 0 7 3 | F% 100 56 |
| PITTSBURGH PENGUINS 4 DICECI, CODY 5 DIMATHESON, MIKE 6 DIMARINO, JOHN 7 CISCEVIOUR, COLTON 8 DIDUMOULIN, BRIAN 9 CIRODRIGUES, EVAN 11 CIGAUDREAU, FREDERICK 12 CIASTON-REESE, ZACH 14 CIJANKOWSKI, MARK 16 LIZUCKER, JASON 17 RIRUST, BRYAN 18 CILAFFERTY, SAM 19 CIMCCANN, JARED 28 DIPETTERSSON, MARCUS | G | A P 2 2 2 2 2 1 1 1 1 1 | +1 +1 +1 | PN | PIM | 17:23 17:37 18:54 09:34 24:46 11:28 18:09 17:08 10:40 13:04 19:19 13:39 12:21 14:41 | 22 23 21 13 28 19 26 26 15 19 27 18 18 | AVG 00:47 00:45 00:54 00:54 00:36 00:41 00:39 00:42 00:41 00:42 00:45 00:41 00:51 | PP 00:00 00:28 00:54 00:00 00:00 00:00 00:54 00:59 00:00 00:54 00:59 00:00 00:59 00:00 00:59 00:00 | 03:37 00:02 00:27 00:47 03:31 00:00 03:09 03:09 00:47 00:00 00:02 00:00 00:00 00:00 | 13:46 17:07 17:33 08:47 21:15 10:34 15:00 13:59 09:53 12:10 17:18 13:39 10:22 14:35 | \$ 2 1 1 4 2 3 1 1 1 4 4 | A/B 2 2 | MS 1 2 1 1 | 1 1 1 1 5 1 2 | 3 1 | 1 2 1 | 3 2 1 2 | 2 9 6 | FL 0 7 3 0 0 | F% 100 56 67 |
| PITTSBURGH PENGUINS 4 DICECI, CODY 5 DIMATHESON, MIKE 6 DIMARINO, JOHN 7 CISCEVIOUR, COLTON 8 DIDUMOULIN, BRIAN 9 CIRODRIGUES, EVAN 11 CIGAUDREAU, FREDERICK 12 CIASTON-REESE, ZACH 14 CIJANKOWSKI, MARK 16 LIZUCKER, JASON 17 RIRUST, BRYAN 18 CILAFFERTY, SAM 19 CIMCCANN, JARED 28 DIPETTERSSON, MARCUS 57 CIANGELLO, ANTHONY | G | A P | +1 +1 +1 | PN 1 | PIM 2 | 17:23 17:37 18:54 09:34 24:46 11:28 18:09 17:08 10:40 13:04 19:19 13:39 12:21 14:41 08:23 | 22 23 21 13 28 19 26 26 15 19 27 18 18 17 | AVG 00:47 00:45 00:54 00:44 00:53 00:36 00:41 00:39 00:42 00:42 00:45 00:41 00:51 00:38 | PP 00:00 00:28 00:54 00:00 00:00 00:00 00:54 01:59 00:00 01:59 00:00 00:38 | 03:37 00:02 00:27 00:47 03:31 00:00 03:09 03:09 00:47 00:00 00:02 00:00 00:00 00:00 00:00 | 13:46 17:07 17:33 08:47 21:15 10:34 15:00 13:59 09:53 12:10 17:18 13:39 10:22 14:35 07:45 | \$ 2 1 1 4 2 3 1 1 1 4 4 | 2 2 2 | 2 1 1 1 | 1 1 1 1 5 1 2 2 | 3 1 | 1 2 1 | 3 2 1 2 | 2 9 6 | FL 0 7 3 0 0 | F% 100 56 67 |
| PITTSBURGH PENGUINS 4 DICECI, CODY 5 DIMATHESON, MIKE 6 DIMARINO, JOHN 7 CISCEVIOUR, COLTON 8 DIDUMOULIN, BRIAN 9 CIRODRIGUES, EVAN 11 CIGAUDREAU, FREDERICK 12 CIASTON-REESE, ZACH 14 CIJANKOWSKI, MARK 16 LIZUCKER, JASON 17 RIRUST, BRYAN 18 CILAFFERTY, SAM 19 CIMCCANN, JARED 28 DIPETTERSSON, MARCUS 57 CIANGELLO, ANTHONY 58 DILETANG, KRIS | G | A P 2 2 2 2 2 1 1 1 1 1 | +1 +1 +1 | PN 1 | PIM 2 | 17:23 17:37 18:54 09:34 24:46 11:28 18:09 17:08 10:40 13:04 19:19 13:39 12:21 14:41 08:23 24:30 | 22 23 21 13 28 19 26 26 15 19 27 18 18 17 13 28 | AVG 00:47 00:45 00:54 00:53 00:36 00:41 00:39 00:42 00:42 00:45 00:41 00:51 00:38 00:52 | PP 00:00 00:28 00:54 00:00 00:54 00:00 00:00 00:54 01:59 00:00 01:59 00:00 00:38 01:59 | 03:37 00:02 00:27 00:47 03:31 00:00 03:09 03:09 00:47 00:00 00:00 00:00 00:00 00:00 00:00 00:25 | 13:46 17:07 17:33 08:47 21:15 10:34 15:00 13:59 09:53 12:10 17:18 13:39 10:22 14:35 07:45 22:06 | \$ 2 1 1 4 2 3 1 1 1 4 4 | 2 2 2 | MS 1 2 1 1 | HT 2 1 1 1 1 2 1 5 1 2 2 3 | 3 1 1 | 1 2 1 1 | 3 2 1 2 1 | 2 9 6 | FL 0 7 3 0 0 | F% 100 56 67 |
| PITTSBURGH PENGUINS 4 DCECI, CODY 5 DMATHESON, MIKE 6 DMARINO, JOHN 7 CSCEVIOUR, COLTON 8 DDUMOULIN, BRIAN 9 CRODRIGUES, EVAN 11 CGAUDREAU, FREDERICK 12 CASTON-REESE, ZACH 14 CJANKOWSKI, MARK 16 L ZUCKER, JASON 17 RRUST, BRYAN 18 CLAFFERTY, SAM 19 CMCCANN, JARED 28 DPETTERSSON, MARCUS 57 CANGELLO, ANTHONY 58 DLETANG, KRIS 59 CGUENTZEL, JAKE | G | A P 2 2 2 2 2 1 1 1 1 1 | +1 +1 +1 | PN 1 | PIM 2 | 17:23 17:37 18:54 09:34 24:46 11:28 18:09 17:08 10:40 13:04 19:19 13:39 12:21 14:41 08:23 24:30 20:40 | 22 23 21 13 28 19 26 26 15 19 27 18 18 17 13 28 28 | AVG 00:47 00:45 00:54 00:53 00:36 00:41 00:39 00:42 00:41 00:42 00:45 00:45 00:41 00:51 00:38 00:52 00:44 | PP 00:00 00:28 00:54 00:00 00:54 00:00 00:00 00:54 01:59 00:00 00:54 01:59 00:00 00:38 01:59 02:15 | 03:37 00:02 00:27 00:47 03:31 00:00 03:09 00:47 00:00 00:00 00:00 00:00 00:06 00:06 00:06 | 13:46 17:07 17:33 08:47 21:15 10:34 15:00 13:59 09:53 12:10 17:18 13:39 10:22 14:35 07:45 22:06 18:19 | \$ 2 1 1 4 2 3 1 1 1 4 2 2 1 1 1 1 1 1 1 1 1 1 1 1 1 1 | 2 2 2 | 2 1 1 1 1 2 | 1 1 1 1 5 1 2 2 | 3 1 | 1 2 1 | 3 2 1 2 2 2 2 | 2 9 6 | FL 0 7 3 | 100 56 67 100 25 |
| PITTSBURGH PENGUINS 4 DCECI, CODY 5 DMATHESON, MIKE 6 DMARINO, JOHN 7 CSCEVIOUR, COLTON 8 DDUMOULIN, BRIAN 9 CRODRIGUES, EVAN 111 CGAUDREAU, FREDERICK 12 CASTON-REESE, ZACH 14 CJANKOWSKI, MARK 16 L ZUCKER, JASON 17 RRUST, BRYAN 18 CLAFFERTY, SAM 19 CMCCANN, JARED 28 DPETTERSSON, MARCUS 57 CANGELLO, ANTHONY 58 DLETANG, KRIS 59 CGUENTZEL, JAKE 87 CCROSBY, SIDNEY | G | A P 2 2 2 2 2 1 1 1 1 1 | +1 +1 +1 | PN 1 | PIM 2 | 17:23 17:37 18:54 09:34 24:46 11:28 18:09 17:08 10:40 13:04 19:19 13:39 12:21 14:41 08:23 24:30 | 22 23 21 13 28 19 26 26 15 19 27 18 18 17 13 28 | AVG 00:47 00:45 00:54 00:53 00:36 00:41 00:39 00:42 00:42 00:45 00:41 00:51 00:38 00:52 | PP 00:00 00:28 00:54 00:00 00:54 00:00 00:00 00:54 01:59 00:00 01:59 00:00 00:38 01:59 | 03:37 00:02 00:27 00:47 03:31 00:00 03:09 03:09 00:47 00:00 00:00 00:00 00:00 00:00 00:00 00:25 | 13:46 17:07 17:33 08:47 21:15 10:34 15:00 13:59 09:53 12:10 17:18 13:39 10:22 14:35 07:45 22:06 18:19 | \$ 2 1 1 4 2 3 1 1 1 4 2 2 1 1 1 1 1 1 1 1 1 1 1 1 1 1 | 2 2 2 | 2 1 1 1 | HT 2 1 1 1 1 2 1 5 1 2 2 3 | 3 1 1 | 1 2 1 1 | 3 2 1 2 1 | 2 9 6 | FL 0 7 3 0 0 | F% 100 56 67 |
| PITTSBURGH PENGUINS 4 DCECI, CODY 5 DMATHESON, MIKE 6 DMARINO, JOHN 7 CSCEVIOUR, COLTON 8 DDUMOULIN, BRIAN 9 CRODRIGUES, EVAN 11 CGAUDREAU, FREDERICK 12 CASTON-REESE, ZACH 14 CJANKOWSKI, MARK 16 L ZUCKER, JASON 17 R RUST, BRYAN 18 CLAFFERTY, SAM 19 C MCCANN, JARED 28 D PETTERSSON, MARCUS 57 C ANGELLO, ANTHONY 58 D LETANG, KRIS 59 C GUENTZEL, JAKE 87 C CROSBY, SIDNEY 1 G DESMITH, CASEY | G | A P 2 2 2 2 2 1 1 1 1 1 | +1 +1 +1 | PN 1 | PIM 2 | 17:23 17:37 18:54 09:34 24:46 11:28 18:09 17:08 10:40 13:04 19:19 13:39 12:21 14:41 08:23 24:30 20:40 | 22 23 21 13 28 19 26 26 15 19 27 18 18 17 13 28 28 | AVG 00:47 00:45 00:54 00:53 00:36 00:41 00:39 00:42 00:41 00:42 00:45 00:45 00:41 00:51 00:38 00:52 00:44 | PP 00:00 00:28 00:54 00:00 00:54 00:00 00:00 00:54 01:59 00:00 00:54 01:59 00:00 00:38 01:59 02:15 | 03:37 00:02 00:27 00:47 03:31 00:00 03:09 00:47 00:00 00:00 00:00 00:00 00:06 00:06 00:06 | 13:46 17:07 17:33 08:47 21:15 10:34 15:00 13:59 09:53 12:10 17:18 13:39 10:22 14:35 07:45 22:06 18:19 | \$ 2 1 1 4 2 3 1 1 1 4 2 2 1 1 1 1 1 1 1 1 1 1 1 1 1 1 | 2 2 2 | 2 1 1 1 1 2 | HT 2 1 1 1 1 2 1 5 1 2 2 3 | 3 1 1 | 1 2 1 1 | 3 2 1 2 2 2 2 | 2 9 6 | FL 0 7 3 | 100 56 67 100 25 |
| PITTSBURGH PENGUINS 4 DCECI, CODY 5 DMATHESON, MIKE 6 DMARINO, JOHN 7 CSCEVIOUR, COLTON 8 DDUMOULIN, BRIAN 9 CRODRIGUES, EVAN 11 CGAUDREAU, FREDERICK 12 CASTON-REESE, ZACH 14 CJANKOWSKI, MARK 16 L ZUCKER, JASON 17 R RUST, BRYAN 18 C LAFFERTY, SAM 19 C MCCANN, JARED 28 D PETTERSSON, MARCUS 57 CANGELLO, ANTHONY 58 D LETANG, KRIS 59 C GUENTZEL, JAKE 87 C CROSBY, SIDNEY | 1 1 | A P 2 2 2 2 2 2 1 1 1 1 1 1 1 1 1 1 1 1 1 | +/- | PN 1 1 2 1 1 1 1 1 1 1 1 1 1 1 1 1 1 1 1 | PIM 2 | 17:23 17:37 18:54 09:34 24:46 11:28 18:09 17:08 10:40 13:04 19:19 13:39 12:21 14:41 08:23 24:30 20:40 | 22 23 21 13 28 19 26 26 15 19 27 18 18 17 13 28 28 | AVG 00:47 00:45 00:54 00:53 00:36 00:41 00:39 00:42 00:41 00:42 00:45 00:45 00:41 00:51 00:38 00:52 00:44 | PP 00:00 00:28 00:54 00:00 00:54 00:00 00:00 00:54 01:59 00:00 00:54 01:59 00:00 00:38 01:59 02:15 | 03:37 00:02 00:27 00:47 03:31 00:00 03:09 00:47 00:00 00:00 00:00 00:00 00:06 00:06 00:06 | 13:46 17:07 17:33 08:47 21:15 10:34 15:00 13:59 09:53 12:10 17:18 13:39 10:22 14:35 07:45 22:06 18:19 | \$ 2 1 1 4 2 3 1 1 1 4 2 2 1 1 1 1 1 1 1 1 1 1 1 1 1 1 | 2 2 2 | 2 1 1 1 1 1 | HT 2 1 1 1 1 2 1 5 1 2 2 3 | 3 1 1 | 1 2 1 1 | 3 2 1 2 2 2 2 | 2 9 6 1 2 | FL 0 7 3 | 100 56 67 100 25 |





PLAYERS



GOALS IN A GAME LAST: (3 times), 03.29.21 vs. NYI

ASSISTS IN A GAME LAST: (2 times), 04.01.21 at BOS

POINTS IN A GAME LAST: (5 times). 04.01.21 at BOS (1A)

SHOTS ON GOAL LAST: (1 time), 03.15.21 vs. BOS

PENALTY MINUTES LAST: (1 time), 03.20.21 at NJD

GOAL STREAK LAST: N/A

ASSIST STREAK LAST: N/A

POINT STREAK LAST: 03.29.21-04.01.21 [1G-1A]

HAT TRICKS LAST: N/A



SOCIAL



| @Anthony_Angello



@Anthony Angello

ANTHONY ANGELLO

6-5

210

RIGHT

SIGNED THROUGH

2021.22

PRONOUNCED | AN-gehl-oh, AN-thuh-nee

DOB | 3/6/96

BIRTHPLACE | Albany, NY



ACQUIRED | Drafted by Penguins in the 5th round (145th overall) of the 2014 NHL Draft.

WBS GOAL SCORING LEADERS 2018-21

| Anthony Angello | 38 |
|-----------------|----|
| Adam Johnson | 28 |
| Ryan Haggerty | 26 |
| Sam Miletic | 23 |
| Jordy Bellerive | 22 |

2019-20 WBS PENGUINS AHL MAN OF THE YEAR AWARD

NAMED THE TEAM'S WINNER OF THE IOA/AMERICAN SPECIALTY AHL MAN OF THE YEAR AWARD IN 2019-20 FOR HIS OUTSTANDING CONTRIBUTIONS TO THE NORTHEASTERN PA COMMUNITY.

2020.21 HIGHLIGHTS

- Split the season between Pittsburgh (19 GP), the taxi squad and WBS (10 GP).
- Scored his first NHL goal of the season, and second career goal, on March 11 in Buffalo, the city he grew up watching NHL games in as a native of nearby Manlius,

PROFESSIONAL CAREER

- Played three-plus seasons in the American Hockey League with Wilkes-Barre/Scranton.
- Made his NHL debut with Pittsburgh on Jan. 31, 2020 vs. Philadelphia. Scored first-career NHL goal on Feb. 18, 2020 vs. Toronto.
- Matched a career high in goals (16) with WBS in 2019-20 despite playing in just 48 games, 17 less than the previous season when he originally scored 16.
- Set career highs in games played (65), goals (16), assists (13), points (29), plus-minus (+17) and shots (128) in
- Notched a two-goal game against Charlotte in the 2018 Calder Cup playoffs.


AMATEUR CAREER

- Played three seasons of college hockey with Cornell of the ECAC from 2015-18. Totaled 102 games, 36 goals, 34 assists, 70 points and a plus-31 during his collegiate career at Cornell
- Scored a team-leading 11 goals during his freshman campaign in 2015-16. Became the first freshman since 2006-07 (Colin Greening) to lead team in goals as a
- Played two years for Omaha of the United States Hockey League from 2013-15. Tallied 30 goals and 56 points.
- Named an All-State First Team selection in 2013 after averaging four points per game with Fayetteville-Manlius High School.

INTERNATIONAL

■ Won a gold medal at 2014 Junior A World Challenge with Team USA, posting three assists and five points.

- Named WBS Penguins' AHL Man of the Year in 2019-20 for his outstanding contributions to the Northeastern, PA community.
- Started a reading initiative called "Anthony's Book Club", a program designed to encourage reading for children and young adults. Angello and his teammates spent time with more than 250 young readers during the program's first season in 2019-20.
- Studied Agriculture and Life Sciences at Cornell.
- Named a USHL Scholar Athlete (2013-14) and member of National Honor Society and Science Honor Society.
- Uncle, Jason Hover, played hockey at Air Force Academy.



CAREER STATISTICS

| | | | KEG | ULAI | (SE | ASUN | | | | | | | ľ |
|-----------|----------------------|---------|-----|------|------|------|-----|-----|----|----|----|-----|---|
| YEAR | TEAM | LEAGUE | GP | | | PTS | PIM | | PP | SH | GW | | |
| 2011-12 | Syracuse | EMJHL | 36 | 11 | 21 | 32 | 18 | | | | | | |
| | Fayetteville-Manlius | USHS | 18 | 32 | 31 | 63 | | | | | | | |
| 2012-13 | Syracuse | EMJHL | 40 | 31 | 29 | 60 | 60 | | | | | | |
| | Fayetteville-Manlius | USHS | 16 | 34 | 31 | 65 | 40 | | | | | | |
| 2013-14 | Omaha | USHL | 58 | 11 | 10 | 21 | 85 | -10 | 1 | 0 | 1 | 75 | |
| 2014-15 | Omaha | USHL | 56 | 19 | 16 | 35 | 90 | 9 | 3 | 2 | 2 | 110 | |
| | United States | WJAC-19 | 4 | 2 | 3 | 5 | 0 | | | | | | |
| 2015-16 | Cornell | ECAC | 34 | 11 | 13 | 24 | 26 | 9 | 3 | 0 | 3 | 70 | |
| 2016-17 | Cornell | ECAC | 35 | 12 | 8 | 20 | 51 | 6 | 2 | 0 | 2 | 79 | |
| 2017-18 | Cornell | ECAC | 33 | 13 | 13 | 26 | 42 | 16 | 2 | 0 | 5 | 77 | |
| | Wilkes-Barre | AHL | 2 | 0 | 0 | 0 | 0 | 0 | 0 | 0 | 0 | 4 | |
| 2018-19 | Wilkes-Barre | AHL | 65 | 16 | 13 | 29 | 53 | 17 | 3 | 1 | 0 | 128 | |
| 2019-20 | PITTSBURGH | NHL | 8 | 1 | 0 | 1 | 4 | -1 | 0 | 0 | 0 | 5 | |
| | Wilkes-Barre | AHL | 48 | 16 | 9 | 25 | 55 | -11 | 2 | 0 | 3 | 108 | |
| 2020-21 | PITTSBURGH | NHL | 19 | 2 | 2 | 4 | 8 | 4 | 1 | 0 | 0 | 19 | |
| | Wilkes-Barre | AHL | 10 | 6 | 4 | 10 | 13 | 0 | 1 | 0 | 0 | 22 | |
| PIT/NHL T | OTALS | | 27 | 3 | 2 | 5 | 12 | 3 | 1 | 0 | 0 | 24 | |

PLAYOFFS

| 0.0 | | | 570 | B11.4 |
|-----|---|---|-----|-------|
| GP | | | PTS | PIM |
| 4 | 0 | 1 | 1 | 4 |
| 1 | 1 | 2 | 3 | |
| 3 | 1 | 3 | 4 | 2 |
| | | | | |
| 4 | 0 | 1 | 1 | 4 |
| 3 | 1 | 1 | 2 | 4 |
| | | | | |
| | | | | |
| | | | | |
| | | | | |
| 2 | 2 | 0 | 2 | 2 |
| | | | | |
| | | | | |
| | | | | |
| | | | | |
| | | | | |
| | | | | |
| | | | | |



GOALS IN A GAME LAST: (3 times), 10.13.19 at WPG

ASSISTS IN A GAME LAST: (2 times), 12.20.19 at EDM

POINTS IN A GAME LAST: [2 times], 10.13.19 at WPG [2G-1A]

SHOTS ON GOAL LAST: (5 times), 02.11.21 at NYI

PENALTY MINUTES LAST: (1 time), 01.08.19 vs. FLA

GOAL STREAK LAST: 02.11.21-02.16.21 [3]

ASSIST STREAK 04.20.21-04.22.21 [2]

POINT STREAK 02.11.21-02.18.21 (3G-1A)

HAT TRICKS LAST: N/A



SOCIAL



N/A



| @reesensteen

ZACH ASTON-REESE

6-0

204

LEFT

SIGNED THROUGH

2020.21

PRONOUNCED | AS-tuhn-REES, ZAK

BIRTHPLACE | Staten Island, NY **DOB** | 8/10/94

ACQUIRED | Signed as free agent on March 14, 2017.

CAREER HIGHS SET

2018.19 SEASON

POINTS

PLUS-MINUS

2017 HOBEY BAKER FINALIST | BEST PLAYER IN COLLEGE HOCKEY

2020.21 HIGHLIGHTS

- Appeared in his third full NHL season with Pittsburgh.
- Recorded a new career high of nine goals.
- Recorded a career-long three-game goal streak from Feb. 11-14 to begin his season after recovering from offseason shoulder surgery.

PROFESSIONAL CAREER

- Played three-plus seasons in the NHL with Pittsburgh from 2017-21.
- Set career highs in assists (9), points (17) and plusminus (+12) in 2018-19.
- Played his first-career NHL game Feb. 3, 2018 at New Jersey, Recorded his first-career NHL points (assist) on Feb. 9, 2018 at Dallas, and first-career NHL goals (2) Feb. 13, 2018 vs. Ottawa.
- Made his playoff debut against Philadelphia in the 2018 First Round. His first playoff run ended prematurely when he suffered a broken jaw and concussion against Washington in Round Two.
- Spent most of his first full professional season with Wilkes-Barre/Scranton of the American Hockey League in 2017-18, recording 29 points (9G-20A) in 41 games played. Also played the first month of the 2018-19 season with WBS before a permanent call-up, tallying nine points (6G-3A) in 11 games - including his first professional hat trick on Nov. 4 at Bridgeport.
- Was a highly sought-after free agent following his spectacular senior season at Northeastern. Signed with Pittsburgh following conclusion of college career on March 14, 2017.

AMATEUR CAREER

- Was one of three finalists for the 2017 Hobey Baker Award, given to the best player in college hockey, during his senior season with Northeastern.
- Had a breakout senior year with Northeastern in 2016-17. Posted career highs in goals (31), assists (32), points

- (63), power-play goals (13) and shots (161). His 31 goals led the entire NCAA, while his 63 points tied for first.
- In 2016-17 with Northeastern, he became just the third player in NCAA history to post 50-plus points in 30 games or less (Kyle Connor, Michigan, 2015-16; Johnny Gaudreau, Boston College, 2013-14) when he recorded an NCAA-best 63 points.
- Finished college career with 148 points (66G-82A) and plus-47 in 145 total games.
- Received numerous accolades during collegiate career at Northeastern. Named Hockey East Player of the Year, Hockey East First-Team All-Star and CCM Hockey All-American Team in 2017. Voted Second-Team Hockey
- Played three years of USHL hockey with Des Moines and Lincoln from 2010-13. Totaled 50 points (16G-34A) in 138-career games. Was selected to the USHL/NHL Top Prospects Game in 2011-12.

- Earned an undergraduate degree in graphic design. He designed the cover for the Penguins' game day program - IceTime - for the team's St. Patrick's Day game in 2019.
- Father, William, is a Pittsburgh native. Though Zach grew up in Staten Island, NY, the family was raised on Pittsburgh sports. One of Aston-Reese's fondest memories was watching the Penguins win the '09 Stanley Cup with his brother, William Jr., and father. William Jr. works in the Pittsburgh area at Covestro.
- Mother, Carolyn, co-owns an embroidery shop called 'Wicked Stitches' in NY.
- Teamed up with Fox's Pizza Den and teammates Bryan Rust and Marcus Pettersson to donate 500 pizzas to community centers during Covid-19 pandemic.



5+
NHL SEASONS

| | | | REG | ULA | R SE | ASON | | | | | | | PLA | YOFF | S | | |
|----------|--------------|--------|-----|-----|------|------|-----|----|----|----|----|-----|-----|------|---|-----|-----|
| YEAR | TEAM | LEAGUE | GP | | | PTS | PIM | | PP | SH | GW | | GP | | | PTS | PIM |
| 2010-11 | Des Moines | USHL | 2 | 0 | 0 | 0 | 2 | 0 | 0 | 0 | 0 | 4 | | | | | |
| | Lincoln | USHL | 25 | 2 | 3 | 5 | 4 | 1 | 0 | 0 | 1 | 23 | 1 | 0 | 0 | 0 | 5 |
| 2011-12 | Lincoln | USHL | 53 | 5 | 10 | 15 | 69 | -4 | 1 | 0 | 2 | 89 | 8 | 1 | 2 | 3 | 8 |
| 2012-13 | Lincoln | USHL | 60 | 9 | 21 | 30 | 113 | 14 | 1 | 0 | 1 | 132 | 5 | 3 | 2 | 5 | 4 |
| 2013-14 | Northeastern | HE | 35 | 8 | 11 | 19 | 22 | 8 | 1 | 0 | 4 | 67 | 7-5 | | | | |
| 2014-15 | Northeastern | HE | 31 | 13 | 10 | 23 | 60 | 8 | 5 | 0 | 3 | 88 | 7-4 | | | | |
| 2015-16 | Northeastern | HE | 41 | 14 | 29 | 43 | 28 | 18 | 5 | 0 | 3 | 143 | | | | | |
| 2016-17 | Northeastern | HE | 38 | 31 | 32 | 63 | 72 | 13 | 13 | 4 | 3 | 161 | | | | | |
| | Wilkes-Barre | AHL | 10 | 3 | 5 | 8 | 7 | 2 | 1 | 0 | 1 | 25 | | | | | |
| 2017-18 | PITTSBURGH | NHL | 16 | 4 | 2 | 6 | 2 | 2 | 0 | 0 | 1 | 20 | 9 | 0 | 1 | 1 | 4 |
| | Wilkes-Barre | AHL | 41 | 9 | 20 | 29 | 49 | 21 | 1 | 1 | 3 | 78 | | | | | |
| 2018-19 | PITTSBURGH | NHL | 43 | 8 | 9 | 17 | 26 | 12 | 0 | 1 | 1 | 76 | 4 | 0 | 0 | 0 | 0 |
| | Wilkes-Barre | AHL | 11 | 6 | 3 | 9 | 18 | 3 | 2 | 1 | 0 | 41 | | | | | |
| 2019-20 | PITTSBURGH | NHL | 57 | 6 | 7 | 13 | 28 | 6 | 0 | 1 | 0 | 98 | 4 | 0 | 1 | 1 | 2 |
| 2020-21 | PITTSBURGH | NHL | 45 | 9 | 6 | 15 | 15 | 10 | 0 | 1 | 0 | 79 | | | | | |
| PIT/NHLT | OTALS | | 161 | 27 | 24 | 51 | 71 | 30 | 0 | 3 | 2 | 273 | 17 | 0 | 2 | 2 | 6 |



GOALS IN A GAME LAST: (1 time), 03.25.19 at NYR

ASSISTS IN A GAME LAST: [1 time]. 01.04.20 at MTL

POINTS IN A GAME LAST: (5 times). 04.22.21 vs. NJD (1G-1A)

SHOTS ON GOAL LAST: (1 time), 11.02.19 vs. EDM

PENALTY MINUTES LAST: (1 time), 10.10.19 vs. ANA

GOAL STREAK LAST: 04.18.21-04.22.21 [3]

ASSIST STREAK 03.11.21-03.13.21 (2)

POINT STREAK 04.17.21-04.22.21 (3G-2A)

HAT TRICKS LAST: N/A



SOCIAL





N/A

TEDDY BLUEGER

6-0

185

LEFT

SIGNED THROUGH

2020.21

PRONOUNCED | BLEW-guhr, TEH-dee

DOB | 8/15/94

BIRTHPLACE | Riga, Latvia



ACQUIRED | Drafted by Penguins in the 2nd round (52nd overall) of the 2012 NHL Draft.

CURRENT PENGUINS TO SCORE FIRST NHL GOAL ON FIRST SHOT

Jake Guentzel 11.21.16 vs. NYR Teddy Blueger 02.01.19 vs. OTT Radim Zohorna 03.25.21 vs. BUF



Peteris Skudra 1997-00 Victors Ignatievs 1998-99

Teddy Blueger 2018-Present

2020.21 HIGHLIGHTS

- Led the team with three shorthanded goals. His three shorthanded goals were the most by a Penguin in a single season since Eric Fehr's four in 2015-16.
- Tied his career-long point streak of four games from March 7-13 (1G-3A).
- Scored the third 5-on-3 shorthanded goal in Penguins history on Jan. 19 vs. Washington.
- Limited to 43 games due to various injuries.

PROFESSIONAL CAREER

- Played three seasons in the NHL with Pittsburgh.
- Became just the third Latvian player to suit up for Pittsburgh (23rd in NHL history).
- Set career highs across the board in games played (69), goals (9), assists (13), points (22) and game-winning goals (2) in 2019-20.
- Scored first-career playoff goal in Game 3 of the Qualifying Round vs. Montreal in 2020.
- Made his NHL debut on Jan. 30, 2019 vs. Tampa Bay. Scored his first-career goal the following game (Feb. 1 vs. Ottawa) on his first-career shot.
- Played three-plus seasons of pro hockey with Pittsburgh and in the American Hockey League with Wilkes-Barre/ Scranton from 2016-19. Totaled 179 games played, 49 goals, 66 assists and 115 points in the AHL. Has also appeared in 18 postseason games.
- Made the jump to the NHL in 2018-19 after scoring 21 goals in the American Hockey League, ranking fourth at the time of his recall.
- Served as an alternate captain for Wilkes-Barre/ Scranton of the AHL in 2018-19.
- Set career highs in 2017-18 with WBS in games played (70), goals (21-t), assists (24-t), points (45), gamewinning goals (5), overtime goals (4) and shots (134). Ranked third on the team in scoring.
- Set career-high with five game-winning goals for WBS in 2017-18. Scored four of five game-winners in overtime.

His four OT goals led the entire AHL.

AMATEUR CAREER

- Played four seasons of college hockey at Minnesota State-Mankato from 2012-16.
- Won Western Collegiate Hockey Association tournament championship in back-to-back seasons (2013-14, '14-15).
- First All-Star Team for the WCHA during his senior campaign with Minnesota State-Mankato. Finished second in league scoring with 35 points (11G-24A).
- Finished college career with 108 points (31G-77A) in 155 games.
- Played two years of prep hockey at Shattuck-St. Mary's in Minnesota from 2009-11 - the same school attended by Sidney Crosby. Blueger helped Shattuck-St. Mary's win back-to-back National Championships in 2010-11 and '11-12.

INTERNATIONAL CAREER

- Represented Latvia in eight major international tournaments: three World Junior Championships (2012, '13, '14), two World Under-18 Junior Championships (2011, '12) and three World Championships (2017, '18, '19).
- During the 2019 World Championship, Blueger took the most faceoffs of any player in the preliminary round and finished with an impressive 62.7-percent success rate in the circle

- Attended Shattuck-St. Mary's in Minnesota after watching a Penguins-Wild hockey game and hearing that Sidney Crosby attended the school.
- Blueger's favorite road city is St. Paul, Minnesota.
- Speaks several different languages.
- Teamed up with Fox's Pizza Den and teammates Tristan Jarry, Sam Lafferty and John Marino to donate 1,000 pizzas to five community centers in Pittsburgh during the Covid-19 pandemic.



NHL SEASONS

| | | | KLU | ULAI | (SL) | 43UN | | | | | | | | 1011 | 3 | | |
|----------|--------------|--------|-----|------|-------|------|-----|----|----|----|----|-----|----|------|---|-----|-----|
| YEAR | TEAM | LEAGUE | GP | | | PTS | PIM | | PP | SH | GW | | GP | | | PTS | PIM |
| 2009-10 | Shattuck | HS-MN | 53 | 20 | 40 | 60 | 84 | | | | | | | | | | |
| 2010-11 | Shattuck | HS-MN | 54 | 24 | 42 | 66 | 32 | | | | | | | | | | |
| | Latvia | WJ-18 | 4 | 4 | 1 | 5 | 0 | 4 | | | | | | | | | |
| 2011-12 | Shattuck | HS-MN | 51 | 24 | 64 | 88 | 63 | | | | | | | | | | |
| | Latvia | WJ-18 | 6 | 2 | 2 | 4 | 6 | -6 | | | | | | | | | |
| | Latvia | WJC | 6 | 1 | 2 | 3 | 2 | -5 | | | | | | | | | |
| 2012-13 | Minn-Mankato | WCHA | 37 | 6 | 13 | 19 | 40 | -2 | 1 | 0 | 2 | | | | | | |
| | Latvia | WJC | 6 | 1 | 1 | 2 | 8 | -8 | 1 | 0 | 0 | 18 | | | | | |
| 2013-14 | Minn-Mankato | WCHA | 40 | 4 | 22 | 26 | 55 | 2 | 2 | 0 | 1 | 85 | | | | | |
| | Latvia | WJC | 3 | 0 | 1 | 1 | 8 | -4 | | | | | | | | | |
| 2014-15 | Minn-Mankato | WCHA | 37 | 10 | 18 | 28 | 26 | 9 | 4 | 1 | 3 | 103 | | | | | |
| 2015-16 | Minn-Mankato | WCHA | 41 | 11 | 24 | 35 | 29 | 10 | 3 | 1 | 7 | 106 | | | | | |
| | Wilkes-Barre | AHL | 10 | 0 | 0 | 0 | 2 | -2 | 0 | 0 | 0 | 12 | 10 | 0 | 1 | 1 | 4 |
| 2016-17 | Wilkes-Barre | AHL | 54 | 7 | 24 | 31 | 20 | 24 | 1 | 0 | 2 | 83 | 5 | 1 | 0 | 1 | 2 |
| | Latvia | WC | 7 | 1 | 0 | 1 | 6 | -1 | | | | 6 | | | | | |
| 2017-18 | Wilkes-Barre | AHL | 70 | 21 | 24 | 45 | 43 | 16 | 2 | 1 | 5 | 134 | 3 | 0 | 2 | 2 | 4 |
| | Latvia | WC | 5 | 1 | 2 | 3 | 0 | 1 | 0 | 0 | 0 | 6 | | | | | |
| 2018-19 | PITTSBURGH | NHL | 28 | 6 | 4 | 10 | 15 | 7 | 0 | 1 | 1 | 33 | 1 | 0 | 0 | 0 | 0 |
| | Wilkes-Barre | AHL | 45 | 21 | 18 | 39 | 18 | 20 | 6 | 1 | 1 | 123 | | | | | |
| | Latvia | WC | 7 | 1 | 3 | 4 | 6 | -5 | | | | | | | | | |
| 2019-20 | PITTSBURGH | NHL | 69 | 9 | 13 | 22 | 25 | 2 | 0 | 0 | 2 | 102 | 4 | 1 | 0 | 1 | 0 |
| 2020-21 | PITTSBURGH | NHL | 43 | 7 | 15 | 22 | 16 | 10 | 0 | 3 | 1 | 49 | | | | | |
| PIT/NHLT | OTALS | | 140 | 22 | 32 | 54 | 56 | 19 | 0 | 4 | 4 | 184 | 5 | 1 | 0 | 1 | 0 |



GOALS IN A GAME LAST: (1 time), 05.06.21 vs. BUF

ASSISTS IN A GAME LAST: (5 times), 04.08.17 vs. CHI

POINTS IN A GAME LAST: [8 times]. 05.06.21 vs. BUF [4G]

SHOTS ON GOAL LAST: (1 time), 03.01.07 at BOS

PENALTY MINUTES LAST: (1 time), 12.11.07 vs. PIT

GOAL STREAK LAST: 02.08.10-03.03.10 (7)

ASSIST STREAK 02.12.07-02.19.07 [6]

POINT STREAK 11.23.15-12.08.15 (1G-6A)

HAT TRICKS LAST: 05.06.21 vs. BUF (4G)



SOCIAL



| @JeffCarter_77



| @jeffcarter_77

JEFF CARTER

6-3

219

RIGHT

SIGNED THROUGH

2021.22

PRONOUNCED | KAHR-tur. JEHF

DOB | 01/01/85

BIRTHPLACE | London, ON *



ACQUIRED | From Los Angeles for conditional third-round pick in 2022 NHL Draft and conditional fourthround pick in 2023 NHL Draft on April 12, 2021.

GAME-WINNING GOAL LEADERS

SINCE 2005-06

| Alex Ovechkin | 116 |
|-----------------|-----|
| Jeff Carter | 84 |
| Patrick Marleau | 81 |
| Daniel Sedin | 76 |
| Zach Parise | 76 |



TWO-TIME STANLEY **CUP CHAMPION WITH** LOS ANGELES

PLAYOFF GOAL LEADERS 2012-14

| Jeff Carter | 24 |
|-----------------|----|
| Marian Gaborik | 19 |
| Justin Williams | 19 |

2020.21 HIGHLIGHTS

- Acquired by the Penguins from the Kings on April 12 in exchange for conditional 2022 third-round and 2023 fourth-round draft picks.
- Recorded first career four-goal game on May 6 vs. Buffalo. One of four four-goal games in the NHL in 2020-21, and first by a Penguin since Chris Kunitz on Feb. 3,
- Tallied eight goals, 11 assists and 19 points in 40 games with Los Angeles prior to the trade.

PROFESSIONAL CAREER

- Has played over 1,000 NHL games split between 16 seasons with the Philadelphia Flyers (2005-11), Columbus Blue Jackets (2011-12), Los Angeles Kings (2012-21) and Penguins (2021).
- Two-time Stanley Cup champion with the Los Angeles Kings in 2012 and '14.
- Spent the last 10 seasons with the Kings from 2012-21, and six as an alternate captain (2015-21).
- Two-time NHL All-Star in 2009 and '17.
- Since his NHL debut in 2005-06, Carter's 83 gamewinning goals and 399 goals rank second and eighth, respectively, among all NHL players.
- Hit the 30-goal mark four times in his career. His best NHL season came in 2008-09 with Philadelphia when he recorded career highs in goals (46), assists (38) and points (84) in 82 games.
- Led the NHL in game-winning goals in 2008-09 (12) and '12-13 [8].
- Scored an NHL-high eight playoff goals (tied) in 2012, including the Stanley Cup-clinching goal.
- His 10 goals and 25 points in 26 playoff games in 2014 ranked second in the league.
- Accumulated 39 goals, 35 assists and 74 points in 120 career playoff games split between the Kings and Flyers.
- Won a Calder Cup Championship with the Philadelphia

- Phantoms in 2005. He recorded a league-high 23 points (12G-11A) in 21 playoff games during his first professional
- Drafted in the first round, 11th overall, of the 2003 NHL draft by Philadelphia. Penguins general manager Ron Hextall was the Flyers' director of player personnel when Carter was drafted.

AMATEUR CAREER

- Played four seasons in the Ontario Hockey League with the Sault Ste. Marie Greyhounds from 2001-05. In 236 career junior games, he recorded 246 points (123G-123A).
- In 2004-05, Carter was named to the OHL First All-Star Team and CHL First All-Star Team.
- Named CHL Sportsman of the Year and OHL Most Sportmanlike Player in 2004-05.
- Named to the 2003-04 OHL Second All-Star Team.

INTERNATIONAL CAREER

- Won a gold medal at the 2014 Olympics with teammate Sidney Crosby and Team Canada. Recorded five points [3G-2A] in six games.
- Won a silver medal at the 2004 World Junior Championship and gold medal at the 2005 World Junior Championship. He was named to the WJC All-Star Team at both tournaments.
- Represented Team Canada at the 2006 World Championship.

- Carter and his wife, Megan, have a son named Caden and daughter named Emmy.
- Jeff and Megan were very involved in animal rescue and advocacy in Los Angeles, specifically with West L.A.based Wags and Walks.
- Played with teammate Kasperi Kapanen's father, Sami Kapanen, with the Philadelphia Flyers from 2005-08.

NHL

NHL

NHL

NHL

2018-19

2019-20

2020-21

NHL TOTALS

PITTSBURGH TOTALS

LOS ANGELES

LOS ANGELES

LOS ANGELES

PITTSBURGH

-20

-21

-6

...



GOALS IN A GAME LAST: [37 times]. 04.22.21 vs. NJD

ASSISTS IN A GAME LAST: (8 times), 02.14.21 vs. WSH

POINTS IN A GAME LAST: [14 times], 02.14.21 vs. WSH (2A)

SHOTS ON GOAL LAST: (1 time), 12.23.17 at FLA

PENALTY MINUTES LAST: [3 times]. 02.12.19 vs. CAR

GOAL STREAK LAST: 11.15.18-11.17.18 (2)

ASSIST STREAK 04.17.21-04.20.21 [3]

POINT STREAK 04.17.21-04.24.21 (1G-4A)

HAT TRICKS LAST: N/A



SOCIAL



@Cecer_83



@codyceci

CODY CECI

6-2

210

SHOOTS RIGHT SIGNED THROUGH

2020.21

PRONOUNCED | SEE-SEE, KOH-dee

DOB | 12/21/93

BIRTHPLACE | Ottawa, ON *



ACQUIRED | Signed as an unrestricted free agent on Oct. 17, 2020.

PLUS/MINUS **LEADERS**

2020-21 PENGUINS

| Kris Letang | +19 |
|-----------------|-----|
| Cody Ceci | +18 |
| Brian Dumoulin | +18 |
| Jared McCann | +17 |
| Kasperi Kapanen | +15 |

WON GOLD AT THE 2016 WORLD CHAMPIONSHIP

POINT LEADERS AMONG CANADIAN **DEFENSEMEN**

| Cody Ceci | 6 |
|---------------|---|
| Mike Matheson | 6 |
| Ryan Murray | 5 |

2020.21 HIGHLIGHTS

- Played first season with Pittsburgh, ranking second among Penguins defensemen with 13 assists and 17
- Ranked second on the Penguins (tied) with a plus-18.
- Recorded a career-long five-game point streak from April 17-24 (1G-4A).
- Played in his 500th career game on Jan. 26 at Boston.

PROFESSIONAL CAREER

- Played eight NHL seasons for Pittsburgh, Ottawa and Toronto.
- Originally drafted by his hometown team, the Ottawa Senators, with the 15th overall pick of the 2012 NHL Draft held at Pittsburgh's PPG Paints Arena. Among defensemen in his draft class, he has the third-most games played (496) and ninth-most points (126).
- Hit the 10-goal mark once in 2015-16, while he set career highs in 2018-19 with 19 assists and 26 points (tied).
- Traded to Toronto along with Ben Harpur, Aaron Luchuk and a 2020 third-round pick on July 1, 2019 in exchange for Nikita Zaitsev, Connor Brown and Michael Carcone.
- Led Ottawa in blocked shots in 2014-15. '17-18 and '18-19.
- Scored his first NHL goal on Dec. 16, 2013, a gamewinner in overtime in a 3-2 victory against the St. Louis
- Began his professional career in the AHL with the Binghamton Senators from 2012-14. Played in 30 AHL games and recorded three goals, 18 assists, 21 points and a plus-13.

AMATEUR CAREER

- Played four seasons in the Ontario Hockey League for the Ottawa 67's and Owen Sound Attack.
- Finished his OHL career with 49 goals, 121 assists and 170 points with a plus-27.
- Captained his hometown 67's during the 2012-13 season.

■ Named to the OHL Second All-Star Team twice in 2011-12 and '12-13 after ranking second among all OHL defensemen in scoring during both seasons.

INTERNATIONAL CAREER

- Won Gold with Canada at the 2016 World Championship. Led Canadian defensemen with six points (1G-5A) in 10 games, tied with teammate Mike Matheson.
- Played for Canada at the 2011 World Under-18 Junior Championship.
- Won a silver medal with Ontario at the 2010 World U-17 Hockey Challenge.

- Married his wife, Jamie, in July of 2020.
- Has two French bulldogs, Zeus and Hugo.



NHL SEASONS

| | | | REG | ULAF | RSE | ASON | | | | | | | PLA | YOFF | S | | |
|-----------|------------|--------|-----|------|-----|------|-----|-----|----|----|----|-----|-----|------|----|-----|-----|
| YEAR | TEAM | LEAGUE | GP | | | PTS | PIM | | PP | SH | GW | | GP | | | PTS | PIM |
| 2009-10 | Ottawa | OHL | 64 | 4 | 8 | 12 | 12 | 3 | 1 | 0 | | | 12 | 0 | 3 | 3 | 0 |
| 2010-11 | Ottawa | OHL | 68 | 9 | 25 | 34 | 28 | 11 | 3 | 0 | | | 4 | 0 | 2 | 2 | 4 |
| | Canada | WJC-18 | 7 | 0 | 1 | 1 | 2 | 3 | | | | | | | | | |
| 2011-12 | Ottawa | OHL | 64 | 17 | 43 | 60 | 14 | 21 | 8 | 2 | | | 18 | 2 | 13 | 15 | 4 |
| 2012-13 | Ottawa | OHL | 42 | 11 | 29 | 40 | 10 | -14 | 7 | 0 | | | | | | | |
| | Owen Sound | OHL | 27 | 8 | 16 | 24 | 2 | 6 | 6 | 0 | | | 12 | 1 | 9 | 10 | 0 |
| | Binghamton | AHL | 3 | 1 | 1 | 2 | 0 | 2 | 0 | 0 | 0 | 6 | 3 | 0 | 0 | 0 | 0 |
| 2013-14 | OTTAWA | NHL | 49 | 3 | 6 | 9 | 14 | -5 | 0 | 0 | 2 | 82 | | | | | |
| | Binghamton | AHL | 27 | 2 | 17 | 19 | 10 | 11 | 0 | 0 | 2 | 64 | 4 | 1 | 1 | 2 | 0 |
| 2014-15 | OTTAWA | NHL | 81 | 5 | 16 | 21 | 6 | -4 | 1 | 0 | 0 | 130 | 6 | 0 | 2 | 2 | 0 |
| 2015-16 | OTTAWA | NHL | 75 | 10 | 16 | 26 | 18 | 9 | 0 | 0 | 2 | 116 | | | | | |
| | Canada | WC | 10 | 1 | 5 | 6 | 0 | 8 | | | | | | | | | |
| 2016-17 | OTTAWA | NHL | 79 | 2 | 15 | 17 | 20 | -11 | 0 | 0 | 0 | 143 | 19 | 0 | 1 | 1 | 2 |
| 2017-18 | OTTAWA | NHL | 82 | 5 | 14 | 19 | 12 | -27 | 0 | 0 | 1 | 143 | | | | | |
| 2018-19 | OTTAWA | NHL | 74 | 7 | 19 | 26 | 18 | -22 | 0 | 0 | 2 | 132 | | | | | |
| 2019-20 | TORONTO | NHL | 56 | 1 | 7 | 8 | 20 | 7 | 0 | 0 | 1 | 48 | 5 | 1 | 0 | 1 | 4 |
| 2020-21 | PITTSBURGH | NHL | 53 | 4 | 13 | 17 | 10 | 18 | 0 | 0 | 1 | 58 | | | | | |
| NHL TOTAL | S | | 549 | 37 | 106 | 143 | 118 | -35 | 1 | 0 | 9 | 852 | 30 | 1 | 3 | 4 | 6 |
| PITTSBURG | GH TOTALS | | 53 | 4 | 13 | 17 | 10 | 18 | 0 | 0 | 1 | 58 | | | | | |



GOALS IN A GAME LAST: (11 times). 11.28.18 at COL

ASSISTS IN A GAME LAST: (3 times), 11.08.14 at BUF

POINTS IN A GAME LAST: [2 times], 01.19.10 vs. NYI [2G-4A]

SHOTS ON GOAL LAST: (9 times), 03.11.17 at VAN

PENALTY MINUTES LAST: (1 time), 01.03.09 vs. FLA

GOAL STREAK LAST: 01.21.16-02.08.16 (10)

ASSIST STREAK 01.05.18-02.02.18 (19)

POINT STREAK 11.05.10-12.28.10 [26G-24A]

HAT TRICKS LAST: 11.28.18 at COL [3G]



SOCIAL





N/A

SIDNEY CROSBY

5-11

200

LEFT

SIGNED THROUGH

2024.25

PRONOUNCED | KRAWZ-bee, SIHD-nee

DOB | 8/7/87

BIRTHPLACE | Cole Harbour, NS |



ACQUIRED | Drafted by Penguins in the 1st round (1st overall) of the 2005 NHL Draft.



PENGUINS ALL-TIME **POINT LEADERS**

| Mario Lemieux | 1723 |
|---------------|------|
| Sidney Crosby | 1325 |
| Evgeni Malkin | 1104 |
| Jaromir Jagr | 1079 |
| Rick Kehoe | 636 |
| | |

NHL POINT LEADERS SINCE CROSBY'S DEBUT

2005-21

| Sidney Crosby | PIT | 1325 |
|---------------|-----|------|
| Alex Ovechkin | WSH | 1320 |
| Joe Thornton | SJS | 1107 |
| Evgeni Malkin | PIT | 1104 |
| Patrick Kane | CHI | 1088 |

2020.21 HIGHLIGHTS


- Completed his 16th NHL season with Pittsburgh, the second-most in franchise history [Mario Lemieux, 17].
- Named the Penguins' MVP and Player's Player Award
- Led the Penguins in goals (24), assists (T-38) and points [62]. He led the team in points for a franchise recordtying 11th time.
- Averaged at least one point-per-game for the 16th season, third-most in NHL history behind Wayne Gretzky [19] and Gordie Howe (17). Only Crosby and Gretzky started their careers with 16-plus straight point-pergame seasons.
- Became the first player in Penguins history to play 1,000 games with the team on Feb. 20 vs. NYI. His 1,278 points through 1,000 career games rank eighth in NHL history.
- Became the eighth-fastest player in NHL history to record 1,300 points on March 25 vs. Buffalo.
- Notched his franchise-high 13th 20-goal season.
- Scored his 18th career overtime goal on Jan. 30 at NYR, ranking third in NHL history.

PROFESSIONAL CAREER

- Generational talent is a three-time Stanley Cup Champion and two-time Olympic gold medalist.
- Was named to the list of the NHL's 100 Greatest Players. Only player in hockey history to win a Stanley Cup, Olympic gold medal, World Championship gold, World Cup of Hockey gold, World Junior Championship gold, Hart Trophy (NHL MVP), Art Ross (NHL scoring title) and Conn Smythe (NHL playoff MVP).
- Captained the Penguins to three Stanley Cup titles (2009, '16, 17). Won back-to-back Conn Smythe Trophies (2016-17) as playoff MVP. He is only the third person in NHL history to win the award in consecutive seasons, joining Bernie Parent (1974-75) and Mario Lemieux (1991-92). Also joins Parent, Lemieux, Wayne Gretzky, Patrick Roy and Bobby Orr as the only multiple winners of the

award.

- Has won 12 individual NHL awards in his career. That includes two MVPs (Hart - 2007, '14), two NHL scoring titles (Art Ross - 2007, '14), two NHL goal-scoring titles (2010, '17), three outstanding player awards as voted by his peers (Lester Pearson - 2007, Ted Lindsay - 2013, '14], two NHL playoff MVPs (Conn Smythe) and one NHL leadership award (Mark Messier - 2010).
- Is the 26th player to join the Triple Gold Club winning a Stanley Cup (2009, '16, '17), Olympic gold (2010, '14) and World Championship (2015). Only member of the Club to have captained all three teams to their respective titles.
- Became the 86th player in NHL history to reach 1,000-career points with an assist on Chris Kunitz's goal on Feb. 16, 2017 vs. Winnipeg.
- Ranks second on the franchise's all-time scoring list with 1,325 points, behind only Mario Lemieux (1,723). Surpassed Jaromir Jagr (1,027) on Jan. 25, 2018 vs. Minnesota.
- Became the 48th player in league history to reach 1.200 points on March 5, 2019 vs. Florida with an assist (Jake Guentzel).
- Ranks first in franchise history in playoff scoring with 189 points (68G-121A), and is currently 8th place in NHL history. His His 121 assists are tied for 10th in NHL history and his 68 postseason goals rank second in team history behind only Mario Lemieux [76].
- Finalist for the 2013 Bill Masterton Memorial Trophy given to the player that best exemplifies the qualities of perseverance, sportsmanship and dedication to the game of hockey - after returning to his elite form following two seasons plagued with a concussion and neck injuries.
- Missed 61 consecutive games between 2010-11 and '11-12 seasons due to a concussion and neck injuries. Returned to the lineup on Nov. 21, 2011 against the NY Islanders, scoring two goals and four points. One of his two goals was the game-winner. The crowd that evening was littered with fans holding signs that read "Welcome Back Sid."



| | | | REG | ULAI | RSE | ASON | | | | | | | PLA | YOFF | S | | |
|----------|------------|----------|------|------|-----|------|-----|-----|-----|----|----|------|-----|------|-----|-----|-----|
| YEAR | TEAM | LEAGUE | GP | | | PTS | PIM | | PP | SH | GW | | GP | | | PTS | PIM |
| 2002-03 | Shattuck | USHS | 57 | 72 | 90 | 162 | | | | | | | | | | | |
| 2003-04 | Rimouski | QMJHL | 59 | 54 | 81 | 135 | 74 | 49 | 20 | 3 | 5 | 280 | 9 | 7 | 9 | 16 | 10 |
| | Canada | WJC | 6 | 2 | 3 | 5 | 4 | 4 | | | | | | | | | |
| 2004-05 | Rimouski | QMJHL | 62 | 66 | 102 | 168 | 84 | 78 | 15 | 7 | 11 | 348 | 13 | 14 | 17 | 31 | 16 |
| | Rimouski | M-Cup | 5 | 6 | 5 | 11 | 6 | | | | | | | | | | |
| | Canada | WJC | 6 | 6 | 3 | 9 | 4 | 4 | | | | | | | | | |
| 2005-06 | PITTSBURGH | NHL | 81 | 39 | 63 | 102 | 110 | -1 | 16 | 0 | 5 | 278 | | | | | |
| | Canada | WC | 9 | 8 | 8 | 16 | 10 | 7 | 2 | 0 | 1 | 25 | | | | | |
| 2006-07 | PITTSBURGH | NHL | 79 | 36 | 84 | 120* | 60 | 10 | 13 | 0 | 4 | 250 | 5 | 3 | 2 | 5 | 4 |
| 2007-08 | PITTSBURGH | NHL | 53 | 24 | 48 | 72 | 39 | 18 | 6 | 0 | 4 | 173 | 20 | 6 | 21* | 27* | 12 |
| 2008-09 | PITTSBURGH | NHL | 77 | 33 | 70 | 103 | 76 | 3 | 7 | 0 | 3 | 238 | 24 | 15* | 16 | 31 | 14 |
| 2009-10 | PITTSBURGH | NHL | 81 | 51* | 58 | 109 | 71 | 15 | 13 | 2 | 6 | 298 | 13 | 6 | 13 | 19 | 6 |
| | Canada | Olympics | 7 | 4 | 3 | 7 | 4 | 2 | - 1 | 0 | 2 | 28 | | | | | |
| 2010-11 | PITTSBURGH | NHL | 41 | 32 | 34 | 66 | 31 | 20 | 10 | 1 | 3 | 161 | | | | | |
| 2011-12 | PITTSBURGH | NHL | 22 | 8 | 29 | 37 | 14 | 15 | 2 | 0 | 3 | 75 | 6 | 3 | 5 | 8 | 9 |
| 2012-13 | PITTSBURGH | NHL | 36 | 15 | 41 | 56 | 16 | 26 | 3 | 0 | 1 | 124 | 14 | 7 | 8 | 15 | 8 |
| 2013-14 | PITTSBURGH | NHL | 80 | 36 | 68* | 104* | 46 | 18 | 11 | 0 | 5 | 259 | 13 | 1 | 8 | 9 | 4 |
| | Canada | Olympics | 6 | 1 | 2 | 3 | 0 | 4 | 0 | 0 | 0 | 11 | | | | | |
| 2014-15 | PITTSBURGH | NHL | 77 | 28 | 56 | 84 | 47 | 5 | 10 | 0 | 3 | 237 | 5 | 2 | 2 | 4 | 0 |
| | Canada | WC | 9 | 4 | 7 | 11 | 2 | 1 | 1 | 0 | 1 | 22 | | | | | |
| 2015-16 | PITTSBURGH | NHL | 80 | 36 | 49 | 85 | 42 | 19 | 10 | 0 | 9 | 248 | 24 | 6 | 13 | 19 | 4 |
| 2016-17 | PITTSBURGH | NHL | 75 | 44* | 45 | 89 | 24 | 17 | 14 | 0 | 5 | 255 | 24 | 8 | 19* | 27 | 10 |
| | Canada | WCH | 6 | 3 | 7 | 10 | 8 | 0 | 0 | 0 | 1 | 21 | | | | | |
| 2017-18 | PITTSBURGH | NHL | 82 | 29 | 60 | 89 | 46 | 0 | 9 | 0 | 6 | 247 | 12 | 9 | 12 | 21 | 6 |
| 2018-19 | PITTSBURGH | NHL | 79 | 35 | 65 | 100 | 36 | 18 | 12 | 0 | 3 | 220 | 4 | 0 | 1 | 1 | 2 |
| 2019-20 | PITTSBURGH | NHL | 41 | 16 | 31 | 47 | 15 | -8 | 4 | 0 | 4 | 109 | 4 | 2 | 1 | 3 | 0 |
| 2020-21 | PITTSBURGH | NHL | 55 | 24 | 38 | 62 | 26 | 8 | 5 | 1 | 5 | 159 | | | | | |
| PIT/NHLT | OTALS | | 1039 | 486 | 839 | 1325 | 699 | 183 | 145 | 4 | 69 | 3331 | 168 | 68 | 121 | 189 | 79 |



2017 Crosby led the Penguins to their second straight Stanley Cup championship at Bridgestone Arena in Nashville after dispatching of the Predators in six games.


- Named to the NHL's All-Star Game on eight occasions (2007, '08, '09, '11, '15, '17, '18, '19).
- Named MVP of the 2019 All-Star Game after leading the Metro Division to a tournament victory. Finished with eight points [4G-4A] despite dealing with a case of the flu.
- Posted career-high 120 points in 2006-07 season. Won the trifecta of NHL Awards with the Hart (MVP), Art Ross (scoring champion) and Lester Pearson (best player as voted by his peers). Became the youngest scoring champion in team sports history at 19 years, 241 days. He was the youngest player to win the Pearson and second-youngest (Wayne Gretzky) to win MVP.
- Totaled 102 points during his rookie season in 2005-06. That surpassed Mario Lemieux's team rookie record (100). Crosby is the youngest player in NHL history (18 years) to reach 100 points.

AMATEUR CAREER

- Played two seasons with Rimouski of the Quebec Major Junior Hockey League.
- Twice named Canadian Hockey Player of the Year while winning the CHL scoring title (2004, '05) for Rimouski.
- Won the QMJHL championship with Rimouski in 2005 and a berth in the Memorial Cup. Led the league in playoff scoring with 31 points (14G-17A) in 13 games. Added 11 points (5G-6A) in five games during the Memorial Cup.
- Rimouski retired his No. 87 jersey.
- Attended the illustrious hockey program at Shattuck-St. Mary's in Faribault, Minnesota in 2002-03. Other notable players that attended the school include Zach Parise, Jonathan Toews, Nathan MacKinnon and current teammate Teddy Blueger.

INTERNATIONAL CAREER

Has won gold medals at every international tournament for Team Canada.



2014 | Crosby won his second Olympic gold medal in Sochi, Russia during the 2014 Winter Games while serving as captain for Team Canada

- Won two Olympic gold medals with Canada in 2010 and '14. Served as captain for 2014 team and alternate captain at the '10 Games.
- Scored the gold-medal winning overtime goal against the United States at the 2010 Winter Olympic Games on his native soil in Vancouver, Canada. The score is referred to as the "Golden Goal."
- Won gold medals for Canada in the World Cup of Hockey (2016), World Championship (2015) and World Junior Championship (2005). Took home silver medal in 2004 World Junior Championship.

PERSONAL

- Father, Troy, was drafted by the Montreal Canadiens in the 1984 NHL Draft as a goaltender. Younger sister, Taylor, played goal at Shattuck-St. Mary's in Faribault, Minnesota and collegiately at Northeastern and St. Cloud State.
- Spends his summers at his home in Cole Harbour, Nova Scotia.
- Favorite sport other than hockey is baseball.

 Played in his youth and it showed in 2010. During batting practice at PNC Park, home of Major League Baseball's Pittsburgh Pirates, Crosby showed perfect form when hitting a home run over the right field seats. Also brought the Stanley Cup to PNC Park in 2009 and '17 while throwing out the first pitch.
- Lists Steve Yzerman as his hockey idol.
- Named the team's Edward J. Debartolo Community Service Award winner three times (2010, '16, '17) with programs like the Little Penguins "Learn to Play Hockey" and his charity suite for every single home game.
- Initiated Sidney Crosby's Little Penguins "Learn to Play Hockey" program, which outfits 2,000 boys and girls in the area with free head-to-toe hockey equipment. The program has outfitted over 10,000 local youngsters since its founding in 2008.
- Donated 100,000 meals through the Greater



2018 Every year Crosby surprises participants in his Little Penguins "Learn to Play Hockey" program by taking the ice with them during a practice.

Pittsburgh Community Food Bank during the Covid-19 pandemic.





51

SHOTS FACED LAST: (1 time), 12.14.18 vs. BOS

48

SAVES LAST: (1 time),
12.14.18 vs. BOS

6

SHUTOUTS LAST: 03.25.21 vs. BUF (36)

3

WIN STREAK LAST: 03.20.21-04.01.21

122:03

SHUTOUT STREAK LAST: 03.20.21-03.29.21

SOCIAL



N/A



| @Cdesmith1

CASEY DeSMITH

POS

6-0

181

CATCHES

SIGNED THROUGH

LEFT 2021.22

PRONOUNCED | Duh-SMIHTH, KAY-see

DOB | 8/13/91

BIRTHPLACE | Rochester, NH



2018.19 SEASON

ACQUIRED | Signed as an unrestricted free agent on July 1, 2017.

CAREER HIGHS SET

GAMES PLAYED

WINS

15

SHUTOUTS

3

AHL HARRY "HAP" HOLMES AWARD IN 2016.17 WITH TRISTAN JARRY

AHL TEAM THAT SURRENDERS THE FEWEST GOALS ON THE YEAR

2020.21 HIGHLIGHTS

36

- Played his second full season with Pittsburgh.
- Led the Penguins with two shutouts, both coming against Buffalo on March 13 and 25. His six career shutouts rank tied for sixth in Penguins history.
- Recorded first NHL point with a shorthanded assist on Jan. 19 vs. Washington. He became the seventh Penguins netminder to record a shorthanded assist since 1987-88.
- Named the Penguins' Masterton Award Nominee.

PROFESSIONAL CAREER

- Played two-plus seasons in the NHL with Pittsburgh.
- Set NHL career highs in games played (36), wins (15) and shutouts (3) with Pittsburgh in 2018-19.
- Handled most of the goaltending duties over the first three-plus months of the 2018-19 season as Matt Murray missed significant time due to various injuries.
- Made his NHL debut at the age of 26 in a relief effort on Oct. 29, 2017 at Winnipeg after toiling in the American Hockey League and ECHL. Had played on an AHL-only contract for two years before signing his NHL entry-level deal on July 1, 2017.
- Set personal bests in goals-against average (2.40) and save percentage (.921) during the 2017-18 campaign, leading Pittsburgh in both categories.
- Made 35 saves to earn his first-career NHL shutout on April 6, 2018 vs. Ottawa.
- Played in the 2018 American Hockey League All-Star Challenge.
- Named to the American Hockey League All-Rookie Team in 2016-17 after posting a 21-5-3 record with a 2.01 GAA, .926 save percentage and one shutout with WBS. His 2.01 goals-against average led the entire AHL in 2016-17.
- Teamed with Tristan Jarry to help WBS win the Harry "Hap" Holmes Award in 2016-17 for the American Hockey

- League team that surrenders the fewest goals on the year.
- Started every single game for WBS in November 2017, going 6-2-1 on the month.


AMATEUR CAREER

- Posted 48 career collegiate victories in three seasons with New Hampshire from 2011-14.
- Ended his college career with a 2.32 goals-against average, .923 save percentage and nine shutouts.
- Set a new school record with a shutout streak of 203:32 minutes – a three-plus game span – in 2012-13.
- Named to the Hockey East All-Rookie Team in 2011-12.

INTERNATIONAL CAREER

Represented the United States at the 2010 World Junior A Challenge.

- Grew up playing youth hockey with fellow New England native Brian Dumoulin on the Seacoast Spartans, an organization based in Exeter, New Hampshire.
- Is an avid disc golf player and huge fan of the TV show The Office.



| | | | KEU | ULA | K SE | ASU | IN | | | | | F L # | ATUF | r o | | | | |
|-----------|---------------|--------|-----|-----|------|-----|------|-----|----|------|------|-------|------|------------|----|----|------|------|
| YEAR | TEAM | LEAGUE | GP | W | | OTL | MIN | GA | SO | GAA | SV% | GP | W-L | MIN | GΑ | SO | GAA | SV% |
| 2009-10 | Indiana | USHL | 27 | 11 | 11 | 1 | 1434 | 76 | 0 | 3.18 | .897 | 8 | 4-3 | 412 | 17 | 0 | 2.48 | .922 |
| 2010-11 | Indiana | USHL | 37 | 22 | 13 | 2 | 2174 | 92 | 3 | 2.54 | .920 | 4 | 2-2 | 229 | 10 | 1 | 2.63 | .929 |
| 2011-12 | New Hampshire | HE | 22 | 9 | 10 | 1 | 1285 | 50 | 1 | 2.33 | .926 | | | | | | | |
| 2012-13 | New Hampshire | HE | 38 | 19 | 10 | 7 | 2204 | 82 | 5 | 2.23 | .924 | | | | | | | |
| 2013-14 | New Hampshire | HE | 37 | 20 | 16 | 0 | 2148 | 86 | 3 | 2.40 | .920 | | | | | | | |
| 2015-16 | Wheeling | ECHL | 13 | 5 | 2 | 0 | 611 | 26 | 0 | 2.55 | .915 | | | | | | | |
| | Wilkes-Barre | AHL | 6 | 2 | 2 | 0 | 309 | 10 | 0 | 1.94 | .925 | 9 | 5-4 | 541 | 22 | 1 | 2.44 | .919 |
| 2016-17 | Wilkes-Barre | AHL | 29 | 21 | 5 | 3 | 1731 | 58 | 1 | 2.01 | .926 | 5 | 2-3 | 303 | 14 | 0 | 2.78 | .916 |
| 2017-18 | PITTSBURGH | NHL | 14 | 6 | 4 | 1 | 700 | 28 | 1 | 2.40 | .921 | | | | | | | |
| | Wilkes-Barre | AHL | 27 | 16 | 8 | 3 | 1562 | 71 | 2 | 2.73 | .910 | | | | | | | |
| 2018-19 | PITTSBURGH | NHL | 36 | 15 | 11 | 5 | 1944 | 89 | 3 | 2.75 | .916 | | | | | | | |
| 2019-20 | Wilkes-Barre | AHL | 41 | 18 | 18 | 2 | 2360 | 115 | 3 | 2.92 | .905 | | | | | | | |
| 2020-21 | PITTSBURGH | NHL | 20 | 11 | 7 | 0 | 1133 | 48 | 2 | 2.54 | .912 | | | | | | | |
| PIT/NHL T | OTALS | | 70 | 32 | 22 | 6 | 3777 | 165 | 6 | 2.62 | .916 | | | | | | | |



GOALS IN A GAME LAST: (15 times), 05.06.21 vs. BUF

ASSISTS IN A GAME LAST: [4 times], 10.04.18 vs. WSH

POINTS IN A GAME LAST: [4 times], 10.04.18 vs. WSH [2A]

SHOTS ON GOAL LAST: (3 times), 02.16.19 vs. CGY

PENALTY MINUTES
LAST: [4 times],
11.27.18 at WPG

GOAL STREAK LAST: N/A

ASSIST STREAK LAST:
12.01.18-12.06.18 (3)

POINT STREAK
LAST:
04.03.21-04.15.21 (2G-4A)

HAT TRICKS LAST: N/A



SOCIAL



@Du24theboyz



@du24theboyz

BRIAN DUMOULIN

D

6-4

207

SHOOTS

LEFT

SIGNED THROUGH

2022.23

PRONOUNCED | DOO-moh-lihn, BRIGH-uhn

DOB | 9/6/91 BIRTHPLACE | Biddeford, ME



ACQUIRED | From Carolina with Brandon Sutter and a 2012 1st-round draft pick for Jordan Staal on June 22, 2012.



CAREER HIGHS SET

2018.19 SEASON

ASSISTS

27

POINTS

PLUS/MINUS



NHL +/- LEADERS

2018-21

| Patrice Bergeron | BOS | +73 |
|------------------|-----|-----|
| Brian Dumoulin | PIT | +66 |
| Brad Marchand | BOS | +65 |
| Artemi Panarin | NYR | +64 |
| TJ Brodie | TOR | +62 |
| Ryan Graves | COL | +59 |
| Brayden Point | TBL | +59 |

2020.21 HIGHLIGHTS

- Completed his sixth full season in the NHL.
- Ranked second (tied) on the Penguins with a plus-18 in 2020-21. Since 2018-19, Dumoulin's plus-66 leads all Penguins and ranks second in the NHL.
- Penguins went 29-9-3 with Dumoulin in the lineup, compared to 8-7-0 while he was out of the lineup due to injury.
- Recorded a career-long six-game point streak from April 3-15 [2G-4A].

PROFESSIONAL CAREER

- Two-time Stanley Cup Champion with the Penguins in 2016 and '17.
- Played six-plus seasons in the NHL, all with Pittsburgh.
- Set career highs in assists (20), points (23) and plusminus (+31) in 2018-19. His plus-31 ranked fifth in the NHI
- Has the seventh-most points (23) all-time among defensemen in Penguins playoff history.
- Led the club in average time on ice (21:29) and average shorthanded time (2:32) during the 2017 championship run with Kris Letang out of the lineup.
- Is tied with Larry Murphy for the third-most playoff games among team defensemen in franchise history [74].
- Posted a career-best six points [1G-5A] and plus-7 during the six-game First Round series against the Philadelphia Flyers in the 2018 Stanley Cup Playoffs, including a three-game scoring streak for five points [1G-4A]. Teamed with Evgeni Malkin to score the two fastest playoff goals in team history (five seconds) in Game 3. Scored his goal off a center ice faceoff rush play that followed Malkin's tally.
- Scored his first career postseason goal in Game 5 against Tampa Bay in the 2016 Eastern Conference Final.
- Scored the Pens' first goal in their decisive Stanley-Cup winning Game 6 in San Jose. Pittsburgh would go on to

- win 3-1 for its fourth Cup in team history.
- Was a part of three 40-win seasons with the WBS Penguins from 2012-15 to start his professional career.
- Drafted by former Penguins general manager Jim Rutherford and the Carolina Hurricanes in the second round (51st overall) of the 2009 NHL Draft.

AMATEUR CAREER

- Played three seasons with Boston College.
- Won two National Championships with Boston College in 2010, '12. Selected to the All-Tournament Team in both years.
- Was a Hobey Baker Finalist as the nation's top college hockey player in 2011-12.
- Two-time winner of Hockey East's Defensive Defenseman Award and Bob Monahan Award as the best New England defenseman in 2011, '12.

INTERNATIONAL

Won a bronze medal with Team USA at the 2011 World Junior Championship.

- The Biddeford, Maine native became the first player from the state of Maine to win the Stanley Cup.
- Grew up playing youth hockey with fellow New England native Casey DeSmith on the Seacoast Spartans, an organization based in Exeter, New Hampshire.
- Avid cook and wine connoisseur who idolized Anthony Bourdain.
- Married, Kayla, with one son, Brayden. The couple welcomed Brayden on Nov. 3, 2019.
- Is the Team DJ in the locker room.



| | | l | KEG | ULA | R SE | ASUN | | | | | | | PLA | YUFI | -8 | | |
|----------|----------------|--------|-----|-----|------|------|-----|-----|----|----|----|-----|-----|------|----|-----|-----|
| YEAR | TEAM | LEAGUE | GP | | | PTS | PIM | | PP | SH | GW | | GP | | | PTS | PIM |
| 2009-10 | Boston College | HE | 42 | 1 | 21 | 22 | 16 | 4 | 0 | 0 | 0 | | | | | | |
| 2010-11 | Boston College | HE | 37 | 3 | 30 | 33 | 6 | 23 | 2 | 0 | 1 | | | | | | |
| | United States | WJC | 6 | 0 | 2 | 2 | 2 | 4 | 0 | 0 | 0 | | | | | | |
| 2011-12 | Boston College | HE | 44 | 7 | 21 | 28 | 26 | 27 | 2 | 0 | 2 | | | | | | |
| 2012-13 | Wilkes-Barre | AHL | 73 | 6 | 18 | 24 | 18 | -11 | 4 | 0 | 2 | 93 | 15 | 2 | 6 | 8 | 6 |
| 2013-14 | PITTSBURGH | NHL | 6 | 0 | 1 | 1 | 4 | 1 | 0 | 0 | 0 | 3 | | | | | |
| | Wilkes-Barre | AHL | 53 | 5 | 16 | 21 | 21 | 2 | 3 | 0 | 0 | 78 | 17 | 3 | 9 | 12 | 22 |
| 2014-15 | PITTSBURGH | NHL | 8 | 1 | 0 | 1 | 2 | 0 | 0 | 0 | 0 | 4 | 5 | 0 | 0 | 0 | 0 |
| | Wilkes-Barre | AHL | 62 | 4 | 29 | 33 | 18 | 25 | 1 | 0 | 0 | 94 | 6 | 0 | 3 | 3 | 0 |
| 2015-16 | PITTSBURGH | NHL | 79 | 0 | 16 | 16 | 14 | 11 | 0 | 0 | 0 | 101 | 24 | 2 | 6 | 8 | 2 |
| 2016-17 | PITTSBURGH | NHL | 70 | 1 | 14 | 15 | 14 | 0 | 0 | 0 | 0 | 78 | 25 | 1 | 5 | 6 | 6 |
| 2017-18 | PITTSBURGH | NHL | 80 | 5 | 13 | 18 | 30 | -5 | 0 | 0 | 1 | 102 | 12 | 1 | 6 | 7 | 2 |
| 2018-19 | PITTSBURGH | NHL | 76 | 3 | 20 | 23 | 20 | 31 | 0 | 0 | 0 | 99 | 4 | 0 | 1 | 1 | 0 |
| 2019-20 | PITTSBURGH | NHL | 28 | 1 | 7 | 8 | 10 | 17 | 0 | 1 | 0 | 35 | 4 | 0 | 1 | 1 | 4 |
| 2020-21 | PITTSBURGH | NHL | 41 | 4 | 10 | 14 | 12 | 18 | 0 | 0 | 0 | 50 | | | | | |
| PIT/NHLT | OTALS | | 388 | 15 | 81 | 96 | 106 | 73 | 0 | 1 | 1 | 472 | 74 | 4 | 19 | 23 | 14 |



GOALS IN A GAME LAST: [2 times], 05.04.21 at PHI

ASSISTS IN A GAME LAST: (2 times), 03.02.21 vs. PHI

POINTS IN A GAME LAST: [4 times], 05.04.21 at PHI (1G)

SHOTS ON GOAL LAST: (3 times), 05.04.21 at PHI

PENALTY MINUTES LAST: (1 time), 05.04.21 at PHI

GOAL STREAK LAST:

> **ASSIST STREAK** LAST: N/A

POINT STREAK LAST: N/A

HAT TRICKS LAST: N/A



SOCIAL



| @friedsyy



N/A

MARK FRIEDMAN

5-11

185

RIGHT

SIGNED THROUGH

2021.22

PRONOUNCED | FREED-muhn, MAHRK

DOB | 12/25/95

BIRTHPLACE | Toronto, ON, CAN



ACQUIRED | Claimed off of waivers from Philadelphia on Feb. 24, 2021.

FIRST CAREER GOAL AGAINST TEAM DRAFTED BY

SINCE 2009-10

Mark Friedman March 4, 2021 vs. PHI Jani Hakanpaa March 11, 2020 vs. STL Ryan Graves Jan. 4, 2019 vs. NYR Kasperi Kapanen April 8, 2017 vs. PIT Greg McKegg March 29, 2016 vs. TOR

| Joe Morrow | Nov. 24, 2014 vs. PIT |
|--------------|------------------------|
| Brian Strait | May 7, 2013 vs. PIT |
| JT Wyman | Dec. 29, 2011 vs. MTL |
| Greg Mauldin | Nov. 12, 2010 vs. CBJ |
| Mike Blunden | March 25, 2010 vs. CHI |

2020.21 HIGHLIGHTS

- Played in five games for the Penguins after being claimed off of waivers by Pittsburgh on Feb. 24 and notched two goals, one assist and three points. Was also a plus-3.
- Scored his first career goal against Philadelphia on Mar. 4, becoming the 10th player since 2009-10 to score his first career goal against the team that drafted him.
- Recorded an assist in debut with Penguins on Mar. 2 against Flyers.
- Started the season with Philadelphia and played four games with the team.


PROFESSIONAL CAREER

- Was drafted by Philadelphia in third round (86th overall) of 2014 NHL Draft.
- Made his NHL debut on Apr. 6, 2019 and played in 11 games with the Flyers, recording one assist.
- Spent majority of time in Philadelphia organization with their AHL affiliate, Lehigh Valley. Recorded 61 points (10G-51A) in 186 games with the Phantoms.


AMATEUR CAREER

- Skated for Bowling Green State University from 2014-17, where he tallied 16 goals, 52 assists and 68 points.
- At BGSU, named to WCHA All-Rookie Team in 2015, WCHA First All-Star Team in 2016 and WCHA Third All-Star Team in 2017.
- Played two seasons for the Waterloo Black Hawks of the USHL. In 2014, was named to the USHL Second All-Star Team.

- Born and raised in Toronto, Ontario.
- Grandfather played golf for University of Miami.



| | | | REG | ULA | R SE | ASUN | | | | | | | PLA | YUFF | 5 | | |
|-----------|---------------|--------|-----|-----|------|------|-----|----|----|----|----|-----|-----|------|---|-----|-----|
| YEAR | TEAM | LEAGUE | GP | | | PTS | PIM | | PP | SH | GW | | GP | | | PTS | PIM |
| 2012-13 | Waterloo | USHL | 64 | 8 | 27 | 35 | 44 | 22 | 1 | 0 | 1 | 101 | 5 | 2 | 3 | 5 | 2 |
| 2013-14 | Waterloo | USHL | 51 | 10 | 30 | 40 | 30 | 22 | 6 | 0 | 2 | 142 | 12 | 0 | 7 | 7 | 4 |
| 2014-15 | Bowling Green | NCAA | 39 | 2 | 17 | 19 | 75 | | 0 | 0 | 0 | | | | | | |
| 2015-16 | Bowling Green | NCAA | 42 | 6 | 17 | 23 | 40 | 8 | 2 | 1 | 0 | 97 | | | | | |
| 2016-17 | Bowling Green | NCAA | 40 | 8 | 18 | 26 | 28 | 6 | | | | | | | | | |
| | Lehigh Valley | AHL | 1 | 0 | 1 | 1 | 0 | 3 | | | | | | | | | |
| 2017-18 | Lehigh Valley | AHL | 65 | 2 | 14 | 16 | 18 | -5 | | | | | 13 | 2 | 0 | 2 | 8 |
| 2018-19 | PHILADELPHIA | NHL | 1 | 0 | 0 | 0 | 0 | -1 | 0 | 0 | 0 | 1 | | | | | |
| | Lehigh Valley | AHL | 75 | 5 | 21 | 26 | 68 | -3 | | | | | | | | | |
| 2019-20 | PHILADELPHIA | NHL | 6 | 0 | 1 | 1 | 2 | 0 | 0 | 0 | 0 | 2 | | | | | |
| | Lehigh Valley | AHL | 45 | 3 | 15 | 18 | 30 | 2 | | | | | | | | | |
| 2020-21 | PHILADELPHIA | NHL | 4 | 0 | 0 | 0 | 4 | -2 | 0 | 0 | 0 | 3 | | | | | |
| | PITTSBURGH | NHL | 5 | 2 | 1 | 3 | 5 | 3 | 0 | 0 | 0 | 6 | | | | | |
| | | | | | | | | | | | | | | | | | |
| NUU TOTAL | • | | 1, | | _ | , | | | | _ | | 10 | | | | | |
| NHL TOTAL | S | | 16 | 2 | 2 | 4 | 11 | 0 | 0 | 0 | 0 | 12 | | | | | |
| PITTSBURG | GH TOTALS | | 5 | 2 | 1 | 3 | 5 | 3 | 0 | 0 | 0 | 6 | | | | | |



GOALS IN A GAME LAST: (5 times), 04.29.21 at WSH

ASSISTS IN A GAME LAST: [1 time]. 05.06.21 vs. BUF

POINTS IN A GAME LAST: (1 time). 05.06.21 vs. BUF (3A)

SHOTS ON GOAL LAST: [6 times], 04.09.21 at NJD

PENALTY MINUTES LAST: [3 times]. 03.27.21 vs. NYI

GOAL STREAK LAST:

ASSIST STREAK

05.04.21-05.08.21 (5A)

POINT STREAK 05.04.21-05.08.21 (5A)

HAT TRICKS LAST: N/A



SOCIAL



N/A



| @fredgaud

FREDERICK GAUDREAU

6-0

179

RIGHT

SIGNED THROUGH

2020.21

PRONOUNCED | goo-DROH, FREHD-uhr-ihk

DOB | 5/1/93

BIRTHPLACE | Bromont, QC *



ACQUIRED | Signed as a free agent on Oct. 10, 2020

CAREER HIGHS SET

2020.21 SEASON

ASSISTS

POINTS

10

BECAME THE FIRST PLAYER SINCE JOHNNY HARMS IN 1944 TO SCORE FIRST THREE CAREER GOALS IN A STANLEY CUP FINAL

2017 FINAL WITH NASHVILLE

2020.21 HIGHLIGHTS

- In first season with Pittsburgh, accumulated 10 points [2G-8A] and was plus-10 in 19 games. His eight goals and 10 points were a career high.
- Had a career-high three-points (3A) on May 6 vs. Buffalo.
- Made his Penguins debut on Mar. 18 at New Jersey, went on to score his first goal with Pittsburgh on Mar. 27 against the Islanders.
- Played in his 100th career game on May 3 at Philadelphia.

PROFESSIONAL CAREER


- Spent the first six seasons of his career with the Nashville Predators organization, primarily with the Milwaukee Admirals of the AHL, tallying 77 goals, 95 assists and 172 points in 280 career AHL games.
- Recorded three goals, five assists and eight points in 84 career NHL games with Nashville.
- Scored his first three career playoff goals in six games during the 2017 Stanley Cup Final versus the Penguins, which included the game-winning goals in Games 3
- Became the first player since Johnny Harms of the Chicago Blackhawks in 1944 to score his first three career NHL goals in a Stanley Cup Final.
- Named to the AHL All-Star Game in 2016, a season in which he ranked third on his team with 42 points
- Tied for the Milwaukee team lead and ranked among the top-20 in the AHL in power-play points (23) in 2015-16.

AMATEUR CAREER

- Played three seasons in the QMJHL from 2011-14, split between Shawinigan and Drummondville.
- Won the Memorial Cup in 2012 with Shawinigan.

■ Named QMJHL Most Sportsmanslike Player in 2013-14, winning the Frank J. Selke Trophy.

- Spends his offseasons in his native Quebec with his family.
- Has a goldendoodle named Lola.
- The Milwaukee Brewers, Milwaukee Bucks and Tennessee Titans are his favorite sports teams.



| | | | REG | ULA | R SE | ASON | | | | | | | PLA | YOFF | S | | |
|----------|---------------|--------|-----|-----|------|------|-----|-----|----|----|----|-----|-----|------|---|-----|-----|
| YEAR | TEAM | LEAGUE | GP | | | PTS | PIM | | PP | SH | GW | | GP | | | PTS | PIM |
| 2011-12 | Shawinigan | QMJHL | 64 | 5 | 15 | 20 | 2 | 1 | | | | | 8 | 1 | 0 | 1 | 0 |
| 2012-13 | Shawinigan | QMJHL | 68 | 13 | 30 | 43 | 22 | -33 | | | | | | | | | |
| 2013-14 | Shawinigan | QMJHL | 27 | 13 | 18 | 31 | 0 | -13 | | | | | | | | | |
| | Drummondville | QMJHL | 36 | 19 | 21 | 40 | 2 | 14 | | | | | 11 | 10 | 4 | 14 | 0 |
| 2014-15 | Milwaukee | AHL | 43 | 4 | 7 | 11 | 12 | 1 | 0 | 0 | 0 | 62 | | | | | |
| | Cincinnati | ECHL | 14 | 5 | 2 | 7 | 4 | -1 | | | | | | | | | |
| 2015-16 | Milwaukee | AHL | 75 | 15 | 27 | 42 | 31 | -5 | 7 | 0 | 3 | 141 | 3 | 0 | 1 | 1 | 0 |
| 2016-17 | NASHVILLE | NHL | 9 | 0 | 1 | 1 | 0 | 1 | 0 | 0 | 0 | 8 | 8 | 3 | 0 | 3 | 0 |
| | Milwaukee | AHL | 66 | 25 | 23 | 48 | 14 | -1 | 11 | 0 | 3 | 129 | 3 | 3 | 1 | 4 | 0 |
| 2017-18 | NASHVILLE | NHL | 20 | 0 | 3 | 3 | 2 | 0 | 0 | 0 | 0 | 14 | | | | | |
| | Milwaukee | AHL | 54 | 22 | 21 | 43 | 2 | 9 | 10 | 2 | 3 | 129 | | | | | |
| 2018-19 | NASHVILLE | NHL | 55 | 3 | 1 | 4 | 2 | 1 | 0 | 0 | 1 | 43 | | | | | |
| 2019-20 | Milwaukee | AHL | 42 | 11 | 17 | 28 | 6 | 0 | 5 | 1 | 1 | 89 | | | | | |
| 2020-21 | PITTSBURGH | NHL | 19 | 2 | 8 | 10 | 2 | 10 | 0 | 0 | 0 | 20 | | | | | |
| | Wilkes-Barre | AHL | 6 | 1 | 3 | 4 | 2 | 3 | 0 | 0 | 1 | 16 | | | | | |
| NHL TOTA | LS | | 103 | 5 | 13 | 18 | 6 | 12 | 0 | 0 | 1 | 85 | 8 | 3 | 0 | 3 | 0 |
| PITTSBUR | GH TOTALS | | 19 | 2 | 8 | 10 | 2 | 10 | 0 | 0 | 0 | 20 | | | | | |



GOALS IN A GAME LAST: [3 times], 4.11.21 at NJD

ASSISTS IN A GAME LAST: (3 times), 12.14.19 vs. LAK

POINTS IN A GAME LAST: [2 times], 11.27.19 vs. VAN [2G-2A]

SHOTS ON GOAL LAST: (1 time), 3.13.21 at BUF

PENALTY MINUTES LAST: (1 time), 11.01.17 at EDM

GOAL STREAK LAST: 03.31.17-04.08.17 (5)

ASSIST STREAK 03.21.18-03.27.18 (5)

POINT STREAK 11.16.19-11.29.19 (7G-6A)

HAT TRICKS LAST: 4.11.21 at **NJD (3G)**



SOCIAL



@jakenbake20



| @jakenbake20

JAKE GUENTZEL

5-11

180

LEFT

SIGNED THROUGH

2023.24

PRONOUNCED | GEHNT-zuhl, JAYK

DOB | 10/6/94

BIRTHPLACE | Omaha, NE



ACQUIRED | Drafted by Penguins in the 3rd round (77th overall) of the 2013 NHL Draft.



MOST NHL PLAYOFF GOALS OVER THE LAST THREE SEASONS

2017-20 PLAYOFFS

| W | SH Ale | x Ovechkin | 28 | 3 |
|----|--------|-------------|----|---|
| PI | T Jal | ke Guentze | 2! | 5 |
| TE | BL Bra | ayden Point | 22 | 2 |
| | Thr | ree Players | 2 | l |

NHL ALL-TIME ROOKIE **PLAYOFF POINTS LEADERS**

SINGLE PLAYOFF SEASON

| PIT | Jake Guentzel | 21 (2017) |
|-----|-----------------|------------------|
| MIN | Dino Ciccarelli | 21 (1981) |
| PHI | Ville Leino | 21 (2010) |
| NYR | Don Maloney | 20 (1979) |
| BOS | Brad Marchand | 19 (2011) |

2020.21 HIGHLIGHTS

- Finished second on the team in goals (23), points (57) and third in assists (34). Had a team-leading and careerhigh seven game-winning goals.
- One of two players (Bryan Rust) that played in all 56 games for Pittsburgh. Guentzel has played in every game for Pittsburgh in three of the past four seasons.
- Recorded 20 or more goals for his fourth-straight
- Had six-game point streaks on two separate occasions, Mar. 18-27 (3G-5A) and Apr. 1-11 (6G-5A).
- Became 10th-fastest Penguin (149 GP) to score 100 career goals on Jan. 24 at New York Rangers.

PROFESSIONAL CAREER


- Has been one of the Penguins' top offensive performers since joining the club on a full-time basis midway through the 2016-17 season.
- Played five NHL seasons with Pittsburgh.
- Named to first-career All-Star Game after posting 20 goals and 43 points in 39 games in 2019-20.
- Recorded his 200th career NHL point on Dec. 30, 2019 vs. Ottawa. Scored a goal at the side of the net (his third point of the game) before crashing into the boards and suffering a season-ending shoulder injury.
- Scored a career-best 40 goals, 36 assists, 76 points and played 82 games in 2018-19. Was one of just 13 players in the league to reach the 40-goal mark.
- His 40 goals led the entire team in 2018-19. Joined Chris Kunitz (22 goals in 2012-13) as the only players not named Sidney Crosby or Evgeni Malkin to lead the team in goals dating back to 2005-06.
- Is one of six Penguins in the last 21 years to record 40-plus goals in a season (Sidney Crosby, Evgeni Malkin, James Neal, Jaromir Jagr, Alexei Kovalev).

- Has done some of his best work during the postseason, including his starring role in Pittsburgh's 2017 Stanley Cup championship run.
- Led the NHL in goals (13) and game-winning goals (5) in the 2017 postseason. His 13 goals are the second-most ever by a rookie in league history while his five gamewinners are an NHL rookie mark. His 21 points tied the NHL rookie record (Dino Ciccarelli, Minnesota, 1981).
- Posted his first-career playoff hat trick in Game 3 of the 2017 First Round vs. Columbus, with his third goal standing as the OT game-winner. Became the second rookie in NHL history to record a hat trick with an OT goal in the playoffs (Gerry Plamondon, Montreal, Game 2, 1949 semifinals at Detroit).
- Was even more prolific in the 2018 playoffs, scoring 10 goals and totaling 21 points in just 12 games. Despite playing just two rounds, he ended up fourth among all NHL skaters in goals and tied for fifth in points.
- Joined Mario Lemieux as the only players in NHL history to reach double digits in goals in each of their first two playoff runs.
- Recorded 19 points (8G-11A) in his first nine playoff games in 2018, with only Wayne Gretzky [21] and Mark Messier (20) recording more points in their opening nine postseason contests in the last 30 years.
- Scored four goals in Round One series-clinching Game 6 at Philadelphia in 2018. Only Mario Lemieux (5) and Kevin Stevens have scored four goals in a single playoff game in Pens postseason history.
- His 1.02 points-per-game average in the playoffs is tied for 7th-best among all active NHL players (min. 20 playoff games).
- Made his NHL debut on Nov. 21, 2016 against the NY Rangers with his parents, Mike and Sally, and older brother, Ryan, in attendance. Scored two goals in the contest, including a tally on the first shot of his first shift. That goal came at the 1:02 mark, the fastest goal by a Penguin in an NHL debut.



| | | | REG | ULAI | R SE | ASON | | | | | | | PLA | YOFF | S | | |
|-----------|----------------|---------|-----|------|------|------|-----|----|----|----|----|-----|-----|------|------|-----|-----|
| YEAR | TEAM | LEAGUE | GP | | | PTS | PIM | | PP | SH | GW | | GP | | | PTS | PIM |
| 2010-11 | Hill-Murray | USHS | 28 | 19 | 30 | 49 | 10 | 29 | | | | | 3 | 4 | 2 | 6 | 4 |
| | Team Northwest | UMHSEHL | 15 | 6 | 5 | 11 | 4 | | | 1 | 0 | | 3 | 0 | 0 | 0 | 0 |
| 2011-12 | Hill-Murray | USHS | 31 | 23 | 52 | 75 | 16 | | | | | | 6 | 2 | 6 | 8 | 0 |
| | Team Southeast | UMHSEHL | 21 | 14 | 27 | 41 | 8 | | | 2 | 1 | | 3 | 0 | 3 | 3 | 0 |
| 2012-13 | Sioux City | USHL | 60 | 29 | 44 | 73 | 24 | 13 | 11 | 0 | 3 | 154 | | | | | |
| 2013-14 | Nebraska-Omaha | NCHC | 37 | 7 | 27 | 34 | 16 | -2 | 2 | 0 | 1 | 84 | | | | | |
| 2014-15 | Nebraska-Omaha | NCHC | 36 | 14 | 25 | 39 | 34 | 10 | 3 | 0 | 1 | 108 | | | | | |
| 2015-16 | Nebraska-Omaha | NCHC | 35 | 19 | 27 | 46 | 20 | 6 | 5 | 3 | 0 | 110 | | | | | |
| | Wilkes-Barre | AHL | 11 | 2 | 4 | 6 | 0 | -1 | 0 | 0 | 1 | 29 | 10 | 5 | 9 | 14 | 0 |
| 2016-17 | PITTSBURGH | NHL | 40 | 16 | 17 | 33 | 10 | 7 | 1 | 0 | 0 | 81 | 25 | 13* | 8 | 21 | 10 |
| | Wilkes-Barre | AHL | 33 | 21 | 21 | 42 | 12 | 21 | 5 | 0 | 2 | 98 | | | | | |
| 2017-18 | PITTSBURGH | NHL | 82 | 22 | 26 | 48 | 42 | -9 | 7 | 0 | 1 | 171 | 12 | 10 | - 11 | 21 | 8 |
| 2018-19 | PITTSBURGH | NHL | 82 | 40 | 36 | 76 | 26 | 13 | 6 | 1 | 4 | 227 | 4 | 1 | 0 | 1 | 0 |
| 2019-20 | PITTSBURGH | NHL | 39 | 20 | 23 | 43 | 14 | 11 | 6 | 0 | 4 | 127 | 4 | 1 | 2 | 3 | 0 |
| 2020-21 | PITTSBURGH | NHL | 56 | 23 | 34 | 57 | 28 | 7 | 6 | 0 | 7 | 141 | | | | | |
| PIT/NHL T | OTALS | | 299 | 121 | 136 | 257 | 120 | 29 | 26 | 1 | 16 | 747 | 45 | 25 | 21 | 46 | 18 |

* NHL LEADER



2016 Guentzel poses with the puck from his first-career NHL goal, scored on the first shot of his first shift in his NHL debut against the NY Rangers.

- Led the American Hockey League with 21 goals while his 42 points and plus-21 with Wilkes-Barre/Scranton ranked second in the league at the time of his recall to Pittsburgh in 2016-17.
- Had an incredible run of success during his short tenure with WBS. Joined the team following the conclusion of his junior year at Nebraska-Omaha and went on to post 14 points [5G-9A] in 10 postseason games in 2016.

AMATEUR CAREER


- Piled up 119 points (40G-79A) in 108 NCAA contests with the University of Nebraska-Omaha, leading the team in scoring in back-to-back seasons in 2014-15 and '15-16.
- Was team captain at UNO during his junior season in '15-16.
- Named to the NCHC All-Rookie Team in 2013-14.
- Recorded 73 points with Sioux City to rank sixth overall in the USHL in 2012-13, his lone season in the league. Was named to the USHL All-Rookie Team, Rookie of the Year and a Second Team All-Star.
- Tied a Tier-1 USHL record with a 21-game scoring streak [16G-27A-43PTS] - the streak has since been surpassed.

- Comes from a hockey family. His father, Mike, played and coached for the University of Minnesota men's hockey team for 25 years and is now an NHL scout with Arizona. Both of his older brothers played collegiately, Ryan at Notre Dame and Gabe at Colorado College.
- Was born in Omaha, Nebraska while Mike was head coach and general manager of Omaha Lancers of the USHL, but grew up in Minnesota.
- Earned his degree in multidisciplinary studies from Nebraska-Omaha.
- Plays in Da Beauty League, a summer hockey league based out of Minnesota for current NHL, AHL and D1 collegiate players with ties to the state.



2017 Guentzel celebrated with his linemate Sidney Crosby after completing his first-career playoff hat trick in Game 3 against Columbus in the 2017 First Round.

- As a grade schooler, he wrote a book report about his favorite player growing up, Sidney Crosby.
- Teamed up with Bryan Rust in 2019 to buy four season tickets to benefit children and families through the Allegheny Family Network. The duo met with the families following every single home game. The "Seats for Strength" program was created in conjunction with AFN, whose mission is to "support and partner with families rearing children who have emotional and mental health needs in order to improve their quality of life." Rust and former Penguin Riley Sheahan started the initiative, but after Sheahan was traded in February 2019, Guentzel stepped up to fill his spot.
- His 'Hearts of Gold' program invites children with congenital heart defects and other heart conditions in the Pittsburgh community to PPG Paints Arena to watch a Penguins' home game, followed by a post-game meet and greet with Guentzel
- Made a charitable contribution of \$5,000 to UPMC Children's Hospital, as well as purchased the first 100 Penguins WubbaNubs (baby pacifierand-plush combination), as a gift to the hospital as an extension of his Hearts of Gold program that was postponed due to COVID-19.
- Is afraid of snakes.



2017 | Guentzel's incredible rookie season concluded with him playing a starring role en route to helping the Penguins win their second straight Stanley Cup.



1:02

SCORED FASTEST GOAL BY PENGUIN IN DEBUT

11.21.2016 VS NEW YORK RANGERS

ARIOR

25 POINTS

121

136
ASSISTS

GOAL PLAYOFF GAME

IN 2018 VS PHILADELPHIA FLYERS

21

PLAYOFF POINTS

IN 2017

TIED NHL ROOKIE RECORD



NHL ALL-STAR — GAME SELECTION

40
GOAL SEASON

2018.19



JAKE GUENTZEL



GOALS IN A GAME LAST: (1 time), 04.07.18 vs. VGK

ASSISTS IN A GAME LAST: (3 times), 04.06.21 at NYR

POINTS IN A GAME LAST: (1 time), 04.07.18 vs. VGK [4G]

SHOTS ON GOAL LAST: (1 time), 04.07.18 vs. VGK

PENALTY MINUTES LAST: [1 time]. 03.31.18 vs. EDM

GOAL STREAK LAST: 01.18.20-01.28.20 [2]

ASSIST STREAK 04.03.21-04.06.21 [3]

POINT STREAK 04.03.21-04.09.21 (2G-4A)

HAT TRICKS LAST: 04.07.18 vs. VGK (4G)



SOCIAL



| @Janko61



@janko61

MARK JANKOWSKI

212

LEFT

2020.21

PRONOUNCED | jan-KOW-skee, MAHRK

DOB | 9/13/94

BIRTHPLACE | Hamilton, ON



ACQUIRED | Signed as an unrestricted free agent on Oct. 9, 2020.

NHL SHORTHANDED **GOAL LEADERS**

2018.19 SEASON

Michael Grabner 6 Mark Jankowski 5

Anthony Cirelli 5

Five Players

WON THE NCAA NATIONAL CHAMPIONSHIP

PROVIDENCE

2015



2020.21 HIGHLIGHTS

- Notched four goals, seven assists and 11 points in 45 games in first season with the Penguins.
- In Penguins debut on Jan. 13 at Philadelphia, had a multi-point night (1G-1A), including his first goal with Pittsburgh.
- Notched points in a career high four-straight games [2G-4A] from Apr. 3-9.

PROFESSIONAL CAREER


- Spent the first four seasons of his career with the Calgary Flames organization.
- Recorded a career-high 17 goals in 72 games during the 2017-18 season. Set personal bests in assists (18) and points (32) during the 2018-19 campaign.
- Recorded five shorthanded goals in the 2018-19 season, tied for second in the league.
- Notched his first career hat trick with four goals on April 7, 2018 vs. Vegas.
- Named to the AHL All-Star Game and All-Rookie Team in 2016-17.
- Scored the most goals by a rookie (27) in the AHL during the 2016-17 season and ranked second with 56 points.

AMATEUR CAREER


- Played four seasons of college hockey at Providence College from 2012-16. Played alongside Penguins teammate Brandon Tanev all four seasons.
- Tallied 43 goals, 67 assists and 110 points in 148 career collegiate games.
- Won the NCAA National Championship in 2015 with the Friars and was named to the 2015 All-Tournament Team.
- Named to the NCAA East Second All-American Team, Hockey East First All-Star Team and New England D1 All-Stars in 2015-16.
- Was an alternate captain for Providence in his senior season.

- His great uncle is former Penguins GM/coach and Hockey Hall of Famer Red Kelly.
- Jankowski's grandfather, Lou, played four seasons in the NHL with Chicago and Detroit between 1950-55.
- Is the highest NHL draft pick out of a Canadian high
- Has a Golden Retriever named Lucy.





| | | | KLU | OLA | (JL | ASOI | | | | | | | ' - ^ | 1011 | • | | |
|-----------|------------|--------|-----|-----|------|------|-----|-----|----|----|----|-----|-------|------|---|-----|-----|
| YEAR | TEAM | LEAGUE | GP | | | PTS | PIM | | PP | SH | GW | | GP | | | PTS | PIM |
| 2012-13 | Providence | HE | 34 | 7 | 11 | 18 | 10 | 5 | 1 | 0 | 2 | 61 | | | | | |
| 2013-14 | Providence | HE | 39 | 13 | 12 | 25 | 14 | 15 | 3 | 0 | 3 | 87 | | | | | |
| 2014-15 | Providence | HE | 37 | 8 | 19 | 27 | 14 | 7 | 3 | 0 | 3 | 64 | | | | | |
| 2015-16 | Providence | HE | 38 | 15 | 25 | 40 | 28 | 24 | 6 | 1 | 4 | 86 | | | | | |
| | Stockton | AHL | 8 | 2 | 4 | 6 | 0 | -2 | 2 | 0 | 0 | 11 | | | | | |
| 2016-17 | CALGARY | NHL | 1 | 0 | 0 | 0 | 0 | 0 | 0 | 0 | 0 | 0 | | | | | |
| | Stockton | AHL | 64 | 27 | 29 | 56 | 29 | 19 | 7 | 1 | 5 | 156 | 5 | 1 | 4 | 5 | 0 |
| 2017-18 | CALGARY | NHL | 72 | 17 | 8 | 25 | 33 | -7 | 2 | 2 | 3 | 118 | | | | | |
| | Stockton | AHL | 6 | 5 | 3 | 8 | 12 | 8 | 2 | 1 | 3 | 23 | | | | | |
| 2018-19 | CALGARY | NHL | 79 | 14 | 18 | 32 | 12 | 6 | 0 | 5 | 1 | 99 | 5 | 0 | 0 | 0 | 0 |
| 2019-20 | CALGARY | NHL | 56 | 5 | 2 | 7 | 14 | -12 | 0 | 0 | 0 | 38 | 5 | 0 | 0 | 0 | 0 |
| 2020-21 | PITTSBURGH | NHL | 45 | 4 | 7 | 11 | 6 | 4 | 0 | 0 | 0 | 35 | | | | | |
| NHL TOTAL | S | | 253 | 40 | 35 | 75 | 65 | -9 | 2 | 7 | 4 | 290 | 10 | 0 | 0 | 0 | 0 |
| PITTSBURG | H TOTALS | | 45 | 4 | 7 | 11 | 6 | 4 | 0 | 0 | 0 | 35 | | | | | |



SHOTS FACED LAST: (1 time),

SAVES LAST: (1 time), 10.23.19 at TBL

SHUTOUTS LAST: 05.01.21 at WSH

WIN STREAK LAST: 12.12.19-12.30.19

177415

LAST: 11.29.19-12.10.19

* FRANCHISE RECORD

SOCIAL



| @tjarry35



| @tjarry35

TRISTAN JARRY

6-2

194

LEFT

SIGNED THROUGH

2022.23

PRONOUNCED | JAR-ee, TRIH-stan

DOB | 4/29/95

BIRTHPLACE | Surrey, BC *

ACQUIRED | Drafted by Penguins in the 2nd round (44th overall) of the 2013 NHL Draft.

MOST WINS THROUGH FIRST 100 GAMES

PENGUINS HISTORY

| Matt Murray | 62 |
|----------------------|----|
| Tristan Jarry | 58 |
| Ken Wregget | 56 |
| Jean-Sebastien Aubin | 46 |
| Johan Hedberg | 44 |
| | |

LONGEST SHUTOUT STREAKS | PENGUINS HISTORY

| 2019 | Tristan Jarry | 177:15 |
|------|-------------------|--------|
| 2013 | Tomas Vokoun | 173:06 |
| 2015 | Marc-Andre Fleury | 165:06 |

2020.21 HIGHLIGHTS

- Enjoyed his first season as a full-time starter in the NHL, finishing with 25-9-3 record, .909 save percentage and 2.75 goals against average.
- Had the third-most wins [25] in the NHL, which was also a career high.
- Earned at least one point in 15 of his last 17 starts to finish season.
- Became the 16th goalie in franchise history to play 100 games with the team on May 4 at PHI. Only Matt Murray (62) had more wins through their first 100 games with Pittsburgh than Jarry (58).
- Started in a career-high seven straight games from February 14-27, registering a 5-2-0 record in those
- Posted two shutouts on the year (May 1 at WSH, Apr. 25 vs. BOS).
- Notched four assists, tying him with Andrei Vasilevsky for the most in the NHL among goaltenders.

PROFESSIONAL CAREER

- Has played three-plus seasons in the NHL with Pittsburgh.
- Set a franchise record with a shutout streak of 177:15 minutes (173:06, Tomas Vokoun, 2012-13) in 2019-20. During that span, he posted two shutouts and saved 82 consecutive shots.
- Appeared in his first-career NHL All-Star Game in St. Louis in 2019-20.
- Recorded his first-career win (Nov. 25, 2017 vs. Tampa Bay) and first-career shutout (Dec. 1, 2017 at Buffalo).
- Recorded 14 NHL wins during the 2017-18 campaign which led all rookie netminders in the league - while his two shutouts led the team.
- Became the first goalie in Wilkes-Barre/Scranton franchise history to score a goal when he shot the puck the length of the ice into the empty net on Nov. 14, 2019 at Springfield.

- Ranked in the top-6 in the American Hockey League in wins (28, 3rd), GAA (2.15, 4th-t) and save percentage [.925, 6th-t] in 2016-17 with WBS.
- Paired with Casey DeSmith to help WBS win the Harry "Hap" Holmes Award in 2016-17 for the American Hockey League team that surrenders the fewest goals on the year.
- Played in the 2017 American Hockey League All-Star Challenge.

AMATEUR CAREER

- Led Edmonton of the Western Hockey League to a WHL championship and Memorial Cup title in 2014.
- Posted 44 wins during the 2013-14 regular season with the Oil Kings. That led the entire WHL and was five more than the next-closest goalie. Also set career highs in games played (63), minutes (3,703) and shutouts (8).
- Led the WHL in goals-against average (1.61) and save percentage (.936) in 2012-13 season.
- Recorded 93 total wins over his four-year Western Hockey League career. Also posted 17 shutouts and a 2.37 goals-against average.

INTERNATIONAL

■ Played for Canada Pacific in the 2012 Under-17 World Hockey Challenge.

- Owns and runs a barley farm at his home in Alberta.
- Named WBS' 2018-19 AHL Man of the Year for his outstanding contributions to the Northeastern Pa. community. Provided tickets to Big Brothers Big Sisters of the Bridge and met them after every home game.
- Teamed up with Fox's Pizza Den and teammates Teddy Blueger, Sam Lafferty and John Marino to donate 1,000 pizzas to five community centers in Pittsburgh during the Covid-19 pandemic.



| | | | REG | ULA | R SE | ASO | N | | | | | PL# | YOF | FS | | | | |
|----------|------------------|--------|-----|-----|------|-----|------|-----|----|------|------|-----|------|------|----|----|------|------|
| YEAR | TEAM | LEAGUE | GP | W | | OTL | MIN | GA | so | GAA | SV% | GP | | MIN | GA | so | GAA | SV% |
| 2011-12 | Edmonton | WHL | 14 | 8 | 2 | 1 | 718 | 35 | 0 | 2.93 | .894 | | | | | | | |
| | British Columbia | CWG | 2 | | | | | | | 4.32 | | | | | | | | |
| | Canada Pacific | WHC-17 | 2 | | | | | | | 1.95 | | | | | | | | |
| 2012-13 | Edmonton | WHL | 27 | 18 | 7 | 0 | 1495 | 40 | 6 | 1.61 | .936 | 1 | 0-0 | 27 | 0 | 0 | 0.00 | 1.00 |
| 2013-14 | Edmonton | WHL | 63 | 44 | 14 | 3 | 3703 | 138 | 8 | 2.24 | .914 | 21 | 16-5 | 1261 | 46 | 3 | 2.19 | .925 |
| | Edmonton | M-Cup | 5 | 3 | 2 | | 364 | 17 | 0 | 2.80 | | / | | | | | | |
| 2014-15 | Edmonton | WHL | 55 | 23 | 26 | 6 | 3216 | 147 | 3 | 2.74 | .907 | 5 | 1-4 | 312 | 15 | 0 | 2.88 | .896 |
| 2015-16 | Wilkes-Barre | AHL | 33 | 17 | 13 | 3 | 1943 | 87 | 5 | 2.69 | .905 | 3 | 1-0 | 107 | 4 | 0 | 2.24 | .902 |
| 2016-17 | PITTSBURGH | NHL | 1 | 0 | 1 | 0 | 59 | 3 | 0 | 3.05 | .880 | | | | | | | |
| | Wilkes-Barre | AHL | 45 | 28 | 15 | 2 | 2707 | 97 | 3 | 2.15 | .925 | | | | | | | |
| 2017-18 | PITTSBURGH | NHL | 26 | 14 | 6 | 2 | 1364 | 63 | 2 | 2.77 | .908 | | | | | | | |
| | Wilkes-Barre | AHL | 16 | 9 | 5 | 2 | 963 | 49 | 0 | 3.05 | .901 | 3 | 0-3 | 181 | 10 | 0 | 3.31 | .894 |
| 2018-19 | PITTSBURGH | NHL | 2 | 0 | 1 | 1 | 120 | 7 | 0 | 3.50 | .887 | | | | | | | |
| | Wilkes-Barre | AHL | 47 | 23 | 15 | 8 | 2792 | 124 | 1 | 2.66 | .915 | | | | | | | |
| 2019-20 | PITTSBURGH | NHL | 33 | 20 | 12 | 1 | 1926 | 78 | 3 | 2.43 | .921 | 1 | 0-1 | 59 | 1 | 0 | 1.02 | .952 |
| 2020-21 | PITTSBURGH | NHL | 39 | 25 | 9 | 3 | 2186 | 100 | 2 | 2.75 | .909 | | | | | | | |
| PIT/NHLT | OTALS | | 101 | 59 | 29 | 7 | 5655 | 251 | 7 | 2.66 | .912 | 1 | 0-1 | 59 | 1 | 0 | 1.02 | .952 |



GOALS IN A GAME LAST: [6 times], 04.29.21 at WSH

ASSISTS IN A GAME LAST: (8 times). 03.07.21 vs. NYR

POINTS IN A GAME LAST: [2 times], 03.07.21 vs. NYR [1G-2A]

SHOTS ON GOAL LAST: [3 times], 03.20.19 at BUF

PENALTY MINUTES LAST: (3 times). 02.27.20 at FLA

GOAL STREAK LAST: 03.07.21-03.09.21 (2G)

ASSIST STREAK 05.03.21-05.06.21 (3A)

POINT STREAK 01.02.20-01.12.20 (1G-6A)

HAT TRICKS LAST: N/A



SOCIAL



@kasperikapanen1



@kasperikapanen1

KASPERI KAPANEN

6-1

194

RIGHT

2021.22

PRONOUNCED | KA-puh-nihn, kas-PAIR-ee

DOB | 7/23/96

BIRTHPLACE | Kuopio, FIN



ACQUIRED | From Toronto with Pontus Aberg and Jesper Lindgren for Evan Rodrigues, Filip Hallander, David Warsofsky and the 2020 15th-overall pick on Aug. 25, 2020.



MEDALIST



2016 World Junior Championship



2013 U18 World Junior Championship

FAMILY AFFAIR

KAPANEN PLAYED ALONGSIDE HIS FATHER, SAMI, ON KALPA FROM 2013-14. SAMI PLAYED 831 NHL GAMES WITH HARTFORD, CAROLINA, AND PHILADELPHIA.

2020.21 HIGHLIGHTS

- Recorded third straight season with 30 or more points after tallying 11 goals and 19 assists in 40 games.
- Ranked fifth on the team in goals (11) and sixth on the team in assists (19) and points (30).
- Finished off the season with points in 14 of his last 23 games (8G-12A).
- Notched his 100th career point with an assist against the Islanders on Feb. 27.
- Made Penguins debut and recorded an assist on Jan. 19 against Washington.

PROFESSIONAL CAREER

- Has played in parts of five NHL seasons with Toronto from 2015-2020.
- Has skated in 242 games with the Penguins and Maple Leafs, recording 120 points (52G-68A).
- Tied for fifth on the Maple Leafs in points (44) and led the team in shorthanded goals (2) in 2018-19.
- Played two seasons with KalPa of Liiga, Finland's top professional league, before coming to America in 2014. In 101 career games with KalPa, he recorded 22 goals, 17 assists and 39 points.
- Originally drafted by the Penguins in the first round (22nd overall) of the 2014 NHL Draft. Was traded to Toronto by Pittsburgh in 2015 as part of the Phil Kessel
- Scored his first NHL goal April 8, 2017 versus Pittsburgh - the team that drafted him.
- Began his North American professional career by splitting time between the AHL and NHL. In 119 career AHL games with the Toronto Marlies, he has recorded 94 points (40G-54A).
- Was selected for the 2017 and 2018 AHL All-Star Classics as a member of the Marlies, but did not attend due to an injury and NHL recall, respectively.
- Played four games for the Wilkes-Barre/Scranton


Penguins of the AHL in 2014-15, recording two points [1G-1A]. Also played in seven playoff games with WBS that season, ranking second on the team with three goals and third with five points.

INTERNATIONAL CAREER

- Played with Penguins teammate Juuso Riikola at the 2018 World Championship, recording three goals in eight
- Won a gold medal with Finland at the 2016 World Junior Championship, scoring the overtime winner in the gold medal game. Also played in the 2015 WJC.
- Was teammates with Penguins prospects Emil Larmi and Kasper Bjorkqvist at the 2016 World Junior Championship.
- Played for Finland in the World Under-18 Junior Championship in 2013 and 2014, winning a bronze medal in 2013.

- Kapanen played alongside his father, Sami, on KalPa from 2013-14, who was also part-owner and general manager of the team at the time.
- Considers himself a 'native' of Philadelphia, where his father played for the Flyers from 2002-08.





| | | | KEU | ULAI | K SE | ASUN | | | | | | | PLA | IUFF | 3 |
|-----------|--------------|-----------|-----|------|------|------|-----|----|----|----|----|-----|-----|------|---|
| YEAR | TEAM | LEAGUE | GP | | | PTS | PIM | | PP | SH | GW | | GP | | |
| 2012-13 | KalPa U18 | Sarja-18 | 3 | 3 | 3 | 6 | 0 | | | | | | | | |
| | KalPa U20 | Liiga-Jr. | 36 | 14 | 15 | 29 | 16 | -3 | | | | | | | |
| | KalPa | Liiga | 13 | 4 | 0 | 4 | 2 | 1 | | | | | 4 | 0 | 1 |
| | Finland | WHC-17 | 5 | 3 | 6 | 9 | 4 | | | | | | 72- | | |
| | Finland | WJC-18 | 7 | 5 | 3 | 8 | 4 | 4 | | | | | M | | |
| 2013-14 | KalPa U18 | Sarja-18 | 2 | 5 | 1 | 6 | 0 | | | | | | 4 | 6 | 1 |
| | KalPa | Liiga | 47 | 7 | 7 | 14 | 10 | -8 | | | | | | | |
| | Finland | WJC-18 | 5 | 1 | 1 | 2 | 0 | -3 | | | | | | | |
| 2014-15 | KalPa | Liiga | 41 | 11 | 10 | 21 | 14 | 2 | | | | | 6 | 0 | 5 |
| | Wilkes-Barre | AHL | 4 | 1 | 1 | 2 | 0 | -1 | 0 | 0 | 1 | 9 | 7 | 3 | 2 |
| | Finland | WJC | 5 | 1 | 0 | 1 | 0 | -1 | | | | | | | |
| 2015-16 | TORONTO | NHL | 9 | 0 | 0 | 0 | 2 | -3 | 0 | 0 | 0 | 14 | | | |
| | Toronto | AHL | 44 | 9 | 16 | 25 | 8 | 7 | 4 | 0 | 1 | 65 | 14 | 3 | 5 |
| | Finland | WJC | 7 | 2 | 3 | 5 | 2 | -2 | | | | | | | |
| 2016-17 | TORONTO | NHL | 8 | 1 | 0 | 1 | 0 | -2 | 0 | 0 | 0 | 11 | 6 | 2 | 0 |
| | Toronto | AHL | 43 | 18 | 25 | 43 | 16 | 2 | 9 | 0 | 3 | 121 | 9 | 2 | 6 |
| 2017-18 | TORONTO | NHL | 38 | 7 | 2 | 9 | 4 | -1 | 0 | 1 | 1 | 55 | 7 | 1 | 0 |
| | Toronto | AHL | 28 | 12 | 12 | 24 | 12 | 8 | 5 | 1 | 2 | 68 | | | |
| | Finland | WC | 8 | 3 | 0 | 3 | 0 | 1 | | | | | | | |
| 2018-19 | TORONTO | NHL | 78 | 20 | 24 | 44 | 27 | 12 | 1 | 2 | 3 | 174 | 7 | 1 | 1 |
| 2019-20 | TORONTO | NHL | 69 | 13 | 23 | 36 | 22 | 0 | 0 | 2 | 2 | 121 | 5 | 0 | 2 |
| 2020-21 | PITTSBURGH | NHL | 40 | 11 | 19 | 30 | 7 | 15 | 1 | 0 | 3 | 68 | | | |
| NHL TOTAL | s | | 242 | 52 | 68 | 120 | 62 | 21 | 2 | 5 | 9 | 443 | 25 | 4 | 3 |
| PITTSBURG | GH TOTALS | | 40 | 11 | 19 | 30 | 7 | 15 | 1 | 0 | 3 | 68 | | | |



GOALS IN A GAME LAST: (1 time), 10.13.19 at WPG

ASSISTS IN A GAME LAST: (1 time), 10.12.19 at MIN

POINTS IN A GAME LAST: (1 time), 10.12.19 at MIN (1G-2A)

SHOTS ON GOAL LAST: [4 times], 04.09.21 at NJDI

PENALTY MINUTES
LAST: (1 time),
04.08.21 at NYR

GOAL STREAKLAST: [1 time],
10.12.19-10.13.19 (3)

ASSIST STREAK LAST: N/A

POINT STREAK
LAST: [3 times],
02.16.20-02.18.20 (1G-1A)

HAT TRICKS LAST: N/A



SOCIAL



| @SamLafferty18



| @sam_lafferty18

SAM LAFFERTY

POS

6-1

195

SHOOTS

RIGHT

SIGNED THROUGH

2021.22

PRONOUNCED | LAF-uhr-tee, SAM

DOB 3/6/95 BIRTHPI

BIRTHPLACE | Hollidaysburg, PA



ACQUIRED | Drafted by Penguins in the 4th round (113th overall) of the 2014 NHL Draft.

HOLLIDAYSBURG, PA

GREW UP IN HOLLIDAYSBURG, PA - ABOUT 90 MILES EAST OF PITTSBURGH NEAR ALTOONA.



NHL DEBUT

OCTOBER 8, 2019 VS WPG

FIRST POINTS (1G-2A)
OCTOBER 12, 2019 @ MIN

FIRST 2-GOAL GAME

OCTOBER 13, 2019 @ WPG

2020.21 HIGHLIGHTS

- Recorded six points (6A) in 34 games in his second season in the NHL.
- Finished fourth on the team with 89 hits.

PROFESSIONAL CAREER

- Has played two season in the NHL with Pittsburgh.
- Made his NHL playoff debut in Game 3 of the Qualifying Round vs. Montreal in 2020. He joins Ryan Malone as just the second Western-Pennsylvania native to appear in a playoff game for Pittsburgh.
- Made NHL debut on Oct. 8, 2019 vs. Winnipeg. Became the fifth Pittsburgh-area player to suit up for the Penguins (Ryan Malone, Bill Thomas, Dylan Reese, Nate Guenin).
- Recorded first career assists/points and goal on Oct. 12, 2019 at Minnesota. Finished game with three points (1G-2A). The following night he posted his first-career two-goal game at Winnipeg (Oct. 13).
- Played parts of three seasons with Wilkes-Barre/ Scranton of the American Hockey League from 2017-20.
- Set AHL career highs in 2018-19 in games played (70), goals (13), assists (36) and points (49).
- Totaled 17 goals, 38 assists and 55 points in 85-career AHL games.

AMATEUR CAREER

- Played four collegiate seasons with Brown University of the ECAC.
- Two-time Second Team All-Ivy (2017, '18). Led Brown in scoring in both seasons, with 35 and 22 points, respectively.
- Posted 29 goals, 50 assists and 79 points in 124-career college contests for Brown.
- Served as alternate captain for Brown during junior and senior campaigns.
- Played three years of high school prep hockey for

Deerfield Academy in Massachusetts.

■ Named to the 2013-14 All New England Team after posting 55 points (21G-34A) for Deerfield.

- Is a native of Hollidaysburg, Pennsylvania, which is located near Altoona. He played youth hockey for the Altoona Trackers of the Pittsburgh Amateur Hockey League and grew up rooting for the Penguins.
- Had 100-plus people from Hollidaysburg make the trip to see his NHL debut on Oct. 8 vs. Winnipeg.
- Is a scratch golfer who also played on Brown
 University's varsity golf team before eventually giving it
 up to concentrate full-time on hockey.
- Graduated Cum Laude from Deerfield.
- Teamed up with Fox's Pizza Den and teammates Tristan Jarry, Teddy Blueger and John Marino to donate 1,000 pizzas to five community centers in Pittsburgh during the Covid-19 pandemic.

0



| | | | REG | ULAI | R SE | ASON | | | | | | | PLA | YOFF | S |
|----------|--------------|--------|-----|------|------|------|-----|-----|----|----|----|-----|-----|------|---|
| YEAR | TEAM | LEAGUE | GP | | | PTS | PIM | | PP | SH | GW | | GP | | |
| 2011-12 | Deerfield | USHS | 25 | 8 | 8 | 16 | | | | | | | | | |
| 2012-13 | Deerfield | USHS | 24 | 9 | 15 | 24 | | | | | | | | | |
| 2013-14 | Boston | Minor | 11 | 2 | 9 | 11 | 2 | | | | | | | | |
| | Deerfield | USHS | 25 | 21 | 34 | 55 | | | | | | | | | |
| 2014-15 | Brown | ECAC | 31 | 4 | 8 | 12 | 16 | -9 | 0 | 0 | 1 | 41 | | | |
| 2015-16 | Brown | ECAC | 31 | 4 | 6 | 10 | 4 | -7 | 1 | 0 | 1 | 52 | | | |
| 2016-17 | Brown | ECAC | 31 | 13 | 22 | 35 | 32 | -2 | 0 | 2 | 0 | 83 | | | |
| 2017-18 | Brown | ECAC | 31 | 8 | 14 | 22 | 34 | -10 | 4 | 0 | 2 | 93 | | | |
| | Wilkes-Barre | AHL | 9 | 1 | 2 | 3 | 4 | 0 | 0 | 0 | 0 | 10 | | | |
| 2018-19 | Wilkes-Barre | AHL | 70 | 13 | 36 | 49 | 94 | 1 | 3 | 1 | 1 | 166 | | | |
| 2019-20 | PITTSBURGH | NHL | 50 | 6 | 7 | 13 | 23 | 5 | 0 | 0 | 1 | 56 | 1 | 0 | 0 |
| | Wilkes-Barre | AHL | 6 | 3 | 0 | 3 | 10 | 1 | 2 | 0 | 1 | 13 | | | |
| 2020-21 | PITTSBURGH | NHL | 34 | 0 | 6 | 6 | 25 | -6 | 0 | 0 | 0 | 33 | | | |
| PIT/NHLT | OTALS | | 84 | 6 | 13 | 19 | 48 | -1 | 0 | 0 | 1 | 89 | 1 | 0 | 0 |



GOALS IN A GAME LAST: (13 times), 02.27.21 at NYI

ASSISTS IN A GAME LAST: (1 time), 01.27.15 vs. WPG

POINTS IN A GAME LAST: (1 time), 01.27.15 vs. WPG (5A)

SHOTS ON GOAL LAST: (3 times), 02.06.20 at TBL

PENALTY MINUTES
LAST: (1 time),
03.15.15 vs. DET

GOAL STREAK LAST: 11.27.19-11.30.19 [3]

ASSIST STREAK
LAST:
03.26.16-04.07.16 (10)

POINT STREAK
LAST:
03.26.16-04.07.16 [2G-10A]

HAT TRICKS LAST: N/A



SOCIAL



| @Letang_58



| @kletang_58

KRIS LETANG

D

6-0

201

RIGHT

SIGNED THROUGH

2021.22

PRONOUNCED | leh-TANG, KRIHS

DOB 4/24/87

BIRTHPLACE | Montreal, QC | *



ACQUIRED | Drafted by Penguins in the 3rd round (62nd overall) of the 2005 NHL Draft.



POINT LEADERS AMONG NHL DEFENSEMEN SINCE 2006-07

| 1. | Brent Burns | 701 | |
|----|--------------|-----|--|
| 2. | Erik Karlson | 625 | |
| 3. | Duncan Keith | 604 | |
| 4. | Keith Yandle | 600 | |
| 5. | Ryan Suter | 590 | |
| 6. | Kris Letang | 582 | |

PENGUINS ALL-TIME POINTS LEADERS AMONG DEFENSEMEN

| Kris Letang | 582 |
|----------------|-----|
| Paul Coffey | 440 |
| Ron Stackhouse | 343 |
| Randy Carlyle | 323 |
| Larry Murphy | 301 |

2020.21 HIGHLIGHTS

- Ranked 3rd among NHL blueliners (tied) with 45 points (7G-38A) in 55 games.
- His 12 multi-point games were tied with Edmonton's Tyson Barrie for first among league blueliners.
- His plus-19 was the second-highest of his career.
- Led Pittsburgh in average time-on-ice per game [24:39] for the seventh-consecutive season and 10th time in his career.
- Surpassed Kevin Stevens for sole possession of eighth place on the Penguins all-time points list on March 13th at Buffalo.

PROFESSIONAL CAREER

- Three-time Stanley Cup Champion owns every single significant team record for a defenseman.
- Tops team annals among defensemen in games played (808), goals (127), assists (410), points (537), playoff games (122), playoff goals (21), playoff assists (58) and playoff points (79).
- Broke three major team records for a defenseman during the 2018-19 season, including points [441, Oct. 6 vs. Montreal], goals (109, Feb. 11 at Philadelphia) and games played [704, Nov. 27 at Winnipeg]. Supplanted Hall-of-Famer Paul Coffey for all three marks.
- Scored several clutch playoff goals to help the Penguins win Stanley Cups. Notched the 2016 Stanley Cupwinning goal in Game 6 at San Jose. Scored crucial goal in the 2009 championship run in Game 3 against Washington in the conference semifinals. With the Pens trailing the series 2-0 and playing in overtime, Letang scored the winning tally and Pittsburgh rallied to win the series.
- Has averaged .78 points per game since 2010, the second-best mark among all NHL defensemen in that span (Erik Karlsson, .85).
- Ranks first in career playoff goals (t-21) and second in playoff assists (59) and playoff points (80) among all

active NHL defensemen.

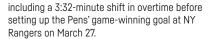
- Finalist for the Norris Trophy (best NHL defenseman) in 2013. Posted 38 points (5G-33A), tying for the most in the league among blueliners (P.K. Subban). Was the only defenseman to average over a point-per-game (1.09) on the season
- Finalist for the NHL's Bill Masterton Trophy in 2015 for "the player that best exemplifies the qualities of perseverance, sportsmanship and dedication to the game of hockey." Returned from a stroke to enjoy a Norris Trophy-caliber season in 2014-15. Letang still deals with the aftereffects of the stroke to this day.
- Three-time team nominee for the Bill Masterton Trophy [2014, '15, '18] as voted by the Pittsburgh Chapter of Professional Hockey Writers Association. Won the nomination in back-to-back seasons after dealing with the aftereffects of a stroke. Was named in 2018 after recovering from major neck surgery with an extended rehab program.
- Tied Hall-of-Famer Paul Coffey with five 50-point seasons.
- Had his best season in 2015-16, establishing career highs in goals (t-6), assists (51), points (67) and time on ice (26:56). His .94 points-per-game average ranked second in the entire NHL that season (Erik Karlsson, 1.00).
- Is one of only three players chosen in the third round or later in the 2005 NHL Draft who have totaled 400-plus points (Keith Yandle, 573; Letang, 537; Patric Hornqvist, 480)
- Notched five assists in one game on Jan. 27, 2015 vs. Winnipeg. The five helpers are career highs in assists and points in a single game. Was the only defenseman in the NHL to post a five-point game during the 2014-15 season.
- Logged a career-high 35:14 minutes on March 29, 2016 vs. Buffalo. The game was the finale of a stretch that saw Letang average 32:28 minutes in three games in four nights. He skated 29:52 minutes in Detroit on March 26. The following night he played 31:45 minutes,



| | | | REG | ULAI | RSE | ASON | | | | | | | PLA | YOFF | S | | |
|----------|--------------|--------|-----|------|-----|------|-----|-----|----|----|----|------|-----|------|----|-----|-----|
| YEAR | TEAM | LEAGUE | GP | | | PTS | PIM | | PP | SH | GW | S | GP | | | PTS | PIM |
| 2004-05 | Val d'Or | QMJHL | 70 | 13 | 19 | 32 | 79 | -16 | 5 | 1 | 3 | 188 | | | | | |
| | Canada | WJ-18 | 6 | 2 | 2 | 4 | 20 | 4 | | | | | | | | | |
| 2005-06 | Val d'Or | QMJHL | 60 | 25 | 43 | 68 | 156 | 4 | 13 | 1 | 2 | 289 | 5 | 1 | 5 | 6 | 20 |
| | Canada | WJC | 6 | 1 | 2 | 3 | 2 | 5 | 0 | 0 | 1 | 8 | | | | | |
| 2006-07 | PITTSBURGH | NHL | 7 | 2 | 0 | 2 | 4 | -3 | 2 | 0 | 0 | 8 | | | | | |
| | Val d'Or | QMJHL | 40 | 14 | 38 | 52 | 74 | 19 | 5 | 2 | 4 | 171 | 19 | 12 | 19 | 31 | 48 |
| | Canada | WJC | 6 | 0 | 6 | 6 | 12 | 4 | 0 | 0 | 0 | 22 | | | | | |
| | Wilkes-Barre | AHL | | | | | | | | | | | 1 | 0 | 1 | 1 | 2 |
| 2007-08 | PITTSBURGH | NHL | 63 | 6 | 11 | 17 | 23 | -1 | 1 | 0 | 3 | 68 | 16 | 0 | 2 | 2 | 12 |
| | Wilkes-Barre | AHL | 10 | 1 | 6 | 7 | 4 | 0 | 0 | 0 | 0 | 18 | | | | | |
| 2008-09 | PITTSBURGH | NHL | 74 | 10 | 23 | 33 | 24 | -7 | 4 | 1 | 3 | 138 | 23 | 4 | 9 | 13 | 26 |
| 2009-10 | PITTSBURGH | NHL | 73 | 3 | 24 | 27 | 51 | 1 | 0 | 0 | 0 | 174 | 13 | 5 | 2 | 7 | 6 |
| 2010-11 | PITTSBURGH | NHL | 82 | 8 | 42 | 50 | 101 | 15 | 4 | 0 | 2 | 236 | 7 | 0 | 4 | 4 | 10 |
| 2011-12 | PITTSBURGH | NHL | 51 | 10 | 32 | 42 | 34 | 21 | 4 | 1 | 3 | 142 | 6 | 1 | 4 | 5 | 21 |
| 2012-13 | PITTSBURGH | NHL | 35 | 5 | 33 | 38 | 8 | 16 | 1 | 0 | 1 | 95 | 15 | 3 | 13 | 16 | 8 |
| 2013-14 | PITTSBURGH | NHL | 37 | 11 | 11 | 22 | 16 | -8 | 6 | 0 | 1 | 108 | 13 | 2 | 4 | 6 | 14 |
| 2014-15 | PITTSBURGH | NHL | 69 | 11 | 43 | 54 | 79 | 12 | 2 | 1 | 1 | 197 | | | | | |
| 2015-16 | PITTSBURGH | NHL | 71 | 16 | 51 | 67 | 66 | 9 | 5 | 0 | 2 | 218 | 23 | 3 | 12 | 15 | 22 |
| 2016-17 | PITTSBURGH | NHL | 41 | 5 | 29 | 34 | 32 | 2 | 2 | 0 | 2 | 122 | | | | | |
| 2017-18 | PITTSBURGH | NHL | 79 | 9 | 42 | 51 | 56 | -9 | 4 | 0 | 1 | 222 | 12 | 3 | 8 | 11 | 15 |
| 2018-19 | PITTSBURGH | NHL | 65 | 16 | 40 | 56 | 48 | 13 | 2 | 1 | 3 | 206 | 4 | 0 | 1 | 1 | 2 |
| 2019-20 | PITTSBURGH | NHL | 61 | 15 | 29 | 44 | 38 | 0 | 6 | 0 | 2 | 177 | 4 | 0 | 0 | 0 | 0 |
| 2020-21 | PITTSBURGH | NHL | 55 | 7 | 38 | 45 | 32 | 19 | 1 | 0 | 2 | 132 | | | | | |
| PIT/NHLT | OTALS | | 863 | 134 | 448 | 582 | 612 | 80 | 44 | 4 | 26 | 2243 | 136 | 21 | 59 | 80 | 136 |



2018 | Letang has surpassed his idol Paul Coffey to own every single significant Penguins franchise record for a defenseman.



- Has scored 24 shootout goals in his career. the most-ever by an NHL defenseman (Kevin Shattenkirk, 14). Letang's 24 tallies are secondmost in team history (Sidney Crosby, 39). Letang also has 14 game-deciding shootout goals in his career.
- Played in six NHL All-Star Games. Served as team captain for the Metro in the 2020 edition.
- Was twice voted to play in the All-Star Game via fan ballot. Despite being a write-in candidate in 2012 he received 477,960 votes, the second-most in the entire league behind teammate Sidney Crosby.
- Played in the NHL's YoungStars Game in 2009 in his native Montreal.
- Made his NHL debut at 19 years old on Oct. 5, 2006 against Philadelphia. Scored his first-career NHL goal on Oct. 12 at Madison Square Garden against Henrik Lundqvist.

AMATEUR CAREER

- Played three seasons for Val d'Or of the Quebec Major Junior Hockey League.
- Won the Emile "Butch" Bouchard Trophy as the QMJHL's top defenseman, the Paul Dumont Trophy as the best personality, Kevin Lowe Trophy as the top defensive defenseman and was selected a QMJHL First-Team All-Star in 2007.

INTERNATIONAL CAREER

- Played in two World Junior Championships and one World Under-18 Junior Championship for Canada.
- Won two gold medals with Canada at the World Junior Championship (2006, '07).
- Served as captain for the 2007 WJC squad.



2012 | Letang has played in six NHL All-Star Games and was overwhelmingly voted into the 2012 contest in Carolina via fan balloting despite being a write-in candidate.

- Grew up a Montreal Canadiens fan. Wishes he could have met legendary Canadien Hall of Famer Maurice "Rocket" Richard.
- Favorite player growing up was Pavel Bure.
- Married, Catherine, with two children, Alexander and Victoria.
- Has a Labrador Retriever dog named Buddha.
- Lives in Boucherville, Quebec during the offseason, which is minutes away from Sainte-Julie, the Montreal suburb where he grew up. Works out with trainer Jonathan Chaimberg at Adrenaline Performance Center.



2016 | Letang celebrated with the city of Pittsburgh after playing a huge role in helping the Penguins win the Stanley Cup in 2016.



FRANCHISE LEADER — AMONG DEFENSMEN IN

GAMES PLAYED - 863

GOALS - 134

POWER PLAY GOALS - 44

ASSISTS - 448

POINTS - 582

PLAYOFF GAMES - 136

PLAYOFF GOALS - 21

PLAYOFF ASSISTS - 59

PLAYOFF POINTS - 80

582

POINTS

ASSISTS

448
GOALS

CAREER REGULAR-SEASON STATISTICS

NHL NOMINEE

NORRIS TROPHY | 2013 BILL MASTERTON TROPHY | 2015

.78

POINTS PER GAME

2ND BEST AMONG NHL DEFENSEMEN SINCE 2010

* MINIMUM 150 GAMES

SECOND TEAM NHL ALL STAR


2013 | 2016



NHL ALL-STAR GAME SELECTIONS

CAREER HIGH POINT TOTAL

KRIS LETANG



GOALS IN A GAME LAST: [12 times], 01.30.18 vs. SJS

ASSISTS IN A GAME LAST: (1 time), 01.20.07 vs. TOR

POINTS IN A GAME LAST: [8 times]. 11.27.19 vs. VAN [2G-3A]

SHOTS ON GOAL LAST: [3 times], 11.12.11 at CAR

PENALTY MINUTES LAST: (1 time), 12.02.14 vs. NJD

GOAL STREAK LAST: 01.13.12-01.22.12 [9]

ASSIST STREAK LAST: (3 times), 10.16.08-11.15.08 (21)

POINT STREAK 01.16.10-03.04.10 (9G-15A)

HAT TRICKS



SOCIAL



| @emalkin71geno



| @e.malkin71geno

EVGENI MALKIN

6-3

195

LEFT

SIGNED THROUGH

2021.22

PRONOUNCED | MAHL-kihn, ehv-GEH-nee

BIRTHPLACE | Magnitogorsk, Russia DOB | 7/31/86







RUSSIAN-BORN PLAYERS IN NHL HISTORY WITH **3 STANLEY CUP CHAMPIONSHIPS**

Evgeni Malkin 2009, 2016, 2017 1997, 1998, 2002 Igor Larionov 1997, 1998, 2002 Sergei Fedorov Sergei Brylin 1995, 2000, 2003

PENGUINS ALL-TIME **POINTS LEADERS**

| Mario Lemieux | 1723 |
|---------------|------|
| Sidney Crosby | 1325 |
| Evgeni Malkin | 1104 |
| Jaromir Jagr | 1079 |
| Rick Kehoe | 636 |


2020.21 HIGHLIGHTS

- Recorded 28 points (8G-20A) in 33 games. His .85 points-per-game average ranked third on Pittsburgh.
- Missed 23 games due to a lower-body injury from Mar. 18-May 1.
- Became the 64th player in NHL history to record 1,100 career points on Mar. 15 versus the Boston Bruins. In doing so, he became just the 20th player in NHL history to achieve this milestone in fewer than 950 games.
- Appeared in his 916th NHL game on Jan. 30 at the New York Rangers, passing Mario Lemieux for the 2nd-most games played in team history.
- Surpassed Jaromir Jagr for the third-most points in Penguins history (1,080) with an assist on Jan. 30 at the New York Rangers.

PROFESSIONAL CAREER

- Generational star is a three-time Stanley Cup Champion and two-time NHL scoring champion.
- Winner of six individual NHL awards, which includes one MVP (Hart - 2012), two NHL scoring titles (Art Ross -2009, '12), one outstanding player award as voted by his peers (Ted Lindsay - 2012), one NHL playoff MVP (Conn Smythe - 2009) and one NHL rookie of the year (Calder - 2007).
- His three Stanley Cups are tied for the most-ever by a Russian-born player (Igor Larionov, Sergei Fedorov, Sergei Brylin).
- Twice led the NHL in playoff scoring (36 points, 2009; 28 points, 2017). His 169 playoff points ranks third in team history (Sidney Crosby, 189; Mario Lemieux, 172).
- Was awarded the Conn Smythe (playoff MVP) after posting a league-best 36 points (14G-22A) to help the Pens win the 2009 Stanley Cup. Was the fourthyoungest Conn Smythe winner at 22 years, 10 months. Won both the regular-season and playoff scoring titles, joining Mario Lemieux, Wayne Gretzky, Guy Lafleur and Phil Esposito as the only NHL players to do so since the 1967 NHL Expansion.

- Perhaps his finest NHL moment came in Game 2 of the 2009 Eastern Conference Final against the Carolina Hurricanes when he recorded his first-career playoff hat trick and four-point night. His hat trick marker came on a faceoff play dubbed "The Geno" in which the center wins a forward faceoff in the offensive zone. Malkin retrieved the puck, carried around the net and scored on a spinning, backhand shot into the top corner.
- Became the 88th player in NHL history to reach 1,000 career points with an assist on March 12, 2019 against Washington.
- His 1,076-career points are the third-most by a Russianborn player in NHL history (Alex Ovechkin, 1,278; Sergei Fedorov, 1.1791.
- Notched 658 points (258G-400A) since the 2011-12 season, the fifth-most in the NHL during that nine-year
- Has run off two 15-game scoring streaks during his career, most recently from Jan. 16 to March 4, 2010 for 23 points (9G-14A). Also hit 15 games from Oct. 23 to Nov. 22, 2007 for 22 points (7G-15A). His 13-game assist streak (21 total) from Oct. 16-Nov. 15, 2008 is the thirdlongest in team history.
- Named the January 2018 First Star after notching a league-best 12 goals and 19 points in 12 games. Also the November 2013 NHL First Star after leading the league with 21 assists and 25 points. The 21 helpers were the most for a player in a single month since Wayne Gretzky [21, Jan. 1996].
- Named the Second Star for the month of October in 2018 after posting 19 points (6G-13A) to tie for the second-most in the NHL.
- Played 254 consecutive games from his NHL debut on Oct. 18, 2006 to Oct. 30, 2009, a streak that ranks sixth in team history.
- Beat Hall-of-Fame goaltender Martin Brodeur for first NHL goal in his first NHL game on Oct. 18, 2006 against the New Jersey Devils at Mellon Arena. Went on to score a goal in each of his first six games (seven total), becoming the first player in 89 years to accomplish that feat.



15

NHL SEASONS

| | | | REG | ULA | R SE | ASON | | | | | | | PLA | YOF | S | | |
|------------|--------------|----------|-----|-----|------|------|-----|-----|-----|----|----|------|-----|-----|-----|-----|-----|
| YEAR | TEAM | LEAGUE | GP | | Α | PTS | PIM | | PP | SH | GW | | GP | | | PTS | PIM |
| 2002-03 | Russia | WJ-18 | 6 | 5 | 4 | 9 | 2 | 11 | 0 | 0 | 1 | 18 | | | | | |
| 2003-04 | Magnitogorsk | RUS | 34 | 3 | 9 | 12 | 12 | 11 | | | | | | | | | |
| | Russia | WJC | 6 | 100 | 4 | 5 | 0 | 2 | 0 | 0 | 1 | 9 | | | | | |
| | Russia | WJ-18 | 6 | 4 | 4 | 8 | 31 | 4 | 1 | 0 | 0 | 4 | | | | | |
| 2004-05 | Magnitogorsk | RUS | 52 | 12 | 20 | 32 | 24 | 21 | | | | | 5 | 0 | 4 | 4 | 0 |
| | Russia | WC | 9 | 0 | 4 | 4 | 8 | 6 | 0 | 0 | 0 | 14 | | | | | |
| | Russia | WJC | 6 | 3 | 7 | 10 | 16 | 0 | 1 | 0 | 0 | 22 | | | | | |
| 2005-06 | Magnitogorsk | RUS | 46 | 21 | 26 | 47 | 46 | 28 | | | | | 11 | 5 | 10 | 15 | 41 |
| | Russia | Olympics | 7 | 2 | 4 | 6 | 31 | 5 | 0 | 1 | 0 | 17 | | | | | |
| | Russia | WC | 7 | 3 | 6 | 9 | 6 | 7 | 0 | 1 | 0 | 20 | | | | | |
| | Russia | WJC | 6 | 4 | 6 | 10 | 12 | 5 | 3 | 0 | 1 | 26 | | | | | |
| 2006-07 | PITTSBURGH | NHL | 78 | 33 | 52 | 85 | 80 | 2 | 16 | 0 | 6 | 242 | 5 | 0 | 4 | 4 | 8 |
| | Russia | WC | 9 | 5 | 5 | 10 | 6 | 5 | 2 | 0 | 0 | 33 | | | | | |
| 2007-08 | PITTSBURGH | NHL | 82 | 47 | 59 | 106 | 78 | 16 | 17 | 0 | 5 | 272 | 20 | 10 | 12 | 22 | 24 |
| 2008-09 | PITTSBURGH | NHL | 82 | 35 | 78* | 113* | 80 | 17 | 14 | 2 | 4 | 290 | 24 | 14 | 22* | 36* | 51 |
| 2009-10 | PITTSBURGH | NHL | 67 | 28 | 49 | 77 | 100 | -6 | 13 | 2 | 7 | 268 | 13 | 5 | 6 | 11 | 6 |
| | Russia | Olympics | 4 | 3 | 3 | 6 | 0 | 0 | 2 | 0 | 1 | 17 | | | | | |
| | Russia | WC | 5 | 5 | 2 | 7 | 10 | 6 | | | | | | | | | |
| 2010-11 | PITTSBURGH | NHL | 43 | 15 | 22 | 37 | 18 | -4 | 5 | 0 | 3 | 182 | | | | | |
| 2011-12 | PITTSBURGH | NHL | 75 | 50 | 59 | 109* | 70 | 18 | 12 | 0 | 9 | 339* | 6 | 3 | 5 | 8 | 6 |
| | Russia | WC | 10 | 11 | 8 | 19 | 4 | 16 | 5 | 0 | 2 | 47 | | | | | |
| 2012-13 | PITTSBURGH | NHL | 31 | 9 | 24 | 33 | 36 | 5 | 4 | 0 | 3 | 99 | 15 | 4 | 12 | 16 | 26 |
| | Magnitogorsk | KHL | 37 | 23 | 42 | 65 | 58 | 23 | | | | | | | | | |
| 2013-14 | PITTSBURGH | NHL | 60 | 23 | 49 | 72 | 62 | 10 | 7 | 0 | 3 | 191 | 13 | 6 | 8 | 14 | 8 |
| | Russia | Olympics | 5 | 1 | 2 | 3 | 2 | 2 | 0 | 0 | 0 | 20 | | | | | |
| | Russia | WC | 4 | 2 | 1 | 3 | 2 | 0 | 2 | 0 | 1 | 9 | | | | | |
| 2014-15 | PITTSBURGH | NHL | 69 | 28 | 42 | 70 | 60 | -2 | 9 | 0 | 4 | 212 | 5 | 0 | 0 | 0 | 0 |
| | Russia | WC | 9 | 5 | 5 | 10 | 8 | 8 | 1 | 0 | 1 | 17 | | | | | |
| 2015-16 | PITTSBURGH | NHL | 57 | 27 | 31 | 58 | 65 | 1 | 11 | 0 | 6 | 162 | 23 | 6 | 12 | 18 | 18 |
| 2016-17 | PITTSBURGH | NHL | 62 | 33 | 39 | 72 | 77 | 18 | 11 | 0 | 6 | 191 | 25 | 10 | 18 | 28* | 53* |
| | Russia | WCH | 4 | 1 | 2 | 3 | 2 | 4 | 0 | 0 | 0 | 6 | | | | | |
| 2017-18 | PITTSBURGH | NHL | 78 | 42 | 56 | 98 | 87 | 16 | 14 | 0 | 7 | 239 | 9 | 4 | 4 | 8 | 16 |
| 2018-19 | PITTSBURGH | NHL | 68 | 21 | 51 | 72 | 89 | -25 | 9 | 0 | 5 | 187 | 4 | 1 | 2 | 3 | 6 |
| | Russia | WC | 10 | 1 | 5 | 6 | 4 | 4 | | | | | | | | | |
| 2019-20 | PITTSBURGH | NHL | 55 | 25 | 49 | 74 | 58 | 7 | 7 | 0 | 5 | 171 | 4 | 0 | 1 | 1 | 6 |
| 2020-21 | PITTSBURGH | NHL | 33 | 8 | 20 | 28 | 24 | -4 | 4 | 0 | 0 | 72 | | | | | |
| PIT/NHL TO | OTALS | | 940 | 424 | 680 | 1104 | 984 | 69 | 153 | 4 | 73 | 3117 | 166 | 63 | 106 | 169 | 228 |



2004 The Penguins landed a generational talent when they drafted Malkin with the No. 2 overall pick.

- Suited up for his hometown team, Magnitogorsk Metallurg, in the Russian Super League/ Kontinental Hockey League from 2003-06 and during 2012-13 NHL work stoppage. Finished third in the KHL scoring race with 65 points [23G-42A] despite playing just 37 games during that shortened 2012-13 season.
- Made his professional debut with Magnitogorsk in 2003 at 17 years old.

INTERNATIONAL

- Has represented Russia in several international tournaments, including three Olympic Winter Games (2006, '10, '14), eight World Championships (2005, '06, '07, '10, '12, '14, '15, '19), three World Junior Championships (2004, '05, '06), two World Under-18 Junior Championships (2003, '04) and one World Cup of Hockey (2016).
- Won a gold medal, tournament MVP and Top Forward at the 2012 World Championship. Recorded 19 points (11G-8A), a Team Russia WC scoring record.
- Won a bronze medal in the 2019 World Championship.

PERSONAL

- Lived with fellow Russian and former All-Star defenseman Sergei Gonchar and his family during his first two years in the NHL. When Malkin won the Hart Trophy (NHL MVP) in 2012 he dedicated the award to Gonchar.
- Is one of the biggest sports stars on social media thanks to Twitter and Instagram accounts that boast over two million combined followers. Some of his most popular posts are of him catching large fish, swimming with whale sharks, candid shots of him alongside Sidney Crosby, at sporting events and with his family.
- Parents, Vladimir and Natalia, are scoreboard sensations at PPG Paints Arena and fan favorites whenever they come to visit Evgeni during the season and playoffs. He credits his mom's borscht for his hockey success in the postseason.
- An avid soccer and billiards player. Also enjoys watching tennis, NBA basketball and the



2010 Malkin has proudly represented his native Russia in numerous international tournaments, including the 2010 Winter Olympics in Vancouver.

Pittsburgh Steelers.

- Purchased a suite for every Penguins home game that is donated to various charities and children's groups throughout western Pennsylvania with the help of the Penguins Foundation.
- Married, Anna, with one son, Nikita.
- Made a monetary donation to the Ronald McDonald House of Pittsburgh during the Covid-19 pandemic, enabling RMH to fulfill its entire pantry wish list and provide games for family entertainment.



2012 Malkin won a trifecta of hardware after a spectacular 2011-12 season, capturing the Art Ross Trophy, Hart Trophy and Ted Lindsay Award.







ASSISTS

CAREER REGULAR-SEASON STATISTICS







ART ROSS TROPHY

TED LINDSAY AWARD





EVGENI MALKIN



GOALS IN A GAME LAST: (9 times), 05.04.21 vs. NYR

ASSISTS IN A GAME LAST: (3 times), 03.29.21 vs. NYI

POINTS IN A GAME LAST: (5 times), 03.29.21 vs. NYI

SHOTS ON GOAL LAST: (2 times), 12.10.19 vs. MTL

PENALTY MINUTES
LAST: (1 time),
01.30.21 at NYR

GOAL STREAK LAST: N/A

ASSIST STREAK LAST: [3 times], 01.05.20-01.10.20 [4]

POINT STREAK
LAST: [1 time],
11.16.19-11.27.19 (1G-6A)

HAT TRICKS LAST: N/A



SOCIAL



N/A



@john.marino97

JOHN MARINO

D

6-1

181

SHOOTS

RIGHT

SIGNED THROUGH

2026-27

PRONOUNCED | mah-REE-no, JAHN

DOB | 5/21/97 BIRTHPLACE | North Easton, MA



ACQUIRED | From Edmonton for a conditional 2021 sixth-round pick on July 26, 2019.

PENGUINS ROOKIE DEFENSEMEN 6+ GAME POINT STREAKS

PENGUINS HISTORY

| Randy Boyle | 7 GP |
|-----------------|------|
| John Marino | 6 GP |
| Jack Lynch | 6 GP |
| Zarley Zalapski | 6 GP |

NHL POINT LEADERS AMONG ROOKIE DEFENSEMEN | 2019 21

| VAN | Quinn Hughes | 53 points |
|-----|--------------|------------------|
| COL | Cale Makar | 50 points |
| NYR | Adam Fox | 42 points |
| PIT | John Marino | 26 points |

2020.21 HIGHLIGHTS

- Completed his second season in the NHL, accumulating 13 points (3G-10A) in 52 games.
- Skated in his 100th career NHL game on Apr. 24 versus the New Jersey Devils.
- Notched his first-career game-winning goal on Mar. 24 versus the Buffalo Sabres.
- His 29 takeaways ranked 10th in the league (tied) among defensemen.
- Averaged 20:44 minutes of time-on-ice per game, a figure that was third-most on the Penguins.

PROFESSIONAL CAREER

- Finished fourth among all NHL rookie defensemen in scoring in 2019-20 with 26 points. Became seventh rookie blueliner in team history to record 20 assists and 26 points
- Finished the 2019-20 season tied for first on the team with a plus-17.
- Posted a six-game point streak (1G-6A) from Nov. 16-27, 2019, tied for the longest point streak by a rookie that season
- Missed 11 games with facial bone fractures his rookie season after being hit by a shot on Feb. 6 at Tampa Bay. Scored a goal on his first shift in return on March 3, 2020 vs. Ottawa.
- Scored first-career goal in his first game played in hometown Boston on Nov. 4, 2019 in front of friends and family. Exited the penalty box and scored on a breakaway.
- Made his NHL debut on Oct. 8, 2019 vs. Winnipeg. Posted first NHL point (assist) on Oct. 26, 2019 vs. Dallas.
- Skated 25:21 minutes in his playoff debut in Game 1 of the 2020 Stanley Cup Playoff Qualifying Round, which is the second-most minutes played ever by a Penguins rookie defenseman in a single game (Michael Rozsival, 45:21 on 05.04.00 vs. PHI).

AMATEUR CAREER

- Played three seasons of collegiate hockey at Harvard University of the ECAC. Tallied seven goals, 35 assists and 42 points in 101-career games.
- Named a finalist for ECAC Best Defensive Defenseman in 2017-18. Recorded two goals, 14 assists and a teamhigh plus-21 (third overall rating in ECAC) in 33 games.
- Was a combined plus-41 in his first two seasons of collegiate action.
- Recorded 15 points (2G-13A) in 35 games during the 2016-17 campaign, helping the Crimson to an ECAC Championship.
- Was named to the NCAA All-Ivy League Second Team following the 2016-17 season.
- Was teammates with NHL standout, Adam Fox of the New York Rangers, for all three seasons at Harvard.

INTERNATIONAL


Won a bronze medal with the United States at the 2015 World Junior A Challenge. Recorded two assists in five games during the tournament.

- Twin brother, Paul III, was born with bowed legs. As a cure, doctors suggested ice skating. That's how John and Paul III began skating and playing hockey.
- Played on same youth team, the South Shore Kings, as Penguins scout Kevin Stevens' son Luke. Stevens even coached John at a young age. Stevens lobbied the Penguins on acquiring John.
- Teamed up with Fox's Pizza Den and teammates Tristan Jarry, Sam Lafferty and Teddy Blueger to donate 1,000 pizzas to five community centers in Pittsburgh during the Covid-19 pandemic.



CAREER STATISTICS REGULAR SEASON

| | | | KLU | ULA | K OL | ASOI | | | | | | | ' -^ | 1011 | 9 | | |
|----------|------------|--------|-----|-----|------|------|-----|----|----|----|----|-----|------|------|---|-----|--|
| YEAR | TEAM | LEAGUE | GP | | | PTS | PIM | | PP | SH | GW | | GP | | | PTS | |
| 2015-16 | Tri-City | USHL | 56 | 5 | 25 | 30 | 43 | 5 | 3 | 0 | 2 | 71 | 11 | 0 | 2 | 2 | |
| 2016-17 | Harvard | ECAC | 35 | 2 | 13 | 15 | 24 | 20 | | | | | | | | | |
| 2017-18 | Harvard | ECAC | 33 | 2 | 14 | 16 | 10 | 21 | | | | | | | | | |
| 2018-19 | Harvard | ECAC | 33 | 3 | 8 | 11 | 20 | -3 | | | | | | | | | |
| 2019-20 | PITTSBURGH | NHL | 56 | 6 | 20 | 26 | 20 | 17 | 1 | 0 | 0 | 61 | 4 | 0 | 1 | 1 | |
| 2020-21 | PITTSBURGH | NHL | 52 | 3 | 10 | 13 | 8 | 5 | 1 | 0 | 1 | 56 | | | | | |
| | | | | | | | | | | | | | | | | | |
| PIT/NHLT | OTALS | | 108 | 9 | 30 | 39 | 28 | 22 | 2 | 0 | 1 | 117 | 4 | 0 | 1 | 1 | |



GOALS IN A GAME LAST: (3 times), 03.08.19 vs. MIN

ASSISTS IN A GAME LAST: (1 time), 02.03.20 at TOR

POINTS IN A GAME LAST: (3 times). 02.11.20 at NJD

SHOTS ON GOAL LAST: (2 time), 04.17.21 at BUF

PENALTY MINUTES LAST: [1 time], 03.15.18 vs. BOS

GOAL STREAK LAST: (1 time), 01.12.20-01.16.20 (2)

ASSIST STREAK LAST: (1 time), 11.15.18-11.19.18 (3)

POINT STREAK LAST: (2 times), 03.29.21-04.06.21 (6)

HAT TRICKS LAST: N/A



SOCIAL



@mmatheson19



@mmatheson19

MIKE MATHESON

6-2

188

LEFT

SIGNED THROUGH

2025-26

PRONOUNCED | MA-thuh-suhn, MIGHK

DOB | 2/27/94

BIRTHPLACE | Pointe-Claire, QC



ACQUIRED | From Florida with Colton Sceviour in exchange for Patric Hornqvist on Sept. 24, 2020.

NAMED TOURNAMENT'S TOP DEFENSEMAN

2016 WORLD CHAMPIONSHIP





PENGUINS GOAL LEADERS BY DEFENSEMEN | 2020-21

| Kris Letang | 7 |
|----------------|---|
| Mike Matheson | 5 |
| Cody Ceci | 4 |
| Brian Dumoulin | 4 |
| John Marino | 3 |

2020.21 HIGHLIGHTS

- Completed his first season with Pittsburgh, registering 16 points (5G-11A) in 44 games.
- Missed 12 games due to two separate injuries.
- Had a career-long (tied) four-game point streak (2G-3A) from Mar. 29-Apr. 6.
- Notched his 100th career point on Apr. 3 at Boston.

PROFESSIONAL CAREER

- Has 5-plus years of NHL experience, notching 38 goals. 69 assists and 107 points in 343 games, split between Florida and Pittsburgh.
- Eclipsed the 10-goal plateau once in 2017-18, and has scored at least seven goals in each of his four full seasons in the NHL (not including shortened 2020.21 campaign).
- Has appeared in seven career Stanley Cup Playoff games, where he's recorded one assist.
- Was named Florida's 2017-18 King Clancy Memorial Trophy nominee for his work in the South Florida community.
- Was originally drafted by Florida in the first round (23rd overall) at the 2012 NHL Draft held in Pittsburgh.

AMATEUR CAREER

- Played three seasons at Boston College of Hockey East.
- Served as captain of the Screaming Eagles in 2014-15, his senior season.
- Was named to the NCAA (Hockey East) All-Rookie team in 2012-13, recording 25 points (8G-17A) and was plus-15
- Spent one season with the Dubuque Fighting Saints of the USHL in 2011-12, where he was named to the USHL All-Rookie Team.

INTERNATIONAL CAREER

- Helped Team Canada to a gold medal at the 2016 IIHF World Championship, where he tallied six points [2G-4A] in 10 games.
- Was named the tournament's top defenseman at the 2016 IIHF World Championship.
- Took home a silver medal at the 2017 World Championship, where he finished with seven points (1G-6A) in 10 games.

- His wife, Emily, is a Team USA Olympic Gold Medalist with the women's national ice hockey team.
- He and Emily are expecting their first child in June 2021.
- Has a miniature Goldendoodle named Hank.
- Speaks fluent French.



CAREER STATISTICS REGULAR SEASON

| | | | KLU | OLA | CL | ASON | | | | | | | 1 | 1011 | • | | |
|-----------|----------------|--------|-----|-----|----|------|-----|-----|----|----|----|-----|----|------|---|-----|-----|
| YEAR | TEAM | LEAGUE | GP | | | PTS | PIM | | PP | SH | GW | | GP | | | PTS | PIM |
| 2011-12 | Dubuque | USHL | 53 | 11 | 16 | 27 | 84 | 0 | | | | | 5 | 4 | 1 | 5 | 4 |
| 2012-13 | Boston College | HE | 36 | 8 | 17 | 25 | 78 | 15 | | | | | | | | | |
| 2013-14 | Boston College | HE | 38 | 3 | 18 | 21 | 49 | 18 | 0 | 0 | 0 | 71 | | | | | |
| 2014-15 | Boston College | HE | 38 | 3 | 22 | 25 | 26 | -4 | 0 | 0 | 0 | 103 | | | | | |
| | San Antonio | AHL | 5 | 0 | 2 | 2 | 8 | 1 | 0 | 0 | 0 | 0 | | | | | |
| 2015-16 | FLORIDA | NHL | 3 | 0 | 0 | 0 | 2 | 1 | 0 | 0 | 0 | 4 | 5 | 0 | 1 | 1 | 0 |
| | Portland | AHL | 54 | 8 | 12 | 20 | 30 | 14 | 2 | 0 | 2 | 108 | 3 | 0 | 1 | 1 | 2 |
| | Canada | WC | 10 | 2 | 4 | 6 | 0 | 11 | | | | | | | | | |
| 2016-17 | FLORIDA | NHL | 81 | 7 | 10 | 17 | 36 | -5 | 0 | 0 | 0 | 179 | | | | | |
| | Canada | WC | 10 | 1 | 6 | 7 | 10 | 8 | | | | | | | | | |
| 2017-18 | FLORIDA | NHL | 81 | 10 | 17 | 27 | 61 | -1 | 1 | 0 | 2 | 167 | | | | | |
| 2018-19 | FLORIDA | NHL | 75 | 8 | 19 | 27 | 44 | -24 | 0 | 0 | 2 | 129 | | | | | |
| 2019-20 | FLORIDA | NHL | 59 | 8 | 12 | 20 | 14 | -1 | 1 | 0 | 1 | 104 | 2 | 0 | 0 | 0 | 8 |
| 2020-21 | PITTSBURGH | NHL | 44 | 5 | 11 | 16 | 28 | 9 | 0 | 0 | 1 | 86 | | | | | |
| | | | | | | | | | | | | | | | | | |
| NHL TOTAL | .S | | 343 | 38 | 69 | 107 | 185 | -21 | 2 | 0 | 6 | 669 | 7 | 0 | 1 | 1 | 8 |
| PITTSBURG | GH TOTALS | | 44 | 5 | 11 | 16 | 28 | 9 | 0 | 0 | 1 | 86 | | | | | |



GOALS IN A GAME LAST: [6 times], 03.25.21 vs. BUF

ASSISTS IN A GAME LAST: (9 times), 05.06.21 vs. BUF

POINTS IN A GAME LAST: [4 times]. 05.06.21 vs. BUF [1G-2A]

SHOTS ON GOAL LAST: (1 time), 11.25.19 vs. CGY

PENALTY MINUTES LAST: (1 time). 02.16.19 vs. CGY

GOAL STREAK LAST: 01.10.20-01.14.20 [3]

ASSIST STREAK 11.04.19-11.09.19 [4]

POINT STREAK 03.24.21-03.29.21 (3G-3A)

HAT TRICKS LAST: N/A



SOCIAL



| @jaredmccann19



| @jaredmccann

JARED McCANN

6-1

185

LEFT

SIGNED THROUGH

2021.22

PRONOUNCED | muh-KAN. JAIR-uhd

BIRTHPLACE | Stratford, ON * **DOB** | 5/31/96

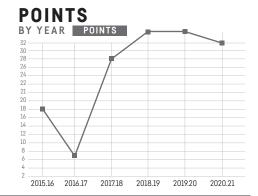


ACQUIRED | From Florida with Nick Bjugstad for Derick Brassard, Riley Sheahan, a 2019 2ndround pick and two 2019 4th-round picks on Feb. 1, 2019.

PENGUINS POWER-PLAY GOAL LEADERS

2020.21

Jared McCann Jake Guentzel Bryan Rust Sidney Crosby



2020.21 HIGHLIGHTS

- Posted 32 points (14G-18A) and was plus-17 in 43
- His 14 goals were fourth on the team while his 32 points ranked fifth.
- Had a career-high seven power-play goals, which led
- Tied his career high with a four-game point streak (3G-3A) from Mar. 24-29.
- His .74 points-per-game average was the highest of his career

PROFESSIONAL CAREER

- Played five professional seasons split between Vancouver, Florida and Pittsburgh.
- Was acquired by the Penguins along with Florida Panthers teammate Nick Bjugstad - on Feb. 1, 2019. Both players made their Penguins debuts that night against Ottawa after a lengthy travel day that included a private jet and police escort. They arrived minutes before puck drop and played without taking warmup.
- Posted career highs with 21 assists and 35 points (tied) during the 2020-21 campaign.
- Set new career highs in goals (19) and points (35) with Florida and Pittsburgh in 2018-19. Notched 11 goals in 32 games with Pittsburgh following the acquisition, including a team-best three shorthanded tallies to finish the season.
- Split time with Florida and their American Hockey League affiliate Springfield during the 2016-17 season, finishing seventh in points (25) for Springfield.
- Led all Vancouver rookies in goals (9) during his first professional campaign in 2015-16.
- Selected in the first round (24th overall) by the Vancouver Canucks in the 2014 NHL Draft.

AMATEUR CAREER

- Played three seasons of junior hockey with Sault Ste. Marie of the Ontario Hockey League from 2012-15.
- Totaled 187 points [82G-105A] in 184-career OHL games.
- Named to the OHL All-Rookie Second Team in 2012-13 after totaling 21 goals, 23 assists and 44 points in 64
- Drafted fourth overall by Sault Ste. Marie in the 2012 OHL Priority Selection Draft.

INTERNATIONAL CAREER


- Won a silver medal with Team Canada at the 2019 World Championship, registering two goals and three assists in 10 games.
- Won a bronze medal with Team Canada at the 2014 World Under-18 Junior Championship, notching one goal and two assists in seven games. Also won gold at the Ivan Hlinka Memorial Tournament.

- When McCann turned 18, he got a tattoo in honor of his mother, Erin, who has battled multiple sclerosis for 40 years. Erin was diagnosed at 18 years old.
- Born and raised on a farm in Stratford, Ontario.
- Has a Corgi puppy named Cheddar, whose name came from the TV show Brooklyn Nine-Nine.



6
NHL SEASONS

| | | | REG | ULA | R SE | ASON | | | | | | | PLA | YOFF | S | | | |
|-----------|------------------|--------|-----|-----|------|------|-----|----|----|----|----|-----|-----|------|----|-----|-----|--|
| YEAR | TEAM | LEAGUE | GP | | | PTS | PIM | | PP | SH | GW | | GP | | | PTS | PIM | |
| 2012-13 | Sault Ste. Marie | OHL | 64 | 21 | 23 | 44 | 35 | -6 | 4 | 2 | 4 | | 1 | 0 | 0 | 0 | 0 | |
| 2013-14 | Sault Ste. Marie | OHL | 64 | 27 | 35 | 62 | 51 | 9 | 9 | 1 | 3 | | 9 | 2 | 5 | 7 | 4 | |
| | Canada | WJ-18 | 7 | 1 | 2 | 3 | 6 | 2 | 0 | 0 | 0 | 17 | | | | | | |
| 2014-15 | Sault Ste. Marie | OHL | 56 | 34 | 47 | 81 | 27 | 30 | 10 | 2 | 4 | | 14 | 6 | 10 | 16 | 12 | |
| 2015-16 | VANCOUVER | NHL | 69 | 9 | 9 | 18 | 32 | -6 | 1 | 0 | 1 | 106 | | | | | | |
| 2016-17 | FLORIDA | NHL | 29 | 1 | 6 | 7 | 4 | -1 | 0 | 0 | 0 | 44 | | | | | | |
| | Springfield | AHL | 42 | 11 | 14 | 25 | 55 | 5 | 5 | 0 | 3 | 91 | | | | | | |
| 2017-18 | FLORIDA | NHL | 68 | 9 | 19 | 28 | 30 | 11 | 1 | 0 | 4 | 143 | | | | | | |
| 2018-19 | FLORIDA | NHL | 46 | 8 | 10 | 18 | 18 | -9 | 1 | 1 | 1 | 78 | | | | | | |
| | PITTSBURGH | NHL | 32 | 11 | 6 | 17 | 13 | 8 | 0 | 3 | 1 | 72 | 3 | 0 | 1 | 1 | 0 | |
| | Canada | WC | 10 | 2 | 3 | 5 | 8 | 6 | 0 | 0 | 0 | 11 | | | | | | |
| 2019-20 | PITTSBURGH | NHL | 66 | 14 | 21 | 35 | 17 | 6 | 2 | 0 | 4 | 150 | 3 | 0 | 1 | 1 | 2 | |
| 2020-21 | PITTSBURGH | NHL | 43 | 14 | 18 | 32 | 8 | 17 | 7 | 0 | 3 | 93 | | | | | | |
| NHL TOTAL | S | | 353 | 66 | 89 | 155 | 122 | 26 | 12 | 4 | 14 | 686 | 6 | 0 | 2 | 2 | 2 | |
| PITTSBURG | GH TOTALS | | 141 | 39 | 45 | 84 | 38 | 31 | 9 | 3 | 8 | 315 | 6 | 0 | 2 | 2 | 2 | |



GOALS IN A GAME LAST: [7 times], 05.04.21 at PHI

ASSISTS IN A GAME LAST: (5 times), 02.28.20 at ANA

POINTS IN A GAME LAST: [7 times], 05.04.21 at PHI

SHOTS ON GOAL LAST: (1 time), 03.29.19 vs. NSH

PENALTY MINUTES LAST: (1 time), 02.21.19 vs. SJS

GOAL STREAK LAST: N/A

ASSIST STREAK 01.02.19-01.11.19 [6]

POINT STREAK 01.02.19-01.11-19 (6A)

HAT TRICKS LAST: N/A



SOCIAL



@mpettersson16



| @mackanp

MARCUS PETTERSSON

6-3

177

LEFT

2024.25

PRONOUNCED | PEH-tuhr-suhn, MAHR-kuhs

DOB | 5/8/96

BIRTHPLACE | Skelleftea, Sweden



ACQUIRED | From Anaheim for Daniel Sprong on Dec. 3, 2018.

84 GAMES PLAYED IN 2018.19

BECAME JUST THE 11TH PLAYER SINCE 1995.96 TO PLAY IN 84 CONTESTS

1995.96 THE NHL SWITCHED TO AN 82-GAME FORMAT

NHL POINT LEADERS **AMONG ROOKIE** DEFENSEMEN

2018.19

BUF Rasmus Dahlin 44 points DAL Miro Heiskanen 33 points

PIT Marcus Pettersson 25 points

2020.21 HIGHLIGHTS

- Completed second full season with Pittsburgh.
- Skated in 47 games, registering nine points (2G-7A) and a plus-8.
- Appeared in his 200th career game on Mar. 25 versus Buffalo.
- Pittsburgh went 32-13-2 with Pettersson in the lineup.

PROFESSIONAL CAREER

- Has played three-plus NHL seasons with Anaheim and Pittsburgh.
- Established new career highs in games played (84), goals (2), assists (23), points (25) and plus/minus (+17) in 2018-19. His 25 points and plus-17 both ranked third in the NHL among rookie defensemen.
- Became just the 11th player since 1995-96 (when the NHL switched to an 82-game format) to play in 84
- Before joining Pittsburgh, played 49 games over parts of two seasons with the Anaheim Ducks, where he recorded 10 points (1G-9A) and was plus-9.
- Scored his first NHL goal on March 4, 2018 vs. Chicago on Anton Forsberg.
- Before coming to North America in 2017, Pettersson played four seasons of professional hockey in the Swedish Hockey League (SHL) for his native Skelleftea. Recorded 16 points (4G-12A) and was plus-15 in 111
- Helped lead Skelleftea to the SHL's best regular-season record in 2015-16 (33-11-4-4). They would reach the SHL Final before falling, 4-1, to Frolunda.
- Is one of just 10 skaters from the 2014 NHL Draft chosen after the first round to appear in 150+ games.

INTERNATIONAL CAREER

- Represented Sweden multiple times at the international level, including the World Championship (2019), World Junior Championship (2016), World Under-18 Junior Championship (2014) and the World Under-17 Hockey Challenge (2013).
- Won a gold medal at the World Under-17 Hockey Challenge in 2013.

- Got his first pair of skates when he was 4 years old and began playing organized hockey a few years later.
- Idolized Peter Forsberg while he was growing up.
- Pettersson's father, Daniel, played professional hockey in the Swedish Hockey League.
- Has an Australian Shepard dog named Polly.
- Is an educated carpenter.
- Teamed up with Fox's Pizza Den and teammates Bryan Rust and Zach Aston-Reese to donate 500 pizzas to community centers during Covid-19 pandemic.



| | | | REG | ULA | R SE | ASON | | | | | | | PLA | YOFF | S | | |
|-----------|-------------------|---------|-----|-----|------|------|-----|----|----|----|----|-----|---------------|------|---|-----|-----|
| YEAR | TEAM | LEAGUE | GP | | | PTS | PIM | | PP | SH | GW | | GP | | | PTS | PIM |
| 2012-13 | Skelleftea | SWE-Jr. | 37 | 4 | 8 | 12 | 16 | 4 | | | | | 2 | 0 | 0 | 0 | 0 |
| | Sweden | U17 | 6 | 0 | 0 | 0 | 4 | | | | | | | | | | |
| 2013-14 | Skelleftea | SWE-Jr. | 38 | 4 | 14 | 18 | 38 | 4 | | | | | 2 | 0 | 0 | 0 | 2 |
| | Skelleftea | SHL | 10 | 0 | 0 | 0 | 2 | 2 | | | | | | | | | |
| | Sweden | WJ-18 | 7 | 1 | 0 | 1 | 2 | 1 | 0 | 0 | 0 | 8 | | | | | |
| 2014-15 | Skelleftea | SWE-Jr. | 20 | 2 | 8 | 10 | 20 | -4 | | | | | 1 | 0 | 0 | 0 | 2 |
| | Skelleftea | SHL | 14 | 0 | 0 | 0 | 0 | -1 | | | | | | | | | |
| | Vita Hasten | SWE-2 | 10 | 2 | 2 | 4 | 16 | 5 | | | | | 9 | 1 | 2 | 3 | 8 |
| 2015-16 | Skelleftea | SWE-Jr. | 3 | 1 | 3 | 4 | 4 | 4 | | | | | | | | | |
| | Skelleftea | SHL | 46 | 2 | 5 | 7 | 10 | 17 | | | | | 8 | 0 | 0 | 0 | 0 |
| | Sweden | WJC | 7 | 0 | 4 | 4 | 6 | 0 | 0 | 0 | 0 | 10 | (| | | | |
| 2016-17 | Skelleftea | SHL | 41 | 2 | 7 | 9 | 49 | -3 | | | | | | | | | |
| 2017-18 | ANAHEIM | NHL | 22 | 1 | 3 | 4 | 6 | 5 | 0 | 0 | 0 | 16 | 4 | 0 | 0 | 0 | 2 |
| | San Diego | AHL | 44 | 0 | 14 | 14 | 22 | 7 | 0 | 0 | 0 | 78 | - | | | | |
| 2018-19 | ANAHEIM | NHL | 27 | 0 | 6 | 6 | 17 | 4 | 0 | 0 | 0 | 15 | · | | | | |
| | PITTSBURGH | NHL | 57 | 2 | 17 | 19 | 49 | 13 | 1 | 0 | 0 | 72 | 4 | 0 | 1 | 1 | 4 |
| | Sweden | WC | 8 | 0 | 1 | 1 | 4 | 4 | | | | | | | | | |
| 2019-20 | PITTSBURGH | NHL | 69 | 2 | 20 | 22 | 35 | 9 | 0 | 0 | 0 | 79 | 4 | 0 | 0 | 0 | 4 |
| 2020-21 | PITTSBURGH | NHL | 47 | 2 | 7 | 9 | 22 | 8 | 0 | 0 | 0 | 46 | | | | | |
| NHL TOTAL | LS | | 222 | 7 | 53 | 60 | 129 | 39 | 1 | 0 | 0 | 228 | 12 | 0 | 1 | 1 | 10 |
| PITTSBUR | PITTSBURGH TOTALS | | | | 44 | 50 | 106 | 30 | 1 | 0 | 0 | 197 | 8 | 0 | 1 | 1 | 8 |

GOALS IN A GAME LAST: [3 times], 12.27.19 at NSH

ASSISTS IN A GAME LAST: (1 time), 12.28.19 vs. NSH

POINTS IN A GAME LAST: [2 times], 12.28.19 vs. NSH [2A]

SHOTS ON GOAL LAST: (1 time), 11.07.19 at NYI

PENALTY MINUTES LAST: [8 times]. 02.08.20 at FLA

GOAL STREAK LAST: N/A

ASSIST STREAK LAST: (1 time), 12.27.19-12.28.19 (3)

POINT STREAK LAST: (1 time), 12.27.19-12.28.19 (1G-3A)

HAT TRICKS LAST: N/A



SOCIAL



I N/A



| @juusori

JUUSO RIIKOLA

6-0

189

LEFT

SIGNED THROUGH

2021.22

PRONOUNCED | REE-koh-la. YOO-soh

DOB | 11/9/93

BIRTHPLACE | Joensuu, Finland



ACQUIRED | Signed as a free agent on May 18, 2018.

FIRST GAME

OCTOBER 11, 2018 VS VGK

FIRST POINT [A] NOVEMBER 28, 2018 @ COL

FIRST GOAL

DECEMBER 29, 2018 @ STL

CAREER HIGHS SET

2019.20 SEASON

ASSISTS

POINTS

2020.21 HIGHLIGHTS

- Completed his third season in the NHL with Pittsburgh.
- Appeared in two games for the Penguins, both of which were wins.
- Missed 20 games due to injury.
- Spent a portion of the season on Pittsburgh's taxi squad.

PROFESSIONAL CAREER

- Has spent three seasons with Pittsburgh in the NHL.
- Set career highs in assists (6) and points (7) despite playing in only 36 games in 2019-20.
- Appeared in 37 NHL games during his rookie campaign in 2018-19 with Pittsburgh. The Penguins were 22-10-5 with him in the lineup.
- Made his NHL debut on Oct. 11, 2018 vs. Vegas. Recorded first NHL point (assist) on Nov. 28, 2018 vs. Colorado. Scored his first NHL goal on Dec. 29, 2018 vs. St. Louis (PPG/GWG).
- Recorded two assists in five games for the Penguins' American Hockey League affiliate Wilkes-Barre/ Scranton in 2018-19.
- Prior to joining Pittsburgh, Riikola played parts of six seasons (2012-18) for KalPa of Finland's SM-liiga, where he totaled 26 goals, 63 assists and 89 points in 283 career regular-season games.
- Served as an alternate captain for KalPa for three seasons (2015-2018).
- Helped KalPa advance to Finland's championship series in 2017 after notching seven points (1G-6A) and a plus-7 in 18 postseason contests.
- Made his pro debut with KalPa in 2012 when he was only 19 years old.

INTERNATIONAL CAREER

Represented Finland at the World Championship (2018) and World Junior Championship (2013).

■ Was teammates with current Penguin Kasperi Kapanen at the 2018 WC.

- Older brother, Simo-Pekka, is a 10-year veteran of SMliiga with KalPa, SaiPa and Lukko.
- Favorite TV show is Breaking Bad. Favorite social media follow is teammate Zach Aston-Reese.



| | | | REG | ULA | R SE | ASON | | | | | | | PLA` | YOFF | S | | |
|----------|--------------|----------|-----|-----|------|------|-----|-----|----|----|----|----|------|------|---|-----|-----|
| YEAR | TEAM | LEAGUE | GP | | | PTS | PIM | | PP | SH | GW | | GP | | | PTS | PIM |
| 2012-13 | KalPa Kuopio | SM-liiga | 20 | 0 | 6 | 6 | 6 | 3 | | | | | | | | | |
| | Finland | WJC | 6 | 0 | 1 | 1 | 4 | 0 | | | | | | | | | |
| 2013-14 | KalPa Kuopio | SM-liiga | 54 | 1 | 4 | 5 | 28 | -12 | | | | | | | | | |
| 2014-15 | KalPa Kuopio | SM-liiga | 40 | 6 | 8 | 14 | 24 | 1 | | | | | 4 | 1 | 0 | 1 | 25 |
| 2015-16 | KalPa Kuopio | SM-liiga | 51 | 5 | 10 | 15 | 24 | 1 | | | | | 3 | 0 | 1 | 1 | 2 |
| 2016-17 | KalPa Kuopio | SM-liiga | 59 | 6 | 19 | 25 | 28 | 0 | | | | | 18 | 1 | 6 | 7 | 4 |
| 2017-18 | KalPa Kuopio | SM-liiga | 59 | 8 | 16 | 24 | 14 | -9 | | | | | 6 | 0 | 1 | 1 | 4 |
| | Finland | WC | 8 | 0 | 2 | 2 | 4 | 4 | | | | | | | | | |
| 2018-19 | PITTSBURGH | NHL | 37 | 2 | 3 | 5 | 10 | 3 | 2 | 0 | 1 | 43 | | | | | |
| | Wilkes-Barre | AHL | 5 | 0 | 2 | 2 | 0 | 1 | 0 | 0 | 0 | 9 | | | | | |
| 2019-20 | PITTSBURGH | NHL | 36 | 1 | 6 | 7 | 6 | 3 | 0 | 0 | 0 | 38 | | | | | |
| 2020-21 | PITTSBURGH | NHL | 2 | 0 | 0 | 0 | 0 | 0 | 0 | 0 | 0 | 1 | | | | | |
| PIT/NHLT | OTALS | | 75 | 3 | 9 | 12 | 16 | 6 | 2 | 0 | 1 | 82 | | | | | |



GOALS IN A GAME LAST: [2 times], 01.12.20 at DET

ASSISTS IN A GAME LAST: (6 times) 04.02.19 vs. NSH

POINTS IN A GAME LAST: (15 times). 04.20.21 vs. NJD (1G-1A)

SHOTS ON GOAL LAST: [1 time], 03.23.21 vs. BUF

PENALTY MINUTES LAST: [1 time] 03.02.19 at TOR

GOAL STREAK LAST: 01.14.19-01.29.19 [4]

ASSIST STREAK 04.04.18-04.07.18 [4]

POINT STREAK 01.14.19-01.29.19 (4G-1A)

HAT TRICKS LAST: N/A



SOCIAL



@evanr17



@evanr17

EVAN RODRIGUES

5-11

184

RIGHT

SIGNED THROUGH

2020.21

PRONOUNCED | rahd-REE-gehz, EH-vuhn

DOB | 7/28/93

BIRTHPLACE | Toronto, ON



ACQUIRED | Signed as an unrestricted free agent on Oct. 9, 2020.

CAREER HIGHS SET

2018.19 SEASON

GOALS

ASSISTS

POINTS

NCAA MEN'S HOCKEY POINT LEADERS

2014-15

| BU | Jack Eichel | 71 |
|---------|----------------|----|
| BU | Evan Rodrigues | 61 |
| Harvard | Jimmy Vesey | 58 |
| RIT | Matt Garbowsky | 54 |
| MICH | Zach Hyman | 54 |

2020.21 HIGHLIGHTS

- Completed his first full season with Pittsburgh, fifth in the NHL.
- Recorded 14 points (7G-7A) in 35 games. His seven goals were two shy of his career high of nine set in the 2018-19 season (74 games).
- Missed 21 games due to various injuries.
- Had a season-long three-game point streak (2G-2A).
- Skated in his 200th NHL game on Jan. 13 at Philadelphia.

PROFESSIONAL CAREER

- Played five-plus seasons in the NHL with Buffalo and Pittsburgh.
- Set career highs in games played (74), goals (9), assists (20) and points (29) in 2018-19.
- Made NHL debut on April 8, 2016 vs. Columbus. Posted first-career goal/point and assist a day later on April 9 vs. NY Islanders.
- Originally signed with Buffalo as an undrafted free agent on April 22, 2015.
- Played two-plus seasons with Rochester of the American Hockey League from 2015-18.
- Posted 9 goals, 21 assists and 30 points in 72 games as a rookie with Rochester in 2015-16. Posted an identical line the following season in 2016-17, but in 24 fewer games [48].


AMATEUR CAREER

- Played four seasons of college hockey with Boston University of Hockey East.
- Totaled 42 goals, 79 assists and 121 points in 146 career collegiate games.
- Helped lead Terriers to the 2015 Hockey East title and berth in the 2015 NCAA National Championship Game against Providence College, where current Penguins teammate Brandon Tanev scored the game-winning goal for the Friars. Led BU in goals (3) and points (4) during


NCAA Tournament.

- Set career highs with 21 goals, 40 assists and 61 points during senior campaign in 2014-15 while serving as alternate captain.
- Teammate and linemate of Jack Eichel. Rodrigues ranked second in all of college hockey with 40 assists and 61 points, behind only Eichel in 2014-15.
- Named Most Outstanding Player of the 2015 Northeast Regional while being named to the All-Regional Team (NCAA Tournament) and Hockey East All-Tournament Team. He was also named as a Hockey East Second-Team All-Star.
- Named to the 2014 Hockey East All-Academic Team.
- Named as a Hockey East Second-Team All-Star in 2013. Selected as the recipient of the Paul Hines Award following sophomore season, which is awarded to Most Improved NCAA Player in New England.

- Married, Christie, with two sons, Grayson and Noah.
- Older brother, Paul, played for Adirondack of the ECHL.



| | | | REG | ULA | R SE | ASUN | | | | | | | PLA | YUFF | S | | |
|-----------|-------------------|--------|-----|-----|------|------|-----|-----|----|----|----|-----|-----|------|---|-----|-----|
| YEAR | TEAM | LEAGUE | GP | | | PTS | PIM | | PP | SH | GW | | GP | | | PTS | PIM |
| 2011-12 | Boston University | HE | 36 | 2 | 10 | 12 | 24 | | 1 | 0 | 0 | | | | | | |
| 2012-13 | Boston University | HE | 38 | 14 | 20 | 34 | 28 | | 3 | 2 | 0 | | | | | | |
| 2013-14 | Boston University | HE | 31 | 5 | 9 | 14 | 20 | | 1 | 0 | 0 | | | | | | |
| 2014-15 | Boston University | HE | 41 | 21 | 40 | 61 | 31 | | 5 | 0 | 5 | | | | | | |
| 2015-16 | BUFFALO | NHL | 2 | 1 | 1 | 2 | 0 | 2 | 0 | 0 | 0 | 8 | | | | | |
| | Rochester | AHL | 72 | 9 | 21 | 30 | 39 | -15 | 2 | 0 | 1 | 160 | | | | | |
| 2016-17 | BUFFALO | NHL | 30 | 4 | 2 | 6 | 4 | -7 | 1 | 0 | 0 | 51 | | | | | |
| | Rochester | AHL | 48 | 9 | 21 | 30 | 27 | -2 | 1 | 0 | 1 | 121 | | | | | |
| 2017-18 | BUFFALO | NHL | 48 | 7 | 18 | 25 | 14 | -10 | 1 | 0 | 0 | 91 | | | | | |
| | Rochester | AHL | 8 | 5 | 5 | 10 | 2 | -1 | 3 | 0 | 0 | 21 | | | | | |
| 2018-19 | BUFFALO | NHL | 74 | 9 | 20 | 29 | 25 | -7 | 2 | 0 | 1 | 168 | | | | | |
| 2019-20 | BUFFALO | NHL | 38 | 5 | 4 | 9 | 10 | -8 | 1 | 0 | 1 | 64 | | | | | |
| | PITTSBURGH | NHL | 7 | 1 | 0 | 1 | 4 | 0 | 0 | 0 | 0 | 11 | | | | | |
| 2020-21 | PITTSBURGH | NHL | 35 | 7 | 7 | 14 | 6 | -3 | 2 | 0 | 1 | 65 | | | | | |
| | | | | | | | | | | | | | | | | | |
| NHL TOTAL | _S | | 234 | 34 | 52 | 86 | 63 | -33 | 7 | 0 | 3 | 458 | | | | | |
| PITTSBUR | GH TOTALS | | 42 | 8 | 7 | 15 | 10 | -3 | 2 | 0 | 1 | 76 | | | | | |



GOALS IN A GAME LAST: [7 times], 12.20.19 at EDM

ASSISTS IN A GAME LAST: (1 time), 03.08.17 at WPG

POINTS IN A GAME LAST: (1 time). 03.08.17 at WPG [3A]

SHOTS ON GOAL LAST: (9 times), 12.04.19 vs. STL

PENALTY MINUTES LAST: [2 times], 02.01.21 at NYR

GOAL STREAK LAST: N/A

ASSIST STREAK LAST: N/A

POINT STREAK 12.23.16-12.27.16 (1G-1A)

HAT TRICKS LAST: N/A



SOCIAL



| @chad5ruhwedel



| @chad2ruhwedel

CHAD RUHWEDEL

5-11

191

RIGHT

SIGNED THROUGH

2021.22

PRONOUNCED | ROO-WEE-dehl, CHAD

DOB | 5/7/90

BIRTHPLACE | San Diego, CA



ACQUIRED | Signed as an unrestricted free agent on July 1, 2016.



CAREER **POINTS-PER-GAME** BY TEAM

PIT 154 games .16 PTS/GM **BUF** 33 games .06 PTS/GM

PLAYED IN THE FROZEN FOUR IN PITTSBURGH

UMASS-LOWELL

2013



2020.21 HIGHLIGHTS

- Appeared in 17 games with Pittsburgh, picking up two assists and was plus-3.
- Pittsburgh went 11-5-1 with him in the lineup.
- Notched his first assist of the season on Feb. 1 at the New York Rangers.
- Was plus or even in 13 of 17 games.

PROFESSIONAL CAREER


- A 2017 Stanley Cup Champion with Pittsburgh.
- Has played for five seasons and parts of nine with Buffalo and Pittsburgh.
- Is in his fifth season with the Penguins. Registered 25 points (7G-18A) in 154 games from 2016-21.
- Prior to his stint in Pittsburgh, Ruhwedel spent parts of four seasons with the Buffalo Sabres, where he suited up for 33 games.
- Made his playoff debut in Game 6 of Round Two of the 2017 Stanley Cup Playoffs against the Washington Capitals after an injury to Trevor Daley in Game 5.
- Accumulated 111 points (29G-82A) in 211 games over parts of five American Hockey League seasons between the Rochester Americans and Wilkes-Barre/Scranton Penguins.
- His best AHL season came in 2014-15 with Rochester, where he served as an alternate captain and recorded AHL career highs in games played [72], goals (t-10), assists (26) and points (36). Was voted Rochester's Team MVP by his teammates.

AMATEUR CAREER

- Played three seasons of collegiate hockey at the University of Massachusetts-Lowell from 2010-13, boasting 63 points (15G-48A) in 110-career games.
- In his final college season in 2012-13, Ruhwedel served as an alternate captain and was named NCAA First-Team All-American, First-Team All-Hockey East and


- crowned best defenseman in New England.
- Helped lead UMass-Lowell to the 2013 Frozen Four, held at Pittsburgh's PPG Paints Arena.
- Played two years with Sioux Falls of the USHL from 2008-10, serving as captain in both seasons. Named a USHL All-Star in '09-10.

- California native starred on his roller hockey team at Scripps Ranch High School.
- Hit a hole-in-one at the Cranberry Highlands golf course in 2018
- His favorite road city to visit is Montreal.
- He and his wife, Elle, had their first son, Brody, in January
- The couple has two black Labs named Goose and Guinness



5+
NHL SEASONS

| | | \mathbb{F}_{0} | REG | ULA | R SE | ASON | | | | | | | PLA | YOFF | S | | |
|-----------|--------------|------------------|-----|-----|------|------|-----|-----|----|----|----|-----|-----|------|---|-----|-----|
| YEAR | TEAM | LEAGUE | GP | | | PTS | PIM | | PP | SH | GW | | GP | | | PTS | PIM |
| 2008-09 | Sioux Falls | USHL | 55 | 0 | 11 | 11 | 30 | 12 | 0 | 0 | 0 | 30 | 4 | 0 | 1 | 1 | 4 |
| 2009-10 | Sioux Falls | USHL | 58 | 5 | 17 | 22 | 55 | 20 | 2 | 1 | 0 | 78 | 3 | 0 | 1 | 1 | 2 |
| 2010-11 | UMass-Lowell | HE | 32 | 2 | 13 | 15 | 10 | -10 | 2 | 0 | 0 | 40 | | | | | |
| 2011-12 | UMass-Lowell | HE | 37 | 6 | 19 | 25 | 26 | 8 | 2 | 0 | 1 | 85 | | | | | |
| 2012-13 | UMass-Lowell | HE | 41 | 7 | 16 | 23 | 20 | 16 | 3 | 1 | 2 | 78 | | | | | |
| | BUFFALO | NHL | 7 | 0 | 0 | 0 | 0 | 0 | 0 | 0 | 0 | 8 | | | | | |
| 2013-14 | BUFFALO | NHL | 21 | 0 | 1 | 1 | 2 | -3 | 0 | 0 | 0 | 35 | | | | | |
| | Rochester | AHL | 47 | 4 | 24 | 28 | 22 | -1 | 3 | 0 | 1 | 77 | 5 | 2 | 3 | 5 | 4 |
| 2014-15 | BUFFALO | NHL | 4 | 0 | 1 | 1 | 0 | 3 | 0 | 0 | 0 | 4 | | | | | |
| | Rochester | AHL | 72 | 10 | 26 | 36 | 22 | -6 | 8 | 0 | 3 | 167 | | | | | |
| 2015-16 | BUFFALO | NHL | 1 | 0 | 0 | 0 | 2 | 0 | 0 | 0 | 0 | 1 | | | | | |
| | Rochester | AHL | 59 | 10 | 16 | 26 | 26 | -19 | 5 | 0 | 2 | 144 | | | | | |
| 2016-17 | PITTSBURGH | NHL | 34 | 2 | 8 | 10 | 8 | 9 | 0 | 0 | 0 | 45 | 6 | 0 | 0 | 0 | 4 |
| | Wilkes-Barre | AHL | 28 | 4 | 12 | 16 | 12 | 0 | 3 | 0 | 1 | 75 | | | | | |
| 2017-18 | PITTSBURGH | NHL | 44 | 2 | 3 | 5 | 16 | -8 | 0 | 0 | 0 | 67 | 12 | 0 | 0 | 0 | 2 |
| 2018-19 | PITTSBURGH | NHL | 18 | 1 | 1 | 2 | 4 | -9 | 0 | 0 | 1 | 22 | | | | | |
| | Wilkes-Barre | AHL | 5 | 1 | 4 | 5 | 2 | 8 | 0 | 0 | 0 | 7 | | | | | |
| 2019-20 | PITTSBURGH | NHL | 41 | 2 | 4 | 6 | 12 | 4 | 0 | 0 | 0 | 44 | | | | | |
| 2020-21 | PITTSBURGH | NHL | 17 | 0 | 2 | 2 | 14 | 3 | 0 | 0 | 0 | 16 | | | | | |
| NHL TOTAL | .S | | 187 | 7 | 20 | 27 | 58 | -1 | 0 | 0 | 1 | 242 | 18 | 0 | 0 | 0 | 6 |
| PITTSBURG | GH TOTALS | | 154 | 7 | 18 | 25 | 54 | -1 | 0 | 0 | 1 | 184 | 18 | 0 | 0 | 0 | 6 |



GOALS IN A GAME LAST: (4 times), 03.27.21 vs. NYI

ASSISTS IN A GAME LAST: (1 time), 11.27.19 vs. VAN

POINTS IN A GAME LAST: (3 times). 12.28.19 vs. NSH (2G-2A)

SHOTS ON GOAL LAST: [1 time], 01.22.21 vs. NYR

PENALTY MINUTES LAST: (1 time), 12.30.19 vs. OTT

GOAL STREAK LAST: 12.15.18-12.20.18 [5]

ASSIST STREAK 01.07.20-01.14.20 [4]

POINT STREAK 03.18.21-03.27.21 (5G-3A)

HAT TRICKS LAST: 03.27.21 vs. NYI (3G)

SOCIAL



@rustyyy_92



N/A

BRYAN RUST

5-11

192

RIGHT

SIGNED THROUGH

2021.22

PRONOUNCED | RUHST, BRIGH-uhn

DOB | 5/11/92

BIRTHPLACE | Pontiac, MI



ACQUIRED | Drafted by Penguins in the 3rd round (80th overall) in the 2010 NHL Draft.



CAREER STATS IN NHL PLAYOFF **ELIMINATION GAMES**

GAMES PLAYED

20

ASSISTS

POINTS

GOALS

MOST GOALS IN A SINGLE **PLAYOFFS BY A ROOKIE** IN PENGUINS HISTORY

| 2017 | Jake Guentze | 13 | |
|------|---------------|----|--|
| 2016 | Bryan Rust | 6 | |
| 1970 | Michel Briere | 5 | |

2020.21 HIGHLIGHTS

- Reached the 40-point plateau (22G-20A) for the secondconsecutive season in just 56 games played.
- His 22 goals were third on the team, while his 42 points were fourth-most.
- Fired the second-most shots on net on the team (154).
- Notched his 100th career goal on May 1 at Washington.
- Became the 21st member of the 2010 draft class to reach 200 points on April 9 at New Jersey.
- Was named the NHL Third Star of the Week for the week ending Feb. 14 after producing three goals, two assists and five points in two games.

PROFESSIONAL CAREER

- Two-time Stanley Cup Champion (2016, '17) has spent his entire six-plus year career with the Penguins.
- Was given the nickname "Mr. Elimination" after posting 10 goals and 11 points in 20 career elimination games. Became the second rookie in NHL history to record multiple goals in two series-clinching wins (Jeremy Roenick, 1990).
- Became just the fourth player in NHL history to have each of his first three career playoff game-winning goals decide a series (2016 Eastern Conference Final, Game 7 vs. Tampa Bay; 2017 Round One, Game 5 vs. Columbus; 2017 Round Two, Game 7 vs. Washington).
- In decisive Game 7 of 2016 Eastern Conference Final vs. Tampa Bay, scored the only two goals for the Penguins in a 2-1 victory. Became the first Pittsburgh rookie to notch multiple goals in a Game 7 in team history.
- Scored six goals during the 2016 Stanley Cup playoffs. His six goals are the second-most in team history by a rookie (Jake Guentzel, 13, 2017).
- Set new career highs across the board in goals (27), assists (29), points (56), plus-minus (+14), power-play goals (8) and shots (151), all in just 55 games during the 2019-20 season.
- Was named the Penguins' 2015-16 Rookie of the

Year. Rust was recalled halfway through the year and established himself as an NHL regular, recording 11 points (4G-7A) in 41 games.

AMATEUR CAREER

- Played four seasons of college hockey at Notre Dame from 2010-14, where he finished with 43 goals, 54 assists, 97 points and a plus-53 in 161-career games.
- Won Notre Dame's Unsung Hero Award his senior year after leading the team with 17 goals and ranking second with 33 points in 40 games. An alternate captain for the Fighting Irish, Rust was also named to the Hockey East All-Academic Team.
- Spent two seasons with the U.S. National Team Development Program from 2008-10, where he was teammates with Jason Zucker.

INTERNATIONAL


■ Won a gold medal at the World Under-18 Junior Championship with Team USA in 2010.

- Married his wife, Kelsey, in the summer of 2019. They have two mini Golden Retrievers named Cooper and
- Expecting first baby in May 2021.
- Eats a bag of peanut M&Ms before every game he plays.
- Has a finance degree from the University of Notre Dame.
- Teamed up with Nick Bjugstad to buy four season tickets to benefit children and families through the Allegheny Family Network (AFN). Had previously teamed up with Riley Sheahan and Jake Guentzel on this initiative in 2018-19.
- Teamed up with Fox's Pizza Den and teammates Zach Aston-Reese and Marcus Pettersson to donate 500 pizzas to community centers during Covid-19 pandemic.



6+
NHL SEASONS

| | | | REG | ULAI | RSEA | ASUN | | | | | | | PLA | YUFF | 5 | | |
|----------------|---------------|--------|-----|------|------|------|-----|----|----|----|----|-----|-----|------|---|-----|-----|
| YEAR | TEAM | LEAGUE | GP | | | PTS | PIM | | PP | SH | GW | | GP | | | PTS | PIM |
| 2007-08 | Honeybaked | MWEHL | 31 | 17 | 28 | 45 | 6 | | | | | | | | | | |
| | Honeybaked | Minor | 37 | 27 | 20 | 47 | | | | | | | | | | | |
| 2008-09 | USNTDP | NAHL | 42 | 6 | 9 | 15 | 18 | -5 | | | | | 9 | 0 | 2 | 2 | 4 |
| | USNTDP | U17 | 16 | 3 | 2 | 5 | 4 | | | | | | | | | | |
| 2009-10 | USNTDP | USHL | 27 | 10 | 13 | 23 | 6 | 17 | | | | | | | | | |
| | USNTDP | U17 | 1 | 0 | 0 | 0 | 0 | -2 | | | | | | | | | |
| | USNTDP | U18 | 38 | 16 | 13 | 29 | 18 | | | | | | | | | | |
| | United States | WJC-18 | 7 | 4 | 2 | 6 | 4 | 4 | | | | | | | | | |
| 2010-11 | Notre Dame | CCHA | 40 | 6 | 13 | 19 | 4 | 14 | 0 | 1 | 0 | 58 | | | | | |
| 2011-12 | Notre Dame | CCHA | 40 | 5 | 6 | 11 | 14 | -2 | 0 | 0 | 1 | 78 | | | | | |
| 2012-13 | Notre Dame | CCHA | 41 | 15 | 19 | 34 | 4 | 25 | 5 | 1 | 4 | 121 | | | | | |
| 2013-14 | Notre Dame | HE | 40 | 17 | 16 | 33 | 12 | 16 | 4 | 2 | 3 | 132 | | | | | |
| | Wilkes-Barre | AHL | 2 | 0 | 0 | 0 | 0 | 0 | 0 | 0 | 0 | 2 | 1 | 0 | 0 | 0 | 0 |
| 2014-15 | PITTSBURGH | NHL | 14 | 1 | 1 | 2 | 4 | -3 | 0 | 0 | 0 | 34 | | | | | |
| | Wilkes-Barre | AHL | 45 | 13 | 14 | 27 | 14 | 6 | 3 | 0 | 3 | 109 | 3 | 2 | 0 | 2 | 0 |
| 2015-16 | PITTSBURGH | NHL | 41 | 4 | 7 | 11 | 12 | 1 | 0 | 0 | 1 | 68 | 23 | 6 | 3 | 9 | 6 |
| | Wilkes-Barre | AHL | 16 | 3 | 3 | 6 | 2 | -5 | 1 | 0 | 1 | 40 | | | | | |
| 2016-17 | PITTSBURGH | NHL | 57 | 15 | 13 | 28 | 8 | 4 | 0 | 0 | 1 | 110 | 23 | 7 | 2 | 9 | 10 |
| 2017-18 | PITTSBURGH | NHL | 69 | 13 | 25 | 38 | 26 | 11 | 2 | 2 | 3 | 123 | 12 | 3 | 0 | 3 | 4 |
| 2018-19 | PITTSBURGH | NHL | 72 | 18 | 17 | 35 | 24 | 10 | 0 | 2 | 4 | 141 | 4 | 0 | 0 | 0 | 2 |
| 2019-20 | PITTSBURGH | NHL | 55 | 27 | 29 | 56 | 30 | 14 | 8 | 1 | 4 | 151 | 4 | 1 | 2 | 3 | 2 |
| 2020-21 | PITTSBURGH | NHL | 56 | 22 | 20 | 42 | 18 | 9 | 6 | 0 | 6 | 154 | | | | | |
| PIT/NHL TOTALS | | | 364 | 100 | 112 | 212 | 122 | 46 | 16 | 5 | 19 | 781 | 66 | 17 | 7 | 24 | 24 |



GOALS IN A GAME LAST: (1 time), 10.30.16 at DET

ASSISTS IN A GAME LAST: (6 times), 04.29.21 at WSH

POINTS IN A GAME LAST: (1 time). 10.30.16 at DET [3G-1A]

SHOTS ON GOAL LAST: (1 time), 11.15.18 at CBJ

PENALTY MINUTES LAST: (1 time), 01.13.19 at VAN

GOAL STREAK LAST: 04.09.21-04.11.21 [3G]

ASSIST STREAK 01.09.20-01.12.20 [2]

POINT STREAK 04.02.18-04.07.18 (2G-3A)

HAT TRICKS 10.30.16 at DET



SOCIAL



@Sceviour7



N/A

COLTON SCEVIOUR

6-0

190

RIGHT

2020.21

PRONOUNCED | SEE-vee-yuhr, KOHL-tuhn

DOB | 4/20/89

BIRTHPLACE | Red Deer, AB



ACQUIRED | From Florida with Mike Matheson in exchange for Patric Hornqvist on Sept. 24, 2020.

FLORIDA SHORTHANDED TOI LEADERS | 2016-20

| Colton Sceviour | 631:04 |
|-------------------|--------|
| Mike Matheson | 606:53 |
| Aaron Ekblad | 563:52 |
| Mark Pysyk | 559:42 |
| Aleksander Barkov | 459:39 |

FLORIDA BLOCKED SHOT LEADERS | 2016-20

| Colton Sceviour | 263 |
|--------------------|-----|
| Aleksander Barkov | 193 |
| Vincent Trocheck | 181 |
| Frank Vatrano | 123 |
| Jonathan Huberdeau | 120 |

2020.21 HIGHLIGHTS

- Played his seventh full NHL season, and first with Pittsburgh.
- Made Pittsburgh debut on Jan. 13 at Philadelphia. Scored first goal with Pittsburgh on Jan. 17 against Washington.
- Notched his fourth career multi-goal game on Apr. 11 at
- Skated in his 500th NHL game on Mar. 8 versus Buffalo.

PROFESSIONAL CAREER


- Has played seven-plus NHL seasons split between Dallas, Florida and Pittsburgh.
- Scored first NHL hat trick on Oct. 30, 2016 at DET, producing a career-high four points (3G-1A) and scored even strength, power-play and shorthanded goals.
- Has appeared in 19 career Stanley Cup Playoff games, picking up eight points (3G-5A) and is plus-2.
- Split time between the AHL and NHL early in his career, accumulating 240 points (99G-141A) in 348 career AHL
- Represented the Texas Stars as an alternate captain during the 2013-14 season.
- Named to the AHL All-Star Game and AHL First All-Star Team during the 2013-14 season.
- Led his team and ranked second in the AHL with 32 goals in 2013-14 despite splitting the season between the AHL and NHL.
- Played in the Calder Cup Finals with the Texas Stars [AHL] in his first pro season [2009-10], recording eight points (1-7-8) over 24 postseason games.

AMATEUR CAREER

- Played four seasons in the Western Hockey League with Portland and Lethbridge from 2005-09.
- Accumulated 240 career points (99G-141A) in 348 regular season games.

■ Led the 2008-09 Lethbridge Hurricanes (WHL) with 80 points (29-51-80) in 69 games.

- He and his wife, Nikki, have two kids named Declan and
- Has one dog named Brew.
- Colton's father, Darin Sceviour, was originally drafted by the Chicago Blackhawks in the 1984 NHL Draft.
- His hockey idol is Steve Yzerman.



| UAI | | IAIIOI | L | • | | | | | | | | | | | | | |
|-----------|------------|--------|-----|-----|------|------|-----|-----|----|-----|----|-----|-----|------|----|-----|-----|
| | | | REG | ULA | R SE | ASON | | | | | | | PLA | YOFF | S | | |
| YEAR | TEAM | LEAGUE | GP | | | PTS | PIM | | PP | SH | GW | S | GP | | | PTS | PIM |
| 2004-05 | Red Deer | AMHL | 36 | 15 | 22 | 37 | 32 | | | | | | 4 | 5 | 2 | 7 | 4 |
| | Portland | WHL | 6 | 1 | 0 | 1 | 6 | 2 | 0 | 0 | 0 | | 4 | 0 | 0 | 0 | 0 |
| 2005-06 | Portland | WHL | 58 | 3 | 6 | 9 | 25 | -19 | 1 | 0 | 0 | | 12 | 0 | 1 | 1 | 4 |
| 2006-07 | Portland | WHL | 49 | 12 | 26 | 38 | 38 | -17 | 5 | 0 | 2 | | | | | | |
| 2007-08 | Portland | WHL | 17 | 2 | 8 | 10 | 9 | -8 | 0 | - 1 | 0 | | | | | | |
| | Lethbridge | WHL | 52 | 31 | 23 | 54 | 36 | 28 | 9 | 1 | 5 | | 19 | 3 | 10 | 13 | 15 |
| 2008-09 | Lethbridge | WHL | 69 | 29 | 51 | 80 | 48 | 5 | 7 | 2 | 4 | | 11 | 4 | 3 | 7 | 12 |
| 2009-10 | Texas | AHL | 80 | 9 | 22 | 31 | 19 | 11 | 1 | 1 | 4 | 109 | 24 | 1 | 7 | 8 | 12 |
| 2010-11 | DALLAS | NHL | 1 | 0 | 0 | 0 | 0 | -1 | 0 | 0 | 0 | 0 | | | | | |
| | Texas | AHL | 77 | 16 | 25 | 41 | 17 | 4 | 2 | 2 | 2 | 171 | 6 | 1 | 0 | 1 | 0 |
| 2011-12 | Texas | AHL | 75 | 21 | 32 | 53 | 25 | -8 | 5 | 1 | 6 | 246 | | | | | |
| 2012-13 | DALLAS | NHL | 1 | 0 | 1 | 1 | 0 | -1 | 0 | 0 | 0 | 0 | | | | | |
| | Texas | AHL | 62 | 21 | 31 | 52 | 20 | 21 | 4 | 4 | 4 | 207 | 9 | 1 | 3 | 4 | 4 |
| 2013-14 | DALLAS | NHL | 26 | 8 | 4 | 12 | 4 | -3 | 2 | 0 | 2 | 69 | 6 | 1 | 2 | 3 | 0 |
| | Texas | AHL | 54 | 32 | 31 | 63 | 31 | 11 | 13 | 1 | 6 | 228 | | | | | |
| 2014-15 | DALLAS | NHL | 71 | 9 | 17 | 26 | 13 | 1 | 0 | 0 | 2 | 113 | | | | | |
| 2015-16 | DALLAS | NHL | 71 | 11 | 12 | 23 | 21 | 6 | 2 | 0 | 1 | 125 | 11 | 2 | 3 | 5 | 0 |
| 2016-17 | FLORIDA | NHL | 80 | 9 | 15 | 24 | 25 | -16 | 1 | 3 | 1 | 172 | | | | | |
| 2017-18 | FLORIDA | NHL | 76 | 11 | 13 | 24 | 24 | 6 | 0 | 1 | 0 | 141 | | | | | |
| 2018-19 | FLORIDA | NHL | 59 | 5 | 10 | 15 | 15 | -2 | 0 | 0 | 0 | 116 | | | | | |
| 2019-20 | FLORIDA | NHL | 69 | 6 | 10 | 16 | 6 | 2 | 0 | 0 | 0 | 114 | 2 | 0 | 0 | 0 | 0 |
| 2020-21 | PITTSBURGH | NHL | 46 | 5 | 5 | 10 | 2 | 0 | 0 | 0 | 0 | 53 | - | | | | |
| NHL TOTAL | LS | | 500 | 64 | 87 | 151 | 110 | -8 | 4 | 4 | 8 | 903 | 19 | 3 | 5 | 8 | 0 |
| DITTODILL | PCH TOTALS | | 46 | 5 | 5 | 10 | 2 | n | n | n | n | 53 | | | | | |

CAREER HIGHS

GOALS IN A GAME LAST: (1 time), 03.27.18 vs. BOS

ASSISTS IN A GAME LAST: (3 times), 03.06.21 vs. PHI

POINTS IN A GAME LAST: [2 times], 03.28.19 vs. NYI [1G-2A]

SHOTS ON GOAL LAST: (1 time), 03.28.19 vs. NYI

PENALTY MINUTES LAST: (3 times). 03.16.21 vs. BOS

GOAL STREAK LAST: 01.13.21-01.15.21 (2)

ASSIST STREAK 03.06.21-03.09.21 [4A]

POINT STREAK 03.06.21-03.13.21 (1G-5A)

HAT TRICKS LAST: (1 time), 03.27.18 vs. BOS



SOCIAL



N/A



| @brandontanev

BRANDON TANEV

6-0

180

SIGNED THROUGH

2024.25

PRONOUNCED | TA-nehv. BRAN-duhn

DOB | 12/31/91

BIRTHPLACE | Toronto, ON

LEFT

ACQUIRED | Signed as an unrestricted free agent on July 1, 2019.

NHL HIT LEADERS

2018-21

| VGK | 762 |
|---------|------------|
| OTT | 719 |
| NYI | 698 |
| WPG-PIT | 661 |
| | OTT NYI |

PENGUINS TO SCORE A SHORTHANDED OVERTIME GOAL

Mario I emieux 01.22.96 vs. BOS **Brandon Tanev** 10.16.19 vs. COL

2020.21 HIGHLIGHTS

- Played his second season with Pittsburgh.
- Scored his eighth career shorthanded goal on Feb. 25 in Washington.
- Recorded a career-high tying five-game point streak from March 6-13, tallying one goal and five assists.
- Led the Penguins with 139 hits, despite missing 24 games due to injury.
- Played in his 100th game with Pittsburgh on April 3 in Boston.

PROFESSIONAL CAREER

- Played five-plus seasons in the NHL with Winnipeg and
- Ranked in the top-4 in the entire NHL in hits in 2018-19 and '19-20 (3rd, 2018-19, 278; 4th, 2019-20, 244). Has totaled 661 total hits in the past two years combined. fourth-most in the league.
- First goal as a Penguin was a shorthanded overtime winner on Oct. 16, 2019 vs. Colorado. Only the second player in franchise history to score a shorthanded goal in overtime (Mario Lemieux, 1996).
- Led Penguins with 244 hits in 2019-20, only the seventh player in team history to record 200-plus hits.
- Recorded 202 blocked shots in the past three seasons (2017-20), fourth-most among all NHL forwards.
- Set career highs in games played (80), goals (14), assists (15), points (29), hits (278) and blocked shots (81) in
- Notched a career-high four game-winning goals in 2019-20. Eight of his 11 goals were scored in the third period
- Recorded his first-career hat trick against Boston on March 27, 2018.
- Reliable defensive forward is a career plus-15.
- Signed with Winnipeg as an undrafted free agent in 2016 after successful college career.

AMATEUR CAREER

- Played four seasons of collegiate hockey with Providence College of Hockey East from 2012-16. Played with Penguins teammate Mark Jankowski all four years.
- Won the NCAA National Championship in 2015, the firstever for Providence College. Scored the tournamentwinning goal against Boston University for a 4-3 victory in the championship game.
- Totaled 35 goals, 42 assists and 77 points in 149-career collegiate contests.

PERSONAL

- Older brother, Chris, is a defenseman for the Calgary
- Is of Macedonian descent, with his grandparents from both sides hailing from the country in southeastern
- Favorite TV show is Seinfeld.



5.

NHL SEASONS

| | | | REG | ULAI | R SE | ASON | | | | | | | PLA [*] | YOFF | S | | |
|-----------|------------|--------|-----|------|------|------|-----|----|----|----|----|-----|------------------|------|---|-----|-----|
| YEAR | TEAM | LEAGUE | GP | | | PTS | PIM | | PP | SH | GW | | GP | | | PTS | PIM |
| 2011-12 | Surrey | BCHL | 58 | 11 | 22 | 33 | 27 | 0 | | | | | | | | | |
| 2012-13 | Providence | HE | 33 | 4 | 7 | 11 | 6 | 6 | 0 | 0 | 0 | 46 | P | | | | |
| 2013-14 | Providence | HE | 39 | 6 | 9 | 15 | 20 | 7 | 0 | 1 | 0 | 74 | | | | | |
| 2014-15 | Providence | HE | 39 | 10 | 13 | 23 | 20 | 17 | 0 | 1 | 1 | 71 | | | | | |
| 2015-16 | Providence | HE | 38 | 15 | 13 | 28 | 35 | 20 | 3 | 0 | 5 | 104 | | | | | |
| | WINNIPEG | NHL | 3 | 0 | 0 | 0 | 2 | 0 | 0 | 0 | 0 | 4 | | | | | |
| 2016-17 | WINNIPEG | NHL | 51 | 2 | 2 | 4 | 26 | -6 | 0 | 0 | 1 | 54 | | | | | |
| | Manitoba | AHL | 23 | 2 | 7 | 9 | 13 | -1 | 2 | 0 | 0 | 49 | | | | | |
| 2017-18 | WINNIPEG | NHL | 61 | 8 | 10 | 18 | 18 | 13 | 0 | 3 | 1 | 79 | 17 | 4 | 2 | 6 | 11 |
| 2018-19 | WINNIPEG | NHL | 80 | 14 | 15 | 29 | 41 | 9 | 0 | 2 | 0 | 127 | 5 | 1 | 1 | 2 | 0 |
| 2019-20 | PITTSBURGH | NHL | 68 | 11 | 14 | 25 | 16 | -1 | 0 | 2 | 4 | 95 | 4 | 0 | 1 | 1 | 0 |
| 2020-21 | PITTSBURGH | NHL | 32 | 7 | 9 | 16 | 22 | 12 | 0 | 1 | 0 | 43 | | | | | |
| NHL TOTAL | .S | | 295 | 42 | 50 | 92 | 125 | 27 | 0 | 8 | 6 | 402 | 26 | 5 | 4 | 9 | 11 |
| PITTSBURG | GH TOTALS | | 100 | 18 | 23 | 41 | 38 | 11 | 0 | 3 | 4 | 138 | 4 | 0 | 1 | 1 | 0 |



CAREER HIGHS

GOALS IN A GAME LAST: (2 times), 04.08.21 at NYR

ASSISTS IN A GAME LAST: [2 times] 04.08.21 at NYR

POINTS IN A GAME LAST: (1 time), 04.08.21 at NYR (1G-1A)

SHOTS ON GOAL LAST: (1 time) 04.08.21 at NYR

PENALTY MINUTES
LAST: [2 times]
04.09.21 at NJD

GOAL STREAK LAST: N/A

ASSIST STREAK
LAST:
04.06.21-04.08.21 [2]

POINT STREAK
LAST:
04.06.21-04.08.21 [1G-2A]

HAT TRICKS LAST: N/A



SOCIAL



| N/A



| @r_zohorna

RADIM ZOHORNA

POS

6-6

233

SHOOTS

LEFT

SIGNED THROUGH

2020.21

PRONOUNCED | zoh-HOHR-nah, ra-DEEM

DOB | 4/29/96 BIRTHPLACE | Havlickuv Brod, CZE

ACQUIRED | Signed as a free agent on April 29, 2020.



CURRENT PENGUINS TO SCORE FIRST NHL GOAL ON FIRST SHOT

Jake Guentzel11.21.16vs. NYRTeddy Blueger02.01.19vs. OTT

03.25.21

vs. BUF

TWO-TIME CZECH EXTRALIGA CHAMPION

WON THE CZECH EXTRALIGA CHAMPIONSHIP WITH HC KOMETA BRNO IN 2017 AND 2018

2020.21 HIGHLIGHTS

Radim Zohorna

- Enjoyed his first professional season in North America, making eight appearances in the Pittsburgh lineup and recording four points [2G-2A].
- Scored his first NHL goal on his first career shot on March 25 against Buffalo, becoming the 22nd Penguins player to score a goal in his first career game.
- Registered his first multi-point game (1G-1A) on April 8 against the New York Rangers.
- In first season with Wilkes-Barre/Scranton, played 12 games and notched 11 points [3G-8A].

PROFESSIONAL CAREER

- Spent the first part of the 2020-21 season playing on loan with BK Mlada Boleslav before coming to Pittsburgh for the 2020-21 NHL season.
- Has played six seasons in the Czech Republic's top professional league, the Czech Extraliga, split between BK Mlada Boleslav and HC Kometa Brno, recording 28 goals, 27 assists and 55 points in 173 career Extraliga games.
- Is a two-time Czech Extraliga Champion, both with HC Kometa Brno in 2017 and 2018.
- Appeared in 56 games for BK Mlada Boleslav in 2019-20 setting career highs in goals (10), assists (12) and points (22)
- His 22 points in 2019-20 were sixth-best on a Mlada Boleslav squad that finished the season tied for third in the league with 92 points.
- Was a vital member of HC Kometa Brno's 2018 championship team, where he was tied for sixth on the team with a career-high seven playoff points (3G-4A) in 14 games, which included the opening goal in championship-clinching game.
- Made his Extraliga debut as an 18-year old back in 2014-15.

PERSONAL

Has two older brothers, Thomas and Hynek, who both currently play in the KHL.



| | | | KEG | OLA | N OL | A0011 | | | | | | | | | Ŭ | | |
|-----------|-----------------------|-----------|-----|-----|------|-------|-----|-----|----|----|----|----|----|---|---|-----|-----|
| YEAR | TEAM | LEAGUE | GP | | | PTS | PIM | | PP | SH | GW | | GP | | | PTS | PIM |
| 2014-15 | Kometa Brno | Czech U20 | 43 | 14 | 18 | 32 | 42 | 30 | | | | | 3 | 0 | 1 | 1 | 2 |
| | Kometa Brno | Czech | 10 | 0 | 1 | 1 | 10 | 0 | | | | | | | | | |
| 2015-16 | Kometa Brno | Czech U20 | | | | | | | | | | | 3 | 1 | 4 | 5 | 4 |
| | Kometa Brno | Czech | 25 | 2 | 2 | 4 | 4 | -4 | | | | | 3 | 0 | 0 | 0 | 0 |
| | Horacka Slavia Trebic | Czech2 | 33 | 6 | 5 | 11 | 10 | -4 | | | | | | | | | |
| 2016-17 | Kometa Brno | Czech | 14 | 2 | 0 | 2 | 4 | -2 | | | | | 4 | 1 | 0 | 1 | 0 |
| | Horacka Slavia Trebic | Czech2 | 34 | 8 | 6 | 14 | 18 | -10 | | | | | 4 | 1 | 0 | 1 | 4 |
| 2017-18 | Kometa Brno | Czech | 30 | 8 | 6 | 14 | 14 | 12 | | | | | 14 | 3 | 4 | 7 | 8 |
| | Horacka Slavia Trebic | Czech2 | 21 | 6 | 6 | 12 | 18 | 1 | | | | | | | | | |
| 2018-19 | Kometa Brno | Czech | 35 | 1 | 5 | 6 | 12 | 0 | | | | | | | | | |
| | Horacka Slavia Trebic | Czech2 | 5 | 0 | 3 | 3 | 0 | 0 | | | | | | | | | |
| | BK Mlada Boleslav | Czech | 13 | 5 | 1 | 6 | 4 | 1 | | | | | 9 | 3 | 1 | 4 | 18 |
| 2019-20 | BK Mlada Boleslav | Czech | 46 | 10 | 12 | 22 | 10 | 4 | | | | | | | | | |
| 2020-21 | PITTSBURGH | NHL | 8 | 2 | 2 | 4 | 4 | 4 | 0 | 0 | 1 | 8 | | | | | |
| | Wilkes-Barre | AHL | 12 | 3 | 8 | 11 | 4 | 0 | 1 | 0 | 1 | 27 | | | | | |
| | BK Mlada Boleslav | Czech | 21 | 12 | 10 | 22 | 12 | 19 | | | | | | | | | |
| PITTSBURG | GH TOTALS | | 8 | 2 | 2 | 4 | 4 | 4 | 0 | 0 | 1 | 8 | | | | | |

CAREER HIGHS

GOALS IN A GAME LAST: (2 times), 03.07.19 at TBL

ASSISTS IN A GAME LAST: (1 time) 02.27.18 vs. STL

POINTS IN A GAME LAST: (1 time), 02.27.18 vs. STL (1G-4A)

SHOTS ON GOAL LAST: (1 time) 10.11.18 vs. CHI

PENALTY MINUTES
LAST: (2 time)
04.24.21 vs. NJD

GOAL STREAK
LAST:
11.08.17-11.16.17 (8)

ASSIST STREAK LAST: 11.23.16-12.02.16 [5]

POINT STREAK
LAST:
01.10.18-01.30.18 (5G-2A)

HAT TRICKS
LAST: 03.07.19 at
TBL [3G]

SOCIAL



| @Jason_Zucker16



| @Jason_Zucker16

JASON ZUCKER

FOS

5-11

192

SHOOTS

LEFT

SIGNED THROUGH

2022.23

PRONOUNCED | ZUH-KUHR, JAY-suhn

DOB | 1/16/92 BIRTHPLACE | Newport Beach, CA



ACQUIRED | From Minnesota for Alex Galchenyuk, Calen Addison and a 2021 1st-round pick on Feb. 10, 2020.

RANKS IN WILD HISTORY ALL-TIME

| Games Played (456) | 13th |
|-------------------------|------|
| Goals (132) | 4th |
| Assists (111) | 16th |
| Points (243) | 9th |
| Game-Winning Goals (22) | 5th |

KING CLANCY

RECIPIENT OF THE 2019 KING CLANCY
MEMORIAL TROPHY, AWARDED TO "THE
PLAYER WHO BEST EXEMPLIFIES LEADERSHIP
QUALITIES ON AND OFF THE ICE AND HAS
MADE A NOTEWORTHY HUMANITARIAN
CONTRIBUTION TO HIS COMMUNITY."

WAS ALSO A FINALIST IN 2018

2020.21 HIGHLIGHTS

- Finished first full season with Pittsburgh, accumulating nine goals, nine assists and 18 points in 38 games.
- Played in his 500th career game on Apr. 22 against New Jersey
- Missed 18 games for the Penguins from Feb. 25-Mar. 27. Scored a goal in return to action on Apr. 1 at Boston.

PROFESSIONAL CAREER

- Has played nine-plus NHL seasons with Minnesota and Pittsburgh.
- Recipient of the 2019 King Clancy Memorial Trophy, which is awarded to "the player who best exemplifies leadership qualities on and off the ice and has made a noteworthy humanitarian contribution to his community." Was also a finalist for the award in 2018.
- In 2017-18, set career highs across the board in games played [82], goals [33], assists [31], points [64], powerplay, game-winning goals [7] and shots [222].
- Tied with teammate Ryan Suter for the NHL lead with a career-best plus-34 in 2016-17, which also tied for best mark in Minnesota franchise history.
- Owns Minnesota franchise record for fastest goal to start a game (10 seconds), which was achieved twice (April 6, 2017 at Colorado; Oct. 25, 2015 at Winnipeg). Also owns franchise mark for fastest goal to start a period (eight seconds, third period, Jan. 16, 2014 vs. Edmonton).
- Selected by Minnesota in the second round (59th overall) of the 2010 NHL Draft. He became the first Nevada-raised player drafted to the NHL.
- Played parts of two seasons in the American Hockey League with Houston [2012-13] and Iowa [2013-14]. Totaled 32 goals, 63 points and 16 power-play goals in 77 career games.
- Named to 2013 AHL All-Rookie Team and played in the AHL All-Star Game.

AMATEUR CAREER

- Played two seasons of collegiate hockey with the University of Denver from 2010-12.
- Posted 45 goals, 46 assists, 91 points, a plus-28, 11 power-play goals and 10 game-winning goals in 78 career college contests.
- Named to 2011 and 2012 WCHA Second All-Star Team, 2011 WCHA All-Rookie Team, 2011 Freshman of the Year and 2012 NCAA West Second All-American Team.
- Ranked second in goals [23] and third in points [45] in the WCHA during freshman campaign in 2010-11.
- Participated in two seasons with the U.S. National Team Development Program (2008-10), where he was teammates with Bryan Rust.

INTERNATIONAL

- Competed in five international tournaments for the United States in the World Under-18 Junior Championship (2009, '10) and World Junior Championship (2010, '11, '12).
- Has won four medals (three gold, one bronze) during international play.
- Won three gold medals in a single calendar year with the United States at the 2009 and '10 WJC-18 and 2010 W IC
- Earned a bronze medal at the 2011 WJC with the United States.
- Served as captain of the 2012 WJC team.

PERSONAL

- Raised over \$1.3 million for the Zucker Family Suite and Broadcast Studio at the University of Minnesota Masonic Children's Hospital with the #GIVE16 initiative.
- Born in Newport Beach, California but raised in Las Vegas, Nevada.
- Married, Carly, with two daughters, Sophia and Stella, and one son, Hendrix.

* NHL LEADER



| | | | REG | ULA | R SE | ASON | I | | | | | | PLA | YOFF | S | | |
|-----------|---------------|--------|-----|-----|------|------|-----|-----|----|----|----|------|-----|------|---|-----|-----|
| YEAR | TEAM | LEAGUE | GP | | | PTS | PIM | | PP | SH | GW | | GP | | | PTS | PIM |
| 2008-09 | USNTDP | NAHL | 36 | 11 | 5 | 16 | 55 | | | | | | \ | | | | |
| | USNTDP | U17 | 12 | 8 | 6 | 14 | | | | | | | 1 | | | | |
| | USNTDP | U18 | 16 | 2 | 6 | 8 | 8 | | | | | | | | | | |
| | United States | WJC-18 | 7 | 1 | 5 | 6 | 0 | | | | | | | | | | |
| 2009-10 | USNTDP | USHL | 22 | 11 | 7 | 18 | 23 | | | | | | 3 | | | | |
| | USNTDP | U18 | 38 | 18 | 17 | 35 | 24 | | | | | | | | | | |
| | United States | WJC-18 | 7 | 2 | 0 | 2 | 2 | 0 | 0 | 0 | 1 | | | | | | |
| | United States | WJC | 7 | 2 | 0 | 2 | 2 | 0 | 0 | 0 | 1 | | | | | | |
| 2010-11 | Denver | WCHA | 40 | 23 | 22 | 45 | 59 | 23 | 2 | 1 | 7 | 162 | | | | | |
| | United States | WJC | 4 | 1 | 0 | 1 | 0 | 0 | 0 | 0 | 0 | | | | | | |
| 2011-12 | Denver | WCHA | 38 | 22 | 24 | 46 | 38 | 5 | 9 | 0 | 3 | 176 | | | | | |
| | United States | WJC | 6 | 3 | 4 | 7 | 2 | 1 | 0 | 1 | 0 | | | | | | |
| | MINNESOTA | NHL | 6 | 0 | 2 | 2 | 2 | -2 | 0 | 0 | 0 | 10 | | | | | |
| 2012-13 | MINNESOTA | NHL | 20 | 4 | 1 | 5 | 8 | 4 | 0 | 0 | 0 | 34 | 5 | 1 | 1 | 2 | 0 |
| | Houston | AHL | 55 | 24 | 26 | 50 | 43 | -6 | 12 | 1 | 8 | 205 | 1 | 0 | 0 | 0 | 0 |
| 2013-14 | MINNESOTA | NHL | 21 | 4 | 1 | 5 | 2 | 2 | 1 | 0 | 1 | 40 | | | | | |
| | lowa | AHL | 22 | 8 | 5 | 13 | 55 | -8 | 4 | 0 | 1 | 80 | | | | | |
| 2014-15 | MINNESOTA | NHL | 51 | 21 | 5 | 26 | 18 | -9 | 1 | 1 | 3 | 124 | 10 | 2 | 1 | 3 | 2 |
| 2015-16 | MINNESOTA | NHL | 71 | 13 | 10 | 23 | 20 | -4 | 0 | 1 | 1 | 158 | 6 | 0 | 2 | 2 | 2 |
| 2016-17 | MINNESOTA | NHL | 79 | 22 | 25 | 47 | 30 | 34* | 1 | 0 | 3 | 172 | 5 | 1 | 0 | 1 | 2 |
| 2017-18 | MINNESOTA | NHL | 82 | 33 | 31 | 64 | 44 | 8 | 7 | 1 | 7 | 222 | 5 | 0 | 0 | 0 | 0 |
| 2018-19 | MINNESOTA | NHL | 81 | 21 | 21 | 42 | 28 | -9 | 7 | 0 | 5 | 214 | | | | | |
| 2019-20 | MINNESOTA | NHL | 45 | 14 | 15 | 29 | 19 | -3 | 5 | 0 | 2 | 75 | | | | | |
| | PITTSBURGH | NHL | 15 | 6 | 6 | 12 | 2 | -1 | 2 | 0 | 2 | 36 | 4 | 2 | 0 | 2 | 0 |
| 2020-21 | PITTSBURGH | NHL | 38 | 9 | 9 | 18 | 21 | -8 | 1 | 0 | 1 | 67 | | | | | |
| NHL TOTAL | S | | 509 | 147 | 126 | 273 | 194 | 12 | 25 | 3 | 25 | 1152 | 35 | 6 | 4 | 10 | 6 |
| PITTSBURG | GH TOTALS | | 53 | 15 | 15 | 30 | 23 | -9 | 3 | 0 | 3 | 103 | 4 | 2 | 0 | 2 | 0 |



2020.21 HIGHLIGHTS

20.2014.

goal, four assists and five points.

Played in 16 games for Pittsburgh, notching one

■ Made NHL debut on Jan. 22 against the Rangers

and recorded an assist, the first defenseman

to notch a point in his NHL debut since Derrick

Pouliot scored a goal in his NHL debut on Dec.

Penguins rookie defenseman with a three-point

game and first since Alex Goligoski on December

22, 2008. His third assist that night was on

Sidney Crosby's overtime winner.

On Jan. 30, registered a three-point game (3A) against the Rangers, becoming the ninth

PIERRE-OLIVIER JOSEPH

6-2

185

LEFT

SIGNED THROUGH

2021.22

PRONOUNCED | JOH-sehf, PEE-air-oh-LIHV-ee-ay

DOB | 7/1/99

BIRTHPLACE | Laval, QC *



ACQUIRED | With Alex Galchenyuk from Arizona for Phil Kessel, Dane Birks and a 2021 4thround pick on June 29, 2019.

> ■ With Wilkes-Barre/Scranton, his 13 points (1G-12A) in 21 games were tied for the most among defensemen.

PROFESSIONAL CAREER

- Completed his first season of professional hockey with the Wilkes-Barre/Scranton Penguins of the American Hockey League in 2019-20, appearing in 52 games, recording three goals, 14 assists, 17 points and a plus-2.
- His 17 points in 2019-20 were tied for second on WBS among defensemen.

AMATEUR CAREER

- Originally drafted in the first round (23rd overall) in the 2017 NHL Draft by Arizona.
- Appeared in 235 QMJHL games over four seasons (2015-19), scoring a combined 140 points

(29G-111A).

- His 47 points in 2018-19 ranked 11th among QMJHL defensemen while his plus-36 was tied for eighth-best among all QMJHL blueliners.
- Played in 59-career QMJHL playoff games, where he notched 30 points (5G-25A).
- Served as the captain of Charlottetown during the 2017-18 and '18-19 campaigns prior to his mid-season trade to Drummondville.
- Skated in 63 games during the 2017-18 season with Charlottetown, finishing first on the team in assists (33), second in points (46) and fourth in goals (13), all of which were career highs.

PERSONAL

Older brother, Mathieu, plays for the Tampa Bay Lightning and won the Stanley Cup with the team

| | | | REG | ULA | R SE | ASON | | | | | | | PLA | YOF | S | | |
|-----------|---------------|--------|-----|-----|------|------|-----|-----|----|----|----|-----|-----|-----|----|-----|-----|
| YEAR | TEAM | LEAGUE | GP | | | PTS | PIM | | PP | SH | GW | | GP | | | PTS | PIM |
| 2015-16 | Charlottetown | QMJHL | 48 | 1 | 7 | 8 | 30 | 2 | 1 | 0 | 0 | 45 | 12 | 1 | 2 | 3 | 6 |
| 2016-17 | Charlottetown | QMJHL | 62 | 6 | 33 | 39 | 54 | 14 | 3 | 0 | 1 | 133 | 13 | 1 | 5 | 6 | 12 |
| 2017-18 | Charlottetown | QMJHL | 63 | 13 | 33 | 46 | 59 | -5 | 5 | 0 | 5 | 150 | 18 | 1 | 11 | 12 | 24 |
| 2018-19 | Charlottetown | QMJHL | 27 | 7 | 18 | 25 | 36 | 8 | 2 | 0 | 1 | 85 | | | | | |
| | Drummondville | QMJHL | 35 | 2 | 20 | 22 | 26 | 28 | 1 | 0 | 0 | 68 | 16 | 2 | 7 | 9 | 8 |
| 2019-20 | Wilkes-Barre | AHL | 52 | 3 | 14 | 17 | 32 | 2 | 0 | 0 | 1 | 82 | | | | | |
| 2020-21 | PITTSBURGH | NHL | 16 | 1 | 4 | 5 | 6 | 1 | 0 | 0 | 0 | 27 | | | | | |
| | Wilkes-Barre | AHL | 21 | 1 | 12 | 13 | 26 | -12 | 1 | 0 | 0 | 37 | | | | | |
| | | | | | | | | | | | | | | | | | |
| PITTSBURG | GH TOTALS | | 16 | 1 | 4 | 5 | 6 | 1 | 0 | 0 | 0 | 27 | | | | | |



MAXIME LAGACE

6-2

190

LEFT

SIGNED THROUGH

2020.21

PRONOUNCED | luh-ga-SEE, max-EEM

DOB | 1/12/93

BIRTHPLACE | Saint-Augustin, QC |



ACQUIRED | Signed as a free agent on October 10, 2020.

2020.21 HIGHLIGHTS

- Started in one game for Pittsburgh, recording a 29-save shutout against Buffalo on May 8. He is the first goalie in Penguins history to earn a shutout in his first start with the team.
- Served as the backup goalie for the Penguins in five games this season.
- For the Wilkes-Barre/Scranton Penguins, earned a 4-3-2 record with a 2.30 goals-against-average and .907 save percentage.


PROFESSIONAL CAREER

- Has 19 games of NHL experience with Pittsburgh and the Vegas Golden Knights from 2017-21 where he went 7-8-1.
- Made his NHL debut on against the New York Islanders on Oct. 30, 2017, stopping seven shots
- Earned his first NHL win on Nov. 4, 2017 against the Ottawa Senators, stopping 24 of 28 shots.
- Has played in 167 games across six seasons at the AHL level split between Providence, Chicago and Texas, where he put together an 86-47-19 record, 2.76 goals-against average, .908 save percentage and eight shutouts.
- Has six games of Calder Cup playoff experience, going 2-3 with a 2.81 goals-against average and a .903 save percentage.

AMATEUR CAREER

- Spent four years in the QMJHL with Prince Edward Island, Cape Brenton and Shawinigan, appearing in 133 games.
- Was drafted 20th overall by Prince Edward Island in the 2010 QMJHL Draft.

| | | | REG | ULA | R SE | EASO | N | | | | | PLA | YOF | FS | | | | |
|------------|----------------------|--------|-----|-----|------|------|------|----|----|------|------|-----|-----|-----|----|----|------|------|
| YEAR | TEAM | LEAGUE | GP | | | OTL | MIN | GΑ | S0 | GAA | SV% | GP | W-L | MIN | GΑ | S0 | GAA | SV% |
| 2010-11 | Prince Edward Island | QMJHL | 18 | 8 | 4 | 0 | | | 1 | 3.59 | .884 | | | | | | | |
| 2011-12 | Prince Edward Island | QMJHL | 56 | 12 | 34 | 5 | | | 1 | 4.51 | .867 | | | | | | | |
| 2012-13 | Prince Edward Island | QMJHL | 33 | 13 | 12 | 1 | | | 1 | 4.05 | .869 | 1 | 0-0 | | | 0 | 2.19 | .857 |
| 2013-14 | Cape Breton | QMJHL | 8 | 3 | 3 | 1 | | | 0 | 3.23 | .887 | | | | | | | |
| | Shawinigan | QMJHL | 3 | 1 | 2 | 0 | | | 1 | 4.00 | .890 | | | | | | | |
| | Sherbrooke | QMJHL | 15 | 2 | 9 | 3 | | | 0 | 4.06 | .887 | | | | | | | |
| 2014-15 | Texas | AHL | 1 | 0 | 0 | 0 | 17 | 1 | 0 | 3.55 | .900 | | | | | | | |
| | Missouri | ECHL | 15 | 5 | 6 | 3 | | | 1 | 3.01 | .885 | | | | | | | |
| | Bakersfield | ECHL | 13 | 6 | 4 | 1 | | | 1 | 2.68 | .915 | | | | | | | |
| 2015-16 | Texas | AHL | 36 | 19 | 10 | 3 | 2051 | 99 | 1 | 2.90 | .913 | 2 | 0-1 | 88 | 4 | 0 | 2.74 | .886 |
| | Idaho | ECHL | 11 | 3 | 5 | 2 | | | 0 | 3.09 | .886 | | | | | | | |
| 2016-17 | Texas | AHL | 32 | 11 | 12 | 5 | 1567 | 93 | 1 | 3.56 | .883 | | | | | | | |
| 2017-18 | VEGAS | NHL | 16 | 6 | 7 | 1 | 874 | 57 | 0 | 3.92 | .867 | | | | | | | |
| | Chicago | AHL | 23 | 14 | 5 | 3 | 1350 | 64 | 0 | 2.84 | .905 | 1 | 0-1 | 117 | 4 | 0 | 2.04 | .947 |
| 2018-19 | VEGAS | NHL | 1 | 0 | 1 | 0 | 60 | 4 | 0 | 4.00 | .871 | | | | | | | |
| | Chicago | AHL | 33 | 16 | 10 | 8 | 1973 | 80 | 1 | 2.43 | .914 | 3 | 2-1 | 180 | 10 | 0 | 3.34 | .865 |
| 2019-20 | Providence | AHL | 33 | 22 | 7 | 5 | 1873 | 74 | 5 | 2.37 | .919 | | | | | | | |
| 2020-21 | PITTSBURGH | NHL | 1 | 1 | 0 | 0 | 60 | 0 | 1 | 0.00 | 1.00 | | | | | | | |
| | Wilkes-Barre | AHL | 9 | 4 | 3 | 2 | 548 | 21 | 0 | 2.30 | .907 | | | | | | | |
| NHL TOTALS | S | | 18 | 7 | 8 | 1 | 994 | 61 | 0 | 3.69 | .876 | | | | | | | |
| PITTSBURG | H TOTALS | | 1 | 1 | 0 | 0 | 60 | 0 | 1 | 0.00 | 1.00 | | | | | | | |



DREW O'CONNOR

POS

6-3

200

SHOOTS

SIGNED THROUGH

2021.22

PRONOUNCED | oh-KAWN-uhr, DROO

DOB | 6/9/98

BIRTHPLACE | Chatham, NJ

LEFT

ACQUIRED | Signed as a free agent on March 10, 2020.

2020.21 HIGHLIGHTS

- Recorded an assist in his NHL debut on January 26 at Boston, making him one of five active Penguins players to record a point in his first NHL game.
- Went on to play in 10 total games for Pittsburgh, notching an assist and recording eight shots.
- In first season with Wilkes-Barre/Scranton, registered six goals, 11 assists and 17 points in 18 games.

AMATEUR CAREER

- Appeared in 65 career games with Dartmouth over two seasons, collecting 38 goals, 21 assists and 59 points.
- Completed his sophomore season with Dartmouth in 2019-20, recording a team-leading 21 goals and 33 points in 31 games.
- His 21 goals in 2019-20 ranked fifth in the entire
- Was named the 2019-20 NCAA Ivy League Player of the Year and was also selected to the All-Ivy League First Team.
- In 2018-19, the forward was named to the All-Ivy League Second Team after leading Dartmouth with 17 goals in 34 games.
- Played the 2017-18 season with the Boston Jr. Bruins of the National Collegiate Development

Conference in the U.S. Premier Hockey League. In 49 games, O'Connor ranked fourth on his team with 39 points [13G-26A].

CAREER STATISTICS

PLAYOFFS REGULAR SEASON PTS PTS 2017-18 Boston NCDC 49 13 39 12 2018-19 Dartmouth ECAC 34 17 26 14 2 26 2019-20 ECAC 21 12 33 42 Dartmouth 33 **PITTSBURGH** 2020-21 NHL 10 0 0 0 8 17 Wilkes-Barre AHL 18 11 14 56 **PITTSBURGH TOTALS** 0



YANNICK WEBER

D

5-11

200

RIGHT

SIGNED THROUGH

2020.21

PRONOUNCED | WEH-buhr, YAH-nihk

DOB | 09/23/88

BIRTHPLACE | Morges, Switzerland

+

ACQUIRED | Signed as a free agent on January 27, 2021.

2020.21 HIGHLIGHTS

- Made two appearances for the Penguins after being signed as a free agent on January 27. 2021.
- First game for Pittsburgh came on January 30 against the Rangers where he recorded one shot in 12:02 minutes of time on ice.

PROFESSIONAL CAREER

- Has played in 499 NHL games split between Montreal, Vancouver, Nashville and Pittsburgh, recording 94 points (28G-66A).
- Spent 2016-20 with Nashville where he was part of the team that made it to the 2017 Stanley Cup

Final before falling to the Penguins. Played in all 22 playoff games and recorded an assist during the '17 playoffs.

- Set career highs in goals (11), points (21), games played (65) and power-play goals (5) in 2014-15 with Vancouver.
- Spent first full season at NHL level with Montreal in 2011-12, setting a career-high in assists [14].
- Notched 95 points (33G-62A) in 155 career AHL games with Hamilton and Utica.

AMATEUR CAREER

- Played for Kitchener Rangers of the OHL for two seasons from 2006-08. Helped guide the Rangers to the 2008 OHL title and Memorial Cup Final
- Was named an OHL Second-Team All Star in 2008 after tying for first among OHL defensemen

- in power-play goals (17), ranking second in goals (20) and six in points (55).
- Selected to 2008 OHL All-Star Game.

INTERNATIONAL

- Has competed for Switzerland in the Olympics (2010, 14), World Junior Championships (2006-08), and World Championships (2009, 2014, 16, 19)
- Captained the Swiss at the 2008 WJC and led all defensemen in points (2G-6A) during the tournament.

PERSONAL

When he was Nashville, led "Weber's Woof Pack," which partners with different organizations that focus on welfare of animals in Middle Tennessee.


| | | | KLU | ULA | C OL | ASUN | | | | | | | ' -^ | 1011 | 9 | | |
|-----------|-------------|----------|-----|-----|------|------|-----|-----|----|----|----|-----|------|------|---|-----|-----|
| YEAR | TEAM | LEAGUE | GP | | | PTS | PIM | | PP | SH | GW | | GP | | | PTS | PIM |
| 2008-09 | MONTREAL | NHL | 3 | 0 | 1 | 1 | 2 | -1 | 0 | 0 | 0 | 6 | 3 | 1 | 1 | 2 | 0 |
| | Hamilton | AHL | 68 | 16 | 28 | 44 | 42 | 11 | 10 | 0 | 2 | | 2 | 0 | 1 | 1 | 10 |
| | Switzerland | WC | 3 | 0 | 0 | 0 | 8 | | | | | | | | | | |
| 2009-10 | MONTREAL | NHL | 5 | 0 | 0 | 0 | 4 | -5 | 0 | 0 | 0 | 2 | | | | | |
| | Hamilton | AHL | 65 | 7 | 25 | 32 | 58 | 16 | 2 | 0 | 2 | | 3 | 0 | 0 | 0 | 2 |
| | Switzerland | Olympics | 5 | 0 | 0 | 0 | 6 | | | | | | | | | | |
| 2010-11 | MONTREAL | NHL | 41 | 1 | 10 | 11 | 14 | 0 | 0 | 0 | 0 | 63 | 3 | 2 | 0 | 2 | 0 |
| | Hamilton | AHL | 15 | 8 | 4 | 12 | 10 | -5 | 4 | 0 | 2 | 51 | | | | | |
| 2011-12 | MONTREAL | NHL | 60 | 4 | 14 | 18 | 30 | -7 | 4 | 0 | 0 | 88 | | | | | |
| 2012-13 | MONTREAL | NHL | 6 | 0 | 2 | 2 | 2 | -1 | 0 | 0 | 0 | 3 | | | | | |
| | Geneve | NLA | 32 | 5 | 16 | 21 | 40 | | | | | | | | | | |
| 2013-14 | VANCOUVER | NHL | 49 | 6 | 4 | 10 | 16 | -7 | 3 | 0 | 2 | 70 | | | | | |
| | Utica | AHL | 7 | 2 | 5 | 7 | 0 | -5 | 2 | 0 | 1 | 15 | | | | | |
| | Switzerland | Olympics | 4 | 0 | 0 | 0 | 2 | 0 | 0 | 0 | 0 | 10 | | | | | |
| | Switzerland | WC | 7 | 3 | 1 | 4 | 4 | 1 | 2 | 0 | 2 | 14 | | | | | |
| 2014-15 | VANCOUVER | NHL | 65 | 11 | 10 | 21 | 30 | 4 | 5 | 0 | 1 | 117 | 6 | 0 | 0 | 0 | 12 |
| 2015-16 | VANCOUVER | NHL | 45 | 0 | 7 | 7 | 24 | -17 | 0 | 0 | 0 | 65 | | | | | |
| | Switzerland | WC | 7 | 1 | 2 | 3 | 4 | -1 | 0 | 0 | 0 | 13 | | | | | |
| 2016-17 | NASHVILLE | NHL | 73 | 1 | 7 | 8 | 25 | 1 | 0 | 0 | 1 | 72 | 22 | 0 | 1 | 1 | 5 |
| 2017-18 | NASHVILLE | NHL | 47 | 2 | 3 | 5 | 16 | 2 | 0 | 0 | 0 | 40 | 4 | 1 | 0 | 1 | 2 |
| 2018-19 | NASHVILLE | NHL | 62 | 2 | 6 | 8 | 18 | 7 | 0 | 0 | 0 | 67 | | | | | |
| | Switzerland | WC | 7 | 0 | 1 | 1 | 18 | 4 | | | | | | | | | |
| 2019-20 | NASHVILLE | NHL | 41 | 1 | 2 | 3 | 14 | -1 | 0 | 0 | 1 | 45 | 4 | 0 | 0 | 0 | 0 |
| 2020-21 | PITTSBURGH | NHL | 2 | 0 | 0 | 0 | 0 | -3 | 0 | 0 | 0 | 1 | | | | | |
| | | | | | | | | | | | | | | | | | |
| NHL TOTAL | .s | | 499 | 28 | 66 | 94 | 195 | -28 | 12 | 0 | 5 | 639 | 35 | 6 | 4 | 10 | 6 |
| PITTSBUR | GH TOTALS | | 2 | 0 | 0 | 0 | 0 | -3 | 0 | 0 | 0 | 1 | | | | | |




HISTORY


PLAYOFFS













 STANLEY CUP CHAMPIONS

PLAYOFF GAME-BY-GAME RESULTS

| 10/0 | D' d N - t O | | | | | | | 0 | | 00 | | | |
|------|--|--|---|--|--|---------------------------------|----------------------|---|--|---------------------------------------|---|---|----------------------------|
| 1968 | DIO NOT U | ualify For Playoff | S | | | | | | nals vs. Boston (B | | | | |
| | D: 1 N . 0 | = Di | | | | | | Apr. 16 | Pittsburgh | 2 | at Boston | 6 | L |
| 1969 | DIO NOT UL | ualify For Playoff | S | | | | | Apr. 18 | Pittsburgh | 3 | at Boston | 4 | L |
| 1000 | O | | DIT | | | | | Apr. 21 | Boston | 2 | at Pittsburgh | 1 | L |
| 1970 | | nals vs. Oakland (| | | | 147 | | Apr. 22 | Boston | 4 | at Pittsburgh | 1 | L |
| | Apr. 8 | Oakland | 1 | at Pittsburgh | 2 | W | | | | | | | |
| | Apr. 9 | Oakland | 1 | at Pittsburgh | 3 | W | 1980 | Prelimina | ry Round vs. Bost | on (E | 3OS won series, 3-2 | 2) | |
| | Apr. 11 | Pittsburgh | 5 | at Oakland | 2 | W | | Apr. 8 | Pittsburgh | 4 | at Boston | 2 | W |
| | Apr. 12 | Pittsburgh | 3 | at Oakland | 2 (OT) | W | | Apr. 10 | Pittsburgh | 1 | at Boston | 4 | L |
| | | 0 | | | | | | Apr. 12 | Boston | 1 | at Pittsburgh | 4 | W |
| | | s vs. St. Louis (S1 | | | - | | | Apr. 13 | Boston | 8 | at Pittsburgh | 3 | L |
| | Apr. 19 | Pittsburgh | 1 | at St. Louis | 3 | L | | Apr. 14 | Pittsburgh | 2 | at Boston | 6 | L |
| | Apr. 21 | Pittsburgh | 1 | at St. Louis | 4 | L | | r | 3 3 3 | | | | |
| | Apr. 23 | St. Louis | 2 | at Pittsburgh | 3 | W | 1981 | Prelimina | ry Round vs. St. L | nuis | (STL won series, 3- | 21 | |
| | Apr. 26 | St. Louis | 1 | at Pittsburgh | 2 | W | -,01 | Apr. 8 | Pittsburgh | 2 | at St. Louis | 4 | L |
| | Apr. 28 | Pittsburgh | 0 | at St. Louis | 5 | L | | Apr. 9 | Pittsburgh | 6 | at St. Louis | 4 | W |
| | Apr. 30 | St. Louis | 4 | at Pittsburgh | 3 | L | | Apr. 11 | St. Louis | 5 | at Pittsburgh | 4 | L |
| 1007 | Did Not O | | | | | | | | | | at Pittsburgh | 6 | W |
| 1971 | DIO NOT UI | ualify For Playoff | S | | | | | Apr. 12 | St. Louis | 3 | • | | |
| 1070 | O | alawa Ohiaana (| . | | | | | Apr. 14 | Pittsburgh | 3 | at St. Louis | 4 (20T) | J L |
| 1972 | Apr. 5 | nals vs. Chicago (Pittsburgh | оні v 1 | at Chicago | 3 | L | 1982 | Drolimina | ry Pound ve NY Is | hnels | lers (NYI won serie | e 3-21 | |
| | Apr. 6 | Pittsburgh | 2 | at Chicago | 3 | L | 1702 | Apr. 7 | Pittsburgh | 1 | at NY Islanders | 8 | L |
| | Apr. 8 | Chicago | 2 | at Pittsburgh | 0 | L | | Apr. 8 | Pittsburgh | 2 | at NY Islanders | 7 | L |
| | Apr. 9 | Chicago | 6 | at Pittsburgh | 5 (OT) | | | Apr. 10 | NY Islanders | 1 | at Pittsburgh | 2 (OT) | |
| | | | | 21111111111111 | - () | | | Apr. 10 Apr. 11 | NY Islanders | 2 | at Pittsburgh | 5 | W |
| 1973 | Did Not Qu | ualify For Playoff | S | | | | | Apr. 13 | Pittsburgh | 3 | at NY Islanders | 4 (OT) | |
| | | | | | | | | Арт. 13 | Fittsburgii | 3 | at IVI ISlallueis | 4 (01) | L |
| 1974 | Did Not Qu | ualify For Playoff | S | | | | 1983 | Did Not 0 | lualify For Playoff | S | | | |
| 1975 | | - | | (PIT won series, 2-0 |)) | | 1984 | Did Not O | tualify For Playoffs | | | | |
| | Apr. 8 | St. Louis | 3 | at Pittsburgh | 4 | W | 1704 | Dia Not e | iddiii y i oi i idyoin | • | | | |
| | Apr. 10 | Pittsburgh | 5 | at St. Louis | 3 | W | | | | | | | |
| | | | | | | ** | 1985 | Did Not 0 | lualify For Playoff | S | | | |
| | Quarterfin | | ers (I | NYI won series, 4-3 | | ** | | | | | | | |
| | Quarterfin Apr. 13 | nals vs. NY Island NY Islanders | ers (1 | NYI won series, 4-3 at Pittsburgh | | W | 1985 1986 | | lualify For Playoffs | | | | |
| | | | | • | 3) | | 1986 | Did Not C | lualify For Playoff | S | | | |
| | Apr. 13 | NY Islanders | 4 | at Pittsburgh | 5) 5 | W | | Did Not C | | S | | | |
| | Apr. 13 Apr. 15 Apr. 17 Apr. 20 | NY Islanders NY Islanders Pittsburgh Pittsburgh | 4 1 6 1 | at Pittsburgh at Pittsburgh at NY Islanders at NY Islanders | 5 5 3 4 3 | W W W | 1986 1987 | Did Not O | Qualify For Playoff | s s | | | |
| | Apr. 13 Apr. 15 Apr. 17 Apr. 20 Apr. 22 | NY Islanders NY Islanders Pittsburgh Pittsburgh NY Islanders | 4 1 6 | at Pittsburgh at Pittsburgh at NY Islanders at NY Islanders at Pittsburgh | 5 5 3 4 | W W W | 1986 | Did Not O | lualify For Playoff | s s | | | |
| | Apr. 13 Apr. 15 Apr. 17 Apr. 20 Apr. 22 Apr. 24 | NY Islanders NY Islanders Pittsburgh Pittsburgh NY Islanders Pittsburgh | 4 1 6 1 4 | at Pittsburgh at Pittsburgh at NY Islanders at NY Islanders at Pittsburgh at NY Islanders | 5 5 3 4 3 2 4 | W W W L L | 1986 1987 1988 | Did Not O | Qualify For Playoffs Qualify For Playoffs Qualify For Playoffs | s s | | | |
| | Apr. 13 Apr. 15 Apr. 17 Apr. 20 Apr. 22 | NY Islanders NY Islanders Pittsburgh Pittsburgh NY Islanders | 4 1 6 1 4 | at Pittsburgh at Pittsburgh at NY Islanders at NY Islanders at Pittsburgh | 5 3 4 3 2 | W W W L | 1986 1987 | Did Not C Did Not C Did Not C | tualify For Playoff tualify For Playoff tualify For Playoff tivision Semifinals | s s | NY Rangers | | |
| | Apr. 13 Apr. 15 Apr. 17 Apr. 20 Apr. 22 Apr. 24 Apr. 26 | NY Islanders NY Islanders Pittsburgh Pittsburgh NY Islanders Pittsburgh NY Islanders | 4 1 6 1 4 1 | at Pittsburgh at Pittsburgh at NY Islanders at NY Islanders at Pittsburgh at NY Islanders at Pittsburgh | 5) 5 3 4 3 2 4 0 | W W W L L | 1986 1987 1988 | Did Not C Did Not C Did Not C | Qualify For Playoffs Qualify For Playoffs Qualify For Playoffs | s s | NY Rangers | | |
| 1976 | Apr. 13 Apr. 15 Apr. 17 Apr. 20 Apr. 22 Apr. 24 Apr. 26 | NY Islanders NY Islanders Pittsburgh Pittsburgh NY Islanders Pittsburgh NY Islanders | 4 1 6 1 4 1 1 | at Pittsburgh at Pittsburgh at NY Islanders at NY Islanders at Pittsburgh at NY Islanders at Pittsburgh | 5 3 4 3 2 4 0 | W W W L L | 1986 1987 1988 | Did Not C Did Not C Did Not C | tualify For Playoff tualify For Playoff tualify For Playoff tivision Semifinals | s s | at Pittsburgh | 3 | W |
| 1976 | Apr. 13 Apr. 15 Apr. 17 Apr. 20 Apr. 22 Apr. 24 Apr. 26 Preliminar Apr. 6 | NY Islanders NY Islanders Pittsburgh Pittsburgh NY Islanders Pittsburgh NY Islanders TY Round vs. Toro Pittsburgh | 4 1 6 1 1 1 nto (7 | at Pittsburgh at Pittsburgh at NY Islanders at NY Islanders at Pittsburgh at NY Islanders at Pittsburgh | 5 3 4 3 2 4 0 | W W W L L L | 1986 1987 1988 | Did Not C Did Not C Did Not C Patrick D (PIT won | tualify For Playoffs tualify For Playoffs tualify For Playoffs ivision Semifinals series, 4-0) | s s vs. M | - | 3 7 | W |
| 1976 | Apr. 13 Apr. 15 Apr. 17 Apr. 20 Apr. 22 Apr. 24 Apr. 26 Preliminar Apr. 6 Apr. 8 | NY Islanders NY Islanders Pittsburgh Pittsburgh NY Islanders Pittsburgh NY Islanders VY Round vs. Toro Pittsburgh Toronto | 4 1 6 1 4 1 1 nto (7 | at Pittsburgh at Pittsburgh at NY Islanders at NY Islanders at Pittsburgh at NY Islanders at Pittsburgh FOR won series, 2-1 at Toronto at Pittsburgh | 5 5 3 4 3 2 4 0 | W W W L L L | 1986 1987 1988 | Did Not O Did Not O Patrick D (PIT won Apr. 5 | tualify For Playoffs tualify For Playoffs tualify For Playoffs ivision Semifinals series, 4-0) NY Rangers | s s vs. N | at Pittsburgh | | |
| 1976 | Apr. 13 Apr. 15 Apr. 17 Apr. 20 Apr. 22 Apr. 24 Apr. 26 Preliminar Apr. 6 | NY Islanders NY Islanders Pittsburgh Pittsburgh NY Islanders Pittsburgh NY Islanders TY Round vs. Toro Pittsburgh | 4 1 6 1 1 1 nto (7 | at Pittsburgh at Pittsburgh at NY Islanders at NY Islanders at Pittsburgh at NY Islanders at Pittsburgh | 5 3 4 3 2 4 0 | W W W L L L | 1986 1987 1988 | Did Not O Did Not O Patrick D (PIT won Apr. 5 Apr. 6 | tualify For Playoffs tualify For Playoffs tualify For Playoffs ivision Semifinals series, 4-0) NY Rangers NY Rangers | s s vs. N | at Pittsburgh at Pittsburgh | 7 | W |
| | Apr. 13 Apr. 15 Apr. 17 Apr. 20 Apr. 22 Apr. 24 Apr. 26 Preliminar Apr. 6 Apr. 8 Apr. 10 | NY Islanders NY Islanders Pittsburgh Pittsburgh NY Islanders Pittsburgh NY Islanders Y Round vs. Toro Pittsburgh Toronto Pittsburgh | 4 1 6 1 1 1 nto (1 | at Pittsburgh at Pittsburgh at NY Islanders at NY Islanders at Pittsburgh at NY Islanders at Pittsburgh FOR won series, 2-1 at Toronto at Pittsburgh at Toronto | 5 5 3 4 3 2 4 0 | W W W L L L | 1986 1987 1988 | Did Not O Did Not O Patrick D (PIT won Apr. 5 Apr. 6 Apr. 8 Apr. 9 | tualify For Playoffs tualify For Playoffs tualify For Playoffs tivision Semifinals series, 4-0) NY Rangers NY Rangers Pittsburgh Pittsburgh | s s s s s s s s s s s s s s s s s s s | at Pittsburgh at Pittsburgh at NY Rangers at NY Rangers | 7 3 3 | W W |
| 1976 | Apr. 13 Apr. 15 Apr. 17 Apr. 20 Apr. 22 Apr. 24 Apr. 26 Preliminar Apr. 6 Apr. 8 Apr. 10 | NY Islanders NY Islanders Pittsburgh Pittsburgh NY Islanders Pittsburgh NY Islanders Y Round vs. Toro Pittsburgh Toronto Pittsburgh Toronto Pittsburgh | 4 1 6 1 4 1 1 1 0 0 | at Pittsburgh at Pittsburgh at NY Islanders at NY Islanders at Pittsburgh at NY Islanders at Pittsburgh TOR won series, 2-1 at Toronto at Pittsburgh at Toronto | 5 5 3 4 3 2 4 0 | W W L L L L | 1986 1987 1988 | Did Not O Did Not O Patrick D (PIT won Apr. 5 Apr. 6 Apr. 8 Apr. 9 | tualify For Playoffs tualify For Playoffs tualify For Playoffs tivision Semifinals series, 4-0) NY Rangers NY Rangers Pittsburgh Pittsburgh | s s s s vs. N 1 4 5 4 milade | at Pittsburgh at Pittsburgh at NY Rangers at NY Rangers | 7 3 3 ries, 4-3) | W W W |
| | Apr. 13 Apr. 15 Apr. 17 Apr. 20 Apr. 22 Apr. 24 Apr. 26 Preliminar Apr. 6 Apr. 10 Preliminar Apr. 5 | NY Islanders NY Islanders Pittsburgh Pittsburgh NY Islanders Pittsburgh NY Islanders Pittsburgh Toronto Pittsburgh Toronto Pittsburgh Toronto Pittsburgh Toronto Toronto | 4 1 6 1 1 1 1 0 0 | at Pittsburgh at Pittsburgh at NY Islanders at NY Islanders at Pittsburgh at NY Islanders at Pittsburgh for won series, 2-1 at Toronto at Pittsburgh at Toronto | 5 3 4 3 2 4 0 | W W L L L L | 1986 1987 1988 | Did Not O Did Not O Patrick D (PIT won Apr. 5 Apr. 6 Apr. 8 Apr. 9 Patrick D Apr. 17 | Lualify For Playoffs Lualify F | s s s s vs. N 1 4 5 4 milade 3 | at Pittsburgh at Pittsburgh at NY Rangers at NY Rangers elphia (PHI won ser at Pittsburgh | 7 3 3 ies, 4-3) | W W W |
| | Apr. 13 Apr. 15 Apr. 17 Apr. 20 Apr. 22 Apr. 24 Apr. 26 Preliminar Apr. 6 Apr. 8 Apr. 10 Preliminar Apr. 5 Apr. 7 | NY Islanders NY Islanders Pittsburgh Pittsburgh NY Islanders Pittsburgh NY Islanders Pittsburgh Toronto Pittsburgh Toronto Pittsburgh Toronto Pittsburgh Toronto Pittsburgh Toronto Pittsburgh | 4 1 6 1 4 1 1 1 0 0 | at Pittsburgh at Pittsburgh at NY Islanders at NY Islanders at Pittsburgh at NY Islanders at Pittsburgh for won series, 2-1 at Toronto at Pittsburgh at Toronto for won series, 2-1 at Pittsburgh at Toronto | 5 3 4 3 2 4 0 | W W L L L L | 1986 1987 1988 | Did Not O Did Not O Patrick D (PIT won Apr. 5 Apr. 6 Apr. 8 Apr. 9 Patrick D Apr. 17 Apr. 19 | Lualify For Playoffs Lualify F | s s s vs. N 1 4 5 4 milade 3 4 | at Pittsburgh at Pittsburgh at NY Rangers at NY Rangers elphia (PHI won ser at Pittsburgh at Pittsburgh | 7 3 3 ies, 4-3) 4 2 | W W W |
| | Apr. 13 Apr. 15 Apr. 17 Apr. 20 Apr. 22 Apr. 24 Apr. 26 Preliminar Apr. 6 Apr. 10 Preliminar Apr. 5 | NY Islanders NY Islanders Pittsburgh Pittsburgh NY Islanders Pittsburgh NY Islanders Pittsburgh Toronto Pittsburgh Toronto Pittsburgh Toronto Pittsburgh Toronto Toronto | 4 1 6 1 1 1 1 0 0 | at Pittsburgh at Pittsburgh at NY Islanders at NY Islanders at Pittsburgh at NY Islanders at Pittsburgh for won series, 2-1 at Toronto at Pittsburgh at Toronto | 5 3 4 3 2 4 0 | W W L L L L W | 1986 1987 1988 | Did Not O Did Not O Patrick D (PIT won Apr. 5 Apr. 6 Apr. 8 Apr. 9 Patrick D Apr. 17 Apr. 19 Apr. 21 | Lualify For Playoffs Lualify F | s s s s vs. N 1 4 5 4 milade 3 | at Pittsburgh at Pittsburgh at NY Rangers at NY Rangers elphia (PHI won ser at Pittsburgh at Pittsburgh at Philadelphia | 7 3 3 3 (ies, 4-3) 4 2 3 (OT) | W W W |
| | Apr. 13 Apr. 15 Apr. 17 Apr. 20 Apr. 22 Apr. 24 Apr. 26 Preliminar Apr. 6 Apr. 8 Apr. 10 Preliminar Apr. 5 Apr. 7 Apr. 9 | NY Islanders NY Islanders Pittsburgh Pittsburgh NY Islanders Pittsburgh NY Islanders Pittsburgh Toronto Pittsburgh Toronto Pittsburgh Toronto Pittsburgh Toronto Pittsburgh Toronto Pittsburgh | 4 1 6 1 4 1 1 0 0 0 | at Pittsburgh at Pittsburgh at NY Islanders at NY Islanders at Pittsburgh at NY Islanders at Pittsburgh for won series, 2-1 at Toronto at Pittsburgh at Toronto for won series, 2-1 at Pittsburgh at Toronto | 5 3 4 3 2 4 0 | W W L L L L W | 1986 1987 1988 | Did Not O Did Not O Patrick D (PIT won Apr. 5 Apr. 6 Apr. 8 Apr. 9 Patrick D Apr. 17 Apr. 19 Apr. 21 Apr. 23 | Lualify For Playoffs Lualify F | s s s s vs. N 1 4 5 4 milade 3 4 4 1 | at Pittsburgh at Pittsburgh at NY Rangers at NY Rangers elphia (PHI won ser at Pittsburgh at Pittsburgh at Philadelphia at Philadelphia | 7 3 3 ies, 4-3) 4 2 3 (OT) 4 | W W W |
| 1977 | Apr. 13 Apr. 15 Apr. 17 Apr. 20 Apr. 22 Apr. 24 Apr. 26 Preliminar Apr. 6 Apr. 8 Apr. 10 Preliminar Apr. 5 Apr. 7 Apr. 9 | NY Islanders NY Islanders Pittsburgh Pittsburgh NY Islanders Pittsburgh NY Islanders Pittsburgh NY Islanders Y Round vs. Toro Pittsburgh Toronto Pittsburgh Y Round vs. Toro Toronto Pittsburgh Toronto | 4 1 6 1 4 1 1 0 0 0 | at Pittsburgh at Pittsburgh at NY Islanders at NY Islanders at Pittsburgh at NY Islanders at Pittsburgh for won series, 2-1 at Toronto at Pittsburgh at Toronto for won series, 2-1 at Pittsburgh at Toronto | 5 3 4 3 2 4 0 | W W L L L L W | 1986 1987 1988 | Did Not O Did Not O Patrick D (PIT won Apr. 5 Apr. 6 Apr. 8 Apr. 9 Patrick D Apr. 17 Apr. 19 Apr. 21 Apr. 23 Apr. 25 | Lualify For Playoffs Lualify F | s s s s vs. N 1 4 5 4 4 1 7 | at Pittsburgh at Pittsburgh at NY Rangers at NY Rangers elphia (PHI won ser at Pittsburgh at Pittsburgh at Philadelphia at Philadelphia at Pittsburgh | 7 3 3 3 (ies, 4-3) 4 2 3 (OT) | W W W |
| 1977 | Apr. 13 Apr. 15 Apr. 17 Apr. 20 Apr. 22 Apr. 24 Apr. 26 Preliminar Apr. 6 Apr. 8 Apr. 10 Preliminar Apr. 5 Apr. 7 Apr. 9 | NY Islanders NY Islanders Pittsburgh Pittsburgh NY Islanders Pittsburgh NY Islanders Pittsburgh NY Islanders Y Round vs. Toro Pittsburgh Toronto Pittsburgh Toronto Pittsburgh Toronto Pittsburgh Toronto Pittsburgh Toronto | 4 1 6 1 1 1 1 0 0 0 | at Pittsburgh at Pittsburgh at NY Islanders at NY Islanders at Pittsburgh at NY Islanders at Pittsburgh for won series, 2-1 at Toronto at Pittsburgh at Toronto for won series, 2-1 at Pittsburgh at Toronto | 5 3 4 3 2 4 0 | W W L L L L W | 1986 1987 1988 | Did Not O Did Not O Did Not O Patrick D (PIT won Apr. 5 Apr. 6 Apr. 8 Apr. 9 Patrick D Apr. 17 Apr. 19 Apr. 21 Apr. 23 Apr. 25 Apr. 27 | Lualify For Playoffs NY Rangers NY Rangers NY Rangers Pittsburgh Pittsburgh Pittsburgh Pittsburgh Philadelphia Pittsburgh Philadelphia Pittsburgh | s s s s vs. N 1 4 5 4 4 1 7 2 | at Pittsburgh at Pittsburgh at NY Rangers at NY Rangers elphia (PHI won ser at Pittsburgh at Pittsburgh at Philadelphia at Philadelphia at Pittsburgh at Philadelphia | 7 3 3 3 ies, 4-3) 4 2 3 (OT) 4 10 6 | W W W L W L |
| 1977 | Apr. 13 Apr. 15 Apr. 17 Apr. 20 Apr. 22 Apr. 24 Apr. 26 Preliminar Apr. 6 Apr. 8 Apr. 10 Preliminar Apr. 5 Apr. 7 Apr. 9 | NY Islanders NY Islanders Pittsburgh Pittsburgh NY Islanders Pittsburgh NY Islanders Pittsburgh NY Islanders Y Round vs. Toro Pittsburgh Toronto Pittsburgh Toronto Pittsburgh Toronto Pittsburgh Toronto Pittsburgh Toronto | 4 1 6 1 1 1 1 0 0 0 | at Pittsburgh at Pittsburgh at NY Islanders at NY Islanders at Pittsburgh at NY Islanders at Pittsburgh at NY Islanders at Pittsburgh FOR won series, 2-1 at Toronto at Pittsburgh at Toronto fOR won series, 2-1 at Pittsburgh at Pittsburgh at Pittsburgh at Pittsburgh | 5 3 4 3 2 4 0 | W W L L L L W | 1986 1987 1988 | Did Not O Did Not O Patrick D (PIT won Apr. 5 Apr. 6 Apr. 8 Apr. 9 Patrick D Apr. 17 Apr. 19 Apr. 21 Apr. 23 Apr. 25 | Lualify For Playoffs Lualify F | s s s s vs. N 1 4 5 4 4 1 7 | at Pittsburgh at Pittsburgh at NY Rangers at NY Rangers elphia (PHI won ser at Pittsburgh at Pittsburgh at Philadelphia at Philadelphia at Pittsburgh | 7 3 3 ies, 4-3) 4 2 3 (OT) 4 10 | W W W W L W |
| 1977 | Apr. 13 Apr. 15 Apr. 17 Apr. 20 Apr. 22 Apr. 24 Apr. 26 Preliminar Apr. 6 Apr. 8 Apr. 10 Preliminar Apr. 5 Apr. 7 Apr. 9 Did Not Qu | NY Islanders NY Islanders Pittsburgh Pittsburgh NY Islanders Pittsburgh NY Islanders Pittsburgh NY Islanders TY Round vs. Toro Pittsburgh Toronto | 4 1 6 1 1 1 1 0 0 0 nto (7 4 6 5 | at Pittsburgh at Pittsburgh at NY Islanders at NY Islanders at Pittsburgh at NY Islanders at Pittsburgh FOR won series, 2-1 at Toronto at Pittsburgh at Toronto TOR won series, 2-1 at Pittsburgh at Toronto | 5 5 3 4 3 2 4 0 1 1 2 4 2 4 | W W U L L L W L L W L W L | 1986 1987 1988 | Did Not O Did Not O Patrick D (PIT won Apr. 5 Apr. 6 Apr. 8 Apr. 9 Patrick D Apr. 17 Apr. 19 Apr. 21 Apr. 23 Apr. 25 Apr. 27 Apr. 29 | Lualify For Playoffs NY Rangers NY Rangers NY Rangers Pittsburgh Pittsburgh Pittsburgh Pittsburgh Philadelphia Pittsburgh Philadelphia Pittsburgh | s s s s vs. N 1 4 5 4 4 1 7 2 4 | at Pittsburgh at Pittsburgh at NY Rangers at NY Rangers elphia (PHI won ser at Pittsburgh at Pittsburgh at Philadelphia at Philadelphia at Pittsburgh at Philadelphia | 7 3 3 3 ies, 4-3) 4 2 3 (OT) 4 10 6 | W W W L W L |

| 1991 | | vision Semifinals series, 4-3) | s vs. N | New Jersey | | | 1993 | | ivision Semifinals series, 4-1) | vs. N | New Jersey | | |
|------|-------------|-----------------------------------|-----------|---|--------|-----|------|-----------|-------------------------------------|---------|----------------------------|---------|-----|
| | Apr. 3 | New Jersey | 3 | at Pittsburgh | 1 | L | | Apr. 18 | New Jersey | 3 | at Pittsburgh | 6 | W |
| | Apr. 5 | New Jersey | 4 | at Pittsburgh | 5 (OT) | W | | Apr. 20 | New Jersey | 0 | at Pittsburgh | 7 | W |
| | | , | | | | | | | , | | | | |
| | Apr. 7 | Pittsburgh | 4 | at New Jersey | 3 | W | | Apr. 22 | Pittsburgh | 4 | at New Jersey | 3 | W |
| | Apr. 9 | Pittsburgh | 1 | at New Jersey | 4 | L | | Apr. 25 | Pittsburgh | 1 | at New Jersey | 4 | L |
| | Apr. 11 | New Jersey | 4 | at Pittsburgh | 2 | L | | Apr. 26 | New Jersey | 3 | at Pittsburgh | 5 | W |
| | Apr. 13 | Pittsburgh | 4 | at New Jersey | 3 | W | | | | | | | |
| | Apr. 15 | New Jersey | 0 | at Pittsburgh | 4 | W | | Patrick D | ivision Final vs. N | Y lels | anders | | |
| | Apr. 15 | INEW Jersey | U | at Fittsburgii | 4 | VV | | | series, 4-3) | 1 1310 | illucis | | |
| | Date als Di | vision Final vo M | /b: | | | | | - | , - | 7 | at Dittalaala | 0 | |
| | | vision Final vs. V | vasnii | ngton | | | | May 2 | NY Islanders | 3 | at Pittsburgh | 2 | L |
| | | series, 4-1) | | | | | | May 4 | NY Islanders | 0 | at Pittsburgh | 3 | W |
| | Apr. 17 | Washington | 4 | at Pittsburgh | 2 | L | | May 6 | Pittsburgh | 3 | at NY Islanders | 1 | W |
| | Apr. 19 | Washington | 6 | at Pittsburgh | 7 (OT) | | | May 8 | Pittsburgh | 5 | at NY Islanders | 6 | L |
| | Apr. 21 | Pittsburgh | 3 | at Washington | 1 | W | | May 10 | NY Islanders | 3 | at Pittsburgh | 6 | W |
| | | | | • | | | | , | | | • | | |
| | Apr. 23 | Pittsburgh | 3 | at Washington | 1 | W | | May 12 | Pittsburgh | 5 | at NY Islanders | 7 | L |
| | Apr. 25 | Washington | 1 | at Pittsburgh | 4 | W | | May 14 | NY Islanders | 4 | at Pittsburgh | 3 (OT) | L |
| | | Wales Conferenc series, 4-2) | e Fin | al vs. Boston | | | 1994 | | conference Quarto n series, 4-2) | erfina | als vs. Washington | | |
| | May 1 | Pittsburgh | 3 | at Boston | 6 | L | | Apr. 17 | Washington | 5 | at Pittsburgh | 3 | L |
| | May 3 | Pittsburgh | 4 | at Boston | 5 (OT) | Ĺ | | Apr. 19 | Washington | 1 | at Pittsburgh | 2 | W |
| | , | | | | | | | | | | | | |
| | May 5 | Boston | 1 | at Pittsburgh | 4 | W | | Apr. 21 | Pittsburgh | 0 | at Washington | 2 | L |
| | May 7 | Boston | 1 | at Pittsburgh | 4 | W | | Apr. 23 | Pittsburgh | 1 | at Washington | 4 | L |
| | May 9 | Pittsburgh | 7 | at Boston | 2 | W | | Apr. 25 | Washington | 2 | at Pittsburgh | 3 | W |
| | May 11 | Boston | 3 | at Pittsburgh | 5 | W | | Apr. 27 | Pittsburgh | 3 | at Washington | 6 | L |
| | , | | - | 211111111111111111111111111111111111111 | - | | | | | - | 211121912 | - | _ |
| | | up Final vs. Minn series, 4-2) | esota | 1 | | | 1995 | | conference Quarte series, 4-3) | erfina | als vs. Washington | | |
| | May 15 | Minnesota | 5 | at Pittsburgh | 4 | L | | May 6 | Washington | 5 | at Pittsburgh | 4 | L |
| | May 17 | Minnesota | 1 | at Pittsburgh | 4 | W | | May 8 | Washington | 3 | at Pittsburgh | 5 | W |
| | May 19 | Pittsburgh | ì | at Minnesota | 3 | Ľ | | May 10 | Pittsburgh | 2 | at Washington | 6 | Ĺ |
| | | • | | | | | | | | | • | | |
| | May 21 | Pittsburgh | 5 | at Minnesota | 3 | W | | May 12 | Pittsburgh | 2 | at Washington | 6 | L |
| | May 23 | Minnesota | 4 | at Pittsburgh | 6 | W | | May 14 | Washington | 5 | at Pittsburgh | 6 (OT) | W |
| | May 25 | Pittsburgh | 8 | at Minnesota | 0 | W | | May 16 | Pittsburgh | 7 | at Washington | 1 | W |
| | | | | | | | | May 18 | Washington | 0 | at Pittsburgh | 3 | W |
| 1992 | Patrick Di | vision Semifinals | s vs. V | V ashington | | | | , | · · | | Ü | | |
| | | series, 4-3) | | · | | | | Eastern C | onference Semifi | inals | vs. New Jersey | | |
| | Apr. 19 | Pittsburgh | 1 | at Washington | 3 | L | | | series, 4-1) | | | | |
| | | • | | • | | | | | | 0 | at Dittaburah | 7 | ۱۸/ |
| | Apr. 21 | Pittsburgh | 2 | at Washington | 6 | L | | May 20 | New Jersey | 2 | at Pittsburgh | 3 | W |
| | Apr. 23 | Washington | 4 | at Pittsburgh | 6 | W | | May 22 | New Jersey | 4 | at Pittsburgh | 2 | L |
| | Apr. 25 | Washington | 7 | at Pittsburgh | 2 | L | | May 24 | Pittsburgh | 1 | at New Jersey | 5 | L |
| | Apr. 27 | Pittsburgh | 5 | at Washington | 2 | W | | May 26 | Pittsburgh | 1 | at New Jersey | 2 (OT) | L |
| | Apr. 29 | Washington | 4 | at Pittsburgh | 6 | W | | May 28 | New Jersey | 4 | at Pittsburgh [*] | 1 | L |
| | May 1 | Pittsburgh | 3 | at Washington | 1 | W | | 110/ 20 | 11011 001007 | • | attittobalgii | - | _ |
| | 110/1 | rittsburgii | J | at washington | 1 | ** | 1996 | Factorn (| onforence Augrte | orfine | als vs. Washington | | |
| | Patrick Di | vision Final vs. N | IV Par | naere | | | 1770 | | series, 4-2) | J111110 | iis vs. vvasiiiigtoii | | |
| | | | i i itai | igois | | | | | | , | ot Dittohurah | | |
| | | series, 4-2) | | 1.107.5 | • | 147 | | Apr. 17 | Washington | 6 | at Pittsburgh | 4 | L |
| | May 3 | Pittsburgh | 4 | at NY Rangers | 2 | W | | Apr. 19 | Washington | 5 | at Pittsburgh | 3 | L |
| | May 5 | Pittsburgh | 2 | at NY Rangers | 4 | L | | Apr. 22 | Pittsburgh | 4 | at Washington | 1 | W |
| | May 7 | NY Rangers | 6 | at Pittsburgh | 5 (OT) | L | | Apr. 24 | Pittsburgh | 3 | at Washington | 2 [40T] | l W |
| | May 9 | NY Rangers | 4 | at Pittsburgh | 5 (OT) | W | | Apr. 26 | Washington | 1 | at Pittsburgh | 4 | W |
| | May 11 | Pittsburgh | 3 | at NY Rangers | 2 | W | | Apr. 28 | Pittsburgh | 3 | at Washington | 2 | W |
| | , | • | 1 | | 5 | W | | Αμι. 20 | rittsburgii | 3 | at washington | Z | VV |
| | May 13 | NY Rangers Wales Conference | | at Pittsburgh | 5 | VV | | | onference Semifi series. 4-1) | inals | vs. NY Rangers | | |
| | | series, 4-0) | , o i iii | u. vo. 2001011 | | | | May 3 | NY Rangers | 3 | at Pittsburgh | 4 | W |
| | | • | - | 1.50.1 | ((OT) | 147 | | , | • | | • | | |
| | May 17 | Boston | 3 | at Pittsburgh | 4 (OT) | | | May 5 | NY Rangers | 6 | at Pittsburgh | 3 | L |
| | May 19 | Boston | 2 | at Pittsburgh | 5 | W | | May 7 | Pittsburgh | 3 | at NY Rangers | 2 | W |
| | May 21 | Pittsburgh | 5 | at Boston | 1 | W | | May 9 | Pittsburgh | 4 | at NY Rangers | 1 | W |
| | May 23 | Pittsburgh | 5 | at Boston | 1 | W | | May 11 | NY Rangers | 3 | at Pittsburgh | 7 | W |
| | -, | | - | - 2 | - | | | -, | | - | | | - |
| | Stanley Co | up Final vs. Chica | ago | | | | | Eastern (| onference Final v | s. Fla | orida | | |
| | | series, 4-0) | | | | | | | series, 4-3) | | | | |
| | | | , | at Dittaburah | E | ۱۸/ | | | | E | ot Dittoburah | 1 | |
| | May 26 | Chicago | 4 | at Pittsburgh | 5 | W | | May 18 | Florida | 5 | at Pittsburgh | 1 | L |
| | May 28 | Chicago | 1 | at Pittsburgh | 3 | W | | May 20 | Florida | 2 | at Pittsburgh | 3 | W |
| | May 30 | Pittsburgh | 1 | at Chicago | 0 | W | | May 24 | Pittsburgh | 2 | at Florida | 5 | L |
| | June 1 | Pittsburgh | 6 | at Chicago | 5 | W | 1 | May 26 | Pittsburgh | 2 | at Florida | 1 | W |
| | | - | | | | | | | - | | | | |

| | May 28 | Florida | 0 | at Pittsburgh | 3 | W | | Eastern C | onference Semif | inals | vs. Buffalo | | |
|------|--------------------|---------------------------------|--------|--------------------------------|-------------|----------|------|--------------------|--------------------------------------|---------|--------------------------------|--------------|--------|
| | May 30 | Pittsburgh | 3 | at Florida | 4 | L | | | series, 4-3) | | | | |
| | June 1 | Florida | 3 | at Pittsburgh | 1 | L | | Apr. 26 | Pittsburgh | 3 | at Buffalo | 0 | W |
| | | | | | | | | Apr. 28 | Pittsburgh | 3 | at Buffalo | 1 | W |
| 1997 | | | erfina | als vs. Philadelphia | | | | Apr. 30 | Buffalo | 4 | at Pittsburgh | 1 | L |
| | | series, 4-1) | | | | | | May 2 | Buffalo | 5 | at Pittsburgh | 2 | L |
| | Apr. 17 | Pittsburgh | 1 | at Philadelphia | 5 | L | | May 5 | Pittsburgh | 2 | at Buffalo | | L |
| | Apr. 19 | Pittsburgh | 2 | at Philadelphia | 3 | L | | May 8 | Buffalo | 2 | at Pittsburgh | 3 (OT) | |
| | Apr. 21 | Philadelphia | 5 | at Pittsburgh | 3 | L | | May 10 | Pittsburgh | 3 | at Buffalo | 2 (OT) | W |
| | Apr. 23 | Philadelphia | 1 | at Pittsburgh | 4 | W | | | | | | | |
| | Apr. 26 | Pittsburgh | 3 | at Philadelphia | 6 | L | | | conference Final v n series, 4-1) | /s. Ne | w Jersey | | |
| 1998 | | onference Quart series, 4-2) | erfina | als vs. Montreal | | | | May 12 May 15 | Pittsburgh Pittsburgh | 1 4 | at New Jersey at New Jersey | 3 2 | L W |
| | Apr. 23 | Montreal | 3 | at Pittsburgh | 2 (OT) | 1 | | May 17 | New Jersey | 3 | at Pittsburgh | 0 | L |
| | Apr. 25 Apr. 25 | Montreal | 1 | at Pittsburgh | 4 | W | | May 19 | New Jersey | 5 | at Pittsburgh | 0 | Ĺ |
| | Apr. 27 | Pittsburgh | 1 | at Montreal | 3 | L | | May 22 | Pittsburgh | 2 | at New Jersey | 4 | Ĺ |
| | Apr. 29 | Pittsburgh | 6 | at Montreal | 3 | W | | 110/ 22 | rittoburgii | 2 | at New Ocise) | 7 | _ |
| | May 1 | Montreal | 5 | at Pittsburgh | 2 | L | 2002 | Did Not O | ualify For Playoff | c | | | |
| | May 3 | Pittsburgh | 0 | at Montreal | 3 | Ĺ | 2002 | Dia Not G | daniy roi riayon | 3 | | | |
| | | · · | | | Ü | _ | 2003 | Did Not Q | ualify For Playoff | s | | | |
| 1999 | | onference Quart series, 4-3) | erfina | als vs. New Jersey | | | 2004 | Did Not Q | ualify For Playoff | s | | | |
| | Apr. 22 | Pittsburgh | 1 | at New Jersey | 3 | L | | | | | | | |
| | Apr. 24 | Pittsburgh | 4 | at New Jersey | 1 | W | 2005 | No Seaso | n | | | | |
| | Apr. 25 | New Jersey | 2 | at Pittsburgh | 4 | W | | | | | | | |
| | Apr. 27 | New Jersey | 4 | at Pittsburgh | 2 | L | 2006 | Did Not Q | ualify For Playoff | S | | | |
| | Apr. 30 | Pittsburgh | 3 | at New Jersey | 4 | L | | | | | | | |
| | May 2 | New Jersey | 2 | at Pittsburgh | 3 (OT) | | 2007 | | onference Quart | erfina | ıls vs. Ottawa | | |
| | May 4 | Pittsburgh | 4 | at New Jersey | 2 | W | | | series, 4-1) | _ | | | |
| | | | | | | | | Apr. 11 | Pittsburgh | 3 | at Ottawa | 6 | L |
| | | onference Semif | ınals | vs. Toronto | | | | Apr. 14 | Pittsburgh | 4 | at Ottawa | 3 | W |
| | | series, 4-2) | • | | • | | | Apr. 15 | Ottawa | 4 | at Pittsburgh | 2 | L |
| | May 7 | Pittsburgh | 2 | at Toronto | 0 | W | | Apr. 17 | Ottawa | 2 | at Pittsburgh | 1 | L |
| | May 9 | Pittsburgh | 2 | at Toronto | 4 | L | | Apr. 19 | Pittsburgh | 0 | at Ottawa | 3 | L |
| | May 11 | Toronto | 3 | at Pittsburgh | 4 0 (OT) | W | 0000 | F | | | 011 | | |
| | May 13 | Toronto | 3 | at Pittsburgh | 2 (OT) | | 2008 | | Conference Quart | ertina | iis vs. Uttawa | | |
| | May 15 | Pittsburgh | 1 | at Toronto | 4 7 (OT) | L | | | series, 4-0) | 0 | . I. D'H. I | , | 147 |
| | May 17 | Toronto | 4 | at Pittsburgh | 3 (OT) | L | | Apr. 9 | Ottawa | 0 | at Pittsburgh | 4 | W |
| 2000 | Fastara C | anfavanaa Owart | - ufi | la va Maahinatan | | | | Apr. 11 | Ottawa | 3 | at Pittsburgh | 5 | W |
| 2000 | | | errina | ıls vs. Washington | | | | Apr. 14 | Pittsburgh | 4 | at Ottawa | 1 | W |
| | (PIT won s | | 7 | -+ \\/ h :+ | 0 | \A/ | | Apr. 16 | Pittsburgh | 3 | at Ottawa | 1 | W |
| | Apr. 13 | Pittsburgh | 7 | at Washington | 0 | W | | F4 0 | | | NV Dammana | | |
| | Apr. 15 | Washington | 1 | at Pittsburgh at Pittsburgh | 2 (OT) | W | | | conference Semif series, 4-1) | mais | vs. NT Kangers | | |
| | Apr. 17 | Washington Pittsburgh | 3 | | 4 | | | Apr. 25 | | , | ot Dittoburgh | _ | ۱۸/ |
| | Apr. 19 | • | 2 | at Washington at Washington | 3 1 | L W | | | NY Rangers | 4 | at Pittsburgh | 5 | W |
| | Apr. 21 | Pittsburgh | 2 | at washington | 1 | VV | | Apr. 27 Apr. 29 | NY Rangers | 0 | at Pittsburgh at NY Rangers | 2 | W W |
| | Footorn C | onference Semif | inala | ve Philadelphia | | | | May 1 | Pittsburgh Pittsburgh | 5 0 | at NY Rangers | 3 3 | L |
| | | series, 4-2) | IIIais | vs. Filliaucipilia | | | | May 4 | NY Rangers | 2 | at Pittsburgh | 3 (OT) | |
| | Apr. 27 | Pittsburgh | 2 | at Philadelphia | 0 | W | | riaj 4 | NT Rangers | 2 | at i ittsburgii | 3 (01) | vv |
| | Apr. 27 Apr. 29 | Pittsburgh | 4 | at Philadelphia | 1 | W | | Eactorn C | onference Final v | ıc Dh | iladalnhia | | |
| | May 2 | Philadelphia | 4 | at Pittsburgh | 3 (OT) | | | | series. 4-1) | /S. FII | ilauciþilla | | |
| | May 4 | Philadelphia | 2 | at Pittsburgh | 1 (50T) | | | May 9 | Philadelphia | 2 | at Pittsburgh | 4 | W |
| | May 7 | Pittsburgh | 3 | at Philadelphia | 6 | L | | May 11 | Philadelphia | 2 | at Pittsburgh | 4 | W |
| | May 9 | Philadelphia | 2 | at Pittsburgh | 1 | L | | May 13 | Pittsburgh | 4 | at Philadelphia | 1 | W |
| | i'iay 7 | Filliauciþilla | 2 | at Fittsburgii | 1 | _ | | May 15 | Pittsburgh | 2 | at Philadelphia | 4 | L |
| 2001 | Eastern C | onference Quart | erfina | als vs. Washington | | | | May 18 | Philadelphia | 0 | at Pittsburgh | 6 | W |
| | (PIT won s | eries, 4-2) | | - | | | | | · | | J | | |
| | Apr. 12 | Pittsburgh | 0 | at Washington | 1 | L \\/ | | | up Final vs. Detro | IIL | | | |
| | Apr. 14 | Pittsburgh | 2 | at Washington | 1 | W | | | series, 4-2) | 0 | ot Dotroit | , | ı |
| | Apr. 16 | Washington | 0 | at Pittsburgh | 3 7 (OT) | W | | May 24 | Pittsburgh | 0 | at Detroit | 4 | L |
| | Apr. 18 | Washington | 4 | at Pittsburgh | 3 (OT) | | | May 26 | Pittsburgh | 0 | at Detroit | 3 | L |
| | Apr. 21 | Pittsburgh | 2 | at Washington | 1 | W | | May 28 | Detroit | 2 | at Pittsburgh | 3 | W |
| | Apr. 23 | Washington | 3 | at Pittsburgh | 4 (OT) | VV | | May 31 | Detroit | 2 | at Pittsburgh | 1 7 (70T) | L |
| | | | | | | | | June 2 | Pittsburgh | 4 | at Detroit | 3 (30T) | |
| | | | | | | | I | June 4 | Detroit | 3 | at Pittsburgh | 2 | L |

| 2009 | Eastern Co (PIT won se | | erfina | s vs. Philadelphia | | | 2012 | | onference Quarto series, 4-2) | erfina | ls vs. Philadelphia | | |
|------|----------------------------|----------------------------------|----------|----------------------------|-------------------|-----|------|-----------|---|--------|---------------------|---------|---|
| | Apr. 15 | Philadelphia | 1 | at Pittsburgh | 4 | W | | Apr. 11 | Philadelphia | 4 | at Pittsburgh | 3 (OT) | L |
| | Apr. 17 | Philadelphia | 2 | at Pittsburgh | 3 (OT) | W | | Apr. 13 | Philadelphia | 8 | at Pittsburgh | 5 | L |
| | Apr. 17 Apr. 19 | | 3 | at Philadelphia | | L | | | | 4 | at Philadelphia | | |
| | | Pittsburgh | | | 6 | | | Apr. 15 | Pittsburgh | | | 8 | L |
| | Apr. 21 | Pittsburgh | 3 | at Philadelphia | 1 | W | | Apr. 18 | Pittsburgh | 10 | at Philadelphia | 3 | W |
| | Apr. 23 | Philadelphia | 3 | at Pittsburgh | 0 | L | | Apr. 20 | Philadelphia | 2 | at Pittsburgh | 3 | W |
| | Apr. 25 | Pittsburgh | 5 | at Philadelphia | 3 | W | | Apr. 22 | Pittsburgh | 1 | at Philadelphia | 5 | L |
| | Eastern Co (PIT won se | nference Semifi eries. 4-3) | inals v | rs. Washington | | | 2013 | | conference Quarto series, 4-2) | erfina | ls vs. NY Islanders | | |
| | May 2 | Pittsburgh | 2 | at Washington | 3 | L | | May 1 | NY Islanders | 0 | at Pittsburgh | 5 | W |
| | May 4 | Pittsburgh | 3 | at Washington | 4 | Ĺ | | May 3 | NY Islanders | 4 | at Pittsburgh | 3 | Ĺ |
| | | • | | at Pittsburgh | 3 (OT) | | | | Pittsburgh | 5 | at NY Islanders | | W |
| | May 6 | Washington | 2 | • | | | | May 5 | • | | | | |
| | May 8 | Washington | 3 | at Pittsburgh | 5 | W | | May 7 | Pittsburgh | 4 | at NY Islanders | 6 | L |
| | May 9 | Pittsburgh | 4 | at Washington | 3 (OT) | | | May 9 | NY Islanders | 0 | at Pittsburgh | 4 | W |
| | May 11 | Washington | 5 | at Pittsburgh | 4 (OT) | | | May 11 | Pittsburgh | 4 | at NY Islanders | 3 (OT) | W |
| | May 13 | Pittsburgh | 6 | at Washington | 2 | W | | Footown C | anforman Comific | | o Ottowo | | |
| | Eastern Co (PIT won se | nference Final v | /s. Cai | rolina | | | | | onference Semifii series, 4-1) Ottawa | iais v | at Pittsburgh | 4 | W |
| | | | 0 | at Dittaburah | 7 | 14/ | | | | | • | | W |
| | May 18 | Carolina | 2 | at Pittsburgh | 3 | W | | May 17 | Ottawa | 3 | at Pittsburgh | 4 | |
| | May 21 | Carolina | 4 | at Pittsburgh | 7 | W | | May 19 | Pittsburgh | 1 | at Ottawa | 2 (20T) | |
| | May 23 | Pittsburgh | 6 | at Carolina | 2 | W | | May 22 | Pittsburgh | 7 | at Ottawa | 3 | W |
| | May 26 | Pittsburgh | 4 | at Carolina | 1 | W | | May 24 | Ottawa | 2 | at Pittsburgh | 6 | W |
| | Stanley Cup (PIT won se | p Final vs. Detro eries, 4-3) | it | | | | | | conference Final v series, 4-0) | s. Bo | ston | | |
| | May 30 | Pittsburgh | 1 | at Detroit | 3 | L | | June 1 | Boston | 3 | at Pittsburgh | 0 | L |
| | May 31 | Pittsburgh | 1 | at Detroit | 3 | L | | June 3 | Boston | 6 | at Pittsburgh | 1 | L |
| | June 2 | Detroit | 2 | at Pittsburgh | 4 | W | | June 5 | Pittsburgh | 1 | at Boston | 2 (20T) | |
| | June 4 | Detroit | 2 | at Pittsburgh | 4 | W | | June 7 | Pittsburgh | 0 | at Boston | 1 | L |
| | June 6 | Pittsburgh | 0 | at Detroit | 5 | L | | Julie / | rittsburgii | U | at Doston | 1 | _ |
| | | • | | | | | 201/ | Factors C | anfavance First D | | va Calumbua | | |
| | June 9 | Detroit | 1 | at Pittsburgh | 2 | W | 2014 | | conference First R | ounu | vs. Columbus | | |
| | June 12 | Pittsburgh | 2 | at Detroit | 1 | W | | Apr. 16 | series, 4-2) Columbus | 3 | at Pittsburgh | 4 | W |
| 2010 | Eastern Co | nference Quarte | arfina | e ve Ottowo | | | | Apr. 19 | Columbus | 4 | at Pittsburgh | 3 (20T) | |
| 2010 | | | 51 IIIIa | is vs. Ottawa | | | | | | 4 | at Columbus | 3 (201) | |
| | (PIT won se | | _ | at Dittalaurala | , | | | Apr. 21 | Pittsburgh | | | | W |
| | Apr. 14 | Ottawa | 5 | at Pittsburgh | 4 | L | | Apr. 23 | Pittsburgh | 3 | at Columbus | 4 (OT) | |
| | Apr. 16 | Ottawa | 1 | at Pittsburgh | 2 | W | | Apr. 26 | Columbus | 1 | at Pittsburgh | 3 | W |
| | Apr. 18 | Pittsburgh | 4 | at Ottawa | 2 | W | | Apr. 28 | Pittsburgh | 4 | at Columbus | 3 | W |
| | Apr. 20 | Pittsburgh | 7 | at Ottawa | 4 | W | | | | | | | |
| | Apr. 22 Apr. 24 | Ottawa Pittsburgh | 4 4 | at Pittsburgh at Ottawa | 3 (30T) 3 (0T) | | | | onference Secon series, 4-3) | d Rou | ınd vs. NY Rangers | | |
| | 7.рг. 2-т | rittobargii | 7 | at Ottawa | 0 (01) | ** | | | NY Rangers | 7 | at Pittsburgh | 2 (OT) | 1 |
| | Footorn Co | nference Semifi | inalas | o Montroal | | | | May 4 | NY Rangers | 0 | at Pittsburgh | 3 | W |
| | | | ilidiə v | S. Mullical | | | | , | • | | | | |
| | (MTL won s | | 7 | at Dittalament | , | 147 | | May 5 | Pittsburgh | 2 | at NY Rangers | 0 | W |
| | Apr. 30 | Montreal | 3 | at Pittsburgh | 6 | W | | May 7 | Pittsburgh | 4 | at NY Rangers | 2 | W |
| | May 2 | Montreal | 3 | at Pittsburgh | 1 | L | | May 9 | NY Rangers | 5 | at Pittsburgh | 1 | L |
| | May 4 | Pittsburgh | 2 | at Montreal | 0 | W | | May 11 | Pittsburgh | 1 | at NY Rangers | 3 | L |
| | May 6 | Pittsburgh | 2 | at Montreal | 3 | L | | May 13 | NY Rangers | 2 | at Pittsburgh | 1 | L |
| | May 8 | Montreal | 1 | at Pittsburgh | 2 | W | | | | | | | |
| | May 10 | Pittsburgh | 3 | at Montreal | 4 | L | 2015 | Eastern C | onference First R | ound | vs. NY Rangers | | |
| | May 12 | Montreal | 5 | at Pittsburgh | 2 | L | | | series, 4-1) | | • • | | |
| | | | | | | | | Apr. 16 | Pittsburgh | 1 | at NY Rangers | 2 | L |
| 2011 | Eastern Co | nference Quarte | erfina | s vs. Tampa Bay | | | | Apr. 18 | Pittsburgh | 4 | at NY Rangers | 3 | W |
| | (TBL won s | | | | | | | Apr. 20 | NY Rangers | 2 | at Pittsburgh | 1 | L |
| | Apr. 13 | Tampa Bay | 0 | at Pittsburgh | 3 | W | | Apr. 22 | NY Rangers | 2 | at Pittsburgh | 1 (OT) | Ĺ |
| | Apr. 15 Apr. 15 | Tampa Bay | 5 | at Pittsburgh | 1 | L | | Apr. 24 | Pittsburgh | 1 | at NY Rangers | 2 (OT) | |
| | | | | | 2 | W | | Apr. 24 | rittanuigii | 1 | at IVI I/ally615 | (۱۱) ک | L |
| | Apr. 18 | Pittsburgh | 3 | at Tampa Bay | | | 0077 | Faata 0 | anfavance Fluct D | ا مربع | ue NV Denners | | |
| | Apr. 20 | Pittsburgh | 3 | at Tampa Bay | 2 (20T) | | 2016 | | onference First R | ound | vs. NT Kangers | | |
| | Apr. 23 | Tampa Bay | 8 | at Pittsburgh | 2 | L | | - | series, 4-1) | _ | 1.00 | _ | |
| | Apr. 25 | Pittsburgh | 2 | at Tampa Bay | 4 | L | | Apr. 13 | NY Rangers | 2 | at Pittsburgh | 5 | W |
| | Apr. 27 | Tampa Bay | 1 | at Pittsburgh | 0 | L | | Apr. 16 | NY Rangers | 4 | at Pittsburgh | 2 | L |
| | | | | | | | | Apr. 19 | Pittsburgh | 3 | at NY Rangers | 1 | W |
| | | | | | | | | Apr. 21 | Pittsburgh | 5 | at NY Rangers | 0 | W |
| | | | | | | | | Apr. 23 | NY Rangers | 3 | at Pittsburgh | 6 | W |
| | | | | | | | 1 | | - | | - | | |

| | Eastern Cor | nference Second | Rou | nd vs. Washington | | |
|------|----------------------------|----------------------------------|-----------|-------------------|-------------|----------|
| | (PIT won se | | | 3 | | |
| | Apr. 28 | Pittsburgh | 3 | at Washington | 4 (OT) | L |
| | Apr. 30 | Pittsburgh | 2 | at Washington | 1 | W |
| | May 2 | Washington | 2 | at Pittsburgh | 3 | W |
| | May 4 | Washington | 2 | at Pittsburgh | 3 (OT) | W |
| | May 7 | Pittsburgh | 1 | at Washington | 3 | L |
| | May 10 | Washington | 3 | at Pittsburgh | 4 (OT) | W |
| | May 10 | wasnington | J | at Fittsburgii | 4 (01) | VV |
| | | nference Final vs | . Tan | npa Bay | | |
| | (PIT won se | ries, 4-3) | | | | |
| | May 13 | Tampa Bay | 3 | at Pittsburgh | 1 | L |
| | May 16 | Tampa Bay | 2 | at Pittsburgh | 3 (OT) | W |
| | May 18 | Pittsburgh | 4 | at Tampa Bay | 2 | W |
| | May 20 | Pittsburgh | 3 | at Tampa Bay | 4 | L |
| | May 22 | Tampa Bay | 4 | at Pittsburgh | 3 (OT) | L |
| | May 24 | Pittsburgh | 5 | at Tampa Bay | 2 | W |
| | May 26 | Tampa Bay | 1 | at Pittsburgh | 2 | W |
| | | Final vs. San Jo | se | | | |
| | (PIT won se | | _ | at Dittalance | 7 | 147 |
| | May 30 | San Jose | 2 | at Pittsburgh | 3 | W |
| | June 1 | San Jose | 1 | at Pittsburgh | 2 (OT) | W |
| | June 4 | Pittsburgh | 2 | at San Jose | 3 (OT) | L |
| | June 6 | Pittsburgh | 3 | at San Jose | 1 | W |
| | June 9 | San Jose | 4 | at Pittsburgh | 2 | L |
| | June 12 | Pittsburgh | 3 | at San Jose | 1 | W |
| 2017 | Eastern Cor | nference First Ro | und | vs. Columbus | | |
| | (PIT won se | | , a i i a | voi ooiaiiibao | | |
| | Apr. 12 | Columbus | 1 | at Pittsburgh | 3 | W |
| | Apr. 14 | Columbus | ì | at Pittsburgh | 4 | W |
| | Apr. 16 | Pittsburgh | 5 | at Columbus | 4 (OT) | W |
| | Apr. 18 | Pittsburgh | 4 | at Columbus | 5 | Ĺ |
| | Apr. 20 | Columbus | 2 | at Pittsburgh | 5 | W |
| | | | _ | | | |
| | (PIT won se | | Rou | nd vs. Washington | | |
| | Apr. 27 | | 3 | ot Woohington | 2 | W |
| | | Pittsburgh | | at Washington | 2 | |
| | Apr. 29 | Pittsburgh | 6 | at Washington | 2 2 (OT) | W |
| | May 1 | Washington Washington | 3 2 | at Pittsburgh | 3 | L W |
| | May 3 | • | | at Pittsburgh | | |
| | May 6 | Pittsburgh | 2 | at Washington | 4 | L |
| | May 8 | Washington | 5 | at Pittsburgh | 2 | L \A/ |
| | May 10 | Pittsburgh | 2 | at Washington | U | W |
| | Eastern Cor (PIT won se | nference Final vs eries, 4-3) | . Ott | awa | | |
| | May 13 | Ottawa | 2 | at Pittsburgh | 1 (OT) | L |
| | May 15 | Ottawa | 0 | at Pittsburgh | 1 | W |
| | May 17 | Pittsburgh | 1 | at Ottawa | 5 | L |
| | May 19 | Pittsburgh | 3 | at Ottawa | 2 | W |
| | May 21 | Ottawa | 0 | at Pittsburgh | 7 | W |
| | May 23 | Pittsburgh | 1 | at Ottawa | 2 | L |
| | May 25 | Ottawa | 2 | at Pittsburgh | 3 (20T) | W |
| | Stanley Cup | Final vs. Nashv | ille | | | |
| | (PIT won se | ries, 4-2) | | | | |
| | May 29 | Nashville | 3 | Pittsburgh | 5 | W |
| | May 31 | Nashville | 1 | Pittsburgh | 4 | W |
| | June 3 | Pittsburgh | 1 | Nashville | 5 | L |
| | June 5 | Pittsburgh | 1 | Nashville | 4 | L |
| | June 8 | Nashville | 0 | Pittsburgh | 6 | W |
| | June 11 | Pittsburgh | 2 | Nashville | 0 | W |

| 2018 | | onference First R series. 4-2) | ound | vs. Philadelphia | | |
|------|------------|-----------------------------------|--------|--------------------|----------|----|
| | • | , | 0 | at Dittaburah | 7 | W |
| | Apr. 11 | Philadelphia Philadelphia | 0 | at Pittsburgh | | |
| | Apr. 13 | Philadelphia | 5 | at Pittsburgh | 1 | L |
| | Apr. 15 | Pittsburgh | 5 | at Philadelphia | 1 | W |
| | Apr. 18 | Pittsburgh | 5 | | 0 | W |
| | Apr. 20 | Philadelphia | 4 | at Pittsburgh | 2 | L |
| | Apr. 22 | Pittsburgh | 8 | at Philadelphia | 5 | W |
| | Eastern C | onference Secon | d Rou | ınd vs. Washingtor | 1 | |
| | (WSH wor | n series, 4-2) | | | | |
| | Apr. 26 | Pittsburgh | 3 | at Washington | 2 | W |
| | Apr. 29 | Pittsburgh | 1 | at Washington | 4 | L |
| | May 1 | Washington | 4 | at Pittsburgh | 3 | L |
| | May 3 | Washington | 1 | at Pittsburgh | 3 | W |
| | May 5 | Pittsburgh | 3 | at Washington | 6 | L |
| | May 7 | Washington | 2 | at Pittsburgh | 1 (OT) | L |
| 2019 | Fastern C | onference First R | ound | vs. NY Islanders | | |
| | | series, 4-0) | Julia | TOTAL TOTAL GOT | | |
| | Apr. 10 | Pittsburgh | 3 | at NY Islanders | 4 (OT) | L |
| | Apr. 12 | Pittsburgh | 1 | at NY Islanders | 3 | Ĺ |
| | Apr. 14 | NY Islanders | 4 | | ĺ | Ĺ |
| | Apr. 16 | NY Islanders | 3 | at Pittsburgh | 1 | Ĺ |
| | | | | | | |
| 2020 | | | ying I | Round vs. Montreal | Canadien | IS |
| | - | series, 3-1) | 7 | at Dittaburah | o (OT) | L |
| | Aug. 1 | Montreal | 3 | • | 2 (OT) | _ |
| | Aug. 3 | Montreal | 1 | at Pittsburgh | 3 | W |
| | Aug. 5 | Pittsburgh | 3 | | 4 | L |
| | Aug. 7 | Pittsburgh | 0 | at Montreal | 2 | L |
| | All ZUZU p | olayoff games play | rea in | iurunto, Untario. | | |

PLAYOFF RECORDS

ALL-TIME AGAINST OPPONENTS

| OPPONENT | SERIES | W | L | GP | W | L | GF | GA | LAST | SERIES |
|--------------|--------|----|----|-----|-----|-----|------|------|------|----------------|
| WASHINGTON | 11 | 9 | 2 | 68 | 40 | 28 | 214 | 195 | 2018 | SR - Lost 4-2 |
| NY RANGERS | 7 | 5 | 2 | 37 | 24 | 13 | 122 | 93 | 2016 | FR - Won 4-1 |
| PHILADELPHIA | 7 | 3 | 4 | 41 | 20 | 21 | 143 | 136 | 2018 | FR - Won 4-2 |
| OTTAWA | 5 | 4 | 1 | 27 | 17 | 10 | 89 | 66 | 2017 | CF - Won 4-3 |
| NEW JERSEY | 5 | 3 | 2 | 29 | 14 | 15 | 80 | 86 | 2001 | CF - Lost 4-1 |
| BOSTON | 5 | 2 | 3 | 23 | 10 | 13 | 69 | 74 | 2013 | CF - Lost 4-0 |
| NY ISLANDERS | 5 | 1 | 4 | 29 | 12 | 17 | 89 | 98 | 2019 | FR - Lost 4-0 |
| ST. LOUIS | 3 | 1 | 2 | 13 | 6 | 7 | 40 | 45 | 1981 | PR - Lost 3-2 |
| TORONTO | 3 | 0 | 3 | 12 | 4 | 8 | 27 | 39 | 1999 | CSF - Lost 4-2 |
| BUFFALO | 2 | 2 | 0 | 10 | 6 | 4 | 26 | 26 | 2001 | CSF - Won 4-3 |
| COLUMBUS | 2 | 2 | 0 | 11 | 8 | 3 | 42 | 31 | 2017 | FR - Won 4-1 |
| CHICAGO | 2 | 1 | 1 | 8 | 4 | 4 | 23 | 24 | 1992 | F - Won 4-0 |
| DETROIT | 2 | 1 | 1 | 13 | 6 | 7 | 24 | 34 | 2009 | F - Won 4-3 |
| TAMPA BAY | 2 | 1 | 1 | 14 | 7 | 7 | 35 | 40 | 2016 | CF - Won 4-3 |
| MONTREAL | 3 | 0 | 3 | 17 | 6 | 11 | 41 | 47 | 2020 | QR - Lost 3-1 |
| CAROLINA | 1 | 1 | 0 | 4 | 4 | 0 | 20 | 9 | 2009 | CF - Won 4-0 |
| MINNESOTA | 1 | 1 | 0 | 6 | 4 | 2 | 28 | 16 | 1991 | F - Won 4-2 |
| NASHVILLE | 1 | 1 | 0 | 6 | 4 | 2 | 19 | 13 | 2017 | F - Won 4-2 |
| OAKLAND | 1 | 1 | 0 | 4 | 4 | 0 | 13 | 6 | 1970 | QF - Won 4-0 |
| SAN JOSE | 1 | 1 | 0 | 6 | 4 | 2 | 15 | 12 | 2016 | F - Won 4-2 |
| FLORIDA | 1 | 0 | 1 | 7 | 3 | 4 | 15 | 20 | 1996 | CF - Lost 4-3 |
| TOTAL | 70 | 40 | 30 | 385 | 207 | 178 | 1174 | 1110 | | |

COACHES' PLAYOFF RECORDS

| TOTAL | 70 | 40-30 | 385 | 207-178 |
|-------------------|--------|-------|-------|---------|
| Craig Patrick | 1 | 0-1 | 5 | 1-4 |
| Mike Johnston | 1 | 0-1 | 5 | 1-4 |
| Ken Schinkel | 2 | 0-2 | 6 | 2-4 |
| Johnny Wilson | 3 | 1-2 | 12 | 4-8 |
| Marc Boileau | 2 | 1-1 | 9 | 5-4 |
| Red Kelly | 3 | 1-2 | 14 | 6-8 |
| Herb Brooks | 2 | 1-1 | 11 | 6-5 |
| Gene Ubriaco | 2 | 1-1 | 11 | 7-4 |
| Kevin Constantine | 3 | 1-2 | 19 | 8-11 |
| Ivan Hlinka | 3 | 2-1 | 18 | 9-9 |
| Michel Therrien | 5 | 3-2 | 25 | 15-10 |
| Bob Johnson | 4 | 4-0 | 24 | 16-8 |
| Eddie Johnston | 8 | 3-5 | 46 | 22-24 |
| Scott Bowman | 6 | 5-1 | 33 | 23-10 |
| Mike Sullivan | 12 | 9-3 | 69 | 39-30 |
| Dan Bylsma | 13 | 8-5 | 78 | 43-35 |
| COACHES | SERIES | W-L | GAMES | W-L |

RECORDS BY GAME

| TOTAL | 207-178 | 112-83 | 95-95 |
|------------|---------|--------|-------|
| Game Seven | 10-7 | 4-7 | 6-0 |
| Game Six | 20-18 | 8-7 | 12-11 |
| Game Five | 28-27 | 21-11 | 7-16 |
| Game Four | 33-33 | 11-14 | 22-19 |
| Game Three | 40-29 | 13-14 | 27-15 |
| Game Two | 42-28 | 30-13 | 12-15 |
| Game One | 34-36 | 25-17 | 9-19 |
| | OVERALL | HOME | ROAD |

RECORDS BY SERIES

| SERIES | PLAYED | W-L |
|--|--------|-------|
| Record in Stanley Cup Final | 6 | 5-1 |
| Record in Semifinals/Conference Finals | 10 | 6-4 |
| Record in Quarterfinals/Division Finals/Conference | | |
| Semifinals/Second Round | 21 | 10-11 |
| Record in Preliminary Round/Division Semifinals/ Conference Quarterfinals/First Round | 32 | 19-13 |
| Record in Qualifying Round | 1 | 0-1 |
| Record in Two-Game Series | 1 | 1-0 |
| Record in Three-Game Series | 3 | 1-2 |
| Record in Four-Game Series | 11 | 6-5 |
| Record in Five-Game Series | 17 | 9-8 |
| Record in Six-Game Series | 21 | 13-8 |
| Record in Seven-Game Series | 17 | 10-7 |

MISCELLANEOUS PLAYOFF RECORDS

| Years in the Playoffs | 35 | |
|----------------------------|----|--------------------|
| Most Consecutive Years | 14 | 2007-20 |
| Most Consecutive Wins | 14 | 5/9/92 to 4/22/93* |
| Most Consecutive Home Wins | 9 | 4/9/08 to 5/2/08 |
| | | 5/9/92 to 4/26/93 |
| Most Consecutive Road Wins | 6 | 5/11/92 to 4/22/93 |
| | | |

PLAYOFF RECORDS CONTINUED

ALL-TIME PLAYOFF RECORDS

| | - TIME PLATOFF | KECOKL |
|---------|--------------------------------|------------------|
| G | AMES PLAYED | |
| 1. | SIDNEY CROSBY | 168 |
| 2. | EVGENI MALKIN | 166 |
| 3. | Jaromir Jagr | 140 |
| | KRIS LETANG | 136 |
| 5. | Chris Kunitz | 126 |
| | Marc-Andre Fleury | 115 |
| | Mario Lemieux | 107 |
| | Kevin Stevens | 103 |
| | Tom Barrasso | 101 |
| | Ron Francis | 97 |
| Ρſ | DINTS | |
| | SIDNEY CROSBY | 189 |
| 2. | Mario Lemieux | 172 |
| | EVGENI MALKIN | 169 |
| 4. | Jaromir Jagr | 147 |
| | Kevin Stevens | 106 |
| | Ron Francis | 100 |
| /. Ω | KRIS LETANG Chris Kunitz | 80 76 |
| | Larry Murphy | 70 72 |
| | Phil Kessel | 56 |
| | JAKE GUENTZEL | 46 |
| | Martin Straka | 46 |
| 13. | Sergei Gonchar | 44 |
| G | DALS | |
| 1. | Mario Lemieux | 76 |
| 2. | SIDNEY CROSBY | 68 |
| 3. | Jaromir Jagr | 65 |
| 4. | EVGENI MALKIN Kevin Stevens | 63 |
| | | 46 |
| | Ron Francis | 32 2 5 |
| | JAKE GUENTZEL Chris Kunitz | 25 23 |
| ٥. | Jordan Staal | 23 23 |
| 10 | Patric Hornqvist | 22 |
| | KRIS LETANG | 21 |
| | Phil Kessel | 20 |
| 13. | Martin Straka | 19 |
| | | |

| 1. 2. 3. 4. 5. 6. 7. 8. 9. | SSISTS SIDNEY CROSBY EVGENI MALKIN Mario Lemieux Jaromir Jagr Ron Francis Kevin Stevens KRIS LETANG Larry Murphy Chris Kunitz Sergei Gonchar Phil Kessel | 121 106 96 82 68 60 59 57 53 37 36 |
|--|--|--|
| P | OWER-PLAY GOALS | |
| | Mario Lemieux | 29 |
| | EVGENI MALKIN | 27 |
| | Kevin Stevens | 20 |
| | SIDNEY CROSBY | 19 |
| | Jaromir Jagr | 19 |
| 6. | Chris Kunitz | 11 |
| 7. | Phil Kessel | 10 |
| | Larry Murphy | 10 |
| S | HORTHANDED GOA | LS |
| 1. | Mario Lemieux | 7 |
| 2. | | |
| | Bob Errey | 2 |
| | Jaromir Jagr | 2 2 2 2 |
| | Eddie Olczyk | 2 |
| G | AME-WINNING GOA | 218 |
| | Jaromir Jagr | 14 |
| 2. | | 12 |
| | Mario Lemieux | 11 |
| | SIDNEY CROSBY | 9 |
| | Kevin Stevens | 9 |
| 6. | Ron Francis | 8 |

7. JAKE GUENTZEL

8. Tyler Kennedy

7

WINS 1. Marc-Andre Fleury 62 56 2. Tom Barrasso 3. Matt Murray 29 4. Ken Wregget 13 5. Johan Hedberg **GOALS-AGAINST AVERAGE** 1. Ron Tugnutt 1.77 2. Tomas Vokoun 2.01 3. Les Binkley 2.10 2.18 4. Matt Murray 5. Johan Hedberg 2.30 6. Marc-Andre Fleury 2.65 SHUTOUTS 1. Marc-Andre Fleury 10 2. Matt Murray 6 Tom Barrasso 6 4. Johan Hedberg 2

Ron Tugnutt

PLAYOFF RECORDS CONTINUED

ALL-TIME GOALTENDERS' PLAYOFF RECORDS

| PLAYER | GP | MP | GF | GA | ENG | 80 | SAVES | GAA | W-L |
|----------------------|-----|------|-----|-----|-----|----|-------|------|-------|
| JEAN-SEBASTIEN AUBIN | 1 | 1 | 0 | 0 | 0 | 0 | 0 | 0.00 | 0-0 |
| JOCELYN THIBAULT | 1 | 8 | 2 | 0 | 0 | 0 | 1 | 0.00 | 0-0 |
| MATHIEU GARON | 1 | 24 | 0 | 0 | 0 | 0 | 8 | 0.00 | 0-0 |
| TRISTAN JARRY | 1 | 59 | 0 | 1 | 1 | 0 | 20 | 1.02 | 0-1 |
| WENDELL YOUNG | 1 | 39 | 1 | 1 | 0 | 0 | 10 | 1.54 | 0-0 |
| RON TUGNUTT | 11 | 746 | 29 | 22 | 0 | 2 | 376 | 1.77 | 6-5 |
| TOMAS VOKOUN | 11 | 685 | 31 | 23 | 0 | 1 | 322 | 2.01 | 6-5 |
| LES BINKLEY | 7 | 428 | 18 | 15 | 0 | 0 | 183 | 2.10 | 5-2 |
| MATT MURRAY | 51 | 3083 | 150 | 112 | 9 | 6 | 1300 | 2.18 | 29-21 |
| JOHAN HEDBERG | 18 | 1123 | 38 | 43 | 1 | 2 | 439 | 2.30 | 9-9 |
| MARC-ANDRE FLEURY | 115 | 6874 | 338 | 303 | 7 | 10 | 3002 | 2.65 | 62-51 |
| GARY INNESS | 9 | 540 | 27 | 24 | 3 | 0 | 273 | 2.67 | 5-4 |
| MICHEL PLASSE | 3 | 180 | 3 | 8 | 0 | 1 | 85 | 2.67 | 1-2 |
| KEN WREGGET | 26 | 1597 | 82 | 78 | 5 | 1 | 816 | 2.86 | 13-12 |
| TOM BARRASSO | 101 | 5918 | 334 | 287 | 12 | 6 | 2523 | 2.91 | 56-42 |
| PETER SKUDRA | 1 | 20 | 2 | 1 | 0 | 0 | 10 | 3.00 | 0-0 |
| JEFF ZATKOFF | 2 | 117 | 7 | 6 | 0 | 0 | 59 | 3.08 | 1-1 |
| FRANK PIETRANGELO | 5 | 288 | 19 | 15 | 1 | 1 | 133 | 3.13 | 4-1 |
| AL SMITH | 3 | 180 | 5 | 10 | 0 | 0 | 79 | 3.33 | 1-2 |
| DENIS HERRON | 10 | 601 | 26 | 35 | 3 | 0 | 298 | 3.49 | 3-7 |
| JIM RUTHERFORD | 4 | 240 | 8 | 14 | 0 | 0 | 131 | 3.50 | 0-4 |
| GREG MILLEN | 10 | 625 | 35 | 40 | 1 | 0 | 297 | 3.84 | 4-6 |
| MICHEL DION | 5 | 310 | 13 | 22 | 0 | 0 | 164 | 4.26 | 2-3 |

PLAYER RECORDS

CAREER

| GAMES PLAYED | 168 | SIDNEY CROSBY |
|-----------------------|------|-------------------|
| GOALS | 76 | Mario Lemieux |
| ASSISTS | 121 | SIDNEY CROSBY |
| POINTS | 189 | SIDNEY CROSBY |
| PENALTY MINUTES | 228 | EVGENI MALKIN |
| POWER-PLAY GOALS | 29 | Mario Lemieux |
| GAMES PLAYED, GOALIE | 115 | Marc-Andre Fleury |
| WINS | 62 | Marc-Andre Fleury |
| GOALS-AGAINST AVERAGE | 1.77 | Ron Tugnutt |
| MINUTES PLAYED | 6874 | Marc-Andre Fleury |

PERIOD

| GOALS | 4 | 4/25/89 vs. Philadelphia | Mario Lemieux* |
|-----------|----|---|---|
| ASSISTS | 3 | 5/8/95 vs. Washington 4/19/91 vs. Washington 4/25/89 vs. Philadelphia | Ron Francis Paul Coffey Mario Lemieux |
| POINTS | 4 | 4/23/92 vs. Washington 4/25/89 vs. Philadelphia | Lemieux (2+2)* Lemieux (4+0)* |
| SHOTS | 7 | 4/16/08 at Ottawa 4/11/91 vs. New Jersey | Marian Hossa Larry Murphy |
| PENALTIES | 6 | 4/13/80 at Boston | Kim Clackson |
| PIMS | 26 | 4/13/80 at Boston | Kim Clackson |
| SAVES | 27 | 4/21/97 vs. Philadelphia | Ken Wreaaet |

SERIES

| GOALS | 9 | 1989 vs. Philadelphia | Mario Lemieux |
|---------|----|-----------------------|---------------|
| ASSISTS | 11 | 1995 vs. Washington | Ron Francis |
| POINTS | 17 | 1992 vs. Washington | Mario Lemieux |
| PIMS | 43 | 1989 vs. NY Rangers | Randy Hillier |
| | | 1970 vs. St. Louis | Tracy Pratt |

YEAR

| GOALS | 17 | 1991 | Kevin Stevens |
|---------------------|-----|------------------|---------------------------------------|
| ASSISTS | 28 | 1991 | Mario Lemieux |
| POINTS | 44 | 1991 | Mario Lemieux |
| PENALTY MINUTES | 66 | 1989 | Phil Bourque |
| POWER-PLAY GOALS | 8 | 1992 | Mario Lemieux |
| GAME-WINNING GOALS | 5 | 2017 1992 | JAKE GUENTZEL Mario Lemieux |
| SHOTS | 104 | 2009 | EVGENI MALKIN |
| GOALS, DEFENSEMAN | 5 | 2010 | KRIS LETANG |
| | | 1991 | Larry Murphy |
| ASSISTS, DEFENSEMAN | 18 | 1991 | Larry Murphy |
| POINTS, DEFENSEMAN | 23 | 1991 | Larry Murphy |
| / | 23 | 1//1 | Edity Flatpily |

GAME

| GOALS | 5 | 4/25/89 vs. Philadelphia | Mario Lemieux |
|-----------|----|---|-------------------------------|
| ASSISTS | 4 | NINE TIMES – LAST TIME 5/22/13 AT OTTAWA | KRIS LETANG |
| POINTS | 8 | 4/25/89 vs. Philadelphia | Lemieux (5+3)* |
| SHOTS | 12 | 4/24/96 at Washington 4/29/92 vs. Washington | Jaromir Jagr Kevin Stevens |
| PENALTIES | 8 | 4/13/80 at Boston | Kim Clackson |
| PIMS | 32 | 4/19/70 at St. Louis | Tracy Pratt |
| SAVES | 70 | 5/4/00 vs. Philadelphia | Ron Tugnutt |

STREAKS

| GOALS | 7 games | 4/26/96 - 5/11/96 5/3/91 - 5/17/91 | Mario Lemieux (10) Mario Lemieux (8) |
|---------------------|----------|---------------------------------------|---|
| ASSISTS | 10 games | 4/19/91 - 5/11/91 | Mario Lemieux (16) |
| POINTS | 15 games | 4/13/91 - 5/17/91 | Mario Lemieux (11+18) |
| SHUTOUT SEQUENCE | | 6/5/17 - 4/13/18 | Matt Murray (multiple seasons) |
| | 154:33 | 4/21/00 - 4/29/00 | Ron Tugnutt (single season) |

OVERTIME GAMES

| DATE | PLAYER | TIME | OPPONENT | GAME # | R | S |
|---------|-------------------|-------|------------------|--------|---|-----|
| 8/1/20 | Jeff Petry | 13:57 | vs. Montreal | Game 1 | L | 3-2 |
| 4/10/19 | Josh Bailey | 4:39 | at NY Islanders | Game 1 | L | 4-3 |
| 5/7/18 | Evgeny Kuznetsov | 5:27 | vs. Washington | Game 6 | L | 1-2 |
| 5/25/17 | Chris Kunitz | 25:09 | vs. Ottawa | Game 7 | W | 3-2 |
| 5/13/17 | Bobby Ryan | 4:59 | at Ottawa | Game 1 | L | 1-2 |
| 5/01/17 | Kevin Shattenkirk | 3:13 | vs. Washington | Game 3 | L | 2-3 |
| 4/16/17 | Jake Guentzel | 13:10 | at Columbus | Game 3 | W | 5-4 |
| 6/4/16 | Joonas Donskoi | 12:18 | at San Jose | Game 3 | L | 2-3 |
| 6/1/16 | Conor Sheary | 2:35 | vs. San Jose | Game 2 | W | 2-1 |
| 5/22/16 | Tyler Johnson | 0:53 | vs. Tampa Bay | Game 5 | L | 3-4 |
| 5/16/16 | Sidney Crosby | 0:40 | vs. Tampa Bay | Game 2 | W | 3-2 |
| 5/10/16 | Nick Bonino | 6:32 | vs. Washington | Game 6 | W | 4-3 |
| 5/4/16 | Patric Hornqvist | 2:34 | vs. Washington | Game 4 | W | 3-2 |
| 4/28/16 | T.J. Oshie | 9:33 | at Washington | Game 1 | L | 3-4 |
| 4/24/15 | Carl Hagelin | 10:52 | at NY Rangers | Game 5 | L | 1-2 |
| 4/22/15 | Kevin Hayes | 3:14 | vs. NY Rangers | Game 4 | L | 1-2 |
| 5/2/14 | Derick Brassard | 3:06 | vs. NY Rangers | Game 1 | L | 2-3 |
| 4/23/14 | Nick Foligno | 2:49 | at Columbus | Game 4 | L | 3-4 |
| 4/19/14 | Matt Calvert | 21:10 | vs. Columbus | Game 2 | L | 3-4 |
| 6/5/13 | Patrice Bergeron | 35:19 | at Boston | Game 3 | L | 1-2 |
| 5/19/13 | Colin Greening | 27:39 | at Ottawa | Game 3 | L | 1-2 |
| 5/11/13 | Brooks Orpik | 7:49 | at NY Islanders | Game 6 | W | 4-3 |
| 5/5/13 | Chris Kunitz | 8:44 | at NY Islanders | Game 3 | W | 5-4 |
| 4/11/12 | Jakub Voracek | 2:23 | vs. Philadelphia | Game 1 | L | 3-4 |
| 4/20/11 | James Neal | 23:38 | at Tampa Bay | Game 4 | W | 3-2 |
| 4/24/10 | Pascal Dupuis | 9:56 | at Ottawa | Game 6 | W | 4-3 |
| 4/22/10 | Matt Carkner | 47:06 | vs. Ottawa | Game 5 | L | 3-4 |
| 5/11/09 | David Steckel | 6:22 | vs. Washington | Game 6 | L | 4-5 |
| 5/9/09 | Evgeni Malkin | 3:28 | at Washington | Game 5 | W | 4-3 |
| 5/6/09 | Kris Letang | 11:23 | vs. Washington | Game 3 | W | 3-2 |
| 4/17/09 | Bill Guerin | 18:29 | vs. Philadelphia | Game 2 | W | 3-2 |

| DATE | PLAYER | TIME | OPPONENT | GAME # | R | S |
|---------|--------------------|-------|------------------|--------|---|-----|
| 6/2/08 | Petr Sykora | 49:57 | at Detroit | Game 5 | W | 4-3 |
| 5/4/08 | Marian Hossa | 7:10 | vs. NY Rangers | Game 5 | W | 3-2 |
| 5/10/01 | Darius Kasparaitis | 13:01 | at Buffalo | Game 7 | W | 3-2 |
| 5/8/01 | Martin Straka | 11:29 | vs. Buffalo | Game 6 | W | 3-2 |
| 5/5/01 | Stu Barnes | 8:34 | at Buffalo | Game 5 | L | 2-3 |
| 4/23/01 | Martin Straka | 13:04 | vs. Washington | Game 6 | W | 4-3 |
| 4/18/01 | Jeff Halpern | 4:01 | vs. Washington | Game 4 | L | 3-4 |
| 5/4/00 | Keith Primeau | 92:01 | vs. Philadelphia | Game 4 | L | 1-2 |
| 5/2/00 | Andy Delmore | 11:01 | vs. Philadelphia | Game 3 | L | 3-4 |
| 4/15/00 | Jaromir Jagr | 5:49 | vs. Washington | Game 2 | W | 2-1 |
| 5/17/99 | Garry Valk | 1:58 | vs. Toronto | Game 6 | L | 3-4 |
| 5/13/99 | Sergei Berezin | 2:18 | vs. Toronto | Game 4 | L | 2-3 |
| 5/2/99 | Jaromir Jagr | 8:59 | vs. New Jersey | Game 6 | W | 3-2 |
| 4/23/98 | Benoit Brunet | 18:43 | vs. Montreal | Game 1 | L | 2-3 |
| 4/24/96 | Petr Nedved | 79:15 | at Washington | Game 4 | W | 3-2 |
| 5/26/95 | Neil Broten | 18:36 | at New Jersey | Game 4 | L | 1-2 |
| 5/14/95 | Luc Robitaille | 4:30 | vs. Washington | Game 5 | W | 6-5 |
| 5/14/93 | David Volek | 5:16 | vs. NY Islanders | Game 7 | L | 3-4 |
| 5/17/92 | Jaromir Jagr | 9:44 | vs. Boston | Game 1 | W | 4-3 |
| 5/9/92 | Ron Francis | 2:47 | vs. NY Rangers | Game 4 | W | 5-4 |
| 5/7/92 | Kris King | 1:29 | vs. NY Rangers | Game 3 | L | 5-6 |
| 5/3/91 | Vladimir Ruzicka | 8:14 | at Boston | Game 2 | L | 4-5 |
| 4/19/91 | Kevin Stevens | 8:10 | vs. Washington | Game 2 | W | 7-6 |
| 4/5/91 | Jaromir Jagr | 8:52 | vs. New Jersey | Game 2 | W | 5-4 |
| 4/21/89 | Phil Bourque | 12:08 | at Philadelphia | Game 3 | W | 4-3 |
| 4/13/82 | John Tonelli | 6:10 | at NY Islanders | Game 5 | L | 3-4 |
| 4/10/82 | Rick Kehoe | 4:14 | vs. NY Islanders | Game 3 | W | 2-1 |
| 4/14/81 | Mike Crombeen | 25:16 | at St. Louis | Game 5 | L | 3-4 |
| 4/14/79 | George Ferguson | 0:47 | at Buffalo | Game 3 | W | 4-3 |
| 4/9/72 | Pit Martin | 0:12 | vs. Chicago | Game 4 | L | 5-6 |
| 4/12/70 | Michel Briere | 8:28 | at Oakland | Game 4 | W | 3-2 |

OVERALL OVERTIME RECORD: 30-32 HOME OVERTIME RECORD: 18-20 ROAD OVERTIME RECORD: 12-12

PIMS

Α

PTS

PLAYOFF SCORING

| ! | SIDNEY CROSBY | | | | | | 1 | | | | _ |
|------------|-------------------------------|----------|--------|----------|----------|----------|---|------------|-----------------------------------|----------|---|
| | | 168 | 68 | 121 | 189 | 79 | | 51. | Sergei Zubov | 18 | |
| | Mario Lemieux | 107 | 76 | 96 | 172 | 87 | | 52. | Rod Schutt | 22 | |
| | EVGENI MALKIN | 166 | 63 | 106 | 169 | 228 | | 53. | Ruslan Fedotenko | 32 | |
| | Jaromir Jagr | 140 | 65 | 82 | 147 | 121 | | 54. | Bryan Trottier | 46 | |
| | Kevin Stevens | 103 | 46 | 60 | 106 | 170 | | 55. | Randy Carlyle | 22 | |
| | Ron Francis | 97 | 32 | 68 | 100 | 67 | | 56. | Ron Schock | 29 | |
| | KRIS LETANG | 136 | 21 | 59 | 80 | 136 | | 57. | Ian Cole | 54 | |
| | Chris Kunitz | 126 | 23 | 53 | 76 | 113 | | 58. | Bob Errey | 49 | |
| | Larry Murphy | 74 | 15 | 57 | 72 | 73 | | 59. | Jussi Jokinen | 21 | |
| Э. | Phil Kessel | 65 | 20 | 36 | 56 | 10 | | 60. | Ron Stackhouse | 32 | |
| L. | JAKE GUENTZEL | 45 | 25 | 21 | 46 | 18 | | 61. | Mark Eaton | 50 | |
| 2. | Martin Straka | 65 | 19 | 27 | 46 | 30 | | 62. | Jiri Slegr | 29 | |
| 3. | Sergei Gonchar | 60 | 7 | 37 | 44 | 26 | | 63. | Brandon Sutter | 33 | |
| , +. | Patric Horngvist | 66 | 22 | 16 | 38 | 60 | | 64. | Tomas Sandstrom | 36 | |
| <u>5</u> . | Mark Recchi | 29 | 10 | 28 | 38 | 33 | | 65. | Craig Adams | 77 | |
| Ś. | Rick Tocchet | 32 | 15 | 22 | 37 | 68 | | 66. | Jarome Iginla | 15 | |
| 7. | Jordan Staal | 73 | 23 | 13 | 36 | 34 | | 67. | Paul Stanton | 44 | |
| 3. | Maxime Talbot | 66 | 14 | 19 | 33 | 87 | | 68. | Luc Robitaille | 12 | |
| 7. | Pascal Dupuis | 77 | 14 | 19 | 33 | 44 | | 69. | Gregg Sheppard | 17 | |
| 0. | Joe Mullen | 62 | 16 | 15 | 31 | 20 | | 70. | John Cullen | 20 | |
| 1. | Alex Kovalev | 46 | 12 | 18 | 30 | 50 | | 71. | Jock Callander | 22 | |
| 2. | Justin Schultz | 56 | 6 | 23 | 29 | 6 | | 72. | Pierre Larouche | 15 | |
| 3. | Tyler Kennedy | 76 | 12 | 15 | 27 | 25 | | 73. | Trevor Daley | 36 | |
| 4. | Marian Hossa | 20 | 12 | 14 | 26 | 12 | | 74. | Lowell MacDonald | 15 | |
| 5. | Paul Coffey | 23 | 4 | 22 | 26 | 37 | | 75. | Petr Sykora | 27 | |
| 6. | Phil Bourque | 56 | 13 | 12 | 25 | 107 | | 76. | Janne Laukkanen | 29 | |
| 7. | Nick Bonino | 45 | 8 | 17 | 25 | 14 | | 77. | Andrew Ference | 18 | |
| 8. | BRYAN RUST | 66 | 17 | 7 | 24 | 24 | | 78. | Alex Goligoski | 15 | |
| 9. | Bill Guerin | 35 | 11 | 13 | 24 | 17 | | 79. | Ben Lovejoy | 38 | |
| 0. | Jan Hrdina | 40 | 10 | 14 | 24 | 22 | | 80. | J.J. Daigneault | 17 | |
| 1. | Paul Martin | 43 | 3 | 21 | 24 | 14 | | 81. | Dan Quinn | 11 | |
| 2. | BRIAN DUMOULIN | 74 | 4 | 19 | 23 | 14 | | 82. | Bob Kelly | 15 | |
| 3 . | Petr Nedved | 23 | 11 | 12 | 23 | 28 | | 83. | Bryan Smolinski | 18 | |
| 4. | James Neal | 38 | 11 | 11 | 22 | 50 | | 84. | Aleksey Morozov | 39 | |
| 5. | Troy Loney | 66 | 8 | 14 | 22 | 97 | | 85. | Kip Miller | 13 | |
| 6. | Carl Hagelin | 48 | 10 | 11 | 21 | 35 | | 86. | Dave Roche | 16 | |
| o. 7. | Conor Sheary | 61 | 6 | 15 | 21 | 19 | | 87. | Colin Campbell | 19 | |
| ,. 8. | Matt Cooke | 58 | 5 | 16 | 21 | 95 | | 88. | Zarley Zalapski | 11 | |
| o. 9. | Rick Kehoe | 37 | 4 | 17 | 21 | 2 | | 89. | Michel Briere | 10 | |
| o. | Olli Maatta | 69 | 2 | 19 | 21 | 20 | | 90. | Mike Bullard | 9 | |
| o. 1. | Rob Brown | 41 | 9 | 10 | 19 | 34 | | 91. | Gary Roberts | 16 | |
| 1. 2. | Robert Lang | 45 | 7 | 12 | 19 | 6 | | 92. | Syl Apps | 19 | |
| z. 3. | Jean Pronovost | 29 | 9 | 9 | 18 | 12 | | 93. | Kevin Hatcher | 24 | |
| ٥. 4. | Shawn McEachern | 48 | 6 | 11 | 17 | 24 | | 94. | Randy Cunneyworth | 11 | |
| | Ryan Malone | 46 25 | | 10 | 16 | 24 25 | | 94. 95. | German Titov | 11 | |
| 5. ∠ | · | | 6 | | | | | | | | |
| 6. 7 | Ulf Samuelsson | 66 57 | 4 | 12 | 16 | 123 | | 96. | Greg Malone | 18 | |
| 7. | Matt Cullen | 53 | 6 | 9 | 15 | 32 | | 97. | Glen Murray | 18 | |
| 8. | George Ferguson | 22 | 4 | 11 | 15 | 13 | | 98. | Ron Hainsey | 25 | |
| 9. 0. | Matt Niskanen Brooks Orpik | 39 92 | 3 2 | 12 13 | 15 15 | 25 88 | | 99. | Ryan Whitney Peter Taglianetti | 25 39 | |

PLAYOFF SCORING CONTINUED

| PLAYER | GP | G | Α | PTS | PIMS | | PLA | YER | GP | G | Α | PTS | PIM |
|---------------------------------------|-----|---|---|-----|------|---|------|------------------------------|----------|---|---|-----|-----|
| 101. Rob Scuderi | 67 | 1 | 7 | 8 | 16 | | 151. | Keith McCreary | 11 | 0 | 4 | 4 | 6 |
| 102. Peter Lee | 19 | 0 | 8 | 8 | 4 | | 152. | Fredrik Olausson | 11 | 0 | 4 | 4 | 2 |
| 103. Chris Tamer | 37 | 0 | 8 | 8 | 52 | | 153. | Dominik Simon | 12 | 0 | 4 | 4 | 4 |
| 104. Ken Schinkel | 13 | 6 | 1 | 7 | 4 | | 154. | Bob Leiter | 4 | 3 | 0 | 3 | 0 |
| 105. Vic Hadfield | 10 | 5 | 2 | 7 | 11 | | 155. | Jim Hamilton | 6 | 3 | 0 | 3 | 0 |
| 106. Mark Johnson | 10 | 4 | 3 | 7 | 6 | | 156. | Eddie Olczyk | 11 | 3 | 0 | 3 | 16 |
| 107. Stu Barnes | 11 | 3 | 4 | 7 | 2 | | 157. | Andre St. Laurent | 5 | 2 | 1 | 3 | 8 |
| 108. Tom Kuhnhackl | 47 | 3 | 4 | 7 | 8 | | | Brian Gibbons | 8 | 2 | 1 | 3 | 2 |
| 109. Paul Gardner | 10 | 2 | 5 | 7 | 10 | | 159. | Blair Chapman | 10 | 2 | 1 | 3 | 9 |
| 110. Dean Prentice | 12 | 2 | 5 | 7 | 8 | | | Troy Murray | 12 | 2 | 1 | 3 | 12 |
| 111. Scott Young | 17 | 1 | 6 | 7 | 2 | | 161. | Lee Stempniak | 13 | 2 | 1 | 3 | 6 |
| 112. Ian Moran | 61 | 1 | 6 | 7 | 20 | | 162. | · | 15 | 2 | 1 | 3 | 32 |
| 113. Kjell Samuelsson | 44 | 0 | 7 | 7 | 72 | | | Brad Werenka | 19 | 2 | 1 | 3 | 14 |
| 114. Tom Barrasso | 101 | 0 | 7 | 7 | 36 | | | Rene Corbet | 24 | 2 | 1 | 3 | 21 |
| | 101 | 3 | 3 | 6 | 9 | | | | 25 | 2 | 1 | 3 | 20 |
| 115. Gary McAdam 116. Scott Wilson | 23 | 3 | 3 | | | | 165. | Chris Joseph Jarkko Ruutu | 25 25 | 2 | | 3 | 36 |
| | | | | 6 | 11 | | | | | | 1 | | |
| 117. Steve Sullivan | 6 | 2 | 4 | 6 | 4 | | | Wally Boyer | 10 | 1 | 2 | 3 | 0 |
| 118. Chuck Arnason | 9 | 2 | 4 | 6 | 4 | | | Dunc McCallum | 10 | 1 | 2 | 3 | 12 |
| 119. Beau Bennett | 21 | 2 | 4 | 6 | 8 | | 169. | Bob Woytowich | 10 | 1 | 2 | 3 | 2 |
| 120. Jiri Hrdina | 35 | 2 | 4 | 6 | 22 | | 170. | Riley Sheahan | 12 | 1 | 2 | 3 | 2 |
| 121. Miroslav Satan | 17 | 1 | 5 | 6 | 11 | | 171. | Georges Laraque | 17 | 1 | 2 | 3 | 4 |
| 122. Mike Ramsey | 13 | 0 | 6 | 6 | 4 | | 172. | Greg Hotham | 5 | 0 | 3 | 3 | 6 |
| 123. Orest Kindrachuk | 7 | 4 | 1 | 5 | 7 | | 173. | Jason Woolley | 5 | 0 | 3 | 3 | 0 |
| 124. Jeff Daniels | 12 | 3 | 2 | 5 | 0 | | 174. | Jim Morrison | 8 | 0 | 3 | 3 | 10 |
| 125. Kevin Miller | 18 | 3 | 2 | 5 | 8 | | 175. | Russ Anderson | 10 | 0 | 3 | 3 | 28 |
| 126. Tyler Wright | 30 | 3 | 2 | 5 | 40 | | 176. | Bryan Hextall | 14 | 0 | 3 | 3 | 43 |
| 127. Ross Lonsberry | 17 | 2 | 3 | 5 | 13 | | 177. | Carter Rowney | 23 | 0 | 3 | 3 | 4 |
| 128. Alexei Ponikarovsky | 11 | 1 | 4 | 5 | 4 | | 178. | Bob Boughner | 29 | 0 | 3 | 3 | 37 |
| 129. Norm Maciver | 12 | 1 | 4 | 5 | 8 | | 179. | Hal Gill | 44 | 0 | 3 | 3 | 18 |
| 130. Dave Tippett | 12 | 1 | 4 | 5 | 14 | | 180. | JASON ZUCKER | 4 | 2 | 0 | 2 | 0 |
| 131. Jim Paek | 27 | 1 | 4 | 5 | 8 | | 181. | JARED MCCANN | 6 | 0 | 2 | 2 | 2 |
| 132. Gord Roberts | 43 | 1 | 4 | 5 | 95 | | 182. | ZACH ASTON-REESE | 17 | 0 | 2 | 2 | 6 |
| 133. Tom Bladon | 8 | 0 | 5 | 5 | 2 | | 183. | Mike Needham | 14 | 2 | 0 | 2 | 4 |
| 134. Jim Johnson | 11 | 0 | 5 | 5 | 44 | | 184. | Stan Gilbertson | 3 | 1 | 1 | 2 | 2 |
| 135. Josef Beranek | 29 | 0 | 5 | 5 | 8 | | 185. | Nick Libbett | 5 | 1 | 1 | 2 | 0 |
| 136. Pat Boutette | 5 | 3 | 1 | 4 | 8 | | 186. | Rick MacLeish | 5 | 1 | 1 | 2 | 0 |
| 137. Arron Asham | 10 | 3 | 1 | 4 | 12 | | 187. | Kevin McClelland | 5 | 1 | 1 | 2 | 5 |
| 138. Nick Harbaruk | 14 | 3 | 1 | 4 | 20 | | 188. | Nick Spaling | 5 | 1 | 1 | 2 | 4 |
| 139. Adam Hall | 17 | 3 | 1 | 4 | 8 | | | Bob Stewart | 5 | 1 | 1 | 2 | 2 |
| 140. Eric Fehr | 23 | 3 | 1 | 4 | 6 | | | Dave Michayluk | 7 | 1 | 1 | 2 | 0 |
| 141. Mario Faubert | 10 | 2 | 2 | 4 | 6 | | | · | 10 | 1 | 1 | 2 | 49 |
| 142. Duane Rupp | 10 | 2 | 2 | 4 | 8 | | | Brad Lauer | 12 | 1 | 1 | 2 | 4 |
| 143. Brenden Morrow | 14 | 2 | 2 | 4 | 8 | | | Mike Rupp | 18 | 1 | 1 | 2 | 12 |
| 144. Darius Kasparaitis | 38 | 2 | 2 | 4 | 50 | | | Grant Jennings | 38 | 1 | 1 | 2 | 38 |
| 144. | 9 | 1 | 3 | 4 | 4 | | | Mark Streit | 3 | 0 | 2 | 2 | 0 |
| | 12 | 1 | 3 | 4 | | | | | | | 2 | 2 | |
| | | | | - | 4 | | | Darryl Edestrand | 4 | 0 | | | 0 |
| 147. Wayne Primeau | 18 | 1 | 3 | 4 | 2 | | 197. | Greg Polis | 4 | 0 | 2 | 2 | 0 |
| 148. Dave Burrows | 20 | 1 | 3 | 4 | 16 | | | Steve Downie | 5 | 0 | 2 | 2 | 4 |
| 149. Joe Dziedzic | 21 | 1 | 3 | 4 | 23 | | | Michel Ouellet | 5 | 0 | 2 | 2 | 6 |
| 150. Francois Leroux | 33 | 1 | 3 | 4 | 34 | I | 200. | Glen Sather | 10 | 0 | 2 | 2 | 17 |

PLAYOFF SCORING CONTINUED

| PLAYER | GP | G | Α | PTS | PIMS | PLA | YER | GP | G | Α | PTS | PIMS |
|------------------------|-----|---|---|-----|------|------|----------------------|----|---|---|-----|------|
| 201. Gord Dineen | 11 | 0 | 2 | 2 | 8 | 251. | Tracy Pratt | 10 | 0 | 1 | 1 | 51 |
| 202. Mark Letestu | 11 | 0 | 2 | 2 | 0 | | Alex Hicks | 11 | 0 | 1 | 1 | 4 |
| 203. Zbynek Michalek | 13 | 0 | 2 | 2 | 0 | | Marc Bergevin | 12 | 0 | 1 | 1 | 2 |
| 204. Val Fonteyne | 14 | 0 | 2 | 2 | 2 | | Deryk Engelland | 13 | 0 | 1 | 1 | 22 |
| 205. Matthew Barnaby | 24 | 0 | 2 | 2 | 64 | | Dmitri Mironov | 15 | 0 | 1 | 1 | 10 |
| 206. M-A Fleury | 115 | 0 | 2 | 2 | 4 | | Randy Hillier | 17 | 0 | 1 | 1 | 73 |
| 207. TEDDY BLUEGER | 5 | 1 | 0 | 1 | 0 | | Neil Wilkinson | 20 | 0 | 1 | 1 | 18 |
| 208. JOHN MARINO | 4 | 0 | 1 | 1 | 2 | | . Joe Vitale | 23 | 0 | 1 | 1 | 22 |
| 209. BRANDON TANEV | 4 | 0 | 1 | 1 | 0 | | Ken Wregget | 26 | 0 | 1 | 1 | 9 |
| 210. MARCUS PETTERSSON | 8 | 0 | 1 | 1 | 8 | | . Hans Jonsson | 27 | 0 | 1 | 1 | 14 |
| 211. John Slaney | 2 | 1 | 0 | 1 | 2 | | TRISTAN JARRY | 1 | 0 | 0 | 0 | 0 |
| 212. Erik Gudbranson | 4 | 1 | 0 | 1 | 2 | | . SAM LAFFERTY | 1 | 0 | 0 | 0 | 0 |
| 213. Garrett Wilson | 4 | 1 | 0 | 1 | 0 | | . CHAD RUHWEDEL | 18 | 0 | 0 | 0 | 6 |
| 214. Len Barrie | 4 | 1 | 0 | 1 | 8 | | Jean-Sebastien Aubin | 1 | 0 | 0 | 0 | 0 |
| 215. Blake Comeau | 5 | 1 | 0 | 1 | 8 | | Drake Berehowsky | 1 | 0 | 0 | 0 | 0 |
| 216. Greg Johnson | 5 | 1 | 0 | 1 | 2 | | Larry DePalma | 1 | 0 | 0 | 0 | 0 |
| 217. Chris Conner | 8 | 1 | 0 | 1 | 0 | | Steve Dykstra | 1 | 0 | 0 | 0 | 2 |
| 218. Peter Laframboise | 9 | 1 | 0 | 1 | 0 | | . Nils Ekman | 1 | 0 | 0 | 0 | 0 |
| 219. Pat Falloon | 10 | 1 | 0 | 1 | 2 | | Maxim Galanov | 1 | 0 | 0 | 0 | 0 |
| 220. Greg Andrusak | 12 | 1 | 0 | 1 | 6 | | Mathieu Garon | 1 | 0 | 0 | 0 | 0 |
| 221. Jamie Oleksiak | 12 | 1 | 0 | 1 | 7 | 271. | | 1 | 0 | 0 | 0 | 0 |
| 222. Bobby Dollas | 13 | 1 | 0 | 1 | 6 | | Tuomas Gronman | 1 | 0 | 0 | 0 | 0 |
| 223. Tanner Glass | 13 | 1 | 0 | 1 | 8 | | Greg Hawgood | 1 | 0 | 0 | 0 | 0 |
| 224. Dan Kesa | 13 | 1 | 0 | 1 | 0 | | Victor Ignatjev | 1 | 0 | 0 | 0 | 2 |
| 225. Randy Gilhen | 16 | 1 | 0 | 1 | 14 | | Andreas Johansson | 1 | 0 | 0 | 0 | 0 |
| 226. Pete Mahovlich | 2 | 0 | 1 | 1 | 0 | | Paul Marshall | 1 | 0 | 0 | 0 | 0 |
| 227. Don Awrey | 3 | 0 | 1 | 1 | 0 | | Peter Skudra | 1 | 0 | 0 | 0 | 0 |
| 228. Wayne Bianchin | 3 | 0 | 1 | 1 | 6 | | Jocelyn Thibault | 1 | 0 | 0 | 0 | 0 |
| 229. Jacques Cossette | 3 | 0 | 1 | 1 | 4 | | Wendell Young | 1 | 0 | 0 | 0 | 0 |
| 230. Dave McLlwain | 3 | 0 | 1 | 1 | 0 | | . Richard Zemlak | 1 | 0 | 0 | 0 | 10 |
| 231. Eric Tangradi | 3 | 0 | 1 | 1 | 0 | | Mike Corrigan | 2 | 0 | 0 | 0 | 0 |
| 232. Ed Van Impe | 3 | 0 | 1 | 1 | 2 | | . Chris Dahlquist | 2 | 0 | 0 | 0 | 0 |
| 233. Tim Horton | 4 | 0 | 1 | 1 | 2 | | . Todd Hlushko | 2 | 0 | 0 | 0 | 0 |
| 234. Al McDonough | 4 | 0 | 1 | 1 | 0 | | . Lex Hudson | 2 | 0 | 0 | 0 | 0 |
| 235. Eddie Shack | 4 | 0 | 1 | 1 | 15 | | . Jayson Megna | 2 | 0 | 0 | 0 | 0 |
| 236. Colby Armstrong | 5 | 0 | 1 | 1 | 11 | | . Derrick Pouliot | 2 | 0 | 0 | 0 | 2 |
| 237. David Perron | 5 | 0 | 1 | 1 | 4 | | Michal Rozsival | 2 | 0 | 0 | 0 | 4 |
| 238. Frank Pietrangelo | 5 | 0 | 1 | 1 | 2 | | . Bob Simpson | 2 | 0 | 0 | 0 | 0 |
| 239. Gary Rissling | 5 | 0 | 1 | 1 | 4 | | Oskar Sundqvist | 2 | 0 | 0 | 0 | 0 |
| 240. Greg Brown | 6 | 0 | 1 | 1 | 4 | | . Jeff Zatkoff | 2 | 0 | 0 | 0 | 0 |
| 241. Richard Park | 6 | 0 | 1 | 1 | 4 | | Larry Bignell | 3 | 0 | 0 | 0 | 2 |
| 242. Barry Wilkins | 6 | 0 | 1 | 1 | 4 | | Brian Bonin | 3 | 0 | 0 | 0 | 0 |
| 243. Marc Chorney | 7 | 0 | 1 | 1 | 2 | | Randy Boyd | 3 | 0 | 0 | 0 | 11 |
| 244. Bob Paradise | 7 | 0 | 1 | 1 | 17 | | Kim Clackson | 3 | 0 | 0 | 0 | 37 |
| 245. Robert Bortuzzo | 8 | 0 | 1 | 1 | 4 | | Corey Foster | 3 | 0 | 0 | 0 | 4 |
| 246. Dave Hannan | 8 | 0 | 1 | 1 | 4 | | Brent Johnson | 3 | 0 | 0 | 0 | 2 |
| 247. Bob McManama | 8 | 0 | 1 | 1 | 6 | | Craig Muni | 3 | 0 | 0 | 0 | 0 |
| 248. Dennis Owchar | 8 | 0 | 1 | 1 | 6 | | . Simon Nolet | 3 | 0 | 0 | 0 | 0 |
| 249. Marcel Goc | 9 | 0 | 1 | 1 | 4 | | Ronald Petrovicky | 3 | 0 | 0 | 0 | 2 |
| 250 Paul Paytor | 7 | 0 | 1 | 1 | 4 | | Michal Diago | 7 | 0 | 0 | 0 | 0 |

250. Paul Baxter

10

0

1 1 42

300. Michel Plasse

3 0

0

0

PLAYOFF SCORING CONTINUED

| PLAYER | GP | G | Α | PTS | PIMS |
|------------------------|----|---|---|-----|------|
| 301. Al Smith | 3 | 0 | 0 | 0 | 0 |
| 302. Brian Strait | 3 | 0 | 0 | 0 | 0 |
| 303. Josh Archibald | 4 | 0 | 0 | 0 | 2 |
| 304. Stefan Bergkvist | 4 | 0 | 0 | 0 | 2 |
| 305. Nick Bjugstad | 4 | 0 | 0 | 0 | 2 |
| 306. Steve Cardwell | 4 | 0 | 0 | 0 | 2 |
| 307. Erik Christensen | 4 | 0 | 0 | 0 | 6 |
| 308. Kim Davis | 4 | 0 | 0 | 0 | 0 |
| 309. Pat Graham | 4 | 0 | 0 | 0 | 2 |
| 310. Patrick Marleau | 4 | 0 | 0 | 0 | 0 |
| 311. Jim Rutherford | 4 | 0 | 0 | 0 | 0 |
| 312. Mike Stapleton | 4 | 0 | 0 | 0 | 0 |
| 313. Dale Tallon | 4 | 0 | 0 | 0 | 4 |
| 314. Taylor Chorney | 5 | 0 | 0 | 0 | 2 |
| 315. Michel Dion | 5 | 0 | 0 | 0 | 0 |
| 316. Rusty Fitzgerald | 5 | 0 | 0 | 0 | 4 |
| 317. Pat Hughes | 5 | 0 | 0 | 0 | 21 |
| 318. Dan LaCouture | 5 | 0 | 0 | 0 | 2 |
| 319. Maxim Lapierre | 5 | 0 | 0 | 0 | 0 |
| 320. Jay McKee | 5 | 0 | 0 | 0 | 2 |
| 321. Josef Melichar | 5 | 0 | 0 | 0 | 2 |
| 322. Krzysztof Oliwa | 5 | 0 | 0 | 0 | 16 |
| 323. Sean Pronger | 5 | 0 | 0 | 0 | 4 |
| 324. Daniel Winnik | 5 | 0 | 0 | 0 | 2 |
| 325. Doug Brown | 6 | 0 | 0 | 0 | 2 |
| 326. Simon Despres | 6 | 0 | 0 | 0 | 2 |
| 327. Les Binkley | 7 | 0 | 0 | 0 | 0 |
| 328. Bob Blackburn | 7 | 0 | 0 | 0 | 4 |
| 329. Jack Johnson | 7 | 0 | 0 | 0 | 6 |
| 330. Martin Sonnenberg | 7 | 0 | 0 | 0 | 0 |
| 331. Jordan Leopold | 8 | 0 | 0 | 0 | 2 |
| 332. Milan Kraft | 8 | 0 | 0 | 0 | 2 |
| 333. Jim McKenzie | 8 | 0 | 0 | 0 | 4 |
| 334. Alek Stojanov | 9 | 0 | 0 | 0 | 19 |
| 335. Rod Buskas | 10 | 0 | 0 | 0 | 23 |
| 336. Dennis Herron | 10 | 0 | 0 | 0 | 5 |
| 337. Greg Millen | 10 | 0 | 0 | 0 | 0 |
| 338. Peter Popovic | 10 | 0 | 0 | 0 | 10 |
| 339. Mike Hudson | 11 | 0 | 0 | 0 | 6 |
| 340. Ron Tugnutt | 11 | 0 | 0 | 0 | 2 |
| 341. Tomas Vokoun | 11 | 0 | 0 | 0 | 0 |
| 342. Lew Morrison | 13 | 0 | 0 | 0 | 0 |
| 343. Jay Caufield | 14 | 0 | 0 | 0 | 30 |
| 344. Bryan Watson | 14 | 0 | 0 | 0 | 38 |
| 345. Johan Hedberg | 18 | 0 | 0 | 0 | 0 |
| 346. Matt Murray | 51 | 0 | 0 | 0 | 4 |
| BENCH | | - | - | - | 38 |
| | | | | | - |

TEAM SCORING

S

7-Game Series

2-Game Series

3-Game Series

4-Game Series

5-Game Series

6-Game Series

7-Game Series

29

3

2

7

10

14

2014

1975

1976

2013

2001

1970

2014

2011

2009

FEWEST GOALS - PITTSBURGH

PIT 14 - NYR 15

vs. St. Louis

vs. Toronto

vs. Boston

vs. St. Louis

vs. New Jersey

vs. NY Rangers

vs. Tampa Bay

vs. Detroit

| ERIES | | | |
|---------------|---------|-----------|------------------|
| MOS | ST GOAL | S - BOTH | TEAMS |
| 2-Game Series | 15 | 1975 | PIT 9 - STL 6 |
| 3-Game Series | 23 | 1977 | TOR 13 - PIT 10 |
| 4-Game Series | 30 | 1989 | PIT 19 - NYR 11 |
| 5-Game Series | 41 | 1981 | PIT 21 - STL 20 |
| 6-Game Series | 56 | 2012 | PHI 30 - PIT 26 |
| 7-Game Series | 55 | 1995 | PIT 29 - WSH 26 |
| | 55 | 1989 | PHI 31 - PIT 24 |
| MOS | ST GOAL | S - PITTS | BURGH |
| 2-Game Series | 9 | 1975 | vs. St. Louis |
| 3-Game Series | 10 | 1977 | vs. Toronto |
| 4-Game Series | 20 | 2009 | vs. Carolina |
| 5-Game Series | 23 | 1993 | vs. New Jersey |
| 6-Game Series | 28 | 2018 | vs. Philadelphia |
| | | 1991 | vs. Minnesota |
| 7-Game Series | 29 | 1995 | vs. Washington |
| MOS | ST GOAL | S - 0PP0 | NENTS |
| 2-Game Series | 6 | 1975 | St. Louis |
| 3-Game Series | 13 | 1977 | Toronto |
| 4-Game Series | 16 | 1979 | Boston |
| 5-Game Series | 22 | 1982 | NY Islanders |
| 6-Game Series | 30 | 2012 | Philadelphia |
| 7-Game Series | 31 | 1989 | Philadelphia |
| FEWE | ST GOA | LS - BOTH | H TEAMS |
| 2-Game Series | 15 | 1975 | PIT 9 - STL 6 |
| 3-Game Series | 11 | 1976 | TOR 8 - PIT 3 |
| 4-Game Series | 14 | 2013 | BOS 12 - PIT 2 |
| 5-Game Series | 19 | 2015 | NYR 11 - PIT 8 |
| 6-Game Series | 24 | 2001 | PIT 14 - WSH 10 |
| | | | |

| FEW | EST GOA | LS - OPP | ONENTS |
|----------------------|---------|-----------|------------------|
| 2-Game Series | 6 | 1975 | St. Louis |
| 3-Game Series | 8 | 1976 | Toronto |
| 4-Game Series | 5 | 2008 | Ottawa |
| 5-Game Series | 8 | 2000 | Washington |
| 6-Game Series | 10 | 2001 | Washington |
| 7-Game Series | 13 | 2017 | Ottawa |
| MO | et bowi | ER-PLAY | COALS |
| Pittsburgh | 31 POWI | 1992 | vs. Washington |
| | 12 | 2012 | Philadelphia |
| Opponents Both Teams | 21 | 2012 | PHI 12 - PIT 9 |
| | | | |
| MOS | T POWER | R-PLAY CI | HANCES |
| Pittsburgh | 42 | 1989 | vs. Philadelphia |
| | 42 | 1995 | vs. Washington |
| Opponents | 44 | 1995 | Washington |
| Both Teams | 86 | 1995 | WSH 44 - PIT 42 |
| | MOST | PENALTIE | S |
| Pittsburgh | 85 | 1989 | vs. Philadelphia |
| Opponents | 95 | 1989 | Philadelphia |
| Both Teams | 180 | 1989 | PHI 95 - PIT 85 |
| | FEWEST | PENALTI | IES |
| Pittsburgh | 9 | 1975 | vs. St. Louis |
| Opponents | 13 | 2016 | San Jose |
| Both Teams | 24 | 1975 | STL 15 - PIT 9 |
| MO | OST PEN | ALTY MIN | IUTES |
| Pittsburgh | 242 | 1989 | vs. Philadelphia |
| Opponents | 270 | | Philadelphia |
| Both Teams | 512 | 1989 | |
| FFV | VEST PE | NALTY MI | NUTES |
| Pittsburgh | 18 | 1975 | vs. St. Louis |
| Opponents | 30 | 2001 | New Jersey |
| Both Teams | 61 | 1976 | TOR 36 - PIT 25 |
| | | | |

TEAM RECORDS CONTINUED

Opponent, Regulation

Opponent,

Overtime

| 4/11/18 7-0 vs. Philadelphia 5/21/17 7-0 vs. Ottawa |
|---|
| 4/11/18 7-0 vs. Philadelphia 5/21/17 7-0 vs. Ottawa |
| |
| / /00 /07 F C |
| 4/20/93 7-0 vs. New Jersey |
| 5/25/91 8-0 at Minnesota |
| IARGIN OF DEFEAT |
| |
| 4/23/11 8-2 vs. Tampa Bay 4/7/82 8-1 at NY Islanders |
| 4/ // 02 0-1 at NT ISIBILIERS |
| ST GOALS |
| 4/25/89 10-7 win vs. PHI |
| 4/22/18 8-5 win at PHI |
| 4/18/12 10-3 win at PHI |
| 4/25/89 10-7 win vs. PHI |
| 4/18/12 10-3 win at PHI |
| 4/13/12 8-5 loss vs. PHI |
| 4/13/11 8-2 loss vs. TBL |
| 4/13/80 8-3 loss vs. BOS |
| 4/15/12 8-4 loss at PHI |
| 4/7/82 8-1 loss at NYI |
| VER-PLAY GOALS |
| 4/18/12 at Philadelphia |
| 4/30/10 vs. Montreal |
| 4/29/92 vs. Washington |
| 4/15/12 at Philadelphia |
| 4/23/11 vs. Tampa Bay |
| 4/18/12 PIT 4 - PHI 3 |
| ER-PLAY CHANCES |
| 4/23/92 vs. Washington |
| 4/23/92 vs. Washington |
| PIT 12 - WSH 11 |
| RTHANDED GOALS |
| 4/23/97 vs. Philadelphia |
| Six Times, Last |
| 4/13/12 vs. Philadelphia |
| |
| ST SHOTS |
| ST SHOTS 4/11/08 vs. Ottawa |
| |
| |

61 5/4/96 at Florida

72 5/4/00 vs. Philadelphia

| | MOS | ST SAVES |
|-------------------------|---------|---|
| Pittsburgh, | 56 | 5/24/96 at Florida |
| Regulation | 90 | 3/ 24/ 70 at Fluitua |
| Pittsburgh, | 70 | 5/4/00 vs. Philadelphia |
| Overtime | | |
| Opponent, Regulation | 49 | 4/26/70 vs. St. Louis |
| Opponent, | 61 | 4/24/96 at Washington |
| Overtime | 01 | 4/ 24/ 70 at Washington |
| | FEWE | EST SHOTS |
| Pittsburgh | 12 | 5/29/17 vs. Nashville |
| Opponent | 15 | 5/7/14 at NY Rangers |
| | | -, ·, - · · · · · · · · · · · · · · · · |
| | FEWE | EST SAVES |
| Pittsburgh | 13 | 5/7/14 at NY Rangers |
| Opponent | 7 | 5/29/17 vs. Nashville |
| | | |
| | MOST | PENALTIES |
| Both Teams, Home | 48 | 4/6/89 PIT 25 - NYR 23 |
| Both Teams, Road | 37 | 4/29/00 PIT 15 - PHI 22 |
| Pittsburgh | 25 | 4/6/89 vs. NY Rangers |
| Opponent | 23 | 4/6/89 vs. NY Rangers |
| | FEWES | T PENALTIES |
| Both Teams, Home | 6 | 5/17/01 PIT 3 - NJD 3 |
| Both Teams, Road | 3 | 5/1/92 PIT 2 - WSH 1 |
| Pittsburgh | 0 | 5/13/09 at Washington |
| Opponents | 1 | 6/4/16 at San Jose |
| | | 4/16/15 at NY Rangers |
| | | 5/22/01 at New Jersey |
| | | 5/4/99 at New Jersey |
| | | 5/1/92 at Washington |
| М | OST PEN | IALTY MINUTES |
| Both Teams, Home | 125 | 4/25/89 PHI 79 - PIT 46 |
| Both Teams, Road | 154 | 4/29/00 PHI 104 - PIT 50 |
| Pittsburgh | 83 | 4/19/70 at St. Louis |
| Opponent | 104 | 4/29/00 at Philadelphia |
| | | · |
| | | NALTY MINUTES |
| Both Teams, Home | 10 | 5/17/01 PIT 6 - NJD 4 |
| Both Teams, Road | 6 | 5/1/92 PIT 4 WSH 2 |
| Pittsburgh | 0 | 5/13/09 at Washington |
| Opponents | 2 | 4/16/15 at NY Rangers |
| | | 5/22/01 at New Jersey |
| | | 5/4/99 at New Jersey |
| | | 5/1/92 at Washington |

TEAM RECORDS CONTINUED

PERIOD

| | MOS | T GOALS | |
|------------------------------------|----------------|---|--|
| Both Teams, Home | 7 | 4/25/89 | PIT 6 - PHI 1 |
| | | 4/6/89 | PIT 5 - NYR 2 |
| Both Teams, Road | 8 | 4/20/10 | PIT 5 - OTT 3 |
| | | 5/8/93 | PIT 4 - NYI 4 |
| Pittsburgh, Home | 6 | 4/25/89 | vs. Philadelphia |
| Pittsburgh, Road | 5 | 4/18/12 | at Philadelphia |
| | | 4/20/10 | at Ottawa |
| Opponent, Home | 5 | 4/13/80 | vs. Boston |
| Opponent, Road | 4 | 4/15/12 | at Philadelphia |
| | | 5/8/93 | at NY Islanders |
| | | 4/8/82 | at NY Islanders |
| | | | _ |
| | MOS | T SHOTS | |
| | | | |
| Pittsburgh, Home | 21 | 5/26/16 | vs. Tampa Bay |
| Pittsburgh, Home | 21 | 5/26/16 4/26/14 | vs. Tampa Bay vs. Columbus |
| Pittsburgh, Home | 21 | | vs. Columbus |
| Pittsburgh, Home Pittsburgh, Road | 21 | 4/26/14 | vs. Columbus vs. NY Islanders |
| • | | 4/26/14 4/15/75 | vs. Columbus vs. NY Islanders |
| Pittsburgh, Road | 23 | 4/26/14 4/15/75 5/23/17 | vs. Columbus vs. NY Islanders at Ottawa |
| Pittsburgh, Road Opponent, Home | 23 | 4/26/14 4/15/75 5/23/17 4/21/97 | vs. Columbus vs. NY Islanders at Ottawa vs. Philadelphia |
| Pittsburgh, Road Opponent, Home | 23 28 23 | 4/26/14 4/15/75 5/23/17 4/21/97 | vs. Columbus vs. NY Islanders at Ottawa vs. Philadelphia |
| Pittsburgh, Road Opponent, Home | 23 28 23 | 4/26/14 4/15/75 5/23/17 4/21/97 5/24/96 | vs. Columbus vs. NY Islanders at Ottawa vs. Philadelphia |

| | FEWE | ST SAVES | |
|------------------|--------|-----------|------------------|
| Pittsburgh | 1 | 4/21/01 | vs. Washington |
| | | 4/19/94 | vs. Washington |
| Opponent | 0 | 5/29/17 | vs. Nashville |
| | | _ | |
| | FEWE | ST SHOTS | |
| Pittsburgh | 0 | 5/29/17 | vs. Nashville |
| Opponent | 1 | 4/21/01 | at Washington |
| | | 4/19/94 | vs. Washington |
| | | | |
| | MOST | PENALTIES | |
| Both Teams, Home | 24 | 4/6/89 | vs. NY Rangers |
| Both Teams, Road | 24 | 4/29/00 | at Philadelphia |
| Pittsburgh | 15 | 4/29/00 | at Philadelphia |
| Opponent | 22 | 4/29/00 | at Philadelphia |
| | | | |
| MO: | ST PEN | ALTY MINU | ITES |
| Both Teams, Home | 84 | 4/25/89 | PHI 51 - PIT 33 |
| Both Teams, Road | 128 | 4/29/00 | PHI 92 - PIT 36 |
| Pittsburgh, Home | 35 | 5/17/91 | vs. Minnesota |
| Pittsburgh, Road | 40 | 4/19/70 | at St. Louis |
| Opponent, Home | 51 | 4/25/89 | vs. Philadelphia |
| Opponent, Road | 92 | 4/29/00 | at Philadelphia |
| | | | |

FASTEST GOALS

| | | BY ONE PENGU | INS PLAYER |
|------------|-------|--------------------------|--|
| Two | 0:10 | 4/22/18 at Philadelphia | Jake Guentzel |
| | | OVERALL BY F | PENGUINS |
| Two | 0:05* | 4/15/18 at Philadelphia | Evgeni Malkin and Brian Dumoulin |
| Three | 1:29 | 5/10/93 vs. NY Islanders | Mario Lemieux, Rick Tocchet and Larry Murphy |
| Four | 4:52 | 4/5/89 vs. Philadelphia | Mario Lemieux (3) and Bob Errey |
| | | OVERALL BY O | PPONENT |
| Two | 0:24 | 5/21/17 at Ottawa | Derick Brassard and Zack Smith |
| | | AT START O | F GAME |
| Penguins | 0:15 | 4/13/12 vs. Philadelphia | Sidney Crosby |
| - | | 4/8/81 at St. Louis | Greg Malone |
| Opponent | 0:11 | 4/16/17 at Columbus | Cam Atkinson |
| | | AT START OF PERIOD C | THER THAN FIRST |
| Pittsburgh | 0:10 | 5/31/17 vs. Nashville | Jake Guentzel |
| Opponent | 0:06* | 4/25/89 vs. Philadelphia | Pelle Eklund |

TEAM LEADERS

HAT TRICKS

| HAI IKICKS | | | |
|------------------|---------|------------------|---|
| PITTSBURGH | | | |
| PLAYER | DATE | OPPONENT | GOALTENDER(S) |
| KEN SCHINKEL | 4/11/70 | at Oakland | Gary Smith |
| MARIO LEMIEUX # | 4/25/89 | vs. Philadelphia | Ron Hextall |
| MARIO LEMIEUX | 4/23/92 | vs. Washington | Don Beaupre |
| RON FRANCIS | 5/9/92 | vs. NY Rangers | Mike Richter/ John Vanbiesbrouck (2) |
| KEVIN STEVENS* | 5/21/92 | at Boston | Andy Moog |
| MARIO LEMIEUX | 5/11/96 | vs. NY Rangers | Mike Richter |
| JAROMIR JAGR | 5/11/96 | vs. NY Rangers | Mike Richter |
| MARTIN STRAKA | 4/25/99 | at New Jersey | Martin Brodeur |
| SIDNEY CROSBY | 5/4/09 | at Washington | Semyon Varlamov |
| EVGENI MALKIN | 5/21/09 | vs. Carolina | Cam Ward |
| JORDAN STAAL | 4/18/12 | at Philadelphia | llya Bryzgalov/ Sergei Bobrovsky [2] |
| SIDNEY CROSBY | 5/17/13 | vs. Ottawa | Craig Anderson |
| JAMES NEAL | 5/24/13 | vs. Ottawa | Craig Anderson |
| EVGENI MALKIN | 4/28/14 | at Columbus | Sergei Bobrovsky |
| PATRIC HORNQVIST | 4/13/16 | vs. NY Rangers | Henrik Lundqvist/ Antti Raanta/ Empty Net |
| JAKE GUENTZEL | 4/16/17 | at Columbus | Sergei Bobrovsky |
| SIDNEY CROSBY | 4/11/18 | vs. Philadelphia | Brian Elliott/Petr Mrazek (2) |
| JAKE GUENTZEL* | 4/22/18 | at Philadelphia | Michal Neuvirth |
| | | | |

| OPPONENTS | | | |
|-----------------|---------|------------------|---------------------------------------|
| PLAYER | DATE | OPPONENT | GOALTENDER(S) |
| BOBBY HULL | 4/9/72 | vs. Chicago | Jim Rutherford |
| DINO CICCARELLI | 4/25/92 | vs. Washington | Tom Barrasso/ Ken Wregget (2) |
| DIRK GRAHAM | 5/30/92 | at Chicago | Tom Barrasso |
| ANDY DELMORE | 5/7/00 | at Philadelphia | Ron Tugnutt (2)/ Peter Skudra |
| ALEX OVECHKIN | 5/4/09 | at Washington | Marc-Andre Fleury |
| SEAN COUTURIER | 4/13/12 | vs. Philadelphia | Marc-Andre Fleury |
| CLAUDE GIROUX | 4/13/12 | vs. Philadelphia | Marc-Andre Fleury (2)/Empty Net |
| T.J. OSHIE | 4/28/16 | at Washington | Matt Murray |
| SEAN COUTURIER | 4/22/18 | at Philadelphia | Matt Murray |

PENALTY SHOTS

| PITTSBURGH | | | | |
|-----------------|---------|----------------|--------------------|---------|
| PLAYER | DATE | OPPONENT | GOALTENDER(S) | RESULT |
| JAROMIR JAGR | 5/11/92 | vs. NY Rangers | John Vanbiesbrouck | GOAL |
| SHAWN MCEACHERN | 5/13/92 | vs. NY Rangers | John Vanbiesbrouck | No Goal |
| ALEKSEY MOROZOV | 4/23/98 | vs. Montreal | Andy Moog | No Goal |
| MARTIN STRAKA | 5/2/01 | vs. Buffalo | Dominik Hasek | No Goal |
| EVGENI MALKIN | 5/1/08 | at NY Rangers | Henrik Lundqvist | No Goal |
| CHRIS CONNER | 4/25/11 | at Tampa Bay | Dwayne Roloson | No Goal |
| CONOR SHEARY | 8/1/20 | vs. Montreal | Carey Price | No Goal |
| OPPONENTS | | | | |
| PLAYER | DATE | OPPONENT | GOALTENDER(S) | RESULT |
| MICHAL PIVONKA | 5/10/95 | at Washington | Tom Barrasso | No Goal |
| JOE JUNEAU | 4/24/96 | at Washington | Ken Wregget | No Goal |
| JONATHAN DROUIN | 8/1/20 | vs. Montreal | Matt Murray | No Goal |

TEAM LEADERS CONTINUED

SHUTOUTS

| 311010013 | | | | |
|-------------------|---------|------------------|-------|-------|
| PITTSBURGH | | | | |
| GOALTENDER | DATE | OPPONENT | SCORE | SAVES |
| MICHEL PLASSE | 4/8/76 | vs. Toronto | 2-0 | 21 |
| FRANK PIETRANGELO | 4/15/91 | vs. New Jersey | 4-0 | 27 |
| TOM BARRASSO | 4/25/91 | at Minnesota | 8-0 | 39 |
| TOM BARRASSO | 5/30/92 | at Chicago | 1-0 | 27 |
| TOM BARRASSO | 4/20/93 | vs. New Jersey | 7-0 | 36 |
| TOM BARRASSO | 5/4/93 | vs. NY Islanders | 3-0 | 26 |
| KEN WREGGET | 5/18/95 | vs. Washington | 3-0 | 33 |
| TOM BARRASSO | 5/28/96 | vs. Florida | 3-0 | 28 |
| TOM BARRASSO | 5/7/99 | at Toronto | 2-0 | 20 |
| RON TUGNUTT | 4/13/00 | at Washington | 7-0 | 32 |
| RON TUGNUTT | 4/27/00 | at Philadelphia | 2-0 | 28 |
| JOHAN HEDBERG | 4/16/01 | vs. Washington | 3-0 | 34 |
| JOHAN HEDBERG | 4/26/01 | at Buffalo | 3-0 | 25 |
| MARC-ANDRE FLEURY | 4/9/08 | vs. Ottawa | 4-0 | 26 |
| MARC-ANDRE FLEURY | 4/27/08 | vs. NY Rangers | 2-0 | 26 |
| MARC-ANDRE FLEURY | 5/18/08 | vs. Philadelphia | 6-0 | 21 |
| MARC-ANDRE FLEURY | 5/4/10 | at Montreal | 2-0 | 18 |
| MARC-ANDRE FLEURY | 4/13/11 | vs. Tampa Bay | 3-0 | 32 |
| MARC-ANDRE FLEURY | 5/1/13 | vs. NY Islanders | 5-0 | 26 |
| TOMAS VOKOUN | 5/9/13 | vs. NY Islanders | 4-0 | 31 |
| MARC-ANDRE FLEURY | 5/4/14 | vs. NY Rangers | 3-0 | 22 |
| MARC-ANDRE FLEURY | 5/5/14 | at NY Rangers | 2-0 | 35 |
| MATT MURRAY | 4/21/16 | at NY Rangers | 5-0 | 31 |
| MARC-ANDRE FLEURY | 5/10/17 | at Washington | 2-0 | 29 |
| MARC-ANDRE FLEURY | 5/15/17 | vs. Ottawa | 1-0 | 23 |
| MATT MURRAY | 5/21/17 | vs. Ottawa | 7-0 | 25 |
| MATT MURRAY | 6/8/17 | vs. Nashville | 6-0 | 24 |
| MATT MURRAY | 6/11/17 | at Nashville | 2-0 | 27 |
| MATT MURRAY | 4/11/18 | vs. Philadelphia | 7-0 | 24 |
| MATT MURRAY | 4/18/18 | at Philadelphia | 5-0 | 26 |
| | | | | |

| DATE | OPPONENT | SCORE | SAVES |
|---------|--|---|--|
| 4/28/70 | at St. Louis | 5-0 | 21 |
| 4/8/72 | vs. Chicago | 2-0 | 31 |
| 4/26/75 | vs. NY Islanders | 1-0 | 30 |
| 4/9/76 | at Toronto | 4-0 | 26 |
| 4/21/94 | at Washington | 2-0 | 27 |
| 5/3/98 | at Montreal | 3-0 | 21 |
| 4/12/01 | at Washington | 1-0 | 16 |
| 5/17/01 | vs. New Jersey | 3-0 | 20 |
| 5/19/01 | vs. New Jersey | 5-0 | 21 |
| 4/19/07 | at Ottawa | 3-0 | 20 |
| 5/1/08 | at NY Rangers | 3-0 | 29 |
| 5/24/08 | at Detroit | 4-0 | 19 |
| 5/26/08 | at Detroit | 3-0 | 22 |
| 4/23/09 | vs. Philadelphia | 3-0 | 28 |
| 6/6/09 | at Detroit | 5-0 | 22 |
| 4/27/11 | vs. Tampa Bay | 1-0 | 36 |
| 6/1/13 | vs. Boston | 3-0 | 29 |
| 6/7/13 | at Boston | 1-0 | 26 |
| 8/7/20 | at Montreal | 2-0 | 22 |
| | 4/28/70 4/8/72 4/8/72 4/9/76 4/9/76 4/21/94 5/3/98 4/12/01 5/17/01 5/19/01 4/19/07 5/1/08 5/24/08 5/26/08 4/23/09 6/6/09 4/27/11 6/1/13 6/7/13 | 4/28/70 at St. Louis 4/8/72 vs. Chicago 4/26/75 vs. NY Islanders 4/9/76 at Toronto 4/21/94 at Washington 5/3/98 at Montreal 4/12/01 at Washington 5/17/01 vs. New Jersey 5/19/01 vs. New Jersey 4/19/07 at Ottawa 5/1/08 at NY Rangers 5/24/08 at Detroit 4/23/09 vs. Philadelphia 6/6/09 at Detroit 4/27/11 vs. Tampa Bay 6/1/13 vs. Boston 6/7/13 at Boston | 4/28/70 at St. Louis 5-0 4/8/72 vs. Chicago 2-0 4/26/75 vs. NY Islanders 1-0 4/9/76 at Toronto 4-0 4/21/94 at Washington 2-0 5/3/98 at Montreal 3-0 4/12/01 at Washington 1-0 5/17/01 vs. New Jersey 3-0 5/19/01 vs. New Jersey 5-0 4/19/07 at Ottawa 3-0 5/1/08 at NY Rangers 3-0 5/24/08 at Detroit 4-0 5/26/08 at Detroit 3-0 4/23/09 vs. Philadelphia 3-0 6/6/09 at Detroit 5-0 4/27/11 vs. Tampa Bay 1-0 6/1/13 vs. Boston 3-0 6/7/13 at Boston 1-0 |

YEAR-BY-YEAR PLAYOFF STATS

1970

| PLAYER | GP | G | Α | PTS | PIM |
|----------------|----|---|---|-----|-----|
| Michel Briere | 10 | 5 | 3 | 8 | 17 |
| Jean Pronovost | 10 | 3 | 4 | 7 | 2 |
| Dean Prentice | 10 | 2 | 5 | 7 | 8 |
| Ron Shock | 10 | 1 | 6 | 7 | 7 |
| Ken Schinkel | 10 | 4 | 1 | 5 | 4 |
| Duane Rupp | 6 | 2 | 2 | 4 | 2 |
| Keith McCreary | 10 | 0 | 4 | 4 | 4 |
| Nick Harbaruk | 10 | 3 | 0 | 3 | 20 |
| Wally Boyer | 10 | 1 | 2 | 3 | 0 |
| Dunc McCallum | 10 | 1 | 2 | 3 | 12 |
| Bob Woytowich | 10 | 1 | 2 | 3 | 2 |
| Jim Morrison | 8 | 0 | 3 | 3 | 10 |
| Val Fonteyne | 10 | 0 | 2 | 2 | 0 |
| Glen Sather | 10 | 0 | 2 | 2 | 17 |
| Bryan Hextall | 10 | 0 | 1 | 1 | 34 |
| Tracy Pratt | 10 | 0 | 1 | 1 | 51 |
| Al Smith | 3 | 0 | 0 | 0 | 0 |
| Bob Blackburn | 6 | 0 | 0 | 0 | 4 |
| Les Binkley | 7 | 0 | 0 | 0 | 0 |
| Bryan Watson | 10 | 0 | 0 | 0 | 17 |

1972

| PLAYER | GP | G | Α | PTS | PIM |
|------------------|----|---|---|-----|-----|
| Bobby Leiter | 4 | 3 | 0 | 3 | 0 |
| Ken Schinkel | 3 | 2 | 0 | 2 | 0 |
| Jean Pronovost | 4 | 1 | 1 | 2 | 0 |
| Darryl Edestrand | 4 | 0 | 2 | 2 | 0 |
| Bryan Hextall | 4 | 0 | 2 | 2 | 9 |
| Greg Polis | 4 | 0 | 2 | 2 | 0 |
| Syl Apps | 4 | 1 | 0 | 1 | 2 |
| Ron Schock | 4 | 1 | 0 | 1 | 6 |
| Nick Harbaruk | 4 | 0 | 1 | 1 | 0 |
| Tim Horton | 4 | 0 | 1 | 1 | 2 |
| Al McDonough | 4 | 0 | 1 | 1 | 0 |
| Eddie Shack | 4 | 0 | 1 | 1 | 15 |
| Keith McCreary | 1 | 0 | 0 | 0 | 2 |
| Dave Burrows | 4 | 0 | 0 | 0 | 4 |
| Steve Cardwell | 4 | 0 | 0 | 0 | 2 |
| Val Fonteyne | 4 | 0 | 0 | 0 | 2 |
| Duane Rupp | 4 | 0 | 0 | 0 | 6 |
| Jim Rutherford | 4 | 0 | 0 | 0 | 0 |
| Bryan Watson | 4 | 0 | 0 | 0 | 21 |
| | | | | | |

1975

| PLAYER | GP | G | Α | PTS | PIM | |
|------------------|----|---|---|-----|-----|--|
| Bob Kelly | 9 | 5 | 3 | 8 | 17 | |
| Ron Stackhouse | 9 | 2 | 6 | 8 | 10 | |
| Pierre Larouche | 9 | 2 | 5 | 7 | 2 | |
| Vic Hadfield | 9 | 4 | 2 | 6 | 0 | |
| Lowell MacDonald | 9 | 4 | 2 | 6 | 4 | |
| Jean Pronovost | 9 | 3 | 3 | 6 | 6 | |
| Chuck Arnason | 9 | 2 | 4 | 6 | 4 | |
| Syl Apps | 9 | 2 | 3 | 5 | 9 | |
| Colin Campbell | 9 | 1 | 3 | 4 | 21 | |
| Ron Schock | 9 | 0 | 4 | 4 | 10 | |
| Dave Burrows | 9 | 1 | 1 | 2 | 12 | |
| Rick Kehoe | 9 | 0 | 2 | 2 | 0 | |
| Pete Laframboise | 9 | 1 | 0 | 1 | 0 | |
| Dennis Owchar | 6 | 0 | 1 | 1 | 4 | |
| Bob Paradise | 6 | 0 | 1 | 1 | 17 | |
| Bob McManama | 8 | 0 | 1 | 1 | 6 | |
| Larry Bignell | 3 | 0 | 0 | 0 | 2 | |
| Barry Wilkins | 3 | 0 | 0 | 0 | 0 | |
| Gary Inness | 9 | 0 | 0 | 0 | 2 | |
| Lew Morrison | 9 | 0 | 0 | 0 | 0 | |

GOALTENDERS

| GOALIE | W-L | GP | MP | GA | SO | GAA |
|-------------|-----|----|-----|----|----|------|
| Les Binkley | 5-2 | 7 | 428 | 15 | 0 | 2.10 |
| Al Smith | 1-2 | 3 | 180 | 10 | Ω | 3.33 |

GOALTENDERS

| GOALIE | W-L | GP | MP | GA | SO | GAA |
|----------------|-----|----|-----|----|----|------|
| Jim Rutherford | 0-4 | 4 | 240 | 14 | 0 | 3.50 |

GOALTENDERS

| GUALIE | VV - L | GP | MP | GA | SU | GAA |
|-------------|--------|----|-----|----|----|------|
| Gary Inness | 5-4 | 9 | 540 | 24 | 0 | 2.67 |

YEAR-BY-YEAR PLAYOFF STATS CONTINUED

1976

| PLAYER | GP | G | Α | PTS | PIM |
|------------------|----|---|---|-----|-----|
| Stan Gilbertson | 3 | 1 | 1 | 2 | 2 |
| Vic Hadfield | 3 | 1 | 0 | 1 | 11 |
| Lowell MacDonald | 3 | 1 | 0 | 1 | 0 |
| Syl Apps | 3 | 0 | 1 | 1 | 0 |
| Pierre Larouche | 3 | 0 | 1 | 1 | 0 |
| Ron Schock | 3 | 0 | 1 | 1 | 0 |
| Ed Van Impe | 3 | 0 | 1 | 1 | 2 |
| Barry Wilkins | 3 | 0 | 1 | 1 | 4 |
| Dennis Owchar | 2 | 0 | 0 | 0 | 2 |
| Dave Burrows | 3 | 0 | 0 | 0 | 0 |
| Colin Campbell | 3 | 0 | 0 | 0 | 0 |
| Rick Kehoe | 3 | 0 | 0 | 0 | 0 |
| Bob Kelly | 3 | 0 | 0 | 0 | 2 |
| Lew Morrison | 3 | 0 | 0 | 0 | 0 |
| Simon Nolet | 3 | 0 | 0 | 0 | 0 |
| Michel Plasse | 3 | 0 | 0 | 0 | 0 |
| Jean Pronovost | 3 | 0 | 0 | 0 | 2 |
| Ron Stackhouse | 3 | 0 | 0 | 0 | 0 |

1977

| PLAYER | GP | G | Α | PTS | PIM |
|------------------|----|---|---|-----|-----|
| Jean Pronovost | 3 | 2 | 1 | 3 | 2 |
| Ron Stackhouse | 3 | 2 | 1 | 3 | 0 |
| Lowell MacDonald | 3 | 1 | 2 | 3 | 4 |
| Pierre Larouche | 3 | 0 | 3 | 3 | 0 |
| Blair Chapman | 3 | 1 | 1 | 2 | 7 |
| Greg Malone | 3 | 1 | 1 | 2 | 2 |
| Dave Burrows | 3 | 0 | 2 | 2 | 0 |
| Rick Kehoe | 3 | 0 | 2 | 2 | 0 |
| Syl Apps | 3 | 1 | 0 | 1 | 12 |
| Mario Faubert | 3 | 1 | 0 | 1 | 2 |
| Bob Kelly | 3 | 1 | 0 | 1 | 4 |
| Russ Anderson | 3 | 0 | 1 | 1 | 14 |
| Don Awrey | 3 | 0 | 1 | 1 | 0 |
| Wayne Bianchin | 3 | 0 | 1 | 1 | 6 |
| Ron Schock | 3 | 0 | 1 | 1 | 0 |
| Lew Morrison | 1 | 0 | 0 | 0 | 0 |
| Mike Corrigan | 2 | 0 | 0 | 0 | 0 |
| Denis Herron | 3 | 0 | 0 | 0 | 5 |
| | | | | | |

1979

| PLAYER | GP | G | Α | PTS | PIM |
|------------------|----|---|---|-----|-----|
| Orest Kindrachuk | 7 | 4 | 1 | 5 | 7 |
| Colin Campbell | 7 | 1 | 4 | 5 | 30 |
| Tom Bladon | 7 | 0 | 4 | 4 | 2 |
| Jim Hamilton | 5 | 3 | 0 | 3 | 0 |
| George Ferguson | 7 | 2 | 1 | 3 | 0 |
| Gary McAdam | 7 | 2 | 1 | 3 | 0 |
| Gregg Sheppard | 7 | 1 | 2 | 3 | 0 |
| Peter Lee | 7 | 0 | 3 | 3 | 0 |
| Rod Schutt | 7 | 2 | 0 | 2 | 4 |
| Rick Kehoe | 7 | 0 | 2 | 2 | 0 |
| Ross Lonsberry | 7 | 0 | 2 | 2 | 9 |
| Blair Chapman | 7 | 1 | 0 | 1 | 2 |
| Pete Mahovlich | 2 | 0 | 1 | 1 | 0 |
| Jacques Cossette | 3 | 0 | 1 | 1 | 4 |
| Greg Malone | 7 | 0 | 1 | 1 | 10 |
| Russ Anderson | 2 | 0 | 0 | 0 | 0 |
| Lex Hudson | 2 | 0 | 0 | 0 | 0 |
| Bob Paradise | 2 | 0 | 0 | 0 | 0 |
| Randy Carlyle | 7 | 0 | 0 | 0 | 12 |
| Denis Herron | 7 | 0 | 0 | 0 | 0 |
| Ron Stackhouse | 7 | 0 | 0 | 0 | 4 |

GOALTENDERS

| GOALIE | W-L | GP | MP | GA | S0 | GAA |
|---------------|-----|----|-----|----|----|------|
| Michel Plasse | 1-2 | 3 | 180 | 8 | 1 | 2.67 |

GOALTENDERS

| GOALIE | W-L | GP | MP | GΑ | SO | GAA |
|--------------|-----|----|-----|----|----|------|
| Denis Herron | 1-2 | 3 | 180 | 11 | n | 3 67 |

GOALTENDERS

| GUALIE | VV - L | GP | MP | ĠΑ | SU | GAA |
|--------------|--------|----|-----|----|----|------|
| Denis Herron | 2-5 | 7 | 421 | 24 | 0 | 3.42 |

YEAR-BY-YEAR PLAYOFF STATS CONTINUED

1980

| PLAYER | GP | G | Α | PTS | PIM |
|----------------|----|---|---|-----|-----|
| Michel Briere | 10 | 5 | 3 | 8 | 17 |
| Jean Pronovost | 10 | 3 | 4 | 7 | 2 |
| Dean Prentice | 10 | 2 | 5 | 7 | 8 |
| Ron Shock | 10 | 1 | 6 | 7 | 7 |
| Ken Schinkel | 10 | 4 | 1 | 5 | 4 |
| Duane Rupp | 6 | 2 | 2 | 4 | 2 |
| Keith McCreary | 10 | 0 | 4 | 4 | 4 |
| Nick Harbaruk | 10 | 3 | 0 | 3 | 20 |
| Wally Boyer | 10 | 1 | 2 | 3 | 0 |
| Dunc McCallum | 10 | 1 | 2 | 3 | 12 |
| Bob Woytowich | 10 | 1 | 2 | 3 | 2 |
| Jim Morrison | 8 | 0 | 3 | 3 | 10 |
| Val Fonteyne | 10 | 0 | 2 | 2 | 0 |
| Glen Sather | 10 | 0 | 2 | 2 | 17 |
| Bryan Hextall | 10 | 0 | 1 | 1 | 34 |
| Tracy Pratt | 10 | 0 | 1 | 1 | 51 |
| Al Smith | 3 | 0 | 0 | 0 | 0 |
| Bob Blackburn | 6 | 0 | 0 | 0 | 4 |
| Les Binkley | 7 | 0 | 0 | 0 | 0 |
| Bryan Watson | 10 | 0 | 0 | 0 | 17 |

1981

| PLAYER | GP | G | Α | PTS | PIM |
|-----------------|----|---|---|-----|-----|
| Randy Carlyle | 5 | 4 | 5 | 9 | 9 |
| George Ferguson | 5 | 2 | 6 | 8 | 9 |
| Mike Bullard | 4 | 3 | 3 | 6 | 0 |
| Rod Schutt | 5 | 3 | 3 | 6 | 16 |
| Gregg Sheppard | 5 | 2 | 4 | 6 | 2 |
| Greg Malone | 5 | 2 | 3 | 5 | 16 |
| Peter Lee | 5 | 0 | 4 | 4 | 4 |
| Mark Johnson | 5 | 2 | 1 | 3 | 6 |
| Rick Kehoe | 5 | 0 | 3 | 3 | 0 |
| Mario Faubert | 5 | 1 | 1 | 2 | 4 |
| Pat Price | 5 | 1 | 1 | 2 | 21 |
| Paul Gardner | 5 | 1 | 0 | 1 | 8 |
| Marc Chorney | 2 | 0 | 1 | 1 | 2 |
| Ron Stackhouse | 4 | 0 | 1 | 1 | 6 |
| Paul Baxter | 5 | 0 | 1 | 1 | 28 |
| Gary Rissling | 5 | 0 | 1 | 1 | 4 |
| Dave Burrows | 1 | 0 | 0 | 0 | 0 |
| Jim Hamilton | 1 | 0 | 0 | 0 | 0 |
| Ross Lonsberry | 5 | 0 | 0 | 0 | 2 |
| Greg Millen | 5 | 0 | 0 | 0 | 0 |
| | | | | | |

1982

| PLAYER | GP | G | Α | PTS | PIM |
|-------------------|----|---|---|-----|-----|
| Paul Gardner | 5 | 1 | 5 | 6 | 2 |
| Rick Kehoe | 5 | 2 | 3 | 5 | 2 |
| Pat Boutette | 5 | 3 | 1 | 4 | 8 |
| Randy Carlyle | 5 | 1 | 3 | 4 | 16 |
| Andre St. Laurent | 5 | 2 | 1 | 3 | 8 |
| Rod Schutt | 5 | 1 | 2 | 3 | 0 |
| Greg Hotham | 5 | 0 | 3 | 3 | 6 |
| Mike Bullard | 5 | 1 | 1 | 2 | 4 |
| Rick MacLeish | 5 | 1 | 1 | 2 | 0 |
| Kevin McClelland | 5 | 1 | 1 | 2 | 5 |
| George Ferguson | 5 | 0 | 1 | 1 | 0 |
| Steve Gatzos | 1 | 0 | 0 | 0 | 0 |
| Ron Stackhouse | 1 | 0 | 0 | 0 | 0 |
| Bobby Simpson | 2 | 0 | 0 | 0 | 0 |
| Randy Boyd | 3 | 0 | 0 | 0 | 11 |
| Peter Lee | 3 | 0 | 0 | 0 | 0 |
| Greg Malone | 3 | 0 | 0 | 0 | 4 |
| Pat Graham | 4 | 0 | 0 | 0 | 2 |
| Paul Baxter | 5 | 0 | 0 | 0 | 14 |
| Marc Chorney | 5 | 0 | 0 | 0 | 0 |
| Michel Dion | 5 | 0 | 0 | 0 | 0 |
| Pat Price | 5 | 0 | 0 | 0 | 28 |

GOALTENDERS

| GOALIE | W-L | GP | MP | GA | S0 | GAA |
|-------------|-----|----|-----|----|----|------|
| Greg Millen | 2-3 | 5 | 300 | 21 | 0 | 4.20 |

GOALTENDERS

| GOALIE | W-L | GP | MP | GA | S0 | GAA |
|-------------|-----|----|-----|----|----|------|
| Grea Millen | 2-3 | 5 | 325 | 19 | 0 | 3.51 |

GOALTENDERS

| GUALIE | VV - L | GP | MP | GA | SU | GAA |
|-------------|--------|----|-----|----|----|------|
| Michel Dion | 2-3 | 5 | 304 | 22 | 0 | 4.34 |

1989

| PLAYER | GP | G | Α | PTS | PIM |
|-------------------|----|----|----|-----|-----|
| Mario Lemieux | 11 | 12 | 7 | 19 | 16 |
| Paul Coffey | 11 | 2 | 13 | 15 | 31 |
| Kevin Stevens | 11 | 3 | 7 | 10 | 16 |
| Dan Quinn | 11 | 6 | 3 | 9 | 10 |
| John Cullen | 11 | 3 | 6 | 9 | 28 |
| Zarley Zalapski | 11 | 1 | 8 | 9 | 13 |
| Rob Brown | 11 | 5 | 3 | 8 | 22 |
| Randy Cunneyworth | 11 | 3 | 5 | 8 | 26 |
| Jock Callander | 10 | 2 | 5 | 7 | 10 |
| Phil Bourque | 11 | 4 | 1 | 5 | 66 |
| Jim Johnson | 11 | 0 | 5 | 5 | 44 |
| Troy Loney | 11 | 1 | 3 | 4 | 24 |
| Bob Errey | 11 | 1 | 2 | 3 | 12 |
| Gord Dineen | 11 | 0 | 2 | 2 | 8 |
| Dave McLlwain | 3 | 0 | 1 | 1 | 0 |
| Dave Hannan | 8 | 0 | 1 | 1 | 4 |
| Randy Hillier | 9 | 0 | 1 | 1 | 49 |
| Tom Barrasso | 11 | 0 | 1 | 1 | 8 |
| Steve Dykstra | 1 | 0 | 0 | 0 | 2 |
| Wendell Young | 1 | 0 | 0 | 0 | 10 |
| Richard Zemlak | 1 | 0 | 0 | 0 | 10 |
| Chris Dahlquist | 2 | 0 | 0 | 0 | 0 |
| Jay Caufield | 9 | 0 | 0 | 0 | 28 |
| Rod Buskas | 10 | 0 | 0 | 0 | 23 |

GOALTENDERS

| GOALIE | W-L | GP | MP | GA | S0 | GAA |
|---------------|-----|-----|-----|-----|----|------|
| Tom Barrasso | 7-4 | 11 | 631 | 40 | 0 | 3.80 |
| Mandall Varia | 0.0 | - 1 | 70 | - 1 | 0 | 1 - |

1991

| PLAYER | GP | G | Α | PTS | PIM |
|-------------------|----|----|----|-----|-----|
| Mario Lemieux | 23 | 16 | 28 | 44 | 16 |
| Mark Recchi | 24 | 10 | 24 | 34 | 33 |
| Kevin Stevens | 24 | 17 | 16 | 33 | 53 |
| Larry Murphy | 23 | 5 | 18 | 23 | 44 |
| Joe Mullen | 22 | 8 | 9 | 17 | 4 |
| Ron Francis | 24 | 7 | 10 | 17 | 24 |
| Phil Bourque | 24 | 6 | 7 | 13 | 16 |
| Jaromir Jagr | 24 | 3 | 10 | 13 | 6 |
| Paul Coffey | 12 | 2 | 9 | 11 | 6 |
| Bob Errey | 24 | 5 | 2 | 7 | 29 |
| Bryan Trottier | 23 | 3 | 4 | 7 | 49 |
| Scott Young | 17 | 1 | 6 | 7 | 2 |
| Ulf Samuelsson | 20 | 3 | 2 | 5 | 34 |
| Jiri Hrdina | 14 | 2 | 2 | 4 | 6 |
| Troy Loney | 24 | 2 | 2 | 4 | 41 |
| Paul Stanton | 22 | 1 | 2 | 3 | 24 |
| Gordie Roberts | 24 | 1 | 2 | 3 | 63 |
| Peter Taglianetti | 19 | 0 | 3 | 3 | 49 |
| Grant Jennings | 13 | 1 | 1 | 2 | 16 |
| Jim Paek | 8 | 1 | 0 | 1 | 2 |
| Randy Gilhen | 16 | 1 | 0 | 1 | 14 |
| Frank Pietrangelo | 5 | 0 | 1 | 1 | 2 |
| Tom Barrasso | 20 | 0 | 1 | 1 | 2 |
| Randy Hillier | 8 | 0 | 0 | 0 | 24 |

GOALTENDERS

| GOALIE | W-L | GP | MP | GA | SO | GAA |
|-------------------|------|----|------|----|----|------|
| Tom Barrasso | 12-7 | 20 | 1175 | 51 | 1 | 2.60 |
| Frank Pietrangelo | 4-1 | 5 | 288 | 15 | 1 | 3.12 |

1992

| PLAYER | GP | G | Α | PTS | PIM |
|------------------|----|----|----|-----|-----|
| Mario Lemieux | 15 | 16 | 18 | 34 | 2 |
| Kevin Stevens | 21 | 13 | 15 | 28 | 28 |
| Ron Francis | 21 | 8 | 19 | 27 | 6 |
| Jaromir Jagr | 21 | 11 | 13 | 24 | 6 |
| Rick Tocchet | 14 | 6 | 13 | 19 | 24 |
| Larry Murphy | 21 | 6 | 10 | 16 | 19 |
| Troy Loney | 21 | 4 | 5 | 9 | 32 |
| Shawn McEachern | 19 | 2 | 7 | 9 | 4 |
| Paul Stanton | 21 | 1 | 7 | 8 | 42 |
| Bryan Trottier | 21 | 4 | 3 | 7 | 8 |
| Phil Bourque | 21 | 3 | 4 | 7 | 25 |
| Joe Mullen | 9 | 3 | 1 | 4 | 4 |
| Jock Callander | 12 | 1 | 3 | 4 | 2 |
| Jim Paek | 19 | 0 | 4 | 4 | 6 |
| Bob Errey | 14 | 3 | 0 | 3 | 10 |
| Kjell Samuelsson | 15 | 0 | 3 | 3 | 12 |
| Dave Michayluk | 7 | 1 | 1 | 2 | 0 |
| Gordie Roberts | 19 | 0 | 2 | 2 | 32 |
| Tom Barrasso | 21 | 0 | 2 | 2 | 4 |
| Jiri Hrdina | 21 | 0 | 2 | 2 | 16 |
| Ulf Samuelsson | 21 | 0 | 2 | 2 | 39 |
| Mike Needham | 5 | 1 | 0 | 1 | 2 |
| Ken Wregget | 1 | 0 | 0 | 0 | 0 |
| Jay Caufield | 5 | 0 | 0 | 0 | 2 |
| Grant Jennings | 10 | 0 | 0 | 0 | 12 |

| GOALIE | W-L | GP | MP | GA | SO | GAA |
|--------------|------|----|------|----|----|------|
| Tom Barrasso | 16-5 | 21 | 1233 | 58 | 1 | 2.82 |
| Ken Wregget | 0-0 | 1 | 40 | 4 | 0 | 6.00 |

1993

| PLAYER | GP | G | Α | PTS | PIM |
|-------------------|----|---|----|-----|-----|
| Mario Lemieux | 11 | 8 | 10 | 18 | 10 |
| Ron Francis | 12 | 6 | 11 | 17 | 19 |
| Kevin Stevens | 12 | 5 | 11 | 16 | 22 |
| Rick Tocchet | 12 | 7 | 6 | 13 | 24 |
| Larry Murphy | 12 | 2 | 11 | 13 | 10 |
| Jaromir Jagr | 12 | 5 | 4 | 9 | 23 |
| Joe Mullen | 12 | 4 | 2 | 6 | 6 |
| Ulf Samuelsson | 12 | 1 | 5 | 6 | 24 |
| Mike Ramsey | 12 | 0 | 6 | 6 | 4 |
| Jeff Daniels | 12 | 3 | 2 | 5 | 0 |
| Shawn McEachern | 12 | 3 | 2 | 5 | 10 |
| Troy Loney | 10 | 1 | 4 | 5 | 0 |
| Dave Tippett | 12 | 1 | 4 | 5 | 14 |
| Martin Straka | 11 | 2 | 1 | 3 | 2 |
| Peter Taglianetti | 11 | 1 | 2 | 3 | 16 |
| Tom Barrasso | 12 | 0 | 3 | 3 | 4 |
| Kjell Samuelsson | 12 | 0 | 3 | 3 | 2 |
| Mike Needham | 9 | 1 | 0 | 1 | 2 |
| Paul Stanton | 1 | 0 | 1 | 1 | 0 |
| Mike Stapleton | 4 | 0 | 0 | 0 | 0 |
| Grant Jennings | 12 | 0 | 0 | 0 | 8 |
| | | | | | |

1994

| PLAYER | GP | G | Α | PTS | PIM |
|-------------------|----|---|---|-----|-----|
| Mario Lemieux | 6 | 4 | 3 | 7 | 2 |
| Jaromir Jagr | 6 | 2 | 4 | 6 | 16 |
| Rick Tocchet | 6 | 2 | 3 | 5 | 20 |
| Larry Murphy | 6 | 0 | 5 | 5 | 0 |
| Kevin Stevens | 6 | 1 | 1 | 2 | 10 |
| Peter Taglianetti | 5 | 0 | 2 | 2 | 16 |
| Ron Francis | 6 | 0 | 2 | 2 | 6 |
| Shawn McEachern | 6 | 1 | 0 | 1 | 2 |
| Joe Mullen | 6 | 1 | 0 | 1 | 2 |
| Martin Straka | 6 | 1 | 0 | 1 | 2 |
| Greg Brown | 6 | 0 | 1 | 1 | 4 |
| Ulf Samuelsson | 6 | 0 | 1 | 1 | 18 |
| Larry DePalma | 1 | 0 | 0 | 0 | 0 |
| Greg Hawgood | 1 | 0 | 0 | 0 | 0 |
| Mike Ramsey | 1 | 0 | 0 | 0 | 0 |
| Bryan Trottier | 2 | 0 | 0 | 0 | 0 |
| Grant Jennings | 3 | 0 | 0 | 0 | 2 |
| Jim McKenzie | 3 | 0 | 0 | 0 | 0 |
| Chris Tamer | 5 | 0 | 0 | 0 | 2 |
| Tom Barrasso | 6 | 0 | 0 | 0 | 4 |
| Doug Brown | 6 | 0 | 0 | 0 | 2 |
| Kjell Samuelsson | 6 | 0 | 0 | 0 | 26 |
| Tomas Sandstrom | 6 | 0 | 0 | 0 | 4 |

1995

| PLAYER | GP | G | Α | PTS | PIM |
|-------------------|----|----|----|-----|-----|
| Ron Francis | 12 | 6 | 13 | 19 | 4 |
| Jaromir Jagr | 12 | 10 | 5 | 15 | 6 |
| Larry Murphy | 12 | 2 | 13 | 15 | 0 |
| Luc Robitaille | 12 | 7 | 4 | 11 | 26 |
| Kevin Stevens | 12 | 4 | 7 | 11 | 21 |
| Tomas Sandstrom | 12 | 3 | 3 | 6 | 16 |
| Norm Maciver | 12 | 1 | 4 | 5 | 8 |
| Troy Murray | 12 | 2 | 1 | 3 | 12 |
| Joe Mullen | 12 | 0 | 3 | 3 | 4 |
| Chris Joseph | 10 | 1 | 1 | 2 | 12 |
| Ulf Samuelsson | 7 | 0 | 2 | 2 | 8 |
| John Cullen | 9 | 0 | 2 | 2 | 8 |
| Shawn McEachern | 11 | 0 | 2 | 2 | 8 |
| Francois Leroux | 12 | 0 | 2 | 2 | 14 |
| Len Barrie | 4 | 1 | 0 | 1 | 8 |
| Kjell Samuelsson | 11 | 0 | 1 | 1 | 32 |
| Drake Berehowsky | 1 | 0 | 0 | 0 | 0 |
| Tom Barrasso | 2 | 0 | 0 | 0 | 2 |
| Richard Park | 3 | 0 | 0 | 0 | 2 |
| Peter Taglianetti | 4 | 0 | 0 | 0 | 2 |
| Chris Tamer | 4 | 0 | 0 | 0 | 18 |
| Rusty Fitzgerald | 5 | 0 | 0 | 0 | 4 |
| Jim McKenzie | 5 | 0 | 0 | 0 | 4 |
| lan Moran | 8 | 0 | 0 | 0 | 0 |
| Mike Hudson | 11 | 0 | 0 | 0 | 6 |
| Ken Wregget | 11 | 0 | 0 | 0 | 7 |

GOALTENDERS

| GOALIE | W-L | GP | MP | GA | S0 | GAA |
|--------------|-----|----|-----|----|----|------|
| Tom Barrasso | 7-5 | 12 | 722 | 35 | 2 | 2.91 |

GOALTENDERS

| GOALIE | W-L | GP | MP | GA | SO | GAA |
|--------------|-----|----|-----|----|----|------|
| Tom Barrasso | 2-4 | 6 | 356 | 17 | 0 | 2.87 |

| GUALIE | W-L | GP | MP | GA | 80 | GAA |
|--------------|-----|----|-----|----|----|------|
| Ken Wregget | 5-6 | 11 | 661 | 33 | 1 | 3.00 |
| Tom Barrasso | 0-1 | 2 | 80 | 8 | 0 | 6.00 |

1996

| PLAYER | GP | G | Α | PTS | PIM |
|------------------|----|----|----|-----|-----|
| Mario Lemieux | 18 | 11 | 16 | 27 | 33 |
| Jaromir Jagr | 18 | 11 | 12 | 23 | 18 |
| Petr Nedved | 18 | 10 | 10 | 20 | 16 |
| Sergei Zubov | 18 | 1 | 14 | 15 | 26 |
| J.J. Daigneault | 17 | 1 | 9 | 10 | 36 |
| Bryan Smolinski | 18 | 5 | 4 | 9 | 10 |
| Ron Francis | 11 | 3 | 6 | 9 | 4 |
| Dave Roche | 16 | 2 | 7 | 9 | 26 |
| Glen Murray | 18 | 2 | 6 | 8 | 10 |
| Chris Tamer | 18 | 0 | 7 | 7 | 24 |
| Tomas Sandstrom | 18 | 4 | 2 | 6 | 30 |
| Kevin Miller | 18 | 3 | 2 | 5 | 8 |
| Joe Dziedzic | 16 | 1 | 2 | 3 | 19 |
| Brad Lauer | 12 | 1 | 1 | 2 | 4 |
| Francois Leroux | 18 | 1 | 1 | 2 | 20 |
| Chris Joseph | 15 | 1 | 0 | 1 | 8 |
| Ken Wregget | 9 | 0 | 1 | 1 | 0 |
| Dmitri Mironov | 15 | 0 | 1 | 1 | 10 |
| Neil Wilkinson | 15 | 0 | 1 | 1 | 14 |
| Richard Park | 1 | 0 | 0 | 0 | 0 |
| Corey Foster | 3 | 0 | 0 | 0 | 4 |
| Stefan Bergkvist | 4 | 0 | 0 | 0 | 2 |
| Dave McLlwain | 6 | 0 | 0 | 0 | 0 |
| Alek Stojanov | 9 | 0 | 0 | 0 | 19 |
| Tom Barrasso | 10 | 0 | 0 | 0 | 8 |

1997

| PLAYER | GP | G | Α | PTS | PIM |
|--------------------|----|---|---|-----|-----|
| Jaromir Jagr | 5 | 4 | 4 | 8 | 4 |
| Mario Lemieux | 5 | 3 | 3 | 6 | 4 |
| Ron Francis | 5 | 1 | 2 | 3 | 2 |
| lan Moran | 5 | 1 | 2 | 3 | 4 |
| Petr Nedved | 5 | 1 | 2 | 3 | 12 |
| Jason Woolley | 5 | 0 | 3 | 3 | 0 |
| Kevin Hatcher | 5 | 1 | 1 | 2 | 4 |
| Greg Johnson | 5 | 1 | 0 | 1 | 2 |
| Ed Olczyk | 5 | 1 | 0 | 1 | 12 |
| Fredrik Olausson | 4 | 0 | 1 | 1 | 0 |
| Stu Barnes | 5 | 0 | 1 | 1 | 0 |
| Joe Dziedzic | 5 | 0 | 1 | 1 | 4 |
| Alex Hicks | 5 | 0 | 1 | 1 | 2 |
| Joe Mullen | 1 | 0 | 0 | 0 | 0 |
| Francois Leroux | 3 | 0 | 0 | 0 | 0 |
| Craig Muni | 3 | 0 | 0 | 0 | 0 |
| Chris Tamer | 4 | 0 | 0 | 0 | 4 |
| Josef Beranek | 5 | 0 | 0 | 0 | 2 |
| Darius Kasparaitis | 5 | 0 | 0 | 0 | 6 |
| Neil Wilkinson | 5 | 0 | 0 | 0 | 4 |
| Ken Wregget | 5 | 0 | 0 | 0 | 2 |
| | | | | | |

1998

| PLAYER | GP | G | Α | PTS | PIM |
|--------------------|----|---|---|-----|-----|
| Jaromir Jagr | 6 | 4 | 5 | 9 | 2 |
| Stu Barnes | 6 | 3 | 3 | 6 | 2 |
| Ron Francis | 6 | 1 | 5 | 6 | 2 |
| Jiri Slegr | 6 | 0 | 4 | 4 | 2 |
| Robert Lang | 6 | 0 | 3 | 3 | 2 |
| Fredrik Olausson | 6 | 0 | 3 | 3 | 2 |
| Ed Olczyk | 6 | 2 | 0 | 2 | 4 |
| Martin Straka | 6 | 2 | 0 | 2 | 2 |
| Rob Brown | 6 | 1 | 0 | 1 | 4 |
| Kevin Hatcher | 6 | 1 | 0 | 1 | 12 |
| Brad Werenka | 6 | 1 | 0 | 1 | 8 |
| Aleksey Morozov | 6 | 0 | 1 | 1 | 2 |
| Chris Tamer | 6 | 0 | 1 | 1 | 4 |
| Tyler Wright | 6 | 0 | 1 | 1 | 4 |
| Tuomas Gronman | 1 | 0 | 0 | 0 | 0 |
| Andreas Johansson | 1 | 0 | 0 | 0 | 0 |
| Darius Kasparaitis | 5 | 0 | 0 | 0 | 8 |
| Sean Pronger | 5 | 0 | 0 | 0 | 4 |
| Tom Barrasso | 6 | 0 | 0 | 0 | 2 |
| Alex Hicks | 6 | 0 | 0 | 0 | 2 |
| lan Moran | 6 | 0 | 0 | 0 | 2 |
| | | | | | |

GOALTENDERS

| GOALIE | W-L | GP | MP | GA | SO | GAA |
|--------------|-----|----|-----|----|----|------|
| Ken Wregget | 7-2 | 9 | 599 | 23 | 0 | 2.30 |
| Tom Barrasso | 4-5 | 10 | 558 | 26 | 1 | 2.80 |

GOALTENDERS

| GOALIE | W-L | GP | MP | GA | SO | GAA |
|-------------|-----|----|-----|----|----|------|
| Ken Wregget | 1-4 | 5 | 297 | 18 | 0 | 3.64 |

| GOALIE | W-L | GP | MP | GA | SO | GAA |
|--------------|-----|----|-----|----|----|------|
| Tom Barrasso | 2-4 | 6 | 376 | 17 | n | 2 71 |

1999

| PLAYER | GP | G | Α | PTS | PIM |
|-------------------|----|---|---|-----|-----|
| Martin Straka | 13 | 6 | 9 | 15 | 6 |
| Jaromir Jagr | 9 | 5 | 7 | 12 | 16 |
| Alex Kovalev | 10 | 5 | 7 | 12 | 14 |
| Kip Miller | 13 | 2 | 7 | 9 | 19 |
| German Titov | 11 | 3 | 5 | 8 | 4 |
| Rob Brown | 13 | 2 | 5 | 7 | 8 |
| Jan Hrdina | 13 | 4 | 1 | 5 | 12 |
| Kevin Hatcher | 13 | 2 | 3 | 5 | 4 |
| Jiri Slegr | 13 | 1 | 3 | 4 | 12 |
| Aleksey Morozov | 10 | 1 | 1 | 2 | 0 |
| Brad Werenka | 13 | 1 | 1 | 2 | 6 |
| Robert Lang | 12 | 0 | 2 | 2 | 0 |
| lan Moran | 13 | 0 | 2 | 2 | 8 |
| Greg Andrusak | 12 | 1 | 0 | 1 | 6 |
| Bobby Dollas | 13 | 1 | 0 | 1 | 6 |
| Dan Kesa | 13 | 1 | 0 | 1 | 0 |
| Maxim Galanov | 1 | 0 | 0 | 0 | 0 |
| Victor Ignatjev | 1 | 0 | 0 | 0 | 2 |
| Todd Hlushko | 2 | 0 | 0 | 0 | 0 |
| Brian Bonin | 3 | 0 | 0 | 0 | 0 |
| Martin Sonnenberg | 7 | 0 | 0 | 0 | 0 |
| Matthew Barnaby | 13 | 0 | 0 | 0 | 35 |
| Tom Barrasso | 13 | 0 | 0 | 0 | 4 |
| Tyler Wright | 13 | 0 | 0 | 0 | 19 |

2000

| PLAYER | GP | G | Α | PTS | PIM |
|--------------------|----|---|---|-----|-----|
| Jaromir Jagr | 11 | 8 | 8 | 16 | 6 |
| Jan Hrdina | 9 | 4 | 8 | 12 | 2 |
| Martin Straka | 11 | 3 | 9 | 12 | 10 |
| Robert Lang | 11 | 3 | 3 | 6 | 0 |
| Janne Laukkanen | 11 | 2 | 4 | 6 | 10 |
| Alex Kovalev | 11 | 1 | 5 | 6 | 10 |
| Jiri Slegr | 10 | 2 | 3 | 5 | 19 |
| Tyler Wright | 11 | 3 | 1 | 4 | 17 |
| Rob Brown | 11 | 1 | 2 | 3 | 0 |
| Josef Beranek | 11 | 0 | 3 | 3 | 4 |
| Rene Corbet | 7 | 1 | 1 | 2 | 9 |
| Darius Kasparaitis | 11 | 1 | 1 | 2 | 10 |
| Matthew Barnaby | 11 | 0 | 2 | 2 | 29 |
| Bob Boughner | 11 | 0 | 2 | 2 | 15 |
| John Slaney | 2 | 1 | 0 | 1 | 2 |
| Pat Falloon | 10 | 1 | 0 | 1 | 2 |
| Hans Jonsson | 11 | 0 | 1 | 1 | 6 |
| lan Moran | 11 | 0 | 1 | 1 | 2 |
| Peter Skudra | 1 | 0 | 0 | 0 | 0 |
| Michal Rozsival | 2 | 0 | 0 | 0 | 4 |
| Aleksey Morozov | 5 | 0 | 0 | 0 | 0 |
| Peter Popovic | 10 | 0 | 0 | 0 | 10 |
| Ron Tugnutt | 11 | 0 | 0 | 0 | 2 |
| | | | | | |

2001

| PLAYER | GP | G | Α | PTS | PIM |
|----------------------|----|---|----|-----|-----|
| Mario Lemieux | 18 | 6 | 11 | 17 | 4 |
| Martin Straka | 18 | 5 | 8 | 13 | 8 |
| Jaromir Jagr | 16 | 2 | 10 | 12 | 18 |
| Alex Kovalev | 18 | 5 | 5 | 10 | 16 |
| Andrew Ference | 18 | 3 | 7 | 10 | 16 |
| Robert Lang | 16 | 4 | 4 | 8 | 4 |
| Jan Hrdina | 18 | 2 | 5 | 7 | 8 |
| Kevin Stevens | 17 | 3 | 3 | 6 | 20 |
| Aleksey Morozov | 18 | 3 | 3 | 6 | 6 |
| Janne Laukkanen | 18 | 2 | 2 | 4 | 14 |
| Wayne Primeau | 18 | 1 | 3 | 4 | 2 |
| Darius Kasparaitis | 17 | 1 | 1 | 2 | 26 |
| Josef Beranek | 13 | 0 | 2 | 2 | 2 |
| Rene Corbet | 17 | 1 | 0 | 1 | 12 |
| Marc Bergevin | 12 | 0 | 1 | 1 | 2 |
| Bob Boughner | 18 | 0 | 1 | 1 | 22 |
| lan Moran | 18 | 0 | 1 | 1 | 4 |
| Jean-Sebastien Aubin | 1 | 0 | 0 | 0 | 0 |
| Dan LaCouture | 5 | 0 | 0 | 0 | 2 |
| Krzysztof Oliwa | 5 | 0 | 0 | 0 | 16 |
| Milan Kraft | 8 | 0 | 0 | 0 | 2 |
| Hans Jonsson | 16 | 0 | 0 | 0 | 8 |
| Johan Hedberg | 18 | 0 | 0 | 0 | 0 |

GOALTENDERS

| GOALIE | W-L | GP | MP | GA | S0 | GAA |
|--------------|-----|----|-----|----|----|------|
| Tom Barrasso | 6-7 | 13 | 787 | 35 | 1 | 2.67 |

GOALTENDERS

| GOALIE | W-L | GP | MP | GA | SO | GAA |
|--------------|-----|----|-----|----|----|------|
| Ron Tugnutt | 6-5 | 11 | 746 | 22 | 2 | 1.77 |
| Peter Skudra | 0-0 | 1 | 20 | 1 | Ω | 3.00 |

| GUALIE | W-L | GP | MP | GA | 80 | GAA | |
|---------------|-----|----|------|----|----|------|--|
| Johan Hedberg | 9-9 | 18 | 1123 | 43 | 2 | 2.30 | |
| J-S Aubin | 0-0 | 1 | 1 | 0 | 0 | 0.00 | |

2007

| PLAYER | GP | G | Α | PTS | PIM |
|-------------------|----|---|---|-----|-----|
| Sidney Crosby | 5 | 3 | 2 | 5 | 4 |
| Gary Roberts | 5 | 2 | 2 | 4 | 2 |
| Sergei Gonchar | 5 | 1 | 3 | 4 | 2 |
| Evgeni Malkin | 5 | 0 | 4 | 4 | 8 |
| Mark Recchi | 5 | 0 | 4 | 4 | 0 |
| Jordan Staal | 5 | 3 | 0 | 3 | 2 |
| Ryan Whitney | 5 | 1 | 1 | 2 | 6 |
| Michel Ouellet | 5 | 0 | 2 | 2 | 6 |
| Colby Armstrong | 5 | 0 | 1 | 1 | 11 |
| Maxime Talbot | 5 | 0 | 1 | 1 | 7 |
| Nils Ekman | 1 | 0 | 0 | 0 | 0 |
| Jocelyn Thibault | 1 | 0 | 0 | 0 | 0 |
| Georges Laraque | 2 | 0 | 0 | 0 | 0 |
| Ronald Petrovicky | 3 | 0 | 0 | 0 | 2 |
| Erik Christensen | 4 | 0 | 0 | 0 | 6 |
| Mark Eaton | 5 | 0 | 0 | 0 | 0 |
| Marc-Andre Fleury | 5 | 0 | 0 | 0 | 0 |
| Ryan Malone | 5 | 0 | 0 | 0 | 0 |
| Josef Melichar | 5 | 0 | 0 | 0 | 2 |
| Brooks Orpik | 5 | 0 | 0 | 0 | 8 |
| Jarkko Ruutu | 5 | 0 | 0 | 0 | 10 |
| Rob Scuderi | 5 | 0 | 0 | 0 | 2 |

2008

| PLAYER | GP | G | Α | PTS | PIM |
|-------------------|----|----|----|-----|-----|
| Sidney Crosby | 20 | 6 | 21 | 27 | 12 |
| Marian Hossa | 20 | 12 | 14 | 26 | 12 |
| Evgeni Malkin | 20 | 10 | 12 | 22 | 24 |
| Ryan Malone | 20 | 6 | 10 | 16 | 25 |
| Sergei Gonchar | 20 | 1 | 13 | 14 | 8 |
| Petr Sykora | 20 | 6 | 3 | 9 | 16 |
| Maxime Talbot | 17 | 3 | 6 | 9 | 36 |
| Jordan Staal | 20 | 6 | 1 | 7 | 14 |
| Pascal Dupuis | 20 | 2 | 5 | 7 | 18 |
| Ryan Whitney | 20 | 1 | 5 | 6 | 25 |
| Adam Hall | 17 | 3 | 1 | 4 | 8 |
| Gary Roberts | 11 | 2 | 2 | 4 | 32 |
| Tyler Kennedy | 20 | 0 | 4 | 4 | 13 |
| Jarkko Ruutu | 20 | 2 | 1 | 3 | 26 |
| Georges Laraque | 15 | 1 | 2 | 3 | 4 |
| Rob Scuderi | 20 | 0 | 3 | 3 | 2 |
| Kris Letang | 16 | 0 | 2 | 2 | 12 |
| Brooks Orpik | 20 | 0 | 2 | 2 | 18 |
| Hal Gill | 20 | 0 | 1 | 1 | 12 |
| Darryl Sydor | 4 | 0 | 0 | 0 | 2 |
| Marc-Andre Fleury | 20 | 0 | 0 | 0 | 2 |
| | | | | | |

2009

| PLAYER | GP | G | Α | PTS | PIM |
|-------------------|----|----|----|-----|-----|
| Evgeni Malkin | 24 | 14 | 22 | 36 | 51 |
| Sidney Crosby | 24 | 15 | 16 | 31 | 14 |
| Bill Guerin | 24 | 7 | 8 | 15 | 15 |
| Ruslan Fedotenko | 24 | 7 | 7 | 14 | 4 |
| Sergei Gonchar | 22 | 3 | 11 | 14 | 12 |
| Chris Kunitz | 24 | 1 | 13 | 14 | 19 |
| Maxime Talbot | 24 | 8 | 5 | 13 | 19 |
| Kris Letang | 23 | 4 | 9 | 13 | 26 |
| Tyler Kennedy | 24 | 5 | 4 | 9 | 4 |
| Jordan Staal | 24 | 4 | 5 | 9 | 8 |
| Mark Eaton | 24 | 4 | 3 | 7 | 10 |
| Matt Cooke | 24 | 1 | 6 | 7 | 22 |
| Miroslav Satan | 17 | 1 | 5 | 6 | 11 |
| Craig Adams | 24 | 3 | 2 | 5 | 16 |
| Rob Scuderi | 24 | 1 | 4 | 5 | 6 |
| Philippe Boucher | 9 | 1 | 3 | 4 | 4 |
| Brooks Orpik | 24 | 0 | 4 | 4 | 22 |
| Hal Gill | 24 | 0 | 2 | 2 | 6 |
| Alex Goligoski | 2 | 0 | 1 | 1 | 0 |
| Petr Sykora | 7 | 0 | 1 | 1 | 0 |
| Mathieu Garon | 1 | 0 | 0 | 0 | 0 |
| Pascal Dupuis | 16 | 0 | 0 | 0 | 8 |
| Marc-Andre Fleury | 24 | 0 | 0 | 0 | 2 |

GOALTENDERS

| GOALIE | W-L | GP | MP | GA | SO | GAA |
|-------------------|-----|----|-----|----|----|------|
| Marc-Andre Fleury | 1-4 | 5 | 287 | 18 | 0 | 3.76 |
| .Incelvn Thihault | N-N | 1 | 8 | Λ | Λ | 0.00 |

GOALTENDERS

| GOALIE | W-L | GP | MP | GA | SO | GAA |
|-------------------|------|----|------|----|----|------|
| Marc-Andre Fleury | 14-6 | 20 | 1251 | 41 | 3 | 1.97 |

| GUALIE | VV - L | GP | MP | GΑ | 50 | GAA |
|-------------------|--------|----|------|----|----|------|
| Marc-Andre Fleury | 16-8 | 24 | 1447 | 63 | 0 | 2.61 |
| Mathieu Garon | 0-0 | 1 | 24 | 0 | 0 | 0.00 |

2010

| PLAYER | GP | G | Α | PTS | PIM |
|---------------------|----|---|----|-----|-----|
| Sidney Crosby | 13 | 6 | 13 | 19 | 6 |
| Sergei Gonchar | 13 | 2 | 10 | 12 | 4 |
| Evgeni Malkin | 13 | 5 | 6 | 11 | 6 |
| Chris Kunitz | 13 | 4 | 7 | 11 | 8 |
| Bill Guerin | 11 | 4 | 5 | 9 | 2 |
| Alex Goligoski | 13 | 2 | 7 | 9 | 2 |
| Pascal Dupuis | 13 | 2 | 6 | 8 | 4 |
| Kris Letang | 13 | 5 | 2 | 7 | 6 |
| Matt Cooke | 13 | 4 | 2 | 6 | 22 |
| Maxime Talbot | 13 | 2 | 4 | 6 | 11 |
| Jordan Staal | 11 | 3 | 2 | 5 | 6 |
| Alexei Ponikarovsky | 11 | 1 | 4 | 5 | 4 |
| Craig Adams | 13 | 2 | 1 | 3 | 15 |
| Mark Eaton | 13 | 0 | 3 | 3 | 4 |
| Brooks Orpik | 13 | 0 | 2 | 2 | 12 |
| Mark Letestu | 4 | 0 | 1 | 1 | 0 |
| Chris Conner | 1 | 0 | 0 | 0 | 0 |
| Brent Johnson | 1 | 0 | 0 | 0 | 0 |
| Jay McKee | 5 | 0 | 0 | 0 | 2 |
| Ruslan Fedotenko | 6 | 0 | 0 | 0 | 4 |
| Jordan Leopold | 8 | 0 | 0 | 0 | 2 |
| Tyler Kennedy | 10 | 0 | 0 | 0 | 2 |
| Mike Rupp | 11 | 0 | 0 | 0 | 8 |
| Marc-Andre Fleury | 13 | 0 | 0 | 0 | 2 |

2011

| PLAYER | GP | G | Α | PTS | PIM |
|-------------------|----|---|---|-----|-----|
| Arron Asham | 7 | 3 | 1 | 4 | 2 |
| Maxime Talbot | 7 | 1 | 3 | 4 | 14 |
| Kris Letang | 7 | 0 | 4 | 4 | 10 |
| Tyler Kennedy | 7 | 2 | 1 | 3 | 2 |
| Jordan Staal | 7 | 1 | 2 | 3 | 2 |
| Brooks Orpik | 7 | 0 | 3 | 3 | 14 |
| Alex Kovalev | 7 | 1 | 1 | 2 | 10 |
| James Neal | 7 | 1 | 1 | 2 | 6 |
| Mike Rupp | 7 | 1 | 1 | 2 | 4 |
| Ben Lovejoy | 7 | 0 | 2 | 2 | 4 |
| Paul Martin | 7 | 0 | 2 | 2 | 2 |
| Chris Kunitz | 6 | 1 | 0 | 1 | 6 |
| Craig Adams | 7 | 1 | 0 | 1 | 2 |
| Chris Conner | 7 | 1 | 0 | 1 | 0 |
| Pascal Dupuis | 7 | 1 | 0 | 1 | 2 |
| Mark Letestu | 7 | 0 | 1 | 1 | 0 |
| Zbynek Michalek | 7 | 0 | 1 | 1 | 0 |
| Matt Niskanen | 7 | 0 | 1 | 1 | 0 |
| Brent Johnson | 1 | 0 | 0 | 0 | 2 |
| Eric Tangradi | 1 | 0 | 0 | 0 | 0 |
| Marc-Andre Fleury | 7 | 0 | 0 | 0 | 0 |
| | | | | | |

2012

| PLAYER | GP | G | Α | PTS | PIM |
|-------------------|----|---|---|-----|-----|
| Jordan Staal | 6 | 6 | 3 | 9 | 2 |
| Sidney Crosby | 6 | 3 | 5 | 8 | 9 |
| Evgeni Malkin | 6 | 3 | 5 | 8 | 6 |
| Tyler Kennedy | 6 | 3 | 3 | 6 | 2 |
| James Neal | 5 | 2 | 4 | 6 | 12 |
| Pascal Dupuis | 6 | 2 | 4 | 6 | 0 |
| Chris Kunitz | 6 | 2 | 4 | 6 | 8 |
| Steve Sullivan | 6 | 2 | 4 | 6 | 4 |
| Kris Letang | 6 | 1 | 4 | 5 | 21 |
| Matt Cooke | 6 | 0 | 4 | 4 | 16 |
| Matt Niskanen | 4 | 1 | 2 | 3 | 6 |
| Paul Martin | 3 | 1 | 0 | 1 | 0 |
| Richard Park | 2 | 0 | 1 | 1 | 2 |
| Eric Tangradi | 2 | 0 | 1 | 1 | 0 |
| Deryk Engelland | 6 | 0 | 1 | 1 | 14 |
| Marc-Andre Fleury | 6 | 0 | 1 | 1 | 0 |
| Zbynek Michalek | 6 | 0 | 1 | 1 | 0 |
| Brent Johnson | 1 | 0 | 0 | 0 | 0 |
| Ben Lovejoy | 2 | 0 | 0 | 0 | 0 |
| Arron Asham | 3 | 0 | 0 | 0 | 10 |
| Simon Despres | 3 | 0 | 0 | 0 | 2 |
| Brian Strait | 3 | 0 | 0 | 0 | 0 |
| Joe Vitale | 4 | 0 | 0 | 0 | 12 |
| Craig Adams | 5 | 0 | 0 | 0 | 19 |
| Brooks Orpik | 6 | 0 | 0 | 0 | 4 |

GOALTENDERS

| GOALIE | W-L | GP | MP | GA | S0 | GAA |
|-------------------|-----|----|-----|----|----|------|
| Marc-Andre Fleury | 7-6 | 13 | 798 | 37 | 1 | 2.78 |
| Brent Johnson | 0-0 | 1 | 31 | 1 | Ω | 1.94 |

GOALTENDERS

| GOALIE | W-L | GP | MP | GA | SO | GAA |
|-------------------|-----|----|-----|----|----|------|
| Marc-Andre Fleury | 3-4 | 7 | 405 | 17 | 1 | 2.52 |
| Brent Johnson | 0-0 | 1 | 34 | 4 | 0 | 7.06 |

| GUALIE | W-L | GP | MP | GA | 80 | GAA |
|-------------------|-----|----|-----|----|----|------|
| Marc-Andre Fleury | 2-4 | 6 | 337 | 26 | 0 | 4.63 |
| Brent Johnson | 0-0 | 1 | 20 | 2 | 0 | 6.00 |

2013

| PLAYER | GP | G | Α | PTS | PIM |
|-------------------|----|---|----|-----|-----|
| Evgeni Malkin | 15 | 4 | 12 | 16 | 26 |
| Kris Letang | 15 | 3 | 13 | 16 | 8 |
| Sidney Crosby | 14 | 7 | 8 | 15 | 8 |
| Jarome Iginla | 15 | 4 | 8 | 12 | 16 |
| Pascal Dupuis | 15 | 7 | 4 | 11 | 12 |
| Paul Martin | 15 | 2 | 9 | 11 | 4 |
| James Neal | 13 | 6 | 4 | 10 | 8 |
| Chris Kunitz | 15 | 5 | 5 | 10 | 6 |
| Tyler Kennedy | 9 | 2 | 3 | 5 | 2 |
| Brenden Morrow | 14 | 2 | 2 | 4 | 8 |
| Matt Cooke | 15 | 0 | 4 | 4 | 35 |
| Douglas Murray | 15 | 2 | 1 | 3 | 32 |
| Brandon Sutter | 15 | 2 | 1 | 3 | 0 |
| Mark Eaton | 8 | 0 | 3 | 3 | 0 |
| Jussi Jokinen | 8 | 0 | 3 | 3 | 4 |
| Brooks Orpik | 12 | 1 | 1 | 2 | 10 |
| Matt Niskanen | 15 | 0 | 2 | 2 | 11 |
| Tanner Glass | 5 | 1 | 0 | 1 | 4 |
| Beau Bennett | 6 | 1 | 0 | 1 | 0 |
| Marc-Andre Fleury | 5 | 0 | 1 | 1 | 0 |
| Joe Vitale | 6 | 0 | 1 | 1 | 6 |
| Craig Adams | 15 | 0 | 1 | 1 | 10 |
| Simon Despres | 3 | 0 | 0 | 0 | 0 |
| Deryk Engelland | 7 | 0 | 0 | 0 | 8 |
| Tomas Vokoun | 11 | 0 | 0 | 0 | 0 |

2014

| PLAYER | GP | G | Α | PIS | PIM |
|-------------------|----|---|---|-----|-----|
| Evgeni Malkin | 13 | 6 | 8 | 14 | 8 |
| Jussi Jokinen | 13 | 7 | 3 | 10 | 10 |
| Matt Niskanen | 13 | 2 | 7 | 9 | 8 |
| Sidney Crosby | 13 | 1 | 8 | 9 | 4 |
| Chris Kunitz | 13 | 3 | 5 | 8 | 16 |
| Paul Martin | 13 | 0 | 8 | 8 | 6 |
| Brandon Sutter | 13 | 5 | 2 | 7 | 2 |
| Kris Letang | 13 | 2 | 4 | 6 | 14 |
| Beau Bennett | 12 | 1 | 4 | 5 | 8 |
| James Neal | 13 | 2 | 2 | 4 | 24 |
| Olli Maatta | 13 | 0 | 4 | 4 | 0 |
| Brian Gibbons | 8 | 2 | 1 | 3 | 2 |
| Lee Stempniak | 13 | 2 | 1 | 3 | 6 |
| Brooks Orpik | 5 | 1 | 1 | 2 | 0 |
| Craig Adams | 13 | 1 | 1 | 2 | 2 |
| Robert Bortuzzo | 8 | 0 | 1 | 1 | 4 |
| Marcel Goc | 9 | 0 | 1 | 1 | 4 |
| Jayson Megna | 2 | 0 | 0 | 0 | 0 |
| Tanner Glass | 8 | 0 | 0 | 0 | 4 |
| Marc-Andre Fleury | 13 | 0 | 0 | 0 | 0 |
| Rob Scuderi | 13 | 0 | 0 | 0 | 6 |
| Joe Vitale | 13 | 0 | 0 | 0 | 4 |
| | | | | | |

2015

| PLAYER | GP | G | Α | PTS | PIM |
|-------------------|----|---|---|-----|-----|
| Sidney Crosby | 5 | 2 | 2 | 4 | 0 |
| Patric Hornqvist | 5 | 2 | 1 | 3 | 2 |
| Chris Kunitz | 5 | 1 | 2 | 3 | 8 |
| Nick Spaling | 5 | 1 | 1 | 2 | 4 |
| Brandon Sutter | 5 | 1 | 1 | 2 | 2 |
| Ian Cole | 5 | 0 | 2 | 2 | 8 |
| Steve Downie | 5 | 0 | 2 | 2 | 4 |
| Ben Lovejoy | 5 | 0 | 2 | 2 | 0 |
| Paul Martin | 5 | 0 | 2 | 2 | 2 |
| Blake Comeau | 5 | 1 | 0 | 1 | 8 |
| David Perron | 5 | 0 | 1 | 1 | 4 |
| Beau Bennett | 2 | 0 | 0 | 0 | 0 |
| Scott Wilson | 3 | 0 | 0 | 0 | 0 |
| Taylor Chorney | 5 | 0 | 0 | 0 | 2 |
| Brian Dumoulin | 5 | 0 | 0 | 0 | 0 |
| Marc-Andre Fleury | 5 | 0 | 0 | 0 | 0 |
| Maxim Lapierre | 5 | 0 | 0 | 0 | 0 |
| Evgeni Malkin | 5 | 0 | 0 | 0 | 0 |
| Rob Scuderi | 5 | 0 | 0 | 0 | 0 |
| Daniel Winnik | 5 | 0 | 0 | 0 | 2 |
| | | | | | |

GOALTENDERS

| GOALIE | W-L | GP | MP | GA | S0 | GAA |
|-------------------|-----|----|-----|----|----|------|
| Tomas Vokoun | 6-5 | 11 | 685 | 23 | 1 | 2.01 |
| Marc-Andre Fleury | 2-2 | 5 | 290 | 17 | 1 | 3.52 |

GOALTENDERS

| GOALIE | W-L | GP | MP | GA | SO | GAA |
|-------------------|-----|----|-----|----|----|------|
| Marc-Andre Fleury | 7-6 | 13 | 800 | 32 | 2 | 2.40 |

| GUALIE | VV - L | GP | MP | GА | 50 | GAA |
|-------------------|--------|----|-----|----|----|------|
| Marc-Andre Fleury | 1-4 | 5 | 312 | 11 | 0 | 2.12 |

2016

| PLAYER | GP | G | Α | PTS | PIM |
|-------------------|----|----|----|-----|-----|
| Phil Kessel | 24 | 10 | 12 | 22 | 4 |
| Sidney Crosby | 24 | 6 | 13 | 19 | 4 |
| Evgeni Malkin | 23 | 6 | 12 | 18 | 18 |
| Nick Bonino | 24 | 4 | 14 | 18 | 12 |
| Carl Hagelin | 24 | 6 | 10 | 16 | 14 |
| Kris Letang | 23 | 3 | 12 | 15 | 22 |
| Patric Hornqvist | 24 | 9 | 4 | 13 | 10 |
| Chris Kunitz | 24 | 4 | 8 | 12 | 15 |
| Conor Sheary | 23 | 4 | 6 | 10 | 8 |
| Bryan Rust | 23 | 6 | 3 | 9 | 6 |
| Brian Dumoulin | 24 | 2 | 6 | 8 | 2 |
| Olli Maatta | 18 | 0 | 7 | 7 | 4 |
| Matt Cullen | 24 | 4 | 2 | 6 | 8 |
| Ben Lovejoy | 24 | 2 | 4 | 6 | 12 |
| Trevor Daley | 15 | 1 | 5 | 6 | 10 |
| Tom Kuhnhackl | 24 | 2 | 3 | 5 | 0 |
| Eric Fehr | 23 | 3 | 1 | 4 | 6 |
| Justin Schultz | 15 | 0 | 4 | 4 | 0 |
| lan Cole | 24 | 1 | 2 | 3 | 14 |
| Beau Bennett | 1 | 0 | 0 | 0 | 0 |
| Marc-Andre Fleury | 2 | 0 | 0 | 0 | 0 |
| Derrick Pouliot | 2 | 0 | 0 | 0 | 2 |
| Oskar Sundqvist | 2 | 0 | 0 | 0 | 0 |
| Jeff Zatkoff | 2 | 0 | 0 | 0 | 0 |
| Matt Murray | 21 | 0 | 0 | 0 | 4 |

2017

| PLAYER | GP | G | Α | PTS | PIM |
|-------------------|----|----|----|-----|-----|
| Evgeni Malkin | 25 | 10 | 18 | 28 | 53 |
| Sidney Crosby | 24 | 8 | 19 | 27 | 10 |
| Phil Kessel | 25 | 8 | 15 | 23 | 2 |
| Jake Guentzel | 25 | 13 | 8 | 21 | 10 |
| Justin Schultz | 21 | 4 | 9 | 13 | 4 |
| Chris Kunitz | 20 | 2 | 9 | 11 | 27 |
| Bryan Rust | 23 | 7 | 2 | 9 | 10 |
| Patric Hornqvist | 19 | 5 | 4 | 9 | 18 |
| Matt Cullen | 25 | 2 | 7 | 9 | 24 |
| lan Cole | 25 | 0 | 9 | 9 | 22 |
| Ron Hainsey | 25 | 2 | 6 | 8 | 6 |
| Olli Maatta | 25 | 2 | 6 | 8 | 12 |
| Nick Bonino | 21 | 4 | 3 | 7 | 2 |
| Conor Sheary | 22 | 2 | 5 | 7 | 4 |
| Scott Wilson | 20 | 3 | 3 | 6 | 11 |
| Brian Dumoulin | 25 | 1 | 5 | 6 | 6 |
| Trevor Daley | 21 | 1 | 4 | 5 | 24 |
| Carter Rowney | 20 | 0 | 3 | 3 | 4 |
| Carl Hagelin | 15 | 2 | 0 | 2 | 19 |
| Tom Kuhnhackl | 11 | 1 | 1 | 2 | 4 |
| Mark Streit | 3 | 0 | 2 | 2 | 0 |
| Josh Archibald | 4 | 0 | 0 | 0 | 2 |
| Chad Ruhwedel | 6 | 0 | 0 | 0 | 4 |
| Matt Murray | 11 | 0 | 0 | 0 | 0 |
| Marc-Andre Fleury | 15 | 0 | 0 | 0 | 0 |
| | | | | | |

2018

| PLAYER | GP | G | Α | PTS | PIM |
|------------------|----|----|----|-----|-----|
| Jake Guentzel | 12 | 10 | 11 | 21 | 8 |
| Sidney Crosby | 12 | 9 | 12 | 21 | 6 |
| Patric Hornqvist | 10 | 5 | 6 | 11 | 22 |
| Kris Letang | 12 | 3 | 8 | 11 | 15 |
| Phil Kessel | 12 | 1 | 8 | 9 | 2 |
| Evgeni Malkin | 9 | 4 | 4 | 8 | 16 |
| Justin Schultz | 12 | 1 | 7 | 8 | 2 |
| Brian Dumoulin | 12 | 1 | 6 | 7 | 2 |
| Derick Brassard | 12 | 1 | 3 | 4 | 4 |
| Bryan Rust | 12 | 3 | 0 | 3 | 4 |
| Carl Hagelin | 9 | 2 | 1 | 3 | 2 |
| Riley Sheahan | 12 | 1 | 2 | 3 | 2 |
| Dominik Simon | 8 | 0 | 3 | 3 | 4 |
| Olli Maatta | 12 | 0 | 2 | 2 | 4 |
| Conor Sheary | 12 | 0 | 2 | 2 | 2 |
| Jamie Oleksiak | 12 | 1 | 0 | 1 | 7 |
| Zach Aston-Reese | 9 | 0 | 1 | 1 | 4 |
| Carter Rowney | 3 | 0 | 0 | 0 | 0 |
| Tom Kuhnhackl | 12 | 0 | 0 | 0 | 4 |
| Chad Ruhwedel | 12 | 0 | 0 | 0 | 2 |

GOALTENDERS

| GOALIE | W-L | GP | MP | GA | SO | GAA |
|-------------------|------|----|------|----|----|------|
| Matt Murray | 15-6 | 21 | 1267 | 44 | 1 | 2.08 |
| Jeff Zatkoff | 1-1 | 2 | 117 | 6 | 0 | 3.08 |
| Marc-Andre Fleury | 0-1 | 2 | 79 | 4 | Ω | 3.04 |

GOALTENDERS

| GOALIE | W-L | GP | MP | GΑ | S0 | GAA |
|-------------------|-----|----|-----|----|----|------|
| Marc-Andre Fleury | 9-6 | 15 | 867 | 37 | 2 | 2.56 |
| Matt Murray | 7-3 | 11 | 669 | 19 | 3 | 1.70 |

| GOALIE | W-L | GP | MP | GA | SO | GAA |
|-------------|-----|----|-----|----|----|------|
| Matt Murray | 6-6 | 12 | 716 | 29 | 2 | 2.43 |

2019

| PLAYER | GP | G | Α | PTS | PIM |
|-------------------|----|---|---|-----|-----|
| Evgeni Malkin | 4 | 1 | 2 | 3 | 6 |
| Justin Schultz | 4 | 1 | 2 | 3 | 0 |
| Phil Kessel | 4 | 1 | 1 | 2 | 2 |
| Erik Gudbranson | 4 | 1 | 0 | 1 | 2 |
| Jake Guentzel | 4 | 1 | 0 | 1 | 0 |
| Garrett Wilson | 4 | 1 | 0 | 1 | 0 |
| Jared McCann | 3 | 0 | 1 | 1 | 0 |
| Sidney Crosby | 4 | 0 | 1 | 1 | 2 |
| Brian Dumoulin | 4 | 0 | 1 | 1 | 0 |
| Kris Letang | 4 | 0 | 1 | 1 | 2 |
| Marcus Pettersson | 4 | 0 | 1 | 1 | 4 |
| Dominik Simon | 4 | 0 | 1 | 1 | 0 |
| Teddy Blueger | 1 | 0 | 0 | 0 | 0 |
| Olli Maatta | 1 | 0 | 0 | 0 | 0 |
| Jack Johnson | 3 | 0 | 0 | 0 | 6 |
| Zach Aston-Reese | 4 | 0 | 0 | 0 | 0 |
| Nick Bjugstad | 4 | 0 | 0 | 0 | 2 |
| Matt Cullen | 4 | 0 | 0 | 0 | 0 |
| Patric Hornqvist | 4 | 0 | 0 | 0 | 8 |
| Bryan Rust | 4 | 0 | 0 | 0 | 2 |

2020

| PLAYER | GP | G | Α | PTS | PIM |
|-------------------|----|---|---|-----|-----|
| Sidney Crosby | 4 | 2 | 1 | 3 | 0 |
| Jake Guentzel | 4 | 1 | 2 | 3 | 0 |
| Bryan Rust | 4 | 1 | 2 | 3 | 2 |
| Jason Zucker | 4 | 2 | 0 | 2 | 0 |
| Patric Hornqvist | 4 | 1 | 1 | 2 | 0 |
| Conor Sheary | 4 | 0 | 2 | 2 | 2 |
| Teddy Blueger | 4 | 1 | 0 | 1 | 0 |
| Jared McCann | 3 | 0 | 1 | 1 | 2 |
| Zach Aston-Reese | 4 | 0 | 1 | 1 | 2 |
| Brian Dumoulin | 4 | 0 | 1 | 1 | 4 |
| Evgeni Malkin | 4 | 0 | 1 | 1 | 6 |
| John Marino | 4 | 0 | 1 | 1 | 2 |
| Justin Schultz | 4 | 0 | 1 | 1 | 0 |
| Brandon Tanev | 4 | 0 | 1 | 1 | 0 |
| Jack Johnson | 4 | 0 | 0 | 0 | 0 |
| Kris Letang | 4 | 0 | 0 | 0 | 0 |
| Patrick Marleau | 4 | 0 | 0 | 0 | 0 |
| Marcus Pettersson | 4 | 0 | 0 | 0 | 4 |
| Sam Lafferty | 1 | 0 | 0 | 0 | 0 |

GOALTENDERS

| GOALIE | W-L | GP | MP | GA | SO | GAA |
|-------------|-----|----|-----|----|----|------|
| Matt Murray | 0-4 | 4 | 239 | 12 | 0 | 3.01 |

| GUALIE | VV - L | GP | MP | GΑ | 80 | GAA |
|---------------|--------|----|-----|----|----|------|
| Matt Murray | 1-2 | 3 | 192 | 8 | 0 | 2.50 |
| Tristan Jarry | 0-1 | 1 | 59 | 1 | 0 | 1.02 |

OPPONENT PLAYOFF LEADERS

SCORING LEADERS

| PLAYER | TEAM(S) | GP | G | Α | PTS | PIM |
|-------------------|----------------------|----|----|----|-----|-----|
| ALEX OVECHKIN | WSH | 26 | 15 | 18 | 33 | 20 |
| PETER BONDRA | WSH | 39 | 19 | 12 | 31 | 32 |
| MICHAL PIVONKA | WSH | 31 | 8 | 18 | 26 | 60 |
| CALLE JOHANSSON | WSH | 36 | 8 | 17 | 25 | 14 |
| NICK BACKSTROM | WSH | 25 | 8 | 16 | 24 | 6 |
| DALE HUNTER | WSH | 27 | 7 | 17 | 24 | 87 |
| JOE JUNEAU | BOS/WSH | 22 | 6 | 18 | 24 | 29 |
| CLAUDE GIROUX | PHI | 18 | 9 | 13 | 22 | 19 |
| DANIEL ALFREDSSON | OTT | 18 | 7 | 11 | 18 | 14 |
| MIKE RIDLEY | WSH | 18 | 3 | 15 | 18 | 4 |
| SERGEI GONCHAR | WSH/OTT | 29 | 6 | 11 | 17 | 18 |
| JAROMIR JAGR | NYR/PHI/BOS | 15 | 4 | 13 | 17 | 12 |
| TIM KERR | PHI /NYR | 4 | 11 | 5 | 16 | 2 |
| BRIAN RAFALSKI | NJD/DET | 18 | 6 | 10 | 16 | 6 |
| DIMITRI KHRISTICH | WSH | 28 | 6 | 10 | 16 | 25 |
| VALTTERI FILPPULA | DET/ TBL/ PHI/NYI | 30 | 5 | 11 | 16 | 6 |
| MARK RECCHI | MTL/PHI | 12 | 5 | 11 | 16 | 6 |
| BRIAN LEETCH | NYR | 15 | 4 | 12 | 16 | 6 |

GOALTENDING LEADERS (MIN: 3 GAMES)

| GOALTENDER | TEAM(S) | GP | MP | GA | SO | GAA | W-L |
|--------------------|---------|----|------|----|----|------|-------|
| TUUKKA RASK | BOS | 4 | 275 | 2 | 2 | 0.44 | 4-0 |
| GLENN RESCH | NYI | 4 | 240 | 4 | 1 | 1.00 | 4-0 |
| JACQUES PLANTE | STL | 3 | 180 | 4 | 1 | 1.34 | 2-1 |
| CAREY PRICE | MTL | 5 | 266 | 7 | 1 | 1.58 | 3-1 |
| ROBIN LEHNER | OTT/NYI | 6 | 294 | 8 | 0 | 1.63 | 4-1 |
| CHRIS OSGOOD | DET | 13 | 826 | 23 | 3 | 1.67 | 7-6 |
| DWAYNE ROLOSON | TBL | 7 | 441 | 13 | 1 | 1.77 | 4-3 |
| WAYNE THOMAS | TOR | 5 | 300 | 9 | 1 | 1.80 | 3-2 |
| RAY EMERY | OTT | 5 | 299 | 10 | 1 | 2.01 | 4-1 |
| MARTIN BRODEUR | NJD | 17 | 1041 | 35 | 2 | 2.02 | 11-6 |
| CURTIS JOSEPH | TOR | 6 | 363 | 13 | 0 | 2.15 | 4-2 |
| GERRY CHEEVERS | BOS | 9 | 540 | 20 | 0 | 2.22 | 7-2 |
| MARTIN JONES | SJS | 6 | 370 | 14 | 0 | 2.27 | 2-4 |
| DOMINIK HASEK | CHI/BUF | 8 | 505 | 20 | 0 | 2.38 | 3-5 |
| JAROSLAV HALAK | MTL | 7 | 403 | 16 | 0 | 2.38 | 4-3 |
| OLAF KOLZIG | WSH | 18 | 1044 | 42 | 1 | 2.41 | 6-11 |
| HENRIK LUNDQVIST | NYR | 22 | 1237 | 50 | 1 | 2.43 | 10-11 |
| BRADEN HOLTBY | WSH | 19 | 1133 | 46 | 0 | 2.44 | 9-10 |
| GARY SMITH | OAK/CHI | 5 | 308 | 13 | 1 | 2.53 | 1-4 |
| ANTTI RAANTA | NYR | 3 | 94 | 4 | 0 | 2.56 | 0-1 |
| GARTH SNOW | PHI | 5 | 300 | 13 | 0 | 2.60 | 4-1 |
| JOHN VANBIESBROUCK | NYR/FLA | 13 | 712 | 31 | 0 | 2.61 | 4-9 |
| BYRON DAFOE | WSH | 3 | 138 | 6 | 0 | 2.61 | 0-2 |
| PEKKA RINNE | NSH | 6 | 300 | 14 | 0 | 2.80 | 2-4 |
| DON BEAUPRE | WSH | 16 | 937 | 44 | 1 | 2.82 | 8-7 |



pittsburghpenguins.com